

MEDIA GUIDE

FOR THE SHOE

COLTS 2021 SCHEDULE



PRESEASON

- AUGUST -

GAME 1 VS. CAROLINA

AUG. 15 1:00 P.M. FOX 59

GAME 2 AT MINNESOTA

AUG. 21 8:00 P.M. FOX 59

GAME 3 DETROIT

AUG. 27 7:00 P.M. FOX 59

REGULAR SEASON

- SEPTEMBER/OCTOBER -

GAME 1 VS. SEATTLE

SEPT. 12 1:00 P.M. FOX

GAME 2 VS L.A. RAMS

SEPT. 19 1:00 P.M. FIIX

GAME 3 TENNESSEE

SEPT. 26 1:00 P.M. CBS

GAME 4 MIAMI

OCT. 3 1:00 P.M. CBS

- OCTOBER

GAME 5 BALTIMORE

OCT. 11 8-15 P M ESPN

GAME 6 VS. HOUSTON

OCT. 17 1:00 P.M.

GAME 7 SAN FRANCISCO

OCT. 24 8-20 P M NRC:

GAME 8 VS.

TENNESSEE OCT. 31 1:00 P.M. CBS

- NOVEMBER -

GAME 9 VS. N.Y. JETS

NOV. 4 8:20 P.M. FOX/NFLN/AMZN

GAME 10 VS JACKSONVILLE

NOV. 14 1:00 P.M. CBS

GAME II AT BIIFFALO

NUA SI 1:00 P.M. CBS

GAME 12 VS. TAMPA BAY

NOV. 28 1:00 P.M. FIIX

- DECEMBER/JANUARY -

GAME 13 ΔТ HOUSTON

DEC 5 1:00 P.M. CRS

GAME 14 VS NEW ENGLAND

X

DEC 18 or 19 TBD TRN

GAME 15 ΔТ ARIZONA

DEC 25 8:15 P.M. NFI.N

GAME 16 VS. LAS VEGAS

S MAI. 1:00 P.M. CRS

GAME 17 ΔТ JACKSONVILLE

JAN 9 1:00 P.M. CBS

ALL TIMES EASTERN AND SUBJECT TO CHANGE BY THE NFL. *GAMES BETWEEN WEEK 5 AND WEEK 18 COULD BE AFFECTED BY FLEX SCHEDULING.

FOR COLTS TICKETS: 317-297-7000 - COLTS.COM/TICKETS













MEDIA INFORMATION



INDIANAPOLIS COLTS COMMUNICATIONS



Steve Campbell
Vice President of
Communications
steve.campbell@colts.nfl.net
317-941-9070



Matt Conti Senior Director of Football Communications matt.conti@colts.nfl.net 770-853-4906



Christian Edwards
Assistant Director of
Communications
christian.edwards@colts.nfl.net
904-465-6668



Pamela Humphrey Communications Coordinator pamela.humphrey@colts.nfl.net 317-716-9491



Hayden Clark
Communications Assistant
hayden.clark@colts.nfl.net
317-529-4813



Matt Jesus Communications Intern matt.jesus@colts.nfl.net 402-957-4674

COLTS MEDIA WEBSITE: NFLOMG.COM

Media outlets can access up-to-date Colts information, including press releases, transcripts, daily notes, statistics and game releases by logging on to NFLOMG.com. The site also offers access to the media guide. Information on the team's media policy can also be found on the media website. The Colts reserve the right to update or change the policy at any period of time.

CREDENTIAL REQUESTS

Media can submit credential requests by logging on to NFLOMG.com. Click on the "Credentialing" tab on the left side. You will then be asked to create a credential profile prior to submitting your request. Credential requests for Colts home games must be submitted no later than five days prior to the game. The Colts reserve the right to deny any request. Media outlets should specify the details of the game day function as well as noting whether or not field access is needed for the entirety of the game or just pregame. Credentials can be picked up at media will call which is located at Gate 5 on the northwest side of Lucas Oil Stadium at the corner of South and Missouri streets. A valid government-issued photo identification must be presented to pick up the credential. Credentials may not be transferred or altered. Members of the media who are approved for season-long credentials will have their passes issued in the preseason. For Colts media traveling to road games, credential requests must be submitted no later than 3:00 p.m. the Monday prior to that game. If you have any issues with your credential request, you may email Pam Humphrey at pamela.humphrey@colts.nfl.net.

The Colts logo and the name Indianapolis Colts are trademarks of the Indianapolis Colts, Inc. INDIANAPOLIS COLTS • P.O. Box 535000 • Indianapolis, IN 46253

(317) 297-2658 – Switchboard • (317) 297-7000 – Ticket Office • (317) 297-8971 – Fax • (317) 388-0982 – PR Fax www.colts.com • NFLOMG.com

The 2021 media guide was compiled by Hayden Clark, Matt Conti, Christian Edwards, Steve Campbell, Pam Humphrey and additional members of the Colts Communications staff. The media guide is meant to serve as an information source for the media and NFL fans. Information contained herein was compiled by current and previous Colts public relations staffs. Editorial assistance was provided by Craig Kelley, Terry Musolf, John (Utah) Turney, Joe Cronin, Joe Horrigan and the Elias Sports Bureau. Photographs by Matt Bowen, Don Larson, A.J. Macht, the Pro Football Hall of Fame, The Associated Press, Walt Thomas and through the club's archives.

LUCAS OIL STADIUM



L. 13-16 OT (Roof/Window Closed)

LUCAS OIL STADIUM FACTS

Capacity: 63,000

Square feet: 1.8 million

Levels:

Number of suites:

Number of concession stands: $148\,$

Number of escalators/elevators:

Kind of retractable roof: SuperFrame Structural System

Square feet opening area on retractable roof: 176,400

Approximate time for the roof to open and close:
9-11 minutes

Pieces of exterior glass: 9,100

Tons of steel:

Size of north windows: Six panels, 88' tall and 244' wide

COLTS ALL-TIME ROOF/WINDOW RECORD

RECORD AT LUCAS OIL: 104 games (68-36) ROOF OPEN & WINDOW OPEN: 22 games (12-10) ROOF OPEN & WINDOW CLOSED: 9 games (9-0) ROOF CLOSED & WINDOW OPEN: 6 games (1-5) ROOF & WINDOW CLOSED: 67 games (46-21)

W. 28-11 (Roof/Window Open)

W, 36-7 (Roof/Window Open) W, 31-27 (Roof/Window Open) L, 10-24 (Roof/Window Open)

W, 34-31 OT (Roof/Window Closed) L, 26-45 (Roof/Window Closed) W, 27-20 (Roof/Window Closed)

W, 28-14 (Roof/Window Closed)

9/20

9/27

10/18

11/8 11/22 11/29 12/20 Minnesota

Cincinnati

Baltimore

Green Bay Tennessee Houston Jacksonville

New York Jets

2019	9/22	Atlanta	W, 27-24 (Roof/Window Closed)
	9/29	Oakland	L, 24-31 (Roof/Window Closed)
	10/20	Houston	W, 30-23 (Roof/Window Open)
	10/27	Denver	W, 15-13 (Roof Open/Window Closed)
	11/10	Miami	L, 12-16 (Roof/Window Closed)
	11/17	Jacksonville	W, 33-13 (Roof/Window Closed)
	12/1	Tennessee	L, 17-31 (Roof/Window Closed)
	12/22	Carolina	W, 38-6 (Roof/Window Closed)
2018	9/9	Cincinnati	L, 23-34 (Roof/Window Closed)
	9/30	Houston	L, 34-37 OT (Roof/Window Open)
	10/21	Buffalo	W, 37-5 (Roof/Window Closed)
	11/11	Jacksonville	W, 29-26 (Roof/Window Closed)
	11/18	Tennessee	W, 38-10 (Roof/Window Closed)
	11/25	Miami	W, 27-24 (Roof/Window Closed)
	12/16	Dallas	W, 23-7 (Roof/Window Closed)
	12/23	New York Giants	W, 28-27 (Roof/Window Closed)

1,000	9/17 9/24 10/8 10/22 11/12 11/26 12/14 12/31	Arizona Cleveland San Francisco Jacksonville Pittsburgh Tennessee Denver Houston	L, 13-16 U1 (Noof/Window Closed) W, 26-23 DT (Roof Closed/Window Open) L, 0-27 (Roof Closed/Window Open) L, 17-20 (Roof/Window Closed) L, 16-20 (Roof/Window Closed) L, 18-20 (Roof/Window Closed) W, 22-13 (Roof/Window Closed) W, 22-13 (Roof/Window Closed)
2000	9/11 9/25 10/9 10/30 11/20 11/24 12/11	Detroit San Diego Chicago Kansas City Tennessee Pittsburgh Houston	L, 35-39 (Roof/Window Open) W, 26-22 (Roof/Window Closed) W, 29-23 (Roof/Window Open) L, 14-30 (Roof Closed/Window Open) W, 24-17 (Roof/Window Closed) L, 7-28 (Roof/Window Closed) L, 17-22 (Roof/Window Closed)
2015	9/21 10/4 10/18 10/25 11/8 11/29 12/20 1/3	New York Jets Jacksonville New England New Orleans Denver Tampa Bay Houston Tennessee	L, 7-20 (Roof Closed/Window Open) W, 16-13 (Roof/Window Open) L, 27-34 (Roof/Window Closed) L, 21-27 (Roof/Window Closed) W, 27-24 (Roof Open/Window Closed) W, 25-12 (Roof/Window Closed) W, 25-12 (Roof/Window Closed) W, 30-24 (Roof/Window Closed) W, 30-24 (Roof/Window Closed)
	9/15 9/28 10/5 10/19 11/16 11/23 11/30 12/14	Philadelphia Tennessee Baltimore Cincinnati New England Jacksonville Washington Houston	L, 27-30 (Roof/Window Closed) W, 41-17 (Roof/Window Open) W, 20-13 (Roof Open/Window Closed) W, 27-0 (Roof Open/Window Closed) L, 20-42 (Roof/Window Closed) W, 23-3 (Roof/Window Closed) W, 43-27 (Roof/Window Closed) W, 49-27 (Roof/Window Closed) W, 17-10 (Roof/Window Closed)
	9/8 9/15 10/6 10/20 11/10 12/1 12/15 12/29	Oakland Miami Seattle Denver St. Louis Tennessee Houston Jacksonville	W, 21-17 (Roof/Window Closed) L, 20-24 (Roof/Window Open) W, 34-28 (Roof/Window Closed) W, 39-33 (Roof/Window Closed) L, 8-38 (Roof/Window Closed) W, 22-14 (Roof/Window Closed) W, 25-3 (Roof/Window Closed) W, 30-10 (Roof/Window Closed)
0,000	9/16 9/23 10/7 10/21 11/4 11/25 12/9 12/30	Minnesota Jacksonville Green Bay Cleveland Miami Buffalo Tennessee Houston	W, 23-20 (Roof/Window Open) L, 17-22 (Roof/Window Open) W, 30-27 (Roof/Window Closed) W, 17-13 (Roof/Window Open) W, 23-20 (Roof/Window Closed) W, 20-13 (Roof/Window Closed) W, 27-23 (Roof/Window Closed) W, 28-16 (Roof/Window Closed)
	9/18 9/25 10/9 11/6 11/13 11/27 12/18 12/22	Cleveland Pittsburgh Kansas City Atlanta Jacksonville Carolina Tennessee Houston	L, 19-27 (Roof Closed/Window Open) L, 20-23 (Roof/Window Closed) L, 24-28 (Roof/Window Open) L, 7-31 (Roof/Window Open) L, 3-17 (Roof Closed/Window Open) L, 19-27 (Roof/Window Closed) W, 27-13 (Roof/Window Closed) W, 19-16 (Roof/Window Closed)
0	9/19 10/10 11/1 11/14 11/28 12/5 12/19 1/2	New York Giants Kansas City Houston Cincinnati San Diego Dallas Jacksonville Tennessee	W, 38-14 (Roof Open/Window Closed) W, 19-9 (Roof/Window Closed) W, 30-17 (Roof/Window Closed) W, 23-17 (Roof/Window Closed) L, 14-36 (Roof/Window Closed) L, 35-38 OT (Roof/Window Closed) W, 34-24 (Roof/Window Closed) W, 23-20 (Roof/Window Closed)
0000	9/13 10/4 11/1 11/8 11/15 12/6 12/13 12/27	Jacksonville Seattle San Francisco Houston New England Tennessee Denver New York Jets	W, 14-12 (Roof/Window Open) W, 34-17 (Roof Open/Window Closed) W, 18-14 (Roof Open/Window Closed) W, 20-17 (Roof Open/Window Closed) W, 25-34 (Roof/Window Closed) W, 27-17 (Roof/Window Closed) W, 28-16 (Roof/Window Closed) L, 15-29 (Roof/Window Closed) L, 15-29 (Roof/Window Closed)
0000	9/7 9/21 10/12 11/2 11/16 12/7 12/14 12/28	Chicago Jacksonville Baltimore New England Houston Cincinnati Detroit Tennessee	L, 13-29 (Roof/Window Open) L, 21-23 (Roof/Window Closed) W, 31-3 (Roof/Window Open) W, 18-15 (Roof Open/Window Closed) W, 33-27 (Roof/Window Closed) W, 35-3 (Roof/Window Closed) W, 35-3 (Roof/Window Closed) W, 23-0 (Roof/Window Closed)

Arizona

COLTS STAFF DIRECTORY



James Irsay, Owner and CEO Carlie Irsay-Gordon, Vice Chair/Owner Casey Foyt, Vice Chair/Owner Kalen Jackson, Vice Chair/Owner Kaleri Jackson, vice Chan/Jowner Chris Ballard, General Manager Pete Ward, Chief Operating Officer Dan Emerson, Chief Legal Officer Dan Luther, Special Counsel EJ Tolentino, Chief Financial Officer Roger VanDerSnick, Chief Sales and Marketing Officer

COACHING STAFF

Frank Reich, Head Coach Marcus Brady, Offensive Coordinator Matt Eberflus, Defensive Coordinator Bubba Ventrone, Special Teams Coordinator Klayton Adams, Tight Ends Brian Baker, Defensive Line Dave Borgonzi, Linebackers Tyler Boyles, Assistant to the Head Coach Zane Fakes, Assistant Strength and Conditioning Parks Frazier, Assistant Quarterbacks Mike Groh, Wide Receivers Joe Hastings, Assistant Special Teams Richard Howell, Head Strength and Conditioning Jerrod Johnson, Offensive Quality Control Rusty Jones, Director of Sports Performance Noble Landry, Stength and Conditioning Assistant Kevin Mawae, Assistant Offensive Line Doug McKenney, Applied Sports Science/Conditioning
Scott Milanovich, Quarterbacks
Scottie Montgomery, Running Backs
David Overstreet II, Assistant Defensive Backs
Matt Raich, Special Defensive Assistant/Assistant Defensive Line James Rowe, Cornerbacks Chris Strausser, Offensive Line Press Taylor, Senior Offensive Assistant Alan Williams, Safeties

FOOTBALL OPERATIONS

Ed Dodds, Assistant General Manager Mike Bluem, Director of Football Administration Morocco Brown, Director of College Scouting Notifices of College Scouling
Kevin Rogers, Director of Player Personnel
Todd Vasvari, Senior Player Personnel Scout
Brian Decker, Director of Team Development
Jon Shaw, Director of Pro Scouting Joey Elliott, Pro Scout Joey Elliott, Pro Scout
Matt Terpening, Assistant Director of College Scouting
Anthony Coughlan, Area Scout
Mike Derice, Area Scout
Chad Henry, Area Scout
Tyler Hughes, Area Scout Chris McGaha, Area Scout Jamie Moore, Area Scout Mike Lacy, NFS Scout Mitch Chester, College Scouting Coordinator/ Travel Coordinator

Boyd Jackson, Pro Personnel Assistant Anthony Foyt IV, Scouting Assistant Andrew Hoyle, Scouting Assistant Kasia Omilian, Scouting Assistant Jeff Brown, Director of Operations David Thomton, Director of Player Engagement George Li, Senior Football Strategy Analyst/Game Management John Park, Director of Football Research Cal Handelman, Manager of Financial Analysis and Club Strategy Debbie Finn, Assistant to the General Manager

Sean Sullivan, Director of Equipment Operations Mike Mays, Assistant Equipment Manager Brian Seabrooks, Assistant Equipment Manager

Stewart Cramer, Video Director John Starliper, Assistant Video Director Matt DeWall. Assistant Video Director Walt Lutz, Video Assistant

MEDICAL STAFF

Dave Hammer, Head Athletic Trainer Erin Barill, Director of Sports Medicine Kyle Davis, Associate Athletic Trainer Brian Buening, Assistant Athletic Trainer Mackenzie Scovill, Physical Therapist
Andre Washington, Assistant Athletic Trainer
Tom Klootwyk, MD, Head Team Physician/Orthopedic Surgeon
G. Peter Maiers, MD, Team Physician/Orthopedic Surgeon
Mark Ritter, MD, Team Physician/Orthopedic Surgeon
Thurman Alvey, DO, Physician
Dave Porter, MD, Team Physician/Orthopedic Surgeon
Lance Rettig, MD, Team Physician/Orthopedic Surgeon
Steve Ritter, MD, Team Physician/Orthopedic Surgeon
Doug Robertson, MD, Physician
Marcus McCray, Team Chiropractor
Elizabeth White, Counselor
Kirsten Gregurich. Dietitian Mackenzie Scovill, Physical Therapist Kirsten Gregurich, Dietitian

INFORMATION TECHNOLOGY

Matthew Boothby, Vice President of Information Technology Nathan Hayes, Director of IT Operations and Services Joe McCurdy, Network and Security Administrator Doug Snelling, IT Systems Administrator Brian Poole, Senior IT Support Analyst Graham Howe, IT Analyst
Sean Welch, Database Administrator
Parker Phair, Systems Developer
Danny Dowell, Web Application Developer

FINANCE AND HUMAN RESOURCES

Lindsey Hammond, Vice President of Finance Charlie Sungho Shin, Vice President of Jacine Sungine Simil, vice rresident of Data Strategy & Analytics

Jasmine Park, Senior Director of Human Resources

Brian Richardson Jr., Director of Diversity, Equity & Inclusion

Tina McKnight, Accounting/Payroll Assistant

Jaci Rowland, Senior Accountant

Nick Armour Rusings that Nick Armour, Business Intelligence & Analytics Manager Alyssa Monka, Human Resources Coordinator Chris Grecco, CRM Manager Jenny Ryan, Accounting Assistant

COMMUNICATIONS

Steve Campbell, Vice President of Communications Matt Conti, Senior Director of Football Communications Christian Edwards, Assistant Director of Communications Pamela Humphrey, Communications Coordinator Hayden Clark, Communications Assistant

MARKETING/COMMUNITY RELATIONS
Stephanie Pemberton, Vice President of Marketing
Joe Fonderoli, Senior Director of Events & Operations Ashley Powell, Director of Community Relations Ashiey Powen, Director of Community relations
Austin Reed, Director of Digital and Database Marketing
Erika Austin, Senior Marketing Manager
Kelsey Rowles, Community Relations Manager
Cassidy Turpin, Community Relations Coordinator Chelsea Durham, Senior Events Manager Matt Shaw, Events Coordinator Nicole Minor, Hospitality and Pavilion Manager Edward Hayes, Pavilion Coordinator Kelly Tilley, Director of Cheerleading Erin Smith, Youth Cheer Coordinator Trey Mock, Mascot Program Manager Caroline Cooke, Mascot Coordinator Mike Prior, Youth Football Commissioner Andy Matis, Youth Football Manager

COLTS STAFF DIRECTORY



CONTENT AND PRODUCTION

Dave Knickerbocker, Vice President of Content and Production Matthew Dominick, Senior Director of Content and Production Matt Bowen, Creative Director of Photographic Services Amber Derrow, Director of Social and Digital Content Strategy Daron Williams, Director of Digital Communications and

Media Insights
Mike Stevens, Operations Manager of Video Engineering
Matt Taylor, Voice of the Colts, Manager of Radio Production
Chris Albright, Director of Graphic Design
Caroline Cox, Project Manager
Derek Wolfe, Manager of Creative Services and Game Day

Production

Production

Brent Hollerud, Social Media Manager
Sherard Allen, Graphic Designer
Erin Balderson, Graphic Designer
Chris Buckley, Senior Broadcast Engineer
Kevin Conners, Senior Content Creation Specialist
Matt Wilkening, Senior Content Creation Specialist
Larra Overton, Producer/On-Air Talent
Jeffrey Gorman, Media Specialist
Conner Handel, Content Creation Specialist
Sheri Osborne, Content Creation Specialist
Harrison Pogue, Content Creation Specialist
Harrison Pogue, Content Creation Specialist
Ryan Nix, Social Media Specialist
Ryan Nix, Social Media Specialist
Nick Merlina, Coordinator of Digital Communications
Casey Vallier, Coordinator of Pigital Communications
Casey Vallier, Coordinator of Pigital Communications
Casey Wallier, Coordinator of Madio Production
JJ Stankevitz, Colts.com Writer
Maureen Williams, Community Manager

CORPORATE SALES

Ryan Lobsiger, Vice President of Corporate Partnerships Jon Codalata, Director of Business Solutions Brian Healey, Senior Corporate Partnership Manager Brad Beery, Corporate Partnership Manager Bob Louthain, Corporate Partnership Manager Jim Matis, Corporate Partnership Manager Jim Matis, Corporate Partnership Manager Brandon Schlarb, Corporate Partnership Manager Andy Schwartz, Corporate Partnership Manager Lindsay Catavolos, Director of Partnership Marketing Laura Reckman, Senior Partnership Marketing Manager Kaylin Qualters, Partnership Marketing Manager Blake Heitman, Partnership Marketing Manager Susie Peters, Sales Operations

TICKET SALES, SERVICE & OPERATIONS

Jim Van Dam, Vice President of Ticket Sales and Service Bob Parenteau, Senior Director of Ticket Operations Ashley Hoffman, Director of Membership Services Justin Gentile, Director of Premium Seating Justin Glass, Director of Ticket Sales

TICKET SALES, SERVICE & OPERATIONS CONT...

Jamil Stafford, Assistant Director of Ticket Operations Erin Hollowell, Membership Services Manager Megan Oldham, Membership Services Manager Dylan Sheldon, Membership Services Manager Wichelle Weaver, Membership Services Manager Keith Quarta, Senior Account Executive Blake Carnall, Account Executive Dane Van Paris, Account Executive Logan Hastings, Account Executive Necee Jennings, Permium Seating Account Manager Maty Johnson, Premium Seating Account Manager Tyson Smith, Premium Seating Account Manager Jody Henton, Suite Services Manager Becca Ginn, Sales Event Coordinator

FRONT OFFICE STAFF

Bill Brooks, Colts Ambassador Heather Chaykowski, Executive Assistant to the Owner Mark Feeser, Executive Assistant Michelle Rodriguez, Executive Assistant of Sales and Marketing Larry Hall, Vice President of Special Projects and Historical

Affairs
David Liptak, Executive Assistant
Doug Melton, Office Assistant
Traci Morgan, Assistant to the Chief Operating Officer
Monte Poe, Director of Special Projects
Jon Scott, Football Archivist
Leslie Stockton, Executive Assistant to the Vice Chair/Owner

Nichole Miller, Administrative Assistant to the Chief Legal

FACILITIES

Troy Glendenning, Director of Facilities and Grounds Chris Anderson, Facilities Manager Darrell Chandler, Grounds Assistant/Golf Course Cooper Gulley, Grounds Assistant Tyler Holloway, Grounds Assistant/Fields Steve Randall, Director of Security John Moore, Security Cory Nash, Security Tom Nolan, Security





JIM IRSAY OWNER & CHIEF EXECUTIVE OFFICER YEARS IN THE NFL: 50 Years COLLEGE: Southern Methodist University

Indianapolis Colts Owner & CEO Jim Irsay embarks on his 50th season with the organization. His affiliation with the Colts dates back to 1972 when his father, Robert Irsay, acquired the team. His passion for winning and emphasis on sustained success has molded Indianapolis into one of the NFL's most successful and historic franchises. In addition to his commitment to winning on the field, Irsay and his family are recognized as leaders in the community, spearheading many philanthropic endeavors throughout Indiana.

Irsay took the helm of the franchise in 1995, becoming sole owner in 1997. Going into his 27th season as the leader of the Colts, Indianapolis has earned 10 division championships, two Super Bowl appearances and the team's fourth world championship with a victory in Super Bowl XLI. The team's 208-128 regular season record dating back to 2000 ranks fourth in the NFL. From 2000-09, the Colts produced 115 regular season wins, which at the time, was the most in a decade for any NFL club. Indianapolis also set an NFL record with 23 consecutive wins from 2008-09. Over the span of four seasons from 2012-15, the Colts won 16 consecutive games within the AFC South Division, also an NFL record.

Irsay grew up with the Colts and talks sentimentally about his years living with the team during summer camp, riding the team bus and watching every game. After graduating from Southern Methodist University with a degree in broadcast journalism, he joined the franchise and worked in virtually every department, from ticket sales to public relations to football operations. When the Colts arrived in Indianapolis in 1984, Irsay was named general manager at age 24, the youngest to ever hold that job.

Over his many years with the organization, winning always has been a priority for Irsay. In 2017, he hired Chris Ballard as general manager, who in his first four seasons utilized both the NFL Draft and free agency to rebuild the Colts roster. In 2018, Irsay and Ballard hired former Philadelphia Eagles Offensive Coordinator Frank Reich as head coach, bringing back a familiar face to the Colts family. Reich began his coaching career in Indianapolis under Hall of Fame Head Coach Tony Dungy and served on the Colts staff for six years (2006-2011). Under their collective leadership, the Colts are building a strong team that is primed for success.



Owner & CEO Jim Irsay hoists the Lombardi Trophy following the team's Super Bowl XLI victory over the Chicago Bears.

In 2018, Reich's first year as head coach, the Colts became just the second team in NFL history to start 1-5, yet still reach the playoffs and win a playoff game. In Reich's first three years, the Colts produced 10 Associated Press All-Pro selections, 10 Pro Bowl selections, the 2018 Defensive Rookie of the Year and the 2018 Comeback Player of the Year. Linebacker Darius Leonard and quard Quenton Nelson each have earned AP All-Pro honors in each of the last three seasons (2018-2020), and in 2018, they became the first pair of rookie teammates to earn the honor since Hall of Famers Gale Savers and Dick Butkus did so with the 1965 Chicago Bears. What's more, Reich was named the NFL 101 AFC Coach of the Year following his first season at the helm.

A hallmark of Irsay's stewardship was the 2006 season, when the Colts won Super Bowl XLI with a 29-17 victory over Chicago. Following its triumphant return to Indianapolis, the team was welcomed by a raucous crowd lining downtown streets in below-freezing temperatures and filling the old RCA Dome. Irsay responded by sending the Lombardi Trophy on a 50-stop, 3,130-mile tour throughout Indiana, giving fans an opportunity to see, touch and take pictures with the iconic trophy. That fall, he also created a once-in-a-lifetime opportunity for fans to compete for one of five authentic Super Bowl rings. The effort raised more than \$225,000 for charity and entertained thousands who witnessed 10 finalists take their chance to pick one-of-five treasure chests that contained a ring inscribed with "Colts Fan."

All eyes were focused on Indianapolis in 2012 when Super Bowl XLVI came to town, and Irsay and the Colts were instrumental in leading the Super Bowl effort for the city. Largely regarded as one of the most successful Super Bowls ever, the event generated hundreds of millions of dollars in economic impact, as well as worldwide exposure, for the city and state.

A strong advocate of the NFL's history, tradition and principles, Irsay is an active team owner. In the 1980s, he was one of four NFL executives (including Hall of Famers George Young and Bill Polian) appointed by Commissioner Pete Rozelle to design the league's modern day salary cap, which still governs player earnings in the NFL today. Irsay has served on the Executive Committee of the Management Council, the Pro-College Relations Committee, the Super Bowl Advisory Committee, the Realignment Working Group and the Working

Club Executive Committee that authored the NFL's collective bargaining agreement in 1993. He currently chairs the league's Legislative Committee and is a member of the Finance Committee.

Irsay also oversees the team's extensive community and philanthropic efforts. Under his leadership, the Colts have been committed to improving the lives of people in their home city and state by helping build a healthy, inclusive and compassionate community through meaningful outreach, projects and partnerships.

At the outset the COVID-19 pandemic in 2020. Irsay immediately jumped into action and personally led a community fundraising drive, raising more than \$1.3 million in less than 48 hours to provide emergency meals to people in need. Irsay also helped fund e-learning materials and resources for Indianapolis students, led a fundraising drive for Indianapolis' community centers, and purchased thousands of protective masks for use by frontline workers. Also in 2020, Irsay reemphasized the franchise's commitment to diversity, equity and inclusion in the way the club operates internally and in the community. The team actively works with players, coaches, staff and community stakeholders on efforts to battle racism, provide more access to educational and economic opportunity and bring people from all backgrounds and walks of life together in support of dialogue and positive change. Irsay and his family also last year launched Kicking The Stigma, an initiative to raise awareness about mental health disorders and remove the shame and stigma often associated with these illnesses. The effort kicked off with a series of national PSAs followed by a one-week virtual fundraiser in May during Mental Health Awareness Month that raised \$4.5 million to support nonprofits in their efforts to expand treatment services and raise awareness

The team also supports current and former players by engaging with them in charitable efforts, helping them leave a legacy of service to the community. The Irsays have been honored to give back through projects such as the Irsay Family YMCA, the downtown Colts Canal Playspace, Riley Hospital for Children, Wheeler Mission Center for Women & Children and dozens of other important community initiatives.

Although football has been the focus of Irsay's professional life, he has a personal passion for



rock music, American history and pop culture, which led him to assemble a robust collection of historic and culturally-significant artifacts over several decades that together make up The Jim Irsay Collection. The collection is highlighted by musical instruments and items owned and used by some of the greatest artists in music history, including Bob Dylan, The Beatles, Prince, Eric Clapton, The Grateful Dead's Jerry Garcia, Pink Floyd's David Gilmour, The Doors' Jim Morrison and other music icons. Outside music, the collection includes the original manuscript for Alcoholics Anonymous' *Big Book*, the founding document for the organization, Jack Kerouac's On the Road scroll, Muhammad Ali's boxing shoes from the 1975 "Thrilla' in Manilla." President Abraham Lincoln's walking cane, and signed documents from various U.S. Presidents. An active philanthropist, Irsay regularly loans items from the collection to museums, nonprofits and other organizations for display and research. Items have been displayed at the U.S.'s Rock & Roll Hall of Fame, The Metropolitan Museum of Art (The Met) and the Indiana State Museum: as well as at The Centre Pompidou (Paris), the British Library (London), Auditorium Parco della Musica (Rome) and other locations around the world.

Irsay has three daughters, Carlie Irsay-Gordon, Casey Foyt and Kalen Jackson, as well as 10 grandchildren. All three daughters were promoted to the position of vice chair and owner in 2012 and represent the next generation of Colts ownership in Indianapolis.

In reflecting on the organization, Irsay says, "One of the reasons I'm honored to be a steward of the Horseshoe is that we are able to use the enormous platform of pro football to bring joy into people's lives. Whether it's on the field on gamedays, serving our friends and neighbors off the field or other times throughout the year, our goal is to entertain, inspire and unite this community and Colts fans everywhere by not just winning, but winning the right way."

THE INDIANAPOLIS COLTS UNDER JIM IRSAY (1995-2020)

THE INDIANAP	OFI2 CAFI2 A	NDER JIM IKSAY (1	995-2020)		
REGULAR SEASON	RECORD	COLTS RECORD VS. AFC SOUTH (2002-2020)			
New England	288-128-0	Houston	29-9-0		
Green Bay	266-148-2	Tennessee	28-10-0		
Pittsburgh	262-152-2	Jacksonville	23-15-0		
Indianapolis	245-171-0				
Denver	240-176-0	PLAYOFF APPEARANCES			
		Green Bay	19		
REGULAR SEASON RECO	ORD AT HOME	New England	19		
New England	161-47-0	Indianapolis	18		
Green Bay	156-50-2				
Pittsburgh	147-60-1	<u>PLAYOFF WINS</u>			
Denver	140-68-0	New England	33-14		
Minnesota	139-69-0	Green Bay Pittsburgh	21-17		
Seattle	Seattle 139-69-0 Baltimore 138-61-1		19-14		
Baltimore			16-11		
Indianapolis	138-70-0	Indianapolis	15-17		
·		Philadelphia	15-14		
REGULAR SEASON REC	ORD ON THE	Denver	14-9		
ROAD		Seattle	14-14		
New England	127-81-0				
Pittsburgh	115-92-1				
	110-98-0				
Indianapolis	107-101-0				



CARLIE IRSAY-GORDON

VICE CHAIR/OWNER

Carlie Irsay-Gordon is in her 10th season as vice chair/owner. She joined the Colts as vice president in July of 2008 and, along with sisters Casey Foyt and Kalen Jackson, represents the next generation of ownership of the club. Raised in and around the organization, Irsay-Gordon interned with the Colts football operations and marketing departments while pursuing her undergraduate degree in religious studies from Skidmore College. She also has represented the team at NFL Owners' Meetings since 2004. Irsay-Gordon is involved in all aspects of the organization and specifically helps direct the team's growing digital, social media, content and production operations. She is a member of the NFL's Media Owned & Operated Committee, which oversees the NFL Network, NFL.com, NFL Mobile and other league-owned media properties. As the only active female member of the committee, she is responsible for setting strategies and policies related to traditional and digital media initiatives across the NFL and its clubs. Irsay-

Gordon also is involved in the Indianapolis community, serving on the boards of Visit Indy, the city's convention and tourism bureau, and Park Tudor School. She also is co-chair of the Indy Championships Fund, which has raised money to host and support the 2021 NCAA Men's Basketball Tournament, the 2022 College Football Playoffs Championship game and the 2024 NBA All-Star Game. Irsay-Gordon resides in Indianapolis with her husband, Zach Gordon, and three children.



CASEY FOYT VICE CHAIR/OWNER

Entering her 10th season as vice chair/owner, Casey Foyt represents the next generation of ownership of the Indianapolis Colts, along with her sisters Carlie Irsay-Gordon and Kalen Jackson. After graduating from Indiana University with a degree in sports marketing, Foyt worked for the NFL in London, England, planning the first regular season NFL game played outside North America, as well as special events associated with the game. The contest was played in October 2007, featuring the New York Giants and Miami Dolphins playing in Wembley Stadium. Foyt joined the Colts in 2007 and focuses her energy on marketing and community relations. She helped revitalize the Indianapolis Calts Warner's Organization and played the grow's first major fundaments. Colts Women's Organization and planned the group's first major fundraiser in 2007. Foyt also helps represent the club at NFL Owners' Meetings and other

league events. Born in Indianapolis, Fóyt resides in Carmel, Ind. with her husband, Anthony J. Foyt, IV, and five children.



KALEN JACKSON

VICE CHAIR/OWNER

Kalen Jackson is entering her 10th season as vice chair/owner. Jackson joined the team in 2010 as vice president and, along with sisters Carlie Irsay-Gordon and Casey Foyt, represents the next generation of Colts ownership. Like her sisters, she grew up with the Colts organization as a significant part of her life since birth. On a daily basis, Jackson is involved in corporate sales and coordinates the Irsay family's community and philanthropic efforts, including Kicking The Stigma, the family's initiative to raise awareness about mental health disorders and remove the shame and stigma often associated with these illnesses. Jackson currently serves on the national board of Project

Healthy Minds and locally on the board of the United Way of Central Indiana. She also is president of

the Indianapolis Colts Women's Organization. In addition to representing the Colts at NFL Owners' Meetings, she serves on the league's Employee Benefits Committee. As the committee's youngest member, Jackson is responsible for administering club and league benefit plans, including plan design and amendment, benefit and administrative expense payments and employee eligibility issues. She graduated with honors in 2010 from Indiana University's School of Health, Physical Education and Recreation with a bachelor's degree in sports management and marketing. Jackson was born and resides in Indianapolis with her husband, Boyd Jackson, and their two daughters.



CHRIS BALLARD

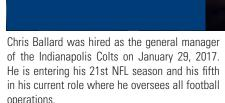
GENERAL MANAGER

JOINED COLTS: 2017

YEARS IN THE NFL: 21st Year

COLLEGE: Wisconsin

HOMETOWN: Texas City, Texas



The Colts have reached the NFL postseason in two of the last three seasons, including an AFC Wild Card appearance in 2020 following an 11-5 regular season record. The 11 wins were the most for the team dating back to 2014. Last year, Indianapolis was one of just four teams to finish in the top 10 in overall defense (eighth) and offense (10th). The Colts also tied for the most Associated Press All-Pro selections (six) and First-Team All-Pro choices (four), which included 2018 draft picks linebacker Darius Leonard and guard Quenton Nelson and 2020 trade acquisition, defensive tackle DeForest Buckner.

Ballard and his staff have methodically worked to enhance the roster continuing the team's momentum and success from last year's playoff appearance. Following the retirement of quarter-

back Philip Rivers and offensive tackle Anthony Castonzo, Ballard's first move of the offseason was a trade with the Philadelphia Eagles to acquire veteran quarterback Carson Wentz who played a prominent role in the Eagles' 2017 Super Bowl season. Wentz is reunited with Head Coach Frank Reich who served as his offensive coordinator in Philadelphia for two seasons. In 2017, Wentz led the Eagles to an 11-2 record and was in the running for the league's MVP award prior to suffering a knee injury in Week 14. From 2017-19, Wentz became the sixth quarterback in NFL history to throw for 20-plus touchdowns and 10-or-fewer interceptions in three consecutive

In addition to the trade for Wentz, Ballard signed free agents - eight-year veteran, offensive tackle Eric Fisher (Chiefs), defensive end Isaac Rochell (Chargers), defensive tackle Antwaun Woods (Cowboys) and linebacker Malik Jefferson (Chargers). Fisher has started in 113 career games at tackle and was a starter on Kansas City's Super Bowl LIV championship team. Ballard also signed

seasons.

unrestricted free agents, offensive tackle Sam Tevi (Chargers), offensive tackle Julien Davenport (Dolphins), safety Sean Davis (Steelers) and guard Chris Reed (Panthers).

The Colts also welcome back several veterans who have played a significant role in the team's success with the re-signings of wide receiver T.Y. Hilton, running back Marlon Mack, cornerback Xavier Rhodes, defensive end Al-Quadin Muhammad, cornerback T.J. Carrie and center Joey Hunt. Hilton, a four-time



Pro Bowler, ranks third in team history in career receiving yards (9,360) behind Marvin Harrison and Reggie Wayne.

In the 2021 NFL Draft, Ballard focused on the defensive line early with the selections of defensive ends Kwity Paye (first round) and Dayo Odeyingbo (second round). Both possess unique talent, character and upside that fits the demanding defensive scheme developed by Reich and defensive coordinator Matt Eberflus. Shawn Davis (fifth round), an aggressive safety with good ball skills was also added on the defense side of the ball. Offensively, the Colts added an athletic and speedy tight end in Kylen Granson (fourth round), a proven leader in guarterback Sam Ehlinger (sixth round), a big target with a unique skillset in wide receiver Mike Strachan (seventh round) and a versatile lineman in quard/tackle Will Fries (seventh round).

During 2020's COVID-19 season, the Colts won six of their last eight games to clinch the final playoff spot in the AFC. Veteran guarterback Philip Rivers, who was signed by Ballard as a free agent in the offseason, completed 369-of-543 passes for 4,169 yards and 24 touchdowns. His completion percentage (68.0) ranked eighth in the NFL and was the second-best single-season mark in franchise history. Running back Jonathan Taylor (second round draft pick), ranked third in the NFL in rushing and became just the fifth rookie in franchise history to register a 1,000-yard season. Defensively, Buckner established a single-season franchise record for the most sacks by a defensive tackle (9.5) while Leonard ranked eighth in the NFL in total tackles despite missing two games. On special teams, safety George Odum led the NFL with 20 special teams stops while kicker Rodrigo Blankenship set a new franchise rookie record for points scored (139), field goals made (32) and extra points made (43). In total Ballard's nine draft selections combined to play in 85 contests with 36 starts.

Since his arrival in Indianapolis, Ballard has stressed the importance of winning the battle in



the trenches. His theory held true in 2019 as the Colts finished with a top-10 rushing offense for the first time since 2001. Running back Marlon Mack also became the team's first 1.000-vard rusher since 2016. That same year, Indianapolis' offensive line was the only unit in the NFL to start the same five linemen in all 16 regular season games while tying for the ninth-fewest sacks allowed. On the defensive side of the ball, Ballard signed free agent defensive end Justin Houston following eight seasons in Kansas City, Houston led the Colts with 11.0 sacks, which marked his fourth career double-digit sack season and his first since 2014. Houston also produced a streak of six consecutive games with a sack, the second-longest streak of his career. The team's 2019 draft class combined to play in 93 games as cornerback Rock Ya-Sin, linebacker Bobby Okereke and safety Khari Willis emerged as starters at their respective positions.

In 2018, the Colts started the season with a 1-5 record, but won nine of their last 10 games to clinch a postseason berth. Indianapolis became the third team in NFL history to start the season with a 1-5 mark and reach the playoffs. The Colts then defeated the Houston Texans in a Wild Card contest and became the second team in league

history to start 1-5 and win a playoff game. The team's success, due in part to Ballard's construction of the roster, earned him the Pro Football Writers of America Executive of the Year award.

Pivotal in the team's 2018 achievement was the 11-man NFL Draft class, which combined to play in 133 games (67 starts). The group was spearheaded by Nelson and Leonard who joined Pro Football Hall of Famers Dick Butkus and Gale Sayers (Chicago Bears, 1965) as the second pair of rookie teammates to be selected First Team All-Pro since The Associated Press

started selecting All-Pro teams in 1940. Nelson was also selected to the Pro Bowl and Leonard was named the NFL's Defensive Rookie of the Year. The duo also earned All-Pro and Pro Bowl honors following the 2019 season. Ballard made a trade with the New York Jets in March of 2018 to acquire the sixth overall pick (Nelson), in addition to two second round selections and a second round pick in 2019. Starting right tackle Braden Smith was selected with the acquired 37th overall selection and, following another trade during the draft, second round defensive end Kemoko Turay and fifth round running back Jordan Wilkins completed the Colts' picks in the trade.

Ballard navigated the organization through a challenging 2017 campaign. Through myriad iniuries, the Colts witnessed the emergence of several free agents and draft selections. The team's 53-man roster for the regular season opener featured 30 new players compared to 2016's Week 1 roster. Ballard focused primarily on the defensive side of the ball in his first draft as six of the eight players selected competed on defense. In total, seven of Ballard's picks reached the active roster and combined to play in 82 games (17 starts). One of Ballard's first roster moves in Indianapolis came in early March, 2017 when he signed tight end Jack Doyle to a contract extension. Doyle went on to have a career year as he finished with 80 receptions for 690 yards and four touchdowns en route to his first career Pro Bowl. His reception total finished as the second-most in the league among tight ends and ranked as the second-most in franchise single-season history among players



at his position. Doyle again made the Pro Bowl following the 2019 campaign. Ballard made one of his best roster moves eight days prior to the regular season opener when he acquired quarterback Jacoby Brissett in a trade with the New England Patriots. Brissett started 15 games and threw for 3,098 yards and 13 touchdowns. He ranked second in the league in passing touchdowns of 60-plus yards and was part of an offense that tied for the fourth-fewest giveaways in the NFL in 2017.

Under Ballard, the Colts have witnessed six players earn 10 All-Pro honors and six players garner 10 Pro Bowl selections. Draft picks Leonard and Nelson have been named to the All-Pro team on three separate occasions while Buckner, center Ryan Kelly, Odum and long snapper Luke Rhodes all earned All-Pro accolades in 2020. Leonard and Nelson have combined for five Pro Bowls since 2018 while Hilton (2017), tight end Eric Ebron (2018), quarterback Andrew Luck (2018), Doyle (2019) and Kelly (2018-19) have all made trips to the Pro Bowl.

Following his first year as general manager, Ballard was nominated for the Pro Football Writers of America Jack Horrigan Award, which is given to the league or club official for his or her qualities and professional style in helping the pro football writers do their job. He was nominated again following the 2018 campaign before winning the award following the 2019 season.

Ballard came to the Colts after a four-year stint with Kansas City, most recently as the director

of football operations from 2015-16. He was promoted to the position after serving two seasons (2013-14) as the Chiefs director of player personnel. Ballard oversaw the college and pro scouting departments and worked directly with then-General Manager John Dorsey on player acquisition.

From 2013-16, the Chiefs won 43 games (fourthmost in the NFL), made three playoff appearances, won one AFC West Division title (2016) and had 15 players named to the Pro Bowl, including at least four in each season. Inheriting a team that went 2-14 in 2012, Ballard assisted in an overhaul of Kansas City's roster in 2013. By the end of the season, there were a total of 30 new players on the 53-man squad that went 11-5 and reached the playoffs as a Wild Card contender after finishing second in the AFC West. Ballard helped the Chiefs draft four Pro Bowl players in addition to acquiring three-time Pro Bowl (2013, 2016-17) quarterback Alex Smith in free agency in 2013.

Prior to Kansas City, Ballard began his NFL career with the Chicago Bears. In 12 seasons with the Bears personnel department, under the tutelage of general manager Jerry Angelo, he served as the director of pro scouting (2012) and was the southwest area scout (2001-2011).

During Ballard's tenure in Chicago, the Bears reached the playoffs four times, winning four NFC North titles (2001, 2005, 2006 and 2010) and appeared in two NFC Championship games (2006 and 2010). The Bears won the NFC Championship in 2006 and faced the Colts in Super Bowl XLI in Miami.

With the Bears, Ballard helped draft numerous Pro Bowl players, including running back Matt Forte (2008), wide receiver Johnny Knox (2009), cornerback Charles Tillman (2003), defensive tackle Tommie Harris (2004), cornerback Nathan Vasher (2004) and defensive tackle Henry Melton (2009). He also assisted in many notable acquisitions and trades, including the signings of wide receiver Brandon Marshall, guard Jermon Bushrod, tight end Martellus Bennett, linebacker D.J. Williams and linebacker James Anderson.

Before entering player personnel, Ballard spent seven seasons (1994-2000) on the coaching staff at Texas A&M-Kingsville under Head Coach and College Football Hall of Famer Ron Harms. In 2000, he served as defensive coordinator after stints as the secondary coach (1995-99) and wide receivers coach (1994). During his time with the Javelinas, Ballard helped mentor future NFL players running back Richard Jones, wide receiver Karl Williams, cornerback Floyd Young and cornerback Al Harris. Texas A&M-Kingsville also produced 1996 first-round draft pick, guard Jermane Mayberry.

Ballard played four years of collegiate football at the University of Wisconsin, part of which was under former head coach and Badgers Athletics Director Barry Alvarez. He served as a student assistant his senior year after suffering multiple knee injuries prior to graduating with a Bachelor of Arts degree in 1993.

Ballard is a native of Texas City, Texas. He and his wife, Kristin, reside with their five children in Westfield, Ind. The Ballard family is active in the community and have worked with many organizations, including Books for Youth, Hands of Hope, Habitat for Humanity, Make-A-Wish and Gleaners Food Bank. In addition, the Ballards also host the "Huddle For Hope" community ticket block at Colts home games.

CAREER EXPERIENCE:

VANLEN EXI ENIENCE.				
1994	Texas A&M-Kingsville	Wide Receivers		
1995-1999	Texas A&M-Kingsville	Secondary		
2000	Texas A&M-Kingsville	Defensive Coordinator		
2001-2011	Chicago Bears	Southwest Area Scout		
2012	Chicago Bears	Director of Pro Scouting		
2013-2014	Kansas City Chiefs	Director of Player Personnel		
2015-2016	Kansas City Chiefs	Director of Football Operations		
2017-2021	Indianapolis Colts	General Manager		



PETE WARD CHIEF OPERATING OFFICER

Pete Ward is entering his 41st season with the Indianapolis Colts in 2021. Ward was promoted to chief operating officer in 2010 after serving as the club's senior executive vice president since 2001. His duties and experiences have been wide-ranging and diverse and touch all areas of the organization. Ward began his affiliation with the Colts in 1981 as a summer and seasonal intern in the team's public relations department. Following his graduation from the University of Virginia, he was hired as the club's administrative assistant. Ward was promoted to director of operations shortly after the team's arrival in Indianapolis in March 1984. He then was named vice president of administration in 1997. In addition to general administrative management,

Ward served as the point person for the team on the design and construction of Lucas Oil Stadium. In 2012, he was named the chairman of the Indiana University Melvin and Bren Simon Cancer Center development board, a 42-person panel charged with raising money for one of the nation's leading cancer centers. In addition, he serves on the boards of USA Football and the Indianapolis Zoo. Ward also served as the team's liaison with the City of Indianapolis as it hosted its first ever Super Bowl (XLVI). Ward and his wife, Lena, have a daughter, Mady, and a son, Sam. Ward was born in New Orleans and was raised in Carmel, Calif.



DAN EMERSON CHIEF LEGAL OFFICER

Dan Emerson has represented the Colts since March 1984, when the club moved to Indianapolis. He enters his sixth season as the team's chief legal officer after being named to the position in 2016. Prior to that, he served four years as vice president and general counsel and nine years as general counsel. For nearly 35 years, Emerson practiced law with the Indianapolis firm Bose McKinney & Evans, where he chaired the Employment Law and Sports and Entertainment Law groups, and served on the firm's executive committee. After graduating from Macalester College, where he played football and baseball, Emerson attended law school at Indiana University in Bloomington. He is a member of the Sports Lawyers Association, as well as the Indianapolis, Indiana, American,

Federal, and Seventh Circuit bar associations, and is a past Chairman of both the Indiana and Indianapolis Bar Associations' Labor and Employment Law sections. Emerson is listed in Best Lawyers in America and is a Distinguished Fellow of the Indianapolis Bar Foundation. He is also active in various community and nonprofit organizations and served as board chair of the Indiana Repertory Theatre. Born in Wichita Falls, Texas, he resides near Indianapolis with his wife, Ginny. They have two daughters, Emily (married to Brian Ferris) and Ashley (married to Kevin Gilles), and five grandchildren, Riley Gilles, Caroline Gilles, Cameron Gilles, Reagan Ferris, and Isla Ferris.



DAN LUTHER SPECIAL COUNSEL

Dan Luther enters his 19th season as special counsel to the Colts. Luther, a partner in the Chicago-based firm of Mayer Brown LLP, has represented Colts Owner & CEO Jim Irsay in legal matters since 1988 and represented the Colts in the negotiations that led to the construction of Lucas Oil Stadium. Luther was selected by his peers for inclusion in the 24th Edition of The Best Lawyers in America for his work in sports law and trusts and estates. He was also named the Best Lawyers' Chicago Sports Law "Lawyer of the Year" in both 2018 and 2020. Luther graduated magna cum laude from Georgetown University with a bachelor's degree in government and economics and a subsequent law degree. He was raised in Sayreville, N.J. Luther and his wife,

Cathy, have two adult children, Meg and Joe, and reside in River Forest, III.



EJ TOLENTINO CHIEF FINANCIAL OFFICER

EJ Tolentino is in his first season with the Colts as chief financial officer. He joined the Colts with 20 years of experience providing audit, risk management, strategic planning and consulting services for private and public clients and organizations. Most recently, he was a principal with CliftonLarsonAllen, where he served as leader of the firm's financial services group, as well as the Colts' outside auditor for 14 years. He previously worked as a senior associate with KPMG. A Hoosier native, Tolentino is a graduate of the Indiana University Kelley School of Business and a licensed Certified Public Accountant. Tolentino and his wife, Mandi, have two children, Olivia and Drew.



ROGER VANDERSNICK CHIEF SALES AND MARKETING OFFICER

Roger VanDerSnick enters his fifth season as the Colts' chief sales and marketing officer. VanDerSnick, an Indiana native and graduate of Rose-Hulman Institute of Technology, came to the Colts with more than 30 years of experience in the sales and marketing field. Before joining the Colts, he was with global sports marketing agency International Management Group (IMG), where he was the chief sales and marketing officer of IMG College for six years. In addition to driving significant annual sales growth, VanDerSnick developed and implemented IMG College's national sales platform, designed a regional sales management structure for 65 universities and implemented a CRM sales management system for the

325+ person sales and marketing organization. Before IMG, he spent five years at International Speedway Corporation in a variety of roles, including executive vice president and chief operating officer, senior vice president of marketing and business operations, and vice president and chief marketing officer. VanDerSnick was with NASCAR from 2000 to 2006, last serving as vice president of marketing. He participated in all strategic NASCAR initiatives, sponsorship sales, marketing plans, media rights negotiations, licensing and strategic new business initiatives. VanDerSnick also played an integral part in the sponsorship transition from the NASCAR Winston Cup Series to the NASCAR Sprint Cup Series. He began his career at Procter & Gamble in 1985 and held a number of manufacturing roles before transitioning into marketing. He earned all-conference honors as a football player at Rose-Hulman. VanDerSnick graduated cum laude with a degree in mechanical engineering. A board member of the Indy Chamber of Commerce, VanDerSnick has two daughters, Megan and Nicole, and resides in Indianapolis with his wife, Dawn.

COLTS ADMINISTRATION



Matthew Boothby Vice President of Information Technology



Steve Campbell Vice President of Communications



Larry Hall
Vice President of
Special Projects &
Historical Affairs



Lindsey HammondVice President of
Finance



Dave Knickerbocker Vice President of Content & Production



Ryan Lobsiger Vice President of Corporate Partnerships



Stephanie Pemberton Vice President of Marketing



Charlie Sungho Shin Vice President of Data Strategy & Analytics



Jim Van Dam Vice President of Ticket Sales & Service



FRANK REICH

HEAD COACH

JOINED COLTS: 2018 COACHING EXP: 16th year COLLEGE: Maryland

HOMETOWN: Freeport, N.Y.



Frank Reich enters his fourth season as head coach of the Indianapolis Colts, having been named to the post on February 11, 2018. He has 29 years of NFL experience both as a player (1985-1998) and a coach (2006-present) and rejoined the Colts after spending six years on the team's coaching staff from 2006-2011. Reich has led the Colts to the playoffs in two of his first three seasons at the helm and ranks tied for fourth in winning percentage among NFL head coaches who were hired since 2018. He has led the Colts to 28 wins over the last three seasons, which includes two years with 10-plus wins (2018-10, 2020-11).

The 2020 NFL season brought uncertainty amid a global pandemic. As teams adjusted to a virtual offseason and a vastly different look to training camp and the regular season, which included safety protocols implemented in team facilities and reduced fan capacity (or no fans in some cases) at games, Reich did not waver and led one of the league's youngest teams to an 11-5 record and a playoff berth. Indianapolis fell just short of advancing past the Wild Card round following a three-point loss on the road against Buffalo.

The Colts were just one of four teams to finish in the top 10 in overall defense (eighth) and offense (10th) in 2020. Indianapolis registered its third consecutive top-10 run defense (2018-20), marking the first time the team had accomplished that feat since 1975-77. The offensive line tied for the second-fewest sacks allowed and paved the way for rookie running back Jonathan Taylor to rank third in the NFL in rushing yards with 1,169. The Colts registered back-to-back seasons with a 1.000-vard rusher for the first time since 2003-05. Quarterback Philip Rivers ranked 10th in the league in passing yards (4.169) and passed Dan Marino (420) for the fifthmost touchdown passes in NFL history in the regular season finale against Jacksonville. The Colts also tied for the most Associated Press All-Pro selections (six) and First-Team All-Pro choices (four).

In 2019, the Colts finished with a 7-9 mark and registered a top-10 rushing attack for the first time since 2001 as Indianapolis boasted the league's seventh-ranked rushing offense (133.1 yards per game). Running back Marlon Mack finished the season with 1,091 yards on the ground to become the first Colts player to register a 1,000-yard rushing season since 2016. Continuity along the offensive line was key as Indianapolis was the only team in the NFL to start the same five offensive linemen in all 16 regular season games. The unit tied for the ninth-fewest sacks allowed in 2019.



In his first season at the helm, Reich led the Colts to the playoffs for the first time since 2014 after finishing with a 10-6 record. After starting the season with a 1-5 mark, the Colts won nine of their last 10 games and became just the third team in NFL history to start a season 1-5 and make it to the playoffs. What's more, Indianapolis was the second team in NFL history to start a season 1-5 and win a playoff

to start a season 1-5 and win a playoff game.

Reich became just the third head coach in team history to win a playoff game in his first year. He was named AFC Coach of the Year for the 2018 season by the NFL 101 Awards. The Colts finished the regular season ranked in the top 10 in offensive points per game (27.1) and defensive points allowed per game (21.5). They were just one of four teams to rank in the top 10 in both categories. Indianapolis also ranked seventh in the NFL in net offense (386.2 ypg.) and sixth in passing (278.8 vpg.). Defensively, the Colts were just one of three teams not to allow a 100-yard rusher in the regular season. The unit also forced at least one turnover in a league-high 15 regular season games. Linebacker Darius Leonard was named the 2018 Defensive Rookie of the Year. quarterback Andrew Luck was selected as the 2018 Comeback Player of the Year and Leonard and guard Quenton Nelson became the first pair of rookie teammates to earn Associated Press All-Pro honors since Gale Sayers and Dick Butkus did so with the 1965 Chicago Bears.

Reich spent the 2016-17 seasons as offensive coordinator of the Philadelphia Eagles and was instrumental in the team's Super Bowl LII championship following the 2017 season. Reich assisted with the development of quarterback Carson Wentz, whom the team selected in the first round (second overall) of the 2016 NFL Draft and is now reunited with him in Indianapolis.

The Eagles started the 2017 season in dominant fashion under the direction of Reich and his offense. Wentz started the first 13 games of the season, led the team to an 11-2 record and was in the running for NFL MVP after completing 265-of-440 passes for 3,296 yards with 33 touchdowns and only seven interceptions for a 101.9 passer rating. Philadelphia would face extreme adversity in a Week 14 contest at the Los Angeles Rams as Wentz suffered a season-ending knee injury toward the end of the third quarter.

Thrust into the spotlight for Wentz, who was

The 2018 Indianapolis Colts became just the third team in NFL history to reach the postseason after starting the year with a 1-5 record. The Colts also became the second team in league history to win a playoff game after starting 1-5.

leading the NFL in touchdown passes at the time of his injury, was veteran quarterback Nick Foles. Foles would start the final three contests of the regular season and guided the Eagles to a 2-1 record and a first round bye in the playoffs.

In postseason play, Foles led Philadelphia to underdog wins over the Atlanta Falcons in the NFC Divisional round, the Minnesota Vikings in the NFC Championship and the New England Patriots in Super Bowl LII for the team's first-ever Super Bowl championship. He was named Super Bowl MVP after completing 28-of-43 passes for 373 yards with three touchdowns and one interception for a 106.1 passer rating. Foles also caught a one-yard touchdown pass late in the second quarter and became the first quarterback in NFL history to throw for and catch a touchdown in a Super Bowl.

The Eagles boasted one of the NFL's best offenses in 2017. Philadelphia ranked in the top 10 in numerous categories, including yards per game (365.8 – seventh), rushing yards per game (132.2 – third), interception rate (1.60 – sixth), first downs per game (21.1 – fourth), third down percentage (41.74 – eight), fourth down percentage (65.38 – third), red zone percentage (65.45 – first), goal to go percentage (83.33 – third), average time of possession (32:41 – first) and points per game (28.6 – third).

In 2016, Reich helped then rookie Wentz make the transition from FCS-level North Dakota State to the pros. Wentz started all 16 games and completed 379-of-607 passes for 3,782 yards with 16 touchdowns and 14 interceptions for a 79.3 passer rating. He set a franchise and then-NFL rookie record for completions. Wentz also established Eagles rookie records in pass attempts, passing yards, completion percentage (62.4 percent), passing touchdowns and passer rating. He attempted 134 consecutive passes without an interception, marking the third-longest streak to begin a career in NFL history. Wentz registered the fifth-most passing yards in Eagles single-season history and NFL rookie history.

Prior to Philadelphia, Reich spent three seasons (2013-15) with the San Diego Chargers, serving the last two as offensive coordinator. He worked closely with Rivers who hit the 4,000-yard passing plateau in three-straight seasons for a total of 13,556 yards, marking the third-most passing yards

by an NFL quarterback during that span. Also during that span, Rivers threw 92 touchdowns, the fourth-highest total in the NFL, while compiling the third-most completions in the league (1,194) and recording the second-highest completion percentage (67.3).

During Reich's two seasons as San Diego's offensive coordinator, the Chargers ranked third in completions (822), fourth in completion percentage (66.2) and fifth in the NFL in net passing yards (8,869).

In 2015, Rivers led the league with a career-high and franchise-record 437 completions, while finishing second in the NFL with a career-high 4,792 passing yards. Reich's impact was immediately evident in his first season as the team's offensive coordinator in 2014, as Rivers became the first quarterback since 1960 to record a quarterback rating of at least 120.0 in five-consecutive games, all of which were Chargers wins.

Reich served as quarterbacks coach with the Chargers in 2013. In Rivers' first year working with Reich, he led the NFL with a career-high 69.5 completion percentage, while also matching his career-high 105.5 quarterback rating, which



Frank Reich became the third head coach in Colts history to win a playoff game in his first season at the helm joining Don McCafferty (12/26/70 vs. Cincinnati) and Jim Caldwell (1/16/10 vs. Baltimore).

ranked fourth in the league that season. Rivers completed 378-of-544 passes for 4,478 yards with 32 touchdowns and 11 interceptions.

Before his tenure in San Diego, Reich coached wide receivers for the Arizona Cardinals in 2012, where he worked with wide receiver Larry Fitzgerald. Fitzgerald caught 71 passes for 798 yards and four touchdowns en route to his seventh career Pro Bowl selection.

Reich spent the first six seasons (2006-2011) of his coaching career with the Colts as wide receivers coach (2011), quarterbacks coach (2009-2010), offensive assistant (2008) and coaching intern (2006-07). In Indianapolis, he was a member of teams that earned five playoff appearances, four AFC South Division titles, two AFC Championships, two Super Bowl appearances and one Super Bowl title.

In 2011, Reich led a wide receivers group that worked without Hall of Fame quarterback Peyton Manning, who missed the entire season due to injury. Despite playing with three different starting quarterbacks, Reich's two top wideouts, Pro Bowler Reggie Wayne and Pierre Garcon, were just one of two wide receiver duos in the NFL to each record 70-plus receiving yards. Wayne caught 75 passes for 960 yards and four touchdowns while Garcon compiled 70 receptions for 947 yards and six touchdowns.

From 2009-2010, Reich was the position coach for Manning. Under Reich's guidance, he completed 843-of-1,250 passes for 9,200 yards with 66 touchdowns and 33 interceptions for a 95.6 passer rating. Manning was named to Pro Bowls in both seasons. In 2009, Reich's first season as quarterbacks coach, Manning was named NFL MVP after completing 393-of-571 passes for 4,500 yards with 33 touchdowns and 16 interceptions for a 99.9 passer rating. His 68.8 completion percentage was the best of his 18-year NFL career.

Reich began his NFL coaching career in 2006 as a coaching intern with the Colts. After two seasons in that role, he was promoted to offensive assis-

tant in 2008

Reich enjoyed a 14-year playing career with the Buffalo Bills, Carolina Panthers, New York Jets and Detroit Lions after being selected by the Bills in the third round (57th overall) of the 1985 NFL Draft. Including postseason play, he played in 129 career games (22 starts) and completed 575-of-1,036 passes for 6,858 yards and 47 touchdowns.

He spent the first 10 years of his NFL career with the Bills, where he served as a backup to Hall of Fame quarterback Jim Kelly. During his time in Buffalo, Reich was a part of Bills teams that went to four-straight Super Bowls from 1990-1993, appeared in five AFC Championships and captured five division titles.

While Reich was rarely pressed into action during his nine years backing up Kelly, the former signal caller was called upon in the 1992 playoffs after Kelly sprained his right knee in the regular season finale and was forced to sit out the first two rounds. Despite having only attempted one pass in a postseason game prior to the 1992 season, Reich made his first postseason start in the 1992 Wild Card round and engineered the greatest comeback in NFL history. With the Bills trailing the Houston Oilers by 32 points early in the third quarter, Reich orchestrated five second half

touchdown drives, four of which were capped by touchdown passes, and led a game-winning field goal drive in overtime to defeat Houston, 41-38. Reich started the next week in a Divisional round win at Pittsburgh, and the Bills went on to make an appearance in Super Bowl XXVII.

A native of Freeport, N.Y., Reich attended Cedar Crest High School in Lebanon, Pa. He played collegiately at the University of Maryland from 1981-84 where he backed up Boomer Esiason before earning the starting job as a senior in 1984. As a senior, Reich rallied the Terrapins from a 31-0 deficit to defeat the Miami Hurricanes, 42-40. At the time, Maryland's victory over Miami marked the greatest comeback win in college football history and is now only second to Michigan State's 2006 35-point comeback over Northwestern.

Reich graduated from Maryland in 1984 with a business degree and earned Academic All-ACC honors as a senior.

After his 14-year playing career in the NFL, Reich retired in 1998 and decided to spend time with his family and join Reformed Theological Seminary in Charlotte, N.C. He graduated and led RTS for three years and then pastored a local church prior to his coaching career.



Indianapolis Colts	Coaching Intern
Indianapolis Colts	Offensive Assistant
Indianapolis Colts	Quarterbacks
Indianapolis Colts	Wide Receivers
Arizona Cardinals	Wide Receivers
San Diego Chargers	Quarterbacks
San Diego Chargers	Offensive Coordinator
Philadelphia Eagles	Offensive Coordinator
Indianapolis Colts	Head Coach
	Indianapolis Colts Indianapolis Colts Indianapolis Colts Arizona Cardinals San Diego Chargers San Diego Chargers Philadelphia Eagles

KNOT TODAY

In 2019, Frank and Linda Reich launched their nonprofit organization, kNOT TODAY with a mission to generate awareness, initiate prevention strategies, and assist in the development of innovative healing programs for sexually abused and exploited children.



As parents of three daughters and two granddaughters, they consider themselves blessed that they have not directly experienced the impact of child exploitation. However, in missionary and community service work, as well as helping friends and family cope with the trauma of this issue, they understand the significance of the problem.

In November of 2020, the Reich's opened their national headquarters located on the far eastside of Indianapolis. The 17,000 sq. ft. building will also be used as office and program space for a local service provider that works directly with teen survivors of sexual abuse, exploitation and trafficking.

"The start of the organization evolved when we first came to Indianapolis (in 2018)," said Linda Reich. "After speaking to community leaders and others in the community, we realized there was fragmentation, not enough support and not enough help. That's how kNOT TODAY got started. We're privileged to be able to develop something on a grand scale and do big things to be able to help children in our country."

"We have an opportunity to create massive awareness even though it's uncomfortable to talk about," said Frank Reich. "It must be brought to the attention of the public. Children being exploited in this way have long ripped our hearts. I really believe we have an opportunity to be a light. Our desire is to fight for every last child. They are hard discussions to have, but they need to be had. As the head

coach of the Indianapolis Colts, I want to win championships and rebuild the lives of these children, but it's all about having the right team of people. And if everyone does their part, we can make a change."



NFL 101 AFC COACH OF THE YEAR

Frank Reich was named the AFC Coach of the Year by the NFL 101 Awards for the 2018 season. He was honored at the 49th annual awards dinner on March 9, 2019, in Kansas City. The honor marked the fifth time a Colts coach won the award as Reich joined Ron Meyer (1987), Jim Mora (1999), Tony Dungy (2005) and Chuck Pagano/Bruce Arians (2012).

The nation's longest-running salute to professional football, the 101 Awards annually honor the outstanding achievements in the NFL based on votes by a selection committee comprised of 101 members of the national media. Founded in 1969, the 101 Awards has recognized many of the greatest players and coaches ever to take the field throughout NFL history.





THE GREATEST COMEBACK IN NFL HISTORY

As a quarterback with the Buffalo Bills, Frank Reich manufactured the greatest comeback in NFL history when he rallied the Bills from 32 points down to defeat the Houston Oilers in an AFC first round playoff game on January 3, 1993. Trailing 35-3 with 13:19 remaining in the third quarter, Reich led Buffalo to five consecu-

tive touchdowns to take a 38-35 lead. Houston converted a 26-yard field goal with 12 seconds remaining to bring the game into overtime. After Buffalo intercepted Houston quarterback Warren Moon, Reich and the Bills set up Steve Christie for his 32-yard game-winning field goal. Reich completed 21-of-34 passes for 289 yards, four touchdowns and one interception and finished with a 123.2 passer rating in the second half.



FROM SEMINARY TO SUPER BOWL

After a 14-year career in the NFL, Frank Reich retired in 1998 and decided to spend time with his family and join the Reformed Theological Seminary in Charlotte, N.C., eventually becoming a pastor. Reich always believed he wanted to be an NFL head coach and reflects on a coversation. with Bill Polian following his 1985 rookie season in which Polian said, "Frank, I want you to play as many years as you can. Then when you're finished playing. I want you to come coach with me because you're going to be a head coach in the NFL one day." Reich's father was a football coach, his mom was a coach and his brother. Joe Reich, is the head coach of the Wingate football program. Joining his family in the coaching ranks, Frank started his career as an intern with the Colts in 2006. He took his first full-time position in 2008 as the team's offensive assistant and eventually evolved into Indianapolis' quarterbacks coach (2009-2010) and wide receivers coach (2011). Reich spent a vear (2012) in Arizona before ioining the San Diego Chargers from 2013-15, the last two years spent as the team's offensive coordinator. He was hired by the Philadelphia Eagles as the offensive coordinator in 2016 and in just his second season at the helm, assisted the Eagles to their first Super Bowl championship in franchise history.

FRANK REICH JR. DAY

Frank Reich was honored by Lebanon County (Pa.) Commissioners proclaiming Sunday, February 18, 2018, as "Frank Reich Jr. Day" in the County of Lebanon. Although Reich was born in Freeport, N.Y., he graduated from Cedar Crest High School in Lebanon. The proclamation was in honor of his collegiate and professional playing career and his coaching career, which includes a Super Bowl championship with Philadelphia in 2017 and being named head coach of the Colts.

GETTING TO KNOW FRANK REICH

First concert: Al Jarreau. 1983

Biggest mentor: My Dad

Best football memory:

Obviously the comeback game playing for the Bills. It was a very special moment to share with your teammates and an entire city. Also, winning a world championship. In this business, that's the ultimate prize and that will always be a cherished memory.

What did you want to be growing up: I always wanted to be a football player and a coach. I grew up in a sports family. My mom and dad were high school teachers and coaches and my brother is a coach. That's just the way we roll in the Reich family.

What are your goals: The goals are all about the team. To get a chance to know players, reach out in the community and build relationships with a clear vision of where we are going to go.

What impresses you: Integrity

Are you superstitious: No. If I ever was, every superstition has been broken over time.

Favorite book: The Bible

Mornings or nights: Mornings

Phone calls or texts: Phone calls

Batman or Superman:

Superman

Guilty pleasure: Chocolate

What is most important to you: Family

COLTS COACHING HISTORY

REGULAR SEASON AND POSTSEASON

HEAD COACH	YEARS	RECORD	ASSISTANTS
Cecil Isbell *1 Walter Driskill	1947-49 1949	9-22-1 1-7	N. Campofreda; D. Edmunds; A. Hewlitt; J. Hunt; J. Taylor (1947); T. Stidman (1947-48); L. Defilippo (1948); B. Conk- right; W. Driskill; M. Michalske; C. O'Rourke (1949)
Clem Crowe	1950	1-11	J. Hunt; W. Millner; R. Pirro
Keith Molesworth	1953	3-9	O. Douglas; R. Richards; N. Wasylik
Weeb Ewbank	1954-62	61-52-1	R. Murphy; J. Thomas (1954); F. Cumiskey; C. Winner (1954-62); T. Hughes (1955); F. Lauterbur (1955-56); H. Ball (1956-62); J. Bridgers; B. Shaw (1957-58); D. McCafferty; J. Sandusky (1959-62)
Don Shula	1963-69	73-26-4	G. Marchetti; J. Mutscheller; B. Pellington (1963); C. Winner (1963-65); D. McCafferty; J. Sandusky (1963-69); B. Arnsparger; D. Bielski (1964-69); C. Noll (1966-68); B. Boyd (1969)
Don McCafferty *2 John Sandusky	1970-72 1972	26-11-1 4-5	L. Rymkus (1970); D. Bielski; B. Boyd; H. Bullough; J. Idzik; J. Sandusky (1970-72); B. (Red) Miller (1971-72)
Howard Schnellenberger	1973-74	4-13	R. Callahan; B. Franklin; D. Voris (1973); P. McCulley; G. Sefcik; G. Young (1973-74); D. Doll; F. Lauterbur;
*3 Joe Thomas	1974	2-9	J. Smith (1974)
Ted Marchibroda	1975-79	41-36	P. McCulley; J. Smith (1975-76); F. Lauterbur (1975-77); W. Dovell (1975-78); M. Baughan; G. Boutselis (1975-79); D. Bielski; E. Khayat (1977-79); R. Hawkins (1978); J. Symank; E. Zwahlen (1979)
Mike McCormack	1980-81	9-23	D. Bielski; G. Boutselis; J. Idzik; E. Khayat; J. Symank; J. Vitt; C. Weber; R. Wietecha (1980-81); B. Boyd; C. Powers (1981)
Frank Kush *4 Hal Hunter	1982-84 1984	11-28-1 0-1	B. Carson (1982); B. Valsente (1982-83); Z. Bratkowski; G. Cunningham; H. Hunter; R. Mann; R. Theder; R. Venturi; M. Westhoff (1982-84); G. Catavolos (1984)
Rod Dowhower	1985-86	5-24	S. Sidwell (1985); J. Becker; G. Catavolos; G. Hill; T. Lovat;
*5 Ron Meyer	1986	3-24	B. Matthews; C. Myers; K. Rowen; R. Venturi; T. Zupancic; J. Marshall (1986)
Ron Meyer *6 Rick Venturi	1987-91 1991	33-36 1-10	J. Becker; G. Hill; T. Lovat; J. Marshall; C. Myers; K. Rowen (1987-88); L. Burtnett; G. Catavolos; R. Venturi; T. Zupancic; G. Briner (1989); L. Kennan; D. Scarnecchia (1989-90); M. Jackson; B. Muir; B. Seely (1989-91); D. Ahrens; S. Croom; S. Furness (1991)
Ted Marchibroda	1997-95	32-35	A. Gibbs (1992); G. Catavolos; D. Painter; F. Peay; J. Rob-
ied Marchibroda	1992-95	32-33	A. Globs (1932), G. Catavolos, D. Palintel, F. Peay, J. Nob- ertson; B. Seely; R. Venturi (1992-93); N. Nicolau (1992-94); R. Blackledge; G. Huey; T. Zupancic; F. Bruney (1993-95); T. Batta; G. Blache; J. Johnson; H. Kuhlmann; J. Robinson; P. Thomas; V. Tobin (1994-95); L. Infante (1995)
Lindy Infante	1996-97	12-21	F. Bruney (1996); T. Batta; G. Blache; R. Blackledge; C. Bres- nahan; C. Davis; B. Geis; G. Huey; J. Johnson; H. Kuhlmann; J. Robinson; P. Thomas; T. Zupancic; J. Robertson (1997)
Jim Mora	1998-01	32-34	G. Blache; R. Tillman; T. Zupancic (1998); B. Arians (1998- 00); G. Catavolos; G. Huey; T. Marciano; T. Moore; H. Mudd; M. Murphy; J. Norvell; J. Pagano; K. Spencer; J. Torine (1998-01); V. Fangio; T. Grantham (1999-01); R. Howell (2000-01); J. Hufnagel (2001)

Tony Dungy	2002-08	92-33	C. Foerster (2002-03); D. Reynolds (2002-06); J. Caldwell; C. Christensen; R. Howell; G. Huey; R. Meeks; T. Moore; H. Mudd; M. Murphy; R. Purnell; J. Teerlinck; R. Thomas; J. Torine; A. Williams (2002-07); P. Metzelaars (2004-08); L. Frazier (2005-06); R. Perry; B. Teerlinck; C. Woods (2007-08); F. Reich (2008)
Jim Caldwell	2009-11	28-24	H. Mudd (2009); G. Huey; T. Moore (2009-10); C. Christensen; L. Coyer; R. Howell; P. Metzelaars; M. Murphy; R. Perry; F. Reich; R. Rychleski; B. Teerlinck; J. Teerlinck; R. Thomas; J. Torine; A. Williams (2009-11); J.B. Cooter; R. Prince; R. Turner (2010-11); D. Fitzsimmons; D.Walker (2011)
Chuck Pagano *7 Bruce Arians	2012-17	9-3 (Wins credited to Pagano)	R. Anderson (2012-15); B. Arians (2012); T. Berbenich (2013-17); J. Bettcher (2012); B. Boyer (2012-15); C. Christensen (2012-15); R. Chudzinski (2014-17); M. Drayton (2016-17); G. Emanuel; J. FitzGerald (2012-15); J. Gilbert; M. Gillhamer (2012-15); F. Giufre; H. Goodwin (2012); P. Hamilton (2013-15); J. Herrmann (2016-17); J. Hostler (2015-17); R. Howell; L. Hull (2016); H. Hunter (2013-15); D. Krein (2016-17); S. Lal (2017); M. Maalouf (2012); G. Manusky (2012-15); R. Marandino (2012-15); R. Mathis (2017); T. McMahon (2013-17); T. Monachino (2016-17); J. Philbin (2016-17); R. Podell (2017); J. Popovich (2017); A. Roberts (2012-15); B. Schottenheimer (2016-17); J. Singleton (2016-17); S. Terlecky (2016-17); D. Walker (2012-14); B. White; C. Williams (2012-15); G. Williams (2016-17)
Frank Reich	2018-20	29-22	K. Adams (2019-20); B. Baker (2020); D. Borgonzi; T. Boyles (2020); M. Brady; Z. Fakes (2019-20); D. DeGuglielmo (2018); M. Eberflus; P. Frazier; J. Gannon (2018-20); Mike Groh (2020); R. Howell; B. Johnson (2018); J. Johnson (2019-20); R. Jones; T. Manning (2018); R. Mathis (2018); D. McKenney; J. Michael (2019-20); D. Verstreet II; K. Patullo (2018-20); M. Phair (2018-19); R. Podell (2018-20); M. Raich (2020); T. Rathman (2018-20); F. Ross (2018-20); N. Sirianni (2018-20); C. Strausser (2019-20); G. Twyner (2018-19); B. Ventrone; A. Williams
*1 Succeeded Isbell for last e			*5 Succeeded Dowhower for last three games

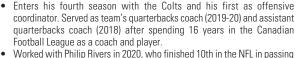
^{*2} Succeeded McCafferty for last nine games
*3 Succeeded Schnellenberger for last 11 games
*4 Succeeded Kush for last game

^{*6} Succeeded Meyer for last 11 games *7 Filled in for an ill Pagano for 12 games (Weeks 5-16)



MARCUS BRADY OFFENSIVE COORDINATOR

JOINED COLTS: 2018 COACHING EXP: 13th year COLLEGE: Cal State Northridge HOMETOWN: San Diego, Calif.



- Worked with Philip Rivers in 2020, who finished 10th in the NFL in passing yards (4,169). Rivers' completion percentage (68.0) was the second-best single-season mark in team history. In 2018, the Colts ranked sixth in the NFL in net passing yards per game (278.8) and second in passing touchdowns (39). Andrew Luck was named to the Pro Bowl and was the NFL Comeback Player of the Year.
- Won three Grey Cups (2009, 2010 and 2017) during his CFL career.
- Was offensive coordinator for the Toronto Argonauts from 2013-17.
 In 2017, the Argonauts won their first Grey Cup since the 2012 season.
- Began his coaching career with the Montreal Alouettes where he spent time as offensive coordinator/quarterbacks coach and receivers coach.
- Was Cal State Northridge's all-time leader in passing yards and touchdowns.
- Prior to coaching, played for seven years in the CFL with Montreal, Hamilton and Toronto and threw for 3,321 yards.

MATT EBERFLUS

DEFENSIVE COORDINATOR

JOINED COLTS: 2018 COACHING EXP: 30th year COLLEGE: Toledo HOMETOWN: Toledo, Ohio



- Enters his fourth season as defensive coordinator for the Colts. Has 29 years of coaching experience, including 12 seasons in the NFL.
- The Colts have finished in the top-10 in run defense in each of Eberflus'
 three seasons with the team, which is the first time the team has
 accomplished that feat since 1975-77. In 2020, he guided an Indianapolis
 defense that finished in the top-10 in total defense (eighth), rush defense
 (second), interception rate (eighth), takeaways (tied-fifth), points per game
 allowed (tied-10th) and safeties (tied-first).
- As linebackers coach for the Cowboys, Dallas boasted one of the league's best rushing defenses from 2016-17, including No. 1 overall in 2016.
- Prior to Dallas, he spent two seasons as the linebackers coach for the Cleveland Browns. In 2010, his unit had four of its starters finish in the top 10 on the team in tackles.
- Preceding his NFL coaching career, he spent eight seasons (2001-08) at Missouri and spent nine years (1992-2000) at his alma mater. Toledo.
- Was a four-year letterman and a three-year starting linebacker at Toledo. Inducted into the school's Athletic Hall of Fame in 2004.

BUBBA VENTRONE

SPECIAL TEAMS COORDINATOR

JOINED COLTS: 2018 COACHING EXP: 7th year COLLEGE: Villanova HOMETOWN: Pittsburgh, Pa.



- Enters his fourth season with the Colts after serving as the assistant special teams coach with the New England Patriots for three seasons (2015-17).
 He has 16 years of NFL experience as a player and coach.
- Coached George Odum (First Team) and Luke Rhodes (Second Team) in 2020, who became the first Indianapolis special teams players to earn All-Pro recognition since 2014. In 2019, the Colts led the NFL and set a single-season franchise record for punt return average (17.4). In 2018, Indianapolis ranked first in the NFL in punt return average allowed (4.4).
- In 2017, New England ranked third in the NFL in kickoff return average allowed (18.9) and fourth in punt return average allowed (4.6).
- Won Super Bowl LI with the Patriots following the 2016 season.
- Prior to coaching, spent 10 years in the NFL as a player with the 49ers, in 97 career games and totaled 13 tackles, one forced fumble, two fumble

Browns, Patriots and the New York Jets. Played in 97 career games and totaled 13 tackles, one forced fumble, two fumble recoveries and 57 special teams stops. Was named a Pro Bowl alternate in 2011.

• Was a three-time Atlantic 10 All-Academic Team honoree at Villanova.



KLAYTON ADAMS

TIGHT ENDS

COACHING EXP: 17th year COLLEGE: Boise State



- Is in his third season with the Colts and his first as the club's tight ends coach. Has 16 years of coaching experience, including 14 at the collegiate level with Colorado, San Jose State, Sacramento State, Western Washington and his alma mater, Boise State.
- In 2020, the Colts tied for the second-fewest sacks allowed in the league. Quenton Nelson (First Team) and Ryan Kelly (Second Team) both earned Associated Press All-Pro and Pro Bowl honors.
- From 2016-17, coached an offensive line that assisted running back Phillip Lindsay in becoming the first player in Colorado history to register 1,000 rushing yards in back-to-back seasons.
- Coached two-time John Mackey Award watch list member Rvan Otten to Honorable Mention All-America recognition at San Jose State.
- Lettered twice at center on Boise State's 2003 and 2004 WAC championship teams that had a combined 24-2 record.

BRIAN BAKER **DEFENSIVE LINE** JOINED COLTS: 2020 COACHING EXP: 38th year **COLLEGE:** Maryland HOMETOWN: Baltimore, Md.

- Enters his second season as the defensive line coach for the Colts. Has 37 years of coaching experience, including 20 seasons at the NFL level.
- In 2020, he worked with DeForest Buckner, who earned Associated Press First Team All-Pro honors and set the single-season franchise record for most sacks by a defensive tackle (9.5).
- Served as the associate head coach/defensive line coach at Alabama (2019) following three seasons as the defensive line coach at Mississippi State (2016-18) and one year as an assistant at Covenant Christian Academy (2015).
- Has coached eight Pro Bowlers in 20 NFL seasons as an assistant coach with Indianapolis (2020), Washington (2014), Cleveland (2013), Dallas (2011-12), Carolina (2009-2010), St. Louis (2006-08), Minnesota (2001-05), Detroit (1997-2000) and San Diego (1996). Also guided three All-America selections in 16 seasons as a collegiate assistant coach.
- Has additional collegiate experience at Georgia Tech (1987-95), Army (1986) and his alma mater, Maryland (1984-85).
- Played outside linebacker at Maryland from 1980-83 and helped the Terps win the ACC championship in 1983.

DAVE BORGONZI LINEBACKERS JOINED COLTS: 2018 **COACHING EXP: 16th year COLLEGE:** Amherst HOMETOWN: Everett, Mass.

- Is in his fourth season with the Colts as linebackers coach. Has 15 years of coaching experience, including seven seasons with the Tampa Bay Buccaneers and Dallas Cowbovs.
- Coached Darius Leonard, who has earned Associated Press All-Pro honors in three consecutive seasons (2018-20). In 2018, Leonard led the NFL in tackles (163) in addition to being voted the NFL Defensive Rookie of the
- Helped with a 2016 Buccaneers defense that forced 29 takeaways, the third-highest mark in the league, including 17 interceptions, tied for the fourth-most in the NFL.
- Worked on the defensive side of the ball for Dallas in his first two years before moving to offense in 2013 and assisting the unit to a fifth place finish in the league in total points scored.
- Before coaching in the NFL, spent five years coaching at the collegiate level at Harvard and Syracuse.

TYLER BOYLES ASSISTANT TO THE HEAD COACH

JOINED COLTS: 2020 **COACHING EXP: 9th year** COLLEGE: Shawnee State/ Eastern Kentucky/Middle Tennessee State HOMETOWN: Raceland, Kv



- Enters his second season with the Colts as assistant to the head coach. following seven seasons coaching in the collegiate ranks.
- Spent five years at Middle Tennessee State as the school's offensive quality control coach (2017-19) and graduate assistant (2015-16).
- Served as the quarterbacks coach and director of football operations at LaGrange College in 2014 and began his coaching career in 2013 as an offense/football operations intern at Eastern Kentucky.
- Played guard on the Shawnee State basketball team and was voted team captain for two years. He received the 2013 Mid-South Conference Champions of Character award and was a three-time Academic All-Conference choice.
- Graduated from Shawnee State with a bachelor's degree in mathematical

science. Also earned master's degrees from Eastern Kentucky and Middle Tennessee State.





- Enters his fourth season with the Colts and his third as the club's assistant strength and conditioning coach. He assists with all aspects of sports performance and the strength and conditioning program.
- Before Indianapolis, served as a strength and conditioning graduate assistant at his alma mater. Ball State, from 2015-17.
- Played tight end for five years (2009-2013) at Ball State and totaled 130 receptions for 1,185 yards and nine touchdowns. Earned First Team All-MAC twice (2012, 2013) and Capital One First Team Academic All-America honors in 2013.
- Graduated from Ball State with a degree in exercise science and a master's in sport administration. Is CSCS, USAW and FMS certified.

PARKS FRAZIER

ASSISTANT QUARTERBACKS

JOINED COLTS: 2018 COACHING EXP: 7th year **COLLEGE:** Murray State **HOMETOWN:** Corinth, Miss.



- Enters his fourth season with the Colts and his first as assistant quarterbacks coach after being promoted from offensive quality control coach. He spent his first two years as assistant to the head coach, providing assistance to Frank Reich by preparing the weekly practice plan, call sheets, scripts and assisting with the scout team.
- Served two seasons (2016-17) as an offensive graduate assistant at Arkansas State and helped lead the team to an 8-5 record and a Cure Bowl win in his first season.
- Spent 2015 at Middle Tennessee State as a quality control coach and the spring of 2015 at Samford as their defensive quality control coach.
- Played three seasons (2012-14) at Murray State following one season at Northeast Mississippi Community College.

MIKE GROH WIDE RECEIVERS

JOINED COLTS: 2020 COACHING EXP: 22nd year **COLLEGE:** Virginia

HOMETOWN: Charlottesville, Va

- Enters his second season with the Colts as wide receivers coach. Has 21 years of coaching experience, including three years with Philadelphia as offensive coordinator (2018-19) and wide receivers coach (2017).
- In 2020, he mentored Zach Pascal, who tallied career highs in receptions (44) and receiving yards (629) while tying his career-high in touchdown receptions (five).
- Has additional NFL experience with the Los Angeles Rams (2016), Chicago Bears (2013-15) and New York Jets (2000) where he began his NFL coaching career.
- Spent 12 seasons in the collegiate coaching ranks with Alabama (2009. 2011-12), Louisville (2010) and Virginia (2001-08).
- Was a two-year starting quarterback at Virginia from 1994-95 and played in the World League with the Rhein Fire in 1997.

JOE HASTINGS

ASSISTANT SPECIAL TEAMS

JOINED COLTS: 2021 **COACHING EXP: 6th year** COLLEGE: Washburn HOMETOWN: Wichita, Kan.



O

- Joins the Colts in his first season as assistant special teams coach. Has five years of coaching experience as well as two seasons in player personnel.
- Spent six seasons in the collegiate ranks with Mississippi (2020), Indiana State (2018-19) and Michigan (2015-17).
- · Started his post-playing career working in pro personnel with the Eagles
- Played three seasons in the NFL with the Miami Dolphins (2013) and San Francisco 49ers (2011-13).
- Competed in 34 games at Washburn University (2005-2010) and accumulated 119 receptions for 2,033 yards and 17 touchdowns.



RICHARD HOWELL

HEAD STRENGTH AND CONDITIONING

JOINED COLTS: 2000 COACHING EXP: 28th year COLLEGE: Davidson HOMETOWN: Bladenboro, N.C.

- Is in his 22nd season on the Colts strength staff and his fourth as head strength and conditioning coach.
- Also assisted in coordinating player development programs, one of which was honored by the NFL in 2009 as the league's Outstanding Financial Education Program.
- Previously served as a graduate assistant at the University of North Carolina and was the head strength and conditioning coach for the Barcelona Dragons of NFL Europe in 1999.
- Started his coaching career as an assistant coach at his alma mater, Davidson, from 1994-98 and spent the summer of 1997 as an intern in the Carolina Panthers scouting department.

JERROD JOHNSON

OFFENSIVE QUALITY CONTROL



- Enters his third season with the Colts and his second as offensive quality control coach. In 2019, he served in the Bill Walsh Diversity Coaching Fellowship role.
- From 2015-18, served on the coaching staff at St. Thomas High School in Houston, Texas. He was the assistant head coach/offensive coordinator for two seasons (2017-18).
- In 2017, participated in the Bill Walsh Diversity Coaching Fellowship with the San Francisco 49ers during training camp.
- His NFL playing career included time with Dallas, Baltimore, Chicago, Seattle, Pittsburgh and Philadelphia. Also spent time with the Montreal Alouettes of the CFL and the Sacramento Mountain Lions of the UFL. He was the No. 1 overall selection of the 2011 UFL Draft.
- Collegiately, played in 37 career games at Texas A&M from 2006-2010 and completed 650-of-1,109 passes for 8,011 yards
 with 67 touchdowns. Is the program's all-time leader in attempts, completions, passing yards and passing touchdowns.

RUSTY JONES

DIRECTOR OF SPORTS PERFORMANCE

JOINED COLTS: 2018
COACHING EXP: 34th year
COLLEGE: Springfield College
HOMETOWN: Berwick, Maine



- Is in his fourth season with the Colts as director of sports performance.
 Has 31 years of NFL experience with the Colts (2018-20), Bears (2005-2012) and Bills (1985-2004).
- Was named the recipient of the 2016 NFL Strength and Conditioning Lifetime Achievement award.
- Was named the 2006 National Professional Strength and Conditioning Coach of the Year by the Professional Football Strength and Conditioning Coaches Society in February of 2007.
- One of the most well-respected strength, conditioning and nutrition experts in the business. His philosophy focuses on specific nutritional and workout programs for each player to maximize performance and maintain health.

NOBLE LANDRY

STRENGTH AND CONDITIONING ASSISTANT

JOINED COLTS: 2019 COACHING EXP: 3rd year COLLEGE: Denison University HOMETOWN: Long Beach, Calif.



- Is in his third season with the Colts and his first as strength and conditioning assistant. He assists with all aspects of sports performance and the strength and conditioning program.
- Spent his first two seasons (2019-20) as the team's strength and conditioning intern.
- Prior to Indianapolis, he served as a strength and conditioning intern with Ohio State, primarily working with the men's basketball team.
- Graduated from Denison University with a bachelor's degree in health, exercise, and sports studies. He also received his master's in applied exercise science: sports performance training from Concordia University Chicago. Is CSCS, FMS and CPR/AED certified.





- Joins the Colts in his first season as assistant offensive line coach. Has four years of coaching experience, including one season in the NFL.
- Most recently served as an offensive analyst at Arizona State (2018-20).
- Spent one season (2016) with the Bears as their assistant offensive line coach.
- Prior to coaching, he had a 16-year NFL playing career and appeared in 241 games (238 starts) in his time with the Tennessee Titans (2006-09), New York Jets (1998-2005) and Seattle Seahawks (1994-97).
- Was a seven-time Associated Press All-Pro (1998-2002, 2004, 2008) and was voted to eight Pro Bowls (2000-05, 2009-10).
- A member of the Pro Football Hall of Fame Class of 2019.
- · Named to the NFL's All-Decade Team of the 2000s.

APPLIED SPORTS SCIENCE/ CONDITIONING JOINED COLTS: 2018 COACHING EXP: 37th year COLLEGE: Springfield College/ Mississippi State HOMETOWN: Dover, N.H.

- Is in his fourth season with the Colts and his first as applied sports science/conditioning. He has over 30 years of coaching experience in the NHL with the Buffalo Sabres, Hartford Whalers and Pittsburgh Penguins.
- Was named the first full-time head strength & conditioning coach in the NHL when he joined the Penguins in 1985.
- Served as a founding coach/sports performance specialist strength & conditioning coach at CoachMePlus. He worked with sports performance programs across professional leagues to discuss programs and offer advice.
- In July of 1995, was named the first-ever head strength & conditioning coach of the Sabres and held that position until 2015.
- Earned a master's degree from Mississippi State and a bachelor's from Springfield College.

SCOTT MILANOVICH

QUARTERBACKS

JOINED COLTS: 2021 COACHING EXP: 18th year COLLEGE: Maryland HOMETOWN: Butler, Pa.



- Joins the Colts in his first season as quarterbacks coach. Has 17 years of coaching experience, including three seasons in the NFL.
- Most recently was named head coach of the CFL's Edmonton Football Team before the season was cancelled due to COVID-19.
- Served as the quarterbacks coach for Jacksonville from 2017-19 following five seasons (2012-16) as the head coach for the Toronto Argonauts.
- In 2012, he earned Coach of the Year honors and led the team to a Grey Cup championship.
- Served in multiple roles with the Montreal Alouettes from 2007-2011 and helped the team win the Grey Cup in 2009 and 2010.
- Collegiately, he set Maryland career records in pass attempts (982), completions (650), passing yards (7,301) and passing touchdowns (49).

SCOTTIE MONTGOMERY

RUNNING BACKS

JOINED COLTS: 2021 COACHING EXP: 16th year COLLEGE: Duke HOMETOWN: Shelby, N.C.



- Joins the Colts in his first season as running backs coach. Has 15 years of coaching experience, including three seasons in the NFL.
- From 2019-20, he served as the offensive coordinator/quarterbacks coach at Maryland.
 - Was head coach at East Carolina University for three seasons (2016-18) and in 2017, he led the team to the fifth-best passing yardage total (3,815) in program history.
- Coached at his alma mater, Duke during two different stints (2006-09, 2013-15).
- Served as a wide receivers coach with the Pittsburgh Steelers from 2010-12 and guided Hines Ward, Mike Wallace and Antonio Brown.

Prior to coaching, he spent time in the NFL as a player with the Oakland

Raiders (2003) and Denver Broncos (2000-02) and recorded 16 receptions for 160 yards and one touchdown as well as five carries for 32 yards. He also added 15 kickoff returns for 370 yards.



DAVID OVERSTREET II

ASSISTANT DEFENSIVE BACKS

JOINED COLTS: 2018
COACHING EXP: 7th year
COLLEGE: Missouri
HOMETOWN: Dallas, Texas

- Is in his fourth season with the Colts and his first as assistant defensive backs coach. Spent his first three seasons with the team as a defensive quality control coach. Has three years of coaching experience at the collegiate level at Holmes (Miss.) Community College and Garden City (Kan.) Community College.
- The Colts defense has finished in the top-10 in run defense in each of the last three seasons, which is the first time the team has accomplished that feat since 1975-77.
- In 2017, Garden City registered an 8-4 overall record and made an appearance in the CHAMPS Heart of Texas Bowl.
- In 2016, the Broncbusters registered a perfect 11-0 record and won the NJCAA Football Championship Game in the El Toro Bowl.
- Prior to coaching, he was a four-year starter at Missouri where he played both free and strong safety from 2002-2006.
 Earned First Team All-Big 12 recognition in 2006.



- Enters his second season with the Colts as special defensive assistant/ assistant defensive line coach. Has over 20 years of coaching experience and was most recently with the St. Louis BattleHawks of the XFL.
- Has 17 years of NFL experience with Indianapolis (2020), Cincinnati (2018), Detroit (2014-17), Arizona (2007-2012) and Pittsburgh (2002-06).
- In 2020, he worked with DeForest Buckner, who earned Associated Press First Team All-Pro honors and set the single-season franchise record for most sacks by a defensive tackle (9.5).
- From 2014-17, the Lions defense ranked in the top-10 in the NFL in yards per game allowed and rushing yards per game allowed.
- Served as an offensive assistant with the Steelers and was a member of Pittsburgh's Super Bowl XL championship team.
- Has 10 years of collegiate coaching experience at Westminster College (1993-94), Robert Morris (1996-98, 2000-02), Glenville State (1999) and Duquesne (2013).



- Joins the Colts in his first season as cornerbacks coach. Has 14 years of coaching experience, including three seasons in the NFL.
- Spent seven seasons in the collegiate coaching ranks with Appalachian State (2020), Valdosta State (2016), Florida (2015), Jacksonville (2012-14) and Bethel (2011).
- From 2017-19, he served as the assistant defensive backs coach for the Washington Football Team. In 2017, the team allowed the thirdlowest completion percentage (57.6) in the NFL.
- While the defensive coordinator at Valdosta State in 2016, he coached current Colts cornerback Kenny Moore II, who earned First Team All-America honors from the American Football Coaches Association.
- Prior to coaching, he lettered three times in baseball at South Florida.

CHRIS STRAUSSER

OFFENSIVE LINE

JOINED COLTS: 2019 COACHING EXP: 33rd year COLLEGE: Chico State HOMETOWN: Cleveland, Ohio



- Enters his third season with the Colts as the team's offensive line coach. Has 32 years of coaching experience, including 28 years at the collegiate level.
- In 2020, the Colts tied for the second-fewest sacks allowed in the league.
 Quenton Nelson (First Team) and Ryan Kelly (Second Team) both earned
 Associated Press All-Pro and Pro Bowl honors.
- Spent two seasons working with Denver's offensive line and guided a unit that tied for the 10th fewest sacks allowed in the NFL (34.0) in 2018.
- Prior to Denver, coached the offensive line at the collegiate level for 19 seasons and was the associate head coach/offensive line coach at Washington from 2014-16.
- Spent 12 years at Boise State coaching in a variety of roles. He also spent a combined 16 seasons at Washington (2014-16), Colorado (2006), Portland State (1993-94, 2000), Foothill College (1997-99), San Jose State (1995-96), Sonoma State (1992), Oregon State (1990-91) and Menlo College (1989).





- Joins the Colts in his first season as senior offensive assistant. Has 10 years of coaching experience, including eight seasons in the NFL.
- Served in a variety of roles in Philadelphia from 2013-20, including passing game coordinator/quarterbacks (2020), quarterbacks coach (2018-19), offensive quality control/assistant quarterbacks coach (2016-17) and offensive quality control coach (2013-15).
- Guided Carson Wentz to single-season franchise records in completions (388 in 2019), completion percentage (69.6 percent in 2018), passing yards (4,039 in 2019) and passing touchdowns (33 in 2017).
- Spent two seasons (2011-12) as a graduate assistant/quarterbacks coach at Tulsa.
- Played collegiately at Marshall (2009-2010) and Butler (Kan.) Community College (2007-08) and helped Butler win national championships in 2007 and 2008.

ALAN WILLIAMS

SAFETIES



- Enters his fourth season with the Colts as safeties coach. Prior to Indianapolis, he spent four seasons (2014-17) as the defensive backs/ safeties coach with the Detroit Lions. He has 29 years of coaching experience, including 20 seasons in the NFL.
- In 2020, the Colts defense ranked sixth in the NFL in passes defensed (78) and tied for seventh in interceptions (15).
- In 2017, the Lions posted the fourth-most interceptions in the NFL (19) while tying for the league lead in interceptions returned for touchdowns.
- As the defensive coordinator for the Vikings from 2012-13, Minnesota tied for seventh in sacks (85.0) and ninth in tackles for loss (91.0).
- Previously spent a decade coaching the Colts secondary (2002-2011) and was part of a franchise that earned nine-consecutive playoff berths, culminating in a Super Bowl XLI championship.
- Began his NFL coaching career with Tampa Bay under Tony Dungy in 2001.





ED DODDS

ASSISTANT GENERAL MANAGER

JOINED COLTS: 2017 NFL EXP: 19th year



- Enters his 19th year in the NFL, his fifth season with the Colts and his fourth as assistant general manager. Prior to Indianapolis, he spent 10 seasons (2007-2016) with the Seattle Seahawks.
- In 2021, Dodds assisted with the signing of free agent Eric Fisher, the trade for Carson Wentz and the seven-man draft class that featured first-rounder Kwity Pave.
- In 2018, assisted with a draft class which included First Team All-Pros, Quenton Nelson (sixth overall) and Darius Leonard (36th overall).
- Served as Seattle's senior personnel executive and was responsible for evaluating both college and pro talent.
- With Seattle, was part of six winning seasons, five NFC West titles and 10 playoff wins in addition to two Super Bowl appearances (one win).
- Also spent time with the Raiders and his alma mater, Texas A&M-Kingsville.

MIKE BLUEM

DIRECTOR OF FOOTBALL ADMINISTRATION

JOINED COLTS: 2012 NFL EXP: 27th year



- Enters his 10th season with the Colts as the team's director of football administration and his 27th year in the NFL.
- Primary responsibilities include negotiating player contracts, managing the salary cap and player budgets, keeping the club in compliance with the Collective Bargaining Agreement and NFL player personnel rules.
- Spent 17 seasons with the Broncos beginning in 1995 as a college scouting assistant. Served in that capacity during Denver's back-to-back championships in Super Bowl XXXII and Super Bowl XXXIII.
- Served as a member of the NFL Management Council Club Services Committee from 2004-2014 and was invited to the 2014 NFL Career Development Symposium.

MOROCCO BROWN

DIRECTOR OF COLLEGE SCOUTING

JOINED COLTS: 2017 NFL EXP: 21st year



- Is in his fifth year with the Colts as the team's director of college scouting. Has 20 years of NFL experience.
- Served as the vice president of player personnel for Cleveland (2014-15) following his role as director of player personnel for Washington (2008-2013) and director of pro personnel for Chicago (2001-07).
- Was an assistant scout for Washington in 2000 and originally entered the NFL in the spring of 2000 as a scouting intern with the Colts.
- Was a four-year letterman at North Carolina State and led the Wolfpack in tackles for three straight seasons, twice earning All-ACC honorable mention recognition.
- A native of Hampton, Va. and graduated from N.C. State in 1999.

KEVIN ROGERS

DIRECTOR OF PLAYER PERSONNEL

JOINED COLTS: 2001 NFL EXP: 21st year



- Enters his 21st season with the Colts and his second as director of player personnel. He spent six seasons as the director of pro personnel following four years as the associate director of pro personnel from 2010-13.
- Initially joined the Colts as an operations intern during the team's 2001 training camp. Was a scouting assistant from 2001-05 and a pro scout from 2006-09. Was part of two Super Bowl teams as a pro scout, including the Colts' Super Bowl XLI championship.
- Graduated from Villanova University in 2001 with a bachelor's degree in finance and was a quarterback on the Wildcats football team.
- His father, Kevin Rogers Sr., has nearly 30 years of coaching experience at both the college and pro level and coached Brett Favre.

TODD VASVARI

SENIOR PLAYER PERSONNEL SCOUT

JOINED COLTS: 1998 NFL EXP: 27th year



- Enters his 24th season with the Colts and his sixth as the club's senior player personnel scout. From 2012-15, he served as the team's assistant director of college scouting.
- Served as Indianapolis' eastern regional scout from 2006-2011 following a stint as an area scout. Also worked as an area scout with the Carolina Panthers (1995-97) prior to joining the Colts.
- Worked three training camps (1989-1991) as an equipment assistant with Buffalo and then worked as a substitute teacher and assistant football coach at his alma mater, Phillipsburg (N.J.) High School, from 1992-94.
- Played tight end and earned a bachelor's degree in economics from Bloomsburg University in 1991.



BRIAN DECKER

DIRECTOR OF TEAM DEVELOPMENT

JOINED COLTS: 2017 NFL EXP: 7th year



- Enters his fifth season with the Colts and his second as director of team development. He spent two years as the team's director of player development after getting his start in the NFL with the Browns.
- Has consulted in all major professional sports on the selection and development of athletes.
- A military veteran who retired after 22 years of service and achieved the rank of Lieutenant Colonel in the Special Forces. His last assignment was commander of special forces assessment and selection.
- Oversaw the development and execution of the talent acquisition strategy to select future Green Berets.
- Graduated from Eastern Kentucky and then earned his master's degree in Defense Analysis from the Naval Postgraduate School.

JON SHAW DIRECTOR OF PRO SCOUTING

JOINED COLTS: 2006 NFL EXP: 16th year



- Enters his 16th season with the Colts and his second as director of pro scouting after spending two seasons as assistant director of pro scouting (2018-19). In his role, he analyzes talent from other NFL rosters and practice squads as well as scouts future opponents.
- Spent six seasons (2011-17) as the Colts' pro scout/special projects following six years (2006-2011) as the team's scouting assistant. In 2011, he also served as a defensive assistant along with his scouting responsibilities.
- In 2006, earned his start with the team as the football operations intern.
- Was a four-year starter at defensive back for St. Lawrence University, lettered in lacrosse and graduated with a major in biology and a minor in sport studies.

JOEY ELLIOTT

PRO SCOUT

JOINED COLTS: 2017 NFL EXP: 6th year



- Enters his sixth season with the Colts as a pro scout and works daily with the pro personnel department to manage the current roster, weekly workouts and advance scout opponents. In addition to his pro responsibilities, he scouts and fosters relationships with the Canadian Football League.
- Spent the previous six seasons in the CFL as a scout (2015) and player (2010-14). In 2015, served as the eastern scout for the Ottawa RedBlacks and covered the Big Ten, MAC and SEC conferences.
- Played five seasons as a quarterback with the RedBlacks (2014), BC Lions (2013) and Winnipeg Blue Bombers (2010-12). Also spent time with the Philadelphia Eagles during the 2010 offseason.
- Played collegiately at Purdue (2005-09) and was a team co-captain in 2009.

MATT TERPENING

ASSISTANT DIRECTOR OF COLLEGE SCOUTING

JOINED COLTS: 1998 NFL EXP: 24th year



- Is in his 24th season in the Colts scouting department and his sixth as the team's assistant director of college scouting.
- Spent three years (2013-15) as a national scout prior to 13 seasons with the team as an area scout.
- Graduated from Xavier University in 1998 with a bachelor's degree in sports management and was a member of the Xavier basketball team that reached the NCAA tournament in 1997 and 1998. The Musketeers also captured the Atlantic-10 Conference Tournament championship in 1998.
- Was a ball boy for the Colts in high school and served as a summer intern in the team's public relations office in 1997. His father, Bob, is a former Colts executive vice president.

ANTHONY COUGHLAN

AREA SCOUT

JOINED COLTS: 2017 NFL EXP: 5th year



- Is in his fifth season with the Colts and his second as an area scout with a
 focus on the Southwest region. He previously spent two years as the
 team's college scouting coordinator after joining Indianapolis as a player
 personnel assistant in 2017.
- Prior to his role with the Colts, he worked as a recruiting assistant at Ohio State for the 2016 season.
- In 2015, served as a public relations intern for the Kansas City Chiefs after graduating from Ohio State with a degree in strategic communication.
- As an undergraduate student, worked as a student manager for the football program for one season and as a cornerbacks and special teams intern for two seasons.



MIKE DERICE

AREA SCOUT

JOINED COLTS: 2012 NFL EXP: 10th year



- Enters his 10th season with the Colts and his ninth as an area scout with a focus on the Northeast region.
- He began his tenure in Indianapolis as a scouting assistant in 2012.
 Prior to joining the Colts, served as the director of football operations (2009-2012) and special assistant to the athletics director (2008-09) at his alma mater, Stony Brook University.
- Competed as a cornerback with the Seawolves prior to graduating with a bachelor's degree in health care management.
- A pativo of Procklyp N V
- A native of Brooklyn, N.Y.

CHAD HENRY

AREA SCOUT

JOINED COLTS: 2016
NFL EXP: 25th year



- Enters his sixth season with the Colts as an area scout after spending 20 years in various college scouting roles with the Detroit Lions.
- In May of 1996, received his bachelor's degree from Indiana University
 of Pennsylvania in English and completed his master's work in labor and
 industrial relations from the same school in May 1998.
- Was an undergraduate assistant coach at IUP upon transferring there in the spring of 1994.
- Although side effects from a bout with cancer during high school ended his
 promising playing career prematurely, he continued in football as a student
 assistant at Penn State from 1991-93.
- Is active with the charitable organization Homeboys Foundation.

TYLER HUGHES

AREA SCOUT

JOINED COLTS: 2015 NFL EXP: 7th year



- Enters his seventh season with the Colts and his third as an area scout.
- Previously served as the team's NFS Scout from 2017-18.
- From 2015-16, he was a personnel assistant for the team.
- Graduated from SUNY Cortland with a degree in sport management. He was a member of the Red Dragons football team for three years playing quarterback.

CHRIS McGAHA

AREA SCOUT

JOINED COLTS: 2010 NFL EXP: 12th year



- Enters his 12th year with the Colts and his fifth as an area scout with a focus on the West Coast.
- From 2015-16, served as the team's National Football Scouting representative at the annual NFL Scouting Combine.
- Spent two seasons (2013-14) as a personnel assistant following one year (2012) as assistant to the general counsel and director of football administration.
- Began his career as a marketing intern with the organization from 2010-11.
- Graduated from Indiana University with a bachelor's degree in sport marketing and management. Also graduated from law school at Indiana University in Indianapolis.

JAMIE MOORE

AREA SCOUT

JOINED COLTS: 2006 NFL EXP: 16th year



- Is in his 16th season in the Colts scouting department and his 13th as an area scout with a focus on the Southeast region.
- Served as a Colts scouting assistant from 2006-08
- Previously spent time as a recruiting assistant at Ball State from 2004-05.
- Was a football operations/player personnel intern with the Buffalo Bills in the summer of 2005.
- Was a defensive back at Tiffin University where he graduated with a bachelor's degree in sport management.



MIKE LACY

NES SCOUT

JOINED COLTS: 2016 NFL EXP: 6th year



- Is in his sixth season with the Colts and his third as NFS Scout. Also served as a player personnel scout (2018), scouting assistant (2016-17) and summer operations intern (2015).
- Serves as the team's National Football Scouting representative at the annual NFL Scouting Combine and focuses on timing, testing and grading players within the states of Indiana, Ohio and Michigan.
- Prior to the Colts, spent one season as the quarterbacks and wide receivers coach at Greece Arcadia High School in Rochester, N.Y.
- Spent time working as a player personnel assistant for the Arena Football League's Philadelphia Soul while finishing his sport management degree from SUNY Cortland in the spring of 2015.

MITCH CHESTER

COLLEGE SCOUTING COORDINATOR/ TRAVEL COORDINATOR

JOINED COLTS: 2018 NFL EXP: 4th year



- Enters his fourth season with the Colts and his second as college scouting coordinator/travel coordinator. He spent two years (2018-19) as the team's football operations assistant.
- Was a football operations intern for the Colts during the 2017 offseason and a remote game charter for the Cleveland Browns from 2015-17.
- Coached Division III football at St. Norbert College, Carroll University and the University of Wisconsin – Stevens Point.
- Played defensive end for the University of Wisconsin Stevens Point from 2010-2013 and was a co-captain his senior season.
- Graduated with a bachelor's degree in mathematics and a minor in coaching and earned a master's degree in general education.

BOYD JACKSON

PRO PERSONNEL ASSISTANT

JOINED COLTS: 2017 NFL EXP: 5th year



- Enters his fifth season with the Colts as the team's pro personnel assistant.
- Prior to his current role, he worked in the NFL licensing and distribution business for All-Sport, an apparel company located in Zionsville, Ind.
- Graduated with a degree in general studies from Indiana University in 2009.
- A native of Angola, Ind.

ANDREW HOYLE

SCOUTING ASSISTANT

JOINED COLTS: 2018
NFL EXP: 4th year



- Enters his fourth season with the Colts and his second as scouting assistant.
- Joined the Colts in 2018 as an equipment intern, prior to serving as an operations intern for the 2019 training camp, and a sports science intern for the 2019 season.
- Served as a student equipment manager at Florida State in addition to an athletics business office assistant.
- Earned his bachelor's degree in business finance and sports management and his master's degree in sport management at Florida State.
- A native of Bradenton, Fla.

KASIA OMILIAN

SCOUTING ASSISTANT

JOINED COLTS: 2019 NFL EXP: 3rd year



- Enters her third season with the Colts and her first as scouting assistant.
- In 2020, she interned with the team's football operations department assisting with team travel and coordinating player travel. Omilian got her start with the Colts in 2019 as a football operations intern supporting the team's offseason program.
- Served as a football recruiting assistant for four seasons (2016-19) while attending the University of Washington.
- Earned a bachelor's degree in business with a minor in law, societies and justice.
- A native of Atlanta, Ga.



JEFF BROWN

DIRECTOR OF OPERATIONS

JOINED COLTS: 1999 NFL EXP: 23rd year



- Enters his 23rd season with the Colts and his seventh as director of operations.
- Manages team logistics and training camp operations in addition to overseeing facility operations.
- From 2012-14, he served as the team's manager of operations. Prior to that position, he was the team's football operations assistant, as well as an equipment and public relations intern.
- Is a graduate of Butler University with a degree in public relations and advertising.

DAVID THORNTON

DIRECTOR OF PLAYER ENGAGEMENT

JOINED COLTS: 2012 NFL EXP: 19th year



- Is in his 10th season with the Colts as the club's director of player engagement.
- Responsible for the personal and professional growth of each player during and beyond their NFL experience. He tailors specific programs involving professional development, career exposure, financial education and higher learning for members of the Colts.
- Serves as the liaison between the team, club personnel and external resources. He provides evaluations for prospective college and professional players as well as assisting with game day operations.
- Played nine year's in the NFL with the Colts and Titans. Was Indianapolis' Walter Payton Man of the Year on two occasions.

GEORGE LI

SENIOR FOOTBALL STRATEGY ANALYST/GAME MANAGEMENT

JOINED COLTS: 2018
NFL EXP: 11th year



- Enters his fourth season with the Colts in the club's senior football strategy analyst/game management position.
- Provides analytical research to the player personnel department, advises the head coach on game management situations and serves as a rule expert on rule changes, penalty trends and replay reviews.
- Worked for the Oakland Raiders in various roles for seven years (2011-17) most recently serving as the team's director of coaching analytics.
- Spent time as the lead researcher at NFL Network and as a researcher at FSPN
- Graduated from UC Riverside with a degree in business administration in 2003

JOHN PARK

DIRECTOR OF FOOTBALL RESEARCH

JOINED COLTS: 2016 NFL EXP: 6th year



- Enters his sixth season with the Colts leading the team's football research and strategic initiatives, and his first as director of football research.
- Responsible for identifying, developing and deploying resources to support and inform all of football operations.
- Formerly worked in the NFL Player Engagement department and for the Rutgers football team in both player development and recruiting roles.
- Previously served as a consultant for Alvarez & Marsal and PricewaterhouseCoopers. Was a member of the American Academy of Actuaries (MAAA) and an Associate of the Society of Actuaries (ASA).
- Earned his bachelor's degree in cultural anthropology from Duke University and his master's degree in Actuarial Science from Columbia University.

DEBBIE FINN

ASSISTANT TO THE GENERAL MANAGER

JOINED COLTS: 1994 NFL EXP: 27th year



- Enters her 27th season with the Colts and her fourth as assistant to the general manager.
- In her current role, she prepares scouting materials, coordinates football operations credentials and assists the general manager with administrative duties.
- She has previously held titles with the organization as assistant to the head coach (2017-18) and assistant to the vice president of football operations (1994-2017).
- Finn graduated from Anderson University with a bachelor's degree in elementary education.
- She has three kids, Brooke, Steve and Abby, and currently resides with her husband, Guy.







Chris Albright Director of Graphic Design



Sherard Allen Graphic Designer



Thurman Alvev. DO Physician



Chris Anderson Facilities Manager



Nick Armour Business Intelligence & Analytics Manager



Erika Austin Senior Marketing Manager



Zack Baker Post Production Specialist



Erin Balderson Graphic Designer



Erin Barill Director of Sports Medicine



Brad Beery Corporate Partnership Manager



Blue Team Mascot



Matt Bowen Creative Director of Photographic Services



Bill Brooks Colts Ambassador



Chris Buckley Senior Broadcast Engineer



Brian Buening Assistant Athletic Trainer



Blake Carnall Account Executive



Lindsay Catavolos Darrell Chandler Director of Partnership Marketing



Grounds Assistant/ Golf Course



Heather Chaykowski Executive Assistant to the Owner



Hayden Clark Communications Assistant



Jon Codalata Director of Business Solutions



Kevin Conners Senior Content Creation Specialist



Matt Conti Senior Director of Football Communications



Caroline Cooke Mascot Coordinator



Caroline Cox Project Manager



Stewart Cramer Video Director



Kyle Davis Associate Athletic Trainer



Amber Derrow Director of Social and Digital Content Strategy



Matt DeWall Assistant Video Director



Matthew Dominick Senior Director of Content and Production





Danny Dowell Web Application Developer



Chelsea Durham Christian Edwards Senior Events Manager



Assistant Director of Communications



Mark Feeser Executive Assistant



Joe Fonderoli Senior Director of Events & Operations



Justin Gentile Director of Premium Seating



Becca Ginn Sales Event Coordinator



Hannah Glaser Premium Seating Account Manager



Justin Glass Director of Ticket Sales



Troy Glendenning Director of Facilities and Grounds



Jeffrey Gorman Media Specialist



Chris Grecco CRM Manager



Kirsten Gregurich Dietitian



Cooper Gulley Grounds Assistant



Dave Hammer Head Athletic Trainer



Conner Handel Content Creation Specialist



Cal Handelman Manager of Financial Analysis and Club Strategy



Logan Hastings Account Executive



Edward Hayes Pavilion Coordinator



Nathan Hayes Director of IT Operations and Services



Brian Healey Senior Corporate Partnership Manager



Blake Heitman Partnership Marketing Manager



Jody Henton Suite Services Manager



Ashley Hoffman Director of Membership Services



Brent Hollerud Social Media Manager



Tyler Holloway Grounds Assistant/ Fields



Erin Hollowell Membership Services Manager



Graham Howe IT Analyst



Pamela Humphrey Communications Coordinator



Necee Jennings Account Executive





Katy Johnson Premium Service Manager



Mark Kijowski Group Sales Account Manager



Klootwyk, MD Head Team Physician/ Orthopedic Surgeon



David Liptak Executive Assistant



Rob Louthain Corporate Partnership Manager



Walt Lutz Video Assistant



G. Peter Maiers, MD Team Physician/ Orthopedic Surgeon



Andy Matis Youth Football Manager



Jim Matis Corporate Partnership Manager



Mike Mays Assistant Equipment Manager



Marcus McCray Team Chiropractor



Joe McCurdy Network and Security Administrator



Tina McKnight Accounting/Payroll Assistant



Doug Melton Office Assistant



Nick Merlina Coordinator of Digital Communications



Nichole Miller Administrative Assistant to the Chief Legal Officer



Nicole Minor Hospitality and Pavilion Manager



Trey MockMascot Program
Manager



Alyssa Monka Human Resources Coordinator



John Moore Security



Traci MorganAssistant to the Chief Operating Officer



Cory Nash Security



Ryan Nix Social Media Specialist



Tom Nolan Security



Megan Oldham Membership Services Manager



Sheri Osborne Content Creation Specialist



Larra Overton Producer/On-Air Talent



Bob Parenteau Senior Director of Ticket Operations



Jasmine Park Senior Director of Human Resources



Susie Peters Sales Operations





Parker Phair Systems Developer



Briannah Poe Group Sales Account Manager



Monte Poe Director of Special Projects



Harrison Pogue Content Creation Specialist



Brian Poole Senior IT Support Analyst



Dave Porter, MDTeam Physician/
Orthopedic Surgeon



Ashley Powell
Director of
Community
Relations



Mike Prior Youth Football Commissioner



Kaylin QualtersPartnership
Marketing Manager



Keith QuartaSenior Account
Executive



Steve Randall Director of Security



Laura Reckman Senior Partnership Marketing Manager



Austin Reed Director of Digital and Database Marketing



Lance Rettig, MD Physician



Brian Richardson Jr.Director of Diversity,
Equity & Inclusion



Mark Ritter, MD Team Physician/ Orthopedic Surgeon



Steve Ritter, MD
Team Physician/
Orthopedic Surgeon



Doug Robertson, MD Physician



Michelle Rodriguez Executive Assistant of Sales and Marketing



Jaci Rowland Senior Accountant



Kelsey Rowles Community Relations Manager



Jenny Ryan Accounting Assistant



Brandon Schlarb Corporate Partnership Manager



Andy Schwartz Corporate Partnership Manager



Jon Scott Football Archivist



Mackenzie Scovill Physical Therapist



Brian Seabrooks
Assistant
Equipment Manager



Matt Shaw Events Coordinator



Dylan Sheldon Membership Services Manager



Erin Smith Youth Cheer Coordinator





Tyson Smith Premium Seating Account Manager



Doug Snelling IT Systems Administrator



Jamil Stafford
Assistant Director
of Ticket
Operations



JJ Stankevitz Colts.com Writer



John Starliper Assistant Video Director



Mike Stevens Operations Manager of Video Engineering



Leslie Stockton Executive Assistant to the Vice Chair/ Owner



Sean Sullivan
Director of
Equipment
Operations



Matt Taylor Voice of Indianapolis Colts, Manager of Radio Production



Kelly TilleyDirector of
Cheerleading



Cassidy Turpin
Community
Relations
Coordinator



Casey Vallier Coordinator of Radio Production



Dane Van Paris Account Executive



Katie Voelz Group Sales Account Manager



Andre Washington Assistant Athletic Trainer



Michelle Weaver Membership Services Manager



Sean Welch Database Administrator



Elizabeth White Counselor



Matt Wilkening Senior Content Creation Specialist




Daron WilliamsDirector of Digital
Communications
and Media Insights



Maureen Williams Community Manager



Derek WolfeManager of Creative
Services and Game
Day Production



LINEBACKER



MATTHEW ADAMS: SELECTED BY THE COLTS IN THE SEVENTH ROUND (22IST OVERALL) OF THE 2018 NFL DRAFT.



6-0 • 229 LBS NFL EXP: 4 (4TH YEAR WITH THE COLTS) BORN: 12/12/95



4TH-AND-SHORT

- In his first three seasons, he recorded 35 tackles (26 solo), 6.0 tackles for loss, one fumble recovery and 10 special teams stops.
- Recorded a career-high 3.0 tackles for loss in Week 16 of 2018.
- Involved in the Indianapolis community with the Colts Uniform Blitz, Playground Build and Caroling at Riley Hospital for Children.

DOWN THE STRETCH

Bucket list items: Make the Pro Bowl. I already went skydiving once, so I was able to cross that off.

Favorite food: Crab legs and crawfish.

Favorite TV show: "Different Strokes"

Favorite Movie: "Creed"

Best advice you've been given: Control what you can control.

Biggest obstacle you've overcome: Just the process and journey of getting here to the NFL.

If you could have dinner with three people, who would you invite: Atoya Collins, my girlfriend and Floyd Mayweather

Pet Peeves: People that don't tell the truth

Nicknames: Matty Ice

Favorite restaurant in Indianapolis: Ruth's Chris Steak House

What are your hobbies: I like to play Fortnite. Fortnite is life. I'm probably the best on the team. Most of the guys on the team play it on Xbox but I'm a PS4 guy.



@GLOBAL_9

LINEBACKER



BOB SANDERS 2.0

Adams measures out at 6-0, 229 pounds, which is typically on the shorter end of the spectrum for a linebacker. But Adams certainly won't let numbers define his career. "Have you seen a six-foot Bob Sanders? I feel like I'm a six-foot Bob Sanders!" Sanders, at 5-8, 200 pounds, won the NFL Defensive Player of the Year in 2007, was named to two Pro Bowls and earned one Super Bowl title with the Colts.



SUPPORTING HOUSTON

Adams hosted a fundraiser in the 2021 offseason to raise funds for Black-owned corporations and the Relief Gang, which was founded in 2017 to help benefit and supply the Houston communities with relief after Hurricane Harvey and the winter ice storm. The fundraiser included items such as signature shoes, jerseys and other commodities.



DILL WITH IT

One of Adams' favorite foods is a unique combination that may not be widely accepted as a delicious cuisine, but it does the trick for him. "I love Kool-Aid Pickles. It's exactly what it sounds. It's just pickles that you soak in Kool-Aid. It's not cucumbers you soak in Kool-Aid, it's straight up pickles in Kool-Aid. Delicious."





NFL HIGHLIGHTS

- Has played in 41 games (nine starts) and has compiled 35 tackles (26 solo), 6.0 tackles for loss, one fumble recovery and 10 special teams stops. Appeared in three postseason games and has one solo tackle and two special teams stops.
- Appeared in nine games in 2020 and tallied two special teams stops. Saw action in one postseason contest and registered one special teams stop.
- In 2019, he appeared in 16 games (four starts) and had nine tackles (seven solo), 1.0 tackle for loss and one special teams stop.
- In 16 games (five starts) in 2018, he had 26 tackles (19 solo), 5.0 tackles for loss, one fumble recovery and seven special teams stops. In Week 16, he had five solo tackles with a career-high 3.0 tackles for loss. Appeared in two postseason games and had one tackle and one special teams stop.

COLLEGE HIGHLIGHTS

- Played in 48 games (26 starts) in four seasons (2014-17) as a linebacker at the University of Houston.
- Finished his career with 259 tackles (161 solo), 21.0 tackles for loss, 7.5 sacks, five forced fumbles, two fumble recoveries and three passes defensed.
- As a senior in 2017, saw action in 11 games (nine starts).
 Finished second on the team with 88 tackles (54 solo).
- Started every game he played in (11) as a junior in 2016.
 Led the team with 82 tackles and in solo tackles with 57.
- Appeared in 13 games (three starts) in 2015 and registered 49 tackles (28 solo), 2.5 tackles for loss and 2.0 sacks.
- Was one of four true freshmen to see action in all 13 games (three starts) in 2014. Recorded 40 tackles (22 solo), 4.5 tackles for loss, 2.0 sacks, two forced fumbles and one pass defensed.







PERSONAL

- Attended Hightower High School in Missouri City, Texas, where he played football and basketball.
- Totaled 96 tackles, 18.0 tackles for loss, six forced fumbles and four interceptions as a senior.
- Named the 2013 District 23-5A Defensive Player of the Year.
- Also named his team's overall MVP and Defensive MVP as a senior.
- Recognized as a player in the Houston Chronicle's Top 100.
- Ranked as No. 68 outside linebacker in the country by ESPN.com and as the No. 69 outside linebacker by Scout com
- Studied kinesiology sports administration at Houston.
- Named to the American Athletic Conference All-Academic Team twice (2016-17).
- Partcipated in the NFL's My Cause My Cleats initiative and represented the American Pit Bull Foundation (2018, 2019 and 2020).
- In 2020, he volunteered at a Colts' mobile pantry distribution in part of the No One Runs on Empty program.
- Has participated in many community efforts by the Colts including the Colts Uniform Blitz, Playground Build and Caroling at Riley Hospital for Children.

	TIE	MAT	ГНЕ	N A	ND.	A٨	/IS'	- NF	LI	REG	ULA	R:	SEA	SC	N:	ST	ΑТ	IST	rics	3						
							T/	ACKLE	S			II.	NTERC	EPTI	ONS	3	FU	МВ	LES			ST			MIS	sc
DATE	TEAM	GP	GS	TK	S	Α	TFL	YDS	SK	YDS	QBH	NO	YDS	LG	TD	PD	FF	FR	YDS	TK	S	Α	FF	FR	S	Α
2018	Colts	16	5	26	19	7	5	4	0.0	0.0	2	0	0	0	0	0	0	1	0	7	4	3	0	0	0	0
2019	Colts	16	4	9	7	2	1	2	0.0	0.0	0	0	0	0	0	0	0	0	0	1	1	0	0	0	0	0
2020	Colts	9	0	0	0	0	0	0	0.0	0.0	0	0	0	0	0	0	0	0	0	2	1	1	0	0	0	0
TOTAL	2	41	9	35	26	q	6	6	0.0	0.0	2	n	n	n	n	n	n	1	n	10	6	Δ	n	n	n	n

		N	1ATTH	ΙEV	٧	ΑE	DAN	1S' -	NF	EL P	osī	SE	ASC	NC	ST	ΑT	IS	TIC	s			No.	Prof.			
							T.	ACKLE	S			II	NTERC	EPT	IONS	;	FU	MB	LES			ST			MI	SC
DATE	TEAM	GP	GS	TK	S	Α	TFL	YDS	SK	YDS	QBH	NO	YDS	LG	TD	PD	FF	FR	YDS	TK	S	Α	FF	FR	S	Α
2018	Colts	2	0	1	0	1	0	0	0.0	0.0	0	0	0	0	0	0	0	0	0	1	0	1	0	0	0	0
2020	Colts	1	0	0	0	0	0	0	0.0	0.0	0	0	0	0	0	0	0	0	0	1	0	1	0	0	0	0
TOTAL	S	3	0	1	0	1	0	0	0.0	0.0	0	0	0	0	0	0	0	0	0	2	0	2	0	0	0	0

SINGLE-GAME HIGHS: DEFENSIVE

Total Tackles 6 at Houston Texans, Dec 09, 2018

5 vs. New York Giants, Dec 23, 2018 3 vs. Jacksonville Jaguars, Nov 17, 2019

...1 more at 3.

Fumble Recoveries 1 at Oakland Raiders, Oct 28, 2018

Tackles For Loss 3 vs. New York Giants, Dec 23, 2018

1 at Pittsburgh Steelers, Nov 03, 2019

...2 more at 1.

Special Teams Tackles 2 at New York Jets, Oct 14, 2018

...2 more at 2.

SINGLE-GAME HIGHS - POSTSEASON: DEFENSIVE

Total Tackles 1 at Kansas City Chiefs, Jan 12, 2019

Special Teams Tackles 1 at Buffalo Bills, Jan 09, 2021

...1 more at 1.



LINEBACKER

2018 GAME-BY-GAME REGULAR-SEASON STATISTICS (COLTS)

						T/	ACKL	ES			IN	TERCE	PT	IONS	S	FUI	MB	LES			ST			MIS	C		
DATE	OPPONENT	P/S	TK	S	Α	SK	YDS	TFL	YDS	QBH	NO	YDS	LG	TD	PD	FF	FR	YDS	TK	S	Α	FF F	R	S	Α	W/L	SCORE
09/09	Bengals	Р	0	0	0	0.0	0.0	0	0	0	0	0	0	0	0	0	0	0	0	0	0	0	0	0	0	L	23-34
09/16	at Washington	Р	0	0	0	0.0	0.0	0	0	0	0	0	0	0	0	0	0	0	0	0	0	0	0	0	0	W	21-9
09/23	at Eagles	P	0	0	0	0.0	0.0	0	0	0	0	0	0	0	0	0	0	0	2	1	1	0	0	0	0	L	16-20
09/30	Texans	Р	0	0	0	0.0	0.0	0	0	0	0	0	0	0	0	0	0	0	2	1	1	0	0	0	0	L	34-37+
10/04	at Patriots	P	2	0	2	0.0	0.0	0	0	0	0	0	0	0	0	0	0	0	0	0	0	0	0	0	0	L	24-38
10/14	at Jets	Р	2	1	1	0.0	0.0	1	0	0	0	0	0	0	0	0	0	0	2	1	1	0	0	0	0	L	34-42
10/21	Bills	Р	2	2	0	0.0	0.0	0	0	1	0	0	0	0	0	0	0	0	0	0	0	0	0	0	0	W	37-5
10/28	at Raiders	S	0	0	0	0.0	0.0	0	0	0	0	0	0	0	0	0	1	0	0	0	0	0	0	0	0	W	42-28
11/11	Jaguars	S	1	1	0	0.0	0.0	0	0	0	0	0	0	0	0	0	0	0	1	1	0	0	0	0	0	W	29-26
11/18	Titans	Р	0	0	0	0.0	0.0	0	0	0	0	0	0	0	0	0	0	0	0	0	0	0	0	0	0	W	38-10
11/25	Dolphins	S	3	3	0	0.0	0.0	0	0	0	0	0	0	0	0	0	0	0	0	0	0	0	0	0	0	W	27-24
12/02	at Jaguars	Р	2	1	1	0.0	0.0	1	1	0	0	0	0	0	0	0	0	0	0	0	0	0	0	0	0	L	0-6
12/09	at Texans	S	6	4	2	0.0	0.0	0	0	1	0	0	0	0	0	0	0	0	0	0	0	0	0	0	0	W	24-21
12/16	Cowboys	S	1	1	0	0.0	0.0	0	0	0	0	0	0	0	0	0	0	0	0	0	0	0	0	0	0	W	23-0
12/23	Giants	Р	5	5	0	0.0	0.0	3	3	0	0	0	0	0	0	0	0	0	0	0	0	0	0	0	0	W	28-27
12/30	at Titans	Р	2	1	1	0.0	0.0	0	0	0	0	0	0	0	0	0	0	0	0	0	0	0	0	0	0	W	33-17
2018 T	DTALS	16-5	26	19	7	0.0	0.0	5	4	2	0	0	0	0	0	0	-1	0	7	4	3	0	0	0	0	10-6	

2019 GAME-BY-GAME REGULAR-SEASON STATISTICS (COLTS)

						T	ACKL	ES.			IN	TERCE	PT	IONS	6	FU	MB	LES			ST			MIS	C		
DATE	OPPONENT	P/S	TK	S	Α	SK	YDS	TFL	YDS	QBH	NO	YDS	LG	TD	PD	FF	FR	YDS	TK	S	Α	FF	FR	S	Α	W/L	SCORE
09/08	at Chargers	Р	2	1	1	0.0	0.0	0	0	0	0	0	0	0	0	0	0	0	0	0	0	0	0	0	0	L	24-30+
09/15	at Titans	S	2	2	0	0.0	0.0	0	0	0	0	0	0	0	0	0	0	0	0	0	0	0	0	0	0	W	19-17
09/22	Falcons	S	1	1	0	0.0	0.0	0	0	0	0	0	0	0	0	0	0	0	0	0	0	0	0	0	0	W	27-24
09/29	Raiders	S	0	0	0	0.0	0.0	0	0	0	0	0	0	0	0	0	0	0	1	1	0	0	0	0	0	L	24-31
10/06	at Chiefs	Р	0	0	0	0.0	0.0	0	0	0	0	0	0	0	0	0	0	0	0	0	0	0	0	0	0	W	19-13
10/20	Texans	S	0	0	0	0.0	0.0	0	0	0	0	0	0	0	0	0	0	0	0	0	0	0	0	0	0	W	30-23
10/27	Broncos	Р	0	0	0	0.0	0.0	0	0	0	0	0	0	0	0	0	0	0	0	0	0	0	0	0	0	W	15-13
11/03	at Steelers	Р	1	1	0	0.0	0.0	1	2	0	0	0	0	0	0	0	0	0	0	0	0	0	0	0	0	L	24-26
11/10	Dolphins	Р	0	0	0	0.0	0.0	0	0	0	0	0	0	0	0	0	0	0	0	0	0	0	0	0	0	L	12-16
11/17	Jaguars	Р	3	2	1	0.0	0.0	0	0	0	0	0	0	0	0	0	0	0	0	0	0	0	0	0	0	W	33-13
11/21	at Texans	Р	0	0	0	0.0	0.0	0	0	0	0	0	0	0	0	0	0	0	0	0	0	0	0	0	0	L	17-20
12/01	Titans	Р	0	0	0	0.0	0.0	0	0	0	0	0	0	0	0	0	0	0	0	0	0	0	0	0	0	L	17-31
12/08	at Buccaneers	Р	0	0	0	0.0	0.0	0	0	0	0	0	0	0	0	0	0	0	0	0	0	0	0	0	0	L	35-38
12/16	at Saints	Р	0	0	0	0.0	0.0	0	0	0	0	0	0	0	0	0	0	0	0	0	0	0	0	0	0	L	7-34
12/22	Panthers	Р	0	0	0	0.0	0.0	0	0	0	0	0	0	0	0	0	0	0	0	0	0	0	0	0	0	W	38-6
12/29	at Jaguars	Р	0	0	0	0.0	0.0	0	0	0	0	0	0	0	0	0	0	0	0	0	0	0	0	0	0	L	20-38
2019 TO	DTALS	16-4	9	7	2	0.0	0.0	1	2	0	0	0	0	0	0	0	0	0	1	1	0	0	0	0	0	7-9	

^{+ -} Overtime

2020 GAME-BY-GAME REGULAR-SEASON STATISTICS (COLTS)

						- 1	ACKL	ES			IN	TERC	EPT	IONS	S	FU	MBI	LES			ST			MIS	C		
DATE	OPPONENT	P/S	TK	S	Α	SK	YDS	TFL	YDS	QBH	NO	YDS	LG	TD	PD	FF	FR	YDS	TK	S	Α	FF	FR	S	Α	W/L	SCORE
09/13	at Jaguars	Р	0	0	0	0.0	0.0	0	0	0	0	0	0	0	0	0	0	0	1	1	0	0	0	0	0	L	20-27
09/20	Vikings	P	0	0	0	0.0	0.0	0	0	0	0	0	0	0	0	0	0	0	0	0	0	0	0	0	0	W	28-11
09/27	Jets										IN	JURE	D RE	SER	٧E											W	36-7
10/04	at Bears										IN	JURE	D RE	SER	٧E											W	19-11
10/11	at Browns										IN	JURE	D RE	SER	٧E											L	23-32
10/18	Bengals										- IN	JURE	D RE	SER	٧E											W	31-27
11/01	at Lions										- IN	JURE	D RE	SER	٧E											W	41-21
11/08	Ravens	Р	0	0	0	0.0	0.0	0	0	0	0	0	0	0	0	0	0	0	0	0	0	0	0	0	0	L	10-24
11/12	at Titans										RE	SERV	E/CC	OVID-	19											W	34-17
11/22	Packers										0	N INA	CTIV	/E LIS	TS											W	34-31+
11/29	Titans	P	0	0	0	0.0	0.0	0	0	0	0	0	0	0	0	0	0	0	0	0	0	0	0	0	0	L	26-45
12/06	at Texans	P	0	0	0	0.0	0.0	0	0	0	0	0	0	0	0	0	0	0	0	0	0	0	0	0	0	W	26-20
12/13	at Raiders	P	0	0	0	0.0	0.0	0	0	0	0	0	0	0	0	0	0	0	1	0	1	0	0	0	0	W	44-27
12/20	Texans	Р	0	0	0	0.0	0.0	0	0	0	0	0	0	0	0	0	0	0	0	0	0	0	0	0	0	W	27-20
12/27	at Steelers	Р	0	0	0	0.0	0.0	0	0	0	0	0	0	0	0	0	0	0	0	0	0	0	0	0	0	L	24-28
01/03	Jaguars	P	0	0	0	0.0	0.0	0	0	0	0	0	0	0	0	0	0	0	0	0	0	0	0	0	0	W	28-14
2020 TO	TALS	9-0	0	0	0	0.0	0.0	0	0	0	0	0	0	0	0	0	0	0	2	1	1	0	0	0	0	11-5	

^{+ -} Overtime







2018 GAME-BY-GAME POSTSEASON STATISTICS (COLTS)

						1	TACKL	ES			IN	TERC	EPT	ION	S	FU	MB	LES			ST		ĺ	MI	SC		
DATE	OPPONENT	P/S	TK	S	Α	SK	YDS	TFL	YDS	QBH	NO	YDS	LG	TD	PD	FF	FR	YDS	TK	S	Α	FF	FR	S	Α	W/L	SCORE
01/05	at Texans	Р	0	0	0	0.0	0.0	0	0	0	0	0	0	0	0	0	0	0	1	0	1	0	0	0	0	W	21-7
01/12	at Chiefs	P	1	0	1	0.0	0.0	0	0	0	0	0	0	0	0	0	0	0	0	0	0	0	0	0	0	L	13-31
2018 TO	OTALS	2-0	1	0	1	0.0	0.0	0	0	0	0	0	0	0	0	0	0	0	1	0	1	0	0	0	0	1-1	

2020 GAME-BY-GAME POSTSEASON STATISTICS (COLTS)

						Т	ACKL	ES			IN	TERC	EPT	ION	S	FL	ІМВ	LES			ST			MIS	C		
DATE	OPPONENT	P/S	TK	S	Α	SK	YDS	TFL	YDS	QBH	NO	YDS	LG	TD	PD	FF	FR	YDS	TK	S	Α	FF	FR	S	Α	W/L	SCORE
01/09	at Bills	Р	0	0	0	0.0	0.0	0	0	0	0	0	0	0	0	0	0	0	1	0	1	0	0	0	0	L	24-27
2020 TO	OTALS	1-0	0	0	0	0.0	0.0	0	0	0	0	0	0	0	0	0	0	0	1	0	1	0	0	0	0	0-1	



TIGHT END



MO ALIE-COX: ORIGINALLY SIGNED BY THE COLTS AS AN UNDRAFTED FREE AGENT ON APRIL 20, 2017.



6-5 • 267 LBS

NFL EXP: 4
(5TH YEAR WITH THE COLTS)

BORN: 9/19/93



COLLEGE: VIRGINIA COMMONWEALTH

4TH-AND-SHORT

- In his first four seasons, he accumulated 46 receptions for 620 yards and four touchdowns.
- Tallied career highs in receptions (five) and receiving yards (111) in Week 2 of 2020 vs. MIN.
- As a college basketball player at VCU, he competed in 142 games (103 starts) and racked up 1,092 points, 663 rebounds, 87 steals, 112 assists and 255 blocks.
- Prior to the NFL, he hadn't played organized football since his freshman year of high school.

DOWN THE STRETCH

Favorite musician and/or song: My favorite musician would probably be Future. Favorite song would probably be "Rotation."

Hobbies outside of football: Playing basketball, playing Xbox. I play a lot of Madden, NBA 2K and Grand Theft Auto.

What is something interesting about you that most people may not know: I'm an avid cartoon watcher. I watch a lot of cartoons.

Favorite food: Pasta — chicken parmesan or chicken alfredo.

Favorite vacation spot: Believe it or not, I've never been on vacation, but I'd probably say when I go out to Los Angeles to visit friends.

Favorite television show: "Dragon Ball Z"

What's the one thing you couldn't live without: My phone and my mom of course.

Pregame ritual: I listen to a variety of different artists such as Migos, Lil Uzi, Future - music that gets you hype. Then I do certain stretches just to make sure I'm loose in certain areas more than others.

What's on your bucket list: Skydiving. It looks interesting. Bungee jumping would be one too as well as traveling the world.

@MA XII

TIGHT END

THE TRANSITION

Alie-Cox grew up playing both football and basketball, but his opportunities in high school came on the hardwood, not the gridiron. After transferring to Middleburg (Va.) Academy, a school that didn't field a football team, he excelled on the basketball court and accepted a scholarship to play at VCU. In college, he starred as a forward for the Rams and became an accomplished shot blocker, posting the second-most blocks in school history (255). His athletic, 6-5, 267-pound frame with a 7-1 wingspan also caught the attention of NFL scouts and even players



like Jason Witten. "I always told myself if I ever had the chance to go play football again, I would probably take the opportunity to do it." Alie-Cox said.

EMULATING MOSS

Alie-Cox was a football fanatic as a youngster. "I liked football more than basketball growing up as a kid. All I did was watch football. Me and my brothers played tackle football, one-on-one in the yard all the time." He grew up idolizing his favorite player, wide receiver Randy Moss. Now as a pro tight end, Alie-Cox still tries to emulate Moss' game. "I like going over people, catching the ball, 'Mossin' people."



NFL HIGHLIGHTS

- Has played in 40 games (nine starts) and has 46 receptions for 620 yards and four touchdowns. He has started one postseason contest and recorded four receptions for 32 yards.
- In 2020, he appeared in 15 games (six starts) and tallied 31 receptions for 394 yards and two touchdowns. In Week 2 vs. Minnesota, he recorded career highs in receptions (five) and receiving yards (111). They were both game highs as well. In Week 3 vs. New York Jets, he recorded three receptions for 50 yards and one touchdown. Started one postseason contest and registered four receptions for 32 yards.
- Appeared in all 16 games (two starts) in 2019 and

SMART MAN

Alie-Cox credits his college basketball coach, Shaka Smart, with helping him develop as person and as an athlete. Smart pushed him to graduate with higher than a 3.0 GPA. Alie-Cox met this goal in only three years before completing a master's program. Smart also helped Alie-Cox in the toughness and confidence departments. "I was good, but I couldn't do it for long spurts," Alie-Cox said. "He really challenged me, and I think that's helped me getting to this point, being able to fight through fatigue and focused in on being mentally tough." Alie-Cox would have to scream at the top of his lungs every time he entered Coach Smart's office. "It was his way of instilling confidence in me. I'm not a person that talks, so we'd do little things like that."



NFL HIGHLIGHTS

had seven receptions for 133 yards and two touchdowns. Scored his first touchdown in Week 8 on a 26-yard reception. Appeared in two postseason games (one start) and helped the Colts rush for a postseason franchise record 200 yards during AFC Wild Card weekend.

 Spent 13 weeks on the Colts practice squad in 2017 after being signed by the team as an undrafted free agent.

COLLEGE HIGHLIGHTS

- Was a four-year standout on the Virginia Commonwealth University basketball team.
- Had not played football since his freshman year of high school, but his athleticism allowed him to make the transition to football similar to the paths of former Indianapolis tight ends Erik Swoope and Marcus Pollard, former San Diego Chargers tight end Antonio Gates and Chicago tight end Jimmy Graham.
- With the Rams, started 103-of-142 games and totaled 1,092 points, 663 rebounds, 87 steals, 112 assists and 255 blocks in 3.322 minutes.
- Connected on 57.4 percent from the field and 68.7 percent from the free throw line.



TIGHT END



PERSONAL

- · Attended Middleburg (Va.) Academy.
- Listed as the No. 9 basketball recruit in Virginia, according to Rivals.com.
- Averaged nearly 20 points and over 10 rebounds per game during his senior campaign at Middleburg and was named an all-state first-team selection.
- As a junior, led Middleburg Academy with 16 points, 12 rebounds and seven blocks per game and earned allstate first-team accolades.
- Completed an undergrad degree in criminal justice in three years and added a master's degree in criminal justice and homeland security at VCU.
- After football, he's considering going back to law school and pursuing a career with the United States Secret Service agency.
- Participated in the NFL's My Cause My Cleats initiative and represented Hands Up United (2020) and Dream Alive (2019).
- In 2020, he participated in a Colts' mobile pantry distribution and also attended a Marion County Juvenile Detention Center activiation event.
- · A native of Alexandria, Va.

ADDITIONAL TRANSACTIONS

- · Re-signed by Indianapolis on May 3, 2021.
- . Re-signed with the Colts on December 30, 2019.
- Signed to the Indianapolis active roster from the practice squad on October 12, 2018.
- Signed to the Colts practice squad on October 5, 2018.
- Waived by Indianapolis on October 3, 2018.
- Signed to the Colts active roster from the practice squad on September 28, 2018.
- Signed by the Colts to the practice squad on September 2, 2018.
- · Waived by Indianapolis on September 1, 2018.
- Signed by the Colts to a reserve/future contract on January 1, 2018.
- Signed by the Colts to the practice squad on October 7, 2017.
- . Waived by the Colts on August 11, 2017.

	No.	МО	ALIE-	COX'S	- NFL F	REGUL	AR SE	ASON	STAT	ISTICS			
					REC	EIVING				RUS	SHING		
DATE	TEAM	GP	GS	NO.	YDS.	AVG.	LG	TD	NO.	YDS.	AVG.	LG	TD
2017	Colts	0	0	0	0	0.0	0	0	0	0	0.0	0	0
2018	Colts	9	1	7	133	19.0	34	2	0	0	0.0	0	0
2019	Colts	16	2	8	93	11.6	21	0	0	0	0.0	0	0
2020	Colts	15	6	31	394	12.7	45	2	0	0	0.0	0	0
TOTAL	S	40	9	46	620	13.5	45	4	0	0	0.0	0	0

		٨	10 AL	IE-CO>	('S - NF	L POST	SEAS	ON S	TATIST	TICS			
					REC	EIVING				RUS	SHING		
DATE	TEAM	GP	GS	NO.	YDS.	AVG.	LG	TD	NO.	YDS.	AVG.	LG	TD
2018	Colts	2	1	0	0	0.0	0	0	0	0	0.0	0	0
2020	Colts	1	1	4	32	8.0	16	0	0	0	0.0	0	0
TOTAL	S	3	2	4	32	8.0	16	0	0	0	0.0	0	0



SINGLE-GAME HIGHS: RECEIVING

Receptions 5 vs. Minnesota Vikings, Sep 20, 2020

3 at Houston Texans, Dec 06, 2020

...4 more at 3.

Receiving Yards 111 vs. Minnesota Vikings, Sep 20, 2020 50 vs. New York Jets, Sep 27, 2020

43 vs. Baltimore Ravens, Nov 08, 2020

Longest Receptions 45 vs. New York Jets, Sep 27, 2020

34 at New York Jets, Oct 14, 2018 33 vs. Minnesota Vikings, Sep 20, 2020

Receiving TDs 1 at Chicago Bears, Oct 04, 2020

...3 more at 1.

All-Purpose Yards 111 vs. Minnesota Vikings, Sep 20, 2020

50 vs. New York Jets, Sep 27, 2020 43 vs. Baltimore Ravens, Nov 08, 2020

Miscellaneous Tackles 1 vs. Minnesota Vikings, Sep 20, 2020

...2 more at 1.

Most TDs 1 at Chicago Bears, Oct 04, 2020

...3 more at 1.

SINGLE-GAME HIGHS - POSTSEASON: RECEIVING

Receptions 4 at Buffalo Bills, Jan 09, 2021 **Receiving Yards** 32 at Buffalo Bills, Jan 09, 2021 Longest Receptions

16 at Buffalo Bills, Jan 09, 2021 6 at Buffalo Bills, Jan 09, 2021

...1 more at 6.

All-Purpose Yards 32 at Buffalo Bills, Jan 09, 2021

100-YARD RECEIVING GAMES (1): REGULAR SEASON

DATE	TEAM	NO.	YDS.	AVG.	LG	TD
09/20/20	VIKINGS	5	111	22.2	33	0

2017 GAME-BY-GAME REGULAR-SEASON STATISTICS (COLTS)

				REC	EIVING				RU:	SHING				
DATE	OPPONENT	P/S	NO.	YDS.	AVG.	LG	TD	NO.	YDS.	AVG.	LG	TD	W/L	SCORE
09/10	at Rams					IN	JURED R	ESERVE					L	9-46
09/17	Cardinals					IN	JURED R	ESERVE					L	13-16+
09/24	Browns					IN	JURED R	ESERVE					W	31-28
10/01	at Seahawks					IN	JURED R	ESERVE					L	18-46
10/08	49ers					PF	RACTICE	SQUAD					W	26-23+
10/16	at Titans					PF	RACTICE	SQUAD					L	22-36
10/22	Jaguars					PF	RACTICE	SQUAD					L	0-27
11/05	at Texans					PF	RACTICE	SQUAD					W	20-14
11/12	Steelers					PF	RACTICE	SQUAD					L	17-20
11/26	Titans					PF	RACTICE	SQUAD					L	16-20
12/03	at Jaguars					PF	RACTICE	SQUAD					L	10-30
12/10	at Bills					PF	RACTICE	SQUAD					L	7-13+
12/14	Broncos					PF	RACTICE	SQUAD					L	13-25
12/23	at Ravens					PF	RACTICE	SQUAD					L	16-23
12/31	Texans					PF	RACTICE	SQUAD					W	22-13
2017 TO	OTALS	0-0	0	0	0.0	0	0	0	0	0.0	0	0	4-11	

+ - Overtime

C

TIGHT END

2018 GAME-BY-GAME REGULAR-SEASON STATISTICS (COLTS)

				REC	EIVING				RUS	SHING				
DATE	OPPONENT	P/S	NO.	YDS.	AVG.	LG	TD	NO.	YDS.	AVG.	LG	TD	W/L	SCORE
09/09	Bengals					PF	ACTICE S	QUAD					L	23-34
09/16	at Washington					PF	ACTICE S	QUAD					W	21-9
09/23	at Eagles					PF	ACTICE S	QUAD					L	16-20
09/30	Texans	Р	1	17	17.0	17	0	0	0	0.0	0	0	L	34-37+
10/04	at Patriots					PF	ACTICE S	QUAD					L	24-38
10/14	at Jets	Р	1	34	34.0	34	0	0	0	0.0	0	0	L	34-42
10/21	Bills	Р	1	7	7.0	7	0	0	0	0.0	0	0	W	37-5
10/28	at Raiders	Р	1	26	26.0	26t	1	0	0	0.0	0	0	W	42-28
11/11	Jaguars	Р	2	28	14.0	27	1	0	0	0.0	0	0	W	29-26
11/18	Titans	P	0	0	0.0	0	0	0	0	0.0	0	0	W	38-10
11/25	Dolphins						INACTIV	Έ					W	27-24
12/02	at Jaguars						INACTIV	Έ					L	0-6
12/09	at Texans						INACTIV	Έ					W	24-21
12/16	Cowboys	Р	0	0	0.0	0	0	0	0	0.0	0	0	W	23-0
12/23	Giants	S	0	0	0.0	0	0	0	0	0.0	0	0	W	28-27
12/30	at Titans	P	1	21	21.0	21	0	0	0	0.0	0	0	W	33-17
2018 T	DTALS	9-1	7	133	19.0	34	2	0	0	0.0	0	0	10-6	

^{+ -} Overtime

2019 GAME-BY-GAME REGULAR-SEASON STATISTICS (COLTS)

				REC	EIVING				RUS	SHING				
DATE	OPPONENT	P/S	NO.	YDS.	AVG.	LG	TD	NO.	YDS.	AVG.	LG	TD	W/L	SCORE
09/08	at Chargers	Р	1	3	3.0	3	0	0	0	0.0	0	0	L	24-30+
09/15	at Titans	Р	0	0	0.0	0	0	0	0	0.0	0	0	W	19-17
09/22	Falcons	Р	2	25	12.5	16	0	0	0	0.0	0	0	W	27-24
09/29	Raiders	S	0	0	0.0	0	0	0	0	0.0	0	0	L	24-31
10/06	at Chiefs	Р	1	10	10.0	10	0	0	0	0.0	0	0	W	19-13
10/20	Texans	Р	0	0	0.0	0	0	0	0	0.0	0	0	W	30-23
10/27	Broncos	Р	0	0	0.0	0	0	0	0	0.0	0	0	W	15-13
11/03	at Steelers	Р	1	11	11.0	11	0	0	0	0.0	0	0	L	24-26
11/10	Dolphins	Р	0	0	0.0	0	0	0	0	0.0	0	0	L	12-16
11/17	Jaguars	Р	0	0	0.0	0	0	0	0	0.0	0	0	W	33-13
11/21	at Texans	Р	0	0	0.0	0	0	0	0	0.0	0	0	L	17-20
12/01	Titans	Р	0	0	0.0	0	0	0	0	0.0	0	0	L	17-31
12/08	at Buccaneers	Р	1	8	8.0	8	0	0	0	0.0	0	0	L	35-38
12/16	at Saints	S	0	0	0.0	0	0	0	0	0.0	0	0	L	7-34
12/22	Panthers	P	1	21	21.0	21	0	0	0	0.0	0	0	W	38-6
12/29	at Jaguars	Р	1	15	15.0	15	0	0	0	0.0	0	0	L	20-38
2019 TO	DTALS	16-2	8	93	11.6	21	0	0	0	0.0	0	0	7-9	

^{+ -} Overtime

2020 GAME-BY-GAME REGULAR-SEASON STATISTICS (COLTS)

				REC	EIVING				RUS	SHING				
DATE	OPPONENT	P/S	NO.	YDS.	AVG.	LG	TD	NO.	YDS.	AVG.	LG	TD	W/L	SCORE
09/13	at Jaguars	Р	2	20	10.0	13	0	0	0	0.0	0	0	L	20-27
09/20	Vikings	S	5	111	22.2	33	0	0	0	0.0	0	0	W	28-11
09/27	Jets	Р	3	50	16.7	45	1	0	0	0.0	0	0	W	36-7
10/04	at Bears	S	1	13	13.0	13t	1	0	0	0.0	0	0	W	19-11
10/11	at Browns	Р	0	0	0.0	0	0	0	0	0.0	0	0	L	23-32
10/18	Bengals					0N	INACTI	VE LIST					W	31-27
11/01	at Lions	P	3	37	12.3	15	0	0	0	0.0	0	0	W	41-21
11/08	Ravens	Р	3	43	14.3	21	0	0	0	0.0	0	0	L	10-24
11/12	at Titans	P	3	19	6.3	11	0	0	0	0.0	0	0	W	34-17
11/22	Packers	S	2	16	8.0	8	0	0	0	0.0	0	0	W	34-31+
11/29	Titans	Р	2	19	9.5	11	0	0	0	0.0	0	0	L	26-45
12/06	at Texans	S	3	23	7.7	17	0	0	0	0.0	0	0	W	26-20
12/13	at Raiders	S	1	9	9.0	9	0	0	0	0.0	0	0	W	44-27
12/20	Texans	S	2	14	7.0	10	0	0	0	0.0	0	0	W	27-20
12/27	at Steelers	P	1	20	20.0	20	0	0	0	0.0	0	0	L	24-28
01/03	Jaguars	Р	0	0	0.0	0	0	0	0	0.0	0	0	W	28-14
2020 TO	DTALS	15-6	31	394	12.7	45	2	0	0	0.0	0	0	11-5	

^{+ -} Overtime





2018 GAME-BY-GAME POSTSEASON STATISTICS (COLTS)

				REC	EIVING				RUS	SHING				
DATE	OPPONENT	P/S	NO.	YDS.	AVG.	LG	TD	NO.	YDS.	AVG.	LG	TD	W/L	SCORE
01/05	at Texans	Р	0	0	0.0	0	0	0	0	0.0	0	0	W	21-7
01/12	at Chiefs	S	0	0	0.0	0	0	0	0	0.0	0	0	L	13-31
2018 T	OTALS	2-1	0	0	0.0	0	0	0	0	0.0	0	0	1-1	

2020 GAME-BY-GAME POSTSEASON STATISTICS (COLTS)

				REC	EIVING				RUS	SHING				
DATE	OPPONENT	P/S	NO.	YDS.	AVG.	LG	TD	NO.	YDS.	AVG.	LG	TD	W/L	SCORE
01/09	at Bills	S	4	32	8.0	16	0	0	0	0.0	0	0	L	24-27
2020 T	OTALS	1-1	4	32	8.0	16	0	0	0	0.0	0	0	0-1	



DARIUS ANDERSON: ORIGINALLY SIGNED TO THE COLTS PRACTICE SQUAD ON SEPTEMBER 8, 2020.



5-11 ° 208_{LBS}

NFL EXP: 2
(2ND YEAR WITH THE COLTS)

BORN: 9/10/97

TCU COLLEGE: TEXAS CHRISTIAN

4TH-AND-SHORT

- In his rookie season, he spent time on Indianapolis' active roster and practice squad but did not see game action.
- Played in 45 games (21 starts) in four seasons (2016-19) at TCU and tallied 2,418 rushing yards on 430 carries with 18 touchdowns, Also added 43 receptions for 224 yards.
- In 2019 and 2017, he received Honorable Mention All-Big 12 honors.
- As a senior in high school, he helped lead his team to a state championship.

DOWN THE STRETCH

What is on your bucket list: I want to go skydiving and snowboarding.

Do you have any pets: I have two dogs, Polo and Magic.

Do you have a pregame ritual: Read Bible scriptures of strength and faith

Do you have any nicknames: Jet and Jetgottii

What is the best advice you've been given: Sometimes you have to take new routes to reach an old dream

What is your favorite food: Seafood

What is your favorite TV show: "Martin"

What are your pet peeves: When people ask you to repeat what you said, but already know the answer

Do you have any hidden talents: Dancing

What is one thing you can't live without: The Bible and music

Who was your favorite athlete growing up: Barry Sanders

What are your hobbies off the field: Designing clothes, shopping and playing paintball

40

DARIUS **ANDERSON**

C

RUNNING BACK

NFL HIGHLIGHTS

 In 2020, he spent the majority of the season on the Colts practice squad. He was elevated to the active roster for two games, but did not see game action.

COLLEGE HIGHLIGHTS

- Played in 45 games (21 starts) in four seasons at TCU (2016-19) and accumulated 2,418 rushing yards on 430 carries with 18 touchdowns. Also added 43 receptions for 224 yards.
- As a senior, he earned Honorable Mention All-Big 12 honors after he saw action in 12 games (11 starts) and led his team with 823 rushing yards on 151 carries with six touchdowns. Also contributed with 22 receptions for 128 yards.
- As a junior, he appeared in 11 games (seven starts) and had 124 rushes for 598 yards and three touchdowns.
- In 2017, he garnered Honorable Mention All-Big 12 honors after playing in 11 games (three starts) and rushing for 768 yards and eight touchdowns on 128 carries, despite suffering an injury and missing the last four games. Also contributed in the passing game with nine receptions for 57 yards. In a win at Oklahoma State, he was named the Walter Camp National Offensive Player of the Week, Earl Campbell Tyler Rose Award Player of the Week and Big 12 Offensive Player of the Week and Figure 160 yards on 26 carries with three touchdowns.
- As a true freshman, he saw action in 11 games and carried the ball 27 times for 229 yards and one touchdown, Added five receptions for 20 yards.

PERSONAL

- Attended George Ranch High School in Richmond, Texas.
- Rated a four-star recruit and the No. 3 running back in Texas by 247Sports.
- As a senior, he helped lead his team to a 16-0 record and state championship after he rushed for 2,274 yards and 30 touchdowns, while averaging 8.7 yards per carry.
- As a junior, he was named the District 24-5A Offensive MVP.
- · Participated in the 2020 Senior Bowl.
- · Participated in the 2020 NFL Combine.
- Majored in youth advocacy.
- A native of Richmond, Texas.

ADDITIONAL TRANSACTIONS

- Signed by Indianapolis to a reserve/future contract on January 10, 2021.
- . Signed to the Colts practice squad on January 10, 2021.
- Signed to the Indianapolis active roster from the practice squad on January 8, 2021.
- . Signed to the Colts practice squad on January 4, 2021.
- Signed to the Indianapolis active roster from the practice squad on January 3, 2021.
- Signed to the Colts practice squad on September 8, 2020.
- Waived by the Cowboys on September 4, 2020.
- Signed by Dallas as an undrafted free agent on April 27, 2020.

DARIUS ANDERSON'S - NFL REGULAR SEASON STATISTICS RUSHING RECEIVING GP GS NO. AVG. LG TD NO. **TEAM** YDS. YDS. AVG. LG TD 2020 Colts 0 n 0 n 0.0 n 0.0 0 0 0 0 0 0.0 0 0 0 0 0 0 TOTALS 0.0

		DAF	RIUS	ANDER	SON'S -	NFL P	OSTSI	EASO	N STAT	TISTICS					
	RUSHING RECEIVING														
DATE	TEAM	GP	GS	NO.	YDS.	AVG.	LG	TD	NO.	YDS.	AVG.	LG	TD		
2020	Colts	0	0	0	0	0.0	0	0	0	0	0.0	0	0		
TOTAL	S	0	0	0	0	0.0	0	0	0	0	0.0	0	0		

40 DARIUS ANDERSON RUNNING BACK



		DARIUS A	ANDERS	SON'S - I	NFL R	EGUL#	AR SEA	SON S	STATIST	TICS					
	KICKOFF RETURNS PUNT RETURNS														
DATE	TEAM	RET.	YDS.	AVG.	LG	TD	NO.	FC	YDS.	AVG.	LG	TD			
2020	Colts	0	0	0.0	0	0	0	0	0	0.0	0	0			
TOTAL	S	0	0	0.0	0	0	0	0	0	0.0	0	0			

		DARIU	S ANDE	RSON'S	- NFL	POST	TSEASC	ON STA	ATISTIC	S					
	KICKOFF RETURNS PUNT RETURNS														
DATE	TEAM	RET.	YDS.	AVG.	LG	TD	NO.	FC	YDS.	AVG.	LG	TD			
2020	Colts	0	0	0.0	0	0	0	0	0	0.0	0	0			
TOTAL	S	0	0	0.0	0	0	0	0	0	0.0	0	0			

2020 GAME-BY-GAME REGULAR-SEASON STATISTICS (COLTS)

				RUS	SHING				REC	EIVING				
DATE	OPPONENT	P/S	NO.	YDS.	AVG.	LG	TD	NO.	YDS.	AVG.	LG	TD	W/L	SCORE
09/13	at Jaguars					PR	ACTICE :	SQUAD					L	20-27
09/20	Vikings					PR	ACTICE :	SQUAD					W	28-11
09/27	Jets					PR	ACTICE :	SQUAD					W	36-7
10/04	at Bears					PR	ACTICE :	SQUAD					W	19-11
10/11	at Browns					PR	ACTICE :	SQUAD					L	23-32
10/18	Bengals					PR	ACTICE :	SQUAD					W	31-27
11/01	at Lions					PR	ACTICE :	SQUAD					W	41-21
11/08	Ravens					PR	ACTICE :	SQUAD					L	10-24
11/12	at Titans					PR	ACTICE :	SQUAD					W	34-17
11/22	Packers					PR	ACTICE S	SQUAD					W	34-31+
11/29	Titans					PR	ACTICE S	SQUAD					L	26-45
12/06	at Texans					PR	ACTICE S	SQUAD					W	26-20
12/13	at Raiders					PR	ACTICE S	SQUAD					W	44-27
12/20	Texans					PR	ACTICE :	SQUAD					W	27-20
12/27	at Steelers					PR	ACTICE :	SQUAD					L	24-28
01/03	Jaguars					DID NOT	PLAY (N	ION-INJUR	Y)				W	28-14
2020 TO	DTALS	0-0	0	0	0.0	0	0	0	0	0.0	0	0	11-5	

+ - Overtime

2020 GAME-BY-GAME POSTSEASON STATISTICS (COLTS)

				RUS	SHING				REC	EIVING				
DATE	OPPONENT	P/S	NO.	YDS.	AVG.	LG	TD	NO.	YDS.	AVG.	LG	TD	W/L	SCORE
01/09	at Bills					DID NOT	PLAY (N	NON-INJUR	Y)				L	24-27
2020 TO	TALS	0-0	0	0	0.0	0	0	0	0	0.0	0	0	0-1	

BEN **BANOGU**

DEFENSIVE END

U

BEN BANOGU: SELECTED BY THE COLTS IN THE SECOND ROUND (49TH OVERALL) OF THE 2019 NFL DRAFT.



6-4 ° 250 LBS **NFL EXP:** 3 (3RD YEAR WITH THE COLTS) **BORN:** 1/19/96

TCU COLLEGE: TEXAS CHRISTIAN

4TH-AND-SHORT

- In his first two seasons, he played in 25 games and totaled 15 tackles (nine solo), 3.0 tackles for loss, 2.5 sacks, one pass defensed, one forced fumble and two special teams stops.
- Two-time First Team All-Big-12 selection (2017-18).
- Began his college career at Lousiana-Monroe before transfering to TCU.
- Originally born in Nigeria before his family moved to Texas.

DOWN THE STRETCH

What is on your bucket list: I would like to travel the world. I would like to achieve all the goals that I have set out for myself as far as football. I also want to skydive.

Do you have any nicknames: In college I got Bombay and Bennie and the Jets.

Do you have a pregame ritual: Usually I just make sure I get a lap around the field. I listen to a certain playlist that I would go through throughout the whole year. I usually play it right before the game starts.

What is your favorite TV show: Growing up it was either "Dragon Ball Z" or "Drake and Josh."

What is the best advice that you have ever gotten: Stay true to yourself, just be you and everything else will take care of itself.

Who is your mentor: On the field it would probably be my coaches at TCU and my coach at ULM. Also, my brothers Prince, Michael and Wisdom.

What are your pet peeves: When people mispronounce my last name. I know it seems hard, but it is only six letters. People always try and add a little flavor to it because they feel like they need to. Also, when people think they are better than everybody else.

Do you have any hidden talents: I picked up juggling my senior year to ease my mind throughout the day.

What is one thing you can't live without: My mom's spaghetti.





DEFENSIVE END

(BANN-uh-goo)



Banogu didn't start playing defense until his sophomore year of high school. He played quarterback and had aspirations of being Prosper High School's starting quarterback until Davis Webb, who was selected by the New York Giants in the third round (87th overall) of the 2017 NFL Draft, won the starting job. "The coaches loved him obviously. So I was like, 'I need to find a way to get on the field somehow," Banogu said. He ended up switching to defensive end his sophomore year and the rest is history.

NFL HIGHLIGHTS

- Has seen action in 25 career games and totaled 15 tackles (nine solo), 3.0 tackles for loss, 2.5 sacks, one pass defensed, one forced fumble and two special teams stops.
- Appeared in nine games in 2020 and accumulated four tackles (two solo) and two special teams stops.
- In 2019, saw action in all 16 games and totaled 11 tackles (seven solo), 3.0 tackles for loss, 2.5 sacks, one pass defensed and one forced fumble. In Week 8 vs. Denver, he had one solo tackle, 1.0 sack, one pass defensed and one forced fumble.

COLLEGE HIGHLIGHTS

- Started 40 games during his college career at TCU and Louisiana-Monroe and finished with 151 tackles, 49.0 tackles for loss, 22.0 sacks, one pass defensed, five forced fumbles and two fumble recoveries. At TCU, he started 27 games and finished with 106 tackles (71 solo), 34.5 tackles for loss, 17.0 sacks, one pass defensed, five forced fumbles and two fumble recoveries
- In 2018, he was named a First Team All-Big 12 choice and Honorable Mention Big 12 Defensive Lineman of the Year after starting 13 games and recording 57 tackles (42 solo), 18.0 tackles for loss, 8.5 sacks, two forced fumbles and two fumble recoveries. He was also chosen as the Big 12 Defensive Player of the Week against Baylor.
- After transferring to TCU, he earned 2017 First Team All-Big 12 recognition and was Honorable Mention Big 12 Defensive Lineman of the Year after he accumulated 49 tackles (29 solo), 16.5 tackles for loss, 8.5 sacks, one pass defensed and three forced fumbles.
- Sat out the 2016 season due to NCAA transfer rules.
- In 2015 with Louisiana-Monroe, he was named to the All-Sun Belt Newcomer Team after he started 13 games and recorded 45 tackles, 14.5 tackles for loss and 5.0 sacks
- He redshirted the 2014 season at Louisiana-Monroe.

FULFILLING HIS PROMISE

Banogu had a chance to declare for the NFL Draft after his junior year when he was named a First Team All-Big 12 choice after posting 49 tackles (29 solo), 16.5 tackles for loss, 8.5 sacks, one pass defensed and three forced fumbles. He was projected to go as high as the first round, but he wanted to finish his career the right

way. "I feel like it would of been a disservice if I left without finishing," Banogu said. It was an easy decision because when he decided to transfer to TCU, he promised his mom that he would get his degree from there. "At the end of the day I just went back to my roots and I knew it was something I had to do."



PERSONAL

- Attended Prosper (Texas) High School and played under Head Coach Kent Scott.
- Earned third team all-district and third team all-state honors as a senior.
- As a senior, finished with 21.0 tackles for loss and 10.5 sacks.
- Earned three letters with the football program.
- Selected as one of Dallas Morning News' Top Five Players of the Week.
- Also earned all-district and all-area honors in track and field
- Was born in Nigeria before his family moved to Texas.
- Participated in the NFL's My Cause My Cleats initiative and represented STOMP OUT Bullying (2020) and Bilingual Education Institute (2019).
- In 2020, he attended a Colts' mobile pantry distribution as part of the No One Runs on Empty program.
- Participated in the Colts Youth Football Camp as well as the Lids for Kids event in 2019.
- Grew up in McKinney, Texas.



BEN BANOGU



DEFENSIVE END

	77.53	BEN	I BA	NC	G	U'	S-	NFL	R	EGL	JLAF	R SI	EAS	10	1 S	TA	TIS	STI	cs			No.				
							T.	ACKLE	S			II	ITERC	EPT	IONS	S	FL	JMB	LES			ST			MIS	sc
DATE	TEAM	GP	GS	TK	S	Α	TFL	YDS	SK	YDS	QBH	NO	YDS	LG	TD	PD	FF	FR	YDS	TK	S	Α	FF	FR	S	Α
2019	Colts	16	0	11	7	4	3	6	2.5	5.0	5	0	0	0	0	1	1	0	0	0	0	0	0	0	0	0
2020	Colts	9	0	4	2	2	0	0	0.0	0.0	0	0	0	0	0	0	0	0	0	2	0	2	0	0	0	0
TOTAL	S	25	0	15	9	6	3	6	2.5	5.0	5	0	0	0	0	1	1	0	0	2	0	2	0	0	0	0

			BEN	ВА	NO)(SU'S	S - N	IFL	РО	STS	EΑ	102	١S	TA	TIS	TI	cs								
							T.	ACKLE	S			II	NTERC	EPT	ONS	;	FU	MB	LES			ST			MIS	SC
DATE	TEAM	GP	GS	TK	S	Α	TFL	YDS	SK	YDS	QBH	NO	YDS	LG	TD	PD	FF	FR	YDS	TK	S	Α	FF	FR	S	Α
2020	Colts	0	0	0	0	0	0	0	0.0	0.0	0	0	0	0	0	0	0	0	0	0	0	0	0	0	0	0
TOTAL	S	0	0	0	0	0	0	0	0.0	0.0	0	0	0	0	0	0	0	0	0	0	0	0	0	0	0	0

SINGLE-GAME HIGHS: DEFENSIVE

Total Tackles 2 vs. Minnesota Vikings, Sep 20, 2020

Sacks 1.0 at Houston Texans, Nov 21, 2019

...1 more at 1.0. Passes Defensed 1 vs. Denver Broncos, Oct 27, 2019 **Forced Fumbles** 1 vs. Denver Broncos, Oct 27, 2019 **Tackles For Loss** 1 at Houston Texans, Nov 21, 2019 ...2 more at 1.

Special Teams Tackles 1 at Cleveland Browns, Oct 11, 2020

...1 more at 1.

2019 GAME-BY-GAME REGULAR-SEASON STATISTICS (COLTS)

						Т	ACKL	ES			IN	TERCE	PT	IONS	8	FUI	MBL	ES			ST			MIS	C		
DATE	OPPONENT	P/S	TK	S	Α	SK	YDS	TFL	YDS	QBH	NO	YDS	LG	TD	PD	FF	FR	YDS	TK	S	Α	FF I	FR	S	Α	W/L	SCORE
09/08	at Chargers	Р	1	0	1	0.5	3.0	0	0	2	0	0	0	0	0	0	0	0	0	0	0	0	0	0	0	L	24-30+
09/15	at Titans	P	0	0	0	0.0	0.0	0	0	0	0	0	0	0	0	0	0	0	0	0	0	0	0	0	0	W	19-17
09/22	Falcons	P	2	1	1	0.0	0.0	1	2	0	0	0	0	0	0	0	0	0	0	0	0	0	0	0	0	W	27-24
09/29	Raiders	Р	2	1	1	0.0	0.0	0	0	0	0	0	0	0	0	0	0	0	0	0	0	0	0	0	0	L	24-31
10/06	at Chiefs	Р	0	0	0	0.0	0.0	0	0	0	0	0	0	0	0	0	0	0	0	0	0	0	0	0	0	W	19-13
10/20	Texans	P	2	2	0	0.0	0.0	1	3	0	0	0	0	0	0	0	0	0	0	0	0	0	0	0	0	W	30-23
10/27	Broncos	Р	1	1	0	1.0	1.0	0	0	1	0	0	0	0	1	1	0	0	0	0	0	0	0	0	0	W	15-13
11/03	at Steelers	Р	0	0	0	0.0	0.0	0	0	1	0	0	0	0	0	0	0	0	0	0	0	0	0	0	0	L	24-26
11/10	Dolphins	Р	0	0	0	0.0	0.0	0	0	0	0	0	0	0	0	0	0	0	0	0	0	0	0	0	0	L	12-16
11/17	Jaguars	P	1	1	0	0.0	0.0	0	0	0	0	0	0	0	0	0	0	0	0	0	0	0	0	0	0	W	33-13
11/21	at Texans	Р	1	1	0	1.0	1.0	1	1	1	0	0	0	0	0	0	0	0	0	0	0	0	0	0	0	L	17-20
12/01	Titans	Р	0	0	0	0.0	0.0	0	0	0	0	0	0	0	0	0	0	0	0	0	0	0	0	0	0	L	17-31
12/08	at Buccaneers	Р	0	0	0	0.0	0.0	0	0	0	0	0	0	0	0	0	0	0	0	0	0	0	0	0	0	L	35-38
12/16	at Saints	P	1	0	1	0.0	0.0	0	0	0	0	0	0	0	0	0	0	0	0	0	0	0	0	0	0	L	7-34
12/22	Panthers	P	0	0	0	0.0	0.0	0	0	0	0	0	0	0	0	0	0	0	0	0	0	0	0	0	0	W	38-6
12/29	at Jaguars	Р	0	0	0	0.0	0.0	0	0	0	0	0	0	0	0	0	0	0	0	0	0	0	0	0	0	L	20-38
2019 TO	DTALS	16-0	11	7	4	2.5	5.0	3	6	5	0	0	0	0	1	1	0	0	0	0	0	0	0	0	0	7-9	

+ - Overtime



52 BEN BANOGU



DEFENSIVE END

2020 GAME-BY-GAME REGULAR-SEASON STATISTICS (COLTS)

						T	ACKL	ES.			IN	TERCE	PTI	ONS	3	FU	MB	LES			ST			MIS	C		
DATE	OPPONENT	P/S	TK	S	Α	SK	YDS	TFL	YDS	QBH	NO	YDS	LG	TD	PD	FF	FR	YDS	TK	S	Α	FF	FR	S	Α	W/L	SCORE
09/13	at Jaguars	Р	1	0	1	0.0	0.0	0	0	0	0	0	0	0	0	0	0	0	0	0	0	0	0	0	0	L	20-27
09/20	Vikings	Р	2	1	1	0.0	0.0	0	0	0	0	0	0	0	0	0	0	0	0	0	0	0	0	0	0	W	28-11
09/27	Jets	Р	1	1	0	0.0	0.0	0	0	0	0	0	0	0	0	0	0	0	0	0	0	0	0	0	0	W	36-7
10/04	at Bears	Р	0	0	0	0.0	0.0	0	0	0	0	0	0	0	0	0	0	0	1	0	1	0	0	0	0	W	19-11
10/11	at Browns	Р	0	0	0	0.0	0.0	0	0	0	0	0	0	0	0	0	0	0	1	0	1	0	0	0	0	L	23-32
10/18	Bengals	Р	0	0	0	0.0	0.0	0	0	0	0	0	0	0	0	0	0	0	0	0	0	0	0	0	0	W	31-27
11/01	at Lions	Р	0	0	0	0.0	0.0	0	0	0	0	0	0	0	0	0	0	0	0	0	0	0	0	0	0	W	41-21
11/08	Ravens										0	N INA			T											L	10-24
11/12	at Titans											INA	CTI\	/E												W	34-17
11/22	Packers										0	N INA	CTIV	E LIS	T											W	34-31+
11/29	Titans											INA	CTI\	/E												L	26-45
12/06	at Texans											INA	CTI\	/E												W	26-20
12/13	at Raiders										. 0	N INA	CTIV	E LIS	T.											W	44-27
12/20	Texans	Р	0	0	0	0.0	0.0	0	0	0	0	0	0	0	0	0	0	0	0	0	0	0	0	0	0	W	27-20
12/27	at Steelers	Р	0	0	0	0.0	0.0	0	0	0		0	0	0	0	0	0	0	0	0	0	0	0	0	0	L	24-28
01/03	Jaguars										0	N INA	CTIV	E LIS	T											W	28-14
2020 TO	OTALS	9-0	4	2	2	0.0	0.0	0	0	0	0	0	0	0	0	0	0	0	2	0	2	0	0	0	0	11-5	

2020 GAME-BY-GAME POSTSEASON STATISTICS (COLTS)

					1	FACKI	LES			l IN	ITERC	EPT	ION	S	FU	MB	LES			ST			MIS	SC		
DATE	OPPONENT	P/S	TK	S	A SK	YDS	TFL	YDS	QBH	NO	YDS	LG	TD	PD	FF	FR	YDS	TK	S	Α	FF	FR	S	Α	W/L	SCORE
01/09	at Bills										INA	ACTI	VE												L	24-27
2020 T	DTALS		0	0	0.0	0.0	0	0	0	0	0	0	0	0	0	0	0	0	0	0	0	0	0	0	0-1	




JAKE **BENZINGER**

U

TACKLE (BEN-zinger)

JAKE BENZINGER: SIGNED BY THE COLTS TO A RESERVE/FUTURE CONTRACT ON JANUARY 12, 2021.



6-8 * 298 LBS NFL EXP: 1 (IST YEAR WITH THE COLTS) BORN: 1/30/97



4TH-AND-SHORT

- His father, John, spent time with the New England Patriots.
- Finished his career at Wake Forest with 39 consecutive starts.
- Also played basketball and baseball in high school.

DOWN THE STRETCH

What is on your bucket list: Travel to every continent

Do you have any pets: A dog named Huck

Do you have a pregame ritual: Listen to the same playlist

What is the best advice you've been given: To be intentional with everything you do

Who is your mentor: My dad

Who is your favorite artist: Billy Strings

What is your favorite food: Brisket

What is on your bucket list: I want to have a successful NFL career.

What is your favorite TV show: "Game of Thrones"

What are your pet peeves: Talking during a movie

Do you have any hidden talents: I play some quitar.

Who was your favorite athlete growing up: Manny Ramirez

What are your hobbies off the field: Hiking, golfing and fishing



@respectthebenz



65 JAKE BENZINGER

C

TACKLE (BEN-zing-er)

NFL HIGHLIGHTS

 Spent the 2020 offseason with Arizona before being waived on August 3.

COLLEGE HIGHLIGHTS

- Appeared in 50 games (40 starts) at Wake Forest (2015-19) and finished his career with 39 consecutive starts.
 He made 27 starts at right tackle and 13 at left tackle.
- In 2019, he started all 13 games and earned Honorable Mention All-ACC honors at right tackle. He helped the offense average 175.7 rushing yards per game and allow only 23.0 sacks. Also was named to the All-ACC Academic Team.
- As a redshirt junior, he started all 13 games and played the second-most snaps (1,116) on the team.
- In 2017, he started all 13 games at right tackle and helped the offense set single-season school records in total yards, passing yards and points in a season.
- As a redshirt freshman, he appeared in 11 games (one start).
- Redshirted the 2015 season.

PERSONAL

- Attended Mount Greylock High School in Williamstown, Mass.
- As a senior, he was named a team captain and was selected to the All-Western Massachusetts team.
- · Also played basketball and baseball.
- As a senior on the baseball team, he hit .368 with nine doubles and 25 RBIs.
- His father, John, spent time with the New England Patriots and was an All-Yankee Conference selection at Massachusetts.
- · Majored in economics.
- A native of Williamstown, Mass.

ADDITIONAL TRANSACTIONS

- Waived by the Arizona Cardinals on August 3, 2020.
- Originally signed by the Cardinals as an undrafted free agent on April 27, 2020.

2020 GAME-BY-GAME REGULAR-SEASON STATISTICS (CARDINALS)

DATE	OPPONENT	P/S		W/L	SCORE
09/13	at 49ers		NOT ON ROSTER	W	24-20
09/20	Washington		NOT ON ROSTER	W	30-15
09/27	Lions		NOT ON ROSTER	L	23-26
10/04	at Panthers		NOT ON ROSTER	L	21-31
10/11	at Jets		NOT ON ROSTER	W	30-10
10/19	at Cowboys		NOT ON ROSTER	W	38-10
10/25	Seahawks		NOT ON ROSTER	W	37-34+
11/08	Dolphins		NOT ON ROSTER	L	31-34
11/15	Bills		NOT ON ROSTER	W	32-30
11/19	at Seahawks		NOT ON ROSTER	L	21-28
11/29	at Patriots		NOT ON ROSTER	L	17-20
12/06	Rams		NOT ON ROSTER	L	28-38
12/13	at Giants		NOT ON ROSTER	W	26-7
12/20	Eagles		NOT ON ROSTER	W	33-26
12/26	49ers		NOT ON ROSTER	L	12-20
01/03	at Rams		NOT ON ROSTER	L	7-18
2020 T	DTALS	0-0		8-8	

+ - Overtime



JULIAN **BLACKMON**

JULIAN BLACKMON: SELECTED BY THE COLTS IN THE THIRD ROUND (85TH OVERALL) OF THE 2020 NFL DRAFT.



6-0 - 505 rbs (2ND YEAR WITH THE COLTS) RORN: 8/24/98



4TH-AND-SHORT

- In his rookie season, he saw action in 15 games (14 starts) and tallied 42 tackles (35 solo), 3.0 tackles for loss, six passes defensed, two interceptions and one forced fumble.
- In Week 11 of 2020 vs. GB, he forced a fumble in overtime that led to a Colts' win.
- Had the most passes defensed by a Colts player in their first five games since at least 1999
- Switched to safety his senior year of college after playing cornerback.

DOWN THE STRETCH

What is on your bucket list: I'm trying to skydive.

Do you have any pets: I have a Siberian Husky named Achilles.

Do you have any nicknames: Juice, JumpManJu

What is the best advice you've been given Many are called, few are chosen. Be thankful for everything. Regret nothing.

Who was your favorite athlete growing up: Michael Jordan

Who is your favorite artist: Young Thug, J. Cole and Roddy Ricch

What is your favorite food: Steak

What is your favorite TV show: "Stranger Things"

What is your favorite movie: "Major Payne"

What are your pet peeves: Disrespectful people

Do you have any hidden talents: I can sing, I've got pipes.

What is one thing you can't live without: Socks

What are your hobbies off the field: Making music, playing basketball and fishing





JULIAN **BLACKMON**

U

SAFETY

MAKING THE SWITCH

After excelling at cornerback and earning Second Team All-Pac-12 honors in back-to-back seasons, Blackmon switched to safety for his senior year. He wanted to help the team wherever he could and made the decision to bring it up to the coaches. "I felt like playing safety was one of my better fits," Blackmon said. "So I came to the coaches and I asked them if I could move just because I felt like we had a lot of guys that could play corner." He ended up starting 12 games and totaled 60 tackles (41 solo), eight passes defensed, a team-high four interceptions and tied for a team-high with two forced fumbles on his way to Second Team All-America recognition and First Team All-Pac-12 honors. Even with success at both positions, he is open to do whatever is asked of him in the NFL. "I mean. I'll play any position. It doesn't really matter. I think that I just came off a good year playing safety so I don't see why I couldn't play it. But whatever happens is whatever I will be playing."

NFL HIGHLIGHTS

• In 2020, he appeared in 15 games (14 starts) and recorded 42 tackles (35 solo), 3.0 tackles for loss, six passes defensed, two interceptions and one forced fumble. In Week 4 at Chicago, he tallied one solo tackle, three passes defensed and his first career interception. In Week 6 vs. Cincinnati, he recorded two solo tackles, one pass defensed and a game-clinching interception. Since at least 1999, his six passes defensed are the most by a Colts player in their first five games. In Week 11 vs. Green Bay, he registered five solo tackles and one forced fumble. The forced fumble was on the Packers' first possession of overtime, which led to the game-winning kick by Rodrigo Blankenship. Started one postseason contest and tallied five solo tackles.

COLLEGE HIGHLIGHTS

- Appeared in 48 games (39 starts) at Utah (2016-19) and totaled 158 tackles (118 solo), 8.5 tackles for loss, 1.5 sacks, 29 passes defensed, nine interceptions and two forced fumbles.
- In 2019, he earned Second Team All-America recognition and First Team All-Pac 12 honors as well as First Team All-America honors from Sports Illustrated, The Athletic and Pro Football Focus after he started 12 games and tallied 60 tackles (41 solo), 4.0 tackles for loss, 1.5 sacks, eight passes defensed, a team-high four interceptions and tied for a team-high with two forced fumbles. In his first season at strong safety, he tied for the Pac-12 lead in interceptions (four). He was a finalist for the Polynesian Player of the Year. Named Pac-12 Defensive Player of the Week after recording a career-high 12 tackles (nine solo), 1.5 tackles for loss, 1.5 sacks, one interception and one forced fumble vs. UCLA.
- As a junior, he received Second Team All-Pac-12 honors after he started all 14 games at cornerback and totaled 48 tackles (38 solo), 4.0 tackles for loss, a team-high

COLLEGE HIGHLIGHTS CONT...

11 passes defensed and one interception. His 11 passes defensed ranked fifth in the Pac-12. Recorded a season-high seven tackles (four solo) and one pass defensed against Washington in the Pac-12 Championship.

- In 2017, he earned Second Team All-Pac-12 honors after he started all 14 games and totaled 48 tackles (38 solo), half a tackle for loss and had team highs in passes defensed (10) and interceptions (four). In the Pac-12, his passes defensed tied for third most and his interceptions ranked ninth. Named the MVP of the Heart of Dallas Bowl after he recorded two solo tackles and two interceptions. He was selected to The Associated Press and ESPN All-Bowl teams and also received Pac-12 All-Academic honorable mention honors.
- As a true freshman, he saw action in nine games on special teams and defense and tallied two tackles. He also contributed two kickoff returns for 26 yards.

PERSONAL

- Attended Layton (Utah) High School and was a twotime Second Team All-Region selection after recording 52 tackles, six interceptions and 51 receptions for 940 yards and nine touchdowns for his career.
- He played both wide receiver and cornerback.
- Rated a three-star wide receiver by Rivals.com.
- Also played basketball and helped his team win the 2015 5A Utah State Championship and earned first-team All-State honors as a senior.
- Also ran track.
- He gave up Division I offers to play point guard for football
- Participated in the NFL's My Cause My Cleats initiative and represented ShelterKids (2020).
- In 2020, he participated in multiple Colts' mobile pantry distributions and also met with kids from Riley Hospital for Children virtually.
- Majored in sociology.
- A native of Layton, Utah.



		JULIAN	I BL	AC	K۱	ЛC	N'S	6 - N	IFL	RE	GUL	.AR	SE	AS	ON	S	ГА	TIS	STIC	S						
	TACKLES INTERCEPTIONS FUMBLES ST																MIS	SC								
DATE	TEAM	GP	GS	TK	S	Α	TFL	YDS	SK	YDS	QBH	NO	YDS	LG	TD	PD	FF	FR	YDS	TK	S	Α	FF	FR	S	Α
2020	Colts	15	14	42	35	7	3	7	0.0	0.0	0	2	19	15	0	6	1	0	0	0	0	0	0	0	0	0
TOTAL	S	15	14	42	35	7	3	7	0.0	0.0	0	2	19	15	0	6	1	0	0	0	0	0	0	0	0	0

		JU	LIAN	BL	AC	CK	МО	N'S	- N	IFL I	POS	TS	EAS	108	١s	TA	TIS	STI	cs							
	TACKLES INTERCEPTIONS FUMBLES ST DATE TEAM GP GS TK S A TFL YDS SK YDS QBH NO YDS LG TD PD FF FR YDS TK S A FFL																	MIS	SC							
DATE	TEAM	GP	GS	TK	S	Α	TFL	YDS	SK	YDS	QBH	NO	YDS	LG	TD	PD	FF	FR	YDS	TK	S	Α	FF	FR	S	Α
2020	Colts	1	1	5	5	0	0	0	0.0	0.0	0	0	0	0	0	0	0	0	0	0	0	0	0	0	0	0
TOTAL	S	1	1	5	5	0	0	0	0.0	0.0	0	0	0	0	0	0	0	0	0	0	0	0	0	0	0	0

SINGLE-GAME HIGHS: DEFENSIVE

Interceptions

Total Tackles 5 vs. Jacksonville Jaguars, Jan 03, 2021 ...1 more at 5.

Passes Defensed 3 at Chicago Bears, Oct 04, 2020

2 vs. Minnesota Vikings, Sep 20, 2020 1 vs. Cincinnati Bengals, Oct 18, 2020

Forced Fumbles 1 vs. Green Bay Packers, Nov 22, 2020

Tackles For Loss 1 vs. Jacksonville Jaguars, Jan 03, 2021

...2 more at 1. 1 vs. Cincinnati Bengals, Oct 18, 2020

...1 more at 1.

Interception Return Yards 15 at Chicago Bears, Oct 04, 2020

4 vs. Cincinnati Bengals, Oct 18, 2020

SINGLE-GAME HIGHS - POSTSEASON: DEFENSIVE

Total Tackles

5 at Buffalo Bills, Jan 09, 2021

2020 GAME-BY-GAME REGULAR-SEASON STATISTICS (COLTS)

						TACKL	ES			IN	TERC	EPT	IONS	3	FU	MB	LES			ST			MIS	SC		
DATE	OPPONENT	P/S	TK	S	A S	K YDS	TFL	YDS	QBH	NO	YDS	LG	TD	PD	FF	FR	YDS	TK	S	Α	FF	FR	S	Α	W/L	SCORE
09/13	at Jaguars									01	N INA	CTIV	E LIS	T											L	20-27
09/20	Vikings	P	2	2	0 0	0.0	0	0	0	0	0	0	0	2	0	0	0	0	0	0	0	0	0	0	W	28-11
09/27	Jets	S	1	1	0 0	0.0	0	0	0	0	0	0	0	0	0	0	0	0	0	0	0	0	0	0	W	36-7
10/04	at Bears	S	1	1	0 0	0.0	0	0	0	1	15	15	0	3	0	0	0	0	0	0	0	0	0	0	W	19-11
10/11	at Browns	S	4	3	1 0	0.0	0	0	0	0	0	0	0	0	0	0	0	0	0	0	0	0	0	0	L	23-32
10/18	Bengals	S	2	2	0 0	0.0	0	0	0	1	4	4	0	1	0	0	0	0	0	0	0	0	0	0	W	31-27
11/01	at Lions	S	4	3	1 0	0.0	0	0	0	0	0	0	0	0	0	0	0	0	0	0	0	0	0	0	W	41-21
11/08	Ravens	S	3	3	0 0	0.0	1	1	0	0	0	0	0	0	0	0	0	0	0	0	0	0	0	0	L	10-24
11/12	at Titans	S	4	3	1 0	0.0	1	4	0	0	0	0	0	0	0	0	0	0	0	0	0	0	0	0	W	34-17
11/22	Packers	S	5	5	0 0	0.0	0	0	0	0	0	0	0	0	1	0	0	0	0	0	0	0	0	0	W	34-31+
11/29	Titans	S	2	1	1 0	0.0	0	0	0	0	0	0	0	0	0	0	0	0	0	0	0	0	0	0	L	26-45
12/06	at Texans	S	4	3	1 0	0.0	0	0	0	0	0	0	0	0	0	0	0	0	0	0	0	0	0	0	W	26-20
12/13	at Raiders	S	2	1	1 0	0.0	0	0	0	0	0	0	0	0	0	0	0	0	0	0	0	0	0	0	W	44-27
12/20	Texans	S	1	0	1 0	0.0	0	0	0	0	0	0	0	0	0	0	0	0	0	0	0	0	0	0	W	27-20
12/27	at Steelers	S	2	2	0 0	0.0	0	0	0	0	0	0	0	0	0	0	0	0	0	0	0	0	0	0	L	24-28
01/03	Jaguars	S	5	5	0 0	0.0	1	2	0	0	0	0	0	0	0	0	0	0	0	0	0	0	0	0	W	28-14
2020 TO	DTALS	15-14	42	35	7 0	0.0	3	7	0	2	19	15	0	6	1	0	0	0	n	n	0	O	0	O	11-5	

^{+ -} Overtime

2020 GAME-BY-GAME POSTSEASON STATISTICS (COLTS)

						- 1	ACKL	ES.			IN	TERC	EPT	ION	S	FL	IMB	LES			ST			MIS	SC		
DATE	OPPONENT	P/S	TK	S	Α	SK	YDS	TFL	YDS	QBH	NO	YDS	LG	TD	PD	FF	FR	YDS	TK	S	Α	FF	FR	S	Α	W/L	SCORE
01/09	at Bills	S	5	5	0	0.0	0.0	0	0	0	0	0	0	0	0	0	0	0	0	0	0	0	0	0	0	L	24-27
2020 TO	TALS	1-1	5	5	0	0.0	0.0	0	0	0	0	0	0	0	0	0	0	0	0	0	0	0	0	0	0	0-1	

RODRIGO BLANKENSHIP

U

KICKER

RODRIGO BLANKENSHIP

SIGNED BY THE COLTS AS AN UNDRAFTED FREE AGENT ON APRIL 29, 2020.



6-1 * 189 LBS NFL EXP: 2 (2ND YEAR WITH THE COLTS) BORN: 1/29/97



4TH-AND-SHORT

- As a rookie, he appeared in all 16 games and converted 32-of-37 field goals and 43-of-45 extra points.
- Set rookie franchise records for the most field goals made (32), most points scored (139) and most extra points made (43).
- Earned AFC Special Teams Player of the Week after he scored 14 points, including a game-winning 39-yard field goal in OT vs. GB in Week 11.
- Selected to the PFWA's All-Rookie Team in 2020.
- Won the Lou Groza Award as a senior at Georgia in 2019.

DOWN THE STRETCH

What is on your bucket list: To meet Drake, LeBron James and Robert Downey Jr. I want to be in a Marvel movie, be on an episode of Complex Sneaker Shopping, be invited to the ESPYS and play in the NFL for at least 10 years.

Do you have any pets: I have a Golden Retriever named Arbor.

Do you have a pregame ritual: Yes, I have numerous. I eat the exact same meals the night before and the day of the game, listen to the same songs on the bus ride to the stadium, get dressed in uniform the exact same way. I do meditation in front of my locker before we take the field and have the same stretching routine. I do the same warm-up routine in terms of distances and spots I kick from.

Do you have any nicknames: Rod, Hot Rod, Specs

What is the best advice you've been given: Nothing worth having comes easy.

Who is your mentor: My father, Kevin Butler, Mike McCabe

Who is your favorite artist: Drake

What is your favorite TV show: "Star Wars: The Clone Wars"

What are your pet peeves: When people forget to mute themselves in Zoom meetings. When people talk in class/ meetings when they're not supposed to. When people are not fully committed.

Who was your favorite athlete growing up: Tim Tebow, LeBron James, David Ortiz, Lionel Messi

What are your hobbies off the field: Marvel Comics and movies, collecting sneakers, collecting vintage Transformers and vintage LEGO Star Wars sets.





RODRIGO **BLANKENSHIP**

U

KICKER

A ROOKIE SEASON TO REMEMBER

Blankenship started his NFL career with a record-setting season. He rewrote the Colts' rookie franchise record book, setting records in most points scored (139), field goals made (32) and extra points made (43). Blankenship ranked fifth in the NFL in both total points scored and field goals made. After the season, he was named to the PFWA

All-Rookie Team.



SPECIAL TEAMS PLAYER OF THE WEEK

Blankenship was named the AFC Special Teams Player of the Week for Week 11 versus Green Bay. He converted 4-of-5 field goals and two extra points for 14 points. Blankenship connected on field goals of 37, 32, 43 and 39 yards. His 39-yard field goal in overtime was his first career game-winning kick. Blankenship became the first Colts rookie to earn AFC Special Teams Player of the Week recognition since wide receiver T.Y. Hilton earned the distinction in Week 12 of the 2012 season.



NFL HIGHLIGHTS

 In 2020, he earned PFWA All-Rookie Team honors after he appeared in 16 games and converted 32-of-37 field goals and 43-of-45 on extra points for 139 points. In Week 2 vs. Minnesota, he connected on all four of his field goal attempts (28, 38, 38, 44) and added two extra points for 14 points. His 44-yard field goal was a careerlong. He became the first Indianapolis rookie to convert four field goals in a game since Mike Vanderjagt on December 27, 1998 vs. Carolina. His four field goals tied for the second-most by a rookie in a single game in franchise history. In Week 4 at Chicago, he converted 4-of-4 field goals and one extra point for 13 total points. He became only the third rookie in franchise history to have two games with four or more field goals converted. In Week 11 vs. Green Bay, he earned AFC Special Teams Player of the Week after he converted 4-of-5 field goals and two extra points for 14 total points. He recorded his

NOT YOUR AVERAGE KICKER

Ever since his days at Georgia, Blankenship has received more-than-average attention due to being one of the best kickers in the nation, as well as his apperance — mainly, the rec specs. He has used that to market himself and started using the hashtag, #RespectTheSpecs. In 2020, Blankenship created his own clothing line on his website, RodrigoBlankenship.com. The website sells t-shirts, long-sleeve shirts and hoodies. Celebrities like Ric Flair and Trey Wingo shared photos on social media of them showcasing the gear.







NFL HIGHLIGHTS CONT...

first game-winning kick in overtime from 39 yards out. He tied his single-game career-high in field goals made and became only the second rookie this season to record at least 14 points in a game (Chase Claypool). In Week 13 at Houston, he converted one field goal and three extra points. He became the fourth rookie in franchise history to eclipse 100 points in a single season. In Week 14 at Las Vegas, he converted three field goals and five extra points for 14 total points. He passed Raul Allegre (112) for the most points by a rookie in franchise history. He also tied Mike Vanderjagt (27) for the secondmost field goals made by a rookie in franchise history. In Week 15 vs. Houston, he converted two field goals and three extra points for nine total points. He passed Mike Vanderjagt (27) for the second-most field goals made by a rookie in franchise history. He made a careerlong 53-yard field goal in the fourth quarter and passed Jim O'Brien (36) for the most extra points made by a rookie in franchise history. In Week 16 at Pittsburgh, he converted one field goal and three extra points. He tied Adam Vinatieri (129 in 2010) for the sixth-most single-season points in franchise history. In Week 16 vs. Jacksonville, he converted 2-of-4 field goals and two extra points for eight total points. He passed Raul Allegre (30) for the most field goals made by a rookie in franchise history and tied Adam Vinatieri (139 in 2013) for the fourth-most points in single-season franchise history. Saw action in one postseason contest and converted 1-of-2 field goals and one extra point.

RODRIGO **BLANKENSHIP**

U

KICKER

COLLEGE HIGHLIGHTS

- Appeared in 56 games at Georgia (2016-19) and converted 80-of-97 field goals (82.5 percent) and 200-of-200 extra points (100 percent) totaling 440 total points, which ranks second in SEC history. His career field goal percentage ranks first in Georgia history.
- In 2019, he was named the Lou Groza Award winner as the nation's top placekicker, First Team All-America by USA Today, Sports Illustrated, Walter Camp and Pro Football Focus and First Team All-SEC after appearing in 14 games and converting 27-of-33 field goals (81.8 percent) and 46-of-46 PATs for 127 total points. He also added 65 kickoff touchbacks. He earned SEC Special Teams Player of the Week six times.
- As a redshirt junior, he was named an All-SEC second-team selection after he saw action in 14 games and connected on 19-of-23 field goals (82.8 percent) and 65-of-65 PATs for 122 total points, which ranked third in the SEC and 10th in the nation. Was named a semifinalist for the Lou Groza Award. He also contributed 82 kickoff touchbacks. During the season, he had a streak of 14 straight field goal attempts without a miss.
- In 2017, he appeared in 15 games and converted 20of-23 field goals (87.0 percent) and 63-of-63 PATs for 123 points, which ranks as the third-highest point total in Georgia history. He was named to ESPN's All-Bowl team after he converted a career-long 55yard field goal against Oklahoma in the Rose Bowl.
- As a redshirt freshman, he was named to the SEC All-Freshman Team after he appeared in 13 games and converted 14-of-18 field goals (77.8 percent) and 26-of-26 PATs for 68 total points. Against Kentucky, he converted four field goal attempts, including the game-winner as time expired.
- . Redshirted the 2015 season.

PERSONAL

- Attended Sprayberry High School in Marietta, Ga.
- As a senior, he made 7-of-10 field goals (70 percent), including a 56-yarder and 51-yarder.
- Selected to play in the 2014 U.S. Army All-American Bowl
- Majored in digital and broadcast journalism.
- Participated in the NFL's My Cause My Cleats initiative and represented the American Heart Association (2020).
- In 2020, he participated in multiple Colts' mobile pantry distributions as part of the No One Runs on Empty program.
- . His nickname is 'Hot Rod.'
- A native of Marietta, Ga.

		RODRIG	O BLANK	ENSHIF	P'S - NFL	REGL	JLAR SI	EASON S	STATIST	ics	
DATE	TEAM	GP	FGM	FGA	PCT.	LG	XP	XPA	PCT.	BLK	PTS
2020	Colts	16	32	37	86.5	53	43	45	95.6	0	139
TOTAL	S	16	32	37	86.5	53	43	45	95.6	0	139

		RODRIG	GO BLAN	IKENSH	IP'S - NF	L POS	TSEAS	ON STAT	TISTICS		
DATE	TEAM	GP	FGM	FGA	PCT.	LG	ХP	XPA	PCT.	BLK	PTS
2020	Colts	1	1	2	50.0	30	1	1	100.0	0	4
TOTAL	S	1	1	2	50.0	30	1	1	100.0	0	4



RODRIGO **BLANKENSHIP**



		RODRIGO E	BLANKE	NSHIP'S	- NFL F	REGULA	R SEAS	ON STA	TISTICS	3	
DATE	TEAM	1-19	PCT.	20-29	PCT.	30-39	PCT.	40-49	PCT.	50+	PCT.
2020	Colts	0-0	0.0	10-10	100.0	12-13	92.3	9-11	81.8	1-3	33.3
TOTAL	S	0-0	0.0	10-10	100.0	12-13	92.3	9-11	81.8	1-3	33.3

		RODRIGO) BLAN	KENSHIF	P'S - NF	L POSTS	SEASON	STATIS	STICS		
DATE	TEAM	1-19	PCT.	20-29	PCT.	30-39	PCT.	40-49	PCT.	50+	PCT.
2020	Colts	0-0	0.0	0-0	0.0	1-2	50.0	0-0	0.0	0-0	0.0
TOTAL	S	0-0	0.0	0-0	0.0	1-2	50.0	0-0	0.0	0-0	0.0

SINGLE-GAME HIGHS: KICKER

Field Goals Made 4 vs. Green Bay Packers, Nov 22, 2020 ...2 more at 4.

5 vs. Green Bay Packers, Nov 22, 2020 **Field Goal Attempts**

4 vs. Jacksonville Jaguars, Jan 03, 2021

Longest Field Goals Made 53 vs. Houston Texans, Dec 20, 2020 44 at Chicago Bears, Oct 04, 2020

...1 more at 44.

PATs Made 5 at Las Vegas Raiders, Dec 13, 2020 4 at Tennessee Titans, Nov 12, 2020

...2 more at 4.

PAT Attempts 5 at Las Vegas Raiders, Dec 13, 2020 ...1 more at 5.

Points 14 at Las Vegas Raiders, Dec 13, 2020

...2 more at 14.

SINGLE-GAME HIGHS - POSTSEASON: KICKER

1 at Buffalo Bills, Jan 09, 2021 Field Goals Made 1 at Buffalo Bills, Jan 09, 2021 **PATs Made Field Goal Attempts** 2 at Buffalo Bills, Jan 09, 2021 **PAT Attempts** 1 at Buffalo Bills, Jan 09, 2021 Longest Field Goals Made 30 at Buffalo Bills, Jan 09, 2021 **Points** 4 at Buffalo Bills, Jan 09, 2021

2020 GAME-BY-GAME REGULAR-SEASON STATISTICS (COLTS)

				FIELD GOA	ALS			EXT	RA POINTS				
DATE	OPPONENT		FGM	FGA	PCT	LG	XP	XPA	PCT	BLK	PTS	W/L	SCORE
09/13	at Jaguars	Р	2	3	66.7	38	2	2	100.0	0	8	L	20-27
09/20	Vikings	Р	4	4	100.0	44	2	2	100.0	0	14	W	28-11
09/27	Jets	Р	2	3	66.7	42	4	4	100.0	0	10	W	36-7
10/04	at Bears	Р	4	4	100.0	44	1	1	100.0	0	13	W	19-11
10/11	at Browns	Р	3	3	100.0	37	2	2	100.0	0	11	L	23-32
10/18	Bengals	Р	1	1	100.0	40	4	4	100.0	0	7	W	31-27
11/01	at Lions	Р	0	0	0.0	0	3	5	60.0	0	3	W	41-21
11/08	Ravens	Р	1	1	100.0	43	1	1	100.0	0	4	L	10-24
11/12	at Titans	Р	2	2	100.0	43	4	4	100.0	0	10	W	34-17
11/22	Packers	Р	4	5	80.0	43	2	2	100.0	0	14	W	34-31+
11/29	Titans	Р	0	0	0.0	0	2	2	100.0	0	2	L	26-45
12/06	at Texans	Р	1	1	100.0	42	3	3	100.0	0	6	W	26-20
12/13	at Raiders	Р	3	3	100.0	35	5	5	100.0	0	14	W	44-27
12/20	Texans	Р	2	2	100.0	53	3	3	100.0	0	9	W	27-20
12/27	at Steelers	Р	1	1	100.0	28	3	3	100.0	0	6	L	24-28
01/03	Jaguars	Р	2	4	50.0	24	2	2	100.0	0	8	W	28-14
2020 TO	DTALS	16	32	37	86.5	53	43	45	95.6	0	139	11-5	
+ - Overti	me												

2020 GAME-BY-GAME POSTSEASON STATISTICS (COLTS)

			I	FIELD GOA	LS			EXTI	RA POINTS				
DATE	OPPONENT		FGM	FGA	PCT	LG	XP	XPA	PCT	BLK	PTS	W/L	SCORE
01/09	at Bills	P	1	2	50.0	30	1	1	100.0	0	4	L	24-27
2020 TO	TALS	1	1	2	50.0	30	1	1	100.0	0	4	0-1	



ANDREW **BROWN**

DEFENSIVE TACKLE

U

ANDREW BROWN: CLAIMED BY THE COLTS OFF WAIVERS FROM HOUSTON ON MARCH 17, 2021.



6-4 · 287_{LBS}
NFL EXP: 3
(IST YEAR WITH THE COLTS)
BORN: 12/30/95



4TH-AND-SHORT

- In his first three seasons, he tallied 17 tackles (11 solo), 1.0 tackle for loss and 1.0 sack in 21 games (one start).
- Recorded 94 tackles (42 solo), 26.5 tackles for loss, 10.5 sacks, four passes defensed, one forced fumble and one fumble recovery while at Virginia.
- As a senior in high school, he was named the Gatorade National Player of the Year after leading his team to the state championship.

NFL HIGHLIGHTS

- Has competed in 21 career games (one start) in his time with the Texans (2020) and Cincinnati Bengals (2018-20) and has compiled 17 tackles (11 solo), 1.0 tackle for loss and 1.0 sack.
- In 2020, he appeared in seven total games with Houston and Cincinnati and registered three tackles (one solo), 1.0 tackle for loss and 1.0 sack. Also spent time on the Bengals' practice squad.
- Competed in 14 games (one start) in 2019 and tallied 14 tackles (10 solo). In Week 7 vs. Jacksonville, he made his first-career start and had a single-game career-high five tackles (three solo).
- In 2018, he spent time on Cincinnati's practice squad.

COLLEGE HIGHLIGHTS

- Appeared in 41 games (24 starts) at Virginia (2014-17) and recorded 94 tackles (42 solo), 26.5 tackles for loss, 10.5 sacks, four passes defensed, one forced fumble and one fumble recovery.
- As a senior, he started all 13 games and accumulated 46 tackles (18 solo), 10.5 tackles for loss, 3.5 sacks and one forced fumble.
- In 2016, he saw action in 12 games (10 starts) and registered 38 tackles (19 solo), 13.5 tackles for loss, 6.0 sacks, two passes defensed and one fumble recovery.
- As a sophomore, he competed in 10 games (one start) and tallied six tackles (three solo), 1.0 sack and two passes defensed.
- In 2014, he appeared in six games and recorded four tackles (two solo).

65 ANDREW BROWN

C

DEFENSIVE TACKLE

PERSONAL

- · Attended Oscar Smith High School in Chesapeake, Va.
- Named the 2013 Gatorade National Player of the Year.
- As a senior, he led his team to the state championship game after collecting 93 tackles, 30.0 tackles for loss, 18.0 sacks and nine forced fumbles.
- · Named ESPN's fifth-rated recruit nationally as senior.
- · Ranked a five-star recruit by ESPN, Rivals and Scout.
- · Competed in the 2014 Under Armour All-America Game.
- · A native of Chesapeake, Va.

ADDITIONAL TRANSACTIONS

- Waived by the Texans on March 16, 2021.
- Signed to the Houston active roster from the Cincinnati practice squad on November 25, 2020.
- Signed to the Bengals practice squad on October 21, 2020.
- Waived by Cincinnati on October 19, 2020.
- Signed by the Bengals to a reserve/future contract on January 2, 2019.
- Released from the Cincinnati practice squad on November 20, 2018.
- Signed to the Bengals practice squad on September 2, 2018.
- . Waived by Cincinnati on September 1, 2018.
- Selected by the Bengals in the fifth round (158th overall) of the 2018 NFL Draft.

		ANDR	EW	BR	RO1	N	N'S	- NF	EL I	REG	SULA	AR	SEA	SC	ON	ST	ΑT	'IS	TICS	3		e J				
							T/	ACKLE	S			II	ITERC	EPT	ONS	3	FU	МВ	LES			ST			MIS	SC
DATE	TEAM	GP	GS	TK	S	Α	TFL	YDS	SK	YDS	QBH	NO	YDS	LG	TD	PD	FF	FR	YDS	TK	S	Α	FF	FR	S	Α
2017	Bengals	0	0	0	0	0	0	0	0.0	0.0	0	0	0	0	0	0	0	0	0	0	0	0	0	0	0	C
2018	Bengals	0	0	0	0	0	0	0	0.0	0.0	0	0	0	0	0	0	0	0	0	0	0	0	0	0	0	C
2019	Bengals	14	1	14	10	4	0	0	0.0	0.0	2	0	0	0	0	0	0	0	0	0	0	0	0	0	0	C
2020	Bengals	4	0	2	1	1	1	4	1.0	4.0	1	0	0	0	0	0	0	0	0	0	0	0	0	0	0	C
							W	ent fro	om C	incinn	ati to	Hous	ton.													
2020	Texans	3	0	1	0	1	0	0	0.0	0.0	0	0	0	0	0	0	0	0	0	0	0	0	0	0	0	0
2020	TOTAL	7	0	3	1	2	1	4	1.0	4.0	1	0	0	0	0	0	0	0	0	0	0	0	0	0	0	0
ΤΩΤΔΙ	9	21	1	17	11	6	1	4	1.0	4.0	3	n	n	n	n	n	n	n	n	n	n	n	n	n	n	n

SINGLE-GAME HIGHS: DEFENSIVE

Total Tackles 5 vs. Jacksonville Jaguars, Oct 20, 2019 Tackles For Loss 1 vs. Jacksonville Jaguars, Oct 04, 2020

3 at Buffalo Bills, Sep 22, 2019 2 at Los Angeles Rams, Oct 27, 2019

Sacks 1.0 vs. Jacksonville Jaguars, Oct 04, 2020

2017 GAME-BY-GAME REGULAR-SEASON STATISTICS (BENGALS)

					Т	ACKL	ES			IN	ITERCI	EPT	IONS	:	FUI	MBL	ES			ST			MIS	C		
DATE	OPPONENT	P/S	TK	S A	SK	YDS	TFL	YDS	QBH	NO	YDS	LG	TD	PD	FF	FR	YDS	TK	S	A F	FF	FR	S	Α	W/L	SCORE
10/29	Colts										DID N	OT F	PLAY												W	24-23
2017 TO	OTALS		0	0 (0.0	0.0	0	0	0	0	0	0	0	0	0	0	0	0	0	0	0	0	0	0	1-0	

65 ANDREW BROWN



2018 GAME-BY-GAME REGULAR-SEASON STATISTICS (BENGALS)

					T	ACKL	ES			INT	TERCE	PTIONS	F	UM	BLES			T		M	SC		
DATE	OPPONENT	P/S	TK	S A	SK	YDS	TFL	YDS	QBH	NO '	YDS L	G TD F	PD F	F FI	YDS	TK	S	A F	F FF	S	Α	W/L	SCORE
09/09	at Colts									N	IOT ON	ROSTER										W	34-23
09/13	Ravens									N	IOT ON	ROSTER										W	34-23
09/23	at Panthers									N	IOT ON	ROSTER										L	21-31
09/30	at Falcons									PF	RACTIC	E SQUAD)									W	37-36
10/07	Dolphins									PF	RACTIC	E SQUAD)									W	27-17
10/14	Steelers									PF	RACTIC	E SQUAD)									L	21-28
10/21	at Chiefs									PF	RACTIC	E SQUAD)									L	10-45
10/28	Buccaneers									PF	RACTIC	E SQUAD)									W	37-34
11/11	Saints									PF	RACTIC	E SQUAD)									L	14-51
11/18	at Ravens									PF	RACTIC	E SQUAD)									L	21-24
11/25	Browns									PF	RACTIC	E SQUAD)									L	20-35
12/02	Broncos									PF	RACTIC	E SQUAD)									L	10-24
12/09	at Chargers									PF	RACTIC	E SQUAD)									L	21-26
12/16	Raiders									PF	RACTIC	E SQUAD)									W	30-16
12/23	at Browns									PF	RACTIC	E SQUAD)									L	18-26
12/30	at Steelers									PF	RACTIC	E SQUAD)									L	13-16
2018 TO	OTALS		0	0 0	0.0	0.0	0	0	0	0	0	0 0	0	0 () (0	0	0	0 (0	0	6-10	

2019 GAME-BY-GAME REGULAR-SEASON STATISTICS (BENGALS)

					T	ACKL	ES			IN	TERCE	PTI	ONS	6	FUI	MBL	ES			ST			MIS	C		
DATE	OPPONENT	P/S	TK	S	A SK	YDS	TFL	YDS	QBH	NO	YDS	LG	TD	PD	FF	FR '	YDS	TK	S	Α	FF	FR	S	Α	W/L	SCORE
09/08	at Seahawks									01	N INAC	TIVI	LIS	T											L	20-21
09/15	49ers										INA	CTIV	Ε												L	17-41
09/22	at Bills	Р	3	2	1 0.0	0.0	0	0	1	0	0	0	0	0	0	0	0	0	0	0	0	0	0	0	L	17-21
09/30	at Steelers	Р	0	0	0.0	0.0	0	0	0	0	0	0	0	0	0	0	0	0	0	0	0	0	0	0	L	3-27
10/06	Cardinals	Р	1	1	0.0	0.0	0	0	0	0	0	0	0	0	0	0	0	0	0	0	0	0	0	0	L	23-26
10/13	at Ravens	Р	1	1	0.0	0.0	0	0	0	0	0	0	0	0	0	0	0	0	0	0	0	0	0	0	L	17-23
10/20	Jaguars	S	5	3	2 0.0	0.0	0	0	0	0	0	0	0	0	0	0	0	0	0	0	0	0	0	0	L	17-27
10/27	at Rams	Р	2	2	0.0	0.0	0	0	0	0	0	0	0	0	0	0	0	0	0	0	0	0	0	0	L	10-24
11/10	Ravens	Р	0	0	0.0	0.0	0	0	0	0	0	0	0	0	0	0	0	0	0	0	0	0	0	0	L	13-49
11/17	at Raiders	Р	0	0	0.0	0.0	0	0	0	0	0	0	0	0	0	0	0	0	0	0	0	0	0	0	L	10-17
11/24	Steelers	Р	0	0	0.0	0.0	0	0	0	0	0	0	0	0	0	0	0	0	0	0	0	0	0	0	L	10-16
12/01	Jets	Р	1	1	0.0	0.0	0	0	1	0	0	0	0	0	0	0	0	0	0	0	0	0	0	0	W	22-6
12/08	at Browns	Р	1	0	1 0.0	0.0	0	0	0	0	0	0	0	0	0	0	0	0	0	0	0	0	0	0	L	19-27
12/15	Patriots	Р	0	0	0.0	0.0	0	0	0	0	0	0	0	0	0	0	0	0	0	0	0	0	0	0	L	13-34
12/22	at Dolphins	Р	0	0	0.0	0.0	0	0	0	0	0	0	0	0	0	0	0	0	0	0	0	0	0	0	L	35-38+
12/29	Browns	Р	0	0	0.0	0.0	0	0	0	0	0	0	0	0	0	0	0	0	0	0	0	0	0	0	W	33-23
2019 TO	TALS	14-1	14	10	4 0.0	0.0	0	0	2	0	0	0	0	0	0	0	0	0	0	0	0	0	0	0	2-14	
+ - Overti	me																									

2020 GAME-BY-GAME REGULAR-SEASON STATISTICS (BENGALS/TEXANS)

						Т	ACKL	.ES			IN	TERC	EPT	IONS	S	FU	MB	LES			ST			MIS	C		
DATE	OPPONENT	P/S	TK	S	Α	SK	YDS	TFL	YDS	QBH	NO	YDS	LG	TD	PD	FF	FR	YDS	TK	S	Α	FF	FR	S	Α	W/L/T	SCORE
09/13	Chargers	Р	1	0	1	0.0	0.0	0	0	0	0	0	0	0	0	0	0	0	0	0	0	0	0	0	0	L	13-16
09/17	at Browns	P	0	0	0	0.0	0.0	0	0	0	0	0	0	0	0	0	0	0	0	0	0	0	0	0	0	L	30-35
09/27	at Eagles										C	N INA	CTIV	/E LIS	ST											T	23-23
10/04	Jaguars	P	1	1	0	1.0	4.0	1	4	1	0	0	0	0	0	0	0	0	0	0	0	0	0	0	0	W	33-25
10/11	at Ravens											IN/	CTI	VE												L	3-27
10/18	at Colts	P	0	0	0	0.0	0.0	0	0	0	0	0	0	0	0	0	0	0	0	0	0	0	0	0	0	L	27-31
10/25	Browns											DID N	OT F	PLAY												L	34-37
11/01	Titans											DID N	OT F	PLAY												W	31-20
11/15	at Steelers											DID N	OT F	PLAY												L	10-36
11/22	at Washington											DID N	OT F	PLAY												L	9-20
										We		m Be				ans	i.										
11/26	at Lions										RC	STER	EXE	MPTI	ON											W	41-25
12/06	Colts											IN/	CTI	VE												L	20-26
12/13	at Bears	Р	0	0	0	0.0	0.0	0	0	0	0	0	0	0	0	0	0	0	0	0	0	0	0	0	0	L	7-36
12/20	at Colts										C	N INA	CTIV	/E LIS	ST											L	20-27
12/27	Bengals	P	0	0	0	0.0	0.0	0	0	0	0	0	0	0	0	0	0	0	0	0	0	0	0	0	0	L	31-37
01/03	Titans	P	1	0	1	0.0	0.0	0	0	0	0	0	0	0	0	0	0	0	0	0	0	0	0	0	0	L	38-41
2020 TO	OTALS	7-0	3	1	2	1.0	4.0	1	4	1	0	0	0	0	0	0	0	0	0	0	0	0	0	0	0	3-12-1	

DEFOREST BUCKNER

DEFENSIVE TACKLE



U

DEFOREST BUCKNER: ACQUIRED BY THE COLTS IN A TRADE WITH THE SAN FRANCISCO 49ERS ON MARCH 18, 2020.



6-7 • 295 LBS NFL EXP: 6 (2ND YEAR WITH THE COLTS) BORN: 3/17/94



4TH-AND-SHORT

- 2x Associated Press All-Pro selection (2019, 2020).
- In his first five seasons, he compiled 320 tackles (202 solo), 48.0 tackles for loss, 38.0 sacks, 14 passes defensed, five forced fumbles, eight fumble recoveries and one safety in 78 games (77 starts).
- Owns the Colts' single-season franchise record for most sacks by a defensive tackle (9.5 in 2020).
- In 2020, selected AFC Defensive Player of the Month (December) and AFC Defensive Player of the Week (Week 15).
- Named the 2020 Polynesian Pro Football Player of the Year.

DOWN THE STRETCH

What is on your bucket list: Travel to at least 10 countries

Do you have any pets: We have a little Cavalier Poodle mix named Kimo.

Do you have a pregame ritual: Hot tub/cold tub

Do you have any nicknames: DeFo or Buck

What is the best advice you've been given: Be the best version of yourself.

Who is your mentor: My father-in-law, Lance Shebelut.

Who is your favorite artist: Drake

What is your favorite food: Hawaiian Food

What is your favorite vacation spot: Italy

What is your favorite TV show: "The Office"

What are your pet peeves: Laziness

What are your hobbies off the field: Hunting, fishing, golfing, video games





DEFOREST BUCKNER

DEFENSIVE TACKLE





GROWING UP FAST

Growing up in Hawaii, Buckner was never a child who caused trouble. However, he had to mature quickly as a 13-year-old when an accident changed his family's lifestyle. His father, George, was in a motorcycle accident that required him to have heart surgery. After falling into a coma, George rehabbed and recovered. Buckner knew that he had to step up for his family by doing chores around

the house to help while he also continued to mentor his brother. All the while, he was starting to become a standout in football and basketball. He credits that experience to how he developed as a man both on and off the field.



FIRST YEAR IN INDY? FIRST TEAM ALL-PRO

Buckner wanted to prove to Indy that they made the right choice acquiring him for the 13th overall pick in the 2020 NFL Draft. In his first season, he showed he belonged. He earned First Team All-Pro honors after he played in 15 games (14 starts) and compiled 58 tackles (37 solo), 10.0 tackles for loss, 9.5 sacks, three passes defensed, two forced fumbles and one fumble recovery. Among NFL defensive tackles, he ranked in the top-five in tackles (fourth), solo tackles (second), tackles for loss (tied-third), sacks (second) and forced fumbles (tied-third). Buckner established a single-season franchise record for most sacks by a defensive tackle. He became just the third Colts defensive tackle to be named First Team All-Pro, joining Art Donovan (1954-57) and Gene Lipscomb (1958-59).



Dr. DeFo

While at Oregon, Buckner started to dive into art and took the class "Art of the Athlete" which provides engagement for the student athletes through visual arts. His professor gave him the nickname, "Dr. DeFo" because of his passion and focus with his art. At the end of his time in the class, he was awarded the breakout artist award for his piece titled "King of Pop" that featured himself imitating Michael Jackson performing music, which was spray painted on vinyl.

DeFo DPOM

Buckner earned AFC Defensive Player of the Month for December after he compiled 18 tackles (14 solo), 6.0 tackles for loss, 7.0 sacks, two passes defensed and one forced fumble. He helped guide the Colts to a 4-1 record, including a playoff berth. Buckner recorded three games with at

least 2.0 sacks.



DeFo DPOW

In Week 15 vs. Houston, Buckner earned AFC Defensive Player of the Week after he totaled four tackles (three solo), 2.0 tackles for loss, a career-high 3.0 sacks and one forced fumble. He was one of just four players in the NFL in 2020 to register at least four tackles, 2.0 tackles for loss, 3.0 sacks and one forced fumble in a single game. Buckner's 3.0 sacks tied for the third-most by any player in a single game last season. It marked the first time he had earned Player of the Week honors.





DEFOREST BUCKNER

DEFENSIVE TACKLE





NFL HIGHLIGHTS

- Has competed in 78 games (77 starts) in five seasons (2016-20) with the Colts (2020) and 49ers (2016-19) and recorded 320 tackles (202 solo), 48.0 tackles for loss, 38.0 sacks, 14 passes defensed, five forced fumbles, eight fumble recoveries and one safety. Has started four postseason contests and registered 14 tackles (11 solo), 2.0 tackles for loss, 2.5 sacks, one forced fumble and one fumble recovery.
- Earned Associated Press First Team All-Pro and PFWA All-NFL Team honors after he appeared in 15 games (14 starts) in 2020 and accumulated 58 tackles (37 solo), 10.0 tackles for loss, 9.5 sacks, three passes defensed, two forced fumbles and one fumble recovery. In Week 2 vs. Minnesota, he recorded three tackles (one solo), 1.0 tackle for loss and 1.5 sacks. He registered his firstcareer safety with a sack on Kirk Cousins. In Week 15 vs. Houston, he accumulated four tackles (three solo), a career-high 3.0 sacks, 2.0 tackles for loss and one forced fumble. He registered 2.0 sacks in the first quarter and became the first Colts player to do so since Robert Mathis in Week 10 of 2013. He became one of four players in 2020 to record at least four tackles, 2.0 tackles for loss, 3.0 sacks and one forced fumble in a single game, joining Justin Houston, Aaron Donald and Haason Reddick. Started one postseason contest and tallied two solo tackles.
- In 2019, was named an Associated Press Second Team All-Pro after he started all 16 games and totaled 61 tackles (33 solo), 9.0 tackles for loss, 7.5 sacks, two passes defensed, two forced fumbles and a single-season career-high four fumble recoveries (one returned for a touchdown). According to the Elias Sports Bureau, he became the first 49er to tally four-or-more fumble recoveries in a single season since 1988. Started three postseason games and recorded 12 tackles (nine solo), 2.0 tackles for loss, 2.5 sacks, one forced fumble and one fumble recovery. In Super Bowl LIV, he tallied six tackles (three solo), 1.0 tackle for loss and a game-high 1.5 sacks. In Week 3, he had a team-high 10 tackles (six solo), 1.0 sack, one forced fumble and one fumble recovery vs. Pittsburgh.
- Selected to his first career Pro Bowl after he started 16 games in 2018 and compiled 67 tackles (44 solo), 17.0 tackles for loss, a single-season career-high 12.0 sacks, three passes defensed and one fumble recovery. His 12.0 sacks ranked third in the NFL among defensive tackles and were the fourth-most by a 49er in a single season since 2000. Tallied seven tackles (three solo), 3.0 tackles for loss and a single-game career-high 2.5 sacks in Week 1 at Minnesota, which also tied for the third-most sacks in a single game by a 49er since 2010. Registered a career-high 11 tackles (seven solo), 4.0 tackles for loss and 2.0 sacks in Week 15 vs. Seattle. It was his third game with 2.0-or-more sacks on the season.
- In 2017, started all 16 games and accumulated 61 tackles (45 solo), 5.0 tackles for loss, 3.0 sacks, five passes defensed and one forced fumble. Recorded five

NFL HIGHLIGHTS CONT...

solo tackles and his first-career forced fumble in Week 3 vs. the Los Angeles Rams.

 Selected to the PFWA All-Rookie Team after he started 15 games and totaled 73 tackles (43 solo), 7.0 tackles for loss, 6.0 sacks, one pass defensed and two fumble recoveries. His 73 tackles ranked second among all NFL defensive tackles. His 6.0 sacks tied for a team high, ranked fourth among rookies and tied for the sixthmost sacks by a 49er rookie in franchise history. Recorded nine tackles (five solo), 2.0 sacks and one fumble recovery in Week 6 at Buffalo. It was his firstcareer game with 2.0 sacks.


COLLEGE HIGHLIGHTS

- Appeared in 54 games at Oregon and registered 232 tackles (106 solo), 36.0 tackles for loss, 18.0 sacks and nine passes defensed.
- In 2015, he was named First Team All-America by USA Today and Second Team All-America by The Associated Press after he appeared in all 13 games and totaled 83 tackles (43 solo), 17.0 tackles for loss, 10.5 sacks and five passes defensed. Also was named the PAC-12 Defensive Player of the Year and was the recipient of the Morris Trophy, which is an honor voted on by opposing PAC-12 offensive linemen.
- As a junior, he was named a Second Team All-PAC-12 choice after he started 15 games and tallied 81 tackles (36 solo), 13.0 tackles for loss, 4.0 sacks and four passes defensed.
- In 2013, he played in 13 games (eight starts) and accumulated 39 tackles (12 solo), 3.5 tackles for loss and 2.5 sacks.
- As a freshman, he appeared in 13 games (two starts) and recorded 29 tackles (15 solo), 2.5 tackles for loss and 1.0 sack. He received the Casanova Award, which is awarded to the team's top first-year player.

PERSONAL

- Attended Punahou (Hawaii) High School and was named first-team all-state his senior year.
- Was a four-year letterman in basketball and earned first-team all-state and First Team All-ILH (Interscholastic League of Honolulu) as a senior after averaging 11.3 points and 8.9 rebounds a game.
- In 2020, he participated in three Colts' mobile pantry distributions as part of the No One Runs on Empty program.
- Supported Head Coach Frank Reich's foundation, KNOT Today, for the 2020 My Cause My Cleats campaign.
- Represented 'Beyond Differences' for the 2019 My Cause My Cleats campaign.
- Received the 2019 Bill Walsh Award, which was established in 2004 and is voted on by the coaching staff and given to the 49er who best represented the standard of professional excellence established by





DEFOREST BUCKNER

AP AP Q



DEFENSIVE TACKLE

PERSONAL CONT...

Walsh.

- In 2018, he was the recipient of the 49ers Len Eshmont Award, which is voted on by the team and given to the player who best exemplifies inspirational and courageous play.
- Participated in many community events with the 49ers, including the Crucial Catch Fashion Show, serving Thanksgiving dinner to people in need and taking local youth on a holiday shopping spree.
- Majored in criminology.
- Married to his wife, Ashlyn, and they have a son, Dominic
- . A native of Honolulu, Hawaii.

MOST TACKLES IN THE NFL AMONG DEFENSIVE TACKLES, SINCE 2016

DEFOREST BUCKNER		320
LINVAL JOSEPH		309
DAMON HARRISON SR.		301
SHELDON RICHARDSON	281	
GRADY JARRETT	276	

MOST SOLO TACKLES IN THE NFL AMONG DEFENSIVE TACKLES, SINCE 2016

DEFOREST BUCKNER	202
DAMON HARRISON SR.	190
LINVAL JOSEPH	172
SHELDON RICHARDSON	169
AARON DONALD	165

MOST SACKS IN THE NFL AMONG DEFENSIVE TACKLES, SINCE 2016

AARON DONALD	65.5
CHRIS JONES	40.5
DEFOREST BUCKNER	38.0
CAMERON HEYWARD	36.0
GENO ATKINS	32.5
FLETCHER COX	32.5

MOST SACKS BY A COLTS DEFENSIVE TACKLE IN A SINGLE SEASON

DEFOREST BUCKNER	9.5 (2020)
DENICO AUTRY	9.0 (2018)
ELLIS JOHNSON	8.0 (1998)

ADDITIONAL TRANSACTIONS

 Selected by the San Francisco 49ers in the first round (seventh overall) of the 2016 NFL Draft.

MOST TFLS IN THE NFL AMONG DEFENSIVE TACKLES, SINCE 2016

AARON DONALD	91.0
DEFOREST BUCKNER	48.0
CAMERON HEYWARD	48.0
GRADY JARRETT	47.0
AKIEM HICKS	46.0

MOST SACKS IN THE NFL AMONG DEFENSIVE TACKLES, 2018 SEASON

AARON DONALD	20.5
CHRIS JONES	15.5
DEFOREST BUCKNER	12.0
FLETCHER COX	10.5
JARRAN REED	10.5

MOST TFLS IN THE NFL AMONG DEFENSIVE TACKLES, 2018 SEASON

AARON DONALD	25.0
CHRIS JONES	19.0
DEFOREST BUCKNER	17.0
GENO ATKINS	13.0
DENICO AUTRY	13.0



DEFOREST **BUCKNER**





DEFENSIVE TACKLE

		DEFORE	ST	BU	CK	NE	R'S	- N	FL	REG	UL/	AR	SEA	ASC	NC	ST	ΓA ⁻	TIS	TIC	S						
DATE	TEAM	GP	GS	тк	s	۸	TA TFL	CKLES YDS	S SK	YDS	овн	IN NO	TERC YDS	EPT LG		S PD		MBI FR	ES YDS	TK	s	ST A	FF	FR	MI S	
			15		_	20	7	34				NU	פעז	LU	טו	FU 1	rr o	FN 2	TUO		0			ΓN	_	Α.
2016	49ers	15		73	43	30	/		6.0	26.0	18	U	U	U	U	- 1	U	- 4	U	0	U	0	U	U	0	U
2017	49ers	16	16	61	45	16	5	19	3.0	21.0	22	0	0	0	0	5	1	0	0	0	0	0	0	0	0	0
2018	49ers	16	16	67	44	23	17	77	12.0	71.0	20	0	0	0	0	3	0	1	0	0	0	0	0	0	0	0
2019	49ers	16	16	61	33	28	9	39	7.5	47.0	14	0	0	0	0	2	2	4	12	1	1	0	0	0	0	0
2020	Colts	15	14	58	37	21	10	49	9.5	58.0	26	0	0	0	0	3	2	1	0	0	0	0	0	0	0	0
TOTAL	S	78	77	320	202	118	48	218	38.0	223.0	100	0	0	0	0	14	5	8	12	1	1	0	0	0	0	0

		DEF	ORES	ST	ΒL	JC	KN	ER'S	S -	NFL	.PO	ST	SEA	SC	N:	ST	ΑT	IST	rics							
							T/	ACKLE	S			II	NTERC	EPT	IONS	;	FU	IMB	LES			ST			MIS	sc
DATE	TEAM	GP	GS	TK	S	Α	TFL	YDS	SK	YDS	QBH	NO	YDS	LG	TD	PD	FF	FR	YDS	TK	S	Α	FF	FR	S	Α
2019	49ers	3	3	12	9	3	2	10	2.5	17.5	4	0	0	0	0	0	1	1	0	0	0	0	0	0	0	0
2020	Colts	1	1	2	2	0	0	0	0.0	0.0	1	0	0	0	0	0	0	0	0	0	0	0	0	0	0	0
TOTAL	S	4	4	14	11	3	2	10	2.5	17.5	5	0	0	0	0	0	1	1	0	0	0	0	0	0	0	0

SINGLE-GAME HIGHS: DEFENSIVE

Total Tackles	11 vs. Seattle Seahawks, Dec 16, 20181 more at 11.	Fumble Recoveries	2 vs. Seattle Seahawks, Nov 11, 2019 1 vs. Green Bay Packers, Nov 22, 2020
Sacks	3.0 vs. Houston Texans, Dec 20, 2020		5 more at 1.
	2.5 at Minnesota Vikings, Sep 09, 2018	Tackles For Loss	4 vs. Seattle Seahawks, Dec 16, 2018
	2.0 vs. Jacksonville Jaguars, Jan 03, 2021		3 at Minnesota Vikings, Sep 09, 2018
	5 more at 2.0.		2 vs. Jacksonville Jaguars, Jan 03, 2021
Passes Defensed	2 vs. Dallas Cowboys, Oct 22, 2017		8 more at 2.
	1 vs. Jacksonville Jaguars, Jan 03, 2021	Safeties	1 vs. Minnesota Vikings, Sep 20, 2020
	11 more at 1.	Special Teams Tackle	s 1 vs. Cleveland Browns, Oct 07, 2019
Forced Fumbles	1 vs. Houston Texans, Dec 20, 2020		
	4 more at 1.		

SINGLE-GAME HIGHS - POSTSEASON: DEFENSIVE

Total Tackles	6 at Kansas City Chiefs, Feb 02, 2020 4 vs. Green Bay Packers, Jan 19, 2020 2 at Buffalo Bills, Jan 09, 2021 1 more at 2.	Fumble Recoveries Tackles For Loss	1 vs. Green Bay Packers, Jan 19, 2020 1 at Kansas City Chiefs, Feb 02, 2020 1 more at 1.
Sacks	1.5 at Kansas City Chiefs, Feb 02, 2020 1.0 vs. Minnesota Vikings, Jan 11, 2020		
Forced Fumbles	1 vs. Minnesota Vikings, Jan 11, 2020		

2016 GAME-BY-GAME REGULAR-SEASON STATISTICS (49ERS)

						FACKI	.ES			IN	TERC	EPTI	ONS	S	FUI	MBI	LES			ST			MIS	C		
DATE	OPPONENT	P/S	TK	S	A SI	(YDS	TFL	YDS	QBH	NO	YDS	LG	TD	PD	FF	FR	YDS	TK	S	Α	FF	FR	S	Α	W/L	SCORE
09/12	Rams	S	3	1	2 0.	0.0	0	0	0	0	0	0	0	0	0	0	0	0	0	0	0	0	0	0	W	28-0
09/18	at Panthers	S	5	1	4 0.	0.0	0	0	0	0	0	0	0	0	0	0	0	0	0	0	0	0	0	0	L	27-46
09/25	at Seahawks	S	8	1	7 0.	0.0	0	0	0	0	0	0	0	0	0	0	0	0	0	0	0	0	0	0	L	18-37
10/02	Cowboys	S	5	3	2 0.	0.0	0	0	1	0	0	0	0	0	0	0	0	0	0	0	0	0	0	0	L	17-24
10/06	Cardinals									10	N INAC	CTIVE	LIS	T .											L	21-33
10/16	at Bills	S	9	5	4 2.	0.0	0	0	3	0	0	0	0	0	0	1	0	0	0	0	0	0	0	0	L	16-45
10/23	Buccaneers	S	6	4	2 0.	0.0	1	2	1	0	0	0	0	0	0	0	0	0	0	0	0	0	0	0	L	17-34
11/06	Saints	S	2	1	1 0.	0.0	0	0	0	0	0	0	0	0	0	0	0	0	0	0	0	0	0	0	L	23-41
11/13	at Cardinals	S	3	3	0 1.	9.0	1	9	3	0	0	0	0	0	0	1	0	0	0	0	0	0	0	0	L	20-23
11/20	Patriots	S	4	2	2 0.	0.0	0	0	0	0	0	0	0	0	0	0	0	0	0	0	0	0	0	0	L	17-30
11/27	at Dolphins	S	4	3	1 0.	0.0	1	2	0	0	0	0	0	0	0	0	0	0	0	0	0	0	0	0	L	24-31
12/04	at Bears	S	5	4	1 0.	0.0	0	0	1	0	0	0	0	0	0	0	0	0	0	0	0	0	0	0	L	6-26
12/11	Jets	S	11	10	1 2.	9.0	2	10	4	0	0	0	0	0	0	0	0	0	0	0	0	0	0	0	L	17-23+
12/18	at Falcons	S	4	3	1 0.	0.0	1	3	0	0	0	0	0	0	0	0	0	0	0	0	0	0	0	0	L	13-41
12/24	at Rams	S	1	1	0 1.	3.8	1	8	4	0	0	0	0	1	0	0	0	0	0	0	0	0	0	0	W	22-21
01/01	Seahawks	S	3	1	2 0.	0.0	0	0	1	0	0	0	0	0	0	0	0	0	0	0	0	0	0	0	L	23-25
2016 TO	DTALS	15-15	73	43	30 6.	26.0	7	34	18	0	0	0	0	1	0	2	0	0	0	0	0	0	0	0	2-14	







DEFOREST BUCKNER

AP AP Q



DEFENSIVE TACKLE

2017 GAME-BY-GAME REGULAR-SEASON STATISTICS (49ERS)

					T/	ACKLES				IN	TERCE	PTI	ONS	8	FU	MBI	LES			ST			MIS	C		
DATE	OPPONENT	P/S	TK	S	A SK	YDS T	FL	YDS	QBH	NO	YDS	LG	TD	PD	FF	FR	YDS	TK	S	Α	FF I	FR	S	Α	W/L	SCORE
09/10	Panthers	S	6	5	1 0.0	0.0	0	0	1	0	0	0	0	0	0	0	0	0	0	0	0	0	0	0	L	3-23
09/17	at Seahawks	S	4	2	2 0.0	0.0	0	0	4	0	0	0	0	0	0	0	0	0	0	0	0	0	0	0	L	9-12
09/21	Rams	S	5	5	0.0	0.0	0	0	1	0	0	0	0	0	1	0	0	0	0	0	0	0	0	0	L	39-41
10/01	at Cardinals	S	4	4	0 1.0	7.0	2	11	4	0	0	0	0	1	0	0	0	0	0	0	0	0	0	0	L	15-18+
10/08	at Colts	S	5	1	4 0.5	5.5	1	1	2	0	0	0	0	0	0	0	0	0	0	0	0	0	0	0	L	23-26+
10/15	at Washington	S	5	4	1 0.0	0.0	1	0	1	0	0	0	0	0	0	0	0	0	0	0	0	0	0	0	L	24-26
10/22	Cowboys	S	5	5	0.0	0.0	0	0	1	0	0	0	0	2	0	0	0	0	0	0	0	0	0	0	L	10-40
10/29	at Eagles	S	5	4	1 0.0	0.0	0	0	0	0	0	0	0	0	0	0	0	0	0	0	0	0	0	0	L	10-33
11/05	Cardinals	S	2	0	2 0.0	0.0	0	0	1	0	0	0	0	0	0	0	0	0	0	0	0	0	0	0	L	10-20
11/12	Giants	S	4	4	0.0	0.0	0	0	0	0	0	0	0	0	0	0	0	0	0	0	0	0	0	0	W	31-21
11/26	Seahawks	S	1	1	0.0	0.0	0	0	2	0	0	0	0	0	0	0	0	0	0	0	0	0	0	0	L	13-24
12/03	at Bears	S	0	0	0.0	0.0	0	0	0	0	0	0	0	0	0	0	0	0	0	0	0	0	0	0	W	15-14
12/10	at Texans	S	2	1	1 1.0	7.0	1	7	2	0	0	0	0	0	0	0	0	0	0	0	0	0	0	0	W	26-16
12/17	Titans	S	9	7	2 0.5	1.5	0	0	1	0	0	0	0	1	0	0	0	0	0	0	0	0	0	0	W	25-23
12/24	Jaguars	S	3	2	1 0.0	0.0	0	0	1	0	0	0	0	1	0	0	0	0	0	0	0	0	0	0	W	44-33
12/31	at Rams	S	1	0	1 0.0	0.0	0	0	1	0	0	0	0	0	0	0	0	0	0	0	0	0	0	0	W	34-13
2017 TO	DTALS	16-16	61	45	16 3.0	21.0	5	19	22	0	0	0	0	- 5	1	0	0	0	n	n	0	0	0	n	6-10	

^{+ -} Overtime

2018 GAME-BY-GAME REGULAR-SEASON STATISTICS (49ERS)

						TA	CKLE	S			IN	TERC	EPT	ON	S	FU	MB	LES			ST			MIS	C		
DATE	OPPONENT	P/S	TK	S	Α	SK	YDS	TFL	YDS	QBH	NO	YDS	LG	TD	PD	FF	FR	YDS	TK	S	Α	FF	FR	S	Α	W/L	SCORE
09/09	at Vikings	S	7	3	4	2.5	16.0	3	21	3	0	0	0	0	0	0	0	0	0	0	0	0	0	0	0	L	16-24
09/16	Lions	S	5	5	0	1.0	8.0	1	8	2	0	0	0	0	0	0	0	0	0	0	0	0	0	0	0	W	30-27
09/23	at Chiefs	S	3	2	1	0.0	0.0	0	0	1	0	0	0	0	0	0	0	0	0	0	0	0	0	0	0	L	27-38
09/30	at Chargers	S	2	1	1	0.0	0.0	0	0	0	0	0	0	0	0	0	0	0	0	0	0	0	0	0	0	L	27-29
10/07	Cardinals	S	4	3	1	0.0	0.0	1	0	2	0	0	0	0	0	0	0	0	0	0	0	0	0	0	0	L	18-28
10/15	at Packers	S	2	1	1	1.0	9.0	1	9	1	0	0	0	0	0	0	0	0	0	0	0	0	0	0	0	L	30-33
10/21	Rams	S	3	3	0	0.0	0.0	1	2	0	0	0	0	0	0	0	0	0	0	0	0	0	0	0	0	L	10-39
10/28	at Cardinals	S	1	0	1	0.0	0.0	0	0	0	0	0	0	0	1	0	0	0	0	0	0	0	0	0	0	L	15-18
11/01	Raiders	S	2	2	0	1.0	5.0	1	5	1	0	0	0	0	0	0	0	0	0	0	0	0	0	0	0	W	34-3
11/12	Giants	S	5	0	5	0.5	4.0	0	0	1	0	0	0	0	1	0	0	0	0	0	0	0	0	0	0	L	23-27
11/25	at Buccaneers	S	5	5	0	1.0	8.0	2	10	2	0	0	0	0	0	0	0	0	0	0	0	0	0	0	0	L	9-27
12/02	at Seahawks	S	7	3	4	2.0	6.0	2	6	2	0	0	0	0	0	0	0	0	0	0	0	0	0	0	0	L	16-43
12/09	Broncos	S	3	3	0	0.0	0.0	0	0	1	0	0	0	0	0	0	0	0	0	0	0	0	0	0	0	W	20-14
12/16	Seahawks	S	11	7	4	2.0	12.0	4	13	3	0	0	0	0	0	0	0	0	0	0	0	0	0	0	0	W	26-23+
12/23	Bears	S	3	3	0	1.0	3.0	1	3	1	0	0	0	0	0	0	1	0	0	0	0	0	0	0	0	L	9-14
12/30	at Rams	S	4	3	1	0.0	0.0	0	0	0	0	0	0	0	1	0	0	0	0	0	0	0	0	0	0	L	32-48
2018 TO	TALS	16-16	67	44	23	12.0	71.0	17	77	20	0	0	0	0	3	0	1	0	0	0	0	0	0	0	0	4-12	

^{+ -} Overtime

2019 GAME-BY-GAME REGULAR-SEASON STATISTICS (49ERS)

					T/	ACKLE	S			IN	TERCE	PTI	ONS	S	FU	MBL	.ES			ST			MIS	C		
DATE	OPPONENT	P/S	TK	S	A SK	YDS	TFL	YDS	QBH	NO	YDS	LG	TD	PD	FF	FR '	YDS	TK	S	Α	FF	FR	S	Α	W/L	SCORE
09/08	at Buccaneers	S	2	2	0.0	0.0	1	2	1	0	0	0	0	0	0	0	0	0	0	0	0	0	0	0	W	31-17
09/15	at Bengals	S	1	1	0 1.0	6.0	1	6	2	0	0	0	0	0	0	0	0	0	0	0	0	0	0	0	W	41-17
09/22	Steelers	S	10	6	4 1.0	9.0	0	0	2	0	0	0	0	0	1	1	0	0	0	0	0	0	0	0	W	24-20
10/07	Browns	S	4	2	2 1.0	12.0	0	0	1	0	0	0	0	1	1	0	0	1	1	0	0	0	0	0	W	31-3
10/13	at Rams	S	4	2	2 0.0	0.0	1	3	0	0	0	0	0	0	0	0	0	0	0	0	0	0	0	0	W	20-7
10/20	at Washington	S	6	3	3 0.0	0.0	0	0	0	0	0	0	0	0	0	0	0	0	0	0	0	0	0	0	W	9-0
10/27	Panthers	S	2	1	1 0.0	0.0	0	0	1	0	0	0	0	1	0	0	0	0	0	0	0	0	0	0	W	51-13
10/31	at Cardinals	S	4	3	1 1.0	6.0	2	9	1	0	0	0	0	0	0	0	0	0	0	0	0	0	0	0	W	28-25
11/11	Seahawks	S	5	1	4 0.0	0.0	0	0	0	0	0	0	0	0	0	2	12	0	0	0	0	0	0	0	L	24-27+
11/17	Cardinals	S	2	2	0 1.0	3.0	1	3	1	0	0	0	0	0	0	0	0	0	0	0	0	0	0	0	W	36-26
11/24	Packers	S	5	1	4 0.5	1.0	0	0	2	0	0	0	0	0	0	0	0	0	0	0	0	0	0	0	W	37-8
12/01	at Ravens	S	6	4	2 1.0	0.0	0	0	1	0	0	0	0	0	0	0	0	0	0	0	0	0	0	0	L	17-20
12/08	at Saints	S	4	1	3 0.0	0.0	1	5	0	0	0	0	0	0	0	1	0	0	0	0	0	0	0	0	W	48-46
12/15	Falcons	S	1	1	0.0	0.0	0	0	0	0	0	0	0	0	0	0	0	0	0	0	0	0	0	0	L	22-29
12/21	Rams	S	1	1	0.0	0.0	1	1	0	0	0	0	0	0	0	0	0	0	0	0	0	0	0	0	W	34-31
12/29	at Seahawks	S	4	2	2 1.0	10.0	1	10	2	0	0	0	0	0	0	0	0	0	0	0	0	0	0	0	W	26-21
2019 TO	OTALS	16-16	61	33	28 7.5	47.0	9	39	14	0	0	0	0	2	2	4	12	1	1	0	0	0	0	0	13-3	

+ - Overtime





DEFOREST BUCKNER





DEFENSIVE TACKLE

2020 GAME-BY-GAME REGULAR-SEASON STATISTICS (COLTS)

					T.	ACKLE	S			IN	TERCE	PTI	ONS	S	FU	MB	LES			ST			MIS	C		
DATE	OPPONENT	P/S	TK	S	A SK	YDS 1	TFL	YDS	QBH	NO	YDS	LG	TD	PD	FF	FR	YDS	TK	S	Α	FF	FR	S	Α	W/L	SCORE
09/13	at Jaguars	S	6	4	2 0.0	0.0	1	2	0	0	0	0	0	0	0	0	0	0	0	0	0	0	0	0	L	20-27
09/20	Vikings	S	3	1	2 1.5	9.0	1	5	4	0	0	0	0	0	0	0	0	0	0	0	0	0	0	0	W	28-11
09/27	Jets	S	6	4	2 0.0	0.0	0	0	1	0	0	0	0	0	0	0	0	0	0	0	0	0	0	0	W	36-7
10/04	at Bears	S	3	1	2 0.0	0.0	0	0	3	0	0	0	0	1	0	0	0	0	0	0	0	0	0	0	W	19-11
10/11	at Browns	S	5	3	2 0.0	0.0	0	0	1	0	0	0	0	0	0	0	0	0	0	0	0	0	0	0	L	23-32
10/18	Bengals	S	5	4	1 1.0	8.0	2	8	4	0	0	0	0	0	0	0	0	0	0	0	0	0	0	0	W	31-27
11/01	at Lions	S	1	0	1 0.0	0.0	0	0	0	0	0	0	0	0	0	0	0	0	0	0	0	0	0	0	W	41-21
11/08	Ravens	S	5	2	3 0.0	0.0	0	0	0	0	0	0	0	0	1	0	0	0	0	0	0	0	0	0	L	10-24
11/12	at Titans	S	5	3	2 0.0	0.0	0	0	3	0	0	0	0	0	0	0	0	0	0	0	0	0	0	0	W	34-17
11/22	Packers	S	1	1	0.0	0.0	0	0	0	0	0	0	0	0	0	1	0	0	0	0	0	0	0	0	W	34-31+
11/29	Titans									RE	SERVE,	/COV	/ID-1	9											L	26-45
12/06	at Texans	S	4	4	0 2.0	8.0	2	8	3	0	0	0	0	0	0	0	0	0	0	0	0	0	0	0	W	26-20
12/13	at Raiders	S	4	3	1 0.0	0.0	0	0	1	0	0	0	0	0	0	0	0	0	0	0	0	0	0	0	W	44-27
12/20	Texans	Р	4	3	1 3.0	19.0	2	12	4	0	0	0	0	0	1	0	0	0	0	0	0	0	0	0	W	27-20
12/27	at Steelers	S	2	1	1 0.0	0.0	0	0	0	0	0	0	0	1	0	0	0	0	0	0	0	0	0	0	L	24-28
01/03	Jaguars	S	4	3	1 2.0	14.0	2	14	2	0	0	0	0	1	0	0	0	0	0	0	0	0	0	0	W	28-14
2020 TO	OTALS	15-14	58	37	21 9.5	58.0	10	49	26	0	0	0	0	3	2	1	0	0	0	0	0	0	0	0	11-5	

^{+ -} Overtime

2019 GAME-BY-GAME POSTSEASON STATISTICS (49ERS)

				TACKLES (S A SK YDS TFL YDS QBH							IN	TERC	EPT	ION	S	FU	IMB	LES			ST			MIS	C		
DATE	OPPONENT	P/S	TK	S	Α	SK	YDS	TFL	YDS	QBH	NO	YDS	LG	TD	PD	FF	FR	YDS	TK	S	Α	FF	FR	S	Α	W/L	SCORE
01/11	Vikings	S	2	2	0	1.0	8.0	1	1	1	0	0	0	0	0	1	0	0	0	0	0	0	0	0	0	W	27-10
01/19	Packers	S	4	4	0	0.0	0.0	0	0	0	0	0	0	0	0	0	1	0	0	0	0	0	0	0	0	W	37-20
02/02	at Chiefs	S	6	3	3	1.5	9.5	1	9	3	0	0	0	0	0	0	0	0	0	0	0	0	0	0	0	L	20-31
2019 TO	DTALS	3-3	12	9	3	2.5	17.5	2	10	4	0	0	0	0	0	1	1	0	0	0	0	0	0	0	0	2-1	

2020 GAME-BY-GAME POSTSEASON STATISTICS (COLTS)

						Т	ACKL	ES.			IN	TERC	EPT	ION	S	FU	IMB	LES			ST			MI	SC		
DATE	OPPONENT	P/S	TK	S	Α	SK	YDS	TFL	YDS	QBH	NO	YDS	LG	TD	PD	FF	FR	YDS	TK	S	Α	FF	FR	S	Α	W/L	SCORE
01/09	at Bills	S	2	2	0	0.0	0.0	0	0	1	0	0	0	0	0	0	0	0	0	0	0	0	0	0	0	L	24-27
2020 TO	DTALS	1-1	2	2	0	0.0	0.0	0	0	1	0	0	0	0	0	0	0	0	0	0	0	0	0	0	0	0-1	



U

SAFETY

IBRAHEIM CAMPBELL: ORIGINAL-LY SIGNED TO THE COLTS PRACTICE SQUAD ON SEPTEMBER 9, 2020.



5-11° 210 LBS NFL EXP: 7 (2ND YEAR WITH THE COLTS) BORN: 5/13/92



COLLEGE: NORTHWESTERN

4TH-AND-SHORT

- In his first six seasons, he tallied 100 tackles (75 solo), 2.0 tackles for loss, one pass defensed, two forced fumbles, one fumble recovery and 16 special teams stops in 58 games (15 starts).
- As a senior captain at Northwestern, he earned Second Team All-Big Ten honors.
- Four-time Academic All-Big Ten selection.
- · He is the youngest of 11 siblings.

BROTHERLY LOVE FOR THE GAME

Campbell grew up in a full house during his childhood in Philadelphia. He was the youngest of 11 siblings and followed the lead of his three older brothers who played college football as well, Rashad Campbell (Cornell), Aquil Stinson (Georgetown) and Malik Jones (Bloomsburg).

Rashad was a three-time All-lvy selection, and also helped Ibraheim make the decision to attend a quality academic college in Northwestern.





SAFETY

NFL HIGHLIGHTS

- Has spent time with the Colts (2020), Packers (2018-19), Jets (2018), Cowboys (2018), Texans (2017) and Browns (2015-17) and has appeared in 58 games (15 starts) and has accumulated 100 tackles (75 solo), 2.0 tackles for loss, one pass defensed, two forced fumbles, one fumble recovery and 16 special teams stops.
- Appeared in five games in 2020 and had one special teams stop. Also spent time on the team's practice squad.
- In 2019, he saw action in seven games (three starts) and recorded 13 tackles (eight solo) and one forced fumble.
- With the Cowboys, Jets and Packers in 2018, he appeared in eight total games (one start) and accumulated 19 tackles (16 solo), 1.0 tackle for loss and one forced fumble.
- In 2017 with Houston and Cleveland, he played in nine total games (two starts) and tallied 15 tackles (12 solo), 1.0 tackle for loss and one pass defensed.
- With the Browns in 2016, he appeared in 14 games (eight starts) and registered a career-high 43 tackles (30 solo). Also contributed with five special teams stops. In Week 10 at Baltimore, he produced eight tackles (four solo).
- In 2015, he played in a career-high 15 games (one start) as a rookie and recorded 10 tackles (nine solo), while also adding six special teams stops.

COLLEGE HIGHLIGHTS

- Appeared in 46 games (45 starts) at Northwestern (2010-14) and recorded 316 tackles (192 solo), 7.5 tackles for loss, 1.0 sack, 11 interceptions, 24 passes defensed, six forced fumbles and two fumble recoveries. He finished tied for third in school history in career interceptions and tied for fifth in passes defensed. He was also a four-time Academic All-Big Ten selection.
- As a senior captain, he earned Second-Team All-Big Ten honors after he started eight games and registered 54 tackles (39 solo), 1.0 tackle for loss, three interceptions, three passes defensed, four forced fumbles and one fumble recovery.
- In 2013, he was named an Honorable Mention All-Big Ten choice after he started all 12 games and accumulated 73tackles (40 solo), 2.5 tackles for loss, 1.0 sack, a career-high four interceptions and five passes defensed. His four interceptions ranked third in the Big Ten.
- As a redshirt sophomore, he was an Honorable Mention All-Big Ten selection after he saw action in 13 games and had 89 tackles (59 solo), two interceptions, a careerhigh 12 passes defensed and two forced fumbles.
- In 2011, he played in 13 games and tallied a teamhigh 100 tackles (54 solo), 3.5 tackles for loss, two interceptions, four passes defensed and one fumble recovery. He earned Freshman All-America honors from the FWAA.
- Redshirted the 2010 season.

PERSONAL

- Attended Chestnut Hill Academy in Philadelphia.
- Was ranked the second-best defensive back in Pennsylvania by *Rivals*.
- As a senior, he accumulated 135 tackles, nine interceptions, four forced fumbles and two fumble recoveries.
- Also played running back in high school and rushed for 3,857 yards and 52 touchdowns during his career.
- · Also lettered in track and field.
- He is the youngest of 11 siblings and had three brothers who played college football, Rashad Campbell (Cornell), Aquil Stinson (Georgetown) and Malik Jones (Bloomsburg).
- In 2020, he participated in a Colts' mobile pantry distribution as part of the No One Runs on Empty program.
- Majored in economics.
- · A native of Philadelphia.

ADDITIONAL TRANSACTIONS

- Signed by the Colts to a reserve/future contract on January 10, 2021.
- Signed to the Indianapolis practice squad on January 4, 2021.
- Signed to the Colts active roster from the practice squad on January 2, 2021.
- Signed to the Indianapolis practice squad on December 29, 2020.
- Released from the Colts practice squad on December 16, 2020.
- Signed to the Indianapolis practice squad on December 14, 2020.

 Signed to the Collegative parties of the practice aggregation of the practice of the pra
- Signed to the Colts active roster from the practice squad on December 13, 2020.
- Signed to the Indianapolis practice squad on October 20, 2020.
- Released by the Colts on October 17, 2020.
- Signed to the Indianapolis active roster from the practice squad on September 22, 2020.
- Signed to the Colts practice squad on September 9, 2020.
- Released by the Titans on September 5, 2020.
- Signed by Tennessee as a free agent on May 1, 2020.
- Signed by the Packers on August 8, 2019.
- Claimed by Green Bay off waivers from the New York Jets on November 5, 2018.
- Waived by the Jets on November 2, 2018.
- Signed by the New York Jets on October 24, 2018.
- Waived by Dallas on October 9, 2018.
- Claimed by the Cowboys off waivers from the Texans on September 2, 2018.
- Waived by Houston on September 1, 2018.
- Signed to the Texans active roster from the practice squad on December 19, 2017.
- Signed to the Houston practice squad on December 13, 2017.
- Waived by the Browns on November 16, 2017.
- Selected by the Cleveland Browns in the fourth round (115th overall) of the 2015 NFL Draft.

IBRAHEIM CAMPBELL



SAFETY (EE-brah-beem)

...1 more at 1.

REGULAR SEASON COMPARISON: DEFENSIVE - CAROLINA PANTHERS

		1	ACKLES								N	NISC	
DATE OPP	W/L GP/GS	TOT	SOLO	ASST	SACK	YDS.	INT	TFL	PD	QBH	TD	FF	FR
11/10/19 GB vs. CAR	Ŵ P	6	5	1	0.0	0.0	0	0	0	0	0	1	0
TOTALS	1/0 1/0	6	5	1	0.0	0.0	0	0	0	0	0	1	0

W E	70	IBRAHEI	МС	AN	1PE	ЗE	LL'S	1 - 2	۱FI	L RE	GU	LAF	R SE	EAS	SO	N S	STA	ιTi	ISTI	cs		東京				
							TA	CKLES	s			IN	TERC	EPTI	ONS	3	FUI	MB	LES		- ;	ST		П	MIS	sc
DATE	TEAM	GP	GS	TK	S	Α	TFL	YDS	SK	YDS	QBH	NO	YDS	LG	TD	PD	FF	FR	YDS	TK	S	Α	FF	FR	S	Α
2015	Browns	15	1	10	9	1	0	0	0.0	0.0	0	0	0	0	0	0	0	0	0	6	4	2	0	0	0	0
2016	Browns	14	8	43	30	13	0	0	0.0	0.0	1	0	0	0	0	0	0	0	0	5	4	1	0	0	0	0
2017	Browns	8	2	15	12	3	1	3	0.0	0.0	0	0	0	0	0	1	0	1	0	1	1	0	0	0	0	0
							We	ent froi	m CI	evela	nd to H	loust	on.													
2017	Texans	1	0	0	0	0	0	0	0.0	0.0	0	0	0	0	0	0	0	0	0	2	1	1	0	0	0	0
2017	TOTAL	9	2	15	12	3	1	3	0.0	0.0	0	0	0	0	0	1	0	1	0	3	2	1	0	0	0	0
2018	Cowboys	4	0	0	0	0	0	0	0.0	0.0	0	0	0	0	0	0	0	0	0	0	0	0	0	0	0	0
							V	Vent fr	om I	Dallas	to N.Y	/. Jet	S.													
2018	Jets	1	0	1	1	0	0	0	0.0	0.0	0	0	0	0	0	0	0	0	0	0	0	0	0	0	0	0
							We	nt fron	n N .'	Y. Jets	to Gr	een E	Bay.													
2018	Packers	3	1	20	16	4	1	0	0.0	0.0	0	0	0	0	0	1	1	0	0	0	0	0	0	0	0	0
2018	TOTAL	8	1	21	17	4	1	0	0.0	0.0	0	0	0	0	0	1	1	0	0	0	0	0	0	0	0	0
2019	Packers	7	3	15	9	6	0	0	0.0	0.0	0	0	0	0	0	0	1	0	0	1	0	1	0	0	0	0
2020	Colts	5	0	0	0	0	0	0	0.0	0.0	0	0	0	0	0	0	0	0	0	1	0	1	0	0	0	0
TOTAL	S	58	15	104	77	27	2	3	0.0	0.0	1	0	0	0	0	2	2	1	0	16	10	6	0	0	0	0

		IBRA	HEIN	ИС	Α	MI	PBE	ELL'S	S -	NFL	. PO	ST	SEA	sc	N	ST	ΑT	IST	rics	;						
							T.	ACKLE	S			II	ITERC	EPT	IONS	3	FU	MB	LES			ST			MI	SC
DATE	TEAM	GP	GS	TK	S	Α	TFL	YDS	SK	YDS	QBH	NO	YDS	LG	TD	PD	FF	FR	YDS	TK	S	Α	FF	FR	S	Α
2019	Packers	2	0	2	1	1	0	0	0.0	0.0	0	0	0	0	0	0	0	0	0	1	1	0	0	0	0	0
2020	Colts	0	0	0	0	0	0	0	0.0	0.0	0	0	0	0	0	0	0	0	0	0	0	0	0	0	0	0
TOTAL	S	2	0	2	1	1	0	0	0.0	0.0	0	0	0	0	0	0	0	0	0	1	1	0	0	0	0	0

SINGLE-GAME HIGHS: DEFENSIVE

Total Tackles	10 vs. Arizona Cardinals, Dec 02, 2018 8 at Minnesota Vikings, Nov 25, 2018 1 more at 8.	Fumble Recoveries Tackles For Loss	1 vs. Tennessee Titans, Oct 22, 2017 1 vs. Arizona Cardinals, Dec 02, 2018 1 more at 1.
Passes Defensed	1 vs. Arizona Cardinals, Dec 02, 2018 1 more at 1.	Special Teams Tackles	2 at Indianapolis Colts, Dec 31, 20171 more at 2.
Forced Fumbles	1 vs. Carolina Panthers, Nov 10, 2019		

SINGLE-GAME HIGHS - POSTSEASON: DEFENSIVE

Total Tackles	1 at San Francisco 49ers, Jan 19, 2020 1 more at 1.	Special Teams Tackles 1 at San Francisco 49ers, Jan 19, 2020
	I IIIUIG at I.	



(EE-brah-heem)

2015 GAME-BY-GAME REGULAR-SEASON STATISTICS (BROWNS)

						Т	ACKL	ES			IN	TERCE	PTI	ONS	S	FUI	MBLE	S		9	ST			MIS	C		
DATE	OPPONENT	P/S	TK	S	Α	SK	YDS	TFL	YDS	QBH	NO	YDS	LG	TD	PD	FF	FR Y	DS	ΤK	S	Α	FF I	FR	S	Α	W/L	SCORE
09/13	at Jets	Р	0	0	0	0.0	0.0	0	0	0	0	0	0	0	0	0	0	0	0	0	0	0	0	0	0	L	10-31
09/20	Titans											INA	CTI	/E												W	28-14
09/27	Raiders	Р	0	0	0	0.0	0.0	0	0	0	0	0	0	0	0	0	0	0	0	0	0	0	0	0	0	L	20-27
10/04	at Chargers	P	0	0	0	0.0	0.0	0	0	0	0	0	0	0	0	0	0	0	0	0	0	0	0	0	0	L	27-30
10/11	at Ravens	P	0	0	0	0.0	0.0	0	0	0	0	0	0	0	0	0	0	0	0	0	0	0	0	0	0	W	33-30+
10/18	Broncos	Р	0	0	0	0.0	0.0	0	0	0	0	0	0	0	0	0	0	0	2	2	0	0	0	0	0	L	23-26+
10/25	at Rams	Р	0	0	0	0.0	0.0	0	0	0	0	0	0	0	0	0	0	0	1	1	0	0	0	0	0	L	6-24
11/01	Cardinals	Р	5	5	0	0.0	0.0	0	0	0	0	0	0	0	0	0	0	0	0	0	0	0	0	0	0	L	20-34
11/05	at Bengals	S	5	4	1	0.0	0.0	0	0	0	0	0	0	0	0	0	0	0	0	0	0	0	0	0	0	L	10-31
11/15	at Steelers	Р	0	0	0	0.0	0.0	0	0	0	0	0	0	0	0	0	0	0	0	0	0	0	0	0	0	L	9-30
11/30	Ravens	Р	0	0	0	0.0	0.0	0	0	0	0	0	0	0	0	0	0	0	1	0	1	0	0	0	0	L	27-33
12/06	Bengals	P	0	0	0	0.0	0.0	0	0	0	0	0	0	0	0	0	0	0	0	0	0	0	0	0	0	L	3-37
12/13	49ers	Р	0	0	0	0.0	0.0	0	0	0	0	0	0	0	0	0	0	0	0	0	0	0	0	0	0	W	24-10
12/20	at Seahawks	Р	0	0	0	0.0	0.0	0	0	0	0	0	0	0	0	0	0	0	1	0	1	0	0	0	0	L	13-30
12/27	at Chiefs	P	0	0	0	0.0	0.0	0	0	0	0	0	0	0	0	0	0	0	1	1	0	0	0	0	0	L	13-17
01/03	Steelers	Р	0	0	0	0.0	0.0	0	0	0	0	0	0	0	0	0	0	0	0	0	0	0	0	0	0	L	12-28
2015 TO	PIATO	15.1	10	q	1	n n	0.0	n	n	n	n	n	n	n	n	n	n	n	6	Л	2	n	n	n	n	3_13	

^{+ -} Overtime

2016 GAME-BY-GAME REGULAR-SEASON STATISTICS (BROWNS)

					Т	ACKL	ES			IN	TERC	EPTI	ON	S	FU	MB	LES			ST			MIS	SC		
DATE	OPPONENT	P/S	TK	S	A SK	YDS	TFL	YDS	QBH	NO	YDS	LG	TD	PD	FF	FR	YDS	TK	S	Α	FF	FR	S	Α	W/L	SCORE
09/11	at Eagles	S	5	5	0.0	0.0	0	0	1	0	0	0	0	0	0	0	0	1	1	0	0	0	0	0	L	10-29
09/18	Ravens	S	1	1	0.0	0.0	0	0	0	0	0	0	0	0	0	0	0	0	0	0	0	0	0	0	L	20-25
09/25	at Dolphins										INA	CTIVI	Ε												L	24-30+
10/02	at Washington										INA	CTIVI	Ε												L	20-31
10/09	Patriots	S	5	3	2 0.0	0.0	0	0	0	0	0	0	0	0	0	0	0	0	0	0	0	0	0	0	L	13-33
10/16	at Titans	S	3	2	1 0.0	0.0	0	0	0	0	0	0	0	0	0	0	0	0	0	0	0	0	0	0	L	26-28
10/23	at Bengals	S	2	2	0.0	0.0	0	0	0	0	0	0	0	0	0	0	0	1	0	1	0	0	0	0	L	17-31
10/30	Jets	Р	2	2	0.0	0.0	0	0	0	0	0	0	0	0	0	0	0	0	0	0	0	0	0	0	L	28-31
11/06	Cowboys	Р	6	3	3 0.0	0.0	0	0	0	0	0	0	0	0	0	0	0	0	0	0	0	0	0	0	L	10-35
11/10	at Ravens	S	8	4	4 0.0	0.0	0	0	0	0	0	0	0	0	0	0	0	1	1	0	0	0	0	0	L	7-28
11/20	Steelers	Р	0	0	0.0	0.0	0	0	0	0	0	0	0	0	0	0	0	0	0	0	0	0	0	0	L	9-24
11/27	Giants	Р	0	0	0.0	0.0	0	0	0	0	0	0	0	0	0	0	0	1	1	0	0	0	0	0	L	13-27
12/11	Bengals	S	4	2	2 0.0	0.0	0	0	0	0	0	0	0	0	0	0	0	0	0	0	0	0	0	0	L	10-23
12/18	at Bills	S	7	6	1 0.0	0.0	0	0	0	0	0	0	0	0	0	0	0	0	0	0	0	0	0	0	L	13-33
12/24	Chargers	Р	0	0	0.0	0.0	0	0	0	0	0	0	0	0	0	0	0	0	0	0	0	0	0	0	W	20-17
01/01	at Steelers	Р	0	0	0.0	0.0	0	0	0	0	0	0	0	0	0	0	0	1	1	0	0	0	0	0	L	24-27+
2016 T	OTALS	14-8	43	30	13 0.0	0.0	0	0	1	0	0	0	0	0	0	0	0	5	4	1	0	0	0	0	1-15	

^{+ -} Overtime



SAFETY (EE-brah-beem)

2017 GAME-BY-GAME REGULAR-SEASON STATISTICS (BROWNS/TEXANS)

						T	ACKLI	ES			IN	TERC	EPTI	ONS	8	FU	MBI	LES			ST			MIS	C		
DATE	OPPONENT	P/S	TK	S	Α	SK	YDS	TFL	YDS	QBH	NO	YDS	LG	TD	PD	FF	FR	YDS	TK	S	Α	FF	FR	S	Α	W/L	SCORE
09/10	Steelers	Р	0	0	0	0.0	0.0	0	0	0	0	0	0	0	0	0	0	0	0	0	0	0	0	0	0	L	18-21
09/17	at Ravens	P	0	0	0	0.0	0.0	0	0	0	0	0	0	0	0	0	0	0	0	0	0	0	0	0	0	L	10-24
09/24	at Colts	Р	1	1	0	0.0	0.0	0	0	0	0	0	0	0	1	0	0	0	0	0	0	0	0	0	0	L	28-31
10/01	Bengals	P	0	0	0	0.0	0.0	0	0	0	0	0	0	0	0	0	0	0	0	0	0	0	0	0	0	L	7-31
10/08	Jets	P	2	2	0	0.0	0.0	0	0	0	0	0	0	0	0	0	0	0	1	1	0	0	0	0	0	L	14-17
10/15	at Texans	P	1	0	1	0.0	0.0	0	0	0	0	0	0	0	0	0	0	0	0	0	0	0	0	0	0	L	17-33
10/22	Titans	S	4	2	2	0.0	0.0	0	0	0	0	0	0	0	0	0	1	0	0	0	0	0	0	0	0	L	9-12+
10/29	Vikings	S	7	7	0	0.0	0.0	1	3	0	0	0	0	0	0	0	0	0	0	0	0	0	0	0	0	L	16-33
11/12	at Lions										N	10 TOI	NR0	STEF	ι.											L	24-38
11/19	Jaguars										Ν	10 TOI	NR0	STEF	3											L	7-19
11/26	at Bengals										Ν	10 TOI	NR0	STEF	3											L	16-30
12/03	at Chargers										Ν	10 TOI	I RO	STEF	3											L	10-19
12/10	Packers										Ν	10 TOI	NR0	STEF	3											L	21-27+
										We	nt fro	m Bro	wns	to 1	Геха	ans.											
12/17	at Jaguars										PF	RACTIO			D											L	7-45
12/25	Steelers											INA	CTIV	Ε												L	6-34
12/31	at Colts	P	0	0	0	0.0	0.0	0	0	0	0	0	0	0	0	0	0	0	2	1	1	0	0	0	0	L	13-22
2017 TO	DTALS	9-2	15	12	3	0.0	0.0	- 1	3	0	0	0	0	0	- 1	0	- 1	0	3	2	1	0	0	0	0	0-16	

+ - Overtime

2018 GAME-BY-GAME REGULAR-SEASON STATISTICS (COWBOYS/JETS/PACKERS)

						T.	ACKL	ES			IN	TERC	EPTI	ONS	8	FU	MB	LES			ST			MIS	SC		
DATE	OPPONENT	P/S	TK	S	Α	SK	YDS	TFL	YDS	QBH	NO	YDS	LG	TD	PD	FF	FR	YDS	TK	S	Α	FF	FR	S	Α	W/L	SCORE
09/09	at Panthers									DIE	0 NO	T PLAY	(NO	N-IN	IJUR	Y)										L	8-16
09/16	Giants	Р	0	0	0	0.0	0.0	0	0	0	0	0	0	0	0	0	0	0	0	0	0	0	0	0	0	W	20-13
09/23	at Seahawks	Р	0	0	0	0.0	0.0	0	0	0	0	0	0	0	0	0	0	0	0	0	0	0	0	0	0	L	13-24
09/30	Lions	Р	0	0	0	0.0	0.0	0	0	0	0	0	0	0	0	0	0	0	0	0	0	0	0	0	0	W	26-24
10/07	at Texans	Р	0	0	0	0.0	0.0	0	0	0	0	0	0	0	0	0	0	0	0	0	0	0	0	0	0	L	16-19+
10/14	Jaguars											DID N	OT PL	ΑY												W	40-7
10/21	at Washington											DID N	OT PL	ΑY												L	17-20
	-									We	ent fro	om Co	wbo	ys to	Jet	S.											
10/28	at Bears	Р	1	1	0	0.0	0.0	0	0	0	-	0	0	0	0	0	0	0	0	0	0	0	0	0	0	L	10-24
11/04	at Dolphins											DID N	OT PL	.AY												L	6-13
										W	ent fr	om Je			cker	S.											
11/11	Dolphins											INA	CTIV	Ε												W	31-12
11/15	at Seahawks	Р	2	2	0	0.0	0.0	0	0	0	0	0	0	0	0	0	0	0	0	0	0	0	0	0	0	L	24-27
11/25	at Vikings	Р	8	6	2	0.0	0.0	0	0	0	0	0	0	0	0	0	0	0	0	0	0	0	0	0	0	L	17-24
12/02	Cardinals	S	10	8	2	0.0	0.0	1	0	0	0	0	0	0	1	1	0	0	0	0	0	0	0	0	0	L	17-20
12/09	Falcons											DID N	OT PL	.AY												W	34-20
12/30	Lions										IN.	JURED	RES	ERV	Έ											L	0-31
2018 TO	OTALS	8-1	21	17	4	0.0	0.0	1	0	0	0	0	0	0	1	1	0	0	0	0	0	0	0	0	0	5-10	

+ - Overtime



SAFETY

2019 GAME-BY-GAME REGULAR-SEASON STATISTICS (PACKERS)

						T.	ACKL	ES			IN	TERCI	PTI	ONS		FUI	MBL	ES			ST			MIS	C		
DATE	OPPONENT	P/S	TK	S	Α	SK	YDS	TFL	YDS	QBH	NO	YDS	LG	TD I	PD	FF	FR 1	/DS	ΤK	S	Α	FF	FR	S	Α	W/L	SCORE
09/05	at Bears											DID N	OT F	LAY												W	10-3
09/15	Vikings											DID N	OT F	LAY												W	21-16
09/22	Broncos											DID N	OT F	LAY												W	27-16
09/26	Eagles											DID N	OT F	LAY												L	27-34
10/06	at Cowboys											DID N	OT F	LAY												W	34-24
10/14	Lions											DID N	OT F	LAY												W	23-22
10/20	Raiders											RESER	VED.	/PUP												W	42-24
10/27	at Chiefs											RESER	VED.	/PUP												W	31-24
11/03	at Chargers											RESER	VED.	/PUP												L	11-26
11/10	Panthers	P	6	5	1	0.0	0.0	0	0	0	0	0	0	0	0	1	0	0	0	0	0	0	0	0	0	W	24-16
11/24	at 49ers	P	2	1	1	0.0	0.0	0	0	0	0	0	0	0	0	0	0	0	0	0	0	0	0	0	0	L	8-37
12/01	at Giants	S	3	0	3	0.0	0.0	0	0	0	0	0	0	0	0	0	0	0	0	0	0	0	0	0	0	W	31-13
12/08	Washington	Р	1	1	0	0.0	0.0	0	0	0	0	0	0	0	0	0	0	0	1	0	1	0	0	0	0	W	20-15
12/15	Bears	S	2	1	1	0.0	0.0	0	0	0	0	0	0	0	0	0	0	0	0	0	0	0	0	0	0	W	21-13
12/23	at Vikings	P	0	0	0	0.0	0.0	0	0	0	0	0	0	0	0	0	0	0	0	0	0	0	0	0	0	W	23-10
12/29	at Lions											RESER	VED.	/PUP												W	23-20
2019 TO	OTALS	6-2	14	8	6	0.0	0.0	0	0	0	0	0	0	0	0	1	0	0	1	0	1	0	0	0	0	13-3	

2020 GAME-BY-GAME REGULAR-SEASON STATISTICS (COLTS)

						T	ACKL	ES.			IN	ITERCE	PTI	ONS	;	FUI	MBI	ES			ST			MIS	C		
DATE	OPPONENT	P/S	TK	S	Α	SK	YDS	TFL	YDS	QBH	NO	YDS	LG	TD	PD	FF	FR	YDS	ΤK	S	Α	FF	FR	S	Α	W/L	SCORE
09/13	at Jaguars										F	PRACTIO	CE S	QUA	D											L	20-27
09/20	Vikings										F	PRACTION	CE S	QUA	D											W	28-11
09/27	Jets	Р	0	0	0	0.0	0.0	0	0	0	0	0	0	0	0	0	0	0	0	0	0	0	0	0	0	W	36-7
10/04	at Bears	Р	0	0	0	0.0	0.0	0	0	0	0	0	0	0	0	0	0	0	0	0	0	0	0	0	0	W	19-11
10/11	at Browns	Р	0	0	0	0.0	0.0	0	0	0	0	0	0	0	0	0	0	0	0	0	0	0	0	0	0	L	23-32
10/18	Bengals											NO TON	N RO	STE	3											W	31-27
11/01	at Lions										F	PRACTION	CE S	QUA	D											W	41-21
11/08	Ravens										F	PRACTIO	CE S	QUA	D											L	10-24
11/12	at Titans										F	PRACTION	CE S	QUA	D											W	34-17
11/22	Packers										F	PRACTION	CE S	QUA	D											W	34-31+
11/29	Titans										F	PRACTIO	CE S	QUA	D											L	26-45
12/06	at Texans										F	PRACTIO	CE S	QUA	D											W	26-20
12/13	at Raiders	Р	0	0	0	0.0	0.0	0	0	0	0	0	0	0	0	0	0	0	1	0	1	0	0	0	0	W	44-27
12/20	Texans										R	ESERVE	/CO	VID-	19											W	27-20
12/27	at Steelers										R	ESERVE	/CO	VID-	19											L	24-28
01/03	Jaguars	Р	0	0	0	0.0	0.0	0	0	0	0	0	0	0	0	0	0	0	0	0	0	0	0	0	0	W	28-14
2020 TO	TALS	5-0	0	0	0	0.0	0.0	0	0	0	0	0	0	0	0	0	0	0	1	0	1	0	0	0	0	11-5	

+ - Overtime

2019 GAME-BY-GAME POSTSEASON STATISTICS (PACKERS)

						1	TACKL	ES.			IN	TERC	EPT	ION	S	FU	MB	LES			ST			MIS	SC		
DATE	OPPONENT	P/S	TK	S	Α	SK	YDS	TFL	YDS	QBH	NO	YDS	LG	TD	PD	FF	FR	YDS	TK	S	Α	FF	FR	S	Α	W/L	SCORE
01/12	Seahawks	P	1	0	1	0.0	0.0	0	0	0	0	0	0	0	0	0	0	0	0	0	0	0	0	0	0	W	28-23
01/19	at 49ers	Р	1	1	0	0.0	0.0	0	0	0	0	0	0	0	0	0	0	0	1	1	0	0	0	0	0	L	20-37
2019 TO	TALS	2-0	2	1	1	0.0	0.0	0	0	0	0	0	0	0	0	0	0	0	1	1	0	0	0	0	0	1-1	

2020 GAME-BY-GAME POSTSEASON STATISTICS (COLTS)

					1	ACKL	.ES			IN	TERC	EPTI	IONS	3	FUI	МΒ	LES		`	ST		ĺ	MIS	SC		
DATE	OPPONENT	P/S	TK	SA	SK	YDS	TFL	YDS	QBH	NO	YDS	LG	TD	PD	FF	FR	YDS	TK	S	Α	FF	FR	S	Α	W/L	SCORE
01/09	at Bills									P	RACTI	CE S	QUA	D											L	24-27
2020 T	OTALS		0	0 0	0.0	0.0	0	0	0	0	0	0	0	0	0	0	0	0	0	0	0	0	0	0	0-1	

WIDE RECEIVER

U

PARRIS CAMPBELL: SELECTED BY THE COLTS IN THE SECOND ROUND (59TH OVERALL) OF THE 2019 NFL DRAFT.



6-1 *208 LBS NFL EXP: 3 (3RD YEAR WITH THE COLTS) BORN: 7/16/97



COLLEGE: **OHIO STATE**

4TH-AND-SHORT

- In his first two seasons, he recorded 24 receptions for 198 yards and one touchdown in nine games (five starts).
- In Week 1 of 2020 at JAX, he had career highs in receptions (six) and receiving yards [71].
- Attended St. Vincent-St. Mary, where LeBron James went to high school.
- Set the OSU single-season record for the most receptions (90) in 2018.

DOWN THE STRETCH

What is on your bucket list: I definitely want to travel to Paris, mostly because of my first name. But no, I want to have dinner at the Eiffel Tower.

Do you have any nicknames: Everybody just calls me

Do you have a pregame ritual: In college I always ate pasta before the game. When we got dressed in our pregame suits I always had to wear the same underwear.

Who is your favorite artist: Juice Wrld

What is your favorite food: Baked Ziti

What is your favorite TV show: "Prison Break"

What is your favorite movie: "Polar Express"

What is the best advice that you have ever gotten: My mom said, "Never give up no matter how hard it gets. There is always a light at the end of the tunnel."

Who is your mentor: I would say my mom. She has always been the one that has been in my corner and someone I can always talk to.

What are your pet peeves: I hate being lied to. I hate people that have headphones but play their music out loud. Also people that invade your space.

What are your hobbies outside of football: I like to play video games, listen to music. I'm also into fashion.

Who was your favorite athlete growing up: LeBron James





WIDE RECEIVER



RESPECT FROM A KING

While at St. Vincent-St. Mary High School in Akron, Ohio, Campbell dominated on the football field and earned all-state honors as a senior after rushing for 1,584 yards and 22 touchdowns to lead the team to a second-straight state championship. Earlier in his high school career, he garnered the attention of one of the most famous athletes in the world and a St. Vincent-St. Mary alum, LeBron James. "Our relationship started right around my sophomore, junior year of high school," Campbell said. James has tweeted about Campbell multiple times throughout his career and Campbell says the two keep in touch. Campbell represented Akron and James' I Promise School the past two seasons for My Cause My Cleats.



NFL HIGHLIGHTS

- Has appeared in nine games (five starts) and has totaled 24 receptions for 198 yards and one touchdown as well as six rushes for 50 yards. Also has returned seven kickoffs for 175 yards.
- In 2020, he started two games and registered six receptions for 71 yards as well as two rushes for 16 yards. In Week 1 at Jacksonville, he registered singlegame career highs in receptions (six) and receiving yards (71). Was placed on Injured Reserve on September 22.
- Played in seven games (three starts) in 2019 and totaled 18 receptions for 127 yards and one touchdown as well as four rushes for 34 yards. Also returned seven kickoffs for 175 yards. In Week 2 at Tennessee, he scored his first touchdown on a 12-yard pass from Jacoby Brissett. In Week 9 at Pittsburgh, he totaled five receptions for 53 yards as well as three carries for 27 yards. Also added two kickoff returns for 64 yards.

COLLEGE HIGHLIGHTS

- Played in 48 games (38 starts) at Ohio State and finished with 143 receptions for 1,768 yards and 15 touchdowns. His receptions and receiving yards ranked seventh and 15th, respectively, in school history.
- In 2018, he was named a First Team All-Big Ten Conference selection after playing in 14 games and totaling an Ohio State single-season record 90 receptions for 1,063 yards and 12 touchdowns. He became the fifth Buckeye to top 1,000 receiving yards in a season. Also added nine rushing attempts.
- As a junior, he was named a Third Team All-Big Ten selection by the league's coaches and a Second Team All-Big Ten return specialist by the media after appearing in 13 games and finishing with 40 receptions for 584 yards and three touchdowns. Also added nine kickoff returns for 329 yards.
- In 2016, he played in 13 games and accumulated 13 receptions for 121 yards. Also added four rushes for 54



COLLEGE HIGHLIGHTS CONT...

yards and one touchdown. He was named a Third Team All-Big Ten return specialist by the league's coaches after posting 21 kickoff returns for 584 yards.

- As a redshirt freshman in 2015, he appeared in eight games and had seven tackles on special teams.
- He redshirted as a true freshman in 2014.

PERSONAL

- Attended St. Vincent-St. Mary High School in Akron, Ohio and played under Head Coach Dan Boarman.
- Rated as the No. 14 running back by Scout.com, the No. 15 athlete by Rivals.com and the No. 19 wide receiver by 247Sports.
- He earned all-state honors as a senior after rushing for 1,584 yards and 22 touchdowns to help lead St.
 Vincent-St. Mary to a repeat state championship.
- In 2012, he helped lead his team to a state championship after finishing with 1,353 yards and 28 touchdowns.
- Broke the Ohio state record in the 60-meter dash at the 2014 indoor championships (6.85).
- Helped St. Vincent-St. Mary to the 2013 Ohio outdoor track and field championship.
- Participated in the NFL's My Cause My Cleats initiative and represented the I Promise Foundation (2019-20).
- In 2020, he volunteered at a Colts' mobile pantry distribution event as part of the No One Runs on Empty program and also met virtually with kids from Riley Hospital for Children.
- Participated in the Colts Youth Football Camp in July of 2019.
- · Majored in sociology.





WIDE RECEIVER

		PARRI	S CAN	/IPBEL	L'S - NF	L REG	JLAR	SEAS	ON ST	ATISTIC	cs		
					REC	EIVING				RUS	SHING		
DATE	TEAM	GP	GS	NO.	YDS.	AVG.	LG	TD	NO.	YDS.	AVG.	LG	TD
2019	Colts	7	3	18	127	7.1	27	1	4	34	8.5	22	0
2020	Colts	2	2	6	71	11.8	21	0	2	16	8.0	9	0
TOTALS	S	9	5	24	198	8.3	27	1	6	50	8.3	22	0

		PAR	RIS C	AMPB	ELL'S -	NFL PC	STSE	ASO	I STAT	ISTICS					
	PARRIS CAMPBELL'S - NFL POSTSEASON STATISTICS RECEIVING RUSHING														
DATE	TEAM	GP	GS	NO.	YDS.	AVG.	LG	TD	NO.	YDS.	AVG.	LG	TD		
2020	Colts	0	0	0	0	0.0	0	0	0	0	0.0	0	0		
TOTAL	S	0	0	0	0	0.0	0	0	0	0	0.0	0	0		

		PARRIS (CAMPBE	ELL'S - 1	NFL RE	EGULA	R SEA	SON S	TATIST	ICS		
			KICKOFF	RETURNS					PUNT RETU	IRNS		
DATE	TEAM	RET.	YDS.	AVG.	LG	TD	NO.	FC	YDS.	AVG.	LG	TD
2019	Colts	7	175	25.0	36	0	0	0	0	0.0	0	0
2020	Colts	0	0	0.0	0	0	0	0	0	0.0	0	0
TOTAL	S	7	175	25.0	36	0	0	0	0	0.0	0	0

		PARR	IS CAMF	PBELL'S	- NFL	POST	SEASO	N STA	TISTICS	3					
	KICKOFF RETURNS PUNT RETURNS														
DATE	TEAM	RET.	YDS.	AVG.	LG	TD	NO.	FC	YDS.	AVG.	LG	TD			
2020	Colts	0	0	0.0	0	0	0	0	0	0.0	0	0			
TOTAL	S	0	0	0.0	0	0	0	0	0	0.0	0	0			

SINGLE-GAME HIGHS: RUSHING/RECEIVING

	SINGLE-GAME HIGH	B. RUSI IING/RECEI	VING
Rush Attempts	3 at Pittsburgh Steelers, Nov 03, 2019 1 vs. Minnesota Vikings, Sep 20, 2020 2 more at 1.	All-Purpose Yards	142 at Pittsburgh Steelers, Nov 03, 2019 80 at Jacksonville Jaguars, Sep 13, 2020 55 vs. Atlanta Falcons, Sep 22, 2019
Rushing Yards	27 at Pittsburgh Steelers, Nov 03, 2019 9 at Jacksonville Jaguars, Sep 13, 2020	Kickoff Returns	2 at Pittsburgh Steelers, Nov 03, 20192 more at 2.
	7 vs. Minnesota Vikings, Sep 20, 20201 more at 7.	Kickoff Return Yards	62 at Pittsburgh Steelers, Nov 03, 2019 44 at Los Angeles Chargers, Sep 08, 2019
Longest Runs	22 at Pittsburgh Steelers, Nov 03, 2019		38 at Tennessee Titans, Sep 15, 2019
•	9 at Jacksonville Jaguars, Sep 13, 2020 7 vs. Minnesota Vikings, Sep 20, 2020 1 more at 7.	Longest Kickoff Return	36 at Pittsburgh Steelers, Nov 03, 2019 31 vs. Atlanta Falcons, Sep 22, 2019 26 at Pittsburgh Steelers, Nov 03, 2019
Receptions	6 at Jacksonville Jaguars, Sep 13, 2020	Miscellaneous Tackles	1 at Jacksonville Jaguars, Sep 13, 2020
•	5 at Pittsburgh Steelers, Nov 03, 20191 more at 5.	Most TDs	1 at Tennessee Titans, Sep 15, 2019
Receiving Yards	71 at Jacksonville Jaguars, Sep 13, 2020 53 at Pittsburgh Steelers, Nov 03, 2019 25 vs. Oakland Raiders, Sep 29, 2019		

Longest Receptions 27 at Pittsburgh Steelers, Nov 03, 2019

Receiving TDs

21 at Jacksonville Jaguars, Sep 13, 2020 18 at Jacksonville Jaguars, Sep 13, 2020

1 at Tennessee Titans, Sep 15, 2019





WIDE RECEIVER

2019 GAME-BY-GAME REGULAR-SEASON STATISTICS (COLTS)

				REC	EIVING				RUS	SHING				
DATE	OPPONENT	P/S	NO.	YDS.	AVG.	LG	TD	NO.	YDS.	AVG.	LG	TD	W/L	SCORE
09/08	at Chargers	Р	1	1	1.0	1	0	1	7	7.0	7	0	L	24-30+
09/15	at Titans	Р	1	12	12.0	12t	1	0	0	0.0	0	0	W	19-17
09/22	Falcons	Р	3	24	8.0	11	0	0	0	0.0	0	0	W	27-24
09/29	Raiders	S	5	25	5.0	15	0	0	0	0.0	0	0	L	24-31
10/06	at Chiefs						INACTI	VE					W	19-13
10/20	Texans						INACTI	VE					W	30-23
10/27	Broncos	Р	0	0	0.0	0	0	0	0	0.0	0	0	W	15-13
11/03	at Steelers	S	5	53	10.6	27	0	3	27	9.0	22	0	L	24-26
11/10	Dolphins						INACTI	VE					L	12-16
11/17	Jaguars						INACTI	VE					W	33-13
11/21	at Texans						INACTI						L	17-20
12/01	Titans						INACTI	VE					L	17-31
12/08	at Buccaneers	S	3	12	4.0	9	0	0	0	0.0	0	0	L	35-38
12/16	at Saints					IN.	JURED RE	ESERVE					L	7-34
12/22	Panthers					IN.	JURED RE	ESERVE					W	38-6
12/29	at Jaguars					IN.	JURED RE	ESERVE					L	20-38
2019 T	OTALS	7-3	18	127	7.1	27	1	4	34	8.5	22	0	7-9	

^{+ -} Overtime

2020 GAME-BY-GAME REGULAR-SEASON STATISTICS (COLTS)

				REC	EIVING				RUS	SHING				
DATE	OPPONENT	P/S	NO.	YDS.	AVG.	LG	TD	NO.	YDS.	AVG.	LG	TD	W/L	SCORE
09/13	at Jaguars	S	6	71	11.8	21	0	1	9	9.0	9	0	L	20-27
09/20	Vikings	S	0	0	0.0	0	0	1	7	7.0	7	0	W	28-11
09/27	Jets					IN	JURED F	RESERVE					W	36-7
10/04	at Bears					IN	JURED F	RESERVE					W	19-11
10/11	at Browns					IN	JURED F	RESERVE					L	23-32
10/18	Bengals					IN.	JURED F	RESERVE					W	31-27
11/01	at Lions					IN	JURED F	RESERVE					W	41-21
11/08	Ravens					IN	JURED F	RESERVE					L	10-24
11/12	at Titans					IN	JURED F	RESERVE					W	34-17
11/22	Packers					IN	JURED F	RESERVE					W	34-31+
11/29	Titans					IN	JURED F	RESERVE					L	26-45
12/06	at Texans					IN	JURED F	RESERVE					W	26-20
12/13	at Raiders					IN	JURED F	RESERVE					W	44-27
12/20	Texans					IN	JURED F	RESERVE					W	27-20
12/27	at Steelers					IN	JURED F	RESERVE					L	24-28
01/03	Jaguars					IN.	JURED F	RESERVE					W	28-14
2020 TO	OTALS	2-2	6	71	11.8	21	0	2	16	8.0	9	0	11-5	
+ - Overti	me													

2020 GAME-BY-GAME POSTSEASON STATISTICS (COLTS)

			· · · · · · · · · · · · · · · · · · ·				_, , , , ,			,,,,	,					
				REC	EIVING				RUS	SHING						
DATE	OPPONENT	P/S														
01/09	at Bills					IN.	JURED R	ESERVE					L	24-27		
2020 TO	TALS	0-0	0	0	0.0	n	0	0	0	0.0	0	0	0-1			

U

T.J. CARRIE: ORIGINALLY SIGNED BY THE COLTS AS A FREE AGENT ON MARCH 30, 2020.



6-0 * 208 LBS NFL EXP: 8 (2ND YEAR WITH THE COLTS) BORN: 7/28/90



COLLEGE:

4TH-AND-SHORT

- In his first seven seasons, he compiled 354 tackles (286 solo), 13.0 tackles for loss, 2.0 sacks, 51 passes defensed, seven interceptions (one returned for a touchdown), six forced fumbles and eight fumble recoveries.
- In 2020, he became the first NFL player since 2013 to have a blocked punt return for a touchdown and a pick-six in the same season.
- Launched the T.J. Carrie Foundation in 2016 with the goal of helping youth discover greatness through health, education, community programs and events.
- Had open-heart surgery at 15 years old and missed two seasons of football before earning a scholarship offer from Ohio University.

DOWN THE STRETCH

What is on your bucket list: I want to go skydiving, travel to Africa, build a house from the ground up, visit the underwater hotel, drive an Indycar around the track a few times, bungee jump and swim with sharks.

Do you have a pregame ritual: I always drink cranberry juice before every game.

What is the best advice you've been given: Hard work and dedication will always give you a chance. Dream big.

Who is your mentor: God and my family

Who is your favorite artist: Drake

What is your favorite movie: "Baby Boy"

What are your pet peeves: Smacking on food

Do you have any hidden talents: I'm a barber at

Who was your favorite athlete growing up: Champ Bailey, Charles Woodson, Rod Woodson, Bob Sanders, Ray Lewis





U

CORNERBACK

THE HEART OF A WARRIOR

Carrie was diagnosed with a coronary artery anomaly when he was 15 years old. He went in to get it diagnosed after he found himself gasping for air after workouts and feeling dizzy, even passing out. The doctors gave him the option to either have open-heart surgery or never be able to play contact sports again. At just 15, Carrie elected the surgery and the 18-month recovery period that followed. He ended up missing two seasons of football, but was able to make up for lost time by having an impressive senior year at De La Salle High School and receiving an offer from

Ohio University. It led to him being a seventh round pick by the Oakland Raiders in the 2014 NFL Draft. In 2016, Carrie launched the T.J. Carrie Foundation with the goal of helping youth discover greatness through health, education and community programs and events.





NFL HIGHLIGHTS

- Has played in 107 career games (53 starts) in his time with Indianapolis (2020), the Cleveland Browns (2018-19) and Oakland Raiders (2014-17). He has compiled 354 tackles (286 solo), 13.0 tackles for loss, 2.0 sacks, 51 passes defensed, seven interceptions, six forced fumbles, eight fumble recoveries, nine special teams stops and one blocked punt returned for a touchdown. Carrie has also totaled 52 punt returns for 387 yards and 17 kickoff returns for 395 yards. He has started two postseason contests and has registered six tackles (four solo), one pass defensed and one special teams stop.
- Played in 15 games (two starts) in 2020 and accumulated 27 tackles (21 solo), 1.0 tackle for loss, eight passes defensed, two interceptions (one returned for a touchdown), five special teams stops and one touchdown off a blocked punt. In Week 2 vs. Minnesota, he recorded one solo tackle, two passes defensed and one interception. In Week 3 vs. the New York Jets, he tallied three tackles (two solo), one pass defensed and one interception returned for a touchdown. It was the first time in his career that he had recorded an interception in back-to-back games. In Week 10 at Tennessee, he tallied one tackle and tied his single-game career-high in passes defensed (two). He also

NFL HIGHLIGHTS CONT...

returned a blocked punt for a touchdown. He became the first NFL player since 2013 to have a blocked punt return for a touchdown and a pick-six in the same season. In Week 16 at Pittsburgh, he accumulated a season-high six tackles (four solo), one pass defensed and one special teams stop. Started one postseason contest and recorded four tackles (two solo).

- In 2019, he appeared in all 16 games (six starts) and recorded 52 tackles (40 solo), 4.0 tackles for loss, 1.0 sack, four passes defensed, one interception, one forced fumble and one fumble recovery. In a Week 12 win vs. Miami, he tallied four solo tackles, 1.0 tackle for loss and his second-career sack.
- Played in all 16 games (eight starts) in 2018 and tallied 73 tackles (57 solo), 3.0 tackles for loss, 1.0 sack, eight passes defensed, one interception, two forced fumbles, one fumble recovery and one special teams stop.
 Recorded a career-high 12 tackles (seven solo) and 1.0 tackle for loss in Week 4 at Oakland.
- In 2017, he started all 16 games for the first time in his career and recorded a single-season career-high 84 tackles (70 solo), 3.0 tackles for loss, nine passes defensed and two fumble recoveries.
- Appeared in all 16 games (three starts) in 2016 and accumulated 22 tackles (19 solo), four passes defensed, one interception, one forced fumble and one fumble recovery. Added seven punt returns for 74 yards. Started one postseason contest and totaled two solo tackles, one pass defensed and one special teams stop.
- In 2015, he played in 15 games (14 starts) and totaled 52 tackles (42 solo), nine passes defensed, one interception and one forced fumble. Also contributed 19 punt returns for 118 yards. In a Week 7 win at San Diego, he recorded single-game career highs in punt returns (five) and punt return yards (50).
- Played in 13 games (four starts) as a rookie in 2014 and tallied 44 tackles (37 solo), 2.0 tackles for loss, nine passes defensed, one interception, one forced fumble and two fumble recoveries. Also added 26 punt returns for 195 yards as well as 15 kickoff returns for 362 yards. Recorded five solo tackles and his first-career interception in Week 4 vs. Miami. He totaled a careerhigh 85 yards on three kickoff returns in Week 6 vs. San Diego.

COLLEGE HIGHLIGHTS

- Appeared in 50 games (36 starts) at Ohio University and tallied 165 tackles (108 solo), 3.0 sacks, 27 passes defensed, nine interceptions (two returned for touchdowns) and two forced fumbles. Also added 659 yards on 56 punt returns (11.8 avg.) and one touchdown.
- In 2013, he was named a Third Team All-MAC choice after he played in 13 games (11 starts) and tallied 42 tackles (31 solo), 1.0 sack, eight passes defensed and four interceptions (two returned for touchdowns). He was selected First Team All-MAC as a punt returner after he led the MAC in punt return average (12.7) on 21 returns for 267 yards.



38 T.J. CARRIE

CORNERBACK



COLLEGE HIGHLIGHTS CONT...

- He took a medical redshirt for the 2012 season.
- In 2011, he was named a Second Team All-MAC choice and Phil Steele All-MAC second-team after he appeared in 14 games (12 starts) and recorded career highs in tackles (49), passes defensed (13) and tied his career high in interceptions (four). Also added 11 punt returns for 138 yards (12.5 avg.).
- As a redshirt sophomore, he started all 12 games and tallied 39 tackles (25 solo), a single-season career-high 2.0 sacks, five passes defensed and two forced fumbles. Also contributed 197 yards on 19 punt returns.
- · Redshirted the 2009 season.
- As a true freshman, he appeared in 11 games (one start) and totaled 35 tackles (17 solo), one pass defensed and one interception. Also added five punt returns for 57 yards (11.4 avg.).

PERSONAL

- Attended De La Salle High School in Concord, Calif.
- Lettered two seasons in football and tallied 90 tackles, 10 passes defensed, two interceptions, two forced fumbles and one blocked punt.
- Helped lead his team to a state championship as a senior.
- Established the T.J. Carrie Foundation in 2016 with the goal of helping youth discover greatness through health, education and community programs and events.
- Participated in the NFL's My Cause My Cleats initiative and represented heart disease and the T.J. Carrie Foundation (2017-20).
- Born with a rare birth defect and chose to undergo openheart surgery at 15 years old to correct the problem when given the choice of surgery or giving up physical activity.
- His brother, Domonick, played football at Portland State and his other brother, Eric, played football at New Mexico State.
- Majored in sports administration and also received a master's degree in coaching education.
- Married to his wife, Tyisha, and has two sons, Elijah and Isaiah.
- · A native of Antioch, Calif.

ADDITIONAL TRANSACTIONS

- · Re-signed by the Colts on April 18, 2021.
- Signed by Indianapolis as a free agent on March 30, 2020.
- Released by the Browns on February 17, 2020.
- Signed by Cleveland as an unrestricted free agent on March 15, 2018.
- Selected by the Oakland Raiders in the seventh round (219th overall) of the 2014 NFL Draft.





		T.J	. CA	RR	IE'	S -	NF	LR	EG	ULA	AR S	SE/	SO	N S	TA	TIS	ST	CS	S				en est	SC (i)		
							TA	CKLES	;			- 11	NTERC	EPTI	ONS	3	FU	МВ	LES			ST			MI	SC
DATE	TEAM	GP	GS	TK	S	Α	TFL	YDS	SK	YDS	QBH	NO	YDS	LG	TD	PD	FF	FR	YDS	TK	S	Α	FF	FR	S	Α
2014	Raiders	13	4	44	37	7	2	2	0.0	0.0	1	1	28	28	0	9	1	1	0	0	0	0	0	1	0	0
2015	Raiders	15	14	52	42	10	0	0	0.0	0.0	0	1	2	2	0	9	1	0	0	0	0	0	0	0	0	0
2016	Raiders	16	3	22	19	3	0	0	0.0	0.0	0	1	14	14	0	4	0	1	0	3	3	0	1	0	0	0
2017	Raiders	16	16	84	70	14	3	2	0.0	0.0	1	0	0	0	0	9	0	2	0	0	0	0	0	0	0	0
2018	Browns	16	8	73	57	16	3	14	1.0	9.0	1	1	0	0	0	8	2	1	0	1	1	0	0	0	0	0
2019	Browns	16	6	52	40	12	4	14	1.0	3.0	2	1	0	0	0	4	1	1	4	0	0	0	0	0	0	0
2020	Colts	15	2	27	21	6	1	2	0.0	0.0	0	2	47	47t	1	8	0	1	25	5	4	1	0	0	0	0
TOTAL	S	107	53	354	286	68	13	34	2.0	12.0	5	7	91	47T	1	51	5	7	29	9	8	1	1	1	0	0

			T.J. (CA	RI	RII	E'S	- NF	EL I	POS	STSE	EAS	ON	ST	AT	IST	ГІС	s								
							T/	ACKLE	S			II	ITERC	EPT	IONS	3	FU	MBI	LES			ST			MIS	SC
DATE	TEAM	GP	GS	TK	S	Α	TFL	YDS	SK	YDS	QBH	NO	YDS	LG	TD	PD	FF	FR	YDS	TK	S	Α	FF	FR	S	Α
2016	Raiders	1	1	2	2	0	0	0	0.0	0.0	0	0	0	0	0	1	0	0	0	1	1	0	0	0	0	0
2020	Colts	1	1	4	2	2	0	0	0.0	0.0	0	0	0	0	0	0	0	0	0	0	0	0	0	0	0	0
TOTAL	S	2	2	6	4	2	0	0	0.0	0.0	0	0	0	0	0	1	0	0	0	1	1	0	0	0	0	0

SINGLE-GAME HIGHS: DEFENSIVE

	SINGLE-GAIVIL	IIIGIIS. DLI LINSIVL	
Total Tackles	12 at Oakland Raiders, Sep 30, 2018 10 vs. Seattle Seahawks, Oct 13, 2019	Interceptions	1 vs. New York Jets, Sep 27, 2020 6 more at 1.
	8 at Houston Texans, Dec 02, 2018 3 more at 8.	Interception Return Yards	47 vs. New York Jets, Sep 27, 2020 28 vs. Miami Dolphins, Sep 28,
Sacks	1.0 vs. Miami Dolphins, Nov 24, 2019 1 more at 1.0.		2014 14 at Kansas City Chiefs, Dec 08, 2016
Passes Defensed	2 at Tennessee Titans, Nov 12, 202011 more at 2.	Special Teams Tackles	1 at Pittsburgh Steelers, Dec 27, 2020
Forced Fumbles	1 vs. Cincinnati Bengals, Dec 08, 20194 more at 1.	Special Teams Forced Fumbles	8 more at 1.
Fumble Recoveries	1 vs. Jacksonville Jaguars, Jan 03, 2021 6 more at 1.	Special Teams Fumble Recoveries	1 vs. San Diego Chargers, Oct 12, 2014
Tackles For Loss	3 vs. Seattle Seahawks, Oct 13, 2019 2 vs. San Francisco 49ers, Dec 07, 2014		

SINGLE-GAME HIGHS - POSTSEASON: DEFENSIVE

Total Tackles	4 at Buffalo Bills, Jan 09, 2021	Special Teams Tackles	1 at Houston Texans, Jan 07, 2017
	2 at Houston Texans, Jan 07, 2017		
Passes Defensed	1 at Houston Texans, Jan 07, 2017		



1 at Las Vegas Raiders, Dec 13, 2020





2014 GAME-BY-GAME REGULAR-SEASON STATISTICS (RAIDERS)

						T	ACKL	ES			IN	TERC	EPT	IONS	8	FUI	MBLI	ES			ST			MIS	C		
DATE	OPPONENT	P/S	TK	S	Α	SK	YDS	TFL	YDS	QBH	NO	YDS	LG	TD	PD	FF	FR Y	'DS	TK	S	Α	FF I	FR	S	Α	W/L	SCORE
09/07	at Jets	Р	5	2	3	0.0	0.0	0	0	0	0	0	0	0	0	1	1	0	0	0	0	0	0	0	0	L	14-19
09/14	Texans	Р	0	0	0	0.0	0.0	0	0	0	0	0	0	0	0	0	0	0	0	0	0	0	0	0	0	L	14-30
09/21	at Patriots	P	3	3	0	0.0	0.0	0	0	0	0	0	0	0	0	0	0	0	0	0	0	0	0	0	0	L	9-16
09/28	Dolphins	P	5	5	0	0.0	0.0	0	0	0	1	28	28	0	1	0	0	0	0	0	0	0	0	0	0	L	14-38
10/12	Chargers	S	4	3	1	0.0	0.0	0	0	0	0	0	0	0	2	0	0	0	0	0	0	0	1	0	0	L	28-31
10/19	Cardinals	Р	4	4	0	0.0	0.0	0	0	0	0	0	0	0	1	0	0	0	0	0	0	0	0	0	0	L	13-24
10/26	at Browns	Р	1	0	1	0.0	0.0	0	0	0	0	0	0	0	0	0	0	0	0	0	0	0	0	0	0	L	13-23
11/02	at Seahawks	S	2	2	0	0.0	0.0	0	0	1	0	0	0	0	1	0	0	0	0	0	0	0	0	0	0	L	24-30
11/09	Broncos											IΝΑ	CTIV	/E												L	17-41
11/16	at Chargers	S	5	3	2	0.0	0.0	0	0	0	0	0	0	0	1	0	0	0	0	0	0	0	0	0	0	L	6-13
11/20	Chiefs											IΝΑ	CTIV	/E												W	24-20
11/30	at Rams	Р	1	1	0	0.0	0.0	0	0	0	0	0	0	0	0	0	0	0	0	0	0	0	0	0	0	L	0-52
12/07	49ers	Р	7	7	0	0.0	0.0	2	2	0	0	0	0	0	0	0	0	0	0	0	0	0	0	0	0	W	24-13
12/14	at Chiefs	Р	4	4	0	0.0	0.0	0	0	0	0	0	0	0	1	0	0	0	0	0	0	0	0	0	0	L	13-31
12/21	Bills	S	3	3	0	0.0	0.0	0	0	0	0	0	0	0	2	0	0	0	0	0	0	0	0	0	0	W	26-24
12/28	at Broncos											IΝΑ	CTIV	/E												L	14-47
2014 TO	OTALS	13-4	44	37	7	0.0	0.0	2	2	1	1	28	28	0	9	1	1	0	0	0	0	0	1	0	0	3-13	

2015 GAME-BY-GAME REGULAR-SEASON STATISTICS (RAIDERS)

					T/	ACKLE	S			IN	TERCE	EPTI	ONS	8	FUI	MBLE	S		S	т		MI	SC		
DATE	OPPONENT	P/S	TK	S	A SK	YDS	TFL	YDS	QBH	NO	YDS	LG	TD	PD	FF	FR YI	os '	TK	S	A F	F FF	S	Α	W/L	SCORE
09/13	Bengals	S	6	5	1 0.0	0.0	0	0	0	0	0	0	0	1	0	0	0	0	0 1	0	0 0	0	0	L	13-33
09/20	Ravens	S	4	3	1 0.0	0.0	0	0	0	0	0	0	0	0	1	0	0	0	0 1	0	0 0	0	0	W	37-33
09/27	at Browns	S	4	3	1 0.0	0.0	0	0	0	0	0	0	0	2	0	0	0	0	0 1	0	0 0	0	0	W	27-20
10/04	at Bears	S	1	1	0.0	0.0	0	0	0	0	0	0	0	0	0	0	0	0	0 1	0	0 0	0	0	L	20-22
10/11	Broncos	S	3	2	1 0.0	0.0	0	0	0	0	0	0	0	1	0	0	0	0	0 1	0	0 0	0	0	L	10-16
10/25	at Chargers	S	3	1	2 0.0	0.0	0	0	0	0	0	0	0	1	0	0	0	0	0 1	0	0 0	0	0	W	37-29
11/01	Jets	Р	2	2	0.0	0.0	0	0	0	0	0	0	0	1	0	0	0	0	0 1	0	0 0	0	0	W	34-20
11/08	at Steelers										INA(CTIV	Ε											L	35-38
11/15	Vikings	S	2	1	1 0.0	0.0	0	0	0	0	0	0	0	0	0	0	0	0	0 1	0	0 0	0	0	L	14-30
11/22	at Lions	S	8	7	1 0.0	0.0	0	0	0	0	0	0	0	0	0	0	0	0	0 1	0	0 0	0	0	L	13-18
11/29	at Titans	S	3	3	0.0	0.0	0	0	0	0	0	0	0	1	0	0	0	0	0 1	0	0 0	0	0	W	24-21
12/06	Chiefs	S	1	1	0.0	0.0	0	0	0	0	0	0	0	0	0	0	0	0	0 1	0	0 0	0	0	L	20-34
12/13	at Broncos	S	4	3	1 0.0	0.0	0	0	0	0	0	0	0	1	0	0	0	0	0 1	0	0 0	0	0	W	15-12
12/20	Packers	S	2	1	1 0.0	0.0	0	0	0	0	0	0	0	0	0	0	0	0	0 1	0	0 0	0	0	L	20-30
12/24	Chargers	S	4	4	0.0	0.0	0	0	0	0	0	0	0	0	0	0	0	0	0 1	0	0 0	0	0	W	23-20+
01/03	at Chiefs	S	5	5	0.0	0.0	0	0	0	1	2	2	0	1	0	0	0	0	0 1	0	0 0	0	0	L	17-23
2015 TO	DTALS	15-14	52	42	10 0.0	0.0	0	0	0	1	2	2	0	9	1	0	0	0	0	0	0 (0	0	7-9	

^{+ -} Overtime

2016 GAME-BY-GAME REGULAR-SEASON STATISTICS (RAIDERS)

						T/	ACKLI	S			IN	TERC	EPTI	ONS	S	FU	MB	LES			ST			MIS	C		
DATE	OPPONENT	P/S	TK	S	Α	SK	YDS	TFL	YDS	QBH	NO	YDS	LG	TD	PD	FF	FR	YDS	TK	S	Α	FF	FR	S	Α	W/L	SCORE
09/11	at Saints	Р	1	1	0	0.0	0.0	0	0	0	0	0	0	0	0	0	0	0	0	0	0	0	0	0	0	W	35-34
09/18	Falcons	P	0	0	0	0.0	0.0	0	0	0	0	0	0	0	0	0	0	0	0	0	0	0	0	0	0	L	28-35
09/25	at Titans	P	0	0	0	0.0	0.0	0	0	0	0	0	0	0	0	0	0	0	0	0	0	0	0	0	0	W	17-10
10/02	at Ravens	P	0	0	0	0.0	0.0	0	0	0	0	0	0	0	0	0	0	0	1	1	0	1	0	0	0	W	28-27
10/09	Chargers	Р	0	0	0	0.0	0.0	0	0	0	0	0	0	0	0	0	0	0	0	0	0	0	0	0	0	W	34-31
10/16	Chiefs	Р	0	0	0	0.0	0.0	0	0	0	0	0	0	0	0	0	0	0	0	0	0	0	0	0	0	L	10-26
10/23	at Jaguars	P	0	0	0	0.0	0.0	0	0	0	0	0	0	0	0	0	0	0	0	0	0	0	0	0	0	W	33-16
10/30	at Buccaneers	Р	2	2	0	0.0	0.0	0	0	0	0	0	0	0	1	0	0	0	0	0	0	0	0	0	0	W	30-24+
11/06	Broncos	S	3	3	0	0.0	0.0	0	0	0	0	0	0	0	0	0	0	0	0	0	0	0	0	0	0	W	30-20
11/21	Texans	Р	0	0	0	0.0	0.0	0	0	0	0	0	0	0	0	0	0	0	1	1	0	0	0	0	0	W	27-20
11/27	Panthers	Р	0	0	0	0.0	0.0	0	0	0	0	0	0	0	0	0	0	0	0	0	0	0	0	0	0	W	35-32
12/04	Bills	S	3	2	1	0.0	0.0	0	0	0	0	0	0	0	1	0	0	0	0	0	0	0	0	0	0	W	38-24
12/08	at Chiefs	Р	1	1	0	0.0	0.0	0	0	0	1	14	14	0	2	0	0	0	1	1	0	0	0	0	0	L	13-21
12/18	at Chargers	S	3	3	0	0.0	0.0	0	0	0	0	0	0	0	0	0	0	0	0	0	0	0	0	0	0	W	19-16
12/24	Colts	Р	5	5	0	0.0	0.0	0	0	0	0	0	0	0	0	0	1	0	0	0	0	0	0	0	0	W	33-25
01/01	at Broncos	Р	4	2	2	0.0	0.0	0	0	0	0	0	0	0	0	0	0	0	0	0	0	0	0	0	0	L	6-24
2016 TO	OTALS	16-3	22	19	3	0.0	0.0	0	0	0	1	14	14	0	4	0	1	0	3	3	0	1	0	0	0	12-4	

^{+ -} Overtime







2017 GAME-BY-GAME REGULAR-SEASON STATISTICS (RAIDERS)

					TA	CKLES				IN	TERCI	PT	ONS	8	FU	MBI	LES			ST			MIS	C		
DATE	OPPONENT	P/S	TK	S	A SK	YDS T	FL	YDS	QBH	NO	YDS	LG	TD	PD	FF	FR	YDS	TK	S	Α	FF	FR	S	Α	W/L	SCORE
09/10	at Titans	S	6	6	0.0	0.0	0	0	0	0	0	0	0	1	0	0	0	0	0	0	0	0	0	0	W	26-16
09/17	Jets	S	5	5	0.0	0.0	0	0	0	0	0	0	0	1	0	0	0	0	0	0	0	0	0	0	W	45-20
09/24	at Washington	S	5	4	1 0.0	0.0	1	0	0	0	0	0	0	0	0	0	0	0	0	0	0	0	0	0	L	10-27
10/01	at Broncos	S	5	3	2 0.0	0.0	0	0	0	0	0	0	0	0	0	0	0	0	0	0	0	0	0	0	L	10-16
10/08	Ravens	S	7	6	1 0.0	0.0	1	0	0	0	0	0	0	0	0	0	0	0	0	0	0	0	0	0	L	17-30
10/15	Chargers	S	8	7	1 0.0	0.0	0	0	1	0	0	0	0	2	0	0	0	0	0	0	0	0	0	0	L	16-17
10/19	Chiefs	S	5	5	0.0	0.0	0	0	0	0	0	0	0	0	0	0	0	0	0	0	0	0	0	0	W	31-30
10/29	at Bills	S	4	3	1 0.0	0.0	1	2	0	0	0	0	0	0	0	0	0	0	0	0	0	0	0	0	L	14-34
11/05	at Dolphins	S	5	5	0.0	0.0	0	0	0	0	0	0	0	0	0	1	0	0	0	0	0	0	0	0	W	27-24
11/19	Patriots	S	7	5	2 0.0	0.0	0	0	0	0	0	0	0	0	0	0	0	0	0	0	0	0	0	0	L	8-33
11/26	Broncos	S	6	5	1 0.0	0.0	0	0	0	0	0	0	0	0	0	0	0	0	0	0	0	0	0	0	W	21-14
12/03	Giants	S	1	1	0.0	0.0	0	0	0	0	0	0	0	1	0	0	0	0	0	0	0	0	0	0	W	24-17
12/10	at Chiefs	S	7	7	0.0	0.0	0	0	0	0	0	0	0	0	0	0	0	0	0	0	0	0	0	0	L	15-26
12/17	Cowboys	S	5	2	3 0.0	0.0	0	0	0	0	0	0	0	2	0	0	0	0	0	0	0	0	0	0	L	17-20
12/25	at Eagles	S	2	2	0.0	0.0	0	0	0	0	0	0	0	0	0	1	0	0	0	0	0	0	0	0	L	10-19
12/31	at Chargers	S	6	4	2 0.0	0.0	0	0	0	0	0	0	0	2	0	0	0	0	0	0	0	0	0	0	L	10-30
2017 TO	TALS	16-16	84	70	14 0.0	0.0	3	2	1	0	0	0	0	9	0	2	0	0	n	n	0	0	0	n	6-10	

2018 GAME-BY-GAME REGULAR-SEASON STATISTICS (BROWNS)

					T/	CKLES				IN	TERCE	PTI	ONS	S	FUI	MBI	LES			ST			MIS	C		
DATE	OPPONENT	P/S	TK	S	A SK	YDS TI	LY	DS	QBH	NO	YDS	LG	TD	PD	FF	FR	YDS	TK	S	Α	FF	FR	S	Α	W/L/T	SCORE
09/09	Steelers	Р	0	0	0.0	0.0	0	0	0	0	0	0	0	0	0	0	0	0	0	0	0	0	0	0	T	21-21
09/16	at Saints	Р	8	6	2 1.0	9.0	1	9	1	0	0	0	0	0	0	0	0	0	0	0	0	0	0	0	L	18-21
09/20	Jets	P	2	1	1 0.0	0.0	0	0	0	0	0	0	0	1	0	0	0	0	0	0	0	0	0	0	W	21-17
09/30	at Raiders	Р	12	7	5 0.0	0.0	1	3	0	0	0	0	0	0	0	0	0	0	0	0	0	0	0	0	L	42-45+
10/07	Ravens	P	2	2	0.0	0.0	0	0	0	0	0	0	0	0	0	0	0	0	0	0	0	0	0	0	W	12-9+
10/14	Chargers	P	2	2	0.0	0.0	1	2	0	0	0	0	0	0	0	0	0	0	0	0	0	0	0	0	L	14-38
10/21	at Buccaneers	Р	4	4	0.0	0.0	0	0	0	0	0	0	0	0	1	0	0	0	0	0	0	0	0	0	L	23-26+
10/28	at Steelers	Р	7	7	0.0	0.0	0	0	0	0	0	0	0	0	0	0	0	0	0	0	0	0	0	0	L	18-33
11/04	Chiefs	S	3	2	1 0.0	0.0	0	0	0	0	0	0	0	0	0	0	0	1	1	0	0	0	0	0	L	21-37
11/11	Falcons	S	6	4	2 0.0	0.0	0	0	0	0	0	0	0	2	1	1	0	0	0	0	0	0	0	0	W	28-16
11/25	at Bengals	S	5	3	2 0.0	0.0	0	0	0	0	0	0	0	1	0	0	0	0	0	0	0	0	0	0	W	35-20
12/02	at Texans	S	8	6	2 0.0	0.0	0	0	0	0	0	0	0	1	0	0	0	0	0	0	0	0	0	0	L	13-29
12/09	Panthers	S	4	3	1 0.0	0.0	0	0	0	0	0	0	0	2	0	0	0	0	0	0	0	0	0	0	W	26-20
12/15	at Broncos	S	3	3	0.0	0.0	0	0	0	1	0	0	0	1	0	0	0	0	0	0	0	0	0	0	W	17-16
12/23	Bengals	S	2	2	0.0	0.0	0	0	0	0	0	0	0	0	0	0	0	0	0	0	0	0	0	0	W	26-18
12/30	at Ravens	S	5	5	0.0	0.0	0	0	0	0	0	0	0	0	0	0	0	0	0	0	0	0	0	0	L	24-26
2018 TO	TALS	16-8	73	57	16 1.0	9.0	3	14	1	1	0	0	0	8	2	1	0	1	1	0	0	0	0	0	7-8-1	

^{+ -} Overtime

2019 GAME-BY-GAME REGULAR-SEASON STATISTICS (BROWNS)

					T/	ACKLE	S			IN	TERCI	PTI	ONS	S	FU	MB	LES			ST			MIS	C		
DATE	OPPONENT	P/S	TK	S	A SK	YDS	TFL	YDS	QBH	NO	YDS	LG	TD	PD	FF	FR	YDS	TK	S	Α	FF	FR	S	Α	W/L	SCORE
09/08	Titans	Р	1	1	0.0	0.0	0	0	0	0	0	0	0	0	0	0	0	0	0	0	0	0	0	0	L	13-43
09/16	at Jets	P	0	0	0.0	0.0	0	0	0	0	0	0	0	0	0	1	4	0	0	0	0	0	0	0	W	23-3
09/22	Rams	S	7	6	1 0.0	0.0	0	0	0	1	0	0	0	2	0	0	0	0	0	0	0	0	0	0	L	13-20
09/29	at Ravens	S	7	7	0.0	0.0	0	0	0	0	0	0	0	0	0	0	0	0	0	0	0	0	0	0	W	40-25
10/07	at 49ers	S	2	1	1 0.0	0.0	0	0	0	0	0	0	0	0	0	0	0	0	0	0	0	0	0	0	L	3-31
10/13	Seahawks	S	10	9	1 0.0	0.0	3	11	0	0	0	0	0	0	0	0	0	0	0	0	0	0	0	0	L	28-32
10/27	at Patriots	Р	1	0	1 0.0	0.0	0	0	0	0	0	0	0	0	0	0	0	0	0	0	0	0	0	0	L	13-27
11/03	at Broncos	Р	0	0	0.0	0.0	0	0	0	0	0	0	0	0	0	0	0	0	0	0	0	0	0	0	L	19-24
11/10	Bills	Р	4	4	0.0	0.0	0	0	0	0	0	0	0	1	0	0	0	0	0	0	0	0	0	0	W	19-16
11/14	Steelers	Р	1	1	0.0	0.0	0	0	0	0	0	0	0	0	0	0	0	0	0	0	0	0	0	0	W	21-7
11/24	Dolphins	S	4	4	0 1.0	3.0	1	3	2	0	0	0	0	0	0	0	0	0	0	0	0	0	0	0	W	41-24
12/01	at Steelers	S	5	2	3 0.0	0.0	0	0	0	0	0	0	0	0	0	0	0	0	0	0	0	0	0	0	L	13-20
12/08	Bengals	Р	6	4	2 0.0	0.0	0	0	0	0	0	0	0	0	1	0	0	0	0	0	0	0	0	0	W	27-19
12/15	at Cardinals	Р	2	1	1 0.0	0.0	0	0	0	0	0	0	0	0	0	0	0	0	0	0	0	0	0	0	L	24-38
12/22	Ravens	Р	2	0	2 0.0	0.0	0	0	0	0	0	0	0	1	0	0	0	0	0	0	0	0	0	0	L	15-31
12/29	at Bengals	Р	0	0	0.0	0.0	0	0	0	0	0	0	0	0	0	0	0	0	0	0	0	0	0	0	L	23-33
2019 TO	TALS	16-6	52	40	12 1.0	3.0	4	14	2	1	0	0	0	4	1	1	4	0	0	0	0	0	0	0	6-10	



38 T.J. CARRIE



2020 GAME-BY-GAME REGULAR-SEASON STATISTICS (COLTS)

						TACKL	ES			IN	TERC	EPTI	ONS		FU	MBI	LES			ST			MIS	C		
DATE	OPPONENT	P/S	TK	S	A SI	YDS	TFL	YDS	QBH	NO	YDS	LG	TD	PD	FF	FR	YDS	TK	S	Α	FF	FR	S	Α	W/L	SCORE
09/13	at Jaguars	Р	0	0	0 0.	0.0	0	0	0	0	0	0	0	0	0	0	0	0	0	0	0	0	0	0	L	20-27
09/20	Vikings	Р	1	1	0 0.	0.0	0	0	0	1	0	0	0	2	0	0	0	1	1	0	0	0	0	0	W	28-11
09/27	Jets	S	3	2	1 0.	0.0	0	0	0	1	47	47	1	1	0	0	0	1	1	0	0	0	0	0	W	36-7
10/04	at Bears									0	N INA	CTIVE	LIS	Γ											W	19-11
10/11	at Browns	Р	0	0	0 0.	0.0	0	0	0	0	0	0	0	0	0	0	0	0	0	0	0	0	0	0	L	23-32
10/18	Bengals	Р	1	1	0 0.	0.0	0	0	0	0	0	0	0	0	0	0	0	0	0	0	0	0	0	0	W	31-27
11/01	at Lions	P	0	0	0 0.	0.0	0	0	0	0	0	0	0	1	0	0	0	1	1	0	0	0	0	0	W	41-21
11/08	Ravens	Р	1	1	0 0.	0.0	0	0	0	0	0	0	0	0	0	0	0	0	0	0	0	0	0	0	L	10-24
11/12	at Titans	S	1	0	1 0.	0.0	0	0	0	0	0	0	0	2	0	0	0	0	0	0	0	0	0	0	W	34-17
11/22	Packers	P	0	0	0 0.	0.0	0	0	0	0	0	0	0	0	0	0	0	0	0	0	0	0	0	0	W	34-31+
11/29	Titans	Р	2	2	0 0.	0.0	0	0	0	0	0	0	0	0	0	0	0	1	1	0	0	0	0	0	L	26-45
12/06	at Texans	Р	1	1	0 0.	0.0	0	0	0	0	0	0	0	1	0	0	0	0	0	0	0	0	0	0	W	26-20
12/13	at Raiders	P	3	2	1 0.	0.0	1	2	0	0	0	0	0	0	0	0	0	0	0	0	0	0	0	0	W	44-27
12/20	Texans	Р	3	2	1 0.	0.0	0	0	0	0	0	0	0	0	0	0	0	0	0	0	0	0	0	0	W	27-20
12/27	at Steelers	Р	6	4	2 0.	0.0	0	0	0	0	0	0	0	1	0	0	0	1	0	1	0	0	0	0	L	24-28
01/03	Jaguars	Р	5	5	0 0.	0.0	0	0	0	0	0	0	0	0	0	1	25	0	0	0	0	0	0	0	W	28-14
2020 TO	OTALS	15-2	27	21	6 0.	0.0	1	2	0	2	47	47T	1	8	0	1	25	5	4	1	0	0	0	0	11-5	

^{+ -} Overtime

2016 GAME-BY-GAME POSTSEASON STATISTICS (RAIDERS)

						- 1	TACKL	ES.			ll.	ITERC	EPT	ION	S	FL	JMB	LES			ST			MIS	SC		
DATE	OPPONENT	P/S	TK	S	Α	SK	YDS	TFL	YDS	QBH	NO	YDS	LG	TD	PD	FF	FR	YDS	TK	S	Α	FF	FR	S	Α	W/L	SCORE
01/07	at Texans	S	2	2	0	0.0	0.0	0	0	0	0	0	0	0	1	0	0	0	1	1	0	0	0	0	0	L	14-27
2016 TO	TALS	1-1	2	2	0	0.0	0.0	0	0	0	0	0	0	0	1	0	0	0	1	1	0	0	0	0	0	0-1	

2020 GAME-BY-GAME POSTSEASON STATISTICS (COLTS)

						- 1	TACKL	.ES			IN	TERC	EPT	ION	S	FU	IMB	LES			ST			MIS	C		
DATE	OPPONENT	P/S	TK	S	Α	SK	YDS	TFL	YDS	QBH	NO	YDS	LG	TD	PD	FF	FR	YDS	TK	S	Α	FF	FR	S	Α	W/L	SCORE
01/09	at Bills	S	4	2	2	0.0	0.0	0	0	0	0	0	0	0	0	0	0	0	0	0	0	0	0	0	0	L	24-27
2020 TO	TALS	1-1	4	2	2	0.0	0.0	0	0	0	0	0	0	0	0	0	0	0	0	0	0	0	0	0	0	0-1	



ANDRE CHACHERE

U

CORNERBACK

ANDRE CHACHERE: ORIGINALLY SIGNED BY THE COLTS AS A FREE AGENT ON AUGUST 23, 2020.



6-0° 197_{LBS}

NFL EXP: 1
(2ND YEAR WITH THE COLTS)

BORN: 2/10/96



4TH-AND-SHORT

- Appeared in 49 games (32 starts) at San Jose State and tallied 122 tackles (93 solo), 14.0 tackles for loss, 1.0 sack, 27 passes defensed, seven interceptions, three forced fumbles and one fumble recovery.
- His junior year at San Jose State, he received First Team All-Mountain West honors.
- His father, Derrick, played seven seasons in the Arena Football League.

DOWN THE STRETCH

What is on your bucket list: Take my mom out of the country on a vacation

Do you have a pregame ritual: I FaceTime my wife and kids.

What is the best advice you've been given: Only those who will risk going too far can possibly find out how far one can go.

Who is your mentor: My oldest brother

Who is your favorite artist: Wale

What is your favorite food: My dad's BBQ

What is your favorite TV show: "The Office"

What is your favorite movie: "Friday"

What are your pet peeves: When people smack their food

Do you have any hidden talents: I can jump out of a pool.

Who was your favorite athlete growing up: Deion Sanders

What are your hobbies off the field: Fishing

ANDRE CHACHERE



CORNERBACK

(S?H.core.out)

NFL HIGHLIGHTS

- Has spent time with the Colts (2020), Arizona Cardinals (2019-20), Carolina Panthers (2019), Detroit Lions (2018-19) and Houston Texans (2018), but has not seen game action.
- Spent the entire 2020 season on the Indianapolis practice squad.
- In 2019, he spent time on the Cardinals' active roster and practice squad but did not see game action. He also spent time on the Panthers' practice squad.
- He spent the 2018 season on the Lions' active roster and practice squad but did not see game action. Also spent time on the Texans practice squad.

COLLEGE HIGHLIGHTS

- Played in 49 games (32 starts) at San Jose State (2014-17) and recorded 122 tackles (93 solo), 14.0 tackles for loss, 1.0 sack, 27 passes defensed, seven interceptions, three forced fumbles and one fumble recovery.
- In 2017, he appeared in 13 games (11 starts) and set single season career highs in tackles (46) and solo tackles (39) while also adding five passes defensed, one interception and one fumble recovery.
- As a junior, he was named First Team All-Mountain West after playing in 12 games (11 starts) and accumulating 36 tackles (27 solo), 14 passes defensed, a team-high four interceptions and two forced fumbles. His 14 passes defensed were a team high and ranked fourth in the nation.
- In 2015, he saw action in 13 games (10 starts) and tallied 39 tackles (26 solo), 1.0 sack, eight passes defensed, two interceptions and one forced fumble.
- As a true freshman, he appeared in 11 games and had one solo tackle.

PERSONAL

- Attended Clovis West High School in Fresno, Calif.
- He was a two-time First Team All-Tri River Athletic Conference selection.
- As a senior, was named the team's defensive MVP.
- · Also lettered in basketball.
- In 2020, he volunteered at four Colts' mobile pantry distributions as part of the No One Runs on Empty program.
- Majored in communications studies.
- His father, Derrick, played seven seasons in the Arena Football League.
- Married to his wife, Rachel, and they have two kids, Dredyn and Ryleaux.
- Last name is pronounced SAH-sure-aye.
- A native of San Fresno, Calif.

ADDITIONAL TRANSACTIONS

- Signed by Indianapolis to a reserve/future contract on January 10, 2021
- Signed to the Colts practice squad on September 6, 2020.
- Waived by Indianapolis on September 5, 2020.
- Signed by the Colts as a free agent on August 23, 2020.
- Waived by the Arizona Cardinals on May 12, 2020.
- Signed to the Cardinals active roster from the Carolina Panthers practice squad on December 18, 2019.
- Signed to the Carolina practice squad on October 21,
- Released from the Cardinals practice squad on October 11, 2019.
- Signed to the Arizona practice squad on September 11, 2019
- Waived by the Detroit Lions on August 30, 2019.
- Signed to the Detroit active roster from the practice squad on December 29, 2018.
- Signed to the Lions practice squad on November 21, 2018.
- Released from the Houston Texans practice squad on November 20, 2018.
- Signed to the Texans practice squad on September 2, 2018.
- Waived by Houston on September 1, 2018.
- Signed by the Texans as an undrafted free agent on May 11, 2018.

36 ANDRE CHACHERE



CORNERBACK

		ANDRE	СН	AC	H	EF	RE'S	1 - 8	NFL	RE	GUL	AF	SE.	AS	ИC	I S	ΓA	TIS	STIC	s						
							T/	ACKLE	S			II	ITERC	PTI	ONS		FU	MBI	LES			ST			MIS	C
DATE	TEAM	GP	GS	TK	S	Α	TFL	YDS	SK	YDS	QBH	NO	YDS	LG	TD	PD	FF	FR	YDS	TK	S	Α	FF	FR	S	Α
2018	Texans	0	0	0	0	0	0	0	0.0	0.0	0	0	0	0	0	0	0	0	0	0	0	0	0	0	0	0
								Went	from	Hous	ton to	Detro	oit.													
2018	Lions	0	0	0	0	0	0	0	0.0	0.0	0	0	0	0	0	0	0	0	0	0	0	0	0	0	0	0
2018	TOTAL	0	0	0	0	0	0	0	0.0	0.0	0	0	0	0	0	0	0	0	0	0	0	0	0	0	0	0
2019	Lions	0	0	0	0	0	0	0	0.0	0.0	0	0	0	0	0	0	0	0	0	0	0	0	0	0	0	0
								Went	fron	Detro	oit to A	rizor	ıa. ˈ													
2019	Cardinals	0	0	0	0	0	0	0	0.0	0.0	0	0	0	0	0	0	0	0	0	0	0	0	0	0	0	0
								Went	from	Arizor	na to C	aroli	na.													
2019	Panthers	0	0	0	0	0	0	0	0.0	0.0	0	0	0	0	0	0	0	0	0	0	0	0	0	0	0	0
2019	TOTAL	0	0	0	0	0	0	0	0.0	0.0	0	0	0	0	0	0	0	0	0	0	0	0	0	0	0	0
2020	Colts	0	0	0	0	0	0	0	0.0	0.0	0	0	0	0	0	0	0	0	0	0	0	0	0	0	0	0
TOTAL	S	0	0	0	0	0	0	0	0.0	0.0	0	0	0	0	0	0	0	0	0	0	0	0	0	0	0	0

		AN	DRE	СН	A	CH	HER	E'S	- 1	IFL I	POS	TS	EAS	103	١S	TA	TIS	STI	cs							
	TACKLES INTERCEPTIONS FUMBLES ST MISC															3C										
DATE	TEAM	GP	GS	TK	S	Α	TFL	YDS	SK	YDS	QBH	NO	YDS	LG	TD	PD	FF	FR	YDS	TK	S	Α	FF	FR	S	Α
2020	Colts	0	0	0	0	0	0	0	0.0	0.0	0	0	0	0	0	0	0	0	0	0	0	0	0	0	0	0
TOTAL	S	0	0	0	0	0	0	0	0.0	0.0	0	0	0	0	0	0	0	0	0	0	0	0	0	0	0	0

2018 GAME-BY-GAME REGULAR-SEASON STATISTICS (TEXANS/LIONS)

					T	ACKL	.ES			11	NTER	CEPT	rions	1	FUM	BLES	S		S	Γ		MIS	C		
DATE	OPPONENT	P/S	TK S	S A	SK	YDS	TFL	YDS	QBH	NC) YD	S LG	TD I	PD F	F FF	R YE	S.	ΓK	S A	FF	FR	S	Α	W/L	SCORE
09/09	at Patriots										PRAC	TICE	SQUAI)										L	20-27
09/16	at Titans										PRAC	TICE	SQUAI)										L	17-20
09/23	Giants										PRAC	TICE	SQUAI)										L	22-27
09/30	at Colts										PRAC	TICE	SQUAI)										W	37-34+
10/07	Cowboys										PRAC	TICE	SQUAI)										W	19-16+
10/14	Bills										PRAC	TICE	SQUA)										W	20-13
10/21	at Jaguars										PRAC	TICE	SQUAI)										W	20-7
10/25	Dolphins										PRAC	TICE	SQUA)										W	42-23
11/04	at Broncos										PRAC	TICE	SQUAI)										W	19-17
11/18	at Washington										PRAC	TICE	SQUAI)										W	23-21
									٧				ıns to		S.										
11/22	Bears										PRAC	TICE	SQUAI)										L	16-23
12/02	Rams										PRAC	TICE	SQUAI)										L	16-30
12/09	at Cardinals										PRAC	TICE	SQUAI)										W	17-3
12/16	at Bills										PRAC	TICE	SQUAI)										L	13-14
12/23	Vikings										PRAC	TICE	SQUAI)										L	9-27
12/30	at Packers								D	ID N	IOT PI	1) YA.	NON-IN	NJUR	Y)									W	31-0
2018 TO	TALS		0	0 0	0.0	0.0	0	0	0	(0	0 0	0	0	0 (0	0	0	0 0	0	0	0	0	9-7	

^{+ -} Overtime

36 ANDRE CHACHERE



CORNERBACK

2019 GAME-BY-GAME REGULAR-SEASON STATISTICS (LIONS/CARDINALS/PANTHERS)

_0) () ((VIL D	. 0, .	WIE TREGOE				,		(٠, ١		,		,	(0)
			TACKI	.ES		INT	ERCEPT	IONS	FUM	BLES		ST		MIS	SC	
DATE	OPPONENT	P/S	TK S A SK YDS	TFL YDS	QBH	NO Y	DS LG	TD PD	FF FI	R YDS	TK	SA	FF F	RS	A W/L/T	SCORE
09/08	at Cardinals					NC	OT ON RO	OSTER							T	27-27+
					We	nt from	Lions t	o Cardin	als.							
09/15	at Ravens					PR/	ACTICE S	QUAD							L	17-23
09/22	Panthers					PR/	ACTICE S	QUAD							L	20-38
09/29	Seahawks					PR/	ACTICE S	QUAD							L	10-27
10/06	at Bengals					PR/	ACTICE S	QUAD							W	26-23
					Went	from (Cardinal	s to Pan	thers.							
10/13	at Buccaneers					NC	OT ON RO	OSTER							W	37-26
10/27	at 49ers					PR/	ACTICE S	QUAD							L	13-51
11/03	Titans					PR/	ACTICE S	QUAD							W	30-20
11/10	at Packers					PR/	ACTICE S	QUAD							L	16-24
11/17	Falcons					PR/	ACTICE S	QUAD							L	3-29
11/24	at Saints					PR/	ACTICE S	QUAD							L	31-34
12/01	Washington					PR/	ACTICE S	QUAD							L	21-29
12/08	at Falcons					PR/	ACTICE S	QUAD							L	20-40
12/15	Seahawks					PR/	ACTICE S	QUAD							L	24-30
					Went	from F	anther	s to Card	inals.							
12/22	at Seahawks					ON	INACTIV	/E LIST							W	27-13
12/29	at Rams					ON	INACTIV	/E LIST							L	24-31
2019 TO	TALS		0.0 0.0 0.0	0 0	0	0	0 0	0 0	0	0 0	0	0 0	0	0 0	0 4-11-1	

^{+ -} Overtime

2020 GAME-BY-GAME REGULAR-SEASON STATISTICS (COLTS)

					T/	ACKLE	S			IN	TERCE	PTION	S	FUI	MBLE	S		S	Г		MIS	C		
DATE	OPPONENT	P/S	TK S	S A	SK	YDS '	ΓFL	YDS	QBH	NO	YDS	LG TD	PD	FF	FR YI	os .	ΓK	S A	FF	FR	S	Α	W/L	SCORE
09/13	at Jaguars									P	RACTIO	CE SQUA	٩D										L	20-27
09/20	Vikings									Р	RACTIO	CE SQUA	AD										W	28-11
09/27	Jets									Р	RACTIO	CE SQUA	۸D										W	36-7
10/04	at Bears									Р	RACTIO	CE SQUA	۸D										W	19-11
10/11	at Browns									Р	RACTIO	CE SQUA	AD										L	23-32
10/18	Bengals									Р	RACTIO	CE SQUA	AD										W	31-27
11/01	at Lions									Р	RACTIO	CE SQUA	AD										W	41-21
11/08	Ravens									Р	RACTIO	CE SQUA	AD										L	10-24
11/12	at Titans									Р	RACTIO	CE SQUA	۸D										W	34-17
11/22	Packers									Р	RACTIO	CE SQUA	AD										W	34-31+
11/29	Titans									P	RACTIO	CE SQUA	AD										L	26-45
12/06	at Texans									P	RACTIO	CE SQUA	AD										W	26-20
12/13	at Raiders									Р	RACTIO	CE SQUA	AD										W	44-27
12/20	Texans									Р	RACTIO	CE SQUA	AD										W	27-20
12/27	at Steelers									P	RACTIO	CE SQUA	AD										L	24-28
01/03	Jaguars									P	RACTIO	CE SQUA	AD										W	28-14
2020 TO	TALS		0 (0 0	0.0	0.0	0	0	0	0	0	0 0	0	0	0	0	0	0 0	0	0	0	0	11-5	

^{+ -} Overtime

2020 GAME-BY-GAME POSTSEASON STATISTICS (COLTS)

						TACKI	.ES			l II	ITERO	EPT	ION	S	FU	JMB	LES			ST			MI	SC		
DATE	OPPONENT	P/S	TK	S	SK	YDS	TFL	YDS	QBH	NO	YDS	LG	TD	PD	FF	FR	YDS	TK	S	Α	FF	FR	S	Α	W/L	SCORE
01/09	at Bills									- 1	PRACT	ICE S	SQU/	ΔD											L	24-27
2020 TO	OTALS		0	0	0.0	0.0	0	0	0	0	0	0	0	0	0	0	0	0	0	0	0	0	0	0	0-1	

47 ANTHONY CHESLEY

CORNERBACK



ANTHONY CHESLEY: SIGNED BY THE COLTS TO A RESERVE/FUTURE CONTRACT ON JANUARY 12, 2021.



6-0-190_{LBS} (IST YEAR WITH THE COLTS) BORN: 5/31/96



COLLEGE: **COASTAL CAROLINA**

4TH-AND-SHORT

- In his first two seasons, he appeared in three games and registered one special teams tackle with Houston (2019-20) and Cincinnati (2019).
- Appeared in 42 career games (32 starts) at Coastal Carolina (2014-18) and tallied 140 tackles (105 solo), 5.5 tackles for loss, half a sack, 25 passes defensed, two interceptions (one returned for a touchdown), one fumble recovery (returned for a touchdown) and one blocked kick.
- He was a four-year honor roll member at Gwynn Park (Md.) High School.

DOWN THE STRETCH

What is on your bucket list: Skydiving

Do you have any pets: Yes, a dog named Mylo.

What is on your bucket list: I want to have a successful NFL career.

Do you have any nicknames: Cartoon

What is the best advice you've been given: Prove it to yourself first

Who is your mentor: Imir Sanders

Who is your favorite artist: J. Cole

What is your favorite vacation spot: Dominican Republic

What are your pet peeves: Hard scrambled eggs with no cheese

Do you have any hidden talents: Chess

What is one thing you can't live without:

Who was your favorite athlete growing up: Allen

What are your hobbies off the field: Playing chess and reading

ANTHONY CHESLEY

U

CORNERBACK

NFL HIGHLIGHTS

- Has spent time with the Texans (2020) and Bengals (2019) and has competed in three games and recorded one special teams tackle.
- In 2020, he spent time on Houston's active roster and practice squad. He appeared in three games and tallied one special teams tackle.
- Spent the majority of the 2019 season on the Cincinnati practice squad. Also spent time on the Texans practice squad.

COLLEGE HIGHLIGHTS

- Appeared in 42 career games (32 starts) at Coastal Carolina (2015-18) and tallied 140 tackles (105 solo), 5.5 tackles for loss, half a sack, 25 passes defensed, two interceptions (one returned for a touchdown), one fumble recovery (returned for a touchdown) and one blocked kick.
- In 2018, he started seven games and recorded 26 tackles (22 solo), 1.0 tackle for loss and a team-high four passes defensed.
- As a redshirt junior and team captain, he started 12 games and registered 55 tackles (37 solo), 2.0 tackles for loss, eight passes defensed, one fumble recovery and one blocked kick. He also received Sun Belt Academic Honor Roll recognition.
- In 2016, he appeared in 12 games (11 starts) and totaled 44 tackles (33 solo), 2.5 tackles for loss, half a sack, a team-high eight passes defensed and two interceptions (one returned for a touchdown).
- As a redshirt freshman, he competed in 11 games (two starts) and recorded 15 tackles (13 solo) and three passes defensed.
- . Redshirted the 2014 season.

PERSONAL

- · Attended Gwynn Park High School in Brandywine, Md.
- As a senior, he earned first team all-state honors and Second Team All-Gazette Prince George's County team after he recorded five interceptions, six passes defensed and four fumble recoveries.
- As a junior, he earned honorable mention all-state honors.
- · Was a four-year honor roll member.
- Majored in public health and recreation and sports management.
- A native of Temple Hills, Md.

ADDITIONAL TRANSACTIONS

- Released from the Houston Texans practice squad on January 4, 2021.
- Signed to the Texans practice squad on December 28, 2020.
- Signed to the Houston active roster from the practice squad on December 27, 2020.
- Signed to the Texans practice squad on December 21, 2020.
- Signed to the Houston active roster from the practice squad on December 19, 2020.
- Signed to the Texans practice squad on December 14, 2020.
- Signed to the Houston active roster from the practice squad on December 12, 2020.
- Signed to the Texans practice squad on September 6, 2020.
- . Waived by Houston on September 5, 2020.
- Signed by the Texans to a reserve/future contract on January 13, 2020.
- Signed to the Houston practice squad on October 29, 2019.
- Released from the Cincinnati Bengals practice squad on October 24, 2019.
- Signed to the Cincinnati practice squad on September 1, 2019
- Waived by the Bengals on August 31, 2019.
- Signed by Cincinnati as an undrafted free agent on May 10, 2019.

47 ANTHONY CHESLEY



CORNERBACK

	7	ANTHO	NY	СН	ES	SL	EY'	S - I	NF	L RE	GU	LAF	R SE	AS	IO	N S	TA	ATI:	STIC	cs						
							T.	ACKLE	S			IN	ITERC	EPT	ONS	;	FU	IMB	LES			ST			MIS	C
DATE	TEAM	GP	GS	TK	S	Α	TFL	YDS	SK	YDS	QBH	NO	YDS	LG	TD	PD	FF	FR	YDS	TK	S	Α	FF	FR	S	Α
2019	Bengals	0	0	0	0	0	0	0	0.0	0.0	0	0	0	0	0	0	0	0	0	0	0	0	0	0	0	0
							V	Vent fr	om C	incini	nati to	Hous	ton.													
2019	Texans	0	0	0	0	0	0	0	0.0	0.0	0	0	0	0	0	0	0	0	0	0	0	0	0	0	0	0
2019	TOTAL	0	0	0	0	0	0	0	0.0	0.0	0	0	0	0	0	0	0	0	0	0	0	0	0	0	0	0
2020	Texans	3	0	0	0	0	0	0	0.0	0.0	0	0	0	0	0	0	0	0	0	1	1	0	0	0	0	0
TOTAL	S	3	0	0	0	0	0	0	0.0	0.0	0	0	0	0	0	0	0	0	0	1	1	0	0	0	0	0

		ANTH	HON	Y (CH	ΙE	SLE	EY'S	1 - 3	NFL	POS	STS	SEAS	so	N S	STA	TI	ST	ICS							
								ACKLE					ITERC					IMB				ST			MIS	
DATE	TEAM	GP	GS	TK	S	Α	TFL	YDS	SK	YDS	QBH	NO	YDS	LG	TD	PD	FF	FR	YDS	TK	S	Α	FF	FR	S	Α
2019	Texans	0	0	0	0	0	0	0	0.0	0.0	0	0	0	0	0	0	0	0	0	0	0	0	0	0	0	0
TOTAL	S	0	0	0	0	0	0	0	0.0	0.0	0	0	0	0	0	0	0	0	0	0	0	0	0	0	0	0

SINGLE-GAME HIGHS: DEFENSIVE

Special Teams Tackles

1 vs. Cincinnati Bengals, Dec 27, 2020

2019 GAME-BY-GAME REGULAR-SEASON STATISTICS (BENGALS/TEXANS)

					TACK	LES			INT	ERCEP	TIONS	FU	JMBLE	s		S	г		MISO	C	,	
DATE	OPPONENT	P/S	TK S	A S	K YDS	TFL	YDS	ОВН	NO Y	YDS L	G TD P	D FF	FR Y	DS .	TK	S A	FF	FR	S	Α	W/L	SCORE
09/08	at Seahawks								PR	RACTICE	SQUAD										L	20-21
09/15	49ers								PR	RACTICE	SQUAD										L	17-41
09/22	at Bills								PR	RACTICE	SQUAD										L	17-21
09/30	at Steelers								PR	RACTICE	SQUAD										L	3-27
10/06	Cardinals								PR	RACTICE	SQUAD										L	23-26
10/13	at Ravens								PR	RACTICE	SQUAD										L	17-23
10/20	Jaguars								PR	RACTICE	SQUAD										L	17-27
10/27	at Rams								PR	RACTICE	SQUAD										L	10-24
								We	ent fron	n Beng	als to T	exans	S.									
11/03	at Jaguars								PR	RACTICE	SQUAD										W	26-3
11/17	at Ravens								PR	RACTICE	SQUAD										L	7-41
11/21	Colts								PR	RACTICE	SQUAD										W	20-17
12/01	Patriots								PR	RACTICE	SQUAD										W	28-22
12/08	Broncos								PR	RACTICE	SQUAD										L	24-38
12/15	at Titans								PR	RACTICE	SQUAD										W	24-21
12/21	at Buccaneers								PR	RACTICE	SQUAD										W	23-20
12/29	Titans								PR	RACTICE	SQUAD										L	14-35
2019 TO	DTALS		0 0	0 0	.0 0.0	0	0	0	0	0	0 0	0 0	0	0	0	0 0	0	0	0	0	5-11	

ANTHONY CHESLEY



CORNERBACK

2020 GAME-BY-GAME REGULAR-SEASON STATISTICS (TEXANS)

						T.	ACKL	.ES				INTE	RCE	PTI	ONS		FUI	MBL	ES			ST			MIS	C		
DATE	OPPONENT	P/S	TK	S	Α	SK	YDS	TFL	YDS	QBH	N	IY OF	os	LG	TD	PD	FF	FR 1	/DS	ΤK	S	Α	FF	FR	S	Α	W/L	SCORE
09/10	at Chiefs											PRA	CTIC	CE SI	QUΑ)											L	20-34
09/20	Ravens											PRA	CTIC	CE SI	QUΑ)											L	16-33
09/27	at Steelers											PRA	CTIC	CE SI	AUC)											L	21-28
10/04	Vikings											PRA	CTIC	CE SI	AUC)											L	23-31
10/11	Jaguars											PRA	CTIC	CE SI	QUΑ)											W	30-14
10/18	at Titans											PRA	CTIC	CE SI	AUC)											L	36-42+
10/25	Packers											PRA	CTIC	CE SI	AUC)											L	20-35
11/08	at Jaguars											PRA	CTIC	CE SI	AUC)											W	27-25
11/15	at Browns											PRA	CTIC	CE SI	AUC)											L	7-10
11/22	Patriots											PRA	CTIC	CE SI	QUΑ)											W	27-20
11/26	at Lions											PRA	CTIC	CE SI	AUC)											W	41-25
12/06	Colts											PRA	CTIC	CE SI	AUC)											L	20-26
12/13	at Bears	P	0	0	0	0.0	0.0	0	0	0		0	0	0	0	0	0	0	0	0	0	0	0	0	0	0	L	7-36
12/20	at Colts	Р	0	0	0	0.0	0.0	0	0	0		0	0	0	0	0	0	0	0	0	0	0	0	0	0	0	L	20-27
12/27	Bengals	Р	0	0	0	0.0	0.0	0	0	0		0	0	0	0	0	0	0	0	1	1	0	0	0	0	0	L	31-37
01/03	Titans											PRA	CTIC	CE SI	QUΑ)											L	38-41
2020 TO	OTALS	3-0	0	0	0	0.0	0.0	0	0	0		0	0	0	0	0	0	0	0	1	1	0	0	0	0	0	4-12	

^{+ -} Overtime

2019 GAME-BY-GAME POSTSEASON STATISTICS (TEXANS)

					- 1	ACKI	LES			l II	NTER	EPT	ION	S	FU	MB	LES			ST			MIS	C		
DATE	OPPONENT	P/S	TK	S A	SK	YDS	TFL	YDS	QBH	NC	YDS	LG	TD	PD	FF	FR	YDS	TK	S	Α	FF	FR	S	Α	W/L	SCORE
01/04	Bills										PRAC [*]	ICE :	SQUA	AD.											W	22-19+
01/12	at Chiefs										PRAC [*]	ICE :	SQUA	۸D											L	31-51
2019 TO	TALS		0	0 0	0.0	0.0	0	0	0	() (0	0	0	0	0	0	0	0	0	0	0	0	0	1-1	

^{+ -} Overtime

KAMERON CLINE

DEFENSIVE TACKLE

KAMERON CLINE: ORIGINALLY SIGNED BY THE COLTS AS AN UNDRAFTED FREE AGENT ON APRIL 29, 2020.



6-4 · 275 LBS (2ND YEAR WITH THE COLTS) **BORN:** 2/19/98



4TH-AND-SHORT

- In his rookie season, he saw action in one game and tallied two tackles (one solo). Also spent time on the Colts practice squad.
- Appeared in 43 games (28 starts) at South Dakota and totaled 121 tackles (67 solo), 22.0 tackles for loss, 7.0 sacks, one pass defensed, two forced fumbles, two fumble recoveries and one blocked kick.
- In high school, he also saw action at tight end.
- Played basketball in high school.

DOWN THE STRETCH

What is on your bucket list: I want to meet Kanve West

Do you have a pregame ritual: I listen to a pregame playlist.

Do you have any nicknames: Kam

What is the best advice you've been given: Treat everyday like your last.

Who is your favorite artist: Kendrick Lamar

What is your favorite food: California burritos

What is your favorite TV show: "Atlanta"

What are your pet peeves: When people ask obvious questions

What is one thing you can't live without: Headphones

Who was your favorite athlete growing up: Kobe Bryant





92 KAMERON CLINE

DEFENSIVE TACKLE



NFL HIGHLIGHTS

 In 2020, he spent time on Indianapolis' active roster and practice squad. He appeared in one game and recorded two tackles (one solo).

COLLEGE HIGHLIGHTS

- Appeared in 43 games (28 starts) at South Dakota and had 121 tackles (67 solo), 22.0 tackles for loss, 7.0 sacks, one pass defensed, two forced fumbles, two fumble recoveries and one blocked kick.
- Participated in the 2020 Hula Bowl.
- In 2019, played in all 12 games (10 starts) and finished with 36 tackles (21 solo), 10.0 tackles for loss, 4.0 sacks, one pass defensed, one forced fumble and one blocked kick.
- Started seven games in 2018 and tallied 22 tackles (15 solo), 7.5 tackles for loss, 1.0 sack, one forced fumble and one fumble recovery.
- In 2017, saw action in all 13 games (11 starts) and registered 40 tackles (20 solo), 1.5 tackles for loss and one fumble recovery.
- As a true freshman in 2016, played in all 11 games and recorded 23 tackles (11 solo), 3.0 tackles for loss and 2.0 sacks.

PERSONAL

- Attended Patrick Henry High School in San Diego, Calif.
- Finished career with 105 tackles, 11.0 sacks, four forced fumbles, three blocked field goals, one blocked punt and one interception.
- Also saw action at tight end and caught 21 passes for 300 yards and four touchdowns.
- Named First Team All-League Defense for the City League.
- Selected to the San Diego Friday Night League all-star game.
- Played on the basketball team.
- Majored in sport marketing & media.
- A native of San Diego.

ADDITIONAL TRANSACTIONS

- Signed by the Colts to a reserve/future contract on January 10, 2021.
- Signed to the Indianapolis practice squad on November 30, 2020.
- Signed to the Colts active roster from the practice squad on November 28, 2020.
- Signed to the Indianapolis practice squad on September 6, 2020.
- Waived by the Colts on September 5, 2020.
- Signed by Indianapolis as an undrafted free agent on April 29, 2020.

		KAME	EROI	N C	CL	IN	E'S	- NI	FL	REG	SUL	AR	SEA	ASC	N	ST.	ΑT	IS	TICS	3						
								ACKLE					ITERC					IMB				ST			MIS	SC
DATE	TEAM	GP	GS	TK	S	Α	TFL	YDS	SK	YDS	QBH	NO	YDS	LG	TD	PD	FF	FR	YDS	TK	S	Α	FF	FR	S	Α
2020	Colts	1	0	2	1	1	0	0	0.0	0.0	0	0	0	0	0	0	0	0	0	0	0	0	0	0	0	0
TOTAL	S	1	0	2	1	1	0	0	0.0	0.0	0	0	0	0	0	0	0	0	0	0	0	0	0	0	0	0

		K	AMEF	ROI	V (CL	.INE	E'S -	NF	EL P	OST	SE	ASC	NC	ST	ΑT	IS	TIC	s							
							T,	ACKLE					NTERC					IMB				ST			MIS	SC
DATE	TEAM	GP	GS	TK	S	Α	TFL	YDS	SK	YDS	QBH	NO	YDS	LG	TD	PD	FF	FR	YDS	TK	S	Α	FF	FR	S	Α
2020	Colts	0	0	0	0	0	0	0	0.0	0.0	0	0	0	0	0	0	0	0	0	0	0	0	0	0	0	0
TOTAL	S	0	0	0	0	0	0	0	0.0	0.0	0	0	0	0	0	0	0	0	0	0	0	0	0	0	0	0

SINGLE-GAME HIGHS: DEFENSIVE

Total Tackles 2 vs. Tennessee Titans, Nov 29, 2020



92 KAMERON CLINE DEFENSIVE TACKLE



2020 GAME-BY-GAME REGULAR-SEASON STATISTICS (COLTS)

						TACKI	LES			INT	TERCEP1	IONS	FI	JME	BLES			ST			MIS	C		
DATE	OPPONENT	P/S	TK	S	A SI	YDS	TFL	YDS	QBH	NO	YDS LG	TD F	D FF	FR	YDS	TK	S	Α	FF	FR	S	Α	W/L	SCORE
09/13	at Jaguars									PF	RACTICE	SQUAD)										L	20-27
09/20	Vikings									PF	RACTICE	SQUAD)										W	28-11
09/27	Jets									PF	RACTICE	SQUAD)										W	36-7
10/04	at Bears									PF	RACTICE	SQUAD)										W	19-11
10/11	at Browns									PF	RACTICE	SQUAD)										L	23-32
10/18	Bengals									PF	RACTICE	SQUAD)										W	31-27
11/01	at Lions									PF	RACTICE	SQUAD)										W	41-21
11/08	Ravens									PF	RACTICE	SQUAD)										L	10-24
11/12	at Titans									PF	RACTICE	SQUAD)										W	34-17
11/22	Packers									PF	RACTICE	SQUAD)										W	34-31+
11/29	Titans	Р	2	1	1 0.1	0.0	0	0	0	0	0 0	0	0 0	0) () (0	0	0	0	0	0	L	26-45
12/06	at Texans									PF	RACTICE	SQUAD)										W	26-20
12/13	at Raiders									PF	RACTICE	SQUAD)										W	44-27
12/20	Texans									PF	RACTICE	SQUAD)										W	27-20
12/27	at Steelers									PF	RACTICE	SQUAD)										L	24-28
01/03	Jaguars									PF	RACTICE	SQUAD)										W	28-14
2020 TO	DTALS	1-0	2	1	1 0.0	0.0	0	0	0	0	0 0	0	0 0	1		1	0	0	0	0	0	0	11-5	

^{⊥ -} Overtime

2020 GAME-BY-GAME POSTSEASON STATISTICS (COLTS)

					- 1	ACKL	.ES			l IN	NTERC	EPT	ION	S	FU	MB	LES			ST			MIS	3C		
DATE	OPPONENT	P/S	TK	S A	SK	YDS	TFL	YDS	QBH	NO	YDS	LG	TD	PD	FF	FR	YDS	TK	S	Α	FF	FR	S	Α	W/L	SCORE
01/09	at Bills									-	PRACT	ICE S	SQUA	٩D										П	L	24-27
2020 TO	OTALS		0	0 0	0.0	0.0	0	0	0	0	0	0	0	0	0	0	0	0	0	0	0	0	0	0	0-1	





TACKLE

JULIÉN DAVENPORT: SIGNED BY THE COLTS AS AN UNRESTRICTED FREE AGENT ON MARCH 29, 2021.



6-7° 315 LBS NFL EXP: 5 (IST YEAR WITH THE COLTS) BORN: 1/9/95



4TH-AND-SHORT

- In his first four seasons, he competed in 51 games (28 starts) in his time with the Miami Dolphins and Houston Texans.
- As a senior, he earned FCS First Team All-America and First Team All-Patriot League honors.
- His cousin, Michael Kidd-Gilchrist, was the second overall pick in the 2012 NBA Draft.

NFL HIGHLIGHTS

- Has played in 51 career games (28 starts) in his time with the Miami Dolphins (2019-20) and Houston Texans (2017-18). He has also started one postseason contest.
- In 2020, he appeared in all 16 games (one start as an extra offensive lineman). In Week 10 vs. the Los Angeles Chargers, he started the game as an extra tackle.
- Started all eight games (seven at left tackle and one at right tackle) he appeared in during the 2019 season. He spent the first half of the season on Injured Reserve before being activated on November 16.
- In 2018, he saw action in all 16 games (15 starts) with 13 starts at left tackle and two at right tackle. Started one postseason contest at left tackle. In Week 1 at New England, he was part of an offensive line that helped pave the way for 167 rushing yards, which was the second-most in team history in a season opener. In Week 12 vs. Tennessee, he started at left tackle and helped block for a rushing attack that registered a single-game franchise-record 281 rushing yards.
- Competed in 11 games with four starts (three at left tackle and one as an offensive lineman) as a rookie in 2017.



TACKLE

(ion-lee-OWN)

COLLEGE HIGHLIGHTS

- Started all 44 games he appeared in at Bucknell (2013-16) at left tackle. He was the only member of his senior class to start all 44 games.
- In 2016, he earned FCS First Team All-America and First Team All-Patriot League honors after he started all 11 games at left tackle and paved the way for a 1,000-yard rusher. He was also named a team captain.
- As a junior team captain, he garnered FCS Second Team All-America and First Team All-Patriot League honors after he started all 11 games at left tackle. He became the first Bison offensive lineman to earn First Team All-Patriot League honors in consecutive seasons since 1998-99.
- In 2014, he started all 11 games at left tackle and was a First Team All-Patriot League selection.
- As a true freshman, he earned Second Team All-Patriot League accolades after he started all 11 games at left tackle.

PERSONAL

- Attended Paulsboro (N.J.) High School and earned allconference honors in both football and basketball.
- As a senior team captain, he earned All-South Jersey and all-conference honors.
- · Majored in political science.
- In 2019, he participated in a police ride along with the North Miami Police Athletic League.
- His cousin, Michael Kidd-Gilchrist, was the second overall pick in the 2012 NBA Draft. He also was a member of Kentucky's 2012 national championship team.
- First name is pronounced joo-lee-OWN.
- · A native of Paulsboro, N.J.

ADDITIONAL TRANSACTIONS

- Acquired by the Miami Dolphins in a trade with the Houston Texans in exchange for a 2020 fourth round draft pick, a 2021 sixth round draft pick, Laremy Tunsil and Kenny Stills.
- Selected by Houston in the fourth round (130th overall) of the 2017 NFL Draft.

JULIÉN DAVENPORT'S - NFL REGULAR SEASON STATISTICS TFΔM GP GS DATE 11 4 2017 Texans 2018 Texans 16 15 2019 8 8 Dolphins 2020 16 Dolphins TOTALS 28 51

		JULII	ÉN DA	VENPORT'S - NFL POSTSEASON STATISTICS
DATE	TEAM	GP	GS	
2018	Texans	1	1	
TOTAL	S	1	1	



TALKLI

(joo-lee-OWN)

2017 GAME-BY-GAME REGULAR-SEASON STATISTICS (TEXANS)

DATE	OPPONENT	P/S		W/L	SCORE
09/10	Jaguars		INACTIVE	L	7-29
09/14	at Bengals	S		W	13-9
09/24	at Patriots	P		L	33-36
10/01	Titans	Р		W	57-14
10/08	Chiefs	Р		L	34-42
10/15	Browns	P		W	33-17
10/29	at Seahawks	P		L	38-41
11/05	Colts	S		L	14-20
11/12	at Rams	Р		L	7-33
11/19	Cardinals		INACTIVE	W	31-21
11/27	at Ravens		INACTIVE	L	16-23
12/03	at Titans		INACTIVE	L	13-24
12/10	49ers		INACTIVE	L	16-26
12/17	at Jaguars	Р		L	7-45
12/25	Steelers	S		L	6-34
12/31	at Colts	S		L	13-22
2017 TO	DTALS	11-4		4-12	

2018 GAME-BY-GAME REGULAR-SEASON STATISTICS (TEXANS)

	OPPONENT	P/S	W/I	. S
9	at Patriots	S	Ĺ	2
6	at Titans	S	L L	1
23	Giants	S	L	2
/30	at Colts	P	W	37
07	Cowboys	S	W	19
/14	Bills	S	W W	20
/21	at Jaguars	S	W	2
/25	Dolphins	S	W	42
/04	at Broncos	S	W	19
/18	at Washington	S	W	23
/26	Titans	S	W	34
/02	Browns	S	W	29
2/09	Colts	S	L	21
/15	at Jets	S	W	29
2/23	at Eagles	S	L	30
/30	Jaguars	S	W	2
18 T(TALS	16-15	11-	j

2019 GAME-BY-GAME REGULAR-SEASON STATISTICS (DOLPHINS)

DATE	OPPONENT	P/S		W/L	SCORE
09/08	Ravens	S		L	10-59
09/15	Patriots		DID NOT PLAY	L	0-43
09/22	at Cowboys		INJURED RESERVE	L	6-31
09/29	Chargers		INJURED RESERVE	L	10-30
10/13	Washington		INJURED RESERVE	L	16-17
10/20	at Bills		INJURED RESERVE	L	21-31
10/28	at Steelers		INJURED RESERVE	L	14-27
11/03	Jets		NOT ON ROSTER	W	26-18
11/10	at Colts		NOT ON ROSTER	W	16-12
11/17	Bills	S		L	20-37
11/24	at Browns	S		L	24-41
12/01	Eagles	S		W	37-31
12/08	at Jets	S		L	21-22
12/15	at Giants	S		L	20-36
12/22	Bengals	S		W	38-35+
12/29	at Patriots		NOT ON ROSTER	W	27-24
2019 TO	OTALS	7-7		5-11	
+ - Overti	me				



INGKL

2020 GAME-BY-GAME REGULAR-SEASON STATISTICS (DOLPHINS)

DATE	OPPONENT	P/S		W/L	SCORE
09/13	at Patriots		NOT ON ROSTER	L	11-21
09/20	Bills		NOT ON ROSTER	L	28-31
09/24	at Jaguars	P		W	31-13
10/04	Seahawks	Р		L	23-31
10/11	at 49ers	Р		W	43-17
10/18	Jets	Р		W	24-0
11/01	Rams	Р		W	28-17
11/08	at Cardinals	Р		W	34-31
11/15	Chargers	S		W	29-21
11/22	at Broncos	Р		L	13-20
11/29	at Jets	Р		W	20-3
12/06	Bengals	Р		W	19-7
12/13	Chiefs	Р		L	27-33
12/20	Patriots	Р		W	22-12
12/26	at Raiders	Р		W	26-25
01/03	at Bills	Р		L	26-56
2020 TO	DTALS	14-1		10-6	

2018 GAME-BY-GAME POSTSEASON STATISTICS (TEXANS)

DATE	OPPONENT	P/S	W/L	SCORE
01/05	Colts	S	L	7-21
2018 T	DTALS	1-1	0-1	

QUARTNEY **DAVIS**

WIDE RECEIVER



QUARTNEY DAVIS: SIGNED BY THE COLTS TO A RESERVE/FUTURE CONTRACT ON JANUARY 10, 2021.



6-1 * 198 LBS NFL EXP: 1 (1ST YEAR WITH THE COLTS) BORN: 4/7/98



4TH-AND-SHORT

- Recorded 99 receptions for 1,201 yards and 11 touchdowns while adding eight carries for 45 yards at Texas A&M.
- · Named a four-star recruit by Rivals.

NFL HIGHLIGHTS

 Spent the 2020 offseason program with Minnesota before being waived on September 5.

COLLEGE HIGHLIGHTS

- Appeared in 32 games (21 starts) at Texas A&M and recorded 99 receptions for 1,201 yards and 11 touchdowns while adding eight carries for 45 yards.
- In 2019, he saw action in 11 games (nine starts) and registered 54 receptions for 616 yards and four touchdowns. He also contributed five carries for 32 yards.
- As a redshirt sophomore, he competed in 13 games (12 starts) and accumulated 45 receptions for 585 yards and seven touchdowns. He also added 13 yards on three carries
- In 2017, he appeared in eight games and did not record any statistics.
- Redshirted the 2016 season.

PERSONAL

- · Attended Langham Creek High School in Houston.
- As a senior, he recorded 53 receptions for 961 yards and 10 touchdowns.
- Named a four-star recruit by Rivals.com.
- Also competed in track and field.
- A native of Houston.

ADDITIONAL TRANSACTIONS

- Waived by the Minnesota Vikings on September 5, 2020.
- Originally signed by the Vikings as an undrafted free agent on April 27, 2020.







SEAN DAVIS: SIGNED BY THE COLTS AS AN UNRESTRICTED FREE AGENT ON APRIL 1. 2021.



6-1 * 202 LBS NFL EXP: 6 (IST YEAR WITH THE COLTS) BORN: 10/23/93



COLLEGE: MARYLAND

4TH-AND-SHORT

- In his first five seasons, he compiled 253 tackles (195 solo), 11.0 tackles for loss, 2.5 sacks, 21 passes defensed, five interceptions, one forced fumble, two fumble recoveries and six special teams stops in 64 games (42 starts).
- Received the 2016 Joe Greene Great Performance Award, which is given to the Steelers' top rookie.
- Fluent in English. Chinese and French.

AN UNCONVENTIONAL PATH

Being selected in the second round of the NFL Draft is something Davis never really could've considered growing up. After being home-schooled for the majority of his childhood, his parents decided to look around the area to see what high school would be best for him. They ended up choosing Maret School, a strong private school with no real sports background. Davis was part of a football team that only had 24 total players on the squad — an unreal number for a complete football team. Once he started wowing colleges, he received offers from other high schools to transfer to their program, but he ended up staying put. He eventually starred at Marvland and made it to the NFL.



29 SEAN DAVIS



NFL HIGHLIGHTS

- Has played in 64 career games (42 starts) in five seasons (2016-20) with the Pittsburgh Steelers and totaled 253 tackles (195 solo), 11.0 tackles for loss, 2.5 sacks, 21 passes defensed, five interceptions, one forced fumble, two fumble recoveries and six special teams stops. He appeared in five postseason contests (four starts) and tallied 28 tackles (18 solo), 1.0 tackle for loss and 1.0 sack.
- In 2020, he saw action in all 16 games (one start) and tallied 10 tackles (nine solo), one pass defensed, one fumble recovery and two special teams stops.
- Started one game in 2019 and totaled five solo tackles.
 He was placed on the Injured Reserve on September 17.
- In 2018, he started all 15 games he appeared in and registered a team-high 79 tackles (58 solo), seven passes defensed and one interception. He also added one special teams tackle.
- Started all 16 games in 2017 and recorded career highs in tackles (90), solo tackles (69), tackles for loss (7.0), passes defensed (eight) and interceptions (three). He also added 1.0 sack, one forced fumble and two special teams stops. Started one postseason game and registered 12 tackles (nine solo).
- In 2016, he appeared in all 16 games (nine starts) and accumulated 69 tackles (54 solo), 4.0 tackles for loss, 1.5 sacks, five passes defensed, one interception, one fumble recovery and one special teams tackle. He received the team's Joe Greene Great Performance Award, which is given to the Steelers' top rookie. Started three postseason contests and tallied 16 tackles (nine solo), 1.0 tackle for loss and 1.0 sack.

COLLEGE HIGHLIGHTS

- Saw action in 50 games (40 starts) at Maryland (2012-15) and tallied 318 tackles (220 solo), 10.0 tackles for loss, 2.5 sacks, 14 passes defensed, five interceptions, six forced fumbles and three fumble recoveries.
- In 2015, he earned Honorable Mention All-Big Ten honors after he started 12 games and registered 88 tackles (70 solo), 1.0 sack, three passes defensed, three interceptions, five forced fumbles and one fumble recovery. His five forced fumbles were the second-most in the country.
- As a junior, he started all 13 games and accumulated 115 tackles (80 solo), 4.0 tackles for loss, 1.0 sack, eight passes defensed and one forced fumble. His 115 tackles ranked fourth in the Big Ten.
- In 2013, he started all 13 games and recorded a teamhigh 102 tackles (62 solo), half a sack, three passes defensed, two interceptions and one fumble recovery.
- As a freshman, he appeared in 12 games (two starts) and finished with 13 tackles (eight solo) and one fumble recovery.

PERSONAL

- Attended Maret School in Washington, D.C.
- Was the fifth-ranked player in Washington, D.C.
- As a senior, he tallied 87 tackles, three interceptions and three forced fumbles while also adding 823 rushing yards and seven touchdowns. He also returned three kickoffs and two punts for touchdowns.
- He did not play football until his junior season.
- Also competed in baseball.
- He is trilingual and speaks English, Chinese and French.
- Majored in communication.
- A native of Washington, D.C.

ADDITIONAL TRANSACTIONS

- Signed by Pittsburgh as a free agent on September 6, 2020.
- Released by the Washington Football Team on September 5, 2020.
- Signed by Washington as an unrestricted free agent on March 18, 2020.
- Selected by the Steelers in the second round (58th overall) of the 2016 NFL Draft.



REGULAR SEASON COMPARISON: DEFENSIVE - CAROLINA PANTHERS

			-	TACKLES									MISC	
DATE OPP	W/L	GP/GS	TOT	SOLO	ASST	SACK	YDS.	INT	TFL	PD	QBH	TD	FF	FR
11/8/18 PIT vs. CAR	W	S	4	3	1	0.0	0.0	0	0	0	0	0	0	0
TOTALS	1/0	1/1	4	3	1	0.0	0.0	0	0	0	0	0	0	0

		SE	AN	DA'	VIS	· -	NFI	L RI	ΞG	ULA	R S	EΑ	102	ı s	TA	TIS	STI	CS	3				en est			
							TAC	CKLES	;			II	ITERC	EPT	IONS	S	FU	MB	LES			ST			MI	sc
DATE	TEAM	GP	GS	TK	S	Α	TFL	YDS	SK	YDS	QBH	NO	YDS	LG	TD	PD	FF	FR	YDS	TK	S	Α	FF	FR	S	Α
2016	Steelers	16	9	69	54	15	4	13	1.5	10.0	4	1	0	0	0	5	0	1	0	1	1	0	0	0	0	0
2017	Steelers	16	16	90	69	21	7	26	1.0	12.0	2	3	76	41	0	8	1	0	0	2	2	0	0	0	0	0
2018	Steelers	15	15	79	58	21	0	0	0.0	0.0	1	1	27	27	0	7	0	0	0	1	1	0	0	0	0	0
2019	Steelers	1	1	5	5	0	0	0	0.0	0.0	0	0	0	0	0	0	0	0	0	0	0	0	0	0	0	C
2020	Steelers	16	1	10	9	1	0	0	0.0	0.0	0	0	0	0	0	1	0	0	0	2	2	0	0	1	0	C
TOTAL	S	64	42	253	195	58	11	39	2.5	22.0	7	5	103	41	0	21	1	1	0	6	6	0	0	1	0	0

			SEA	N	DA	VI	S' -	NFI	_ P	osī	ΓSE/	480	S NC	STA	ATI	ST	IC:	S								
							TA	CKLE	S			II	ITERC	EPT	IONS	3	FU	IMB	LES			ST			MI	SC
DATE	TEAM	GP	GS	TK	S	Α	TFL	YDS	SK	YDS	QBH	NO	YDS	LG	TD	PD	FF	FR	YDS	TK	S	Α	FF	FR	S	Α
2016	Steelers	3	3	16	9	7	1	0	1.0	0.0	1	0	0	0	0	0	0	0	0	0	0	0	0	0	0	0
2017	Steelers	1	1	12	9	3	0	0	0.0	0.0	0	0	0	0	0	0	0	0	0	0	0	0	0	0	0	0
2020	Steelers	1	0	0	0	0	0	0	0.0	0.0	0	0	0	0	0	0	0	0	0	0	0	0	0	0	0	0
TOTAL	S	5	4	28	18	10	1	0	1.0	0.0	1	0	0	0	0	0	0	0	0	0	0	0	0	0	0	0

SINGLE-GAME HIGHS: DEFENSIVE

Total Tackles	12 vs. Baltimore Ravens, Dec 10, 2017	Tackles For Loss	2 vs. Baltimore Ravens, Dec 10, 2017
	10 vs. New England Patriots, Dec 17, 2017		1 vs. Cleveland Browns, Dec 31, 2017
	9 vs. Los Angeles Chargers, Dec 02, 2018		8 more at 1.
	1 more at 9.	Interceptions	1 at New Orleans Saints, Dec 23, 2018
Sacks	1.0 vs. Cleveland Browns, Dec 31, 2017		4 more at 1.
	1 more at 1.0.	Interception Return Yards	41 vs. Tennessee Titans, Nov 16, 2017
Passes Defensed	2 at New Orleans Saints, Dec 23, 2018	•	35 vs. Baltimore Ravens, Dec 10, 2017
	3 more at 2.		27 at New Orleans Saints, Dec 23, 201
Forced Fumbles	1 vs. Cincinnati Bengals, Oct 22, 2017	Special Teams Tackles	1 at Buffalo Bills, Dec 13, 2020
Fumble Recoveries	s 1 vs. Cleveland Browns, Jan 01, 2017	•	5 more at 1.
		Special Teams Fumble Recoveri	ies 1 vs. Washington, Dec 07, 2020

SINGLE-GAME HIGHS - POSTSEASON: DEFENSIVE

	0111022 07 11112 1110110		
Total Tackles	12 vs. Jacksonville Jaguars, Jan 14, 2018	Tackles For Loss	1 vs. Miami Dolphins, Jan 08, 2017
	9 at New England Patriots, Jan 22, 2017		
	4 vs. Miami Dolphins, Jan 08, 2017		
Sacks	1.0 at New England Patriots, Jan 22, 2017		



2016 GAME-BY-GAME REGULAR-SEASON STATISTICS (STEELERS)

						TAC	CKLES			IN	TERCI	EPTI	ON:	S	FUI	MB	LES			ST			MIS	C		
DATE	OPPONENT	P/S	TK	S	A S	ΚY	DS TFL	YDS	QBH	NO	YDS	LG	TD	PD	FF	FR	YDS	TK	S	ΑI	FF I	FR	S	Α	W/L	SCORE
09/12	at Washington	S	4	3	1 0.	0	0.0	0	0	0	0	0	0	0	0	0	0	0	0	0	0	0	0	0	W	38-16
09/18	Bengals	Р	1	1	0 0.	0	0.0	0	0	0	0	0	0	0	0	0	0	0	0	0	0	0	0	0	W	24-16
09/25	at Eagles	P	7	6	1 0.	0	0.0	0	0	0	0	0	0	0	0	0	0	0	0	0	0	0	0	0	L	3-34
10/02	Chiefs	P	0	0	0 0.	0	0.0	0	0	0	0	0	0	0	0	0	0	0	0	0	0	0	0	0	W	43-14
10/09	Jets	S	6	4	2 0.	0	0.0	0	0	0	0	0	0	1	0	0	0	0	0	0	0	0	0	0	W	31-13
10/16	at Dolphins	P	0	0	0 0.	0	0.0	0	0	0	0	0	0	0	0	0	0	0	0	0	0	0	0	0	L	15-30
10/23	Patriots	P	0	0	0 0.	0	0.0	0	0	0	0	0	0	0	0	0	0	0	0	0	0	0	0	0	L	16-27
11/06	at Ravens	Р	2	2	0 0.	0	0.0	0	0	0	0	0	0	0	0	0	0	1	1	0	0	0	0	0	L	14-21
11/13	Cowboys	Р	6	5	1 0.	0	0.0	0	0	0	0	0	0	0	0	0	0	0	0	0	0	0	0	0	L	30-35
11/20	at Browns	S	3	2	1 0.	0	0.0 1	2	0	0	0	0	0	1	0	0	0	0	0	0	0	0	0	0	W	24-9
11/24	at Colts	S	5	5	0 0.	0	0.0	0	0	0	0	0	0	0	0	0	0	0	0	0	0	0	0	0	W	28-7
12/04	Giants	S	7	4	3 0.	0	0.0 1	1	0	1	0	0	0	1	0	0	0	0	0	0	0	0	0	0	W	24-14
12/11	at Bills	S	6	5	1 0.	5	3.0 0	0	2	0	0	0	0	0	0	0	0	0	0	0	0	0	0	0	W	27-20
12/18	at Bengals	S	6	4	2 0.	0	0.0	0	0	0	0	0	0	0	0	0	0	0	0	0	0	0	0	0	W	24-20
12/25	Ravens	S	7	5	2 0.	0	0.0 1	3	0	0	0	0	0	2	0	0	0	0	0	0	0	0	0	0	W	31-27
01/01	Browns	S	9	8	1 1.	0	7.0 1	7	2	0	0	0	0	0	0	1	0	0	0	0	0	0	0	0	W	27-24+
2016 TO	OTALS	16-9	69	54	15 1.	5 1	0.0 4	13	4	1	0	0	0	5	0	1	0	1	1	0	0	0	0	0	11-5	

^{⊥ -} Overtime

2017 GAME-BY-GAME REGULAR-SEASON STATISTICS (STEELERS)

					T.	ACKLE	S			IN	TERC	EPTI	ONS	S	FU	MB	LES			ST			MIS	C		
DATE	OPPONENT	P/S	TK	S	A SK	YDS	TFL	YDS	QBH	NO	YDS	LG	TD	PD	FF	FR	YDS	TK	S	Α	FF	FR	S	Α	W/L	SCORE
09/10	at Browns	S	3	3	0.0	0.0	0	0	0	0	0	0	0	0	0	0	0	0	0	0	0	0	0	0	W	21-18
09/17	Vikings	S	8	7	1 0.0	0.0	0	0	0	0	0	0	0	0	0	0	0	0	0	0	0	0	0	0	W	26-9
09/24	at Bears	S	1	0	1 0.0	0.0	0	0	0	0	0	0	0	0	0	0	0	0	0	0	0	0	0	0	L	17-23+
10/01	at Ravens	S	5	5	0.0	0.0	0	0	0	0	0	0	0	1	0	0	0	0	0	0	0	0	0	0	W	26-9
10/08	Jaguars	S	5	3	2 0.0	0.0	1	4	1	0	0	0	0	0	0	0	0	0	0	0	0	0	0	0	L	9-30
10/15	at Chiefs	S	8	6	2 0.0	0.0	0	0	0	0	0	0	0	1	0	0	0	0	0	0	0	0	0	0	W	19-13
10/22	Bengals	S	4	3	1 0.0	0.0	0	0	0	0	0	0	0	1	1	0	0	1	1	0	0	0	0	0	W	29-14
10/29	at Lions	S	5	4	1 0.0	0.0	1	1	0	0	0	0	0	2	0	0	0	0	0	0	0	0	0	0	W	20-15
11/12	at Colts	S	7	6	1 0.0	0.0	1	5	0	0	0	0	0	0	0	0	0	1	1	0	0	0	0	0	W	20-17
11/16	Titans	S	3	2	1 0.0	0.0	1	2	0	1	41	41	0	1	0	0	0	0	0	0	0	0	0	0	W	40-17
11/26	Packers	S	5	5	0.0	0.0	0	0	0	0	0	0	0	0	0	0	0	0	0	0	0	0	0	0	W	31-28
12/04	at Bengals	S	7	5	2 0.0	0.0	0	0	0	0	0	0	0	0	0	0	0	0	0	0	0	0	0	0	W	23-20
12/10	Ravens	S	12	8	4 0.0	0.0	2	2	0	1	35	35	0	1	0	0	0	0	0	0	0	0	0	0	W	39-38
12/17	Patriots	S	10	7	3 0.0	0.0	0	0	0	0	0	0	0	0	0	0	0	0	0	0	0	0	0	0	L	24-27
12/25	at Texans	S	4	3	1 0.0	0.0	0	0	0	0	0	0	0	0	0	0	0	0	0	0	0	0	0	0	W	34-6
12/31	Browns	S	3	2	1 1.0	12.0	1	12	1	1	0	0	0	1	0	0	0	0	0	0	0	0	0	0	W	28-24
2017 TC	DTALS	16-16	90	69	21 1.0	12.0	7	26	2	3	76	41	0	8	1	0	0	2	2	0	0	0	0	0	13-3	

^{+ -} Overtime

2018 GAME-BY-GAME REGULAR-SEASON STATISTICS (STEELERS)

					T.	ACKLE	S			IN	TERC	EPTI	ON	S	FU	MB	LES			ST			MIS	SC		
DATE	OPPONENT	P/S	TK	S	A SK	YDS	TFL	YDS	QBH	NO	YDS	LG	TD	PD	FF	FR	YDS	TK	S	Α	FF	FR	S	Α	W/L/T	SCORE
09/09	at Browns	S	5	4	1 0.0	0.0	0	0	0	0	0	0	0	2	0	0	0	0	0	0	0	0	0	0	T	21-21
09/16	Chiefs	S	3	2	1 0.0	0.0	0	0	0	0	0	0	0	0	0	0	0	0	0	0	0	0	0	0	L	37-42
09/24	at Buccaneers	S	6	5	1 0.0	0.0	0	0	1	0	0	0	0	1	0	0	0	0	0	0	0	0	0	0	W	30-27
09/30	Ravens	S	6	3	3 0.0	0.0	0	0	0	0	0	0	0	0	0	0	0	0	0	0	0	0	0	0	L	14-26
10/07	Falcons	S	5	3	2 0.0	0.0	0	0	0	0	0	0	0	0	0	0	0	0	0	0	0	0	0	0	W	41-17
10/14	at Bengals	S	1	1	0.0	0.0	0	0	0	0	0	0	0	0	0	0	0	0	0	0	0	0	0	0	W	28-21
10/28	Browns	S	5	4	1 0.0	0.0	0	0	0	0	0	0	0	0	0	0	0	0	0	0	0	0	0	0	W	33-18
11/04	at Ravens	S	8	8	0.0	0.0	0	0	0	0	0	0	0	0	0	0	0	1	1	0	0	0	0	0	W	23-16
11/08	Panthers	S	4	3	1 0.0	0.0	0	0	0	0	0	0	0	0	0	0	0	0	0	0	0	0	0	0	W	52-21
11/18	at Jaguars	S	8	6	2 0.0	0.0	0	0	0	0	0	0	0	0	0	0	0	0	0	0	0	0	0	0	W	20-16
11/25	at Broncos	S	3	2	1 0.0	0.0	0	0	0	0	0	0	0	0	0	0	0	0	0	0	0	0	0	0	L	17-24
12/02	Chargers	S	9	6	3 0.0	0.0	0	0	0	0	0	0	0	1	0	0	0	0	0	0	0	0	0	0	L	30-33
12/09	at Raiders	S	5	3	2 0.0	0.0	0	0	0	0	0	0	0	0	0	0	0	0	0	0	0	0	0	0	L	21-24
12/16	Patriots	S	6	3	3 0.0	0.0	0	0	0	0	0	0	0	1	0	0	0	0	0	0	0	0	0	0	W	17-10
12/23	at Saints	S	5	5	0.0	0.0	0	0	0	1	27	27	0	2	0	0	0	0	0	0	0	0	0	0	L	28-31
12/30	Bengals									10	INA(CTIVE	LIS	T											W	16-13
2018 TO	OTALS	15-15	79	58	21 0.0	0.0	0	0	1	1	27	27	0	7	0	0	0	1	1	0	0	0	0	0	9-6-1	



2019 GAME-BY-GAME REGULAR-SEASON STATISTICS (STEELERS)

						TACK	LES			IN	TERC	EPTI	IONS		UMI	BLES			ST			MIS	C		
DATE	OPPONENT	P/S	TK	S	A S	K YDS	TFL	YDS	QBH	NO	YDS	LG	TD F	PD F	F FF	YDS	TK	S	Α	FF I	R	S	Α	W/L	SCORE
09/08	at Patriots									0	N INA	CTIV	E LIS	Γ										L	3-33
09/15	Seahawks	S	5	5	0 0	0.0	0	0	0	0	0	0	0	0	0 0	0 (0	0	0	0	0	0	0	L	26-28
09/22	at 49ers										1 DID	IOT F	PLAY											L	20-24
09/30	Bengals										1 DID	IOT F	PLAY											W	27-3
10/06	Ravens										DID N	NOT F	PLAY											L	23-26+
10/13	at Chargers										1 DID	IOT F	PLAY											W	24-17
10/28	Dolphins									IN.	NJURE	D RE	SERV	E										W	27-14
11/03	Colts									IN.	NJURE	D RE	SERV	Ε										W	26-24
11/10	Rams									IN.	NJURE	D RE	SERV	E										W	17-12
11/14	at Browns									IN.	NJURE	D RE	SERV	E										L	7-21
11/24	at Bengals									IN.	NJURE	D RE	SERV	E										W	16-10
12/01	Browns									1	NOT 0	N RC	STER											W	20-13
12/08	at Cardinals									1	NOT 0	N RC	STER											W	23-17
12/15	Bills									1	NOT 0	N RC	STER											L	10-17
12/22	at Jets									1	NOT 0	N RC	STER											L	10-16
12/29	at Ravens									1	NOT 0	N RC	STER											L	10-28
2019 TO	DTALS	1-1	- 5	5	0 0	0 0.0	0	0	0	0	0	0	0	0	0 () (0	0	n	0	n	0	0	8-8	

^{⊥ -} Overtime

2020 GAME-BY-GAME REGULAR-SEASON STATISTICS (STEELERS)

						T	ACKL	.ES			IN	TERC	EPT	IONS	;	FU	MBI	LES			ST			MIS	C		
DATE	OPPONENT	P/S	TK	S	Α	SK	YDS	TFL	YDS	QBH	NO	YDS	LG	TD	PD	FF	FR	YDS	TK	S	Α	FF	FR	S	Α	W/L	SCORE
09/14	at Giants											NOT OI	N RO	DSTE	3											W	26-16
09/20	Broncos										- 1	NOT OI	N RO	OSTE	3											W	26-21
09/27	Texans	Р	0	0	0	0.0	0.0	0	0	0	0	0	0	0	0	0	0	0	0	0	0	0	0	0	0	W	28-21
10/11	Eagles	Р	0	0	0	0.0	0.0	0	0	0	0	0	0	0	0	0	0	0	0	0	0	0	0	0	0	W	38-29
10/18	Browns	Р	0	0	0	0.0	0.0	0	0	0	0	0	0	0	0	0	0	0	0	0	0	0	0	0	0	W	38-7
10/25	at Titans	Р	0	0	0	0.0	0.0	0	0	0	0	0	0	0	0	0	0	0	0	0	0	0	0	0	0	W	27-24
11/01	at Ravens	Р	0	0	0	0.0	0.0	0	0	0	0	0	0	0	0	0	0	0	0	0	0	0	0	0	0	W	28-24
11/08	at Cowboys	Р	0	0	0	0.0	0.0	0	0	0	0	0	0	0	0	0	0	0	0	0	0	0	0	0	0	W	24-19
11/15	Bengals	Р	2	2	0	0.0	0.0	0	0	0	0	0	0	0	0	0	0	0	0	0	0	0	0	0	0	W	36-10
11/22	at Jaguars	Р	1	1	0	0.0	0.0	0	0	0	0	0	0	0	0	0	0	0	0	0	0	0	0	0	0	W	27-3
12/02	Ravens	Р	1	0	1	0.0	0.0	0	0	0	0	0	0	0	0	0	0	0	0	0	0	0	0	0	0	W	19-14
12/07	Washington	Р	0	0	0	0.0	0.0	0	0	0	0	0	0	0	0	0	0	0	1	1	0	0	1	0	0	L	17-23
12/13	at Bills	Р	0	0	0	0.0	0.0	0	0	0	0	0	0	0	0	0	0	0	1	1	0	0	0	0	0	L	15-26
12/21	at Bengals	Р	0	0	0	0.0	0.0	0	0	0	0	0	0	0	0	0	0	0	0	0	0	0	0	0	0	L	17-27
12/27	Colts	Р	0	0	0	0.0	0.0	0	0	0	0	0	0	0	0	0	0	0	0	0	0	0	0	0	0	W	28-24
01/03	at Browns	S	6	6	0	0.0	0.0	0	0	0	0	0	0	0	1	0	0	0	0	0	0	0	0	0	0	L	22-24
2020 TO	DTALS	14-1	10	9	1	0.0	0.0	0	0	0	0	0	0	0	1	0	0	0	2	2	0	0	1	0	0	12-4	

2016 GAME-BY-GAME POSTSEASON STATISTICS (STEELERS)

						T	ACKL	ES.			IN	TERC	EPT	ION	S	FU	IMB	LES			ST			MIS	C		
DATE	OPPONENT	P/S	TK	S	Α	SK	YDS	TFL	YDS	QBH	NO	YDS	LG	TD	PD	FF	FR	YDS	TK	S	Α	FF	FR	S	Α	W/L	SCORE
01/08	Dolphins	S	4	3	1	0.0	0.0	1	0	0	0	0	0	0	0	0	0	0	0	0	0	0	0	0	0	W	30-12
01/15	at Chiefs	S	3	1	2	0.0	0.0	0	0	0	0	0	0	0	0	0	0	0	0	0	0	0	0	0	0	W	18-16
01/22	at Patriots	S	9	5	4	1.0	0.0	0	0	1	0	0	0	0	0	0	0	0	0	0	0	0	0	0	0	L	17-36
2016 TO	OTALS	3-3	16	9	7	1.0	0.0	1	0	1	0	0	0	0	0	0	0	0	0	0	0	0	0	0	0	2-1	

2017 GAME-BY-GAME POSTSEASON STATISTICS (STEELERS)

					- 1	AUKL	E9			IIV	IEKU	EPI	IUN	5	FU	INIR	LE9			51			IVII	36		
DATE OPPONENT	P/S	TK	S	Α	SK	YDS	TFL	YDS	QBH	NO	YDS	LG	TD	PD	FF	FR	YDS	TK	S	Α	FF	FR	S	Α	W/L	SCORE
01/14 Jaguars	S	12	9	3	0.0	0.0	0	0	0	0	0	0	0	0	0	0	0	0	0	0	0	0	0	0	L	42-45
2017 TOTALS	1-1	12	9	3	0.0	0.0	0	0	0	0	0	0	0	0	0	0	0	0	0	0	0	0	0	0	0-1	

2020 GAME-BY-GAME POSTSEASON STATISTICS (STEELERS)

					1	TACKL	.ES			IN	TERC	EPT	ION	S	FU	IMB	LES			ST			MIS	C		
DATE OPPO	NENT P/S	TK	S	Α	SK	YDS	TFL	YDS	QBH	NO	YDS	LG	TD	PD	FF	FR	YDS	TK	S	Α	FF	FR	S	Α	W/L	SCORE
01/10 Brown:	s P	0	0	0	0.0	0.0	0	0	0	0	0	0	0	0	0	0	0	0	0	0	0	0	0	0	L	37-48
2020 TOTALS	1-0	0	0	0	0.0	0.0	0	0	0	0	0	0	0	0	0	0	0	0	0	0	0	0	0	0	0-1	







JACK DOYLE: CLAIMED BY THE COLTS OFF WAIVERS FROM TENNESSEE ON SEPTEMBER 1, 2013.



6-6 * 262 LBS **NFL EXP:** 9 (9TH YEAR WITH THE COLTS) **BORN:** 5/5/90



COLLEGE: WESTERN KENTUCKY

4TH-AND-SHORT

- 2x Pro Bowl selection (2017, 2019).
- In his first eight seasons, he totaled 266 receptions for 2,427 yards and 21 touchdowns in 114 games (70 starts).
- Had the second-most receptions (80) by a tight end in single-season history in 2017.
- Colts' Ed Block Courage Award Recipient in 2018.
- Established a grant with his wife at his alma mater, Cathedral High School, to give scholarships to two freshmen every year.

DOWN THE STRETCH

If you could have lunch with three people, living or dead, who would they be: I would choose four, all four of my grandparents.

Do you have any pets: I have two dogs and a cat. We have two Great Danes, Stella and Dottie. Then I have a cat named Ralph. They get along for the most part. They're a lot of fun.

What is your pregame ritual: My pregame ritual is pretty much just doing the same thing every time, which is I go out with the tight ends two hours before and do the same routine every week. I try and keep it the same. I usually eat the same thing once I establish it early in the season. It's whatever they're serving us.

What's on your bucket list: I want to go to Ireland. I've never been to Ireland. I'm obviously Irish and I think that would be a fun trip.

Did you have a "welcome to the NFL" moment: Getting cut after my rookie camp in Tennessee and then getting claimed by my hometown team. So that was pretty cool driving up from Nashville to here and practicing with the Colts that first Monday. I was surprised, thankful and lucky. That was my "Welcome to the NFL" moment with getting cut and then 24 hours later getting picked up by your hometown team.

Who do you model your game after: I watch a lot of different tight ends and try to pick up different things from different guys who do stuff well. I watched Dallas Clark with him being a great tight end here. Then Jason Witten always comes to mind. I think he is the best to ever do it and be an all-around tight end.

Do you have any mentors: My high school coach, Coach John O'Hara, was a huge influence on me at Cathedral.





U

HOMETOWN HERO



Doyle, a graduate of Cathedral High School just 11.5 miles away from Lucas Oil Stadium, is thrilled to be playing for his hometown team. "It's something you dream about as a kid. I try not to think about it too much and just try and play football. But

it's definitely something when my career is over and I can look back and reflect, it's something that I will truly, truly appreciate and realize how lucky I am."

NFL HIGHLIGHTS

- Has competed in 114 games (70 starts) in his Colts career and has totaled 266 receptions for 2,427 yards and 21 touchdowns. Has played in six postseason contests (two starts) and has caught 14 passes for 100 yards and one touchdown.
- · Played in 14 games (12 starts) in 2020 and tallied 23 receptions for 251 yards and three touchdowns. In Week 1 at Jacksonville, he recorded three receptions for 49 yards, including a career-long 28-yard reception on a fourth-and-one in the third quarter. In Week 6 vs. Cincinnati, he tallied three receptions for 29 yards and one touchdown. In Week 8 at Detroit, he recorded two receptions for 18 yards and one touchdown. With the touchdown reception, he passed Tom Mitchell (19) and Dwayne Allen (19) for the fourth-most total touchdowns by a tight end in team history. In Week 16 at Pittsburgh, he tallied four receptions for a season-high 50 yards. In Week 17 vs. Jacksonville, he passed Marcus Pollard (263) for the third-most receptions by a tight end in team history. Started one postseason contest and recorded seven receptions for 70 yards and one touchdown.
- In 2019, he started all 16 games and totaled 43 receptions for 448 yards and four touchdowns. He was named to the Pro Bowl for the second time in his career. He has the second-most Pro Bowl apperances by a tight end in franchise history. In Week 3 vs. Atlanta, he had four receptions for 46 yards. He passed Tom Mitchell (1,786) for the seventh-most receiving yards by a tight end in team history. In Week 8 vs. Denver, he led the team in receiving with four receptions for 61 yards. In Week 13 vs. Tennessee, he totaled six receptions for 73 yards and one touchdown. With his touchdown, he passed Coby Fleener (17) and tied Ken Dilger (18) for the sixth-most receiving touchdowns by a tight end in team history. In Week 14 at Tampa Bay, he totaled two receptions for 27 yards and passed Raymond Chester (2,122) for the sixth-most receiving yards by a tight end in team history.
- Started six games in 2018 and had 26 receptions for 245 yards and two touchdowns. In Week 8 at Oakland, he led the team in recieving with six receptions for 70 yards and one touchdown. Was placed on Injured Reserve on November 26.
- He was named the Colts Ed Block Courage Award recipient in 2018. The award is an annual recognition for courageous play and contributions to the community. Doyle and his wife established the Jack and Casie Doyle

WALK WITH JACK DOYLE

While leading a special team's meeting in 2014, then Special Teams Coordinator Tom McMahon's innocence led to the term "Walk with Jack Doyle" after he was unable to identify what the "WWJD" meant on one of the player's bracelets. They created the phrase because whatever Doyle does, it's usually right. Doyle is a locker

room favorite and a true football guy. Former Colts running back Frank Gore called him one of the best teammates that he has ever had. It continued to Doyle becoming the "Jack of all Trades," with a shirt showcasing him in all his different roles.



NFL HIGHLIGHTS CONT...

Tuition Assistance Grant at his alma mater, Cathedral High School, to provide half scholarships for two incoming Cathedral freshman. He also hosted a birthday party for homeless youth from the Dayspring Center in the Fall.

- In 2017, started all 15 games he played in and caught a career-high 80 passes for a career-best 690 yards and four touchdowns. He passed Dallas Clark for the secondmost receptions by a tight end in single-season Colts history and was named to his first career Pro Bowl.
- Competed in all 16 games (14 starts) in 2016 and posted career numbers with then single-season highs in receptions (59), receiving yards (584) and touchdowns (five). His 59 receptions were then the fourth most by a tight end in a single season in franchise history. Among players with at least 50 targets, he ranked ninth in the NFL (first among tight ends) with a 78.7 catch percentage.
- In all 16 games (two starts) in 2015, caught 12 passes for 72 yards and one touchdown. Also added one special teams tackle.
- In 2014, competed in all 16 games (one start) for the first time in his career and caught 18 passes for 118 yards and two touchdowns. Added six receptions for 23 yards in three postseason contests.
- Competed in 15 games (four starts) in 2013 and compiled five receptions for 19 yards while adding three special teams tackles. Played in two postseason contests (one start) and caught one pass for seven yards.

COLLEGE HIGHLIGHTS

- In four seasons at Western Kentucky University, totaled 162 receptions for 1,769 yards and eight touchdowns in 42 games played.
- Finished second on WKU's all-time career receptions list.
- In 2018, was named to Western Kentucky's All-Century
- As a senior in 2012, was named a First Team All-Sun Belt Conference choice after setting career highs with







COLLEGE HIGHLIGHTS CONT..

53 receptions and five touchdowns. Also posted 566 receiving yards.

- Led the team in receptions and receiving yards for the second consecutive season.
- Was one-of-eight semifinalists for the John Mackey Award, given annually to the nation's top tight end.
- Helped guide WKU to its first FBS bowl game in school history (Little Caesars Pizza Bowl against Central Michigan).
- As a junior in 2011, named a Second Team All-Sun Belt Conference performer after leading the team and setting then career highs in receptions (52) and receiving yards (614) while playing in all 12 regular season games for the first time in his career.

PERSONAL

- Earned three letters in football at Cathedral High School in Indianapolis.
- Earned Special Selection All-State, Associated Press Honorable Mention All-State, Indianapolis Star Honorable Mention All-City and First Team All-Catholic honors.
- Posted 21 receptions for 400 yards and four touchdowns during his senior season.
- Was a key member of the 2006 state championship team
- Also lettered in rugby, winning a state title in 2008.
- In 2016, volunteered for the grand opening of a Colts Fitness Park as part of PLAY 60.
- Was a volunteer in the 2014 Gleaners Food Bank Mayor's Day of Service.
- Participated in Read Across America events at Boone Meadow Elementary and St. Rose of Lima Catholic School
- Has visited patients at Riley Hospital.
- Doyle and his wife established the Jack and Casie Doyle Tuition Assistance Grant at Cathedral High School in June of 2018. The grant provides half scholarships for two incoming Cathedral freshmen.
- Took part in the Colts Haunted Runway show with kids who were battling cancer and the annual playground build.
- Participated in the NFL's My Cause My Cleats initiative and represented Riley Hospital for Children on behalf of Brody Stephens (2017-20) and the Say Love Foundation #BrodyStrong (2016).
- Majored in physical education.
- Married to his wife, Casie, and they have two kids, Ronan and Henry.
- · A native of Indianapolis.

ADDITIONAL TRANSACTIONS

- Waived by the Tennessee Titans on August 31, 2013.
- Signed by the Titans as an undrafted free agent on May 10, 2013.

MOST RECEPTIONS BY A COLTS TIGHT END IN A SINGLE SEASON

DALLAS CLARK	100 (2009)
JACK DOYLE	80 (2017)
DALLAS CLARK	77 (2008)
JACOB TAMME	67 (2010)

MOST RECEPTIONS BY A COLTS TIGHT END IN THEIR FIRST EIGHT SEASONS

DALLAS CLARK	393 (2003-10)
JOHN MACKEY	309 (1963-70)
JACK DOYLE	266 (2013-20)



		JAC	CK DC	YLE'S	- NFL R	REGULA	R SE	ASON	STATI	STICS		profession and the second	
					REC	EIVING		النبسيطانية		RUS	HING		
DATE	TEAM	GP	GS	NO.	YDS.	AVG.	LG	TD	NO.	YDS.	AVG.	LG	TD
2013	Colts	15	4	5	19	3.8	8	0	0	0	0.0	0	0
2014	Colts	16	1	18	118	6.6	20	2	0	0	0.0	0	0
2015	Colts	16	2	12	72	6.0	19	1	0	0	0.0	0	0
2016	Colts	16	14	59	584	9.9	24	5	0	0	0.0	0	0
2017	Colts	15	15	80	690	8.6	26	4	0	0	0.0	0	0
2018	Colts	6	6	26	245	9.4	20	2	0	0	0.0	0	0
2019	Colts	16	16	43	448	10.4	23	4	0	0	0.0	0	0
2020	Colts	14	12	23	251	10.9	28	3	0	0	0.0	0	0
TOTAL	S	114	70	266	2,427	9.1	28	21	0	0	0.0	0	0

	70	ل	IACK I	DOYLE	'S - NF	L POST	SEAS	ON ST	TATIST	ICS			
					REC	EIVING				RUS	SHING		
DATE	TEAM	GP	GS	NO.	YDS.	AVG.	LG	TD	NO.	YDS.	AVG.	LG	TD
2013	Colts	2	1	1	7	7.0	7	0	0	0	0.0	0	0
2014	Colts	3	0	6	23	3.8	8	0	0	0	0.0	0	0
2018	Colts	0	0	0	0	0.0	0	0	0	0	0.0	0	0
2020	Colts	1	1	7	70	10.0	27t	1	0	0	0.0	0	0
TOTAL	S	6	2	14	100	7.1	27T	1	0	0	0.0	0	0

		JACK	DOYLE	'S - NFL	REGL	JLAR S	SEASO	N STA	TISTICS			
			KICKOFF	RETURNS					PUNT RETU	RNS		
DATE	TEAM	RET.	YDS.	AVG.	LG	TD	NO.	FC	YDS.	AVG.	LG	TE
2013	Colts	0	0	0.0	0	0	0	0	0	0.0	0	(
2014	Colts	0	0	0.0	0	0	0	0	0	0.0	0	0
2015	Colts	2	22	11.0	12	0	0	0	0	0.0	0	0
2016	Colts	0	0	0.0	0	0	0	0	0	0.0	0	0
2017	Colts	0	0	0.0	0	0	0	0	0	0.0	0	0
2018	Colts	0	0	0.0	0	0	0	0	0	0.0	0	0
2019	Colts	0	0	0.0	0	0	0	0	0	0.0	0	0
2020	Colts	0	0	0.0	0	0	0	0	0	0.0	0	C
TOTAL	S	2	22	11.0	12	0	0	0	0	0.0	0	0

	No.	JAC	CK DOY	LE'S - N	FL PO	STSE	ASON S	STATIS	STICS			
			KICKOFF	RETURNS					PUNT RETU	RNS		
DATE	TEAM	RET.	YDS.	AVG.	LG	TD	NO.	FC	YDS.	AVG.	LG	TD
2013	Colts	0	0	0.0	0	0	0	0	0	0.0	0	0
2014	Colts	0	0	0.0	0	0	0	0	0	0.0	0	0
2018	Colts	0	0	0.0	0	0	0	0	0	0.0	0	0
2020	Colts	0	0	0.0	0	0	0	0	0	0.0	0	0
TOTAL	S	0	0	0.0	0	0	0	0	0	0.0	0	0





SINGLE-GAME HIGHS: RUSHING/RECEIVING

Receptions
12 at Cincinnati Bengals, Oct 29, 2017
9 at Tennessee Titans, Oct 23, 2016
8 at Houston Texans, Nov 05, 2017
...1 more at 8.
Receiving Yards
121 at Cincinnati Bengals, Oct 29, 2017

121 at Cincinnati Bengals, Oct 29, 2017 94 vs. Tennessee Titans, Nov 26, 2017 79 vs. Arizona Cardinals, Sep 17, 2017

Longest Receptions 28 at Las Vegas Raiders, Dec 13, 2020
...1 more at 28.

Receiving TDs 2 vs. Detroit Lions, Sep 11, 2016

1 vs. Green Bay Packers, Nov 22, 2020 ...18 more at 1.

 All-Purpose Yards
 121 at Cincinnati Bengals, Oct 29, 2017

 94 vs. Tennessee Titans, Nov 26, 2017
 79 vs. Arizona Cardinals, Sep 17, 2017

 Kickoff Returns
 1 at Pittsburgh Steelers, Dec 06, 2015

...1 more at 1.

Kickoff Return Yards 12 at Pittsburgh Steelers, Dec 06, 2015

Longest Kickoff Return

10 vs. Denver Broncos, Nov 08, 2015

12 at Pittsburgh Steelers, Dec 06, 2015

10 vs. Denver Broncos, Nov 08, 2015

Special Teams Tackles 2 vs. Kansas City Chiefs, Oct 30, 2016 1 at Houston Texans, Oct 08, 2015 ...3 more at 1.

Miscellaneous Tackles 1 vs. Miami Dolphins, Nov 25, 2018 ...5 more at 1.

Most TDs 2 vs. Detroit Lions, Sep 11, 2016 1 vs. Green Bay Packers, Nov 22, 2020 ...18 more at 1.

Receiving Average 16.3 at Jacksonville Jaguars, Sep 13, 2020 15.3 vs. Denver Broncos, Oct 27, 2019

14.7 at Las Vegas Raiders, Dec 13, 20201 more at 14.7.

SINGLE-GAME HIGHS - POSTSEASON: RECEIVING

Receptions7 at Buffalo Bills, Jan 09, 2021All-Purpose Yards70 at Buffalo Bills, Jan 09, 20213 at Denver Broncos, Jan 11, 201514 at Denver Broncos, Jan 11, 2015

...1 more at 3.
 9 vs. Cincinnati Bengals, Jan 04, 2015
 70 at Buffalo Bills, Jan 09, 2021
 14 at Denver Broncos, Jan 11, 2015
 Most TDs
 9 vs. Cincinnati Bengals, Jan 04, 2015
 Most TDs
 1 at Buffalo Bills, Jan 09, 2021

9 vs. Cincinnati Bengals, Jan 04, 2015

Longest Receptions 27t at Buffalo Bills, Jan 09, 2021

12 at Buffalo Bills, Jan 09, 2021

11 at Buffalo Bills, Jan 09, 2021

Receiving TDs 1 at Buffalo Bills, Jan 09, 2021

2013 GAME-BY-GAME REGULAR-SEASON STATISTICS (COLTS)

				REC	EIVING				RUS	SHING				
DATE	OPPONENT	P/S	NO.	YDS.	AVG.	LG	TD	NO.	YDS.	AVG.	LG	TD	W/L	SCORE
09/08	Raiders						INACTI	VE					W	21-17
09/15	Dolphins	P	0	0	0.0	0	0	0	0	0.0	0	0	L	20-24
09/22	at 49ers	Р	0	0	0.0	0	0	0	0	0.0	0	0	W	27-7
09/29	at Jaguars	P	0	0	0.0	0	0	0	0	0.0	0	0	W	37-3
10/06	Seahawks	P	0	0	0.0	0	0	0	0	0.0	0	0	W	34-28
10/14	at Chargers	Р	0	0	0.0	0	0	0	0	0.0	0	0	L	9-19
10/20	Broncos	Р	1	7	7.0	7	0	0	0	0.0	0	0	W	39-33
11/03	at Texans	S	0	0	0.0	0	0	0	0	0.0	0	0	W	27-24
11/10	Rams	S	0	0	0.0	0	0	0	0	0.0	0	0	L	8-38
11/14	at Titans	P	0	0	0.0	0	0	0	0	0.0	0	0	W	30-27
11/24	at Cardinals	S	0	0	0.0	0	0	0	0	0.0	0	0	L	11-40
12/01	Titans	Р	0	0	0.0	0	0	0	0	0.0	0	0	W	22-14
12/08	at Bengals	S	1	8	8.0	8	0	0	0	0.0	0	0	L	28-42
12/15	Texans	Р	1	-4	-4.0	-4	0	0	0	0.0	0	0	W	25-3
12/22	at Chiefs	Р	1	6	6.0	6	0	0	0	0.0	0	0	W	23-7
12/29	Jaguars	Р	1	2	2.0	2	0	0	0	0.0	0	0	W	30-10
2013 T	DTALS	15-4	5	19	3.8	8	0	0	0	0.0	0	0	11-5	





2014 GAME-BY-GAME REGULAR-SEASON STATISTICS (COLTS)

				REC	EIVING				RUS	SHING				
DATE	OPPONENT	P/S	NO.	YDS.	AVG.	LG	TD	NO.	YDS.	AVG.	LG	TD	W/L	SCORE
09/07	at Broncos	Р	0	0	0.0	0	0	0	0	0.0	0	0	L	24-31
09/15	Eagles	Р	2	12	6.0	10	1	0	0	0.0	0	0	L	27-30
09/21	at Jaguars	P	3	10	3.3	6	0	0	0	0.0	0	0	W	44-17
09/28	Titans	P	1	7	7.0	7	0	0	0	0.0	0	0	W	41-17
10/05	Ravens	Р	0	0	0.0	0	0	0	0	0.0	0	0	W	20-13
10/09	at Texans	Р	2	9	4.5	6	0	0	0	0.0	0	0	W	33-28
10/19	Bengals	Р	1	20	20.0	20	0	0	0	0.0	0	0	W	27-0
10/26	at Steelers	P	0	0	0.0	0	0	0	0	0.0	0	0	L	34-51
11/03	at Giants	P	0	0	0.0	0	0	0	0	0.0	0	0	W	40-24
11/16	Patriots	Р	0	0	0.0	0	0	0	0	0.0	0	0	L	20-42
11/23	Jaguars	Р	2	8	4.0	7	0	0	0	0.0	0	0	W	23-3
11/30	Washington	Р	1	8	8.0	8	0	0	0	0.0	0	0	W	49-27
12/07	at Browns	P	0	0	0.0	0	0	0	0	0.0	0	0	W	25-24
12/14	Texans	Р	0	0	0.0	0	0	0	0	0.0	0	0	W	17-10
12/21	at Cowboys	Р	2	23	11.5	13	0	0	0	0.0	0	0	L	7-42
12/28	at Titans	S	4	21	5.3	7	1	0	0	0.0	0	0	W	27-10
2014 TO	DTALS	16-1	18	118	6.6	20	2	0	0	0.0	0	0	11-5	

2015 GAME-BY-GAME REGULAR-SEASON STATISTICS (COLTS)

				REC	EIVING				RUS	HING				
DATE	OPPONENT	P/S	NO.	YDS.	AVG.	LG	TD	NO.	YDS.	AVG.	LG	TD	W/L	SCORE
09/13	at Bills	Р	0	0	0.0	0	0	0	0	0.0	0	0	L	14-27
09/21	Jets	P	0	0	0.0	0	0	0	0	0.0	0	0	L	7-20
09/27	at Titans	P	3	32	10.7	19	0	0	0	0.0	0	0	W	35-33
10/04	Jaguars	P	0	0	0.0	0	0	0	0	0.0	0	0	W	16-13+
10/08	at Texans	P	1	0	0.0	0	0	0	0	0.0	0	0	W	27-20
10/18	Patriots	P	2	7	3.5	5	0	0	0	0.0	0	0	L	27-34
10/25	Saints	P	0	0	0.0	0	0	0	0	0.0	0	0	L	21-27
11/02	at Panthers	P	0	0	0.0	0	0	0	0	0.0	0	0	L	26-29+
11/08	Broncos	P	2	18	9.0	15	1	0	0	0.0	0	0	W	27-24
11/22	at Falcons	S	0	0	0.0	0	0	0	0	0.0	0	0	W	24-21
11/29	Buccaneers	P	1	5	5.0	5	0	0	0	0.0	0	0	W	25-12
12/06	at Steelers	P	0	0	0.0	0	0	0	0	0.0	0	0	L	10-45
12/13	at Jaguars	P	0	0	0.0	0	0	0	0	0.0	0	0	L	16-51
12/20	Texans	P	0	0	0.0	0	0	0	0	0.0	0	0	L	10-16
12/27	at Dolphins	P	2	7	3.5	5	0	0	0	0.0	0	0	W	18-12
01/03	Titans	S	1	3	3.0	3	0	0	0	0.0	0	0	W	30-24
2015 T	DTALS	16-2	12	72	6.0	19	1	0	0	0.0	0	0	8-8	

^{+ -} Overtime

2016 GAME-BY-GAME REGULAR-SEASON STATISTICS (COLTS)

				REC	EIVING				RUS	SHING				
DATE	OPPONENT	P/S	NO.	YDS.	AVG.	LG	TD	NO.	YDS.	AVG.	LG	TD	W/L	SCORE
09/11	Lions	S	3	35	11.7	16t	2	0	0	0.0	0	0	L	35-39
09/18	at Broncos	S	4	37	9.3	22	0	0	0	0.0	0	0	L	20-34
09/25	Chargers	S	6	65	10.8	16	0	0	0	0.0	0	0	W	26-22
10/02	at Jaguars	S	1	6	6.0	6	0	0	0	0.0	0	0	L	27-30
10/09	Bears	S	2	8	4.0	4	0	0	0	0.0	0	0	W	29-23
10/16	at Texans	Р	4	53	13.3	22t	1	0	0	0.0	0	0	L	23-26+
10/23	at Titans	S	9	78	8.7	24	1	0	0	0.0	0	0	W	34-26
10/30	Chiefs	S	2	36	18.0	20	0	0	0	0.0	0	0	L	14-30
11/06	at Packers	S	5	61	12.2	20	0	0	0	0.0	0	0	W	31-26
11/20	Titans	S	1	7	7.0	7	0	0	0	0.0	0	0	W	24-17
11/24	Steelers	Р	2	25	12.5	18	0	0	0	0.0	0	0	L	7-28
12/05	at Jets	S	4	30	7.5	14	0	0	0	0.0	0	0	W	41-10
12/11	Texans	S	5	55	11.0	15	0	0	0	0.0	0	0	L	17-22
12/18	at Vikings	S	4	32	8.0	13	0	0	0	0.0	0	0	W	34-6
12/24	at Raiders	S	5	46	9.2	17	0	0	0	0.0	0	0	L	25-33
01/01	Jaguars	S	2	10	5.0	9	1	0	0	0.0	0	0	W	24-20
2016 TO	OTALS	16-14	59	584	9.9	24	5	0	0	0.0	0	0	8-8	

+ - Overtime







2017 GAME-BY-GAME REGULAR-SEASON STATISTICS (COLTS)

				REC	EIVING				RUS	SHING				
DATE	OPPONENT	P/S	NO.	YDS.	AVG.	LG	TD	NO.	YDS.	AVG.	LG	TD	W/L	SCORE
09/10	at Rams	S	2	41	20.5	21	0	0	0	0.0	0	0	L	9-46
09/17	Cardinals	S	8	79	9.9	15	0	0	0	0.0	0	0	L	13-16+
09/24	Browns	S	2	16	8.0	11	0	0	0	0.0	0	0	W	31-28
10/01	at Seahawks	S	5	27	5.4	7	0	0	0	0.0	0	0	L	18-46
10/08	49ers						INACTI	VE					W	26-23+
10/16	at Titans	S	7	50	7.1	11	1	0	0	0.0	0	0	L	22-36
10/22	Jaguars	S	6	44	7.3	12	0	0	0	0.0	0	0	L	0-27
10/29	at Bengals	S	12	121	10.1	17	1	0	0	0.0	0	0	L	23-24
11/05	at Texans	S	8	63	7.9	11	0	0	0	0.0	0	0	W	20-14
11/12	Steelers	S	2	9	4.5	6	0	0	0	0.0	0	0	L	17-20
11/26	Titans	S	7	94	13.4	26	0	0	0	0.0	0	0	L	16-20
12/03	at Jaguars	S	3	16	5.3	8	0	0	0	0.0	0	0	L	10-30
12/10	at Bills	S	2	4	2.0	3t	1	0	0	0.0	0	0	L	7-13+
12/14	Broncos	S	7	47	6.7	15	0	0	0	0.0	0	0	L	13-25
12/23	at Ravens	S	5	41	8.2	13	0	0	0	0.0	0	0	L	16-23
12/31	Texans	S	4	38	9.5	14	1	0	0	0.0	0	0	W	22-13
2017 TO	DTALS	15-15	80	690	8.6	26	4	0	0	0.0	0	0	4-12	

^{+ -} Overtime

2018 GAME-BY-GAME REGULAR-SEASON STATISTICS (COLTS)

				REC	EIVING				RUS	SHING					
DATE	OPPONENT	P/S	NO.	YDS.	AVG.	LG	TD	NO.	YDS.	AVG.	LG	TD	W/L	SCORE	
09/09	Bengals	S	7	60	8.6	13	0	0	0	0.0	0	0	L	23-34	
09/16	at Washington	S	2	20	10.0	12	0	0	0	0.0	0	0	W	21-9	
09/23	at Eagles						INACTI	VE					L	16-20	
09/30	Texans						INACTI	VE					L	34-37+	
10/04	at Patriots						INACTI	VE					L	24-38	
10/14	at Jets						INACTI	VE					L	34-42	
10/21	Bills			INACTIVE											
10/28	at Raiders	S	6	70	0	W	42-28								
11/11	Jaguars	S	3	6 70 11.7 17 1 0 0 0.0 0											
11/18	Titans	S	4	43	10.8	16	0	0	0	0.0	0	0	W	38-10	
11/25	Dolphins	S	4	16	4.0	7	1	0	0	0.0	0	0	W	27-24	
12/02	at Jaguars					IN.	JURED RE	SERVE					L	0-6	
12/09	at Texans					IN.	JURED RE	SERVE					W	24-21	
12/16	Cowboys					IN.	JURED RE	SERVE					W	23-0	
12/23	Giants			INJURED RESERVE INJURED RESERVE										28-27	
12/30	at Titans					IN.	JURED RE	SERVE					W	33-17	
2018 TO	DTALS	6-6	26	245	9.4	20	2	0	0	0.0	0	0	10-6		
+ - Overti	me														

2019 GAME-BY-GAME REGULAR-SEASON STATISTICS (COLTS)

				REC	EIVING				RUS	SHING				
DATE	OPPONENT	P/S	NO.	YDS.	AVG.	LG	TD	NO.	YDS.	AVG.	LG	TD	W/L	SCORE
09/08	at Chargers	S	1	20	20.0	20	0	0	0	0.0	0	0	L	24-30+
09/15	at Titans	S	2	21	10.5	13	0	0	0	0.0	0	0	W	19-17
09/22	Falcons	S	4	46	11.5	14	0	0	0	0.0	0	0	W	27-24
09/29	Raiders	S	4	22	5.5	8	1	0	0	0.0	0	0	L	24-31
10/06	at Chiefs	S	3	19	6.3	9	0	0	0	0.0	0	0	W	19-13
10/20	Texans	S	3	21	7.0	19	0	0	0	0.0	0	0	W	30-23
10/27	Broncos	S	4	61	15.3	19	0	0	0	0.0	0	0	W	15-13
11/03	at Steelers	S	3	22	7.3	11t	1	0	0	0.0	0	0	L	24-26
11/10	Dolphins	S	3	44	14.7	23	1	0	0	0.0	0	0	L	12-16
11/17	Jaguars	S	0	0	0.0	0	0	0	0	0.0	0	0	W	33-13
11/21	at Texans	S	3	28	9.3	12	0	0	0	0.0	0	0	L	17-20
12/01	Titans	S	6	73	12.2	21t	1	0	0	0.0	0	0	L	17-31
12/08	at Buccaneers	S	2	27	13.5	18	0	0	0	0.0	0	0	L	35-38
12/16	at Saints	S	2	21	10.5	11	0	0	0	0.0	0	0	L	7-34
12/22	Panthers	S	2	17	8.5	11	0	0	0	0.0	0	0	W	38-6
12/29	at Jaguars	S	1	6	6.0	6	0	0	0	0.0	0	0	L	20-38
2019 TO	OTALS	16-16	43	448	10.4	23	4	0	0	0.0	0	0	7-9	

+ - Overtime







2020 GAME-BY-GAME REGULAR-SEASON STATISTICS (COLTS)

				RECI	EIVING				RUS	SHING				
DATE	OPPONENT	P/S	NO.	YDS.	AVG.	LG	TD	NO.	YDS.	AVG.	LG	TD	W/L	SCORE
09/13	at Jaguars	S	3	49	16.3	28	0	0	0	0.0	0	0	L	20-27
09/20	Vikings					40	INACTI	VE LIST					W	28-11
09/27	Jets	S	0	0	0.0	0	0	0	0	0.0	0	0	W	36-7
10/04	at Bears	S	1	12	12.0	12	0	0	0	0.0	0	0	W	19-11
10/11	at Browns	S	0	0	0.0	0	0	0	0	0.0	0	0	L	23-32
10/18	Bengals	S	3	29	9.7	17	1	0	0	0.0	0	0	W	31-27
11/01	at Lions	S	2	18	9.0	11	1	0	0	0.0	0	0	W	41-21
11/08	Ravens	S	0	0	0.0	0	0	0	0	0.0	0	0	L	10-24
11/12	at Titans						INACTI	VE					W	34-17
11/22	Packers	Р	1	6	6.0	6t	1	0	0	0.0	0	0	W	34-31+
11/29	Titans	S	0	0	0.0	0	0	0	0	0.0	0	0	L	26-45
12/06	at Texans	S	1	12	12.0	12	0	0	0	0.0	0	0	W	26-20
12/13	at Raiders	Р	3	44	14.7	28	0	0	0	0.0	0	0	W	44-27
12/20	Texans	S	2	14	7.0	7	0	0	0	0.0	0	0	W	27-20
12/27	at Steelers	S	4	50	12.5	18	0	0	0	0.0	0	0	L	24-28
01/03	Jaguars	S	3	17	5.7	8	0	0	0	0.0	0	0	W	28-14
2020 TO	DTALS	14-12	23	251	10.9	28	3	0	0	0.0	0	0	11-5	

+ - Overtime

2013 GAME-BY-GAME POSTSEASON STATISTICS (COLTS)

				REC	EIVING				RUS	SHING				
DATE	OPPONENT	P/S	NO.	YDS.	AVG.	LG	TD	NO.	YDS.	AVG.	LG	TD	W/L	SCORE
01/04	Chiefs	Р	0	0	0.0	0	0	0	0	0.0	0	0	W	45-44
01/11	at Patriots	S	1	7	7.0	7	0	0	0	0.0	0	0	L	22-43
2013 T	OTALS	2-1	1	7	7.0	7	0	0	0	0.0	0	0	1-1	

2014 GAME-BY-GAME POSTSEASON STATISTICS (COLTS)

				REC	EIVING				RUS	SHING				
DATE	OPPONENT	P/S	NO.	YDS.	AVG.	LG	TD	NO.	YDS.	AVG.	LG	TD	W/L	SCORE
01/04	Bengals	Р	3	9	3.0	4	0	0	0	0.0	0	0	W	26-10
01/11	at Broncos	P	3	14	4.7	8	0	0	0	0.0	0	0	W	24-13
01/18	at Patriots	P	0	0	0.0	0	0	0	0	0.0	0	0	L	7-45
2014 TO	DIATO	3-0	6	23	3.8	9	n	n	n	0.0	n	n	2_1	

2018 GAME-BY-GAME POSTSEASON STATISTICS (COLTS)

										(,			
				REC	EIVING				RU	SHING				
DATE	OPPONENT	P/S	NO.	YDS.	AVG.	LG	TD	NO.	YDS.	AVG.	LG	TD	W/L	SCORE
01/05	at Texans					IN.	JURED RE	ESERVE					W	21-7
01/12	at Chiefs					IN.	JURED RE	ESERVE					L	13-31
2018 TO	TALS	0-0	0	0	0.0	0	0	0	0	0.0	0	0	1-1	

2020 GAME-BY-GAME POSTSEASON STATISTICS (COLTS)

				REC	EIVING				RUS	SHING				
DATE	OPPONENT	P/S	NO.	YDS.	AVG.	LG	TD	NO.	YDS.	AVG.	LG	TD	W/L	SCORE
01/09	at Bills	S	7	70	10.0	27t	1	0	0	0.0	0	0	L	24-27
2020 TO	DTALS	1-1	7	70	10.0	27T	1	0	0	0.0	0	0	0-1	



ASHTON DULIN: ORIGINALLY SIGNED BY THE COLTS AS AN UNDRAFTED FREE AGENT ON MAY 3. 2019.



6-2° 215 LBS **NFL EXP:** 3 (3RD YEAR WITH THE COLTS) **BORN:** 5/15/97



4TH-AND-SHORT

- In his first two seasons, he accumulated five receptions for 70 yards and 14 special teams stops in 26 games.
- Owns school records in receptions, receiving yards and all-purpose yards at Malone University.
- He earned All-America honors running track at Malone.

DOWN THE STRETCH

What is on your bucket list: I want to go skydiving.

Pets: I want to get a dog in the offseason.

What is your favorite food: Crab legs

Who is your favorite artist: Kendrick Lamar

What is your favorite movie: "Roll Bounce"

What is your favorite TV show: I only watch ESPN, that's it.

What are you hobbies off the field: I like playing Fortnite and Call of Duty.

What is your favorite vacation spot: Myrtle Beach

Who is your mentor: My dad and as far as coaches, Coach Fred Thomas, my college coach.

What is the best advice you have been given: My high school coach helped influence me on where to go for college, which has got me here.

What are you hidden talents: I can juggle

Who was your favorite athlete growing up: Pat White and Steve Slaton

16 ASHTON DULIN

WIDE RECEIVER



TWO-SPORT COLLEGIATE ATHLETE

Dulin not only shined on the gridiron but also on the track. After being a football and track star at Reynoldsburg (Ohio) High School, he committed to play football and run track at Malone University. In his junior year of collegiate football, he earned First Team All-Great Midwest Athletic Conference honors. As a senior, he was named First

Team All-Great Midwest Athletic Conference and both the Offensive and Special Teams Player of the Year. In track, he set conference records in the 100 meter, the 110 meter hurdles, the 200 meters, the 400 meter hurdles and the long jump and was the G-MAC Indoor Track Athlete of the Year.



NFL HIGHLIGHTS

- Has seen action in 26 games and has tallied five receptions for 70 yards, two carries for 11 yards and 14 special teams tackles. Also had nine kickoff returns for 233 yards. Has appeared in one postseason contest.
- In 2020, he played in 13 games and accumulated three receptions for 53 yards, two carries for 11 yards, six kickoff returns for 143 yards and seven special teams tackles. Appeared in one postseason contest but did not record any statistics.
- Appeared in 13 games as a rookie in 2019 and had two receptions for 17 yards and seven special teams tackles.
 Also had three kickoff returns for 90 yards.

COLLEGE HIGHLIGHTS

- Appeared in 39 games and set school records in career receptions (189), receiving yards (3,188) and all-purpose yards (5,455). Added 28 receiving touchdowns and contributed with 53 rushes for 387 yards and three touchdowns.
- In 2018, he started 10 games and recorded team highs in receptions (61), receiving yards (984) and touchdowns (11). Also had 13 rushes for 120 yards and one touchdown. Led NCAA Division II with three kickoff return touchdowns. Was named the G-MAC Special Teams Player of the Year as well as G-MAC Offensive Back of the Year.
- As a junior, he started 10 games and finished with 59 receptions for 1,050 yards and 10 touchdowns.
 Also added 14 rushing attempts for 137 yards and one touchdown.
- Started nine games in 2016 and accumulated 50 receptions for 825 yards and four touchdowns.
- As a freshman, he appeared in 10 games and had 19 receptions for 329 yards and three touchdowns.
 Added 21 rushes for 106 yards and one touchdown.

PERSONAL

- · Attended Reynoldsburg (Ohio) High School.
- He was one of just five Division II athletes invited to the 2019 NFL Combine.
- Also participated in track at Malone, where he was a 2017 Division II First Team All-America choice in the outdoor 400-meter hurdles and a 2018 First Team All-America selection in the indoor 60-meter hurdles.
- Named a two-time G-MAC Indoor and Outdoor Track Athlete of the Year.
- Participated in the NFL's My Cause My Cleats initiative and represented the National Cancer Society (2020) and the National Pancreatic Cancer Foundation (2019).
- In 2020, he participated in a Colts' mobile pantry distribution event as part of the No One Runs on Empty program.
- Volunteered at the Colts Youth Football Camp and the Pros vs. GI Joes event in 2019.
- A native of Reynoldburg, Ohio.

ADDITIONAL TRANSACTIONS

- Re-signed with Indianapolis on January 10, 2021.
- Signed to the Colts active roster from the practice squad on September 27, 2019.
- Signed to the Indianapolis practice squad on September 1, 2019.
- Waived by the Colts on August 31, 2019.
- Signed by Indianapolis as an undrafted free agent on May 3, 2019.



		ASH ¹	TON E	OULIN'S	S - NFL	REGUL	AR SI	EASO	N STAT	ristics			
					REC	EIVING				RUS	SHING		
DATE	TEAM	GP	GS	NO.	YDS.	AVG.	LG	TD	NO.	YDS.	AVG.	LG	TD
2019	Colts	13	0	2	17	8.5	13	0	0	0	0.0	0	0
2020	Colts	13	0	3	53	17.7	34	0	2	11	5.5	8	0
TOTAL	c	26	n	- E	70	1/10	2/	n	2	11	5.5		0

		AS	SHTOI	N DULI	N'S - NI	FL POS	TSEA	SON S	STATIS	TICS			
					REC	EIVING				RUS	SHING		
DATE	TEAM	GP	GS	NO.	YDS.	AVG.	LG	TD	NO.	YDS.	AVG.	LG	TD
2020	Colts	1	0	0	0	0.0	0	0	0	0	0.0	0	0
TOTAL	S	1	0	0	0	0.0	0	0	0	0	0.0	0	0

		ASHTO	N DULI	N'S - NF	L REG	ULAR	SEASO	ON STA	ATISTIC	S		
			KICKOFF	RETURNS					PUNT RETU	RNS		
DATE	TEAM	RET.	YDS.	AVG.	LG	TD	NO.	FC	YDS.	AVG.	LG	TD
2019	Colts	3	90	30.0	46	0	0	0	0	0.0	0	0
2020	Colts	6	143	23.8	41	0	0	0	0	0.0	0	0
TOTAL	S	9	233	25.9	46	0	0	0	0	0.0	0	0

		ASH	TON DL	JLIN'S -	NFL P	OSTSI	EASON	STAT	ISTICS			
			KICKOFF			PUNT RETU	RNS					
DATE	TEAM	RET.	YDS.	AVG.	LG	TD	NO.	FC	YDS.	AVG.	LG	TD
2020	Colts	0	0	0.0	0	0	0	0	0.0	0	0	
TOTAL	S	0	0	0.0	0	0	0	0	0	0.0	0	0

SINGLE-GAME HIGHS: RUSHING/RECEIVING

Rush Attempts	1 at Pittsburgh Steelers, Dec 27, 20201 more at 1.	All-Purpose Yards	90 at Jacksonville Jaguars, Dec 29, 2019 66 at Jacksonville Jaguars, Sep 13, 2020
Rushing Yards	8 at Pittsburgh Steelers, Dec 27, 2020		53 at Pittsburgh Steelers, Dec 27, 2020
	3 at Cleveland Browns, Oct 11, 2020	Kickoff Returns	3 at Jacksonville Jaguars, Dec 29, 2019
Longest Runs	8 at Pittsburgh Steelers, Dec 27, 2020		2 at Pittsburgh Steelers, Dec 27, 2020
•	3 at Cleveland Browns, Oct 11, 2020		1 more at 2.
Receptions	1 at Detroit Lions, Nov 01, 2020	Kickoff Return Yards	90 at Jacksonville Jaguars, Dec 29, 2019
•	4 more at 1.		66 at Jacksonville Jaguars, Sep 13, 2020
Receiving Yards	34 at Cleveland Browns, Oct 11, 2020		45 at Pittsburgh Steelers, Dec 27, 2020
•	13 at Detroit Lions, Nov 01, 2020	Longest Kickoff Return	46 at Jacksonville Jaguars, Dec 29, 2019
	1 more at 13.	•	41 at Jacksonville Jaguars, Sep 13, 2020
Longest Receptions	34 at Cleveland Browns, Oct 11, 2020		28 at Pittsburgh Steelers, Dec 27, 2020
•	13 at Detroit Lions, Nov 01, 2020	Special Teams Tackles	s 2 at Pittsburgh Steelers, Dec 27, 2020
	1 more at 13.	•	1 more at 2.

16 ASHTON DULIN

U

WIDE RECEIVER

2019 GAME-BY-GAME REGULAR-SEASON STATISTICS (COLTS)

				REC	EIVING				RUS	SHING				
DATE	OPPONENT	P/S	NO.	YDS.	AVG.	LG	TD	NO.	YDS.	AVG.	LG	TD	W/L	SCORE
09/08	at Chargers						DID NOT I	PLAY					L	24-30+
09/15	at Titans					PF	RACTICE S	CAUD					W	19-17
09/22	Falcons					PF	RACTICE S	CAUD					W	27-24
09/29	Raiders	Р	0	0	0.0	0	0	0	0	0.0	0	0	L	24-31
10/06	at Chiefs	Р	0	0	0.0	0	0	0	0	0.0	0	0	W	19-13
10/20	Texans	Р	0	0	0.0	0	0	0	0	0.0	0	0	W	30-23
10/27	Broncos	Р	0	0	0.0	0	0	0	0	0.0	0	0	W	15-13
11/03	at Steelers	Р	0	0	0.0	0	0	0	0	0.0	0	0	L	24-26
11/10	Dolphins	Р	0	0	0.0	0	0	0	0	0.0	0	0	L	12-16
11/17	Jaguars	Р	0	0	0.0	0	0	0	0	0.0	0	0	W	33-13
11/21	at Texans	Р	0	0	0.0	0	0	0	0	0.0	0	0	L	17-20
12/01	Titans	Р	1	13	13.0	13	0	0	0	0.0	0	0	L	17-31
12/08	at Buccaneers	Р	0	0	0.0	0	0	0	0	0.0	0	0	L	35-38
12/16	at Saints	Р	1	4	4.0	4	0	0	0	0.0	0	0	L	7-34
12/22	Panthers	Р	0	0	0.0	0	0	0	0	0.0	0	0	W	38-6
12/29									0	0.0	0	0	L	20-38
2019 T	OTALS	13-0	2	17	8.5	13	0	0	0	0.0	0	0	7-9	

^{+ -} Overtime

2020 GAME-BY-GAME REGULAR-SEASON STATISTICS (COLTS)

				REC	EIVING				RUS	HING					
DATE	OPPONENT	P/S	NO.	YDS.	AVG.	LG	TD	NO.	YDS.	AVG.	LG	TD	W/L	SCORE	
09/13	at Jaguars	Р	0	0	0.0	0	0	0	0	0.0	0	0	L	20-27	
09/20	Vikings	Р	1	6	6.0	6	0	0	0	0.0	0	0	W	28-11	
09/27	Jets	P	0	0	0.0	0	0	0	0	0.0	0	0	W	36-7	
10/04	at Bears	Р	0	0	0.0	0	0	0	0	0.0	0	0	W	19-11	
10/11	at Browns	Р	1	34	34.0	34	0	1	3	3.0	3	0	L	23-32	
10/18	Bengals	Р	0	0	0.0	0	0	0	0	0.0	0	0	W	31-27	
11/01	at Lions	P	1	13	13.0	13	0	0	0	0.0	0	0	W	41-21	
11/08	Ravens			INJURED RESERVE											
11/12	at Titans			INJURED RESERVE INJURED RESERVE											
11/22	Packers					IN.	JURED RE	ESERVE					W	34-31+	
11/29	Titans	Р	0	0	0.0	0	0	0	0	0.0	0	0	L	26-45	
12/06	at Texans	Р	0	0	0.0	0	0	0	0	0.0	0	0	W	26-20	
12/13	at Raiders	P	0	0	0.0	0	0	0	0	0.0	0	0	W	44-27	
12/20	Texans	Р	0	0	0.0	0	0	0	0	0.0	0	0	W	27-20	
12/27	at Steelers	P	0	0	0.0	0	0	1	8	8.0	8	0	L	24-28	
01/03	Jaguars	Р	0											28-14	
2020 TO	DTALS	13-0	3	53	17.7	34	0	11	5.5	8	0	11-5			

^{+ -} Overtime

2020 GAME-BY-GAME POSTSEASON STATISTICS (COLTS)

				REC	EIVING				RUS	SHING				
DATE	OPPONENT	P/S	NO.	YDS.	AVG.	LG	TD	NO.	YDS.	AVG.	LG	TD	W/L	SCORE
01/09	at Bills	Р	0	0	0.0	0	0	0	0	0.0	0	0	L	24-27
2020 T	OTALS	1-0	0	0	0.0	0	0	0	0	0.0	0	0	0-1	

QUARTERBACK

U

JACOB EASON: SELECTED BY THE COLTS IN THE FOURTH ROUND (122ND OVERALL) OF THE 2020 NFL DRAFT.



6-6 * 230 LBS NFL EXP: 2 (2ND YEAR WITH THE COLTS) BORN: 11/17/97

W COLLEGE: **Washington**

4TH-AND-SHORT

- In his rookie season, he spent the entire year on the active roster but didn't appear in a game.
- He registered the fourth-most passing yards and sixth-most passing touchdowns in Washington single-season history.
- Selected as the 2015 Gatorade National Football Player of the Year.

DOWN THE STRETCH

What is on your bucket list: I want to travel.

Do you have any pets: I have a wiener dog named Ruhy

Do you have a pregame ritual: I pray.

Do you have any nicknames: Skinny

What is the best advice you've been given: Nothing in the world is free.

Who is your mentor: My dad

Who is your favorite artist: Luke Combs

What is your favorite food: Terivaki

What is your favorite vacation spot: Hawaii

What is your favorite TV show: "The Office"

What is your favorite movie: "The Wolf of Wall Street"

What are your pet peeves: Being rushed

Do you have any hidden talents: Spikeball

What is one thing you can't live without: My mama

Who was your favorite athlete growing up: Pevton Manning

What are your hobbies off the field: Beach and lake surfing, playing Spikeball.



o @skinnyqb10

OUARTERBACK



A HIGH SCHOOL STANDOUT

Eason had quite a high school career at Lake Stevens (Wash.) High School about 40 miles outside of Seattle. He was a three-year starter at quarterback and committed to Georgia after his sophomore year. Eason tallied more than 9,000 passing yards throughout his high school career while also increasing the team's total wins each year. As a senior, one of their games was aired on ESPN because of his popularity and he capped off the season by being named Gatorade National Football Player of the Year and USA Today's Offensive Player of the Year. Eason was rated the No. 2 quarterback prospect in the 2016 class and No. 5 overall.



SKINNY

Growing up in Lake Stevens, Wash., Eason was a standout athlete with an odd nickname. He earned it as young as three years old. His hair had grown long and curly and his dad decided to give him a hair cut. With Tony Eason not being a barber, he kept cutting the hair trying to make it perfect before there was no more to cut. He started calling him Skinny and his teachers, friends and coaches all followed suit throughout his life.

NFL HIGHLIGHTS

• In 2020, he was inactive for all 16 games.

COLLEGE HIGHLIGHTS

- Appeared in 32 games (26 starts) during his collegiate career at Washington (2019) and Georiga (2016-17) and completed 468-of-782 passes (59.8 percent) for 5,590 yards and 39 touchdowns with 16 interceptions.
- As a redshirt junior, he started 13 games at quarterback for Washington and completed 260-of-405 passes (64.2 percent) for 3,132 yards and 23 touchdowns with eight interceptions. His passing yards were the fourth-highest total in a single season in school history and his touchdowns also ranked sixth in Washington single-season history. In the season opener vs. Eastern Washington, he completed 27-of-36 passes for 349 yards and four touchdowns. It was the most passing yards in school history by a player in his first start and his four touchdowns are tied for the seventh-most in Washington single-game history. In a win over Hawaii, he completed 18-of-25 passes for 262 yards and three

COLLEGE HIGHLIGHTS CONT...

touchdowns. He completed 24-of-28 passes for 290 yards and three touchdowns with one interception in a win against BYU. He completed 13-straight passes during one stretch of the game.

- Redshirted the 2018 season after after transferring from Georgia to Washington. He won the Bob Jarvis Offensive Scout Squad MVP at Washington's postseason awards banquet.
- In 2017, he saw action in six games (one start) and completed 4-of-7 passes (57.1 percent) for 28 yards.
- As a true freshman at Georgia in 2016, he played in 13 games (12 starts) and completed 204-of-370 passes (55.1 percent) for 2,430 yards and 16 touchdowns with eight interceptions. His 2,430 passing yards were the fourthmost for a freshman in Georgia history. He led two game-winning drives in the fourth quarter against Missouri and Kentucky. Made his first career start at Nicholls and finished 11-of-20 for 204 yards and one touchdown. He became the sixth true freshman quarterback to start a game in school history. In a win at Missouri, he completed 29-of-55 passes (52.7 percent) for 308 yards and three touchdowns. It was the most attempts by a Georgia quarterback since 2000.

PERSONAL

- Attended Lake Stevens (Wash.) High School and was named the 2015 Gatorade National Player of the Year after he completed 235-of-338 passes for 3,585 yards and 43 touchdowns with six interceptions.
- As a senior, he also earned first-team all-state honors and was named Offensive Player of the Year by the USA Today and the Seattle Times after leading his team to a 12-1 record.
- As a junior, he recorded 2,829 passing yard and 32 touchdowns with three interceptions.
- Also was the starter as a sophomore and tallied 2,941 passing yards and 23 touchdowns with eight interceptions.
- Before an injury ended his freshman season, he threw for 458 yards and four touchdowns through four games.
- Rated a five-star quarterback coming out of high school and was the No. 2 rated quarterback.
- His father, Tony, played wide receiver at Notre Dame from 1984-88.
- Also was a three-year starter on the baseball team.
- Participated in the NFL's My Cause My Cleats initiative and represented IndyHumane (2020).
- In 2020, he met virtually with patients from the IU Simon Cancer Center as well as Riley Hospital for Children.
- · A native of Lake Stevens, Wash.





QUARTERBACK

		JAC	OB E	ASON'	S - NFL	REGI	JLAR :	SEASC	DN ST	ATIST	rics			
DATE	TEAM	GP	GS	ATT.	CMP.	PCT.	YDS	AVG.	TD	INT.	LG	SK	LST	RATE
2020	Colts	0	0	0	0	0.0	0	0.0	0	0	0	0	0	0.0
TOTAL	S	0	0	0	0	0.0	0	0.0	0	0	0	0	0	0.0

		JA	ACOB	EASC	N'S - N	IFL PC	STSE	ASON	STAT	ISTIC	S			70 E
DATE	TEAM	GP	GS	ATT.	CMP.	PCT.	YDS	AVG.	TD	INT.	LG	SK	LST	RATE
2020	Colts	0	0	0	0	0.0	0	0.0	0	0	0	0	0	0.0
TOTAL	S	0	0	0	0	0.0	0	0.0	0	0	0	0	0	0.0

		JAC	OB EAS	ON'S - NFL REGULAR SEASO	ON STATISTICS	
DATE	TEAM	NO.	YDS.	AVG.	LG	TD
2020	Colts	0	0	0.0	0	0
TOTAL	S	0	0	0.0	0	0

	710	J	АСОВ Е	ASON'S - NFL POSTSEAS	SON STATISTICS	
DATE	TEAM	NO.	YDS.	AVG.	LG	TD
2020	Colts	0	0	0.0	0	0
TOTAL	S	0	0	0.0	0	0

		JAC	ОВ Е	EASC	N'S -	NFL	.RE	GULA	AR :	SEA	so	N S	TAT	ISTIC	cs				
				PASSING												RUS	SHING		
DATE	TEAM	GP	GS	ATT.	CMP.	PCT.	YDS	AVG.	TD	INT.	LG	SK	LST	RATE	NO.	YDS.	AVG.	LG	TD
2020	Colts	0	0	0	0	0.0	0	0.0	0	0	0	0	0	0.0	0	0	0.0	0	0
TOTAL	S	0	0	0	0	0.0	0	0.0	0	0	0	0	0	0.0	0	0	0.0	0	0

			JACO	В ЕА	SON'	S - N	IFL F	POST	SE	ASC	N S	STA	TIS	TICS	N. T.				
	PASSING															RUS	SHING		
DATE	TEAM	GP	GS	ATT.	CMP.	PCT.	YDS	AVG.	TD	INT.	LG	SK	LST	RATE	NO.	YDS.	AVG.	LG	TD
2020	Colts	0	0	0	0	0.0	0	0.0	0	0	0	0	0	0.0	0	0	0.0	0	0
TOTAL	S	0	0	0	0	0.0	0	0.0	0	0	0	0	0	0.0	0	0	0.0	0	0

2020 GAME-BY-GAME REGULAR-SEASON STATISTICS (COLTS)

							PA	SSING	i						KUSHII	NG			
DATE	OPPONENT	P/S	ATT	CMP	YDS	PCT	Y/A	Y/C	TD	INT	LG	SK/YD	RATE	ATT	YDS	LG	TD	W/L	SCORE
09/13	at Jaguars							0	N INA	CTIVE	LIST							L	20-27
09/20	Vikings							0	N INA	CTIVE	LIST							W	28-11
09/27	Jets							0	N INA	CTIVE	LIST							W	36-7
10/04	at Bears							0	N INA	CTIVE	LIST							W	19-11
10/11	at Browns								INΑ	CTIVE								L	23-32
10/18	Bengals							0	N INA	CTIVE	LIST							W	31-27
11/01	at Lions							0	N INA	CTIVE	LIST							W	41-21
11/08	Ravens							0	N INA	CTIVE	LIST							L	10-24
11/12	at Titans								INΑ	CTIVE								W	34-17
11/22	Packers							0	N INA	CTIVE	LIST							W	34-31+
11/29	Titans								IΝΑ	CTIVE								L	26-45
12/06	at Texans								IΝΑ	CTIVE								W	26-20
12/13	at Raiders							0	N INA	CTIVE	LIST							W	44-27
12/20	Texans							0	N INA	CTIVE	LIST							W	27-20
12/27	at Steelers							0	N INA	CTIVE	LIST							L	24-28
01/03	Jaguars							0	N INA	CTIVE	LIST							W	28-14
2020 TO	TALS	0-0	0	0	0	0.0	0.0	0.0	0	0	0	0/0	0.0	0	0	0	0	11-5	
+ - Overti	me																		





2020 GAME-BY-GAME POSTSEASON STATISTICS (COLTS)

			PASSING								RUSHII							
DATE OPPONENT	P/S	ATT	CMP	YDS	PCT	Y/A	Y/C	TD	INT	LG	SK/YD	RATE	ATT	YDS	LG	TD	W/L	SCORE
01/09 at Bills								II.	NACTIV	Æ							L	24-27
2020 TOTALS 0-0		0	0	0	0.0	0.0	0.0	0	0	0	0/0	0.0	0	0	0	0	0-1	



GUARD



JAKE ELDRENKAMP:

ORIGINALLY CLAIMED BY THE COLTS OFF Waivers from New England on May 21, 2019.



6-5 * 298 LBS

NFL EXP: 2
(3RD YEAR WITH THE COLTS)

BORN: 3/4/94

WASHINGTON

4TH-AND-SHORT

- In his first two seasons, he has appeared in two games.
- Earned First Team All-Pac-12 honors as a senior at Washington in 2016.
- Participated in the Colts Team Smile event, annual playground build, the Lids for Kids event and Horsehoe for Helpings event in 2019.

DOWN THE STRETCH

What is on your bucket list: I would like to play golf at Augusta National Golf Club.

Pets: I have two dogs named Stella and Fin.

Who is your favorite artist: Chris Stapleton

Favorite type of food: Italian food

Favorite vacation spot: Alaska. I like to go ice fishing there.

Favorite movie: "Star Wars: Episode IV"

What's the one thing you couldn't live without: My dogs

What is your favorite TV show: "Game of Thrones"

What is the best advice you have ever been given: There is nothing more painful than the pain of regret.

Mentor: My grandpa

Pet peeves: Bad drivers

Hidden talents: I am a pretty good cook.

Hobbies outside of football: Golfing and playing quitar

Karaoke song: "Your Man" by Josh Turner

GHARD



AN INCREDIBLE HIGH SCHOOL RUN

While at Bellevue (Wash.) High School, Eldrenkamp had quite the career in his four years there. He won the 3A state championship all four years he lettered there. That included a perfect freshman and senior season as the team only sustained three total losses during his high school career.



NFL HIGHLIGHTS

- He appeared in two games in 2020 and has spent time on the Colts (2019), Browns (2018) and Rams (2017) practice squads during his career.
- In 2019, he was active for Week 17 at Jacksonville, but did not see game action.

COLLEGE HIGHLIGHTS

- Started 23-of-42 games at Washington and was named a First Team All-Pac-12 selection in his senior year and was a named to the Academic All-Pac-12 first-team three times.
- As a senior, he appeared in 12-of-14 games for the Huskies and started at left guard in all 12 games. Was awarded the 101 Club Academic Award and the John P. Angel Lineman of the Year Award. Also named First Team All-Pac-12, CoSIDA Academic All-America All-District VIII, Academic All-Pac-12 first-team and was the Pac-12 Football Scholar-Athlete of the Year.
- In 2015, started 11 games for the Huskies all at left guard and was named to the Academic All-Pac-12 firstteam.
- Appeared in all 14 games in 2014 appearing primarily on special teams and was named to the Academic All-Pac-12 first-team.
- · Played in five games as a redshirt freshman.
- · Redshirted his true freshman season in 2012.

PERSONAL

- Attended Bellevue (Wash.) High School and was a 3A state champion all four years.
- Named to the Tacoma News Tribune All State team in 2011.
- Was a red-chip prospect by the Seattle Times.
- Named a finalist for the 2011 Seattle-King County National Football Foundation Scholar-Athlete of the Year
- Participated in the NFL's My Cause My Cleats initiative and represented the Leukemia & Lymphona Society (2020) and Wounded Warrior Project-K9 Unit (2019).
- In 2020, he met with patients from the IU Simon Cancer Center and also caroled for kids at Riley Hospital for Children.

PERSONAL CONT...

- Participated in the Colts Team Smile event, annual playground build, the Lids for Kids event and Horsehoe for Helpings event in 2019.
- A native of Medina, Wash.

ADDITIONAL TRANSACTIONS

- Signed by Indianapolis to a reserve/future contract on January 10, 2021.
- Signed to the Colts practice squad on December 28, 2020.
- Signed to the Indianapolis active roster from the practice squad on December 26, 2020.
- Signed to the Colts practice squad on October 19, 2020.
- Signed to the Indianapolis active roster from the practice squad on October 17, 2020.
- Signed to the Colts practice squad on October 12, 2020.
- Signed to the Indianapolis active roster from the practice squad on October 10, 2020.
- Signed to the Colts practice squad on September 6, 2020.
- · Waived by Indianapolis on September 5, 2020.
- Signed to the Colts active roster from the practice squad on December 14, 2019.
- Signed to the Indianapolis practice squad on September 1, 2019.
- Waived by the Colts on August 31, 2019.
- Claimed by Indianapolis off waivers from New England on May 21, 2019.
- Signed a reserve/future contract with the Patriots on February 5, 2019.
- Signed to the Cleveland practice squad on November 30, 2018.
- Released from the Browns practice squad on November 7 2018
- Signed to the Cleveland practice squad on October 16, 2018.
- Waived by the Los Angeles Rams on September 2, 2018.
- Signed a reserve/future contract with the Rams on January 1, 2018.
- Released from the Los Angeles Rams practice squad on September 12, 2017.
- Signed to the Rams practice squad on September 3, 2017.
- Waived by the Los Angeles Rams on September 2, 2017
- Signed by the Rams as an undrafted free agent on May 2, 2017.



	716	JAKE E	LDRE	NKAMP'S - NFL REGULAR SEASON STATISTICS
DATE	TEAM	GP	GS	
2017	Rams	0	0	
2018	Rams	0	0	
2019	Colts	0	0	
2020	Colts	2	0	
TOTAL	S	2	0	

700		JAKE	ELD	RENKAMP'S - NFL POSTSEASON STATISTICS
DATE	TEAM	GP	GS	
2020	Colts	0	0	
TOTAL	S	0	0	

2017 GAME-BY-GAME REGULAR-SEASON STATISTICS (RAMS)

DATE	OPPONENT	P/S		W/L	SCORE
09/10	Colts		DID NOT PLAY	W	46-9
2017 TO	DTALS	0-0		1-0	

2018 GAME-BY-GAME REGULAR-SEASON STATISTICS (RAMS)

DATE	OPPONENT	P/S		W/L	SCORE
09/10	at Raiders		DID NOT PLAY	W	33-13
09/16	Cardinals		DID NOT PLAY	W	34-0
09/23	Chargers		DID NOT PLAY	W	35-23
09/27	Vikings		DID NOT PLAY	W	38-31
10/07	at Seahawks		DID NOT PLAY	W	33-31
10/14	at Broncos		DID NOT PLAY	W	23-20
10/21	at 49ers		DID NOT PLAY	W	39-10
10/28	Packers		DID NOT PLAY	W	29-27
11/04	at Saints		DID NOT PLAY	L	35-45
11/11	Seahawks		DID NOT PLAY	W	36-31
2018 TO	DTALS	0-0		9-1	

2019 GAME-BY-GAME REGULAR-SEASON STATISTICS (COLTS)

DATE	OPPONENT	P/S		W/L	SCORE
09/08	at Chargers		DID NOT PLAY	L	24-30+
09/15	at Titans		PRACTICE SQUAD	W	19-17
09/22	Falcons		PRACTICE SQUAD	W	27-24
09/29	Raiders		PRACTICE SQUAD	L	24-31
10/06	at Chiefs		PRACTICE SQUAD	W	19-13
10/20	Texans		PRACTICE SQUAD	W	30-23
10/27	Broncos		PRACTICE SQUAD	W	15-13
11/03	at Steelers		PRACTICE SQUAD	L	24-26
11/10	Dolphins		PRACTICE SQUAD	L	12-16
11/17	Jaguars		PRACTICE SQUAD	W	33-13
11/21	at Texans		PRACTICE SQUAD	L	17-20
12/01	Titans		PRACTICE SQUAD	L	17-31
12/08	at Buccaneers		PRACTICE SQUAD	L	35-38
12/16	at Saints		INACTIVE	L	7-34
12/22	Panthers		INACTIVE	W	38-6
12/29	at Jaguars		DID NOT PLAY (NON-INJURY)	L	20-38
2019 TO	DTALS	0-0		7-9	

+ - Overtime



2020 GAME-BY-GAME REGULAR-SEASON STATISTICS (COLTS)

DATE	OPPONENT	P/S		W/L	SCORE
09/13	at Jaguars		PRACTICE SQUAD	L	20-27
09/20	Vikings		PRACTICE SQUAD	W	28-11
09/27	Jets		PRACTICE SQUAD	W	36-7
10/04	at Bears		PRACTICE SQUAD	W	19-11
10/11	at Browns		DID NOT PLAY (NON-INJURY)	L	23-32
10/18	Bengals	Р		W	31-27
11/01	at Lions		PRACTICE SQUAD	W	41-21
11/08	Ravens		PRACTICE SQUAD	L	10-24
11/12	at Titans		PRACTICE SQUAD	W	34-17
11/22	Packers		PRACTICE SQUAD	W	34-31+
11/29	Titans		PRACTICE SQUAD	L	26-45
12/06	at Texans		PRACTICE SQUAD	W	26-20
12/13	at Raiders		PRACTICE SQUAD	W	44-27
12/20	Texans		PRACTICE SQUAD	W	27-20
12/27	at Steelers	Р		L	24-28
01/03	Jaguars		PRACTICE SQUAD	W	28-14
2020 T	DTALS	2-0		11-5	

2020 GAME-BY-GAME POSTSEASON STATISTICS (COLTS)

DATE	OPPONENT	P/S		W/L	SCORE
01/09	at Bills		PRACTICE SQUAD	L	24-27
2020 TO	DTALS	0-0		0-1	

ERIC FISHER: SIGNED BY THE COLTS AS A FREE AGENT ON MAY 12, 2021.



6-7-312_{LBS}
NFL EXP: 9
(IST YEAR WITH THE COLTS)
BORN-1/5/91



4TH-AND-SHORT

- 2x Pro-Bowler (2018, 2020).
- In his first eight seasons, he started 113-of-117 games with the Chiefs.
- Super Bowl LIV Champion.
- He is the first No. 1 overall selection from the MAC in conference history.
- Works with Reunite the Fight, which is a group of veterans who annually meet and help facilitate veteran reunions around the nation.

AN ANIMAL LOVER. AND HELPER

Eric Fisher found that he wanted to take his love for animals to the next level. In 2018 while in Kansas City, he teamed up with Rescue Project, Chain of Hope and Spay and Neuter Kansas City for a project called, "Fishin' for a Mission." The campaign lasted all season and encouraged others to donate to protect inner city animals and rescue shelters. The goal was to raise \$50,000, however donations reached \$60,000 in which Fisher then matched that amount to total \$120,000 to support all three of the organizations. He also represented

the project in the 2018 My Cause My Cleats game, sporting cleats that brought awareness to the campaign.





NFL HIGHLIGHTS

- Has appeared in 117 games (113 starts) with the Chiefs (2013-20). He also started 11 postseason contests for the Chiefs and was a member of the team's Super Bowl LIV championship team following the 2019 season.
- In 2020, he started all 15 games he appeared in at left tackle and was named to his second-career Pro Bowl. He helped pave the way for an offense that was tied for first in the NFL in total first downs (397) and first in net passing yards per game (303.4). In Week 3 vs. Baltimore, he caught the first touchdown of his career from Patrick Mahomes on a two-yard pass. He became only the third lineman in Kansas City history to record a touchdown reception. Started two postseason contests and helped Kansas City reach Super Bowl LV. Selected as the team's NFL Salute to Service Award nominee.
- Started all eight games he appeared in at left tackle in 2019. Started three postseason contests and helped Kansas City win Super Bowl LIV. Also received the Chiefs' 2019 Ed Block Courage Award.
- In 2018, he was named to the Pro Bowl after he started all 16 games at left tackle and helped protect Patrick Mahomes, who was named the Associated Press Most Valuable Player. It was his fifth-consecutive season seeing action in all 16 games. Started two postseason games at left tackle.
- Saw action in all 16 games (15 starts) at left tackle in 2017. He contributed to an offense that ranked second in yards per play (6.10) and fifth in net yards per game (375.4) in the NFL. Started one postseason contest.
- In 2016, he started all 16 games at left tackle. He assisted the offensive line in protecting Alex Smith, whose 67.1 completion percentage ranked seventh in the NFL. Started one postseason contest.
- Appeared in 16 games (14 starts) in 2015. He started 10 games at left tackle and four games at right tackle. He was part of an offensive line that paved the way for the team to have the sixth-highest rushing yards (2,044) in the NFL. Started two postseason contests at left tackle.
- In 2014, he started all 16 games at left tackle and helped the team average 4.57 yards per rush, which ranked fifth in the NFL. He also helped pave the way for 18 rushing touchdowns, which ranked third in the NFL.
- As a rookie in 2013, he appeared in 14 games (13 starts at right tackle). He contributed to a rushing offense that averaged 4.65 yards per rush, which ranked fifth in the NFL.

COLLEGE HIGHLIGHTS

- Competed in 42 games (32 starts) at Central Michigan (2009-12). He started 26 games at left tackle, four at right tackle and two at right guard. He became the first No. 1 overall selection from the MAC in conference history.
- As a senior, he garnered Third Team All-America and First Team All-MAC honors after he started all 13 games at left tackle and was named the Chippewas' Offensive Upfront Player of the Year for the second-consecutive season. He was a part of an offensive line that only allowed 15 sacks and post the most total yards (5,122) by Central Michigan in a single season since 2007.
- In 2011, he earned Third Team All-MAC honors after he started 10 games at left tackle and was selected as Central Michigan's Offensive Upfront Player of the Year.
- As a sophomore, he saw action in 11 games (nine starts) with four starts coming at right tackle, three at left tackle and two at right guard.
- In 2009, he appeared in eight games (two starts).

PERSONAL

- Attended Stoney Creek High School in Rochester Hills, Mich.
- Named a two-time all-area and all-league selection.
- Garnered all-state honorable mention accolades from The Associated Press, Detroit Free Press and Detroit News.
- Selected to play in the Michigan High School Football Coaches Association all-star game.
- In 2008, he was named to the Detroit Free Press Fab 50 squad.
- He was the first No. 1 overall selection from the MAC in conference history.
- Became only the second player from Central Michigan history to be drafted in the first round (Joe Staley, 2007).
- Has worked with Reunite the Fight, which is a group of veterans who annually meet and help facilitate veteran reunions around the nation.
- Majored in mechanical engineering.
- A native of Rochester, Mich.

ADDITIONAL TRANSACTIONS

- Released by the Kansas City Chiefs on March 11, 2021.
- Selected by the Chiefs in the first round (first overall) of the 2013 NFL Draft.



ERIC FISHER'S - NFL REGULAR SEASON STATISTICS					
ATE	TEAM		Same		
DATE	TEAM	GP	GS		
2013	Chiefs	14	13		
2014	Chiefs	16	16		
2015	Chiefs	16	14		
2016	Chiefs	16	16		
2017	Chiefs	16	15		
2018	Chiefs	16	16		
2019	Chiefs	8	8		
2020	Chiefs	15	15		
TOTAL	S	117	113		

700	ERIC FISHER'S - NFL POSTSEASON STATISTICS						
DATE	TEAM	GP	GS				
2013	Chiefs	0	0				
2015	Chiefs	2	2				
2016	Chiefs	1	1				
2017	Chiefs	1	1				
2018	Chiefs	2	2				
2019	Chiefs	3	3				
2020	Chiefs	2	2				
TOTAL	S	11	11				

2013 GAME-BY-GAME REGULAR-SEASON STATISTICS (CHIEFS)

DATE	OPPONENT	P/S	V	V/L	SCORE
09/08	at Jaguars	S		Ν	28-2
09/15	Cowboys	S		N	17-16
09/19	at Eagles	S		Ν	26-16
09/29	Giants	S		N	31-7
10/06	at Titans		INACTIVE	Ν	26-17
10/13	Raiders	S		Ν	24-7
10/20	Texans	S		Ν	17-16
10/27	Browns	S		Ν	23-17
11/03	at Bills	S		N	23-13
11/17	at Broncos	S		L	17-27
11/24	Chargers		INACTIVE	L	38-41
12/01	Broncos	Р		L	28-35
12/08	at Washington	S		N	45-10
12/15	at Raiders	S		N	56-31
12/22	Colts	S		L	7-23
12/29	at Chargers	S		L	24-27+
2013 TC	TALS	14-13	11	1-5	

DATE	OPPONENT	P/S	W/L	SCO
09/07	Titans	S	1	10-2
			-	
09/14	at Broncos	S	L	17-2
09/21	at Dolphins	S	W	34-1
09/29	Patriots	S	W	41-14
10/05	at 49ers	S	L	17-22
10/19	at Chargers	S	W	23-20
10/26	Rams	S	W	34-7
11/02	Jets	S	W	24-10
11/09	at Bills	S	W	17-13
11/16	Seahawks	S	W	24-20
11/20	at Raiders	S	L	20-24
11/30	Broncos	S	L	16-29
12/07	at Cardinals	S	L	14-17
12/14	Raiders	S	W	31-13
12/21	at Steelers	S	L	12-20
12/28	Chargers	S	W	19-7
2014 T		16-16	9-7	





2015 GAME-BY-GAME REGULAR-SEASON STATISTICS (CHIEFS)

DATE	OPPONENT	P/S	W/L	SCORE
09/13	at Texans	Р	W	27-20
09/17	Broncos	Р	L	24-31
09/28	at Packers	S	L	28-38
10/04	at Bengals	S	L	21-36
10/11	Bears	S	L	17-18
10/18	at Vikings	S	L	10-16
10/25	Steelers	S	W	23-13
11/01	Lions	S	W	45-10
11/15	at Broncos	S	W	29-13
11/22	at Chargers	S	W	33-3
11/29	Bills	S	W	30-22
12/06	at Raiders	S	W	34-20
12/13	Chargers	S	W	10-3
12/20	at Ravens	S	W	34-14
12/27	Browns	S	W	17-13
01/03	Raiders	S	W	23-17
2015 T	DTALS	16-14	11-5	

2016 GAME-BY-GAME REGULAR-SEASON STATISTICS (CHIEFS)

DATE	OPPONENT	P/S	W/L	ı
09/11	Chargers	S	W	Ť
09/18	at Texans	S	L	ı
09/25	Jets	S	W	ı
0/02	at Steelers	S	L	ı
0/16	at Raiders	S	W	ı
0/23	Saints	S	W	ı
0/30	at Colts	S	W	ı
1/06	Jaguars	S	W	ı
1/13	at Panthers	S	W	ı
1/20	Buccaneers	S	L	ı
1/27	at Broncos	S	W	ı
2/04	at Falcons	S	W	l
2/08	Raiders	S	W	ı
2/18	Titans	S	L	ı
2/25	Broncos	S	W	ı
1/01	at Chargers	S	W	ı
016 T	OTALS	16-16	12-4	Τ

2017 GAME-BY-GAME REGULAR-SEASON STATISTICS (CHIEFS)

ATE OPPONENT	P/S	W/	L
07 at Patriots	S	W	1
9/17 Eagles	S	W	/
/24 at Chargers	S	W	/
0/02 Washington	S	W	/
0/08 at Texans	S	W	/
0/15 Steelers	S	L	
0/19 at Raiders	S	L	
0/30 Broncos	S	W	/
1/05 at Cowboys	S	L	
1/19 at Giants	S	L	
1/26 Bills	S	L	
2/03 at Jets	S	L	
2/10 Raiders	S	W	/
2/16 Chargers	S	W	/
2/24 Dolphins	S	W	/
2/31 at Broncos	Р	W	/
017 TOTALS	16-15	10-	6

+ - Overtime



+ - Overtime





2018 GAME-BY-GAME REGULAR-SEASON STATISTICS (CHIEFS)

DATE	OPPONENT	P/S	W/L	SCORE
09/09	at Chargers	S	W	38-28
09/16	at Steelers	S	W	42-37
09/23	49ers	S	W	38-27
10/01	at Broncos	S	W	27-23
10/07	Jaguars	S	W	30-14
10/14	at Patriots	S	L	40-43
10/21	Bengals	S	W	45-10
10/28	Broncos	S	W	30-23
11/04	at Browns	S	W	37-21
11/11	Cardinals	S	W	26-14
11/19	at Rams	S	L	51-54
12/02	at Raiders	S	W	40-33
12/09	Ravens	S	W	27-24+
12/13	Chargers	S	L	28-29
12/23	at Seahawks	S	L	31-38
12/30	Raiders	S	W	35-3
2018 TO	DTALS	16-16	12-4	

2019 GAME-BY-GAME REGULAR-SEASON STATISTICS (CHIEFS)

DATE	OPPONENT	P/S		W/L	SCORE
09/08	at Jaguars	S		W	40-26
09/15	at Raiders	S		W	28-10
09/22	Ravens		INACTIVE	W	33-28
09/29	at Lions		INACTIVE	W	34-30
10/06	Colts		INACTIVE	L	13-19
10/13	Texans		INACTIVE	L	24-31
10/17	at Broncos		INACTIVE	W	30-6
10/27	Packers		INACTIVE	L	24-31
11/03	Vikings		INACTIVE	W	26-23
11/10	at Titans		INACTIVE	L	32-35
11/18	at Chargers	S		W	24-17
12/01	Raiders	S		W	40-9
12/08	at Patriots	S		W	23-16
12/15	Broncos	S		W	23-3
12/22	at Bears	S		W	26-3
12/29	Chargers	S		W	31-21
2019 TO	OTALS	8-8		12-4	

DATE	OPPONENT	P/S		W/L	SCORE
09/10	Texans	S		W	34-20
09/20	at Chargers	S		W	23-20+
09/28	at Ravens	S		W	34-20
10/05	Patriots	S		W	26-10
10/11	Raiders	S		L	32-40
10/19	at Bills	S		W	26-17
10/25	at Broncos	S		W	43-16
11/01	Jets	S		W	35-9
11/08	Panthers	S		W	33-31
11/22	at Raiders	S		W	35-31
11/29	at Buccaneers	S		W	27-24
12/06	Broncos	S		W	22-16
12/13	at Dolphins	S		W	33-27
12/20	at Saints	S		W	32-29
12/27	Falcons	S		W	17-14
01/03	Chargers		DID NOT PLAY (NON-INJURY)	L	21-38
2020 TO	DTALS	15-15		14-2	
+ - Overti	me				

79 ERIC FISHER



2012 CAME DV CAME DOCTORACON STATISTICS	(CLUETC)	
2013 GAME-BY-GAME POSTSEASON STATISTICS ((CHIEFS)	

DATE	OPPONENT	P/S		W/L	SCORE
01/04	at Colts		INACTIVE	L	44-45
2013 T	OTALS	0-0		0-1	

2015 GAME-BY-GAME POSTSEASON STATISTICS (CHIEFS)

DATE	OPPONENT	P/S	W/L	SCOR
01/09	at Texans	S	W	30-0
01/16	at Patriots	S	L	20-27
2015 T	DTALS	2-2	1-1	

2016 GAME-BY-GAME POSTSEASON STATISTICS (CHIEFS)

DATE	OPPONENT	P/S	W/L	SCORE
01/15	Steelers	S	L	16-18
2016 TO	TALS	1-1	0-1	

2017 GAME-BY-GAME POSTSEASON STATISTICS (CHIEFS)

DATE	OPPONENT	P/S	W/L	SCO
01/06	Titans	S	L	21-2
2017 TO	TALS	1-1	0-1	

2018 GAME-BY-GAME POSTSEASON STATISTICS (CHIEFS)

DATE	OPPONENT	P/S	W/L	SC
01/12	Colts	S	W	3
01/20	Patriots	S	L	31
2018 TO	TALS	2-2	1-1	

2019 GAME-BY-GAME POSTSEASON STATISTICS (CHIEFS)

			,		
DATE	OPPONENT	P/S		W/L	SCORE
01/12	Texans	S		W	51-31
01/19	Titans	S		W	35-24
02/02	49ers	S		W	31-20
2040 T	DTALC	2.2		2.0	

2020 GAME-BY-GAME POSTSEASON STATISTICS (CHIEFS)

			,		
DATE	OPPONENT	P/S	l v	W/L	
1/17	Browns	S		W	
1/24	Bills	S		W	
2020 T	DTALS	2-2		2-0	

ZAIRE **FRANKLIN**

U

LINEBACKER

(ZI-ear)

ZAIRE FRANKLIN: SELECTED BY THE COLTS IN THE SEVENTH ROUND (235TH OVERALL) OF THE 2018 NFL DRAFT.



6-0 · 235 LBS

NFL EXP: 4

(4TH YEAR WITH THE COLTS)

BORN: 7/2/96



4TH-AND-SHORT

- In his first three seasons, he tallied 35 tackles (17 solo), one pass defensed and 19 special teams stops in 48 games (four starts).
- · Named a 2020 team captain.
- Started his own nonprofit, Shelice's Angels, that supports teens and young adults with resources as well as experiences that allow them to see further than the communities they reside in.
- Was only the second three-time captain in Syracuse football history.

DOWN THE STRETCH

Bucket list item: Travel

Who do you try to mold your game after: Bobby Wagner. I had a chance to watch him train and just the way he plays the game is elite. He's a guy I try to model myself after.

Motto you live by: Excellence is not an instance, it's a habit.

Favorite meal: Cheesesteaks

Favorite snack: I love Hot Cheetos.

Favorite TV show: "Game of Thrones"

Favorite movie: "Do the Right Thing"

Favorite artist: Meek Mill

Biggest obstacle you've had to overcome: Loss of family

Proudest achievement outside of football: Getting my degree in finance at Syracuse.

If you could have dinner with three people, who would you invite: Jay-Z, Kevin Hart and Barack Obama

Something Colts fans might not know: Marvin Harrison is from Philadelphia and his son went to the same high school I went to – La Salle. I don't know him personally, he's young, but I hear he's really good. I obviously know the legacy of the last few Syracuse guys to go to the Colts and I want to live up to that.





ZAIRE **FRANKLIN**


U

LINEBACKER

(ZI-ear

FOLLOW THE LEADER

Franklin's legacy at Syracuse University transcends the game of football, as he is one of the best leaders the school has ever produced. He became the first sophomore football player to be named a captain at Syracuse since the 1940s and was the first player to be a three-time Orange captain since 1896. He served as the president of his fraternity, Omega Psi Phi, and organized community-driven initiatives for the group that included donating 100-plus new backpacks filled with school supplies to children in need. In 2016, Franklin helped organize and lead a campus-wide discussion, 'Real Men Real Talk: Locker Room Talk Edition,' to open up dialogue on the role men can play in preventing sexual violence and how athletes can contribute positively to society. "Anything to give back to the less fortunate and helping kids in Philly or Indy is something I want to do."



WON'T LOOK BACK

Franklin's mother, Shelice, dropped out of college as a junior to raise him and made a promise to herself that Zaire would be the first one in the family to earn a college degree. For years, she suffered from a recurring brain tumor on the occipital nerve at the base of her brain and eventually died from heart failure in February of 2013. Roughly two months later, his grandmother and other primary caretaker, Juanita Highsmith-Bailey, died from sepsis-induced kidney failure. Despite the adversity, Franklin persevered and was able to land a scholarship and excel both on the football field and in the classroom. In 2017, he fulfilled his mother's promise and graduated from Syracuse University with a degree in finance — even doing so a semester early.



HOME IS WHERE THE HEART IS

Franklin made an immediate impact in his hometown community when he visited Kenderton School, located in North Philadelphia, in July of 2018. Working with the Colts, Philly's Finest and French Toast, a school uniform outfitter, Franklin was able to donate a uniform to every child in kindergarten through fifth grade at Kenderton. His donation provided over 300 school children a uniform for the 2018-19 school year. On his Instagram page, Franklin said, "This city will always hold a special place in my heart. I'm blessed I can give back to the place I called home for so many years and the place that helped shaped me into the man I am today." He did another uniform donation in the summer of 2019.

SHELICE'S ANGELS

Indianapolis' seventh-round pick in the 2018 draft has already shown to be a productive member on the field. being named a captain for the 2020 season. Off the field, Zaire Franklin is just as productive. Organized in 2019 and named after his mother. Shelice's Angels aims to help young women see the many opportunities available to them outside of their current environments. From food drives to uniform drives, Franklin has provided to his community in more ways than one. Two of his latest excursions included taking a group of young girls to HB Sports & Entertainment where they got a tour and had the opportunity to meet influential females in the sports world including Brittanie Boyd (Senior Vice President, Marketing, Philadelphia 76ers) and Natasha Moody (Senior Vice President, Business Operations, Prudential Center). He also took a group of middle schoolers who were interested in coding to the Google headquarters in New York City

where they got to participate in a 0.8A session with a female panel of members of the Google team and learned about opportunities that could be available to them.



NFL HIGHLIGHTS

- Has played in 48 games (four starts) and totaled 35 tackles (17 solo), one pass defensed and 19 special teams stops. Has appeared in three postseason games (two starts) and has one special teams stop.
- In 2020, he appeared in all 16 games (two starts) and tallied 10 tackles (seven solo) and nine special teams stops. Saw action in one postseason contest and had one special teams stop.
- Appeared in all 16 games in 2019 and had six special teams stops.
- In 2018, he played in all 16 games (two starts) and totaled 25 tackles (10 solo), one pass defensed and four special teams stops. Started two postseason games.



44

ZAIRE **FRANKLIN**



LINEBACKER

(Zlicar)

COLLEGE HIGHLIGHTS

- Played in all 48 games during his four seasons (2014-17) at Syracuse and started the final 39 games of his career beginning with the last three games of his freshman season.
- Became the second three-time captain in the history of Syracuse football (Robert Adams, 1894-96) and the first in the modern era.
- Earned All-ACC honors twice (2016-17).
- Tallied 311 tackles, the most for a Syracuse defender since Kelvin Smith notched 325 from 2003-06.
- Finished his career tied for ninth in program history with 31.5 tackles for loss.
- In addition, recorded 8.5 sacks, 10 passes defended, two interceptions and five forced fumbles.
- In 2016, teamed with Parris Bennett to become the first set of Orange teammates with more than 100 tackles in the same season since 2003.
- Started all 12 games at middle linebacker in 2017 and ranked second on the team with 85 tackles (41 solo), including 5.5 tackles for loss and 1.5 sacks.
- For the second consecutive season, started all 12 games at middle linebacker in 2016 and was named one of the team captains. Finished second on the team with 101 tackles (56 solo) and tied for the team lead with 10.0 tackles for loss.
- Started all 12 games at middle linebacker in 2015 and was voted the fourth sophomore captain in team history and the first since Angelo Acocella in 1945. Led the team with 81 tackles (59 solo) and was second on the team in tackles for loss (11.0).
- As a freshman in 2014, played in 12 games (three starts) and finished sixth on the team with 44 tackles (31 solo).
 Also tallied 5.0 tackles for loss, 2.0 sacks, two passes defensed and one forced fumble.

PERSONAL

- Attended La Salle College (Pa.) High School and was selected to the 2013 PIAA AAAA All-State Team and to the AAAA All-Catholic League first-team.
- Played in the 2014 Big 33 Football Classic.
- Dual majored in finance and marketing management at Syracuse.
- Participated in the NFL's My Cause My Cleats initiative and represented Uplifting Athletes (2018-20).
- In. 2020, he volunteered in many Colts community initiatives, including three mobile pantry distributions, attending a Marion County Juvenile Detention Center activation event and participating at the Colts' Election Day tent outside of Lucas Oil Stadium, which included passing out stickers, masks and shirts.
- Has volunteered at numerous events with the Colts, including the Colts Youth Football Camp, Uniform Blitz and the Colts Simon Cancer Center visit.

		ZAIRI	E FR	ΑN	IKI	LIN	l'S	- NF	L F	REG	ULA	R S	SEA	sc	N:	ST	ΑТ	IS	TICS	3						
							TA	ACKLE	S			IN	ITERC	EPT	IONS	s	FU	IMB	LES			ST			MIS	SC
DATE	TEAM	GP	GS	TK	S	Α	TFL	YDS	SK	YDS	QBH	NO	YDS	LG	TD	PD	FF	FR	YDS	TK	S	Α	FF	FR	S	Α
2018	Colts	16	2	25	10	15	0	0	0.0	0.0	0	0	0	0	0	1	0	0	0	4	4	0	0	0	0	0
2019	Colts	16	0	0	0	0	0	0	0.0	0.0	0	0	0	0	0	0	0	0	0	6	4	2	0	0	0	0
2020	Colts	16	2	10	7	3	0	0	0.0	0.0	0	0	0	0	0	0	0	0	0	9	7	2	0	0	0	0
TOTAL	S	48	4	35	17	18	0	0	0.0	0.0	0	0	0	0	0	1	0	0	0	19	15	4	0	0	0	0

MALE		ZA	IRE	FR	1A	١K	LIN	l'S -	NF	EL P	OST	SE	ASC	NC	ST	АТ	IS ⁻	ГІС	s			A I	See of			
															MIS											
2018	Colts	2	2	0	0	0	0	0	0.0		0	0	0	0	0	0	0	0	0	0	_	0	0	0	0	0
2020	Colts	1	0	0	0	0	0	0	0.0	0.0	0	0	0	0	0	0	0	0	0	1	0	1	0	0	0	0
TOTAL	S	3	2	0	0	0	0	0	0.0	0.0	0	0	0	0	0	0	0	0	0	1	0	1	0	0	0	0



ZAIRE FRANKLIN



LINEBACKER

SINGLE-GAME HIGHS: DEFENSIVE

Total Tackles 11 at New England Patriots, Oct 04, 2018

7 at Cleveland Browns, Oct 11, 2020

6 vs. New York Giants, Dec 23, 2018

Special Teams Tackles 2 at Houston Texans, Dec 06, 2020

...1 more at 2.

Passes Defensed 1 at Oakland Raiders, Oct 28, 2018

SINGLE-GAME HIGHS - POSTSEASON: DEFENSIVE

Special Teams Tackles

1 at Buffalo Bills, Jan 09, 2021

2018 GAME-BY-GAME REGULAR-SEASON STATISTICS (COLTS)

					TA	CKLES		IN	TERCI	EPTI	ONS	S	FU	MBL	.ES			ST			MIS	C			
DATE	OPPONENT	P/S	TK	S	A SK	YDS TF	L YDS	QBH	NO	YDS	LG	TD	PD	FF	FR '	YDS	TK	S	Α	FF I	FR	S	Α	W/L	SCORE
09/09	Bengals	Р	0	0	0.0	0.0	0 0	0	0	0	0	0	0	0	0	0	1	1	0	0	0	0	0	L	23-34
09/16	at Washington	P	0	0	0.0	0.0	0 0	0 (0	0	0	0	0	0	0	0	1	1	0	0	0	0	0	W	21-9
09/23	at Eagles	S	2	0	2 0.0	0.0	0 0	0 (0	0	0	0	0	0	0	0	1	1	0	0	0	0	0	L	16-20
09/30	Texans	P	0	0	0.0	0.0	0 0	0 (0	0	0	0	0	0	0	0	0	0	0	0	0	0	0	L	34-37+
10/04	at Patriots	S	11	1	10 0.0	0.0	0 0	0 (0	0	0	0	0	0	0	0	0	0	0	0	0	0	0	L	24-38
10/14	at Jets	P	1	1	0.0	0.0	0 0	0 (0	0	0	0	0	0	0	0	0	0	0	0	0	0	0	L	34-42
10/21	Bills	P	0	0	0.0	0.0	0 0	0	0	0	0	0	0	0	0	0	0	0	0	0	0	0	0	W	37-5
10/28	at Raiders	P	2	2	0.0	0.0	0 0	0 (0	0	0	0	1	0	0	0	0	0	0	0	0	0	0	W	42-28
11/11	Jaguars	P	0	0	0.0	0.0	0 0	0 (0	0	0	0	0	0	0	0	0	0	0	0	0	0	0	W	29-26
11/18	Titans	P	0	0	0.0	0.0	0 0	0	0	0	0	0	0	0	0	0	0	0	0	0	0	0	0	W	38-10
11/25	Dolphins	Р	0	0	0.0	0.0	0 0) 0	0	0	0	0	0	0	0	0	0	0	0	0	0	0	0	W	27-24
12/02	at Jaguars	Р	0	0	0.0	0.0	0 0) 0	0	0	0	0	0	0	0	0	0	0	0	0	0	0	0	L	0-6
12/09	at Texans	P	0	0	0.0	0.0	0 0	0 (0	0	0	0	0	0	0	0	1	1	0	0	0	0	0	W	24-21
12/16	Cowboys	P	0	0	0.0	0.0	0 0	0	0	0	0	0	0	0	0	0	0	0	0	0	0	0	0	W	23-0
12/23	Giants	P	6	5	1 0.0	0.0	0 0	0	0	0	0	0	0	0	0	0	0	0	0	0	0	0	0	W	28-27
12/30	at Titans	Р	3	1	2 0.0	0.0	0 0	0	0	0	0	0	0	0	0	0	0	0	0	0	0	0	0	W	33-17
2018 TO	OTALS	16-2	25	10	15 0.0	0.0	0 0	0	0	0	0	0	- 1	0	0	0	4	4	0	0	0	0	0	10-6	

+ - Overtime

2019 GAME-BY-GAME REGULAR-SEASON STATISTICS (COLTS)

			TACKLES							IN	TERC	PT	ION	S	FUI	MBI	LES		9	T			MIS	C		
DATE	OPPONENT	P/S	TK	S	A S	K YDS	TFL	YDS	QBH	NO	YDS	LG	TD	PD	FF	FR	YDS	TK	S	Α	FF F	R	S	Α	W/L	SCORE
09/08	at Chargers	Р	0	0	0 0	0.0	0	0	0	0	0	0	0	0	0	0	0	0	0	0	0	0	0	0	L	24-30+
09/15	at Titans	Р	0	0	0 0	0.0	0	0	0	0	0	0	0	0	0	0	0	0	0	0	0	0	0	0	W	19-17
09/22	Falcons	Р	0	0	0 0	0.0	0	0	0	0	0	0	0	0	0	0	0	0	0	0	0	0	0	0	W	27-24
09/29	Raiders	P	0	0	0 0	0.0	0	0	0	0	0	0	0	0	0	0	0	1	1	0	0	0	0	0	L	24-31
10/06	at Chiefs	Р	0	0	0 0	0.0	0	0	0	0	0	0	0	0	0	0	0	1	0	1	0	0	0	0	W	19-13
10/20	Texans	Р	0	0	0 0	0.0	0	0	0	0	0	0	0	0	0	0	0	0	0	0	0	0	0	0	W	30-23
10/27	Broncos	Р	0	0	0 0	0.0	0	0	0	0	0	0	0	0	0	0	0	0	0	0	0	0	0	0	W	15-13
11/03	at Steelers	P	0	0	0 0	0.0	0	0	0	0	0	0	0	0	0	0	0	0	0	0	0	0	0	0	L	24-26
11/10	Dolphins	Р	0	0	0 0	0.0	0	0	0	0	0	0	0	0	0	0	0	0	0	0	0	0	0	0	L	12-16
11/17	Jaguars	Р	0	0	0 0	0.0	0	0	0	0	0	0	0	0	0	0	0	1	0	1	0	0	0	0	W	33-13
11/21	at Texans	Р	0	0	0 0	0.0	0	0	0	0	0	0	0	0	0	0	0	0	0	0	0	0	0	0	L	17-20
12/01	Titans	P	0	0	0 0	0.0	0	0	0	0	0	0	0	0	0	0	0	0	0	0	0	0	0	0	L	17-31
12/08	at Buccaneers	Р	0	0	0 0	0.0	0	0	0	0	0	0	0	0	0	0	0	0	0	0	0	0	0	0	L	35-38
12/16	at Saints	Р	0	0	0 0	0.0	0	0	0	0	0	0	0	0	0	0	0	0	0	0	0	0	0	0	L	7-34
12/22	Panthers	P	0	0	0 0	0.0	0	0	0	0	0	0	0	0	0	0	0	1	1	0	0	0	0	0	W	38-6
12/29	at Jaguars	Р	0	0	0 0	0.0	0	0	0	0	0	0	0	0	0	0	0	2	2	0	0	0	0	0	L	20-38
2019 T	DTALS	16-0	0	0	0 0	0.0	0	0	0	0	0	0	0	0	0	0	0	6	4	2	0	0	0	0	7-9	

+ - Overtime



44 ZAIRE **FRANKLIN**



LINEBACKER

2020 GAME-BY-GAME REGULAR-SEASON STATISTICS (COLTS)

			TACKLES								IN	TERCE	PT	IONS	8	FU	MBI	LES			ST			MIS	C		
DATE	OPPONENT	P/S	TK	S	Α	SK	YDS	TFL	YDS	QBH	NO	YDS	LG	TD	PD	FF	FR	YDS	TK	S	Α	FF	FR	S	Α	W/L	SCORE
09/13	at Jaguars	Р	0	0	0	0.0	0.0	0	0	0	0	0	0	0	0	0	0	0	1	1	0	0	0	0	0	L	20-27
09/20	Vikings	Р	0	0	0	0.0	0.0	0	0	0	0	0	0	0	0	0	0	0	1	1	0	0	0	0	0	W	28-11
09/27	Jets	P	1	1	0	0.0	0.0	0	0	0	0	0	0	0	0	0	0	0	0	0	0	0	0	0	0	W	36-7
10/04	at Bears	P	0	0	0	0.0	0.0	0	0	0	0	0	0	0	0	0	0	0	0	0	0	0	0	0	0	W	19-11
10/11	at Browns	Р	7	4	3	0.0	0.0	0	0	0	0	0	0	0	0	0	0	0	0	0	0	0	0	0	0	L	23-32
10/18	Bengals	Р	0	0	0	0.0	0.0	0	0	0	0	0	0	0	0	0	0	0	0	0	0	0	0	0	0	W	31-27
11/01	at Lions	Р	0	0	0	0.0	0.0	0	0	0	0	0	0	0	0	0	0	0	0	0	0	0	0	0	0	W	41-21
11/08	Ravens	Р	0	0	0	0.0	0.0	0	0	0	0	0	0	0	0	0	0	0	1	1	0	0	0	0	0	L	10-24
11/12	at Titans	Р	0	0	0	0.0	0.0	0	0	0	0	0	0	0	0	0	0	0	0	0	0	0	0	0	0	W	34-17
11/22	Packers	Р	0	0	0	0.0	0.0	0	0	0	0	0	0	0	0	0	0	0	1	0	1	0	0	0	0	W	34-31+
11/29	Titans	S	2	2	0	0.0	0.0	0	0	0	0	0	0	0	0	0	0	0	1	1	0	0	0	0	0	L	26-45
12/06	at Texans	S	0	0	0	0.0	0.0	0	0	0	0	0	0	0	0	0	0	0	2	2	0	0	0	0	0	W	26-20
12/13	at Raiders	Р	0	0	0	0.0	0.0	0	0	0	0	0	0	0	0	0	0	0	0	0	0	0	0	0	0	W	44-27
12/20	Texans	Р	0	0	0	0.0	0.0	0	0	0	0	0	0	0	0	0	0	0	1	1	0	0	0	0	0	W	27-20
12/27	at Steelers	Р	0	0	0	0.0	0.0	0	0	0	0	0	0	0	0	0	0	0	0	0	0	0	0	0	0	L	24-28
01/03	Jaguars	Р	0	0	0	0.0	0.0	0	0	0	0	0	0	0	0	0	0	0	1	0	1	0	0	0	0	W	28-14
2020 TO	OTALS	16-2	10	7	3	0.0	0.0	0	0	0	0	0	0	0	0	0	0	0	9	7	2	0	0	0	0	11-5	

2018 GAME-BY-GAME POSTSEASON STATISTICS (COLTS)

						- 1	TACKL	ES.			IN	TERC	EPT	ION	S	FU	MB	LES			ST			MIS	C		
DATE	OPPONENT	P/S	TK	S	Α	SK	YDS	TFL	YDS	QBH	NO	YDS	LG	TD	PD	FF	FR	YDS	TK	S	Α	FF	FR	S	Α	W/L	SCORE
01/05	at Texans	S	0	0	0	0.0	0.0	0	0	0	0	0	0	0	0	0	0	0	0	0	0	0	0	0	0	W	21-7
01/12	at Chiefs	S	0	0	0	0.0	0.0	0	0	0	0	0	0	0	0	0	0	0	0	0	0	0	0	0	0	L	13-31
2018 TO	DTALS	2-2	0	0	0	0.0	0.0	0	0	0	0	0	0	0	0	0	0	0	0	0	0	0	0	0	0	1-1	

2020 GAME-BY-GAME POSTSEASON STATISTICS (COLTS)

						1	ACKL	ES			IN	TERC	EPT	ION	S	FU	IMB	LES			ST		ĺ	MIS	SC		
DATE	OPPONENT	P/S	TK	S	Α	SK	YDS	TFL	YDS	QBH	NO	YDS	LG	TD	PD	FF	FR	YDS	TK	S	Α	FF	FR	S	Α	W/L	SCORE
01/09	at Bills	Р	0	0	0	0.0	0.0	0	0	0	0	0	0	0	0	0	0	0	1	0	1	0	0	0	0	L	24-27
2020 TO	TALS	1-0	0	0	0	0.0	0.0	0	0	0	0	0	0	0	0	0	0	0	1	0	1	0	0	0	0	0-1	



JORDAN GLASGOW

U

LINEBACKER

JORDAN GLASGOW: SELECTED BY THE COLTS IN THE SIXTH ROUND (213TH OVERALL) OF THE 2020 NFL DRAFT.



6-0 · 225 LBS NFL EXP: 2 (2ND YEAR WITH THE COLTS) BORN: 6/28/96



4TH-AND-SHORT

- In his rookie season, he competed in 13 games on special teams and tallied nine tackles.
- Earned PFWA All-Rookie Team honors in 2020.
- His two brothers (Ryan, Graham) also play in the NFL.

DOWN THE STRETCH

What is on your bucket list: I want to travel around the world.

Do you have a pregame ritual: I listen to a specific playlist, look up tip sheets and do visualization.

Do you have any nicknames: Glass

Who is your mentor: My mother, my father and Coach Don Brown

What is your favorite food: Pizza and burgers

What is your favorite vacation spot: Punta Mita

What is your favorite TV show: "The Office"

What is your favorite movie: "Whiplash"

family

Do you have any hidden talents: Video games

What is one thing you can't live without: My

Who was your favorite athlete growing up:

What are your hobbies off the field: Video games and cooking

59 JORDAN **GLASGOW**

LINEBACKER



It is in the Glasgow family's blood to battle through adversity to achieve their goals. The three Glasgow boys. Graham, Rvan and Jordan, had a similar football career path. They all played at Marmion Academy (III.) before attending Michigan as preferred walk-ons. They all ended up standing out enough to be selected in the NFL Draft. Graham was drafted by the Lions (third round, 2016) as an offensive lineman and is currently with the Broncos. Ryan was drafted by the Bengals (fourth round, 2017) as a defensive tackle and is currently with the Saints. Jordan looks to continue the family trend in the NFL and credits his parents and grandparents for everything they have done for the family. "My parents worked very hard at their jobs to put us into a good situation to go to a good high school, to go to a great college, to be able to take a walkon spot at the University of Michigan and being able to help us pay for tuition and not be afraid to go to that type of school both athletically and academically to be able to chase our dreams." Jordan said.



NFL HIGHLIGHTS

 In 2020, he earned PFWA All-Rookie Team honors after he competed in 13 games on special teams and tallied nine tackles. In Week 4 at Chicago, he tipped a punt in the first quarter that led to the Colts taking possession on their 47-yard line and scoring on the ensuing possession. He also added one special teams stop. Appeared in one postseason contest.

COLLEGE HIGHLIGHTS

- Saw action in 53 games (15 starts) at Michigan (2015-19) and totaled 140 tackles (78 solo), 10.0 tackles for loss, 7.0 sacks, three passes defensed, one forced fumble and two fumble recoveries.
- In 2019, started 13 games and recorded 89 tackles (46 solo), 7.0 tackles for loss, 5.0 sacks, two passes defensed, one fumble recovery and one blocked punt. He was a Butkus Award semifinalist and received the Roger Zatkoff Award and Blue Collar Award. Started against Army and set a new career high with 11 tackles. Recorded 10 tackles and 1.0 tackle for loss against Alabama in the Vrbo Citrus Bowl.
- As a redshirt junior, he appeared in 13 games (two starts) and totaled 28 tackles (17 solo), 3.0 tackles for loss, 2.0 sacks and one forced fumble. Tied for the team high in tackles (six) at Rutgers. In the Chick-Fil-A Peach Bowl, he contributed three tackles and 1.0 tackle for

COLLEGE HIGHLIGHTS CONT...

- In 2017, he was named the team's Special Teams Player of the Year after he played in 13 games and had 11 tackles (seven solo) and one pass defensed.
- As a redshirt freshman, he appeared in 12 games contributing on special teams with a team-high 12 tackles and one fumble recovery. He was named a Big Ten Distinguished Scholar.
- · Redshirted the 2015 season.

PERSONAL

- Attended Marmion Academy in Aurora, III.
- · His brother, Ryan, is a defensive tackle for the Saints.
- His other brother, Graham, is an offensive lineman for the Broncos
- Participated in the NFL's My Cause My Cleats initiative and represented the American Cancer Society (2020).
- In 2020, he participated in a Colts' mobile pantry distribution event as part of the No One Runs on Empty program and the Colts' Election Day initiative, which included passing out masks, stickers and shirts at Lucas Oil Stadium.
- Majored in business administration.
- A native of Aurora, III.





59 JORDAN GLASGOW



		JORDA	N G	LA	S	GC)W'	s - 1	NFL	RE	GUI	_AF	R SE	AS	103	NS	TΑ	TIS	STIC	s						
							T.	ACKLE	S			II	ITERC	EPTI	ONS	;	FU	MB	LES			ST			MI	SC
DATE	TEAM	GP	GS	TK	S	Α	TFL	YDS	SK	YDS	QBH	NO	YDS	LG	TD	PD	FF	FR	YDS	TK	S	Α	FF	FR	S	Α
2020	Colts	13	0	0	0	0	0	0	0.0	0.0	0	0	0	0	0	0	0	0	0	9	6	3	0	0	0	0
TOTAL	S	13	0	0	0	0	0	0	0.0	0.0	0	0	0	0	0	0	0	0	0	9	6	3	0	0	0	0

		JOR	DAN	I G	LA	S	GO	w's	- 1	NFL	POS	STS	EAS	SOI	N S	ТА	TIS	STI	cs							
DATE	TEAM	GP	GS	TK	S	Α		ACKLE YDS		YDS	ΩВН		ITERC YDS					MB FR		TK	s	ST A	FF	FR	MI:	
2020	Colts	1	0	0	0	0	0	0	0.0	0.0	0	0	0	0	0	0	0	0	0	0	0	0	0	0	0	0
TOTAL	S	1	0	0	0	0	0	0	0.0	0.0	0	0	0	0	0	0	0	0	0	0	0	0	0	0	0	0

SINGLE-GAME HIGHS: DEFENSIVE

Special Teams Tackles

2 at Houston Texans, Dec 06, 2020

...1 more at 2.

2020 GAME-BY-GAME REGULAR-SEASON STATISTICS (COLTS)

						T	ACKL	ES.			IN	TERCI	EPT	IONS	S	FU	MB	LES			ST			MIS	C		
DATE	OPPONENT	P/S	TK	S	Α	SK	YDS	TFL	YDS	QBH	NO	YDS	LG	TD	PD	FF	FR	YDS	TK	S	Α	FF	FR	S	Α	W/L	SCORE
09/13	at Jaguars	Р	0	0	0	0.0	0.0	0	0	0	0	0	0	0	0	0	0	0	0	0	0	0	0	0	0	L	20-27
09/20	Vikings	Р	0	0	0	0.0	0.0	0	0	0	0	0	0	0	0	0	0	0	1	1	0	0	0	0	0	W	28-11
09/27	Jets	Р	0	0	0	0.0	0.0	0	0	0	0	0	0	0	0	0	0	0	1	1	0	0	0	0	0	W	36-7
10/04	at Bears	Р	0	0	0	0.0	0.0	0	0	0	0	0	0	0	0	0	0	0	1	0	1	0	0	0	0	W	19-11
10/11	at Browns	Р	0	0	0	0.0	0.0	0	0	0	0	0	0	0	0	0	0	0	2	2	0	0	0	0	0	L	23-32
10/18	Bengals	Р	0	0	0	0.0	0.0	0	0	0	0	0	0	0	0	0	0	0	0	0	0	0	0	0	0	W	31-27
11/01	at Lions	Р	0	0	0	0.0	0.0	0	0	0	0	0	0	0	0	0	0	0	0	0	0	0	0	0	0	W	41-21
11/08	Ravens	Р	0	0	0	0.0	0.0	0	0	0	0	0	0	0	0	0	0	0	1	1	0	0	0	0	0	L	10-24
11/12	at Titans	P	0	0	0	0.0	0.0	0	0	0	0	0	0	0	0	0	0	0	0	0	0	0	0	0	0	W	34-17
11/22	Packers	Р	0	0	0	0.0	0.0	0	0	0	0	0	0	0	0	0	0	0	1	0	1	0	0	0	0	W	34-31+
11/29	Titans	Р	0	0	0	0.0	0.0	0	0	0	0	0	0	0	0	0	0	0	0	0	0	0	0	0	0	L	26-45
12/06	at Texans	P	0	0	0	0.0	0.0	0	0	0	0	0	0	0	0	0	0	0	2	1	1	0	0	0	0	W	26-20
12/20	Texans										RE	SERVI	E/CC	OVID-	19											W	27-20
12/27	at Steelers										RE	SERVI	E/CC	VID-	19											L	24-28
01/03	Jaguars	Р	0	0	0	0.0	0.0	0	0	0	0	0	0	0	0	0	0	0	0	0	0	0	0	0	0	W	28-14
2020 TO	TALS	13-0	0	0	0	0.0	0.0	0	0	0	0	0	0	0	0	0	0	0	9	6	3	0	0	0	0	10-5	
+ - Overti	me																										

2020 GAME-BY-GAME POSTSEASON STATISTICS (COLTS)

						- 1	TACKL	.ES			IN	TERC	EPT	ION	S	FU	IMB	LES			ST			MIS	SC		
DATE	OPPONENT	P/S	TK	S	Α	SK	YDS	TFL	YDS	QBH	NO	YDS	LG	TD	PD	FF	FR	YDS	TK	S	Α	FF	FR	S	Α	W/L	SCORE
01/09	at Bills	Р	0	0	0	0.0	0.0	0	0	0	0	0	0	0	0	0	0	0	0	0	0	0	0	0	0	L	24-27
2020 TO	OTALS	1-0	0	0	0	0.0	0.0	0	0	0	0	0	0	0	0	0	0	0	0	0	0	0	0	0	0	0-1	

U

MARK GLOWINSKI: CLAIMED BY THE COLTS OFF WAIVERS FROM SEATTLE ON DECEMBER 18, 2017.



6-4° 310 LBS NFL EXP: 7 (5TH YEAR WITH THE COLTS) BORN: 5/3/92



4TH-AND-SHORT

- In his first five seasons, he competed in 79 games (60 starts).
- From 2018-20, he was part of an offensive line that allowed the second-fewest sacks.
- Involved in multiple community events, including the Colts Youth Football Camp, Team Smile event, Horseshoe for Helpings and Shop with a Colt.

DOWN THE STRETCH

Favorite music: I listen to everything, especially rock and country.

Hobbies outside of football: I liked doing more outdoors stuff on the water when I was younger, but now I am into outdoors stuff with more golf.

Favorite TV show: I like "The Office" and it kind of hits me more because Wilkes-Barre is only 20 minutes from there and when I went to junior college it was in Scranton, Pa. So when they talk about things in the area it is more relatable.

Do you have any pets: I have a cat named Jennifer.

If you could have lunch with three people, living or dead, who would they be: Albert Einstein, Jimi Hendrix and a founding father

What is your nickname: Glow or glow stick. Basically anything that has "glow" in it.

Pregame ritual: I like to get out there early and go through all the steps that I would do for the game. So just walking through it half speed and stuff like that. I like to get a feel for how the field is going to be as well as the weather.

What's on your bucket list: Once football is over with, I would like to travel and do stuff like that. I don't have anything that is a must, but I would like to travel outside the country.

Who were your mentors: My mom and then once I got into college football I would say Mark Duda. When I went to junior college he kind of showed me the way. He was in the NFL and he brought guys from not being able to go Division I to being able to play at that level.



64 Mark **Glowinski**

GUARD



A SUPER BOWLER

Glowinski's first sport that he loved wasn't football. Growing up in Wilkes-Barre, Pa., Glowinski would spend his time at the local bowling alley playing in leagues. He played throughout high school and even bowled a perfect game once. But when he realized his potential in football, bowling faded away. He says when he goes bowling now he just goes for fun, but some day after football he will be back in competitive leagues.



NFL HIGHLIGHTS

- Has competed in 79 games (60 starts) in five seasons with Indianapolis (2017-20) and Seattle (2015-17). Has also started five postseason contests.
- Started all 16 games in 2020 and helped the offensive line allow zero sacks in four different games. In Week 6 vs. Cincinnati, he helped block for Philip Rivers, who threw for a season-best 371 yards. In Week 14 at Las Vegas, he helped the offense allow zero sacks and the offense rush for a season-best 212 yards. In Week 17 vs. Jacksonville, he helped pave the way for Jonathan Taylor who rushed for a franchise-record 253 yards. Started one postseason contest and helped the offensive line not allow a sack.
- Started all 16 games in 2019 and helped Marlon Mack become the first Colts 1,000-yard single-season rusher since 2016. In Week 1, he helped Mack rush for a career-high 174 yards. It was the most by a Colts running back since Dominic Rhodes rushed for 177 yards against Atlanta in 2001. In Week 11 vs. Jacksonville, he helped the Colts rush for 264 yards, which was the 12thhighest total in team history and the most for the Colts since 11/21/04 against Chicago (275).
- In 2018, he appeared in 11 games (nine starts). Was part of an offensive line that ranked first in the NFL for the fewest sacks allowed. In Weeks 7 and 8, he started both games and helped the Colts rush for over 200 yards in back-to-back games, which was the first time in the same season since 1985. Was part of an offensive line that didn't allow a sack in five straight games, which tied the New York Giants (2010) and Tennessee Titans (2008) for the third-longest streak since 1982. Started two postseason games and helped the Colts rush for a postseason franchise-record 200 yards during the AFC Wild Card weekend.
- Saw action in 10 games in 2017 and made two starts with the Seahawks before joining the Colts.
- Started all 16 regular season games in 2016, as well as two postseason contests for a Seahawks offense that produced 4,124 passing yards, the 10th most in the league.
- Played in 10 games and registered one start as a rookie in 2015. Blocked for an offense that amassed 6,058 total offensive yards, which was the fourth most in the league.

COLLEGE HIGHLIGHTS

- Started all 25 games he saw action in during his two seasons at West Virginia.
- Received All-Big 12 first-team honors and All-Big 12 second-team accolades from coaches after his senior season in 2014.
- Paved the way for a rushing attack that averaged 228.2 rushing yards per game, which was the second most in the conference.
- Supported an offensive unit that generated 499.8 yards of offense per game, the fourth most in the Big 12 on the year.
- Redshirted during the 2012 season due to transferring.
- Before attending West Virginia, played at Lackawanna College from 2010-11.

PERSONAL

- Attended G.A.R. Memorial High in Wilkes-Barre, Pa.
- A three-year starter on both sides of the ball, he helped lead his team to a 26-8 record during his tenure.
- Earned Garrett Ford Academic Honor Roll recognition for his performance in the classroom.
- Majored in multidisciplinary studies.
- Participated in the NFL's My Cause My Cleats initiative and represented The Bloom Project (2020) and the Foundation for Women's Cancer (2019).
- In 2020, he volunteered at a Colts' mobile pantry distribution as part of the No One Runs on Empty program.
- Has participated in multiple community events with the Colts, including the Colts Youth Football Camp, Team Smile event, Horseshoe for Helpings and Shop with a Colt.
- · Born in Wilkes-Barre, Pa.

ADDITIONAL TRANSACTIONS

- Waived by Seattle on December 16, 2017.
- Selected by the Seahawks in the fourth round (134th overall) of the 2015 NFL Draft.



MARK GLOWINSKI'S - NFL REGULAR SEASON STATISTICS

100		IVI/ALXIX	GLOV	MINORIO - NI E REGOLAR SEASON STATISTICS
DATE	TEAM	GP	GS	
2015	Seahawks	10	1	
2016	Seahawks	16	16	
2017	Seahawks	10	2	
				Went from Seattle to Indianapolis.
2017	Colts	0	0	·
2017	TOTAL	10	2	
2018	Colts	11	9	
2019	Colts	16	16	
2020	Colts	16	16	
TOTAL	S	79	60	

MARK GLOWINSKI'S - NFL POSTSEASON STATISTICS

White the	A Comment		Mark and
DATE	TEAM	GP	GS
2015	Seahawks	0	0
2016	Seahawks	2	2
2018	Colts	2	2
2020	Colts	1	1
TOTALS	3	5	5

2015 GAME-BY-GAME REGULAR-SEASON STATISTICS (SEAHAWKS)

DATE	OPPONENT	P/S		W/L	SCORE
09/13	at Rams		INACTIVE	L	31-34+
09/20	at Packers		INACTIVE	L	17-27
09/27	Bears		INACTIVE	W	26-0
10/05	Lions		INACTIVE	W	13-10
10/11	at Bengals	Р		L	24-27+
10/18	Panthers	Р		L	23-27
10/22	at 49ers		INACTIVE	W	20-3
11/01	at Cowboys	Р		W	13-12
11/15	Cardinals		INACTIVE	L	32-39
11/22	49ers	Р		W	29-13
11/29	Steelers	Р		W	39-30
12/06	at Vikings	Р		W	38-7
12/13	at Ravens	Р		W	35-6
12/20	Browns	Р		W	30-13
12/27	Rams	Р		L	17-23
01/03	at Cardinals	S		W	36-6
2015 TO	OTALS	10-1		10-6	
+ - Overti	me				

2016 GAME-BY-GAME REGULAR-SEASON STATISTICS (SEAHAWKS)

DATE	OPPONENT	P/S	W/L/T	SCORE
09/11	Dolphins	S	W	12-10
09/18	at Rams	S	L	3-9
09/25	49ers	S	W	37-18
10/02	at Jets	S	W	27-17
10/16	Falcons	S	W	26-24
10/23	at Cardinals	S	T	6-6+
10/30	at Saints	S	L	20-25
11/07	Bills	S	W	31-25
11/13	at Patriots	S	W	31-24
11/20	Eagles	S	W	26-15
11/27	at Buccaneers	S	L	5-14
12/04	Panthers	S	W	40-7
12/11	at Packers	S	L	10-38
12/15	Rams	S	W	24-3
12/24	Cardinals	S	L	31-34
01/01	at 49ers	S	W	25-23
2016 TO	DTALS	16-16	10-5-1	



2017 GAME-BY-GAME REGULAR-SEASON STATISTICS (SEAHAWKS/COLTS)

				- /	
DATE	OPPONENT	P/S		W/L	SCORE
09/10	at Packers	S		L	9-17
09/17	49ers	S		W	12-9
09/24	at Titans		INACTIVE	L	27-33
10/01	Colts		INACTIVE	W	46-18
10/08	at Rams		INACTIVE	W	16-10
10/22	at Giants	Р		W	24-7
10/29	Texans	Р		W	41-38
11/05	Washington	Р		L	14-17
11/09	at Cardinals	Р		W	22-16
11/20	Falcons	Р		L	31-34
11/26	at 49ers	Р		W	24-13
12/03	Eagles	Р		W	24-10
12/10	at Jaguars	Р		L	24-30
12/17	Rams		DID NOT PLAY	L	7-42
•			Went from Seahawks to Colts.		
12/23	at Ravens		INACTIVE	L	16-23
12/31	Texans		INACTIVE	W	22-13
2017 T	OTALS	10-2		9-7	

2018 GAME-BY-GAME REGULAR-SEASON STATISTICS (COLTS)

DATE	OPPONENT	P/S		W/L	SCORE
09/09	Bengals		DID NOT PLAY (NON-INJURY)	L	23-34
09/16	at Washington		DID NOT PLAY (NON-INJURY)	W	21-9
09/23	at Eagles		INACTIVE	L	16-20
09/30	Texans	P		L	34-37+
10/04	at Patriots	Р		L	24-38
10/14	at Jets	S		L	34-42
10/21	Bills	S		W	37-5
10/28	at Raiders	S		W	42-28
11/11	Jaguars	S		W	29-26
11/18	Titans	S		W	38-10
11/25	Dolphins	S		W	27-24
12/02	at Jaguars	S		L	0-6
12/09	at Texans	S		W	24-21
12/16	Cowboys		INACTIVE	W	23-0
12/23	Giants		INACTIVE	W	28-27
12/30	at Titans	S		W	33-17
2018 TO	DTALS	11-9		10-6	

+ - Overtime

DATE OPPOR	ENT P/S	W/L	S
09/08 at Char	jers S	L	2
09/15 at Titar	s S	W W	1
09/22 Falcons	S	W	2
09/29 Raiders	S	L L	2
10/06 at Chie	s S	W	1
10/20 Texans	S	W	3
10/27 Bronco:	S	W W	1
11/03 at Stee	ers S	L	2
11/10 Dolphir	s S	L	1
11/17 Jaguars	S	W	3
11/21 at Texa	ns S	L	1
12/01 Titans	S	L	1
12/08 at Bucc	neers S	L	3
12/16 at Sain	s S	L	7
12/22 Panther	s S	W W	3
12/29 at Jagu	ars S	L	2
2019 TOTALS	16-16	7-9	



2020 GAME-BY-GAME REGULAR-SEASON	STATISTICS ((COLTS)
----------------------------------	--------------	---------

DATE	OPPONENT	P/S	W/L	SCORE
09/13	at Jaguars	S	L	20-27
09/20	Vikings	S	W	28-11
09/27	Jets	S	W	36-7
10/04	at Bears	S	W	19-11
10/11	at Browns	S	L	23-32
10/18	Bengals	S	W	31-27
11/01	at Lions	S	W	41-21
11/08	Ravens	S	L	10-24
11/12	at Titans	S	W	34-17
11/22	Packers	S	W	34-31+
11/29	Titans	S	L	26-45
12/06	at Texans	S	W	26-20
12/13	at Raiders	S	W	44-27
12/20	Texans	S	W	27-20
12/27	at Steelers	S	L	24-28
01/03	Jaguars	S	W	28-14
2020 T	DTALS	16-16	11-5	
+ - Overti	me			

2015 GAME-BY-GAME POSTSEASON STATISTICS (SEAHAWKS)

DATE	OPPONENT	P/S		W/L	SCORE
01/10	at Vikings		INACTIVE	W	10-9
01/17	at Panthers		INACTIVE	L	24-31
2015 TO	OTALS	0-0		1-1	

2016 GAME-BY-GAME POSTSEASON STATISTICS (SEAHAWKS)

DATE	OPPONENT	P/S	W/L	S
01/07	Lions	S	W	2
01/14	at Falcons	S	L	2
2016 TO	TALS	2-2	1-1	

2018 GAME-BY-GAME POSTSEASON STATISTICS (COLTS)

DATE	OPPONENT	P/S	W/L	
01/05	at Texans	S	W	Т
01/12	at Chiefs	S	L	
2018 T	DTALS	2-2	1-1	Т

2020 GAME-BY-GAME POSTSEASON STATISTICS (COLTS)

DATE	OPPONENT	P/S	W/L	SCOR
01/09	at Bills	S	L	24-27
2020 T	OTALS	1-1	0-1	

TIGHT END

U

FARROD GREEN: ORIGINALLY SIGNED BY THE COLTS AS AN UNDRAFTED FREE AGENT ON APRIL 29, 2020.



6-3 • 245 LBS **NFL EXP:** 2 (2ND YEAR WITH THE COLTS) **BORN:** 6/10/97



COLLEGE:
MISSISSIPPI
STATE

4TH-AND-SHORT

- In his rookie season, he saw action in one game while spending time on the Colts' active roster and practice squad.
- Played in 51 career games (34 starts) at Mississippi State (2015-19) and tallied 52 receptions for 633 yards and two touchdowns.
- Named to the American Family Insurance All-USA Mississippi Football Team after his high school senior season.
- Was a four-year letterman on the basketball team in high school.

DOWN THE STRETCH

What is the best advice you've been given: To work hard, have faith and believe in yourself because no one is going to believe until they see it happen.

Who is your favorite artist: Lil Baby

What is your favorite food: Lemon pepper and garlic parmesan wings

What is your favorite vacation spot: Miami

What is your favorite TV show: ESPN

What is your favorite movie: "Love & Basketball"

Who was your favorite athlete growing up: LeBron James

What are your hobbies off the field: I like to hang out with my teammates and play Call of Duty.







NFL HIGHLIGHTS

 In 2020, he spent time on the Colts' active roster and practice squad. He appeared in one game and did not record any statistics.

COLLEGE HIGHLIGHTS

- Played in 51 career games (34 starts) at Mississippi State from 2015-19 and totaled 52 receptions for 633 yards and two touchdowns.
- In 2019, he started all 13 games and registered career highs in receptions (21) and receiving yards (257) while adding one touchdown reception.
- As a redshirt junior, he appeared in all 13 games and compiled 11 receptions for 81 yards. He caught passes in nine different games.
- In 2017, he started 13 games and tallied nine receptions for 174 yards. His 62-yard reception against Charleston Southern in the season opener was MSU's longest of the year.
- As a redshirt freshman, he played in 12 games (eight starts) and posted 11 receptions for 121 yards and one touchdown.
- Redshirted as a true freshman in 2015.

PERSONAL

- Attended Wesson Attendance Center in Wesson, Miss.
- As a senior, caught 25 passes for 409 yards and eight touchdowns. Also registered 11 kickoff returns for a 29.6 average and rushed for 51 yards on 16 carries. On defense, registered 22 tackles, one interception and one fumble recovery.
- Named to the American Family Insurance All-USA Mississippi Football Team after his senior season.
- Selected to the 2014 *247Sports* All-State All-Prospect First-Team Offense.
- Considered a three-star tight end according to ESPN, Scout, Rivals and 247Sports. Was fourth-ranked player at his position in the country according to Scout.com.
- Was a four-year standout on the basketball team.
- Earned degree in human development and family sciences.
- A native of Brookhaven, Miss.

ADDITIONAL TRANSACTIONS

- Signed by the Colts to a reserve/future contract on January 10, 2021.
- Signed to the Indianapolis practice squad on September 21, 2020.
- Signed to the Colts active roster from the practice squad on September 19, 2020.
- Signed to the Indianapolis practice squad on September 6, 2020.
- Waived by the Colts on September 5, 2020.
- Signed by Indianapolis as an undrafted free agent on April 29, 2020.

	FARROD GREEN'S - NFL REGULAR SEASON STATISTICS													
					REC		RUSHING							
DATE	TEAM	GP	GS	NO.	YDS.	AVG.	LG	TD	NO.	YDS.	AVG.	LG	TD	
2020	020 Colts 1 0 0 0 0.0 0 0 0 0 0.0 0												0	
TOTAL	S	1	0	0	0	0.0	0	0	0	0	0.0	0	0	

	FARROD GREEN'S - NFL POSTSEASON STATISTICS												
					RUSHING								
DATE	TEAM	GP	GS	NO.	YDS.	AVG.	LG	TD	NO.	YDS.	AVG.	LG	TD
2020	2020 Colts 0 0 0 0 0.0 0 0 0 0 0.0 0												0
TOTAL	S	0	0	0	0	0.0	0	0	0	0	0.0	0	0



FARROD GREEN

		FARROI	O GREE	N'S - N	FL RE	GULAF	R SEAS	ON ST	ATISTIC	cs		
			KICKOFF	PUNT RETURNS								
DATE	TEAM	RET.	YDS.	AVG.	LG	TD	NO.	FC	YDS.	AVG.	LG	TD
2020	Colts	0	0	0.0	0	0	0	0	0.0	0	0	
TOTAL	S	0	0	0.0	0	0	0	0	0	0.0	0	0

	FARROD GREEN'S - NFL POSTSEASON STATISTICS											
			KICKOFI	F RETURNS	PUNT RETURNS							
DATE	TEAM	RET.	YDS.	AVG.	LG	TD	NO.	FC	YDS.	AVG.	LG	TD
2020	Colts	0	0	0.0	0	0	0	0	0	0.0	0	0
TOTAL	S	0	0	0.0	0	0	0	0	0	0.0	0	0

2020 GAME-BY-GAME REGULAR-SEASON STATISTICS (COLTS)

			RECEIVING					RUSHING						
DATE	OPPONENT	P/S	NO.	YDS.	AVG.	LG	TD	NO.	YDS.	AVG.	LG	TD	W/L	SCORE
09/13	at Jaguars					PR	ACTICE S	QUAD					L	20-27
09/20	Vikings	P	0	0	0.0	0	0	0	0	0.0	0	0	W	28-11
09/27	Jets					PR	ACTICE S	QUAD					W	36-7
10/04	at Bears					PR	ACTICE S	QUAD					W	19-11
10/11	at Browns					PR	ACTICE S	QUAD					L	23-32
10/18	Bengals					PR	ACTICE S	QUAD					W	31-27
11/01	at Lions					PR	ACTICE S	QUAD					W	41-21
11/08	Ravens					PR	ACTICE S	QUAD					L	10-24
11/12	at Titans					PR	ACTICE S	QUAD					W	34-17
11/22	Packers					PR	ACTICE S	QUAD					W	34-31+
11/29	Titans					PR	ACTICE S	QUAD					L	26-45
12/06	at Texans					PR	ACTICE S	QUAD					W	26-20
12/13	at Raiders					PR	ACTICE S	QUAD					W	44-27
12/20	Texans			PRACTICE SQUAD									W	27-20
12/27	at Steelers			PRACTICE SQUAD									L	24-28
01/03	Jaguars					PR	ACTICE S	QUAD					W	28-14
2020 TO	DTALS	1-0	0	0	0.0	0	0	0	0	0.0	0	0	11-5	

2020 GAME-BY-GAME POSTSEASON STATISTICS (COLTS)

				RECEIVING				RUSHING						
DATE	OPPONENT	P/S	NO.	YDS.	AVG.	LG	TD	NO.	YDS.	AVG.	LG	TD	W/L	SCORE
01/09	at Bills			PRACTICE SQUAD									L	24-27
2020 TO	TALS	0-0	0	0	0.0	0	0	0	0	0.0	0	0	0-1	

<u>DEMICHAEL **HARRIS**</u>

U

WIDE RECEIVER

DEMICHAEL HARRIS: ORIGINALLY SIGNED BY THE COLTS AS AN UNDRAFTED FREE AGENT ON APRIL 29, 2020.



5-9° 185_{LBS}

NFL EXP: 2
(2ND YEAR WITH THE COLTS)

BORN: 7/12/98



4TH-AND-SHORT

- In his rookie season, he tallied 10 receptions for 79 yards as well as six rushes for 46 yards in seven games.
- Converted to running back from wide receiver his senior season at Southern Miss.
- Started his college career at Hinds Community College before transferring to Southern Miss.

DOWN THE STRETCH

What is on your bucket list: I want to travel the world.

Do you have any pets: I have a dog, cat and rabbit.

Do you have any nicknames: DeMike

What is the best advice you've been given: Keep your head down, work and stay humble.

Do you have any hidden talents: Video games

Who was your favorite athlete growing up: Kobe Bryant and Adrian Peterson

What is one thing you can't live without: Sleep

What is your favorite TV show: Breaking Bad

What is your favorite food: Shrimp alfredo

What are your pet peeves: When people smack their food while eating.



12

DEMICHAEL **HARRIS**

U

WIDE RECEIVER

A JOURNEY MAN

With 5.368 all-purpose vards and 52 total touchdowns in 46 high school games, the sky was the limit for the former First Team All-State Mississippi junior. Taking his talents to Hinds (Miss.) Community College, Harris would leave his mark on the program leading the Eagles in all-purpose yards in each of his two seasons. Poised to do more, Harris found himself at Southern Mississippi and became a welcomed offensive weapon for the Golden Eagles. In his junior season, he appeared in all 11 games and had 27 catches for 241 yards and two touchdowns, rushed nine times for 80 yards and served as the primary kickoff returner, getting 13 kicks for 312 yards. Setting the standard in his first year, Harris made the jump to starter, starting 12 games and rushing for 541 yards with five touchdowns, while also tallying 34 receptions for 3,346 yards and three scores.

NFL HIGHLIGHTS

 Appeared in seven games in 2020 and tallied 10 receptions for 79 yards and six carries for 46 yards. Saw action in one postseason contest, but did not record any statistics. Also spent time on the team's practice squad.

COLLEGE HIGHLIGHTS

- Appeared in 23 games (13 starts) at Southern Mississippi and compiled 61 receptions for 587 yards and five touchdowns. Also tallied 122 carries for 621 yards and five touchdowns. Totaled 23 kickoff returns for 594 yards and one touchdown.
- In 2019, garnered Conference-USA honorable mention recognition after converting to running back from wide receiver. Started 12 games and registered 113 carries for 541 yards and five touchdowns. Also caught 34 passes for 346 yards and three touchdowns and posted 10 kickoff returns for 282 yards and one touchdown.
- Appeared in all 11 games (one start) in 2018 and finished with 27 receptions for 241 yards and two touchdowns. Had nine rushing attempts for 80 yards and 13 kickoff returns for 312 yards.
- Prior to Southern Mississippi, played two seasons (2016-17) at Hinds (Miss.) Community College. Saw action in 18 games and finished with 40 carries for 96 yards and one touchdown, 47 receptions for 477 yards, five punt returns for 23 yards and 43 kickoff returns 1,218 yards and two touchdowns.

PERSONAL

- · Attended St. Aloysius (Miss.) High School.
- Appeared in 46 games and carried the ball 362 times for 3,649 yards and 47 touchdowns. Also had 30 receptions for 377 yards and five touchdowns for 5,368 all-purpose yards.
- As a junior, named First Team All-State by the Mississippi Association of Coaches.
- Had accomplished track career and won the MAIS state title in the 100 (10.55), 200 (20.8) and 400-meter (47.96).
- Majored in exercise science and as a senior was voted a member of the 11-person C-USA All-American team with a 3.64 grade point average.
- Participated in the NFL's My Cause My Cleats initiative and represented the American Heart Association (2020).
- In 2020, he participated in multiple Colts' mobile pantry distributions as part of the No One Runs on Empty program.
- A native of Vicksburg, Miss.

ADDITIONAL TRANSACTIONS

- Signed to the Colts active roster from the practice squad on November 10, 2020.
- Signed to the Indianapolis practice squad on November 9, 2020.
- Signed to the Colts active roster from the practice squad on November 7, 2020.
- Signed to the Indianapolis practice squad on October 19, 2020.
- Signed to the Colts active roster from the practice squad on October 17, 2020.
- Signed to the Indanapolis practice squad on September 6, 2020.
- Waived by the Colts on September 5, 2020.
- Signed by Indianapolis as an undrafted free agent on April 29, 2020.

DEMICHAEL HARRIS



WIDE RECEIVER

A.	DEMICHAEL HARRIS' - NFL REGULAR SEASON STATISTICS												
					REC	EIVING				RUS	SHING		
DATE	TEAM	GP	GS	NO.	YDS.	AVG.	LG	TD	NO.	YDS.	AVG.	LG	TD
2020	Colts	7	0	10	79	7.9	21	0	6	46	7.7	19	0
TOTAL	S	7	0	10	79	7.9	21	0	6	46	7.7	19	0

	DEMICHAEL HARRIS' - NFL POSTSEASON STATISTICS												
					REC	EIVING				RUS	SHING		
DATE	TEAM	GP	GS	NO.	YDS.	AVG.	LG	TD	NO.	YDS.	AVG.	LG	TD
2020	Colts	1	0	0	0	0.0	0	0	0	0	0.0	0	0
TOTAL	S	1	0	0	0	0.0	0	0	0	0	0.0	0	0

		DEMICH	AEL HAF	RRIS' - N	NFL RE	EGULA	AR SEAS	SON S	TATIST	ICS				
	KICKOFF RETURNS PUNT RETURNS													
DATE	TEAM	RET.	YDS.	AVG.	LG	TD	NO.	FC	YDS.	AVG.	LG	TD		
2020	Colts	0	0	0.0	0	0	0	0	0	0.0	0	0		
TOTAL	S	0	0	0.0	0	0	0	0	0	0.0	0	0		


		DEMIC	HAEL F	IARRIS'	- NFL	POST	SEASO	N STA	TISTICS	3		
			KICKOFF	RETURNS					PUNT RETU	IRNS		
DATE	TEAM	RET.	YDS.	AVG.	LG	TD	NO.	FC	YDS.	AVG.	LG	TD
2020	Colts	0	0	0.0	0	0	0	0	0	0.0	0	0
TOTAL	S	0	0	0.0	0	0	0	0	0	0.0	0	0

SINGLE-GAME HIGHS: RUSHING/RECEIVING

	OINOLL-OAML HIGHO.	NOO! III NO! NEOL	171170
Rush Attempts	2 vs. Green Bay Packers, Nov 22, 2020 1 more at 2.	Receiving Yards	29 vs. Cincinnati Bengals, Oct 18, 2020 27 vs. Baltimore Ravens, Nov 08, 2020
Rushing Yards	28 vs. Baltimore Ravens, Nov 08, 2020	Laurant Danautiana	21 at Tennessee Titans, Nov 12, 2020
	2 vs. Tennessee Titans, Nov 29, 2020	Longest neceptions	21 at Tennessee Titans, Nov 12, 2020 13 vs. Baltimore Ravens, Nov 08, 2020
Longest Runs	19 vs. Green Bay Packers, Nov 22, 2020 16 vs. Baltimore Ravens, Nov 08, 2020	All-Purpose Yards	1 more at 13. 55 vs. Baltimore Ravens, Nov 08, 2020
Receptions	12 vs. Baltimore Ravens, Nov 08, 2020 4 vs. Baltimore Ravens, Nov 08, 2020		29 vs. Cincinnati Bengals, Oct 18, 2020 21 at Tennessee Titans, Nov 12, 2020
посориона	3 vs. Cincinnati Bengals, Oct 18, 2020		21 dt 1611163366 11td113, 1404 12, 2020
	1 vs. Tennessee Titans, Nov 29, 2020 2 more at 1.		

SINGLE-GAME HIGHS - POSTSEASON: RUSHING/RECEIVING

Special Teams Tackles 1 at Buffalo Bills, Jan 09, 2021





DEMICHAEL HARRIS



WIDE RECEIVER

2020 GAME-BY-GAME REGULAR-SEASON STATISTICS (COLTS)

				REC	EIVING				RUS	SHING				
DATE	OPPONENT	P/S	NO.	YDS.	AVG.	LG	TD	NO.	YDS.	AVG.	LG	TD	W/L	SCORE
09/13	at Jaguars					PF	RACTICE S	QUAD					L	20-27
09/20	Vikings					PF	RACTICE S	QUAD					W	28-11
09/27	Jets					PF	RACTICE S	QUAD					W	36-7
10/04	at Bears					PF	RACTICE S	QUAD					W	19-11
10/11	at Browns					PF	RACTICE S	QUAD					L	23-32
10/18	Bengals	P	3	29	9.7	13	0	0	0	0.0	0	0	W	31-27
11/01	at Lions					PF	RACTICE S	QUAD					W	41-21
11/08	Ravens	P	4	4 27 6.8 13 0 2 28 14.0 16 0								L	10-24	
11/12	at Titans	P	1	21	21.0	21	0	0	0	0.0	0	0	W	34-17
11/22	Packers	P	1	1	1.0	1	0	2	19	9.5	19	0	W	34-31+
11/29	Titans	P	1	1	1.0	1	0	1	2	2.0	2	0	L	26-45
12/06	at Texans	P	0	0	0.0	0	0	1	-3	-3.0	-3	0	W	26-20
12/13	at Raiders					10	N INACTIV	E LIST					W	44-27
12/20	Texans			ON INACTIVE LIST							W	27-20		
12/27	at Steelers	P	0	0	0.0	0	0	0	0	0.0	0	0	L	24-28
01/03	Jaguars					10	N INACTIV	E LIST					W	28-14
2020 TOTALS 7-0 10 79 7.9 21 0 6 46 7.7 19								19	0	11-5				

^{+ -} Overtime

2020 GAME-BY-GAME POSTSEASON STATISTICS (COLTS)

				RECEIVING				RUSHING						
DATE	OPPONENT	P/S	NO.	YDS.	AVG.	LG	TD	NO.	YDS.	AVG.	LG	TD	W/L	SCORE
01/09	at Bills	Р	0	0	0.0	0	0	0	0	0.0	0	0	L	24-27
2020 TOTALS 1-0		0	0	0.0	0	0	0	0	0.0	0	0	0-1		



WIDE RECEIVER

Q Q Q Q

U

T.Y. HILTON: SELECTED BY THE COLTS IN THE THIRD ROUND (92ND OVERALL) OF THE 2012 NFL DRAFT.



5-10 • 183 LBS

NFL EXP: 10
(10TH YEAR WITH THE COLTS)

BORN: 11/14/89



COLLEGE: FLORIDA INTERNATIONAL

4TH-AND-SHORT

- Ranks third in franchise history in receiving yards (9,360)
- Ranks fourth in team history in receptions (608).
- Named to four consecutive Pro Bowls from 2014-17.
- Has the most 150-yard receiving games (12) in franchise history.
- · Led NFL in receiving yards (1,448) in 2016.

DOWN THE STRETCH

Favorite team and/or athlete outside of football: LeBron James

Favorite musician and/or song: R. Kelly - "The World's Greatest"

Hobbies outside of football: Basketball

Favorite food: Fast food

Favorite vacation spot: Orlando, Fla.

If you could have lunch with three people, living or dead, who would they be: LeBron James, Michael Jordan and Michael Jackson

Favorite movie: "The Sandlot"

What's the one thing you couldn't live without: My video games

Pregame ritual: I listen to gospel music getting ready.

What's on your bucket list: I want to go to Las Veras

Who is your inspiration: My kids inspire me.

Who is your mentor: Reggie Wayne

Favorite TV show: "Law and Order SVU"

WIDE RECEIVER





NFL HIGHLIGHTS

- In nine seasons with the Colts has competed in 133 games (112 starts) and has totaled 608 catches for 9,360 yards and 50 touchdowns in addition to nine career rushes for 55 yards. He also has 49 punt returns for a 9.8 average and one touchdown and 10 kickoff returns for 123 yards.
- In nine career postseason games (eight starts), he has recorded 47 catches for 781 yards and three touchdowns in addition to one rush for one yard and one punt return for 10 yards.
- Was named to four consecutive Pro Bowls from 2014-17.
- Was the NFL leader in receiving yardage in 2016 after finishing the year with 1,448 yards on 91 receptions. He became the first Colts player to lead the league in the category since 2007. It also marked the eighth time in team history that a Colts player led the league in receiving yards (four times in Indianapolis and four times in Baltimore).
- Recorded four consecutive 1,000-yard seasons from 2013-16 and tied his single-season career-high in touchdowns (seven) in 2014.
- Became the second-fastest Colts player to reach 5,000 career receiving yards, accomplishing the feat in 69 games (Marvin Harrison, 68 games).
- His 4,413 receiving yards in his first four seasons are the most by a wide receiver selected in the third round or later of the NFL Draft during that time frame.
- Set franchise postseason single-game records with 13 catches and 224 yards during the team's AFC Wild Card victory against Kansas City on January 4, 2014. Became the second player in team postseason history to finish a game with 200-plus receiving yards. His 13 receptions tied for the second-most in a single game

NFL HIGHLIGHTS CONT...

in NFL postseason history while his receiving yardage total ranks third.

- Registered a team-record 327 receiving yards for a single postseason (2013, two games) while his 17 receptions tied for sixth.
- Established a regular season career-high in receptions (11) against Jacksonville on Dec. 29, 2013 and receiving vards (223) at Houston on Oct. 9, 2014.
- Tied a franchise record and set a career-high with three touchdowns in a win at Houston on Nov. 3, 2013.
- Became the sixth player in NFL history to register 10 100-yard receiving games in the first two seasons of a career
- Recorded five 100-yard receiving games in 2012, a Colts rookie record
- Finished with the second-most receiving yards (861) by a rookie in franchise history.
- Ranked first among NFL rookies in receiving touchdowns (seven) in 2012.
- Became the first player in Colts history to score on a punt return and catch a pass for a touchdown when he accomplished the feat against Buffalo on Nov. 25, 2012.
 Was named AFC Special Teams Player of the Week for his performance.
- Earned his first AFC Offensive Player of the Week following the team's Nov. 5, 2017 victory at Houston where he caught five passes for 175 yards and two touchdowns.
- Set the franchise record for the most receiving yards (1,944) and 100-yard games (10) and ranks second for the most receptions (132) in a Colts player's first two seasons with the team.
- Was named to the 2016 PFWA All-AFC Team.

TOP OF THE LEAGUE

Hilton led the NFL in receiving yardage in 2016 after finishing the year with 1,448 yards on 91 receptions. He became the first Colts player to lead the league in the category since 2007. It also marked the eighth time in team history that a Colts player led the league in receiving yards (four times in Indianapolis and four times in Baltimore). Hilton recorded four consecutive 1,000-yard seasons (2013-16) and was selected to the Pro Bowl in each year from 2014-17.



WIDE RECEIVER



U

NFL HIGHLIGHTS CONT...

- Started 15 games in 2020 and recorded 56 receptions for 762 yards and five touchdowns. In Week 1 at Jacksonville, he passed Jim Mutscheller (72) for the seventh-longest streak of consecutive games with a reception in franchise history. In Week 3 vs. New York Jets, he led the team in receiving yards (52) on three receptions. In Week 5 at Cleveland, he led the team in receiving with six receptions for 69 yards. In Week 12 vs. Tennessee, he led the team in receiving yards with 81 on four receptions with one touchdown. He reached 9,000 career receiving yards and became just the fourth player in franchise history to reach that mark, joining Marvin Harrison, Reggie Wayne and Raymond Berry. Hilton also reached 9.000 career scrimmage vards and is just the sixth player in franchise history to reach that plateau. In Week 13 at Houston, he led the team in receiving with eight receptions for 110 yards and one touchdown. He passed Reggie Wayne (1,636) for the most career receiving yards against the Houston Texans. He recorded five receptions for 74 yards and a touchdown in the first quarter. It was the secondmost receiving yards he has had in a first guarter in his career. He tied Joseph Addai (48) for the 10th-most total touchdowns in team history and passed Dallas Clark (46) for the sixth-most receiving touchdowns in team history. In Week 14 at Las Vegas, he led the team in receiving with five receptions for 86 yards and two touchdowns. He passed Lenny Moore (48) for the fifth-most receiving touchdowns in team history. He also passed Joseph Addai (48) and tied Jimmy Orr (50) for the ninth-most total touchdowns in team history. It was his 11th-career game of two-or-more touchdowns. In Week 15 vs. Houston, he recorded four receptions for 71 yards. He passed Raymond Berry (9,275) for the fifth-most scrimmage yards in team history. In Week 16 at Pittsburgh, he recorded three receptions for 60 yards and passed Raymond Berry (9,275) for the third-most receiving yards in team history. In Week 17 vs. Jacksonville, he passed Jimmy Orr (50) and tied Marshall Faulk (51) for the eighth-most total touchdowns in team history. He also tied Orr (50) for the fourth-most receiving touchdowns in team history. Started one postseason contest and tallied two receptions for 32 yards.
- In 2019, started 10 games and recorded 45 receptions for 501 yards and five touchdowns. In Week 1 at the Los Angeles Chargers, with his first reception, he extended his streak of consecutive games with at least one reception to 63, which is ninth in team history. With his two receiving touchdowns, Hilton passed Jim Mutscheller (40) for the seventh-most in franchise history. In Week 3 vs. Atlanta, he led the team with eight receptions for 65 yards and one touchdown. He passed Alan Ameche (44) for the 12th-most receiving touchdowns in team history. In Week 7 vs. Houston, he recorded six receptions for 74 yards and one touchdown. He tied Dallas Clark (46) for the 11th-most touchdowns in team history.
- In 14 starts in 2018, had 76 receptions for 1,270 yards and six touchdowns. In Week 11, he led the team in

NFL HIGHLIGHTS CONT...

receptions (nine) and receiving yards (155) and also had two touchdowns. In Week 12, he led the team in receptions (seven) and receiving yards (125). Hilton became one of five receivers to have 7.500 receving vards since 2012. In Week 14, he led the team in receptions (nine) and receiving yards (199). He passed Marvin Harrison (11) for the most 150-yard receiving games in franchise history. In Week 15, he led the team in receiving and finished the day with five receptions for 85 yards. He surpassed 1,000 yards on the season, which was the fifth time he has reached the plateau in his career. He passed Reggie Wayne (494) for the second-most receptions by a Colts player in their first seven seasons in team history. Started two postseason games and led the team with nine receptions for 145 vards and one touchdown.

- In 2017, started all 16 games at wide receiver for the second consecutive year and totaled 57 receptions for 966 yards (16.9 avg.) and four touchdowns.
- Started all 16 games for the first time in his career in 2016 and set single season career highs in receptions (91) and receiving yards (1,448). Also contributed with six touchdowns and six 100-yard contests.
- Started 15-of-16 games at wide receiver in 2015 and totaled 69 receptions for 1,124 yards and five touchdowns. Also fielded four punts for 16 yards.
- In 2014, started all 15 games he competed in at wide receiver and led the team in receptions (82) and receiving yards (1,345) while adding seven touchdowns. Totaled two carries for 20 yards and added one punt return.
- Competed in all 16 games (10 starts) in 2013 and led the team in receptions (82) and receiving yards (1,083) while adding five touchdowns.
- Played in 15 games (one start) in 2012 and recorded 50 catches for 861 yards and had a team-high seven touchdowns. Carried the ball five times for 29 yards. Added 26 punt returns for 300 yards and one touchdown. Also, returned seven kickoffs for 118 yards.

A FIRST FOR EVERYTHING

On Nov. 25, 2012, during Hilton's rookie season, the 23-year-old became the first player in Colts history to score on a punt return and catch a pass for a touchdown in the same game when he accomplished the feat against Buffalo.





WIDE RECEIVER



U

TOPPING 200

Hilton has recorded two career games with 200-plus receiving yards. On Jan. 4, 2014, Hilton set franchise postseason single-game records with 13 catches and 224 yards during the team's AFC Wild Card victory against Kansas City. He became the second player in team postseason history to finish a game with 200-plus receiving yards. Hilton recorded his second 200-yard receiving performance of his career and first of the regular season in a 2014 road victory against Houston. His 223 yards fell two shy of a franchise record.



COLLEGE HIGHLIGHTS

- Started 37-of-50 games at Florida International, where he finished with school career records for receptions (229), receiving yards (3,351) and touchdowns (24). Also contributed with 498 rushing yards and seven scores on 69 carries and completed two passes for 38 yards and a touchdown.
- Named a Third Team All-America selection as an all-purpose back by The NFL Draft Report, adding honorable mention honors from Sports Illustrated in 2011.
- Awarded Sun Belt Conference Player of the Year in 2010 and earned All-Sun Belt Conference first-team accolades in 2010 and 2011.
- Garnered Sun Belt Conference Freshman of the Year accolades from Sporting News and Rivals.com, was named the Freshman of the Year by the Sun Belt Conference and was an All-Sun Belt Conference firstteam choice as a kick return specialist and all-purpose player.
- Selected to the Freshman All-America team as a punt return specialist by the Football Writers Association of America and Freshman All-America kick returner by Sporting News. Also received Honorable Mention All-America accolades from Sports Illustrated.
- Returned 49 punts for 614 yards and two touchdowns, as all three marks set school career records. His 97-yard scoring punt return against Florida Atlantic (11/12/11) set the FIU record and ranked as the second-longest in Sun Belt Conference history.
- Returned 105 kickoffs for 2,855 yards and four touchdowns, setting the school and Sun Belt career record for scoring returns and total runbacks.
- Graduated holding FIU and conference all-time records, in addition to ranking fifth in NCAA FBS history with 7,498 all-purpose yards (149.96 ypg.).

COLLEGE HIGHLIGHTS CONT...

- Found the end zone 37 times to set a school career record for touchdowns, while his 224 points rank second in school annals.
- Finished 10th among active NCAA Football Bowl Subdivision performers for receptions (229), sixth for receiving yards (3,351) and 14th for touchdown receptions (24).
- Established Sun Belt Conference all-time records for receiving yards (3,351) and touchdown grabs (24), while his receptions (229) rank second in league annals.
- Set FIU season records with 72 receptions for 1,038 yards in 2011.
- Returned 36 kickoffs as a freshman to set the school season record while his 841 yards on those runbacks rank second in single-season annals.

PERSONAL

- Attended Miami Springs (Fla.) High School.
- Named the Dade County Athlete of the Year and added Miami Herald First Team All-Dade honors in football as a senior and in basketball as a junior.
- Garnered 6A second-team all-state honors from the Florida Sports Writers Association in 2007.
- As a senior, caught 42 passes for 785 yards and 16 touchdowns. Also scored four times on kick returns.
- In 2016 and 2017, hosted 200 youth for the T.Y. Hilton Football ProCamp in Indianapolis.
- Has participated in several Indiana Black Expo Saving Our Youth Celebrity Basketball Game, which raised money for scholarships for youth.
- Served as the 2014 Bleed Blue Blood Drive spokesperson and featured player.
- Hosted a Strikes For Kids bowling event in 2014, benefiting high school scholarships.
- Participated in the 2012 Colts Rookie Community Blitz at Concord Neighborhood Center, helping local children with reading, crafts and fitness activities.
- Participates in the Colts Community Ticket Block program and donates 15 tickets per game to Fathers and Families.
- Participated in the Colts QB Shopping event with Shepherd Community Center as a volunteer shopper.
 - Participated in the Colts Play 60 Super School visit.
 - Majored in sports broadcasting at Florida International.
 Participated in the 2019 Haunted Runway event with kids who were battling cancer.
 - Married to his wife, Shantrell.
 - · A native of Miami.

TY. HILTON WIDE RECEIVER



COLTS MOST CAREER RECEPTIONS

MARVIN HARRISON	1,102
REGGIE WAYNE	1,070
RAYMOND BERRY	631
T.Y. HILTON	608
DALLAS CLARK	427
COLTS MOST CAR	EER RECEIVING YARDS
MARVIN HARRISON	14,580
REGGIE WAYNE	14 345

9,360

T.Y. HILTON

RAYMOND BERRY

COLTS MOST 150-YARD RECEIVING GAMES

COLIS MOST 150-YAKE	RECEIVING GAINES
T.Y. HILTON	12
MARVIN HARRISON	11
TWO PLAYERS TIED	1
COLTS MOST 100-YARI	RECEIVING GAMES
MARVIN HARRISON	59
REGGIE WAYNE	43
T.Y. HILTON	34
COLTS MOST 1,000-YARD	RECEIVING SEASONS
MARVIN HARRISON	8
REGGIE WAYNE	8
T.Y. HILTON	5

				50110	NEL B		D 054	0011	OT 4 TIG	T100		m-100 "	318
	30	1.1	. HIL	ION'S	- NFL R	EGULA	RSEA	SON	STATIS	STICS	DUA 1		- 1
					REC	EIVING				RUS	SHING		
DATE	TEAM	GP	GS	NO.	YDS.	AVG.	LG	TD	NO.	YDS.	AVG.	LG	TD
2012	Colts	15	1	50	861	17.2	70t	7	5	29	5.8	19	0
2013	Colts	16	10	82	1,083	13.2	73t	5	2	6	3.0	3	0
2014	Colts	15	15	82	1,345	16.4	73t	7	2	20	10.0	15	0
2015	Colts	16	15	69	1,124	16.3	87t	5	0	0	0.0	0	0
2016	Colts	16	16	91	1,448	15.9	63t	6	0	0	0.0	0	0
2017	Colts	16	16	57	966	16.9	80t	4	0	0	0.0	0	0
2018	Colts	14	14	76	1,270	16.7	68t	6	0	0	0.0	0	0
2019	Colts	10	10	45	501	11.1	35	5	0	0	0.0	0	0
2020	Colts	15	15	56	762	13.6	50	5	0	0	0.0	0	0
TOTAL	S	133	112	608	9,360	15.4	87T	50	9	55	6.1	19	0

0			T.Y. H	ILTON	'S - NFL	POST	SEASC	ON ST	ATISTI	cs			
					REC	EIVING				RUS	SHING		
DATE	TEAM	GP	GS	NO.	YDS.	AVG.	LG	TD	NO.	YDS.	AVG.	LG	TD
2012	Colts	1	0	8	66	8.3	25	0	0	0	0.0	0	0
2013	Colts	2	2	17	327	19.2	64t	2	0	0	0.0	0	0
2014	Colts	3	3	11	211	19.2	36	0	1	1	1.0	1	0
2018	Colts	2	2	9	145	16.1	38	1	0	0	0.0	0	0
2020	Colts	1	1	2	32	16.0	23	0	0	0	0.0	0	0
TOTALS	S	9	8	47	781	16.6	64T	3	1	1	1.0	1	0

WIDE RECEIVER





		T.Y.	HILTON'	S - NFL	REGL	ILAR S	SEASON	N STA	TISTICS			
			KICKOFF	RETURNS					PUNT RETU	JRNS		
DATE	TEAM	RET.	YDS.	AVG.	LG	TD	NO.	FC	YDS.	AVG.	LG	TD
2012	Colts	7	118	16.9	26	0	26	18	300	11.5	75t	1
2013	Colts	0	0	0.0	0	0	17	12	159	9.4	34	0
2014	Colts	1	0	0.0	0	0	0	0	0	0.0	0	0
2015	Colts	0	0	0.0	0	0	4	2	16	4.0	10	0
2016	Colts	2	5	2.5	5	0	1	1	5	5.0	5	0
2017	Colts	0	0	0.0	0	0	0	0	0	0.0	0	0
2018	Colts	0	0	0.0	0	0	1	0	2	2.0	2	0
2019	Colts	0	0	0.0	0	0	0	0	0	0.0	0	0
2020	Colts	0	0	0.0	0	0	0	0	0	0.0	0	0
TOTAL	S	10	123	12.3	26	0	49	33	482	9.8	75T	1

		T.Y	. HILTC	N'S - N	FL PO	STSEA	SON S	TATIS	TICS			
			KICKOFF	RETURNS					PUNT RETU	RNS		
DATE	TEAM	RET.	YDS.	AVG.	LG	TD	NO.	FC	YDS.	AVG.	LG	TD
2012	Colts	0	0	0.0	0	0	0	0	0	0.0	0	0
2013	Colts	0	0	0.0	0	0	0	0	0	0.0	0	0
2014	Colts	0	0	0.0	0	0	1	1	10	10.0	10	0
2018	Colts	0	0	0.0	0	0	0	0	0	0.0	0	0
2020	Colts	0	0	0.0	0	0	0	0	0	0.0	0	0
TOTAL	S	0	0	0.0	0	0	1	1	10	10.0	10	0

2020 Colts	0	0	0.0	0	0	0	0	0	0.0	0	0
TOTALS	0	0	0.0	0	0	1	1	10	10.0	10	0
	S	INGLE-0	GAME H	IGHS:	: RUSHII	NG/REC	EIVIN	G			
Rush Attempts	2 at Jacksonvi 1 more at 2.	lle Jaguars,	Sep 29, 20	13	Longest K	ickoff Ret				, Sep 23, 20 , Nov 18, 20	
Rushing Yards	30 at Jackson 15 vs. Jackson 6 at Jacksonvi	ville Jaguar	s, Nov 23, 2	2014	Fair Catch	es	5 vs.	Green Bay	a Vikings, S Packers, Oc oncos, Oct 2		!
Longest Runs	19 at Jackson 15 vs. Jackson 11 at Jackson	ville Jaguar ville Jaguars	s, Nov 23, 2 s, Nov 08, 2	2014 012	Punt Retu	rn Yards	111 35 v	s. Denver B	Bills, Nov 29 roncos, Oct	20, 2013	
Receptions	11 vs. Jackson 10 vs. Chicago 1 more at 10	Bears, Oct		2013	Longest P	unt Returr	75t v	/s. Buffalo E	exans, Nov Bills, Nov 25 exans, Nov	i, 2012	
Receiving Yards	223 at Houston 199 at Houston 177 vs. San Fra	n Texans, De	ec 09, 2018		Punt Retu	rns	5 at	Jacksonville	Raiders, Sep e Jaguars, S nthers, Nov	Sep 29, 2013	3
Longest Receptions	87t vs. New 0 80t at Houstor 73t vs. Jackso 1 more at 73	n Texans, No nville Jagua	ov 05, 2017		Punt Retu Miscellan		1 vs. k les 1 vs.		ls, Nov 25, 2 le Jaguars,	2012 Jan 03, 202	.1
Receiving TDs	3 at Houston T 2 at Las Vegas 9 more at 2.				Most TDs		2 at		xans, Nov 0 Raiders, Dec		
All-Purpose Yards	223 at Houston 199 at Houston 180 at New Er	n Texans, De	ec 09, 2018		Receiving	Average	35.0	at Houston	Texans, No	s, Oct 25, 20 v 05, 2017 s, Dec 13, 2	
Kickoff Returns	5 at New Engl 1 at Houston T 4 more at 1.	exans, Oct	16, 2016						-		
Kickoff Return Yards	s 73 at New Eng	land Patriot	s, Nov 18, 2	2012							

26 vs. Jacksonville Jaguars, Sep 23, 2012 19 vs. Minnesota Vikings, Sep 16, 2012





SINGLE-GAME HIGHS - POSTSEASON: RUSHING/RECEIVING

Rush Attempts Rushing Yards Longest Runs Receptions

Receiving Yards

1 at Denver Broncos, Jan 11, 2015 1 at Denver Broncos, Jan 11, 2015 1 at Denver Broncos, Jan 11, 2015 13 vs. Kansas City Chiefs, Jan 04, 2014 8 at Baltimore Ravens, Jan 06, 2013

6 vs. Cincinnati Bengals, Jan 04, 2015 224 vs. Kansas City Chiefs, Jan 04, 2014 103 vs. Cincinnati Bengals, Jan 04, 2015

...1 more at 103.

Longest Receptions 64t vs. Kansas City Chiefs, Jan 04, 2014

Receiving TDs

46 at New England Patriots, Jan 11, 2014 40 at New England Patriots, Jan 11, 2014 2 vs. Kansas City Chiefs, Jan 04, 2014 1 at Kansas City Chiefs, Jan 12, 2019

All-Purpose Yards 224 vs. Kansas City Chiefs, Jan 04, 2014 103 vs. Cincinnati Bengals, Jan 04, 2015

...1 more at 103.

Fair Catches Punt Returns Most TDs

1 at New England Patriots, Jan 18, 2015 Punt Return Yards 10 at New England Patriots, Jan 18, 2015 Longest Punt Return 10 at New England Patriots, Jan 18, 2015 1 at New England Patriots, Jan 18, 2015 2 vs. Kansas City Chiefs, Jan 04, 2014 1 at Kansas City Chiefs, Jan 12, 2019

100-YARD RECEIVING GAMES (34): REGULAR SEASON

DATE	TEAM	NO.	YDS.	AVG.	LG	TD
09/23/12	JAGUARS	4	113	28.3	40t	1
11/04/12	DOLPHINS	6	102	17.0	36t	1
11/18/12	at Patriots	6	100	16.7	43t	2
12/02/12	at Lions	6	100	16.7	60	0
12/30/12	TEXANS	4	111	27.8	70t	1
09/15/13	DOLPHINS	6	124	20.7	47	0
10/06/13	SEAHAWKS	5	140	28.0	73t	2
11/03/13	at Texans	7	121	17.3	58t	3
11/10/13	RAMS	7	130	18.6	65	0
12/29/13	JAGUARS	11	155	14.1	41	0
09/28/14	TITANS	6	105	17.5	37	0
10/09/14	at Texans	9	223	24.8	49	1
10/19/14	BENGALS	7	107	15.3	46	0
10/26/14	at Steelers	6	155	25.8	45	1
11/23/14	JAGUARS	4	122	30.5	73t	1
12/07/14	at Browns	10	150	15.0	42t	2
10/25/15	SAINTS	4	150	37.5	87t	2
12/13/15	at Jaguars	4	132	33.0	57	0
09/25/16	CHARGERS	8	174	21.8	63t	1
10/09/16	BEARS	10	171	17.1	35t	1
10/23/16	at Titans	7	133	19.0	37t	1
12/05/16	at Jets	9	146	16.2	34	0
12/11/16	TEXANS	9	115	12.8	35t	1
12/24/16	at Raiders	4	105	26.3	39	0
09/24/17	BROWNS	7	153	21.9	61t	1
10/08/17	49ERS	7	177	25.3	63	0
11/05/17	at Texans	5	175	35.0	80t	2
12/23/17	at Ravens	6	100	16.7	24	0
09/30/18	TEXANS	4	115	28.8	42	0
11/18/18	TITANS	9	155	17.2	68t	2
11/25/18	DOLPHINS	7	125	17.9	36	0
12/09/18	at Texans	9	199	22.1	60	0
12/23/18	GIANTS	7	138	19.7	55	0
12/06/20	at Texans	8	110	13.8	21t	1

100-YARD RECEIVING GAMES (3): POSTSEASON

DATE	TEAM	NO.	YDS.	AVG.	LG	TD
01/04/14	CHIEFS	13	224	17.2	64t	2
01/11/14	at Patriots	4	103	25.8	46	0
01/04/15	BENGALS	6	103	17.2	30	0

WIDE RECEIVER



U

2012 GAME-BY-GAME REGULAR-SEASON STATISTICS (COLTS)

				RECEIVING RUSHING										
DATE	OPPONENT	P/S	NO.	YDS.	AVG.	LG	TD	NO.	YDS.	AVG.	LG	TD	W/L	SCORE
09/09	at Bears						INACTIV	/E					L	21-41
09/16	Vikings	Р	1	15	15.0	15	0	0	0	0.0	0	0	W	23-20
09/23	Jaguars	P	4	113	28.3	40t	1	0	0	0.0	0	0	L	17-22
10/07	Packers	P	3	37	12.3	26	0	1	0	0.0	0	0	W	30-27
10/14	at Jets	Р	3	31	10.3	16	0	0	0	0.0	0	0	L	9-35
10/21	Browns	Р	2	22	11.0	14	0	0	0	0.0	0	0	W	17-13
10/28	at Titans	Р	5	35	7.0	14	0	0	0	0.0	0	0	W	19-13+
11/04	Dolphins	Р	6	102	17.0	36t	1	1	1	1.0	1	0	W	23-20
11/08	at Jaguars	Р	0	0	0.0	0	0	2	30	15.0	19	0	W	27-10
11/18	at Patriots	Р	6	100	16.7	43t	2	0	0	0.0	0	0	L	24-59
11/25	Bills	Р	3	33	11.0	18	1	0	0	0.0	0	0	W	20-13
12/02	at Lions	Р	6	100	16.7	60	0	0	0	0.0	0	0	W	35-33
12/09	Titans	Р	2	50	25.0	36	0	1	-2	-2.0	-2	0	W	27-23
12/16	at Texans	Р	3	78	26.0	61t	1	0	0	0.0	0	0	L	17-29
12/23	at Chiefs	S	2	34	17.0	23	0	0	0	0.0	0	0	W	20-13
12/30	Texans	Р	4	111	27.8	70t	1	0	0	0.0	0	0	W	28-16
2012 TO	OTALS	15-1	50	861	17.2	70T	7	5	29	5.8	19	0	11-5	

^{+ -} Overtime

2013 GAME-BY-GAME REGULAR-SEASON STATISTICS (COLTS)

				REC	EIVING				RUS	HING				
DATE	OPPONENT	P/S	NO.	YDS.	AVG.	LG	TD	NO.	YDS.	AVG.	LG	TD	W/L	SCORE
09/08	Raiders	Р	3	20	6.7	12	0	0	0	0.0	0	0	W	21-17
09/15	Dolphins	P	6	124	20.7	47	0	0	0	0.0	0	0	L	20-24
09/22	at 49ers	P	2	13	6.5	8	0	0	0	0.0	0	0	W	27-7
09/29	at Jaguars	S	4	45	11.3	18	0	2	6	3.0	3	0	W	37-3
10/06	Seahawks	P	5	140	28.0	73t	2	0	0	0.0	0	0	W	34-28
10/14	at Chargers	P	5	43	8.6	11	0	0	0	0.0	0	0	L	9-19
10/20	Broncos	S	2	27	13.5	19	0	0	0	0.0	0	0	W	39-33
11/03	at Texans	P	7	121	17.3	58t	3	0	0	0.0	0	0	W	27-24
11/10	Rams	S	7	130	18.6	65	0	0	0	0.0	0	0	L	8-38
11/14	at Titans	S	5	44	8.8	17	0	0	0	0.0	0	0	W	30-27
11/24	at Cardinals	S	5	38	7.6	12	0	0	0	0.0	0	0	L	11-40
12/01	Titans	S	5	46	9.2	20	0	0	0	0.0	0	0	W	22-14
12/08	at Bengals	S	2	7	3.5	4	0	0	0	0.0	0	0	L	28-42
12/15	Texans	S	8	78	9.8	41	0	0	0	0.0	0	0	W	25-3
12/22	at Chiefs	S	5	52	10.4	31	0	0	0	0.0	0	0	W	23-7
12/29	Jaguars	S	11	155	14.1	41	0	0	0	0.0	0	0	W	30-10
2013 TO	DTALS	16-10	82	1,083	13.2	73T	5	2	6	3.0	3	0	11-5	

				REC	EIVING				RUS	SHING				
DATE	OPPONENT	P/S	NO.	YDS.	AVG.	LG	TD	NO.	YDS.	AVG.	LG	TD	W/L	SCORE
09/07	at Broncos	S	5	41	8.2	9	0	0	0	0.0	0	0	L	24-31
09/15	Eagles	S	6	65	10.8	16	0	0	0	0.0	0	0	L	27-30
09/21	at Jaguars	S	5	80	16.0	39	0	0	0	0.0	0	0	W	44-17
09/28	Titans	S	6	105	17.5	37	0	1	5	5.0	5	0	W	41-17
10/05	Ravens	S	9	90	10.0	21	0	0	0	0.0	0	0	W	20-13
10/09	at Texans	S	9	223	24.8	49	1	0	0	0.0	0	0	W	33-28
10/19	Bengals	S	7	107	15.3	46	0	0	0	0.0	0	0	W	27-0
10/26	at Steelers	S	6	155	25.8	45	1	0	0	0.0	0	0	L	34-51
11/03	at Giants	S	3	71	23.7	31t	1	0	0	0.0	0	0	W	40-24
11/16	Patriots	S	3	24	8.0	13	0	0	0	0.0	0	0	L	20-42
11/23	Jaguars	S	4	122	30.5	73t	1	1	15	15.0	15	0	W	23-3
11/30	Washington	S	5	62	12.4	25	1	0	0	0.0	0	0	W	49-27
12/07	at Browns	S	10	150	15.0	42t	2	0	0	0.0	0	0	W	25-24
12/14	Texans	S	4	50	12.5	20	0	0	0	0.0	0	0	W	17-10
12/21	at Cowboys						INACTIV	/E					L	7-42
12/28	at Titans	S	0	0	0.0	0	0	0	0	0.0	0	0	W	27-10
2014 TO	DTALS	15-15	82	1,345	16.4	73T	7	2	20	10.0	15	0	11-5	

WIDE RECEIVER



C

2015 GAME-BY-GAME REGULAR-SEASON STATISTICS (COLTS)

				REC	EIVING			RUSHING						
DATE	OPPONENT	P/S	NO.	YDS.	AVG.	LG	TD	NO.	YDS.	AVG.	LG	TD	W/L	SCORE
09/13	at Bills	S	7	88	12.6	30	0	0	0	0.0	0	0	L	14-27
09/21	Jets	S	4	45	11.3	27	0	0	0	0.0	0	0	L	7-20
09/27	at Titans	S	4	94	23.5	48	0	0	0	0.0	0	0	W	35-33
10/04	Jaguars	S	7	67	9.6	17	0	0	0	0.0	0	0	W	16-13+
10/08	at Texans	S	5	88	17.6	43	0	0	0	0.0	0	0	W	27-20
10/18	Patriots	S	6	74	12.3	27	1	0	0	0.0	0	0	L	27-34
10/25	Saints	S	4	150	37.5	87t	2	0	0	0.0	0	0	L	21-27
11/02	at Panthers	S	1	15	15.0	15	0	0	0	0.0	0	0	L	26-29+
11/08	Broncos	S	5	82	16.4	30	0	0	0	0.0	0	0	W	27-24
11/22	at Falcons	Р	2	21	10.5	15	0	0	0	0.0	0	0	W	24-21
11/29	Buccaneers	S	6	95	15.8	31	2	0	0	0.0	0	0	W	25-12
12/06	at Steelers	S	3	36	12.0	19	0	0	0	0.0	0	0	L	10-45
12/13	at Jaguars	S	4	132	33.0	57	0	0	0	0.0	0	0	L	16-51
12/20	Texans	S	3	29	9.7	13	0	0	0	0.0	0	0	L	10-16
12/27	at Dolphins	S	4	64	16.0	28	0	0	0	0.0	0	0	W	18-12
01/03	Titans	S	4	44	11.0	18	0	0	0	0.0	0	0	W	30-24
2015 TO	DTALS	16-15	69	1,124	16.3	87T	5	0	0	0.0	0	0	8-8	

^{+ -} Overtime

2016 GAME-BY-GAME REGULAR-SEASON STATISTICS (COLTS)

										,		,		
				REC	EIVING				RUS	SHING				
DATE	OPPONENT	P/S	NO.	YDS.	AVG.	LG	TD	NO.	YDS.	AVG.	LG	TD	W/L	SCORE
09/11	Lions	S	6	79	13.2	32	0	0	0	0.0	0	0	L	35-39
09/18	at Broncos	S	4	41	10.3	16	0	0	0	0.0	0	0	L	20-34
09/25	Chargers	S	8	174	21.8	63t	1	0	0	0.0	0	0	W	26-22
10/02	at Jaguars	S	7	42	6.0	14	1	0	0	0.0	0	0	L	27-30
10/09	Bears	S	10	171	17.1	35t	1	0	0	0.0	0	0	W	29-23
10/16	at Texans	S	3	49	16.3	31	0	0	0	0.0	0	0	L	23-26+
10/23	at Titans	S	7	133	19.0	37t	1	0	0	0.0	0	0	W	34-26
10/30	Chiefs	S	1	20	20.0	20	0	0	0	0.0	0	0	L	14-30
11/06	at Packers	S	6	82	13.7	27	0	0	0	0.0	0	0	W	31-26
11/20	Titans	S	5	97	19.4	50	1	0	0	0.0	0	0	W	24-17
11/24	Steelers	S	3	54	18.0	32	0	0	0	0.0	0	0	L	7-28
12/05	at Jets	S	9	146	16.2	34	0	0	0	0.0	0	0	W	41-10
12/11	Texans	S	9	115	12.8	35t	1	0	0	0.0	0	0	L	17-22
12/18	at Vikings	S	3	45	15.0	31	0	0	0	0.0	0	0	W	34-6
12/24	at Raiders	S	4	105	26.3	39	0	0	0	0.0	0	0	L	25-33
01/01	Jaguars	S	6	95	15.8	28	0	0	0	0.0	0	0	W	24-20
2016 TO	DTALS	16-16	91	1,448	15.9	63T	6	0	0	0.0	0	0	8-8	
. Overti	me													

^{+ -} Overtime

				REC	EIVING				RUS	SHING				
DATE	OPPONENT	P/S	NO.	YDS.	AVG.	LG	TD	NO.	YDS.	AVG.	LG	TD	W/L	SCORE
09/10	at Rams	S	3	57	19.0	32	0	0	0	0.0	0	0	L	9-46
09/17	Cardinals	S	4	49	12.3	16	0	0	0	0.0	0	0	L	13-16+
09/24	Browns	S	7	153	21.9	61t	1	0	0	0.0	0	0	W	31-28
10/01	at Seahawks	S	3	30	10.0	13	0	0	0	0.0	0	0	L	18-46
10/08	49ers	S	7	177	25.3	63	0	0	0	0.0	0	0	W	26-23+
10/16	at Titans	S	1	19	19.0	19	0	0	0	0.0	0	0	L	22-36
10/22	Jaguars	S	2	27	13.5	17	0	0	0	0.0	0	0	L	0-27
10/29	at Bengals	S	2	15	7.5	17	0	0	0	0.0	0	0	L	23-24
11/05	at Texans	S	5	175	35.0	80t	2	0	0	0.0	0	0	W	20-14
11/12	Steelers	S	2	23	11.5	16	0	0	0	0.0	0	0	L	17-20
11/26	Titans	S	2	15	7.5	9	0	0	0	0.0	0	0	L	16-20
12/03	at Jaguars	S	3	51	17.0	40t	1	0	0	0.0	0	0	L	10-30
12/10	at Bills	S	2	20	10.0	10	0	0	0	0.0	0	0	L	7-13+
12/14	Broncos	S	5	41	8.2	13	0	0	0	0.0	0	0	L	13-25
12/23	at Ravens	S	6	100	16.7	24	0	0	0	0.0	0	0	L	16-23
12/31	Texans	S	3	14	4.7	9	0	0	0	0.0	0	0	W	22-13
2017 TO	TALS	16-16	57	966	16.9	80T	4	0	0	0.0	0	0	4-12	

^{+ -} Overtime



WIDE RECEIVER



U

2018 GAME-BY-GAME REGULAR-SEASON STATISTICS (COLTS)

				REC	EIVING				RUS	SHING				
DATE	OPPONENT	P/S	NO.	YDS.	AVG.	LG	TD	NO.	YDS.	AVG.	LG	TD	W/L	SCORE
09/09	Bengals	S	5	46	9.2	13	1	0	0	0.0	0	0	L	23-34
09/16	at Washington	S	7	83	11.9	22	1	0	0	0.0	0	0	W	21-9
09/23	at Eagles	S	5	50	10.0	29	0	0	0	0.0	0	0	L	16-20
09/30	Texans	S	4	115	28.8	42	0	0	0	0.0	0	0	L	34-37+
10/04	at Patriots						INACTI	VE					L	24-38
10/14	at Jets						INACTI	VE					L	34-42
10/21	Bills	S	4	25	6.3	11	2	0	0	0.0	0	0	W	37-5
10/28	at Raiders	S	1	34	34.0	34	0	0	0	0.0	0	0	W	42-28
11/11	Jaguars	S	3	77	25.7	35	0	0	0	0.0	0	0	W	29-26
11/18	Titans	S	9	155	17.2	68t	2	0	0	0.0	0	0	W	38-10
11/25	Dolphins	S	7	125	17.9	36	0	0	0	0.0	0	0	W	27-24
12/02	at Jaguars	S	8	77	9.6	16	0	0	0	0.0	0	0	L	0-6
12/09	at Texans	S	9	199	22.1	60	0	0	0	0.0	0	0	W	24-21
12/16	Cowboys	S	5	85	17.0	37	0	0	0	0.0	0	0	W	23-0
12/23	Giants	S	7	138	19.7	55	0	0	0	0.0	0	0	W	28-27
12/30	at Titans	S	2	61	30.5	43	0	0	0	0.0	0	0	W	33-17
2018 T	OTALS	14-14	76	1,270	16.7	68T	6	0	0	0.0	0	0	10-6	

^{+ -} Overtime

2019 GAME-BY-GAME REGULAR-SEASON STATISTICS (COLTS)

			KEU	EIVING				RUS	SHING				
OPPONENT	P/S	NO.	YDS.	AVG.	LG	TD	NO.	YDS.	AVG.	LG	TD	W/L	SCORE
at Chargers	S	8	87	10.9	19t	2	0	0	0.0	0	0	L	24-30+
at Titans	S	4	43	10.8	19	1	0	0	0.0	0	0	W	19-17
Falcons	S	8	65	8.1	26	1	0	0	0.0	0	0	W	27-24
Raiders						INACTI	VE					L	24-31
at Chiefs	S	4	37	9.3	14	0	0	0	0.0	0	0	W	19-13
Texans	S	6	74	12.3	25	1	0	0	0.0	0	0	W	30-23
Broncos	S	2	54	27.0	35	0	0	0	0.0	0	0	W	15-13
at Steelers						INACTI	VE					L	24-26
Dolphins						INACTI	VE					L	12-16
Jaguars						INACTI	VE					W	33-13
at Texans	S	3	18	6.0	8	0	0	0	0.0	0	0	L	17-20
Titans						INACTI	VE					L	17-31
at Buccaneers						INACTI	VE					L	35-38
at Saints	S	4	25	6.3	11	0	0	0	0.0	0	0	L	7-34
Panthers	S	3	26	8.7	11	0	0	0	0.0	0	0	W	38-6
at Jaguars	S	3	72	24.0	33	0	0	0	0.0	0	0	L	20-38
TALS	10-10	45	501	11.1	35	5	0	0	0.0	0	0	7-9	
	at Chargers at Titans Falcons Raiders at Chiefs Texans Broncos at Steelers Dolphins Jaguars at Texans Titans at Buccaneers at Saints Panthers at Jaguars	at Chargers S at Titans S Falcons S Raiders at Chiefs S Raiders S Broncos S Broncos S Broncos S at Steelers Dolphins Jaguars at Texans S Titans at Buccaneers at Saints S Panthers S at Jaguars S TALS 10-10	at Chargers S 8 at Titans S 4 Falcons S 8 Raiders at Chiefs S 4 Texans S 6 Broncos S 2 at Steelers Dolphins Jaguars at Texans S 3 Titans at Buccaneers at Saints S 4 Panthers S 3 at Jaguars S 3 TALS 10-10 45	at Chargers S 8 87 at Titans S 4 43 Falcons S 8 65 Raiders at Chiefs S 4 37 Texans S 6 74 Broncos S 2 54 at Steelers Dolphins Jaguars at Texans S 3 18 Titans at Buccaneers at Saints S 4 25 Panthers S 3 26 Fanthers S 3 72 TALS 10-10 45 501	at Chargers S 8 87 10.9 at Titans S 4 43 10.8 Falcons S 8 65 8.1 Raiders at Chiefs S 4 37 9.3 Texans S 6 74 12.3 Broncos S 2 54 27.0 at Steelers Dolphins Jaguars at Texans S 3 18 6.0 Titans at Buccaneers at Saints S 4 25 6.3 Panthers S 3 26 8.7 TALS 10-10 45 501 11.1	at Chargers S 8 87 10.9 19t at Titans S 4 43 10.8 19 Falcons Raiders at Chiefs S 4 37 9.3 14 Texans S 6 74 12.3 25 Broncos S 2 54 27.0 35 at Steelers Dolphins Jaguars at Texans S 3 18 6.0 8 Titans at Buccaneers at Saints S 4 25 6.3 11 Panthers S 3 26 8.7 11 at Jaguars S 3 72 240 33 TALS 10-10 45 501 11.1 35	at Chargers S 8 87 10.9 19t 2 at Titans S 4 43 10.8 19 1 Raiders S 8 65 8.1 26 1 Raiders S 4 37 9.3 14 0 Texans S 6 74 12.3 25 1 Broncos S 2 54 27.0 35 0 at Steelers Dolphins Jaguars at Texans S 3 18 6.0 8 0 Titans S 4 25 6.3 11 0 INACTI IN	at Chargers S 8 87 10.9 19t 2 0 at Titans S 4 43 10.8 19 1 0 Raiders	at Chargers S 8 87 10.9 19t 2 0 0 0 at Titans S 4 43 10.8 19 1 0 0 0 Falcons S 8 65 8.1 26 1 0 0 0 Raiders at Chiefs S 4 37 9.3 14 0 0 0 0 0 0 0 0 0 0 0 0 0 0 0 0 0 0	at Chargers S 8 87 10.9 19t 2 0 0 0.0 at Titans S 4 43 10.8 19 1 0 0 0.0 Raiders at Chiefs S 4 37 9.3 14 0 0 0 0.0 Broncos S 2 54 27.0 35 0 0 0 0.0 Broncos S 2 54 27.0 35 0 0 0 0.0 at Steelers Dolphins Jaguars at Texans S 3 18 6.0 8 0 NACTIVE INACTIVE at Buccaners at Saints S 4 25 6.3 11 0 0 0 0.0 Titans S 3 26 8.7 11 0 0 0 0.0 TALS 10-10 45 501 11.1 35 5 0 0 0 0.0 10.0 10.0 10.0 10.0 10.0 10.	at Chargers S 8 87 10.9 19t 2 0 0 0.0 0.0 0 at Titans S 4 43 10.8 19 1 0 0 0.0 0 0 Raiders INACTIVE AT EVEN S 5 6 74 12.3 25 1 0 0 0 0.0 0 Broncos S 2 54 27.0 35 0 0 0 0.0 0 at Steelers Dolphins Jaguars AT Exans S 3 18 6.0 8 0 NACTIVE INACTIVE AT EXAMPLE AT EXAMPL	at Chargers S 8 8 87 10.9 19t 2 0 0 0 0.0 0 0 0 at Titans S 4 43 10.8 19 1 0 0 0 0.0 0 0 0 0 0 0 0 0 0 0 0 0 0 0	At Chargers S

^{+ -} Overtime

			RECEIVING RUSHING											
DATE	OPPONENT	P/S	NO.	YDS.	AVG.	LG	TD	NO.	YDS.	AVG.	LG	TD	W/L	SCORE
09/13	at Jaguars	S	4	53	13.3	20	0	0	0	0.0	0	0	L	20-27
09/20	Vikings	S	3	28	9.3	28	0	0	0	0.0	0	0	W	28-11
09/27	Jets	S	3	52	17.3	25	0	0	0	0.0	0	0	W	36-7
10/04	at Bears	S	3	29	9.7	13	0	0	0	0.0	0	0	W	19-11
10/11	at Browns	S	6	69	11.5	18	0	0	0	0.0	0	0	L	23-32
10/18	Bengals	S	1	11	11.0	11	0	0	0	0.0	0	0	W	31-27
11/01	at Lions	S	2	9	4.5	5	0	0	0	0.0	0	0	W	41-21
11/08	Ravens					0N	INACTIV	/E LIST					L	10-24
11/12	at Titans	S	4	40	10.0	12	0	0	0	0.0	0	0	W	34-17
11/22	Packers	S	3	36	12.0	23	0	0	0	0.0	0	0	W	34-31+
11/29	Titans	S	4	81	20.3	50	1	0	0	0.0	0	0	L	26-45
12/06	at Texans	S	8	110	13.8	21t	1	0	0	0.0	0	0	W	26-20
12/13	at Raiders	S	5	86	17.2	41t	2	0	0	0.0	0	0	W	44-27
12/20	Texans	S	4	71	17.8	41	0	0	0	0.0	0	0	W	27-20
12/27	at Steelers	S	3	60	20.0	25	0	0	0	0.0	0	0	L	24-28
01/03	Jaguars	S	3	27	9.0	15	1	0	0	0.0	0	0	W	28-14
2020 TO	TALS	15-15	56	762	13.6	50	5	0	0	0.0	0	0	11-5	

^{+ -} Overtime



WIDE RECEIVER





2012 GAME-BY-GAME POSTSEASON STATISTICS (COLTS)

			RECEIVING											
DATE	OPPONENT	P/S	NO.	YDS.	AVG.	LG	TD	NO.	YDS.	AVG.	LG	TD	W/L	SCORE
01/06	at Ravens	Р	8	66	8.3	25	0	0	0	0.0	0	0	L	9-24
2012 TOTALS 1-0		8	66	8.3	25	0	0	0	0.0	0	0	0-1		

2013 GAME-BY-GAME POSTSEASON STATISTICS (COLTS)

				REC	RUSHING									
DATE	OPPONENT	P/S	NO.	YDS.	AVG.	LG	TD	NO.	YDS.	AVG.	LG	TD	W/L	SCORE
01/04	Chiefs	S	13	224	17.2	64t	2	0	0	0.0	0	0	W	45-44
01/11	at Patriots	S	4	103	25.8	46	0	0	0	0.0	0	0	L	22-43
2013 TO	2013 TOTALS 2-2		17	327	19.2	64T	2	0	0	0.0	0	0	1-1	

2014 GAME-BY-GAME POSTSEASON STATISTICS (COLTS)

				REC	EIVING									
DATE	OPPONENT	P/S	NO.	YDS.	AVG.	LG	TD	NO.	YDS.	AVG.	LG	TD	W/L	SCORE
01/04	Bengals	S	6	103	17.2	30	0	0	0	0.0	0	0	W	26-10
01/11	at Broncos	S	4	72	18.0	23	0	1	1	1.0	1	0	W	24-13
01/18	at Patriots	S	1	36	36.0	36	0	0	0	0.0	0	0	L	7-45
2014 TO	DTALS	3-3	11	211	19.2	36	0	1	1	1.0	1	0	2-1	

2018 GAME-BY-GAME POSTSEASON STATISTICS (COLTS)

				REC	EIVING									
DATE	OPPONENT	P/S	NO.	YDS.	AVG.	LG	TD	NO.	YDS.	AVG.	LG	TD	W/L	SCORE
01/05	at Texans	S	5	85	17.0	38	0	0	0	0.0	0	0	W	21-7
01/12	at Chiefs	S	4	60	15.0	29t	1	0	0	0.0	0	0	L	13-31
2018 TO	OTALS	2-2	9	145	16.1	38	1	0	0	0.0	0	0	1-1	

2020 GAME-BY-GAME POSTSEASON STATISTICS (COLTS)

				RUSHING										
DATE	OPPONENT	P/S	NO.	YDS.	AVG.	LG	TD	NO.	YDS.	AVG.	LG	TD	W/L	SCORE
01/09	at Bills	S	2	32	16.0	23	0	0	0	0.0	0	0	L	24-27
2020 TOTALS 1-1		2	32	16.0	23	0	0	0	0.0	0	0	0-1		

2012 GAME-BY-GAME REGULAR-SEASON STATISTICS (COLTS)

				KICKOFF RETURNS PUNT RETURNS											
DATE	OPPONENT	P/S	RET	YDS	AVG	LG	TD	NO	FC	YDS	AVG	LG	TD	W/L	SCORE
09/09	at Bears						IN	ACTIVE						Ĺ	21-41
09/16	Vikings	Р	1	19	19.0	19	0	1	1	11	11.0	11	0	W	23-20
09/23	Jaguars	Р	1	26	26.0	26	0	4	1	29	7.3	14	0	L	17-22
10/07	Packers	Р	0	0	0.0	0	0	2	5	13	6.5	7	0	W	30-27
10/14	at Jets	Р	0	0	0.0	0	0	0	3	0	0.0	0	0	L	9-35
10/21	Browns	Р	0	0	0.0	0	0	1	2	8	8.0	8	0	W	17-13
10/28	at Titans	Р	0	0	0.0	0	0	1	0	13	13.0	13	0	W	19-13+
11/04	Dolphins	Р	0	0	0.0	0	0	4	0	29	7.3	14	0	W	23-20
11/08	at Jaguars	Р	0	0	0.0	0	0	1	2	12	12.0	12	0	W	27-10
11/18	at Patriots	Р	5	73	14.6	20	0	1	0	7	7.0	7	0	L	24-59
11/25	Bills	Р	0	0	0.0	0	0	4	1	111	27.8	75t	1	W	20-13
12/02	at Lions	Р	0	0	0.0	0	0	2	2	6	3.0	4	0	W	35-33
12/09	Titans	Р	0	0	0.0	0	0	2	0	24	12.0	17	0	W	27-23
12/16	at Texans	Р	0	0	0.0	0	0	2	0	18	9.0	15	0	L	17-29
12/23	at Chiefs	S	0	0	0.0	0	0	0	1	0	0.0	0	0	W	20-13
12/30	Texans	Р	0	0	0.0	0	0	1	0	19	19.0	19	0	W	28-16
2012 TO	DTALS	15-1	7	118	16.9	26	0	26	18	300	11.5	75T	1	11-5	

+ - Overtime

T.Y. HILTON

WIDE RECEIVER





2013 GAME-BY-GAME REGULAR-SEASON STATISTICS (COLTS)

				KICKOFF	RETURN	S			P	UNT RET	URNS				
DATE	OPPONENT	P/S	RET	YDS	AVG	LG	TD	NO	FC	YDS	AVG	LG	TD	W/L	SCORE
09/08	Raiders	Р	0	0	0.0	0	0	1	0	23	23.0	23	0	W	21-17
09/15	Dolphins	P	0	0	0.0	0	0	1	1	7	7.0	7	0	L	20-24
09/22	at 49ers	P	0	0	0.0	0	0	2	3	16	8.0	12	0	W	27-7
09/29	at Jaguars	S	0	0	0.0	0	0	5	0	19	3.8	9	0	W	37-3
10/06	Seahawks	P	0	0	0.0	0	0	0	2	0	0.0	0	0	W	34-28
10/14	at Chargers	P	0	0	0.0	0	0	2	0	10	5.0	5	0	L	9-19
10/20	Broncos	S	0	0	0.0	0	0	3	3	35	11.7	15	0	W	39-33
11/03	at Texans	P	0	0	0.0	0	0	1	2	34	34.0	34	0	W	27-24
11/10	Rams	S	0	0	0.0	0	0	0	1	0	0.0	0	0	L	8-38
11/14	at Titans	S	0	0	0.0	0	0	2	0	15	7.5	16	0	W	30-27
11/24	at Cardinals	S	0	0	0.0	0	0	0	0	0	0.0	0	0	L	11-40
12/01	Titans	S	0	0	0.0	0	0	0	0	0	0.0	0	0	W	22-14
12/08	at Bengals	S	0	0	0.0	0	0	0	0	0	0.0	0	0	L	28-42
12/15	Texans	S	0	0	0.0	0	0	0	0	0	0.0	0	0	W	25-3
12/22	at Chiefs	S	0	0	0.0	0	0	0	0	0	0.0	0	0	W	23-7
12/29	Jaguars	S	0	0	0.0	0	0	0	0	0	0.0	0	0	W	30-10
2013 TO	DTALS	16-10	0	0	0.0	0	0	17	12	159	9.4	34	0	11-5	

2014 GAME-BY-GAME REGULAR-SEASON STATISTICS (COLTS)

				KICKOFF	RETURN	S			P	UNT RET	JRNS				
DATE	OPPONENT	P/S	RET	YDS	AVG	LG	TD	NO	FC	YDS	AVG	LG	TD	W/L	SCORE
09/07	at Broncos	S	0	0	0.0	0	0	0	0	0	0.0	0	0	L	24-31
09/15	Eagles	S	0	0	0.0	0	0	0	0	0	0.0	0	0	L	27-30
09/21	at Jaguars	S	0	0	0.0	0	0	0	0	0	0.0	0	0	W	44-17
09/28	Titans	S	0	0	0.0	0	0	0	0	0	0.0	0	0	W	41-17
10/05	Ravens	S	0	0	0.0	0	0	0	0	0	0.0	0	0	W	20-13
10/09	at Texans	S	0	0	0.0	0	0	0	0	0	0.0	0	0	W	33-28
10/19	Bengals	S	0	0	0.0	0	0	0	0	0	0.0	0	0	W	27-0
10/26	at Steelers	S	0	0	0.0	0	0	0	0	0	0.0	0	0	L	34-51
11/03	at Giants	S	1	0	0.0	0	0	0	0	0	0.0	0	0	W	40-24
11/16	Patriots	S	0	0	0.0	0	0	0	0	0	0.0	0	0	L	20-42
11/23	Jaguars	S	0	0	0.0	0	0	0	0	0	0.0	0	0	W	23-3
11/30	Washington	S	0	0	0.0	0	0	0	0	0	0.0	0	0	W	49-27
12/07	at Browns	S	0	0	0.0	0	0	0	0	0	0.0	0	0	W	25-24
12/14	Texans	S	0	0	0.0	0	0	0	0	0	0.0	0	0	W	17-10
12/21	at Cowboys						IN/	ACTIVE						L	7-42
12/28	at Titans	S	0	0	0.0	0	0	0	0	0	0.0	0	0	W	27-10
2014 TO	OTALS	15-15	1	0	0.0	0	0	0	0	0	0.0	0	0	11-5	

2015 GAME-BY-GAME REGULAR-SEASON STATISTICS (COLTS)

				KICKOFF	S			P	UNT RET	URNS					
DATE	OPPONENT	P/S	RET	YDS	AVG	LG	TD	NO	FC	YDS	AVG	LG	TD	W/L	SCORE
09/13	at Bills	S	0	0	0.0	0	0	0	0	0	0.0	0	0	L	14-27
09/21	Jets	S	0	0	0.0	0	0	0	0	0	0.0	0	0	L	7-20
09/27	at Titans	S	0	0	0.0	0	0	0	0	0	0.0	0	0	W	35-33
10/04	Jaguars	S	0	0	0.0	0	0	0	0	0	0.0	0	0	W	16-13+
10/08	at Texans	S	0	0	0.0	0	0	0	0	0	0.0	0	0	W	27-20
10/18	Patriots	S	0	0	0.0	0	0	0	0	0	0.0	0	0	L	27-34
10/25	Saints	S	0	0	0.0	0	0	0	0	0	0.0	0	0	L	21-27
11/02	at Panthers	S	0	0	0.0	0	0	4	2	16	4.0	10	0	L	26-29+
11/08	Broncos	S	0	0	0.0	0	0	0	0	0	0.0	0	0	W	27-24
11/22	at Falcons	P	0	0	0.0	0	0	0	0	0	0.0	0	0	W	24-21
11/29	Buccaneers	S	0	0	0.0	0	0	0	0	0	0.0	0	0	W	25-12
12/06	at Steelers	S	0	0	0.0	0	0	0	0	0	0.0	0	0	L	10-45
12/13	at Jaguars	S	0	0	0.0	0	0	0	0	0	0.0	0	0	L	16-51
12/20	Texans	S	0	0	0.0	0	0	0	0	0	0.0	0	0	L	10-16
12/27	at Dolphins	S	0	0	0.0	0	0	0	0	0	0.0	0	0	W	18-12
01/03	Titans	S	0	0	0.0	0	0	0	0	0	0.0	0	0	W	30-24
2015 TO	OTALS	16-15	0	0	0.0	0	0	4	2	16	4.0	10	0	8-8	

+ - Overtime

T.Y. HILTON

WIDE RECEIVER





2016 GAME-BY-GAME REGULAR-SEASON STATISTICS (COLTS)

				KICKOFF	RETURN	S			P	UNT RET	URNS				
DATE	OPPONENT	P/S	RET	YDS	AVG	LG	TD	NO	FC	YDS	AVG	LG	TD	W/L	SCORE
09/11	Lions	S	1	0	0.0	0	0	0	0	0	0.0	0	0	L	35-39
09/18	at Broncos	S	0	0	0.0	0	0	0	0	0	0.0	0	0	L	20-34
09/25	Chargers	S	0	0	0.0	0	0	0	0	0	0.0	0	0	W	26-22
10/02	at Jaguars	S	0	0	0.0	0	0	0	0	0	0.0	0	0	L	27-30
10/09	Bears	S	0	0	0.0	0	0	0	0	0	0.0	0	0	W	29-23
10/16	at Texans	S	1	5	5.0	5	0	0	0	0	0.0	0	0	L	23-26+
10/23	at Titans	S	0	0	0.0	0	0	0	0	0	0.0	0	0	W	34-26
10/30	Chiefs	S	0	0	0.0	0	0	1	1	5	5.0	5	0	L	14-30
11/06	at Packers	S	0	0	0.0	0	0	0	0	0	0.0	0	0	W	31-26
11/20	Titans	S	0	0	0.0	0	0	0	0	0	0.0	0	0	W	24-17
11/24	Steelers	S	0	0	0.0	0	0	0	0	0	0.0	0	0	L	7-28
12/05	at Jets	S	0	0	0.0	0	0	0	0	0	0.0	0	0	W	41-10
12/11	Texans	S	0	0	0.0	0	0	0	0	0	0.0	0	0	L	17-22
12/18	at Vikings	S	0	0	0.0	0	0	0	0	0	0.0	0	0	W	34-6
12/24	at Raiders	S	0	0	0.0	0	0	0	0	0	0.0	0	0	L	25-33
01/01	Jaguars	S	0	0	0.0	0	0	0	0	0	0.0	0	0	W	24-20
2016 TO	OTALS	16-16	2	5	2.5	5	0	1	1	5	5.0	5	0	8-8	
+ - Overti	me														

2017 GAME-BY-GAME REGULAR-SEASON STATISTICS (COLTS)

				KICKOFF	RETURN	S			P	UNT RET	URNS				
DATE	OPPONENT	P/S	RET	YDS	AVG	LG	TD	NO	FC	YDS	AVG	LG	TD	W/L	SCORE
09/10	at Rams	S	0	0	0.0	0	0	0	0	0	0.0	0	0	L	9-46
09/17	Cardinals	S	0	0	0.0	0	0	0	0	0	0.0	0	0	L	13-16+
09/24	Browns	S	0	0	0.0	0	0	0	0	0	0.0	0	0	W	31-28
10/01	at Seahawks	S	0	0	0.0	0	0	0	0	0	0.0	0	0	L	18-46
10/08	49ers	S	0	0	0.0	0	0	0	0	0	0.0	0	0	W	26-23+
10/16	at Titans	S	0	0	0.0	0	0	0	0	0	0.0	0	0	L	22-36
10/22	Jaguars	S	0	0	0.0	0	0	0	0	0	0.0	0	0	L	0-27
10/29	at Bengals	S	0	0	0.0	0	0	0	0	0	0.0	0	0	L	23-24
11/05	at Texans	S	0	0	0.0	0	0	0	0	0	0.0	0	0	W	20-14
11/12	Steelers	S	0	0	0.0	0	0	0	0	0	0.0	0	0	L	17-20
11/26	Titans	S	0	0	0.0	0	0	0	0	0	0.0	0	0	L	16-20
12/03	at Jaguars	S	0	0	0.0	0	0	0	0	0	0.0	0	0	L	10-30
12/10	at Bills	S	0	0	0.0	0	0	0	0	0	0.0	0	0	L	7-13+
12/14	Broncos	S	0	0	0.0	0	0	0	0	0	0.0	0	0	L	13-25
12/23	at Ravens	S	0	0	0.0	0	0	0	0	0	0.0	0	0	L	16-23
12/31	Texans	S	0	0	0.0	0	0	0	0	0	0.0	0	0	W	22-13
2017 T (+ - Overti		16-16	0	0	0.0	0	0	0	0	0	0.0	0	0	4-12	

2012 GAME-BY-GAME POSTSEASON STATISTICS (COLTS)

				KICKOFF	RETURN	S			P	UNT RET	URNS	,			
DATE	OPPONENT	P/S	RET	YDS	AVG	LG	TD	NO	FC	YDS	AVG	LG	TD	W/L	SCORE
01/06	at Ravens	P	0	0	0.0	0	0	0	0	0	0.0	0	0	L	9-24
2012 TO	PO12 TOTALS 1-0		n	n	0.0	n	n	n	n	n	0.0	n	n	0_1	

2013 GAME-BY-GAME POSTSEASON STATISTICS (COLTS)

				KICKOFF	RETURN	S			P	UNT RET	URNS				
DATE	OPPONENT	P/S	RET	YDS	AVG	LG	TD	NO	FC	YDS	AVG	LG	TD	W/L	SCORE
01/04	Chiefs	S	0	0	0.0	0	0	0	0	0	0.0	0	0	W	45-44
01/11	at Patriots	S	0	0	0.0	0	0	0	0	0	0.0	0	0	L	22-43
2013 TO	OTALS	2-2	0	0	0.0	0	0	0	0	0	0.0	0	0	1-1	

2014 GAME-BY-GAME POSTSEASON STATISTICS (COLTS)

				KICKOFF	RETURN	S			P	UNT RET	URNS				
DATE	OPPONENT	P/S	RET	YDS	AVG	LG	TD	NO	FC	YDS	AVG	LG	TD	W/L	SCORE
01/04	Bengals	S	0	0	0.0	0	0	0	0	0	0.0	0	0	W	26-10
01/11	at Broncos	S	0	0	0.0	0	0	0	0	0	0.0	0	0	W	24-13
01/18	at Patriots	S	0	0	0.0	0	0	1	1	10	10.0	10	0	L	7-45
2014 TO	DTALS	3-3	0	0	0.0	0	0	1	1	10	10.0	10	0	2-1	



U

RUNNING BACK

(NYE-heem)

NYHEIM HINES: SELECTED BY THE COLTS IN THE FOURTH ROUND (104TH OVERALL) OF THE 2018 NFL DRAFT.



5-9 * 196 LBS NFL EXP: 4 (4TH YEAR WITH THE COLTS) BORN: 11/12/96



COLLEGE: **NORTH CAROLINA STATE**

4TH-AND-SHORT

- In his first three seasons, he tallied 226 carries for 893 yards and seven touchdowns while adding 170 receptions for 1,227 yards and six touchdowns in 48 games (eight starts).
- Owns franchise records for single-game punt return yards (195) and punt return touchdowns (two).
- One of five players in NFL history to have two punt returns for touchdowns of 70 yards or more in a single game.
- Holds the Colts record for most receptions by a running back in their first three seasons.
- Serves as the 2021 National Spokesperson for the Muscular Dystrophy Association.

DOWN THE STRETCH

Pregame rituals: I read the same Bible verses in the same

Favorite musician: Drake and Lil Uzi Vert

Hobbies: Fortnite, Big Fortnite guv.

Hidden talents: I'm really good at tumbling, like flipping. I was on SportsCenter in 2015 for doing a flip, backflip catch.

Players you tried to model your game after growing up: Brian Westbrook and Warrick Dunn. I loved those guys growing up and then being from Carolina, I loved Steve Smith. He was the guy that showed me a little guy can do it. I ended up meeting him, which is really cool.

If you could have dinner with any three people, who would you invite: Warren Buffett, LeBron James and Bill Gates

Best advice you've been given: My parents told me to remain humble because any day, this can be taken from you. In football, you can be a millionaire one day and one hit away from never playing again.

What motivates you: My mother and grandmother's battles with muscular dystrophy, for sure. I also want to give my future kids and father and sister and mother a better life. They sacrificed so much for me and spent a lot of money. I don't want to fail them and hope I can repay them someday.



C

RUNNING BACK

(NYE-heen

GROWING UP WITH A WHOLE LOT OF LOVE

One of Hines' best friends is former Stanford running back Bryce Love. Growing up in North Carolina, Hines and Love competed with each other in track, with their fathers coaching them to premier national success on the Carolina Elite track team. The pair played football against each other only once in high school, as seniors in the 2014 North Carolina 4AA State Semifinals, but Love emerged victorious. In college, the pair talked on a regular basis and Hines would routinely stay up to as late as 2 a.m. to watch Love's Stanford games. "Sometimes we talk about the frustrations, the good, the bad," Hines told *The News & Observer* in 2017. "And sometimes we just talk about life." In a 2017 *ESPN.com* article, Love said, "We go way, way, way, way back. We've run track together since we were little kids.



We're like family." Love was selected in the fourth round (112th overall) of the 2019 NFL Draft by Washington.

PLAYING FOR A DIFFERENT KIND OF GREEN

A major source of motivation for Hines is his mother, who is currently battling muscular dystrophy. Hines' grandmother passed of the same illness in 2004. "What my mother is going through makes me think about things from a different perspective. I never liked the color green until I found out that the muscular dystrophy ribbon color is green. My mother and my grandmother's battle with muscular dystrophy is definitely something that motivates

me on the field." Hines participated in the NFL's My Cause My Cleats initiative in each of his first three years to bring money and awareness for MD. He currently serves as the 2021 National Spokesperson for the Muscular Dystrophy Association.



A CARFER DAY

In Week 16 of the 2019 season vs. Carolina, Hines was named AFC Special Teams Player of the Week after he returned three punts for 195 yards (65.0 avg.) and two touchdowns. His punt return yards (195), punt return average (65.0) and punt return touchdowns (two) all set new single-game franchise records. He posted a careerlong 84-yard punt return for a touchdown in the first quarter, which is the longest punt return for a score by a Colts player since 2007 (T.J. Rushing, 90-yard touchdown return vs. Oakland 12/16/07). He added his second punt return for a touchdown in the fourth quarter (71 yards) to give Indianapolis a 31-6 lead. Hines became the first NFL player since 2012 to have multiple punt return touchdowns in a game and the first to have 195 yards and two touchdowns since 2004. The 195 punt return yards were the most in an NFL game since 2004 (Eddie Drummond 11/14/04, 199 vs. Jacksonville). Hines also became the fifth player with two punt returns for touchdowns of 70 yards or longer in a single game in NFL history.



N.C. STATE TRACK STAR

In addition to excelling on the football field, Hines was a menace on the track for the Wolfpack. He won two ACC Championships in the outdoor 4x100m relay and received numerous All-ACC honors while competing for the indoor and outdoor track and field teams as a freshman and sophomore. His twin sister, Nyah, ran indoor and outdoor track with him in college as well.



#TWINNING

Nyheim was born a few minutes before his twin sister, Nyah, on Nov. 12, 1996. For three days, the pair were known as Zion and Zoe, respectively, before their grandmother stated those names



were, "Yuck," leading to their name change. Growing up, Nyah would edge out Nyheim in races and sporting activities and still politely teases Nyheim about it to this day. While being offered more than 40 scholarships to play football, Nyheim wanted to go to college with his sister and the siblings ended up running track together at North Carolina State. They remain extremely close and have been nearly inseparable all their lives.



U

RUNNING BACK

(NYE-been

A PASSION FOR BOJANGLES

The bye week is usually a time for all the players to go home, go back to their colleges or even just heal up and get ready for the second half of the season. Hines had a different approach. In 2018, he decided to work at a Bojangles restaurant in Raleigh, N.C. "My agent had connections with somebody and set it up," he told Andrew Brandt. "I took some orders outside the drive thru." He

enjoyed the experience but one thing was very clear to him. "The fast food industry is really stressful because you have to please the people," said Hines. He is focused on football now and wouldn't mind owning a Bojangles in the future. "Hopefully I'll keep building a relationship with them and have an opportunity with them later on in life."



NFL HIGHLIGHTS

- In three seasons, he has played in 48 games (eight starts) and has totaled 226 carries for 893 yards and seven touchdowns as well as 170 receptions for 1,227 yards and six touchdowns. He also has 39 punt returns for 581 yards and two touchdowns and nine kickoff returns for 193 yards. Has competed in three postseason games (one start) and has tallied nine carries for 99 yards as well as one reception for eight yards. Also added one punt return for 14 yards.
- Appeared in all 16 games (two starts) in 2020 and accumulated 89 carries for 380 vards and three touchdowns while also adding 63 receptions for 482 vards and four touchdowns. In Week 1 at Jacksonville. he recorded seven rushes for 28 yards and one touchdown as well as eight receptions for 45 yards and a touchdown. He is the first Colts player to have a rushing touchdown and receiving touchdown in the same game since Eric Ebron did it against Jacksonville in Week 10 of 2018. Hines is just the fifth Colts player and the second in the Indianapolis era to record at least one rushing touchdown and one receiving touchdown in Week 1 of the regular season. In Week 6 at Cincinnati, he recorded five receptions for 27 yards. With his first three receptions, he passed Joe Washington (127) for the third-most receptions by a Colts running back in their first three seasons. He also passed Washington for the 10th-most receptions by a Colts player in their first three seasons. In Week 8 at Detroit, he registered three receptions for 54 yards and two touchdowns. It was his second-career multiple-receiving touchdown game. In Week 10 at Tennessee, he tallied 12 carries for 70 yards and one touchdown and also added five receptions for 45 yards and one touchdown. He is the first Colts player to have multiple games with both in a single season since Joseph Addai (two) in 2009. According to NFL Research, Hines is only the second

NFL HIGHLIGHTS CONT...

player since at least 1948 to have his first career game of 100-plus scrimmage vards and two-plus touchdowns fall on their birthday (Samkon Gado in Week 10 of 2005). In Week 12 vs. Tennessee, he led the team in rushing with 10 carries for 29 yards. He also contributed a team-high eight receptions for 66 yards. In Week 16 at Pittsburgh, he registered eight carries for 44 yards as well as five receptions for 20 yards. He passed Marshall Faulk (164) for the most receptions by a Colts running back in their first three seasons. In Week 17 vs. Jacksonville, he registered two carries for 17 yards as well as six receptions for 50 yards. He tied Bill Brooks (170) for the fourth-most receptions by a Colts player in their first three seasons. Saw action in one postseason contest and recorded six carries for 75 yards, one reception for eight yards and one punt return for 14 vards.

- In 2019, he played in all 16 games (two starts) and had 52 carries for 199 yards and two touchdowns and 44 receptions for 320 yards. He also had nine punt returns for 281 yards and two touchdowns and six kickoff returns for 123 yards. In Week 4 vs. Oakland he led the team in with six receptions for 39 yards and added three carries for six yards. In Week 7 vs. Houston, he passed Joseph Addai (81) for the thirdmost receptions by a Colts running back in their first two seasons in the NFL. In Week 16 vs. Carolina he had three punt returns for 195 yards and two touchdowns. Hines became the first NFL player since 2012 to have multiple punt return touchdowns in a game and the first to have 195 yards and two touchdowns since 2004. The 195 punt return yards established a new single-game franchise record and are the most in an NFL game since 2004 (Eddie Drummond 11/14/04, 199 vs. Jacksonville). The two punt return touchdowns set a franchise record for the most in a single-game. Hines became the fifth player with two punt returns for touchdowns of 70 yards or longer in a single game in NFL history.
- He appeared in all 16 games (four starts) in 2018 and totaled 85 carries for 314 yards and two touchdowns and 63 receptions for 425 yards and two touchdowns. Scored his first career touchdown in a Week 2 win at Washington. In Week 4 vs. Houston he had a teamhigh nine receptions for 63 yards and two touchdowns. In Week 8, he set a career-high in rushing yards (78) on 11 carries. In Week 17 at Tennessee, he passed Edgerrin James (62) for the third-most receptions by a rookie in franchise history. Appeared in two postseason games and had three carries for 24 yards.





RUNNING BACK

(NVE-base)

COLLEGE HIGHLIGHTS

- Played in 38 games (23 starts) in three seasons (2015-17) at North Carolina State.
- Totaled 258 rushing attempts for 1,399 yards (5.4 avg.) and 13 touchdowns, 89 receptions for 933 yards and one touchdown, 88 kickoff returns for 2,171 yards (24.7 avg.) and two scores and 11 punt returns for 135 yards and one touchdown.
- His 2,171 kickoff return yards rank second in school history.
- Finished with the third-most all-purpose yards (4,638) in N.C. State history.
- In 2017, earned First Team All-ACC honors as a running back and was a third-team choice as a specialist.
- Garnered Second Team All-America recognition from the American Football Coaches Association (AFCA) as an allpurpose player.
- Was one of four finalists for the Paul Hornung Award, given to the nation's most versatile player.
- Also starred for the N.C. State indoor and outdoor track & field teams, earning First Team All-America honors in the men's 4x100m relay in 2016.
- As a junior in 2017, played in all 13 games (12 starts) at running back for the Wolfpack. Registered 197 carries for 1,112 yards (5.6 avg.) and 12 touchdowns, 26 receptions for 152 yards, 21 kickoff returns for 469 yards and 11 punt returns for 135 yards and one touchdown.
- . Led the ACC with 143.6 all-purpose yards per game.
- Appeared in 12 games (six starts) in 2016 and tallied 13 carries for 44 yards, 43 receptions (career-high) for 525 yards and 32 kickoff returns for 782 yards and one touchdown.
- Played in all 13 games (five starts) as a freshman in 2015 in a variety of roles — wide receiver, kick returner and running back. Totaled 48 rushing attempts for 243 yards (5.1 avg.) and one touchdown, 20 receptions for 256 yards and one touchdown and 35 kickoff returns for 920 yards (26.3 avg.) and one touchdown.

PERSONAL

- Attended Garner (N.C.) High School, where he played running back and helped the team to a 13-2 record and the North Carolina 4AA state championship semifinals in 2014.
- Finished his high school career with 6,242 rushing yards, 7,299 total yards and 126 touchdowns – all school records.
- Named to The Associated Press all-state team as a senior.
- Placed second in the 4A state finals in both the 100meter and 300-meter hurdles.
- Rated as the No. 3 all-purpose back nationally and as the No. 4 player in North Carolina by Scout com.
- His twin sister, Nyah, was a hurdler for the Wolfpack track & field team.
- Participated in the NFL's My Cause My Cleats initiative and represented the Muscular Dystrophy Association (2018-20).
- Currently serves as the 2021 National Spokesperson for the Muscular Dystrophy Association.
- · Studied management at N.C. State.

		NYH	HEIM I	HINES'	- NFL F	REGUL	AR SE	ASON	STAT	ISTICS			
					RUS	SHING				REC	EIVING		
DATE	TEAM	GP	GS	NO.	YDS.	AVG.	LG	TD	NO.	YDS.	AVG.	LG	TD
2018	Colts	16	4	85	314	3.7	18	2	63	425	6.7	28	2
2019	Colts	16	2	52	199	3.8	18	2	44	320	7.3	21	0
2020	Colts	16	2	89	380	4.3	31	3	63	482	7.7	29t	4
TOTAL	S	48	8	226	893	4.0	31	7	170	1,227	7.2	29T	6





RUNNING BACK

		١	IYHEI	M HINE	S' - NF	L POST	SEAS	ON S	TATIST	īcs		-	
					RUS	SHING				REC	EIVING		
DATE	TEAM	GP	GS	NO.	YDS.	AVG.	LG	TD	NO.	YDS.	AVG.	LG	TD
2018	Colts	2	1	3	24	8.0	14	0	0	0	0.0	0	0
2020	Colts	1	0	6	75	12.5	33	0	1	8	8.0	8	0
TOTAL	S	3	1	9	99	11.0	33	0	1	8	8.0	8	0

700		NYHE	IM HINE	S' - NFL	REG	ULAR	SEASO	N STA	TISTIC	S		
			KICKOFF	RETURNS					PUNT RETU	JRNS		
DATE	TEAM	RET.	YDS.	AVG.	LG	TD	NO.	FC	YDS.	AVG.	LG	TD
2018	Colts	0	0	0.0	0	0	0	0	0	0.0	0	0
2019	Colts	6	123	20.5	25	0	9	4	281	31.2	84t	2
2020	Colts	3	70	23.3	27	0	30	14	300	10.0	26	0
TOTAL	S	9	193	21.4	27	0	39	18	581	14.9	84T	2

		NYF	HEIM HI	NES' - N	IFL PC	STSE	ASON S	STATIS	STICS			
			KICKOFF	RETURNS					PUNT RETU	RNS		
DATE	TEAM	RET.	YDS.	AVG.	LG	TD	NO.	FC	YDS.	AVG.	LG	TD
2018	Colts	0	0	0.0	0	0	0	0	0	0.0	0	0
2020	Colts	0	0	0.0	0	0	1	2	14	14.0	14	0
TOTAL	S	0	0	0.0	0	0	1	2	14	14.0	14	0

	SINGLE-GAME HIGHS:	RUSHING/RECEI\	/ING
Rush Attempts	15 at New England Patriots, Oct 04, 2018 12 at Tennessee Titans, Nov 12, 2020	Fair Catches	3 vs. Jacksonville Jaguars, Jan 03, 2021 2 at Pittsburgh Steelers, Dec 27, 2020
Rushing Yards	11 at Oakland Raiders, Oct 28, 2018 78 at Oakland Raiders, Oct 28, 2018 70 at Tennessee Titans, Nov 12, 2020	Punt Return Yards	4 more at 2. 195 vs. Carolina Panthers, Dec 22, 2019 63 at Pittsburgh Steelers, Dec 27, 2020
Longest Runs	58 at Las Vegas Raiders, Dec 13, 2020 31 at Las Vegas Raiders, Dec 13, 2020 23 vs. Houston Texans, Dec 20, 2020	Longest Punt Return	42 at Chicago Bears, Oct 04, 2020 84t vs. Carolina Panthers, Dec 22, 2019 71t vs. Carolina Panthers, Dec 22, 2019
Rushing TDs	20 vs. Jacksonville Jaguars, Jan 03, 2021 1 at Houston Texans, Dec 06, 2020 6 more at 1.	Punt Returns	40 vs. Carolina Panthers, Dec 22, 2019 4 vs. Jacksonville Jaguars, Jan 03, 2021 3 more at 4.
Receptions	9 at Jacksonville Jaguars, Dec 02, 2018 1 more at 9.	Punt Return TDs	2 vs. Carolina Panthers, Dec 22, 2019 3 1 at Tennessee Titans, Sep 15, 2019
Receiving Yards	66 vs. Tennessee Titans, Nov 29, 2020 63 vs. Houston Texans, Sep 30, 2018 54 at Detroit Lions, Nov 01, 2020	•	1 more at 1. s 1 vs. Green Bay Packers, Nov 22, 20205 more at 1.
Longest Receptions	29t at Detroit Lions, Nov 01, 2020 28 vs. New York Giants, Dec 23, 2018	Most TDs	2 at Tennessee Titans, Nov 12, 2020 4 more at 2.
Receiving TDs	22t at Detroit Lions, Nov 01, 2020 2 at Detroit Lions, Nov 01, 2020 1 more at 2.	Rushing Average	8.3 at Las Vegas Raiders, Dec 13, 2020 7.1 at Oakland Raiders, Oct 28, 2018 5.8 at Tennessee Titans, Nov 12, 2020
All-Purpose Yards	201 vs. Carolina Panthers, Dec 22, 2019 127 at Pittsburgh Steelers, Dec 27, 2020 115 at Tennessee Titans, Nov 12, 2020	Receiving Average	18.0 at Detroit Lions, Nov 01, 2020 11.5 at Kansas City Chiefs, Oct 06, 2019 11.3 vs. Denver Broncos, Oct 27, 2019
Kickoff Returns	2 at Houston Texans, Nov 21, 2019 1 more at 2.	Punt Return Average	1 more at 11.3. 65.0 vs. Carolina Panthers, Dec 22, 2019
Kickoff Return Yards	44 vs. Jacksonville Jaguars, Nov 17, 2019 36 at Houston Texans, Nov 21, 2019 27 at Detroit Lions, Nov 01, 2020	i uni neturii Average	21.0 at Pittsburgh Steelers, Dec 27, 2020 10.5 at Chicago Bears, Oct 04, 2020
Longest Kickoff Retur	n 27 at Detroit Lions, Nov 01, 2020		

...1 more at 24.

25 vs. Jacksonville Jaguars, Nov 17, 2019 24 at Jacksonville Jaguars, Sep 13, 2020





RUNNING BACK

(NYE-beem)

SINGLE-GAME HIGHS - POSTSEASON: RUSHING/RECEIVING

Rush Attempts

6 at Buffalo Bills, Jan 09, 2021 3 at Kansas City Chiefs, Jan 12, 2019

Rushing Yards

75 at Buffalo Bills, Jan 09, 2021

Longest Runs

24 at Kansas City Chiefs, Jan 12, 2019 33 at Buffalo Bills, Jan 09, 2021

29 at Buffalo Bills, Jan 09, 2021 14 at Kansas City Chiefs, Jan 12, 2019

Receptions Receiving Yards 1 at Buffalo Bills, Jan 09, 2021 8 at Buffalo Bills, Jan 09, 2021

Longest Receptions 8 at Buffalo Bills, Jan 09, 2021

All-Purpose Yards

97 at Buffalo Bills, Jan 09, 2021 24 at Kansas City Chiefs, Jan 12, 2019

Fair Catches

Punt Return Yards **Punt Returns**

2 at Buffalo Bills, Jan 09, 2021 14 at Buffalo Bills, Jan 09, 2021 Longest Punt Return 14 at Buffalo Bills, Jan 09, 2021 1 at Buffalo Bills, Jan 09, 2021

2018 GAME-BY-GAME REGULAR-SEASON STATISTICS (COLTS)

	PROPERTY OF THE PROPERTY OF TH													
				RUS	SHING			REC	EIVING					
DATE	OPPONENT	P/S	NO.	YDS.	AVG.	LG	TD	NO.	YDS.	AVG.	LG	TD	W/L	SCORE
09/09	Bengals	Р	5	19	3.8	6	0	7	33	4.7	17	0	L	23-34
09/16	at Washington	Р	4	7	1.8	8t	1	1	-2	-2.0	-2	0	W	21-9
09/23	at Eagles	Р	5	18	3.6	14	0	5	25	5.0	12	0	L	16-20
09/30	Texans	S	4	10	2.5	7	0	9	63	7.0	14t	2	L	34-37+
10/04	at Patriots	S	15	45	3.0	9	0	7	45	6.4	21	0	L	24-38
10/14	at Jets	Р	3	14	4.7	8	0	2	21	10.5	11	0	L	34-42
10/21	Bills	Р	5	47	9.4	18	0	1	-5	-5.0	-5	0	W	37-5
10/28	at Raiders	Р	11	78	7.1	15	0	2	7	3.5	7	0	W	42-28
11/11	Jaguars	S	3	3	1.0	2	0	3	19	6.3	9	0	W	29-26
11/18	Titans	Р	5	14	2.8	8	0	1	20	20.0	20	0	W	38-10
11/25	Dolphins	Р	9	28	3.1	9	0	2	22	11.0	19	0	W	27-24
12/02	at Jaguars	Р	4	5	1.3	3	0	9	50	5.6	11	0	L	0-6
12/09	at Texans	Р	3	1	0.3	2	0	3	16	5.3	10	0	W	24-21
12/16	Cowboys	S	6	19	3.2	8	0	4	45	11.3	19	0	W	23-0
12/23	Giants	Р	2	2	1.0	1t	1	4	41	10.3	28	0	W	28-27
12/30	at Titans	Р	1	4	4.0	4	0	3	25	8.3	17	0	W	33-17
2018 TO	TALS	16-4	85	314	3.7	18	2	63	425	6.7	28	2	10-6	

^{+ -} Overtime

				RUS	SHING			RECEIVING						
DATE	OPPONENT	P/S	NO.	YDS.	AVG.	LG	TD	NO.	YDS.	AVG.	LG	TD	W/L	SCORE
09/08	at Chargers	S	4	13	3.3	6	0	4	4	1.0	8	0	L	24-30+
09/15	at Titans	P	2	9	4.5	5	0	1	5	5.0	5	0	W	19-17
09/22	Falcons	P	2	3	1.5	2	0	3	26	8.7	17	0	W	27-24
09/29	Raiders	P	3	6	2.0	4	0	6	39	6.5	14	0	L	24-31
10/06	at Chiefs	Р	2	-1	-0.5	3	0	4	46	11.5	18	0	W	19-13
10/20	Texans	P	1	3	3.0	3	0	1	13	13.0	13	0	W	30-23
10/27	Broncos	P	4	12	3.0	11	0	3	34	11.3	20	0	W	15-13
11/03	at Steelers	Р	1	7	7.0	7	0	1	21	21.0	21	0	L	24-26
11/10	Dolphins	Р	3	14	4.7	7	0	4	30	7.5	12	0	L	12-16
11/17	Jaguars	Р	3	11	3.7	7t	1	3	24	8.0	19	0	W	33-13
11/21	at Texans	P	9	51	5.7	18	0	2	10	5.0	5	0	L	17-20
12/01	Titans	S	4	22	5.5	14	1	2	18	9.0	11	0	L	17-31
12/08	at Buccaneers	P	4	1	0.3	5	0	4	24	6.0	8	0	L	35-38
12/16	at Saints	Р	2	10	5.0	5	0	2	2	1.0	1	0	L	7-34
12/22	Panthers	Р	1	4	4.0	4	0	1	2	2.0	2	0	W	38-6
12/29	at Jaguars	Р	7	34	4.9	15	0	3	22	7.3	9	0	L	20-38
2019 T	019 TOTALS 16-2		52	199	3.8	18	2	44	320	7.3	21	0	7-9	

^{+ -} Overtime





RUNNING BACK

2020 GAME-BY-GAME REGULAR-SEASON STATISTICS (COLTS)

				RUS	SHING		RECEIVING							
DATE	OPPONENT	P/S	NO.	YDS.	AVG.	LG	TD	NO.	YDS.	AVG.	LG	TD	W/L	SCORE
09/13	at Jaguars	Р	7	28	4.0	12t	1	8	45	5.6	9	1	L	20-27
09/20	Vikings	P	0	0	0.0	0	0	1	4	4.0	4	0	W	28-11
09/27	Jets	Р	7	21	3.0	11	0	4	40	10.0	12	0	W	36-7
10/04	at Bears	P	9	24	2.7	12	0	3	8	2.7	15	0	W	19-11
10/11	at Browns	P	3	8	2.7	5	0	2	22	11.0	18	0	L	23-32
10/18	Bengals	P	0	0	0.0	0	0	5	27	5.4	11	0	W	31-27
11/01	at Lions	P	5	8	1.6	6	0	3	54	18.0	29t	2	W	41-21
11/08	Ravens	P	2	18	9.0	14	0	2	20	10.0	17	0	L	10-24
11/12	at Titans	P	12	70	5.8	14	1	5	45	9.0	13t	1	W	34-17
11/22	Packers	S	6	2	0.3	4	0	3	31	10.3	13	0	W	34-31+
11/29	Titans	S	10	29	2.9	10	0	8	66	8.3	19	0	L	26-45
12/06	at Texans	P	6	10	1.7	5t	1	3	22	7.3	9	0	W	26-20
12/13	at Raiders	Р	7	58	8.3	31	0	4	17	4.3	6	0	W	44-27
12/20	Texans	Р	5	43	8.6	23	0	2	11	5.5	9	0	W	27-20
12/27	at Steelers	Р	8	44	5.5	11	0	4	20	5.0	11	0	L	24-28
01/03	Jaguars	Р	2	17	8.5	20	0	6	50	8.3	14	0	W	28-14
2020 TO	TALS	16-2	89	380	4.3	31	3	63	482	7.7	29T	4	11-5	

^{+ -} Overtime

2018 GAME-BY-GAME POSTSEASON STATISTICS (COLTS)

				RUS	SHING				REC	EIVING				
DATE	OPPONENT	P/S	NO.	YDS.	AVG.	LG	TD	NO.	YDS.	AVG.	LG	TD	W/L	SCORE
01/05	at Texans	S	0	0	0.0	0	0	0	0	0.0	0	0	W	21-7
01/12	at Chiefs	P	3	24	8.0	14	0	0	0	0.0	0	0	L	13-31
2018 TO	DTALS	2-1	3	24	8.0	14	0	0	0	0.0	0	0	1-1	

2020 GAME-BY-GAME POSTSEASON STATISTICS (COLTS)

				RUSHING					RECEIVING					
DATE	OPPONENT	P/S	NO.	YDS.	AVG.	LG	TD	NO.	YDS.	AVG.	LG	TD	W/L	SCORE
01/09	at Bills	Р	6	75	12.5	33	0	1	8	8.0	8	0	L	24-27
2020 TO	OTALS	1-0	6	75	12.5	33	0	1	8	8.0	8	0	0-1	

			KICKOFF RETURNS					PUNT RETURNS							
DATE	OPPONENT	P/S	RET	YDS	AVG	LG	TD	NO	FC	YDS	AVG	LG	TD	W/L	SCORE
09/09	Bengals	Р	0	0	0.0	0	0	0	0	0	0.0	0	0	L	23-34
09/16	at Washington	P	0	0	0.0	0	0	0	0	0	0.0	0	0	W	21-9
09/23	at Eagles	P	0	0	0.0	0	0	0	0	0	0.0	0	0	L	16-20
09/30	Texans	S	0	0	0.0	0	0	0	0	0	0.0	0	0	L	34-37+
10/04	at Patriots	S	0	0	0.0	0	0	0	0	0	0.0	0	0	L	24-38
10/14	at Jets	P	0	0	0.0	0	0	0	0	0	0.0	0	0	L	34-42
10/21	Bills	P	0	0	0.0	0	0	0	0	0	0.0	0	0	W	37-5
10/28	at Raiders	P	0	0	0.0	0	0	0	0	0	0.0	0	0	W	42-28
11/11	Jaguars	S	0	0	0.0	0	0	0	0	0	0.0	0	0	W	29-26
11/18	Titans	P	0	0	0.0	0	0	0	0	0	0.0	0	0	W	38-10
11/25	Dolphins	P	0	0	0.0	0	0	0	0	0	0.0	0	0	W	27-24
12/02	at Jaguars	P	0	0	0.0	0	0	0	0	0	0.0	0	0	L	0-6
12/09	at Texans	P	0	0	0.0	0	0	0	0	0	0.0	0	0	W	24-21
12/16	Cowboys	S	0	0	0.0	0	0	0	0	0	0.0	0	0	W	23-0
12/23	Giants	P	0	0	0.0	0	0	0	0	0	0.0	0	0	W	28-27
12/30	at Titans	Р	0	0	0.0	0	0	0	0	0	0.0	0	0	W	33-17
2018 T	DTALS	16-4	0	0	0.0	0	0	0	0	0	0.0	0	0	10-6	

^{+ -} Overtime





RUNNING BACK


(NVE-been

2019 GAME-BY-GAME REGULAR-SEASON STATISTICS (COLTS)

			KICKOFF RETURNS					PUNT RETURNS							
DATE	OPPONENT	P/S	RET	YDS	AVG	LG	TD	NO	FC	YDS	AVG	LG	TD	W/L	SCORE
09/08	at Chargers	S	0	0	0.0	0	0	0	0	0	0.0	0	0	L	24-30+
09/15	at Titans	Р	0	0	0.0	0	0	0	0	0	0.0	0	0	W	19-17
09/22	Falcons	Р	0	0	0.0	0	0	0	0	0	0.0	0	0	W	27-24
09/29	Raiders	P	0	0	0.0	0	0	0	0	0	0.0	0	0	L	24-31
10/06	at Chiefs	P	0	0	0.0	0	0	0	0	0	0.0	0	0	W	19-13
10/20	Texans	P	0	0	0.0	0	0	0	0	0	0.0	0	0	W	30-23
10/27	Broncos	P	0	0	0.0	0	0	0	0	0	0.0	0	0	W	15-13
11/03	at Steelers	P	0	0	0.0	0	0	0	0	0	0.0	0	0	L	24-26
11/10	Dolphins	P	0	0	0.0	0	0	0	0	0	0.0	0	0	L	12-16
11/17	Jaguars	P	2	44	22.0	25	0	0	0	0	0.0	0	0	W	33-13
11/21	at Texans	P	2	36	18.0	18	0	0	0	0	0.0	0	0	L	17-20
12/01	Titans	S	0	0	0.0	0	0	2	2	32	16.0	23	0	L	17-31
12/08	at Buccaneers	P	0	0	0.0	0	0	2	0	34	17.0	19	0	L	35-38
12/16	at Saints	P	1	19	19.0	19	0	0	2	0	0.0	0	0	L	7-34
12/22	Panthers	P	0	0	0.0	0	0	3	0	195	65.0	84t	2	W	38-6
12/29	at Jaguars	P	1	24	24.0	24	0	2	0	20	10.0	18	0	L	20-38
2019 TO + - Overti		16-2	6	123	20.5	25	0	9	4	281	31.2	84T	2	7-9	

					PUNT RETURNS					· 1					
DATE	OPPONENT	P/S	RET	YDS	AVG	LG	TD	NO	FC	YDS	AVG	LG	TD	W/L	SCORE
09/13	at Jaguars	P	1	24	24.0	24	0	0	0	0	0.0	0	0	L	20-27
09/20	Vikings	Р	0	0	0.0	0	0	4	0	40	10.0	16	0	W	28-11
09/27	Jets	Р	0	0	0.0	0	0	1	2	12	12.0	12	0	W	36-7
10/04	at Bears	Р	0	0	0.0	0	0	4	1	42	10.5	21	0	W	19-11
10/11	at Browns	Р	0	0	0.0	0	0	1	1	7	7.0	7	0	L	23-32
10/18	Bengals	Р	0	0	0.0	0	0	2	0	17	8.5	10	0	W	31-27
11/01	at Lions	Р	1	27	27.0	27	0	1	1	12	12.0	12	0	W	41-21
11/08	Ravens	Р	0	0	0.0	0	0	4	0	21	5.3	11	0	L	10-24
11/12	at Titans	Р	0	0	0.0	0	0	0	1	0	0.0	0	0	W	34-17
11/22	Packers	S	0	0	0.0	0	0	2	0	9	4.5	5	0	W	34-31+
11/29	Titans	S	0	0	0.0	0	0	0	2	0	0.0	0	0	L	26-45
12/06	at Texans	Р	1	19	19.0	19	0	2	0	22	11.0	13	0	W	26-20
12/13	at Raiders	Р	0	0	0.0	0	0	1	0	2	2.0	2	0	W	44-27
12/20	Texans	Р	0	0	0.0	0	0	1	1	13	13.0	13	0	W	27-20
12/27	at Steelers	Р	0	0	0.0	0	0	3	2	63	21.0	26	0	L	24-28
01/03	Jaguars	Р	0	0	0.0	0	0	4	3	40	10.0	14	0	W	28-14
2020 T	OTALS.	16-2	3	70	23.3	27	n	30	14	300	10.0	26	n	11-5	

²⁰²⁰ TOTA





U

WILL HOLDEN: SIGNED TO THE COLTS ACTIVE ROSTER FROM THE BALTIMORE RAVENS PRACTICE SQUAD ON DECEMBER 10, 2020.

6-7° 315 LBS

NFL EXP: 3
(2ND YEAR WITH THE COLTS)

BORN: 9/14/93



COLLEGE: VANDERBILT

4TH-AND-SHORT

- In his first four seasons, he appeared in 13 career games (eight starts).
- As a senior at Vanderbilt, he earned Second Team All-SEC honors after starting 13 games.
- Made his first start for Indianapolis in Week 16 of 2020 at PIT.

DOWN THE STRETCH

What is on your bucket list: Visit every continent

Do you have any pets: I have two Australian Shepherds, Nash and Tillman.

Do you have a pregame ritual: I eat the same pregame meal every time

What is the best advice you've been given: If you're constantly being spoon fed, the only thing you'll learn is the shape of the spoon — my father.

Who is your mentor: My father and father-in-law

Who is your favorite artist: Alan Jackson

What is your favorite food: Chicken parmesan

What are your pet peeves: When someone walks onto the elevator before you can walk off

Do you have any hidden talents: I can juggle

Who was your favorite athlete growing up: Michael Jordan

What are your hobbies off the field: Camping, hiking, shooting, hunting, fishing





NFL HIGHLIGHTS

- Has played in 13 career games (eight starts) in his time with the Colts (2018, 2020) Ravens (2019-20), San Francisco 49ers (2019), Seattle Seahawks (2019), Miami Dolphins (2019), New Orleans Saints (2018) and Arizona Cardinals (2017-18).
- In 2020, he appeared in two games (one start) with the Colts. He made his first start with Indianapolis in Week 16 at Pittsburgh. Also spent time on Baltimore's active roster and practice squad but did not see game action.
- Spent time on both the 49ers and Ravens practice squads in 2019 and did not see game action.
- In 2018, he saw action in four games (two starts) with the Cardinals at tackle. In Week 13 at Green Bay, he helped the team rush for 182 yards in a win.
- Played in seven games (five starts) as a rookie and started one at tight end, one at left guard and three at left tackle. Helped the Cardinals rush for 331 yards in the final three games of the regular season.

COLLEGE HIGHLIGHTS

- Appeared in 48 games (35 starts) at Vanderbilt (2012-16) playing guard and both tackle spots.
- In 2016, he started all 13 games and helped Ralph Webb become the school's all-time leading rusher. He earned Second Team All-SEC honors as voted on by the coaches and SEC Offensive Lineman of the Week after his performance against Ole Miss. Helped the offense score points on 43-of-46 possessions inside the 20-yard line in 2016.
- As a redshirt junior, he started all 12 games at left tackle and played 870 offensive snaps, the second most on the offensive line. Voted the team's offensive lineman of the week three times.
- In 2014, he appeared in 12 games (10 starts) at right tackle and totaled 26 pancake blocks.
- As a redshirt freshman, he played in 11 games and was used at both offensive guard and tackle.
- Redshirted the 2012 season.

PERSONAL

- Attended Clay High School in Green Cove Springs, Fla.
- Was a three-year starter and earned first-team all-state honors as a senior.
- Named to the Florida Times-Union's Super 24 team as a senior
- Also lettered in track and field.
- Majored in human and organizational development.
- · Married to his wife, Casey.
- A native of Green Cove Springs, Fla.

ADDITIONAL TRANSACTIONS

- Signed to the Baltimore practice squad on December 9, 2020.
- Released from the Ravens practice squad on November 28, 2020.
- Signed to the Baltimore practice squad on November 23, 2020.
- Signed to the Ravens active roster from the practice squad on November 21, 2020.
- Signed to the Baltimore practice squad on September 6, 2020.
- · Waived by the Ravens on September 5, 2020.
- Signed by Baltimore to a reserve/future contract on January 13, 2020.
- Signed to the Ravens practice squad on December 4, 2019.
- Released from the San Francisco practice squad on December 3, 2019.
- Signed to the 49ers practice squad on October 3, 2019.
- Released from the San Francisco practice squad on October 1, 2019.
- Signed to the 49ers practice squad on September 18, 2019.
- Waived by Seattle on August 31, 2019.
- Signed by the Seahawks as a free agent on August 29, 2019.
- Waived by Miami on August 26, 2019.
- Claimed by the Dolphins off waivers from Arizona on July 21, 2019.
- Waived by Arizona on July 20, 2019.
- Signed by the Cardinals as a free agent on November 29, 2018.
- Released from the New Orleans practice squad on November 28, 2019.
- Signed to the Saints practice squad on October 2, 2018.
- Released from the Colts practice squad on September 24, 2018.
- Signed to the Indianapolis practice squad on September 13, 2018.
- Waived by the Cardinals on September 2, 2018.
- Selected by Arizona in the fifth round (157th overall) of the 2017 NFL Draft.



		1000		ENIS MEL BESULAR SELECTION
		WIL	L HOLDI	EN'S - NFL REGULAR SEASON STATISTICS
DATE	TEAM	GP	GS	
2017	Cardinals	7	5	
2018	Cardinals	4	2	
2019	Ravens	0	0	
2020	Ravens	1	0	
				Went from Baltimore to Indianapolis.
2020	Colts	1	1	•
2020	TOTAL	2	1	
TOTAL	S	13	8	

		V	VILL HO	OLDEN'S - NFL POSTSEASON STATISTICS
DATE	TEAM	GP	GS	
2020	Colts	0	0	
TOTAL	S	0	0	

2017 GAME-BY-GAME REGULAR-SEASON STATISTICS (CARDINALS)

DATE	OPPONENT	P/S		W/L	SCORE
09/10	at Lions		INACTIVE	L	23-35
09/17	at Colts	S		W	16-13+
09/25	Cowboys	Р		L	17-28
10/01	49ers	S		W	18-15+
10/08	at Eagles	Р		L	7-34
10/15	Buccaneers		DID NOT PLAY (NON-INJURY)	W	38-33
10/22	at Rams		DID NOT PLAY (NON-INJURY)	L	0-33
11/05	at 49ers		INACTIVE	W	20-10
11/09	Seahawks		INACTIVE	L	16-22
11/19	at Texans		DID NOT PLAY (NON-INJURY)	L	21-31
11/26	Jaguars		DID NOT PLAY (NON-INJURY)	W	27-24
12/03	Rams		DID NOT PLAY (NON-INJURY)	L	16-32
12/10	Titans		DID NOT PLAY (NON-INJURY)	W	12-7
12/17	at Washington	S		L	15-20
12/24	Giants	S		W	23-0
12/31	at Seahawks	S		W	26-24
2017 TO	OTALS	7-5		8-8	
+ - Overti	me				

2018 GAME-BY-GAME REGULAR-SEASON STATISTICS (CARDINALS)

DATE	OPPONENT	P/S		W/L	SCORE
09/09	Washington		DID NOT PLAY	L	6-24
09/16	at Rams		PRACTICE SQUAD	L	0-34
09/23	Bears		PRACTICE SQUAD	L	14-16
09/30	Seahawks		PRACTICE SQUAD	L	17-20
10/07	at 49ers		NOT ON ROSTER	W	28-18
10/14	at Vikings		NOT ON ROSTER	L	17-27
10/18	Broncos		NOT ON ROSTER	L	10-45
10/28	49ers		NOT ON ROSTER	W	18-15
11/11	at Chiefs		NOT ON ROSTER	L	14-26
11/18	Raiders		NOT ON ROSTER	L	21-23
11/25	at Chargers		NOT ON ROSTER	L	10-45
12/02	at Packers	S		W	20-17
12/09	Lions		DID NOT PLAY (NON-INJURY)	L	3-17
12/16	at Falcons	Р		L	14-40
12/23	Rams	Р		L	9-31
12/30	at Seahawks	S		L	24-27
2018 T	OTALS	4-2		3-13	

DATE	OPPONENT	P/S		W/L	SCORE
09/08	at Dolphins		DID NOT PLAY	W	59-10
2019 T	DTALS	0-0		1-0	



2020 GAME-BY-GAME REGULAR-SEASON STATISTICS (RAVENS/COLTS)

			,	,	
DATE	OPPONENT	P/S		W/L	SCORE
09/13	Browns		PRACTICE SQUAD	W	38-6
09/20	at Texans		PRACTICE SQUAD	W	33-16
09/28	Chiefs		PRACTICE SQUAD	L	20-34
10/04	at Washington		PRACTICE SQUAD	W	31-17
10/11	Bengals		PRACTICE SQUAD	W	27-3
10/18	at Eagles		PRACTICE SQUAD	W	30-28
11/01	Steelers		PRACTICE SQUAD	L	24-28
11/08	at Colts		PRACTICE SQUAD	W	24-10
11/15	at Patriots		PRACTICE SQUAD	L	17-23
11/22	Titans	Р		L	24-30+
12/02	at Steelers		RESERVE/COVID-19	L	14-19
12/08	Cowboys		RESERVE/COVID-19	W	34-17
	,		Went from Ravens to Colts.		
12/13	at Raiders		ON INACTIVE LIST	W	44-27
12/20	Texans		ON INACTIVE LIST	W	27-20
12/27	at Steelers	S		L	24-28
01/03	Jaguars		ON INACTIVE LIST	W	28-14
2020 TO	DTALS	2-1		10-6	

+ - Overtime

2020 GAME-BY-GAME POSTSEASON STATISTICS (COLTS)

DATE	OPPONENT	P/S		W/L	SCORE
01/09	at Bills		INACTIVE	L	24-27
2020 T	DTALS	0-0		0-1	



JOEY HUNT: ORIGINALLY SIGNED BY THE COLTS AS A FREE AGENT ON AUGUST 23, 2020.



6-2 * 295 LBS **NFL EXP:** 5 (2ND YEAR WITH THE COLTS) **BORN:** 2/22/94

TCU COLLEGE: TEXAS CHRISTIAN

4TH-AND-SHORT

- In his first five seasons, he competed in 35 career games (11 starts).
- Appeared in a single-season career-high 14 games (eight starts) at center with Seattle in 2019.
- Earned First Team All-Big 12 honors as a senior and Second Team All-Big 12 honors as a junior.

NFL HIGHLIGHTS

- Has played in 35 career games (11 starts) in five seasons with the Colts (2020) and the Seattle Seahawks (2016-19). He also saw action in five postseason contests (two starts).
- In 2020, he appeared in a Week 14 win at Las Vegas at left guard. He also spent time on the Indianapolis practice squad.
- In 2019, he appeared in a single-season career-high 14 games (eight starts) at center. Helped the Seahawks offense rank eighth in total yards per game (374.4) and fourth in rushing yards per game (137.5) in the NFL.
- Saw action in 11 games (two starts) in 2018. Started in Week 3 and Week 17 wins.
- In 2017, spent the majority of the season on Seattle's practice squad before being signed to their active roster on December 5. He did not see game action.
- As a rookie, he played in nine games (one start) and made his first career start in Week 12 at Tampa Bay.

COLLEGE HIGHLIGHTS

- Appeared in 43 games (36 starts) at TCU (2012-15) and earned First Team All-Big 12 honors as a senior and Second Team All-Big 12 honors as a junior.
- . In 2015, he started 10 games at center and received First Team All-Big 12 honors after leading a TCU offense. that had a 1,000-yard rusher and receiver. Also earned Second Team Academic All-Big 12 accolades.
- As a junior, he earned Second Team All-Big 12 honors after he started all 13 games and helped a TCU offense finish second in the nation in scoring (46.5 points per game) and tied for fifth in total offense (533.0 yards per game).
- . In 2013, he started all 12 games on the offensive line. He started 11 games at center and one at right guard. Also earned Second Team Academic All-Big 12 honors.
- As a true freshman, he appeared in seven games (one) start) and helped the Horned Frogs accumulate 1,977 rushing yards and 13 rushing touchdowns.

PERSONAL

- · Attended El Campo (Texas) High School and accumulated 210 tackles, 66.0 tackles for loss, 16.0 sacks, 15 forced fumbles and 10 fumble recoveries, while also playing offense and only allowing 1.0 sack.
- As a senior, he earned all-state honors on offense.
- · Ranked as the third-best center in the nation by 247Sports.
- Rated a three-star defensive tackle by Rivals.
- A three-time selection to the Victoria Advocate's All-Area team and a two-time Victoria Advocate Lineman
- · He is a member of the National Honor Society.
- Played for the United States in the 2012 International Bowl.
- · A native of El Campo, Texas.

ADDITIONAL TRANSACTIONS

- Re-signed by the Colts on March 29, 2021.
- Signed to the Indianapolis active roster from the practice squad on January 1, 2021.
- Signed to the Colts practice squad on December 21.
- . Signed to the Indianapolis active roster from the practice squad on December 19, 2020.
- Signed to the Colts practice squad on December 14.
- . Signed to the Indianapolis active roster from the practice squad on December 12, 2020.
- Signed to the Colts practice squad on December 7.
- . Signed to the Indianapolis active roster from the practice squad on December 5, 2020.
- . Signed to the Colts practice squad on November 30,
- . Signed to the Indianapolis active roster from the practice squad on November 28, 2020.
- Signed to the Colts practice squad on November 23. 2020
- Signed to the Indianapolis active roster from the practice squad on November 21, 2020.
- Signed to the Colts practice squad on September 6.
- Released by Indianapolis on September 5, 2020.
- Signed by the Colts as a free agent on August 23, 2020.
- Released by the Seattle Seahawks on July 26, 2020.
- . Signed to the Seahawks active roster from the practice squad on December 5, 2017.
- . Signed to the Seattle practice squad on September 3.
- Waived by the Seahawks on September 2, 2017.
- Selected by Seattle in the sixth round (215th overall) of the 2016 NFL Draft.

JOEY HUNT'S - NFL REGULAR SEASON STATISTICS					
DATE	TEAM	GP	GS		
2016	Seahawks	9	1		
2017	Seahawks	0	0		
2018	Seahawks	11	2		
2019	Seahawks	14	8		
2020	Colts	1	0		
TOTAL	S	35	11		



JOEY HUNT'S - NFL POSTSEASON STATISTICS

DATE	TEAM	GP	GS		
2016	Seahawks	2	0		
2018	Seahawks	1	0		
2019	Seahawks	2	2		
2020	Colts	0	0		
TOTAL	S	5	2		

2016 GAME-BY-GAME REGULAR-SEASON STATISTICS (SEAHAWKS)

DATE	OPPONENT	P/S		W/L/T	SCORE
09/11	Dolphins		INACTIVE	W	12-10
09/18	at Rams		INACTIVE	L	3-9
09/25	49ers		INACTIVE	W	37-18
10/02	at Jets		INACTIVE	W	27-17
10/16	Falcons	Р		W	26-24
10/23	at Cardinals	Р		T	6-6+
10/30	at Saints	Р		L	20-25
11/07	Bills		INACTIVE	W	31-25
11/13	at Patriots		INACTIVE	W	31-24
11/20	Eagles	Р		W	26-15
11/27	at Buccaneers	S		L	5-14
12/04	Panthers		INACTIVE	W	40-7
12/11	at Packers	Р		L	10-38
12/15	Rams	Р		W	24-3
12/24	Cardinals	P		L	31-34
01/01	at 49ers	Р		W	25-23
2016 T	DTALS	9-1		10-5-1	

^{+ -} Overtime

2017 GAME-BY-GAME REGULAR-SEASON STATISTICS (SEAHAWKS)

DATE	OPPONENT	P/S		W/L	SCORE
09/10	at Packers		DID NOT PLAY	L	9-17
09/24	at Titans		DID NOT PLAY	L	27-33
10/01	Colts		DID NOT PLAY	W	46-18
10/22	at Giants		DID NOT PLAY	W	24-7
10/29	Texans		DID NOT PLAY	W	41-38
11/05	Washington		DID NOT PLAY	L	14-17
11/09	at Cardinals		DID NOT PLAY	W	22-16
11/20	Falcons		DID NOT PLAY	L	31-34
11/26	at 49ers		DID NOT PLAY	W	24-13
12/03	Eagles		DID NOT PLAY	W	24-10
12/10	at Jaguars		INACTIVE	L	24-30
12/17	Rams		INACTIVE	L	7-42
12/24	at Cowboys		INACTIVE	W	21-12
12/31	Cardinals		INACTIVE	L	24-26
2017 T	DTALS	0-0		7-7	



2018 GAME-BY-GAME REGULAR-SEASON STATISTICS (SEAHAWKS)

DATE	OPPONENT	P/S		W/L	SCORE
09/09	at Broncos	Р		L	24-27
09/17	at Bears	Р		L	17-24
09/23	Cowboys	S		W	24-13
09/30	at Cardinals	Р		W	20-17
10/07	Rams	Р		L	31-33
10/14	at Raiders	Р		W	27-3
10/28	at Lions		INACTIVE	W	28-14
11/04	Chargers	P		L	17-25
11/11	at Rams		INACTIVE	L	31-36
11/15	Packers	P		W	27-24
11/25	at Panthers		INACTIVE	W	30-27
12/02	49ers	Р		W	43-16
12/10	Vikings		INACTIVE	W	21-7
12/16	at 49ers		INACTIVE	L	23-26+
12/23	Chiefs	Р		W	38-31
12/30	Cardinals	S		W	27-24
2018 TO	2018 TOTALS 11-2			10-6	
+ - Overti	me				

2019 GAME-BY-GAME REGULAR-SEASON STATISTICS (SEAHAWKS)

DATE	OPPONENT	P/S		W/L	SCORE
09/08	Bengals		INACTIVE	W	21-20
09/15	at Steelers		INACTIVE	W	28-26
09/22	Saints	P		L	27-33
09/29	at Cardinals	Р		W	27-10
10/03	Rams	Р		W	30-29
10/13	at Browns	Р		W	32-28
10/20	Ravens	Р		L	16-30
10/27	at Falcons	Р		W	27-20
11/03	Buccaneers	S		W	40-34+
11/11	at 49ers	S		W	27-24+
11/24	at Eagles	S		W	17-9
12/02	Vikings	S		W	37-30
12/08	at Rams	S		L	12-28
12/15	at Panthers	S		W	30-24
12/22	Cardinals	S		L	13-27
12/29	49ers	S		L	21-26
2019 TO	OTALS	14-8		11-5	

^{+ -} Overtime

DATE	OPPONENT	P/S		W/L	SCORE
09/13	at Jaguars		PRACTICE SQUAD	L	20-27
09/20	Vikings		PRACTICE SQUAD	W	28-11
09/27	Jets		PRACTICE SQUAD	W	36-7
10/04	at Bears		PRACTICE SQUAD	W	19-11
10/11	at Browns		PRACTICE SQUAD	L	23-32
10/18	Bengals		PRACTICE SQUAD	W	31-27
11/01	at Lions		PRACTICE SQUAD	W	41-21
11/08	Ravens		PRACTICE SQUAD	L	10-24
11/12	at Titans		PRACTICE SQUAD	W	34-17
11/22	Packers		DID NOT PLAY (NON-INJURY)	W	34-31+
11/29	Titans		DID NOT PLAY (NON-INJURY)	L	26-45
12/06	at Texans		DID NOT PLAY (NON-INJURY)	W	26-20
12/13	at Raiders	Р		W	44-27
12/20	Texans		DID NOT PLAY (NON-INJURY)	W	27-20
12/27	at Steelers		RESERVE/COVID-19	L	24-28
01/03	Jaguars		DID NOT PLAY (NON-INJURY)	W	28-14
2020 TO	DTALS	1-0		11-5	

^{+ -} Overtime

at Bills

0-0

2020 TOTALS



L

24-27

2016 GAME-BY-GAME POSTSEASON STATISTICS ((SEAHAWKS)
2010 GAINE-BT-GAINET GGTGEAGGIN GTATIGTICG (OLAHAVINO)

DATE	OPPONENT	P/S		W/L	SCORE
01/07	Lions	Р		W	26-6
01/14	at Falcons	Р		L	20-36
2016 T	DTALS	2-0		1-1	
	_				
	2	018 G	AME-BY-GAME POSTSEASON STATISTICS (SEAHAWKS)		
DATE	OPPONENT	P/S		W/L	SCORE
01/05	at Cowboys	Р		L	22-24
2018 T	DTALS	1-0		0-1	
	2	019 G	AME-BY-GAME POSTSEASON STATISTICS (SEAHAWKS)		
DATE	OPPONENT	P/S		W/L	SCORE
01/05	at Eagles	S		W	17-9
01/12	at Packers	S		L	23-28
2019 T	DTALS	2-2		1-1	
		2020	GAME-BY-GAME POSTSEASON STATISTICS (COLTS)		
DATE	OPPONENT	P/S		W/I	SCORE

DID NOT PLAY (NON-INJURY)



MALIK JEFFERSON: SIGNED BY THE COLTS AS A FREE AGENT ON MAY 5, 2021.



6-2 * 235 LBS NFL EXP: 4 (IST YEAR WITH THE COLTS) BORN: 11/15/96



4TH-AND-SHORT

- In his first three seasons, he registered three tackles (one solo) and 13 special teams stops.
- Named the 2017 Big 12 Conference Co-Defensive Player of the Year and First Team All-Big 12.
- In 2014, he won the High School Butkus Award, which is given to the nation's best linebacker.

DOWN THE STRETCH

Do you have any pets: I have a German Shepherd.

Do you have a pregame ritual: Listen to gospel music

Do vou have any nicknames: Lek

What is the best advice you've been given: Control what you can control

Who is your mentor: Mike Singletary

What is your favorite food: Italian

What is your favorite vacation spot: Hawaii

What is your favorite movie: "Me, Myself and Irene"

What are your pet peeves: Liars

Do you have any hidden talents: Driving

43 MALIK JEFFERSON

U

LINEBACKER

NFL HIGHLIGHTS

- Has played in 34 career games in his time with the Tennessee Titans (2020), Los Angeles Chargers (2019-20), Cleveland Browns (2019) and Cincinnati Bengals (2018) and has compiled three tackles (one solo) and 13 special teams stops.
- In 2020, he saw action in 13 games and tallied five special teams stops with the Chargers. He also spent time on the Titans practice squad.
- Appeared in nine games in 2019 and recorded one special teams tackle with Cleveland. Spent time at the end of the season on the Chargers practice squad.
- In 2018, he competed in 12 games and compiled three tackles (one solo) and seven special teams stops.

COLLEGE HIGHLIGHTS

- Saw action in 33 games (29 starts) at Texas (2015-17) and registered 233 tackles (158 solo), 25.5 tackles for loss, 12.0 sacks, six passes defensed, two forced fumbles and one fumble recovery.
- In 2017, he was named the Big 12 Conference Co-Defensive Player of the Year as well as First Team All-Big 12 after he tallied a team-high 110 tackles (79 solo), 10.0 tackles for loss and 4.0 sacks. He was also named a Second Team All-America choice and was a Butkus Award semifinalist.
- As a sophomore, he earned Second Team All-Big 12 accolades after he saw action in 11 games (nine starts) and accumulated 62 tackles (42 solo), 8.5 tackles for loss, 5.5 sacks, three passes defensed and one forced fumble.
- In 2015, he was named Big 12 Defensive Freshman of the Year after he registered 61 tackles (37 solo), 7.0 tackles for loss, 2.5 sacks, three passes defensed, one forced fumble and one fumble recovery. Against Oklahoma, he won Big 12 Defensive Player of the Week after he tallied six tackles (five solo), 2.0 tackles for loss and 2.0 sacks.

PERSONAL

- Attended Poteet High School in Mesquite, Texas.
- Ranked as the No. 1 linebacker in Texas by Scout and 247Sports.
- As a senior, he garnered first-team all-state honors after he compiled 81 tackles, 16.0 tackles for loss, 6.0 sacks, two forced fumbles and four blocked kicks.
- Competed in the 2015 Under Armour All-America Game.
- In 2014, he won the High School Butkus Award, which is given to the nation's best linebacker.
- Named a two-time All-America and all-state choice.
- Didn't play linebacker until his junior year of high school.
- · Also competed in baseball and track and field.
- First name is pronounced muh-LEEK.
- A native of Mesquite, Texas.

ADDITIONAL TRANSACTIONS

- Waived by the Los Angeles Chargers on March 12, 2021.
- Signed to the Chargers active roster from the practice squad on September 26, 2020.
- Signed to the Los Angeles Chargers practice squad on September 16, 2020.
- Released from the Titans practice squad on September 14, 2020.
- Signed to the Tennessee practice squad on September 9, 2020
- Waived by the Los Angeles Chargers on September 5, 2020.
- Signed by the Chargers to a reserve/future contract on December 31, 2019.
- Signed to the Los Angeles Chargers practice squad on November 25, 2019.
- · Waived by Cleveland on November 12, 2019.
- Claimed by the Browns off waivers from Cincinnati on September 1, 2019.
- · Waived by the Bengals on August 31, 2019.
- Selected by Cincinnati in the third round (78th overall) of the 2018 NFL Draft.

43 MALIK JEFFERSON



	The same	MALIK	IEE	EE	D	20	יואר		IEI	DE	CLII	۸D	QE.	۸٥	\sim	١٥.	ГΛ	TIC	TIC				-			
		WALIN	JEF	FE	Γ,)C		a gra-		. KE	GUL	.AR	SE	AO	UIV	١٥	IA	ПС	110	· O				10		
							T/	ACKLE	S			IN	ITERC	EPT	IONS	;	FU	IMB	LES			ST			MIS	SC
DATE	TEAM	GP	GS	TK	S	Α	TFL	YDS	SK	YDS	QBH	NO	YDS	LG	TD	PD	FF	FR	YDS	TK	S	Α	FF	FR	S	Α
2017	Bengals	0	0	0	0	0	0	0	0.0	0.0	0	0	0	0	0	0	0	0	0	0	0	0	0	0	0	0
2018	Bengals	12	0	3	1	2	0	0	0.0	0.0	0	0	0	0	0	0	0	0	0	7	4	3	0	0	0	0
2019	Browns	9	0	0	0	0	0	0	0.0	0.0	0	0	0	0	0	0	0	0	0	1	1	0	0	0	0	0
2020	Titans	0	0	0	0	0	0	0	0.0	0.0	0	0	0	0	0	0	0	0	0	0	0	0	0	0	0	0
							Wen	t from	Ten	nesse	e to L.	A. Ch	argers	s. '												
2020	Chargers	13	0	0	0	0	0	0	0.0	0.0	0	0	0	0	0	0	0	0	0	5	3	2	0	0	0	0
2020	TOTAL	13	0	0	0	0	0	0	0.0	0.0	0	0	0	0	0	0	0	0	0	5	3	2	0	0	0	0
TOTAL	S	34	0	3	1	2	0	0	0.0	0.0	0	0	0	0	0	0	0	0	0	13	8	5	0	0	0	0

SINGLE-GAME HIGHS: DEFENSIVE

Total Tackles 3 vs. New Orleans Saints, Nov 11, 2018

Special Teams Tackles 2 at Baltimore Ravens, Nov 18, 2018 ...2 more at 2.

2017 GAME-BY-GAME REGULAR-SEASON STATISTICS (BENGALS)

				1	ACKL	ES			IN	TERC	PTI	ONS	- [1	FUM	BLES		5	T		M	SC		
DATE	OPPONENT	P/S	TK S	A SK	YDS	TFL	YDS	QBH	NO	YDS	LG	TD F	ו סי	FF FI	R YDS	TK	S	A F	F FF	S	Α	W/L	SCORE
10/29	Colts									DID N	OT F	PLAY										W	24-23
2017 TO	OTALS		0 0	0 0.0	0.0	0	0	0	0	0	0	0	0	0	0 0	0	0	0	0 (0	0	1-0	

2018 GAME-BY-GAME REGULAR-SEASON STATISTICS (BENGALS)

						- 1	ACKL	ES			IN	TERCE	PTI	ONS	S	FU	MB	LES			ST			MIS	C		
DATE	OPPONENT	P/S	TK	S	Α	SK	YDS	TFL	YDS	QBH	NO	YDS	LG	TD	PD	FF	FR	YDS	TK	S	Α	FF	FR	S	Α	W/L	SCORE
09/09	at Colts											INA	CTI\	/E												W	34-23
09/13	Ravens	P	0	0	0	0.0	0.0	0	0	0	0	0	0	0	0	0	0	0	0	0	0	0	0	0	0	W	34-23
09/23	at Panthers	P	0	0	0	0.0	0.0	0	0	0	0	0	0	0	0	0	0	0	0	0	0	0	0	0	0	L	21-31
09/30	at Falcons	Р	0	0	0	0.0	0.0	0	0	0	0	0	0	0	0	0	0	0	0	0	0	0	0	0	0	W	37-36
10/07	Dolphins											INA	CTI\	/E												W	27-17
10/14	Steelers	P	0	0	0	0.0	0.0	0	0	0	0	0	0	0	0	0	0	0	2	1	1	0	0	0	0	L	21-28
10/21	at Chiefs	P	0	0	0	0.0	0.0	0	0	0	0	0	0	0	0	0	0	0	2	2	0	0	0	0	0	L	10-45
10/28	Buccaneers	P	0	0	0	0.0	0.0	0	0	0	0	0	0	0	0	0	0	0	0	0	0	0	0	0	0	W	37-34
11/11	Saints	Р	3	1	2	0.0	0.0	0	0	0	0	0	0	0	0	0	0	0	0	0	0	0	0	0	0	L	14-51
11/18	at Ravens	Р	0	0	0	0.0	0.0	0	0	0	0	0	0	0	0	0	0	0	2	1	1	0	0	0	0	L	21-24
11/25	Browns	P	0	0	0	0.0	0.0	0	0	0	0	0	0	0	0	0	0	0	0	0	0	0	0	0	0	L	20-35
12/02	Broncos	P	0	0	0	0.0	0.0	0	0	0	0	0	0	0	0	0	0	0	0	0	0	0	0	0	0	L	10-24
12/09	at Chargers	Р	0	0	0	0.0	0.0	0	0	0	0	0	0	0	0	0	0	0	0	0	0	0	0	0	0	L	21-26
12/16	Raiders	Р	0	0	0	0.0	0.0	0	0	0	0	0	0	0	0	0	0	0	1	0	1	0	0	0	0	W	30-16
12/23	at Browns											DID N	OT F	PLAY												L	18-26
12/30	at Steelers											DID N	OT F	PLAY												L	13-16
2018 TO	OTALS	12-0	3	1	2	0.0	0.0	0	0	0	0	0	0	0	0	0	0	0	7	4	3	0	0	0	0	6-10	

						- 1	ACKL	ES.			IN	ITERC	EPT	ION	S	FU	MB	LES			ST			MIS	C		
DATE	OPPONENT	P/S	TK	S	Α	SK	YDS	TFL	YDS	QBH	NO	YDS	LG	TD	PD	FF	FR	YDS	TK	S	Α	FF	FR	S	Α	W/L	SCORE
09/08	Titans	Р	0	0	0	0.0	0.0	0	0	0	0	0	0	0	0	0	0	0	1	1	0	0	0	0	0	L	13-43
09/16	at Jets	P	0	0	0	0.0	0.0	0	0	0	0	0	0	0	0	0	0	0	0	0	0	0	0	0	0	W	23-3
09/22	Rams	P	0	0	0	0.0	0.0	0	0	0	0	0	0	0	0	0	0	0	0	0	0	0	0	0	0	L	13-20
09/29	at Ravens	P	0	0	0	0.0	0.0	0	0	0	0	0	0	0	0	0	0	0	0	0	0	0	0	0	0	W	40-25
10/07	at 49ers	Р	0	0	0	0.0	0.0	0	0	0	0	0	0	0	0	0	0	0	0	0	0	0	0	0	0	L	3-31
10/13	Seahawks	P	0	0	0	0.0	0.0	0	0	0	0	0	0	0	0	0	0	0	0	0	0	0	0	0	0	L	28-32
10/27	at Patriots	P	0	0	0	0.0	0.0	0	0	0	0	0	0	0	0	0	0	0	0	0	0	0	0	0	0	L	13-27
11/03	at Broncos	P	0	0	0	0.0	0.0	0	0	0	0	0	0	0	0	0	0	0	0	0	0	0	0	0	0	L	19-24
11/10	Bills	P	0	0	0	0.0	0.0	0	0	0	0	0	0	0	0	0	0	0	0	0	0	0	0	0	0	W	19-16
11/14	Steelers											DID N	IOT	PLAY												W	21-7
2019 TC	TALS	9-0	0	0	0	0.0	0.0	0	0	0	0	0	0	0	0	0	0	0	1	1	0	0	0	0	0	4-6	

43 MALIK JEFFERSON LINEBACKER



2020 GAME-BY-GAME REGULAR-SEASON STATISTICS (TITANS/CHARGERS)

																			•								,	
						1	ACKI	.ES			1	NTE	RCE	PTI	ONS	:	FUI	MBL	S			ST			MIS	C		
DATE	OPPONENT	P/S	TI	K S	S /	SK	YDS	TFL	YDS	QBH	N	0 YI	DS	LG	TD	PD	FF	FR 1	'DS	TK	S	Α	FF	FR	S	Α	W/L	SCORE
09/14	at Broncos											DI	D N	OT P	LAY												W	16-14
										W	ent i	from	Tita	ns t	o Cl	arg	ers.											
09/27	Panthers											PRA	CTIC	E S	QUA	D											L	16-21
10/04	at Buccaneers											PRA	CTIC	E S	QUA	D											L	31-38
10/12	at Saints											PRA	CTIC	E S	QUA	D											L	27-30+
10/25	Jaguars											PRA	CTIC	E S	QUA	D											W	39-29
11/01	at Broncos											PRA	CTIC	E S	QUA	D											L	30-31
11/08	Raiders											PRA	CTIC	E S	QUA	D											L	26-31
11/15	at Dolphins											PRA	CTIC	E S	QUA	D											L	21-29
11/22	Jets											PRA	CTIC	E S	QUA	D											W	34-28
11/29	at Bills	Р		0 () (0.0	0.0	0	0	0)	0	0	0	0	0	0	0	0	1	1	0	0	0	0	0	L	17-27
12/06	Patriots	Р		0 () (0.0	0.0	0	0	0)	0	0	0	0	0	0	0	0	0	0	0	0	0	0	0	L	0-45
12/13	Falcons											PRA	CTIC	E S	QUA	D .											W	20-17
12/17	at Raiders	Р		0 () (0.0	0.0	0	0	0)	0	0	0	0	0	0	0	0	0	0	0	0	0	0	0	W	30-27+
12/27	Broncos	Р		0 () (0.0	0.0	0	0	0)	0	0	0	0	0	0	0	0	1	1	0	0	0	0	0	W	19-16
01/03	at Chiefs											DI	D N	OT P	LAY	- 1			- 1					- 1			W	38-21
2020 T	OTALS	4-0		0 0) (0.0	0.0	0	0	0)	0	0	0	0	0	0	0	0	2	2	0	0	0	0	0	7-8	

^{+ -} Overtime

AP Q Q 2 2 '19 '20

U

RYAN KELLY: SELECTED BY THE COLTS IN THE FIRST ROUND (18TH OVERALL) OF THE 2016 NFL DRAFT.



6-4 * 307 LBS NFL EXP: 6 (6TH YEAR WITH THE COLTS) BORN: 5/30/93



4TH-AND-SHORT

- In his first five seasons, he started all 66 games he has competed in.
- 2x Pro Bowler (2019, 2020).
- 1x All-Pro Selection (2020, Second Team).
- From 2018-20, he was part of an offensive line that allowed the second-fewest sacks.

DOWN THE STRETCH

Favorite team and/or athlete outside of football: Cincinnati Reds and Nashville Predators

Favorite musician and/or song: George Strait - "Clear Blue Sky"

Hobbies outside of football: Golfing, fishing and hunting

If you could have lunch with someone, living or dead, who would it be: Johnny Cash

What is your pregame ritual: I get to the stadium a little early. I drink a 20-ounce coffee. Kind of relax a little bit, and then I start getting treatment. I'll listen to music until about five minutes before.

What's on your bucket list: I always wanted to go to Ireland. One of my uncles actually went over there and met some of our distant cousins through Ancestry.com. I always wanted to do that. And then, honestly, I eventually just want to have a farm with a pond and do whatever I want.

What was your "welcome to the NFL" moment: My rookie year, preseason, I was blocking the Eagles front seven. I was trying to block Fletcher Cox and all these big name dudes, and I was kind of holding my own. Then you kind of learn how more relaxed preseason is than the actual season, but that was a cool moment for me playing against a lot of guys that I've been watching since I was a kid.

Who was your mentor: Bob Odum was my offensive line coach in high school. He ultimately made me move from guard to center, so I have a lot to thank him for. He taught me how to lift weights, how to play with strength and how to play bigger than what you actually are.

What is the best piece of advice you have received:
What you do speaks so loudly that I can't hear what you say.'
And that's from Nick Saban. He uses that all the time. I love that piece.





PRO ROWI FR RYAN KFI I Y

Kelly was named to Pro Bowl in 2019 and 2020. He ioined quard Quenton Nelson in both all-star games and they became the first Indianapolis offensive linemen to be represented in consecutive Pro Bowls since 2005-06 (tackle Tarik Glenn and center Jeff Saturday). In 2020. Kelly was a part of an offensive line that allowed the second-fewest sacks in the NFL.





In 2016, Kelly became the first center selected by Indianapolis in the first round of any NFL Draft. He was 1-of-11 rookies in the NFL to start all 16 games and was 1-of-2 rookie centers to start every

contest. Kelly joined Steve McKinney (1998, LG), Tarik Glenn (1997, RG), Adam Meadows (1997, LT) and Ron Solt (1984, RG) as the only Colts offensive linemen to start all 16 games as a rookie. Quenton Nelson joined the group during the 2018 season. Kelly is also the only Colts center to start all 16 games as a rookie in team history.



THREE-TIME NATIONAL CHAMPION

With Alabama from 2011-15. Kelly was part of three Crimson Tide national championships. Kelly won BCS Championships as

a redshirt freshman in 2011 and again the following season where he competed in 10 games. Kelly and Alabama were College Football Playoff National Champions in 2015 concluding his career with the Crimson Tide.

CONCERNS OF POLICE SURVIVORS

Ryan was raised in a police family. His father, Dave, served on the force for nearly 30 years. "I grew up in that community, met a lot of great people in that community and also have seen the struggle," Ryan said. "It's the toughest job that you could have right now." This firsthand experience inspired Ryan to get involved with the Concerns of Police Survivors organization. He has promoted the group through the NFL's My Cause My Cleats initiative each of the last four years (2017-20) and was a quest speaker at the Indiana chapter's 2018 banquet. "Any time they can get good exposure in the media, I think that helps them out a lot. For those men and women who have laid their lives on the line, I just want to give back for them."

FOOTBALL IN THE FAMILY

Ryan's brother, Mike, attended the Naval Academy and competed as a linebacker on the football team. Following the 2016 season, he became a commissioned Second Lieutenant in the United States Marine Corps.





NFL HIGHLIGHTS

- In five seasons with the Colts, has started all 66 games he has played in at center. Has started three postseason contests.
- Earned Associated Press Second Team All-Pro and PFWA All-AFC Team honors after he started 15 games in 2020 and helped the offensive line allow zero sacks in four different games. He was selected to his second consecutive Pro Bowl. In Week 6 vs. Cincinnati, he helped block for Philip Rivers, who threw for a seasonbest 371 yards. In Week 14 at Las Vegas, he helped the offense allow zero sacks and the offense rush for 212 yards. In Week 17 vs. Jacksonville, he helped pave the way for Jonathan Taylor who rushed for a franchiserecord 253 yards. Started one postseason game and helped the offensive line not allow a sack.



NFL HIGHLIGHTS CONT...

- Started all 16 games in 2019 and was named to his first career Pro Bowl after he helped Marlon Mack become the first Colts 1,000-yard single-season rusher since 2016. In Week 1, he helped Mack rush for a career-high 174 yards. It was the most by a Colts running back since Dominic Rhodes rushed for 177 yards against Atlanta in 2001. In Week 11 vs. Jacksonville, he helped the Colts rush for 264 yards, which is the 12th-highest total in team history and the most for the Colts since 11/21/04 against Chicago (275).
- Started 12 games in 2018 and was part of an offensive line that ranked first in the NFL in fewest sacks allowed. He helped protect Andrew Luck during a 464-yard, four touchdown performance in Week 4. In Weeks 7 and 8, he started both games and helped the Colts rush for over 200 yards in back-to-back games, which was the first time in the same season since 1985. Was part of an offensive line that didn't allow a sack in five straight games, which tied the New York Giants (2010) and Tennessee Titans (2008) for the third-longest streak since 1982. Started two postseason games and helped the Colts rush for a postseason franchise-record 200 yards during AFC Wild Card weekend.
- In 2017, started all seven games he competed in at center and was inactive for another nine contests. Blocked for a Colts offense that averaged 284.6 yards per game as Jacoby Brissett threw for 3,098 yards and 13 touchdowns. Placed on Injured Reserve on December 18, 2017.
- Started all 16 games at center in his rookie season and blocked for a Colts offense that ranked tied for fifth in the NFL in passing yards per game (262.6), seventh in points scored (397) and 10th in yards per game (364.4).
 Opened rushing lanes for running back Frank Gore who logged the team's first 1,000-yard rushing season since 2007.
- Was 1-of-11 rookies in the NFL to start all 16 games,
 1-of-5 rookie offensive linemen to start all 16 and 1-of-2 rookie centers to start all 16.
- Joined Steve McKinney (1998, LG), Tarik Glenn (1997, RG), Adam Meadows (1997, LT) and Ron Solt (1984, RG) as the only Colts offensive linemen to start all 16 games as a rookie. He is also the only Colts center to start all 16 games as a rookie.

COLLEGE HIGHLIGHTS

- Played in 46 games (36 starts) at the University of Alabama where he was a three-year starter at center and helped lead the Crimson Tide to the 2015 National Championship.
- Did not allow a sack during his final two seasons while missing just 15 assignments on 1,818 snaps during that span.
- Was named the Rimington Trophy Award winner, given annually to the nation's top center, following his senior season.
- As a senior team captain, started all 15 games for the National Champion Crimson Tide.

COLLEGE HIGHLIGHTS CONT...

- Was a consensus First Team All-America selection earning first-team honors from Walter Camp, USA Today, Sporting News, FWAA and the AFCA.
- Named Second Team Associated Press All-America and was named to the All-SEC first-team by conference coaches and the AP.
- Received the Jacobs Blocking Trophy, which is given to the conference's top lineman.
- Named SEC Scholar Athlete of the Year.
- Was named a semifinalist for the Outland Trophy, which is given to the nation's top interior lineman and a semifinalist for the Campbell Award.
- Started 12 games as a junior including the SEC Championship and College Football Playoff games on an offensive line that allowed just 16.0 sacks on the year ranking second in the conference and 14th nationally.
- Started nine games in 2013 and was part of an offensive line that ranked 23rd nationally and fourth in the SEC for fewest sacks allowed per game (1.31). Blocked for 205.6 rushing yards per game (25th-most nationally) and 454.1 total yards per game (33rd-most nationally) that ranked as the second-most in a single season in Crimson Tide history.
- Saw action in 10 games coming off the bench as a redshirt freshman.
- Named to the SEC All-Freshman team.
- Bedshirted as a true freshman in 2011.

PERSONAL.

- Attended Lakota West High School in West Chester, Ohio where he was named an Under Armour All-America choice and was rated the No. 2 center by Scout.com, the No. 4 center by ESPNU and the No. 6 center by Rivals. com.
- As a senior, was named a Third Team Division 1 All-Ohio selection.
- Was an all-conference and all-city first-team choice as a junior in 2009.
- Visited Kokomo, Ind. following tornadoes that hit the area in 2016, met with locals and helped load donated food working with the Red Cross.
- Distributed backpacks full of books to foster children as part of the Colts Books for Youth event.
- Sang carols and distributed gifts to patients at Riley Hospital during the holidays.
- Earned his bachelor's degree in business management and his master's degree in marketing from Alabama.
- Participated in the NFL's My Cause My Cleats initiative and represented C.O.P.S. — Concerns of Police Survivors (2018-20).
- In 2020, he volunteered at a Colts' mobile pantry distribution as part of the No One Runs on Empty program.
- Participated in Caroling for Riley Hospital for Children in 2019.
- Married to his wife, Emma.
- A native of West Chester, Ohio.









	War.	RY	AN KEL	LY'S - NFL REGULAR SEASON STATISTICS
DATE	TEAM	GP	GS	
2016	Colts	16	16	
2017	Colts	7	7	
2018	Colts	12	12	
2019	Colts	16	16	
2020	Colts	15	15	
TOTAL	S	66	66	

		F	RYAN K	ELLY'S - NFL POSTSEASON STATISTICS
DATE	TEAM	GP	GS	
2018	Colts	2	2	
2020	Colts	1	1	
TOTAL	S	3	3	

2016 GAME-BY-GAME REGULAR-SEASON STATISTICS (COLTS)

DATE	OPPONENT	P/S		W/L	SCORE
09/11	Lions	S		Ĺ	35-39
09/18	at Broncos	S		L	20-34
09/25	Chargers	S		W	26-22
10/02	at Jaguars	S		L	27-30
10/09	Bears	S		W	29-23
10/16	at Texans	S		L	23-26+
10/23	at Titans	S		W	34-26
10/30	Chiefs	S		L	14-30
11/06	at Packers	S		W	31-26
11/20	Titans	S		W	24-17
11/24	Steelers	S		L	7-28
12/05	at Jets	S		W	41-10
12/11	Texans	S		L	17-22
12/18	at Vikings	S		W	34-6
12/24	at Raiders	S		L	25-33
01/01	Jaguars	S		W	24-20
2016 TO	DTALS	16-16		8-8	

2017 GAME-BY-GAME REGULAR-SEASON STATISTICS (COLTS)

DATE	OPPONENT	P/S		W/L	SCORE
09/10	at Rams		INACTIVE	L	9-46
09/17	Cardinals		INACTIVE	L	13-16+
09/24	Browns		INACTIVE	W	31-28
10/01	at Seahawks		INACTIVE	L	18-46
10/08	49ers	S		W	26-23+
10/16	at Titans	S		L	22-36
10/22	Jaguars	S		L	0-27
10/29	at Bengals	S		L	23-24
11/05	at Texans	S		W	20-14
11/12	Steelers	S		L	17-20
11/26	Titans	S		L	16-20
12/03	at Jaguars		INACTIVE	L	10-30
12/10	at Bills		INACTIVE	L	7-13+
12/14	Broncos		INACTIVE	L	13-25
12/23	at Ravens		INJURED RESERVE	L	16-23
12/31	Texans		INJURED RESERVE	W	22-13
2017 TO	OTALS	7-7		4-12	

+ - Overtime





2018 GAME-BY-GAME REGULAR-SEASON STATISTICS (COLTS)

DATE	OPPONENT	P/S		W/L	SCORE
09/09	Bengals	S		L	23-34
09/16	at Washington	S		W	21-9
09/23	at Eagles	S		L	16-20
09/30	Texans	S		L	34-37+
10/04	at Patriots	S		L	24-38
10/14	at Jets	S		L	34-42
10/21	Bills	S		W	37-5
10/28	at Raiders	S		W	42-28
11/11	Jaguars	S		W	29-26
11/18	Titans	S		W	38-10
11/25	Dolphins		INACTIVE	W	27-24
12/02	at Jaguars		INACTIVE	L	0-6
12/09	at Texans		INACTIVE	W	24-21
12/16	Cowboys	S		W	23-0
12/23	Giants	S		W	28-27
12/30	at Titans		INACTIVE	W	33-17
2018 T	DTALS	12-12		10-6	
+ - Overti	ime				

2019 GAME-BY-GAME REGULAR-SEASON STATISTICS (COLTS)

DATE OPPONENT	P/S	W/L	S
09/08 at Chargers	S	L	
09/15 at Titans	S	W	
09/22 Falcons	S	W W	
09/29 Raiders	S	L	
10/06 at Chiefs	S	W	
10/20 Texans	S	W W	
10/27 Broncos	S	W W	
11/03 at Steelers	S	L	
11/10 Dolphins	S	L	
11/17 Jaguars	S	W W	
11/21 at Texans	S	L	
12/01 Titans	S	L	
12/08 at Buccaneers	S	L	
12/16 at Saints	S	L	
12/22 Panthers	S	W	
12/29 at Jaguars	S	L	
2019 TOTALS	16-16	7-9	

2020 GAME-BY-GAME REGULAR-SEASON STATISTICS (COLTS)

DATE	OPPONENT	P/S		W/L	SCORE
09/13	at Jaguars	S		L	20-27
09/20	Vikings	S		W	28-11
09/27	Jets	S		W	36-7
10/04	at Bears	S		W	19-11
10/11	at Browns	S		L	23-32
10/18	Bengals	S		W	31-27
11/01	at Lions	S		W	41-21
11/08	Ravens	S		L	10-24
11/12	at Titans	S		W	34-17
11/22	Packers	S		W	34-31+
11/29	Titans		INACTIVE	L	26-45
12/06	at Texans	S		W	26-20
12/13	at Raiders	S		W	44-27
12/20	Texans	S		W	27-20
12/27	at Steelers	S		L	24-28
01/03	Jaguars	S		W	28-14
2020 TO	OTALS	15-15		11-5	
+ - Overti	me				

+ - Overtime







2018 GAME-BY-GAME POSTSEASON STATISTICS (COLTS)

DATE	OPPONENT	P/S	W	V/L	S
01/05	at Texans	S		W	2
01/12	at Chiefs	S		L	- 1
2018 TO	DTALS	2-2	1	-1	

2020 GAME-BY-GAME POSTSEASON STATISTICS (COLTS)

DATE	OPPONENT	P/S	W/L	SCORI
01/09	at Bills	S	L	24-27
2020 TO	DTALS	1-1	0-1	





BENNY LEMAY: SIGNED BY THE COLTS TO A RESERVE/FUTURE CONTRACT ON JANUARY 6, 2021.



5-8 • 216 LBS NFL EXP: 1 (IST YEAR WITH THE COLTS) BORN: 10/18/97



4TH-AND-SHORT

- He finished his career as Charlotte's all-time FBS rushing leader and ranks second overall all-time.
- Earned First Team All-Conference USA honors in 2019 at Charlotte.
- One brother played football for Charlotte and his other brother played at Jacksonville State.

DOWN THE STRETCH

What is on your bucket list: Spend a million dollars

Do you have a pregame ritual: Listen to praise and worship music

Do you have any nicknames: Bull

What is the best advice you've been given: Many are called but few are chosen

Who is your mentor: My father

Who is your favorite artist: Jay-Z

What is your favorite vacation spot: Miami

What is your favorite TV show: "Power"

What is your favorite movie: "American Gangster"

What are your pet peeves: Dirty rooms or dirty bathrooms

What is one thing you can't live without: My family and friends

Who was your favorite athlete growing up:

@bull_32

42 BENNY LEMAY

C

In 2020, he spent time on the Browns practice squad.

COLLEGE HIGHLIGHTS

NFL HIGHLIGHTS

- Appeared in 43 career games (32 starts) at Charlotte (2016-19) and tallied 596 rushes for 3,232 for 22 touchdowns as well as 54 receptions for 640 yards and six touchdowns. He finished his career as Charlotte's alltime FBS rushing leader and ranks second overall alltime. His total touchdowns (28) ranked second in school history.
- In 2019, he earned First Team All-Conference USA honors after he started 11 games and recorded 193 rushes for 1,082 yards and nine touchdowns. He also added 19 receptions for 242 yards and four touchdowns. It was his second-consecutive season with 1,000 rushing yards and he became the first player in school history to accomplish the feat.
- As a junior, he started all 12 games and registered 232 carries for 1,243 yards and 11 touchdowns as well as 21 receptions for 282 yards.
- In 2017, he appeared in 11 games (eight starts) and recorded 137 rushes for 732 yards and two touchdowns.
 Also added nine receptions for 88 yards and two touchdowns.
- As a true freshman, he competed in nine games (one start) and tallied 34 rushes for 175 yards as well as five receptions for 28 yards.

PERSONAL

- Attended Butler High School in Matthews, N.C.
- He rushed for 4,059 yards and 74 touchdowns, while also adding 896 receiving yards in his high school career.
 - · Rated as a three-star recruit by ESPN.
- In 2012, he helped lead the team to a state championship.
- His brother, Uriah, was a receiver at Charlotte and his other brother, Christian, was a quarterback at Jacksonville State.
- . A native of Matthews, N.C.

ADDITIONAL TRANSACTIONS

- Released from the Cleveland Browns practice squad on September 11, 2020.
- Signed to the Browns practice squad on September 6, 2020.
- · Waived by Cleveland on September 5, 2020.
- Signed by the Browns as an undrafted free agent on May 5, 2020.

	No.	BEN	NY LE	EMAY'S	S - NFL	REGUL	AR SE	EASOI	N STAT	ISTICS					
				RUSHING						RECEIVING					
DATE	TEAM	GP	GS	NO.	YDS.	AVG.	LG	TD	NO.	YDS.	AVG.	LG	TD		
2020	Browns	0	0	0	0	0.0	0	0	0	0	0.0	0	0		
TOTAL	S	0 0 0 0 0.0 0 0 0 0.0						0	0						

		BENNY	LEMA	Y'S - NF	L REG	ULAR	SEASC	N STA	ATISTIC	S		
			KICKOFF	RETURNS								
DATE	TEAM	RET.	YDS.	AVG.	LG	TD	NO.	FC	YDS.	AVG.	LG	TD
2020	Browns	0	0	0.0	0	0	0	0	0	0.0	0	0
TOTAL	S	0	0	0.0	0	0	0	0	0	0.0	0	0

42 BENNY LEMAY RUNNING BACK



				RUS	SHING				REC	EIVING				
DATE	OPPONENT	P/S	NO.	YDS.	AVG.	LG	TD	NO.	YDS.	AVG.	LG	TD	W/L	SCORE
09/13	at Ravens					D	ID NOT F	PLAY					L	6-38
09/17	Bengals					D	ID NOT F	PLAY					W	35-30
09/27	Washington					D	ID NOT F	PLAY					W	34-20
10/04	at Cowboys					D	ID NOT F	PLAY					W	49-38
10/11	Colts					D	ID NOT F	PLAY					W	32-23
10/18	at Steelers					D	ID NOT F	PLAY					L	7-38
10/25	at Bengals					D	ID NOT F	PLAY					W	37-34
11/01	Raiders					D	ID NOT F	PLAY					L	6-16
11/15	Texans					NO	OT ON RO	STER					W	10-7
11/22	Eagles					NO	OT ON RO	STER					W	22-17
11/29	at Jaguars					NO	OT ON RO	STER					W	27-25
12/06	at Titans					NO	OT ON RO	STER					W	41-35
12/14	Ravens					NO	OT ON RO	STER					L	42-47
12/20	at Giants					NO	OT ON RO	STER					W	20-6
12/27	at Jets					NO	OT ON RO	STER					L	16-23
01/03	Steelers			NOT ON ROSTER										24-22
2020 T	DTALS	0-0	0	0	0.0	0	0	0	0	0.0	0	0	11-5	

LINEBACKER

AP AP AP Q Q 119 118 120 119 120

U

DARIUS LEONARD: SELECTED BY THE COLTS IN THE SECOND ROUND (36TH OVERALL) OF THE 2018 NFL DRAFT.



6-2 * 230 LBS **NFL EXP:** 4 (4TH YEAR WITH THE COLTS) **BORN:** 7/27/95



COLLEGE: SOUTH CAROLINA STATE

4TH-AND-SHORT

- 3x All-Pro Selection (2018, 2020 First Team, 2019 Second Team).
- 2x Pro Bowl selection (2019, 2020).
- 2018 Associated Press Defensive Rookie of the Year.
- Only NFL player to register 300 total tackles in his first 30 career games.
- First player to record at least 10.0 sacks and five interceptions in his first 25 career games since at least 1982.
- · Led the NFL in tackles (163) in 2018.
- Launched the Maniac Foundation in 2021, which is dedicated to transforming communities through education, wellness and serving families in need.

DOWN THE STRETCH

Pregame ritual: I warmup the same exact way at the same exact time every game. I do the same drills just to try and get my body going.

What's on your bucket list: I want to be a Pro Bowler, Super Bowl champion and Defensive Player of the Year. Off the field, I want to start my own foundation to give back to my community. I want to start my own Maniac Foundation so that kids in my community back home have somewhere to be besides school.

Favorite TV show: "Law and Order SVU"

Strangest thing you enjoy eating: Fish eyes





LINEBACKER






THREE YEARS. THREE ALL-PROS

What a first three years for a 2018 second-round pick. Leonard has earned All-Pro honors in all three seasons (First Team in 2018, 2020 and Second Team in 2019) and has also been selected to two Pro Bowls (2019, 2020). He has the most total All-Pro selections and the most First Team All-Pro selections by a linebacker in Colts history. He also became only the fourth linebacker to earn two First Team All-Pro selections in their first three seasons since 2010.



DEFENSIVE ROOKIE OF THE YEAR

Leonard was named the 2018 AP Defensive Rookie of the Year. He is just the third player in team history to win the award, joining Vernon Maxwell (1983) and Duane Bickett (1985). A rookie out of South Carolina State, Leonard became the first non-FBS conference player to win AP Defensive Rookie of the Year honors since Hugh Douglas (Central State) in 1995. He is the first Defensive Rookie of the Year award winner to lead the league in tackles since Luke Kuechly in 2012. Leonard is also the first Defensive Rookie of Year winner that was drafted outside of the first round since DeMeco Ryans in 2006 (second round, 33rd overall). He became the first player to register at least 125 tackles, 7.0 sacks and four forced fumbles in a single season since Bryan Cox in 1992.



MANIAC FOUNDATION

Ever since entering the NFL, Leonard has contributed on the field, but also has made an impact in the Indianapolis community as well as his hometown, Lake View, S.C. He wanted to continue to give back, and in the 2021 offseason launched the Maniac Foundation, whose goal is to

transform communities through transform communities through education, wellness and serving families in need. He hosted his first event, a bike giveaway, in April and distributed more than 100 bikes to children in South Carolina. Leonard partnered with the South Carolina Department of Social Services for the event.



A FAMILY MENTOR

Leonard's half-brother, Anthony Waters, was selected in the third round of the 2007 NFL Draft by the San Diego Chargers and also spent time with the New Orleans Saints and the Buffalo Bills. Waters is retired now, but Leonard says he has received plenty of advice from him so far in his career. "He told me to outwork the guy beside me and if I look to my left and right I am doing the wrong thing

because I can only control what I can control." Waters also made sure Leonard knew that careers can end quickly. "He just told me to keep my eyes focused and to not take it for granted because it could be over in a split second."



300 IN 30

In Week 2 of 2020 vs. Minnesota, Leonard led the team in tackles (six) and solo tackles (five) and reached 300 career tackles. Since at least 1987, he became the first NFL player to reach 300 total tackles in his first 30 career games.





LINEBACKER





A STUDENT AND TEACHER OF THE GAME

When Leonard was at S.C. State, he would make trips back home to coach players back at his high school. "We started our season a little later than them so every time I could go home I would and every time I could watch film on their opponents I would. I would give little hints when I



saw some things that guys were doing." With his help, his former high school, Lake View High School in South Carolina, won a state title in 2016. He plans to coach when his playing career is over because he enjoys seeing the players succeed. "It was pretty rewarding."

DEFENSIVE PLAYER OF THE MONTH

In 2018, Leonard was named AFC Defensive Player of the Month for the month of December. It marked the first time that he won the award in his career. Leonard joined Edgerrin James (1999) as the only Colts to win AFC Player of the Month recognition as a rookie. In the month of December, Leonard totaled 49 tackles (34 solo), 3.0 tackles for loss, 1.0 sack, five passes defensed and one interception. He was one of just two players in the NFL to tally at least 40 tackles, 3.0 tackles for loss, 1.0 sack and one interception.



DEFENSIVE PLAYER OF THE WEEK

In Week 17 of 2020 vs. Jacksonville, Leonard was named the AFC Defensive Player of the Week after he compiled 10 tackles (eight solo), 1.0 sack, two passes defensed and one forced fumble to help Indianapolis clinch a playoff berth. He was the sixth Indianapolis player to earn AFC Player of the Week honors in 2020.



THE MANIAC

Leonard is known for his energy both on and off the field. He wanted to go to Clemson, but they never offered him a scholarship. He made sure to make them feel his presence when he had the opportunity to play them in 2016. Although S.C. State lost, Leonard had 19 total tackles. "The next day on campus everybody was calling me Maniac so it kind of just went from there." He has embraced the nickname and tries to emulate it every time he steps on the field. "If you see me at 5:30 in the morning at practice you will see why they call me Maniac because I scream at the top of my lungs just having fun and doing crazy stuff."

DEFENSIVE ROOKIE OF THE MONTH

In 2018, Leonard started his NFL career by winning the Defensive Rookie of the Month Award in September after finishing the month ranking first in total tackles (54) and solo tackles (38), third in tackles for loss (7.0) and tied for sixth in sacks (4.0) in the NFL. He ended the month being the only player in the NFL with at least 25 tackles and 4.0 sacks. Since 1994, Leonard's 54 tackles through the first four games are the most by any player in a team's first four games. In Week 2, he was awarded Defensive Player of the Week and Pepsi Rookie of the Week after a 19-tackle (15 solo), 1.0 tackle for loss, 1.0 sack, one pass defensed and one forced fumble performance.



NFL HIGHLIGHTS

- Has started 42 games and has totaled 416 tackles (268 solo), 26.0 tackles for loss, 15.0 sacks, seven interceptions (one returned for a touchdown), 22 passes defensed, nine forced fumbles and four fumble recoveries. Has started three postseason games and registered 39 tackles (24 solo), 1.0 tackle for loss, one pass defensed, one forced fumble and one fumble recovery.
- In 2020, he earned Associated Press First Team All-Pro and PFWA All-AFC Team honors after he started 14 games and tallied 132 tackles (86 solo), 7.0 tackles for loss, 3.0 sacks, seven passes defensed, three forced fumbles and two fumble recoveries. He was selected to his second-career Pro Bowl. In Week 2 vs. Minnesota, he reached 300 career tackles. Since at least 1987, he became the first NFL player to eclipse 300 total tackles in his first 30 career games. Since at least 1987, Patrick Willis registered the most tackles (295) in a player's first 30 career games from 2007-08. In Week 3 vs. the New York Jets. he led the team in tackles (11) and solo



LINEBACKER



U

NFL HIGHLIGHTS CONT..

tackles (seven), while adding 1.0 tackle for loss and one pass defensed. In Week 8 at Detroit, he led the team in tackles with nine (seven solo), while also adding 1.0 tackle for loss, 1.0 sack and one forced fumble. In Week 9 vs. Baltimore, he registered 15 tackles (13 solo), 1.0 tackle for loss and one fumble recovery. His 13 solo tackles were tied for the second-most in the NFL in a single game in 2020 and his 15 total tackles tied for the fourth-most. In Week 12 vs. Tennessee, he led the team in tackles with 14 (10 solo) and also added 1.0 tackle for loss, 1.0 sack and one pass defensed. He recorded his 18th-career game with 10 or more tackles and tied Jerrell Freeman for the third-most games with 10 or more tackles in Colts history since at least 1987. In Week 13 at Houston, he recorded six tackles (four solo) and one pass defensed. With his first three tackles, he passed Jerrell Freeman (366) for the second-most tackles in a player's first three seasons in Colts history. In Week 14 at Las Vegas, he led the team in tackles with 11 (eight solo) and 1.0 tackle for loss. In Week 15 vs. Houston, he led the team in tackles with 15 (nine solo) and one forced fumble. He reached 100 total tackles for the third consecutive season. Since 2000, he is just the fourth player in franchise history to accomplish that feat and the only one to do so in their first three seasons in the league. His forced fumble came on Houston's last possession and helped seal the win following teammate Bobby Okereke's recovery in the end zone. In Week 16 at Pittsburgh, he led the team in tackles with 10 (four solo) and 1.0 tackle for loss. He passed Duane Bickett (398) for the most tackles in a player's first three seasons in Colts history. He reached 400 tackles for his career. Since 1987, he became just the 10th player in NFL history to reach 400 career tackles in their first three seasons and he tied Patrick Willis (41 games) as the second-fastest to do so. In Week 17 vs. Jacksonville, he earned AFC Defensive Player of the Week honors after he led the team in tackles with 10 (eight solo), 1.0 sack, two passes defensed and one forced fumble. He passed Patrick Willis (411) for the second-most tackles by a player in their first 42 career games (since 1987). Started one postseason game and tallied 12

tackles (nine solo). Started 13 games in 2019 and had 121 tackles (71 solo), 7.0 tackles for loss, 5.0 sacks, seven passes defensed, five interceptions and two forced fumbles. He was named to his first career Pro Bowl, Second Team Associated Press All-Pro and to the PFWA All-AFC team. In Week 1 at the Los Angeles Chargers, he tied for the team lead with eight tackles (four solo) and one pass defensed. In Week 2 at Tennessee, he led the team in tackles (10) and added 1.0 tackle for loss and 1.0 sack. In Week 7 vs. Houston, he led the team in tackles (10) and added one pass defensed and one interception. In Week 8 vs. Denver, he led the team in tackles (10) and added 1.0 tackle for loss and 1.0 sack. He eclipsed 200 career tackles and became the fastest player to reach that plateau since at least 2000. In Week 10 vs. Miami, he had a season-high 13 tackles (11 solo), 2.0 tackles for loss, 1.0 sack, two passes defensed, one interception and one forced fumble. In Week 13 vs. Tennessee, he

NFL HIGHLIGHTS CONT..

tallied 11 tackles (five solo), 1.0 tackle for loss and 2.0 sacks. His 2.0 sacks tied for his single-game careerhigh. In Week 14 at Tampa Bay, he totaled nine tackles (three solo), 1.0 tackle for loss, two passes defensed and two interceptions with one returned for a touchdown. He became the first player since at least 1982 to record 10-plus sacks and five-plus interceptions in his first 25 games.

. In 2018, Leonard started 15 games and led the league with 163 tackles (111 solo), 12.0 tackles for loss, 7.0 sacks, two interceptions, eight passes defensed. four forced fumbles and two fumble recoveries. He became the first rookie to lead the league in tackles since Luke Kuechly in 2012. He was named AP First Team All-Pro. Leonard and teammate Quenton Nelson joined Alan Ameche (1955), Milt Davis (1957) and Edgerrin James (1999) as the only Colts rookies to be selected Associated Press First Team All-Pro. Leonard and Nelson also became the first rookie tandem to be named AP First Team All-Pro since Dick Butkus and Gale Sayers (Chicago) did it in 1965. Leonard was also named AP Defensive Rookie of the Year. He was just the third player in team history to win the award, joining Vernon Maxwell (1983) and Duane Bickett (1985), Leonard was named the PFWA Defensive Player of the Year and was also selected by the PFWA to their All-AFC and All-Rookie Teams. In Week 1 vs. Cincinnati, he started his first NFL game and led the team in tackles with nine (six solo) and had a fumble recovery. He was the first Colts rookie to lead the team in tackles in his first start since Henry Anderson in 2015. In Week 2 at Washington, he had a team-high 19 tackles (15 solo), 1.0 tackle for loss, 1.0 sack, one pass defensed and one forced fumble. His 19 tackles were the most by a Colts player since 9/25/11. He was named the AFC Defensive Player of the Week as well as Pepsi Rookie of the Week. In Week 3 at Philadelphia, he had a team-leading 13 tackles (nine solo), 5.0 tackles for loss, 2.0 sacks and one pass defensed. In Week 4 vs. Houston, he had a team-high 13 tackles (eight solo), 1.0 tackle for loss and 1.0 sack. In Week 6 at the New York Jets, he had eight tackles (four solo) and one forced fumble. In Week 7 vs. Buffalo, he had a team-high 17 tackles (12 solo) and a fumble recovery. In Week 8 at Oakland, he was voted Pepsi Rookie of the Week after he led the team in tackles with nine (four solo) and had one forced fumble. In Week 11 vs. Tennessee, he had seven tackles (five solo), 1.0 sack, one interception, one pass defensed and one forced fumble. His interception was the first of his career. In Week 12 vs. Miami, he led the team in tackles (10) and solo tackles (nine) and also had 1.0 sack and 1.0 tackle for loss. In Week 14 at Houston, he tied for the team-high in tackles (12) and solo tackles (nine) and had 1.0 sack, 1.0 tackle for loss and one pass defensed. In Week 15 vs. Dallas, he had a team-high 11 tackles (nine solo), 1.0 tackle for loss and two passes defensed. In Week 16 vs. the New York Giants, he had a team-high nine tackles (eight solo). In Week 17 at Tennessee, he was named AFC Defensive Player of the Week after he led the team in tackles (eight) and had two passes defensed and an interception. He passed Jeff Herrod



5

DARIUS **LEONARD**

LINEBACKER





NFL HIGHLIGHTS CONT...

(160) for the most tackles in a single season in franchise history. He became the first Colts rookie to win Defensive Player of the Week twice. He joined Marvin Harrison and Edgerrin James as the only rookies to win Player of the Week honors multiple times as a rookie. Started two postseason games and led the team with 27 tackles (15 solo), 1.0 tackle for loss, one forced fumble, one fumble recovery and one pass defensed. Leonard's 27 tackles in the postseason were the thirdmost in a single postseason in team history since 1994. In the AFC Divisional Round at Kansas City, he led the team with 14 tackles (10 solo), 1.0 tackle for loss, one forced fumble and one fumble recovery. Since 1994. Leonard is one of three Colts players (Jerrell Freeman and Gary Brackett) to have 10 tackles and a forced fumble in a playoff game. His 14 tackles in a playoff game are the second most in team history.

COLLEGE HIGHLIGHTS

- Started all 43 games in four seasons (2014-17) as a linebacker at South Carolina State and led the team in tackles in three seasons (2014, 2016-17).
- Set the all-time school record with 394 tackles (274 solo). Also tallied 53.0 tackles for loss, 21.5 sacks, six interceptions, eight forced fumbles, three fumble recoveries and two blocked kicks.
- Earned First Team All-Mid-Eastern Athletic Conference (MEAC) honors in three consecutive seasons (2015-17).
- Named the MEAC Defensive Player of the Year in backto-back seasons (2016-17).
- As a senior in 2017, started all 10 games and was named the MEAC Defensive Player of the Year for the second straight year. Recorded a team-high 113 tackles (73 solo), 11.5 tackles for loss, 8.0 sacks, two interceptions and one forced fumble.
- Started all 11 games in 2016 and was named the MEAC Defensive Player of the Year. Tallied a team-high 124 tackles (78 solo), 14.5 tackles for loss, 3.5 sacks, two interceptions, four forced fumbles and two blocked kicks.
- Started all 11 games at linebacker in 2015 and earned First Team All-MEAC honors for the first time in his career. Totaled 70 tackles (50 solo), 13.5 tackles for loss, 5.0 sacks, two interceptions, one forced fumble and one fumble recovery.
- In 2014, started every game (11) as a redshirt freshman and led the team with 87 tackles (73 solo), earning him the MEAC Freshman of the Year award. Also finished with 13.5 tackles for loss, 5.0 sacks, two forced fumbles and two fumble recoveries.

PERSONAL

- · Attended Lake View (S.C.) High School.
- Leonard's brother, Anthony Waters, played linebacker at Clemson. He was selected in the third round (96th overall) of the 2007 NFL Draft by the San Diego Chargers. He also spent time with the New Orleans Saints and Buffalo Bills.
- Was honored by his hometown Lake View, S.C. on March 16, 2019, which was declared Darius Leonard Day as he was given the key to the city.
- Hosted a free football camp and bike giveaway in his hometown in 2018.
- Participated in the NFL's My Cause My Cleats initiative and represented the Lupus Foundation of America (2019-20) and the Edwin Jackson 53 Foundation (2018).
- In 2020, he volunteered in many Colts community initiatives, including three mobile pantry distributions, attending a Marion County Juvenile Detention Center activation event and participating at the Colts' Election Day tent outside of Lucas Oil Stadium, which included passing out stickers, masks and shirts.
- Participated in multiple community events with the Colts in 2019, including the Colts Youth Football Camp, Haunted Runway show with kids battling cancer and Pros vs. GI Joes event.
- Married to his wife, Kayla, and they have two daughters, Mia and Laila.



DARIUS **LEONARD**

LINEBACKER



10 vs. Tennessee Titans, Nov 18, 2018



		DARIL	JS LI	ΞΟ	NA	RD'	S-	NFI	R	EGL	JLAI	R S	EAS	108	18	ТА	TI	ST	ics							
							TA	CKLES	;			II.	NTERO	EPTI	ONS	S	FU	МВ	LES			ST			MI	SC
DATE	TEAM	GP	GS	TK	S	Α	TFL	YDS	SK	YDS	QBH	NO	YDS	LG	TD	PD	FF	FR	YDS	TK	S	Α	FF	FR	S	Α
2018	Colts	15	15	163	111	52	12	53	7.0	48.0	8	2	38	28	0	8	4	2	0	0	0	0	0	0	0	0
2019	Colts	13	13	121	71	50	7	24	5.0	26.5	6	5	92	80t	1	7	2	0	0	0	0	0	0	0	0	0
2020	Colts	14	14	132	86	46	7	10	3.0	21.0	3	0	0	0	0	7	3	2	3	0	0	0	0	0	0	0
TOTAL	S	42	42	416	268	148	26	87	15.0	95.5	17	7	130	80T	1	22	9	4	3	0	0	0	0	0	0	0

		D	ARIUS	S LI	ΕO	NA	ARE)'S -	NF	L P	osī	ΓSΕ	AS	NC	ST	ΑT	IS	TIC	cs				Sec. 51			
							T/	ACKLE	S			II	ITERC	EPT	ONS	3	FU	МВ	LES			ST			MI	SC
DATE	TEAM	GP	GS	TK	S	Α	TFL	YDS	SK	YDS	QBH	NO	YDS	LG	TD	PD	FF	FR	YDS	TK	S	Α	FF	FR	S	Α
2018	Colts	2	2	27	15	12	1	5	0.0	0.0	0	0	0	0	0	1	1	1	0	0	0	0	0	0	0	0
2020	Colts	1	1	12	9	3	0	0	0.0	0.0	0	0	0	0	0	0	0	0	0	0	0	0	0	0	0	0
TOTAL	S	3	3	39	24	15	1	5	0.0	0.0	0	0	0	0	0	1	1	1	0	0	0	0	0	0	0	0

SINGLE-GAME HIGHS: DEFENSIVE

Total Tackles	19 at Washington, Sep 16, 2018	Fumble Recoveries	1 vs. Green Bay Packers, Nov 22, 2020
	17 vs. Buffalo Bills, Oct 21, 2018		3 more at 1.
	15 vs. Houston Texans, Dec 20, 2020	Tackles For Loss	5 at Philadelphia Eagles, Sep 23, 2018
	1 more at 15.		2 vs. Miami Dolphins, Nov 10, 2019
Sacks	2.0 vs. Tennessee Titans, Dec 01, 20191 more at 2.0.		1 at Pittsburgh Steelers, Dec 27, 2020 18 more at 1.
Passes Defensed	2 vs. Jacksonville Jaguars, Jan 03, 20214 more at 2.	Interceptions	2 at Tampa Bay Buccaneers, Dec 08, 2019 1 at Jacksonville Jaguars, Dec 29, 2019
Forced Fumbles	1 vs. Jacksonville Jaguars, Jan 03, 2021		4 more at 1.
	8 more at 1.	Interception Return Ya	rds 91 at Tampa Bay Buccaneers, Dec 08, 2019 28 at Tennessee Titans, Dec 30, 2018

SINGLE-GAME HIGHS - POSTSEASON: DEFENSIVE

Total Tackles	14 at Kansas City Chiefs, Jan 12, 2019 13 at Houston Texans, Jan 05, 2019 12 at Buffalo Bills, Jan 09, 2021	Fumble Recoveries Tackles For Loss	1 at Kansas City Chiefs, Jan 12, 2019 1 at Kansas City Chiefs, Jan 12, 2019
Dances Defended	1 at Hauston Tayona Jon 0E 2010		

Passes Defensed1 at Houston Texans, Jan 05, 2019Forced Fumbles1 at Kansas City Chiefs, Jan 12, 2019

2018 GAME-BY-GAME REGULAR-SEASON STATISTICS (COLTS)

																							,			
					T	ACKLE	S			IN	TERC	EPTI	ONS	S	FUI	MBL	ES			ŝΤ			MIS	C		
DATE	OPPONENT	P/S	TK	S	A SI	YDS	TFL	YDS	QBH	NO	YDS	LG	TD	PD	FF	FR \	/DS	TK	S	Α	FF	FR	S	Α	W/L	SCORE
09/09	Bengals	S	9	6	3 0.	0.0	0	0	0	0	0	0	0	0	0	1	0	0	0	0	0	0	0	0	L	23-34
09/16	at Washington	S	19	15	4 1.	10.0	1	10	1	0	0	0	0	1	1	0	0	0	0	0	0	0	0	0	W	21-9
09/23	at Eagles	S	13	9	4 2.	19.0	5	26	2	0	0	0	0	1	0	0	0	0	0	0	0	0	0	0	L	16-20
09/30	Texans	S	13	8	5 1.	5.0	1	5	1	0	0	0	0	0	0	0	0	0	0	0	0	0	0	0	L	34-37+
10/04	at Patriots							[LEGA	CY] IN	JURE	D/DI	D N	OT F	LAY										L	24-38
10/14	at Jets	S	8	4	4 0.	0.0	0	0	0	0	0	0	0	0	1	0	0	0	0	0	0	0	0	0	L	34-42
10/21	Bills	S	17	12	5 0.	0.0	0	0	0	0	0	0	0	0	0	1	0	0	0	0	0	0	0	0	W	37-5
10/28	at Raiders	S	9	4	5 0.	0.0	0	0	1	0	0	0	0	0	1	0	0	0	0	0	0	0	0	0	W	42-28
11/11	Jaguars	S	9	5	4 0.	0.0	1	0	0	0	0	0	0	0	0	0	0	0	0	0	0	0	0	0	W	29-26
11/18	Titans	S	7	5	2 1.	2.0	0	0	1	1	10	10	0	1	1	0	0	0	0	0	0	0	0	0	W	38-10
11/25	Dolphins	S	10	9	1 1.	3.0	1	3	1	0	0	0	0	0	0	0	0	0	0	0	0	0	0	0	W	27-24
12/02	at Jaguars	S	9	4	5 0.	0.0	1	0	0	0	0	0	0	0	0	0	0	0	0	0	0	0	0	0	L	0-6
12/09	at Texans	S	12	9	3 1.	9.0	1	9	1	0	0	0	0	1	0	0	0	0	0	0	0	0	0	0	W	24-21
12/16	Cowboys	S	11	9	2 0.	0.0	1	0	0	0	0	0	0	2	0	0	0	0	0	0	0	0	0	0	W	23-0
12/23	Giants	S	9	8	1 0.	0.0	0	0	0	0	0	0	0	0	0	0	0	0	0	0	0	0	0	0	W	28-27
12/30	at Titans	S	8	4	4 0.	0.0	0	0	0	1	28	28	0	2	0	0	0	0	0	0	0	0	0	0	W	33-17
2018 TO	OTALS	15-15	163	111	52 7.	48.0	12	53	8	2	38	28	0	8	4	2	0	0	0	0	0	0	0	0	10-6	

+ - Overtime





DARIUS **LEONARD**

LINEBACKER





2019 GAME-BY-GAME REGULAR-SEASON STATISTICS (COLTS)

					T/	ACKLE	S			IN	TERC	EPTI	ONS	•	FU	MB	LES			ST			MIS	C		
DATE	OPPONENT	P/S	TK	S	A SK	YDS	TFL	YDS	QBH	NO	YDS	LG '	TD	PD	FF	FR	YDS	TK	S	Α	FF	FR	S	Α	W/L	SCORE
09/08	at Chargers	S	8	4	4 0.0	0.0	0	0	0	0	0	0	0	1	0	0	0	0	0	0	0	0	0	0	L	24-30+
09/15	at Titans	S	10	6	4 1.0	7.0	1	7	1	0	0	0	0	0	0	0	0	0	0	0	0	0	0	0	W	19-17
09/22	Falcons										INA	CTIVE													W	27-24
09/29	Raiders										INA	CTIVE													L	24-31
10/06	at Chiefs										INA	CTIVE													W	19-13
10/20	Texans	S	10	7	3 0.0	0.0	0	0	0	1	0	0	0	1	0	0	0	0	0	0	0	0	0	0	W	30-23
10/27	Broncos	S	10	6	4 1.0	1.0	1	1	1	0	0	0	0	0	0	0	0	0	0	0	0	0	0	0	W	15-13
11/03	at Steelers	S	9	8	1 0.0	0.0	0	0	0	0	0	0	0	0	0	0	0	0	0	0	0	0	0	0	L	24-26
11/10	Dolphins	S	13	11	2 1.0	4.0	2	4	1	1	1	1	0	2	1	0	0	0	0	0	0	0	0	0	L	12-16
11/17	Jaguars	S	5	3	2 0.0	0.0	0	0	0	0	0	0	0	0	0	0	0	0	0	0	0	0	0	0	W	33-13
11/21	at Texans	S	6	4	2 0.0	0.0	0	0	0	0	0	0	0	0	1	0	0	0	0	0	0	0	0	0	L	17-20
12/01	Titans	S	12	5	7 2.0	14.5	1	11	3	0	0	0	0	0	0	0	0	0	0	0	0	0	0	0	L	17-31
12/08	at Buccaneers	S	9	3	6 0.0	0.0	1	0	0	2	91	80	1	2	0	0	0	0	0	0	0	0	0	0	L	35-38
12/16	at Saints	S	12	6	6 0.0	0.0	0	0	0	0	0	0	0	0	0	0	0	0	0	0	0	0	0	0	L	7-34
12/22	Panthers	S	11	5	6 0.0	0.0	0	0	0	0	0	0	0	0	0	0	0	0	0	0	0	0	0	0	W	38-6
12/29	at Jaguars	S	6	3	3 0.0	0.0	1	1	0	1	0	0	0	1	0	0	0	0	0	0	0	0	0	0	L	20-38
2019 TO	TALS	13-13	121	71	50 5.0	26.5	7	24	6	5	92	80T	1	7	2	0	0	0	0	0	0	0	0	0	7-9	

^{+ -} Overtime

2020 GAME-BY-GAME REGULAR-SEASON STATISTICS (COLTS)

					T/	ACKLE	S			IN	TERCI	PTI	ON	S	FU	MBL	.ES			ST			MIS	C		
DATE	OPPONENT	P/S	TK	S	A SK	YDS	TFL	YDS	QBH	NO	YDS	LG	TD	PD	FF	FR	YDS	TK	S	Α	FF	FR	S	Α	W/L	SCORE
09/13	at Jaguars	S	10	5	5 0.0	0.0	0	0	0	0	0	0	0	0	0	0	0	0	0	0	0	0	0	0	L	20-27
09/20	Vikings	S	6	5	1 0.0	0.0	1	2	0	0	0	0	0	1	0	0	0	0	0	0	0	0	0	0	W	28-11
09/27	Jets	S	10	6	4 0.0	0.0	1	1	0	0	0	0	0	1	0	0	0	0	0	0	0	0	0	0	W	36-7
10/04	at Bears	S	1	1	0.0	0.0	0	0	0	0	0	0	0	0	0	0	0	0	0	0	0	0	0	0	W	19-11
10/11	at Browns										INAC	TIVE													L	23-32
10/18	Bengals									ON	INAC	TIVE	LIS.	Γ											W	31-27
11/01	at Lions	S	9	7	2 1.0	15.0	1	2	1	0	0	0	0	0	1	0	0	0	0	0	0	0	0	0	W	41-21
11/08	Ravens	S	15	13	2 0.0	0.0	1	0	0	0	0	0	0	0	0	1	3	0	0	0	0	0	0	0	L	10-24
11/12	at Titans	S	9	3	6 0.0	0.0	0	0	0	0	0	0	0	0	0	0	0	0	0	0	0	0	0	0	W	34-17
11/22	Packers	S	6	4	2 0.0	0.0	0	0	0	0	0	0	0	1	0	1	0	0	0	0	0	0	0	0	W	34-31+
11/29	Titans	S	14	9	5 1.0	1.0	1	1	1	0	0	0	0	1	0	0	0	0	0	0	0	0	0	0	L	26-45
12/06	at Texans	S	6	4	2 0.0	0.0	0	0	0	0	0	0	0	1	0	0	0	0	0	0	0	0	0	0	W	26-20
12/13	at Raiders	S	11	8	3 0.0	0.0	1	3	0	0	0	0	0	0	0	0	0	0	0	0	0	0	0	0	W	44-27
12/20	Texans	S	15	9	6 0.0	0.0	0	0	0	0	0	0	0	0	1	0	0	0	0	0	0	0	0	0	W	27-20
12/27	at Steelers	S	10	4	6 0.0	0.0	1	1	0	0	0	0	0	0	0	0	0	0	0	0	0	0	0	0	L	24-28
01/03	Jaguars	S	10	8	2 1.0	5.0	0	0	1	0	0	0	0	2	1	0	0	0	0	0	0	0	0	0	W	28-14
2020 TO	TALS	14-14	132	86	46 3.0	21.0	7	10	3	0	0	0	0	7	3	2	3	0	0	0	0	0	0	0	11-5	

^{+ -} Overtime

2018 GAME-BY-GAME POSTSEASON STATISTICS (COLTS)

					T	ACKL	ES			IN	TERC	EPT	ION	S	FU	MB	LES			ST			MI	SC		
DATE	OPPONENT	P/S	TK	S	A SK	YDS	TFL	YDS	QBH	NO	YDS	LG	TD	PD	FF	FR	YDS	TK	S	Α	FF	FR	S	Α	W/L	SCORE
01/05	at Texans	S	13	5	8 0.0	0.0	0	0	0	0	0	0	0	1	0	0	0	0	0	0	0	0	0	0	W	21-7
01/12	at Chiefs	S	14	10	4 0.0	0.0	1	5	0	0	0	0	0	0	1	1	0	0	0	0	0	0	0	0	L	13-31
2018 TO	TALS	2-2	27	15	12 0.0	0.0	- 1	5	0	0	0	0	0	- 1	1	1	0	0	0	0	0	0	0	0	1-1	

2020 GAME-BY-GAME POSTSEASON STATISTICS (COLTS)

						- 1	FACKL	ES.			IN	TERC	EPT	ION	S	FL	JMB	LES			ST			MIS	SC		
DATE	OPPONENT	P/S	TK	S	Α	SK	YDS	TFL	YDS	QBH	NO	YDS	LG	TD	PD	FF	FR	YDS	TK	S	Α	FF	FR	S	Α	W/L	SCORE
01/09	at Bills	S	12	9	3	0.0	0.0	0	0	0	0	0	0	0	0	0	0	0	0	0	0	0	0	0	0	L	24-27
2020 TO	DTALS	1-1	12	9	3	0.0	0.0	0	0	0	0	0	0	0	0	0	0	0	0	0	0	0	0	0	0	0-1	





94 TYQUAN LEWIS

DEFENSIVE TACKLE/DEFENSIVE END



TYQUAN LEWIS: SELECTED BY THE COLTS IN THE SECOND ROUND (64TH OVERALL) OF THE 2018 NFL DRAFT.



6-3 · 267 LBS (4TH YEAR WITH THE COLTS) BORN: 1/30/95



4TH-AND-SHORT

- In his first three seasons, he compiled 42 tackles (31 solo), 12.0 tackles for loss, 6.0 sacks and three passes defensed in 33 games (10 starts).
- In Week 8 of 2020 at DET, he tallied 2.0 tackles for loss and 2.0 sacks, which both tied single-game career highs.
- Finished his career at Ohio State with 23.5 sacks, which ranked sixth all-time in school history.
- Named the 2016 Smith-Brown Defensive Lineman of the Year (best defensive lineman in the Big Ten).

DOWN THE STRETCH

Pregame ritual: I like to put on some nice calm music. I listen to the The Weeknd a lot.

What's on your bucket list: As a kid, I always wanted to swim with a killer whale.

Pets: I have a Rottweiler named Apollo.

Hidden talents: I can dunk really well.

Who is your inspiration: My great grandmother and my mom.

Favorite movie: "Cinderella Man"

Three people you would invite to dinner: Will Smith, my great grandmother and my grandpa.

Strangest thing you have ever eaten: Calamari





94 TYQUAN **LEWIS**

DEFENSIVE TACKLE/DEFENSIVE END



A FAMILY MAN

Lewis was the male leader in his household growing up. His father wasn't around and Lewis took on the responsibility of being a role model to his three younger brothers. He would always go to their games when he could and offer advice to them. When he left home to

go to Ohio State, his family adapted and still managed to stay close. He decided to host his draft party back home in Pinetops, N.C. with friends and family. After he got the call from the Colts, he even made sure to FaceTime his brother to make sure he was included in the family photo celebrating the occasion.



NFL HIGHLIGHTS

- In three seasons with the Colts, he has appeared in 33 games (10 starts) and has compiled 42 tackles (31 solo), 12.0 tackles for loss, 6.0 sacks and three passes defensed. Has competed in one postseason. game and tallied three solo tackles.
- Appeared in all 16 games (four starts) in 2020 and tallied 24 tackles (19 solo), 8.0 tackles for loss, 4.0 sacks and two passes defensed. In Week 2 vs. Minnesota, he accumulated two tackles (one solo), 1.0 tackle for loss and 1.0 sack. In Week 6 vs. Cincinnati, he recorded five tackles (two solo), 1.0 tackle for loss and half a sack. In Week 8 at Detroit, he tallied three solo tackles, 2.0 tackles for loss, 2.0 sacks and one pass defensed. He tied his career-highs in tackles for loss and sacks. In Week 12 vs. Tennessee, he recorded five solo tackles, 1.0 tackle for loss and one pass defensed. He tied his career-high in tackles and set a new career-high in solo tackles. Competed in one postseason game and tallied three solo tackles.
- In 2019, appeared in nine games and registered five tackles (three solo) and 1.0 tackle for loss.
- In 2018, he played in eight games (six starts) and tallied 13 tackles (nine solo), 3.0 tackles for loss, 2.0 sacks and one pass defensed. In Week 15 vs. Dallas, he had four tackles (three solo), 2.0 tackles for loss and 2.0 sacks.

COLLEGE HIGHLIGHTS

- Played in 53 games (36 starts) in four seasons (2014-17) as a defensive lineman at Ohio State.
- Helped the Buckeyes win six different championships: the 2014 College Football Playoff (CFP) National Championship, a 2014 Sugar Bowl title, a 2015 Fiesta Bowl title, a 2017 Cotton Bowl title and Big Ten championships in 2014 and 2017.
- The two-time team captain finished his career with 112 tackles (63 solo), 36.5 tackles for loss, 23.5 sacks, five passes defensed and five forced fumbles.
- In 2016, was named the Smith-Brown Defensive Lineman of the Year, awarded to the best defensive

COLLEGE HIGHLIGHTS CONT...

lineman in the Big Ten.

- His 23.5 sacks rank sixth all-time in Ohio State history.
- As a senior team captain in 2017, played in all 14 games (10 starts) for the Buckeyes, Tallied 20 tackles (12 solo). 9.5 tackles for loss, 7.0 sacks, two passes defensed and two forced fumbles. Garnered First Team All-Big Ten honors from the coaches and media for the second consecutive season.
- In 2016, was named a team captain and started all 13 games for the second consecutive season. Registered 29 tackles (17 solo), 10.5 tackles for loss, 8.0 sacks, two passes defensed and three forced fumbles.
- Started all 13 games on the defensive line for Ohio State in 2015. Totaled career-highs in tackles (54) and tackles for loss (14.0) and added 8.0 sacks and one pass defensed. Received All-Big Ten honorable mention accolades from the coaches and media.
- · Appeared in 13 games in 2014, including the CFP national semifinal vs. Alabama and CFP National Championship game against Oregon, and recorded nine tackles (three solo), 2.5 tackles for loss and half a sack.

PERSONAL

- · Attended Tarboro (N.C.) High School, where he helped the Vikings win three consecutive North Carolina Class 2A state championships under coach Jeff Craddock.
- · Finished his senior season with 13.0 sacks and was named to The Associated Press all-state team.
- Rated as a four-star defensive end prospect (Rivals.com, Scout.com, 247Sports.com).
- Participated in the NFL's My Cause My Cleats initiative and represented the Alzheimer's Association (2018-20).
- In 2020, he volunteered at a Colts' mobile pantry distribution as part of the No One Runs on Empty program.
- . Graduated from Ohio State in December of 2016 with a degree in sociology.

94 TYQUAN LEWIS DEFENSIVE TACKLE/DEFENSIVE END



		TYQ	(AU	1 L	E۷	VIS	1 - '3	NFL	RE	EGU	LAR	SE	EAS	ON	S	ГΑТ	ΓIS	TI	cs							
							TA	CKLE	S			IN	ITERC	EPTI	ONS	3	FU	MB	LES			ST			MI	sc
DATE	TEAM	GP	GS	TK	S	Α	TFL	YDS	SK	YDS	QBH	NO	YDS	LG	TD	PD	FF	FR	YDS	TK	S	Α	FF	FR	S	Α
2018	Colts	8	6	13	9	4	3	18	2.0	16.0	8	0	0	0	0	1	0	0	0	0	0	0	0	0	0	0
2019	Colts	9	0	5	3	2	1	2	0.0	0.0	1	0	0	0	0	0	0	0	0	0	0	0	0	0	0	0
2020	Colts	16	3	24	19	5	8	21	4.0	20.0	6	0	0	0	0	2	0	0	0	0	0	0	0	0	0	C
TOTAL	S	33	9	42	31	11	12	41	6.0	36.0	15	0	0	0	0	3	0	0	0	0	0	0	0	0	0	0

			TYQ	1AL	۱L	E	WIS	6' - 1	۱FL	. PC	STS	EΑ	SOI	N S	ТА	TIS	STI	CS	3				prod T			
							T.	ACKLE	S			II	ITERC	EPT	IONS	S	FU	IMB	LES			ST			MIS	SC
DATE	TEAM	G	P GS	TK	S	Α	TFL	YDS	SK	YDS	QBH	NO	YDS	LG	TD	PD	FF	FR	YDS	TK	S	Α	FF	FR	S	Α
2018	Colts		0 (0 0	0	0	0	0	0.0	0.0	0	0	0	0	0	0	0	0	0	0	0	0	0	0	0	0
2020	Colts		1 (3	3	0	0	0	0.0	0.0	1	0	0	0	0	0	0	0	0	0	0	0	0	0	0	0
TOTAL	S		1 (3	3	0	0	0	0.0	0.0	- 1	0	0	0	0	0	0	0	0	0	0	0	0	0	0	0

SINGLE-GAME HIGHS: DEFENSIVE

Total Tackles 5 vs. Tennessee Titans, Nov 29, 2020 Passes Defensed 1 vs. Tennessee Titans, Nov 29, 2020

...1 more at 5. ...2 more at 1.

Sacks 2.0 at Detroit Lions, Nov 01, 2020 Tackles For Loss 2 at Tennessee Titans, Nov 12, 2020

...1 more at 2.0. ...2 more at 2.

SINGLE-GAME HIGHS - POSTSEASON: DEFENSIVE

Total Tackles 3 at Buffalo Bills, Jan 09, 2021

2018 GAME-BY-GAME REGULAR-SEASON STATISTICS (COLTS)

						T	ACKL	ES			II	NTERCE	PTI	ONS		FUI	MBLES	:			ST			MIS	C		
DATE	OPPONENT	P/S	TK	S	Α	SK	YDS	TFL	YDS	QBH	NO	YDS	LG	TD F	D	FF	FR YD	S	ΓK	S	Α	FF	FR	S	Α	W/L	SCORE
09/09	Bengals										- 1	NJURED) RE	SERV	E											L	23-34
09/16	at Washington										- 0	NJURED	RE	SERV	E											W	21-9
09/23	at Eagles										- 1	NJURED) RE	SERV	Ε											L	16-20
09/30	Texans										- 0	NJURED	RE	SERV	E											L	34-37+
10/04	at Patriots										- 1	NJURED) RE	SERV	Ε											L	24-38
10/14	at Jets										- 1	NJURED) RE	SERV	Ε											L	34-42
10/21	Bills										- 0	NJURED	RE	SERV	E											W	37-5
10/28	at Raiders										- 11	NJURED) RE	SERV	E											W	42-28
11/11	Jaguars	S	3	2	1	0.0	0.0	0	0	1	0	0	0	0	1	0	0	0	0	0	0	0	0	0	0	W	29-26
11/18	Titans	S	3	2	1	0.0	0.0	1	2	0	0	0	0	0	0	0	0	0	0	0	0	0	0	0	0	W	38-10
11/25	Dolphins	S	0	0	0	0.0	0.0	0	0	2	0	0	0	0	0	0	0	0	0	0	0	0	0	0	0	W	27-24
12/02	at Jaguars	S	0	0	0	0.0	0.0	0	0	2	0	0	0	0	0	0	0	0	0	0	0	0	0	0	0	L	0-6
12/09	at Texans	Р	1	0	1	0.0	0.0	0	0	0	0	0	0	0	0	0	0	0	0	0	0	0	0	0	0	W	24-21
12/16	Cowboys	P	4	3	1	2.0	16.0	2	16	2	0	0	0	0	0	0	0	0	0	0	0	0	0	0	0	W	23-0
12/23	Giants	S	2	2	0	0.0	0.0	0	0	1	0	0	0	0	0	0	0	0	0	0	0	0	0	0	0	W	28-27
12/30	at Titans	S	0	0	0	0.0	0.0	0	0	0	0	0	0	0	0	0	0	0	0	0	0	0	0	0	0	W	33-17
2018 T	DTALS	8-6	13	9	4	2.0	16.0	3	18	8	0	0	0	0	1	0	0	0	0	0	0	0	0	0	0	10-6	

+ - Overtime



94 TYQUAN LEWIS DEFENSIVE TACKLE/DEFENSIVE END



2019 GAME-BY-GAME REGULAR-SEASON STATISTICS (COLTS)

						T	ACKL	ES			IN	TERCE	PTI	ONS	:	FUI	VIBI	LES			ST			MIS	C		
DATE	OPPONENT	P/S	TK	S	Α	SK	YDS	TFL	YDS	QBH	NO	YDS	LG	TD	PD	FF	FR	YDS	ΤK	S	Α	FF	FR	S	Α	W/L	SCORE
09/08	at Chargers										0	N INA	CTIV	E LIS	T											L	24-30+
09/15	at Titans	Р	1	0	1	0.0	0.0	0	0	0	0	0	0	0	0	0	0	0	0	0	0	0	0	0	0	W	19-17
09/22	Falcons	P	0	0	0	0.0	0.0	0	0	0	0	0	0	0	0	0	0	0	0	0	0	0	0	0	0	W	27-24
09/29	Raiders											INA	CTI	/E												L	24-31
10/06	at Chiefs											INA	CTI	/E												W	19-13
10/20	Texans											INA	CTI	/E												W	30-23
10/27	Broncos											INA	CTI	/E												W	15-13
11/03	at Steelers											INA	CTI	/E												L	24-26
11/10	Dolphins											INA	CTI	/E												L	12-16
11/17	Jaguars	Р	0	0	0	0.0	0.0	0	0	0	0	0	0	0	0	0	0	0	0	0	0	0	0	0	0	W	33-13
11/21	at Texans	Р	0	0	0	0.0	0.0	0	0	0	0	0	0	0	0	0	0	0	0	0	0	0	0	0	0	L	17-20
12/01	Titans	Р	0	0	0	0.0	0.0	0	0	0	0	0	0	0	0	0	0	0	0	0	0	0	0	0	0	L	17-31
12/08	at Buccaneers	Р	2	1	1	0.0	0.0	0	0	0	0	0	0	0	0	0	0	0	0	0	0	0	0	0	0	L	35-38
12/16	at Saints	Р	1	1	0	0.0	0.0	1	2	0	0	0	0	0	0	0	0	0	0	0	0	0	0	0	0	L	7-34
12/22	Panthers	Р	1	1	0	0.0	0.0	0	0	0	0	0	0	0	0	0	0	0	0	0	0	0	0	0	0	W	38-6
12/29	at Jaguars	Р	0	0	0	0.0	0.0	0	0	1	0	0	0	0	0	0	0	0	0	0	0	0	0	0	0	L	20-38
2019 TO	OTALS	9-0	5	3	2	0.0	0.0	1	2	- 1	0	0	0	0	0	0	0	0	0	0	0	0	0	0	0	7-9	

^{+ -} Overtime

2020 GAME-BY-GAME REGULAR-SEASON STATISTICS (COLTS)

						T	ACKL	ES			IN	TERCI	PTI	ONS	S	FU	MB	LES			ST			MIS	C		
DATE	OPPONENT	P/S	TK	S	Α	SK	YDS	TFL	YDS	QBH	NO	YDS	LG	TD	PD	FF	FR	YDS	TK	S	Α	FF	FR	S	Α	W/L	SCORE
09/13	at Jaguars	Р	0	0	0	0.0	0.0	0	0	0	0	0	0	0	0	0	0	0	0	0	0	0	0	0	0	L	20-27
09/20	Vikings	P	2	1	1	1.0	5.0	1	5	1	0	0	0	0	0	0	0	0	0	0	0	0	0	0	0	W	28-11
09/27	Jets	Р	0	0	0	0.0	0.0	0	0	0	0	0	0	0	0	0	0	0	0	0	0	0	0	0	0	W	36-7
10/04	at Bears	Р	0	0	0	0.0	0.0	0	0	0	0	0	0	0	0	0	0	0	0	0	0	0	0	0	0	W	19-11
10/11	at Browns	Р	0	0	0	0.0	0.0	0	0	0	0	0	0	0	0	0	0	0	0	0	0	0	0	0	0	L	23-32
10/18	Bengals	Р	5	2	3	0.5	2.5	1	1	1	0	0	0	0	0	0	0	0	0	0	0	0	0	0	0	W	31-27
11/01	at Lions	P	3	3	0	2.0	10.0	2	10	2	0	0	0	0	1	0	0	0	0	0	0	0	0	0	0	W	41-21
11/08	Ravens	Р	0	0	0	0.0	0.0	0	0	0	0	0	0	0	0	0	0	0	0	0	0	0	0	0	0	L	10-24
11/12	at Titans	Р	3	3	0	0.0	0.0	2	2	0	0	0	0	0	0	0	0	0	0	0	0	0	0	0	0	W	34-17
11/22	Packers	S	3	3	0	0.0	0.0	0	0	0	0	0	0	0	0	0	0	0	0	0	0	0	0	0	0	W	34-31+
11/29	Titans	S	5	5	0	0.0	0.0	1	0	0	0	0	0	0	1	0	0	0	0	0	0	0	0	0	0	L	26-45
12/06	at Texans	P	0	0	0	0.0	0.0	0	0	1	0	0	0	0	0	0	0	0	0	0	0	0	0	0	0	W	26-20
12/13	at Raiders	P	1	1	0	0.0	0.0	1	3	0	0	0	0	0	0	0	0	0	0	0	0	0	0	0	0	W	44-27
12/20	Texans	S	1	0	1	0.5	2.5	0	0	1	0	0	0	0	0	0	0	0	0	0	0	0	0	0	0	W	27-20
12/27	at Steelers	Р	1	1	0	0.0	0.0	0	0	0	0	0	0	0	0	0	0	0	0	0	0	0	0	0	0	L	24-28
01/03	Jaguars	Р	0	0	0	0.0	0.0	0	0	0	0	0	0	0	0	0	0	0	0	0	0	0	0	0	0	W	28-14
2020 TO	OTALS	16-3	24	19	5	4.0	20.0	8	21	6	0	0	0	0	2	0	0	0	0	0	0	0	0	0	0	11-5	

+ - Overtime

2018 GAME-BY-GAME POSTSEASON STATISTICS (COLTS)

					T	ACKI	.ES			IN	ITERCI	PTI	ONS	F	UMB	LES			ST			MIS	SC		
DATE	OPPONENT	P/S	TK	S	A SK	YDS	TFL	YDS	QBH	NO	YDS	LG 1	TD PI	FF	FR	YDS	TK	S	Α	FF	FR	S	Α	W/L	SCORE
01/05	at Texans										INA	CTIV	E											W	21-7
01/12	at Chiefs										INA	CTIV	E											L	13-31
2018 TO	TALS		0	0	0.0	0.0	0	0	0	0	0	0	0) (0	0	0	0	0	0	0	0	0	1-1	

2020 GAME-BY-GAME POSTSEASON STATISTICS (COLTS)

						1	TACKL	.ES			IN	ITERC	EPT	ION	S	FU	JMB	LES			ST			MI	SC		
DATE	OPPONENT	P/S	TK	S	Α	SK	YDS	TFL	YDS	QBH	NO	YDS	LG	TD	PD	FF	FR	YDS	TK	S	Α	FF	FR	S	Α	W/L	SCORE
01/09	at Bills	Р	3	3	0	0.0	0.0	0	0	1	0	0	0	0	0	0	0	0	0	0	0	0	0	0	0	L	24-27
2020 TO	DTALS	1-0	3	3	0	0.0	0.0	0	0	1	0	0	0	0	0	0	0	0	0	0	0	0	0	0	0	0-1	

RUNNING BACK



MARLON MACK: SELECTED BY THE COLTS IN THE FOURTH ROUND (143RD OVERALL) OF THE 2017 NFL DRAFT.



6-0° 212 LBS

NFL EXP: 5
(STH YEAR WITH THE COLTS)

BORN: 3/7/96



4TH-AND-SHORT

- In his first four seasons, he registered 539 carries for 2,383 yards and 20 touchdowns and added 55 receptions for 440 yards and two touchdowns in 41 games (23 starts).
- Registered 1,091 rushing yards in 2019 and became the first 1,000-yard rusher for the Colts since 2016 (Frank Gore).
- Holds the single-game franchise record for most rushing yards in a playoff game (148).
- Eclipsed 1,500 career rushing yards before turning 24 years old, joining Alan Ameche, Marshall Faulk and Edgerrin James as the only Colts to do so.

DOWN THE STRETCH

Favorite team and/or athlete outside of football: LeBron James

Favorite musician and/or song: YFN Lucci and Meek Mill

Hobbies outside of football: Video games and movies

What is something interesting about you that most people may not know: I love sneakers.

Favorite food: Fried chicken

If you could have lunch with three people, living or dead, who would they be: LeBron James, Barack Obama and Denzel Washington

Favorite TV show: "The Flash" and "The Walking Dead"

What's the one thing you couldn't live without: Football and my phone

What was your "welcome to the NFL" moment: My first training camp and seeing how fast everything is. Going through my first preseason game also showed me how fast everything is.

What is the best advice you've ever received: Stay in your lane and work.





RUNNING BACK

SUPPORTING THE YOUTH

Mack wanted to help the youth and created a foundation to back it up. The main purpose of his foundation is to help underprivileged youth in communities. He decided

to represent his foundation and the youth by supporting the Marlon Mack Foundation for the NFL's My Cause My Cleats initiative from 2018-20.



NFL HIGHLIGHTS

- Has competed in 41 contests (23 starts) in four seasons and has totaled 539 carries for 2,383 yards and 20 touchdowns and added 55 receptions for 440 yards and two touchdowns. Also contributed with three kickoff returns for 69 yards.
- In 2020, he started Week 1 at Jacksonville and registered four carries for 26 yards as well as three receptions for 30 yards. Placed on Injured Reserve on September 16.
- Played in 14 games (12 starts) in 2019 and had 247 carries for 1,091 yards and eight touchdowns as well as 14 receptions for 82 yards. His 1,091 yards were the most for a Colts running back in a single season since Dominic Rhodes in 2001 (1,104). In Week 1 at the Los Angeles Chargers, he had 25 carries for a career-high 174 rushing yards and one touchdown. It was then the 11th-highest total in a single game in franchise history. He had the most rushing yards in a single game since Dominic Rhodes rushed for 77 against Atlanta in 2001. Mack's 63-yard touchdown was the longest touchdown run of his career. In Week 3 vs. Atlanta, he had 16 rushes for 74 yards and one touchdown. Mack eclipsed 1,500 career rushing yards before turning 24 years old, joining Alan Ameche (1955-56), Marshall Faulk (1994-96) and Edgerrin James (1999-2001). In Week 5 at Kansas City, he recorded a career-high 29 attempts for 132 rushing yards as well as three receptions for 16 yards. With his 100-yard rushing performance, he tied Curtis Dickey, Randy McMillan and Lenny Moore (six) for the seventhmost 100-yard games in Colts history. He also eclipsed the 2,000 scrimmage-vard mark for his career. In Week 11 vs. Jacksonville, he was named FedEx Ground Player of the Week after he totaled 14 carries for 109 yards and one touchdown. With his 100-yard rushing performance. he tied Alan Ameche (seven) for the sixth-most such games in Colts history. In Week 16 vs. Carolina, he had 16 carries for 95 yards and one touchdown as well as two receptions for six yards. Mack registered his first career 1,000-yard rushing season. He became the first Colts player to eclipse 1,000 rushing yards in a single season since 2016 (Frank Gore).
- In 2018, he saw action in 12 games (10 starts) and had 195 carries for 908 yards, 17 receptions for 103 yards and 10 total touchdowns. Made his first career start in Week 2 at Washington. In Week 7 vs. Buffalo, he had 19 rushing attempts for 126 yards and one touchdown.

NFL HIGHLIGHTS CONT...

He also had two receptions for 33 yards and one touchdown. In Week 8 at Oakland, he had 22 attempts and rushed for 132 yards and two touchdowns. He also became the first Colt to have back-to-back 100vard rushing games since Joseph Addai in 2007. In Week 15 vs. Dallas, he had a then career-high 139 vards on 27 carries with two touchdowns. He also added one reception for 10 yards. In Week 17 at Tennessee, he led the team in rushing with 119 yards on 25 carries and one touchdown. It was his fourth 100-yard game of the season, which is the most by a Colt in a single season since Joseph Addai in 2007. Started two postseason games and had 194 yards on 33 carries and one touchdown. During the AFC Wild Card weekend, he had a playoff franchise-record 148 yards on 24 carries and one touchdown at Houston

 Competed in 14 contests in his 2017 rookie season and totaled 93 carries for 358 yards and three touchdowns and added 21 receptions for 225 yards and one touchdown. Also contributed with three kickoff returns for 69 yards.

COLLEGE HIGHLIGHTS

- Was a three-year starter at running back for the University of South Florida, starting in every game in which he saw action (36).
- Finished as USF's all-time leader in career rushing yards (3,609) and career rushing touchdowns (32).
- Became the first three-time all-conference selection in program history.
- Started all 12 games for the Bulls in 2016 en route to being named an American Athletic Conference firstteam selection and the first three-time all-conference selection in program history.
- Became the first player in school history to rush for 1,000 yards in three consecutive seasons.
- Set USF records for career all-purpose yards with 4,107 yards, most 100-yard rushing games (20) and career rushing touchdowns (32).
- Posted 1,187 rushing yards and 15 rushing touchdowns, which is the second-best mark in USF history.
- Ended his career ranked third on USF's all-time scoring list with 198 points (most ever by a non-kicker) and owns three of the top six rushing seasons in school history.
- Started 12 games in 2015 en route to earning first-team all-conference honors.
- Led the AAC and set a school record with 1,381 rushing yards on 210 attempts.
- Set a school record with nine 100-yard rushing games and tied another school record with his 6.6 yards per carry average.
- Led the team with 1,492 all-purpose yards (124.3 ypg.) which ranked second in the conference.
- In 2014, started all 12 games at running back in his first season and recorded one of the best rushing seasons in USF history.
- Named AAC Rookie of the Year and an all-conference first-team selection.





RUNNING BACK



COLLEGE HIGHLIGHTS CONT ...

- Led the conference in rushing with 1,041 yards setting a new freshman school record and was one of three freshmen in the FBS to lead a conference in rushing.
- Finished third in the AAC with nine rushing touchdowns and added 21 receptions for 160 yards for 1,201 allpurpose yards.
- Exploded onto the scene with a conference record and USF record-tying 275 yards and four touchdowns against Western Carolina.

PERSONAL

- Attended Booker High School in West Sarasota, Fla. where he was rated as a four-star recruit by ESPN.com and ranked No. 15 on Bright House Network's Top 20 football players prior to his senior season.
- As a senior, was named a First Team Associated Press Class 5A All-State selection and was selected to play in the Semper Fidelis All-America Bowl.
- Started his own foundation, the Marlon Mack Foundation, to help underprivileged youth.
- Participated in the NFL's My Cause My Cleats initiative and represented the Marlon Mack Foundation (2018-20) and Riley Hospital for Children (2017).
- Volunteered for the Colts Haunted Runway show for kids battling cancer in 2019.
- A native of Sarasota, Fla.

	77 022	MAR	LON I	MACK'	S - NFL	REGUL	.AR SE	EASOI	N STAT	ISTICS	3		
					RU	SHING				REC	EIVING		
DATE	TEAM	GP	GS	NO.	YDS.	AVG.	LG	TD	NO.	YDS.	AVG.	LG	TD
2017	Colts	14	0	93	358	3.8	35	3	21	225	10.7	34	1
2018	Colts	12	10	195	908	4.7	49	9	17	103	6.1	29t	1
2019	Colts	14	12	247	1,091	4.4	63t	8	14	82	5.9	14	0
2020	Colts	1	1	4	26	6.5	18	0	3	30	10.0	19	0
TOTAL	S	41	23	539	2.383	4.4	63T	20	55	440	8.0	34	2

		M	ARLO	N MAC	K'S - N	FL POS	TSEA	SON S	STATIS	TICS			
					RUS	SHING				REC	EIVING		
DATE	TEAM	GP	GS	NO.	YDS.	AVG.	LG	TD	NO.	YDS.	AVG.	LG	TD
2018	Colts	2	2	33	194	5.9	29	1	2	6	3.0	6	0
2020	Colts	0	0	0	0	0.0	0	0	0	0	0.0	0	0
TOTAL	S	2	2	33	194	5.9	29	1	2	6	3.0	6	0

		MARLC	N MAC	K'S - NF	L REG	ULAR	SEASO	ON STA	ATISTIC	S		
			KICKOFF	RETURNS					PUNT RETU	IRNS		
DATE	TEAM	RET.	YDS.	AVG.	LG	TD	NO.	FC	YDS.	AVG.	LG	TD
2017	Colts	3	69	23.0	34	0	0	0	0	0.0	0	0
2018	Colts	0	0	0.0	0	0	0	0	0	0.0	0	0
2019	Colts	0	0	0.0	0	0	0	0	0	0.0	0	0
2020	Colts	0	0	0.0	0	0	0	0	0	0.0	0	0
TOTAL	S	3	69	23.0	34	0	0	0	0	0.0	0	0





			CK

		MAR	LON MA	ACK'S -	NFL P	OSTSE	EASON	STAT	ISTICS			
			KICKOFF	RETURNS					PUNT RETU	IRNS		
DATE	TEAM	RET.	YDS.	AVG.	LG	TD	NO.	FC	YDS.	AVG.	LG	TD
2018	Colts	0	0	0.0	0	0	0	0	0	0.0	0	0
2020	Colts	0	0	0.0	0	0	0	0	0	0.0	0	0
TOTAL	S	0	0	0.0	0	0	0	0	0	0.0	0	0

SINGLE CAME HIGHS: DUSHING/DECEIVING

	SINGLE-GAME HIGHS	S: RUSHING/RECE	IVING
Rush Attempts	29 at Kansas City Chiefs, Oct 06, 2019 27 vs. Dallas Cowboys, Dec 16, 2018 25 at Los Angeles Chargers, Sep 08, 2019 2 more at 25.	All-Purpose Yards	174 at Los Angeles Chargers, Sep 08, 2019 159 vs. Buffalo Bills, Oct 21, 2018 149 vs. Dallas Cowboys, Dec 16, 2018 1 more at 149.
Rushing Yards	174 at Los Angeles Chargers, Sep 08, 2019 139 vs. Dallas Cowboys, Dec 16, 2018	Kickoff Returns	2 at Cincinnati Bengals, Oct 29, 2017 1 at Baltimore Ravens, Dec 23, 2017
	132 at Kansas City Chiefs, Oct 06, 2019 1 more at 132.	Kickoff Return Yards	35 at Cincinnati Bengals, Oct 29, 2017 34 at Baltimore Ravens, Dec 23, 2017
Longest Runs	63t at Los Angeles Chargers, Sep 08, 2019 49 at Oakland Raiders, Oct 28, 2018 35 vs. San Francisco 49ers, Oct 08, 2017	Longest Kickoff Return	34 at Baltimore Ravens, Dec 23, 2017 24 at Cincinnati Bengals, Oct 29, 2017 11 at Cincinnati Bengals, Oct 29, 2017
Rushing TDs	2 at Jacksonville Jaguars, Dec 29, 20192 more at 2.	Miscellaneous Tackles	s 1 at Houston Texans, Dec 09, 2018 1 more at 1.
Receptions	4 vs. Jacksonville Jaguars, Oct 22, 2017 3 at Jacksonville Jaguars, Sep 13, 2020	Most TDs	2 at Jacksonville Jaguars, Dec 29, 20193 more at 2.
Receiving Yards	4 more at 3. 40 vs. Jacksonville Jaguars, Oct 22, 2017 37 at Baltimore Ravens, Dec 23, 2017 36 at Cincinnati Bengals, Oct 29, 2017	Rushing Average	10.1 vs. San Francisco 49ers, Oct 08, 2017 7.8 vs. Jacksonville Jaguars, Nov 17, 2019 7.4 at New York Jets, Oct 14, 2018
	is 34 vs. Jacksonville Jaguars, Oct 22, 2017 29t vs. Buffalo Bills, Oct 21, 2018 1 more at 29.		
Receiving TDs	1 vs. Buffalo Bills, Oct 21, 2018 1 more at 1.		
	SINGLE-GAME HIGHS - POST	SEASON: RUSHIN	IG/RECEIVING

Rush Attempts	24 at Houston Texans, Jan 05, 2019	Receiving Yards	6 at Houston Texans, Jan 05, 2019
	9 at Kansas City Chiefs, Jan 12, 2019	Longest Receptions	6 at Houston Texans, Jan 05, 2019
Rushing Yards	148 at Houston Texans, Jan 05, 2019	All-Purpose Yards	154 at Houston Texans, Jan 05, 2019
	46 at Kansas City Chiefs, Jan 12, 2019		46 at Kansas City Chiefs, Jan 12, 2019
Longest Runs	29 at Houston Texans, Jan 05, 2019	Most TDs	1 at Houston Texans, Jan 05, 2019
	26 at Houston Texans, Jan 05, 2019		
	25 at Houston Texans, Jan 05, 2019		
Rushing TDs	1 at Houston Texans, Jan 05, 2019		
Recentions	2 at Houston Texans, Jan 05, 2019		

100-YARD RUSHING GAMES (7): REGULAR SEASON

DATE TEAM	ATT.	YDS.	AVG.	LG	TD
10/21/18 BILLS	19	126	6.6	23	1
10/28/18 at Raiders	25	132	5.3	49	2
12/16/18 COWBOYS	27	139	5.1	21	2
12/30/18 at Titans	25	119	4.8	21	1
09/08/19 at Chargers	25	174	7.0	63t	1
10/06/19 at Chiefs	29	132	4.6	30	0
11/17/19 JAGUARS	14	109	7.8	20	1
	100-YARD	RUSHING GAM	ES (1): POSTSE	ASON	
DATE TEAM	ATT.	YDS.	AVG.	LG	TD
01/05/19 at Texans	24	148	6.2	29	1





U

RUNNING BACK

2017 GAME-BY-GAME REGULAR-SEASON STATISTICS (COLTS)

				RUS	SHING				REC	EIVING				
DATE	OPPONENT	P/S	NO.	YDS.	AVG.	LG	TD	NO.	YDS.	AVG.	LG	TD	W/L	SCORE
09/10	at Rams	Р	10	24	2.4	24	1	1	21	21.0	21	0	L	9-46
09/17	Cardinals	Р	6	-3	-0.5	3	0	1	11	11.0	11	0	L	13-16+
09/24	Browns						INACT	IVE					W	31-28
10/01	at Seahawks						INACT	IVE					L	18-46
10/08	49ers	Р	9	91	10.1	35	1	1	2	2.0	2	0	W	26-23+
10/16	at Titans	P	2	18	9.0	22	0	0	0	0.0	0	0	L	22-36
10/22	Jaguars	Р	5	26	5.2	14	0	4	40	10.0	34	0	L	0-27
10/29	at Bengals	P	11	27	2.5	8	0	3	36	12.0	24t	1	L	23-24
11/05	at Texans	P	9	29	3.2	11	0	0	0	0.0	0	0	W	20-14
11/12	Steelers	Р	7	7	1.0	8	0	2	19	9.5	11	0	L	17-20
11/26	Titans	Р	4	11	2.8	5	0	2	20	10.0	16	0	L	16-20
12/03	at Jaguars	Р	6	46	7.7	25	0	1	8	8.0	8	0	L	10-30
12/10	at Bills	Р	7	23	3.3	20	0	2	21	10.5	11	0	L	7-13+
12/14	Broncos	P	6	14	2.3	6	0	0	0	0.0	0	0	L	13-25
12/23	at Ravens	Р	4	17	4.3	11	0	2	37	18.5	29	0	L	16-23
12/31	Texans	Р	7	28	4.0	12	1	2	10	5.0	11	0	W	22-13
2017 TO	DTALS	14-0	93	358	3.8	35	3	21	225	10.7	34	1	4-12	

^{+ -} Overtime

2018 GAME-BY-GAME REGULAR-SEASON STATISTICS (COLTS)

				RUS	SHING				REC	EIVING		.		
DATE	OPPONENT	P/S	NO.	YDS.	AVG.	LG	TD	NO.	YDS.	AVG.	LG	TD	W/L	SCORE
09/09	Bengals						INACTI	VE					L	23-34
09/16	at Washington	S	10	34	3.4	8	0	1	2	2.0	2	0	W	21-9
09/23	at Eagles						INACTI	VE					L	16-20
09/30	Texans						INACTI	VE					L	34-37+
10/04	at Patriots						INACTI	VE					L	24-38
10/14	at Jets	S	12	89	7.4	25	0	1	4	4.0	4	0	L	34-42
10/21	Bills	S	19	126	6.6	23	1	2	33	16.5	29t	1	W	37-5
10/28	at Raiders	S	25	132	5.3	49	2	2	17	8.5	11	0	W	42-28
11/11	Jaguars	P	12	29	2.4	7	0	2	9	4.5	7	0	W	29-26
11/18	Titans	S	16	61	3.8	9	1	1	8	8.0	8	0	W	38-10
11/25	Dolphins	S	15	85	5.7	25	0	2	11	5.5	7	0	W	27-24
12/02	at Jaguars	S	8	27	3.4	7	0	1	6	6.0	6	0	L	0-6
12/09	at Texans	S	14	33	2.4	7	1	0	0	0.0	0	0	W	24-21
12/16	Cowboys	Р	27	139	5.1	21	2	1	10	10.0	10	0	W	23-0
12/23	Giants	S	12	34	2.8	11	1	1	4	4.0	4	0	W	28-27
12/30	at Titans	S	25	119	4.8	21	1	3	-1	-0.3	4	0	W	33-17
2018 TO	DTALS	12-10	195	908	4.7	49	9	17	103	6.1	29T	1	10-6	

^{+ -} Overtime

2019 GAME-BY-GAME REGULAR-SEASON STATISTICS (COLTS)

				RUS	SHING				RECI	EIVING				
DATE	OPPONENT	P/S	NO.	YDS.	AVG.	LG	TD	NO.	YDS.	AVG.	LG	TD	W/L	SCORE
09/08	at Chargers	Р	25	174	7.0	63t	1	0	0	0.0	0	0	L	24-30+
09/15	at Titans	S	20	51	2.6	10	0	2	12	6.0	9	0	W	19-17
09/22	Falcons	S	16	74	4.6	26	1	2	14	7.0	9	0	W	27-24
09/29	Raiders	S	11	39	3.5	18	0	0	0	0.0	0	0	L	24-31
10/06	at Chiefs	S	29	132	4.6	30	0	3	16	5.3	11	0	W	19-13
10/20	Texans	Р	18	44	2.4	7	0	3	12	4.0	7	0	W	30-23
10/27	Broncos	S	19	76	4.0	16	1	1	14	14.0	14	0	W	15-13
11/03	at Steelers	S	21	89	4.2	24	0	0	0	0.0	0	0	L	24-26
11/10	Dolphins	S	19	74	3.9	20	0	1	8	8.0	8	0	L	12-16
11/17	Jaguars	S	14	109	7.8	20	1	0	0	0.0	0	0	W	33-13
11/21	at Texans						INACTIV	/E					L	17-20
12/01	Titans						INACTIV	/E					L	17-31
12/08	at Buccaneers	S	13	38	2.9	13	1	0	0	0.0	0	0	L	35-38
12/16	at Saints	S	11	19	1.7	7	0	0	0	0.0	0	0	L	7-34
12/22	Panthers	S	16	95	5.9	30	1	2	6	3.0	3	0	W	38-6
12/29	at Jaguars	S	15	77	5.1	20	2	0	0	0.0	0	0	L	20-38
2019 TO	OTALS	14-12	247	1,091	4.4	63T	8	14	82	5.9	14	0	7-9	

+ - Overtime







2020 GAME-BY-GAME REGULAR-SEASON STATISTICS (COLTS)

				RUS	SHING				REC	EIVING				
DATE	OPPONENT	P/S	NO.	YDS.	AVG.	LG	TD	NO.	YDS.	AVG.	LG	TD	W/L	SCORE
09/13	at Jaguars	S	4	26	6.5	18	0	3	30	10.0	19	0	L	20-27
09/20	Vikings					IN	JURED F	RESERVE					W	28-11
09/27	Jets					IN	JURED F	RESERVE					W	36-7
10/04	at Bears					IN	JURED F	RESERVE					W	19-11
10/11	at Browns					IN	JURED F	RESERVE					L	23-32
10/18	Bengals					IN	JURED F	RESERVE					W	31-27
11/01	at Lions					IN.	JURED F	RESERVE					W	41-21
11/08	Ravens					IN	JURED F	RESERVE					L	10-24
11/12	at Titans					IN	JURED F	RESERVE					W	34-17
11/22	Packers					IN.	JURED F	RESERVE					W	34-31+
11/29	Titans					IN	JURED F	RESERVE					L	26-45
12/06	at Texans					IN	JURED F	RESERVE					W	26-20
12/13	at Raiders					IN	JURED F	RESERVE					W	44-27
12/20	Texans					IN	JURED F	RESERVE					W	27-20
12/27	at Steelers					IN.	JURED F	RESERVE					L	24-28
01/03	Jaguars					IN.	JURED F	RESERVE					W	28-14
2020 TO	DTALS	1-1	4	26	6.5	18	0	3	30	10.0	19	0	11-5	

^{+ -} Overtime

2018 GAME-BY-GAME POSTSEASON STATISTICS (COLTS)

				RUS	SHING				RECI	EIVING				
DATE	OPPONENT	P/S	NO.	YDS.	AVG.	LG	TD	NO.	YDS.	AVG.	LG	TD	W/L	SCORE
01/05	at Texans	S	24	148	6.2	29	1	2	6	3.0	6	0	W	21-7
01/12	at Chiefs	S	9	46	5.1	20	0	0	0	0.0	0	0	L	13-31
2018 TO	2018 TOTALS 2-2		33	194	5.9	29	1	2	6	3.0	6	0	1-1	

2020 GAME-BY-GAME POSTSEASON STATISTICS (COLTS)

				RUS	SHING				REC	EIVING					
DATE	OPPONENT	P/S	NO.	YDS.	AVG.	LG	TD	NO.	YDS.	AVG.	LG	TD	W/L	SCORE	
01/09	at Bills			INJURED RESERVE L											
2020 TO	OTALS	0-0	0	0	0.0	0	0	0	0	0.0	0	0	0-1		



ROLAN **MILLIGAN**

U

ROLAN MILLIGAN: ORIGINALLY SIGNED TO THE COLTS PRACTICE SQUAD ON OCTOBER 23, 2018.



5-10° 200 LBS NFL EXP: 2 (3RD YEAR WITH THE COLTS) BORN: 8/16/94



4TH-AND-SHORT

- In his first three seasons, he registered 10 tackles (eight solo) and five special teams stops in 11 games (one start).
- Played college football at Reedley Junior College (2013), UAB (2014) and Toledo (2015).
- Earned all-state honorable mention honors as a quarterback his senior year of high school.

DOWN THE STRETCH

What is on your bucket list: I want to go skydiving.

Who is your favorite artist: Lil Wayne

What is your favorite food: Pizza

Pet peeves: People talking too much

Do you have any hidden talents: I can sing.

What is one thing you can't live without: Family

Hobbies outside of football: I like playing video

What is your favorite movie: "Transformers"

Who is your mentor: My high school coach, Michael

What is your pregame ritual: I always call my sister and pray with her.

What is your favorite vacation spot: The beach

What is the best advice you've ever received: Hard work will pay off.





SAFETY

BOUNCING BACK AFTER CANCELLATION

Milligan had to go through some tough times to keep his football career alive. After going to junior college at Reedley (Calif.) College, he went to UAB to play for a Division I program. However, after only one season they decided to cut the football program. "The day it happened



there were a bunch of people lined outside of the building," Milligan said. "People were crying. It was crazy." Different college coaches ended up coming to the campus to recruit them. "Once I took my visit to Toledo, it was a clean choice." While at Toledo, he impressed scouts enough to make it to the NFL.

NFL HIGHLIGHTS

- Has spent time with the Colts (2018-19), Lions (2017-18) and Cowboys (2016) and has appeared in 11 games (one start) and has 10 tackles (eight solo) and five special teams stops.
- · Opted out of the 2020 season.
- In 2019, he appeared in 11 games (one start) and had 10 tackles (eight solo) and five special teams stops.
- In 2018, he was inactive for Week 16 against the Giants.
 He was active for one postseason game but did not make an appearance.
- In 2017, he spent the majority of the season on the Lions practice sqaud.
- In 2016, he spent the offseason program with the Cowboys before being waived.

COLLEGE HIGHLIGHTS

- Played in 23 games at UAB (2014) and Toledo (2015) and totaled 102 tackles (71 solo), 2.0 sacks, two interceptions, nine passes defensed and three forced fumbles. Also played one season (2013) at Reedley (Calif.) Junior College and had 44 tackles, three interceptions and two fumble recoveries.
- In his only season with Toledo, he played in 11 games and had 48 tackles (34 solo), two interceptions, three passes defensed and three forced fumbles.
- In 2014 with UAB, he appeared in 12 games (eight starts) and accumulated 54 tackles (37 solo), 4.0 tackles for loss, 2.0 sacks and six passes defensed. His 54 tackles ranked second on the team.
- In 2013 at Reedley (Calif.) Junior College, he finished with 44 tackles, three interceptions and two fumble recoveries.

PERSONAL

- Attended Lake Wales (Fla.) High School and played under Rod Shafer.
- Earned 5A all-state honorable mention honors as a quarterback his senior year.
- · Has two brothers and five sisters.
- Majored in marketing.
- Participated in the NFL's My Cause My Cleats initiative and represented the American Stroke Foundation (2019).
- · A native of Lake Wales, Fla.

ADDITIONAL TRANSACTIONS

- Signed to the Colts active roster from the practice squad on September 11, 2019.
- Signed to the Indianapolis practice squad on September 4 2019
- Waived by the Colts on September 2, 2019.
- Signed to the Indianapolis active roster from the practice squad on January 9, 2019.
- Signed to the Colts practice squad on December 31, 2018
- · Waived by Indianapolis on December 28, 2018.
- Signed to the Colts active roster from the practice squad on 22, 2018.
- Signed to the Indianapolis practice squad on October 23, 2018.
- Released from the Lions practice squad on October 6, 2018.
- Signed to the Detroit practice squad on October 3, 2018.
- Released from the Lions practice squad on September 5, 2018.
- Signed to the Detroit practice squad on September 2, 2018.
- Waived by the Lions on September 1, 2018.
- Signed by Detroit to a reserve/future contract on January 2, 2018.
- Signed to the Lions practice squad on December 14, 2017.
- Waived by Detroit on December 9, 2017.
- Signed to the Lions active roster from the practice squad on November 27, 2017.
- Signed to the Detroit practice squad on September 3, 2017.
- Waived by the Lions on September 2, 2017.
- Signed by Detroit as a free agent on February 9, 2017.
- Waived by the Cowboys on August 16, 2016.
- Signed by Dallas as an undrafted free agent on May 9, 2016.





		ROLA	N M	ILL	IG	A	N'S	- N	FL	REC	3UL/	ΑR	SEA	SC	NC	ST	ΑТ	'IS	TICS	3		34	Pro-ST			
							T/	ACKLI	S			II	ITERC	EPT	ONS	3	FU	IMB	LES			ST			MIS	3C
DATE	TEAM	GP	GS	TK	S	Α	TFL	YDS	SK	YDS	QBH	NO	YDS	LG	TD	PD	FF	FR	YDS	TK	S	Α	FF	FR	S	Α
2017	Lions	0	0	0	0	0	0	0	0.0	0.0	0	0	0	0	0	0	0	0	0	0	0	0	0	0	0	0
2018	Lions	0	0	0	0	0	0	0	0.0	0.0	0	0	0	0	0	0	0	0	0	0	0	0	0	0	0	0
							W	ent fr	om D	etroit	to Indi	ianap	olis.													
2018	Colts	0	0	0	0	0	0	0	0.0	0.0	0	0	0	0	0	0	0	0	0	0	0	0	0	0	0	0
2018	TOTAL	0	0	0	0	0	0	0	0.0	0.0	0	0	0	0	0	0	0	0	0	0	0	0	0	0	0	0
2019	Colts	11	1	10	8	2	0	0	0.0	0.0	1	0	0	0	0	0	0	0	0	5	3	2	0	0	0	0
2020	Colts	0	0	0	0	0	0	0	0.0	0.0	0	0	0	0	0	0	0	0	0	0	0	0	0	0	0	0
TOTAL	S	11	1	10	8	2	0	0	0.0	0.0	1	0	0	0	0	0	0	0	0	5	3	2	0	0	0	0

		R	OLAN	М	ILI	_IC	GAN	1'S -	N	EL P	OST	SE	AS	ИС	ST	AT	'IS	TIC	s							
	TACKLES INTERCEPTIONS FUMBLES ST MISC ATE TEAM GP GS TK S A TFL YOS SK YOS OBH NO YOS LG TD PD FF FR YOS TK S A FF FR S A														SC											
DATE	TEAM	GP	GS	TK	S	Α	TFL	YDS	SK	YDS	QBH	NO	YDS	LG	TD	PD	FF	FR	YDS	TK	S	Α	FF	FR	S	Α
2018	Colts	0	0	0	0	0	0	0	0.0	0.0	0	0	0	0	0	0	0	0	0	0	0	0	0	0	0	0
2020	Colts	0	0	0	0	0	0	0	0.0	0.0	0	0	0	0	0	0	0	0	0	0	0	0	0	0	0	0
TOTAL	S	0	0	0	0	0	0	0	0.0	0.0	0	0	0	0	0	0	0	0	0	0	0	0	0	0	0	0

SINGLE-GAME HIGHS: DEFENSIVE

Total Tackles 3 at Tampa Bay Buccaneers, Dec 08, 2019 Special Teams Tackles 1 vs. Tennessee Titans, Dec 01, 2019 ...1 more at 3.

2017 GAME-BY-GAME REGULAR-SEASON STATISTICS (LIONS)

					TAC	KLES			INT	ERCEP	TIONS	FU	JMBLE	S		ST	•		MISO	C		
DATE	OPPONENT	P/S	TK S	Α:	SK YE	S TFL	YDS	QBH	NO Y	DS LG	TD P	D FF	FR Y	DS	TK	S A	FF	FR	S	Α	W/L	SCORE
09/10	Cardinals								PR/	ACTICE	SQUAD										W	35-23
09/18	at Giants								PR/	ACTICE	SQUAD										W	24-10
09/24	Falcons								PR/	ACTICE	SQUAD										L	26-30
10/01	at Vikings								PR/	ACTICE	SQUAD										W	14-7
10/08	Panthers								PR/	ACTICE	SQUAD										L	24-27
10/15	at Saints								PR/	ACTICE	SQUAD										L	38-52
10/29	Steelers								PR/	ACTICE	SQUAD										L	15-20
11/06	at Packers								PR/	ACTICE	SQUAD										W	30-17
11/12	Browns								PR/	ACTICE	SQUAD										W	38-24
11/19	at Bears								PR/	ACTICE	SQUAD										W	27-24
11/23	Vikings								PR/	ACTICE	SQUAD										L	23-30
12/03	at Ravens								ON	INACT	VE LIST										L	20-44
12/10	at Buccaneers								NC	T ON F	OSTER										W	24-21
12/16	Bears								PR/	ACTICE	SQUAD										W	20-10
12/24	at Bengals								PR/	ACTICE	SQUAD										L	17-26
12/31	Packers								PR/	ACTICE	SQUAD										W	35-11
2017 TO	DTALS		0 0	0 (0.0	.0 0	0	0	0	0 (0	0 0	0	0	0	0 0	0	0	0	0	9-7	

2018 GAME-BY-GAME REGULAR-SEASON STATISTICS (LIONS/COLTS)

						IACK	E9			11	MIEK	LEP	HUNS	•	ŀυ	MR	LES) I		IVI	156		
DATE	OPPONENT	P/S	TK	S A	SK	YDS	TFL	YDS	QBH	NO	YD:	S LO	G TD	PD	FF	FR	YDS	TK	S	A F	F FI	R S	S A	W/L	SCORE
09/10	Jets										PRAC	TICE	SQUA	D										L	17-48
10/07	Packers										PRAC	TICE	SQUA	D										W	31-23
										Wen	nt fron	n Lio	ns to (Colts	S.										
10/28	at Raiders										PRAC	TICE	SQUA	D										W	42-28
11/11	Jaguars										PRAC	TICE	SQUA	D										W	29-26
11/18	Titans										PRAC	TICE	SQUA	D										W	38-10
11/25	Dolphins										PRAC	TICE	SQUA	D										W	27-24
12/02	at Jaguars										PRAC	TICE	SQUA	D										L	0-6
12/09	at Texans										PRAC	TICE	SQUA	D										W	24-21
12/16	Cowboys										PRAC	TICE	SQUA	D										W	23-0
12/23	Giants										- 11	VAC.	TIVE											W	28-27
12/30	at Titans										DID	NO	Γ PLAY											W	33-17
2018 TO	OTALS		0	0 (0.0	0.0	0	0	0	()	0	0 0	0	0	0	0	0	0	0	0	0 (0	9-2	







2019 GAME-BY-GAME REGULAR-SEASON STATISTICS (COLTS)

						- 1	TACKL	ES			IN	TERCE	PT	IONS	S	FU	MB	LES			ST			MIS	C		
DATE	OPPONENT	P/S	TK	S	Α	SK	YDS	TFL	YDS	QBH	NO	YDS	LG	TD	PD	FF	FR	YDS	TK	S	Α	FF	FR	S	Α	W/L	SCORE
09/08	at Chargers											DID N	OT F	PLAY												L	24-30+
09/15	at Titans											INA	CTI	VΕ												W	19-17
09/22	Falcons	Р	0	0	0	0.0	0.0	0	0	0	0	0	0	0	0	0	0	0	1	0	1	0	0	0	0	W	27-24
09/29	Raiders	P	0	0	0	0.0	0.0	0	0	0	0	0	0	0	0	0	0	0	1	1	0	0	0	0	0	L	24-31
10/06	at Chiefs											INA	CTI	VE												W	19-13
10/20	Texans	Р	3	3	0	0.0	0.0	0	0	0	0	0	0	0	0	0	0	0	0	0	0	0	0	0	0	W	30-23
10/27	Broncos	Р	0	0	0	0.0	0.0	0	0	0	0	0	0	0	0	0	0	0	0	0	0	0	0	0	0	W	15-13
11/03	at Steelers	Р	0	0	0	0.0	0.0	0	0	0	0	0	0	0	0	0	0	0	1	0	1	0	0	0	0	L	24-26
11/10	Dolphins	Р	0	0	0	0.0	0.0	0	0	0	0	0	0	0	0	0	0	0	0	0	0	0	0	0	0	L	12-16
11/17	Jaguars	Р	2	1	1	0.0	0.0	0	0	0	0	0	0	0	0	0	0	0	1	1	0	0	0	0	0	W	33-13
11/21	at Texans	Р	0	0	0	0.0	0.0	0	0	0	0	0	0	0	0	0	0	0	0	0	0	0	0	0	0	L	17-20
12/01	Titans	Р	0	0	0	0.0	0.0	0	0	0	0	0	0	0	0	0	0	0	1	1	0	0	0	0	0	L	17-31
12/08	at Buccaneers	Р	3	3	0	0.0	0.0	0	0	1	0	0	0	0	0	0	0	0	0	0	0	0	0	0	0	L	35-38
12/16	at Saints	S	2	1	1	0.0	0.0	0	0	0	0	0	0	0	0	0	0	0	0	0	0	0	0	0	0	L	7-34
12/22	Panthers										- 11	NJURE) RE	SER	٧E											W	38-6
12/29	at Jaguars										- IN	NJURE) RE	SER	٧E											L	20-38
2019 T	DTALS	11-1	10	8	2	0.0	0.0	0	0	1	0	0	0	0	0	0	0	0	- 5	3	2	0	O	0	O	7-9	

^{⊥ -} Overtime

2020 GAME-BY-GAME REGULAR-SEASON STATISTICS (COLTS)

					T	ACKL	.ES			IN	TERC	PTIO	NS	FU	IMB	LES			ST		IV	IISC			
DATE	OPPONENT	P/S	TK	S A	SK	YDS	TFL	YDS	QBH	NO	YDS	LG TI) PI	FF	FR	YDS	TK	S	A F	F FI	R :	S A	W	L	SCORE
09/13	at Jaguars								RESER	RVE/O	PT-0U	T [HIDI	INI	REPO	RTS]								L		20-27
09/20	Vikings								RESER	RVE/0	PT-0U	T [HIDI	IN I	REP0	RTS]								V	/	28-11
09/27	Jets								RESER	RVE/O	PT-0U	T [HIDI	IN I	REPO	RTS]								V	/	36-7
10/04	at Bears								RESER	RVE/O	PT-0U	T [HIDI	IN I	REPO	RTS]								V	/	19-11
10/11	at Browns								RESER	RVE/O	PT-0U	T [HIDI	IN I	REPO	RTS]								L		23-32
10/18	Bengals								RESER	RVE/O	PT-0U	T [HIDI	IN I	REPO	RTS]								V	/	31-27
11/01	at Lions								RESER	RVE/O	PT-0U	T [HIDI	IN I	REPO	RTS]								٧	/	41-21
11/08	Ravens								RESER	RVE/O	PT-0U	T [HIDI	IN I	REPO	RTS]								L		10-24
11/12	at Titans								RESER	RVE/O	PT-0U	T [HIDI	IN I	REPO	RTS]								V	/	34-17
11/22	Packers								RESER	RVE/O	PT-0U	T [HIDI	IN I	REPO	RTS]								V	/	34-31+
11/29	Titans								RESER	RVE/O	PT-0U	T [HIDI	IN I	REPO	RTS]								L		26-45
12/06	at Texans								RESER	RVE/0	PT-0U	T [HIDI	IN I	REP0	RTS]								V	/	26-20
12/13	at Raiders								RESER	RVE/0	PT-0U	T [HIDI	IN I	REP0	RTS]								V	/	44-27
12/20	Texans								RESER	RVE/0	PT-0U	T [HIDI	IN I	REP0	RTS]								V	/	27-20
12/27	at Steelers								RESER	RVE/0	PT-0U	T [HIDI	IN I	REP0	RTS]								L		24-28
01/03	Jaguars								RESER	RVE/O	PT-0U	T [HIDI	IN I	REPO	RTS]								٧	/	28-14
2020 TO	TALS		0	0 0	0.0	0.0	0	0	0	0	0	0	0 (0 0	0	0	0	0	0	0	0	0 (11	5	

^{+ -} Overtime

2018 GAME-BY-GAME POSTSEASON STATISTICS (COLTS)

					- 1	ACKL	.ES			l II	NTERC	EPTI	ONS		FUN	IBLES			ST			MIS	SC		
DATE	OPPONENT	P/S	TK	S	SK	YDS	TFL	YDS	QBH	NO	YDS	LG	TD F	ו סי	FF F	R YDS	TK	S	Α	FF	FR	S	Α	W/L	SCORE
01/05	at Texans										PRACT	CE S	QUAD)										W	21-7
01/12	at Chiefs								D	ID N	OT PLA	Y (N	N-NC	IJUF	Y)									L	13-31
2018 TO	TALS		0	0	0.0	0.0	0	0	0	0	0	0	0	0	0	0 ((0	0	0	0	0	0	1-1	

2020 GAME-BY-GAME POSTSEASON STATISTICS (COLTS)

						TACK	LES			IN	ITERC	EPTI	ONS		FU	MBI	LES			ST			MIS	SC		
DATE	OPPONENT	P/S	TK	S	A S	K YDS	TFL	YDS	QBH	NO	YDS	LG	TD I	PD	FF	FR	YDS	TK	S	Α	FF	FR	S	Α	W/L	SCORE
01/09	at Bills								RESEF	RVE/C	PT-OU	T [H	IDE IN	N RE	POF	RTS]									L	24-27
2020 TO	DTALS		0	0	0 0	0.0	0	0	0	0	0	0	0	0	0	0	0	0	0	0	0	0	0	0	0-1	





SKAI **MOORE**

LINEBACKER

SKAI MOORE: ORIGINALLY SIGNED BY THE COLTS AS AN UNDRAFTED FREE AGENT ON MAY 1. 2018.







COLLEGE: SOUTH CAROLINA

4TH-AND-SHORT

- · In his first two seasons, he tallied four solo tackles in 10 games (one start).
- Became the 15th player in Division I history to lead his team in tackles in four seasons (2013-15, 2017).
- Started Week 1 of the 2018 season after making the team as an undrafted free agent.

DOWN THE STRETCH

Pregame ritual: I really just get into my music with my headphones on and just listen to a certain playlist. I listen to a lot of Young Nudy.

Bucket list: I want to go skydiving, I know that.

Favorite movie: "Life"

Favorite artist: Young Nudy and Travis Scott

Mentors: I talk to Jasper Brinkley a little bit.

Inspiration: My mom and my grandfather. Those are my two inspirations every day.

Hidden talents: I'm pretty good at fishing.

Hobbies outside of football: Hanging out with friends and my girl. We like to go to parks and stuff like that.





SKAI **MOORE**

LINEBACKER



Moore set a few records at South Carolina, including tying Bo Davies for the most interceptions in school history with 14. However, he completed a feat that had only been accomplished by 14 other players in Division I football. He led his team in tackles all four years of his

career. He says he just took it year by year."Each year l would just set that goal to lead the team in tackles. That is pretty much all that it was."



NFL HIGHLIGHTS

- Has appeared in 10 games (one start) in two seasons and has tallied four solo tackles.
- Opted out of the 2020 season.
- . Spent the majority of the 2019 season on the Colts practice squad before being signed to the active roster before Week 17. He appeared in one game, but did not record any statistics.
- Appeared in nine games (one start) in 2018 and totaled four solo tackles. Was one of five Colts rookies to start Week 1.

COLLEGE HIGHLIGHTS

- Started 37-of-50 career games at South Carolina from 2013-17 and compiled 353 tackles (213 solo), 20.5 tackles for loss, 5.5 sacks, 20 passes defensed, 14 interceptions (one returned for a touchdown), three forced fumbles and three fumble recoveries.
- Became the 15th player in Division I history to lead his team in tackles in four seasons (2013-15, 2017).
- His 14 career interceptions tied for the South Carolina record.
- Started all 13 games in 2017 and registered 93 tackles (62 solo), 8.0 tackles for loss, 2.0 sacks, five passes defensed and three interceptions (one returned for a touchdown). Earned First Team All-SEC recognition from the league's coaches and was named a Second Team All-SEC selection by the Associated Press and Phil
- Redshirted the 2016 season while recovering from an
- In 2015, earned Second Team All-SEC recognition from the league's coaches and the Associated Press after starting 11-of-12 games and tallying 111 tackles (69 solo), 6.5 tackles for loss, 2.0 sacks, eight passes defensed, four interceptions, three forced fumbles and one fumble recovery.
- Appeared in 12 games (nine starts) in 2014 and finished with 93 tackles (52 solo), 2.5 tackles for loss, 1.0 sack, three passes defensed, three interceptions and one fumble recovery.



COLLEGE HIGHLIGHTS CONT...

 As a freshman in 2013, saw action in all 13 games (four starts) and recorded 56 tackles (30 solo), 3.5 tackles for loss, half a sack, four passes defensed, four interceptions and one fumble recovery. Selected to the coaches' SEC All-Freshman Team and was a Second Team Freshman All-America linebacker according to 247Sports.com.

PERSONAL

- Attended Fort Lauderdale (Fla.) University High School, where he helped the team to an undefeated season and the 3A state title as a senior.
- Totaled 103 tackles, 6.0 sacks and four interceptions as
- Rated as the 43rd-best player in the state and the No. 19 outside linebacker in the nation according to Rivals.com.
- Participated in the NFL's My Cause My Cleats initiative and represented the National Breast Cancer Foundation (2018-19).
- Graduated with a degree in interdisciplinary studies in August 2017.
- A native of Cooper City, Fla.

ADDITIONAL TRANSACTIONS

- Signed to the Colts active roster from the practice squad on December 28, 2019.
- Signed to the Indianapolis practice squad on September
- Waived by the Colts on August 31, 2019.
- Signed to the Indianapolis active roster from the practice squad on November 9, 2018.
- Signed to the Colts practice squad on October 15, 2018.
- Waived by Indianapolis on October 13, 2018.
- . Signed to the Colts active roster from the practice squad on October 4, 2018.
- · Signed to the Indianapolis practice squad on October 1,
- . Waived by the Colts on September 28, 2018.
- · Signed by Indianapolis as an undrafted free agent on May 1, 2018.





		SKA	d M	00	R	E'8	S - I	NFL	RE	EGU	LAF	SE	EAS	ON	ST	ΓAΤ	īS	TIC	cs				Sec. 5			
							T/	ACKLE	S			II	ITERC	EPTI	ONS	;	FU	MBI	LES			ST			MI	sc
DATE	TEAM	GP	GS	TK	S	Α	TFL	YDS	SK	YDS	QBH	NO	YDS	LG	TD	PD	FF	FR	YDS	TK	S	Α	FF	FR	S	Α
2018	Colts	9	1	4	4	0	0	0	0.0	0.0	0	0	0	0	0	0	0	0	0	0	0	0	0	0	0	0
2019	Colts	1	0	0	0	0	0	0	0.0	0.0	0	0	0	0	0	0	0	0	0	0	0	0	0	0	0	0
2020	Colts	0	0	0	0	0	0	0	0.0	0.0	0	0	0	0	0	0	0	0	0	0	0	0	0	0	0	0
TOTAL	9	10	- 1	А	Λ	n	n	n	n n	0.0	n	n	n	n	n	n	n	n	n	n	n	n	n	n	n	n

			SKA	M	00	R	E'S	5 - N	FL	РО	STS	EAS	102	I S	TA	TIS	TIO	cs					prod T			
							T.	ACKLE	S			II	ITERC	EPT	IONS	3	FU	IMB	LES			ST			MI	SC
DATE	TEAM	GI	o GS	TK	S	Α	TFL	YDS	SK	YDS	QBH	NO	YDS	LG	TD	PD	FF	FR	YDS	TK	S	Α	FF	FR	S	Α
2018	Colts) 0	0	0	0	0	0	0.0	0.0	0	0	0	0	0	0	0	0	0	0	0	0	0	0	0	0
2020	Colts) 0	0	0	0	0	0	0.0	0.0	0	0	0	0	0	0	0	0	0	0	0	0	0	0	0	0
TOTAL	S) 0	0	0	0	0	0	0.0	0.0	0	0	0	0	0	0	0	0	0	0	0	0	0	0	0	0

SINGLE-GAME HIGHS: DEFENSIVE

Total Tackles

2 vs. Cincinnati Bengals, Sep 09, 2018

2018 GAME-BY-GAME REGULAR-SEASON STATISTICS (COLTS)

						Т	ACKL	ES			IN	TERC	PT	IONS	6	FU	МВ	LES			ST			MIS	C		
DATE	OPPONENT	P/S	TK	S	Α	SK	YDS	TFL	YDS	QBH	NO	YDS	LG	TD	PD	FF	FR	YDS	TK	S	Α	FF	FR	S	Α	W/L	SCORE
09/09	Bengals	S	2	2	0	0.0	0.0	0	0	0	0	0	0	0	0	0	0	0	0	0	0	0	0	0	0	L	23-34
09/16	at Washington	P	0	0	0	0.0	0.0	0	0	0	0	0	0	0	0	0	0	0	0	0	0	0	0	0	0	W	21-9
09/23	at Eagles	Р	0	0	0	0.0	0.0	0	0	0	0	0	0	0	0	0	0	0	0	0	0	0	0	0	0	L	16-20
09/30	Texans											DID N	OT F	PLAY												L	34-37+
10/04	at Patriots	Р	0	0	0	0.0	0.0	0	0	0	0	0	0	0	0	0	0	0	0	0	0	0	0	0	0	L	24-38
10/14	at Jets											DID N	OT F	PLAY												L	34-42
10/21	Bills										Р	RACTI	CE S	QUA	D											W	37-5
10/28	at Raiders										Р	RACTI	CE S	QUA	D											W	42-28
11/11	Jaguars	Р	0	0	0	0.0	0.0	0	0	0	0	0	0	0	0	0	0	0	0	0	0	0	0	0	0	W	29-26
11/18	Titans	Р	2	2	0	0.0	0.0	0	0	0	0	0	0	0	0	0	0	0	0	0	0	0	0	0	0	W	38-10
11/25	Dolphins	Р	0	0	0	0.0	0.0	0	0	0	0	0	0	0	0	0	0	0	0	0	0	0	0	0	0	W	27-24
12/02	at Jaguars	Р	0	0	0	0.0	0.0	0	0	0	0	0	0	0	0	0	0	0	0	0	0	0	0	0	0	L	0-6
12/09	at Texans	Р	0	0	0	0.0	0.0	0	0	0	0	0	0	0	0	0	0	0	0	0	0	0	0	0	0	W	24-21
12/16	Cowboys											INA	CTI	VE												W	23-0
12/23	Giants										IN	NJURE) RE	SERV	/E											W	28-27
12/30	at Titans										IN	JURE) RE	SERV	/E											W	33-17
2018 TO	TALS	9-1	4	4	0	0.0	0.0	0	0	0	0	0	0	0	0	0	0	0	0	0	0	0	0	0	0	10-6	
+ - Overti	me																										

						TA	CKLES				INT	ERCE	PTI	ONS		FUN	/IBLE	S			ST			MIS	C		
DATE	OPPONENT	P/S	TK	S	Α	SK Y	DS TE	LY	DS Q	ВН	NO Y	'DS	LG '	TD P	D	FF I	FR Y	DS	ΤK	S	Α	FF	FR	S	Α	W/L	SCORE
09/08	at Chargers											ID N	OT P	LAY												L	24-30+
09/15	at Titans										PR.	ACTIO	CE SO	QUAD												W	19-17
09/22	Falcons										PR.	ACTIO	CE SO	QUAD												W	27-24
09/29	Raiders										PR.	ACTIO	CE SO	QUAD												L	24-31
10/06	at Chiefs										PR.	ACTIO	CE SO	QUAD												W	19-13
10/20	Texans										PR.	ACTIO	CE SO	QUAD												W	30-23
10/27	Broncos										PR.	ACTIO	CE SO	QUAD												W	15-13
11/03	at Steelers										PR.	ACTIO	CE SO	QUAD												L	24-26
11/10	Dolphins										PR.	ACTIO	CE SO	QUAD												L	12-16
11/17	Jaguars										PR.	ACTIO	CE SO	QUAD												W	33-13
11/21	at Texans										PR.	ACTIO	CE SO	QUAD												L	17-20
12/01	Titans										PR.	ACTIO	CE SO	QUAD												L	17-31
12/08	at Buccaneers										PR.	ACTIO	CE SO	QUAD												L	35-38
12/16	at Saints										PR.	ACTIO	CE SO	QUAD												L	7-34
12/22	Panthers										PR.	ACTIO	CE SO	QUAD												W	38-6
12/29	at Jaguars	P	0	0	0	0.0	0.0	0	0	0	0	0	0	0	0	0	0	0	0	0	0	0	0	0	0	L	20-38
2019 T	OTALS	1-0	0	0	0	0.0	0.0	0	0	0	0	0	0	0	0	0	0	0	0	0	0	0	0	0	0	7-9	

2019 GAME-BY-GAME REGULAR-SEASON STATISTICS (COLTS)

^{+ -} Overtime





55 SKAI MOORE



2020 GAME-BY-GAME REGULAR-SEASON STATISTICS (COLTS)

					T	ACKL	.ES			IN	ITERC	EPT10	NS	FU	JMB	LES		S	T		MIS	C		
DATE	OPPONENT	P/S	TK S	S A	SK	YDS	TFL	YDS	QBH	NO	YDS	LG T	D PE	FF	FR	YDS	TK	S	\ FF	FR	S	Α	W/L	SCORE
09/13	at Jaguars								RESEF	RVE/C	PT-OU	T [HID	E IN F	REPO	RTS]								L	20-27
09/20	Vikings								RESEF	RVE/C	PT-OU	T [HID	E IN F	REP0	RTS]								W	28-11
09/27	Jets								RESEF	RVE/C	PT-OU	T [HID	E IN F	REP0	RTS]								W	36-7
10/04	at Bears								RESEF	RVE/O	PT-OU	T [HID	E IN F	REPO	RTS]								W	19-11
10/11	at Browns								RESEF	RVE/C	PT-OU	T [HID	E IN F	REP0	RTS]								L	23-32
10/18	Bengals								RESEF	RVE/C	PT-OU	T [HID	E IN F	REP0	RTS]								W	31-27
11/01	at Lions								RESEF	RVE/C	PT-OU	T [HID	E IN F	REP0	RTS]								W	41-21
11/08	Ravens								RESEF	RVE/O	PT-OU	T [HID	E IN F	REPO	RTS]								L	10-24
11/12	at Titans								RESEF	RVE/C	PT-OU	T [HID	E IN F	REP0	RTS]								W	34-17
11/22	Packers								RESEF	RVE/C	PT-OU	T [HID	E IN F	REP0	RTS]								W	34-31+
11/29	Titans								RESEF	RVE/O	PT-OU	T [HID	E IN F	REPO	RTS]								L	26-45
12/06	at Texans								RESEF	RVE/C	PT-OU	T [HID	E IN F	REP0	RTS]								W	26-20
12/13	at Raiders								RESEF	RVE/O	PT-OU	T [HID	E IN F	REPO	RTS]								W	44-27
12/20	Texans								RESEF	RVE/O	PT-OU	T [HID	E IN F	REPO	RTS]								W	27-20
12/27	at Steelers								RESEF	RVE/O	PT-OU	T [HID	E IN F	REPO	RTS]								L	24-28
01/03	Jaguars								RESEF	RVE/O	PT-OU	T [HID	E IN F	REPO	RTS]								W	28-14
2020 TO	OTALS		0	0 0	0.0	0.0	0	0	0	0	0	0	0 (0 0	0	0	0	0 (0 0	0	0	0	11-5	

^{⊥ -} Overtime

2018 GAME-BY-GAME POSTSEASON STATISTICS (COLTS)

				T	ACKL	ES			П	INTE	RCE	PTI	ONS	;	FL	IME	LES		`	9	ST		,	MIS	sc		
DATE OPPONENT	P/S	TK S	S A	SK	YDS	TFL	YDS	QBH	N	0 YI	DS L	G	TD	PD	FF	FR	YD	S 1	ĸ	s	Α	FF	FR	S	Α	W/L	SCORE
01/05 at Texans										INJL	JRED	RE:	SER\	/E												W	21-7
01/12 at Chiefs										INJU	JRED	RE:	SER\	/E												L	13-31
2018 TOTALS		0	0 0	0.0	0.0	0	0	0		0	0	0	0	0	0	0		0	0	0	0	0	0	0	0	1-1	
	2020) GA	١M	E-B	Y-C	A	ИΕ	POS	ST	SE	AS	0	N S	ST	Α	ΓIS	TI	CS	(C	OI	_T	S)				
				т	ACKI	FS			П	INTE	RCF	PTI	กพร	:	FI	IME	RIFS	1		9	ст			MIS	SC.		

						MUNI	LO			1111	IILI	LI	IUI	J	10	INID	LLS			"			IAILS	36		
DATE	OPPONENT	P/S	TK :	S A	SK	YDS	TFL	YDS	QBH	NO	YDS	LG	TD	PD	FF	FR	YDS	TK	S	Α	FF	FR	S	Α	W/L	SCORE
01/09	at Bills								RESEF	RVE/C	PT-OL	JT [H	IIDE	IN R	EP0	RTS]								L	24-27
2020 TO	PIATO		n	n n	0.0	0.0	n	n	n	n	n	n	n	n	n	n	n	n	n	n	n	n	n	n	0_1	



CORNERBACK



KENNY MOORE II: CLAIMED BY THE COLTS OFF WAIVERS FROM NEW ENGLAND ON SEPTEMBER 3. 2017.



5-9 • 190 LBS NFL EXP: 5 (5TH YEAR WITH THE COLTS) BORN: 8/23/95



4TH-AND-SHORT

- In his first four seasons, he tallied 249 tackles (208 solo), 13.0 tackles for loss, 6.0 sacks, 32 passes defensed, 10 interceptions (one returned for a touchdown), three forced fumbles and one fumble recovery in 58 games (45 starts).
- Named AFC Defensive Player of the Week in Week 14 of 2020 at LV after recording a one-handed interception in the end zone.
- Works with A Kid Again and For Bare Feet, and has participated in events at Second Helpings, Wheeler Mission and the Marion County Juvenile Detention Center.
- Mantra is 'love' which means inclusion for all and coming together in love.

DOWN THE STRETCH

Hobbies outside of football: Watching Jeopardy!

What is something interesting about you that most people may not know: I have a twin sister.

What's the one thing you couldn't live without: God

What was your "welcome to the NFL" moment: The first day I was in New England, Tom Brady spoke to me. He knew my name, he introduced himself, so it felt pretty cool coming from Tom Brady, You don't really think you're anyone as a rookie. Just practicing against guys like Julian Edelman and Danny Amendola was cool, too. My first game, I was thinking, "Dang, I'm actually here. I hear all the fans. This is the real deal."

Hobbies outside of football: Photography and doing spontaneous things, whether that's going downtown and taking pictures or just hanging out. I like to get to know people. I'm trying to read more often now. I enjoy doing digital art and illustrations.

Unique jobs growing up: I worked at the pool store in Valdosta every summer in college. I worked in the chlorine room and I was basically like a little chemist, I like to say. I tested people's chlorine water to see the pH and stuff like that.

Favorite athlete: Dwyane Wade. I think he's a great man on and off the court. He expresses himself well and has style. I love fashion.





U

CORNERBACK

MOORE II LIFE THAN FOOTBALL

As humble of an athlete as they come, Moore wants to impact as many lives as he can and benefit the world around him. "I just care about people in general and the best way for me to show that is to go out and do it. I'm passionate about community work and helping people. I want to do more than just play football and get a check." A man of his word, Moore has hosted a community event in his hometown of Valdosta, Ga., to help bring the community together. "I feel like my hometown has gone through a lot, so I want to have a community festival at my college to bring everyone together for a day of fun. I want to do that annually and I think we can all have a good time."



THE MOORE YOU CAN DO

While Moore is making strides in the football world, his talent and creativity transcends the field. Moore is a self-taught photographer and designer who enjoys capturing the world around him from his own perspective. "I really love landscapes because it's not man-made. But I do love architecture because you do see what man can create. It goes hand in hand. I like to point something out and try to get my own angle on it because everybody has different types of perception." The landscape picture (above) and illustration (to the right) are both Moore's original creations. Moore wore No. 42 as a rookie in 2017.



DEFENSIVE PLAYER OF THE WEEK

In 2020, Moore earned AFC Defensive Player of the Week for Week 14 at Las Vegas after he compiled five solo tackles, one forced fumble, one pass defensed and a one-handed interception. His interception in the second quarter came in the end zone and stalled a Raiders' red zone drive, while his forced fumble occurred in the fourth quarter. His two turnovers resulted in scoring drives for Indianapolis. He became the fourth Colts player to earn the honor in the

2020 season.



HELPING IN A TIME OF NEED

During Moore's rookie year, he was driving home from a community event when the car in front of him ran over a dog that was running into the street. Moore got out of his car and helped the dog and its owner. He promptly invited the dog and its owner, Max, into the car to go to the closest vet hospital. The dog had suffered a broken pelvis, but the first vet they visited wasn't able to assist and gave them the address to one that could perform surgery. Moore ended up taking them to the other vet to have the

surgery done and thankfully, the dog was going to make it. Max and Moore still keep in contact to this day and Max has even made it out to a Colts game on Moore's behalf. Moore attended Max's wedding on June 4, 2021.



NFL HIGHLIGHTS

- Has appeared in 58 games (45 starts) in four seasons with the Colts and has totaled 249 tackles (208 solo), 13.0 tackles for loss, 6.0 sacks, 32 passes defensed, 10 interceptions (one returned for a touchdown), three forced fumbles and one fumble recovery. He has also added seven special teams stops. Has started three postseason contests and tallied 24 tackles (17 solo), 3.0 tackles for loss, 3.0 sacks, three passes defensed and one interception.
- In 2020, he appeared in all 16 games (14 starts) and recorded 79 tackles (67 solo), 4.0 tackles for loss, 2.0 sacks, 13 passes defensed, four interceptions (one returned for a touchdown) and one forced fumble. In Week 2 vs. Minnesota, he tallied five tackles (four solo), two passes defensed and one interception. In Week 3 vs. New York Jets, he recorded two solo tackles, 1.0 tackle for loss and 1.0 sack. In Week 8 at Detroit, he contributed three solo tackles, his first-career picksix and two passes defensed. In Week 11 vs. Green Bay, he tied his career-high in tackles (10) and set a new career-high in solo tackles (10). In Week 13 at



23

KENNY **MOORE II**

U

CORNERBACK

NFL HIGHLIGHTS CONT...

Houston, he accumulated eight tackles (six solo), three passes defensed and one interception. His three passes defensed tied his single-game career-high. In Week 14 at Las Vegas, he accumulated five solo tackles, one pass defensed, a one-handed interception and his third-career forced fumble. It was his second consecutive game with an interception and he set his single-season career-high in interceptions (four). In Week 17 vs. Jacksonville, he registered eight tackles (five solo), 1.0 tackle for loss and 1.0 sack. Started one postseason contest and tallied five tackles (four solo).

- Started 11 games in 2019 and had 61 tackles (50 solo), 4.0 tackles for loss, 2.5 sacks, three passes defensed, two interceptions and one fumble recovery. In Week 9 at Pittsburgh, he recorded a season-high eight tackles (seven solo), one pass defensed and one interception. In Week 11 vs. Jacksonville, he had a team-high eight solo tackles, 1.0 tackle for loss, 1.0 sack and one pass defensed. In Week 12 at Houston, he led the team in tackles (eight) and added one pass defensed and one interception.
- In 15 starts in 2018, he had 76 tackles (63 solo), 4.0 tackles for loss, 1.5 sacks, three interceptions, 11 passes defensed and one forced fumble along with one special teams stop. In Week 10 vs. Jacksonville, he had six solo tackles, 1.0 tackle for loss, two passes defensed and had a forced fumble late in the fourth quarter to seal the win. In Week 11 vs. Tennessee, he led the team in tackles with 10 (nine solo), 1.0 tackle for loss and half a sack. Started two postseason games and had 19 tackles (13 solo), 3.0 tackles for loss, 3.0 sacks, one interception and three passes defensed. With 3.0 sacks in the postseason, Moore set a team record for most sacks in a single postseason. Moore also tied Larry Tripplett for the third-most postseason sacks in team history. During the AFC Divisional Round, Moore totaled 13 tackles (eight solo), 2.0 tackles for loss, 2.0 sacks and one pass defensed. On his second sack of the day. he tied Dwight Freeney (1/6/07 and 1/3/09) and Robert Mathis (1/3/09) as the only Colts to register 2.0 sacks in a playoff game.
- Appeared in all 16 games (five starts) as a rookie in 2017, finishing with 33 tackles (28 solo), 1.0 tackle for loss, one interception, five passes defensed and one forced fumble. Notched his first career interception in Week 15 vs. Denver on *Thursday Night Football*. Compiled eight solo tackles, 1.0 tackle for loss, one pass defensed and one forced fumble in Week 16 at Baltimore.

COLLEGE HIGHLIGHTS

- Played in 46 games during his four-year career (2013-16) at Valdosta State and registered 171 tackles (117 solo), 8.5 tackles for loss, 2.0 sacks, one forced fumble, 11 interceptions for 236 yards and two touchdowns and added 30 passes defensed.
- As a senior in 2016, played in 11 games and totaled 65 tackles (45 solo), 6.5 tackles for loss, 1.0 sack, 13 passes defensed and a career-high five interceptions.
- In 2015, appeared in 12 games and tallied 51 tackles (34 solo), 1.5 tackles for loss, 1.0 sack, nine passes defensed and three interceptions (two returned for touchdowns).
- As a sophomore in 2014, played in 13 games and racked up 37 tackles (26 solo), seven passes defensed, two interceptions and one forced fumble.
- In 2013, saw action in 10 games and recorded 18 tackles (12 solo), half a tackle for loss, one pass defensed and one interception.

PERSONAL

- Attended Lowndes High School in Valdosta, Ga. where he tallied 18 tackles, 1.0 tackle for loss and two interceptions for a team that went 9-2 and advanced to the GHSA AAAAAA Playoffs.
- One of seven siblings and has a twin sister.
- For the last two years, he has hosted a "Day of 1ove" Community Festival and a free youth football camp in Valdosta. His mantra is 1ove which means inclusion for all and coming together in love.
- In 2019, he pledged \$12,500 to Reach Georgia, which is a needs-based scholarship and mentoring program that serves 134 school systems around the state.
- Participated in the NFL's My Cause My Cleats initiative and represented A Kid Again - Indiana Chapter (2020), A Kid Again (2019), Shoes That Fit (2018) and the Special Olympics (2017).
- In 2020, he volunteered in many Colts community initiatives, including four mobile pantry distributions, attending a Marion County Juvenile Detention Center activation event and participating at the Colts' Election Day tent outside of Lucas Oil Stadium, which included passing out stickers, masks and shirts.
- Has participated in events at Second Helpings, Wheeler Mission and the Marion County Juvenile Detention Center.
- Partakes in Colts Community Ticket Block and provides game tickets to various charitable organizations, including A Kid Again, Indy Police Athletic League and Dream Alive.
- A native of Valdosta, Ga.

ADDITIONAL TRANSACTIONS

- Waived by the New England Patriots on September 2, 2017
- Signed by the Patriots as an undrafted free agent on May 5, 2017.







CORNERBACK

		KENN	IY M	oc	RE	II'	s -	NFL	R	EGl	JLA	R S	EAS	801	N S	STA	ιTI	ST	ics			of the second				
							TA	CKLES	;			II.	NTERC	EPT	ONS	S	FU	IMB	LES			ST			MIS	SC
DATE	TEAM	GP	GS	TK	S	Α	TFL	YDS	SK	YDS	QBH	NO	YDS	LG	TD	PD	FF	FR	YDS	TK	S	Α	FF	FR	S	Α
2017	Colts	16	5	33	28	5	1	3	0.0	0.0	0	1	25	25	0	5	1	0	0	5	4	1	0	0	0	0
2018	Colts	15	15	76	63	13	4	10	1.5	13.0	2	3	52	32	0	11	1	0	0	1	0	1	0	0	0	0
2019	Colts	11	11	61	50	11	4	16	2.5	15.0	4	2	36	35	0	3	0	1	1	0	0	0	0	0	0	0
2020	Colts	16	14	79	67	12	4	20	2.0	11.0	3	4	45	29t	1	13	1	0	0	1	1	0	0	0	0	0
TOTAL	S	58	45	249	208	41	13	49	6.0	39.0	9	10	158	35	- 1	32	3	- 1	1	7	5	2	0	0	0	0

		KE	ENNY	M	00	DR	ΕII	'S -	NF	LP	OST	SE	ASC	NC	ST	ΑT	IS ⁻	ГІС	s							
							T/	ACKLE	S			II	NTERC	EPT	IONS	3	FU	MB	LES			ST			MIS	SC
DATE	TEAM	GP	GS	TK	S	Α	TFL	YDS	SK	YDS	QBH	NO	YDS	LG	TD	PD	FF	FR	YDS	TK	S	Α	FF	FR	S	Α
2018	Colts	2	2	19	13	6	3	22	3.0	22.0	4	1	10	10	0	3	0	0	0	0	0	0	0	0	0	0
2020	Colts	1	1	5	4	1	0	0	0.0	0.0	0	0	0	0	0	0	0	0	0	0	0	0	0	0	0	0
TOTAL	S	3	3	24	17	7	3	22	3.0	22.0	4	1	10	10	0	3	0	0	0	0	0	0	0	0	0	0

SINGLE-GAME HIGHS: DEFENSIVE

Total Tackles	10 vs. Green Bay Packers, Nov 22, 20201 more at 10.	Tackles For Loss	1 vs. Jacksonville Jaguars, Jan 03, 2021 12 more at 1.
Sacks	1.0 vs. Jacksonville Jaguars, Jan 03, 20214 more at 1.0.	Interceptions	1 at Las Vegas Raiders, Dec 13, 2020 9 more at 1.
Passes Defensed	3 at Houston Texans, Dec 06, 20201 more at 3.	Interception Return Yard	s 35 at Pittsburgh Steelers, Nov 03, 2019 32 vs. Cincinnati Bengals, Sep 09, 2018
Forced Fumbles	1 at Las Vegas Raiders, Dec 13, 2020 2 more at 1.	Special Teams Tackles	29 at Detroit Lions, Nov 01, 2020 1 at Tennessee Titans, Nov 12, 2020
Fumble Recoveries	1 vs. Miami Dolphins, Nov 10, 2019		6 more at 1.

SINGLE-GAME HIGHS - POSTSEASON: DEFENSIVE

Total Tackles	13 at Kansas City Chiefs, Jan 12, 2019 6 at Houston Texans, Jan 05, 2019	Tackles For Loss	2 at Kansas City Chiefs, Jan 12, 2019 1 at Houston Texans, Jan 05, 2019
	5 at Buffalo Bills, Jan 09, 2021	Interceptions	1 at Houston Texans, Jan 05, 2019
Sacks	2.0 at Kansas City Chiefs, Jan 12, 2019	Interception Return Yard	Is 10 at Houston Texans, Jan 05, 2019
	1.0 at Houston Texans, Jan 05, 2019	-	
Passes Defense	2 at Houston Texans, Jan 05, 2019		

2017 GAME-BY-GAME REGULAR-SEASON STATISTICS (COLTS)

						T/	CKL	ES			IN	TERC	EPT	ION	S	FU	MB	LES			ST			MIS	C		
DATE	OPPONENT	P/S	TK	S	Α	SK	YDS	TFL	YDS	QBH	NO	YDS	LG	TD	PD	FF	FR	YDS	TK	S	Α	FF I	FR	S	Α	W/L	SCORE
09/10	at Rams	Р	0	0	0	0.0	0.0	0	0	0	0	0	0	0	0	0	0	0	1	1	0	0	0	0	0	L	9-46
09/17	Cardinals	Р	0	0	0	0.0	0.0	0	0	0	0	0	0	0	0	0	0	0	1	1	0	0	0	0	0	L	13-16+
09/24	Browns	Р	0	0	0	0.0	0.0	0	0	0	0	0	0	0	0	0	0	0	0	0	0	0	0	0	0	W	31-28
10/01	at Seahawks	P	0	0	0	0.0	0.0	0	0	0	0	0	0	0	0	0	0	0	0	0	0	0	0	0	0	L	18-46
10/08	49ers	P	0	0	0	0.0	0.0	0	0	0	0	0	0	0	0	0	0	0	1	1	0	0	0	0	0	W	26-23+
10/16	at Titans	P	0	0	0	0.0	0.0	0	0	0	0	0	0	0	0	0	0	0	1	0	1	0	0	0	0	L	22-36
10/22	Jaguars	P	1	1	0	0.0	0.0	0	0	0	0	0	0	0	0	0	0	0	0	0	0	0	0	0	0	L	0-27
10/29	at Bengals	P	0	0	0	0.0	0.0	0	0	0	0	0	0	0	0	0	0	0	0	0	0	0	0	0	0	L	23-24
11/05	at Texans	Р	0	0	0	0.0	0.0	0	0	0	0	0	0	0	0	0	0	0	0	0	0	0	0	0	0	W	20-14
11/12	Steelers	Р	0	0	0	0.0	0.0	0	0	0	0	0	0	0	0	0	0	0	0	0	0	0	0	0	0	L	17-20
11/26	Titans	P	3	3	0	0.0	0.0	0	0	0	0	0	0	0	0	0	0	0	1	1	0	0	0	0	0	L	16-20
12/03	at Jaguars	S	5	4	1	0.0	0.0	0	0	0	0	0	0	0	0	0	0	0	0	0	0	0	0	0	0	L	10-30
12/10	at Bills	S	6	6	0	0.0	0.0	0	0	0	0	0	0	0	1	0	0	0	0	0	0	0	0	0	0	L	7-13+
12/14	Broncos	S	6	3	3	0.0	0.0	0	0	0	1	25	25	0	2	0	0	0	0	0	0	0	0	0	0	L	13-25
12/23	at Ravens	S	8	8	0	0.0	0.0	1	3	0	0	0	0	0	1	1	0	0	0	0	0	0	0	0	0	L	16-23
12/31	Texans	S	4	3	1	0.0	0.0	0	0	0	0	0	0	0	1	0	0	0	0	0	0	0	0	0	0	W	22-13
2017 TO	OTALS	16-5	33	28	5	0.0	0.0	- 1	3	0	1	25	25	0	5	1	0	0	5	4	1	0	0	0	0	4-12	

+ - Overtime





1 at Kansas City Chiefs, Jan 12, 2019

CORNERBACK



2018 GAME-BY-GAME REGULAR-SEASON STATISTICS (COLTS)

					T/	ACKLES				IN	TERC	PTI	ONS	S	FU	MBL	ES			ST			MIS	C		
DATE	OPPONENT	P/S	TK	S	A SK	YDS T	FL	YDS	QBH	NO	YDS	LG	TD	PD	FF	FR 1	YDS	TK	S	Α	FF I	FR	S	Α	W/L	SCORE
09/09	Bengals	S	2	2	0.0	0.0	0	0	0	1	32	32	0	1	0	0	0	1	0	1	0	0	0	0	L	23-34
09/16	at Washington	S	9	7	2 0.0	0.0	1	0	0	0	0	0	0	0	0	0	0	0	0	0	0	0	0	0	W	21-9
09/23	at Eagles	S	3	2	1 0.0	0.0	0	0	0	0	0	0	0	0	0	0	0	0	0	0	0	0	0	0	L	16-20
09/30	Texans	S	3	3	0.0	0.0	0	0	0	0	0	0	0	0	0	0	0	0	0	0	0	0	0	0	L	34-37+
10/04	at Patriots										INA	CTIVI	Ε												L	24-38
10/14	at Jets	S	5	5	0.0	0.0	0	0	0	0	0	0	0	0	0	0	0	0	0	0	0	0	0	0	L	34-42
10/21	Bills	S	7	5	2 0.0	0.0	0	0	0	1	4	4	0	2	0	0	0	0	0	0	0	0	0	0	W	37-5
10/28	at Raiders	S	3	2	1 0.0	0.0	0	0	0	0	0	0	0	1	0	0	0	0	0	0	0	0	0	0	W	42-28
11/11	Jaguars	S	6	6	0.0	0.0	1	1	0	0	0	0	0	3	1	0	0	0	0	0	0	0	0	0	W	29-26
11/18	Titans	S	10	9	1 0.5	4.0	1	0	1	0	0	0	0	0	0	0	0	0	0	0	0	0	0	0	W	38-10
11/25	Dolphins	S	2	1	1 0.0	0.0	0	0	0	0	0	0	0	1	0	0	0	0	0	0	0	0	0	0	W	27-24
12/02	at Jaguars	S	6	4	2 0.0	0.0	0	0	0	0	0	0	0	1	0	0	0	0	0	0	0	0	0	0	L	0-6
12/09	at Texans	S	7	6	1 1.0	9.0	1	9	1	0	0	0	0	0	0	0	0	0	0	0	0	0	0	0	W	24-21
12/16	Cowboys	S	4	4	0.0	0.0	0	0	0	0	0	0	0	0	0	0	0	0	0	0	0	0	0	0	W	23-0
12/23	Giants	S	5	4	1 0.0	0.0	0	0	0	0	0	0	0	0	0	0	0	0	0	0	0	0	0	0	W	28-27
12/30	at Titans	S	4	3	1 0.0	0.0	0	0	0	1	16	16	0	2	0	0	0	0	0	0	0	0	0	0	W	33-17
2018 T	DTALS	15-15	76	63	13 1.5	13.0	4	10	2	3	52	32	0	11	1	0	0	1	0	1	0	0	0	0	10-6	

^{⊥ -} Overtime

2019 GAME-BY-GAME REGULAR-SEASON STATISTICS (COLTS)

							_					-	-			-		_	-	` -	_		- /			
					T/	ACKLI	S			IN	TERC	EPT	ONS	S	FU	MBI	LES			ST			MIS	C		
DATE	OPPONENT	P/S	TK	S	A SK	YDS	TFL	YDS	QBH	NO	YDS	LG	TD	PD	FF	FR	YDS	TK	S	Α	FF	FR	S	Α	W/L	SCORE
09/08	at Chargers	S	4	3	1 0.0	0.0	0	0	0	0	0	0	0	0	0	0	0	0	0	0	0	0	0	0	L	24-30+
09/15	at Titans	S	3	2	1 0.0	0.0	0	0	0	0	0	0	0	0	0	0	0	0	0	0	0	0	0	0	W	19-17
09/22	Falcons	S	7	7	0.0	0.0	0	0	0	0	0	0	0	0	0	0	0	0	0	0	0	0	0	0	W	27-24
09/29	Raiders	S	4	3	1 0.0	0.0	0	0	0	0	0	0	0	0	0	0	0	0	0	0	0	0	0	0	L	24-31
10/06	at Chiefs	S	4	3	1 1.0	5.0	1	5	1	0	0	0	0	0	0	0	0	0	0	0	0	0	0	0	W	19-13
10/20	Texans										INA	CTIV	Ε												W	30-23
10/27	Broncos	S	6	4	2 0.0	0.0	0	0	0	0	0	0	0	0	0	0	0	0	0	0	0	0	0	0	W	15-13
11/03	at Steelers	S	8	7	1 0.0	0.0	0	0	0	1	35	35	0	1	0	0	0	0	0	0	0	0	0	0	L	24-26
11/10	Dolphins	S	5	5	0.0	0.0	1	2	0	0	0	0	0	0	0	1	1	0	0	0	0	0	0	0	L	12-16
11/17	Jaguars	S	8	8	0 1.0	9.0	1	9	1	0	0	0	0	1	0	0	0	0	0	0	0	0	0	0	W	33-13
11/21	at Texans	S	8	5	3 0.0	0.0	0	0	1	1	1	1	0	1	0	0	0	0	0	0	0	0	0	0	L	17-20
12/01	Titans	S	4	3	1 0.5	1.0	1	0	1	0	0	0	0	0	0	0	0	0	0	0	0	0	0	0	L	17-31
12/08	at Buccaneers										INA	CTIV	Ε												L	35-38
12/16	at Saints										INA	CTIV	Ε												L	7-34
12/22	Panthers										INA	CTIV	Ε												W	38-6
12/29	at Jaguars									10	INA(TIVE	LIS	T											L	20-38
2019 TO	OTALS	11-11	61	50	11 2.5	15.0	4	16	4	2	36	35	0	3	0	1	1	0	0	0	0	0	0	0	7-9	
+ - Overti	me																									

2020 GAME-BY-GAME REGULAR-SEASON STATISTICS (COLTS)

																				•			,			
					T.	ACKLI	ES			IN	ITERC	EPTI	ONS	S	FU	MBI	LES			ST			MIS	C		
DATE	OPPONENT	P/S	TK	S	A SK	YDS	TFL	YDS	QBH	NO	YDS	LG	TD	PD	FF	FR	YDS	TK	S	Α	FF	FR	S	Α	W/L	SCORE
09/13	at Jaguars	Р	2	2	0.0	0.0	0	0	0	0	0	0	0	1	0	0	0	0	0	0	0	0	0	0	L	20-27
09/20	Vikings	S	5	4	1 0.0	0.0	0	0	0	1	16	16	0	2	0	0	0	0	0	0	0	0	0	0	W	28-11
09/27	Jets	S	2	2	0 1.0	11.0	1	11	1	0	0	0	0	0	0	0	0	0	0	0	0	0	0	0	W	36-7
10/04	at Bears	S	5	5	0.0	0.0	0	0	0	0	0	0	0	0	0	0	0	0	0	0	0	0	0	0	W	19-11
10/11	at Browns	S	4	2	2 0.0	0.0	0	0	0	0	0	0	0	0	0	0	0	0	0	0	0	0	0	0	L	23-32
10/18	Bengals	S	8	7	1 0.0	0.0	1	6	0	0	0	0	0	2	0	0	0	0	0	0	0	0	0	0	W	31-27
11/01	at Lions	S	3	3	0.0	0.0	0	0	1	1	29	29	1	2	0	0	0	0	0	0	0	0	0	0	W	41-21
11/08	Ravens	S	3	3	0.0	0.0	0	0	0	0	0	0	0	0	0	0	0	0	0	0	0	0	0	0	L	10-24
11/12	at Titans	P	0	0	0.0	0.0	0	0	0	0	0	0	0	0	0	0	0	1	1	0	0	0	0	0	W	34-17
11/22	Packers	S	10	10	0.0	0.0	0	0	0	0	0	0	0	0	0	0	0	0	0	0	0	0	0	0	W	34-31+
11/29	Titans	S	3	3	0.0	0.0	0	0	0	0	0	0	0	0	0	0	0	0	0	0	0	0	0	0	L	26-45
12/06	at Texans	S	8	6	2 0.0	0.0	0	0	0	1	0	0	0	3	0	0	0	0	0	0	0	0	0	0	W	26-20
12/13	at Raiders	S	5	5	0.0	0.0	0	0	0	1	0	0	0	1	1	0	0	0	0	0	0	0	0	0	W	44-27
12/20	Texans	S	7	6	1 0.0	0.0	1	2	0	0	0	0	0	0	0	0	0	0	0	0	0	0	0	0	W	27-20
12/27	at Steelers	S	6	4	2 0.0	0.0	0	0	0	0	0	0	0	1	0	0	0	0	0	0	0	0	0	0	L	24-28
01/03	Jaguars	S	8	5	3 1.0	0.0	1	1	1	0	0	0	0	1	0	0	0	0	0	0	0	0	0	0	W	28-14
2020 TO	DTALS	16-14	79	67	12 2 0	11.0	4	20	3	4	45	29T	1	13	1	0	0	1	1	0	0	0	0	0	11-5	

^{+ -} Overtime







2018 GAME-BY-GAME POSTSEASON STATISTICS (COLTS)

						TACKL	ES			IN	TERC	EPT	ION	S	FU	MB	LES	`		ST		ĺ	MIS	C		
DATE	OPPONENT	P/S	TK	S	A SI	YDS	TFL	YDS	QBH	NO	YDS	LG	TD	PD	FF	FR	YDS	TK	S	Α	FF I	FR	S	Α	W/L	SCORE
01/05	at Texans	S	6	5	1 1.0	9.0	1	9	2	1	10	10	0	2	0	0	0	0	0	0	0	0	0	0	W	21-7
01/12	at Chiefs	S	13	8	5 2.0	13.0	2	13	2	0	0	0	0	1	0	0	0	0	0	0	0	0	0	0	L	13-31
2018 TO	OTALS	2-2	19	13	6 3.0	22.0	3	22	4	1	10	10	0	3	0	0	0	0	0	0	0	0	0	0	1-1	

2020 GAME-BY-GAME POSTSEASON STATISTICS (COLTS)

			,	, ,			· `	J, 11	*			, _,			· ·				٠,	$\overline{}$	_	т.	-				
						- 1	ACKI	ES			IN	TERCE	PT	ION	S	FU	MB	LES			ST			MIS	SC		
DATE	OPPONENT	P/S	TK	S	Α	SK	YDS	TFL	YDS	QBH	NO	YDS	LG	TD	PD	FF	FR	YDS	TK	S	Α	FF	FR	S	Α	W/L	SCORE
01/09	at Bills	S	5	4	1	0.0	0.0	0	0	0	0	0	0	0	0	0	0	0	0	0	0	0	0	0	0	L	24-27
2020 TO	OTALS	1-1	5	4	1	0.0	0.0	0	0	0	0	0	0	0	0	0	0	0	0	0	0	0	0	0	0	0-1	

JALEN MORTON

U

QUARTERBACK

JALEN MORTON: SIGNED BY THE COLTS TO A RESERVE/FUTURE CONTRACT ON FEBRUARY 1, 2021.



6-3 · 234_{LBS}

NFL EXP: 1
(1ST YEAR WITH THE COLTS)

BORN: 7/6/97



COLLEGE:
PRAIRIE VIEW
ASM

4TH-AND-SHORT

- His cousin, Torii Hunter, played 19 seasons in the MLB and was a five-time All-Star.
- Completed 372-of-695 passes for 5,237 yards with 42 touchdowns and 29 interceptions in 34 games (23 starts) at Prairie View AGM (2015-19). Also ran for 1,579 yards and 22 touchdowns and caught one touchdown.

DOWN THE STRETCH

What is on your bucket list: Travel the word, be a billionaire

Do you have a pregame ritual: I pray, talk to my mom and little sister.

Do you have any nicknames: J-Mo

What is the best advice you've been given: Control what you can control.

Who is your mentor: My father

Who is your favorite artist: J. Cole, Meek Mill, Nipsey Hussle, Wale

What is your favorite TV show: "Prison Break"

What are your pet peeves: Being interrupted or talked over

Do you have any hidden talents: Customizing or restoring shoes

What is one thing you can't live without: My chain from my grandfather

Who was your favorite athlete growing up: Steve McNair





JALEN MORTON

U

OUARTERBACK

NFL HIGHLIGHTS

 In 2020, he spent part of the offseason program with Green Bay before being waived.

COLLEGE HIGHLIGHTS

- Appeared in 34 games (23 starts) at Prairie View A&M from 2015-19 and completed 372-of-695 passes for 5,237 yards with 42 touchdowns and 29 interceptions. He also rushed for 1,579 yards and 22 touchdowns and tallied four receptions for 29 yards and one touchdown.
- In 2019, he started eight games and completed 122-of-255 passes for 1,841 yards and 15 touchdowns with 10 interceptions. He also contributed 74 carries for 450 yards and six touchdowns.
- As a redshirt junior, he started all 11 games and completed 170-of-327 passes for a single-season career-high 2,344 yards and a single-season career-high 18 touchdowns. He also tallied single-season career highs in rushing yards (874) and rushing touchdowns (10) on 130 carries.
- In 2017, he saw action in six games and completed 8-of-17 passes for 107 yards and one touchdown. He also added eight carries for 65 yards as well as three receptions for 21 yards.
- As a redshirt freshman, he appeared in nine games (four starts) and completed 72-of-146 passes for 945 yards and eight touchdowns. He also contributed to the ground game with 58 carries for 190 yards and six touchdowns.
- Redshirted the 2015 season.

PERSONAL

- · Attended Seguin High School in Arlington, Texas.
- As a senior, he earned second team all-district honors after he recorded 1,014 passing yards with nine touchdowns as well as 490 rushing yards and five rushing touchdowns.
- · Also played baseball.
- His cousin, Torii Hunter, played 19 seasons in Major League Baseball and was a five-time All-Star.
- A native of Arlington, Texas.

ADDITIONAL TRANSACTIONS

- Waived by the Green Bay Packers on August 3, 2020.
- Signed by the Packers as an undrafted free agent on April 29, 2020.

2020 GAME-BY-GAME REGULAR-SEASON STATISTICS (PACKERS)

							PA	SSING						RUSHII	NG			
DATE	OPPONENT	P/S	ATT	CMP	YDS	PCT	Y/A	Y/C TD	INT	LG	SK/YD	RATE	ATT	YDS	LG	TD	W/L	SCORE
09/13	at Vikings							NOT	ON RC	STER							W	43-34
09/20	Lions							NOT	ON RC	STER							W	42-21
09/27	at Saints							NOT	ON RC	STER							W	37-30
10/05	Falcons							NOT	ON RC	STER							W	30-16
10/18	at Buccaneers							NOT	ON RC	STER							L	10-38
10/25	at Texans							NOT	ON RC	STER							W	35-20
11/01	Vikings							NOT	ON RC	STER							L	22-28
11/05	at 49ers							NOT	ON RC	STER							W	34-17
11/15	Jaguars							NOT	ON RC	STER							W	24-20
11/22	at Colts							NOT	ON RC	STER							L	31-34+
11/29	Bears							NOT	ON RC	STER							W	41-25
12/06	Eagles							NOT	ON RC	STER							W	30-16
12/13	at Lions							NOT	ON RC	STER							W	31-24
12/19	Panthers							NOT	ON RC	STER							W	24-16
12/27	Titans							NOT	ON RC	STER							W	40-14
01/03	at Bears							NOT	ON RC	STER							W	35-16
2020 TO	OTALS	0-0	0	0	0	0.0	0.0	0.0 0	0	0	0/0	0.0	0	0	0	0	13-3	

+ - Overtime





U

DEFENSIVE END

AL-QUADIN MUHAMMAD:

ORIGINALLY CLAIMED BY THE COLTS OFF WAIVERS FROM NEW ORLEANS ON SEPTEMBER 2, 2018.



6-4 * 250 LBS NFL EXP: 5 (4TH YEAR WITH THE COLTS) BORN: 3/28/95



COLLEGE: MIAMI (FL)

4TH-AND-SHORT

- In his first four seasons, he totaled 79 tackles (55 solo), 15.0 tackles for loss, 5.0 sacks, one pass defensed, two forced fumbles and one fumble recovery in 51 games (seven starts).
- In Week 9 of 2020 vs. BAL, he registered four solo tackles, 2.0 tackles for loss and 1.0 sack.
- Participated in the Colts Team Smile event and the D-Line Christmas in 2019.

DOWN THE STRETCH

Pregame ritual: I pray about three times. I usually pray when I get to the locker room, one with the team and one when I get on the field.

Bucket list: I want to take my whole entire family outside of the country.

Pet peeve: Crying Nickname: Quan

Hidden talents: Basketball

Hobbies off the field: Spending time with my son

Time you overcame adversity: I transferred to a new school and everything was crazy. The conditioning and the workouts were unbelievable. I wanted to transfer. I wanted to quit. I fought through it and it made me the person I am today.

Favorite movie: "Paid in Full"

Favorite artist: Jay-Z

One place you want to travel: Mecca

Strangest thing you have eaten: Raw sushi



97

AL-QUADIN **MUHAMMAD**



DEFENSIVE END

(al-KWUH-deen)

DON BOSCO PREP

Being from New Jersey, Muhammad decided to transfer to Don Bosco Prep in Ramsey, N.J. Don Bosco Prep is known for their athletics and have helped many other former and current NFL players make it to an elite level. Some of the other alumni include Giants safety Jabrill Peppers, former Packers and Washington running back Ryan Grant and former Giants and Vikings defensive end Justin Trattou.

NFL HIGHLIGHTS

- Has appeared in 51 games (seven starts) with the Colts (2018-20) and Saints (2017) and has totaled 79 tackles (55 solo), 15.0 tackles for loss, 5.0 sacks, one pass defensed, two forced fumbles and one fumble recovery. Has competed in three postseason games (two starts) and tallied six tackles (five solo), 2.0 tackles for loss and 1.0 sack.
- In 2020, he appeared in all 16 games and recorded 23 tackles (19 solo), 2.0 tackles for loss, 2.0 sacks and one forced fumble. In Week 5 at Cleveland, he tallied three tackles (two solo), 1.0 sack and one forced fumble. In Week 9 vs. Baltimore, he tallied four solo tackles, 2.0 tackles for loss and 1.0 sack. His 2.0 tackles for loss tied his career-high. Competed in one postseason contest and registered one solo tackle and 1.0 tackle for loss.
- Played in all 16 games (three starts) in 2019 and totaled 27 tackles (20 solo), 8.0 tackles for loss, 3.0 sacks and one forced fumble. In Week 2 at Tennessee, he finished with four solo tackles, 1.0 tackle for loss and his first career forced fumble. In Week 16 vs. Carolina, he had three solo tackles, 2.0 tackles for loss and a career-high 2.0 sacks.
- In 2018, he played in 15 games (four starts) and had 28 tackles (16 solo), 5.0 tackles for loss, one pass defensed and one fumble recovery. Started two postseason games and had five tackles (four solo), 1.0 tackle for loss and 1.0 sack. Also spent one week on the Colts practice squad.
- Appeared in four games during his rookie season with the Saints and finished with one tackle.

COLLEGE HIGHLIGHTS

- Played in 25 games (seven starts) in two seasons at Miami (FL) and totaled 62 tackles (41 solo), 10.5 tackles for loss, 7.0 sacks, one forced fumble and one pass defensed.
- Did not play football in 2016.
- In 2015, he appeared in 12 games (seven starts) and accumulated 54 tackles (34 solo), 8.5 tackles for loss, 5.0 sacks, one forced fumble and one pass defensed. He led the team in tackles for loss and sacks.
- Did not play football in 2014.
- In 2013, he played in 13 games and had eight tackles (seven solo), 2.0 tackles for loss and 2.0 sacks.

PERSONAL

- Attended Don Bosco Prep in Ramsey, N.J. and was the third-ranked defensive end in the country by Rivals.com.
- Played in the U.S. Army All-American game in 2013.
 As a senior, he helped lead the team to the state
- As a senior, he helped lead the team to the state semifinals with more than 10.0 sacks.
- Earned all-state first-team honors as a senior.
- Participated in the NFL's My Cause My Cleats initiative and represented Black Lives Matter (2020), the Boys & Girls Club of New Jersey (2019) and the National Breast Cancer Foundation (2018).
- In 2020, he volunteered at two Colts' mobile pantry distributions as part of the No One Runs on Empty program.
- Participated in the Colts Team Smile event and the D-Line Christmas in 2019.
- · A native of Irvington, N.J.

ADDITIONAL TRANSACTIONS

- Re-signed with the Colts on April 1, 2021.
- Signed to the Indianapolis active roster from the practice squad on October 13, 2018.
- Signed to the Colts practice squad on October 8, 2018.
- Waived by Indianapolis on October 4, 2018.
- Claimed by the Colts off waivers from New Orleans on September 2, 2018.
- Waived by the Saints on September 1, 2018.
- Selected by New Orleans in the sixth round (196th overall) of the 2017 NFL Draft.





DEFENSIVE END

(al-KWUH-deen)

		AL-QUA	DIN N	ΛUI	HA	MI.	MAI	o's -	- N	FL F	REG	UL	AR S	SEA	ASO	NC	Sī	Α	ΓISΤ	-IC	s					
							TA	CKLE	S			IN	ITERC	EPT	ONS	3	FU	MB	LES			ST			MIS	SC
DATE	TEAM	GP	GS	TK	S	Α	TFL	YDS	SK	YDS	QBH	NO	YDS	LG	TD	PD	FF	FR	YDS	TK	S	Α	FF	FR	S	Α
2017	Saints	4	0	1	0	1	0	0	0.0	0.0	0	0	0	0	0	0	0	0	0	0	0	0	0	0	0	0
2018	Colts	15	4	28	16	12	5	10	0.0	0.0	2	0	0	0	0	1	0	1	0	0	0	0	0	0	0	0
2019	Colts	16	3	27	20	7	8	44	3.0	24.0	9	0	0	0	0	0	1	0	0	1	1	0	0	0	0	0
2020	Colts	16	0	23	19	4	2	15	2.0	17.0	6	0	0	0	0	0	1	0	0	0	0	0	0	0	0	0
TOTAL	S	51	7	79	55	24	15	69	5.0	41.0	17	0	0	0	0	1	2	1	0	1	1	0	0	0	0	0

		AL-QL	IIDAU	N N	1U	H	٩MI	MAC	o'S	- NF	L P	os ⁻	TSE	AS	10	IS	TΑ	TIS	STIC	S						
							T,	ACKLE	-				ITERC					IMB				ST			MI	
DATE	TEAM	GP	GS	TK	S	Α	TFL	YDS	SK	YDS	QBH	NO	YDS	LG	TD	PD	FF	FR	YDS	TK	S	Α	FF	FR	S	Α
2017	Saints	0	0	0	0	0	0	0	0.0	0.0	0	0	0	0	0	0	0	0	0	0	0	0	0	0	0	0
2018	Colts	2	2	5	4	1	1	9	1.0	9.0	1	0	0	0	0	0	0	0	0	0	0	0	0	0	0	0
2020	Colts	1	0	1	1	0	1	5	0.0	0.0	1	0	0	0	0	0	0	0	0	0	0	0	0	0	0	0
TOTAL	S	3	2	6	5	1	2	14	1.0	9.0	2	0	0	0	0	0	0	0	0	0	0	0	0	0	0	0

SINGLE-GAME HIGHS: DEFENSIVE

Fumble Recoveries

Tackles For Loss

Total Tackles 5 vs. Tennessee Titans, Nov 29, 2020

...1 more at 5.

Sacks 2.0 vs. Carolina Panthers, Dec 22, 2019

1.0 vs. Baltimore Ravens, Nov 08, 2020

...2 more at 1.0.

Passes Defensed 1 vs. Jacksonville Jaguars, Nov 11, 2018 Forced Fumbles 1 at Cleveland Browns, Oct 11, 2020

...1 more at 1.

SINGLE-GAME HIGHS - POSTSEASON: DEFENSIVE

Total Tackles 3 at Kansas City Chiefs, Jan 12, 2019

2 at Houston Texans, Jan 05, 2019

1 at Buffalo Bills, Jan 09, 2021 Sacks 1.0 at Houston Texans, Jan 05, 2019 Tackles For Loss 1 at Buffalo Bills, Jan 09, 2021

...1 more at 1.

...1 more at 2.

Special Teams Tackles 1 at Pittsburgh Steelers, Nov 03, 2019

1 at New York Jets, Oct 14, 2018


2 vs. Baltimore Ravens, Nov 08, 2020

2017 GAME-BY-GAME REGULAR-SEASON STATISTICS (SAINTS)

						T	ACKI	.ES			II	ITERCE	PTI	ONS	3	FU	MB	LES			ST			MIS	C		
DATE	OPPONENT	P/S	TK	S	Α	SK	YDS	TFL	YDS	QBH	NO	YDS	LG	TD	PD	FF	FR	YDS	TK	S	Α	FF	FR	S	Α	W/L	SCORE
09/11	at Vikings	Р	0	0	0	0.0	0.0	0	0	0	0	0	0	0	0	0	0	0	0	0	0	0	0	0	0	L	19-29
09/17	Patriots											INA	CTIV	Æ												L	20-36
09/24	at Panthers											INA	CTIV	Æ												W	34-13
10/01	at Dolphins											INA	.CTI\	Æ												W	20-0
10/15	Lions											INA	CTIV	Æ												W	52-38
10/22	at Packers	Р	0	0	0	0.0	0.0	0	0	0	0	0	0	0	0	0	0	0	0	0	0	0	0	0	0	W	26-17
10/29	Bears											INA	CTIV	Æ												W	20-12
11/05	Buccaneers											INA	CTIV	Æ												W	30-10
11/12	at Bills											INA	CTIV	Æ												W	47-10
11/19	Washington											INA	.CTI\	Æ												W	34-31+
11/26	at Rams											INA	CTIV	Æ												L	20-26
12/03	Panthers											INA	.CTI\	Æ												W	31-21
12/07	at Falcons											INA	CTIV	Æ												L	17-20
12/17	Jets	Р	1	0	1	0.0	0.0	0	0	0	0	0	0	0	0	0	0	0	0	0	0	0	0	0	0	W	31-19
12/24	Falcons											INA	.CTI\	Æ												W	23-13
12/31	at Buccaneers	Р	0	0	0	0.0	0.0	0	0	0	0	0	0	0	0	0	0	0	0	0	0	0	0	0	0	L	24-31
2017 TC	TALS	4-0	1	0	1	0.0	0.0	0	0	0	0	0	0	0	0	0	0	0	0	0	0	0	0	0	0	11-5	

+ - Overtime







DEFENSIVE END

(al-KWUH-deen)

2018 GAME-BY-GAME REGULAR-SEASON STATISTICS (COLTS)

					T	ACKLI	ES			IN	TERCI	EPTI	ONS	1	FU	MBI	LES			ST			MIS	C		
DATE	OPPONENT	P/S	TK	S	A SK	YDS	TFL	YDS	QBH	NO	YDS	LG	TD	PD	FF	FR	YDS	TK	S	Α	FF I	FR	S	Α	W/L	SCORE
09/09	Bengals	Р	1	1	0.0	0.0	1	0	0	0	0	0	0	0	0	0	0	0	0	0	0	0	0	0	L	23-34
09/16	at Washington	S	3	1	2 0.0	0.0	0	0	0	0	0	0	0	0	0	0	0	0	0	0	0	0	0	0	W	21-9
09/23	at Eagles	S	2	2	0.0	0.0	0	0	1	0	0	0	0	0	0	0	0	0	0	0	0	0	0	0	L	16-20
09/30	Texans	P	2	2	0.0	0.0	0	0	0	0	0	0	0	0	0	0	0	0	0	0	0	0	0	0	L	34-37+
10/04	at Patriots									N	OT ON	ROS	STER												L	24-38
10/14	at Jets	P	2	1	1 0.0	0.0	1	2	0	0	0	0	0	0	0	1	0	0	0	0	0	0	0	0	L	34-42
10/21	Bills	P	1	1	0.0	0.0	0	0	0	0	0	0	0	0	0	0	0	0	0	0	0	0	0	0	W	37-5
10/28	at Raiders	P	0	0	0.0	0.0	0	0	0	0	0	0	0	0	0	0	0	0	0	0	0	0	0	0	W	42-28
11/11	Jaguars	P	2	2	0.0	0.0	1	4	0	0	0	0	0	1	0	0	0	0	0	0	0	0	0	0	W	29-26
11/18	Titans	P	5	0	5 0.0	0.0	0	0	0	0	0	0	0	0	0	0	0	0	0	0	0	0	0	0	W	38-10
11/25	Dolphins	Р	1	1	0.0	0.0	0	0	0	0	0	0	0	0	0	0	0	0	0	0	0	0	0	0	W	27-24
12/02	at Jaguars	Р	2	2	0.0	0.0	0	0	0	0	0	0	0	0	0	0	0	0	0	0	0	0	0	0	L	0-6
12/09	at Texans	S	1	1	0.0	0.0	1	4	1	0	0	0	0	0	0	0	0	0	0	0	0	0	0	0	W	24-21
12/16	Cowboys	S	0	0	0.0	0.0	0	0	0	0	0	0	0	0	0	0	0	0	0	0	0	0	0	0	W	23-0
12/23	Giants	P	3	1	2 0.0	0.0	1	0	0	0	0	0	0	0	0	0	0	0	0	0	0	0	0	0	W	28-27
12/30	at Titans	Р	3	1	2 0.0	0.0	0	0	0	0	0	0	0	0	0	0	0	0	0	0	0	0	0	0	W	33-17
2018 TO	DTALS	15-4	28	16	12 0.0	0.0	5	10	2	0	0	0	0	-1	0	1	0	0	0	0	0	0	0	0	10-6	

^{⊥ -} Overtime

2019 GAME-BY-GAME REGULAR-SEASON STATISTICS (COLTS)

						T/	ACKL	ES			IN	TERCI	PTI	IONS	S	FU	MB	LES			ST			MIS	C		
DATE	OPPONENT	P/S	TK	S	Α	SK	YDS	TFL	YDS	QBH	NO	YDS	LG	TD	PD	FF	FR	YDS	TK	S	Α	FF	FR	S	Α	W/L	SCORE
09/08	at Chargers	S	2	2	0	1.0	7.0	1	7	2	0	0	0	0	0	0	0	0	0	0	0	0	0	0	0	L	24-30+
09/15	at Titans	Р	4	4	0	0.0	0.0	1	13	0	0	0	0	0	0	1	0	0	0	0	0	0	0	0	0	W	19-17
09/22	Falcons	S	1	1	0	0.0	0.0	1	5	1	0	0	0	0	0	0	0	0	0	0	0	0	0	0	0	W	27-24
09/29	Raiders	S	1	1	0	0.0	0.0	1	2	0	0	0	0	0	0	0	0	0	0	0	0	0	0	0	0	L	24-31
10/06	at Chiefs	Р	0	0	0	0.0	0.0	0	0	0	0	0	0	0	0	0	0	0	0	0	0	0	0	0	0	W	19-13
10/20	Texans	Р	1	1	0	0.0	0.0	0	0	0	0	0	0	0	0	0	0	0	0	0	0	0	0	0	0	W	30-23
10/27	Broncos	P	3	3	0	0.0	0.0	1	0	0	0	0	0	0	0	0	0	0	0	0	0	0	0	0	0	W	15-13
11/03	at Steelers	Р	1	0	1	0.0	0.0	0	0	0	0	0	0	0	0	0	0	0	1	1	0	0	0	0	0	L	24-26
11/10	Dolphins	Р	1	1	0	0.0	0.0	0	0	1	0	0	0	0	0	0	0	0	0	0	0	0	0	0	0	L	12-16
11/17	Jaguars	Р	2	1	1	0.0	0.0	0	0	1	0	0	0	0	0	0	0	0	0	0	0	0	0	0	0	W	33-13
11/21	at Texans	Р	2	1	1	0.0	0.0	1	0	0	0	0	0	0	0	0	0	0	0	0	0	0	0	0	0	L	17-20
12/01	Titans	P	3	1	2	0.0	0.0	0	0	0	0	0	0	0	0	0	0	0	0	0	0	0	0	0	0	L	17-31
12/08	at Buccaneers	Р	0	0	0	0.0	0.0	0	0	2	0	0	0	0	0	0	0	0	0	0	0	0	0	0	0	L	35-38
12/16	at Saints	Р	1	0	1	0.0	0.0	0	0	0	0	0	0	0	0	0	0	0	0	0	0	0	0	0	0	L	7-34
12/22	Panthers	Р	3	3	0	2.0	17.0	2	17	2	0	0	0	0	0	0	0	0	0	0	0	0	0	0	0	W	38-6
12/29	at Jaguars	Р	2	1	1	0.0	0.0	0	0	0	0	0	0	0	0	0	0	0	0	0	0	0	0	0	0	L	20-38
2019 TO	OTALS	16-3	27	20	7	3.0	24.0	8	44	9	0	0	0	0	0	1	0	0	1	1	0	0	0	0	0	7-9	

^{+ -} Overtime

2020 GAME-BY-GAME REGULAR-SEASON STATISTICS (COLTS)

						T.	ACKL	ES			IN	TERC	EPTI	ION	S	FU	MB	LES			ST			MIS	C		
DATE	OPPONENT	P/S	TK	S	Α	SK	YDS	TFL	YDS	QBH	NO	YDS	LG	TD	PD	FF	FR	YDS	TK	S	Α	FF	FR	S	Α	W/L	SCORE
09/13	at Jaguars	Р	0	0	0	0.0	0.0	0	0	0	0	0	0	0	0	0	0	0	0	0	0	0	0	0	0	L	20-27
09/20	Vikings	P	0	0	0	0.0	0.0	0	0	1	0	0	0	0	0	0	0	0	0	0	0	0	0	0	0	W	28-11
09/27	Jets	Р	0	0	0	0.0	0.0	0	0	2	0	0	0	0	0	0	0	0	0	0	0	0	0	0	0	W	36-7
10/04	at Bears	P	1	1	0	0.0	0.0	0	0	0	0	0	0	0	0	0	0	0	0	0	0	0	0	0	0	W	19-11
10/11	at Browns	Р	3	2	1	1.0	4.0	0	0	1	0	0	0	0	0	1	0	0	0	0	0	0	0	0	0	L	23-32
10/18	Bengals	P	1	1	0	0.0	0.0	0	0	0	0	0	0	0	0	0	0	0	0	0	0	0	0	0	0	W	31-27
11/01	at Lions	P	2	1	1	0.0	0.0	0	0	0	0	0	0	0	0	0	0	0	0	0	0	0	0	0	0	W	41-21
11/08	Ravens	P	4	4	0	1.0	13.0	2	15	1	0	0	0	0	0	0	0	0	0	0	0	0	0	0	0	L	10-24
11/12	at Titans	P	0	0	0	0.0	0.0	0	0	0	0	0	0	0	0	0	0	0	0	0	0	0	0	0	0	W	34-17
11/22	Packers	Р	1	1	0	0.0	0.0	0	0	0	0	0	0	0	0	0	0	0	0	0	0	0	0	0	0	W	34-31+
11/29	Titans	P	5	3	2	0.0	0.0	0	0	0	0	0	0	0	0	0	0	0	0	0	0	0	0	0	0	L	26-45
12/06	at Texans	P	1	1	0	0.0	0.0	0	0	0	0	0	0	0	0	0	0	0	0	0	0	0	0	0	0	W	26-20
12/13	at Raiders	P	1	1	0	0.0	0.0	0	0	0	0	0	0	0	0	0	0	0	0	0	0	0	0	0	0	W	44-27
12/20	Texans	P	2	2	0	0.0	0.0	0	0	1	0	0	0	0	0	0	0	0	0	0	0	0	0	0	0	W	27-20
12/27	at Steelers	Р	0	0	0	0.0	0.0	0	0	0	0	0	0	0	0	0	0	0	0	0	0	0	0	0	0	L	24-28
01/03	Jaguars	Р	2	2	0	0.0	0.0	0	0	0	0	0	0	0	0	0	0	0	0	0	0	0	0	0	0	W	28-14
2020 TO	DTALS	16-0	23	19	4	2.0	17.0	2	15	6	0	0	0	0	0	1	0	0	0	0	0	0	0	0	0	11-5	
. 0																											

^{+ -} Overtime







DEFENSIVE END

2017 GAME-BY-GAME POSTSEASON STATISTICS (SAINTS)


					1	ГАСКІ	.ES			IN	ITERCE	PTI	IONS		FUI	MBL	ES			ST			MIS	SC		
DATE	OPPONENT	P/S	TK	SA	SK	YDS	TFL	YDS	QBH	NO	YDS	.G	TD P	D	FF	FR '	YDS	TK	S	Α	FF	FR	S	Α	W/L	SCORE
01/07	Panthers										INA	CTIN	VΕ												W	31-26
01/14	at Vikings										INA	CTIN	/E												L	24-29
2017 TO	TAIS		n	0 (0.0	0.0	n	n	n	n	n	n	n	n	n	n	n	n	n	n	n	n	n	n	1-1	

2018 GAME-BY-GAME POSTSEASON STATISTICS (COLTS)

						T	ACKL	ES.			IN	TERC	EPT	ION	S	FU	MB	LES			ST			MIS	SC		
DATE	OPPONENT	P/S	TK	S	Α	SK	YDS	TFL	YDS	QBH	NO	YDS	LG	TD	PD	FF	FR	YDS	TK	S	Α	FF	FR	S	Α	W/L	SCORE
01/05	at Texans	S	2	2	0	1.0	9.0	1	9	1	0	0	0	0	0	0	0	0	0	0	0	0	0	0	0	W	21-7
01/12	at Chiefs	S	3	2	1	0.0	0.0	0	0	0	0	0	0	0	0	0	0	0	0	0	0	0	0	0	0	L	13-31
2018 TO	DTALS	2-2	5	4	1	1.0	9.0	1	9	1	0	0	0	0	0	0	0	0	0	0	0	0	0	0	0	1-1	

2020 GAME-BY-GAME POSTSEASON STATISTICS (COLTS)

				TACKLES							IN	TERC	EPT	ION	S	FU	MB					MIS	C	[.			
DATE	OPPONENT	P/S	TK	S	Α	SK	YDS	TFL	YDS	QBH	NO	YDS	LG	TD	PD	FF	FR	YDS	TK	S	Α	FF	FR	S	Α	W/L	SCORE
01/09	at Bills	Р	1	1	0	0.0	0.0	1	5	1	0	0	0	0	0	0	0	0	0	0	0	0	0	0	0	L	24-27
2020 TO	DTALS	1-0	1	1	0	0.0	0.0	1	5	1	0	0	0	0	0	0	0	0	0	0	0	0	0	0	0	0-1	



J.J. NELSON

WIDE RECEIVER

U

J.J. NELSON: SIGNED BY THE COLTS TO A RESERVE/FUTURE CONTRACT ON FEBRUARY 1, 2021.



5-10 * 165 LBS NFL EXP: 5 (IST YEAR WITH THE COLTS) BORN: 4/24/92



4TH-AND-SHORT

- In his first seven seasons, he tallied 85 receptions for 1,475 yards and 11 touchdowns as well as 12 carries for 120 yards and one touchdown in 58 games (16 starts) with Buffalo (2020), San Francisco (2020), Oakland (2019) and Arizona (2015-18).
- Finished his career at UAB with 4,670 allpurpose yards, which is the most in school history.
- Was a two-time state champion in the 100 meters in high school.

DOWN THE STRETCH

What is on your bucket list: I want to travel the world.

Do you have a pregame ritual: I go in the hot tub, listen to music and pray.

What is the best advice you've been given: I want to have a successful NFL career.

What is on your bucket list: Control what you can control and let God handle the rest.

Who is your mentor: Walt Williams and Antonio Edwards

Who is your favorite artist: Future

What is your favorite vacation spot: San Diego and Miami

What is one thing you can't live without: My kids and family

Who was your favorite athlete growing up: Kobe Bryant

What are your hobbies off the field: Bowling

0



NFL HIGHLIGHTS

- Has played in 58 career games (16 starts) in his time with the Buffalo Bills (2020), San Francisco 49ers (2020), Oakland Raiders (2019) and Arizona Cardinals (2015-18). He has totaled 85 receptions for 1,475 yards and 11 touchdowns. Nelson has also registered 12 carries for 120 yards and one touchdown. He has appeared in two postseason contests and has compiled three receptions for 33 yards.
- Spent a portion of the 2020 season on the Bills practice squad. Participated in the 49ers' training camp.
- In 2019, he appeared in two games (one start) and tallied four receptions for 36 yards and one touchdown.
- . Competed in 14 games (two starts) in 2018 and recorded seven receptions for 64 yards.
- In 2017, he saw action in a single-season career-high 16 games (five starts) and registered 29 receptions for 508 yards and two touchdowns as well as three carries for 37 vards.
- Appeared in 15 games (six starts) in 2016 and had career highs in receptions (34), receiving yards (568) and receiving touchdowns (six). He also contributed four carries for 83 yards and one touchdown. He tallied two kickoff returns for 53 yards. In Week 8 at Carolina. he tallied a single-game career-high eight receptions for 79 yards and two touchdowns.
- In 2015, he competed in 11 games (two starts) and tallied 11 receptions for 299 yards and two touchdowns. He also added four punt returns for 13 yards. In Week 11 vs. Cincinnati, he tallied four receptions for a single-game career-high 142 yards and one touchdown.

COLLEGE HIGHLIGHTS

- Appeared in 46 games (22 starts) at UAB (2010-14) and accumulated 116 receptions for 2,273 yards and 20 touchdowns. On special teams, he tallied 76 kickoff returns for 1.932 vards and five touchdowns as well as 35 punt returns for 375 yards and one touchdown. He also totaled 18 carries for 90 yards and one touchdown. He finished his career with 4,670 all-purpose yards, which is the most in school history. His 20 receiving touchdowns tied for the third-most in school history.
- · As a redshirt senior, he saw action in 12 games (11 starts) and was named a Walter Camp First Team All-America selection after he tallied 35 receptions for 655 yards and four touchdowns. On special teams, he contributed 22 kickoff returns for 843 yards and four touchdowns as well as 26 punt returns for 277 yards. His 38.3 kickoff return average and four kickoff return touchdowns led the nation. He also led the nation for the most total return yards from kickoffs and punts combined.
- In 2013, he earned Second Team All-Conference USA honors after he led the team in receptions (42). receiving yards (846) and receiving touchdowns (eight). He registered four 100-yard receiving games. He also added 27 kickoff returns for 614 yards and one touchdown as well as eight punt returns for 88 yards and one touchdown.

COLLEGE HIGHLIGHTS CONT...

- As a redshirt sophomore, he appeared in 12 games (four starts) and registered 22 receptions for 414 yards and four touchdowns. He also contributed three kickoff returns for 53 yards.
- In 2011, he saw action in 12 games and tallied 17 receptions for 358 yards and a team-high four touchdowns. On special teams, he had 24 kickoff returns for 422 vards.
- He redshirted the 2010 season.

PERSONAL

- Attended Midfield (Ala.) High School and helped lead the team to an 11-2 record during his senior season.
- In 2009, he was named the Birmingham News Metro-West Player of the Year.
- He also lettered in track and was a two-time state champion in the 100 meters and also won the 200-meter
- Lettered in basketball and earned all-region honors.
- Majored in communications management.
- · Has two sons, JJ Nelson Jr. and Jace.
- A native of Midfield. Ala.

ADDITIONAL TRANSACTIONS

- Released from the Buffalo Bills practice squad on January 4, 2021.
- Signed to the Bills practice squad on January 1, 2021.
- Released by San Francisco on September 6, 2020.
- Signed by the 49ers as a free agent on August 15, 2020.
- Released by Oakland on October 10, 2019.
- Signed by the Raiders as an unrestricted free agent on March 15, 2019.
- Selected by the Arizona Cardinals in the fifth round (159th overall) of the 2015 NFL Draft.





J.J. NELSON WIDE RECEIVER



REGULAR SEASON COMPARISON: RECEIVING - CAROLINA PANTHERS

DATE OPP	W/L GP/GS	REC	YDS.	AVG.	TD	LG	TGTS	YAC
10/30/16 ARZ @ CAR	ĽS	8	79	9.9	2	19	12	7
TOTALS	0/1 1/1	8	79	9.9	2	19	12	7

POSTSEASON COMPARISON: RECEIVING - CAROLINA PANTHERS

DATE OPP	W/L GP	GS REC	YDS.	AVG.	TD	LG	TGTS	YAC
1/24/16 ARZ @ CAR	Ĺ	2	25	12.5	0	15	3	0
TOTALS	0/1 1	/0 2	25	12.5	0	15	3	0

		J.J.	NELS	SON'S	- NFL R	EGULA	R SEA	ASON	STATI	STICS			
					REC	EIVING				RU	SHING		
DATE	TEAM	GP	GS	NO.	YDS.	AVG.	LG	TD	NO.	YDS.	AVG.	LG	TD
2015	Cardinals	11	2	11	299	27.2	64t	2	1	0	0.0	0	0
2016	Cardinals	15	6	34	568	16.7	80t	6	4	83	20.8	56t	1
2017	Cardinals	16	5	29	508	17.5	46	2	3	37	12.3	16	0
2018	Cardinals	14	2	7	64	9.1	17	0	4	0	0.0	8	0
2019	Raiders	2	1	4	36	9.0	29t	1	0	0	0.0	0	0
TOTAL	S	58	16	85	1,475	17.4	80T	11	12	120	10.0	56T	1

	J.J. NELSON'S - NFL POSTSEASON STATISTICS												
					REC	EIVING				RUS	SHING		
DATE	TEAM	GP	GS	NO.	YDS.	AVG.	LG	TD	NO.	YDS.	AVG.	LG	TD
2015	Cardinals	2	0	3	33	11.0	15	0	0	0	0.0	0	0
2020	Bills	0	0	0	0	0.0	0	0	0	0	0.0	0	0
TOTAL	S	2	0	3	33	11.0	15	0	0	0	0.0	0	0

		J.J. N	ELSON'	S - NFL	REGU	ILAR S	EASON	N STAT	ristics		1	
			KICKOFF	RETURNS					PUNT RETU	RNS		
DATE	TEAM	RET.	YDS.	AVG.	LG	TD	NO.	FC	YDS.	AVG.	LG	TD
2015	Cardinals	0	0	0.0	0	0	4	4	13	3.3	11	0
2016	Cardinals	2	53	26.5	39	0	0	0	0	0.0	0	0
2017	Cardinals	0	0	0.0	0	0	0	0	0	0.0	0	0
2018	Cardinals	0	0	0.0	0	0	0	0	0	0.0	0	0
2019	Raiders	0	0	0.0	0	0	0	0	0	0.0	0	0
TOTAL	S	2	53	26.5	39	0	4	4	13	3.3	11	0

		J.J	. NELSC	N'S - N	FL PO	STSEA	ASON S	TATIS	TICS			
			KICKOFF	RETURNS					PUNT RETU	IRNS		
DATE	TEAM	RET.	YDS.	AVG.	LG	TD	NO.	FC	YDS.	AVG.	LG	TD
2015	Cardinals	3	56	18.7	26	0	0	0	0	0.0	0	0
2020	Bills	0	0	0.0	0	0	0	0	0	0.0	0	0
TOTAL	S	3	56	18.7	26	0	0	0	0	0.0	0	0





SINGLE-GAME HIGHS: RUSHING/RECEIVING

Rush Attempts	2 vs. New York Jets, Oct 17, 2016 1 vs. Detroit Lions, Dec 09, 2018 9 more at 1.	Kickoff Return Yards Longest Kickoff Return	53 at San Francisco 49ers, Oct 06, 2016 39 at San Francisco 49ers, Oct 06, 2016 14 at San Francisco 49ers, Oct 06, 2016
Rushing Yards	23 vs. New York Jets, Oct 17, 2016 16 vs. Tampa Bay Buccaneers, Oct 15, 2017	Fair Catches	2 vs. Green Bay Packers, Dec 27, 2015 1 vs. Seattle Seahawks, Jan 03, 2016 1 more at 1.
Longest Runs	56t at Miami Dolphins, Dec 11, 2016 16 vs. Tampa Bay Buccaneers, Oct 15, 2017 14 at Philadelphia Eagles, Oct 08, 2017	Punt Return Yards Longest Punt Return	15 vs. New Orleans Saints, Sep 13, 2015 11 vs. New Orleans Saints, Sep 13, 2015 4 vs. New Orleans Saints, Sep 13, 2015
Rushing TDs Receptions	1 more at 14. 1 at Miami Dolphins, Dec 11, 2016 8 at Carolina Panthers, Oct 30, 2016	Punt Returns	2 vs. New Orleans Saints, Sep 13, 2015 1 vs. Seattle Seahawks, Jan 03, 2016 1 more at 1.
песериона	5 at Indianapolis Colts, Sep 17, 2017 2 more at 5.	•	s 1 at Chicago Bears, Sep 20, 2015 s 1 vs. Chicago Bears, Sep 23, 2018
Receiving Yards	142 vs. Cincinnati Bengals, Nov 22, 2015 132 at Seattle Seahawks, Dec 24, 2016 120 at Indianapolis Colts, Sep 17, 2017	Most TDs	4 more at 1. 2 at Miami Dolphins, Dec 11, 20161 more at 2.
Longest Receptions	80t at Seattle Seahawks, Dec 24, 2016 64t vs. Cincinnati Bengals, Nov 22, 2015 46 at Washington Redskins, Dec 17, 2017		
Receiving TDs	2 at Carolina Panthers, Oct 30, 2016 1 at Minnesota Vikings, Sep 22, 2019 8 more at 1.		
All-Purpose Yards	142 vs. Cincinnati Bengals, Nov 22, 2015		

		46 at Washington Redskins, Dec 17, 2017		
Receiv	ring TDs	2 at Carolina Panthers, Oct 30, 2016		
		1 at Minnesota Vikings, Sep 22, 2019		
		8 more at 1.		
All-Pu	rpose Yards	142 vs. Cincinnati Bengals, Nov 22, 2015		
	•	132 at Seattle Seahawks, Dec 24, 2016		
		120 at Indianapolis Colts, Sep 17, 2017		
Kickof	f Returns	2 at San Francisco 49ers, Oct 06, 2016		
KICKUI	i iictariis	2 at 3aii 11aii6i360 43613, 061 00, 2010		
		SINGLE-GAME HIGHS - POSTS	EASON: RUSHING	S/RECEIVING
Recep	tions	2 at Carolina Panthers, Jan 24, 2016	Kickoff Returns	2 at Carolina Panthers, Jan 24, 2016
		1 vs. Green Bay Packers, Jan 16, 2016		1 vs. Green Bay Packers, Jan 16, 2016
Receiv	ing Yards	25 at Carolina Panthers, Jan 24, 2016	Kickoff Return Yards	45 at Carolina Panthers, Jan 24, 2016
	5	8 vs. Green Bay Packers, Jan 16, 2016		11 vs. Green Bay Packers, Jan 16, 2016
Longe	st Recentions	15 at Carolina Panthers, Jan 24, 2016	Longest Kickoff Return	19 at Carolina Panthers, Jan 24, 2016
Longo	ot moooption	10 at Carolina Panthers, Jan 24, 2016	Longoot Mokon Motari	11 vs. Green Bay Packers, Jan 16, 2016
		8 vs. Green Bay Packers, Jan 16, 2016		11 vs. dieen bay i ackers, Jan 10, 2010
All Do				
AII-PU	rpose Yards			
		19 vs. Green Bay Packers, Jan 16, 2016		

100-YARD RECEIVING GAMES (3): REGULAR SEASON

DATE	TEAM	NO.	YDS.	AVG.	LG	TD
11/22/15	BENGALS	4	142	35.5	64t	1
12/24/16	at Seahawks	3	132	44.0	80t	1
09/17/17	at Colts	5	120	24.0	45t	1





J.J. NELSON

WIDE RECEIVER



2015 GAME-BY-GAME REGULAR-SEASON STATISTICS (CARDINALS)

				REC	EIVING				RUS	SHING				
DATE	OPPONENT	P/S	NO.	YDS.	AVG.	LG	TD	NO.	YDS.	AVG.	LG	TD	W/L	SCORE
09/13	Saints	Р	0	0	0.0	0	0	0	0	0.0	0	0	W	31-19
09/20	at Bears	Р	0	0	0.0	0	0	0	0	0.0	0	0	W	48-23
09/27	49ers						INACTI	VE					W	47-7
10/04	Rams					ON	INACTIV	/E LIST					L	22-24
10/11	at Lions						INACTI	VE					W	42-17
10/18	at Steelers						INACTI	VE					L	13-25
10/26	Ravens	Р	0	0	0.0	0	0	0	0	0.0	0	0	W	26-18
11/01	at Browns	S	3	70	23.3	38	0	1	0	0.0	0	0	W	34-20
11/15	at Seahawks						INACTI	VE					W	39-32
11/22	Bengals	Р	4	142	35.5	64t	1	0	0	0.0	0	0	W	34-31
11/29	at 49ers	Р	2	53	26.5	34	0	0	0	0.0	0	0	W	19-13
12/06	at Rams	Р	2	34	17.0	22t	1	0	0	0.0	0	0	W	27-3
12/10	Vikings	S	0	0	0.0	0	0	0	0	0.0	0	0	W	23-20
12/20	at Eagles	Р	0	0	0.0	0	0	0	0	0.0	0	0	W	40-17
12/27	Packers	Р	0	0	0.0	0	0	0	0	0.0	0	0	W	38-8
01/03	Seahawks	Р	0	0	0.0	0	0	0	0	0.0	0	0	L	6-36
2015 TO	DTALS	11-2	11	299	27.2	64T	2	1	0	0.0	0	0	13-3	

2016 GAME-BY-GAME REGULAR-SEASON STATISTICS (CARDINALS)

			REC	EIVING				RU	SHING				
OPPONENT	P/S	NO.	YDS.	AVG.	LG	TD	NO.	YDS.	AVG.	LG	TD	W/L/T	SCORE
Patriots	Р	1	11	11.0	11	0	0	0	0.0	0	0	L	21-23
Buccaneers						INACTI	VE					W	40-7
at Bills	Р	0	0	0.0	0	0	0	0	0.0	0	0	L	18-33
Rams	P	1	24	24.0	24	0	0	0	0.0	0	0	L	13-17
at 49ers	Р	0	0	0.0	0	0	0	0	0.0	0	0	W	33-21
Jets	P	2	16	8.0	11	0	2	23	11.5	14	0	W	28-3
Seahawks	Р	3	84	28.0	40	0	1	4	4.0	4	0	T	6-6+
at Panthers	S	8	79	9.9	19	2	0	0	0.0	0	0	L	20-30
49ers	S	2	29	14.5	17	0	0	0	0.0	0	0	W	23-20
at Vikings	Р	1	0	0.0	0	0	0	0	0.0	0	0	L	24-30
at Falcons	Р	2	30	15.0	17	0	0	0	0.0	0	0	L	19-38
Washington	S	1	42	42.0	42t	1	0	0	0.0	0	0	W	31-23
at Dolphins	S	1	8	8.0	8t	1	1	56	56.0	56t	1	L	23-26
Saints	S	5	38	7.6	11	1	0	0	0.0	0	0	L	41-48
at Seahawks	S	3	132	44.0	80t	1	0	0	0.0	0	0	W	34-31
at Rams	Р	4	75	18.8	32	0	0	0	0.0	0	0	W	44-6
TALS	15-6	34	568	16.7	80T	6	4	83	20.8	56T	1	7-8-1	
	Patriots Buccaneers at Bills Rams at 49ers Jets Seahawks at Panthers 49ers at Vikings at Falcons Washington at Dolphins Saints at Seahawks	Patriots Buccaneers at Bills Rams P at 49ers P Jets P Seahawks P at Panthers S 49ers S at Vikings P Washington S at Dolphins S Saints S at Seahawks S at Rams P	Patriots P 1 Buccaneers 1 at Bills P 0 Rams P 1 at 49ers P 0 Jets P 2 Seahawks P 3 at Panthers S 8 49ers S 2 at Vikings P 1 at Falcons P 2 Washington S 1 at Dolphins S 1 Saints S 5 at Seahawks S 3 at Rams P 4	OPPONENT P/S NO. YDS. Patriots P 1 11 Buccaneers at Bills P 0 0 Rams P 1 24 at 49ers P 2 16 Seahawks P 3 84 at Panthers S 8 79 49ers S 2 29 at Vikings P 1 0 at Falcons P 2 30 Washington S 1 42 at Dolphins S 1 8 Saints S 5 38 At Seahawks S 3 132 at Rams P 4 75	Patriots P 1 11 11.0 Buccaneers at Bills P 0 0 0.0 Rams P 1 24 24.0 24.0 24.0 24.0 24.0 24.0 24.0 24.0 24.0 24.0 24.0 24.0 24.0 28.0 28.0 28.0 28.0 28.0 28.0 28.0 28.0 29.9 14.5 24.5 24.5 24.5 24.5 24.5 24.5 24.5 24.5 24.5 24.5 24.5 24.5 24.0	OPPONENT P/S NO. YDS. AVG. LG Patriots P 1 11 11.0 11 Buccaneers at Bills P 0 0 0.0 0 at Bills P 0 0 0.0 0 0 Bams P 1 24 24.0 24 at 49ers P 2 16 8.0 11 Seahawks P 3 84 28.0 40 at Panthers S 8 79 9.9 19 49ers S 2 29 14.5 17 at Vikings P 1 0 0.0 0 at Falcons P 2 30 15.0 17 Washington S 1 42 42.0 42t at Dolphins S 1 8 8.0 8t Saints S 3 33 7.6	OPPONENT P/S NO. YDS. AVG. LG TD Patriots P 1 11 11.0 11 0 Buccaneers Buccaneers INACTI INACTI at Bills P 0 0 0.0 0 0 Rams P 1 24 24.0 24 0 Jets P 0 0 0 0 0 0 Jets P 2 16 8.0 11 0 0 Seahawks P 3 84 28.0 40 0 0 at Panthers S 8 79 9.9 19 2 41.5 17 0	OPPONENT P/S NO. YDS. AVG. LG TD NO. Patriots P 1 11 11.0 11 0 0 Buccaneers Buccaneers 1 11 11.0 0 0 at Bills P 0 0 0.0 0 0 0 Rams P 1 24 24.0 24 0 0 Jets P 2 16 8.0 11 0 2 Seahawks P 3 84 28.0 40 0 1 49ers S 8 79 9.9 19 2 0 49ers S 2 2.29 14.5 17 0 0 at Vikings P 1 0 0.0 0 0 0 at Bacloss P 2 30 15.0 17 0 0 at Dolphins	OPPONENT P/S NO. YDS. AVG. LG TD NO. YDS. Patriots P 1 11 11.0 11 0 0 0 0 Buccaneers Buccaneers 11 11 0	OPPONENT P/S NO. YDS. AVG. LG TD NO. YDS. AVG. Patriots P 1 11 11.0 11 0 0 0 0.0 0 0 0 0.0 0 0 0 0 0.0 0	No. Post P	No. Pose No.	OPPONENT P/S NO. YDS. AVG. LG TD NO. YDS. AVG. LG TD NO. YDS. AVG. LG TD W/L/T Patriots P 1 11 11.0 11 0 0 0 0.0 0 0 L L Buccaneers Buccaneers V V V V 0

^{+ -} Overtime

2017 GAME-BY-GAME REGULAR-SEASON STATISTICS (CARDINALS)

		RECEIVING RUSHING												
DATE	OPPONENT	P/S	NO.	YDS.	AVG.	LG	TD	NO.	YDS.	AVG.	LG	TD	W/L	SCORE
09/10	at Lions	Р	5	43	8.6	14	1	0	0	0.0	0	0	L	23-35
09/17	at Colts	Р	5	120	24.0	45t	1	0	0	0.0	0	0	W	16-13+
09/25	Cowboys	S	0	0	0.0	0	0	0	0	0.0	0	0	L	17-28
10/01	49ers	Р	3	34	11.3	17	0	0	0	0.0	0	0	W	18-15+
10/08	at Eagles	Р	4	80	20.0	28	0	1	14	14.0	14	0	L	7-34
10/15	Buccaneers	S	0	0	0.0	0	0	1	16	16.0	16	0	W	38-33
10/22	at Rams	Р	2	39	19.5	27	0	0	0	0.0	0	0	L	0-33
11/05	at 49ers	Р	1	15	15.0	15	0	0	0	0.0	0	0	W	20-10
11/09	Seahawks	Р	1	17	17.0	17	0	0	0	0.0	0	0	L	16-22
11/19	at Texans	Р	1	14	14.0	14	0	0	0	0.0	0	0	L	21-31
11/26	Jaguars	Р	1	14	14.0	14	0	0	0	0.0	0	0	W	27-24
12/03	Rams	S	2	42	21.0	26	0	0	0	0.0	0	0	L	16-32
12/10	Titans	Р	2	26	13.0	14	0	0	0	0.0	0	0	W	12-7
12/17	at Washington	Р	1	46	46.0	46	0	1	7	7.0	7	0	L	15-20
12/24	Giants	S	0	0	0.0	0	0	0	0	0.0	0	0	W	23-0
12/31	at Seahawks	S	1	18	18.0	18	0	0	0	0.0	0	0	W	26-24
2017 TO	OTALS	16-5	29	508	17.5	46	2	3	37	12.3	16	0	8-8	

^{+ -} Overtime





J.J. NELSON

WIDE RECEIVER



2018 GAME-BY-GAME REGULAR-SEASON STATISTICS (CARDINALS)

				RECI	EIVING				RUS	SHING				
DATE	OPPONENT	P/S	NO.	YDS.	AVG.	LG	TD	NO.	YDS.	AVG.	LG	TD	W/L	SCORE
09/09	Washington	Р	0	0	0.0	0	0	0	0	0.0	0	0	L	6-24
09/16	at Rams	Р	0	0	0.0	0	0	0	0	0.0	0	0	L	0-34
09/23	Bears	P	0	0	0.0	0	0	0	0	0.0	0	0	L	14-16
09/30	Seahawks	Р	1	4	4.0	4	0	0	0	0.0	0	0	L	17-20
10/07	at 49ers	Р	0	0	0.0	0	0	0	0	0.0	0	0	W	28-18
10/14	at Vikings	Р	1	9	9.0	9	0	0	0	0.0	0	0	L	17-27
10/18	Broncos	S	2	8	4.0	5	0	1	7	7.0	7	0	L	10-45
10/28	49ers	Р	0	0	0.0	0	0	1	8	8.0	8	0	W	18-15
11/11	at Chiefs	Р	0	0	0.0	0	0	1	-10	-10.0	-10	0	L	14-26
11/18	Raiders	Р	0	0	0.0	0	0	0	0	0.0	0	0	L	21-23
11/25	at Chargers	S	0	0	0.0	0	0	0	0	0.0	0	0	L	10-45
12/02	at Packers	Р	0	0	0.0	0	0	0	0	0.0	0	0	W	20-17
12/09	Lions	Р	3	43	14.3	17	0	1	-5	-5.0	-5	0	L	3-17
12/16	at Falcons	Р	0	0	0.0	0	0	0	0	0.0	0	0	L	14-40
12/23	Rams						INACTI	VE					L	9-31
12/30	at Seahawks					10	INACTI	VE LIST					L	24-27
2018 TO	DTALS	14-2	7	64	9.1	17	0	4	0	0.0	8	0	3-13	

2019 GAME-BY-GAME REGULAR-SEASON STATISTICS (RAIDERS)

				REC	EIVING				RUS	SHING				
DATE	OPPONENT	P/S	NO.	YDS.	AVG.	LG	TD	NO.	YDS.	AVG.	LG	TD	W/L	SCORE
09/09	Broncos	Р	0	0	0.0	0	0	0	0	0.0	0	0	W	24-16
09/15	Chiefs						INACTI	VE					L	10-28
09/22	at Vikings	S	4	36	9.0	29t	1	0	0	0.0	0	0	L	14-34
09/29	at Colts						INACTI	VE					W	31-24
10/06	Bears						INACTI	VE					W	24-21
10/20	at Packers					[DID NOT	PLAY					L	24-42
10/27	at Texans					N	OT ON RO	OSTER					L	24-27
11/03	Lions					N	OT ON RO	OSTER					W	31-24
11/07	Chargers					N	OT ON RO	OSTER					W	26-24
11/17	Bengals					N	OT ON RO	OSTER					W	17-10
11/24	at Jets					N	OT ON RO	OSTER					L	3-34
12/01	at Chiefs					N	OT ON RO	OSTER					L	9-40
12/08	Titans					N	OT ON RO	OSTER					L	21-42
12/15	Jaguars					N	OT ON RO	OSTER					L	16-20
12/22	at Chargers					N	OT ON RO	OSTER					W	24-17
12/29	at Broncos					N	OT ON RO	OSTER					L	15-16
2019 TO	DTALS	2-1	4	36	9.0	29T	1	0	0	0.0	0	0	7-9	

2020 GAME-BY-GAME REGULAR-SEASON STATISTICS (RAIDERS)

				REC	EIVING				RUS	SHING				
DATE	OPPONENT	P/S	NO.	YDS.	AVG.	LG	TD	NO.	YDS.	AVG.	LG	TD	W/L	SCORE
09/13	at Panthers					NO	OT ON R	OSTER					W	34-30
09/21	Saints					NO	OT ON R	OSTER					W	34-24
09/27	at Patriots					NO	OT ON R	OSTER					L	20-36
10/04	Bills					NO	OT ON R	OSTER					L	23-30
10/11	at Chiefs					NO	OT ON R	OSTER					W	40-32
10/25	Buccaneers					NO	OT ON R	OSTER					L	20-45
11/01	at Browns					NO	OT ON R	OSTER					W	16-6
11/08	at Chargers					NO	OT ON R	OSTER					W	31-26
11/15	Broncos					NO	OT ON R	OSTER					W	37-12
11/22	Chiefs					NO	OT ON R	OSTER					L	31-35
11/29	at Falcons					NO	OT ON R	OSTER					L	6-43
12/06	at Jets					NO	OT ON R	OSTER					W	31-28
12/13	Colts					NO	OT ON R	OSTER					L	27-44
12/17	Chargers					NO	OT ON R	OSTER					L	27-30+
12/26	Dolphins					NO	OT ON R	OSTER					L	25-26
01/03	at Broncos					NO	OT ON R	OSTER					W	32-31
2020 TO	DTALS	0-0	0	0	0.0	0	0	0	0	0.0	0	0	8-8	

+ - Overtime







2015 GAME-BY-GAME POSTSEASON STATISTICS (CARDINALS)

				REC	EIVING	RUS	SHING							
DATE	OPPONENT	P/S	NO.	YDS.	AVG.	LG	TD	NO.	YDS.	AVG.	LG	TD	W/L	SCORE
01/16	Packers	Р	1	8	8.0	8	0	0	0	0.0	0	0	W	26-20+
01/24	at Panthers	Р	2	25	12.5	15	0	0	0	0.0	0	0	L	15-49
2015 T	OTALS	2-0	3	33	11.0	15	0	0	0	0.0	0	0	1-1	

+ - Overtime

2020 GAME-BY-GAME POSTSEASON STATISTICS (BILLS)


			REC	EIVING				RUS	SHING				
DATE OPPONENT	P/S	NO.	YDS.	AVG.	LG	TD	NO.	YDS.	AVG.	LG	TD	W/L	SCORE
01/09 Colts						2						W	27-24
2020 TOTALS	0-0	0	0	0.0	0	0	0	0	0.0	0	0	1-0	







NICK NELSON: SIGNED BY THE COLTS TO A RESERVE/FUTURE CONTRACT ON JANUARY 5, 2021.



5-11 • 205_{LBS}

NFL EXP: 2
(IST YEAR WITH THE COLTS)

BORN: 10/16/96



4TH-AND-SHORT

- In his first two seasons, he registered 17 tackles (10 solo), one pass defensed, one fumble recovery and three special teams stops in 12 games (three starts) with the Raiders (2018-19).
- Earned First Team All-Big Ten honors at Wisconsin in 2017.
- Began his collegiate career at Hawaii before transferring to Wisconsin following the 2015 season.

NFL HIGHLIGHTS

- Has played in 12 games (three starts) in two seasons (2018-19) with the Raiders and tallied 17 tackles (10 solo), one pass defensed, one fumble recovery and three special teams stops.
- Spent the 2020 offseason program and training camp with Las Vegas before being waived on September 1.
- In 2019, he appeared in two games, but did not record any statistics.
- Saw action in a single-season career-high 10 games (three starts) in 2018 and tallied 17 tackles (10 solo), one pass defensed and one fumble recovery. He also contributed three special teams tackles.



48 NICK NELSON



COLLEGE HIGHLIGHTS

- Appeared in 37 career games (35 starts) at Wisconsin and Hawaii and totaled 124 tackles (95 solo), 3.5 tackles for loss, 1.0 sack, 42 passes defensed and two forced fumbles.
- In 2017 with Wisconsin, he earned First Team All-Big Ten honors after he started all 14 games and registered 35 tackles (26 solo), 1.0 tackle for loss and 21 passes defensed, which was a single-season school record and led the nation. He also contributed with 24 punt returns for 206 yards and one touchdown.
- Redshirted the 2016 season due to NCAA transfer rules.
- In 2015, he started all 13 games at cornerback and tallied 53 tackles (38 solo), 1.5 tackles for loss, 1.0 sack, a team-high 15 passes defensed and one forced fumble.
- As a freshman at Hawaii, he competed in 10 games (eight starts) and accumulated 36 tackles (31 solo), 1,0 tackle for loss, six passes defensed and one forced fumble.

PERSONAL

- Attended Suitland High School in District Heights, Md. where he played both wide receiver and defensive back.
- As a senior, he earned all-state honors after he tallied 20 receptions for 503 yards and five touchdowns.
- Rated a three-star recruit by ESPN.
- He was selected to play in the 2014 Offense-Defense All-American Bowl.
- · Majored in life sciences communication.
- . A native of Glenarden, Md.

ADDITIONAL TRANSACTIONS

- Waived by the Las Vegas Raiders on September 1, 2020.
- Signed to the Raiders active roster from the practice squad on December 11, 2019.
- Signed to the Oakland practice squad on September 2, 2019.
- . Waived by the Raiders on August 31, 2019.
- Selected by Oakland in the fourth round (110th overall) of the 2018 NFL Draft.

		NIC	K NE	ELS	SO	N'	S -	NFL	RI	EGL	ILAF	R SI	EAS	01	IS	ГΑ	ΓIS	TI	cs							
							T/	ACKLE	S			II	NTERC	EPT	IONS	;	FU	IMB	LES			ST			MI	SC
DATE	TEAM	GP	GS	TK	S	Α	TFL	YDS	SK	YDS	QBH	NO	YDS	LG	TD	PD	FF	FR	YDS	TK	S	Α	FF	FR	S	Α
2018	Raiders	10	3	17	10	7	0	0	0.0	0.0	0	0	0	0	0	1	0	1	0	3	0	3	0	0	0	0
2019	Raiders	2	0	0	0	0	0	0	0.0	0.0	0	0	0	0	0	0	0	0	0	0	0	0	0	0	0	0
TOTAL	S	12	3	17	10	7	0	0	0.0	0.0	0	0	0	0	0	1	0	1	0	3	0	3	0	0	0	0

SINGLE-GAME HIGHS: DEFENSIVE

Total Tackles

5 at Baltimore Ravens, Nov 25, 2018 4 at Kansas City Chiefs, Dec 30, 2018 2 vs. Kansas City Chiefs, Dec 02, 2018 ...2 more at 2.

Passes Defensed 1 vs. Denver Broncos, Dec 24, 2018

Fumble Recoveries 1 vs. Kansas City Chiefs, Dec 02, 2018
Special Teams Tackles 2 at Cincinnati Bengals, Dec 16, 2018
1 at Arizona Cardinals. Nov 18, 2018







2018 GAME-BY-GAME REGULAR-SEASON STATISTICS (RAIDERS)

					1	ACKL	ES			IN	TERCE	PTI	ONS	3	FU	MBLI	S			ST			MIS	C		
DATE	OPPONENT	P/S	TK	S	A SK	YDS	TFL	YDS	QBH	NO	YDS	LG	TD	PD	FF	FR Y	DS	TK	S	Α	FF	FR	S	Α	W/L	SCORE
09/10	Rams										INA	CTIV	Ε												L	13-33
09/16	at Broncos										INA	CTIV	Ε												L	19-20
09/23	at Dolphins										INA	CTIV	Ε												L	20-28
09/30	Browns								DI	D NO	T PLAY	(NC	N-IN	JJUF	Y)										W	45-42+
10/07	at Chargers										INA	CTIV	Ε												L	10-26
10/14	Seahawks										INA	CTIV	Ε												L	3-27
10/28	Colts	Р	2	2	0.0	0.0	0	0	0	0	0	0	0	0	0	0	0	0	0	0	0	0	0	0	L	28-42
11/01	at 49ers	P	0	0	0.0	0.0	0	0	0	0	0	0	0	0	0	0	0	0	0	0	0	0	0	0	L	3-34
11/11	Chargers	P	2	1	1 0.0	0.0	0	0	0	0	0	0	0	0	0	0	0	0	0	0	0	0	0	0	L	6-20
11/18	at Cardinals	Р	0	0	0.0	0.0	0	0	0	0	0	0	0	0	0	0	0	1	0	1	0	0	0	0	W	23-21
11/25	at Ravens	S	5	2	3 0.0	0.0	0	0	0	0	0	0	0	0	0	0	0	0	0	0	0	0	0	0	L	17-34
12/02	Chiefs	S	2	1	1 0.0	0.0	0	0	0	0	0	0	0	0	0	1	0	0	0	0	0	0	0	0	L	33-40
12/09	Steelers	P	1	1	0.0	0.0	0	0	0	0	0	0	0	0	0	0	0	0	0	0	0	0	0	0	W	24-21
12/16	at Bengals	Р	1	0	1 0.0	0.0	0	0	0	0	0	0	0	0	0	0	0	2	0	2	0	0	0	0	L	16-30
12/24	Broncos	S	0	0	0.0	0.0	0	0	0	0	0	0	0	1	0	0	0	0	0	0	0	0	0	0	W	27-14
12/30	at Chiefs	Р	4	3	1 0.0	0.0	0	0	0	0	0	0	0	0	0	0	0	0	0	0	0	0	0	0	L	3-35
2018 TO	OTALS	10-3	17	10	7 0.0	0.0	0	0	0	0	0	0	0	1	0	1	0	3	0	3	0	0	0	0	4-12	

^{⊥ -} Overtime

2019 GAME-BY-GAME REGULAR-SEASON STATISTICS (RAIDERS)

						T/	ACKLE	S				INTE	RCEP	TIO	NS	F	UN	IBLES				ST			MIS	C		
DATE	OPPONENT	P/S	TK	S	Α	SK	YDS 1	ΤL	YDS	QBH	N	0 Y	DS LO	G TI) PI) FI	F	R YD	S 1	κ	S	Α	FF	FR	S	Α	W/L	SCORE
09/09	Broncos											D	ID NO	PL/	ŀΥ												W	24-16
09/15	Chiefs											D	ID NO	PL/	١Y												L	10-28
09/22	at Vikings											D	ID NO	PL/	١Y												L	14-34
09/29	at Colts											PR/	ACTICE	SQI	JAD												W	31-24
10/06	Bears											PR/	ACTICE	SQI	JAD												W	24-21
10/20	at Packers											PR/	ACTICE	SQI	JAD												L	24-42
10/27	at Texans											PR/	ACTICE	SQI	JAD												L	24-27
11/03	Lions											PR/	ACTICE	SQI	JAD												W	31-24
11/07	Chargers											PR/	ACTICE	SQI	JAD												W	26-24
11/17	Bengals											PR/	ACTICE	SQI	JAD												W	17-10
11/24	at Jets											PR/	ACTICE	SQI	JAD												L	3-34
12/01	at Chiefs											PR/	ACTICE	SQI	JAD												L	9-40
12/08	Titans											PR/	ACTICE	SQI	JAD												L	21-42
12/15	Jaguars	Р	0	0	0	0.0	0.0	0	0	0		0	0	0	0	0 ()	0	0	0	0	0	0	0	0	0	L	16-20
12/22	at Chargers	Р	0	0	0	0.0	0.0	0	0	0		0		_		0 ()	0	0	0	0	0	0	0	0	0	W	24-17
12/29	at Broncos											PR/	ACTICE	SQI	JAD												L	15-16
2019 TO	TALS	2-0	n	n	n	0.0	0.0	n	n	0		n	n	n	n	n r	1	n	n	n	n	n	n	n	n	n	7-9	

2020 GAME-BY-GAME REGULAR-SEASON STATISTICS (RAIDERS)

					1	TACKI	LES			1	NTER	CEP	TIONS		FUMI	BLES		5	T		MIS	SC		
DATE	OPPONENT P	/S	TK	S A	SK	YDS	TFL	YDS	QBH	NO) YD	S LO	G TD I	PD I	FF FR	YDS	TK	S	A F	F FR	S	Α	W/L	SCORE
09/13	at Panthers										NOT	ON F	ROSTEF	1									W	34-30
09/21	Saints										NOT	ON F	ROSTER	ì									W	34-24
09/27	at Patriots										NOT	ON F	ROSTEF	ł									L	20-36
10/04	Bills										NOT	ON F	ROSTER	ì									L	23-30
10/11	at Chiefs										NOT	ON F	ROSTER	ì									W	40-32
10/25	Buccaneers										NOT	ON F	ROSTEF	1									L	20-45
11/01	at Browns										NOT	ON F	ROSTER	ì									W	16-6
11/08	at Chargers										NOT	ON F	ROSTER	ì									W	31-26
11/15	Broncos										NOT	ON F	ROSTEF	1									W	37-12
11/22	Chiefs										NOT	ON F	ROSTER	ì									L	31-35
11/29	at Falcons										NOT	ON F	ROSTER	ì									L	6-43
12/06	at Jets										NOT	ON F	ROSTEF	ł									W	31-28
12/13	Colts										NOT	ON F	ROSTEF	1									L	27-44
12/17	Chargers										NOT	ON F	ROSTER	ì									L	27-30+
12/26	Dolphins										NOT	ON F	ROSTER	ì									L	25-26
01/03	at Broncos										NOT	ON F	ROSTEF	1									W	32-31
2020 T	DTALS		0	0 0	0.0	0.0	0	0	0	1	0	0	0 0	0	0 0	0	0	0	0	0 0	0	0	8-8	

^{+ -} Overtime





AP AP AP '18 '19

OUENTON NELSON: SELECTED BY THE COLTS IN THE FIRST ROUND (SIXTH OVERALL) OF THE 2018 NFL DRAFT.



6-5 · 330 LRS (4TH YEAR WITH THE COLTS) **RORN: 3/19/96**



4TH-AND-SHORT

- 3x First Team All-Pro selection. First player in franchise history to earn First Team All-Pro honors in his first three seasons, and only the fifth NFL player since the 1970
- 3x Pro Bowl selection. He is only the third player in team history to earn Pro Bowl honors his first three seasons (Andrew Luck, Alan Amechel.
- In his first three seasons, he has started all 48 games he's appeared in.
- From 2018-20, he was part of an offensive line that allowed the second-fewest sacks.
- Has volunteered at the Colts Youth Football Camp, Uniform Blitz, annual Playground Build, a visit to Simon Cancer Center and Caroling at Riley Hospital for Children.

DOWN THE STRETCH

Favorite football memory: Playing in the LSU game. That was our last game at Notre Dame and we capped it off by winning. It was a great game.

Who is someone you look up to: My father and my brother.

What did you want to be growing up: I think I wanted to be a basketball player at first. Then, as I got older, I realized football was my true calling.

What is a superpower you'd like to have: Laser vision

Favorite TV show: "Game of Thrones"

Hobbies outside of football: Fishing

Pregame ritual: I usually just go out on the field and stretch, warmup and walk through some plays. I walk through my footwork and do some pass sets. Then I am game ready.

Bucket list: I want to go see Europe.

Mentors: My position coach at Notre Dame, Coach Hiestand, Nick Martin and Ronnie Stanley. They were all big mentors and teachers for me that taught me a lot.

When did you face adversity: I would say my freshman year in college dealing with the academics at Notre Dame and with going to another level of football. It was a hard transition, but one that was awesome for me.





GUARD





3X FIRST TEAM ALL-PRO

Nelson was named Associated Press First Team All-Pro for the third consecutive season in 2020. Nelson became the first player in franchise history to be selected Associated Press First Team All-Pro in his first three seasons. He also became the first offensive lineman and the fifth player since the 1970 NFL/AFL merger to be named Associated Press First Team All-Pro in his first three seasons, joining Barry Sanders, Keith Jackson, Lawrence Taylor and Earl Campbell. Nelson is the first Colts player to earn Associated Press First Team All-Pro honors in three consecutive seasons since Peyton Manning (2003-05). He has the most total All-Pro selections and the most First Team All-Pro selections by a guard in franchise history.



FIRST TIME SINCE 1965

Nelson and teammate Darius Leonard were both named AP First Team All-Pro in 2018, Nelson and Leonard joined Pro Football Hall of Famers Dick Butkus and Gale Sayers (Chicago, 1965) as the second pair of rookie teammates to be selected First Team All-Pro since the Associated Press started selecting All-Pro teams in 1940. Nelson started all 16 games at left guard and played all 1,136 of the Colts' offensive snaps in 2018. He was part of an offensive line that allowed the fewest sacks in the NFL (18.0) and had the lowest sacks allowed per pass attempt rate (2.7 percent). Nelson assisted with an offense that ranked in the top-10 in points per games (27.1, fifth), yards per game (386.2, seventh) and passing yards per game (278.8, sixth). From Weeks 5-12, quarterback Andrew Luck attempted 239 passes without being sacked, which was the thirdlongest streak in NFL history. Nelson also helped pave the way for running back Marlon Mack to register four 100vard rushing games in 2018.



ROOKIE OF THE MONTH

In 2018, Nelson was named NFL Offensive Rookie of the Month for the month of October. He became the first guard in NFL history and the seventh offensive lineman overall to win Rookie of the Month honors. In Weeks 5-8, Indianapolis scored 30 or more points in three straight games for the first time since 2010. Nelson provided protection for Andrew Luck, who was sacked only one time in October. In Weeks 7 and 8, the Colts rushed for over 200 yards in two straight games for the first time in the same season since 1985.



BORN FOR THE BIG STAGE

Nelson has always been big. He was born at 10 pounds and 10 ounces and continued growing from there. He was so big that when he played Pop Warner football, he played with kids two years older than him and was forced to lose 20 pounds before each season. Nelson was referenced by his Notre Dame teammates as a refrigerator.



NFL HIGHLIGHTS

- Has started all 48 games he has played in during his three seasons with the Colts. Has started three postseason contests.
- Earned Associated Press First Team All-Pro and PFWA All-NFL Team honors after he started all 16 games in 2020 and helped the offensive line allow zero sacks in four different games. He was selected to his third consecutive Pro Bowl. In Week 6 vs. Cincinnati, he helped block for Philip Rivers, who threw for a season-best 371 yards. In Week 14 at Las Vegas, he helped the offense allow zero sacks and the offense rush for 212 yards. In Week 17 vs. Jacksonville, he helped pave the way for Jonathan Taylor who rushed for a franchise-record 253 yards. Started one postseason game and helped the offensive line allow no sacks.
- Started all 16 games at left guard in 2019 and helped Marlon Mack become the first Colts 1,000-yard single-season rusher since 2016. In Week 1, he helped Mack rush for a career-high 174 yards. It was the most by a Colts running back since Dominic Rhodes rushed for 177 yards against Atlanta in 2001. In Week 11 vs. Jacksonville, he helped the Colts rush for 264 yards, which was the 12th-highest total in team history and the





GUARD





NFL HIGHLIGHTS CONT...

most for the Colts since 11/21/04 against Chicago (275).

- In 2019, was named First Team All-Pro by both the Associated Press and Sporting News for the second consecutive season. Nelson became the first player in franchise history to be selected Associated Press First Team All-Pro in his first two seasons. He also became the first offensive lineman and the seventh player since the 1970 NFL/AFL merger to be named Associated Press First Team All-Pro in his first two seasons, joining Devin Hester, Barry Sanders, Keith Jackson, Eric Dickerson, Lawrence Taylor and Earl Campbell.
- He was also selected to the Pro Bowl for the second consecutive season. Nelson became just the fifth player in team history to earn Pro Bowl honors in his first two seasons, joining Andrew Luck, Edgerrin James, Marshall Faulk and Alan Ameche. He also became the first offensive lineman in the NFL to do it in his first two seasons since Zack Martin and was the first Colts player to be selected to back-to-back Pro Bowls since T.Y. Hilton following the 2016 and 2017 seasons.
- Named to the 2019 PFWA All-NFL and All-AFC teams.
- Started all 16 games in 2018 at left guard. Was part of an offensive line that ranked first in the NFL for the fewest sacks allowed. He was one of five rookies to start Week 1 vs. Cincinnati for the Colts. Also helped protect Andrew Luck during a 464-vard, four touchdown performance in Week 4 vs. Houston, In Weeks 7 and 8. he started both games and helped the Colts rush for over 200 yards in back-to-back games, which was the first time in the same season since 1985. Was part of an offensive line that didn't allow a sack in five straight games, which tied the New York Giants (2010) and Tennessee Titans (2008) for the third-longest streak since 1982. He was named to his first Pro Bowl and was the first rookie Colts offensive lineman to make the Pro Bowl since 1983 when Chris Hinton did it. Started two postseason games and helped the Colts rush for a postseason franchise-record 200 yards during the AFC Wild Card weekend.
- Nelson was named AP First-Team All-Pro. Nelson and Darius Leonard joined Alan Ameche (1955), Milt Davis (1957) and Edgerrin James (1999) as the only Colts rookies to be selected AP First Team All-Pro. Leonard and Nelson became the first rookie tandem to be named AP First Team All-Pro since Dick Butkus and Gale Sayers (Chicago) did it in 1965.
- Nelson was named to the Sporting News All-Pro Team as well as the PFWA All-NFL, All-AFC and All-Rookie Teams.

COLLEGE HIGHLIGHTS

- Started 36-of-37 career games at Notre Dame at left guard.
- As a senior in 2017, named a unanimous All-America selection
- Earned Second Team All-America honors from The Associated Press and Sports Illustrated in 2016.

COLLEGE HIGHLIGHTS CONT...

- Surrendered just 3.0 sacks, none in the last two years, and four quarterback hits, two in the last two years, in 2,474 career snaps.
- As a team captain in 2017, started all 13 games at left guard and helped win the program's first Citrus Bowl appearance by defeating LSU, 21-17.
- Became the 34th unanimous All-American in Notre Dame history, the first Irish offensive lineman to earn such an honor since tackle Aaron Taylor in 1993 and Notre Dame's sixth-ever unanimous All-American offensive lineman.
- Named First Team All-America by the Football Writers Association of America, *The Sporting News*, The Walter Camp Football Foundation, The Associated Press and the American Football Coaches Association (AFCA).
- Was one of three finalists for the Outland Trophy, an award given to the nation's top interior lineman.
- Named Notre Dame's 2017 Monogram Club Most Valuable Player after spearheading an offensive line that won the Joe Moore Award as college football's most outstanding offensive line.
- Surrendered zero sacks, one quarterback hit and three quarterback hurries in 883 offensive snaps.
- Started all 12 games at left guard in 2016 and was named Notre Dame Offensive Lineman of the Year.
- Was part of an offensive line that paved the way for 417.6 total vards per game.
- Started 11-of-12 games at left guard in 2015 on an offensive line which was a finalist for the inaugural Joe Moore Award.
- Assisted the Irish to a 10-3 record and an apppearance in the Fiesta Bowl vs. Ohio State.
- Part of an offensive line that helped the Irish average 5.63 rushing yards per carry (eighth-best in the FBS) – a modern (post WWII) school record.
- The Irish ranked 27th nationally in total offense, averaging 466.4 yards per game, its third-best mark since setting a school record in 1970 by averaging 510.5 yards per game.
- Spent his 2014 freshman season on the scout team and did not see the field.



GUARD





PERSONAL

- Attended Red Bank Catholic (N.J.) High School and garnered Second Team All-America honors from USA Today and MaxPreps in 2013. Also named an Honorable Mention All-America selection by Parade Prep.
- Named to USA Today American Family Insurance All-USA New Jersey team for 2013.
- . Selected to MSG Varsity all-New Jersey squad.
- Played in the U.S. Army All-American Bowl in San Antonio.
- In 2013, his team finished 9-1 and averaged 279.0 rushing yards and 43.5 points per game.
- . Registered 61 tackles and 3.0 sacks on defense.
- Named to MaxPreps Junior All-America 2012 second team.
- Helped Red Bank earn a New Jersey state title in 2012 after registering 42 tackles and 7.0 sacks en route to earning second-team all-state honors from the Newark Star-Ledger.
- Also assisted with an offense that averaged 38 points and 341.0 yards per game on offense in 2012.
- Participated in the NFL's My Cause My Cleats initiative and represented The Andrew Weishar Foundation (2018-19).
- In 2020, he participated in many Colts community initiatives, including three mobile pantry distributions and attending a Marion County Juvenile Detention Center activation event.
- Volunteered at numerous community events with the Colts in 2019, including the Colts Youth Football Camp, Uniform Blitz, annual Playground Build, Team Smile, a visit to Simon Cancer Center and Caroling at Riley Hospital for Children.
- · A native of Red Bank, N.J.

		QUENT	TON N	ELSON'S - NFL REGULAR SEASON STATISTICS
DATE	TEAM	GP	GS	
2018	Colts	16	16	
2019	Colts	16	16	
2020	Colts	16	16	
TOTAL	S	48	48	

		QUE	NTON	NELSON'S - NFL POSTSEASON STATISTICS
DATE	TEAM	GP	GS	
2018	Colts	2	2	
2020	Colts	1	1	
TOTAL	S	3	3	



GUARD

+ - Overtime

+ - Overtime





2018 GAME-BY-GAME REGULAR-SEASON STATISTICS (COLTS)

DATE	OPPONENT	P/S	W/L	SCORE
09/09	Bengals	S	L	23-34
09/16	at Washington	S	W	21-9
09/23	at Eagles	S	L	16-20
09/30	Texans	S	L	34-37+
10/04	at Patriots	S	L	24-38
10/14	at Jets	S	L	34-42
10/21	Bills	S	W	37-5
10/28	at Raiders	S	W	42-28
11/11	Jaguars	S	W	29-26
11/18	Titans	S	W	38-10
11/25	Dolphins	S	W	27-24
12/02	at Jaguars	S	L	0-6
12/09	at Texans	S	W	24-21
12/16	Cowboys	S	W	23-0
12/23	Giants	S	W	28-27
12/30	at Titans	S	W	33-17
2018 TO	OTALS	16-16	10-6	

2019 GAME-BY-GAME REGULAR-SEASON STATISTICS (COLTS)

DATE	OPPONENT	P/S	W/L	SCORI
09/08	at Chargers	S	L	24-30+
09/15	at Titans	S	W	19-17
09/22	Falcons	S	W	27-24
09/29	Raiders	S	L	24-31
10/06	at Chiefs	S	W	19-13
10/20	Texans	S	W	30-23
10/27	Broncos	S	W	15-13
11/03	at Steelers	S	L	24-26
11/10	Dolphins	S	L	12-16
11/17	Jaguars	S	W	33-13
11/21	at Texans	S	L	17-20
12/01	Titans	S	L	17-31
12/08	at Buccaneers	S	L	35-38
12/16	at Saints	S	L	7-34
12/22	Panthers	S	W	38-6
12/29	at Jaguars	S	L	20-38
2019 TO	TALS	16-16	7-9	

2020 GAME-BY-GAME REGULAR-SEASON STATISTICS (COLTS)

DATE	OPPONENT	P/S	W/L	SCORE
09/13	at Jaguars	S	L	20-27
09/20	Vikings	S	W	28-11
09/27	Jets	S	W	36-7
10/04	at Bears	S	W	19-11
10/11	at Browns	S	L	23-32
10/18	Bengals	S	W	31-27
11/01	at Lions	S	W	41-21
11/08	Ravens	S	L	10-24
11/12	at Titans	S	W	34-17
11/22	Packers	S	W	34-31+
11/29	Titans	S	L	26-45
12/06	at Texans	S	W	26-20
12/13	at Raiders	S	W	44-27
12/20	Texans	S	W	27-20
12/27	at Steelers	S	L	24-28
01/03	Jaguars	S	W	28-14
2020 TO	TALS	16-16	11-5	
+ - Overti	me			

GUARD





2018 GAME-BY-GAME POSTSEASON STATISTICS (COLTS)

DATE	OPPONENT	P/S	W/L	S
01/05	at Texans	S	W	1
01/12	at Chiefs	S	L	1
2018 T	OTALS	2-2	1-1	

2020 GAME-BY-GAME POSTSEASON STATISTICS (COLTS)

DATE	OPPONENT	P/S	W/L	SCO
01/09	at Bills	S	L	24-
2020 T	OTALS	1-1	0-1	



61 CARTER O'DONNELL

TACKLE



CARTER O'DONNELL: ORIGINALLY SIGNED BY THE COLTS AS AN UNDRAFTED FREE AGENT ON APRIL 29, 2020.



6-5 * 305 LBS NFL EXP: 1 (2ND YEAR WITH THE COLTS) BORN: 12/23/98



COLLEGE: ALBERTA

4TH-AND-SHORT

- Spent the entire 2020 season on the Indianapolis practice squad.
- Earned First Team All-Canadian honors in 2019 and Second Team All-Canadian honors in 2018.
- Ranked the No. 3 prospect going into the 2020 CFL Draft.

DOWN THE STRETCH

What is on your bucket list: I want to hunt a big moose.

What is the best advice you've been given: Be patient and persistent

Who is your mentor: Chris Morris

What is your favorite food: BBQ ribs

Who is your favorite artist: Kenny Chesney

What is your favorite vacation spot: Fish camp

What is your favorite TV show: "The Office"

What is your favorite movie: "John Wick"

What are your pet peeves: People not saying bless you when they sneeze

What is one thing you can't live without: Ketchup

What are your hobbies off the field: I love to hunt and fish

61 CARTER O'DONNELL

U

NFL HIGHLIGHTS

• Spent the entire 2020 season on the Colts practice squad.

COLLEGE HIGHLIGHTS

- Played four seasons at the University of Alberta in Canada and earned First Team All-Canadian honors in 2019 and Second Team All-Canadian honors in 2018.
- He was a Canada West All-Star in 2018 and 2019.
- In 2019, he helped the Alberta offense average 399 yards of total offense and 5.2 yards per rush.
- He was one of two U Sports players invited to the East-West Shrine Bowl.

PERSONAL

- Attended Lindsay Thurber Comprehensive High School in Red Deer, Alberta.
- Heading into the 2020 CFL Draft, he was ranked the No. 3 prospect in Canada.
- He also played baseball and was a championship wrestler in high school.
- Was an education student with a major in chemistry and minor in physics.
- In 2020, he volunteered at three Colts' mobile pantry distributions as well as at the Colts' Election Day initiative, which included passing out masks, stickers and shirts.
- A native of Red Deer, Alberta.

ADDITIONAL TRANSACTIONS

- Signed by Indianapolis to a reserve/future contract on January 10, 2021.
- Signed to the Colts practice squad on September 6, 2020.
- · Waived by Indianapolis on September 5, 2020.
- Signed by the Colts as an undrafted free agent on April 29, 2020.

		CARTE	R O'D	ONNELL'S - NFL REGULAR SEASON STATISTICS
DATE	TEAM	GP	GS	
2020	Colts	0	0	
TOTAL	S	0	0	

		CART	TER C	D'DONNELL'S - NFL POSTSEASON STATISTICS
DATE	TEAM	GP	GS	
2020	Colts	0	0	
TOTAL	S	0	0	

61 CARTER O'DONNELL

U

2020 GAME-BY-GAME REGULAR-SEASON STATISTICS (COLTS)

DATE	OPPONENT	P/S		W/L	SCORE
09/13	at Jaguars		PRACTICE SQUAD	L	20-27
09/20	Vikings		PRACTICE SQUAD	W	28-11
09/27	Jets		PRACTICE SQUAD	W	36-7
10/04	at Bears		PRACTICE SQUAD	W	19-11
10/11	at Browns		PRACTICE SQUAD	L	23-32
10/18	Bengals		PRACTICE SQUAD	W	31-27
11/01	at Lions		PRACTICE SQUAD	W	41-21
11/08	Ravens		PRACTICE SQUAD	L	10-24
11/12	at Titans		PRACTICE SQUAD	W	34-17
11/22	Packers		PRACTICE SQUAD	W	34-31+
11/29	Titans		PRACTICE SQUAD	L	26-45
12/06	at Texans		PRACTICE SQUAD	W	26-20
12/13	at Raiders		PRACTICE SQUAD	W	44-27
12/20	Texans		PRACTICE SQUAD	W	27-20
12/27	at Steelers		PRACTICE SQUAD	L	24-28
01/03	Jaguars		PRACTICE SQUAD	W	28-14
2020 TO	DTALS	0-0		11-5	

2020 GAME-BY-GAME POSTSEASON STATISTICS (COLTS)

DATE	OPPONENT	P/S		W/L	SCORE
01/09	at Bills		PRACTICE SQUAD	L	24-27
2020 TO	OTALS	0-0		0-1	





GEORGE ODUM: SIGNED BY THE COLTS AS AN UNDRAFTED FREE AGENT ON MAY 1, 2018.



6-1 * 202 LBS NFL EXP: 4 (4TH YEAR WITH THE COLTS) BORN: 11/3/93



COLLEGE: CENTRAL ARKANSAS

4TH-AND-SHORT

- In his first three seasons, he recorded 60 tackles (45 solo), 1.0 tackle for loss, two passes defensed, one interception, three forced fumbles, one fumble recovery and 35 special teams stops in 48 games (three starts)
- 1x Associated Press First Team All-Pro (2020).
- 1x PFWA All-NFL team (2020).
- Led NFL in special teams tackles (20) in 2020.

DOWN THE STRETCH

Hobbies off the field: Well I like trying to find new things to do. Over this last break I was looking at an old house I could buy and fix up. Normally what I do is buy and sell cars. I go fishing a lot. I really like to hoop but I am not going to do that in season.

Pregame ritual: Every day before the game I go walk around the town to get a feel of it and how it is going to feel outside. Right before that game I take two to three minutes to pray before I go out. When we go out I go out to the end zone and give thanks to God because you never know how long you are going to be able to play.

Bucket list: I want to say I took care of my own kids and I want to be the best possible role model I can be.

Favorite TV network: Cartoon Network

Favorite Movie: "8-Mile" or "Lord of the Rings"

Favorite artist: Migos

When you overcame adversity: I would say making the 53-man roster with all these big names in front of me. You never know if you are going to make it. I went through so much in my head, counting the numbers and it didn't look like I was going to make it at all. But I am here now.

SAFETY





FROM UNDRAFTED TO ALL-PRO

After signing with the Colts as an undrafted free agent in 2018, Odum has developed into one of the best special-teamers in the NFL. He capped off his third season by being named Associated Press First Team All-Pro. Odum saw action in all 16 games in 2020 and finished with a league-leading 20 special teams tackles and one forced fumble. He tied for the fifth-most special teams tackles by a Colts player in a single season since 1994. Since entering the NFL in 2018, Odum's 35 special teams stops are tied for the third-most in the NFL.



NFL HIGHLIGHTS

- In three seasons with the Colts, has played in 48 games (three starts) and compiled 60 tackles (45 solo), 1.0 tackle for loss, two passes defensed, one interception, three forced fumbles, one fumble recovery and 35 special teams stops. Has appeared in three postseason games and recorded two solo tackles, 1.0 tackle for loss and two special teams tackles.
- Earned Associated Press First Team All-Pro and PFWA All-NFL team honors after he appeared in all 16 games in 2020 and had one tackle, a league-leading 20 special teams stops and one forced fumble. In Week 4 at Chicago, he tallied a single-game career-high six special teams stops. In Week 16 at Pittsburgh, he tallied a special teams stop for the fourth consecutive game. He was one of six players in 2020 to do so. In Week 17 vs. Jacksonville, he registered one special teams stop. It was his fifth consecutive game with at least one special teams stop and he became just the seventh player in franchise history to register at least 20 special teams tackles in a single season (since 1994) and tied Derwin Gray (20 in 1995) and Robert Mathis (20 in 2005) for the fifth-most special teams tackles by a Colts player in a single season (since 1994). Saw action in one postseason contest and registered one special teams stop.
- In 2019, he appeared in all 16 games (one start) and tallied 31 tackles (26 solo), two forced fumbles, six special teams tackles and one fumble recovery on a muffed punt. In Week 5 at Kansas City, he had a career-high six solo tackles and his first career forced fumble. In Week 13 vs. Tennessee, he had three tackles (two solo), half a sack and one special teams tackle. In Week 14 at Tampa Bay, he recorded five solo tackles and one forced fumble.
- Appeared in all 16 games (two starts) in 2018 and collected 28 tackles (19 solo), 1.0 tackle for loss, one

JERSEY RETIRED

Odum was honored in 2018 at his high school, Millington

Central (Tenn.) High School, when they retired the No. 5 jersey he wore during his time there. He became the fifth football player to have his jersey retired. While at Millington Central, Odum played safety, wide receiver and even returned kicks.



NFL HIGHLIGHTS CONT...

interception, two passes defensed and nine special teams stops. In Week 11 vs. Tennessee, he made his first career start and had six tackles (four solo) and 1.0 tackle for loss. In Week 15 vs. Dallas, he recorded his first career interception and added five solo tackles and one pass defensed. In Week 16 vs. the New York Giants, he tied for the team high in tackles with nine. Appeared in one postseason game and totaled one solo tackle and one special teams stop.

COLLEGE HIGHLIGHTS

- Played in 48 games (39 starts) at Central Arkansas from 2013-17 at outside linebacker and defensive back.
- Totaled 350 tackles (223 solo), 29.0 tackles for loss, 6.5 sacks, 13 passes defensed, two interceptions (one returned for a touchdown), six forced fumbles, four fumble recoveries and three blocked kicks. Also registered three career punt returns for 69 yards and one touchdown.
- Named the Southland Conference Defensive Player of the Week four times in his career and led the team in tackles in his final two seasons (2016-17).
- In 2017, named SLC Defensive Player of the Year and was a First Team All-SLC selection after compiling 120 tackles (78 solo), 8.0 tackles for loss, 4.0 sacks, two passes defensed, one forced fumble and one fumble recovery. Also named to the 2017 STATS FCS All-America team.
- Started all 13 games in 2016 at outside linebacker and was named a First Team All-SLC choice after tallying 86 tackles (58 solo), 7.5 tackles for loss, 2.5 sacks, four passes defensed, one interception (returned for a touchdown), four forced fumbles, two fumble recoveries and two blocked kicks.
- In 2015, started all 11 games and compiled 67 tackles (41 solo), 5.5 tackles for loss, three passes defensed and one fumble recovery.
- Appeared in 12 games (three starts) at defensive back in 2014 and finished with 77 tackles (46 solo), 8.0 tackles for loss, four passes defensed, one interception, one forced fumble and one blocked kick. Also returned a punt for a touchdown.
- Redshirted in 2013 as a true freshman.

30 GEORGE **ODUM**

SAFETY



PERSONAL

- Attended Millington Central (Tenn.) High School, where he was a two-time AAA-6A All-Region selection.
- Selected to play in the 2012 Tennessee vs. Kentucky National Guard All-Star Game and the 2012 AutoZone Liberty Bowl All-Star Game.
- Also competed in track & field where he was a twotime sectional qualifier in sprints and the triple jump.
- Participated in the NFL's My Cause My Cleats initiative and represented Wheeler Mission Ministries (2020), United Way of Central Arkansas (2019) and United Way (2018)
- Volunteered in the annual Colts Playground Build in 2019.
- · A native of Millington, Tenn.

	GEORGE ODUM'S - NFL REGULAR SEASON STATISTICS																									
	TACKLES												ITERC	EPT	ION	s	FL	JMB	LES			ST			MI	SC
DATE	TEAM	GP	GS	TK	S	Α	TFL	YDS	SK	YDS	QBH	NO	YDS	LG	TD	PD	FF	FR	YDS	TK	S	Α	FF	FR	S	Α
2018	Colts	16	2	28	19	9	1	1	0.0	0.0	0	1	14	14	0	2	0	0	0	9	3	6	0	0	0	0
2019	Colts	16	1	31	26	5	0	0	0.0	0.0	1	0	0	0	0	0	2	0	0	6	4	2	0	1	0	0
2020	Colts	16	0	1	0	1	0	0	0.0	0.0	0	0	0	0	0	0	0	0	0	20	14	6	1	0	0	0
TOTAL	S	48	3	60	45	15	1	1	0.0	0.0	1	1	14	14	0	2	2	0	0	35	21	14	1	1	0	0

	GEORGE ODUM'S - NFL POSTSEASON STATISTICS																									
DATE	TEAM	G	o GS	тк	TACKLES INTERCEPTIONS FUMBLES ST														FR	MI:						
2018	Colts		2 0	2	2	0	1	2	0.0	0.0	0	0	0	0	0	0	0	0	0	1	0	1	0	0	0	0
2020	Colts		1 0	0	0	0	0	0	0.0	0.0	0	0	0	0	0	0	0	0	0	1	0	1	0	0	0	0
TOTAL	S		3 0	2	2	0	1	2	0.0	0.0	0	0	0	0	0	0	0	0	0	2	0	2	0	0	0	0

SINGLE-GAME HIGHS: DEFENSIVE

Total Tackles 9 vs. New York Giants, Dec 23, 2018 6 at Kansas City Chiefs, Oct 06, 2019

...1 more at 6.

Passes Defensed 1 at Tennessee Titans, Dec 30, 2018

...1 more at 1.

Forced Fumbles 1 at Tampa Bay Buccaneers, Dec 08, 2019

...1 more at 1.

Tackles For Loss 1 vs. Tennessee Titans, Nov 18, 2018 **Interceptions** 1 vs. Dallas Cowboys, Dec 16, 2018 Interception Return Yards Special Teams Tackles 14 vs. Dallas Cowboys, Dec 16, 2018 6 at Chicago Bears, Oct 04, 2020 4 vs. Green Bay Packers, Nov 22, 2020 3 at New York Jets, Oct 14, 2018

Special Teams Forced Fumbles 1 at Detroit Lions, Nov 01, 2020

Special Teams Fumble Recoveries 1 at Los Angeles Chargers, Sep 08, 2019

SINGLE-GAME HIGHS - POSTSEASON: DEFENSIVE

Total Tackles 1 at Kansas City Chiefs, Jan 12, 2019 Special Teams Tack

...1 more at 1.

Tackles For Loss 1 at Kansas City Chiefs, Jan 12, 2019

Special Teams Tackles 1 at Buffalo Bills, Jan 09, 2021

...1 more at 1.

30 GEORGE ODUM





2018 GAME-BY-GAME REGULAR-SEASON STATISTICS (COLTS)

			TACKLES					IN	TERC	EPT	ION	S	FU	MB	LES			ST			MIS	C					
DATE	OPPONENT	P/S	TK	S	Α	SK 1	/DS	TFL	YDS	QBH	NO	YDS	LG	TD	PD	FF	FR	YDS	TK	S	Α	FF I	FR	S	Α	W/L	SCORE
09/09	Bengals	Р	0	0	0	0.0	0.0	0	0	0	0	0	0	0	0	0	0	0	0	0	0	0	0	0	0	L	23-34
09/16	at Washington	Р	0	0	0	0.0	0.0	0	0	0	0	0	0	0	0	0	0	0	0	0	0	0	0	0	0	W	21-9
09/23	at Eagles	Р	0	0	0	0.0	0.0	0	0	0	0	0	0	0	0	0	0	0	0	0	0	0	0	0	0	L	16-20
09/30	Texans	Р	0	0	0	0.0	0.0	0	0	0	0	0	0	0	0	0	0	0	2	1	1	0	0	0	0	L	34-37+
10/04	at Patriots	P	0	0	0	0.0	0.0	0	0	0	0	0	0	0	0	0	0	0	0	0	0	0	0	0	0	L	24-38
10/14	at Jets	Р	0	0	0	0.0	0.0	0	0	0	0	0	0	0	0	0	0	0	3	2	1	0	0	0	0	L	34-42
10/21	Bills	Р	0	0	0	0.0	0.0	0	0	0	0	0	0	0	0	0	0	0	0	0	0	0	0	0	0	W	37-5
10/28	at Raiders	Р	0	0	0	0.0	0.0	0	0	0	0	0	0	0	0	0	0	0	1	0	1	0	0	0	0	W	42-28
11/11	Jaguars	Р	1	1	0	0.0	0.0	0	0	0	0	0	0	0	0	0	0	0	1	0	1	0	0	0	0	W	29-26
11/18	Titans	S	6	4	2	0.0	0.0	1	1	0	0	0	0	0	0	0	0	0	0	0	0	0	0	0	0	W	38-10
11/25	Dolphins	Р	0	0	0	0.0	0.0	0	0	0	0	0	0	0	0	0	0	0	0	0	0	0	0	0	0	W	27-24
12/02	at Jaguars	Р	0	0	0	0.0	0.0	0	0	0	0	0	0	0	0	0	0	0	0	0	0	0	0	0	0	L	0-6
12/09	at Texans	Р	2	2	0	0.0	0.0	0	0	0	0	0	0	0	0	0	0	0	0	0	0	0	0	0	0	W	24-21
12/16	Cowboys	Р	5	5	0	0.0	0.0	0	0	0	1	14	14	0	1	0	0	0	0	0	0	0	0	0	0	W	23-0
12/23	Giants	Р	9	4	5	0.0	0.0	0	0	0	0	0	0	0	0	0	0	0	0	0	0	0	0	0	0	W	28-27
12/30	at Titans	S	5	3	2	0.0	0.0	0	0	0	0	0	0	0	1	0	0	0	2	0	2	0	0	0	0	W	33-17
2018 TO	SIATO	16-2	28	19	q	0.0	0.0	1	1	n	1	14	14	n	2	n	n	n	q	3	6	n	n	n	n	10-6	

^{⊥ -} Overtime

2019 GAME-BY-GAME REGULAR-SEASON STATISTICS (COLTS)

					1	ACKL	IN	TERCI	PTI	ONS	8	FU	MBLE	S		9	ST			MIS	C					
DATE	OPPONENT	P/S	TK	S	A SK	YDS	TFL	YDS	QBH	NO	YDS	LG	TD	PD	FF	FR Y	DS	ΤK	S	A I	FF I	FR	S	Α	W/L	SCORE
09/08	at Chargers	Р	0	0	0.0	0.0	0	0	0	0	0	0	0	0	0	0	0	0	0	0	0	1	0	0	L	24-30+
09/15	at Titans	P	0	0	0.0	0.0	0	0	0	0	0	0	0	0	0	0	0	0	0	0	0	0	0	0	W	19-17
09/22	Falcons	P	0	0	0.0	0.0	0	0	0	0	0	0	0	0	0	0	0	1	1	0	0	0	0	0	W	27-24
09/29	Raiders	Р	0	0	0.0	0.0	0	0	0	0	0	0	0	0	0	0	0	0	0	0	0	0	0	0	L	24-31
10/06	at Chiefs	S	6	6	0.0	0.0	0	0	0	0	0	0	0	0	1	0	0	1	0	1	0	0	0	0	W	19-13
10/20	Texans	Р	5	4	1 0.0	0.0	0	0	0	0	0	0	0	0	0	0	0	1	1	0	0	0	0	0	W	30-23
10/27	Broncos	Р	1	0	1 0.0	0.0	0	0	0	0	0	0	0	0	0	0	0	0	0	0	0	0	0	0	W	15-13
11/03	at Steelers	Р	2	2	0.0	0.0	0	0	0	0	0	0	0	0	0	0	0	1	0	1	0	0	0	0	L	24-26
11/10	Dolphins	Р	4	1	3 0.0	0.0	0	0	1	0	0	0	0	0	0	0	0	0	0	0	0	0	0	0	L	12-16
11/17	Jaguars	Р	0	0	0.0	0.0	0	0	0	0	0	0	0	0	0	0	0	1	1	0	0	0	0	0	W	33-13
11/21	at Texans	Р	1	1	0.0	0.0	0	0	0	0	0	0	0	0	0	0	0	0	0	0	0	0	0	0	L	17-20
12/01	Titans	Р	2	2	0.0	0.0	0	0	0	0	0	0	0	0	0	0	0	1	1	0	0	0	0	0	L	17-31
12/08	at Buccaneers	Р	5	5	0.0	0.0	0	0	0	0	0	0	0	0	1	0	0	0	0	0	0	0	0	0	L	35-38
12/16	at Saints	Р	1	1	0.0	0.0	0	0	0	0	0	0	0	0	0	0	0	0	0	0	0	0	0	0	L	7-34
12/22	Panthers	Р	2	2	0.0	0.0	0	0	0	0	0	0	0	0	0	0	0	0	0	0	0	0	0	0	W	38-6
12/29	at Jaguars	Р	2	2	0.0	0.0	0	0	0	0	0	0	0	0	0	0	0	0	0	0	0	0	0	0	L	20-38
2019 TO	DTALS	16-1	31	26	5 0.0	0.0	0	0	1	0	0	0	0	0	2	0	0	6	4	2	0	1	0	0	7-9	

^{+ -} Overtime

2020 GAME-BY-GAME REGULAR-SEASON STATISTICS (COLTS)

						T	ACKI	.ES			IN	TERC	PT	ION	S	FU	MB	LES			ST			MIS	C		
DATE	OPPONENT	P/S	TK	S	Α	SK	YDS	TFL	YDS	QBH	NO	YDS	LG	TD	PD	FF	FR	YDS	TK	S	Α	FF	FR	S	Α	W/L	SCORE
09/13	at Jaguars	Р	0	0	0	0.0	0.0	0	0	0	0	0	0	0	0	0	0	0	0	0	0	0	0	0	0	L	20-27
09/20	Vikings	P	0	0	0	0.0	0.0	0	0	0	0	0	0	0	0	0	0	0	0	0	0	0	0	0	0	W	28-11
09/27	Jets	P	0	0	0	0.0	0.0	0	0	0	0	0	0	0	0	0	0	0	1	1	0	0	0	0	0	W	36-7
10/04	at Bears	P	0	0	0	0.0	0.0	0	0	0	0	0	0	0	0	0	0	0	6	4	2	0	0	0	0	W	19-11
10/11	at Browns	P	0	0	0	0.0	0.0	0	0	0	0	0	0	0	0	0	0	0	2	1	1	0	0	0	0	L	23-32
10/18	Bengals	P	0	0	0	0.0	0.0	0	0	0	0	0	0	0	0	0	0	0	1	0	1	0	0	0	0	W	31-27
11/01	at Lions	P	0	0	0	0.0	0.0	0	0	0	0	0	0	0	0	0	0	0	1	1	0	1	0	0	0	W	41-21
11/08	Ravens	P	1	0	1	0.0	0.0	0	0	0	0	0	0	0	0	0	0	0	0	0	0	0	0	0	0	L	10-24
11/12	at Titans	P	0	0	0	0.0	0.0	0	0	0	0	0	0	0	0	0	0	0	0	0	0	0	0	0	0	W	34-17
11/22	Packers	Р	0	0	0	0.0	0.0	0	0	0	0	0	0	0	0	0	0	0	4	2	2	0	0	0	0	W	34-31+
11/29	Titans	Р	0	0	0	0.0	0.0	0	0	0	0	0	0	0	0	0	0	0	0	0	0	0	0	0	0	L	26-45
12/06	at Texans	P	0	0	0	0.0	0.0	0	0	0	0	0	0	0	0	0	0	0	1	1	0	0	0	0	0	W	26-20
12/13	at Raiders	P	0	0	0	0.0	0.0	0	0	0	0	0	0	0	0	0	0	0	1	1	0	0	0	0	0	W	44-27
12/20	Texans	P	0	0	0	0.0	0.0	0	0	0	0	0	0	0	0	0	0	0	1	1	0	0	0	0	0	W	27-20
12/27	at Steelers	P	0	0	0	0.0	0.0	0	0	0	0	0	0	0	0	0	0	0	1	1	0	0	0	0	0	L	24-28
01/03	Jaguars	Р	0	0	0	0.0	0.0	0	0	0	0	0	0	0	0	0	0	0	1	1	0	0	0	0	0	W	28-14
2020 TO	TALS	16-0	1	0	1	0.0	0.0	0	0	0	0	0	0	0	0	0	0	0	20	14	6	1	0	0	0	11-5	

^{+ -} Overtime



30 GEORGE ODUM



						1	TACKL	ES			IN	TERC	EPT	ION	S	FU	IMB	LES		•	ST		ĺ	MIS	C		
DATE	OPPONENT	P/S	TK	S	Α	SK	YDS	TFL	YDS	QBH	NO	YDS	LG	TD	PD	FF	FR	YDS	TK	S	Α	FF	FR	S	Α	W/L	SCORE
01/05	at Texans	Р	1	1	0	0.0	0.0	0	0	0	0	0	0	0	0	0	0	0	1	0	1	0	0	0	0	W	21-7
01/12	at Chiefs	P	1	1	0	0.0	0.0	1	2	0	0	0	0	0	0	0	0	0	0	0	0	0	0	0	0	L	13-31
2018 TO	OTALS	2-0	2	2	0	0.0	0.0	1	2	0	0	0	0	0	0	0	0	0	- 1	0	1	0	0	0	0	1-1	

2020 GAME-BY-GAME POSTSEASON STATISTICS (COLTS)

						T	ACKL	.ES			IN	TERC	EPT	ION	S	FU	MB	LES	'		ST		ĺ	MIS	SC		
DATE	OPPONENT	P/S	TK	S	Α	SK	YDS	TFL	YDS	QBH	NO	YDS	LG	TD	PD	FF	FR	YDS	TK	S	Α	FF	FR	S	Α	W/L	SCORE
01/09	at Bills	Р	0	0	0	0.0	0.0	0	0	0	0	0	0	0	0	0	0	0	1	0	1	0	0	0	0	L	24-27
2020 TO	OTALS	1-0	0	0	0	0.0	0.0	0	0	0	0	0	0	0	0	0	0	0	1	0	1	0	0	0	0	0-1	

BOBBY OKEREKE

U

LINEBACKER (ch.kub.RFF.kee)

BOBBY OKEREKE: SELECTED BY THE COLTS IN THE THIRD ROUND (89TH OVERALL) OF THE 2019 NFL DRAFT.



6-2 · 235 LBS **NFL EXP:** 3 (3RD YEAR WITH THE COLTS) **BORN:** 7/29/96



COLLEGE: STANFORD

4TH-AND-SHORT

- In his first two seasons, he recorded 130 tackles (100 solo), 6.0 tackles for loss, 1.0 sack, eight passes defensed, one interception, two forced fumbles and three fumble recoveries in 30 games (16 starts).
- Is an Eagle Scout.
- Interned under former United States Secretary of State Condoleezza Rice.
- · A first-generation American.
- Performed in Carnegie Hall with his high school choir.

DOWN THE STRETCH

Bucket list: I want to go skydiving and bungee jumping.

Pregame ritual: I like to listen to music to get in the zone. Usually it is either hip hop or rap.

Nicknames: Bob, Robert and back home and in college people call me Wap. It originated from Fetty Wap when he was real popular.

Favorite artist: Juice Wrld and Chance the Rapper

What is one place you want to go: I want to go to Vegas. Miami and Hawaii.

Mentor: My dad and Coach Turley throughout my years of college.


What is one thing you can't live without: Headphones

Hobbies outside of football: I like music. I like being outdoors. I like camping, hiking and stuff like that.

Who was your favorite player growing up: LeBron James

Favorite team growing up: Phillies

Hidden talents: I am a great bass singer. I sang in my high school choir and I have a deep voice to sing that base. We sang a lot of ensembles.



BOBBY OKEREKE

C

LINEBACKER

A SCOUT'S HONOR

When Okereke was growing up in San Mateo, Calif. his mom wanted to get him involved in the community. "My mom put me in scouting around first grade because she probably wanted some structure in my life," Okereke said. Okereke started as a Cub Scout and started climbing the ranks and eventually spent eight years in the program to reach his current level as an Eagle Scout. "You have to fulfill the time allotment and there are all these different qualifications that you have to check off and get certain merit badges.

NFL HIGHLIGHTS

- Has appeared in 30 games (16 starts) in two seasons and has recorded 130 tackles (100 solo), 6.0 tackles for loss, 1.0 sack, eight passes defensed, one interception, two forced fumbles, three fumble recoveries, seven special teams tackles and one interception returned for a defensive two-point conversion. Has appeared in one postseason contest and recorded four tackles (three solo)
- Competed in 14 games (eight starts) in 2020 and tallied 72 tackles (57 solo), 4.0 tackles for loss, six passes defensed, one interception and two fumble recoveries. In Week 4 at Chicago, he tallied eight tackles (six solo) and 1.0 tackle for loss. In Week 5 at Cleveland, he led the team in tackles (10) and solo tackles (eight) while also adding one pass defensed and one interception. In Week 8 at Detroit, he recorded seven tackles (six solo) and a single-game career-high 2.0 tackles for loss. In Week 15 vs. Houston, he registered seven tackles (five solo), one pass defensed and a fumble recovery that sealed the victory. Appeared in one postseason game and recorded four tackles (three solo).
- in 2019, appeared in all 16 games (eight starts) and tallied 58 tackles (43 solo), 2.0 tackles for loss, 1.0 sack, two passes defensed, two forced fumbles, one fumble recovery, five special teams tackles and one interception returned for a defensive two-point conversion. Started his first career game in Week 3 vs. Atlanta and totaled eight tackles (six solo). In Week 11 vs. Jacksonville, he had two tackles (one solo) and one interception returned for a defensive two-point conversion. In Week 13 vs. Tennessee, he totaled three tackles (two solo), 1.0 sack and one forced fumble. In Week 16 vs. Carolina, he had a career-high nine solo tackles and one special teams stop.

COLLEGE HIGHLIGHTS

- Played in 51 career games and totaled 240 tackles (114 solo), 19.0 tackles for loss, 10.5 sacks, nine passes defensed, three forced fumbles, one interception (returned for a touchdown), one fumble recovery and one safety.
- Was named an All-PAC-12 honorable mention choice and a Lott IMPACT Trophy quarterfinalist in 2018 after recording 96 tackles (52 solo), 7.5 tackles for loss, 4.5 sacks, five passes defensed, two forced fumbles, one fumble recovery and one safety. Also served as a team captain.
- In 2017, he was named an All-PAC-12 honorable mention choice and appeared in all 14 games, making

AN OPPORTUNITY UNLIKE ANY OTHER

While Okereke was at Stanford making plays on the field and majoring in management, science and engineering, he heard about quite the opportunity. Matt Doyle, Stanford's director of football operations, talked to him about an internship so he decided to apply. The opportunity was to intern with former United States Secretary of State Condoleezza Rice. "Once I got it I was just ecstatic to be working in her office," Okereke said. He assisted her in a variety of roles, but was able to contribute to the KPMG project. "We brought in kids in the lower-socioeconomic area and brought them in to tour Stanford. We brought

them to the golf course and there was a scholarship attached with it." They still keep in touch to this day and Okereke is incredibly grateful for the opportunity. "It was amazing."



COLLEGE HIGHLIGHTS CONT...

- 96 tackles (48 solo), 7.5 tackles for loss, 4.0 sacks, one forced fumble and one interception (returned for a touchdown).
- Started all 13 games in 2016 and tallied 41 tackles (12 solo), 4.0 tackles for loss, 3.0 sacks and one pass defensed.
- In 2015, he appeared in 11 games, making seven tackles (two solo) and had one pass defensed.
- Redshirted the 2014 season as a true freshman.

PERSONAL

- Attended Foothill (Calif.) High School and played under Head Coach Doug Case.
- A four-time varsity letterwinner.
- A four-star recruit by Scout.com, Rivals.com, ESPN and 247Sports. Ranked as the 14th best recruit in California by Scout.com, 16th by Rivals.com and 17th by 247Sports and the nation's 10th best outside linebacker by Rivals.com and 247Sports.
- PrepStar All-America and National Football Foundation Scholar-Athlete Award winner (Orange County Chapter).
- 2014 Watkins Award winner and named 2014 Orange County Metro "40 under 40."
- 2013 Orange County Register All-West Coast "Fab 15" second-team, Los Angeles Times All-Area first-team, MaxPreps All-State Division II first team, Century League Player of the Year, All-Century League first team, All-CIF Southwest Division, All-County first-team and Foothill Knight of the Year.
- 2012 All-Century League first-team, All CIF-Southwest Division, Foothill Coaches' Award winner and Junior Scholar Athlete of the Year.
- 2011 Sophomore Varsity Rookie of the Year.
- 2010 Foothill Coaches' Award.
- Won the 2013 Century League Title.
- Recorded 162 career tackles, 9.0 sacks, four interceptions (two returned for touchdowns) and seven





58

BOBBY **OKEREKE**



LINEBACKER

PERSONAL CONT...

passes defensed.

- 2014 Semper Fidelis All-America Game West team's defensive MVP.
- His cousin, Amobi Okugo, played soccer at UCLA and plays as a midfielder and defender for the Austin Bold FC in the USL Championships league.
- Majored in management, science and engineering.
- · Working on master's degree in media studies.
- · Performed in Carnegie Hall with high school choir.
- Participated in the NFL's My Cause My Cleats initiative and represented kNOT TODAY (2020) and Active Minds (2019).
- In 2020, he participated in a Colts' mobile pantry distribution and attended a Marion County Juvenile Detention Center activation event.
- Volunteered at many community events with the Colts in 2019, including Colts Youth Football Camp, Uniform Blitz, annual Playground Build, Team Smile event and Lids for Kids event.
- First-generation American.
- Full name is Robert Nnanna Okereke and he was born in San Mateo, Calif.

		BOBB	Y OI	KEF	RE	(E	'S -	NFI	L R	EGI	JLA	R S	SEAS	SO	N S	ST <i>F</i>	λTI	S1	ICS							
DATE	TEAM	GP	GS	TK	S	Α		KLES		YDS	овн	NO NO	ITERC YDS						LES YDS	TK	S	ST A	FF	FR	MIS S	
2019	Colts	16	8	58	43	15	2	5	1.0	12.0	1	0	0	0	0	2	1	1	0	7	5	2	1	0	0	0
2020	Colts	14	8	72	57	15	4	8	0.0	0.0	1	1	7	7	0	6	0	2	0	0	0	0	0	0	0	0
TOTAL	S	30	16	130	100	30	6	13	1.0	12.0	2	1	7	7	0	8	1	3	0	7	5	2	1	0	0	0

		ВО	BBY	Ol	ΚE	R	EKI	E'S -	N	FL P	os	ΓSΕ	EAS	ON	ST	ΓAΤ	IS	TIC	cs							
							T,	ACKLE	S				NTERC					MB				ST			MIS	3C
DATE	TEAM	GP	GS	TK	S	Α	TFL	YDS	SK	YDS	QBH	NO	YDS	LG	TD	PD	FF	FR	YDS	TK	S	Α	FF	FR	S	Α
2020	Colts	1	0	4	3	1	0	0	0.0	0.0	0	0	0	0	0	0	0	0	0	0	0	0	0	0	0	0
TOTALS	3	1	0	4	3	1	0	0	0.0	0.0	0	0	0	0	0	0	0	0	0	0	0	0	0	0	0	0

SINGLE-GAME HIGHS: DEFENSIVE

	SINGLE-GAIVIE	HIGHS. DEFENSIVE	
Total Tackles	10 at Cleveland Browns, Oct 11, 2020 9 vs. Baltimore Ravens, Nov 08, 2020 1 more at 9.	Tackles For Loss	2 at Detroit Lions, Nov 01, 2020 1 vs. Baltimore Ravens, Nov 08, 2020 3 more at 1.
Sacks Passes Defensed	1.0 vs. Tennessee Titans, Dec 01, 2019 2 vs. Cincinnati Bengals, Oct 18, 2020 1 vs. Houston Texans, Dec 20, 2020 5 more at 1.	Interceptions Interception Return Yards Special Teams Tackles	1 at Cleveland Browns, Oct 11, 2020 7 at Cleveland Browns, Oct 11, 2020 1 vs. Carolina Panthers, Dec 22, 2019 6 more at 1.
Forced Fumbles Fumble Recoveries	1 vs. Tennessee Titans, Dec 01, 2019 1 vs. Houston Texans, Dec 20, 2020	Special Teams Forced Fumbles	s 1 at Houston Texans, Nov 21, 2019

SINGLE-GAME HIGHS - POSTSEASON: DEFENSIVE

Total Tackles

4 at Buffalo Bills, Jan 09, 2021



...2 more at 1.



58

BOBBY **OKEREKE**



LINEBACKER (oh-kuth-REE-kee)

2019 GAME-BY-GAME REGULAR-SEASON STATISTICS (COLTS)

					T/	ACKLE	S			IN	TERCI	PTI	ONS	8	FUI	MBLES	1		5	ST			MIS	C		
DATE	OPPONENT	P/S	TK	S	A SK	YDS 1	TFL	YDS	QBH	NO	YDS	LG	TD	PD	FF	FR YD	S	ΓK	S	Α	FF I	FR	S	Α	W/L	SCORE
09/08	at Chargers	Р	1	1	0.0	0.0	1	1	0	0	0	0	0	0	0	0	0	0	0	0	0	0	0	0	L	24-30+
09/15	at Titans	P	0	0	0.0	0.0	0	0	0	0	0	0	0	1	0	0	0	1	0	1	0	0	0	0	W	19-17
09/22	Falcons	S	8	6	2 0.0	0.0	0	0	0	0	0	0	0	0	0	0	0	0	0	0	0	0	0	0	W	27-24
09/29	Raiders	S	7	6	1 0.0	0.0	1	4	0	0	0	0	0	0	0	0	0	0	0	0	0	0	0	0	L	24-31
10/06	at Chiefs	S	3	3	0.0	0.0	0	0	0	0	0	0	0	0	0	1	0	0	0	0	0	0	0	0	W	19-13
10/20	Texans	Р	0	0	0.0	0.0	0	0	0	0	0	0	0	0	0	0	0	0	0	0	0	0	0	0	W	30-23
10/27	Broncos	S	3	1	2 0.0	0.0	0	0	0	0	0	0	0	0	0	0	0	1	1	0	0	0	0	0	W	15-13
11/03	at Steelers	S	4	2	2 0.0	0.0	0	0	0	0	0	0	0	0	0	0	0	1	1	0	0	0	0	0	L	24-26
11/10	Dolphins	S	4	3	1 0.0	0.0	0	0	0	0	0	0	0	0	0	0	0	0	0	0	0	0	0	0	L	12-16
11/17	Jaguars	Р	3	2	1 0.0	0.0	0	0	0	0	0	0	0	0	0	0	0	0	0	0	0	0	0	0	W	33-13
11/21	at Texans	S	3	2	1 0.0	0.0	0	0	0	0	0	0	0	1	0	0	0	1	0	1	1	0	0	0	L	17-20
12/01	Titans	Р	4	3	1 1.0	12.0	0	0	1	0	0	0	0	0	1	0	0	0	0	0	0	0	0	0	L	17-31
12/08	at Buccaneers	S	2	2	0.0	0.0	0	0	0	0	0	0	0	0	0	0	0	1	1	0	0	0	0	0	L	35-38
12/16	at Saints	P	6	3	3 0.0	0.0	0	0	0	0	0	0	0	0	0	0	0	1	1	0	0	0	0	0	L	7-34
12/22	Panthers	P	9	9	0.0	0.0	0	0	0	0	0	0	0	0	0	0	0	1	1	0	0	0	0	0	W	38-6
12/29	at Jaguars	P	1	0	1 0.0	0.0	0	0	0	0	0	0	0	0	0	0	0	0	0	0	0	0	0	0	L	20-38
2019 TO	DTALS	16-8	58	43	15 1.0	12.0	2	5	1	0	0	0	0	2	1	1	0	7	5	2	1	0	0	0	7-9	

^{+ -} Overtime

2020 GAME-BY-GAME REGULAR-SEASON STATISTICS (COLTS)

					TA	CKLE	S			IN	TERC	PTI	ON	S	FU	MB	LES			ST			MIS	SC		
DATE	OPPONENT	P/S	TK	S	A SK	YDS	TFL	YDS	QBH	NO	YDS	LG	TD	PD	FF	FR	YDS	TK	S	Α	FF	FR	S	Α	W/L	SCORE
09/13	at Jaguars	S	1	1	0.0	0.0	0	0	0	0	0	0	0	0	0	0	0	0	0	0	0	0	0	0	L	20-27
09/20	Vikings	S	3	2	1 0.0	0.0	0	0	0	0	0	0	0	0	0	0	0	0	0	0	0	0	0	0	W	28-11
09/27	Jets	Р	4	3	1 0.0	0.0	0	0	0	0	0	0	0	0	0	0	0	0	0	0	0	0	0	0	W	36-7
10/04	at Bears	S	8	6	2 0.0	0.0	1	1	0	0	0	0	0	0	0	0	0	0	0	0	0	0	0	0	W	19-11
10/11	at Browns	S	10	8	2 0.0	0.0	0	0	0	1	7	7	0	1	0	0	0	0	0	0	0	0	0	0	L	23-32
10/18	Bengals	S	7	5	2 0.0	0.0	0	0	0	0	0	0	0	2	0	0	0	0	0	0	0	0	0	0	W	31-27
11/01	at Lions	P	7	6	1 0.0	0.0	2	6	1	0	0	0	0	0	0	0	0	0	0	0	0	0	0	0	W	41-21
11/08	Ravens	P	9	7	2 0.0	0.0	1	1	0	0	0	0	0	0	0	1	0	0	0	0	0	0	0	0	L	10-24
11/12	at Titans	S	4	3	1 0.0	0.0	0	0	0	0	0	0	0	1	0	0	0	0	0	0	0	0	0	0	W	34-17
11/22	Packers	P	1	1	0.0	0.0	0	0	0	0	0	0	0	0	0	0	0	0	0	0	0	0	0	0	W	34-31+
11/29	Titans										INA	CTIVI	Ε												L	26-45
12/06	at Texans										INA	CTIVI	Ε												W	26-20
12/13	at Raiders	S	6	5	1 0.0	0.0	0	0	0	0	0	0	0	1	0	0	0	0	0	0	0	0	0	0	W	44-27
12/20	Texans	P	6	5	1 0.0	0.0	0	0	0	0	0	0	0	1	0	1	0	0	0	0	0	0	0	0	W	27-20
12/27	at Steelers	P	3	3	0.0	0.0	0	0	0	0	0	0	0	0	0	0	0	0	0	0	0	0	0	0	L	24-28
01/03	Jaguars	S	3	2	1 0.0	0.0	0	0	0	0	0	0	0	0	0	0	0	0	0	0	0	0	0	0	W	28-14
2020 TO	OTALS	14-8	72	57	15 0.0	0.0	4	8	1	1	7	7	0	6	0	2	0	0	0	0	0	0	0	0	11-5	

+ - Overtime

2020 GAME-BY-GAME POSTSEASON STATISTICS (COLTS)

						1	TACKI	ES				ITERC							. '				- /	MI	sc		
DATE	OPPONENT	P/S	TK	S	Α	SK	YDS	TFL	YDS	QBH	NO	YDS	LG	TD	PD	FF	FR	YDS	TK	S	Α	FF	FR	S	Α	W/L	SCORE
01/09	at Bills	Р	4	3	1	0.0	0.0	0	0	0	0	0	0	0	0	0	0	0	0	0	0	0	0	0	0	L	24-27
2020 TO	PIATO	1_0	Λ	2	1	n n	0.0	n	0	n	n	0	n	n	n	n	n	0	n	n	n	n	n	n	n	0.1	

WIDE RECEIVER

U

ZACH PASCAL: CLAIMED BY THE COLTS OFF WAIVERS FROM TENNESSEE ON JUNE 15, 2018.



6-2-214_{LBS}
NFL EXP: 4
(4TH YEAR WITH THE COLTS)
BORN: 12/18/94



COLLEGE: **NI.N NOMININN**

4TH-AND-SHORT

- In his first four seasons, he accumulated 112 receptions for 1,504 yards and 12 touchdowns in 48 games (31 starts).
- Registered a single-season career-high 629 receiving yards in 2020.
- Holds the Old Dominion record for most career receptions (233).
- First Old Dominion player to be invited to the NFL Combine.

DOWN THE STRETCH

Pregame ritual: I always pray in the end zone and I have to hit a couple dance moves.

Bucket list: I want to have a game-winning touchdown in the Super Bowl.

Pets: I have three dogs.

Nicknames: Six

Favorite food: Chipotle

Favorite artist: Lightshow

Favorite vacation spot: Cancun. Mexico

Favorite TV show: "The Fresh Prince of Bel-Air"

Favorite movie: "2 Fast 2 Furious"

What is the best advice you've ever gotten: Control what you can control.

Who is your inspiration/mentor: My godbrother, Kareem

Pet peeves: Ignorance

What are some of your hobbies outside of football: I like to watch Netflix and videos on YouTube. I also play Fortnite as well.

Do you have any hidden talents: I can play the drums, sing and I can dance too.

Favorite athlete growing up: LeBron James



WIDE RECEIVER

OLD DOMINION. NEW ERA

Pascal starred as a cornerback and receiver at Wise High School in Upper Marlboro, Md. Mostly recruited to play on the defensive side of the ball, Pascal chose to attend Old Dominion to keep his dream of playing receiver alive. Once given the opportunity to play his favored position, Pascal responded with a school-record 233 career receptions, while his 3.184 receiving yards and 30 receiving

touchdowns are both the second-highest marks in school history. Pascal was rewarded for his stellar college career by becoming the first Monarch to be invited to the NFL Combine in 2017.



NFL HIGHLIGHTS

- Has appeared in 48 games (31 starts) with the Colts and has accumulated 112 receptions for 1,504 yards and 12 touchdowns as well as four carries for 26 yards. He also has 25 kickoff returns for 583 yards and six special teams tackles. Has competed in three postseason games (one start) and tallied five receptions for 50 yards and one touchdown as well as one carry for 14 yards
- Appeared in all 16 games (14 starts) in 2020 and recorded 44 receptions for a career-high 629 yards and five touchdowns. In Week 4 at Chicago, he led the team in receiving yards (58) on three receptions. In Week 15 vs. Houston, he led the team in receiving with a season-high 79 yards on five receptions and two touchdowns. His two touchdowns tied his single-game career-high. In Week 16 at Pittsburgh, he led the team in receiving with 64 yards on three receptions with one touchdown. It was his second consecutive game with a receiving touchdown, which marked the first time he had accomplished that feat in his career. Appeared in one postseason contest and recorded three receptions for 37 yards and one touchdown.
- In 2019, played in all 16 games (13 starts) and had 41 receptions for a team-high 607 yards and five touchdowns. Also had four special teams tackles and 10 kickoff returns for 263 yards. In Week 3 vs. Atlanta, he totaled two receptions for 53 yards and one touchdown. In Week 4 vs. Oakland, he had four receptions for a 72 yards. In Week 7 vs. Houston, Pascal tied a single-game career-best with six receptions for 106 yards and set a single-game career high in touchdowns (two). In Week 9 at Pittsburgh, he had a team-high 76 yards on five receptions and one touchdown. In Week 13 vs. Tennessee, he led the team in receiving with seven receptions for a careerhigh 109 yards. In Week 14 at Tampa Bay, he led the team in receptions (five) and had 74 yards and one touchdown. He also caught a pass from Jacoby Brissett for a two-point conversion.

PASSES WITH PASCAL

During the 2019 season, Pascal decided he wanted to engage more with fans prior to games. He started grabbing a football and playing catch with fans on the sidelines, suites and seats. #PassesWithPascal began and he looks to continue it in the future.



NFL HIGHLIGHTS CONT...

- Appeared in all 16 games (four starts) in 2018 and totaled 27 receptions for 268 yards and two touchdowns as well as two carries for 10 yards. He also had 14 kickoff returns for 297 yards and two special teams tackles. In Week 4 vs. Houston, he scored his first career touchdown. In Week 6 at the New York Jets, he made his first career start and led the team in receptions (five). In Week 14 at Houston, he set a then single-game career-high with 68 yards on five receptions. Appeared in two postseason games (one start) and had two receptions for 13 yards and one carry for 14 yards. In the AFC Divisional Round, he recovered a blocked punt in the end zone for a touchdown.
- Spent a portion of his 2017 rookie season on the Tennessee Titans practice squad.

COLLEGE HIGHLIGHTS

- Played in 49 games (41 starts) at Old Dominion and totaled 233 receptions for 3,184 yards and 30 touchdowns. His 233 receptions are a school record.
- In 2016, he started all 13 games and accumulated 65 receptions for 946 yards and nine touchdowns. He also rushed 23 times for 145 yards and returned 12 kicks for 315 yards. He was a Second Team All-Conference USA selection.
- In 2015, he appeared in 12 games (11 starts) and had 68 receptions for 970 yards. His 68 receptions in a season are tied for the second most in school history. He also had 165 rushing yards with one touchdown and 414 return yards.
- His 1,549 all-purpose yards are a single-season school record. He was a Second Team All-Conference USA selection.
- Started all 12 games as a redshirt sophomore and finished with 59 receptions for 743 yards and seven touchdowns.
- In 2013, he appeared in 12 games (five starts) and caught 41 passes for 534 yards and six touchdowns.
- Redshirted as a true freshman in 2012.





WIDE RECEIVER

U

PERSONAL

- Attended Wise High School in Upper Marlboro, Md. and accumulated 21 catches for over 500 yards and eight touchdowns as a senior.
- Named a first-team all-county and third-team all-state selection as a senior.
- Played in the 2012 All-State Chick-fil-A Challenge football game.
- Participated in the NFL's My Cause My Cleats initiative and represented the American Cancer Society (2020) and the Gun Violence Survivors Foundation (2018-19).
- In 2020, he participated in multiple Colts' mobile pantry distributions as part of the No One Runs on Empty program.
- · Majored in sports management.
- A native of Upper Marlboro, Md.

ADDITIONAL TRANSACTIONS

- Waived by Tennessee on June 14, 2018.
- Signed by the Titans to a reserve/future contract on January 15, 2018.
- Signed to the Tennessee practice squad on September 26, 2017.
- · Waived by the Titans on September 23, 2017.
- Signed to the Tennessee active roster from the practice squad on September 20, 2017.
- Signed to the Titans practice squad on September 4, 2017.
- · Waived by Washington on September 2, 2017.
- Signed by Washington as an undrafted free agent on May 4, 2017.

		ZAC	H PAS	SCAL'S	- NFL I	REGUL	AR SE	ASON	STAT	ISTICS			Z F
					REC	EIVING				RUS	SHING		
DATE	TEAM	GP	GS	NO.	YDS.	AVG.	LG	TD	NO.	YDS.	AVG.	LG	TD
2017	Titans	0	0	0	0	0.0	0	0	0	0	0.0	0	0
2018	Colts	16	4	27	268	9.9	28	2	2	10	5.0	8	0
2019	Colts	16	13	41	607	14.8	37	5	2	16	8.0	12	0
2020	Colts	16	14	44	629	14.3	42t	5	0	0	0.0	0	0
TOTAL	S	48	31	112	1,504	13.4	42T	12	4	26	6.5	12	0

		Z	ACH F	PASCA	L'S - NF	L POS	TSEAS	SON S	TATIS	TICS			
					REC	EIVING				RU	SHING		
DATE	TEAM	GP	GS	NO.	YDS.	AVG.	LG	TD	NO.	YDS.	AVG.	LG	TD
2017	Titans	0	0	0	0	0.0	0	0	0	0	0.0	0	0
2018	Colts	2	1	2	13	6.5	7	0	1	14	14.0	14	0
2020	Colts	1	0	3	37	12.3	17	1	0	0	0.0	0	0
TOTAL	S	3	1	5	50	10.0	17	1	1	14	14.0	14	0



109 vs. Tennessee Titans, Dec 01, 2019

9t at Buffalo Bills, Jan 09, 2021

WIDE RECEIVER



SINGLE-GAME HIGHS: RUSHING/RECEIVING

Rush Attempts 1 at Jacksonville Jaguars, Dec 29, 2019 Kickoff Returns 3 vs. Houston Texans, Oct 20, 2019 ...3 more at 1. 2 at Pittsburgh Steelers, Nov 03, 2019 12 at Kansas City Chiefs, Oct 06, 2019 **Rushing Yards** ...6 more at 2. 8 at New York Jets, Oct 14, 2018 Kickoff Return Vards 76 vs. Denver Broncos, Oct 27, 2019 4 at Jacksonville Jaguars, Dec 29, 2019 66 vs. Houston Texans, Oct 20, 2019 Longest Runs 12 at Kansas City Chiefs, Oct 06, 2019 55 at Pittsburgh Steelers, Nov 03, 2019 8 at New York Jets, Oct 14, 2018 ...1 more at 55. 4 at Jacksonville Jaguars, Dec 29, 2019 Longest Kickoff Return 47 vs. Denver Broncos, Oct 27, 2019 Receptions 7 vs. Tennessee Titans, Dec 01, 2019 31 at Pittsburgh Steelers, Nov 03, 2019 6 vs. Houston Texans, Oct 20, 2019 30 at Kansas City Chiefs, Oct 06, 2019 ...1 more at 6. Special Teams Tackles 2 vs. Buffalo Bills, Oct 21, 2018 Receiving Yards 109 vs. Tennessee Titans, Dec 01, 2019 1 at Pittsburgh Steelers, Nov 03, 2019 106 vs. Houston Texans, Oct 20, 2019 ...3 more at 1. 79 vs. Houston Texans, Dec 20, 2020 Miscellaneous Tackles 1 vs. Tennessee Titans, Nov 29, 2020. Longest Receptions 42t at Pittsburgh Steelers, Dec 27, 2020 3 more at 1 37 at Tampa Bay Buccaneers, Dec 08, 2019 Most TDs 2 vs. Houston Texans, Dec 20, 2020 36 at Chicago Bears, Oct 04, 2020 ...1 more at 2. Receiving TDs 2 vs. Houston Texans, Dec 20, 2020 Receiving Average 21.3 at Pittsburgh Steelers, Dec 27, 2020 ...1 more at 2. 19.3 at Chicago Bears, Oct 04, 2020 **All-Purpose Yards** 172 vs. Houston Texans, Oct 20, 2019 18.0 vs. Green Bay Packers, Nov 22, 2020 131 at Pittsburgh Steelers, Nov 03, 2019 ...1 more at 18.0.

SINGLE-GAME HIGHS - POSTSEASON: RUSHING/RECEIVING

1 at Houston Texans, Jan 05, 2019 Receiving TDs 1 at Buffalo Bills, Jan 09, 2021 Rush Attempts Rushing Yards 14 at Houston Texans, Jan 05, 2019 **All-Purpose Yards** 76 at Kansas City Chiefs, Jan 12, 2019 **Longest Runs** 14 at Houston Texans, Jan 05, 2019 50 at Buffalo Bills, Jan 09, 2021 Receptions 3 at Buffalo Bills, Jan 09, 2021 20 at Houston Texans, Jan 05, 2019 1 at Kansas City Chiefs, Jan 12, 2019 **Kickoff Returns** 3 at Kansas City Chiefs, Jan 12, 2019 ...1 more at 1. 1 at Buffalo Bills, Jan 09, 2021 Receiving Yards 37 at Buffalo Bills, Jan 09, 2021 **Kickoff Return Yards** 69 at Kansas City Chiefs, Jan 12, 2019 7 at Kansas City Chiefs, Jan 12, 2019 13 at Buffalo Bills, Jan 09, 2021 6 at Houston Texans, Jan 05, 2019 Longest Kickoff Return 27 at Kansas City Chiefs, Jan 12, 2019 **Longest Receptions** 17 at Buffalo Bills, Jan 09, 2021 23 at Kansas City Chiefs, Jan 12, 2019 11 at Buffalo Bills, Jan 09, 2021 19 at Kansas City Chiefs, Jan 12, 2019

100-YARD RECEIVING GAMES (2): REGULAR SEASON

Most TDs

DATE	TEAM	NO.	YDS.	AVG.	LG	TD
10/20/19	TEXANS	6	106	17.7	34	2
12/01/19	TITANS	7	109	15.6	26	0



1 at Buffalo Bills, Jan 09, 2021

U

WIDE RECEIVER

2017 GAME-BY-GAME REGULAR-SEASON STATISTICS (TITANS)

				REC	EIVING				RUS	SHING				
DATE	OPPONENT	P/S	NO.	YDS.	AVG.	LG	TD	NO.	YDS.	AVG.	LG	TD	W/L	SCORE
09/10	Raiders					PF	RACTICE	SQUAD					L	16-26
09/17	at Jaguars					PF	RACTICE	SQUAD					W	37-16
09/24	Seahawks					N	OT ON F	OSTER					W	33-27
10/01	at Texans					PF	RACTICE	SQUAD					L	14-57
10/08	at Dolphins					PF	RACTICE	SQUAD					L	10-16
10/16	Colts					PF	RACTICE	SQUAD					W	36-22
10/22	at Browns			PRACTICE SQUAD PRACTICE SQUAD										
11/05	Ravens			PRACTICE SQUAD										
11/12	Bengals													
11/16	at Steelers					PF	RACTICE	SQUAD					L	17-40
11/26	at Colts					PF	RACTICE	SQUAD					W	20-16
12/03	Texans					PF	RACTICE	SQUAD					W	24-13
12/10	at Cardinals					PF	RACTICE	SQUAD					L	7-12
12/17	at 49ers			PRACTICE SQUAD PRACTICE SQUAD										23-25
12/24	Rams			PRACTICE SQUAD PRACTICE SQUAD										23-27
											W	15-10		
2017 TO	OTALS	0-0	0	0	0.0	0	0	0	0	0.0	0	0	9-7	

^{+ -} Overtime

2018 GAME-BY-GAME REGULAR-SEASON STATISTICS (COLTS)

			REC	EIVING				RUS	HING				
OPPONENT	P/S	NO.	YDS.	AVG.	LG	TD	NO.	YDS.	AVG.	LG	TD	W/L	SCORE
Bengals	Р	1	18	18.0	18	0	0	0	0.0	0	0	L	23-34
at Washington	Р	0	0	0.0	0	0	0	0	0.0	0	0	W	21-9
at Eagles	Р	1	3	3.0	3	0	0	0	0.0	0	0	L	16-20
Texans	Р	6	56	9.3	18	1	0	0	0.0	0	0	L	34-37+
at Patriots	S	1	12	12.0	12	0	0	0	0.0	0	0	L	24-38
at Jets	S	5	35	7.0	15	0	1	8	8.0	8	0	L	34-42
Bills	Р	0	0	0.0	0	0	0	0	0.0	0	0	W	37-5
at Raiders	Р	1	-4	-4.0	-4	0	0	0	0.0	0	0	W	42-28
Jaguars	Р	0	0	0.0	0	0	0	0	0.0	0	0	W	29-26
Titans	Р	1	11	11.0	11	0	0	0	0.0	0	0	W	38-10
Dolphins	Р	0	0	0.0	0	0	0	0	0.0	0	0	W	27-24
at Jaguars	Р	1	16	16.0	16	0	1	2	2.0	2	0	L	0-6
at Texans	Р	5	68	13.6	28	1	0	0	0.0	0	0	W	24-21
Cowboys	Р	1	12	12.0	12	0	0	0	0.0	0	0	W	23-0
Giants	S	4	41	10.3	15	0	0	0	0.0	0	0	W	28-27
at Titans	S	0	0	0.0	0	0	0	0	0.0	0	0	W	33-17
OTALS	16-4	27	268	9.9	28	2	2	10	5.0	8	0	10-6	
	Bengals at Washington at Eagles Texans at Patriots at Jets Bills at Raiders Jaguars Titans Dolphins at Jaguars at Texans Cowboys Giants at Titans	Bengals P at Washington P at Eagles P Texans P at Patriots S at Jets S Bills P at Raiders P Jaguars P Titans P Dolphins P at Jaguars P at Jaguars P at Jaguars P at Jaguars P at Texans P Cowboys P Giants S at Titans S DTALS 16-4	Bengals	OPPONENT P/S NO. YDS. Bengals P 1 18 at Washington P 0 0 at Eagles P 1 3 Texans P 6 56 at Patriots S 1 12 at Jetts S 5 35 35 Bills P 0 0 0 at Alaiders P 1 -4 -4 Jaguars P 0 0 0 0 Titans P 0 0 0 0 1	Bengals	OPPONENT P/S NO. YDS. AVG. LG Bengals P 1 18 18.0 18 at Washington P 0 0 0.0 0 at Eagles P 1 3 3.0 3 Texans P 6 56 9.3 18 at Patriots S 1 12 12.0 12 at Jetts S 5 35 7.0 15 Bills P 0 0 0.0 0 at Aladiders P 1 -4 -4,0 -4 Jaguars P 1 11 11.0 11 Dolphins P 0 0 0.0 0 at Jaguars P 1 16 16.0 16 at Texans P 5 68 13.6 28 Cowboys P 1 12 12.0 12	OPPONENT P/S NO. YDS. AVG. LG TD Bengals P 1 18 18.0 18 0 at Washington P 0 0 0.0 0 0 at Eagles P 1 3 3.0 3 0 Texans P 6 56 9.3 18 1 at Patriots S 1 12 12.0 12 0 at Jetts S 5 35 7.0 15 0 Bills P 0 0 0.0 0 0 0 at Alaiders P 1 -4 -4.0 -4 0 0 0 0 0 Titans P 1 11 11.0 11 0 0 0 0 0 0 0 0 0 0 0 0 0 0 0 0 0 0 </td <td>OPPONENT P/S NO. YDS. AVG. LG TD NO. Bengals P 1 18 18.0 18 0</td> <td>OPPONENT P/S NO. YDS. AVG. LG TD NO. YDS. Bengals P 1 18 18.0 18 0</td> <td>OPPONENT P/S NO. YDS. AVG. LG TD NO. YDS. AVG. Bengals P 1 18 18.0 18 0 0 0 0.0</td> <td>OPPONENT P/S NO. YDS. AVG. LG TD NO. YDS. AVG. LG Bengals P 1 18 18 0</td> <td>OPPONENT P/S NO. YDS. AVG. LG TD NO. YDS. AVG. LG TD Bengals P 1 18 18.0 18 0 0 0 0.0 0<td>OPPONENT P/S NO. YDS. AVG. LG TD NO. YDS. AVG. LG TD W/L Bengals P 1 18 18 0</td></td>	OPPONENT P/S NO. YDS. AVG. LG TD NO. Bengals P 1 18 18.0 18 0	OPPONENT P/S NO. YDS. AVG. LG TD NO. YDS. Bengals P 1 18 18.0 18 0	OPPONENT P/S NO. YDS. AVG. LG TD NO. YDS. AVG. Bengals P 1 18 18.0 18 0 0 0 0.0	OPPONENT P/S NO. YDS. AVG. LG TD NO. YDS. AVG. LG Bengals P 1 18 18 0	OPPONENT P/S NO. YDS. AVG. LG TD NO. YDS. AVG. LG TD Bengals P 1 18 18.0 18 0 0 0 0.0 0 <td>OPPONENT P/S NO. YDS. AVG. LG TD NO. YDS. AVG. LG TD W/L Bengals P 1 18 18 0</td>	OPPONENT P/S NO. YDS. AVG. LG TD NO. YDS. AVG. LG TD W/L Bengals P 1 18 18 0

^{+ -} Overtime

2019 GAME-BY-GAME REGULAR-SEASON STATISTICS (COLTS)

				REC	EIVING				RUS	SHING				
DATE	OPPONENT	P/S	NO.	YDS.	AVG.	LG	TD	NO.	YDS.	AVG.	LG	TD	W/L	SCORE
09/08	at Chargers	S	0	0	0.0	0	0	0	0	0.0	0	0	L	24-30+
09/15	at Titans	S	0	0	0.0	0	0	0	0	0.0	0	0	W	19-17
09/22	Falcons	S	2	53	26.5	35	1	0	0	0.0	0	0	W	27-24
09/29	Raiders	Р	4	72	18.0	28	0	0	0	0.0	0	0	L	24-31
10/06	at Chiefs	S	1	8	8.0	8	0	1	12	12.0	12	0	W	19-13
10/20	Texans	P	6	106	17.7	34	2	0	0	0.0	0	0	W	30-23
10/27	Broncos	S	1	6	6.0	6	0	0	0	0.0	0	0	W	15-13
11/03	at Steelers	S	5	76	15.2	19	1	0	0	0.0	0	0	L	24-26
11/10	Dolphins	S	2	26	13.0	23	0	0	0	0.0	0	0	L	12-16
11/17	Jaguars	S	2	17	8.5	14	0	0	0	0.0	0	0	W	33-13
11/21	at Texans	S	0	0	0.0	0	0	0	0	0.0	0	0	L	17-20
12/01	Titans	S	7	109	15.6	26	0	0	0	0.0	0	0	L	17-31
12/08	at Buccaneers	S	5	74	14.8	37	1	0	0	0.0	0	0	L	35-38
12/16	at Saints	Р	4	44	11.0	24	0	0	0	0.0	0	0	L	7-34
12/22	Panthers	S	1	6	6.0	6	0	0	0	0.0	0	0	W	38-6
12/29	at Jaguars	S	1	10	10.0	10	0	1	4	4.0	4	0	L	20-38
2019 TO	OTALS	16-13	41	607	14.8	37	5	2	16	8.0	12	0	7-9	

^{+ -} Overtime





WIDE RECEIVER



2020 GAME-BY-GAME REGULAR-SEASON STATISTICS (COLTS)

				REC	EIVING				RUS	SHING				
DATE	OPPONENT	P/S	NO.	YDS.	AVG.	LG	TD	NO.	YDS.	AVG.	LG	TD	W/L	SCORE
09/13	at Jaguars	S	2	18	9.0	12	0	0	0	0.0	0	0	L	20-27
09/20	Vikings	S	3	19	6.3	14	1	0	0	0.0	0	0	W	28-11
09/27	Jets	S	2	34	17.0	20	0	0	0	0.0	0	0	W	36-7
10/04	at Bears	S	3	58	19.3	36	0	0	0	0.0	0	0	W	19-11
10/11	at Browns	S	2	15	7.5	14	0	0	0	0.0	0	0	L	23-32
10/18	Bengals	S	4	54	13.5	22	1	0	0	0.0	0	0	W	31-27
11/01	at Lions	S	3	44	14.7	20	0	0	0	0.0	0	0	W	41-21
11/08	Ravens	S	5	55	11.0	20	0	0	0	0.0	0	0	L	10-24
11/12	at Titans	S	4	33	8.3	18	0	0	0	0.0	0	0	W	34-17
11/22	Packers	S	3	54	18.0	20	0	0	0	0.0	0	0	W	34-31+
11/29	Titans	S	1	23	23.0	23	0	0	0	0.0	0	0	L	26-45
12/06	at Texans	Р	1	11	11.0	11	0	0	0	0.0	0	0	W	26-20
12/13	at Raiders	S	1	27	27.0	27	0	0	0	0.0	0	0	W	44-27
12/20	Texans	Р	5	79	15.8	26	2	0	0	0.0	0	0	W	27-20
12/27	at Steelers	S	3	64	21.3	42t	1	0	0	0.0	0	0	L	24-28
01/03	Jaguars	S	2	41	20.5	25	0	0	0	0.0	0	0	W	28-14
2020 TO	DTALS	16-14	44	629	14.3	42T	5	0	0	0.0	0	0	11-5	

^{+ -} Overtime

2017 GAME-BY-GAME POSTSEASON STATISTICS (TITANS)

				REC	EIVING				RUS	SHING				
DATE	OPPONENT	P/S	NO.	YDS.	AVG.	LG	TD	NO.	YDS.	AVG.	LG	TD	W/L	SCORE
01/06	at Chiefs			PRACTICE SQUAD										22-21
01/13	at Patriots			PRACTICE SQUAD										14-35
2017 TO	OTALS	0-0	0	0	0.0	0	0	0	0	0.0	0	0	1-1	

2018 GAME-BY-GAME POSTSEASON STATISTICS (COLTS)

				RECEIVING					RUS	SHING				
DATE	OPPONENT	P/S	NO.	YDS.	AVG.	LG	TD	NO.	YDS.	AVG.	LG	TD	W/L	SCORE
01/05	at Texans	Р	1	6	6.0	6	0	1	14	14.0	14	0	W	21-7
01/12	at Chiefs	S	1	7	7.0	7	0	0	0	0.0	0	0	L	13-31
2018 T	DTALS	2-1	2	13	6.5	7	0	1	14	14.0	14	0	1-1	

2020 GAME-BY-GAME POSTSEASON STATISTICS (COLTS)

				REC	EIVING				RUS	SHING				
DATE	OPPONENT	P/S	NO.	YDS.	AVG.	LG	TD	NO.	YDS.	AVG.	LG	TD	W/L	SCORE
01/09	at Bills	P	3	37	12.3	17	1	0	0	0.0	0	0	L	24-27
2020 T	DTALS	1-0	3	37	12.3	17	1	0	0	0.0	0	0	0-1	

DEZMON **PATMON**

U

WIDE RECEIVER

DEZMON PATMON: SELECTED BY THE COLTS IN THE SIXTH ROUND (212TH OVERALL) OF THE 2020 NFL DRAFT.



6-4 * 225 LBS NFL EXP: 2 (2ND YEAR WITH THE COLTS) BORN: 8/6/98



4TH-AND-SHORT

- In his first season, he appeared in one game.
- During his collegiate career, he tallied at least one reception in 33 consecutive games.
- His uncle, DeWayne Patmon, played linebacker at Michigan and for the New York Giants (2000-01).

DOWN THE STRETCH

What is on your bucket list: I want to visit Paris.

Do you have any pets: I have four dogs and a turtle.

Do you have a pregame ritual: I listen to music.

Do you have any nicknames: Dez

What is the best advice you've been given: Have confidence in yourself.

Who is your mentor: My father

Who is your favorite artist: Chance

What is your favorite food: Taco salad

What is your favorite vacation spot: San Diego

What is your favorite TV show: "Psych"

What is your favorite movie: "Chronicle"

What are your pet peeves: When people don't wash their hands

Do you have any hidden talents: Being great at Words with Friends

What is one thing you can't live without: Chapstick

Who was your favorite athlete growing up: Calvin Johnson

What are your hobbies off the field: Golfing

@dadpat7 @ @dadpat7

10

DEZMON **PATMON**



WIDE RECEIVER

NEL HIGHLIGHTS

In 2020, he saw action in the Week 17 win vs.
 Jacksonville, but did not record any statistics. He spent
the entire season on the Colts' active roster.

COLLEGE HIGHLIGHTS

- Appeared in 43 games (12 starts) at Washington State (2016-19) and totaled 156 receptions for 1,976 yards (12.7 avg.) and 13 touchdowns. He recorded at least one reception in 33 straight games:
- In 2019, he appeared in 13 games (three starts) and tallied 58 receptions for 762 yards and eight touchdowns. He was named to the Biletnikoff Award watch list and was a Preseason All-Pac-12 honorable mention selection. His eight receiving touchdowns ranked second on the team. In a season-opening win at New Mexico State, he recorded seven receptions for 103 yards and one touchdown. Against Oregon State, he caught five passes for 75 yards and two touchdowns, marking his first two-touchdown reception game.
- As a junior, he saw action in 13 games (eight starts) and accumulated 61 receptions for a team-high 816 yards and five touchdowns. His receiving yards ranked eighth in the Pac-12. He recorded three 100-yard receiving games. He tied for a team-high with 11 receptions of 20-plus yards. His 13.4 yards per reception average was the best on the team.
- In 2017, he played in 13 games (one start) and totaled 35 receptions for 379 yards and was named a Pac-12 All-Academic honorable mention selection. Made his first career start against Michigan State and had four receptions for 38 yards.
- As a freshman, appeared in four games and recorded two receptions for 19 yards.

PERSONAL

- Attended Patrick Henry High School in San Diego, Calif, and tallied 53 receptions for 669 yards and five touchdowns while also leading the league with five interceptions as a senior.
- As a junior, he posted 43 receptions for 873 yards and 14 touchdowns. He also added 27 tackles and three interceptions as a defensive back.
- Rated a three-star prospect by Rivals.com and Scout.com.
- · Also ran track in high school.
- . He competed in the 2020 East-West Shrine Game.
- Participated in the NFL's My Cause My Cleats initiative and represented Hilinski's Hope (2020).
- In 2020, he participated in multiple Colts' mobile pantry distributions as part of the No One Runs on Empty program.
- His uncle, DeWayne Patmon, played linebacker at Michigan and for the New York Giants (2000-01).
- · A native of San Diego, Calif.

		DEZM	ON P	ATMON	N'S - NF	L REGI	JLAR :	SEAS	ON ST	ATISTIC	cs	-		
		RECEIVING RUSHING												
DATE	TEAM	GP	GS	NO.	YDS.	AVG.	LG	TD	NO.	YDS.	AVG.	LG	TD	
2020	Colts	1	0	0	0	0.0	0	0	0	0	0.0	0	0	
TOTAL	S	1	0	0	0	0.0	0	0	0	0	0.0	0	0	

		DEZ	ZMON	PATM	ON'S - I	NFL PO	STSE	ASON	STAT	ISTICS				
			RECEIVING RUSHING											
DATE	TEAM	GP	GS	NO.	YDS.	AVG.	LG	TD	NO.	YDS.	AVG.	LG	TD	
2020	Colts	0	0	0	0	0.0	0	0	0	0	0.0	0	0	
TOTAL	S	0	0	0	0	0.0	0	0	0	0	0.0	0	0	



10

DEZMON **PATMON**



WIDE RECEIVER

		DEZMON	PATM	N - S'NC	IFL RE	GULA	R SEAS	SON S	TATISTI	cs		
			KICKOFF	RETURNS			PUNT RETU	IRNS				
DATE	TEAM	RET.	YDS.	AVG.	LG	TD	NO.	FC	YDS.	AVG.	LG	TD
2020	Colts	0	0	0.0	0	0	0	0	0	0.0	0	0
TOTAL	S	0	0	0.0	0	0	0	0	0	0.0	0	0

	DEZMON PATMON'S - NFL POSTSEASON STATISTICS													
	KICKOFF RETURNS PUNT RETURNS													
DATE	TEAM	RET.	YDS.	AVG.	LG	TD	NO.	FC	YDS.	AVG.	LG	TD		
2020	Colts	0	0	0.0	0	0	0	0	0	0.0	0	0		
TOTALS	S	0	0	0.0	0	0	0	0	0	0.0	0	0		

2020 GAME-BY-GAME REGULAR-SEASON STATISTICS (COLTS)

			RECEIVING					RUSHING						
DATE	OPPONENT	P/S	NO.	YDS.	AVG.	LG	TD	NO.	YDS.	AVG.	LG	TD	W/L	SCORE
09/13	at Jaguars		ON INACTIVE LIST								L	20-27		
09/20	Vikings			ON INACTIVE LIST								W	28-11	
09/27	Jets					0N	I INACTIV	E LIST					W	36-7
10/04	at Bears			ON INACTIVE LIST									W	19-11
10/11	at Browns			INACTIVE									L	23-32
10/18	Bengals			ON INACTIVE LIST									W	31-27
11/01	at Lions			ON INACTIVE LIST										41-21
11/08	Ravens			ON INACTIVE LIST										10-24
11/12	at Titans			INACTIVE									W	34-17
11/22	Packers			ON INACTIVE LIST									W	34-31+
11/29	Titans			INACTIVE								L	26-45	
12/06	at Texans		INACTIVE									W	26-20	
12/13	at Raiders		ON INACTIVE LIST									W	44-27	
12/20	Texans		ON INACTIVE LIST								W	27-20		
12/27	at Steelers		ON INACTIVE LIST								L	24-28		
01/03	Jaguars	Р	0	0	0.0	0	0	0	0	0.0	0	0	W	28-14
2020 TOTALS		1-0	0	0	0.0	0	0	0	0	0.0	0	0	11-5	

^{+ -} Overtime

2020 GAME-BY-GAME POSTSEASON STATISTICS (COLTS)

			RECEIVING				RUSHING							
DATE	OPPONENT	P/S	NO.	YDS.	AVG.	LG	TD	NO.	YDS.	AVG.	LG	TD	W/L	SCORE
01/09	at Bills		INACTIVE									L	24-27	
2020 TOTALS		0-0	0	0	0.0	0	0	0	0	0.0	0	0	0-1	





EDDY PINEIRO: SIGNED BY THE COLTS AS A FREE AGENT ON MAY 17, 2021.



5-11 * 190 LBS NFL EXP: 4 (IST YEAR WITH THE COLTS) BORN: 9/13/95



COLLEGE: **FI.ORIDA**

4TH-AND-SHORT

- In his first three seasons, he converted 23-of-28 field goals (82.1 percent) and 27of-29 extra points (93.1 percent) for 96 points in 16 games.
- At Florida, he registered an 88.4 career field goal percentage, which ranks first in school history (minimum 35 attempts).
- Played soccer at ASA Community College in Miami before attending Florida.
- Only competed in seven football games during his high school career.

A PATH LESS TRAVELED

Before strapping up his helmet, Pineiro laced up his soccer cleats. For the longest time, that's all he wanted to be. He wanted to follow in the footsteps of his father, who played professionally for the Fort Lauderdale Strikers briefly. At Miami Sunset High School, he started at midfield but was moved to forward, like his dad, where he would go on to lead all of South Florida with 28 goals. Pineiro attended ASA College to continue his soccer career. The school started a football program and began hosting football tryouts, and ironically, Pineiro's father encouraged him to try out. He ended up impressing the coaches and never played a snap at ASA, saving his eligibility for major college football. He received scholarship offers from Alabama and Florida, and decided to play for the Gators. After leaving his

and decided to mark on the Gator football program, Pineiro would declare for the 2017 NFL Draft ranking first in field goal conversion rate and sixth in field goals made in school history.



EDDY PINEIRO

KICKER



NFL HIGHLIGHTS

- Has played in 16 career games in his time with the Chicago Bears (2019-20) and Raiders (2018) and has converted 23-of-28 field goals (82.1 percent) and 27-of-29 extra points (93.1 percent) for 96 points.
- . Spent the 2020 season on Chicago's Injured Reserve list.
- In 2019, he saw action in all 16 games with Chicago and converted 23-of-28 field goals (82.1 percent) and 27of-29 extra points (93.1 percent) for 96 points. He also recorded 26 touchbacks on kickoffs. He converted 11 consecutive field goals to end the season.
- Spent the 2018 season on Oakland's Injured Reserve list.

COLLEGE HIGHLIGHTS

- Appeared in 24 games at Florida (2016-17) and converted 38-of-43 field goals (88.4 percent) and 56-of-58 extra points (96.6 percent) for 170 total points. His 88.4 career field goal percentage ranks first in school history (minimum 35 attempts).
- In 2017, he earned Second Team All-SEC and Third Team All-America honors after he saw action in 11 games and converted 17-of-18 field goals (a nation-high 94.4 percent) and 24-of-26 extra points (92.3 percent) for 75 points. He connected on 16 consecutive field goals to end the season, which tied Jeff Chandler (2001) for the second-longest streak in school history.
- Appeared in 13 games in 2016 and converted 21-of-25 field goals (84.0 percent) and 32-of-32 extra points (100 percent) for 95 total points. He connected on 11 field goals of 40-plus yards, which was the most by a Florida kicker since 1996. In a win at LSU, he garnered SEC Special Teams Player of the Week after he converted three field goals.

PERSONAL

- . Attended Miami Sunset (Fla.) Senior High School.
- Prior to attending Florida, he played soccer at ASA Community College in Miami.
- During his high school career, he only competed in seven football games.
- He trained with kicking coach, Brandon Kornblue, leading up to his collegiate career.
- · A native of Miami.

ADDITIONAL TRANSACTIONS

- Acquired by the Chicago Bears in a trade with the Oakland Raiders on May 7, 2019.
- Signed by Oakland as an undrafted free agent on May 4, 2018.

		EDD	Y PINEIR	O'S - NF	L REGU	ILAR SI	EASON	STATIS	TICS		
DATE	TEAM	GP	FGM	FGA	PCT.	LG	ХP	XPA	PCT.	BLK	PTS
2018	Raiders	0	0	0	0.0	0	0	0	0.0	0	0
2019	Bears	16	23	28	82.1	53	27	29	93.1	0	96
2020	Bears	0	0	0	0.0	0	0	0	0.0	0	0
TOTAL	S	16	23	28	82.1	53	27	29	93.1	0	96

		EDDY	PINEIR	D'S - NFI	REGU	LAR SEA	ASON S	TATISTI	cs		
DATE	TEAM	1-19	PCT.	20-29	PCT.	30-39	PCT.	40-49	PCT.	50+	PCT.
2018	Raiders	0-0	0.0	0-0	0.0	0-0	0.0	0-0	0.0	0-0	0.0
2019	Bears	1-1	100.0	8-8	100.0	9-10	90.0	3-7	42.9	2-2	100.0
2020	Bears	0-0	0.0	0-0	0.0	0-0	0.0	0-0	0.0	0-0	0.0
TOTAL	S	1-1	100.0	8-8	100.0	9-10	90.0	3-7	42.9	2-2	100.0



SINGLE-GAME HIGHS: KICKER

Kickoff Average

Field Goals Made 4 at Minnesota Vikings, Dec 29, 2019

3 vs. Los Angeles Chargers, Oct 27, 2019

...2 more at 3.

Field Goal Attempts 5 vs. Los Angeles Chargers, Oct 27, 2019 4 at Minnesota Vikings, Dec 29, 2019

3 vs. Minnesota Vikings, Sep 29, 2019 ...1 more at 3.

Longest Field Goals Made 53 at Denver Broncos, Sep 15, 2019

46 vs. Kansas City Chiefs. Dec 22, 2019

...1 more at 46.

PATs Made 4 vs. Dallas Cowboys, Dec 05, 2019

...1 more at 4.

PAT Attempts 4 vs. Dallas Cowbovs, Dec 05, 2019

...1 more at 4.

Points 13 at Minnesota Vikings, Dec 29, 2019

10 vs. Los Angeles Chargers, Oct 27, 2019 ...2 more at 10.

64.8 at Minnesota Vikings, Dec 29, 2019.

62.0 vs. Dallas Cowbovs, Dec 05, 2019

...1 more at 62.0.

Field Goal Percentage 100.0 at Minnesota Vikings, Dec 29, 2019

60.0 vs. Los Angeles Chargers, Oct 27, 2019

2018 GAME-BY-GAME REGULAR-SEASON STATISTICS (RAIDERS)

										`	,		
				FIELD GOA	LS			EXTR	A POINTS				
DATE	OPPONENT		FGM	FGA	PCT	LG	XP	XPA	PCT	BLK	PTS	W/L	SCORE
09/10	Rams					1 DID	NOT PLAY					L	13-33
09/16	at Broncos					1 DID	NOT PLAY					L	19-20
09/23	at Dolphins					1 DID	NOT PLAY					L	20-28
09/30	Browns					1 DID	NOT PLAY					W	45-42+
10/07	at Chargers					1 DID	NOT PLAY					L	10-26
10/14	Seahawks					1 DID	NOT PLAY					L	3-27
10/28	Colts				L	28-42							
11/01	at 49ers				L	3-34							
11/11	Chargers					NOT C	N ROSTER					L	6-20
11/18	at Cardinals					NOT C	N ROSTER					W	23-21
11/25	at Ravens					NOT C	N ROSTER					L	17-34
12/02	Chiefs					NOT C	N ROSTER					L	33-40
12/09	Steelers		NOT ON ROSTER									W	24-21
12/16	at Bengals		NOT ON ROSTER									L	16-30
12/24	Broncos					NOT C	N ROSTER					W	27-14
12/30	at Chiefs					NOT C	N ROSTER					L	3-35
2018 TO	DTALS	0	0	0	0.0	0	0	0	0.0	0	0	4-12	

+ - Overtime

2019 GAME-BY-GAME REGULAR-SEASON STATISTICS (BEARS)

				FIELD GOA	ALS			EXT	RA POINTS				
DATE	OPPONENT		FGM	FGA	PCT	LG	XP	XPA	PCT	BLK	PTS	W/L	SCORE
09/05	Packers	Р	1	1	100.0	38	0	0	0.0	0	3	L	3-10
09/15	at Broncos	P	3	3	100.0	53	1	1	100.0	0	10	W	16-14
09/23	at Washington	Р	1	2	50.0	38	4	4	100.0	0	7	W	31-15
09/29	Vikings	Р	3	3	100.0	38	1	1	100.0	0	10	W	16-6
10/06	at Raiders	Р	0	0	0.0	0	3	3	100.0	0	3	L	21-24
10/20	Saints	P	1	1	100.0	46	2	2	100.0	0	5	L	25-36
10/27	Chargers	Р	3	5	60.0	25	1	1	100.0	0	10	L	16-17
11/03	at Eagles	Р	0	0	0.0	0	2	2	100.0	0	2	L	14-22
11/10	Lions	Р	0	0	0.0	0	2	3	66.7	0	2	W	20-13
11/17	at Rams	P	0	2	0.0	0	1	1	100.0	0	1	L	7-17
11/24	Giants	P	2	2	100.0	26	1	2	50.0	0	7	W	19-14
11/28	at Lions	Р	1	1	100.0	30	3	3	100.0	0	6	W	24-20
12/05	Cowboys	Р	1	1	100.0	36	4	4	100.0	0	7	W	31-24
12/15	at Packers	Р	2	2	100.0	30	1	1	100.0	0	7	L	13-21
12/22	Chiefs	P	1	1	100.0	46	0	0	0.0	0	3	L	3-26
12/29	at Vikings	P	4	4	100.0	34	1	1	100.0	0	13	W	21-19
2019 T	DTALS	16	23	28	82.1	53	27	29	93.1	0	96	8-8	



2020 GAME-BY-GAME REGULAR-SEASON STATISTICS (BEARS)

				FIELD GOA	LS			EXTE	RA POINTS				
DATE	OPPONENT		FGM	FGA	PCT	LG	XP	XPA	PCT	BLK	PTS	W/L	SCORE
09/13	at Lions					INJURE	D RESERVE					W	27-23
09/20	Giants					INJURE	D RESERVE					W	17-13
09/27	at Falcons					INJURE	D RESERVE					W	30-26
10/04	Colts					INJURE	D RESERVE					L	11-19
10/08	Buccaneers					INJURE	D RESERVE					W	20-19
10/18	at Panthers					INJURE	D RESERVE					W	23-16
10/26	at Rams				L	10-24							
11/01	Saints		INJURED RESERVE										
11/08	at Titans					INJURE	D RESERVE					L	17-24
11/16	Vikings					INJURE	D RESERVE					L	13-19
11/29	at Packers					INJURE	D RESERVE					L	25-41
12/06	Lions					INJURE	D RESERVE					L	30-34
12/13	Texans		INJURED RESERVE									W	36-7
12/20	at Vikings		INJURED RESERVE									W	33-27
12/27	at Jaguars					INJURE	D RESERVE					W	41-17
01/03	Packers					INJURE	D RESERVE					L	16-35
2020 TO	2020 TOTALS 0 0 0 0.0 0 0 0 0.0 0 8-8										8-8		

^{+ -} Overtime

2020 GAME-BY-GAME POSTSEASON STATISTICS (BEARS)

				FIELD GOA	LS			EXT	A POINTS				
DATE	OPPONENT		FGM	FGA	PCT	LG	XP	XPA	PCT	BLK	PTS	W/L	SCORE
01/10	at Saints					INJUR	ED RESERV	/E				L	9-21
2020 TO	TALS	0	0	0	0.0	0	0	0	0.0	0	0	0-1	



DANNY PINTER: SELECTED BY THE COLTS IN THE FIFTH ROUND (149TH OVERALL) OF THE 2020 NFL DRAFT.



6-4° 301 LBS

NFL EXP: 2
(2ND YEAR WITH THE COLTS)

BORN: 6/19/96



COLLEGE: **BALL STATE**

4TH-AND-SHORT

- In his first season, he appeared in 13 games (one start) on offense and special teams.
- In Week 12 of 2020 vs. TEN, he made his first career start at center.
- As a senior at Ball State, he earned First Team All-MAC honors at right tackle.
- Started his collegiate career at tight end before moving to tackle.

DOWN THE STRETCH

What is on your bucket list: Catch a marlin, visit every national park

Do you have any pets: I have one dog who is a lab/ pit mix.

Do you have a pregame ritual: I stick to the same routine every time.

What is the best advice you've been given: You become what you think about.

Who is your mentor: My parents

Who is your favorite artist: Eric Church

What is your favorite food: Steak

What is your favorite vacation spot: Eagle River, Wisconsin

What is your favorite TV show: "River Monsters"

What is your favorite movie: "The Revenant"

What are your pet peeves: People who don't give full effort.

What is one thing you can't live without: A fishing rod

Who was your favorite athlete growing up: Brian Urlacher

What are your hobbies off the field: Fishing and hiking



@dannypinter75



63 DANNY PINTER

U

GUARD

INDIANA THROUGH AND THROUGH

Pinter has spent his entire life in the great state of Indiana. He grew up in South Bend and attended John Adams High School before accepting his only Division I scholarship offer from Ball State in Muncie, Ind. After a successful career at Ball State and earning First Team All-MAC honors in 2019, Pinter became the first player from South Bend drafted since Charles Swann in 1992. He enjoys playing professionally in the only state he knows "I mean this state means a lot to me. I've lived here my whole life, I have played football here my whole life. So to have the opportunity to stay here and stay around a bunch of people who helped me get to his point is — really, I can't put it into words. I mean I am so excited."

NFL HIGHLIGHTS

 In 2020, he appeared in 13 games (one start) on offense and special teams. He made his first career start at center in Week 12 vs. Tennessee. He saw action in one postseason contest.

COLLEGE HIGHLIGHTS

- Appeared in 43 games (35 starts) at Ball State (2015-19) while playing both right tackle and tight end and was an All-MAC Academic selection four times (2016-19).
- As a senior, he was named an All-MAC first-team selection after he started 12 games at right tackle and was one of two offensive linemen to start every game. Helped the offense rush for more than 200 yards in seven games, including a season-best 374 yards in a win over Toledo. He also earned Ball State's John Magnabosco Award, which is given to the most outstanding player, and the Ball State Dave McLain Leadership Award. He scored a five-yard touchdown on a lateral against Central Michigan.
- In 2018, he switched to offensive tackle and started all 12 games and was the only offensive lineman to start every game at the same position. Against Central Connecticut, he helped the offense rush for a seasonhigh 316 yards. He helped block for a rushing attack that rushed 51 times in a win against Central Michigan.
- As a redshirt sophomore, he saw action in seven games (six starts) at tight end and recorded six receptions for 46 yards and one touchdown. Received the Ball State Ray Louthen Award, which is given to the most improved player. He suffered a season-ending injury against Central Michigan.
- In 2016, he appeared in 12 games (five starts) and tallied three receptions for 10 yards. Earned his first collegiate start at Indiana.
- Redshirted the 2015 season

MR. VERSATILE

Pinter came into his freshman year at Ball State expecting to play tight end all four years. In high school, he tallied 46 receptions for 792 yards at tight end. After redshirting his freshman year in Muncie, he spent two seasons at tight end and totaled nine receptions for 56 yards and one touchdown. His coach came to him to see if he was willing to make the switch to tackle, and Pinter was all for it. He ended up starting all 24 games combined the next two seasons at right tackle while earning All-MAC first-team honors and Ball State's John Magnabosco award, which is given to the most outstanding player, in 2019. He is happy with the switch and knows it helped him get to the NFL. "I mean I love offensive line, it fits me well and it definitely helped me get to this point."

PERSONAL

- Attended John Adams High School in South Bend, Ind. and helped lead the team to an 18-14 record in his career, including the school's winningest season in more than 50 years his sophomore year.
- He was selected a team captain as a senior and was named an Indiana Football Coaches Association All-State selection after he totaled 27 receptions for 492 yards and two touchdowns as well as 66 tackles, 22.0 tackles for loss, 8.0 sacks and three blocked kicks. He also earned the team's MVP award.
- For his career, he totaled 46 receptions for 792 yards as well as 138 tackles, 40.0 tackles for loss and 12.0 sacks.
- Tallied four blocked kicks during his high school career.
- Lettered in basketball as well and helped the team to back-to-back sectional championships.
- As a junior, he earned the basketball team's Most Improved Player.
- Participated in the NFL's My Cause My Cleats initiative and represented the National Wildlife Federation (2020).
- In 2020, he volunteered in many Colts community initiatives, including four mobile pantry distributions, attending a Marion County Juvenile Detention Center activation event and meeting virtually with patients from Riley Hospital for Children.
- Majored in business administration.
- · A native of South Bend, Ind.

63 DANNY PINTER



DANNY PINTER'S - NFL REGULAR SEASON STATISTICS

William Co.	41,000		100000
DATE T	ГЕАМ	GP	GS
		ur	uo
2020 (Colts	13	1
TOTALS		12	4

DANNY PINTER'S - NFL POSTSEASON STATISTICS DATE TEAM GP GS 2020 Colts 1 0 TOTALS 1 0

2020 GAME-BY-GAME REGULAR-SEASON STATISTICS (COLTS)

DATE	OPPONENT	P/S		W/L	SCORE
09/13	at Jaguars	Р		L	20-27
09/20	Vikings	Р		W	28-11
09/27	Jets	Р		W	36-7
10/04	at Bears	Р		W	19-11
10/11	at Browns		DID NOT PLAY (NON-INJURY)	L	23-32
10/18	Bengals		DID NOT PLAY (NON-INJURY)	W	31-27
11/01	at Lions		DID NOT PLAY (NON-INJURY)	W	41-21
11/08	Ravens	Р		L	10-24
11/12	at Titans	Р		W	34-17
11/22	Packers	P		W	34-31+
11/29	Titans	S		L	26-45
12/06	at Texans	Р		W	26-20
12/13	at Raiders	Р		W	44-27
12/20	Texans	Р		W	27-20
12/27	at Steelers	P		L	24-28
01/03	Jaguars	P		W	28-14
2020 TO	DTALS	13-1		11-5	

+ - Overtime

2020 GAME-BY-GAME POSTSEASON STATISTICS (COLTS)

DATE	OPPONENT	P/S	W/L	SCORE
01/09	at Bills	Р	L	24-27
2020 T	OTALS	1-0	0-1	

MICHAEL PITTMAN JR.

U

WIDE RECEIVER

MICHAEL PITTMAN JR.: SELECTED BY THE COLTS IN THE SECOND ROUND (34TH OVERALL) OF THE 2020 NFL DRAFT.



6-4 ° 223 LBS **NFL EXP:** 2 (2ND YEAR WITH THE COLTS) **BORN:** 10/5/97



4TH-AND-SHORT

- In his rookie season, he tallied 40 receptions for 503 yards and one touchdown in 13 games (eight starts).
- In the 2020 AFC Wild Card matchup at BUF, he had 90 receiving yards, which were the second-most receiving yards by a Colts player in a playoff game in franchise history.
- His father, Michael, played 11 seasons in the NFL with the Cardinals (1998-2001), Buccaneers (2002-07) and Broncos (2008). He won SB XXXVII with the Buccaneers.
- Has over 370,000 subscribers and over 75 videos posted on his Youtube channel.

DOWN THE STRETCH

Do you have any pets: I have two cats and one dog.

Do you have any nicknames: Pitt

What is the best advice you've been given: Never be disadvantaged by giving your best effort.

Who is your mentor: My father and coaches

What is your favorite food: Spaghetti

What is your favorite vacation spot: Costa Rica

What is your favorite TV show: "Game of Thrones"

What is your favorite movie: "Lion King"

What are your pet peeves: Driving slow and walking slow

Do you have any hidden talents: Fishing

What is one thing you can't live without: My family

Who was your favorite athlete growing up: Kobe Bryant

Who was your favorite athlete growing up: Fishing and traveling



0

MICHAEL **PITTMAN JR**.



WIDE RECEIVER

A FAMILY BUSINESS

Pittman Jr. had a front-row seat to what it takes to make it to the NFL. His father, Michael Pittman Sr., played in the NFL for the Cardinals, Buccaneers and Broncos for a combined 11 seasons and accumulated 5.627 rushing yards and 3,512 receiving yards. He also won Super Bowl XXXVII with the Bucs. Pittman Jr. leaned on his dad for advice throughtout his journey to the NFL. "It's just awesome to have him because he's pretty much coached me up my whole life about the NFL, dealing with coaches. locker-room life and basically teaching me to be a football player throughout my whole life," Pittman Jr. said. His dad also always knew he would be a wide receiver. "He predicted that I was going to be a receiver because when I was in high school I played linebacker, I played safety and I played running back. So not until my junior year of high school is when I really started playing wideout. Then my freshman year when I was struggling, he told me that one day that I was going to be one of the top wideouts and I ended up being a finalist for the Biletnikoff."



A YOUTUBE HOBBY

Off the field, Pittman Jr. enjoys creating content for his YouTube channel. He and his fiancée, Kianna, document everything from his path to the draft, pranks with his family as well as moves and endorsement signings. Their account, 'Michael and Kianna' has over 370,000 subscribers and over 75 videos posted.

NFL HIGHLIGHTS

 In 2020, he competed in 13 games (eight starts) and tallied 40 receptions for 503 yards and one touchdown as well as three carries for 26 yards. In Week 9 vs. Baltimore, he registered four receptions for a game-high 56 yards. In Week 10 at Tennessee, he recorded career-highs in receptions (seven) and receiving yards (101). He became the first Colts' rookie to have 100 receiving yards in a single game since Donte Moncrief in 2014. In Week 11 vs. Green Bay, he led the team in receiving for the second consecutive week with three receptions for 66 yards and his firstcareer touchdown. He recorded at least 55 receiving yards in three consecutive games and became only the fifth Colts rookie to log 55-plus receiving yards in three consecutive games (Edgerrin James, Marvin Harrison, Andre Rison and Bill Brooks, who did it twice). Started

NFL HIGHLIGHTS CONT...

one postseason contest and had five receptions for 90 vards. His 90 yards were the second-most receiving vards by a Colts player in a playoff game in franchise history.

COLLEGE HIGHLIGHTS

- Appeared in 48 games (30 starts) at USC (2016-19) and tallied 171 receptions for 2.519 vards (14.7 avg.) and 19 touchdowns. He had nine 100-yard receiving games in his career and his 171 career receptions rank 12th in school history.
- In 2019, he was a team captain and started all 13 games and totaled 101 receptions for 1,275 yards (12.6) avg.) and 11 touchdowns. He ranked near the top of the nation per game in receptions (fifth), receiving yards (15th) and receiving touchdowns (19th). Among Pac-12 receivers, he ranked in the top three in receptions (first), receiving yards (third) and receiving touchdowns (second). He made the 2019 Associated Press All-America second-team, Football Coaches All-America second-team. Walter Camp All-America secondteam and Phil Steele All-America second-team. He was awarded the 2019 Pop Warner College Football Award, which is given to a senior who made an impact on the field, classroom and community. Was a finalist for the Biletnikoff Award and for the Witten Award, Named the team's MVP and also won USC's Community Service Award and Lifters Award. Against Utah, he tallied 10 receptions for a career-high 232 yards and one touchdown. It was the fifth-most receiving yards in a game by a Trojan in school history.
- As a junior, he earned All-Pac-12 honorable mention honors after he recorded 41 receptions for 758 yards (18.5 avg.) and six touchdowns. Also was named to the Phil Steele All-Pac-12 second-team. His yards per reception ranked first in the Pac-12 and ranked 19th nationally and he earned USC's Offensive Perimeter Player of the Year Award.
- In 2017, saw action in 11 games (six starts) and accumulated 23 receptions for 404 yards (17.6 avg.) and two touchdowns. He also added six tackles, one blocked punt and two punt returns for 89 yards and one touchdown, Named a First Team All-Pac-12 selection as a special teams player and was selected as USC's Co-Special Teams Player of the Year, Against UCLA, he returned a punt for a 72-yard touchdown and went on to win Pac-12 Special Teams Player of the Week.
- As a true freshman, he appeared in 13 games on offense and special teams and totaled six receptions for 82 yards (13.7). He also tallied two punt returns for 63 yards (31.5) avg.) and four kickoff returns for 31 yards (7.8 avg.). On special teams, he added seven tackles, one forced fumble and a blocked punt.



WIDE RECEIVER

PERSONAL

- Attended Oaks Christian High School in Westlake Village, Calif. and was named a 2015 Parade First Team All-America and USA Today's All-California Offensive Player of the Year.
- As a senior, he played both wide receiver and safety and totaled 81 receptions for 1,990 yards and 24 touchdowns as well as 31 tackles and an interception. Also added 17 kickoff returns for 477 yards and one touchdown.
- As a junior, he was named a Cal-Hi Sports All-State Junior second-team choice, Los Angeles Daily News All-Area first-team selection and All-Marmonte League Co-Receiver of the Year after recording 47 receptions for 914 yards and 12 touchdowns.
- His father, Michael, played 11 seasons in the NFL with the Cardinals (1998-2001), Buccaneers (2002-07) and Broncos (2008). He won Super Bowl XXXVII with the Buccaneers.
- His brother, Mycah, is a wide receiver at the University of Oregon. The duo played each other on Nov. 2, 2019 when USC hosted Oregon. Michael (eight receptions for 37 yards) and Mycah (three receptions for 36 yards) each registered a receiving touchdown as the Ducks won, 56-24.
- . He was also recruited as a safety and linebacker.
- Participated in the NFL's My Cause My Cleats initiative and represented the National Stuttering Association.
- In 2020, he met with kids virtually from Riley Hospital for Children.
- Majored in sociology at USC.
- · Him and his fiancée, Kianna, have a daughter, Mila.
- A native of Woodland Hills, Calif.

		MICHAE	L PIT	TMAN .	JR.'S - 1	NFL RE	GULAF	R SEA	SON S	TATIST	ics	177	
RECEIVING RUSHING													
DATE	TEAM	GP	GS	NO.	YDS.	AVG.	LG	TD	NO.	YDS.	AVG.	LG	TD
2020	Colts	13	8	40	503	12.6	45t	1	3	26	8.7	21	0
TOTAL	S	13	8	40	503	12.6	45T	1	3	26	8.7	21	0

		MICH	AEL P	ITTMA	N JR.'S	- NFL F	POSTS	SEASC	ON STA	ATISTIC	S		
	RECEIVING RUSHING												
DATE	TEAM	GP	GS	NO.	YDS.	AVG.	LG	TD	NO.	YDS.	AVG.	LG	TD
2020	Colts	1	1	5	90	18.0	32	0	1	11	11.0	11	0
TOTAL	S	1	1	5	90	18.0	32	0	1	11	11.0	11	0

		MICHAEL I	PITTMAI	N JR.'S	- NFL I	REGUI	LAR SE	ASON	STATIS	TICS			
	KICKOFF RETURNS PUNT RETURNS												
DATE	TEAM	RET.	YDS.	AVG.	LG	TD	NO.	FC	YDS.	AVG.	LG	TD	
2020	Colts	0	0	0.0	0	0	0	0	0.0	0	0		
TOTAL	S	0	0	0.0	0	0	0	0	0	0.0	0	0	





MICHAEL **PITTMAN JR**.



WIDE RECEIVER

MICHAEL PITTMAN JR.'S - NFL POSTSEASON STATISTICS												
		KICKOFF RETURNS PUNT RETURNS										
DATE	TEAM	RET.	YDS.	AVG.	LG	TD	NO.	FC	YDS.	AVG.	LG	TD
2020	Colts	0	0	0.0	0	0	0	0	0	0.0	0	0
TOTAL	S	0	0	0.0	0	0	0	0	0	0.0	0	0

SINGLE-GAME HIGHS: RUSHING/RECEIVING

Rush Attempts 1 vs. Jacksonville Jaguars, Jan 03, 2021 **Longest Receptions** ...2 more at 1. Rushing Yards 21 at Tennessee Titans, Nov 12, 2020 3 at Las Vegas Raiders, Dec 13, 2020 Receiving TDs 2 vs. Jacksonville Jaguars, Jan 03, 2021 **All-Purpose Yards Longest Runs** 21 at Tennessee Titans, Nov 12, 2020 3 at Las Vegas Raiders, Dec 13, 2020 56 vs. Baltimore Ravens, Nov 08, 2020 2 vs. Jacksonville Jaguars, Jan 03, 2021 Receptions 7 at Tennessee Titans, Nov 12, 2020. Most TDs 5 at Houston Texans, Dec 06, 2020 4 vs. Baltimore Ravens, Nov 08, 2020 ...1 more at 4. Receiving Yards 101 at Tennessee Titans, Nov 12, 2020 66 vs. Green Bay Packers, Nov 22, 2020

45t vs. Green Bay Packers, Nov 22, 2020 40 at Tennessee Titans, Nov 12, 2020 30 at Tennessee Titans Nov 12 2020 1 vs. Green Bay Packers, Nov 22, 2020 122 at Tennessee Titans, Nov 12, 2020 66 vs. Green Bay Packers, Nov 22, 2020

Miscellaneous Tackles 1 at Pittsburgh Steelers, Dec 27, 2020 1 vs. Green Bay Packers, Nov 22, 2020

SINGLE-GAME HIGHS - POSTSEASON: RUSHING/RECEIVING

1 at Buffalo Bills, Jan 09, 2021 **Rush Attempts Receiving Yards** 11 at Buffalo Bills, Jan 09, 2021 **Rushing Yards Longest Receptions Longest Runs** 11 at Buffalo Bills, Jan 09, 2021 Receptions 5 at Buffalo Bills, Jan 09, 2021 **All-Purpose Yards**

56 vs. Baltimore Ravens, Nov 08, 2020

90 at Buffalo Bills, Jan 09, 2021 32 at Buffalo Bills, Jan 09, 2021 31 at Buffalo Bills, Jan 09, 2021 22 at Buffalo Bills, Jan 09, 2021 101 at Buffalo Bills, Jan 09, 2021

100-YARD RECEIVING GAMES (1): REGULAR SEASON

DATE	TEAM	NO.	YDS.	AVG.	LG	TD
11/12/20	at Titans	7	101	14.4	40	0

2020 GAME-BY-GAME REGULAR-SEASON STATISTICS (COLTS)

				REC	EIVING				RUS	SHING				
DATE	OPPONENT	P/S	NO.	YDS.	AVG.	LG	TD	NO.	YDS.	AVG.	LG	TD	W/L	SCORE
09/13	at Jaguars	Р	2	10	5.0	5	0	0	0	0.0	0	0	L	20-27
09/20	Vikings	P	4	37	9.3	16	0	0	0	0.0	0	0	W	28-11
09/27	Jets	S	3	26	8.7	13	0	0	0	0.0	0	0	W	36-7
10/04	at Bears					INJ	URED RE	SERVE					W	19-11
10/11	at Browns					INJ	URED RE	SERVE					L	23-32
10/18	Bengals					INJ	URED RE	SERVE					W	31-27
11/01	at Lions	P	1	6	6.0	6	0	0	0	0.0	0	0	W	41-21
11/08	Ravens	S	4	56	14.0	18	0	0	0	0.0	0	0	L	10-24
11/12	at Titans	S	7	101	14.4	40	0	1	21	21.0	21	0	W	34-17
11/22	Packers	S	3	66	22.0	45t	1	0	0	0.0	0	0	W	34-31+
11/29	Titans	S	2	28	14.0	14	0	0	0	0.0	0	0	L	26-45
12/06	at Texans	P	5	46	9.2	13	0	0	0	0.0	0	0	W	26-20
12/13	at Raiders	P	2	42	21.0	23	0	1	3	3.0	3	0	W	44-27
12/20	Texans	S	2	19	9.5	13	0	0	0	0.0	0	0	W	27-20
12/27	at Steelers	S	3	38	12.7	26	0	0	0	0.0	0	0	L	24-28
01/03	Jaguars	S	2	28	14.0	15	0	1	2	2.0	2	0	W	28-14
2020 TO	DTALS	13-8	40	503	12.6	45T	1	3	26	8.7	21	0	11-5	

+ - Overtime

MICHAEL PITTMAN JR.



WIDE RECEIVER

2020 GAME-BY-GAME POSTSEASON STATISTICS (COLTS)

				REC	EIVING			RUSHING						
DATE	OPPONENT	P/S	NO.	YDS.	AVG.	LG	TD	NO.	YDS.	AVG.	LG	TD	W/L	SCORE
01/09	at Bills	S	5	90	18.0	32	0	1	11	11.0	11	0	L	24-27
2020 TO	DTALS	1-1	5	90	18.0	32	0	1	11	11.0	11	0	0-1	



U

CHRIS REED: SIGNED BY THE COLTS AS AN UNRESTRICTED FREE AGENT ON APRIL 1. 2021.



6-3° 314 LBS NFL EXP: 6 (IST YEAR WITH THE COLTS) BORN: 7/22/92



COLLEGE: Minnesota State-Mankato

4TH-AND-SHORT

- In his first five seasons, he competed in 47 games (23 starts).
- Selected as a member of the 2020 NCAA Division II Athlete Hall of Fame Class for his performance in discus, hammer and shot put.
- Won national championships in outdoor shot put in 2013 and 2014.
- Named the Nebraska High School Field Athlete of the Year in 2009.

DOWN THE STRETCH

What is on your bucket list: Eat a pizza from where it originated in Italy

Do you have any pets: I have two dogs, Kato and Kona.

Do you have any nicknames: I have been called Creed in the past.

What is your favorite food: BBQ or Italian food

What is your favorite TV show: "Band of Brothers", "24" and "The Office"

What are your pet peeves: Dogs barking at nothing

Do you have any hidden talents: Good at grilling/cooking and I play the drums

What is one thing you can't live without: My family

Who was your favorite athlete growing up: Reese Hoffa

What are your hobbies off the field: Cooking, lifting, video games/watching shows and hanging out with my wife and daughter

@creed__64



NCAA HALL OF FAMER

A lot of NFL players were multi-sport athletes in high school, but there are only a select few who were in college - nonetheless, a Hall of Famer in their other sport. Reed is one of the select few. While playing football at Minnesota State-Mankato, he also threw discus, hammer and shot put. He won national championships in outdoor shot put in 2013 and 2014. He also accumulated 13 Northern Sun Intercollegiate Conference titles and earned 11 All-America honors between indoor and outdoor track & field during his career. He was named a member of the 2020 NCAA Division II Athlete Hall of Fame Class.



Photo Courtesy: Minnesota State Mankato

NFL HIGHLIGHTS

- Has competed in 47 career games (23 starts) in his time with the Carolina Panthers (2019-20), Miami Dolphins (2019) and Jacksonville Jaguars (2016-18).
- In 2020, he started all 14 games he appeared in at left quard. He protected Teddy Bridgewater, who set the single-season franchise record in completion percentage (69.1).
- · Competed in eight total games (one start at center) in 2019 with the Panthers and Dolphins. He saw action in three games on special teams for Carolina after being claimed off waivers from Miami.
- In 2018, he saw action in nine games (one start at right guard) with Jacksonville.
- · Appeared in six games (three starts at left guard) in
- In 2016, he competed in 10 games (four starts at left guard). In Weeks 12 and 13, he started each game and helped Jacksonville eclipse 150 rushing yards.
- Spent the entire 2015 season on the Jacksonville practice squad.

COLLEGE HIGHLIGHTS

- Appeared in 47 games (46 starts) on the offensive line at Minnesota State-Mankato (2010-14) and also set school records in indoor shot put, outdoor shot put, indoor weight throw and outdoor hammer throw.
- As a redshirt senior, he started all 15 games and helped the team rush for 3,625 yards on the season. He earned D2Football.com First Team All-America honors. He also was named to the NSIC South Division All-Conference first-team.
- In 2013, he started all 12 games and earned NSIC South Division All-Conference second-team honors. He

COLLEGE HIGHLIGHTS CONT...

- also earned NCAA DII Track & Field All-America honors in outdoor shot put.
- As a redshirt sophomore, he saw action in nine games (eight starts). He helped the team rush for 38 touchdowns, which was the second most in singleseason school history.
- In 2011, he started 11 games and helped the offense rush for 167.9 yards per game.
- Redshirted the 2010 season.

PERSONAL

- Attended Omaha Central (Neb.) High School.
- · Earned all-state honors in football.
- Also lettered in track and field and won two state titles.
- He won the NCAA DII outdoor shot put title in 2013 and
- · Named the Nebraska High School Field Athlete of the Year in 2009.
- Majored in psychology.
- Married to his wife Anna, and they have a daughter, Brynnley.
- · A native of Omaha, Neb.

ADDITIONAL TRANSACTIONS

- Claimed by Carolina off waivers from Miami on December 5,
- Waived by the Dolphins on December 4, 2019.
- · Signed by Miami as an unrestricted free agent on March
- · Signed to the Jacksonville active roster from the practice squad on October 7, 2017.
- · Signed to the Jaguars practice squad on September 3, 2017.
- Waived by Jacksonville on September 2, 2017.
- Signed by the Jaguars to a reserve/future contract on January 5, 2016.
- Signed to the Jacksonville practice squad on September 6. 2015.
- Waived by the Jaguars on September 4, 2015.
- Signed by Jacksonville as an undrafted free agent on May 3, 2015.



		СН	RIS REE	D'S - NFL REGULAR SEASON STATISTICS
DATE	TEAM	GP	GS	
2016	Jaguars	10	4	
2017	Jaguars	6	3	
2018	Jaguars	9	1	
2019	Dolphins	5	1	
				Went from Miami to Carolina.
2019	Panthers	3	0	
2019	TOTAL	8	1	
2020	Panthers	14	14	
TOTAL	S	47	23	

		(CHRIS	REED'S - NFL POSTSEASON STATISTICS
DATE	TEAM	GP	GS	
2017	Jaguars	0	0	
TOTAL	S	0	0	

2016 GAME-BY-GAME REGULAR-SEASON STATISTICS (JAGUARS)

DATE	OPPONENT	P/S		W/L	SCORE
09/11	Packers		INACTIVE	L	23-27
09/18	at Chargers		INACTIVE	L	14-38
09/25	Ravens	S		L	17-19
10/02	Colts		ON INACTIVE LIST	W	30-27
10/16	at Bears	Р		W	17-16
10/23	Raiders	P		L	16-33
10/27	at Titans	Р		L	22-36
11/06	at Chiefs	Р		L	14-19
11/13	Texans	Р		L	21-24
11/20	at Lions	Р		L	19-26
11/27	at Bills	S		L	21-28
12/04	Broncos	S		L	10-20
12/11	Vikings	S		L	16-25
12/18	at Texans		INACTIVE	L	20-21
2016 TO	DTALS	10-4		2-12	

2017 GAME-BY-GAME REGULAR-SEASON STATISTICS (JAGUARS)

DATE	OPPONENT	P/S		W/L	SCORE
09/10	at Texans		DID NOT PLAY	W	29-7
09/17	Titans		DID NOT PLAY	L	16-37
09/24	Ravens		DID NOT PLAY	W	44-7
10/01	at Jets		DID NOT PLAY	L	20-23+
10/08	at Steelers	P		W	30-9
10/15	Rams		DID NOT PLAY (NON-INJURY)	L	17-27
10/22	at Colts	Р		W	27-0
11/05	Bengals	Р		W	23-7
11/12	Chargers		INACTIVE	W	20-17+
11/19	at Browns	S		W	19-7
11/26	at Cardinals	S		L	24-27
12/03	Colts	S		W	30-10
12/10	Seahawks		INACTIVE	W	30-24
12/17	Texans		INACTIVE	W	45-7
12/24	at 49ers		INACTIVE	L	33-44
12/31	at Titans		INACTIVE	L	10-15
2017 TO	DTALS	6-3		10-6	



2018 GAME-BY-GAME REGULAR-SEASON STATISTICS (JAGUARS)

DATE	OPPONENT	P/S		W/L	SCORE
09/09	at Giants		INACTIVE	W	20-15
09/16	Patriots		INACTIVE	W	31-20
09/23	Titans	S		L	6-9
09/30	Jets		INACTIVE	W	31-12
10/07	at Chiefs		INACTIVE	L	14-30
10/14	at Cowboys		INACTIVE	L	7-40
10/21	Texans		DID NOT PLAY (NON-INJURY)	L	7-20
10/28	Eagles	P		L	18-24
11/11	at Colts		INACTIVE	L	26-29
11/18	Steelers	Р		L	16-20
11/25	at Bills	Р		L	21-24
12/02	Colts	Р		W	6-0
12/06	at Titans	Р		L	9-30
12/16	Washington	Р		L	13-16
12/23	at Dolphins	Р		W	17-7
12/30	at Texans	Р		L	3-20
2018 TO	DTALS	9-1		5-11	

2019 GAME-BY-GAME REGULAR-SEASON STATISTICS (DOLPHINS/PANTHERS)

					-,
DATE	OPPONENT	P/S	l W	V/L	SCORE
09/08	Ravens		INACTIVE	L	10-59
09/15	Patriots		INACTIVE	L	0-43
09/22	at Cowboys		INACTIVE	L	6-31
09/29	Chargers	Р		L	10-30
10/13	Washington		INACTIVE	L	16-17
10/20	at Bills	Р		L	21-31
10/28	at Steelers	Р		L	14-27
11/03	Jets	S		Ν	26-18
11/10	at Colts	Р		Ν	16-12
11/17	Bills		INACTIVE	L	20-37
11/24	at Browns		INACTIVE	L	24-41
12/01	Eagles		INACTIVE	Ν	37-31
12/08	at Jets		DID NOT PLAY	L	21-22
			Went from Dolphins to Panthers .		
12/15	Seahawks	Р		L	24-30
12/22	at Colts	P		L	6-38
12/29	Saints	P		L	10-42
2019 TO	OTALS	8-1	3-	-13	

2020 GAME-BY-GAME REGULAR-SEASON STATISTICS (PANTHERS)

DATE	OPPONENT	P/S		W/L	SCORE
09/13	Raiders		RESERVE/COVID-19	L	30-34
09/20	at Buccaneers		RESERVE/COVID-19	L	17-31
09/27	at Chargers	S		W	21-16
10/04	Cardinals	S		W	31-21
10/11	at Falcons	S		W	23-16
10/18	Bears	S		L	16-23
10/25	at Saints	S		L	24-27
10/29	Falcons	S		L	17-25
11/08	at Chiefs	S		L	31-33
11/15	Buccaneers	S		L	23-46
11/22	Lions	S		W	20-0
11/29	at Vikings	S		L	27-28
12/13	Broncos	S		L	27-32
12/19	at Packers	S		L	16-24
12/27	at Washington	S		W	20-13
01/03	Saints	S		L	7-33
2020 TO	DTALS	14-14		5-11	



2017 GAME-BY-GAME POSTSEASON STATISTICS (JAGUARS)

DATE	OPPONENT	P/S		W/L	SCORE
01/07	Bills		INACTIVE	W	10-3
01/14	at Steelers		INACTIVE	W	45-42
01/21	at Patriots		INACTIVE	L	20-24
2017 TO	DTALS	0-0		2-1	





LUKE RHODES: ORIGINALLY SIGNED TO THE COLTS PRACTICE SQUAD ON OCTOBER 5, 2016.



6-2 · 238 LBS NFL EXP: 5 (6TH YEAR WITH THE COLTS) BORN: 12/2/92



COLLEGE: WILLIAM 8 MARY

4TH-AND-SHORT

- 1x Associated Press Second Team All-Pro (2020).
- In his first five seasons, he recorded eight special teams stops in 68 games.
- Started his NFL career as a linebacker before switching to long snapper after the 2016 season.

DOWN THE STRETCH

Favorite team and/or athlete outside of football: Pittsburgh Penguins

Favorite musician and/or song: Eminem or Chainsmokers

Hobbies outside of football: Skiing

What is something interesting about you that most people may not know: I was adopted

Favorite vacation spot: Bethany Beach, Del.

If you could have lunch with three people, living or dead, who would they be: Dwayne "The Rock" Johnson, Donald Trump and Pat McAfee

Favorite movie: "The Day After Tomorrow"

What's the one thing you couldn't live without: Family

Do you have any pets: I have a pit bull named Harper.

What is your pregame ritual: I wouldn't say a ritual, but more of just relaxing, listening to music and joking around. Try to stay calm and not get too tight.

What is on your bucket list: As of recently it was being a starter in the NFL. It was always one of my dreams being a kid and now, having accomplished that, I want to be the best snapper in the league and go to a Pro Bowl.

Who is your inspiration: I would say my dad. He played college football as a guard at Navy and was in the military for a long time and he got sick and fought through it and is still living today so he is definitely most of my inspiration.





SECOND TEAM ALL-PRO

In 2020, Rhodes earned Associated Press Second Team All-Pro accolades after he handled long snapping duties in all 16 games for the fourth consecutive season and compiled three special teams tackles. He snapped for kicker Rodrigo Blankenship, who converted 32-of-37 field goals and 43-of-45 extra points for 139 points. Blankenship set franchise rookie records for field goals made, extra points made and total points. He finished fifth in the league in field goals made and total points. Rhodes and safety George Odum became the first Indianapolis special teams players to earn All-Pro recognition since 2014 when kicker Adam Vinatieri and punter Pat McAfee were each named First Team All-Pro.



CONVERTING TO LONG SNAPPER

In 2016, Rhodes competed as a linebacker, mainly on special teams. The following season, the Colts moved Rhodes to long snapper. Transitioning to a new position can be challenging and he was certainly welcomed to the position during the team's first preseason game where Indianapolis was punting out of its own end zone. Rhodes successfully made the adjustment and assisted kicker Adam Vinatieri and punter Rigoberto Sanchez to impactful campaigns in 2017. He snapped for Vinatieri to convert 29-of-34 field goals (85.3) and 22-of-24 extra points for 109 points on the season. Sanchez totaled 84 punts for 3,764 yards, a 44.8 average, a 42.6 net average and 28 kicks pinned inside the 20-yard line. He was named to the 2017 PFWA All-Rookie team, set franchise rookie records for total punts and punt yards and set the NFL record for net punting average by a rookie punter.



FAMILY INSPIRATION

Rhodes has been inspired by his father, Doug Rhodes, who battled brain cancer. "They gave my dad six weeks to live, and we're over a decade now. Pretty powerful." Rhodes helped raise awareness for the disease by participating in the My Cause My Cleats during both the 2017 and 2018 seasons. He wore green and orange cleats to support the National Brain Tumor Society.





NFL HIGHLIGHTS

- In five seasons with the Colts, has competed in 68 career games as both a linebacker and long snapper and has recorded eight special teams tackles. Has appeared in three postseason contests.
- In 2020, he earned Associated Press Second Team All-Pro honors after he played in all 16 games on special teams and had three tackles. Competed in one postseason contest.
- Appeared in all 16 games in 2019 and had one special teams tackle.
- In 2018, he appeared on special teams in all 16 games and had four special teams stops. Appeared in two postseason games on special teams. He snapped for Adam Vinatieri in Week 8 at Oakland when Vinatieri broke the record for most points scored in NFL history.
- Made the switch from linebacker to long snapper in 2017 and competed in all 16 games.
- · Played in four games in 2016 at linebacker.

COLLEGE HIGHLIGHTS

- Started 45-of-47 games played at William & Mary, finishing with 341 tackles (172 solo), 20.0 tackles for loss, 5.5 sacks, 19 passes defensed, six forced fumbles, two fumble recoveries and one interception.
- Was a three-time First Team All-Colonial Athletic Association selection, while earning Virginia Sports Information Directors All-State honors all three seasons.
- Started all 12 games played as a senior in 2015, totaling 78 tackles (44 solo), 5.5 tackles for loss, four passes defensed, two forced fumbles and one fumble recovery.
- Selected as the only Football Championship Series player named to the Butkus Award Watch list and was invited to participate in the NFLPA Collegiate Bowl.
- As a junior in 2014, started all 12 games played, compiling 93 tackles (55 solo), 7.5 tackles for loss, a career-high 4.0 sacks, five passes defensed, one forced fumble and one fumble recovery.
- Earned the team's John A. Stewart Winter Warrior Award for his work on the field and in the offseason training program.



LONG SNAPPER





COLLEGE HIGHLIGHTS CONT ...

- Started all 12 games played as a sophomore in 2013, registering a career-high 98 tackles (42 solo), 3.0 tackles for loss, 1.5 sacks, seven passes defensed, two forced fumbles and one interception.
- Appeared in 11 games (nine starts) as a redshirt freshman in 2012, posting 72 tackles (31 solo), 4.0 tackles for loss, three passes defensed and one forced fumble
- Named to the Jerry Rice Award Watch List, awarded to the most outstanding freshman player in the FCS.
- Selected as the William & Mary Quarterback Club Rookie of the Year.

PERSONAL

- Attended Hollidaysburg (Pa.) Area High School where he was a four-year letterman and graduated holding school records for touchdowns and points scored.
- Was selected to the Pennsylvania Sports Writers Class 3A All-State second-team in 2009 and 2010.
- Earned All-Keystone Conference honors as a linebacker in 2010 and was an All-Mountain Athletic Conference selection as a junior and sophomore.
- . Was a four-year letterman on the basketball team.
- Participated in the NFL's My Cause My Cleats initiative and represented the Children's Bureau (2019) and the National Brain Tumor Society (2017-18).
- Spent time at a local high school and veteran's hospital as part of the team's Salute to Service initiative in 2016.
- Fitted students for new shoes and hats as part of the team's 2016 Cold Feet Warm Shoes event.
- Visited Riley Hospital during the holidays in 2016 and sang carols and distributed gifts to patients.
- Was a member of Sigma Mu Sigma and majored in kinesiology with a minor in public health.
- . A native of Hollidaysburg, Pa.

ADDITIONAL TRANSACTIONS

- Signed to the Colts active roster from the practice squad on December 7, 2016.
- Signed to the Indianapolis practice squad on October 5, 2016.
- · Waived by the Buccaneers on September 3, 2016.
- Signed by Tampa Bay as an undrafted free agent on May 2, 2016.

		LUK	Œ R	HC	D	ES	S' -	NFL	RI	EGU	LAF	SE	EAS	٥N	IS	TA	ΓIS	TIC	CS							
							T.	ACKLE	S			IN	ITERC	EPT	IONS	3	FU	MBI	LES			ST			MIS	sc
DATE	TEAM	GP	GS	TK	S	Α	TFL	YDS	SK	YDS	QBH	NO	YDS	LG	TD	PD	FF	FR	YDS	TK	S	Α	FF	FR	S	Α
2016	Colts	4	0	0	0	0	0	0	0.0	0.0	0	0	0	0	0	0	0	0	0	0	0	0	0	0	0	0
2017	Colts	16	0	0	0	0	0	0	0.0	0.0	0	0	0	0	0	0	0	0	0	0	0	0	0	0	0	0
2018	Colts	16	0	0	0	0	0	0	0.0	0.0	0	0	0	0	0	0	0	0	0	4	4	0	0	0	0	0
2019	Colts	16	0	0	0	0	0	0	0.0	0.0	0	0	0	0	0	0	0	0	0	1	1	0	0	0	0	0
2020	Colts	16	0	0	0	0	0	0	0.0	0.0	0	0	0	0	0	0	0	0	0	3	3	0	0	0	0	0
TOTAL	S	68	0	0	0	0	0	0	0.0	0.0	0	0	0	0	0	0	0	0	0	8	8	0	0	0	0	0



46 LUKE RHODES LONG SNAPPER





			LUKE	ER	Н	DE	DES	' - N	IFL	РО	STS	EΑ	102	I S	TA	TIS	TI	cs								
							T.	ACKLE	S			II	NTERC	EPT	IONS	S	FU	IMB	LES			ST			MI	sc
DATE	TEAM	GF	GS	TK	S	Α	TFL	YDS	SK	YDS	QBH	NO	YDS	LG	TD	PD	FF	FR	YDS	TK	S	Α	FF	FR	S	Α
2018	Colts	2	. 0	0	0	0	0	0	0.0	0.0	0	0	0	0	0	0	0	0	0	0	0	0	0	0	0	0
2020	Colts	1	0	0	0	0	0	0	0.0	0.0	0	0	0	0	0	0	0	0	0	0	0	0	0	0	0	0
TOTAL	S	3	0	0	0	0	0	0	0.0	0.0	0	0	0	0	0	0	0	0	0	0	0	0	0	0	0	0

SINGLE-GAME HIGHS: DEFENSIVE

Special Teams Tackles

1 vs. Tennessee Titans, Nov 29, 2020

...7 more at 1.

2016 GAME-BY-GAME REGULAR-SEASON STATISTICS (COLTS)

DATE	OPPONENT			W/L	SCORE
09/11	Lions		NOT ON ROSTER	L	35-39
09/18	at Broncos		NOT ON ROSTER	L	20-34
09/25	Chargers		NOT ON ROSTER	W	26-22
10/09	Bears		PRACTICE SQUAD	W	29-23
10/16	at Texans		PRACTICE SQUAD	L	23-26+
10/23	at Titans		PRACTICE SQUAD	W	34-26
10/30	Chiefs		PRACTICE SQUAD	L	14-30
11/06	at Packers		PRACTICE SQUAD	W	31-26
11/20	Titans		PRACTICE SQUAD	W	24-17
11/24	Steelers		PRACTICE SQUAD	L	7-28
12/05	at Jets		PRACTICE SQUAD	W	41-10
12/11	Texans	Р		L	17-22
12/18	at Vikings	Р		W	34-6
12/24	at Raiders	Р		L	25-33
01/01	Jaguars	P		W	24-20
2016 TO	DTALS	4		8-7	

+ - Overtime

2017 GAME-BY-GAME REGULAR-SEASON STATISTICS (COLTS)

DATE	OPPONENT		W/L	SCORE
09/10	at Rams	Р	L	9-46
09/17	Cardinals	Р	L	13-16+
09/24	Browns	Р	W	31-28
10/01	at Seahawks	Р	L	18-46
10/08	49ers	Р	W	26-23+
10/16	at Titans	Р	L	22-36
10/22	Jaguars	Р	L	0-27
10/29	at Bengals	Р	L	23-24
11/05	at Texans	Р	W	20-14
11/12	Steelers	Р	L	17-20
11/26	Titans	Р	L	16-20
12/03	at Jaguars	Р	L	10-30
12/10	at Bills	Р	L	7-13+
12/14	Broncos	Р	L	13-25
12/23	at Ravens	Р	L	16-23
12/31	Texans	Р	W	22-13
2017 TO	DTALS	16	4-12	

+ - Overtime







2018 GAME-BY-GAME REGULAR-SEASON STATISTICS (COLTS)

DATE	OPPONENT		W/L	SCORE
09/09	Bengals	Р	L	23-34
09/16	at Washington	Р	W	21-9
09/23	at Eagles	Р	L	16-20
09/30	Texans	Р	L	34-37+
10/04	at Patriots	Р	L	24-38
10/14	at Jets	Р	L	34-42
10/21	Bills	Р	W	37-5
10/28	at Raiders	Р	W	42-28
11/11	Jaguars	Р	W	29-26
11/18	Titans	Р	W	38-10
11/25	Dolphins	Р	W	27-24
12/02	at Jaguars	Р	L	0-6
12/09	at Texans	Р	W	24-21
12/16	Cowboys	Р	W	23-0
12/23	Giants	Р	W	28-27
12/30	at Titans	Р	W	33-17
2018 TO	DTALS	16	10-6	
+ - Overti	me			

2019 GAME-BY-GAME REGULAR-SEASON STATISTICS (COLTS)

DATE	OPPONENT		W/L	18
09/08	at Chargers	Р	L	Ť
09/15	at Titans	Р	W	
09/22	Falcons	Р	W	
09/29	Raiders	Р	L	
10/06	at Chiefs	Р	W	
10/20	Texans	Р	W	
10/27	Broncos	Р	W	
11/03	at Steelers	P	L	
11/10	Dolphins	Р	L L	
11/17	Jaguars	P	W	
11/21	at Texans	P	L	
12/01	Titans	P	L	
12/08	at Buccaneers	P	L	
12/16	at Saints	P	L	
12/22	Panthers	P	W	
12/29	at Jaguars	P	L	
2019 T	OTALS	16	7-9	П

2020 GAME-BY-GAME REGULAR-SEASON STATISTICS (COLTS)

DATE	OPPONENT		W/L	SCORE
09/13	at Jaguars	Р	L	20-27
09/20	Vikings	P	W	28-11
09/27	Jets	P	W	36-7
10/04	at Bears	Р	W	19-11
10/11	at Browns	P	L	23-32
10/18	Bengals	P	W	31-27
11/01	at Lions	P	W	41-21
11/08	Ravens	P	L	10-24
11/12	at Titans	P	W	34-17
11/22	Packers	P	W	34-31+
11/29	Titans	Р	L	26-45
12/06	at Texans	Р	W	26-20
12/13	at Raiders	P	W	44-27
12/20	Texans	Р	W	27-20
12/27	at Steelers	Р	L	24-28
01/03	Jaguars	Р	W	28-14
2020 TO	OTALS	16	11-5	
+ - Overti	me			





2018 GAME-BY-GAME POSTSEASON STATISTICS (COLTS)

DATE	OPPONENT		W/L	SCORE
01/05	at Texans	Р	W	21-7
01/12	at Chiefs	Р	L	13-31
2018 T	DTALS	2	1-1	

2020 GAME-BY-GAME POSTSEASON STATISTICS (COLTS)

DATE	OPPONENT		W/L	SCORE
01/09	at Bills	Р	L	24-27
2020 TO	DTALS	1	0-1	

2016 GAME-BY-GAME REGULAR-SEASON STATISTICS (COLTS)

						TACK	LES				INTER	RCE	PTI	ONS		FUI	MBL	ES			ST			MIS	C		
DATE	OPPONENT	P/S	TK	S	A S	K YDS	TFL	YDS	QBH	N	IO YD	SI	G 1	TD I	PD	FF	FR \	/DS	ΤK	S	Α	FF	FR	S	Α	W/L	SCORE
09/11	Lions										NOT	ON	RO:	STEF	1											L	35-39
09/18	at Broncos										NOT	ON	RO:	STEF	ì											L	20-34
09/25	Chargers										NOT	ON	RO:	STEF	ì											W	26-22
10/09	Bears										PRAC	CTIC	E SC	1AU)											W	29-23
10/16	at Texans										PRAC	CTIC	E SC	1AU)											L	23-26+
10/23	at Titans										PRAC	CTIC	E SC	1AU)											W	34-26
10/30	Chiefs										PRAC	CTIC	E SC]AU)											L	14-30
11/06	at Packers										PRAC	CTIC	E SC]AU)											W	31-26
11/20	Titans										PRAC	CTIC	E SC]AU)											W	24-17
11/24	Steelers										PRAC	CTIC	E SC	ΩUΑI)											L	7-28
12/05	at Jets										PRAC	CTIC	E SC]AU)											W	41-10
12/11	Texans	Р	0	0	0 0	0.0	0 (0	0		0	0	0	0	0	0	0	0	0	0	0	0	0	0	0	L	17-22
12/18	at Vikings	Р	0	0	0 0	0.0	0 (0	0		0	0	0	0	0	0	0	0	0	0	0	0	0	0	0	W	34-6
12/24	at Raiders	Р	0	0	0 0	0.0	0 (0	0		0	0	0	0	0	0	0	0	0	0	0	0	0	0	0	L	25-33
01/01	Jaguars	P	0	0	0 0	0.0	0 (0	0		0	0	0	0	0	0	0	0	0	0	0	0	0	0	0	W	24-20
2016 TO	TALS	4-0	0	0	0 0	0.0	0	0	0		0	0	0	0	0	0	0	0	0	0	0	0	0	0	0	8-7	

^{+ -} Overtime

2017 GAME-BY-GAME REGULAR-SEASON STATISTICS (COLTS)

						T	ACKL	.ES			IN	TERCI	PT	ION	S	FUI	МВІ	LES			ST			MIS	C		
DATE	OPPONENT	P/S	TK	S	Α	SK	YDS	TFL	YDS	QBH	NO	YDS	LG	TD	PD	FF	FR	YDS	TK	S	Α	FF I	FR	S	Α	W/L	SCORE
09/10	at Rams	Р	0	0	0	0.0	0.0	0	0	0	0	0	0	0	0	0	0	0	0	0	0	0	0	0	0	L	9-46
09/17	Cardinals	Р	0	0	0	0.0	0.0	0	0	0	0	0	0	0	0	0	0	0	0	0	0	0	0	0	0	L	13-16+
09/24	Browns	Р	0	0	0	0.0	0.0	0	0	0	0	0	0	0	0	0	0	0	0	0	0	0	0	0	0	W	31-28
10/01	at Seahawks	Р	0	0	0	0.0	0.0	0	0	0	0	0	0	0	0	0	0	0	0	0	0	0	0	0	0	L	18-46
10/08	49ers	P	0	0	0	0.0	0.0	0	0	0	0	0	0	0	0	0	0	0	0	0	0	0	0	0	0	W	26-23+
10/16	at Titans	Р	0	0	0	0.0	0.0	0	0	0	0	0	0	0	0	0	0	0	0	0	0	0	0	0	0	L	22-36
10/22	Jaguars	Р	0	0	0	0.0	0.0	0	0	0	0	0	0	0	0	0	0	0	0	0	0	0	0	0	0	L	0-27
10/29	at Bengals	Р	0	0	0	0.0	0.0	0	0	0	0	0	0	0	0	0	0	0	0	0	0	0	0	0	0	L	23-24
11/05	at Texans	P	0	0	0	0.0	0.0	0	0	0	0	0	0	0	0	0	0	0	0	0	0	0	0	0	0	W	20-14
11/12	Steelers	P	0	0	0	0.0	0.0	0	0	0	0	0	0	0	0	0	0	0	0	0	0	0	0	0	0	L	17-20
11/26	Titans	Р	0	0	0	0.0	0.0	0	0	0	0	0	0	0	0	0	0	0	0	0	0	0	0	0	0	L	16-20
12/03	at Jaguars	P	0	0	0	0.0	0.0	0	0	0	0	0	0	0	0	0	0	0	0	0	0	0	0	0	0	L	10-30
12/10	at Bills	P	0	0	0	0.0	0.0	0	0	0	0	0	0	0	0	0	0	0	0	0	0	0	0	0	0	L	7-13+
12/14	Broncos	Р	0	0	0	0.0	0.0	0	0	0	0	0	0	0	0	0	0	0	0	0	0	0	0	0	0	L	13-25
12/23	at Ravens	Р	0	0	0	0.0	0.0	0	0	0	0	0	0	0	0	0	0	0	0	0	0	0	0	0	0	L	16-23
12/31	Texans	Р	0	0	0	0.0	0.0	0	0	0	0	0	0	0	0	0	0	0	0	0	0	0	0	0	0	W	22-13
2017 TO	OTALS	16-0	0	0	0	0.0	0.0	0	0	0	0	0	0	0	0	0	0	0	0	0	0	0	0	0	0	4-12	

+ - Overtime





2018 GAME-BY-GAME REGULAR-SEASON STATISTICS (COLTS)

						T	ACKL	.ES			IN	TERCE	PT	ION	S	FU	MB	LES			ST			MIS	C		
DATE	OPPONENT	P/S	TK	S	Α	SK	YDS	TFL	YDS	QBH	NO	YDS	LG	TD	PD	FF	FR	YDS	TK	S	Α	FF I	FR	S	Α	W/L	SCORE
09/09	Bengals	Р	0	0	0	0.0	0.0	0	0	0	0	0	0	0	0	0	0	0	0	0	0	0	0	0	0	L	23-34
09/16	at Washington	Р	0	0	0	0.0	0.0	0	0	0	0	0	0	0	0	0	0	0	0	0	0	0	0	0	0	W	21-9
09/23	at Eagles	P	0	0	0	0.0	0.0	0	0	0	0	0	0	0	0	0	0	0	0	0	0	0	0	0	0	L	16-20
09/30	Texans	P	0	0	0	0.0	0.0	0	0	0	0	0	0	0	0	0	0	0	1	1	0	0	0	0	0	L	34-37+
10/04	at Patriots	Р	0	0	0	0.0	0.0	0	0	0	0	0	0	0	0	0	0	0	0	0	0	0	0	0	0	L	24-38
10/14	at Jets	P	0	0	0	0.0	0.0	0	0	0	0	0	0	0	0	0	0	0	0	0	0	0	0	0	0	L	34-42
10/21	Bills	P	0	0	0	0.0	0.0	0	0	0	0	0	0	0	0	0	0	0	0	0	0	0	0	0	0	W	37-5
10/28	at Raiders	Р	0	0	0	0.0	0.0	0	0	0	0	0	0	0	0	0	0	0	1	1	0	0	0	0	0	W	42-28
11/11	Jaguars	P	0	0	0	0.0	0.0	0	0	0	0	0	0	0	0	0	0	0	0	0	0	0	0	0	0	W	29-26
11/18	Titans	P	0	0	0	0.0	0.0	0	0	0	0	0	0	0	0	0	0	0	0	0	0	0	0	0	0	W	38-10
11/25	Dolphins	Р	0	0	0	0.0	0.0	0	0	0	0	0	0	0	0	0	0	0	1	1	0	0	0	0	0	W	27-24
12/02	at Jaguars	Р	0	0	0	0.0	0.0	0	0	0	0	0	0	0	0	0	0	0	0	0	0	0	0	0	0	L	0-6
12/09	at Texans	P	0	0	0	0.0	0.0	0	0	0	0	0	0	0	0	0	0	0	1	1	0	0	0	0	0	W	24-21
12/16	Cowboys	P	0	0	0	0.0	0.0	0	0	0	0	0	0	0	0	0	0	0	0	0	0	0	0	0	0	W	23-0
12/23	Giants	Р	0	0	0	0.0	0.0	0	0	0	0	0	0	0	0	0	0	0	0	0	0	0	0	0	0	W	28-27
12/30	at Titans	Р	0	0	0	0.0	0.0	0	0	0	0	0	0	0	0	0	0	0	0	0	0	0	0	0	0	W	33-17
2018 TO	OTALS	16-0	0	0	0	0.0	0.0	0	0	0	0	0	0	0	0	0	0	0	4	4	n	0	O	0	0	10-6	

^{⊥ -} Overtime

2019 GAME-BY-GAME REGULAR-SEASON STATISTICS (COLTS)

						T	ACKL	.ES			IN	TERC	PT	IONS	S	FU	MB	LES			ST			MIS	C		
DATE	OPPONENT	P/S	TK	S	Α	SK	YDS	TFL	YDS	QBH	NO	YDS	LG	TD	PD	FF	FR	YDS	TK	S	Α	FF	FR	S	Α	W/L	SCORE
09/08	at Chargers	Р	0	0	0	0.0	0.0	0	0	0	0	0	0	0	0	0	0	0	0	0	0	0	0	0	0	L	24-30+
09/15	at Titans	Р	0	0	0	0.0	0.0	0	0	0	0	0	0	0	0	0	0	0	0	0	0	0	0	0	0	W	19-17
09/22	Falcons	Р	0	0	0	0.0	0.0	0	0	0	0	0	0	0	0	0	0	0	0	0	0	0	0	0	0	W	27-24
09/29	Raiders	P	0	0	0	0.0	0.0	0	0	0	0	0	0	0	0	0	0	0	0	0	0	0	0	0	0	L	24-31
10/06	at Chiefs	Р	0	0	0	0.0	0.0	0	0	0	0	0	0	0	0	0	0	0	0	0	0	0	0	0	0	W	19-13
10/20	Texans	Р	0	0	0	0.0	0.0	0	0	0	0	0	0	0	0	0	0	0	0	0	0	0	0	0	0	W	30-23
10/27	Broncos	P	0	0	0	0.0	0.0	0	0	0	0	0	0	0	0	0	0	0	1	1	0	0	0	0	0	W	15-13
11/03	at Steelers	Р	0	0	0	0.0	0.0	0	0	0	0	0	0	0	0	0	0	0	0	0	0	0	0	0	0	L	24-26
11/10	Dolphins	Р	0	0	0	0.0	0.0	0	0	0	0	0	0	0	0	0	0	0	0	0	0	0	0	0	0	L	12-16
11/17	Jaguars	Р	0	0	0	0.0	0.0	0	0	0	0	0	0	0	0	0	0	0	0	0	0	0	0	0	0	W	33-13
11/21	at Texans	Р	0	0	0	0.0	0.0	0	0	0	0	0	0	0	0	0	0	0	0	0	0	0	0	0	0	L	17-20
12/01	Titans	Р	0	0	0	0.0	0.0	0	0	0	0	0	0	0	0	0	0	0	0	0	0	0	0	0	0	L	17-31
12/08	at Buccaneers	Р	0	0	0	0.0	0.0	0	0	0	0	0	0	0	0	0	0	0	0	0	0	0	0	0	0	L	35-38
12/16	at Saints	Р	0	0	0	0.0	0.0	0	0	0	0	0	0	0	0	0	0	0	0	0	0	0	0	0	0	L	7-34
12/22	Panthers	Р	0	0	0	0.0	0.0	0	0	0	0	0	0	0	0	0	0	0	0	0	0	0	0	0	0	W	38-6
12/29	at Jaguars	Р	0	0	0	0.0	0.0	0	0	0	0	0	0	0	0	0	0	0	0	0	0	0	0	0	0	L	20-38
2019 TO	DTALS	16-0	0	0	0	0.0	0.0	0	0	0	0	0	0	0	0	0	0	0	1	1	0	0	0	0	0	7-9	

^{+ -} Overtime

2020 GAME-BY-GAME REGULAR-SEASON STATISTICS (COLTS)

						T	ACKL	ES.			IN	TERCE	PT	ON	S	FUI	MB	LES			ST			MIS	C		
DATE	OPPONENT	P/S	TK	S	Α	SK	YDS	TFL	YDS	QBH	NO	YDS	LG	TD	PD	FF	FR	YDS	TK	S	Α	FF	FR	S	Α	W/L	SCORE
09/13	at Jaguars	Р	0	0	0	0.0	0.0	0	0	0	0	0	0	0	0	0	0	0	0	0	0	0	0	0	0	L	20-27
09/20	Vikings	Р	0	0	0	0.0	0.0	0	0	0	0	0	0	0	0	0	0	0	0	0	0	0	0	0	0	W	28-11
09/27	Jets	P	0	0	0	0.0	0.0	0	0	0	0	0	0	0	0	0	0	0	0	0	0	0	0	0	0	W	36-7
10/04	at Bears	P	0	0	0	0.0	0.0	0	0	0	0	0	0	0	0	0	0	0	0	0	0	0	0	0	0	W	19-11
10/11	at Browns	P	0	0	0	0.0	0.0	0	0	0	0	0	0	0	0	0	0	0	0	0	0	0	0	0	0	L	23-32
10/18	Bengals	P	0	0	0	0.0	0.0	0	0	0	0	0	0	0	0	0	0	0	1	1	0	0	0	0	0	W	31-27
11/01	at Lions	P	0	0	0	0.0	0.0	0	0	0	0	0	0	0	0	0	0	0	0	0	0	0	0	0	0	W	41-21
11/08	Ravens	P	0	0	0	0.0	0.0	0	0	0	0	0	0	0	0	0	0	0	1	1	0	0	0	0	0	L	10-24
11/12	at Titans	P	0	0	0	0.0	0.0	0	0	0	0	0	0	0	0	0	0	0	0	0	0	0	0	0	0	W	34-17
11/22	Packers	P	0	0	0	0.0	0.0	0	0	0	0	0	0	0	0	0	0	0	0	0	0	0	0	0	0	W	34-31+
11/29	Titans	Р	0	0	0	0.0	0.0	0	0	0	0	0	0	0	0	0	0	0	1	1	0	0	0	0	0	L	26-45
12/06	at Texans	Р	0	0	0	0.0	0.0	0	0	0	0	0	0	0	0	0	0	0	0	0	0	0	0	0	0	W	26-20
12/13	at Raiders	P	0	0	0	0.0	0.0	0	0	0	0	0	0	0	0	0	0	0	0	0	0	0	0	0	0	W	44-27
12/20	Texans	P	0	0	0	0.0	0.0	0	0	0	0	0	0	0	0	0	0	0	0	0	0	0	0	0	0	W	27-20
12/27	at Steelers	P	0	0	0	0.0	0.0	0	0	0	0	0	0	0	0	0	0	0	0	0	0	0	0	0	0	L	24-28
01/03	Jaguars	P	0	0	0	0.0	0.0	0	0	0	0	0	0	0	0	0	0	0	0	0	0	0	0	0	0	W	28-14
2020 TO	OTALS	16-0	0	0	0	0.0	0.0	0	0	0	0	0	0	0	0	0	0	0	3	3	0	0	0	0	0	11-5	

^{+ -} Overtime







2018 GAME-BY-GAME POSTSEASON STATISTICS (COLTS)

						1	ACKI	ES			IN	TERCI	PT	ION	S	FU	MB	LES			ST		ĺ	MIS	C		
DATE	OPPONENT	P/S	TK	S	Α	SK	YDS	TFL	YDS	QBH	NO	YDS	LG	TD	PD	FF	FR	YDS	TK	S	Α	FF	FR	S	Α	W/L	SCORE
01/05	at Texans	Р	(0 (0	0.0	0.0	0	0	0	0	0	0	0	0	0	0	0	0	0	0	0	0	0	0	W	21-7
01/12	at Chiefs	P	(0 (0	0.0	0.0	0	0	0	0	0	0	0	0	0	0	0	0	0	0	0	0	0	0	L	13-31
2018 TO	DTALS	2-0	(0 (0	0.0	0.0	0	0	0	0	0	0	0	0	0	0	0	0	0	0	0	0	0	0	1-1	

2020 GAME-BY-GAME POSTSEASON STATISTICS (COLTS)

						Т	ACKL	.ES			IN	TERC	EPT	ION	S	FU	MB	LES	ľ		ST		ĺ	MIS	SC		
DATE	OPPONENT	P/S	TK	S	Α	SK	YDS	TFL	YDS	QBH	NO	YDS	LG	TD	PD	FF	FR	YDS	TK	S	Α	FF	FR	S	Α	W/L	SCORE
01/09	at Bills	Р	0	0	0	0.0	0.0	0	0	0	0	0	0	0	0	0	0	0	0	0	0	0	0	0	0	L	24-27
2020 TO	DTALS	1-0	0	0	0	0.0	0.0	0	0	0	0	0	0	0	0	0	0	0	0	0	0	0	0	0	0	0-1	



CORNERBACK

XAVIER RHODES: SIGNED BY THE COLTS AS A FREE AGENT ON MARCH 27. 2020.



6-1 • 210 LRS (2ND YEAR WITH THE COLTS) **BORN:** 6/19/90



4TH-AND-SHORT

- 1x Associated Press First Team All-Pro selection (2017).
- 3x Pro Bowler (2016, 2017, 2019).
- In his first eight seasons, he compiled 414 tackles (353 solo), 15.0 tackles for loss, 85 passes defensed, 12 interceptions (two returned for touchdowns) and three forced fumbles in 120 games (113
- AFC Defensive Player of the Week in Week 3 of 2020 vs. NYJ.

DOWN THE STRETCH

What is on your bucket list: I want to skydive.

Do you have any nicknames: Zay

What is the best advice you've been given: Never give up because you never know how close you are to achieving your goals.

Who is your mentor: Terrell Buckley

Who is your favorite artist: Jay-Z

What is your favorite food: Steak

What is your favorite vacation spot: Anguilla

What is your favorite TV show: "Billions"

What is your favorite movie: "Lion King"

What are your pet peeves: Someone using my

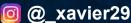
personal items

Do you have any hidden talents: Bowling

Who was your favorite athlete growing up: Stone Cold Steve Austin

What are your hobbies off the field: Hanging with family and watching movies





CORNERBACK





FATHER CHRISTMAS

Rhodes not only strives for success on the field, but also in the community. While he was with the Vikings, he sponsored a holiday shopping spree at the Mall of America for eight Boys & Girls Clubs within the Twin Cities. Rhodes delivered speakers, Xbox consoles and games for the clubs. While delivering the gifts to a Boys & Girls Club location in 2018, Rhodes addressed the group saying, "I'm thankful because I was here once upon a time and this is my way of showing you guys nothing is impossible, nothing can hold you back as long as you believe and you

fight through whatever you're going through." To spread more holiday cheer, Rhodes sponsored toy drives for patients at UofM Masonic Children's Hospital.



NFL HIGHLIGHTS

- Appeared in 120 games (113 starts) in eight seasons with the Colts (2020) and Vikings (2013-19) and has tallied 414 tackles (353 solo), 15.0 tackles for loss, 85 passes defensed, 12 interceptions (two returned for touchdowns) and three forced fumbles. Has started six postseason contests and recorded 21 tackles (17 solo) and seven passes defensed.
- In 2020, he started all 16 games and registered 42 tackles (35 solo), 12 passes defensed and two interceptions (one returned for a touchdown). In Week 3 vs. the New York Jets, he was named AFC Defensive Player of the Week after he tallied one solo tackle, two passes defensed and two interceptions (one returned for a touchdown). It was his second-career interception returned for a touchdown and the first by a Colts player since Darius Leonard did it at Tampa Bay on December 8, 2019. It is also his second game with at least two interceptions and his first since 11/20/16 vs. Arizona. He also returned an interception for a touchdown in that game as well. Started one postseason contest and recorded three tackles (two solo) and one pass defened.
- Selected to the Pro Bowl in 2019 after he started 15 games and tallied 63 tackles (54 solo), 5.0 tackles for loss, six passes defensed and one forced fumble.
 Started two postseason contests and recorded 10 tackles (seven solo) and two passes defensed. In Week 13 at Seattle, he tied a career high with eight solo tackles, had a career-high 2.0 tackles for loss and also forced a fumble.
- In 2018, started 14 games and recorded 47 tackles (41 solo), seven passes defensed and one interception. In a Week 1 win vs. San Francisco, he recorded two solo tackles and one interception.
- Selected as an Associated Press First Team All-Pro and was named to the Pro Bowl in 2017 after he started all 16 games and totaled 56 tackles (44 solo), 1.0 tackle for loss, 10 passes defensed and two interceptions. Also earned All-NFL honors from the PFWA and Sporting

RHODES CLOSED

In 2020, Rhodes earned Defensive Player of the Week honors after his performance in Week 3 vs. the New York Jets. He compiled one solo tackle, two passed defensed and two interceptions (one returned for a touchdown). On the opening drive of the game, he registered his first interception of the season and returned it 44 yards for a touchdown. In the second quarter, Rhodes recorded an interception in the endzone to prevent a New York scoring opportunity. He became the first Indianapolis cornerback to earn the distinction since Darius Butler in Week 9 of the 2015 season.



NFL HIGHLIGHTS CONT...

News. In the postseason, started two games and tallied four solo tackles and two passes defensed.

- Named to his first-career Pro Bowl in 2016 after
 he started 14 games and accumulated 52 tackles (44
 solo), 2.0 tackles for loss, 11 passes defensed, a singleseason career-high five interceptions (one returned for
 a touchdown) and one forced fumble. In a Week 11 win
 at Arizona, he had three tackles (two solo) and a careerhigh two interceptions (one returned for a touchdown).
- In 2015, started all 16 games and tallied 58 tackles (55 solo), 1.0 tackle for loss, 11 passes defensed and one interception. He helped the Vikings defense rank fifth in the NFL in points allowed per game. Started one postseason contest and recorded four solo tackles and two passes defensed.
- Started all 16 games in 2014 and recorded 48 tackles (39 solo), 5.0 tackles for loss, a career-high 18 passes defensed and one interception. His 18 passes defensed tied for third in the NFL. In a Week 4 win at Atlanta, he tallied five tackles (three solo), 1.0 tackle for loss and tied his career-high in passes defensed (four). In Week 11 at Chicago, he recorded four tackles (three solo) and his first-career interception.
- In 2013, appeared in 13 games (six starts) as a rookie and totaled 48 tackles (41 solo), 1.0 tackle for loss, 10 passes defensed and one forced fumble. In Week 12 at Green Bay, he recorded four solo tackles and set a career high in passes defensed (four).

CORNERBACK





COLLEGE HIGHLIGHTS

- Appeared in 43 games (38 starts) at Florida State and totaled 140 tackles (112 solo), 2.0 sacks, 23 passes defensed, eight interceptions and one forced fumble.
- In 2012, he started 14 games and recorded 39 tackles (27 solo), seven passes defensed, three interceptions and one forced fumble. He was named a semifinalist for the Thorpe Award and was a First Team All-ACC choice.
- As a redshirt sophomore, he appeared in 13 games (10 starts) and tallied 43 tackles (36 solo), four passes defensed and one interception. Selected as the Mr. Dependable Skill Award winner by the team.
- In 2010, he started all 14 games and accumulated 58 tackles (49 solo), 2.0 sacks, had team highs in passes defensed (12) and interceptions (four) and also tallied two fumble recoveries. He was selected as the ACC Defensive Rookie of the Year and was a consensus Freshman All-American choice.
- Appeared in two games as a true freshman on special teams before suffering a season-ending injury.

PERSONAL

- Attended Miami (Fla.) Norland High School and earned All-Dade honors on offense and defense.
- As a senior, he was the team's leading rusher and leading receiver.
- As a junior, he tallied more than 1,000 all-purpose yards.
- Participated in an annual holiday shopping spree for the Masonic Children's Hospital in Minnesota.
- Supported the Boys & Girls Club for the 2018 and 2020 My Cause My Cleats campaigns.
- Active in Jimbo Fisher's charity, Kidz1stFund, where he attends fundraisers and donates to the cause.
- · Majored in social science.
- · Has two children, Journey and Justin.
- · A native of Miami.

ADDITIONAL TRANSACTIONS

- . Released by Minnesota on March 13, 2020.
- Selected by the Vikings in the first round (25th overall) of the 2013 NFL Draft.

		XAVII	ER I	RH	OD	ES	1 - '8	NFL	RE	EGL	ILAF	R S	EAS	ON	ST	AT	IS	TIC	cs							
DATE	TEAM	GP	GS	TK	S	Α	TA(CKLES YDS	SK	YDS	ΩВН	NO	NTER YDS	CEPTI LG	ONS TD	PD		MB FR		TK	s	ST A	FF	FR	MI:	SC A
2013	Vikings	13	6	48	41	7	1	3	0.0	0.0	0	0	0	0	0	10	1	0	0	0	0	0	0	0	0	0
2014	Vikings	16	16	48	39	9	5	11	0.0	0.0	0	1	0	0	0	18	0	0	0	0	0	0	0	0	0	0
2015	Vikings	16	16	58	55	3	1	8	0.0	0.0	0	1	0	0	0	11	0	0	0	0	0	0	0	0	0	0
2016	Vikings	14	14	52	44	8	2	8	0.0	0.0	0	5	133	100t	1	11	1	0	0	0	0	0	0	0	0	0
2017	Vikings	16	16	56	44	12	1	1	0.0	0.0	0	2	23	21	0	10	0	0	0	0	0	0	0	0	0	0
2018	Vikings	14	14	47	41	6	0	0	0.0	0.0	0	1	3	3	0	7	0	0	0	0	0	0	0	0	0	0
2019	Vikings	15	15	63	54	9	5	5	0.0	0.0	0	0	0	0	0	6	1	0	0	0	0	0	0	0	0	0
2020	Colts	16	16	42	35	7	0	0	0.0	0.0	0	2	44	44t	1	12	0	0	0	0	0	0	0	0	0	0
TOTAL	S	120	113	414	353	61	15	36	0.0	0.0	0	12	203	100T	2	85	3	0	0	0	0	0	0	0	0	0







		X	AVIE	RI	RH	OI	DES	1 - '8	NFL	_ PC	STS	SEA	ASO	N S	STA	ATI	ST	ICS	S							
							T/	ACKLE	S			II	NTERC	EPT	IONS	3	FU	MB	LES			ST			MI	SC
DATE	TEAM	GP	GS	TK	S	Α	TFL	YDS	SK	YDS	QBH	NO	YDS	LG	TD	PD	FF	FR	YDS	TK	S	Α	FF	FR	S	Α
2015	Vikings	1	1	4	4	0	0	0	0.0	0.0	0	0	0	0	0	2	0	0	0	0	0	0	0	0	0	0
2017	Vikings	2	2	4	4	0	0	0	0.0	0.0	0	0	0	0	0	2	0	0	0	0	0	0	0	0	0	0
2019	Vikings	2	2	10	7	3	0	0	0.0	0.0	0	0	0	0	0	2	0	0	0	0	0	0	0	0	0	0
2020	Colts	1	1	3	2	1	0	0	0.0	0.0	0	0	0	0	0	1	0	0	0	0	0	0	0	0	0	0
TOTAL	S	6	6	21	17	4	0	0	0.0	0.0	0	0	0	0	0	7	0	0	0	0	0	0	0	0	0	0

SINGLE-GAME HIGHS: DEFENSIVE

Total Tackles 8 at Seattle Seahawks, Dec 02, 2019 ...2 more at 8.

Passes Defensed 4 vs. Atlanta Falcons, Sep 28, 2014 ...1 more at 4.

Forced Fumbles 1 at Seattle Seahawks, Dec 02, 2019

...2 more at 1.

Tackles For Loss 2 at Seattle Seahawks, Dec 02, 2019 1 vs. Green Bay Packers, Dec 23, 2019

...12 more at 1.

Interceptions 2 vs. New York Jets, Sep 27, 2020

...1 more at 2.

Interception Return Yards 100 vs. Arizona Cardinals, Nov 20, 2016

44 vs. New York Jets, Sep 27, 2020 29 vs. New York Giants, Oct 03, 2016

SINGLE-GAME HIGHS - POSTSEASON: DEFENSIVE

Total Tackles 6 at San Francisco 49ers, Jan 11, 2020 4 at New Orleans Saints, Jan 05, 2020

...1 more at 4.

Passes Defensed 2 vs. New Orleans Saints, Jan 14, 2018 ...1 more at 2.

2013 GAME-BY-GAME REGULAR-SEASON STATISTICS (VIKINGS) TAOVIEC INTERCEPTIONS SUMPLES

						TA	CKLE	:8			IN	TERC	:PTI	ON	S	FU	MB	LES			ST			MIS	C		
DATE	OPPONENT	P/S	TK	S	A S	K١	YDS '	TFL	YDS	QBH	NO	YDS	LG	TD	PD	FF	FR	YDS	TK	S	Α	FF	FR	S	Α	W/L/T	SCORE
09/08	at Lions	S	3	3	0 0	.0	0.0	0	0	0	0	0	0	0	0	0	0	0	0	0	0	0	0	0	0	L	24-34
09/15	at Bears	Р	1	0	1 0	.0	0.0	0	0	0	0	0	0	0	0	0	0	0	0	0	0	0	0	0	0	L	30-31
09/22	Browns	Р	2	2	0 0	.0	0.0	0	0	0	0	0	0	0	0	0	0	0	0	0	0	0	0	0	0	L	27-31
09/29	Steelers	Р	3	3	0 0	.0	0.0	0	0	0	0	0	0	0	1	0	0	0	0	0	0	0	0	0	0	W	34-27
10/13	Panthers	Р	2	1	1 0	.0	0.0	0	0	0	0	0	0	0	0	0	0	0	0	0	0	0	0	0	0	L	10-35
10/21	at Giants	P	4	4	0 0	.0	0.0	0	0	0	0	0	0	0	1	0	0	0	0	0	0	0	0	0	0	L	7-23
10/27	Packers	P	7	7	0 0	.0	0.0	0	0	0	0	0	0	0	0	0	0	0	0	0	0	0	0	0	0	L	31-44
11/03	at Cowboys	S	6	6	0 0	.0	0.0	0	0	0	0	0	0	0	0	0	0	0	0	0	0	0	0	0	0	L	23-27
11/07	Washington	S	5	3	2 0	.0	0.0	0	0	0	0	0	0	0	0	0	0	0	0	0	0	0	0	0	0	W	34-27
11/17	at Seahawks	P	2	1	1 0	.0	0.0	0	0	0	0	0	0	0	0	0	0	0	0	0	0	0	0	0	0	L	20-41
11/24	at Packers	S	4	4	0 0	.0	0.0	0	0	0	0	0	0	0	4	0	0	0	0	0	0	0	0	0	0	T	26-26+
12/01	Bears	S	6	4	2 0	.0	0.0	1	3	0	0	0	0	0	1	0	0	0	0	0	0	0	0	0	0	W	23-20+
12/08	at Ravens	S	3	3	0 0	.0	0.0	0	0	0	0	0	0	0	3	1	0	0	0	0	0	0	0	0	0	L	26-29
12/15	Eagles											INA	CTIV	Έ												W	48-30
12/22	at Bengals											INA	CTIV	Έ												L	14-42
12/29	Lions											INA	CTIV	Έ												W	14-13
2013 TO	DTALS	13-6	48	41	7 0	0	0.0	1	3	0	0	0	0	0	10	1	0	0	0	n	n	0	0	0	n	5-10-1	

+ - Overtime



CORNERBACK





2014 GAME-BY-GAME REGULAR-SEASON STATISTICS (VIKINGS)

						TACKI	.ES			IN	TERC	PTI	IONS	8	FUI	MBL	ES		9	ST			MIS	C		
DATE	OPPONENT	P/S	TK	S	A S	(YDS	TFL	YDS	QBH	NO	YDS	LG	TD	PD	FF	FR Y	'DS	TK	S	Α	FF I	FR	S	Α	W/L	SCORE
09/07	at Rams	S	1	1	0 0.	0.0	0	0	0	0	0	0	0	0	0	0	0	0	0	0	0	0	0	0	W	34-6
09/14	Patriots	S	5	4	1 0.	0.0	1	2	0	0	0	0	0	0	0	0	0	0	0	0	0	0	0	0	L	7-30
09/21	at Saints	S	4	2	2 0.	0.0	0	0	0	0	0	0	0	0	0	0	0	0	0	0	0	0	0	0	L	9-20
09/28	Falcons	S	5	3	2 0.	0.0	1	2	0	0	0	0	0	4	0	0	0	0	0	0	0	0	0	0	W	41-28
10/02	at Packers	S	4	2	2 0.	0.0	0	0	0	0	0	0	0	1	0	0	0	0	0	0	0	0	0	0	L	10-42
10/12	Lions	S	2	2	0 0.	0.0	0	0	0	0	0	0	0	1	0	0	0	0	0	0	0	0	0	0	L	3-17
10/19	at Bills	S	3	3	0 0.	0.0	1	4	0	0	0	0	0	1	0	0	0	0	0	0	0	0	0	0	L	16-17
10/26	at Buccaneers	S	1	1	0 0.	0.0	0	0	0	0	0	0	0	0	0	0	0	0	0	0	0	0	0	0	W	19-13+
11/02	Washington	S	2	2	0 0.	0.0	0	0	0	0	0	0	0	1	0	0	0	0	0	0	0	0	0	0	W	29-26
11/16	at Bears	S	4	3	1 0.	0.0	0	0	0	1	0	0	0	1	0	0	0	0	0	0	0	0	0	0	L	13-21
11/23	Packers	S	3	3	0 0.	0.0	0	0	0	0	0	0	0	2	0	0	0	0	0	0	0	0	0	0	L	21-24
11/30	Panthers	S	0	0	0 0.	0.0	0	0	0	0	0	0	0	3	0	0	0	0	0	0	0	0	0	0	W	31-13
12/07	Jets	S	4	4	0 0.	0.0	0	0	0	0	0	0	0	3	0	0	0	0	0	0	0	0	0	0	W	30-24+
12/14	at Lions	S	3	2	1 0.	0.0	1	1	0	0	0	0	0	0	0	0	0	0	0	0	0	0	0	0	L	14-16
12/21	at Dolphins	S	5	5	0 0.	0.0	1	2	0	0	0	0	0	0	0	0	0	0	0	0	0	0	0	0	L	35-37
12/28	Bears	S	2	2	0 0.	0.0	0	0	0	0	0	0	0	1	0	0	0	0	0	0	0	0	0	0	W	13-9
2014 TO	OTALS	16-16	48	39	9 0	0.0	5	11	0	1	0	0	0	18	0	0	0	0	0	0	0	0	0	0	7-9	

^{+ -} Overtime

2015 GAME-BY-GAME REGULAR-SEASON STATISTICS (VIKINGS)

						T/	ACKL	ES			IN	TERCI	PTI	IONS	S	FU	MB	LES			ST			MIS	C		
DATE	OPPONENT	P/S	TK	S	Α	SK	YDS	TFL	YDS	QBH	NO	YDS	LG	TD	PD	FF	FR	YDS	TK	S	Α	FF	FR	S	Α	W/L	SCORE
09/14	at 49ers	S	7	7	0	0.0	0.0	0	0	0	0	0	0	0	0	0	0	0	0	0	0	0	0	0	0	L	3-20
09/20	Lions	S	6	4	2	0.0	0.0	0	0	0	0	0	0	0	1	0	0	0	0	0	0	0	0	0	0	W	26-16
09/27	Chargers	S	3	3	0	0.0	0.0	0	0	0	0	0	0	0	1	0	0	0	0	0	0	0	0	0	0	W	31-14
10/04	at Broncos	S	4	4	0	0.0	0.0	0	0	0	0	0	0	0	1	0	0	0	0	0	0	0	0	0	0	L	20-23
10/18	Chiefs	S	2	2	0	0.0	0.0	0	0	0	0	0	0	0	0	0	0	0	0	0	0	0	0	0	0	W	16-10
10/25	at Lions	S	2	2	0	0.0	0.0	0	0	0	0	0	0	0	0	0	0	0	0	0	0	0	0	0	0	W	28-19
11/01	at Bears	S	5	5	0	0.0	0.0	0	0	0	0	0	0	0	0	0	0	0	0	0	0	0	0	0	0	W	23-20
11/08	Rams	S	2	2	0	0.0	0.0	0	0	0	0	0	0	0	1	0	0	0	0	0	0	0	0	0	0	W	21-18+
11/15	at Raiders	S	3	3	0	0.0	0.0	0	0	0	0	0	0	0	0	0	0	0	0	0	0	0	0	0	0	W	30-14
11/22	Packers	S	2	2	0	0.0	0.0	0	0	0	0	0	0	0	0	0	0	0	0	0	0	0	0	0	0	L	13-30
11/29	at Falcons	S	2	2	0	0.0	0.0	0	0	0	0	0	0	0	1	0	0	0	0	0	0	0	0	0	0	W	20-10
12/06	Seahawks	S	5	5	0	0.0	0.0	0	0	0	0	0	0	0	0	0	0	0	0	0	0	0	0	0	0	L	7-38
12/10	at Cardinals	S	5	5	0	0.0	0.0	1	8	0	0	0	0	0	3	0	0	0	0	0	0	0	0	0	0	L	20-23
12/20	Bears	S	5	5	0	0.0	0.0	0	0	0	0	0	0	0	1	0	0	0	0	0	0	0	0	0	0	W	38-17
12/27	Giants	S	2	1	1	0.0	0.0	0	0	0	0	0	0	0	1	0	0	0	0	0	0	0	0	0	0	W	49-17
01/03	at Packers	S	3	3	0	0.0	0.0	0	0	0	1	0	0	0	1	0	0	0	0	0	0	0	0	0	0	W	20-13
2015 TO	TALS	16-16	58	55	3	0.0	0.0	1	8	0	1	0	0	0	11	0	0	0	0	0	0	0	0	0	0	11-5	

^{+ -} Overtime

2016 GAME-BY-GAME REGULAR-SEASON STATISTICS (VIKINGS)

						TACKL	.ES			l II	NTERC	EPTIC	ONS	;	FU	MBL	S			ST			MIS	C		
DATE	OPPONENT	P/S	TK	S	A SH	YDS	TFL	YDS	QBH	NO	YDS	LG	TD	PD	FF	FR Y	DS	ΤK	S	Α	FF I	FR	S	Α	W/L	SCORE
09/11	at Titans										INA	ACTIVE												П	W	25-16
09/18	Packers										IN/	ACTIVE													W	17-14
09/25	at Panthers	S	0	0	0.0	0.0	0	0	0	0	0	0	0	1	0	0	0	0	0	0	0	0	0	0	W	22-10
10/03	Giants	S	2	2	0.0	0.0	0	0	0	1	29	29	0	2	0	0	0	0	0	0	0	0	0	0	W	24-10
10/09	Texans	S	2	2	0.0	0.0	0	0	0	0	0	0	0	0	0	0	0	0	0	0	0	0	0	0	W	31-13
10/23	at Eagles	S	4	4	0.0	0.0	1	3	0	1	0	0	0	1	1	0	0	0	0	0	0	0	0	0	L	10-21
10/31	at Bears	S	5	4	1 0.0	0.0	0	0	0	0	0	0	0	3	0	0	0	0	0	0	0	0	0	0	L	10-20
11/06	Lions	S	7	5	2 0.0	0.0	0	0	0	0	0	0	0	0	0	0	0	0	0	0	0	0	0	0	L	16-22+
11/13	at Washington	S	5	2	3 0.0	0.0	0	0	0	0	0	0	0	0	0	0	0	0	0	0	0	0	0	0	L	20-26
11/20	Cardinals	S	3	2	1 0.0	0.0	0	0	0	2	100	100	1	2	0	0	0	0	0	0	0	0	0	0	W	30-24
11/24	at Lions	S	3	3	0.0	0.0	0	0	0	0	0	0	0	0	0	0	0	0	0	0	0	0	0	0	L	13-16
12/01	Cowboys	S	2	2	0.0	0.0	1	5	0	0	0	0	0	0	0	0	0	0	0	0	0	0	0	0	L	15-17
12/11	at Jaguars	S	2	2	0.0	0.0	0	0	0	0	0	0	0	1	0	0	0	0	0	0	0	0	0	0	W	25-16
12/18	Colts	S	6	6	0.0	0.0	0	0	0	0	0	0	0	0	0	0	0	0	0	0	0	0	0	0	L	6-34
12/24	at Packers	S	7	6	1 0.0	0.0	0	0	0	0	0	0	0	0	0	0	0	0	0	0	0	0	0	0	L	25-38
01/01	Bears	S	4	4	0.0	0.0	0	0	0	1	4	4	0	1	0	0	0	0	0	0	0	0	0	0	W	38-10
2016 TO	OTALS	14-14	52	44	8 0.0	0.0	2	8	0	5	133	100T	1	11	1	0	0	0	0	0	0	0	0	0	8-8	

^{+ -} Overtime









2017 GAME-BY-GAME REGULAR-SEASON STATISTICS (VIKINGS)

					T/	CKLE	S			IN	TERC	EPTI	ON	S	FU	MBI	LES			ST			MIS	C		
DATE	OPPONENT	P/S	TK	S	A SK	YDS 1	ΓFL	YDS	QBH	NO	YDS	LG	TD	PD	FF	FR	YDS	TK	S	Α	FF	FR	S	Α	W/L	SCORE
09/11	Saints	S	4	3	1 0.0	0.0	0	0	0	0	0	0	0	0	0	0	0	0	0	0	0	0	0	0	W	29-19
09/17	at Steelers	S	5	4	1 0.0	0.0	0	0	0	0	0	0	0	1	0	0	0	0	0	0	0	0	0	0	L	9-26
09/24	Buccaneers	S	4	2	2 0.0	0.0	0	0	0	0	0	0	0	1	0	0	0	0	0	0	0	0	0	0	W	34-17
10/01	Lions	S	4	4	0.0	0.0	1	1	0	0	0	0	0	1	0	0	0	0	0	0	0	0	0	0	L	7-14
10/09	at Bears	S	1	0	1 0.0	0.0	0	0	0	0	0	0	0	0	0	0	0	0	0	0	0	0	0	0	W	20-17
10/15	Packers	S	2	2	0.0	0.0	0	0	0	1	2	2	0	1	0	0	0	0	0	0	0	0	0	0	W	23-10
10/22	Ravens	S	1	0	1 0.0	0.0	0	0	0	0	0	0	0	0	0	0	0	0	0	0	0	0	0	0	W	24-16
10/29	at Browns	S	4	3	1 0.0	0.0	0	0	0	0	0	0	0	1	0	0	0	0	0	0	0	0	0	0	W	33-16
11/12	at Washington	S	2	2	0.0	0.0	0	0	0	0	0	0	0	0	0	0	0	0	0	0	0	0	0	0	W	38-30
11/19	Rams	S	2	2	0.0	0.0	0	0	0	0	0	0	0	0	0	0	0	0	0	0	0	0	0	0	W	24-7
11/23	at Lions	S	5	5	0.0	0.0	0	0	0	1	21	21	0	2	0	0	0	0	0	0	0	0	0	0	W	30-23
12/03	at Falcons	S	5	5	0.0	0.0	0	0	0	0	0	0	0	0	0	0	0	0	0	0	0	0	0	0	W	14-9
12/10	at Panthers	S	4	1	3 0.0	0.0	0	0	0	0	0	0	0	2	0	0	0	0	0	0	0	0	0	0	L	24-31
12/17	Bengals	S	4	3	1 0.0	0.0	0	0	0	0	0	0	0	0	0	0	0	0	0	0	0	0	0	0	W	34-7
12/23	at Packers	S	5	5	0.0	0.0	0	0	0	0	0	0	0	0	0	0	0	0	0	0	0	0	0	0	W	16-0
12/31	Bears	S	4	3	1 0.0	0.0	0	0	0	0	0	0	0	1	0	0	0	0	0	0	0	0	0	0	W	23-10
2017 TO	OTALS	16-16	56	44	12 0.0	0.0	1	1	0	2	23	21	0	10	0	0	0	0	0	0	0	0	0	0	13-3	

2018 GAME-BY-GAME REGULAR-SEASON STATISTICS (VIKINGS)

						TA	CKL	ES			IN	TERCI	EPTI	IONS	8	FU	MBL	ES			ST			MIS	C		
DATE	OPPONENT	P/S	TK	S	Α	SK 1	YDS	TFL	YDS	QBH	NO	YDS	LG	TD	PD	FF	FR	YDS	TK	S	Α	FF	FR	S	Α	W/L/T	SCORE
09/09	49ers	S	2	2	0	0.0	0.0	0	0	0	1	3	3	0	1	0	0	0	0	0	0	0	0	0	0	W	24-16
09/16	at Packers	S	8	8	0	0.0	0.0	0	0	0	0	0	0	0	0	0	0	0	0	0	0	0	0	0	0	T	29-29
09/23	Bills	S	2	2	0	0.0	0.0	0	0	0	0	0	0	0	2	0	0	0	0	0	0	0	0	0	0	L	6-27
09/27	at Rams	S	1	1	0	0.0	0.0	0	0	0	0	0	0	0	0	0	0	0	0	0	0	0	0	0	0	L	31-38
10/07	at Eagles	S	3	3	0	0.0	0.0	0	0	0	0	0	0	0	1	0	0	0	0	0	0	0	0	0	0	W	23-21
10/14	Cardinals	S	5	5	0	0.0	0.0	0	0	0	0	0	0	0	0	0	0	0	0	0	0	0	0	0	0	W	27-17
10/21	at Jets	S	3	1	2	0.0	0.0	0	0	0	0	0	0	0	1	0	0	0	0	0	0	0	0	0	0	W	37-17
10/28	Saints											INA	CTIV	Æ.												L	20-30
11/04	Lions	S	4	4	0	0.0	0.0	0	0	0	0	0	0	0	0	0	0	0	0	0	0	0	0	0	0	W	24-9
11/18	at Bears	S	4	3	1	0.0	0.0	0	0	0	0	0	0	0	1	0	0	0	0	0	0	0	0	0	0	L	20-25
11/25	Packers	S	5	4	1	0.0	0.0	0	0	0	0	0	0	0	0	0	0	0	0	0	0	0	0	0	0	W	24-17
12/02	at Patriots	S	1	1	0	0.0	0.0	0	0	0	0	0	0	0	0	0	0	0	0	0	0	0	0	0	0	L	10-24
12/10	at Seahawks	S	1	1	0	0.0	0.0	0	0	0	0	0	0	0	0	0	0	0	0	0	0	0	0	0	0	L	7-21
12/16	Dolphins	S	2	2	0	0.0	0.0	0	0	0	0	0	0	0	1	0	0	0	0	0	0	0	0	0	0	W	41-17
12/23	at Lions	S	6	4	2	0.0	0.0	0	0	0	0	0	0	0	0	0	0	0	0	0	0	0	0	0	0	W	27-9
12/30	Bears										0	N INA	CTIV	E LIS	T											L	10-24
2018 TO	DTALS	14-14	47	41	6	0.0	0.0	0	0	0	1	3	3	0	7	0	0	0	0	0	0	0	0	0	0	8-7-1	

2019 GAME-BY-GAME REGULAR-SEASON STATISTICS (VIKINGS)

						T	ACKL	ES			IN	TERC	PTI	ONS	S	FU	MB	LES			ST			MIS	C		
DATE	OPPONENT	P/S	TK	S	Α	SK	YDS	TFL	YDS	QBH	NO	YDS	LG	TD	PD	FF	FR	YDS	TK	S	Α	FF	FR	S	Α	W/L	SCORE
09/08	Falcons	S	7	5	2	0.0	0.0	1	1	0	0	0	0	0	1	0	0	0	0	0	0	0	0	0	0	W	28-12
09/15	at Packers	S	4	3	1	0.0	0.0	0	0	0	0	0	0	0	0	0	0	0	0	0	0	0	0	0	0	L	16-21
09/22	Raiders	S	2	1	1	0.0	0.0	0	0	0	0	0	0	0	0	0	0	0	0	0	0	0	0	0	0	W	34-14
09/29	at Bears	S	8	7	1	0.0	0.0	1	3	0	0	0	0	0	1	0	0	0	0	0	0	0	0	0	0	L	6-16
10/06	at Giants	S	3	2	1	0.0	0.0	0	0	0	0	0	0	0	1	0	0	0	0	0	0	0	0	0	0	W	28-10
10/13	Eagles	S	4	4	0	0.0	0.0	0	0	0	0	0	0	0	0	0	0	0	0	0	0	0	0	0	0	W	38-20
10/20	at Lions	S	2	2	0	0.0	0.0	0	0	0	0	0	0	0	0	0	0	0	0	0	0	0	0	0	0	W	42-30
10/24	Washington	S	4	4	0	0.0	0.0	0	0	0	0	0	0	0	0	0	0	0	0	0	0	0	0	0	0	W	19-9
11/03	at Chiefs	S	4	4	0	0.0	0.0	0	0	0	0	0	0	0	1	0	0	0	0	0	0	0	0	0	0	L	23-26
11/10	at Cowboys	S	4	3	1	0.0	0.0	0	0	0	0	0	0	0	0	0	0	0	0	0	0	0	0	0	0	W	28-24
11/17	Broncos	S	5	3	2	0.0	0.0	0	0	0	0	0	0	0	1	0	0	0	0	0	0	0	0	0	0	W	27-23
12/02	at Seahawks	S	8	8	0	0.0	0.0	2	0	0	0	0	0	0	0	1	0	0	0	0	0	0	0	0	0	L	30-37
12/08	Lions	S	0	0	0	0.0	0.0	0	0	0	0	0	0	0	0	0	0	0	0	0	0	0	0	0	0	W	20-7
12/15	at Chargers	S	1	1	0	0.0	0.0	0	0	0	0	0	0	0	0	0	0	0	0	0	0	0	0	0	0	W	39-10
12/23	Packers	S	7	7	0	0.0	0.0	1	1	0	0	0	0	0	1	0	0	0	0	0	0	0	0	0	0	L	10-23
12/29	Bears									DI	D NO	T PLA	(NC	N-II	NJUI	RY)										L	19-21
2019 TO	OTALS	15-15	63	54	9	0.0	0.0	5	5	0	0	0	0	0	6	1	0	0	0	0	0	0	0	0	0	10-6	







2020 GAME-BY-GAME REGULAR-SEASON STATISTICS (COLTS)

						TAC	(LES			II.	ITERC	EPTI	ONS	S	FU	MBI	LES			ST			MIS	C		
DATE	OPPONENT	P/S	TK	S	A	SK YE	S TF	L YDS	QBH	NO	YDS	LG	TD	PD	FF	FR	YDS	TK	S	Α	FF	FR	S	Α	W/L	SCORE
09/13	at Jaguars	S	2	2	0	0.0	.0	0 0	0	0	0	0	0	0	0	0	0	0	0	0	0	0	0	0	L	20-27
09/20	Vikings	S	0	0	0	0.0	.0	0 0	0	0	0	0	0	1	0	0	0	0	0	0	0	0	0	0	W	28-11
09/27	Jets	S	1	1	0	0.0	.0	0 0	0	2	44	44	1	2	0	0	0	0	0	0	0	0	0	0	W	36-7
10/04	at Bears	S	3	3	0	0.0	.0	0 0	0	0	0	0	0	2	0	0	0	0	0	0	0	0	0	0	W	19-11
10/11	at Browns	S	3	1	2	0.0	.0	0 0	0	0	0	0	0	0	0	0	0	0	0	0	0	0	0	0	L	23-32
10/18	Bengals	S	3	3	0	0.0	.0	0 0	0	0	0	0	0	3	0	0	0	0	0	0	0	0	0	0	W	31-27
11/01	at Lions	S	3	3	0	0.0	.0	0 0	0	0	0	0	0	0	0	0	0	0	0	0	0	0	0	0	W	41-21
11/08	Ravens	S	3	2	1	0.0	.0	0 0	0	0	0	0	0	1	0	0	0	0	0	0	0	0	0	0	L	10-24
11/12	at Titans	S	3	2	1	0.0	.0	0 0	0	0	0	0	0	1	0	0	0	0	0	0	0	0	0	0	W	34-17
11/22	Packers	S	1	1	0	0.0	.0	0 0	0	0	0	0	0	0	0	0	0	0	0	0	0	0	0	0	W	34-31+
11/29	Titans	S	1	1	0	0.0	.0	0 0	0	0	0	0	0	0	0	0	0	0	0	0	0	0	0	0	L	26-45
12/06	at Texans	S	3	2	1	0.0	.0	0 0	0	0	0	0	0	1	0	0	0	0	0	0	0	0	0	0	W	26-20
12/13	at Raiders	S	1	1	0	0.0	.0	0 0	0	0	0	0	0	0	0	0	0	0	0	0	0	0	0	0	W	44-27
12/20	Texans	S	7	7	0	0.0	.0	0 0	0	0	0	0	0	0	0	0	0	0	0	0	0	0	0	0	W	27-20
12/27	at Steelers	S	5	3	2	0.0	.0	0 0	0	0	0	0	0	1	0	0	0	0	0	0	0	0	0	0	L	24-28
01/03	Jaguars	S	3	3	0	0.0	.0	0 0	0	0	0	0	0	0	0	0	0	0	0	0	0	0	0	0	W	28-14
2020 TO	TALS	16-16	42	35	7	0.0	.0	0 0	0	2	44	44T	1	12	0	0	0	0	0	0	0	0	0	0	11-5	

^{+ -} Overtime

2015 GAME-BY-GAME POSTSEASON STATISTICS (VIKINGS)

						- 1	TACKL	.ES			II.	ITERC	EPT	ION	S	FU	IMB	LES			ST			MIS	SC		
DATE	OPPONENT	P/S	TK	S	Α	SK	YDS	TFL	YDS	QBH	NO	YDS	LG	TD	PD	FF	FR	YDS	TK	S	Α	FF	FR	S	Α	W/L	SCORE
01/10	Seahawks	S	4	4	0	0.0	0.0	0	0	0	0	0	0	0	2	0	0	0	0	0	0	0	0	0	0	L	9-10
2015 TO	DTALS	1-1	4	4	0	0.0	0.0	0	0	0	0	0	0	0	2	0	0	0	0	0	0	0	0	0	0	0-1	

2017 GAME-BY-GAME POSTSEASON STATISTICS (VIKINGS)

						- 1	TACKL	ES.			IN	TERC	EPT	ION	S	FU	MB	LES			ST			MIS	C		
DATE	OPPONENT	P/S	TK	S	Α	SK	YDS	TFL	YDS	QBH	NO	YDS	LG	TD	PD	FF	FR	YDS	TK	S	Α	FF	FR	S	Α	W/L	SCORE
01/14	Saints	S	2	2	0	0.0	0.0	0	0	0	0	0	0	0	2	0	0	0	0	0	0	0	0	0	0	W	29-24
01/21	at Eagles	S	2	2	0	0.0	0.0	0	0	0	0	0	0	0	0	0	0	0	0	0	0	0	0	0	0	L	7-38
2017 TO	DTALS	2-2	4	4	0	0.0	0.0	0	0	0	0	0	0	0	2	0	0	0	0	0	0	0	0	0	0	1-1	

2019 GAME-BY-GAME POSTSEASON STATISTICS (VIKINGS)

							TACKI	.ES			IN	TERC	EPT	ION	S	FU	JMB	LES	, 		ST			MIS	C		
DATE	OPPONENT	P/S	TK	S	Α	SK	YDS	TFL	YDS	QBH	NO	YDS	LG	TD	PD	FF	FR	YDS	TK	S	Α	FF	FR	S	Α	W/L	SCORE
01/05	at Saints	S	4	3	1	0.0	0.0	0	0	0	0	0	0	0	1	0	0	0	0	0	0	0	0	0	0	W	26-20+
01/11	at 49ers	S	6	4	2	0.0	0.0	0	0	0	0	0	0	0	1	0	0	0	0	0	0	0	0	0	0	L	10-27
2010 TO	DIATO	2.2	10	7	2	0.0	0.0	n	n	n	n	n	n	n	2	n	n	n	n	n	n	n	n	n	n	1.1	

^{+ -} Overtime

2020 GAME-BY-GAME POSTSEASON STATISTICS (COLTS)

						- 1	TACKI	.ES			IN	TERC	EPT	ION	S	Fl	JMB	LES			ST			MIS	C		
DATE	OPPONENT	P/S	TK	S	Α	SK	YDS	TFL	YDS	QBH	NO	YDS	LG	TD	PD	FF	FR	YDS	TK	S	Α	FF	FR	S	Α	W/L	SCORE
01/09	at Bills	S	3	2	1	0.0	0.0	0	0	0	0	0	0	0	1	0	0	0	0	0	0	0	0	0	0	L	24-27
2020 TC	TALS	1-1	3	2	1	0.0	0.0	0	0	0	0	0	0	0	- 1	0	0	0	0	0	0	0	0	0	0	0-1	

ISAAC **ROCHELL**

C

DEFENSIVE END

ISAAC ROCHELL: SIGNED BY THE COLTS AS A FREE AGENT ON MARCH 22, 2021.



6-4 * 260 LBS NFL EXP: 4 (IST YEAR WITH THE COLTS) BORN: 4/22/95



4TH-AND-SHORT

- In his first four seasons, he recorded 69 tackles (41 solo), 10.0 tackles for loss, 9.5 sacks, three passes defensed and one interception in 51 games (nine starts).
- Started Local Human, which is a philanthropic apparel brand that donates clothes to foster centers and partners with local charities and causes.
- Started #SeeYouOnSunday, which is a hashtag that encourages not utilizing social media on Saturday to foster a healthy social media environment.

#SEEYOUONSUNDAY

As a millennial, Rochell grew up in the social media era. He began with Facebook and used it as a way to connect with friends and family, and then it escalated to other platforms such as Instagram, Twitter and Snapchat. Rochell became overwhelmed with social media and the presence of it after he entered the NFL and decided to start a movement. He started #SeeYouOnSunday, which encourages people to take Saturdays off from social media. "#SeeYouOnSunday invites participants to embrace newfound or existing hobbies, engage with peers or do something for themselves on Saturday. Make Saturdays your own," Rochell wrote to ESPN in

Make Saturdays your own," I 2019. SYOS has held virtual 5Ks and cooking classes on Saturdays to help encourage others to join the movement. He also partnered with his apparel brand, Local Human, to create shirts and swag for the hashtag.





91

ISAAC **ROCHELL**



DEFENSIVE END

Parallel State of Contract of

NFL HIGHLIGHTS

- Has played in 51 career games (nine starts) in four seasons (2017-20) with the Los Angeles Chargers and compiled 69 tackles (41 solo), 10.0 tackles for loss, 9.5 sacks, three passes defensed, one interception and five special teams stops. He appeared in two postseason contests and tallied four tackles (two solo), 1.0 tackle for loss and 1.0 sack.
- In 2020, he appeared in all 16 games (six starts) and tallied 27 tackles (16 solo), 1.0 tackle for loss, 2.5 sacks, one pass defensed and two special teams stops.
- Competed in all 16 games in 2019 and registered 10 tackles (three solo), 1.0 tackle for loss, 1.0 sack, one pass defensed and two special teams tackles.
- In 2018, he saw action in all 16 games (three starts) and recorded single-season career highs in tackles (28), solo tackles (18), tackles for loss (6.0), sacks (5.0) and interceptions (one). He also added one pass defensed and one special teams stop. Appeared in two postseason contests and registered four tackles (two solo), 1.0 tackle for loss and 1.0 sack.
- He appeared in three games in 2017 and accumulated four solo tackles and 2,0 tackles for loss.

COLLEGE HIGHLIGHTS

- Appeared in 50 games (37 starts) at Notre Dame (2013-16) and registered 167 tackles (83 solo), 22.0 tackles for loss, 4.5 sacks, six passes defensed and one fumble recovery.
- As a senior team captain, he started 12 games and tallied 55 tackles (28 solo), 1.0 sack and one pass defensed.
- In 2015, he saw action in 13 games (12 starts) and recorded single-season career highs in tackles (63) and solo tackles (31) while also adding 1.0 sack and two passes defensed. His 63 tackles were the most by an Irish defensive lineman since 2007.
- As a sophomore, he started all 13 games and accumulated 39 tackles (19 solo), 7.5 tackles for loss, a single-season career-high 2.5 sacks, three passes defensed and one fumble recovery.
- In 2013, he saw action in 12 games and finished with 10 tackles (five solo).

PERSONAL

- Attended Eagle's Landing Christian Academy in McDonough, Ga.
- As a senior, he earned first-team all-state honors from the Atlanta Journal-Constitution.
- Led the team to the school's second state championship in 2012 while playing both defensive and offensive tackle.
- Started Local Human, which is a philanthropic apparel brand that donates clothes to foster centers and partners with local charities and causes.
- Started #SeeYouOnSunday, which is a hashtag that encourages not utilizing social media on Saturday to foster a healthy social media environment.
- . His brother, Matt, was an offensive lineman at Air Force.
- · Majored in political science.
- · Last name is pronounced ROW-shell.
- · A native of McDonough, Ga.

ADDITIONAL TRANSACTIONS

- Signed to the Los Angeles Chargers active roster from the practice squad on December 12, 2017.
- Signed to the Chargers practice squad on September 14, 2017.
- Waived by the Los Angeles Chargers on September 13, 2017.
- Selected by the Chargers in the seventh round (225th overall) of the 2017 NFL Draft.

REGULAR SEASON COMPARISON: DEFENSIVE - CAROLINA PANTHERS

			1	TACKLES								- 1	MISC	
DATE OPP	W/L	GP/GS	TOT	SOLO	ASST	SACK	YDS.	INT	TFL	PD	QBH	TD	FF	FR
9/27/20 LAC vs. CAR	Ĺ	P	1	1	0	0.0	0.0	0	0	0	0	0	0	0
TOTALS	0/1	1/0	1	1	0	0.0	0.0	0	0	0	0	0	0	0



ISAAC **ROCHELL**



DEFENSIVE END

(ROW-shell

		ISAAC	CRO	OCI	HE	LL	'S -	NF	L R	REG	ULA	R S	SEA:	so	N S	ST/	ΙΤΙ	ST	ics				Sec. 51			
							TA	CKLE	S			IN	ITERC	EPT	ONS	S	FU	MB	LES			ST			MI	SC
DATE	TEAM	GP	GS	TK	S	Α	TFL	YDS	SK	YDS	QBH	NO	YDS	LG	TD	PD	FF	FR	YDS	TK	S	Α	FF	FR	S	Α
2017	Chargers	3	0	4	4	0	2	4	1.0	4.0	1	0	0	0	0	0	0	0	0	0	0	0	0	0	0	0
2018	Chargers	16	3	28	18	10	6	37	5.0	38.0	7	1	4	4	0	1	0	0	0	1	0	1	0	0	0	0
2019	Chargers	16	0	10	3	7	1	1	1.0	1.0	1	0	0	0	0	1	0	0	0	2	0	2	0	0	0	0
2020	Chargers	16	6	27	16	11	1	1	2.5	5.5	3	0	0	0	0	1	0	0	0	2	1	1	0	0	0	0
TOTAL	S	51	9	69	41	28	10	43	9.5	48.5	12	1	4	4	0	3	0	0	0	5	1	4	0	0	0	0

		ISA	AAC	RC	OC	Н	ELL	'S -	NF	LP	OST	SE	ASC	N	ST	ΑT	IST	ГІС	S							
							T.	ACKLE	S			II	ITERC	EPT	IONS	3	FU	MB	LES			ST			MI	SC
DATE	TEAM	GP	GS	TK	S	Α	TFL	YDS	SK	YDS	QBH	NO	YDS	LG	TD	PD	FF	FR	YDS	TK	S	Α	FF	FR	S	Α
2018	Chargers	2	0	4	2	2	1	10	1.0	10.0	1	0	0	0	0	0	0	0	0	0	0	0	0	0	0	0
TOTAL	3	2	0	4	2	2	1	10	1.0	10.0	1	0	0	0	0	0	0	0	0	0	0	0	0	0	0	0

SINGLE-GAME HIGHS: DEFENSIVE

Total Tackles 5 at Las Vegas Raiders, Dec 17, 2020 Interceptions 1 vs. San Francisco 49ers, Sep 30, 2018 Interception Return Yards 4 vs. San Francisco 49ers, Sep 30, 2018 Safeties 1 at Kansas City Chiefs, Jan 03, 2021 Special Teams Tackles 1.0. at Kansas City Chiefs, Jan 03, 2021 Us. Las Vegas Raiders, Nov 08, 2020 Us. 6 more at 1.0.

Passes Defensed 1 at Las Vegas Raiders, Dec 17, 2020 ...2 more at 1.

Tackles For Loss 1 at Kansas City Chiefs, Jan 03, 2021 ...9 more at 1.

SINGLE-GAME HIGHS - POSTSEASON: DEFENSIVE

Total Tackles 2 at New England Patriots, Jan 13, 2019 **Tackles For Loss** 1 at Baltimore Ravens, Jan 06, 2019

...1 more at 2. 1.0 at Baltimore Ravens, Jan 06, 2019

2017 GAME-BY-GAME REGULAR-SEASON STATISTICS (CHARGERS)

						- 1	ACKL	ES.			IN	ITERCI	PTI	ONS	S	FUN	MBLE	S			ST			MIS	C		
DATE	OPPONENT	P/S	TK	S	Α	SK	YDS	TFL	YDS	QBH	NO	YDS	LG	TD	PD	FF I	FR Y	DS	ΤK	S	Α	FF	FR	S	Α	W/L	SCORE
09/11	at Broncos	Р	1	1	0	0.0	0.0	0	0	0	0	0	0	0	0	0	0	0	0	0	0	0	0	0	0	L	21-24
09/24	Chiefs											DID N	OT F	PLAY												L	10-24
10/08	at Giants											DID N	OT F	PLAY												W	27-22
10/15	at Raiders											DID N	OT F	PLAY												W	17-16
10/29	at Patriots											DID N	OT F	PLAY												L	13-21
11/12	at Jaguars											DID N	OT F	LAY												L	17-20+
11/19	Bills											DID N	OT F	LAY												W	54-24
11/23	at Cowboys											DID N	OT F	LAY												W	28-6
12/03	Browns											DID N	OT F	LAY												W	19-10
12/10	Washington											DID N	OT F	LAY												W	30-13
12/16	at Chiefs										(N INA	CTIV	E LIS	T											L	13-30
12/24	at Jets	Р	2	2	0	1.0	4.0	1	4	1	0	0	0	0	0	0	0	0	0	0	0	0	0	0	0	W	14-7
12/31	Raiders	Р	1	1	0	0.0	0.0	1	0	0	0	0	0	0	0	0	0	0	0	0	0	0	0	0	0	W	30-10
2017 TO	OTALS	3-0	4	4	0	1.0	4.0	2	4	1	0	0	0	0	0	0	0	0	0	0	0	0	0	0	0	8-5	

+ - Overtime

Sacks





ISAAC ROCHELL



DEFENSIVE END

2018 GAME-BY-GAME REGULAR-SEASON STATISTICS (CHARGERS)

					T/	ACKLE	S			IN	TERCI	PTI	ONS	S	FU	MBI	LES			ST			MIS	C		
DATE	OPPONENT	P/S	TK	S	A SK	YDS	TFL	YDS	QBH	NO	YDS	LG	TD	PD	FF	FR	YDS	TK	S	Α	FF	FR	S	Α	W/L	SCORE
09/09	Chiefs	S	4	2	2 0.0	0.0	0	0	0	0	0	0	0	0	0	0	0	0	0	0	0	0	0	0	L	28-38
09/16	at Bills	S	5	5	0.0	0.0	0	0	0	0	0	0	0	0	0	0	0	0	0	0	0	0	0	0	W	31-20
09/23	at Rams	S	2	2	0.0	0.0	0	0	0	0	0	0	0	0	0	0	0	0	0	0	0	0	0	0	L	23-35
09/30	49ers	P	0	0	0.0	0.0	0	0	0	1	4	4	0	1	0	0	0	0	0	0	0	0	0	0	W	29-27
10/07	Raiders	P	1	1	0 1.0	6.0	1	6	1	0	0	0	0	0	0	0	0	1	0	1	0	0	0	0	W	26-10
10/14	at Browns	P	2	1	1 1.0	5.0	1	5	1	0	0	0	0	0	0	0	0	0	0	0	0	0	0	0	W	38-14
10/21	Titans	P	0	0	0.0	0.0	0	0	0	0	0	0	0	0	0	0	0	0	0	0	0	0	0	0	W	20-19
11/04	at Seahawks	P	2	2	0 1.0	13.0	1	13	1	0	0	0	0	0	0	0	0	0	0	0	0	0	0	0	W	25-17
11/11	at Raiders	P	2	1	1 1.5	13.0	1	8	2	0	0	0	0	0	0	0	0	0	0	0	0	0	0	0	W	20-6
11/18	Broncos	P	0	0	0.0	0.0	0	0	0	0	0	0	0	0	0	0	0	0	0	0	0	0	0	0	L	22-23
11/25	Cardinals	P	4	2	2 0.0	0.0	1	3	0	0	0	0	0	0	0	0	0	0	0	0	0	0	0	0	W	45-10
12/02	at Steelers	P	1	0	1 0.0	0.0	0	0	0	0	0	0	0	0	0	0	0	0	0	0	0	0	0	0	W	33-30
12/09	Bengals	P	1	0	1 0.0	0.0	0	0	0	0	0	0	0	0	0	0	0	0	0	0	0	0	0	0	W	26-21
12/13	at Chiefs	P	2	0	2 0.5	1.0	0	0	1	0	0	0	0	0	0	0	0	0	0	0	0	0	0	0	W	29-28
12/22	Ravens	P	1	1	0.0	0.0	0	0	0	0	0	0	0	0	0	0	0	0	0	0	0	0	0	0	L	10-22
12/30	at Broncos	P	1	1	0.0	0.0	1	2	1	0	0	0	0	0	0	0	0	0	0	0	0	0	0	0	W	23-9
2018 TO	TALS	16-3	28	18	10 5.0	38.0	6	37	7	1	4	4	0	- 1	0	0	0	1	n	1	0	0	n	n	12-4	

2019 GAME-BY-GAME REGULAR-SEASON STATISTICS (CHARGERS)

						T	ACKL	.ES			IN	TERCE	PT	ION	S	FU	MB	LES			ST			MIS	C		
DATE	OPPONENT	P/S	TK	S	Α	SK	YDS	TFL	YDS	QBH	NO	YDS	LG	TD	PD	FF	FR	YDS	ΤK	S	Α	FF I	FR	S	Α	W/L	SCORE
09/08	Colts	Р	0	0	0	0.0	0.0	0	0	0	0	0	0	0	0	0	0	0	0	0	0	0	0	0	0	W	30-24+
09/15	at Lions	P	0	0	0	0.0	0.0	0	0	0	0	0	0	0	0	0	0	0	1	0	1	0	0	0	0	L	10-13
09/22	Texans	P	0	0	0	0.0	0.0	0	0	0	0	0	0	0	0	0	0	0	1	0	1	0	0	0	0	L	20-27
09/29	at Dolphins	P	1	1	0	1.0	1.0	1	1	1	0	0	0	0	0	0	0	0	0	0	0	0	0	0	0	W	30-10
10/06	Broncos	Р	1	0	1	0.0	0.0	0	0	0	0	0	0	0	0	0	0	0	0	0	0	0	0	0	0	L	13-20
10/13	Steelers	Р	1	1	0	0.0	0.0	0	0	0	0	0	0	0	0	0	0	0	0	0	0	0	0	0	0	L	17-24
10/20	at Titans	Р	3	0	3	0.0	0.0	0	0	0	0	0	0	0	0	0	0	0	0	0	0	0	0	0	0	L	20-23
10/27	at Bears	P	0	0	0	0.0	0.0	0	0	0	0	0	0	0	0	0	0	0	0	0	0	0	0	0	0	W	17-16
11/03	Packers	Р	1	0	1	0.0	0.0	0	0	0	0	0	0	0	0	0	0	0	0	0	0	0	0	0	0	W	26-11
11/07	at Raiders	Р	1	1	0	0.0	0.0	0	0	0	0	0	0	0	0	0	0	0	0	0	0	0	0	0	0	L	24-26
11/18	Chiefs	Р	1	0	1	0.0	0.0	0	0	0	0	0	0	0	0	0	0	0	0	0	0	0	0	0	0	L	17-24
12/01	at Broncos	Р	0	0	0	0.0	0.0	0	0	0	0	0	0	0	0	0	0	0	0	0	0	0	0	0	0	L	20-23
12/08	at Jaguars	P	1	0	1	0.0	0.0	0	0	0	0	0	0	0	1	0	0	0	0	0	0	0	0	0	0	W	45-10
12/15	Vikings	P	0	0	0	0.0	0.0	0	0	0	0	0	0	0	0	0	0	0	0	0	0	0	0	0	0	L	10-39
12/22	Raiders	Р	0	0	0	0.0	0.0	0	0	0	0	0	0	0	0	0	0	0	0	0	0	0	0	0	0	L	17-24
12/29	at Chiefs	Р	0	0	0	0.0	0.0	0	0	0	0	0	0	0	0	0	0	0	0	0	0	0	0	0	0	L	21-31
2019 TO	TALS	16-0	10	3	7	1.0	1.0	1	1	1	0	0	0	0	1	0	0	0	2	0	2	0	0	0	0	5-11	

^{+ -} Overtime

2020 GAME-BY-GAME REGULAR-SEASON STATISTICS (CHARGERS)

			TACKLES								INTERCEPTIONS						FUMBLES						MIS	C		
DATE	OPPONENT	P/S	TK	S	A SK	YDS T	L١	YDS	QBH	NO	YDS	LG	TD	PD	FF	FR	YDS	TK	S	Α	FF	FR	S	Α	W/L	SCORE
09/13	at Bengals	Р	2	1	1 0.0	0.0	0	0	0	0	0	0	0	0	0	0	0	0	0	0	0	0	0	0	W	16-13
09/20	Chiefs	P	2	2	0.0	0.0	0	0	0	0	0	0	0	0	0	0	0	0	0	0	0	0	0	0	L	20-23+
09/27	Panthers	Р	1	1	0.0	0.0	0	0	0	0	0	0	0	0	0	0	0	0	0	0	0	0	0	0	L	16-21
10/04	at Buccaneers	P	0	0	0.0	0.0	0	0	0	0	0	0	0	0	0	0	0	0	0	0	0	0	0	0	L	31-38
10/12	at Saints	S	5	3	2 0.0	0.0	0	0	0	0	0	0	0	0	0	0	0	0	0	0	0	0	0	0	L	27-30+
10/25	Jaguars	P	1	0	1 0.5	4.5	0	0	1	0	0	0	0	0	0	0	0	1	1	0	0	0	0	0	W	39-29
11/01	at Broncos	Р	1	1	0 1.0	0.0	0	0	0	0	0	0	0	0	0	0	0	0	0	0	0	0	0	0	L	30-31
11/08	Raiders	P	1	1	0.0	0.0	0	0	0	0	0	0	0	0	0	0	0	1	0	1	0	0	0	0	L	26-31
11/15	at Dolphins	S	0	0	0.0	0.0	0	0	0	0	0	0	0	0	0	0	0	0	0	0	0	0	0	0	L	21-29
11/22	Jets	Р	0	0	0.0	0.0	0	0	0	0	0	0	0	0	0	0	0	0	0	0	0	0	0	0	W	34-28
11/29	at Bills	Р	0	0	0.0	0.0	0	0	1	0	0	0	0	0	0	0	0	0	0	0	0	0	0	0	L	17-27
12/06	Patriots	P	1	1	0.0	0.0	0	0	0	0	0	0	0	0	0	0	0	0	0	0	0	0	0	0	L	0-45
12/13	Falcons	S	2	1	1 0.0	0.0	0	0	0	0	0	0	0	0	0	0	0	0	0	0	0	0	0	0	W	20-17
12/17	at Raiders	S	5	1	4 0.0	0.0	0	0	0	0	0	0	0	1	0	0	0	0	0	0	0	0	0	0	W	30-27+
12/27	Broncos	S	4	3	1 0.0	0.0	0	0	0	0	0	0	0	0	0	0	0	0	0	0	0	0	0	0	W	19-16
01/03	at Chiefs	S	2	1	1 1.0	1.0	1	1	1	0	0	0	0	0	0	0	0	0	0	0	0	0	0	0	W	38-21
2020 TOTALS		16-6	27	16	11 2.5	5.5	1	1	3	0	0	0	0	-1	0	0	0	2	1	1	0	0	0	0	7-9	

+ - Overtime





91

ISAAC ROCHELL



DEFENSIVE END

2018 GAME-BY-GAME POSTSEASON STATISTICS (CHARGERS)

			TACKLES						INTERCEPTIONS						IMB	ST					MIS	SC					
DATE	OPPONENT	P/S	TK	S	Α	SK	YDS	TFL	YDS	QBH	NO	YDS	LG	TD	PD	FF	FR	YDS	TK	S	Α	FF	FR	S	Α	W/L	SCORE
01/06	at Ravens	Р	2	1	1	1.0	10.0	1	10	1	0	0	0	0	0	0	0	0	0	0	0	0	0	0	0	W	23-17
01/13	at Patriots	Р	2	1	1	0.0	0.0	0	0	0	0	0	0	0	0	0	0	0	0	0	0	0	0	0	0	L	28-41
2018 TOTALS 2-0		4	2	2	1.0	10.0	1	10	1	0	0	0	0	0	0	0	0	0	0	0	0	0	0	0	1-1		



CORNERBACK

ISAIAH RODGERS: SELECTED BY THE COLTS IN THE SIXTH ROUND (211TH OVERALL) OF THE 2020 NFL DRAFT.



5-10 • 176 LBS (2ND YEAR WITH THE COLTS) **BORN-1/7/98**



4TH-AND-SHORT

- · Earned PFWA All-Rookie Team honors on special teams in 2020.
- In his rookie season, he tallied five tackles (four solo), two special teams stops, one punt return for 12 yards and 24 kickoff returns for 692 yards (28.8 avg.) and one touchdown in 13 games.
- In Week 5 at CLE, he registered five kickoff returns for 212 yards (42.4 avg.) and one touchdown.
- Is only the sixth rookie in franchise history and the first since Dominic Rhodes (2001) to return a kickoff for a touchdown.

DOWN THE STRETCH

What is on your bucket list: Bora Bora

Do you have any pets: I have one dog.

Do you have a pregame ritual: I pray at the 40-yard

Do you have any nicknames: Fuzzy, Zay, Rodgers

What is the best advice you've been given: Never let your head down, unless you're praying.

Who is your mentor: Dominique Rodgers-Cromartie

Who is your favorite artist: Chris Brown

What is your favorite food: Chicken wings

What is your favorite vacation spot: Cayman Islands

What is your favorite TV show: "SportsCenter"

What is your favorite movie: "Spiderman"

What are your pet peeves: Dirty nails

What is one thing you can't live without: My family

What are your hobbies off the field: Bowling, movies and shopping



ISAIAH **RODGERS**

CORNERBACK

A GUIDING HAND

Rodgers has been able to see what it is like to be an NFL cornerback since a young age. His cousin, Dominique Rodgers-Cromartie, played 12 seasons in the NFL and earned two Pro Bowl apperances and one Second Team All-Pro selection. "I think he made me the person that I am today." Rodgers said. Even with the difference in age. they still train and push each other. "There are things

that he can do that I can't, and there are a lot of things that I can do that he can't. So we just compete and just try to be the best that we can. It's just a family love."



NFL HIGHLIGHTS

• He earned PFWA All-Rookie Team honors in 2020 after he appeared in 13 games and recorded five tackles (four solo), one punt return for 12 yards and 24 kickoff returns for 692 yards (28.8 avg.) and one touchdown. He has also contributed two special teams stops. In Week 5 at Cleveland, he tallied five kickoff returns for 212 yards (42.4 avg.) and one touchdown. He returned a kickoff 101 yards for a touchdown. It was the Colts' first kickoff return for a touchdown since Jordan Todman did it at Green Bay on November 6, 2016. He became just the sixth rookie in franchise history to have a kickoff return for a touchdown and the first since Dominic Rhodes in 2001. He was one of only seven players to have a kickoff return for a touchdown in 2020. His 212 kickoff return vards were the third-most by a player in a single game in franchise history. Appeared in one postseason contest and had two kickoff returns for 59 yards (29.5 avg.).

COLLEGE HIGHLIGHTS

- In four years at Massachusetts (2016-19), he defended 46 passes, which ranked third all-time in school history and was the most in the FBS-era for the program. He also owns school records for kickoff returns (99), kickoff return yards (2,338) and interceptions returned for a touchdowns (three).
- In 2019, he started 12 games at cornerback and recorded 42 tackles, 3.0 tackles for loss, 10 passes defensed, four interceptions (three returned for touchdowns), one forced fumble and one fumble recovery. On special teams, he had 53 kickoff returns for 1,295 vards (24.4) avg.), which both ranked No.1 among all FBS players. He also added 11 punt returns for 120 yards (10.9 avg.). He led the team in all-purpose yards per game (122.8). He earned All-ECAC honors as a defensive back and a return specialist, Also named a Phil Steele All-Independent second-team selection at both positions. Was one of just three active FBS players with three interceptions returned for touchdowns.

TAKING IT TO THE HOUSE

Rodgers had a breakout game in Week 5 of 2020 at Cleveland, Serving as the primary kickoff return man, he had only had two returns for 56 yards heading into the matchup. That all changed when Rodgers fielded a kick from inside of the end zone, and took it 101 yards for a touchdown. He finished the day with 212 yards on five kickoff returns (42.4 avg.) with one touchdown. It was the team's first kickoff return for a touchdown since Jordan Todman in 2016. He also became only the sixth rookie to return a kickoff of a touchdown in franchise history. That propelled him to finish the 2020 season ranked third in kickoff return average (28.8) and fifth in kickoff return yards (692). No stranger to being a great return man, the former All-ECAC choice as a return specialist owns the UMass school records for kick returns (99) and kick return vards (2.338).



COLLEGE HIGHLIGHTS CONT...

- As a junior, he started 10 games and tallied 56 tackles (41 solo), 3.0 tackles for loss, four passes defensed and two interceptions. He was named a Phil Steele Preseason All-Independent first-team selection. Had a career-high 13 tackles, 2.0 tackles for loss, two passes defensed and one interception returned for a touchdown at Ohio.
- . In 2017, he tallied 50 tackles, 3.0 tackles for loss, a team-high 14 passes defensed and three interceptions (one returned for a touchdown) in 12 games. He was a Phil Steele All-Independent first-team selection and an All-ECAC second-team choice. Recorded five games with six or more tackles. Against No. 21 Mississippi State, he had three tackles, 1.0 tackle for loss and two interceptions (one returned for a touchdown).
- As a freshman, he appeared in 11 games (eight starts) and accumulated 40 tackles (21 solo) and two interceptions. Against FIU, he totaled four tackles and three passes defensed.

34 ISAIAH RODGERS

CORNERBACK

PERSONAL

- Attended Blake High School in Tampa, Fla, and was a three-time football and two-time track and field letterman.
- As a senior, he tallied 10 touchdowns and 17.2 yards per reception as a receiver. He also added 34 tackles, four interceptions and four blocked field goals.
- . He was a two-time All-Conference selection.
- · Played in the Hillsborough County All-Star Game.
- His cousin is Dominique Rodgers-Cromartie, who played 12 seasons in the NFL and earned two Pro Bowl apperances and one Second Team All-Pro selection.
- Participated in the NFL's My Cause My Cleats initiative and represented the Isaiah Rodgers Foundation (2020).
- In 2020, he participated in multiple Colts' mobile pantry distributions as part of the No One Runs on Empty program.
- A native of Tampa, Fla.

		ISAIA	HR	OD	G	Εŀ	RS'	- NF	L I	REG	ULA	R S	SEA	sc	N:	STA	ΑТ	IST	rics							
							T.	ACKLE	S			II	ITERC	EPTI	ONS	;	FU	IMB	LES			ST			MIS	SC
DATE	TEAM	GP	GS	TK	S	Α	TFL	YDS	SK	YDS	QBH	NO	YDS	LG	TD	PD	FF	FR	YDS	TK	S	Α	FF	FR	S	Α
2020	Colts	13	0	5	4	1	0	0	0.0	0.0	0	0	0	0	0	0	0	0	0	2	1	1	0	0	0	0
TOTALS	S	13	0	5	4	1	0	0	0.0	0.0	0	0	0	0	0	0	0	0	0	2	1	1	0	0	0	0

		ISA	AIAH	R	0[)(SER	S' -	NF	L P	OST	SE	ASC	N	ST	ΑT	IST	ГІС	S							
							T.	ACKLE	S			II	NTERC	EPT	IONS	3	FU	MB	LES			ST			MIS	sc
DATE	TEAM	GP	GS	TK	S	Α	TFL	YDS	SK	YDS	QBH	NO	YDS	LG	TD	PD	FF	FR	YDS	TK	S	Α	FF	FR	S	Α
2020	Colts	1	0	0	0	0	0	0	0.0	0.0	0	0	0	0	0	1	0	0	0	0	0	0	0	0	0	0
TOTAL	S	1	0	0	0	0	0	0	0.0	0.0	0	0	0	0	0	1	0	0	0	0	0	0	0	0	0	0

SINGLE-GAME HIGHS: DEFENSIVE

Total Tackles 1 at Las Vegas Raiders, Dec 13, 2020 Special Teams Tackles 1 at Tennessee Titans, Nov 12, 2020 ...4 more at 1.

SINGLE-GAME HIGHS - POSTSEASON: DEFENSIVE

Passes Defensed 1 at Buffalo Bills, Jan 09, 2021





34 ISAIAH RODGERS

U

2020 GAME-BY-GAME REGULAR-SEASON STATISTICS (COLTS)

						Т	ACKL	ES			IN	TERCE	PT	ION	S	FU	MB	LES			ST			MIS	C		
DATE	OPPONENT	P/S	TK	S	Α	SK	YDS	TFL	YDS	QBH	NO	YDS	LG	TD	PD	FF	FR	YDS	TK	S	Α	FF I	FR	S	Α	W/L	SCORE
09/13	at Jaguars	Р	0	0	0	0.0	0.0	0	0	0	0	0	0	0	0	0	0	0	0	0	0	0	0	0	0	L	20-27
09/20	Vikings	Р	1	1	0	0.0	0.0	0	0	0	0	0	0	0	0	0	0	0	0	0	0	0	0	0	0	W	28-11
09/27	Jets	P	1	1	0	0.0	0.0	0	0	0	0	0	0	0	0	0	0	0	0	0	0	0	0	0	0	W	36-7
10/04	at Bears	P	1	1	0	0.0	0.0	0	0	0	0	0	0	0	0	0	0	0	0	0	0	0	0	0	0	W	19-11
10/11	at Browns	Р	0	0	0	0.0	0.0	0	0	0	0	0	0	0	0	0	0	0	0	0	0	0	0	0	0	L	23-32
10/18	Bengals	Р	0	0	0	0.0	0.0	0	0	0	0	0	0	0	0	0	0	0	0	0	0	0	0	0	0	W	31-27
11/01	at Lions	Р	0	0	0	0.0	0.0	0	0	0	0	0	0	0	0	0	0	0	0	0	0	0	0	0	0	W	41-21
11/08	Ravens	P	0	0	0	0.0	0.0	0	0	0	0	0	0	0	0	0	0	0	1	0	1	0	0	0	0	L	10-24
11/12	at Titans	Р	1	1	0	0.0	0.0	0	0	0	0	0	0	0	0	0	0	0	1	1	0	0	0	0	0	W	34-17
11/22	Packers										0	N INA	CTI	/E LIS	ST											W	34-31+
11/29	Titans											INA	CTI	VE												L	26-45
12/06	at Texans	Р	0	0	0	0.0	0.0	0	0	0	0	0	0	0	0	0	0	0	0	0	0	0	0	0	0	W	26-20
12/13	at Raiders	P	1	0	1	0.0	0.0	0	0	0	0	0	0	0	0	0	0	0	0	0	0	0	0	0	0	W	44-27
12/20	Texans	P	0	0	0	0.0	0.0	0	0	0	0	0	0	0	0	0	0	0	0	0	0	0	0	0	0	W	27-20
12/27	at Steelers										0	N INA	CTI	/E LIS	ST											L	24-28
01/03	Jaguars	Р	0	0	0	0.0	0.0	0	0	0	0	0	0	0	0	0	0	0	0	0	0	0	0	0	0	W	28-14
2020 TO	TALS	13-0	5	4	1	0.0	0.0	0	0	0	0	0	0	0	0	0	0	0	2	1	1	0	0	0	0	11-5	

^{+ -} Overtime

2020 GAME-BY-GAME POSTSEASON STATISTICS (COLTS)

						T	ACKI	.ES			IN	ITERC	EPT	ION	S	FU	MB	LES			ST			MIS	SC		
DATE (OPPONENT	P/S	TK	S	Α	SK	YDS	TFL	YDS	QBH	NO	YDS	LG	TD	PD	FF	FR	YDS	TK	S	Α	FF	FR	S	Α	W/L	SCORE
01/09 a	at Bills	Р	0	0	0	0.0	0.0	0	0	0	0	0	0	0	1	0	0	0	0	0	0	0	0	0	0	L	24-27
2020 TOT	ALS	1-0	0	n	n	0.0	0.0	0	0	0	0	0	0	0	1	0	0	0	0	n	n	0	0	0	0	0-1	

2020 GAME-BY-GAME REGULAR-SEASON STATISTICS (COLTS)

				KICKOF	F RETURN	NS			Р	UNT RET	URNS				
DATE	OPPONENT	P/S	RET	YDS	AVG	LG	TD	NO	FC	YDS	AVG	LG	TD	W/L	SCORE
09/13	at Jaguars	Р	0	0	0.0	0	0	0	1	0	0.0	0	0	L	20-27
09/20	Vikings	P	0	0	0.0	0	0	0	0	0	0.0	0	0	W	28-11
09/27	Jets	P	0	0	0.0	0	0	1	0	12	12.0	12	0	W	36-7
10/04	at Bears	P	2	56	28.0	32	0	0	0	0	0.0	0	0	W	19-11
10/11	at Browns	P	5	212	42.4	101t	1	0	0	0	0.0	0	0	L	23-32
10/18	Bengals	P	1	25	25.0	25	0	0	0	0	0.0	0	0	W	31-27
11/01	at Lions	P	3	74	24.7	31	0	0	0	0	0.0	0	0	W	41-21
11/08	Ravens	P	4	103	25.8	37	0	0	0	0	0.0	0	0	L	10-24
11/12	at Titans	P	3	67	22.3	24	0	0	0	0	0.0	0	0	W	34-17
11/22	Packers						ON INAC	CTIVE LIST						W	34-31+
11/29	Titans						INA	CTIVE						L	26-45
12/06	at Texans	P	3	77	25.7	32	0	0	0	0	0.0	0	0	W	26-20
12/13	at Raiders	P	2	59	29.5	31	0	0	0	0	0.0	0	0	W	44-27
12/20	Texans	P	1	19	19.0	19	0	0	0	0	0.0	0	0	W	27-20
12/27	at Steelers						ON INAC	CTIVE LIST						L	24-28
01/03	Jaguars	P	0	0	0.0	0	0	0	0	0	0.0	0	0	W	28-14
2020 T	DTALS	13-0	24	692	28.8	101T	1	1	1	12	12.0	12	0	11-5	

^{+ -} Overtime





PUNTER (REE-go-BEAR-toe)

RIGOBERTO SANCHEZ: SIGNED BY THE COLTS AS AN UNDRAFTED FREE AGENT ON MAY 4, 2017.



6-0° 195_{LBS}
NFL EXP: 5
(5TH YEAR WITH THE COLTS)
BORN: 9/8/94



COLLEGE: **HAWAII**

4TH-AND-SHORT

- In his first four seasons, he totaled 242 punts for 10,952 yards (45.3 avg./41.9 net avg.) and 92 kicks pinned inside the 20-yard line. Also contributed with 197 kickoff touchbacks.
- Recipient of the Colts' 2020 Ed Block Courage Award.
- Owns franchise rookie records in total punts [84] and punt yards [3,764].
- Helped with the Colts Hispanic Heritage Month Youth Football Camps in 2018 and 2019.
- Assisted with a Thanksgiving meal distribution to 50 low-income elementary school families back in his hometown in 2019

DOWN THE STRETCH

Who was your childhood sports idol: Ronaldinho, for sure. Just the way he danced with the ball and scored his free kicks. I'd love to meet him some day.

Hobbies outside of football: Playing pool, fishing and playing/watching soccer.

What is the weirdest food you've ever tried: Musubi. It is super popular in Hawaii — kind of what hot dogs and corn dogs are to the mainland. It's a little block that's half rice and half sausage. I tried it, but it was a one-time thing for me.

If you could have lunch with three people, living or dead, who would they be: Ronaldinho, Adam Vinatieri and Lionel Messi

What is your pregame ritual: I say a prayer of thanks

What is your proudest moment outside of tootball: Graduating from the University of Hawaii in the spring of 2018. I had to take online classes to get it done.

What is your most memorable game played: Playing in the Buffalo snow as a rookie and having a punt stick at the one-yard line.





U

PUNTER

2020 ED BLOCK COURAGE AWARD WINNER

The Wednesday before Thanksgiving in 2020, Sanchez had a normal practice, but something didn't feel right. He usually is one to play through any aches and pains, but he mentioned it to a special teams coach who pointed him to the medical staff. They recommended doing MRIs, and then something completely unexpected was found. Sanchez was informed he had a cancerous tumor, and that it needed to be removed. Even though he was shocked by this unexpected turn, he still went on to play the game against the Titans the following Sunday because he didn't want to let his teammates down. He had surgery the following Tuesday to remove the tumor, and days after that the doctors informed him that he was cancer free and that it hadn't spread. He missed two games, but was able to return and finish the season with the team. Sanchez was voted as the Colts' Ed Block Courage Award winner for the way he attacked the entire process. "I've always admired the people around the league who have made the list and I'm blessed to be one of the 32 recipients." Sanchez said. "I'm thankful for everyone who categorized me for this distinguished award. Just know, to always keep going and be the change.



SURPASSING ELAM

At Hawaii, Sanchez served as the team's punter, placekicker and kickoff specialist. In the 2016 season, he went a perfect 13-of-13 on his field goal attempts (100.0 percent), breaking the school's single-season mark set by Jason Elam in 1989 (90.9 percent). Sanchez's career mark of 87.5 percent on field goals topped Elam's former record of 79.0 percent and Sanchez's career 44.8 punting average leapfrogged Elam's former record of 43.5 yards per punt.

Before starting an NFL career that spanned 15 seasons and included three Associated Press First Team All-Pro



honors and two Super Bowl championships, Elam scored the third-most points in NCAA history (397) and tied for the second-most field goals made (79). In the NFL, Elam notched a then-record 63-yard field goal and owns nearly every career kicking record in Denver Broncos history.

FORK IN THE ROAD

While soccer was Sanchez's first love, he obliged to a friend's request to give football a try. After converting a 30-yard field goal attempt on his first ever kick in practice as a high school sophomore, Sanchez propelled a football career that left him with a major decision to make prior to entering college. With opportunities to play either soccer or football at the junior college level, Sanchez passed on pursuing his first love and pursued a football career that has since seen him excel at the NCAA FBS and NFL levels.

As a high school student, Sanchez set numerous goals to push him and drive him to excellence, both in the classroom and in athletics. When Sanchez, a captain at Hamilton (Calif.) High School, was progressing as a promising soccer player, he set a goal to represent the U.S. in the 2018 FIFA World Cup in Russia. He specifically

targeted the 2018 FIFA World Cup in Russia because he felt it would give him enough time to develop and make an impression to the United States Men's National Team, but his soccer dreams shifted to football ambitions by the end of his high school career.



HISPANIC HERITAGE

Sanchez grew up in his household speaking Spanish with his mom and dad and is still fluent in the language today. He still tries to speak it today, and communicates in Spanish with his wife here and there. He tries to keep up with it because he wants to teach it to his kids one day. Both of his parents are from Mexico and when they were around the age of 15, they came to the United States. His mom is from Guanajuato and his dad is from Michoacán. Being one of a few players with a hispanic heritage, he says it motivates him and he is proud to represent for them. At the Colts Hispanic Heritage Month Youth Football Camp in 2018, he was excited to engage with the kids. "I was talking to them in English and then started talking to them in Spanish and asked who spoke Spanish. They all raised their hands and it was a pretty cool thing to watch. They were all excited to talk with me in Spanish."







PUNTER (REE-go-BEAR-toe)

COLLEGE HIGHLIGHTS CONT ...

- Was second in the California Community College Athletic Association (CCCAA) in scoring in 2013 with 109 points, putting up school records of 76-for-77 on extra points and 11 field goals.
- . Made 43-of-44 PATs with 11 field goals in 2012.

PERSONAL

- Attended Hamilton High School in Hamilton City, Calif.
- Combined for 10 made field goals between his junior and senior campaigns, with 50-of-59 PATs. Made a long field goal of 57 yards.
- Named to the MaxPreps California Division IV All-State first-team as a 2012 senior and earned First Team All-Northern Section honors.
- Also lettered twice in soccer and earned all-league honors.
- · Was a merit roll student.
- Helped with a Colts Hispanic Heritage Month Youth Football Camp in 2018 and 2019.
- Hosted his first annual Rigo Sanchez Football Camp at his alma mater, Hamilton High School, in the summer of 2019. The free football camp was provided to more than 200 kids.
- Participated in the NFL's My Cause My Cleats initiative and represented the National Alliance of Mental Illness (2020), the Lupus Foundation of America (2019) and the Lung Cancer Foundation of America (2017-18)
- In 2020, he participated in a Colts' mobile pantry distribution as part of the No One Runs on Empty program.
- Participated in the Colts Horseshoe Helpings event in 2019.
- Named the 2020 recipient of the Cofts' Ed Block Courage Award.
- · Studied sociology at Hawaii.
- A native of Chico, Calif.

		RIGO	BERTO	SANC	HEZ'S -	NFL R	EGULA	R SEAS	ON STA	ATIST	ICS		
DATE	TEAM	GP	NO.	YDS.	AVG.	OPP. RET.	YDS.	NET YDS.	AVG.	ТВ	IN20	LG	вк
2017	Colts	16	84	3,764	44.8	19	80	3,624	42.6	3	28	61	1
2018	Colts	16	57	2,629	46.1	21	93	2,436	42.7	5	24	63	0
2019	Colts	16	59	2,619	44.4	28	166	2,433	41.2	1	22	60	0
2020	Colts	14	42	1,940	46.2	19	141	1,719	40.0	4	18	60	1
TOTAL	S	62	242	10,952	45.3	87	480	10,212	41.9	13	92	63	2

		RIG	OBER	TO SAN	NCHEZ'	S - NFL	POST	SEASO	N STAT	ISTIC	S		
DATE	TEAM	GP	NO.	YDS.	AVG.	OPP. Ret.	YDS.	NET YDS.	AVG.	ТВ	IN20	LG	ВК
2018	Colts	2	11	486	44.2	5	6	460	41.8	1	4	57	0
2020	Colts	1	2	73	36.5	0	0	73	36.5	0	2	37	0
TOTAL	S	3	13	559	43.0	5	6	533	41.0	1	6	57	0







(REE-go-BEAR-toc)

SINGLE-GAME HIGHS: PUNTER

Punte 7 at Buffalo Bills, Dec 10, 2017

...4 more at 7.

Gross Punting Yards 328 vs. Pittsburgh Steelers, Nov 12, 2017

320 vs. Cleveland Browns, Sep 24, 2017 314 vs. Jacksonville Jaquars, Oct 22, 2017

Gross Punting Ava

Net Punting Yards

53.3 at Tennessee Titans, Oct 16, 2017

51.0 vs. Baltimore Ravens, Nov 08, 2020. 50.8 vs. Tennessee Titans, Nov 29, 2020

Net Punting Yards 321 vs. Pittsburgh Steelers. Nov 12, 2017

314 vs. Jacksonville Jaquars, Oct 22, 2017 300 vs. Cleveland Browns, Sep 24, 2017

Net Punting Avg

Longest Punts

48.3 at Tennessee Titans. Oct 16. 2017

47.8 vs. San Francisco 49ers. Oct 08, 2017

1 more at 47.8

63 vs. New York Giants. Dec 23, 2018. 61 vs. Buffalo Bills. Oct 21, 2018

...1 more at 61.

Inside the 20 4 vs. Jacksonville Jaguars, Oct 22, 2017

...1 more at 4.

Special Teams Tackles 1 vs. Jacksonville Jaguars, Nov 11, 2018 ...2 more at 1.

SINGLE-GAME HIGHS - POSTSEASON: PUNTER

Punts 7 at Kansas City Chiefs, Jan 12, 2019 4 at Houston Texans, Jan 05, 2019

2 at Buffalo Bills, Jan 09, 2021

Gross Punting Yards 338 at Kansas City Chiefs, Jan 12, 2019 148 at Houston Texans, Jan 05, 2019

73 at Buffalo Bills, Jan 09, 2021

Gross Punting Ava 48.3 at Kansas City Chiefs, Jan 12, 2019 37.0 at Houston Texans, Jan 05, 2019

312 at Kansas City Chiefs, Jan 12, 2019 148 at Houston Texans, Jan 05, 2019

73 at Buffalo Bills, Jan 09, 2021

Net Punting Avg 44.6 at Kansas City Chiefs, Jan 12, 2019 37.0 at Houston Texans, Jan 05, 2019 57 at Kansas City Chiefs, Jan 12, 2019

Longest Punts

Inside the 20

44 at Houston Texans, Jan 05, 2019 37 at Buffalo Bills, Jan 09, 2021 2 at Buffalo Bills, Jan 09, 2021

2 more at 2

2017 GAME-BY-GAME REGULAR-SEASON STATISTICS (COLTS)

						UPP.		INCI							
DATE	OPPONENT		NO.	YDS.	AVG.	RET.	YDS.	YDS.	AVG	TB	IN20	LG	BK	W/L	SCORE
09/10	at Rams	Р	6	302	50.3	3	15	287	47.8	0	2	53	0	L	9-46
09/17	Cardinals	Р	7	303	43.3	1	6	297	42.4	0	3	53	0	L	13-16+
09/24	Browns	Р	7	320	45.7	1	0	300	42.9	1	2	51	0	W	31-28
10/01	at Seahawks	Р	6	250	41.7	0	0	250	41.7	0	2	61	0	L	18-46
10/08	49ers	Р	4	191	47.8	1	0	191	47.8	0	4	56	0	W	26-23+
10/16	at Titans	Р	3	160	53.3	2	15	145	48.3	0	0	58	0	L	22-36
10/22	Jaguars	Р	7	314	44.9	0	0	314	44.9	0	4	58	0	L	0-27
10/29	at Bengals	Р	4	183	45.8	3	29	154	30.8	0	0	51	1	L	23-24
11/05	at Texans	Р	6	249	41.5	2	4	245	40.8	0	1	50	0	W	20-14
11/12	Steelers	Р	7	328	46.9	1	7	321	45.9	0	2	59	0	L	17-20
11/26	Titans	Р	5	235	47.0	2	7	228	45.6	0	1	54	0	L	16-20
12/03	at Jaguars	Р	4	187	46.8	0	0	167	41.8	1	0	56	0	L	10-30
12/10	at Bills	Р	7	269	38.4	0	0	249	35.6	1	2	47	0	L	7-13+
12/14	Broncos	Р	4	164	41.0	1	0	164	41.0	0	2	47	0	L	13-25
12/23	at Ravens	Р	2	74	37.0	1	0	74	37.0	0	0	38	0	L	16-23
12/31	Texans	Р	5	235	47.0	1	-3	238	47.6	0	3	50	0	W	22-13
2017 TO	DTALS	16	84	3.764	44.8	19	80	3.624	42.6	3	28	61	1	4-12	

+ - Overtime





PUNTER (REE-go-BEAR-toe)

2018 GAME-BY-GAME REGULAR-SEASON STATISTICS (COLTS)

						OPP.		NET							
DATE	OPPONENT		NO.	YDS.	AVG.	RET.	YDS.	YDS.	AVG	TB	IN20	LG	BK	W/L	SCORE
09/09	Bengals	Р	2	95	47.5	1	-1	96	48.0	0	0	49	0	L	23-34
09/16	at Washington	P	5	235	47.0	1	6	209	41.8	1	1	59	0	W	21-9
09/23	at Eagles	P	5	222	44.4	4	4	218	43.6	0	2	53	0	L	16-20
09/30	Texans	Р	5	220	44.0	2	20	200	40.0	0	2	57	0	L	34-37+
10/04	at Patriots	Р	3	142	47.3	2	20	122	40.7	0	1	51	0	L	24-38
10/14	at Jets	Р	2	93	46.5	1	6	87	43.5	0	0	48	0	L	34-42
10/21	Bills	Р	4	188	47.0	0	0	188	47.0	0	2	61	0	W	37-5
10/28	at Raiders	P	1	46	46.0	1	-1	47	47.0	0	0	46	0	W	42-28
11/11	Jaguars	Р	3	138	46.0	1	1	137	45.7	0	1	52	0	W	29-26
11/18	Titans	Р	3	142	47.3	0	0	142	47.3	0	3	53	0	W	38-10
11/25	Dolphins	P	3	103	34.3	1	0	103	34.3	0	1	49	0	W	27-24
12/02	at Jaguars	P	6	298	49.7	1	8	250	41.7	2	3	57	0	L	0-6
12/09	at Texans	P	6	278	46.3	2	18	220	36.7	2	2	55	0	W	24-21
12/16	Cowboys	Р	1	52	52.0	1	2	50	50.0	0	1	52	0	W	23-0
12/23	Giants	Р	4	186	46.5	1	0	186	46.5	0	3	63	0	W	28-27
12/30	at Titans	Р	4	191	47.8	2	10	181	45.3	0	2	57	0	W	33-17
2018 TO	OTALS	16	57	2,629	46.1	21	93	2,436	42.7	5	24	63	0	10-6	

^{+ -} Overtime

2019 GAME-BY-GAME REGULAR-SEASON STATISTICS (COLTS)

						OPP.		NET							
DATE	OPPONENT		NO.	YDS.	AVG.	RET.	YDS.	YDS.	AVG	TB	IN20	LG	BK	W/L	SCORE
09/08	at Chargers	Р	3	108	36.0	1	0	108	36.0	0	0	49	0	L	24-30+
09/15	at Titans	Р	5	248	49.6	2	26	202	40.4	1	1	60	0	W	19-17
09/22	Falcons	P	1	53	53.0	1	10	43	43.0	0	0	53	0	W	27-24
09/29	Raiders	Р	4	186	46.5	2	4	182	45.5	0	2	55	0	L	24-31
10/06	at Chiefs	Р	3	123	41.0	2	1	122	40.7	0	1	49	0	W	19-13
10/20	Texans	Р	4	174	43.5	1	3	171	42.8	0	2	48	0	W	30-23
10/27	Broncos	P	5	232	46.4	3	22	210	42.0	0	2	58	0	W	15-13
11/03	at Steelers	Р	3	135	45.0	1	0	135	45.0	0	1	48	0	L	24-26
11/10	Dolphins	Р	4	172	43.0	2	16	156	39.0	0	1	54	0	L	12-16
11/17	Jaguars	Р	3	129	43.0	1	0	129	43.0	0	0	44	0	W	33-13
11/21	at Texans	P	5	239	47.8	2	23	216	43.2	0	3	52	0	L	17-20
12/01	Titans	Р	3	148	49.3	2	8	140	46.7	0	1	51	0	L	17-31
12/08	at Buccaneers	Р	4	177	44.3	2	3	174	43.5	0	2	51	0	L	35-38
12/16	at Saints	Р	6	222	37.0	3	29	193	32.2	0	2	50	0	L	7-34
12/22	Panthers	Р	3	140	46.7	2	16	124	41.3	0	1	53	0	W	38-6
12/29	at Jaguars	Р	3	133	44.3	1	5	128	42.7	0	3	54	0	L	20-38
2019 TO	OTALS	16	59	2,619	44.4	28	166	2,433	41.2	1	22	60	0	7-9	

^{+ -} Overtime

2020 GAME-BY-GAME REGULAR-SEASON STATISTICS (COLTS)

						OPP.		NET							
DATE	OPPONENT		NO.	YDS.	AVG.	RET.	YDS.	YDS.	AVG	TB	IN20	LG	BK	W/L	SCORE
09/13	at Jaguars	Р	0	0	0.0	0	0	0	0.0	0	0	0	0	L	20-27
09/20	Vikings	Р	2	87	43.5	0	0	87	43.5	0	1	48	0	W	28-11
09/27	Jets	Р	4	175	43.8	0	0	175	43.8	0	3	50	0	W	36-7
10/04	at Bears	Р	5	252	50.4	3	18	214	42.8	1	2	60	0	W	19-11
10/11	at Browns	Р	1	54	54.0	1	5	49	49.0	0	1	54	0	L	23-32
10/18	Bengals	Р	3	137	45.7	2	12	125	41.7	0	1	51	0	W	31-27
11/01	at Lions	Р	4	184	46.0	1	2	182	36.4	0	3	51	1	W	41-21
11/08	Ravens	Р	4	204	51.0	2	13	151	37.8	2	0	59	0	L	10-24
11/12	at Titans	Р	1	46	46.0	1	2	44	44.0	0	1	46	0	W	34-17
11/22	Packers	Р	2	71	35.5	0	0	71	35.5	0	2	38	0	W	34-31+
11/29	Titans	Р	5	254	50.8	4	52	202	40.4	0	1	58	0	L	26-45
12/06	at Texans						INAC	TIVE						W	26-20
12/13	at Raiders						ON INAC	TIVE LIST						W	44-27
12/20	Texans	Р	2	91	45.5	0	0	91	45.5	0	1	47	0	W	27-20
12/27	at Steelers	Р	5	212	42.4	3	21	191	38.2	0	1	51	0	L	24-28
01/03	Jaguars	Р	4	173	43.3	2	16	137	34.3	1	1	53	0	W	28-14
2020 TO	DTALS	14	42	1,940	46.2	19	141	1,719	40.0	4	18	60	1	11-5	

^{+ -} Overtime







PUNTER (REE-go-BEAR-tox

2018 GAME-BY-GAME POSTSEASON STATISTICS (COLTS)

						OPP.		NET							
DATE	OPPONENT		NO.	YDS.	AVG.	RET.	YDS.	YDS.	AVG	TB	IN20	LG	BK	W/L	SCORE
01/05	at Texans	Р	4	148	37.0	0	0	148	37.0	0	2	44	0	W	21-7
01/12	at Chiefs	P	7	338	48.3	5	6	312	44.6	1	2	57	0	L	13-31
2018 TO	OTALS	2	11	486	44.2	5	6	460	41.8	1	4	57	0	1-1	

2020 GAME-BY-GAME POSTSEASON STATISTICS (COLTS)

DATE	OPPONENT		NO.	YDS.	AVG.	OPP. RET.	YDS.	NET YDS.	AVG	ТВ	IN20	LG	вк	W/L	SCORE
01/09	at Bills	P	2	73	36.5	0	0	73	36.5	0	2	37	0	L	24-27
2020 TO	DTALS	1	2	73	36.5	0	0	73	36.5	0	2	37	0	0-1	



BRADEN SMITH

TACKLE/GUARD



BRADEN SMITH: SELECTED BY THE COLTS IN THE SECOND ROUND (37TH OVERALL) OF THE 2018 NFL DRAFT.



6-6° 312 LBS NFL EXP: 4 (4TH YEAR WITH THE COLTS) BORN: 3/25/96



4TH-AND-SHORT

- In his first three seasons, he competed in 45 games (43 starts).
- From 2018-20, he was part of an offensive line that allowed the second-fewest sacks in the NFL.
- Named to the PFWA All-Rookie Team in 2018.
- Enjoys offering gardening tips and fishing tips (#TackleTalkTipOfTheDay) on his social media accounts.

DOWN THE STRETCH

Do you have a pregame ritual: It kind of varies. I have a few nuances and superstitions but it changes week to week. There are usually small things like last year before every game if I had Gatorade chews they would have to be red.

What's on your bucket list: I want to be able to see most of the world. I don't want to be constricted to one area. The first place I would want to go is Greece.

Pets: I have two dogs named Rocket and Groot. They are named after Guardians of the Galaxy characters. Groot is a German Shepherd and Rocket is a Cavalier King Charles Spaniard.

Who is your inspiration: My parents. My dad is one of my driving factors. He has always pushed me. He has guided me in the right direction and I would do anything for him.

Who are some of your mentors: Some of the guys in college took me under their wing. It was Alex Kozan and Shon Coleman. They brought me in and helped me a lot.

Do you have a nickname: I have had a lot. Gigantor, Hulk and Terminator.

Favorite TV show: "Stranger Things"

What are your pet peeves: People coughing on me and people that eat loud.

Hobbies off the field: I like to garden and fish.





TACKLE/GUARD

A GARDENER AT HEART

Growing up in Olathe, Kan., Smith found a hobby that has developed into a passion. "I am a really good gardener. That is one of the things that I like to pride myself on." Smith said he started helping his mom with a little planter in their backvard in the fourth grade and his interest grew from



there. Even while playing at Auburn, Smith was able to continue gardening. "I had two areas in college - one was on campus and the other was about 30 minutes away where I could have a little bit more space to do some stuff. I just did it to volunteer." He says it helps him relax and clear his head. "It is something that I like doing in my free time and kind of is a safe haven for me. It helps me get away from the chaos of everything."

TIPS ON TWITTER

Although he hasn't been on Twitter for a long time. Smith is using that platform to help others. With the username @BradenSmith72, he provides followers with tips on fishing and gardening using #GardeningTip and #TackleTipOfTheDay. He also hosts videos on his Instagram (@bradensmith71) and YouTube page called "Tackle Talk with Braden Smith" and gives followers info on different fishing supplies.







NFL HIGHLIGHTS

- Has appeared in 45 games (43 starts) in three seasons with the Colts. Has started three postseason contests.
- Started 14 games in 2020 and helped the offensive line allow zero sacks in four different games. He also blocked for Jonathan Taylor, who reached 1,000 rushing yards on the season. In Week 6 vs. Cincinnati, he helped block for Philip Rivers, who threw for a season-best 371 yards. In Week 14 at Las Vegas, he helped the offense allow zero sacks and the offense rush for 212 yards. In Week 17 vs. Jacksonville, he helped pave the way for Jonathan Taylor who rushed for a franchise-record 253 yards. Started one postseason contest and helped the offensive line not allow a sack.
- Started all 16 games in 2019 and helped Marlon Mack become the first Colts 1,000-yard single-season rusher since 2016. In Week 1, he helped Mack rush for a career-high 174 yards. It was the most by a Colts running back since Dominic Rhodes rushed for 177 yards

A NIGHT TO REMEMBER

Most draft picks have draft parties or go to the city where the draft is hosted. Smith had different plans. "I was at Texas A&M watching my fiancée play some softball." Smith's now wife, Courtney Shea, was playing catcher for Auburn on the night when he got drafted. Smith was watching from the stands and Shea's mom made sure to bring an iPad to check in on the draft. If she didn't know that he got drafted by the loud applause from the Auburn fan section, Shea's parents had it covered. "They brought a little poster board in case something happened so they could relay the message." Smith says it was an easy

decision to support Shea on draft night. "I was definitely going to go to it. I mean, my fiancée wanted to be here with me when it happened. I mean. happy wife, happy life.



NFL HIGHLIGHTS CONT...

against Atlanta in 2001. In Week 11 vs. Jacksonville, he helped the Colts rush for 264 yards, which is the 12th highest total in team history and the most for the Colts since 11/21/04 against Chicago (275).

- Appeared in 15 games (13 starts) in 2018. Was part of an offensive line that ranked first in the NFL for the fewest sacks allowed. He was one of five Colts rookies to start in Week 1. In Weeks 7 and 8, helped the Colts rush for over 200 yards in back-to-back games, which was the first time since 1985. Was part of an offensive line that didn't allow a sack in five straight games. which tied the New York Giants (2010) and Tennessee Titans (2008) for the third-longest streak since 1982. Started two postseason games and helped the Colts rush for a postseason franchise-record 200 yards during AFC Wild Card weekend.
- Named to the PFWA All-Rookie Team.

COLLEGE HIGHLIGHTS

- Played in 53 games (41 starts) in four seasons (2014-17) as an offensive lineman at Auburn.
- · Started in 41 consecutive games, beginning with the final game of his freshman year in 2014, to finish out his
- Earned All-America honors in both 2017 and 2016.
- Won the SEC Jacobs Blocking Trophy, given to the conference's best blocker in 2017.
- Named a team captain and started all 14 games at right guard for the Tigers in 2017.
- Earned First Team All-America honors from The Associated Press, CBS Sports and SB Nation.
- Selected to the All-SEC first-team.
- Started all 13 games at right guard for Auburn in 2016.
- Selected to the All-America second-team by CBS Sports.
- · Garnered All-SEC first-team honors from the media and second-team recognition from the conference coaches.





72 BRADEN SMITH

BRADEN SMITH

U

COLLEGE HIGHLIGHTS CONT ...

- Started all 13 games on the offensive line, primarily at right guard in 2015.
- Named a Second Team All-SEC choice by The Associated Press.
- Appeared in all 13 games (one start) in 2014 and saw action on both the offensive line and as a tight end in jumbo sets.
- · Named to the All-SEC Freshman Team.
- His first career start came in the Outback Bowl vs. Wisconsin.

PERSONAL

- Attended Olathe (Kan.) South High School, where he was a two-way player on the football team.
- Finished with 82 pancake blocks on offense and 59 tackles on defense in his senior season.
- Was a two-year Buck Buchanan Award finalist, an award given to the best lineman in the Kansas City metro area.
- Participated in track and field and was a Kansas state shot put and discus champion.
- Rated as the No.1 guard by Scout.com and No. 3 offensive lineman by Rivals.com.
- Participated in the NFL's My Cause My Cleats initiative and represented the National Breast Cancer Foundation (2020) and American Breast Cancer Foundation (2019).
- Volunteered at multiple community events with the Colts, including the Team Smile event, Horseshoe Helpings and Shop with a Colt.
- · Married to his wife, Courtney.
- His father, David Smith, played football and ran track at Kansas and his sister, Megan, was a thrower at TCU.

		BRAI	DEN S	SMITH'S - NFL REGULAR SEASON STATISTICS
DATE	TEAM	GP	GS	
2018	Colts	15	13	
2019	Colts	16	16	
2020	Colts	14	14	
TOTAL	S	45	43	

	7141	BF	RADEN	SMITH'S - NFL POSTSEASON STATISTICS
DATE	TEAM	GP	GS	
2018	Colts	2	2	
2020	Colts	1	1	
TOTAL	2	2	3	





2018 GAME-BY-GAME REGULAR-SEASON STATISTICS (COLTS)

DATE	OPPONENT	P/S		W/L	SCORE
09/09	Bengals	S		L	23-34
09/16	at Washington		DID NOT PLAY (NON-INJURY)	W	21-9
09/23	at Eagles	Р		L	16-20
09/30	Texans	Р		L	34-37+
10/04	at Patriots	S		L	24-38
10/14	at Jets	S		L	34-42
10/21	Bills	S		W	37-5
10/28	at Raiders	S		W	42-28
11/11	Jaguars	S		W	29-26
11/18	Titans	S		W	38-10
11/25	Dolphins	S		W	27-24
12/02	at Jaguars	S		L	0-6
12/09	at Texans	S		W	24-21
12/16	Cowboys	S		W	23-0
12/23	Giants	S		W	28-27
12/30	at Titans	S		W	33-17
2018 TO	DTALS	15-13		10-6	

2019 GAME-BY-GAME REGULAR-SEASON STATISTICS (COLTS)

DATE	OPPONENT	P/S	W/L	S
09/08	at Chargers	S	L	Г
09/15	at Titans	S	W	
09/22	Falcons	S	W	
09/29	Raiders	S	L	
10/06	at Chiefs	S	W	
10/20	Texans	S	W	
10/27	Broncos	S	W	
11/03	at Steelers	S	L	
11/10	Dolphins	S	L	
11/17	Jaguars	S	W	
11/21	at Texans	S	L	
12/01	Titans	S	L	
12/08	at Buccaneers	S	L	
12/16	at Saints	S	L	
12/22	Panthers	S	W	
12/29	at Jaguars	S	L	
2019 T	DTALS	16-16	7-9	П

2020 GAME-BY-GAME REGULAR-SEASON STATISTICS (COLTS)

DATE	OPPONENT	P/S		W/L	SCORE
09/13	at Jaguars	S		L	20-27
09/20	Vikings	S		W	28-11
09/27	Jets	S		W	36-7
10/04	at Bears	S		W	19-11
10/11	at Browns	S		L	23-32
10/18	Bengals	S		W	31-27
11/01	at Lions	S		W	41-21
11/08	Ravens	S		L	10-24
11/12	at Titans	S		W	34-17
11/22	Packers		ON INACTIVE LIST	W	34-31+
11/29	Titans	S		L	26-45
12/06	at Texans	S		W	26-20
12/13	at Raiders	S		W	44-27
12/20	Texans	S		W	27-20
12/27	at Steelers		RESERVE/COVID-19	L	24-28
01/03	Jaguars	S		W	28-14
2020 TO	OTALS	14-14		11-5	
+ - Overti	me				

+ - Overtime



72 BRADEN SMITH TACKLE/GUARD



2018 GAME-BY-GAME POSTSEASON STATISTICS (COLTS)

DATE	OPPONENT	P/S	W/L	SCORE
01/05	at Texans	S	W	21-7
01/12	at Chiefs	S	L	13-31
2018 TO	OTALS	2-2	1-1	

2020 GAME-BY-GAME POSTSEASON STATISTICS (COLTS)

DATE	OPPONENT	P/S	W/L	SC
01/09	at Bills	S	L	24
2020 TO	DTALS	1-1	0-1	



U

E.J. SPEED: SELECTED BY THE COLTS IN THE FIFTH ROUND (164TH OVERALL) OF THE 2019 NFL DRAFT.



6-4 * 227 LBS NFL EXP: 3 (3RD YEAR WITH THE COLTS) BORN: 6/1/95



COLLEGE: TARLETON STATE

4TH-AND-SHORT

- In his first two seasons, he registered six tackles (three solo), 1.0 tackle for loss, 10 special teams stops and one blocked punt in 27 games.
- AFC Special Teams Player of the Week in Week 10 of 2020 at TEN.
- Played quarterback in high school before switching to wide receiver in college and then finally linebacker.
- Highest drafted player in Tarleton State history.

DOWN THE STRETCH

What is on your bucket list: I want to go skydiving and snorkeling. I also want to start a shoe collection.

Do you have any nicknames: General, General-5, 5 and Speed. My last name is a nickname.

Do you have a pregame ritual: I eat pasta before each game. I pray and I also like to call family members before the game. I usually listen to Kodak and Kevin Gates.

What is your favorite movie: "Get Rich or Die Trying"

What is the best advice that you have ever gotten: Hard work pays off.

Who is your mentor: My father is great at mentoring. Also, I really listen to anyone who has been through the situation I'm going through that is older. I tend to listen a lot to those people.

What is one of your pet peeves: I don't like people who talk a lot with no action.

What are your hidden talents: Cooking

What are your hobbies outside of football: I am kind of a foodie. I like to restaurant hop.

What is one thing you can't live without: Prayer

Who was your favorite athlete growing up: Devin Hester

@EJ SPEED

LINEBACKER

STAYING CLOSE TO HOME

Like any high school football prospect. Speed had a tough decision to make. He was recruited by FBS schools. including Oklahoma State, Colorado and Colorado State, However, life for him changed his senior year. "My brother got diagnosed with cancer in December of my senior year in high school. So I decided to stay close to him with the chances that he would get over cancer and come and play with me at a closer school, about 45 minutes away from my house." Unfortunately, Speed's brother, Paul, passed in April of 2019. But Speed doesn't regret choosing a Division II school and thinks he is as prepared as any Division I athlete coming into the NFL. "I wouldn't say it was tough because we had a great strength and conditioning coach. We always lifted like DI athletes and trained like DI athletes."



SPECIAL TEAMS PLAYER OF THE WEEK

Speed earned AFC Special Teams Player of the Week for Week 10 at Tennessee after he blocked a Titans' punt late in the third quarter that cornerback T.J. Carrie recovered and returned for a touchdown. Speed became the first Indianapolis player to earn AFC Special Teams Player of the Week recognition since running back Nyheim Hines earned the distinction in Week 16 of the 2019 season.



NFL HIGHLIGHTS

- In two seasons with the Colts, he has appeared in 27 games and has totaled six tackles (three solo), 1.0 tackle for loss, 10 special teams stops and one blocked punt. Has competed in one postseason contest and tallied one special teams stop.
- In 2020, he played in 15 games and totaled nine special teams stops and one blocked punt. In Week 10 at Tennessee, he earned AFC Special Teams Player of the

MAKING THE SWITCH

Speed has switched positions multiple times throughout his career. During his high school career at North Crowley (Texas) High School, he played guarterback and was named first-team all-district his senior year. When he arrived at Tarleton, he was converted to wide receiver and was redshirted. Then his sophomore year, he recieved a medical redshirt and finally ended up making the switch to linebacker in 2015. He credits his successful change in positions to his defensive coordinator at Tarleton State. "My defensive career started to blossom when Coach (Marcus) Patton got there. He did a great job of teaching me the game - run fits, pass drops and tendencies."

NFL HIGHLIGHTS CONT...

Week after he blocked a punt that was then recovered for a touchdown. It marked the Colts' first blocked punt since 2017 and the team's first touchdown off a blocked punt since Week 13 of 2010. Appeared in one postseason game and tallied one special teams tackle.

 Appeared in 12 games in 2019 and totaled six tackles (three solo), 1.0 tackle for loss and one special teams

COLLEGE HIGHLIGHTS

- Played in 35 games and totaled 231 tackles (118 solo). 36.0 tackles for loss, 11.5 sacks, 10 passes defensed, three interceptions, eight forced fumbles, four fumble recoveries and three blocked kicks. He became the highest drafted player in Tarleton State history.
- In 2018, he earned Second Team All-LSC honors after he appeared in 12 games and recorded 106 tackles (55 solo), 12.5 tackles for loss, 5.0 sacks, five passes defensed, one interception and two forced fumbles. He totaled 17 tackles (nine solo), half a tackle for loss and one interception at Minnesota State. Also finished with 15 tackles (11 solo), 2.0 tackles for loss, 1.0 sack and one forced fumble against Texas A&M-Commerce.
- Played in five games in 2017 after dealing with injuries and finished with 41 tackles (24 solo), 8.5 tackles for loss, half a sack, two passes defensed, one interception, one forced fumble, two fumble recoveries and one blocked kick. He had a season-high 12 tackles against Delta State.
- In 2016, he was a Second Team All-LSC choice after appearing in 11 games and totaling 68 tackles (35 solo). 13.0 tackles for loss, 6.0 sacks, three passes defensed, one interception, five forced fumbles, two fumble recoveries and two blocked kicks. His five forced fumbles led the nation and he forced a career-high three forced fumbles at Eastern New Mexico.
- Played in seven games in 2015 and accumulated 16 tackles (four solo) and 2.0 tackles for loss.
- He received a medical redshirt in 2014 and missed. the entire season. He converted from wide receiver to linebacker in the spring.
- · Redshirted as a true freshman and converted to wide receiver after playing quarterback in high school.



EJ SPEED

45 E.J. SPEED

LINEBACKER

U

PERSONAL

- Attended North Crowley High School in Fort Worth, Texas.
- · Ranked a two-star prospect by Rivals.com.
- Named a Top-30 prospect in Dave Campbell's Texas Football magazine.
- As a senior, he was named First Team All-District after he passed for over 3,000 yards and rushed for 350 yards and one touchdown.
- Volunteered at numerous community events with the Colts in 2019, including the Colts Youth Football Camp, the Team Smile event, Lids for Kids and the Pros vs. Gl Joes event.
- Participated in the NFL's My Cause My Cleats initiative and represented the Leukemia & Lymphoma Society (2020) and the Lymphoma Research Foundation (2019).
- In 2020, he participated in a Colts' mobile pantry distribution and attended a Marion County Juvenile Detention Center activation event.
- Majored in kinesiology.
- A native of Fort Worth, Texas.

		E.J	. SP	EE	ΞD	'S	- N	IFL I	RE	GUL	AR	SE	ASC	N	ST	ΑT	ST	IC	S							
	TACKLES INTERCEPTIONS FUMBLES ST ATE TEAM GP GS TK S A TFL YDS SK YDS OBH NO YDS LG TD PD FF FR YDS TK S A															ST			MI	SC						
DATE	TEAM	GP	GS	TK	S	Α	TFL	YDS	SK	YDS	QBH	NO	YDS	LG	TD	PD	FF	FR	YDS	TK	S	Α	FF	FR	S	Α
2019	Colts	12	0	6	3	3	1	1	0.0	0.0	0	0	0	0	0	0	0	0	0	1	1	0	0	0	0	0
2020	Colts	15	0	0	0	0	0	0	0.0	0.0	0	0	0	0	0	0	0	0	0	9	7	2	0	0	0	0
TOTAL	S	27	0	6	3	3	1	1	0.0	0.0	0	0	0	0	0	0	0	0	0	10	8	2	0	0	0	0

			E.J.	SF	PΕΙ	ΕI	D'S	- NF	LF	POS	TSE	AS	ON	ST	ΑТ	IST	IC	S								
		TACKLES INTERCEPTIONS FUMBLES TEAM GP GS TK S A TFL YDS SK YDS QBH NO YDS LG TD PD FF FR YC															LES			ST			MIS	sc		
DATE	TEAM	GP	GS	TK	S	Α	TFL	YDS	SK	YDS	QBH	NO	YDS	LG	TD	PD	FF	FR	YDS	TK	S	Α	FF	FR	S	Α
2020	Colts	1	0	0	0	0	0	0	0.0	0.0	0	0	0	0	0	0	0	0	0	1	1	0	0	0	0	0
TOTAL	S	1	0	0	0	0	0	0	0.0	0.0	0	0	0	0	0	0	0	0	0	1	1	0	0	0	0	0

SINGLE-GAME HIGHS: DEFENSIVE

Total Tackles 6 vs. Oakland Raiders, Sep 29, 2019
Tackles For Loss 1 vs. Oakland Raiders, Sep 29, 2019
Special Teams Tackles 2 at Pittsburgh Steelers, Dec 27, 2020
...1 more at 2.

SINGLE-GAME HIGHS - POSTSEASON: DEFENSIVE

Special Teams Tackles

1 at Buffalo Bills, Jan 09, 2021



2019 GAME-BY-GAME REGULAR-SEASON STATISTICS (COLTS)

						T	ACKL	ES			IN.	TERCE	PTI	ONS	3	FU	MB	LES			ST			MIS	C		
DATE	OPPONENT	P/S	TK	S	Α	SK	YDS	TFL	YDS	QBH	NO	YDS	LG	TD	PD	FF	FR	YDS	ΤK	S	Α	FF	FR	S	Α	W/L	SCORE
09/08	at Chargers										0	N INA	CTIV	E LIS	ST											L	24-30+
09/15	at Titans	Р	0	0	0	0.0	0.0	0	0	0	0	0	0	0	0	0	0	0	0	0	0	0	0	0	0	W	19-17
09/22	Falcons	Р	0	0	0	0.0	0.0	0	0	0	0	0	0	0	0	0	0	0	0	0	0	0	0	0	0	W	27-24
09/29	Raiders	P	6	3	3	0.0	0.0	1	1	0	0	0	0	0	0	0	0	0	0	0	0	0	0	0	0	L	24-31
10/06	at Chiefs	Р	0	0	0	0.0	0.0	0	0	0	0	0	0	0	0	0	0	0	0	0	0	0	0	0	0	W	19-13
10/20	Texans	Р	0	0	0	0.0	0.0	0	0	0	0	0	0	0	0	0	0	0	0	0	0	0	0	0	0	W	30-23
10/27	Broncos	Р	0	0	0	0.0	0.0	0	0	0	0	0	0	0	0	0	0	0	1	1	0	0	0	0	0	W	15-13
11/03	at Steelers	Р	0	0	0	0.0	0.0	0	0	0	0	0	0	0	0	0	0	0	0	0	0	0	0	0	0	L	24-26
11/10	Dolphins											INA	CTI\	/E												L	12-16
11/17	Jaguars	Р	0	0	0	0.0	0.0	0	0	0	0	0	0	0	0	0	0	0	0	0	0	0	0	0	0	W	33-13
11/21	at Texans	Р	0	0	0	0.0	0.0	0	0	0	0	0	0	0	0	0	0	0	_	-	0	0	0	0	0	L	17-20
12/01	Titans	Р	0	0	0	0.0	0.0	0	0	0	0	0	0	0	0	0	0	0	0	0	0	0	0	0	0	L	17-31
12/08	at Buccaneers											INA	CTI\	/E												L	35-38
12/16	at Saints											INA	CTI\	/E												L	7-34
12/22	Panthers	Р	0	0	0	0.0	0.0	0	0	0	0	0	0	0	0	0	0	0	0	0	0	0	0	0	0	W	38-6
12/29	at Jaguars	Р	0	0	0	0.0	0.0	0	0	0	0	0	0	0	0	0	0	0	0	0	0	0	0	0	0	L	20-38
2019 T	OTALS	12-0	6	3	3	0.0	0.0	1	1	0	0	0	0	0	0	0	0	0	1	1	0	0	0	0	0	7-9	

^{⊥ -} Overtime

2020 GAME-BY-GAME REGULAR-SEASON STATISTICS (COLTS)

						T	ACKL	ES.			IN	TERCE	PTI	ONS	:	FU	MB	LES			ST			MIS	C		
DATE	OPPONENT	P/S	TK	S	Α	SK	YDS	TFL	YDS	QBH	NO	YDS	LG	TD	PD	FF	FR	YDS	TK	S	Α	FF	FR	S	Α	W/L	SCORE
09/13	at Jaguars	Р	0	0	0	0.0	0.0	0	0	0	0	0	0	0	0	0	0	0	0	0	0	0	0	0	0	L	20-27
09/20	Vikings										0	N INA	CTIV	E LIS	T											W	28-11
09/27	Jets	Р	0	0	0	0.0	0.0	0	0	0	0	0	0	0	0	0	0	0	1	1	0	0	0	0	0	W	36-7
10/04	at Bears	Р	0	0	0	0.0	0.0	0	0	0	0	0	0	0	0	0	0	0	1	1	0	0	0	0	0	W	19-11
10/11	at Browns	Р	0	0	0	0.0	0.0	0	0	0	0	0	0	0	0	0	0	0	2	1	1	0	0	0	0	L	23-32
10/18	Bengals	Р	0	0	0	0.0	0.0	0	0	0	0	0	0	0	0	0	0	0	0	0	0	0	0	0	0	W	31-27
11/01	at Lions	P	0	0	0	0.0	0.0	0	0	0	0	0	0	0	0	0	0	0	0	0	0	0	0	0	0	W	41-21
11/08	Ravens	Р	0	0	0	0.0	0.0	0	0	0	0	0	0	0	0	0	0	0	0	0	0	0	0	0	0	L	10-24
11/12	at Titans	Р	0	0	0	0.0	0.0	0	0	0	0	0	0	0	0	0	0	0	0	0	0	0	0	0	0	W	34-17
11/22	Packers	Р	0	0	0	0.0	0.0	0	0	0	0	0	0	0	0	0	0	0	1	1	0	0	0	0	0	W	34-31+
11/29	Titans	P	0	0	0	0.0	0.0	0	0	0	0	0	0	0	0	0	0	0	0	0	0	0	0	0	0	L	26-45
12/06	at Texans	Р	0	0	0	0.0	0.0	0	0	0	0	0	0	0	0	0	0	0	0	0	0	0	0	0	0	W	26-20
12/13	at Raiders	P	0	0	0	0.0	0.0	0	0	0	0	0	0	0	0	0	0	0	0	0	0	0	0	0	0	W	44-27
12/20	Texans	P	0	0	0	0.0	0.0	0	0	0	0	0	0	0	0	0	0	0	1	1	0	0	0	0	0	W	27-20
12/27	at Steelers	Р	0	0	0	0.0	0.0	0	0	0	0	0	0	0	0	0	0	0	2	1	1	0	0	0	0	L	24-28
01/03	Jaguars	Р	0	0	0	0.0	0.0	0	0	0	0	0	0	0	0	0	0	0	1	1	0	0	0	0	0	W	28-14
2020 TO	OTALS	15-0	0	0	0	0.0	0.0	0	0	0	0	0	0	0	0	0	0	0	9	7	2	0	0	0	0	11-5	

+ - Overtime

2020 GAME-BY-GAME POSTSEASON STATISTICS (COLTS)

						- 1	TACKL	ES.			IN	TERC	EPT	ION	S	FL	JMB	LES			ST			MIS	C		
DATE	OPPONENT	P/S	TK	S	Α	SK	YDS	TFL	YDS	QBH	NO	YDS	LG	TD	PD	FF	FR	YDS	TK	S	Α	FF	FR	S	Α	W/L	SCORE
01/09	at Bills	Р	0	0	0	0.0	0.0	0	0	0	0	0	0	0	0	0	0	0	1	1	0	0	0	0	0	L	24-27
2020 TO	OTALS	1-0	0	0	0	0.0	0.0	0	0	0	0	0	0	0	0	0	0	0	1	1	0	0	0	0	0	0-1	

U

DEFENSIVE TACKLE

TAYLOR STALLWORTH: SIGNED BY THE COLTS AS A FREE AGENT ON AUGUST 10. 2020.



6-2 • 293 LBS NFL EXP: 3 (2ND YEAR WITH THE COLTS) BORN: 8/18/95



4TH-AND-SHORT

- In his first three seasons, he tallied 28 tackles (16 solo), 2.0 tackles for loss, 1.5 sacks and two fumble recoveries in 34 games (ones start).
- In Week 12 of 2020 vs. TEN, he made his first career start and recorded four tackles [two solo].
- Earned South Carolina's Special Teams Leadership Award in 2017.

DOWN THE STRETCH

What is on your bucket list: I want to go skydiving.

Do you have a pregame ritual: I have to play Drake.

Do you have any nicknames: Stally

What is the best advice you've been given: You are here for a reason.

What is your favorite food: Lamb

What is your favorite vacation spot: Los Angeles or Las Vegas

What is your favorite TV show: "Swamp People"

What is one thing you can't live without: My angel necklace that my niece gave me.

Who was your favorite athlete growing up: Hank Aaron

What are your hobbies off the field: Video games, cooking, hunting, four wheeling. I also like art a lot.

TAYLOR STALLWORTH

DEFENSIVE TACKLE

A SPECIAL DAY

It was a day he will always remember. After going undrafted coming out of college but still making an NFL roster, Stallworth's high school wanted to recognize the local star. On May 10, 2019, at Murphy (Ala.) High School's spring game, he was honored. The school framed his No. 7 jersey, a number he wore to honor his grandmother who battled cancer his senior year of high school, and the school announced it was officially "Taylor Stallworth Day."



NFL HIGHLIGHTS

- . Has appeared in 34 games (one start) with the Colts (2020) and Saints (2018-19) and has accumulated 28 tackles (16 solo), 2.0 tackles for loss, 1.5 sacks and two fumble recoveries. Has competed in four postseason games and tallied seven tackles (three solo).
- Appeared in all 16 games (one start) in 2020 and recorded 12 tackles (five solo), 1.0 tackle for loss, half a sack and one fumble recovery. In Week 12 vs. Tennessee, he made his first career start and tallied four tackles (two solo). Competed in one postseason game and registered one tackle.
- . In 2019, he saw action in four games and tallied eight tackles (five solo). Also played in one postseason contest and recorded one solo tackle. Spent time on the New Orleans practice squad as well.
- Appeared in 14 games as a rookie in 2018 and totaled eight tackles (six solo), 1.0 tackle for loss and one fumble recovery. Played in two postseason games and totaled five tackles (two solo).

COLLEGE HIGHLIGHTS

- Appeared in 43 games (31 starts) at South Carolina (2014-17) and accumulated 87 tackles (42 solo), 6.5 tackles for loss, 1.0 sack and six passes defensed.
- . As a senior, he started all 13 games and tallied 30 tackles (14 solo), 2.5 tackles for loss and two passes defensed. Earned the team's 2017 Special Teams Leadership Award.
- In 2016, he started all 13 games and totaled 41 tackles (19 solo), 3.0 tackles for loss, 1.0 sack and three passes
- As a sophomore, he saw action in nine games (five starts) and accumulated eight tackles (five solo), 1.0 tackle for loss and one pass defensed.
- . In 2014, he played in eight games and totaled eight tackles (four solo).

PERSONAL

- Attended Murphy High School in Mobile, Ala.
- As a senior, he tallied 53 tackles, 12.0 tackles for loss
- Named the 12th best player in the state and 30th-best player in the country by Rivals.
- Also played baseball.
- Participated in the NFL's My Cause My Cleats initiative and represented the Julian Center (2020).
- In 2020, he volunteered at four Colts' mobile pantry distributions as part of the No One Runs on Empty program.
- Majored in hospitality management.
- A native of Mobile. Ala.

ADDITIONAL TRANSACTIONS

- Waived by the New Orleans Saints on August 3, 2020.
- Signed to the Saints active roster from the practice squad on December 16, 2019.
- · Signed to the New Orleans practice squad on September
- Waived by the Saints on September 17, 2019.
- · Signed by New Orleans as an undrafted free agent on May 8, 2018.

TAYLOR STALLWORTH



DEFENSIVE TACKLE

REGULAR SEASON COMPARISON: DEFENSIVE - CAROLINA PANTHERS

			1	ACKLES								I.	VIISC	
DATE OPP	W/L	GP/GS	TOT	SOLO	ASST	SACK	YDS.	INT	TFL	PD	QBH	TD	FF	FR
12/30/18 NO vs. CAR	Ĺ	P	4	3	1	0.0	0.0	0	0	0	0	0	0	0
12/29/19 NO @ CAR	W	Р	2	2	0	0.0	0.0	0	0	0	0	0	0	0
TOTALS	1/1	2/0	6	5	1	0.0	0.0	0	0	0	0	0	0	0

		TAYLOR	STA	ALL	.W	OF	RTH	I'S -	NF	LR	EGL	JLA	R S	EΑ	SC	N:	ST	ΑT	IST	ICS	3					
							TA	CKLE	S			II	ITERC	EPT	ONS	1	FU	MB	LES			ST			MI	SC
DATE	TEAM	GP	GS	TK	S	Α	TFL	YDS	SK	YDS	QBH	NO	YDS	LG	TD	PD	FF	FR	YDS	TK	S	Α	FF	FR	S	Α
2018	Saints	14	0	8	6	2	1	2	1.0	0.0	1	0	0	0	0	0	0	1	0	0	0	0	0	0	0	0
2019	Saints	4	0	8	5	3	0	0	0.0	0.0	0	0	0	0	0	0	0	0	0	0	0	0	0	0	0	0
2020	Colts	16	1	12	5	7	1	2	0.5	2.5	1	0	0	0	0	0	0	1	0	0	0	0	0	0	0	0
TOTALS	S	34	1	28	16	12	2	4	1.5	2.5	2	0	0	0	0	0	0	2	0	0	0	0	0	0	0	0

		TAYLO	OR S	STA	L	L۷	VOF	RTH	'S -	NF	L PC	OST	SEA	AS	NC	ST	ΆΊ	ΓIS	TIC	S						
							T.	ACKLE	S			II	ITERC	EPT	IONS	;	FU	МВ	LES			ST			MI	SC
DATE	TEAM	GP	GS	TK	S	Α	TFL	YDS	SK	YDS	QBH	NO	YDS	LG	TD	PD	FF	FR	YDS	TK	S	Α	FF	FR	S	Α
2018	Saints	2	0	5	2	3	0	0	0.0	0.0	1	0	0	0	0	0	0	0	0	0	0	0	0	0	0	0
2019	Saints	1	0	1	1	0	0	0	0.0	0.0	0	0	0	0	0	0	0	0	0	0	0	0	0	0	0	0
2020	Colts	1	0	1	0	1	0	0	0.0	0.0	0	0	0	0	0	0	0	0	0	0	0	0	0	0	0	0
TOTAL	S	4	0	7	3	4	0	0	0.0	0.0	1	0	0	0	0	0	0	0	0	0	0	0	0	0	0	0

SINGLE-GAME HIGHS: DEFENSIVE

Total Tackles 4 vs. Tennessee Titans, Nov 29, 2020 Fumb

...1 more at 4.

1.0 at Dallas Cowboys, Nov 29, 2018 0.5 vs. Cincinnati Bengals, Oct 18, 2020 Tackles For Loss

INTERCEPTIONS | FUMBLES

Fumble Recoveries 1 at Las Vegas Raiders, Dec 13, 2020 ...1 more at 1.

1 vs. Baltimore Ravens, Nov 08, 2020 ...1 more at 1.

SINGLE-GAME HIGHS - POSTSEASON: DEFENSIVE

Total Tackles

Sacks

+ - Overtime

3 vs. Philadelphia Eagles, Jan 13, 2019 2 vs. Los Angeles Rams, Jan 20, 2019 1 at Buffalo Bills, Jan 09, 2021 ...1 more at 1.

TACKLES

2018 GAME-BY-GAME REGULAR-SEASON STATISTICS (SAINTS)

						- 1	ACKL	ES			IN	TERC	:PTI	UN	S	FU	MB	LES			ST			MIS	C		
DATE	OPPONENT	P/S	TK	S	Α	SK	YDS	TFL	YDS	QBH	NO	YDS	LG	TD	PD	FF	FR	YDS	TK	S	Α	FF	FR	S	Α	W/L	SCORE
09/09	Buccaneers											INA	CTI	/E												L	40-48
09/16	Browns	P	0	0	0	0.0	0.0	0	0	0	0	0	0	0	0	0	0	0	0	0	0	0	0	0	0	W	21-18
09/23	at Falcons	Р	0	0	0	0.0	0.0	0	0	0	0	0	0	0	0	0	0	0	0	0	0	0	0	0	0	W	43-37+
09/30	at Giants	P	2	1	1	0.0	0.0	0	0	0	0	0	0	0	0	0	1	0	0	0	0	0	0	0	0	W	33-18
10/08	Washington	Р	1	1	0	0.0	0.0	1	2	0	0	0	0	0	0	0	0	0	0	0	0	0	0	0	0	W	43-19
10/21	at Ravens											IΝΑ	CTI	/E												W	24-23
10/28	at Vikings	P	0	0	0	0.0	0.0	0	0	0	0	0	0	0	0	0	0	0	0	0	0	0	0	0	0	W	30-20
11/04	Rams	Р	0	0	0	0.0	0.0	0	0	0	0	0	0	0	0	0	0	0	0	0	0	0	0	0	0	W	45-35
11/11	at Bengals	Р	0	0	0	0.0	0.0	0	0	0	0	0	0	0	0	0	0	0	0	0	0	0	0	0	0	W	51-14
11/18	Eagles	P	0	0	0	0.0	0.0	0	0	0	0	0	0	0	0	0	0	0	0	0	0	0	0	0	0	W	48-7
11/22	Falcons	Р	0	0	0	0.0	0.0	0	0	0	0	0	0	0	0	0	0	0	0	0	0	0	0	0	0	W	31-17
11/29	at Cowboys	Р	1	1	0	1.0	0.0	0	0	1	0	0	0	0	0	0	0	0	0	0	0	0	0	0	0	L	10-13
12/09	at Buccaneers	Р	0	0	0	0.0	0.0	0	0	0	0	0	0	0	0	0	0	0	0	0	0	0	0	0	0	W	28-14
12/17	at Panthers	Р	0	0	0	0.0	0.0	0	0	0	0	0	0	0	0	0	0	0	0	0	0	0	0	0	0	W	12-9
12/23	Steelers	Р	0	0	0	0.0	0.0	0	0	0	0	0	0	0	0	0	0	0	0	0	0	0	0	0	0	W	31-28
12/30	Panthers	Р	4	3	1	0.0	0.0	0	0	0	0	0	0	0	0	0	0	0	0	0	0	0	0	0	0	L	14-33
2018 TO	OTALS	14-0	8	6	2	1.0	0.0	1	2	1	0	0	0	0	0	0	1	0	0	0	0	0	0	0	0	13-3	

TAYLOR STALLWORTH



DEFENSIVE TACKLE

2019 GAME-BY-GAME REGULAR-SEASON STATISTICS (SAINTS)

						- 1	FACKI	.ES			l IN	ITERC	EPT	ION	S	FU	MB	LES			ST			MIS	C		
DATE	OPPONENT	P/S	TK	S	Α	SK	YDS	TFL	YDS	QBH	NO	YDS	LG	TD	PD	FF	FR	YDS	TK	S	Α	FF	FR	S	Α	W/L	SCORE
09/09	Texans	Р	1	0	1	0.0	0.0	0	0	0	0	0	0	0	0	0	0	0	0	0	0	0	0	0	0	W	30-28
09/15	at Rams											IN	ACTI	VE												L	9-27
09/22	at Seahawks											IN	ACTI	VE												W	33-27
11/28	at Falcons											DID N	TON	PLAY												W	26-18
12/16	Colts	P	2	1	1	0.0	0.0	0	0	0	0	0	0	0	0	0	0	0	0	0	0	0	0	0	0	W	34-7
12/22	at Titans	P	3	2	1	0.0	0.0	0	0	0	0	0	0	0	0	0	0	0	0	0	0	0	0	0	0	W	38-28
12/29	at Panthers	P	2	2	0	0.0	0.0	0	0	0	0	0	0	0	0	0	0	0	0	0	0	0	0	0	0	W	42-10
2019 TO	NTALS.	4-0	8	5	3	0.0	0.0	n	n	n	n	0	n	n	n	n	n	n	n	n	n	n	n	n	n	6-1	

2020 GAME-BY-GAME REGULAR-SEASON STATISTICS (COLTS)

														_							`		- 1	- /			
						- 1	ACKL	.ES			IN	TERC	PT	ION:	S	FU	MB	LES			ST			MIS	C		
DATE	OPPONENT	P/S	TK	S	Α	SK	YDS	TFL	YDS	QBH	NO	YDS	LG	TD	PD	FF	FR	YDS	TK	S	Α	FF	FR	S	Α	W/L	SCORE
09/13	at Jaguars	Р	0	0	0	0.0	0.0	0	0	0	0	0	0	0	0	0	0	0	0	0	0	0	0	0	0	L	20-27
09/20	Vikings	P	2	2	0	0.0	0.0	0	0	0	0	0	0	0	0	0	0	0	0	0	0	0	0	0	0	W	28-11
09/27	Jets	P	0	0	0	0.0	0.0	0	0	0	0	0	0	0	0	0	0	0	0	0	0	0	0	0	0	W	36-7
10/04	at Bears	P	1	0	1	0.0	0.0	0	0	0	0	0	0	0	0	0	0	0	0	0	0	0	0	0	0	W	19-11
10/11	at Browns	P	0	0	0	0.0	0.0	0	0	0	0	0	0	0	0	0	0	0	0	0	0	0	0	0	0	L	23-32
10/18	Bengals	P	1	0	1	0.5	2.5	0	0	1	0	0	0	0	0	0	0	0	0	0	0	0	0	0	0	W	31-27
11/01	at Lions	P	0	0	0	0.0	0.0	0	0	0	0	0	0	0	0	0	0	0	0	0	0	0	0	0	0	W	41-21
11/08	Ravens	P	1	1	0	0.0	0.0	1	2	0	0	0	0	0	0	0	0	0	0	0	0	0	0	0	0	L	10-24
11/12	at Titans	P	1	0	1	0.0	0.0	0	0	0	0	0	0	0	0	0	0	0	0	0	0	0	0	0	0	W	34-17
11/22	Packers	P	0	0	0	0.0	0.0	0	0	0	0	0	0	0	0	0	0	0	0	0	0	0	0	0	0	W	34-31+
11/29	Titans	S	4	2	2	0.0	0.0	0	0	0	0	0	0	0	0	0	0	0	0	0	0	0	0	0	0	L	26-45
12/06	at Texans	Р	1	0	1	0.0	0.0	0	0	0	0	0	0	0	0	0	0	0	0	0	0	0	0	0	0	W	26-20
12/13	at Raiders	Р	0	0	0	0.0	0.0	0	0	0	0	0	0	0	0	0	1	0	0	0	0	0	0	0	0	W	44-27
12/20	Texans	P	1	0	1	0.0	0.0	0	0	0	0	0	0	0	0	0	0	0	0	0	0	0	0	0	0	W	27-20
12/27	at Steelers	Р	0	0	0	0.0	0.0	0	0	0	0	0	0	0	0	0	0	0	0	0	0	0	0	0	0	L	24-28
01/03	Jaguars	Р	0	0	0	0.0	0.0	0	0	0	0	0	0	0	0	0	0	0	0	0	0	0	0	0	0	W	28-14
2020 TO	TALS	16-1	12	5	7	0.5	2.5	1	2	1	0	0	0	0	0	0	1	0	0	0	0	0	0	0	0	11-5	

+ - Overtime

2018 GAME-BY-GAME POSTSEASON STATISTICS (SAINTS)

						1	ГАСКІ	.ES			IN	ITERC	EPT	ION	S	Fl	JMB	LES			ST			MIS	C		
DATE	OPPONENT	P/S	TK	S	Α	SK	YDS	TFL	YDS	QBH	NO	YDS	LG	TD	PD	FF	FR	YDS	TK	S	Α	FF	FR	S	Α	W/L	SCORE
01/13	Eagles	Р	3	2	1	0.0	0.0	0	0	0	0	0	0	0	0	0	0	0	0	0	0	0	0	0	0	W	20-14
01/20	Rams	Р	2	0	2	0.0	0.0	0	0	1	0	0	0	0	0	0	0	0	0	0	0	0	0	0	0	L	23-26+
2018 TO	DTALS	2-0	5	2	3	0.0	0.0	0	0	1	0	0	0	0	0	0	0	0	0	0	0	0	0	0	0	1-1	

+ - Overtime

2019 GAME-BY-GAME POSTSEASON STATISTICS (SAINTS)

						- 1	TACKI	ES.			II.	ITERC	EPT	ION	S	FU	IMB	LES			ST			MIS	C		
DATE	OPPONENT	P/S	TK	S	Α	SK	YDS	TFL	YDS	QBH	NO	YDS	LG	TD	PD	FF	FR	YDS	TK	S	Α	FF	FR	S	Α	W/L	SCORE
01/05	Vikings	Р	1	1	0	0.0	0.0	0	0	0	0	0	0	0	0	0	0	0	0	0	0	0	0	0	0	L	20-26+
2019 TO	TALS	1-0	1	1	0	0.0	0.0	0	0	0	0	0	0	0	0	0	0	0	0	0	0	0	0	0	0	0-1	

+ - Overtime

2020 GAME-BY-GAME POSTSEASON STATISTICS (COLTS)

						1	TACKI	.ES			l IN	ITERC	EPT	ION	S	FU	MB	LES			ST			MIS	SC		
DATE	OPPONENT	P/S	TK	S	Α	SK	YDS	TFL	YDS	QBH	NO	YDS	LG	TD	PD	FF	FR	YDS	TK	S	Α	FF	FR	S	Α	W/L	SCORE
01/09	at Bills	Р	1	0	1	0.0	0.0	0	0	0	0	0	0	0	0	0	0	0	0	0	0	0	0	0	0	L	24-27
2020 TC	TALS	1-0	1	0	1	0.0	0.0	0	0	0	0	0	0	0	0	0	0	0	0	0	0	0	0	0	0	0-1	

GROVER STEWART

U

GROVER STEWART: SELECTED BY THE COLTS IN THE FOURTH ROUND (144TH

OVERALL) OF THE 2017 NFL DRAFT.

DEFENSIVE TACKLE



6-4° 314_{LBS}
NFL EXP: 5
(STH YEAR WITH THE COLTS)
BORN: 10/20/93



4TH-AND-SHORT

- In his first four seasons, he accumulated 123 tackles (74 solo), 14.0 tackles for loss, 3.5 sacks and two passes defensed in 62 games (30 starts).
- In 2020, he recorded career highs in tackles (53) and tackles for loss (6.0).
- Four-time First Team SIAC All-Conference honoree.

DOWN THE STRETCH

Favorite team and/or athlete outside of football: LeBron James

Hobbies outside of football: Fishing, riding four wheelers and working on cars

What is something interesting about you that most people may not know: In high school, I ran the 100 meters in track.

Favorite food: Wings and hamburgers

Favorite vacation spot: Pensacola, Fla.

If you could have lunch with three people, living or dead, who would they be: My grandma, my granddad and my son

What is your pregame ritual: I always look at my son's picture, because I know he's going to be my No. 1 fan and that pushes me.

What is your main motivation as a player: My son is my biggest motivation. I always know I didn't have much, so I want him to have it. That's pushing me.

What's on your bucket list: I want to go skydiving.

What was your first job or your most unique job growing up: I was a country guy so working in fields. I worked in a watermelon patch. In college my first real job was at a pecan mill pushing barrels.

Did you have an important coach or mentor growing up: My high school coach Dondrial Pinkins. He was the one that pushed me and made me open my eyes and realize everything.

What's the one thing you couldn't live without: My parents

GROVER **STEWART**

DEFENSIVE TACKLE



GROVER THE MECHANIC

When Stewart's not pushing around offensive linemen on the football field, he loves to be tinkering under the hood of an old car. "I love working on cars," Stewart said. "I used to always watch my dad work on cars, and I said, 'I need to figure out how to work on those just in case I have problems." But Stewart has taken his mechanical interest beyond just the ability to make a needed repair. These days he's looking to take old or damaged vehicles. fix them up and sell them for a profit. He worked on a Ford F-250 Lariat during the 2018 offseason.

THREE-POINT STANCE SPRINTER

Believe it or not, Stewart dabbled in some sprinting in high school. He was a thrower on the track & field team but had surprising quickness for a big man. After sizing up the competition at one meet. Stewart decided he could take the field. "I was just checking out the guys and I was like, 'Yeah, I know I'm faster than them,'" he said. His coach gave him the go-ahead to give it a shot, "Everybody was looking at me on the start line. I didn't know how to use the blocks, so I got in a three-point stance, I want to say I was in first after the first 50 (meters), but towards the end they were passing by me. But I still came in third place."

A KID FROM CAMILLA

Stewart is a self-proclaimed "country boy" from the small town of Camilla, Ga. (population around 5,000). He's proud of his unlikely journey from a tiny community to the NFL and wants to help those that come after him. "It means a lot to me, because I'm opening doors to younger guys and the guys from back home," Stewart said. "They see me and I tell them, 'It doesn't matter where you're from. It's all about the hard work you put in and the decisions you make.' I want to say the biggest thing I did was make better decisions. Coming from there, I just tell the guys, 'Just keep your head up, stay focused on the goal.' I stayed focused and look what happened." Camilla, Ga.



NFL HIGHLIGHTS

- In four seasons with the Colts, has competed in 62 games (30 starts) and has totaled 123 tackles (74 solo), 14.0 tackles for loss, 3.5 sacks and two passes defensed. Has appeared in three postseason games (one start) and recorded four tackles (three solo).
- games for the Started all 16 time in 2020 and tallied 53 tackles (40 solo), 6.0 tackles for loss, half a sack and one pass defensed. Among NFL defensive tackles, he had the most solo tackles and tied for ninth in total tackles. In Week 10 at Tennessee, he recorded five tackles (three solo) and 1.0 tackle for loss. Started one postseason contest and registered two solo tackles.
- . In 2019, played in all 16 games (13 starts) and recorded 30 tackles (14 solo), 5.0 tackles for loss, 3.0 sacks and one pass defensed. In Week 2 at Tennessee, he recorded four tackles (one solo), 1.0 tackle for loss and his first career sack. In Week 16 vs. Carolina, he tallied two solo tackles, 1.0 tackle for loss and 1.0 sack.
- Appeared in 15 games (one start) in 2018 and had 17 tackles (eight solo) and 2.0 tackles for loss. Made his first career start in Week 6 at the New York Jets. Played in two postseason contests and had two tackles (one solo) and half a sack.
- Competed in 15 games during his 2017 rookie season and totaled 23 tackles (12 solo) and 1.0 tackle for loss.

COLLEGE HIGHLIGHTS CONT...

- Participated in the 2017 NFLPA Collegiate Bowl.
- Named the Most Valuable Player for football and the ASU Athlete of the Year at the 2016 Albany State sports banquet.
- Also was a member of the Albany State men's track and field team for three years, competing in the shot put and discus. Won the 2014 SIAC Championship as a member of the program.
- Started all nine games in 2016 and tallied 37 tackles (26 solo), 12.0 tackles for loss, 7.5 sacks, two passes defensed and one forced fumble.
- . Named the Most Valuable Player for football and the ASU Athlete of the Year at the Albany State sports banquet.
- Earned First Team SIAC All-Conference honors in 2016.
- Started all 10 games in 2015 and totaled 29 tackles (19 solo), 15.0 tackles for loss, 7.0 sacks and one pass defensed.
- Earned First Team SIAC All-Conference honors in 2015.
- Saw action in all 10 games in 2014 and registered 39 tackles (24 solo) and 7.5 sacks.
- Earned First Team SIAC All-Conference honors in 2014.
- In 2013, participated in all 10 games and compiled 36 tackles (21 solo), 8.5 tackles for loss, 5.0 sacks, two passes defensed and one forced fumble
- Earned First Team SIAC All-Conference honors in 2013.

COLLEGE HIGHLIGHTS

- Played in 39 games (19 starts) and totaled 141 tackles (90 solo), 35.5 tackles for loss, 27.0 sacks, five passes defensed and two forced fumbles.
- Was a four-time First Team SIAC All-Conference honoree.

GROVER **STEWART**

DEFENSIVE TACKLE



PERSONAL

- Attended Mitchell County High School in Camilla. Ga. where he played football and participated in track.
- · Earned his bachelor's degree in criminal justice from Albany State in December of 2016.
- · Participated in the NFL's My Cause My Cleats initiative and represented 100 Black Men of Indianapolis (2020). the Center for the African American Male at Albany State University (2019), MADD - Mothers Against Drunk Driving (2018) and Autism Speaks (2017).
- . In 2020, he participated in four Colts' mobile pantry distributions as part of the No One Runs on Empty program.
- · A native of Camilla, Ga.

		GROVE	ER S	TE	W	ΑR	T'S	- N	FL	REC	GUL.	AR	SE	45	NC	ST	A	TIS	TIC	S						
							TA	CKLES	S			IN	NTERC	EPT	IONS	3	FU	MB	LES			ST			MI	SC
DATE	TEAM	GP	GS	TK	S	Α	TFL	YDS	SK	YDS	QBH	NO	YDS	LG	TD	PD	FF	FR	YDS	TK	S	Α	FF	FR	S	Α
2017	Colts	15	0	23	12	11	1	6	0.0	0.0	0	0	0	0	0	0	0	0	0	0	0	0	0	0	0	0
2018	Colts	15	1	17	8	9	2	5	0.0	0.0	0	0	0	0	0	0	0	0	0	0	0	0	0	0	0	0
2019	Colts	16	13	30	14	16	5	32	3.0	29.0	5	0	0	0	0	1	0	0	0	0	0	0	0	0	0	0
2020	Colts	16	16	53	40	13	6	6	0.5	3.5	5	0	0	0	0	1	0	0	0	0	0	0	0	0	0	0
TOTAL	9	62	30	122	74	49	1/1	49	35	32.5	10	n	n	n	n	2	n	n	n	n	n	n	n	n	n	n

		GF	ROVE	R S	Т	ΕV	VAF	RT'S	- 1	NFL	POS	STS	EAS	SOI	N S	ТА	TIS	STI	ics			A CONTRACTOR OF THE PROPERTY O	Prof.			
							T.	ACKLE	S			II	NTERC	EPT	IONS	3	FU	IMB	LES			ST			MI	SC
DATE	TEAM	GF	o GS	TK	S	Α	TFL	YDS	SK	YDS	QBH	NO	YDS	LG	TD	PD	FF	FR	YDS	TK	S	Α	FF	FR	S	Α
2018	Colts	2	2 0	2	1	1	0	0	0.5	0.0	1	0	0	0	0	0	0	0	0	0	0	0	0	0	0	0
2020	Colts	1	1 1	2	2	0	0	0	0.0	0.0	0	0	0	0	0	0	0	0	0	0	0	0	0	0	0	0
TOTAL	S		3 1	4	3	1	0	0	0.5	0.0	1	0	0	0	0	0	0	0	0	0	0	0	0	0	0	0

SINGLE-GAME HIGHS: DEFENSIVE

Total Tackles 6 at Cleveland Browns, Oct 11, 2020 Passes Defensed 1 vs. Baltimore Ravens, Nov 08, 2020

5 vs. Jacksonville Jaguars, Jan 03, 2021 ...1 more at 1.

...3 more at 5. Tackles For Loss 2 vs. Baltimore Ravens, Nov 08, 2020 1.0 vs. Carolina Panthers, Dec 22, 2019 Sacks

1 vs. Jacksonville Jaguars, Jan 03, 2021 ...2 more at 1.0. ...11 more at 1.

SINGLE-GAME HIGHS - POSTSEASON: DEFENSIVE

Total Tackles 2 at Buffalo Bills, Jan 09, 2021

1 at Kansas City Chiefs, Jan 12, 2019

...1 more at 1.

Sacks

0.5 at Houston Texans, Jan 05, 2019

GROVER STEWART

U

DEFENSIVE TACKLE

2017 GAME-BY-GAME REGULAR-SEASON STATISTICS (COLTS)

					T/	CKLES			IN	TERCE	PTI	ONS	8	FU	MBI	LES			ST			MIS	C		
DATE	OPPONENT	P/S	TK	S	A SK	YDS TF	L YDS	QBH	NO	YDS	LG '	TD	PD	FF	FR	YDS	TK	S	Α	FF	FR	S	Α	W/L	SCORE
09/10	at Rams									INA(CTIVE													L	9-46
09/17	Cardinals	Р	0	0	0.0	0.0	0 0	0	0	0	0	0	0	0	0	0	0	0	0	0	0	0	0	L	13-16+
09/24	Browns	Р	0	0	0.0	0.0	0 0	0 (0	0	0	0	0	0	0	0	0	0	0	0	0	0	0	W	31-28
10/01	at Seahawks	P	1	0	1 0.0	0.0	0 0	0 (0	0	0	0	0	0	0	0	0	0	0	0	0	0	0	L	18-46
10/08	49ers	Р	0	0	0.0	0.0	0 0	0	0	0	0	0	0	0	0	0	0	0	0	0	0	0	0	W	26-23+
10/16	at Titans	P	1	1	0.0	0.0	0 0	0 (0	0	0	0	0	0	0	0	0	0	0	0	0	0	0	L	22-36
10/22	Jaguars	Р	4	2	2 0.0	0.0	1 E	0	0	0	0	0	0	0	0	0	0	0	0	0	0	0	0	L	0-27
10/29	at Bengals	P	0	0	0.0	0.0	0 0	0 (0	0	0	0	0	0	0	0	0	0	0	0	0	0	0	L	23-24
11/05	at Texans	Р	2	1	1 0.0	0.0	0 0	0	0	0	0	0	0	0	0	0	0	0	0	0	0	0	0	W	20-14
11/12	Steelers	Р	1	0	1 0.0	0.0	0 0	0	0	0	0	0	0	0	0	0	0	0	0	0	0	0	0	L	17-20
11/26	Titans	Р	2	1	1 0.0	0.0	0 0	0	0	0	0	0	0	0	0	0	0	0	0	0	0	0	0	L	16-20
12/03	at Jaguars	Р	0	0	0.0	0.0	0 0	0	0	0	0	0	0	0	0	0	0	0	0	0	0	0	0	L	10-30
12/10	at Bills	Р	4	4	0.0	0.0	0 0	0	0	0	0	0	0	0	0	0	0	0	0	0	0	0	0	L	7-13+
12/14	Broncos	Р	4	1	3 0.0	0.0	0 0	0	0	0	0	0	0	0	0	0	0	0	0	0	0	0	0	L	13-25
12/23	at Ravens	Р	1	1	0.0	0.0	0 0	0	0	0	0	0	0	0	0	0	0	0	0	0	0	0	0	L	16-23
12/31	Texans	Р	3	1	2 0.0	0.0	0 0	0	0	0	0	0	0	0	0	0	0	0	0	0	0	0	0	W	22-13
2017 TO	DTALS	15-0	23	12	11 0.0	0.0	1 6	0	0	0	0	0	0	0	0	0	0	0	0	0	0	0	0	4-12	

^{+ -} Overtime

2018 GAME-BY-GAME REGULAR-SEASON STATISTICS (COLTS)

						T	ACKL	.ES			IN	TERC	PT	ON	S	FU	MB	LES			ST			MIS	C		
DATE	OPPONENT	P/S	TK	S	Α	SK	YDS	TFL	YDS	QBH	NO	YDS	LG	TD	PD	FF	FR	YDS	TK	S	Α	FF	FR	S	Α	W/L	SCORE
09/09	Bengals	Р	0	0	0	0.0	0.0	0	0	0	0	0	0	0	0	0	0	0	0	0	0	0	0	0	0	L	23-34
09/16	at Washington	P	0	0	0	0.0	0.0	0	0	0	0	0	0	0	0	0	0	0	0	0	0	0	0	0	0	W	21-9
09/23	at Eagles	P	1	1	0	0.0	0.0	0	0	0	0	0	0	0	0	0	0	0	0	0	0	0	0	0	0	L	16-20
09/30	Texans											INΑ	CTI\	/E												L	34-37+
10/04	at Patriots	Р	3	0	3	0.0	0.0	0	0	0	0	0	0	0	0	0	0	0	0	0	0	0	0	0	0	L	24-38
10/14	at Jets	S	4	2	2	0.0	0.0	0	0	0	0	0	0	0	0	0	0	0	0	0	0	0	0	0	0	L	34-42
10/21	Bills	P	0	0	0	0.0	0.0	0	0	0	0	0	0	0	0	0	0	0	0	0	0	0	0	0	0	W	37-5
10/28	at Raiders	Р	1	1	0	0.0	0.0	0	0	0	0	0	0	0	0	0	0	0	0	0	0	0	0	0	0	W	42-28
11/11	Jaguars	Р	4	3	1	0.0	0.0	1	2	0	0	0	0	0	0	0	0	0	0	0	0	0	0	0	0	W	29-26
11/18	Titans	Р	0	0	0	0.0	0.0	0	0	0	0	0	0	0	0	0	0	0	0	0	0	0	0	0	0	W	38-10
11/25	Dolphins	Р	0	0	0	0.0	0.0	0	0	0	0	0	0	0	0	0	0	0	0	0	0	0	0	0	0	W	27-24
12/02	at Jaguars	Р	1	0	1	0.0	0.0	0	0	0	0	0	0	0	0	0	0	0	0	0	0	0	0	0	0	L	0-6
12/09	at Texans	Р	0	0	0	0.0	0.0	0	0	0	0	0	0	0	0	0	0	0	0	0	0	0	0	0	0	W	24-21
12/16	Cowboys	Р	1	0	1	0.0	0.0	0	0	0	0	0	0	0	0	0	0	0	0	0	0	0	0	0	0	W	23-0
12/23	Giants	Р	1	0	1	0.0	0.0	0	0	0	0	0	0	0	0	0	0	0	0	0	0	0	0	0	0	W	28-27
12/30	at Titans	Р	1	1	0	0.0	0.0	1	3	0	0	0	0	0	0	0	0	0	0	0	0	0	0	0	0	W	33-17
2018 TO	DTALS	15-1	17	8	9	0.0	0.0	2	5	0	0	0	0	0	0	0	0	0	0	0	0	0	0	0	0	10-6	

^{+ -} Overtime

2019 GAME-BY-GAME REGULAR-SEASON STATISTICS (COLTS)

					T/	ACKLE	S			IN	TERCI	PTI	ONS	S	FU	MBL	ES			ST			MIS	C		
DATE	OPPONENT	P/S	TK	S	A SK	YDS	TFL	YDS	QBH	NO	YDS	LG	TD	PD	FF	FR '	YDS	TK	S	Α	FF	FR	S	Α	W/L	SCORE
09/08	at Chargers	Р	1	0	1 0.0	0.0	0	0	0	0	0	0	0	0	0	0	0	0	0	0	0	0	0	0	L	24-30+
09/15	at Titans	Р	4	1	3 1.0	8.0	1	8	1	0	0	0	0	0	0	0	0	0	0	0	0	0	0	0	W	19-17
09/22	Falcons	P	0	0	0.0	0.0	0	0	1	0	0	0	0	0	0	0	0	0	0	0	0	0	0	0	W	27-24
09/29	Raiders	S	0	0	0.0	0.0	0	0	0	0	0	0	0	0	0	0	0	0	0	0	0	0	0	0	L	24-31
10/06	at Chiefs	S	2	2	0 1.0	10.0	1	10	1	0	0	0	0	0	0	0	0	0	0	0	0	0	0	0	W	19-13
10/20	Texans	S	2	1	1 0.0	0.0	0	0	0	0	0	0	0	0	0	0	0	0	0	0	0	0	0	0	W	30-23
10/27	Broncos	S	1	1	0.0	0.0	0	0	0	0	0	0	0	0	0	0	0	0	0	0	0	0	0	0	W	15-13
11/03	at Steelers	S	5	2	3 0.0	0.0	1	1	0	0	0	0	0	0	0	0	0	0	0	0	0	0	0	0	L	24-26
11/10	Dolphins	S	4	3	1 0.0	0.0	1	2	0	0	0	0	0	0	0	0	0	0	0	0	0	0	0	0	L	12-16
11/17	Jaguars	S	2	0	2 0.0	0.0	0	0	0	0	0	0	0	1	0	0	0	0	0	0	0	0	0	0	W	33-13
11/21	at Texans	S	1	0	1 0.0	0.0	0	0	0	0	0	0	0	0	0	0	0	0	0	0	0	0	0	0	L	17-20
12/01	Titans	S	3	1	2 0.0	0.0	0	0	0	0	0	0	0	0	0	0	0	0	0	0	0	0	0	0	L	17-31
12/08	at Buccaneers	S	2	1	1 0.0	0.0	0	0	0	0	0	0	0	0	0	0	0	0	0	0	0	0	0	0	L	35-38
12/16	at Saints	S	0	0	0.0	0.0	0	0	1	0	0	0	0	0	0	0	0	0	0	0	0	0	0	0	L	7-34
12/22	Panthers	S	2	2	0 1.0	11.0	1	11	1	0	0	0	0	0	0	0	0	0	0	0	0	0	0	0	W	38-6
12/29	at Jaguars	S	1	0	1 0.0	0.0	0	0	0	0	0	0	0	0	0	0	0	0	0	0	0	0	0	0	L	20-38
2019 TO	OTALS	16-13	30	14	16 3.0	29.0	5	32	5	0	0	0	0	-1	0	0	0	0	0	0	0	0	0	0	7-9	

^{+ -} Overtime

90 GROVER STEWART

DEFENSIVE TACKLE

2020 GAME-BY-GAME REGULAR-SEASON STATISTICS (COLTS)

					TA	CKLES				IN	TERCE	PTI	ONS	3	FUI	МВІ	LES			ST			MIS	C		
DATE	OPPONENT	P/S	TK	S	A SK	YDS TI	LY	/DS	QBH	NO	YDS	LG	TD	PD	FF	FR	YDS	TK	S	Α	FF	FR	S	Α	W/L	SCORE
09/13	at Jaguars	S	4	3	1 0.0	0.0	0	0	0	0	0	0	0	0	0	0	0	0	0	0	0	0	0	0	L	20-27
09/20	Vikings	S	2	2	0.0	0.0	0	0	0	0	0	0	0	0	0	0	0	0	0	0	0	0	0	0	W	28-11
09/27	Jets	S	3	3	0.0	0.0	1	1	0	0	0	0	0	0	0	0	0	0	0	0	0	0	0	0	W	36-7
10/04	at Bears	S	3	1	2 0.0	0.0	0	0	0	0	0	0	0	0	0	0	0	0	0	0	0	0	0	0	W	19-11
10/11	at Browns	S	6	4	2 0.0	0.0	0	0	0	0	0	0	0	0	0	0	0	0	0	0	0	0	0	0	L	23-32
10/18	Bengals	S	5	4	1 0.0	0.0	0	0	0	0	0	0	0	0	0	0	0	0	0	0	0	0	0	0	W	31-27
11/01	at Lions	S	2	1	1 0.0	0.0	0	0	0	0	0	0	0	0	0	0	0	0	0	0	0	0	0	0	W	41-21
11/08	Ravens	S	4	3	1 0.0	0.0	2	1	0	0	0	0	0	1	0	0	0	0	0	0	0	0	0	0	L	10-24
11/12	at Titans	S	5	3	2 0.0	0.0	1	1	0	0	0	0	0	0	0	0	0	0	0	0	0	0	0	0	W	34-17
11/22	Packers	S	2	1	1 0.0	0.0	0	0	0	0	0	0	0	0	0	0	0	0	0	0	0	0	0	0	W	34-31+
11/29	Titans	S	4	3	1 0.0	0.0	0	0	0	0	0	0	0	0	0	0	0	0	0	0	0	0	0	0	L	26-45
12/06	at Texans	S	3	3	0.0	0.0	0	0	1	0	0	0	0	0	0	0	0	0	0	0	0	0	0	0	W	26-20
12/13	at Raiders	S	2	2	0.0	0.0	0	0	1	0	0	0	0	0	0	0	0	0	0	0	0	0	0	0	W	44-27
12/20	Texans	S	1	1	0.0	0.0	0	0	0	0	0	0	0	0	0	0	0	0	0	0	0	0	0	0	W	27-20
12/27	at Steelers	S	2	2	0.0	0.0	1	1	1	0	0	0	0	0	0	0	0	0	0	0	0	0	0	0	L	24-28
01/03	Jaguars	S	5	4	1 0.5	3.5	1	2	2	0	0	0	0	0	0	0	0	0	0	0	0	0	0	0	W	28-14
2020 TO	OTALS	16-16	53	40	13 0.5	3.5	6	6	5	0	0	0	0	1	0	0	0	0	0	0	0	0	0	0	11-5	

^{+ -} Overtime

2018 GAME-BY-GAME POSTSEASON STATISTICS (COLTS)

A CC CC			
A 11 11	TK S A	K S A FF FR	S A W/L SCORE
0 0	0 0 0	0 0 0 0 0	0 0 W 21-7
0 0 0	0 0 0	00000	0 0 L 13-31
0 0 (0 0 0	$0 \ 0 \ 0 \ 0$	0 0 1-1
0	0 (0 (0 0 0 0

		2020	G	A	MI	E-E	3Y-0	3AI	ΜE	POS	STS	SEA:	SC	N	ST	TA	īS	TIC	S	(C	Ol	LT	S)				
						1	TACKL	ES			IN	ITERC	EPT	ION	S	FU	MB	LES			ST			MIS	SC		
DATE	OPPONENT	P/S	TK	S	Α	SK	YDS	TFL	YDS	QBH	NO	YDS	LG	TD	PD	FF	FR	YDS	TK	S	Α	FF	FR	S	Α	W/L	SCORE
01/09	at Bills	S	2	2	0	0.0	0.0	0	0	0	0	0	0	0	0	0	0	0	0	0	0	0	0	0	0	L	24-27
2020 TO	TALS	1-1	2	2	0	0.0	0.0	0	0	0	0	0	0	0	0	0	0	0	0	0	0	0	0	0	0	0-1	

RUNNING BACK



JONATHAN TAYLOR: SELECTED BY THE COLTS IN THE SECOND ROUND (41ST OVERALLI OF THE 2020 NFL DRAFT.



5-10 · 226 LBS (2ND YEAR WITH THE COLTS) BORN: 1/19/99



4TH-AND-SHORT

- In his rookie season, he recorded 232 carries for 1,169 yards and 11 touchdowns in 15 games (13 starts). He also had 36 receptions for 299 vards and one touchdown.
- Ranked third in the NFL in rushing yards in 2020, and it was the most by a Colts running back since Edgerrin James in 2005.
- Owns the single-game franchise record for most rushing yards (253).
- Named AFC Offensive Rookie of the Month in December of 2020.
- Earned PFWA All-Rookie Team honors in 2020.
- Only the seventh player in FBS history to rush for 6,000 yards and is the only player to rush for 1,900 yards in three straight seasons.

TOPPING THE COMPETITION

Before being selected in the 2020 NFL Draft, Taylor knew he wanted to invest in his future. He went over different opportunities with his marketing team and agent, and decided to invest in a brand he knew really well. Taylor enjoyed pizza at Toppers down the road from his residence during his three years at Wisconsin and decided that he wanted a piece of the pie. He now has a

has co-ownership BACK of four Madison, Wisconsin franchise locations





RUNNING BACK

HISTORICAL COLLEGE CAREER

In just three years with the Badgers, Taylor made his mark on both the university as well as the NCAA. He tallied 926 carries for 6,174 yards and 50 touchdowns, while also adding 42 receptions for 407 yards and five touchdowns. His career rushing yards rank No. 6 all-time among FBS players and is No. 2 all-time among the Big Ten. Taylor is also only the seventh player in FBS history to rush for 6,000 yards and the first ever to do so in just three seasons, and is the only player in FBS history to rush for at least 1,900 yards in three consecutive seasons.



RECORD-SETTING DAY

In Week 17 of 2020 vs. Jacksonville, Taylor tallied 30 carries for a single-game franchise-high 253 yards and two touchdowns. He broke the previous single-game franchise-record of 219 yards previously held by Edgerrin James. Taylor became only the second player in franchise history to hit the 200-yard mark in a single game. He tied DeMarco Murray (253) for the second-most rushing yards by a rookie in a single game in NFL history and tied Murray for the ninth-most by any player in a single game. Taylor also passed Alan Ameche (194) for the most rushing yards by a rookie in a single game in team history.



OFFENSIVE ROOKIE OF THE MONTH

Taylor earned AFC Offensive Rookie of the Month in December of 2020 after he totaled 97 carries for 651 yards (6.7 avg.) and seven touchdowns from Weeks 13-17. He also caught 10 passes for 72 yards and one touchdown. Taylor had one 250-yard rushing performance, a 150-yard rushing game and three games with multiple touchdowns over the final five weeks of the regular season. In Week 17 vs. Jacksonville, he tallied 30 carries for a franchise-record 253 yards and two touchdowns.





U

RUNNING BACK

MAKING A TOUGH CALL

After breaking the New Jersey high school single-season rushing record and being a standout in track and field, Taylor had the tough decision to make on his next step. He had interest from many schools, including Wisconsin, Rutgers, Yale, Harvard and Army. He originally committed to Rutgers to stay closer to home, before decommitting and deciding on Wisconsin. However, the chance to go to an lvy League school like Harvard or Yale was not lost on him. He even visited Yale three times in the process. "I enjoyed myself every time I went up there. That was tough. It was a tough decision to decide between lvy League and the University of Wisconsin."



NFL HIGHLIGHTS

 In 2020, he earned PFWA All-Rookie Team honors after he saw action in 15 games (13 starts) and recorded 232 carries for 1,169 yards and 11 touchdowns as well as 36 receptions for 299 yards and one touchdown. His 1,169 rushing yards ranked third in the NFL and were the most by a Colts running back since Edgerrin James in 2005 (1,506). In Week 1 at Jacksonville, he tallied nine carries for 22 yards and six receptions for 67 yards. He became only the second Colts running back in team history to record more than 60 receiving yards in Week (Ahmad Bradshaw, 2014). In Week 2 vs. Minnesota. he made his first career start and tallied 26 carries for 101 yards and one touchdown. He became the first Colts rookie to rush for at least 100 yards in a single game since Vick Ballard at Houston on 12/16/12 (105). He finished with 18 carries in the first half. It was the most by a running back in the NFL since Derrick Henry (21) on 12/16/18. It is also tied for the fourth-most carries by a Colts running back in team history in the first half (Edgerrin James had 19 three different times). In Week 3 vs. the New York Jets, he led the team in rushing with 13 rushes for 59 yards and one touchdown. It was his second consecutive game with a rushing touchdown and marked the first time a Colts rookie had rushing touchdowns in consecutive games since Javarris James did it in Weeks 13 and 14 of the 2010 season. In Week 13 at Houston. he led the team in rushing with 13 carries for 91 yards and also added three receptions for 44 yards and his

NFL HIGHLIGHTS CONT...

first-career receiving touchdown. In Week 14 at Las Vegas, he led the team in rushing with 20 carries for 150. vards and two touchdowns and also added two receptions for 15 yards. With his first 120 scrimmage vards, he became only the fourth Colts player to reach 1,000 scrimmage yards in their first 12 games, joining Edgerrin James, Marshall Faulk and Joseph Addai, He was one of five rookies in 2020 to have multiple 100-yard rushing games (James Robinson, Clyde Edwards-Helaire, J.K. Dobbins and Antonio Gibson) and is the first Colts rookie to have multiple 100-yard rushing games since Joseph Addai (2006). He became the first Colts rookie to have multiple rushing touchdowns in the same game since Andrew Luck in 2012 and he is the first Colts rookie running back since Javarris James in 2010. In Week 15 vs. Houston, he led the team in rushing with 16 carries for 83 yards and one touchdown and also added four receptions for 12 yards. It was his fourth consecutive game with 80 rushing yards, becoming only the third NFL player this season to do so, joining Dalvin Cook and Nick Chubb. He was the first Indianapolis player to accomplish the feat since Joseph Addai (2007) and the first NFL rookie to do it since Saguon Barkley (2018). In Week 16 at Pittsburgh, he led the team in rushing with 18 carries for 74 yards and two touchdowns. In Week 17 vs. Jacksonville, he led the team in rushing with a season-high 30 carries for a single-game franchise-high 253 yards and two touchdowns. He broke the previous single-game franchise-record of 219 yards previously held by Edgerrin James. Taylor became only the second player in franchise history to hit the 200-yard mark in a single game (Edgerrin James did it twice). He tied DeMarco Murray (253) for the second-most rushing yards by a rookie in a single game in NFL history and tied Murray for the ninth-most by any player in a single game. He also passed Alan Ameche (194) for the most rushing yards by a rookie in a single game in team history. He passed Joseph Addai (1,406) for the third-most yards from scrimmage by a rookie in franchise history. Taylor reached 1,000 rushing yards for the season becoming just the fifth rookie in franchise history to reach that plateau. He was the first rookie to hit 1,000-plus yards since Joseph Addai in 2006. Taylor passed Dominic Rhodes (1,104) for the third-most rushing yards by a rookie in franchise history. His 30 carries were the most for a Colts running back since Frank Gore (36) in Week 14 of 2017. In the first quarter, Taylor posted over 100 rushing yards. He was the first player to reach 100 rushing yards in the first quarter since Saquon Barkley did it in Week 16 of 2019. He was just the fifth rookie to do so since at least 1991, joining Leonard Fournette, Edgerrin James. Robert Edwards and Jerome Bettis. He was also the third Colts player in team history to accomplish the feat, since at least 1991. He accumulated 137 rushing yards in the first half, which is the most by a player in team history, since at least 1991. Taylor passed Dominic Rhodes and Alan Ameche (nine) and tied Marshall



JONATHAN TAYLOR

U

RUNNING BACK

NFL HIGHLIGHTS CONT...

Faulk and Curtis Dickey (11) for the second-most rushing touchdowns in franchise history by a rookie. He also tied Alan Ameche, Curtis Dickey and Edgerrin James for the most games with a rushing touchdown by a rookie (eight). Taylor became only the third rookie running back in team history to have at least 10 rushing touchdowns and 1,000 rushing yards, joining Marshall Faulk and Edgerrin James. He was the first player with 11 rushing touchdowns in a single season since Joseph Addai in 2007. It was Taylor's fourth consecutive game with a rushing touchdown, becoming only the third Colts rookie to accomplish the feat and the first since James Mungro in 2002. Taylor finished the regular season with a 5.04 rushing average, which is the third-best average for a rookie running back in team history. Started one postseason contest and led the team in rushing with 21 carries for 78 yards and one touchdown. It was his fifth consecutive game with a rushing touchdown totaling the most consecutive games with a rushing touchdown by a Colts player since Marlon Mack in 2018 (regular season and postseason combined). He became the first Colts rookie to have a rushing touchdown in his playoff debut since Joseph Addai in the 2006 Wild Card.

COLLEGE HIGHLIGHTS

- Appeared in 41 games (40 starts) at Wisconsin (2017-19) and totaled 926 carries for 6,174 yards and 50 touchdowns. Also added 42 receptions for 407 yards and five touchdowns. Named the Doak Walker Award winner, a unanimous All-America choice, First Team All-Big Ten and Big Ten Running Back of the Year in both 2018 and 2019. He became the seventh player in FBS history to rush for 6,000 yards and the first ever to do so in just three seasons. His 6,174 career rushing yards ranked No. 6 all-time among FBS players and No. 2 all-time among the Big Ten. He became the third player in FBS history with multiple 2,000-yard rushing seasons and the only player in FBS history to rush for at least 1,900 yards in three consecutive seasons. Rushed for at least 100 yards in 32 games. Tallied 12 games of 200-plus yards.
- In 2019, as a team captain he was named the Doak Walker Award winner, a unanimous All-America choice, First Team All-Big Ten and Big Ten Running Back of the Year after starting 14 games and totaling 2,003 yards on 320 carries with 21 touchdowns. Also added 26 receptions for 252 yards and five touchdowns. He led the nation with 26 total touchdowns. He was a four-time Big Ten Offensive Player of the Week and accumulated four 200-yard rushing performances, including three straight in November in wins over lowa. Nebraska and Purdue.
- As a sophomore, he was named the Doak Walker Award winner, a unanimous All-America choice, First Team All-Big Ten and Big Ten Running Back of the Year after he started 13 games and recorded 307 carries for a nationhigh 2,194 yards and 16 touchdowns as well as eight receptions for 60 yards. He led the nation in rushing

COLLEGE HIGHLIGHTS CONT...

yards per game (168.8) and topped the 100-yard mark in 12-of-13 games, including seven games of 150-plus and five games of 200-plus. Was selected as a two-time Big Ten Offensive Player of the Week and named the New Era Pin Stripe Bowl MVP after rushing for 205 yards and one touchdown in a win over Miami.

• In 2017, he was named Big Ten Freshman of the Year, First Team All-Big Ten and Second Team All-America after he saw action in 14 games (13 starts) and accumulated 299 carries for 1,977 yards and 13 touchdowns. He also contributed eight receptions for 95 yards. He hit the 100-yard rushing mark in 10 games with five games of 150-plus rushing yards and three 200-rushing yard performances. He was selected as a two-time Big Ten Offensive Player of the Week and an eight-time Big Ten Freshman of the Week.

PERSONAL

- Attended Salem (N.J.) High School and finished his career with 4,642 rushing yards and 51 total touchdowns.
- As a senior, he was named First Team All-State and South Jersey Times Offensive Player of the Year after he set a New Jersey single-season record with 2,510 rushing yards and also added 35 touchdowns.
- As a junior, he earned First Team All-Conference honors after he rushed for 1,383 yards and 15 touchdowns.
- He earned Second Team All-Conference honors as a sophomore after rushing for 500 yards and five touchdowns.
- Selected as a two-time team MVP and team captain.
- Won back-to-back New Jersey Meet of Champions titles in 100 meters as a junior and senior.
- Selected as the South Jersey Times Boys Track Athlete of the Year as a junior and senior.
- His father, Jonathan, played basketball at San Francisco State (1982-86).
- Volunteered with a community food drive, as a peer tutor and helped with a project to rebuild a classroom for students in India.
- Participated in the NFL's My Cause My Cleats initiative and represented No Kid Hungry (2020).
- In 2020, he met with kids virtually from Riley Hospital for Children.
- Currently a co-owner of four Toppers Pizza locations.
- · Majored in philosophy at Wisconsin.
- . A native of Salem, N.J.



28 JI

JONATHAN TAYLOR



RUNNING BACK

	JONATHAN TAYLOR'S - NFL REGULAR SEASON STATISTICS												
					RU	SHING				REC	EIVING		
DATE	TEAM	GP	GS	NO.	YDS.	AVG.	LG	TD	NO.	YDS.	AVG.	LG	TD
2020	Colts	15	13	232	1,169	5.0	62t	11	36	299	8.3	39t	1
TOTAL	S	15	13	232	1.169	5.0	62T	11	36	299	8.3	39T	1

JONATHAN TAYLOR'S - NFL POSTSEASON STATISTICS													
					RUS	SHING				REC	EIVING		
DATE	TEAM	GP	GS	NO.	YDS.	AVG.	LG	TD	NO.	YDS.	AVG.	LG	TD
2020	Colts	1	1	21	78	3.7	20	1	2	6	3.0	6	0
TOTAL	S	1	1	21	78	3.7	20	1	2	6	3.0	6	0

		JONATHA	AN TAYL	OR'S -	NFL R	EGUL#	AR SEA	SON S	STATIST	ICS		
			KICKOFF	RETURNS					PUNT RETU	IRNS		
DATE	TEAM	RET.	YDS.	AVG.	LG	TD	NO.	FC	YDS.	AVG.	LG	TD
2020	Colts	0	0	0.0	0	0	0	0	0	0.0	0	0
TOTAL	S	0	0	0.0	0	0	0	0	0	0.0	0	0

		JONAT	HAN TA	YLOR'S	- NFL	POST	SEASC	N STA	ATISTIC	S		
			KICKOFF	RETURNS					PUNT RETU	RNS		
DATE	TEAM	RET.	YDS.	AVG.	LG	TD	NO.	FC	YDS.	AVG.	LG	TD
2020	Colts	0	0	0.0	0	0	0	0	0	0.0	0	0
TOTAL	S	0	0	0.0	0	0	0	0	0	0.0	0	0

	SINGLE-GAME HIGH	IS: RUSHING/RECE	EIVING
Rush Attempts	30 vs. Jacksonville Jaguars, Jan 03, 2021 26 vs. Minnesota Vikings, Sep 20, 2020 22 vs. Green Bay Packers, Nov 22, 2020	Longest Receptions	39t at Houston Texans, Dec 06, 2020 35 at Jacksonville Jaguars, Sep 13, 2020 22 vs. Cincinnati Bengals, Oct 18, 2020
Rushing Yards	253 vs. Jacksonville Jaguars, Jan 03, 2021 150 at Las Vegas Raiders, Dec 13, 2020 101 vs. Minnesota Vikings, Sep 20, 2020	Receiving TDs All-Purpose Yards	1 at Houston Texans, Dec 06, 2020 254 vs. Jacksonville Jaguars, Jan 03, 2021 165 at Las Vegas Raiders, Dec 13, 2020
Languet Rune	62t at Lac Vagae Raidare, Dag 13, 2020		135 at Houston Toyans, Dec 06, 2020

Longest Runs 62t at Las Vegas Raiders, Dec 13, 2020 56 vs. Jacksonville Jaguars, Jan 03, 2021 45t vs. Jacksonville Jaguars, Jan 03, 2021 Miscellaneous Tackles 1 at Pittsburgh Steelers, Dec 27, 2020 Most TDs 2 vs. Jacksonville Jaguars, Jan 03, 2021 ...2 more at 2.

2 vs. Jacksonville Jaguars, Jan 03, 2021 ...2 more at 2. ...2 more at 2. 6 at Jacksonville Jaguars, Sep 13, 2020

...2 more at 4.

Receiving Yards 67 at Jacksonville Jaguars, Sep 13, 2020

Receptions

Receptions

55 vs. Cincinnati Bengals, Oct 18, 2020 44 at Houston Texans, Dec 06, 2020

2 at Buffalo Bills, Jan 09, 2021

4 vs. Houston Texans, Dec 20, 2020

SINGLE-GAME HIGHS - POSTSEASON: RUSHING/RECEIVING

Rush Attempts	21 at Buffalo Bills, Jan 09, 2021	Receiving Yards	6 at Buffalo Bills, Jan 09, 2021
Rushing Yards	78 at Buffalo Bills, Jan 09, 2021	Longest Receptions	6 at Buffalo Bills, Jan 09, 2021
Longest Runs	20 at Buffalo Bills, Jan 09, 2021	All-Purpose Yards	84 at Buffalo Bills, Jan 09, 2021
	12 at Buffalo Bills, Jan 09, 2021	Most TDs	1 at Buffalo Bills, Jan 09, 2021
	10 at Buffalo Bills, Jan 09, 2021		
Ruching The	1 at Buffalo Bills Jan 09, 2021		





U

RUNNING BACK

100-YARD RUSHING GAMES (3): REGULAR SEASON

DATE	TEAM	ATT.	YDS.	AVG.	LG	TD
09/20/20	VIKINGS	26	101	3.9	13	1
12/13/20	at Raiders	20	150	7.5	62t	2
01/03/21	JAGUARS	30	253	8.4	56	2

2020 GAME-BY-GAME REGULAR-SEASON STATISTICS (COLTS)

			RUSHING					RECEIVING						
DATE	OPPONENT	P/S	NO.	YDS.	AVG.	LG	TD	NO.	YDS.	AVG.	LG	TD	W/L	SCORE
09/13	at Jaguars	Р	9	22	2.4	9	0	6	67	11.2	35	0	L	20-27
09/20	Vikings	S	26	101	3.9	13	1	2	9	4.5	5	0	W	28-11
09/27	Jets	S	13	59	4.5	16	1	1	3	3.0	3	0	W	36-7
10/04	at Bears	S	17	68	4.0	16	0	1	11	11.0	11	0	W	19-11
10/11	at Browns	S	12	57	4.8	10	1	2	17	8.5	13	0	L	23-32
10/18	Bengals	S	12	60	5.0	21	0	4	55	13.8	22	0	W	31-27
11/01	at Lions	S	11	22	2.0	6	0	2	9	4.5	5	0	W	41-21
11/08	Ravens	S	6	27	4.5	11	1	2	7	3.5	5	0	L	10-24
11/12	at Titans	S	7	12	1.7	4	0	2	25	12.5	14	0	W	34-17
11/22	Packers	Р	22	90	4.1	18	0	4	24	6.0	9	0	W	34-31+
11/29	Titans					RES	SERVE/CC	OVID-19					L	26-45
12/06	at Texans	S	13	91	7.0	24	0	3	44	14.7	39t	1	W	26-20
12/13	at Raiders	S	20	150	7.5	62t	2	2	15	7.5	20	0	W	44-27
12/20	Texans	S	16	83	5.2	14	1	4	12	3.0	7	0	W	27-20
12/27	at Steelers	S	18	74	4.1	18	2	0	0	0.0	0	0	L	24-28
01/03	Jaguars	S	30	253	8.4	56	2	1	1	1.0	1	0	W	28-14
2020 TO	DTALS	15-13	232	1,169	5.0	62T	11	36	299	8.3	39T	1	11-5	
. Ovorti	mo													

2020 GAME-BY-GAME POSTSEASON STATISTICS (COLTS)

			RUSHING					RECEIVING						
DATE	OPPONENT	P/S	NO.	YDS.	AVG.	LG	TD	NO.	YDS.	AVG.	LG	TD	W/L	SCORE
01/09	at Bills	S	21	78	3.7	20	1	2	6	3.0	6	0	L	24-27
2020 TOTALS 1-1		21	78	3.7	20	1	2	6	3.0	6	0	0-1		



MARVELL **TELL I**II

CORNERBACK



MARVELL TELL III- SELECTED BY THE COLTS IN THE FIFTH ROUND (144TH OVERALL) OF THE 2019 NFL DRAFT.



6-2-195_{LBS} (2ND YEAR WITH THE COLTS) RORN- 8/2/96



COLLEGE:

4TH-AND-SHORT

- In his rookie season, he recorded 22 tackles (19 solo), five passes defensed, one forced fumble and four special teams stops in 13 games (one start).
- · Started the Tell the World Foundation, which aims to help professionals, families and communities take actions toward healthy eating choices and positive physical activity.

DOWN THE STRETCH

Bucket list: I want to go to every country in the world.

Pregame ritual: I need my music in my headphones. The music I choose is just based on how I am feeling that day.

Nicknames: Vell

Favorite food: Fruit

Strangest thing that you have eaten: Boba

What is the best advice you've ever gotten: It is not a loss, it's a lesson.

Mentor: My dad

Pet peeves: I don't like getting lied to.

Hidden talents: I am a pretty good fisher.

What is one thing you can't live without: Music

Karaoke song: Probably something by 50 Cent.

Favorite athlete growing up: Mike Vick. He is why I wore seven.

Hobbies outside of football: I like going to the movies and just relaxing with friends.





39 MARVELL TELL III

CORNERBACK



TELL THE WORLD FOUNDATION

Tell wants to encourage healthy eating and living for children. He established the Tell the World Foundation with the mission to help professionals, families and communities take actions toward healthy eating choices and positive physical activity. The motto for the foundation is simple and to the point: healthy eating, healthy living.

NFL HIGHLIGHTS

- . Opted out of the 2020 season.
- Appeared in 13 games (one start) in 2019 and had 22 tackles (19 solo), five passes defensed, one forced fumble and four special teams stops. In Week 9 at Pittsburgh, he totaled four solo tackles, one pass defensed and one forced fumble. In Week 11 vs. Jacksonville, he had a career-high five solo tackles and a career-high three passes defensed.

COLLEGE HIGHLIGHTS

- Played in 37 career games (29 starts) at USC (2015-18) and recorded 221 tackles (127 solo), 5.5 tackles for loss, 1.0 sack, 18 passes defensed, five interceptions (one returned for a touchdown), one forced fumble, one fumble recovery and one blocked kick.
- As a team captain his senior year, he appeared in 10 games and tallied 57 tackles (39 solo), 1.0 tackle for loss, six passes defensed, one interception, one forced fumble and one blocked kick. He was as All-Pac-12 honorable mention selection. Earned Pac-12 Special Teams Player of the Week honors after totaling four tackles, 1.0 tackle for loss, one interception and a blocked field goal at Arizona.
- In 2017, he was named an All-Pac-12 first-team choice after he started all 14 games for the Trojans and finished third on the team in tackles with 85 (42 solo) and added 2.5 tackles for loss, 1.0 sack, five passes defensed, three interceptions (one returned for a touchdown) and one fumble recovery.
- As a sophomore, he started all 13 games and recorded 43 tackles (27 solo), 2.0 tackles for loss, three passes defensed and one interception.
- In 2015, he played in 10 games (two starts) and tallied 36 tackles (19 solo), 1.0 tackle for loss and four passes defensed.

FOLLOWING IN HIS FATHER'S FOOTSTEPS

Tell obviously wants to have a successful NFL career, but he took the steps in college to help with his life after football. His father worked in the real estate business growing up and Tell took an interest in it as well. "I just love the idea of owning land," Tell said. Tell took that interest to the next step and did a summer internship with Westar Associates in Costa Mesa, Calif. "It was a great opportunity. I learned a lot from those guys." He also likes that the real estate business will always be around. "A lot of jobs are here one day and gone the next, but as long as we are alive and breathing there will be land."

PERSONAL

- · Attended Crespi High School in Encino, Calif.
- Was named to the 2014 PrepStar All-American Dream Team, USA Today All-California, Cal-Hi Sports All-State second-team, Orange County Register Fab 15 first-team, Tacoma News Tribune Western 100, All-CIF Pac 5 Division and Los Angeles Daily News All-Area secondteam in his senior year as he played both safety and wide receiver.
- Tallied 54 tackles, 5.0 tackles for loss, eight passes defensed and one interception on defense and complied 15 receptions for 251 yards and three touchdowns on offense his senior year.
- As a junior, he made 41 tackles, two interceptions and two passes defensed on defense and 15 receptions for 253 yards and three touchdowns at receiver. He was named to the Cal-Hi Sports All-State Junior secondteam.
- Recorded 52 tackles and one interception as a sophomore.
- Participated in the NFL's My Cause My Cleats initiative and represented Ascent 121 (2019).
- . Participated in the 2019 Lids for Kids event.
- Majored in real estate development at USC.
- · A native of Pasadena, Calif.



39 MARVELL TELL III



	7/0	MARV	/ELL	TE	ELI	L	II'S	- NF	EL I	REG	SULA	AR :	SEA	SC	N	ST	ΑT	IS ⁻	TICS	3				R		
							T/	ACKLE	S			II	ITERC	EPT	IONS	3	FU	МВ	LES			ST			MIS	3C
DATE	TEAM	GP	GS	TK	S	Α	TFL	YDS	SK	YDS	QBH	NO	YDS	LG	TD	PD	FF	FR	YDS	TK	S	Α	FF	FR	S	Α
2019	Colts	13	1	22	19	3	0	0	0.0	0.0	0	0	0	0	0	5	1	0	0	4	4	0	0	0	0	0
2020	Colts	0	0	0	0	0	0	0	0.0	0.0	0	0	0	0	0	0	0	0	0	0	0	0	0	0	0	0
TOTAL	S	13	1	22	19	3	0	0	0.0	0.0	0	0	0	0	0	5	1	0	0	4	4	0	0	0	0	0

		M	IARVE	LL	Т	Εl	L II	ľS -	N	FL P	osī	ΓSΕ	AS	NC	ST	AT	IS	TIC	cs							
							T.	ACKLE	S			II	ITERC	EPT	IONS	3	FU	MB	LES			ST			MIS	SC
DATE	TEAM	GP	GS	TK	S	Α	TFL	YDS	SK	YDS	QBH	NO	YDS	LG	TD	PD	FF	FR	YDS	TK	S	Α	FF	FR	S	Α
2020	Colts	0	0	0	0	0	0	0	0.0	0.0	0	0	0	0	0	0	0	0	0	0	0	0	0	0	0	0
TOTAL	S	0	0	0	0	0	0	0	0.0	0.0	0	0	0	0	0	0	0	0	0	0	0	0	0	0	0	0

SINGLE-GAME HIGHS: DEFENSIVE

Total Tackles 5 vs. Jacksonville Jaguars, Nov 17, 2019 4 at Houston Texans, Nov 21, 2019

...1 more at 4.

Passes Defensed 3 vs. Jacksonville Jaguars, Nov 17, 2019 1 vs. Miami Dolphins, Nov 10, 2019 ...1 more at 1. Forced Fumbles 1 at Pittsburgh Steelers, Nov 03, 2019
Special Teams Tackles 2 at Jacksonville Jaguars, Dec 29, 2019
1 at Tampa Bay Buccaneers, Dec 08, 2019

...1 more at 1.

2019 GAME-BY-GAME REGULAR-SEASON STATISTICS (COLTS)

						T/	ACKL	ES			l II	NTERC	EPT	IONS	3	FU	MBI	LES		. :	ST			MIS	C		
DATE	OPPONENT	P/S	TK	S	Α	SK	YDS	TFL	YDS	QBH	NO	YDS	LG	TD	PD	FF	FR	YDS	ΤK	S	Α	FF	FR	S	Α	W/L	SCORE
09/08	at Chargers										(ON INA	CTIV	E LIS	T											L	24-30+
09/15	at Titans											IΝΑ	.CTI\	/E												W	19-17
09/22	Falcons											IΝΑ	.CTI\	/E												W	27-24
09/29	Raiders	P	0	0	0	0.0	0.0	0	0	0	(0 (0	0	0	0	0	0	0	0	0	0	0	0	0	L	24-31
10/06	at Chiefs	Р	0	0	0	0.0	0.0	0	0	0	(0 (0	0	0	0	0	0	0	0	0	0	0	0	0	W	19-13
10/20	Texans	Р	0	0	0	0.0	0.0	0	0	0	(0 (0	0	0	0	0	0	1	1	0	0	0	0	0	W	30-23
10/27	Broncos	P	3	2	1	0.0	0.0	0	0	0	(0 (0	0	0	0	0	0	0	0	0	0	0	0	0	W	15-13
11/03	at Steelers	Р	4	4	0	0.0	0.0	0	0	0	(0 (0	0	1	1	0	0	0	0	0	0	0	0	0	L	24-26
11/10	Dolphins	Р	3	2	1	0.0	0.0	0	0	0	(0 (0	0	1	0	0	0	0	0	0	0	0	0	0	L	12-16
11/17	Jaguars	S	5	5	0	0.0	0.0	0	0	0	(0 (0	0	3	0	0	0	0	0	0	0	0	0	0	W	33-13
11/21	at Texans	Р	4	4	0	0.0	0.0	0	0	0	(0 (0	0	0	0	0	0	0	0	0	0	0	0	0	L	17-20
12/01	Titans	P	0	0	0	0.0	0.0	0	0	0	(0 (0	0	0	0	0	0	0	0	0	0	0	0	0	L	17-31
12/08	at Buccaneers	Р	0	0	0	0.0	0.0	0	0	0	(0 (0	0	0	0	0	0	1	1	0	0	0	0	0	L	35-38
12/16	at Saints	Р	2	1	1	0.0	0.0	0	0	0	(0 (0	0	0	0	0	0	0	0	0	0	0	0	0	L	7-34
12/22	Panthers	Р	0	0	0	0.0	0.0	0	0	0	(0 (0	0	0	0	0	0	0	0	0	0	0	0	0	W	38-6
12/29	at Jaguars	Р	1	1	0	0.0	0.0	0	0	0	(0	0	0	0	0	0	0	2	2	0	0	0	0	0	L	20-38
2019 TO	OTALS	13-1	22	19	3	0.0	0.0	0	0	0	(0	0	0	5	1	0	0	4	4	0	0	0	0	0	7-9	

+ - Overtime



39 MARVELL TELL III



2020 GAME-BY-GAME REGULAR-SEASON STATISTICS (COLTS)

					T/	ACKLI	ES			INT	FERCE	PTIO	NS	FU	IMBLI	ES		S	T		MIS	C		
DATE	OPPONENT	P/S	TK S	Α	SK '	YDS	TFL Y	DS 0	ΩВН	NO	YDS I	G TI) PD	FF	FR Y	'DS	ΤK	S	A FE	FR	S	Α	W/L	SCORE
09/13	at Jaguars							RE	ESER'	VE/OF	T-OUT	[HIDI	IN R	EP0	RTS]								L	20-27
09/20	Vikings							RE	ESER'	VE/OF	T-OUT	[HIDI	IN R	EP0	RTS]								W	28-11
09/27	Jets							RE	ESER'	VE/OF	T-OUT	[HIDI	IN R	EP0	RTS]								W	36-7
10/04	at Bears							RE	ESER'	VE/OF	T-OUT	[HIDI	IN R	EP0	RTS]								W	19-11
10/11	at Browns							RE	ESER'	VE/OF	T-OUT	[HIDI	IN R	EP0	RTS]								L	23-32
10/18	Bengals							RE	ESER'	VE/OF	T-OUT	[HIDI	IN R	EP0	RTS]								W	31-27
11/01	at Lions							RE	ESER'	VE/OF	T-OUT	[HIDI	IN R	EP0	RTS]								W	41-21
11/08	Ravens							RE	ESER'	VE/OF	T-OUT	[HIDI	IN R	EP0	RTS]								L	10-24
11/12	at Titans							RE	ESER'	VE/OF	T-OUT	[HIDI	IN R	EP0	RTS]								W	34-17
11/22	Packers							RE	ESER'	VE/OF	T-OUT	[HIDI	IN R	EP0	RTS]								W	34-31+
11/29	Titans							RE	ESER'	VE/OF	T-OUT	[HIDI	IN R	EP0	RTS]								L	26-45
12/06	at Texans							RE	ESER'	VE/OF	T-OUT	[HIDI	IN R	EP0	RTS]								W	26-20
12/13	at Raiders							RE	ESER'	VE/OF	T-OUT	[HIDI	IN R	EP0	RTS]								W	44-27
12/20	Texans							RE	ESER'	VE/OF	T-OUT	[HIDI	IN R	EP0	RTS]								W	27-20
12/27	at Steelers							RE	ESER'	VE/OF	T-OUT	[HIDI	IN R	EP0	RTS]								L	24-28
01/03	Jaguars							RE	ESER'	VE/OF	T-OUT	[HIDI	IN R	EP0	RTS]								W	28-14
2020 TO	TALS		0.0	n	n n	0.0	n	n	n	n	n	n	n n	n	n	n	n	0 (n r	ı n	n	n	11-5	

^{⊥ -} Overtime

2020 GAME-BY-GAME POSTSEASON STATISTICS (COLTS)

					- 1	ACKL	ES.			l II	HEKU	EPI	IUN	S	FU	MR	LES			SI			MIS	i U		
DATE	OPPONENT	P/S	TK	S A	SK	YDS	TFL	YDS	QBH	NO	YDS	LG	TD	PD	FF	FR	YDS	TK	S	Α	FF	FR	S	Α	W/L	SCORE
01/09	at Bills								RESEF	RVE/0	OPT-OI	JT [H	IIDE	IN RI	POF	RTS]								П	L	24-27
2020 TO	TALS		0	0 0	0.0	0.0	0	0	0	0	0	0	0	0	0	0	0	0	0	0	0	0	0	0	0-1	



TACKLE

U

SAM TEVI: SIGNED BY THE COLTS AS AN UNRESTRICTED FREE AGENT ON MARCH 24, 2021.



6-5 • 300 LBS

NFL EXP: 5
(IST YEAR WITH THE COLTS)

BORN: 11/15/94



4TH-AND-SHORT

- In his first four seasons, he saw action in 58 games (44 starts).
- Started all 14 games at left tackle in 2020 with LAC.
- His cousin, Will Tukuafu, spent time in the NFL with the 49ers (2011-13) and Seahawks (2014-16).
- · A self-taught ukulele player.
- Full first name is Samiuela.

FAMILY TIES

Growing up in Euless, Texas, Tevi didn't have much time to himself. He grew up with seven siblings — five sisters and two brothers and is the fourth oldest. Although he was the only one in his immediate family to make it to the NFL, his cousin, Will Tukuafu, played fullback with the 49ers (2011-13) and Seahawks (2014-16) and appeared in Super Bowl LXVII.



U

NFL HIGHLIGHTS

- Has played in 58 career games (44 starts) in four seasons (2017-20) with the Los Angeles Chargers. He also started two postseason contests.
- In 2020, he started all 14 games he appeared in at left tackle. He protected Justin Herbert, who won Associated Press Offensive Rookie of the Year after he set NFL rookie records in passing touchdowns (31) and completions (396).
- Started all 14 games he competed in at right tackle in 2019. In Week 10 at Oakland, he helped pave the way for Melvin Gordon III, who recorded 108 rushing yards. In a Week 14 win at Jacksonville, he was part of an offensive line that helped the offense rack up 525 total net yards, including 195 yards rushing.
- In 2018, he saw action in a single-season career-high 16 games (15 starts), with 14 starts coming at right tackle and one at left tackle. He also started two postseason contests at right tackle. He blocked for Philip Rivers, who passed Fran Tarkenton for the sixth-most touchdown passes and John Elway for the eighth-most passing yards in NFL history during the season. He also paved the way for Gordon III to tally 120-plus scrimmage yards and one touchdown in five consecutive games, which was the longest streak by an NFL player since 2007.
- As a rookie in 2017, he appeared in 14 games (one start). In Week 16 at the New York Jets, he made his first career start at left tackle.

COLLEGE HIGHLIGHTS

- Competed in 48 games (24 starts) at Utah (2013-16). He finished his career with 13 starts at left tackle and 11 at right tackle.
- As a senior, he started 11 games at right tackle. He blocked for running back Joe Williams, who set the school record for the most rushing yards per game (156.3).
- In 2015, he started all 13 games at left tackle. He protected quarterback Travis Wilson, who finished the season with 2,095 passing yards and 13 passing touchdowns.
- As a sophomore, he moved to offensive line and appeared in 13 games on special teams, including three on offense.
- In 2013, he played in 11 games on special teams and as a defensive lineman and recorded nine tackles, 2.0 tackles for loss and 1.0 sack.

PERSONAL

- Attended Trinity High School in Euless, Texas.
- Earned first team all-district honors in 2011 and 2012.
- As a senior defensive lineman, he registered 56 tackles, 8.0 tackles for loss and 3.0 sacks.
- He also lettered in track and basketball.
- Competed in the East-West Shrine Bowl following his senior season.
- Majored in sociology.
- · He is a self-taught ukulele player.
- His cousin, Will Tukuafu, spent time in the NFL with the 49ers (2011-13) and Seahawks (2014-16).
- Full first name is Samiuela.
- Last name is pronounced teh-VEE.
- · A native of Euless, Texas.

ADDITIONAL TRANSACTIONS

 Selected by the Los Angeles Chargers in the sixth round (190th overall) of the 2017 NFL Draft.



SAM TEVI'S - NFL REGULAR SEASON STATISTICS DATE TEAM GP GS 2017 Chargers 2018 Chargers 16 15 2019 Chargers 14 14 2020 14 Chargers 14 TOTALS 58 44

	The same		SAM	TEVI'S - NFL POSTSEASON STATISTICS
DATE	TEAM	GP	GS	
2018	Chargers	2	2	
TOTAL	S	2	2	

2017 GAME-BY-GAME REGULAR-SEASON STATISTICS (CHARGERS)

			`		
DATE	OPPONENT	P/S		W/L	SCORE
09/11	at Broncos		ON INACTIVE LIST	L	21-24
09/17	Dolphins		ON INACTIVE LIST	L	17-19
09/24	Chiefs	Р		L	10-24
10/01	Eagles	Р		L	24-26
10/08	at Giants	Р		W	27-22
10/15	at Raiders	Р		W	17-16
10/22	Broncos	Р		W	21-0
10/29	at Patriots	Р		L	13-21
11/12	at Jaguars	Р		L	17-20+
11/19	Bills	Р		W	54-24
11/23	at Cowboys	Р		W	28-6
12/03	Browns	Р		W	19-10
12/10	Washington	Р		W	30-13
12/16	at Chiefs	Р		L	13-30
12/24	at Jets	S		W	14-7
12/31	Raiders	P		W	30-10
2017 T	DTALS	14-1		9-7	

+ - Overtime

2018 GAME-BY-GAME REGULAR-SEASON STATISTICS (CHARGERS)

DATE	OPPONENT	P/S	W/L	S
09/09	Chiefs	Р		2
09/16	at Bills	S	W	3
09/23	at Rams	S	L	2
09/30	49ers	S	W	2
10/07	Raiders	S	W	2
10/14	at Browns	S	W	3
10/21	Titans	S	W	2
11/04	at Seahawks	S	W	2
11/11	at Raiders	S	W	:
11/18	Broncos	S	L	2
11/25	Cardinals	S	W	4
12/02	at Steelers	S	W	3
12/09	Bengals	S	W	2
12/13	at Chiefs	S	W	2
12/22	Ravens	S	L	1
12/30	at Broncos	S	W	2
2018 TO	OTALS	16-15	12-4	



2019 GAME-BY-GAME REGULAR-SEASON STATISTICS (CHARGERS)

DATE	OPPONENT	P/S		W/L	SCORE
09/08	Colts	S		W	30-24+
09/15	at Lions	S		L	10-13
09/22	Texans	S		L	20-27
09/29	at Dolphins	S		W	30-10
10/06	Broncos	S		L	13-20
10/13	Steelers	S		L	17-24
10/20	at Titans	S		L	20-23
10/27	at Bears	S		W	17-16
11/03	Packers	S		W	26-11
11/07	at Raiders		INACTIVE	L	24-26
11/18	Chiefs		INACTIVE	L	17-24
12/01	at Broncos	S		L	20-23
12/08	at Jaguars	S		W	45-10
12/15	Vikings	S		L	10-39
12/22	Raiders	S		L	17-24
12/29	at Chiefs	S		L	21-31
2019 TO	OTALS	14-14		5-11	
+ - Overti	me				

2020 GAME-BY-GAME REGULAR-SEASON STATISTICS (CHARGERS)

DATE	OPPONENT	P/S		W/L	SCORE
09/13	at Bengals	S		W	16-13
09/20	Chiefs	S		L	20-23+
09/27	Panthers	S		L	16-21
10/04	at Buccaneers	S		L	31-38
10/12	at Saints	S		L	27-30+
10/25	Jaguars	S		W	39-29
11/01	at Broncos	S		L	30-31
11/08	Raiders	S		L	26-31
11/15	at Dolphins	S		L	21-29
11/22	Jets	S		W	34-28
11/29	at Bills	S		L	17-27
12/06	Patriots		INACTIVE	L	0-45
12/13	Falcons	S		W	20-17
12/17	at Raiders	S		W	30-27+
12/27	Broncos	S		W	19-16
01/03	at Chiefs		ON INACTIVE LIST	W	38-21
2020 TO	OTALS	14-14		7-9	
+ - Overti	me				

2018 GAME-BY-GAME POSTSEASON STATISTICS (CHARGERS)

DATE	OPPONENT	P/S	l w	V/L	SC
01/06	at Ravens	S	\ \	W	23
01/13	at Patriots	S		L	28
2018 TO	DTALS	2-2	1	1-1	

TIGHT END

JORDAN THOMAS: SIGNED BY THE COLTS TO A RESERVE/FUTURE CONTRACT ON JANUARY 5, 2021.



6-5 · 260 LBS (IST YEAR WITH THE COLTS) RORN- 8/2/96



COLLEGE:

4TH-AND-SHORT

- In his first three seasons, he registered 22 receptions for 226 yards and five touchdowns in 27 games (12 starts) with New England (2020), Arizona (2020) and Houston (2018-19).
- Played both tight end and wide receiver at Mississippi State.
- Began his collegiate career at East Central (Miss.) Community College before transferring to Mississippi State after the 2015 season.

DOWN THE STRETCH

What is on your bucket list: To travel somewhere out of the country

Do you have any nicknames: JT

What is the best advice you've been given: Use adversity as an opportunity. Every loss leads to an opportunity, and every adversity leads to new possibilities.

Who is your mentor: My dad

What is your favorite food: My mom's red beans and rice

What is your favorite movie: "Step Brothers"

What is one thing you can't live without: Apple

Who was your favorite athlete growing up: Derek

What are your hobbies off the field: Golf





U

TIGHT END

NFL HIGHLIGHTS

- Has played in 27 career games (12 starts) in his time with the New England Patriots (2020), Arizona Cardinals (2020) and Houston Texans (2018-19) and has compiled 22 receptions for 226 yards and five touchdowns. He has also appeared in three postseason contests (one start) and caught one pass for seven yards.
- In 2020, he appeared in six total games with New England and Arizona and tallied one reception for a three-yard touchdown.
- Saw action in five games (two starts) in 2019 with Houston and recorded one reception for eight yards.
- In 2018, he competed in a single-season career-high 16 games (10 starts) and registered single-season career highs in receptions (20), receiving yards (215) and touchdowns (four). In Week 3 against the New York Giants, he had a single-game career-high 53 receiving yards on two receptions.

COLLEGE HIGHLIGHTS

- Appeared in 25 games (five starts) at Mississippi State at both tight end and wide receiver after transferring from East Central (Miss.) Community College and tallied 31 receptions for 311 yards and four touchdowns.
- As a senior, he competed in 13 games (five starts) and was the team's third-leading receiver with 22 receptions for 263 yards and three touchdowns.
- In 2016, he appeared in 12 games and recorded nine receptions for 48 yards and one touchdown.
- As a sophomore at East Central Community College, he competed in seven games and accumulated 16 receptions for 207 yards and three touchdowns.
- In 2014, he had 16 receptions for 138 yards and one touchdown. He also saw action at defensive end and offensive tackle.

PERSONAL

- Attended Sumrall (Miss.) High School.
- Also played basketball at East Central Community College.
- Rated as the No. 1 junior college tight end recruit by 247Sports and Scout.
- Was selected to play in the 2018 East-West Shrine Bowl.
- Majored in interdisciplinary studies.
- A native of Sumrall, Miss.

ADDITIONAL TRANSACTIONS

- Waived by the New England Patriots on December 30, 2020.
- Claimed by the Patriots off waivers from Arizona on November 10, 2020.
- · Waived by the Arizona Cardinals on November 7, 2020.
- Signed to the Arizona active roster from the practice squad on September 22, 2020.
- Signed to the Cardinals practice squad on September 21, 2020.
- Signed to the Arizona active roster from the practice squad on September 19, 2020.
- Signed to the Cardinals practice squad on September 8, 2020.
- Waived by the Houston Texans on September 5, 2020.
- Selected by the Texans in the sixth round (211th overall) of the 2018 NFL Draft.

REGULAR SEASON COMPARISON: RECEIVING - CAROLINA PANTHERS

DATE OPP	W/L GP/GS	REC	YDS.	AVG.	TD	LG	TGTS	YAC
10/4/20 ARZ @ CAR	Ľ P	1	3	3.0	1	3t	1	0
TOTALS	0/1 1/0	1	3	3.0	1	3t	1	0

		JORE	AN T	HOMA	S' - NFL	REGU	LAR S	EASC	N STA	TISTICS	3			
	RECEIVING RUSHING													
DATE	TEAM	GP	GS	NO.	YDS.	AVG.	LG	TD	NO.	YDS.	AVG.	LG	TD	
2018	Texans	16	10	20	215	10.8	39	4	0	0	0.0	0	0	
2019	Texans	5	2	1	8	8.0	8	0	0	0	0.0	0	0	
2020	Cardinals	5	0	1	3	3.0	3t	1	0	0	0.0	0	0	
TOTAL	S	26	12	22	226	10.3	39	5	0	0	0.0	0	0	





TIGHT END

		JO	RDAN	NOHT I	//AS' - N	IFL POS	STSEA	SON	STATIS	STICS			
	RECEIVING RUSHING												
DATE	TEAM	GP	GS	NO.	YDS.	AVG.	LG	TD	NO.	YDS.	AVG.	LG	TD
2018	Texans	1	1	0	0	0.0	0	0	0	0	0.0	0	0
2019	Texans	2	0	1	7	7.0	7	0	0	0	0.0	0	0
TOTAL	S	3	1	1	7	7.0	7	0	0	0	0.0	0	0

		JORDA	NOHT N	IAS' - NF	EL REC	GULAR	R SEAS	ON ST	ATISTIC	cs		
			KICKOFF	RETURNS					PUNT RETU	IRNS		
DATE	TEAM	RET.	YDS.	AVG.	LG	TD	NO.	FC	YDS.	AVG.	LG	TD
2018	Texans	0	0	0.0	0	0	0	0	0	0.0	0	0
2019	Texans	0	0	0.0	0	0	0	0	0	0.0	0	0
2020	Cardinals	0	0	0.0	0	0	0	0	0	0.0	0	0
TOTAL	S	0	0	0.0	0	0	0	0	0	0.0	0	0

		JORE	OAN TH	OMAS' -	NFL F	POSTS	EASON	STAT	ISTICS			
			KICKOFF	RETURNS					PUNT RETU	IRNS		
DATE	TEAM	RET.	YDS.	AVG.	LG	TD	NO.	FC	YDS.	AVG.	LG	TD
2018	Texans	0	0	0.0	0	0	0	0	0	0.0	0	0
2019	Texans	0	0	0.0	0	0	0	0	0	0.0	0	0
TOTAL	S	0	0	0.0	0	0	0	0	0	0.0	0	0

SINGLE-GAME HIGHS: RECEIVING

Receptions	4 vs. Indianapolis Colts, Dec 09, 2018	Receiving TDs	2 vs. Miami Dolphins, Oct 25, 2018
	1 more at 4.		1 at Carolina Panthers, Oct 04, 2020
Receiving Yards	53 vs. New York Giants, Sep 23, 2018		2 more at 1.

32 vs. Cleveland Browns. Dec 02, 2018 All-Purpose Yards 53 vs. New York Giants. Sep 23, 2018 31 vs. Indianapolis Colts. Dec 09, 2018 32 vs. Cleveland Browns. Dec 02, 2018

Longest Receptions 39 vs. New York Giants, Sep 23, 2018 31 vs. Indianapolis Colts, Dec 09, 2018 2 vs. Miami Dolphins, Oct 25, 2018 27 at New England Patriots, Sep 09, 2018 Most TDs 15 vs. Cleveland Browns, Dec 02, 2018 1 at Carolina Panthers, Oct 04, 2020

...2 more at 1.

SINGLE-GAME HIGHS - POSTSEASON: RECEIVING

Receptions 1 at Kansas City Chiefs, Jan 12, 2020 Longest Receptions 7 at Kansas City Chiefs, Jan 12, 2020 **Receiving Yards** 7 at Kansas City Chiefs, Jan 12, 2020 All-Purpose Yards 7 at Kansas City Chiefs, Jan 12, 2020

2018 GAME-BY-GAME REGULAR-SEASON STATISTICS (TEXANS)

				REC	EIVING				RUS	SHING				
DATE	OPPONENT	P/S	NO.	YDS.	AVG.	LG	TD	NO.	YDS.	AVG.	LG	TD	W/L	SCORE
09/09	at Patriots	Р	1	27	27.0	27	0	0	0	0.0	0	0	L	20-27
09/16	at Titans	S	0	0	0.0	0	0	0	0	0.0	0	0	L	17-20
09/23	Giants	S	2	53	26.5	39	0	0	0	0.0	0	0	L	22-27
09/30	at Colts	S	0	0	0.0	0	0	0	0	0.0	0	0	W	37-34+
10/07	Cowboys	Р	1	11	11.0	11	0	0	0	0.0	0	0	W	19-16+
10/14	Bills	S	0	0	0.0	0	0	0	0	0.0	0	0	W	20-13
10/21	at Jaguars	S	0	0	0.0	0	0	0	0	0.0	0	0	W	20-7
10/25	Dolphins	S	4	29	7.3	13t	2	0	0	0.0	0	0	W	42-23
11/04	at Broncos	S	1	7	7.0	7t	1	0	0	0.0	0	0	W	19-17
11/18	at Washington	S	1	11	11.0	11	0	0	0	0.0	0	0	W	23-21
11/26	Titans	S	1	6	6.0	6	0	0	0	0.0	0	0	W	34-17
12/02	Browns	P	3	32	10.7	15	1	0	0	0.0	0	0	W	29-13
12/09	Colts	S	4	31	7.8	14	0	0	0	0.0	0	0	L	21-24
12/15	at Jets	P	1	2	2.0	2	0	0	0	0.0	0	0	W	29-22
12/23	at Eagles	Р	0	0	0.0	0	0	0	0	0.0	0	0	L	30-32
12/30	Jaguars	P	1	6	6.0	6	0	0	0	0.0	0	0	W	20-3
2018 T	OTALS	16-10	20	215	10.8	39	4	0	0	0.0	0	0	11-5	



+ - Overtime



2019 GAME-BY-GAME REGULAR-SEASON STATISTICS (TEXANS)

				RECI	EIVING				RUS	SHING				
DATE	OPPONENT	P/S	NO.	YDS.	AVG.	LG	TD	NO.	YDS.	AVG.	LG	TD	W/L	SCORE
09/09	at Saints					IN	JURED RE	SERVE					L	28-30
09/15	Jaguars					IN.	JURED RE	SERVE					W	13-12
09/22	at Chargers					IN.	JURED RE	SERVE					W	27-20
09/29	Panthers					IN.	JURED RE	SERVE					L	10-16
10/06	Falcons					IN.	JURED RE	SERVE					W	53-32
10/13	at Chiefs					IN.	JURED RE	SERVE					W	31-24
10/20	at Colts					IN.	JURED RE	SERVE					L	23-30
10/27	Raiders					IN.	JURED RE	SERVE					W	27-24
11/03	at Jaguars					IN.	JURED RE	SERVE					W	26-3
11/17	at Ravens					IN.	JURED RE	SERVE					L	7-41
11/21	Colts	Р	0	0	0.0	0	0	0	0	0.0	0	0	W	20-17
12/01	Patriots	S	0	0	0.0	0	0	0	0	0.0	0	0	W	28-22
12/08	Broncos	Р	0	0	0.0	0	0	0	0	0.0	0	0	L	24-38
12/15	at Titans	Р	0	0	0.0	0	0	0	0	0.0	0	0	W	24-21
12/21 at Buccaneers ON INACTIVE LIST									W	23-20				
12/29	Titans	S	1	8	8.0	8	0	0	0	0.0	0	0	L	14-35
2019 T	DTALS	5-2	1	8	8.0	8	0	0	0	0.0	0	0	10-6	

2020 GAME-BY-GAME REGULAR-SEASON STATISTICS (CARDINALS)

			RECEIVING RUSHING											
DATE	OPPONENT	P/S	NO.	YDS.	AVG.	LG	TD	NO.	YDS.	AVG.	LG	TD	W/L	SCORE
09/13	at 49ers					PF	RACTICE S	GAUD					W	24-20
09/20	Washington	P	0	0	0.0	0	0	0	0	0.0	0	0	W	30-15
09/27	Lions	P	0	0	0.0	0	0	0	0	0.0	0	0	L	23-26
10/04	at Panthers	Р	1	3	3.0	3t	1	0	0	0.0	0	0	L	21-31
10/11	at Jets					10	INACTI\	/E LIST					W	30-10
10/19	at Cowboys	P	0	0	0.0	0	0	0	0	0.0	0	0	W	38-10
10/25	Seahawks			ON INACTIVE LIST										37-34+
11/08	Dolphins			NOT ON ROSTER										31-34
11/15	Bills			NOT ON ROSTER										32-30
11/19	at Seahawks					N	OT ON RO	OSTER					L	21-28
11/29	at Patriots					N	OT ON RO	OSTER					L	17-20
12/06	Rams					N	OT ON RO	OSTER					L	28-38
12/13	at Giants					N	OT ON RO	OSTER					W	26-7
12/20	Eagles											W	33-26	
12/26	49ers		NOT ON ROSTER									L	12-20	
01/03 at Rams NOT ON ROSTER L										L	7-18			
2020 TO	DTALS	4-0	1	3	3.0	3T	1	0	0	0.0	0	0	8-8	

^{+ -} Overtime

2018 GAME-BY-GAME POSTSEASON STATISTICS (TEXANS)

				REC	EIVING				RUS	SHING				
DATE	OPPONENT	P/S	NO.	YDS.	AVG.	LG	TD	NO.	YDS.	AVG.	LG	TD	W/L	SCORE
01/05	Colts	S	0	0	0.0	0	0	0	0	0.0	0	0	L	7-21
2018 T	DTALS	1-1	0	0	0.0	0	0	0	0	0.0	0	0	0-1	

2019 GAME-BY-GAME POSTSEASON STATISTICS (TEXANS)

				REC	EIVING				RUS	SHING				
DATE	OPPONENT	P/S	NO.	YDS.	AVG.	LG	TD	NO.	YDS.	AVG.	LG	TD	W/L	SCORE
01/04	Bills	Р	0	0	0.0	0	0	0	0	0.0	0	0	W	22-19+
01/12	at Chiefs	Р	1	7	7.0	7	0	0	0	0.0	0	0	L	31-51
2019 T	OTALS	2-0	1	7	7.0	7	0	0	0	0.0	0	0	1-1	

^{+ -} Overtime





NOAH **TOGIAI**

NOAH TOGIAI: CLAIMED BY THE COLTS OFF WAIVERS FROM PHILADELPHIA ON SEPTEMBER 6, 2020.



6-4 · 244 LBS (2ND YEAR WITH THE COLTS) BORN: 7/6/97



4TH-AND-SHORT

- In his rookie season, he competed in four games with the Colts.
- Only the sixth tight end in Oregon State history to eclipse 1.000 career receiving
- In 2017, he earned Second Team All-Pac-12 honors.
- · Ranked a higher basketball recruit than football by ESPN.

DOWN THE STRETCH

Do you have any pets: I have two dogs, Uluaki and Ari

Do you have any nicknames: My parents call me Booboo.

What is the best advice you've been given: Always be yourself, be kind to others, work hard, have perseverance and have patience in anything that vou do.

Who is your mentor: My mom, dad, my brothers, my grandparents, my position coach from college.

What is your favorite food: Anything my mom or grandma cooks

What are your pet peeves People who wear shoes in other people's houses, unless being told they can.

What is one thing you can't live without: My family and my dogs

Who was your favorite athlete growing up: Carmelo Anthony

What are your hobbies off the field: Basketball and hanging out with my dogs



86 NOAH TOGIAI

TIGHT END

(Tong-EE-eye



Excelling at both football and basketball in high school, Togiai had his options at programs in either sport. He was a three-star recruit in both sports, and was ranked higher as a basketball player by ESPN. Togiai was offered both a football and basketball scholarship from Oregon State, and eventually accepted the football one

and still walked on to the basketball team. He made the basketball team's active roster, before deciding academics and handling two sports was too tough of a balance and deciding to focus on football.



NFL HIGHLIGHTS

. In 2020, he appeared in four games with the Colts.

COLLEGE HIGHLIGHTS

- Appeared in 44 games (37 starts) at Oregon State (2015-19) and recorded 102 receptions for 1,048 yards and 10 touchdowns. He became only the sixth tight end in school history to surpass 1,000 career receiving yards.
- In 2019, he earned All-Pac-12 honorable mention honors after he saw action in 12 games (11 starts) and tallied 44 receptions for 406 yards and three touchdowns. He tallied at least one reception in every game.
- As a redshirt junior, he started nine games and accumulated 10 receptions for 77 yards and three touchdowns.
- In 2017, he earned Second Team All-Pac-12 honors after he started 11 games and totaled 34 receptions for 461 yards and two touchdowns.
- As a sophomore, he saw action in two games and tallied four receptions for 31 yards and one touchdown.
- In 2015, he played in 10 games (five starts) and accumulated 10 receptions for 73 yards and one touchdown. He was one of four Oregon State true freshmen to play in 2015.

PERSONAL

- Attended Hunter High School in West Valley City, Utah and recorded 92 receptions for 1,496 yards and 14 touchdowns during his career.
- Rated the No. 1 tight end in Utah and the No. 39 tight end in the nation by Scout.
- Earned Second Team 5A honors as a junior.
- Also played basketball and averaged 22 points and 6.8 rebounds as a junior.
 - Majored in sociology.
- Participated in the NFL's My Cause My Cleats initiative and represented the National Breast Cancer Foundation (2020).
- Last name is pronounced Tong-EE-eye.
- . A native of West Valley City, Utah.

ADDITIONAL TRANSACTIONS

- Waived by Philadelphia on September 5, 2020.
- Signed by the Eagles as an undrafted free agent on April 26, 2020.

0.5		NO	AH TC	GIAI'S	- NFL F	REGULA	AR SE	ASON	STAT	STICS				
	RECEIVING RUSHING													
DATE	TEAM	GP	GS	NO.	YDS.	AVG.	LG	TD	NO.	YDS.	AVG.	LG	TD	
2020	Colts	4	0	0	0	0.0	0	0	0	0	0.0	0	0	
TOTAL	S	4	0	0	0	0.0	0	0	0	0	0.0	0	0	



86 NOAH TOGIAI



		٨	IOAH	TOGIA	I'S - NF	L POST	SEAS	ON S	TATIST	TICS				
	RECEIVING RUSHING													
DATE	TEAM	GP	GS	NO.	YDS.	AVG.	LG	TD	NO.	YDS.	AVG.	LG	TD	
2020	Colts	0	0	0	0	0	0	0.0	0	0				
TOTAL	e e	0	0	0	0	0.0	0	0	0	0	0.0	0		

		NOAH	TOGIA	'S - NFL	. REGI	JLAR S	SEASO	N STA	TISTICS	3		
			KICKOFF	RETURNS					PUNT RETU	IRNS		
DATE	TEAM	RET.	YDS.	AVG.	LG	TD	NO.	FC	YDS.	AVG.	LG	TD
2020	Colts	0	0	0.0	0	0	0	0	0	0.0	0	0
TOTAL	S	0	0	0.0	0	0	0	0	0	0.0	0	0

		NC	DAH TOO	SIAI'S - N	NFL PC	STSE	ASON S	STATIS	STICS			
			KICKOFI	RETURNS					PUNT RETU	IRNS		
DATE	TEAM	RET.	YDS.	AVG.	LG	TD	NO.	FC	YDS.	AVG.	LG	TD
2020	Colts	0	0	0.0	0	0	0	0	0	0.0	0	0
TOTAL	S	0	0	0.0	0	0	0	0	0	0.0	0	0

2020 GAME-BY-GAME REGULAR-SEASON STATISTICS (COLTS)

				REC	EIVING				RUS	SHING				
DATE	OPPONENT	P/S	NO.	YDS.	AVG.	LG	TD	NO.	YDS.	AVG.	LG	TD	W/L	SCORE
09/13	at Jaguars					10	N INACTIV	/E LIST					L	20-27
09/20	Vikings	P	0	0	0.0	0	0	0	0	0.0	0	0	W	28-11
09/27	Jets	P	0	0	0.0	0	0	0	0	0.0	0	0	W	36-7
10/04	at Bears					10	N INACTIV	/E LIST					W	19-11
10/11	at Browns						INACTI	VE					L	23-32
10/18	Bengals	Р	0	0	0.0	0	0	0	0	0.0	0	0	W	31-27
11/01	at Lions					10	N INACTIV	/E LIST					W	41-21
11/08	Ravens					10	N INACTIV	/E LIST					L	10-24
11/12	at Titans	P	0	0	0.0	0	0	0	0	0.0	0	0	W	34-17
11/22	Packers					10	N INACTIV	/E LIST					W	34-31+
11/29	Titans						INACTI	VE					L	26-45
12/06	at Texans					IN.	JURED RE	SERVE					W	26-20
12/13	at Raiders					IN.	JURED RE	SERVE					W	44-27
12/20	Texans					IN.	JURED RE	SERVE					W	27-20
12/27	at Steelers					IN.	JURED RE	SERVE					L	24-28
01/03	Jaguars					10	N INACTIV	/E LIST					W	28-14
2020 T		4-0	0	0	0.0	0	0	0	0	0.0	0	0	11-5	

^{+ -} Overtime

2020 GAME-BY-GAME POSTSEASON STATISTICS (COLTS)

				REC	EIVING				RUS	SHING				
DATE	OPPONENT	P/S	NO.	YDS.	AVG.	LG	TD	NO.	YDS.	AVG.	LG	TD	W/L	SCORE
01/09	at Bills						INACT	IVE					L	24-27
2020 TO	TALS	0-0	0	0	0.0	0	0	0	0	0.0	0	0	0-1	



KEMOKO TURAY

U

DEFENSIVE END

(Ka-mo-ko Tur-ay

KEMOKO TURAY: SELECTED BY THE COLTS IN THE SECOND ROUND (52ND OVERALL) OF THE 2018 NFL DRAFT.



6-5 * 252 LBS NFL EXP: 4 (4TH YEAR WITH THE COLTS) BORN: 7/11/95



4TH-AND-SHORT

- In his first three seasons, he tallied 24 tackles (16 solo), 2.0 tackles for loss, 6.5 sacks and two forced fumbles in 25 games (three starts).
- In Week 3 of 2018 at PHI, he tallied a careerhigh 1.5 sacks.
- In his only season playing varsity high school football, he led the state of New Jersey in sacks (19.0).

DOWN THE STRETCH

Pregame rituals: Before games I usually take the time to listen to music or motivational speakers, such as Eric Thomas and Muhammad Ali. I like to listen to anybody that had influence in the sports world and had a motivational impact on a lot of kids. I also pray everytime before a game.

What is one of your best accomplishments: I graduated with a major in information technology and informatics.

Favorite TV show: I like watching "Flash," "Arrow," "Game of Thrones" and "Power."

Favorite Movie: "Happy Feet"

Strange food you like: An African food called Fufu. It's bashed up bananas and you create a soup with it and eat it with chicken or beef.

Best advice you've ever been given: God will help those who help themselves. Everybody has a different GPS and a different route in life, so you can't compare yourself to anybody else. Everybody is destined for different things.

If you could have dinner with three people, who would you invite: I'd bring my mom, Nelson Mandela and Muhammad Ali.

Which players have you looked up to: I looked up to Jason Pierre-Paul when I first came out. Then it went to DeMarcus Ware and Von Miller. From that now I'm looking up to Robert Mathis and taking his advice and watching Dwight Freeney. I watch great pass rushers and critique their game and bring it out to myself.



KEMOKO TURAY



(Ka-mo-ko Tur-ay)

UNCONVENTIONAL PATH TO THE NFL

Turay was born in Guinea, a country located in West Africa, before immigrating to America with his parents at three years old. After injuring his ankle in his first season trying football as a freshman at East Orange Campus (N.J.) High School, Turay's parents transferred him to Newark Tech, a school that did not have football in fear of him playing the sport. Turay focused on basketball as a sophomore and junior but did not garner Division I scholarships for his ability. The head football coach from nearby Barringer High School noticed Turay play basketball and urged Turay to give football one more shot and another coach offered to pay Turay's college tuition if he transferred to Barringer and played football but did not receive a scholarship. Turay transferred to Barringer as a rising senior and participated in summer football camps at Temple and Rutgers. Despite not having any film or varsity experience, Rutgers offered him a scholarship on the spot because of his amazing athletic potential. In his only season playing varsity football, Turay tallied a state-leading 19.0 sacks and helped the school break a 26-year playoff drought before heading off to Rutgers.



THE KOMODO DRAGON

One of the nicknames Turay acquired at Rutgers was, The Komodo Dragon.' According to "Smithsonian's National Zoo Conservation & Biology Institute," Komodo dragons are the largest, heaviest lizards in the world — and one of the few with a venomous bite. These stealthy, powerful hunters rely on their sense of smell to detect food, using their long, forked tongues to sample the air. They can spend hours waiting for a sizable meal to wander within range before launching a deadly attack with their large, curved and serrated teeth. "I see why they call me that," Turay said. "Kemoko is a similar name to Komodo and I'm also long, bendy and can attack. I admire that dragons can do a lot of things and I like the nickname."



NFL HIGHLIGHTS

- In three seasons with the Colts, has played in 25 games (three starts) and has totaled 24 tackles (16 solo), 2.0 tackles for loss, 6.5 sacks and two forced fumbles. Has appeared in three postseason contests and has three tackles (two solo) and 1.0 tackle for loss.
- Played in seven games in 2020 and accumulated four tackles (three solo), 1.0 tackle for loss and 1.0 sack. Competed in one postseason contest and tallied one tackle.
- In 2019, he appeared in four games and tallied five tackles (two solo), 1.5 sacks and one forced fumble.
- Played in 14 games (three starts) in 2018, totaling 15 tackles (11 solo), 1.0 tackle for loss, 4.0 sacks and one forced fumble. In Week 3 at Philadelphia, he recorded his first-career sack. In Week 6 at the New

NFL HIGHLIGHTS CONT...

York Jets, he made his first career start. Had three solo tackles, 1.0 sack and one forced fumble in Week 7 vs. Buffalo. Appeared in two postseason contests and had two solo tackles and 1.0 tackle for loss.

COLLEGE HIGHLIGHTS

- Played in 44 games (10 starts) in four seasons (2014-17) as a defensive lineman at Rutgers.
- Totaled 103 tackles (54 solo), 20.5 tackles for loss, 15.5 sacks, three blocked kicks, four passes defensed, one forced fumble and three fumble recoveries (one returned for a touchdown).
- As a senior in 2017, played in all 12 games (nine starts) at defensive end for the Scarlet Knights. Registered a career-best 65 tackles (28 solo), a team-high 7.0 tackles for loss, 4.0 sacks, one pass defensed, one forced fumble and two fumble recoveries.
- · Earned an invitation to the 2018 Senior Bowl.
- Played in eight games on the defensive line in 2016 and tallied three solo tackles, 2.0 tackles for loss and 2.0 sacks
- Appeared in 11 games (one start) at defensive end in 2015 and totaled nine tackles (eight solo), 3.0 tackles for loss, 2.0 sacks and two passes defensed. Also recovered one fumble on an errant punt snap and returned the ball 26 yards for a touchdown in a comeback win at Indiana (10/17).
- As a redshirt freshman in 2014, played in all 13 games at defensive end. Led the team and tied for seventh in the Big Ten with 7.5 sacks.
- Tied for the nation's lead with three blocked kicks.
- Redshirted and did not see game action in 2013.







57

Sacks

KEMOKO TURAY



DEFENSIVE END

(Ka-mo-ko Tur-ay)

PERSONAL

- Attended Barringer High School in Newark, N.J., where he helped guide the football team to the playoffs for the first time in 26 years.
- Named a Third Team All-State selection by the Star-Ledger.
- . Led the state of New Jersey with 19.0 sacks as a senior.
- Also recorded 105 tackles, 28.0 tackles for loss and four forced fumbles.
- · Did not play football as a sophomore or junior.
- NJSIAA North II, Group I spring track and field champion in the triple jump and long jump as a junior.
- · Also played high school basketball.
- Graduated with a degree in information technology and informatics at Rutgers.
- Participated in the NFL's My Cause My Cleats initiative and represented the Special Olympics (2018-20).
- Earned the Academic Excellence Award at the Rutgers team banquet for being the team's most elite scholarathlete in 2017. Also was named to the Academic All-Big Ten list.

1 at Buffalo Bills, Jan 09, 2021

		KEM	око	ΤL	JR	Αì	r'S	- NF	LF	REG	ULA	R S	SEA	so	N:	STA	AΤ	IST	TICS	;		A CONTRACTOR				
							T/	ACKLE	S			IN	NTERC	EPT	IONS	S	FU	MB	LES			ST			MI	SC
DATE	TEAM	GP	GS	TK	S	Α	TFL	YDS	SK	YDS	QBH	NO	YDS	LG	TD	PD	FF	FR	YDS	TK	S	Α	FF	FR	S	Α
2018	Colts	14	3	15	11	4	1	2	4.0	7.5	13	0	0	0	0	0	1	0	0	0	0	0	0	0	0	0
2019	Colts	4	0	5	2	3	0	0	1.5	12.0	5	0	0	0	0	0	1	0	0	0	0	0	0	0	0	0
2020	Colts	7	0	4	3	1	1	5	1.0	5.0	3	0	0	0	0	0	0	0	0	0	0	0	0	0	0	0
TOTAL	S	25	3	24	16	8	2	7	6.5	24.5	21	0	0	0	0	0	2	0	0	0	0	0	0	0	0	0

			KEMO	KO	Т	UI	RAY	''S -	NF	LP	ost	SE	ASC	NC	ST	АТ	IS ⁻	ГІС	s							
							T.	ACKL	S			II.	NTERC	EPT	IONS	3	FU	IMB	LES			ST			MI	SC
DATE	TEAM	G	P GS	TK	S	Α	TFL	YDS	SK	YDS	QBH	NO	YDS	LG	TD	PD	FF	FR	YDS	TK	S	Α	FF	FR	S	Α
2018	Colts		2 (2	2	0	1	2	0.0	0.0	0	0	0	0	0	0	0	0	0	0	0	0	0	0	0	0
2020	Colts		1 (1	0	1	0	0	0.0	0.0	0	0	0	0	0	0	0	0	0	0	0	0	0	0	0	0
TOTAL	S		3 (3	2	1	1	2	0.0	0.0	0	0	0	0	0	0	0	0	0	0	0	0	0	0	0	0

SINGLE-GAME HIGHS: DEFENSIVE

Total Tackles 3 vs. Buffalo Bills, Oct 21, 2018 **Forced Fumbles** 1 at Los Angeles Chargers, Sep 08, 2019

...1 more at 3.1 more at 1.

1.5 at Philadelphia Eagles, Sep 23, 2018 **Tackles For Loss** 1 vs. Jacksonville Jaguars, Jan 03, 2021

1.0 vs. Jacksonville Jaguars, Jan 03, 20211 more at 1. ...3 more at 1.0.

SINGLE-GAME HIGHS - POSTSEASON: DEFENSIVE

Total Tackles 2 at Houston Texans, Jan 05, 2019 Tackles For Loss 1 at Houston Texans, Jan 05, 2019



57 KEMOKO TURAY



DEFENSIVE END

2018 GAME-BY-GAME REGULAR-SEASON STATISTICS (COLTS)

						T.	ACKL	ES			IN	TERCI	EPT	IONS	S	FU	MBI	LES			ST			MIS	C		
DATE	OPPONENT	P/S	TK	S	Α	SK	YDS	TFL	YDS	QBH	NO	YDS	LG	TD	PD	FF	FR	YDS	TK	S	Α	FF	FR	S	Α	W/L	SCORE
09/09	Bengals	Р	0	0	0	0.0	0.0	0	0	0	0	0	0	0	0	0	0	0	0	0	0	0	0	0	0	L	23-34
09/16	at Washington	P	3	2	1	0.0	0.0	0	0	0	0	0	0	0	0	0	0	0	0	0	0	0	0	0	0	W	21-9
09/23	at Eagles	Р	2	1	1	1.5	1.5	0	0	2	0	0	0	0	0	0	0	0	0	0	0	0	0	0	0	L	16-20
09/30	Texans	Р	1	0	1	0.5	4.0	0	0	2	0	0	0	0	0	0	0	0	0	0	0	0	0	0	0	L	34-37+
10/04	at Patriots	P	0	0	0	0.0	0.0	0	0	1	0	0	0	0	0	0	0	0	0	0	0	0	0	0	0	L	24-38
10/14	at Jets	S	2	1	1	0.0	0.0	0	0	0	0	0	0	0	0	0	0	0	0	0	0	0	0	0	0	L	34-42
10/21	Bills	S	3	3	0	1.0	0.0	0	0	3	0	0	0	0	0	1	0	0	0	0	0	0	0	0	0	W	37-5
10/28	at Raiders	S	1	1	0	0.0	0.0	0	0	0	0	0	0	0	0	0	0	0	0	0	0	0	0	0	0	W	42-28
11/11	Jaguars											INA	CTIV	Æ.												W	29-26
11/18	Titans	P	1	1	0	1.0	2.0	1	2	3	0	0	0	0	0	0	0	0	0	0	0	0	0	0	0	W	38-10
11/25	Dolphins	P	0	0	0	0.0	0.0	0	0	1	0	0	0	0	0	0	0	0	0	0	0	0	0	0	0	W	27-24
12/02	at Jaguars	Р	1	1	0	0.0	0.0	0	0	0	0	0	0	0	0	0	0	0	0	0	0	0	0	0	0	L	0-6
12/09	at Texans	P	1	1	0	0.0	0.0	0	0	0	0	0	0	0	0	0	0	0	0	0	0	0	0	0	0	W	24-21
12/16	Cowboys									DI	D NO	T PLAY	(N0	11-MC	NJU	RY)										W	23-0
12/23	Giants	Р	0	0	0	0.0	0.0	0	0	1	0	0	0	0	0	0	0	0	0	0	0	0	0	0	0	W	28-27
12/30	at Titans	Р	0	0	0	0.0	0.0	0	0	0	0	0	0	0	0	0	0	0	0	0	0	0	0	0	0	W	33-17
2018 TO	OTALS	14-3	15	11	4	4.0	7.5	1	2	13	0	0	0	0	0	1	0	0	0	0	0	0	0	0	0	10-6	

^{+ -} Overtime

2019 GAME-BY-GAME REGULAR-SEASON STATISTICS (COLTS)

						- 1	TACKL	ES.			IN	TERCE	PT	IONS	•	FU	MB	LES			ST			MIS	C		
DATE	OPPONENT	P/S	TK	S	Α	SK	YDS	TFL	YDS	QBH	NO	YDS	LG	TD	PD	FF	FR	YDS	TK	S	Α	FF	FR	S	Α	W/L	SCORE
09/08	at Chargers	Р	2	1	1	1.0	7.0	0	0	1	0	0	0	0	0	1	0	0	0	0	0	0	0	0	0	L	24-30+
09/15	at Titans											INA	CTI	VΕ												W	19-17
09/22	Falcons	P	0	0	0	0.0	0.0	0	0	1	0	0	0	0	0	0	0	0	0	0	0	0	0	0	0	W	27-24
09/29	Raiders	P	1	1	0	0.0	0.0	0	0	0	0	0	0	0	0	0	0	0	0	0	0	0	0	0	0	L	24-31
10/06	at Chiefs	Р	2	0	2	0.5	5.0	0	0	3	0	0	0	0	0	0	0	0	0	0	0	0	0	0	0	W	19-13
10/20	Texans										- IN	JURE) RE	SER\	/E											W	30-23
10/27	Broncos										IN	JURE) RE	SER\	/E											W	15-13
11/03	at Steelers										IN	JURE) RE	SER\	/E											L	24-26
11/10	Dolphins										IN	JURE) RE	SER\	/E											L	12-16
11/17	Jaguars										IN	JURE) RE	SER\	/E											W	33-13
11/21	at Texans										- IN	JURE) RE	SER\	/E											L	17-20
12/01	Titans										IN	JURE) RE	SER\	/E											L	17-31
12/08	at Buccaneers										IN	JURE) RE	SER\	/E											L	35-38
12/16	at Saints										IN	JURE) RE	SER\	/E											L	7-34
12/22	Panthers										IN	JURE) RE	SER\	/E											W	38-6
12/29	at Jaguars										IN	JURE) RE	SER\	/E											L	20-38
2019 TO	TALS	4-0	5	2	3	1.5	12.0	0	0	5	0	0	0	0	0	1	0	0	0	0	0	0	0	0	0	7-9	
+ - Overti	me																										

2020 GAME-BY-GAME REGULAR-SEASON STATISTICS (COLTS)

						T.	ACKL	ES			IN.	TERCE	PTI	ONS	:	FUI	MBL	ES			ST			MIS	C		
DATE	OPPONENT	P/S	TK	S	Α	SK	YDS	TFL	YDS	QBH	NO	YDS	LG	TD	PD	FF	FR	YDS	ΤK	S	Α	FF	FR	S	Α	W/L	SCORE
09/13	at Jaguars											RESER	VED.	/PUP												L	20-27
09/20	Vikings											RESER	VED.	/PUP												W	28-11
09/27	Jets											RESER	VED.	/PUP												W	36-7
10/04	at Bears											RESER	VED.	/PUP												W	19-11
10/11	at Browns											RESER	VED.	/PUP												L	23-32
10/18	Bengals											RESER	VED.	/PUP												W	31-27
11/01	at Lions											RESER	VED.	/PUP												W	41-21
11/08	Ravens											RESER	VED.	/PUP												L	10-24
11/12	at Titans											RESER	VED.	/PUP												W	34-17
11/22	Packers	P	0	0	0	0.0	0.0	0	0	0	0	0	0	0	0	0	0	0	0	0	0	0	0	0	0	W	34-31+
11/29	Titans	Р	0	0	0	0.0	0.0	0	0	0	0	0	0	0	0	0	0	0	0	0	0	0	0	0	0	L	26-45
12/06	at Texans	Р	2	1	1	0.0	0.0	0	0	0	0	0	0	0	0	0	0	0	0	0	0	0	0	0	0	W	26-20
12/13	at Raiders	P	1	1	0	0.0	0.0	0	0	0	0	0	0	0	0	0	0	0	0	0	0	0	0	0	0	W	44-27
12/20	Texans	P	0	0	0	0.0	0.0	0	0	0	0	0	0	0	0	0	0	0	0	0	0	0	0	0	0	W	27-20
12/27	at Steelers	P	0	0	0	0.0	0.0	0	0	0	0	0	0	0	0	0	0	0	0	0	0	0	0	0	0	L	24-28
01/03	Jaguars	Р	1	1	0	1.0	5.0	1	5	3	0	0	0	0	0	0	0	0	0	0	0	0	0	0	0	W	28-14
2020 TO	TALS	7-0	4	3	1	1.0	5.0	1	5	3	0	0	0	0	0	0	0	0	0	0	0	0	0	0	0	11-5	

^{+ -} Overtime





57 KEMOKO TURAY



DEFENSIVE END

2018 GAME-BY-GAME POSTSEASON STATISTICS (COLTS)

						1	TACKL	ES			IN	TERC	EPT	ION	S	FU	MB	LES			ST			MIS	C		
DATE	OPPONENT	P/S	TK	S	Α	SK	YDS	TFL	YDS	QBH	NO	YDS	LG	TD	PD	FF	FR	YDS	TK	S	Α	FF	FR	S	Α	W/L	SCORE
01/05	at Texans	Р	2	2	0	0.0	0.0	1	2	0	0	0	0	0	0	0	0	0	0	0	0	0	0	0	0	W	21-7
01/12	at Chiefs	P	0	0	0	0.0	0.0	0	0	0	0	0	0	0	0	0	0	0	0	0	0	0	0	0	0	L	13-31
2018 TO	DTALS	2-0	2	2	0	0.0	0.0	1	2	0	0	0	0	0	0	0	0	0	0	0	0	0	0	0	0	1-1	

2020 GAME-BY-GAME POSTSEASON STATISTICS (COLTS)

						1	ACKL	ES			IN	TERC	EPT	ION	S	FL	JMB	LES			ST			MIS	C		
DATE	OPPONENT	P/S	TK	S	Α	SK	YDS	TFL	YDS	QBH	NO	YDS	LG	TD	PD	FF	FR	YDS	TK	S	Α	FF	FR	S	Α	W/L	SCORE
01/09	at Bills	Р	1	C	1	0.0	0.0	0	0	0	0	0	0	0	0	0	0	0	0	0	0	0	0	0	0	L	24-27
2020 TO	OTALS	1-0	1	0	1	0.0	0.0	0	0	0	0	0	0	0	0	0	0	0	0	0	0	0	0	0	0	0-1	



U

TIGHT END

ANDREW VOLLERT: ORIGINALLY CLAIMED BY THE COLTS OFF WAIVERS FROM CAROLINA ON AUGUST 21, 2020.



6-5 • 243 LBS NFL EXP: 2 (IST YEAR WITH THE COLTS) BORN: 3/15/95



COLLEGE: WEBER STATE

4TH-AND-SHORT

- Has spent time with the Colts (2020)
 Panthers (2020), Chargers (2019-20),
 Bengals (2018-19) and Cardinals (2018).
- Named a two-time All-America selection and two-time First Team All-Big Sky selection at Weber State.
- Also lettered in basketball and baseball in high school.

NFL HIGHLIGHTS

- Has spent time with the Colts (2020), Carolina Panthers (2020), Los Angeles Chargers (2019-20), Cincinnati Bengals (2018-19) and Arizona Cardinals (2018), but has not seen game action.
- Spent time on the Colts practice squad in 2020.
- In 2019, he spent the entire season on the Chargers' Injured Reserve list.
- As a rookie in 2018, Vollert spent time on the practice squads of Cincinnati and Arizona.

48

ANDREW **VOLLERT**



TIGHT END

COLLEGE HIGHLIGHTS

- Named a two-time All-America selection and two-time First Team All-Big Sky selection at Weber State (2016-17) after he appeared in 26 games and tallied 123 receptions for 1,613 yards and 12 touchdowns.
- In 2017, he was named an All-America and First Team All-Big Sky selection, as well as team captain after playing in 14 games and leading the team in receptions (61) and receiving yards (773). Also added five touchdowns. He had at least two receptions in every game.
- As a junior, he appeared in 12 games in his first season at Weber State, earning All-America and First Team Big Sky Conference honors as well Newcomer of the Year in the Big Sky Conference after leading the team in receptions (62), receiving yards (840) and touchdowns (seven).
- In 2015, he attended San Francisco City College and saw action in eight games and totaled 23 receptions for 231 yards and three touchdowns.
- Spent two seasons (2013-14) at San Jose State and played in 12 games and accumulated 23 receptions for 364 yards and one touchdown. Also played three games for the basketball team during the 2014-15 season.

PERSONAL

- Attended St. Ignatius College Prep in San Francisco, Calif.
- He earned First Team All-NorCal Preps, All-Central Coast and San Francisco Chronicle All-Metro honorable mention honors.
- In 2012, he was named West Catholic Athletic League Most Valuable Wide Receiver after leading the team with 47 receptions for 761 yards and 13 touchdowns.
- As a junior, he recorded 25 receptions for 372 yards and two touchdowns.
- · Also lettered in basketball and baseball.
- Majored in communications.
- A native of San Mateo, Calif.

ADDITIONAL TRANSACTIONS

- Signed by the Colts to a reserve/future contract on January 10, 2021.
- Released from the Indianapolis practice squad on December 31, 2020.
- Signed to the Colts practice squad on December 23, 2020.
- Waived by Indianapolis on September 5, 2020.
- Claimed by the Colts off waivers from Carolina on August 21, 2020.
- Waived by the Carolina Panthers on August 20, 2020.
- Signed by Carolina as a free agent on August 16, 2020.
- Waived by the Los Angeles Chargers on August 1, 2020.
 Claimed by the Chargers off waivers from Cincinnation
- May 23, 2019.
- . Waived by the Bengals on May 22, 2019.
- Signed by Cincinnati to a reserve/future contract on December 31, 2018.
- Signed to the Bengals practice squad on November 5, 2018.
- Released from the Arizona Cardinals practice squad on October 30, 2018.
- Signed to the Cardinals practice squad on September 2, 2018.
- Waived by Arizona on September 1, 2018.
- Signed by the Cardinals as an undrafted free agent on April 30, 2018.

		ANDRI	EW V	DLLER	T'S - NF	L REG	ULAR	SEAS	ON ST	ATISTIC	cs		
					REC	EIVING				RUS	SHING		
DATE	TEAM	GP	GS	NO.	YDS.	AVG.	LG	TD	NO.	YDS.	AVG.	LG	TD
2019	Chargers	0	0	0	0	0.0	0	0	0	0	0.0	0	0
2020	Colts	0	0	0	0	0.0	0	0	0	0	0.0	0	0
TOTAL	S	0	0	0	0	0.0	0	0	0	0	0.0	0	0

2020

TOTALS

Colts

NDREW **VOLLERT**

0.0

0.0



0

0

0

0

110	пι	11	ц

000		ANDREW	/ VOLLE	1 - 2'TR	NFL RE	EGULA	AR SEAS	SON S	TATIST	ICS		
						PUNT RETU	IRNS					
DATE	TEAM	RET.	YDS.	AVG.	LG	TD	NO.	FC	YDS.	AVG.	LG	TD
2019	Chargers	0	0	0.0	0	0	0	0	0	0.0	0	0

0

0

0

0

0.0

0.0

2019 GAME-BY-GAME REGULAR-SEASON STATISTICS (CHARGERS)

				REC	EIVING				RUS	SHING				
DATE	OPPONENT	P/S	NO.	YDS.	AVG.	LG	TD	NO.	YDS.	AVG.	LG	TD	W/L	SCORE
09/08	Colts						DID NOT	PLAY					W	30-24+
09/15	at Lions					IN.	JURED F	ESERVE					L	10-13
09/22	Texans					IN.	JURED F	ESERVE					L	20-27
09/29	at Dolphins					IN.	JURED F	ESERVE					W	30-10
10/06	Broncos					IN.	JURED F	ESERVE					L	13-20
10/13	Steelers					IN.	JURED F	ESERVE					L	17-24
10/20	at Titans					IN.	JURED F	ESERVE					L	20-23
10/27	at Bears			INJURED RESERVE								W	17-16	
11/03	Packers					IN.	JURED F	ESERVE					W	26-11
11/07	at Raiders					IN.	JURED F	ESERVE					L	24-26
11/18	Chiefs					IN.	JURED F	ESERVE					L	17-24
12/01	at Broncos					IN.	JURED F	ESERVE					L	20-23
12/08	at Jaguars					IN.	JURED F	ESERVE					W	45-10
12/15	Vikings					IN.	JURED F	ESERVE					L	10-39
12/22	Raiders					IN.	JURED F	ESERVE					L	17-24
12/29	at Chiefs					IN.	JURED F	ESERVE					L	21-31
2019 T	DTALS	0-0	0	0	0.0	0	0	0	0	0.0	0	0	5-11	
+ - Overti	me													

2020 GAME-BY-GAME REGULAR-SEASON STATISTICS (COLTS)

				REC	EIVING				RUS	SHING				
DATE	OPPONENT	P/S	NO.	YDS.	AVG.	LG	TD	NO.	YDS.	AVG.	LG	TD	W/L	SCORE
09/13	at Jaguars					N	OT ON RO	OSTER					L	20-27
09/20	Vikings					N	OT ON RO	OSTER					W	28-11
09/27	Jets					N	OT ON RO	OSTER					W	36-7
10/04	at Bears					N	OT ON RO	OSTER					W	19-11
10/11	at Browns					N	OT ON RO	OSTER					L	23-32
10/18	Bengals					N	OT ON RO	OSTER					W	31-27
11/01	at Lions			NOT ON ROSTER								W	41-21	
11/08	Ravens			NOT ON ROSTER								L	10-24	
11/12	at Titans					N	OT ON RO	OSTER					W	34-17
11/22	Packers					N	OT ON RO	OSTER					W	34-31+
11/29	Titans					N	OT ON RO	OSTER					L	26-45
12/06	at Texans					N	OT ON RO	OSTER					W	26-20
12/13	at Raiders					N	OT ON RO	OSTER					W	44-27
12/20	Texans					N	OT ON RO	OSTER					W	27-20
12/27	at Steelers					PR	ACTICE S	CAUD					L	24-28
01/03	Jaguars					N	OT ON RO	OSTER					W	28-14
2020 TO	OTALS	0-0	0	0	0.0	0	0	0	0	0.0	0	0	11-5	
+ - Overti	me													

OUARTERBACK

AP Q 1

CARSON WENTZ: ACQUIRED BY THE COLTS IN A TRADE WITH THE PHILADELPHIA EAGLES ON MARCH 17, 2021.



6-5 · 240 LBS NFL EXP: 6 (IST YEAR WITH THE COLTS) BORN: 12/30/92



COLLEGE: NORTH DAKOTA STATE

4TH-AND-SHORT

- 1x Associated Press Second Team All-Pro selection (2017).
- 1x Pro Bowl selection (2017).
- In his first five seasons, he completed 1,562of-2,492 passes for 16,811 yards with 113 touchdowns and 50 interceptions for an 89.2 passer rating in 68 starts. He also totaled 1,061 rushing yards and eight touchdowns.
- Owns single-season Eagles' records in completions (388 in 2019), passing yards (4,039 in 2019) and passing touchdowns (33 in 2017).
- Earned NFC Offensive Player of the Month honors in October of 2017.
- Created the A01 Foundation in 2017, whose mission is to uplift individuals and communities around the world by demonstrating God's love for His people.
- A member of five straight National Championships at NDSU.

DOWN THE STRETCH

What is on your bucket list: Hunting in Alaska

Do you have any pets: Three Golden Retrievers, Henley, Jersey and Riggs

Do you have a pregame ritual: Listen to worship

What is the best advice you've been given: Believe in yourself even when others don't

What are your pet peeves: When people don't put things back where they belong

What is one thing you can't live without: The

Who was your favorite athlete growing up: Brett Favre

OUARTERBACK



A01 FOUNDATION

Wentz always knew he wanted to use his platform to help others. In 2017, he launched the AO1 foundation, which stands for "Audience of One." The foundation's mission statement is, "Uplifiting individuals and communities around the world by demonstrating God's love for His people." The foundation has three ministries: The Kingdom Crumb, which uses various means and venues to freely distribute food to people. Outdoor Ministry, which provides children outdoor experiences and brings people closer to God through discipleship. The third ministry is Mission of Hope, which is a partnership that aims to build a sports complex in Haiti and bring hope to the nation through sport. The foundation has distributed more than 38,000 meals, presented children with more than 125 outdoor experiences and invested more than \$950,000 to create a sports complex in Haiti.



UNBELIEVABLE COLLEGE CAREER

After only playing nine varsity football games coming out of high school, Wentz had limited options to continue his football career. His choice of North Dakota State worked out pretty well in the end. He was a member of a dynasty, winning five straight FCS National Championships, while being a starter for two of them (2014, 2015). He became the first North Dakota native to lead the Bison to a national championship, and concluded his career 20-3 as a starter. Wentz finished his career ranked third in school history in passing attempts (612), completions (392), yards (5,115) and touchdowns (45). It led him to being selected No. 2 overall in the 2016 NFL Draft by Philadelphia and the first Eagles' rookie quarterback to start the season-opener since 1939

AN HISTORIC SEASON WITH A FAMILIAR FACE

With Reich Philadelphia's Frank as coordinator Wentz had а remarkable season. He sufferend a season-ending injury in Week 14, but still set the single-season franchise record for passing touchdowns in only 13 games. He is one of only four quarterbacks in NFL history to throw 33-plus touchdowns and no more than seven interceptions through 13 games, joining Tom Brady in 2007 and 2015, Aaron Rodgers in 2011 and 2020 and Patrick Mahomes in 2020. He was also effective on the ground as he set single-season career highs in carries (64) and rushing yards (299). The Eagles finished the season strong winning Super Bowl LII, and the hiring of Reich as head coach in Indianapolis followed.



NFL HIGHLIGHTS

- In fives seasons with Philadelphia (2016-20), he started 68 games and completed 1,562-of-2,492 passes for 16,811 yards with 113 touchdowns and 50 interceptions for an 89.2 passer rating. He also totaled 1,061 rushing yards and eight touchdowns. Wentz also started one postseason contest. He helped Philadelphia to its first Super Bowl championship (Super Bowl LII) following the 2017 season.
- In 2020, he started 12 games and completed 251-of-437 passes for 2,620 yards with 16 touchdowns and 15 interceptions. Also added 52 carries for 276 yards and a career-high five touchdowns. His five rushing touchdowns were the most by a Philadelphia quarterback in a single season since 2010.
- Started all 16 games in 2019 and completed 388-of-607 passes for 4,039 yards with 27 touchdowns and seven interceptions. Contributed with 243 rushing yards on 62 carries and one touchdown. Also started one postseason contest and completed 1-of-4 passes for three yards. Set single-season franchise records in completions and passing yards. He tied for fourth in the NFL incompletions and ranked ninth in passing yards. He was one of three quarterbacks to score 20-plus offensive touchdowns and have no giveaways in the red zone. Credited with game-winning drives in Weeks 4, 14, 15 and 17. From Weeks 14-16, he became the first player in NFL history to record three consecutive games of 30 or more completions and zero interceptions.
- In 2018, he started 11 games and completed 279-of-401 passes for 3,074 yards and 21 touchdowns with seven interceptions for a single-season career-high 102.2 passer rating. On the ground, he tallied 93 rushing





OVARTERBACK



NFL HIGHLIGHTS CONT...

yards on 34 carries. His completion percentage (69.6) set the single-season franchise record. Recorded a career-best 180 consecutive pass attempts from Weeks 3-8 without an interception.

- · Earned Associated Press Second Team All-Pro and Pro Bowl honors in 2017 after he started all 13 games he appeared in and completed 265-of-440 passes for 3,296 yards and a single-season career-high 33 touchdowns with seven interceptions for a 101.9 passer rating. Also accumulated career highs in carries (64) and rushing yards (299). Set the single-season franchise record for passing touchdowns in only 13 games. He is one of only four quarterbacks in NFL history to throw 33-plus touchdowns and no more than seven interceptions through 13 games, joining Tom Brady in 2007 and 2015, Aaron Rodgers in 2011 and 2020 and Patrick Mahomes in 2020. His passer rating (101.9) ranked fourth in the NFL and he ranked first in third-down passer rating (123.7) and red zone passer rating (116.0). Garnered NFC Offensive Player of the Month honors in October after he led the team to five wins and completed 89-of-148 passes for 1,247 yards with 14 touchdowns and three interceptions for a 110.4 passer rating. In Week 7 vs. Washington, he received NFC Offensive Player of the Week accolades after he completed 17-of-25 passes for 268 yards with four touchdowns and a 126.3 passer rating while also rushing for 63 yards in a
- In 2016, he started all 16 games as a rookie and completed 379-of-607 passes for 3,782 yards with 16 touchdowns and 14 interceptions. Tallied 46 rushes for 150 yards and two touchdowns. He set the then-NFL rookie record in completions and has the fifth-most passing yards by a rookie in NFL history. Earned NFC Offensive Rookie of the Month in September after he completed 66-of-102 passes for 769 yards and five touchdowns with zero interceptions for a 103.8 passer rating. In Week 3 vs. Pittsburgh, he completed 23-of-31 passes for 301 yards and two touchdowns for a 125.9 passer rating en route to NFC Offensive Player of the Week accolades.

COLLEGE HIGHLIGHTS

- Appeared in 43 games (23 starts in five seasons (2011-15) at North Dakota State and completed 392-of-612 passes for 5,115 yards with 45 touchdowns and 14 interceptions for a 153.9 passer rating. He also registered 216 carries for 1,028 yards and 41 touchdowns as well as one reception for a 16-yard touchdown. During his career, he was a member of five-straight national championship teams and finished third in school history in completions, completion percentage, passing yards and passing touchdowns.
- In 2015, he was named a team captain and started eight games and completed 130-of-208 passes for 1,651 yards with 17 touchdowns and four interceptions. Accumulated 294 rushing yards on 63 carries with six touchdowns.

COLLEGE HIGHLIGHTS CONT..

- As a redshirt junior, he was a team captain who started all 16 games and had single-season career highs in completions (228), pass attempts (358), passing yards (3,111) and passing touchdowns (25). He also contributed with 138 rushes for 642 yards and six touchdowns as well as one reception for a 16-yard touchdown.
- In 2013, he appeared in 11 games and completed 22of-30 passes for 209 yards and one touchdown. On the ground, he tallied 10 carries for 70 yards.
- As a redshirt freshman, he played in eight games and completed 12-of-16 passes for 144 yards and two touchdowns. Also added five carries for 22 yards and one touchdown.

PERSONAL

- Attended Bismarck (N.D.) Century High School.
- Named the 2010 North Dakota Class 3A Player of the Year.
- Earned all-conference honors at both quarterback and defensive back.
- Also was a three-year starter as a first baseman on the baseball team.
- Competed on the basketball team that was ranked the No. 1-ranked team in the state.
- · Was the class valedictorian.
- Majored in health education and physical education with a minor in psychology.
- Created the AO1 Foundation in 2017, whose mission is to uplift individuals and communities around the world by demonstrating God's love for His people.
- Through his foundation, he has distributed more than 38,000 meals, presented children with more than 125 outdoor experiences and invested more than \$950,000 to create a sports complex in Haiti.
- Married to his wife, Madison, and they have a daughter, Hadley.

ADDITIONAL TRANSACTIONS

 Selected by Philadelphia in the first round (second overall) of the 2016 NFL Draft.



OUARTERBACK





REGULAR SEASON COMPARISON: PASSING - CAROLINA PANTHERS

DATE OPP	W/L	GP/GS	C	ATT	YDS.	AVG.	TD	LG	INT	SK	SKYD	RTG
10/12/17 PHI @ CAR	W	S	16	30	222	7.4	3	37	0	3	13	110.7
10/21/18 PHI vs. CAR	L	S	30	37	310	8.4	2	29	0	4	26	119.6
TOTALS	1/1	2/2	46	67	532	7.9	5	37	0	7	39	

	CARSON WENTZ'S - NFL REGULAR SEASON STATISTICS													
DATE	TEAM	GP	GS	ATT.	CMP.	PCT.	YDS	AVG.	TD	INT.	LG	SK	LST	RATE
2016	Eagles	16	16	607	379	62.4	3,782	6.2	16	14	73t	33	213	79.3
2017	Eagles	13	13	440	265	60.2	3,296	7.5	33	7	72t	28	162	101.9
2018	Eagles	11	11	401	279	69.6	3.074	7.7	21	7	58	31	202	102.2
2019	Eagles	16	16	607	388	63.9	4.039	6.7	27	7	53t	37	230	93.1
2020	Eagles	12	12	437	251	57.4	2,620	6.0	16	15	59	50	326	72.8
TOTAL	S	68	68	2,492	1,562	62.7	16,811	6.7	113	50	73T	179	1,133	89.2

CARSON WENTZ'S - NFL POSTSEASON STATISTICS														
DATE	TEAM	GP	GS	ATT.	CMP.	PCT.	YDS	AVG.	TD	INT.	LG	SK	LST	RATE
2017	Eagles	0	0	0	0	0.0	0	0.0	0	0	0	0	0	0.0
2018	Eagles	0	0	0	0	0.0	0	0.0	0	0	0	0	0	0.0
2019	Eagles	1	1	4	1	25.0	3	8.0	0	0	3	1	1	39.6
TOTAL	S	1	1	4	1	25.0	3	0.8	0	0	3	1	1	39.6

	CARSON WENTZ'S - NFL REGULAR SEASON STATISTICS											
DATE	TEAM	NO.	YDS.	AVG.	LG	TD						
2016	Eagles	46	150	3.3	17	2						
2017	Eagles	64	299	4.7	24	0						
2018	Eagles	34	93	2.7	13	0						
2019	Eagles	62	243	3.9	19	1						
2020	Eagles	52	276	5.3	40	5						
TOTAL	S	258	1,061	4.1	40	8						

CARSON WENTZ'S - NFL POSTSEASON STATISTICS										
DATE	TEAM	NO.	YDS.	AVG.	LG	TD				
2017	Eagles	0	0	0.0	0	0				
2018	Eagles	0	0	0.0	0	0				
2019	Eagles	0	0	0.0	0	0				
TOTAL	S	0	0	0.0	0	0				

	CARSON WENTZ'S - NFL REGULAR SEASON STATISTICS																		
								PASS	ING							RUS	SHING		
DATE	TEAM	GP	GS	ATT.	CMP.	PCT.	YDS	AVG.	TD	INT.	LG	SK	LST	RATE	NO.	YDS.	AVG.	LG	TD
2016	Eagles	16	16	607	379	62.4	3,782	6.2	16	14	73t	33	213	79.3	46	150	3.3	17	2
2017	Eagles	13	13	440	265	60.2	3,296	7.5	33	7	72t	28	162	101.9	64	299	4.7	24	0
2018	Eagles	11	11	401	279	69.6	3,074	7.7	21	7	58	31	202	102.2	34	93	2.7	13	0
2019	Eagles	16	16	607	388	63.9	4,039	6.7	27	7	53t	37	230	93.1	62	243	3.9	19	1
2020	Eagles	12	12	437	251	57.4	2,620	6.0	16	15	59	50	326	72.8	52	276	5.3	40	5
TOTAL	S	68	68	2.492	1.562	62.7	16.811	6.7	113	50	73T	179	1.133	89.2	258	1.061	4.1	40	8

OUARTERBACK





	CARSON WENTZ'S - NFL POSTSEASON STATISTICS																		
					PASSING								RUS	SHING					
DATE	TEAM	GP	GS	ATT.	CMP.	PCT.	YDS	AVG.	TD	INT.	LG	SK	LST	RATE	NO.	YDS.	AVG.	LG	TD
2017	Eagles	0	0	0	0	0.0	0	0.0	0	0	0	0	0	0.0	0	0	0.0	0	0
2018	Eagles	0	0	0	0	0.0	0	0.0	0	0	0	0	0	0.0	0	0	0.0	0	0
2019	Eagles	1	1	4	1	25.0	3	0.8	0	0	3	1	1	39.6	0	0	0.0	0	0
TOTAL	S	1	1	4	1	25.0	3	0.8	0	0	3	- 1	1	39.6	0	0	0.0	0	0

SINGLE-GAME HIGHS: QUARTERBACK

Pass Attempts	60 at Cincinnati Bengals, Dec 04, 2016 50 vs. New York Giants, Dec 09, 2019 1 more at 50.	Passer Rating	128.3 vs. Arizona Cardinals, Oct 08, 2017 126.3 vs. Washington, Oct 23, 2017 125.9 vs. Pittsburgh Steelers, Sep 25, 2016
Pass Completions	36 at Cincinnati Bengals, Dec 04, 2016 33 vs. New York Giants, Dec 09, 2019 2 more at 33.	Rush Attempts	9 vs. Cincinnati Bengals, Sep 27, 2020 8 at Buffalo Bills, Oct 27, 2019 1 more at 8.
Yards Passing	364 at New York Giants, Nov 06, 2016 360 vs. Dallas Cowboys, Nov 11, 2018 359 vs. New York Giants, Oct 22, 2020	Rushing Yards	65 vs. Cincinnati Bengals, Sep 27, 2020 63 vs. Washington, Oct 23, 2017 55 at Kansas City Chiefs, Sep 17, 2017
TD Passes	4 at Los Angeles Rams, Dec 10, 20173 more at 4.	Longest Runs	40 vs. Baltimore Ravens, Oct 18, 2020 24 vs. Cincinnati Bengals, Sep 27, 2020
Long Passes	73t vs. Pittsburgh Steelers, Sep 25, 2016 72t vs. Arizona Cardinals, Oct 08, 2017 64t vs. Washington, Oct 23, 2017	Rushing TDs	1 more at 24. 1 vs. New York Giants, Oct 22, 2020 7 more at 1.
Completion Percentage	81.1 vs. Carolina Panthers, Oct 21, 2018		

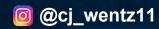
SINGLE-GAME HIGHS - POSTSEASON: QUARTERBACK

Pass Attempts	4 vs. Seattle Seahawks, Jan 05, 2020	Yards Passing	3 vs. Seattle Seahawks, Jan 05, 2020
Pass Completions	1 vs. Seattle Seahawks, Jan 05, 2020	Long Passes	3 vs. Seattle Seahawks, Jan 05, 2020

77.5 vs. Dallas Cowboys, Dec 22, 2019 75.8 at Detroit Lions, Oct 09, 2016

300-YARD PASSING GAMES (19): REGULAR SEASON

				` '		
DATE	TEAM	NO.	YDS.	AVG.	LG	TD
09/25/16	STEELERS	23	301	13.1	73t	2
11/06/16	at Giants	27	364	13.5	58	0
12/04/16	at Bengals	36	308	8.6	41	1
12/11/16	WASHINGTON	32	314	9.8	29	1
09/10/17	at Washington	26	307	11.8	58t	2
09/17/17	at Chiefs	25	333	13.3	53	2
10/08/17	CARDINALS	21	304	14.5	72t	4
12/03/17	at Seahawks	29	348	12.0	51	1
09/30/18	at Titans	33	348	10.5	56t	2
10/07/18	VIKINGS	24	311	13.0	48	2
10/21/18	PANTHERS	30	310	10.3	29	2
11/11/18	COWBOYS	32	360	11.3	51	2
12/03/18	WASHINGTON	27	306	11.3	39	2
09/08/19	WASHINGTON	28	313	11.2	53t	3
10/13/19	at Vikings	26	306	11.8	45	2
12/01/19	at Dolphins	28	310	11.1	27	3
12/09/19	GIANTS	33	325	9.8	30	2
12/22/19	COWBOYS	31	319	10.3	38	1
10/22/20	GIANTS	25	359	14.4	59	2



OUARTERBACK





2016 GAME-BY-GAME REGULAR-SEASON STATISTICS (EAGLES)

				PASSING										-	RUSHII	NG			
DATE	OPPONENT	P/S	ATT	CMP	YDS	PCT	Y/A	Y/C	TD	INT	LG	SK/YD	RATE	ATT	YDS	LG	TD	W/L	SCORE
09/11	Browns	S	37	22	278	59.5	7.5	12.6	2	0	35t	2/8	101.0	2	1	1	0	W	29-10
09/19	at Bears	S	34	21	190	61.8	5.6	9.0	1	0	32	2/10	86.6	6	10	7	0	W	29-14
09/25	Steelers	S	31	23	301	74.2	9.7	13.1	2	0	73t	0/0	125.9	1	10	10	0	W	34-3
10/09	at Lions	S	33	25	238	75.8	7.2	9.5	2	1	27	3/8	102.8	2	14	10	0	L	23-24
10/16	at Washington	S	22	11	179	50.0	8.1	16.3	0	0	54	5/34	77.7	2	2	3	0	L	20-27
10/23	Vikings	S	28	16	138	57.1	4.9	8.6	1	2	27	0/0	52.4	5	6	6	0	W	21-10
10/30	at Cowboys	S	43	32	202	74.4	4.7	6.3	1	0	14	3/8	91.4	1	-3	-3	0	L	23-29+
11/06	at Giants	S	47	27	364	57.4	7.7	13.5	0	2	58	2/17	64.5	4	-4	3	0	L	23-28
11/13	Falcons	S	36	25	231	69.4	6.4	9.2	0	0	20	2/10	86.7	4	10	13	0	W	24-15
11/20	at Seahawks	S	45	23	218	51.1	4.8	9.5	2	2	26	2/23	61.2	1	2	2	0	L	15-26
11/28	Packers	S	36	24	254	66.7	7.1	10.6	0	1	24	4/43	75.5	4	33	17	1	L	13-27
12/04	at Bengals	S	60	36	308	60.0	5.1	8.6	1	3	41	1/2	58.2	3	16	10	0	L	14-32
12/11	Washington	S	46	32	314	69.6	6.8	9.8	1	1	29	4/26	86.7	2	5	3	0	L	22-27
12/18	at Ravens	S	42	22	170	52.4	4.0	7.7	0	1	24	1/11	52.7	4	8	5	1	L	26-27
12/22	Giants	S	24	13	152	54.2	6.3	11.7	1	1	40t	0/0	70.1	4	27	11	0	W	24-19
01/01	Cowboys	S	43	27	245	62.8	5.7	9.1	2	0	20t	2/13	93.7	1	13	13	0	W	27-13
2016 TO	DTALS	16-16	607	379	3.782	62.4	6.2	10.0	16	14	73T	33/213	79.3	46	150	17	2	7-9	

^{+ -} Overtime

2017 GAME-BY-GAME REGULAR-SEASON STATISTICS (EAGLES)

							PA	SSIN	3					F	RUSHII	VG			
DATE	OPPONENT	P/S	ATT	CMP	YDS	PCT	Y/A	Y/C	TD	INT	LG	SK/YD	RATE	ATT	YDS	LG	TD	W/L	SCORE
09/10	at Washington	S	39	26	307	66.7	7.9	11.8	2	1	58t	2/9	96.8	4	6	4	0	W	30-17
09/17	at Chiefs	S	46	25	333	54.3	7.2	13.3	2	1	53	6/34	83.0	4	55	24	0	L	20-27
09/24	Giants	S	31	21	176	67.7	5.7	8.4	1	0	19	3/15	92.9	6	22	11	0	W	27-24
10/01	at Chargers	S	31	17	242	54.8	7.8	14.2	1	0	38	1/2	91.1	6	14	12	0	W	26-24
10/08	Cardinals	S	30	21	304	70.0	10.1	14.5	4	1	72t	1/7	128.3	6	11	7	0	W	34-7
10/12	at Panthers	S	30	16	222	53.3	7.4	13.9	3	0	37	3/13	110.7	6	25	21	0	W	28-23
10/23	Washington	S	25	17	268	68.0	10.7	15.8	4	1	64t	3/24	126.3	8	63	21	0	W	34-24
10/29	49ers	S	32	18	211	56.3	6.6	11.7	2	1	53t	3/19	84.2	2	7	6	0	W	33-10
11/05	Broncos	S	27	15	199	55.6	7.4	13.3	4	0	32t	1/4	118.7	2	8	7	0	W	51-23
11/19	at Cowboys	S	27	14	168	51.9	6.2	12.0	2	0	28	0/0	95.9	6	13	6	0	W	37-9
11/26	Bears	S	36	23	227	63.9	6.3	9.9	3	0	22	1/4	109.4	5	29	16	0	W	31-3
12/03	at Seahawks	S	45	29	348	64.4	7.7	12.0	1	1	51	3/21	86.2	6	30	12	0	L	10-24
12/10	at Rams	S	41	23	291	56.1	7.1	12.7	4	1	46	1/10	100.8	3	16	6	0	W	43-35
12/17	at Giants								DID	NOT PI	LAY							W	34-29
12/25	Raiders								DID	NOT PI	LAY							W	19-10
12/31	Cowboys								DID	NOT PI	LAY							L	0-6
2017 TO	OTALS	13-13	440	265	3,296	60.2	7.5	12.4	33	7	72T	28/162	101.9	64	299	24	0	13-3	

2018 GAME-BY-GAME REGULAR-SEASON STATISTICS (EAGLES)

							PA	SSING	3					F	RUSHII	NG			
DATE	OPPONENT	P/S	ATT	CMP	YDS	PCT	Y/A	Y/C	TD	INT	LG	SK/YD	RATE	ATT	YDS	LG	TD	W/L	SCORE
09/06	Falcons								IN	ACTIV	E							W	18-12
09/16	at Buccaneers								IN.	ACTIV	E							L	21-27
09/23	Colts	S	37	25	255	67.6	6.9	10.2	1	1	34	5/28	84.9	3	10	6	0	W	20-16
09/30	at Titans	S	50	33	348	66.0	7.0	10.5	2	0	56t	4/33	99.4	2	8	6	0	L	23-26+
10/07	Vikings	S	35	24	311	68.6	8.9	13.0	2	0	48	3/28	115.3	5	26	11	0	L	21-23
10/11	at Giants	S	36	26	278	72.2	7.7	10.7	3	0	58	1/7	122.2	2	14	9	0	W	34-13
10/21	Panthers	S	37	30	310	81.1	8.4	10.3	2	0	29	4/26	119.6	3	3	2	0	L	17-21
10/28	at Jaguars	S	30	21	286	70.0	9.5	13.6	3	1	39	4/24	119.6	6	28	13	0	W	24-18
11/11	Cowboys	S	44	32	32 360 72.7 8.2 11.3 2 1 51 2/10 102.5 2 7 5 0 L 20-27												20-27		
11/18	at Saints	S	33	19	156	57.6	4.7	8.2	0	3	19	3/18	31.9	1	6	6	0	L	7-48
11/25	Giants	S	28	20	236	71.4	8.4	11.8	1	0	24	3/22	108.6	2	-2	-1	0	W	25-22
12/03	Washington	S	39	27	306	69.2	7.8	11.3	2	1	39	0/0	98.9	4	-4	-1	0	W	28-13
12/09	at Cowboys	S	32	22	228	68.8	7.1	10.4	3	0	42	2/6	120.3	4	-3	1	0	L	23-29+
12/16	at Rams								IN.	ACTIV	E							W	30-23
12/23	Texans								IN.	ACTIV	E							W	32-30
12/30	at Washington							C	N INA	ACTIVI	LIST							W	24-0
2018 TO	OTALS	11-11	401	279	3,074	69.6	7.7	11.0	21	7	58	31/202	102.2	34	93	13	0	9-7	





OUARTERBACK





2019 GAME-BY-GAME REGULAR-SEASON STATISTICS (EAGLES)

							PA	SSIN	G					F	RUSHII	NG			
DATE	OPPONENT	P/S	ATT	CMP	YDS	PCT	Y/A	Y/C	TD	INT	LG	SK/YD	RATE	ATT	YDS	LG	TD	W/L	SCORE
09/08	Washington	S	39	28	313	71.8	8.0	11.2	3	0	53t	1/0	121.0	4	5	2	0	W	32-27
09/15	at Falcons	S	43	25	231	58.1	5.4	9.2	1	2	43	3/18	61.3	3	3	2	1	L	20-24
09/22	Lions	S	36	19	259	52.8	7.2	13.6	2	0	40	3/13	94.6	4	33	19	0	L	24-27
09/26	at Packers	S	27	16	160	59.3	5.9	10.0	3	0	20t	0/0	113.2	6	13	6	0	W	34-27
10/06	Jets	S	29	17	189	58.6	6.5	11.1	1	0	36	1/8	89.6	2	5	5	0	W	31-6
10/13	at Vikings	S	40	26	306	65.0	7.7	11.8	2	1	45	2/14	94.4	2	23	16	0	L	20-38
10/20	at Cowboys	S	26	16	191	61.5	7.3	11.9	1	1	30	3/23	80.8	4	12	6	0	L	10-37
10/27	at Bills	S	24	17	172	70.8	7.2	10.1	1	0	38	3/19	104.9	8	35	13	0	W	31-13
11/03	Bears	S	39	26	239	66.7	6.1	9.2	1	0	25t	4/12	91.7	4	15	8	0	W	22-14
11/17	Patriots	S	40	20	214	50.0	5.4	10.7	1	0	29	5/40	74.4	3	17	8	0	L	10-17
11/24	Seahawks	S	45	33	256	73.3	5.7	7.8	1	2	30	3/18	75.8	5	27	11	0	L	9-17
12/01	at Dolphins	S	46	28	310	60.9	6.7	11.1	3	1	27	2/16	93.6	0	0	0	0	L	31-37
12/09	Giants	S	50	33	325	66.0	6.5	9.8	2	0	30	3/25	97.5	5	9	4	0	W	23-17+
12/15	at Washington	S	43	30	266	69.8	6.2	8.9	3	0	27	2/8	109.3	3	9	4	0	W	37-27
12/22	Cowboys	S	40	31	319	77.5	8.0	10.3	1	0	38	1/6	108.2	6	22	7	0	W	17-9
12/29	at Giants	S	40	23	289	57.5	7.2	12.6	1	0	41	1/10	88.4	3	15	10	0	W	34-17
2019 T	DTALS	16-16	607	388	4.039	63.9	6.7	10.4	27	7	53T	37/230	93.1	62	243	19	1	9-7	

^{+ -} Overtime

2020 GAME-BY-GAME REGULAR-SEASON STATISTICS (EAGLES)

							PA	SSING	;					- 1	RUSHII	NG			
DATE	OPPONENT	P/S	ATT	CMP	YDS	PCT	Y/A	Y/C	TD	INT	LG	SK/YD	RATE	ATT	YDS	LG	TD	W/L/T	SCORE
09/13	at Washington	S	42	24	270	57.1	6.4	11.3	2	2	55	8/62	72.5	1	2	2	0	L	17-27
09/20	Rams	S	43	26	242	60.5	5.6	9.3	0	2	25	0/0	56.5	2	7	6	1	L	19-37
09/27	Bengals	S	47	29	225	61.7	4.8	7.8	1	2	30	3/19	62.8	9	65	24	1	T	23-23
10/04	at 49ers	S	28	18	193	64.3	6.9	10.7	1	1	42t	3/19	81.4	7	37	11t	1	W	25-20
10/11	at Steelers	S	35	20	258	57.1	7.4	12.9	2	2	37	5/34	75.7	4	11	4	0	L	29-38
10/18	Ravens	S	40	21	213	52.5	5.3	10.1	2	0	50	6/43	84.7	5	49	40	1	L	28-30
10/22	Giants	S	43	25	359	58.1	8.3	14.4	2	1	59	3/13	91.1	7	14	5	1	W	22-21
11/01	Cowboys	S	27	15	123	55.6	4.6	8.2	2	2	32	4/29	61.2	4	17	9	0	W	23-9
11/15	at Giants	S	37	21	208	56.8	5.6	9.9	0	0	22	3/18	72.8	2	4	3	0	L	17-27
11/22	at Browns	S	35	21	235	60.0	6.7	11.2	2	2	32	5/26	75.3	3	10	7	0	L	17-22
11/30	Seahawks	S	45	25	215	55.6	4.8	8.6	2	1	33t	6/41	73.8	5	42	20	0	L	17-23
12/06	at Packers	S	15	6	79	40.0	5.3	13.2	0	0	41	4/22	57.4	3	18	12	0	L	16-30
12/13	Saints							DID NO	OT PLA	AY (NC	N-IN	JURY)						W	24-21
12/20	at Cardinals							DID NO	OT PLA	AY (NC	N-IN	JURY)						L	26-33
12/27	at Cowboys							DID NO	OT PLA	AY (NC	N-IN	JURY)						L	17-37
01/03	Washington							(N IN	ACTIVI	E LIST							L	14-20
2020 TO	OTALS	12-12	437	251	2,620	57.4	6.0	10.4	16	15	59	50/326	72.8	52	276	40	5	4-11-1	

2017 GAME-BY-GAME POSTSEASON STATISTICS (EAGLES)

							PA	SSIN	G						RUSHII	NG			
DATE	OPPONENT	P/S	ATT	CMP	YDS	PCT	Y/A	Y/C	TD	INT	LG	SK/YD	RATE	ATT	YDS	LG	TD	W/L	SCORE
01/13	Falcons								DID	NOT P	LAY							W	15-10
01/21	Vikings								DID	NOT P	LAY							W	38-7
02/04	at Patriots								DID	NOT P	LAY							W	41-33
2017 TO	TALS	0-0	0	0	0	0.0	0.0	0.0	0	0	0	0/0	0.0	0	0	0	0	3-0	

2018 GAME-BY-GAME POSTSEASON STATISTICS (EAGLES)

							PA	1221M	la 💮						KUSHII	NG			
DATE	OPPONENT	P/S	ATT	CMP	YDS	PCT	Y/A	Y/C	TD	INT	LG	SK/YD	RATE	ATT	YDS	LG	TD	W/L	SCORE
01/06	at Bears								11	NACTIV	Æ							W	16-15
01/13	at Saints								II.	NACTIV	Æ.							L	14-20
2018 TO	TALS	0-0	0	0	0	0.0	0.0	0.0	0	0	0	0/0	0.0	0	0	0	0	1-1	

2019 GAME-BY-GAME POSTSEASON STATISTICS (EAGLES)

							PA	SSIN	G						RUSHII	NG			
DATE	OPPONENT	P/S	ATT	CMP	YDS	PCT	Y/A	Y/C	TD	INT	LG	SK/YD	RATE	ATT	YDS	LG	TD	W/L	SCORE
01/05	Seahawks	S	4	1	3	25.0	0.8	3.0	0	0	3	1/1	39.6	0	0	0	0	L	9-17
2019 T	DTALS	1-1	4	1	3	25.0	0.8	3.0	0	0	3	1/1	39.6	0	0	0	0	0-1	





RUNNING BACK



JORDAN WILKINS: SELECTED BY THE COLTS IN THE FIFTH ROUND (169TH OVERALL) OF THE 2018 NFL DRAFT.



6-1 * 212 LBS NFL EXP: 4 (4TH YEAR WITH THE COLTS) BORN: 7/18/94



COLLEGE: MISSISSIPPI

4TH-AND-SHORT

- In his first three seasons, he tallied 195 carries for 951 yards (4.9 avg.) and four touchdowns as well as 35 receptions for 233 yards in 45 games (four starts).
- In Week 8 of 2020 at DET, he registered career highs in carries (20) and rushing yards (89) while also adding one rushing touchdown.
- Supports the Crohn's and Colitis Foundation in honor of his cousin. Micah.

DOWN THE STRETCH

Hobbies outside of football: Anything outside. I like taking my dog on walks and being active outdoors.

Do you have any nicknames: They called me Deuce Deuce in college.

Do you have any mentors: I had a high school coach named Chris Jordan who played at the University of Memphis and he knew I had talent and he took me under his wing. He always made me work and wouldn't let me take the easy way out.

Who is your inspiration: My family of course. My dad worked his tail off and went over and beyond. He is always taking care of us first and putting himself second. He would work long days and then still be in a good mood and would want to hang out with us. Other than that my favorite athlete who inspires me is LeBron James. I like the way he carries himself on and off the court. He is always prepared as well and is one of the greats.

Pets: I have a dog named Deuce and he is a Rottweiler mixed with a German Shepherd.

Pregame ritual: I just pray when I wake up in the morning and go through a regular routine with treatment and stuff like that.

What's on your bucket list: I want to visit every continent. I want to go to Australia and do one of those jungle expeditions.

Do you have a go to karaoke song: Michael Jackson - "Thriller"

Pet peeve: People chomping their food.





20

JORDAN WILKINS

RUNNING BACK



The Wilkins family owns a fair share of football records at the St. Benedict at Auburndale (Tenn.) High School. Jordan's brother, Trey, was a receiver who holds the school's all-time record for receiving yards and receiving touchdowns. Trey is two years older than Jordan and played at Vanderbilt. Jordan on the other hand holds the school's all-time record for rushing yards and rushing touchdowns. He also holds the single-game rushing record

with 298 yards. They had the opportunity to play against each other in college when Ole Miss visited Vanderbilt on Sept. 6, 2014. Jordan was a redshirt freshman and had five carries for 27 yards as well as one reception for six yards helping Ole Miss get the victory, 41-3.



NFL HIGHLIGHTS

- Has appeared in 45 games (four starts) and has 195 carries for 951 yards (4.9 avg.) and four touchdowns as well as 35 receptions for 233 yards. Also has registered three special teams tackles and three kickoff returns for 25 yards.
- In 2020, he saw action in 15 games and tallied 84 carries for 308 yards and one touchdown, 12 receptions for 105 yards and one kickoff return for three yards. He also added two special teams stops. In Week 8 at Detroit, he had career highs in carries (20) and rushing yards (89) while adding one rushing touchdown. He also recorded one reception for 24 yards.
- Appeared in 14 games (one start) in 2019 and totaled 51 carries for 307 yards and two touchdowns as well as seven receptions for 43 yards. In Week 2 at Tennessee, he led the team in rushing with 82 yards on five carries. He had a career-long 55-yard rush in the fourth quarter, which led to a game-winning touchdown reception by T.Y. Hilton. In Week 16 vs. Carolina, he totaled nine carries for 84 yards and one touchdown.
- In 2018, he appeared in all 16 games (three starts) and had 60 carries for 336 yards and one touchdown as well as 16 receptions for 85 yards. Was one of five rookies to start Week 1. In Week 10 vs. Jacksonville, he had a then career-long 53-yard rush on his only carry of the game. Scored his first touchdown on an 18-yard rush in Week 11 vs. Tennessee.

COLLEGE HIGHLIGHTS

- Played in 38 games (14 starts) from 2013-17 as a running back for Ole Miss. Totaled 279 rushing attempts for 1,751 yards (6.3 avg.) and 14 touchdowns and 32 receptions for 322 yards and one touchdown. Also threw a 31-yard touchdown.
- Earned Second Team All-SEC honors from Pro Football Focus in 2017.
- Became just the fifth Rebel runner to surpass the 1,000yard mark with his 1,011 yards gained in 2017.

SUPPORTING CROHNS

Wilkins wants to show his support for his family and people fighting Crohn's and Colitis. He started his support by choosing the foundation for his My Cause My Cleats initiative in 2018. He ended up giving his cleats to his cousin, Micah, who is battling the disease. In the 2019 offseason, Wilkins participated in the Memphis Take Steps Walk to raise money for the cause. "I had a great experience getting to meet some amazing people and I'm beyond thankful for the opportunity to take part." Wilkins chose the Crohn's & Colitis Foundation for the My Cause My Cleats initiative in 2019 and 2020 as well.



COLLEGE HIGHLIGHTS CONT...

- As a senior in 2017, started all 12 games as the Rebels' primary running back. Registered 155 carries for 1,011 yards (6.5 avg.) and nine touchdowns and 26 receptions for 241 yards and one touchdown.
- Did not play in 2016.
- In 2015, played in all 13 games (two starts) at running back. Recorded 72 carries for 379 yards (5.3 avg.) and four touchdowns and five receptions for 75 yards.
- Helped the Rebels break a number of single-season school records, including most total yards, points, touchdowns and passing yards.
- Saw action in all 13 games at running back and on special teams in 2014. Finished second on the team with 361 rushing yards on 52 attempts (6.9 avg.) with one touchdown, while adding one six-yard reception and a 31-yard touchdown pass.
- Redshirted in 2013.

PERSONAL

- Attended St. Benedict at Auburndale High School in Memphis, Tenn., where he became a consensus fourstar prospect by all the major recruiting services.
- Rated as the No. 9 all-purpose back in the country by 247sports.com and the nation's 20th-best back by Rivals. com.
- Became a three-time Division 2-AA All-State selection by the Tennessee Sports Writers Association.
- Rushed for 1,041 yards and 14 touchdowns in just seven games as a senior before suffering a season-ending knee injury.
- Rushed for 1,546 yards and 18 touchdowns as a junior and was one of three finalists for the Division 2-AA Back of the Year







RUNNING BACK

PERSONAL CONT...

- · Also played basketball.
- Participated in the NFL's My Cause My Cleats initiative and represented the Crohn's & Colitis Foundation.
- His father played football at UT Martin and his older brother, Trey, played wide receiver at Vanderbilt.
- · Studied recreation administration at Ole Miss.

	7	JORE	DAN W	VILKINS	S' - NFL	REGUI	_AR S	EASO	N STA	TISTICS	3		
					RUS	SHING				REC	EIVING		
DATE	TEAM	GP	GS	NO.	YDS.	AVG.	LG	TD	NO.	YDS.	AVG.	LG	TD
2018	Colts	16	3	60	336	5.6	53	1	16	85	5.3	17	0
2019	Colts	14	1	51	307	6.0	55	2	7	43	6.1	11	0
2020	Colts	15	0	84	308	3.7	22	1	12	105	8.8	24	0
TOTAL	S	45	4	195	951	4.9	55	4	35	233	6.7	24	0

	700	JC	RDAN	WILK	INS' - N	FL POS	STSEA	SON	STATIS	STICS					
	RUSHING RECEIVING														
DATE	TEAM	GP	GS	NO.	YDS.	AVG.	LG	TD	NO.	YDS.	AVG.	LG	TD		
2018	Colts	2	0	2	9	4.5	6	0	0	0	0.0	0	0		
2020	Colts	0	0	0	0	0.0	0	0	0	0	0.0	0	0		
TOTAL	S	2	0	2	9	4.5	6	0	0	0	0.0	0	0		

7000	70	JORDA	N WILKI	NS' - NF	L REC	SULAR	SEAS	ON ST	ATISTIC	S					
	KICKOFF RETURNS PUNT RETURNS DATE TEAM RET YDS AVG IG TD NO EC YDS AVG IG														
DATE	TEAM	RET.	YDS.	AVG.	LG	TD	NO.	FC	YDS.	AVG.	LG	TD			
2018	Colts	1	7	7.0	7	0	0	0	0	0.0	0	0			
2019	Colts	1	15	15.0	15	0	0	0	0	0.0	0	0			
2020	Colts	1	3	3.0	3	0	0	0	0	0.0	0	0			
TOTAL	S	3	25	8.3	15	0	0	0	0	0.0	0	0			

	NOT	JORI	DAN WII	_KINS' -	NFL P	OSTS	EASON	STAT	ISTICS		1	
			KICKOFF	RETURNS					PUNT RETU	IRNS		
DATE	TEAM	RET.	YDS.	AVG.	LG	TD	NO.	FC	YDS.	AVG.	LG	TD
2018	Colts	1	11	11.0	11	0	0	0	0	0.0	0	0
2020	Colts	0	0	0.0	0	0	0	0	0	0.0	0	0
TOTAL	S	1	11	11.0	11	0	0	0	0	0.0	0	0



RUNNING BACK

SINGLE-GAME HIGHS: RUSHING/RECEIVING

20 at Detroit Lions, Nov 01, 2020 Rush Attempts

14 vs. Cincinnati Bengals, Sep 09, 2018 11 vs. Baltimore Ravens, Nov 08, 2020 1 more at 11

Rushing Yards

89 at Detroit Lions, Nov 01, 2020. 84 vs. Carolina Panthers. Dec 22, 2019

82 at Tennessee Titans, Sep 15, 2019. Longest Runs 55 at Tennessee Titans, Sep 15, 2019 53 vs. Jacksonville Jaguars, Nov 11, 2018

38 vs. Carolina Panthers. Dec 22, 2019 **Rushing TDs** 1 at Detroit Lions, Nov 01, 2020

.3 more at 1.

Receptions 3 vs. Tennessee Titans, Nov 29, 2020 ...2 more at 3.

Receiving Yards 35 vs. Tennessee Titans, Nov 29, 2020 32 vs. Miami Dolphins, Nov 25, 2018 24 at Detroit Lions, Nov 01, 2020

Longest Receptions 24 at Detroit Lions, Nov 01, 2020

17 vs. Miami Dolphins, Nov 25, 2018 All-Purpose Yards 113 at Detroit Lions, Nov 01, 2020

86 at Tennessee Titans, Sep 15, 2019

21 vs. Tennessee Titans, Nov 29, 2020

84 vs. Carolina Panthers, Dec 22, 2019

Kickoff Returns 1 vs. Minnesota Vikings, Sep 20, 2020

2 more at 1

Kickoff Return Vards 15 vs. Tennessee Titans, Dec 01, 2019

7 vs. Jacksonville Jaquars, Nov 11, 2018 3 vs. Minnesota Vikings, Sep 20, 2020

Longest Kickoff Return 15 vs. Tennessee Titans, Dec 01, 2019 7 vs. Jacksonville Jaguars, Nov 11, 2018

3 vs. Minnesota Vikings, Sep 20, 2020

Special Teams Tackles 2 at Pittsburgh Steelers, Dec 27, 2020 1 at Tampa Bay Buccaneers, Dec 08, 2019

Most TDs 1 at Detroit Lions, Nov 01, 2020

...3 more at 1.

Rushing Average 9.3 vs. Carolina Panthers. Dec 22, 2019 6.1 at Washington, Sep 16, 2018

4.5 at Detroit Lions, Nov 01, 2020

7.0 vs. Cincinnati Bengals, Sep 09, 2018

Receiving Average 11.7 vs. Tennessee Titans, Nov 29, 2020. 10.7 vs. Miami Dolphins, Nov 25, 2018

SINGLE-GAME HIGHS - POSTSEASON: RUSHING/RECEIVING

Rush Attempts Rushing Yards Longest Runs

All-Purpose Yards

2 at Houston Texans, Jan 05, 2019 9 at Houston Texans, Jan 05, 2019 6 at Houston Texans, Jan 05, 2019 3 at Houston Texans, Jan 05, 2019

11 at Kansas City Chiefs, Jan 12, 2019 9 at Houston Texans, Jan 05, 2019

RUSHING

Kickoff Returns 1 at Kansas City Chiefs, Jan 12, 2019 Kickoff Return Yards 11 at Kansas City Chiefs, Jan 12, 2019 Longest Kickoff Return 11 at Kansas City Chiefs, Jan 12, 2019

RECEIVING

2018 GAME-BY-GAME REGULAR-SEASON STATISTICS (COLTS)

				nua	опича				NEU	EIVIIVG				
DATE	OPPONENT	P/S	NO.	YDS.	AVG.	LG	TD	NO.	YDS.	AVG.	LG	TD	W/L	SCORE
09/09	Bengals	S	14	40	2.9	12	0	3	21	7.0	8	0	L	23-34
09/16	at Washington	P	10	61	6.1	18	0	2	3	1.5	3	0	W	21-9
09/23	at Eagles	S	6	19	3.2	5	0	2	1	0.5	1	0	L	16-20
09/30	Texans	S	8	16	2.0	7	0	0	0	0.0	0	0	L	34-37+
10/04	at Patriots	P	6	39	6.5	16	0	2	9	4.5	5	0	L	24-38
10/14	at Jets	P	0	0	0.0	0	0	0	0	0.0	0	0	L	34-42
10/21	Bills	P	6	46	7.7	18	0	1	8	8.0	8	0	W	37-5
10/28	at Raiders	P	2	14	7.0	9	0	0	0	0.0	0	0	W	42-28
11/11	Jaguars	P	1	53	53.0	53	0	0	0	0.0	0	0	W	29-26
11/18	Titans	P	4	30	7.5	18t	1	0	0	0.0	0	0	W	38-10
11/25	Dolphins	Р	0	0	0.0	0	0	3	32	10.7	17	0	W	27-24
12/02	at Jaguars	P	0	0	0.0	0	0	1	0	0.0	0	0	L	0-6
12/09	at Texans	P	0	0	0.0	0	0	0	0	0.0	0	0	W	24-21
12/16	Cowboys	Р	0	0	0.0	0	0	1	6	6.0	6	0	W	23-0
12/23	Giants	Р	0	0	0.0	0	0	0	0	0.0	0	0	W	28-27
12/30	at Titans	P	3	18	6.0	8	0	1	5	5.0	5	0	W	33-17
2018 TO	OTALS	16-3	60	336	5.6	53	1	16	85	5.3	17	0	10-6	

+ - Overtime



RUNNING BACK

2019 GAME-BY-GAME REGULAR-SEASON STATISTICS (COLTS)

				RUS	SHING				REC	EIVING				
DATE	OPPONENT	P/S	NO.	YDS.	AVG.	LG	TD	NO.	YDS.	AVG.	LG	TD	W/L	SCORE
09/08	at Chargers	Р	0	0	0.0	0	0	0	0	0.0	0	0	L	24-30+
09/15	at Titans	Р	5	82	16.4	55	0	1	4	4.0	4	0	W	19-17
09/22	Falcons	Р	3	-2	-0.7	0	0	0	0	0.0	0	0	W	27-24
09/29	Raiders	Р	4	17	4.3	6	0	1	11	11.0	11	0	L	24-31
10/06	at Chiefs	Р	7	28	4.0	10	0	0	0	0.0	0	0	W	19-13
10/20	Texans	S	2	9	4.5	9	0	1	6	6.0	6	0	W	30-23
10/27	Broncos	Р	2	5	2.5	4	0	0	0	0.0	0	0	W	15-13
11/03	at Steelers	Р	1	6	6.0	6	0	1	6	6.0	6	0	L	24-26
11/10	Dolphins	Р	3	20	6.7	11	0	0	0	0.0	0	0	L	12-16
11/17	Jaguars						INACTI	VE					W	33-13
11/21	at Texans	Р	0	0	0.0	0	0	0	0	0.0	0	0	L	17-20
12/01	Titans	Р	11	47	4.3	15	0	2	9	4.5	5	0	L	17-31
12/08	at Buccaneers	Р	1	1	1.0	1	0	0	0	0.0	0	0	L	35-38
12/16	at Saints	Р	3	10	3.3	5	1	1	7	7.0	7	0	L	7-34
12/22	Panthers	Р	9	84	9.3	38	1	0	0	0.0	0	0	W	38-6
12/29	at Jaguars					10	N INACTIN	/E LIST					L	20-38
2019 TO	OTALS	14-1	51	307	6.0	55	2	7	43	6.1	11	0	7-9	

^{+ -} Overtime

2020 GAME-BY-GAME REGULAR-SEASON STATISTICS (COLTS)

				RUS	SHING				RECI	EIVING				
DATE	OPPONENT	P/S	NO.	YDS.	AVG.	LG	TD	NO.	YDS.	AVG.	LG	TD	W/L	SCORE
09/13	at Jaguars	Р	0	0	0.0	0	0	0	0	0.0	0	0	L	20-27
09/20	Vikings	P	9	40	4.4	9	0	0	0	0.0	0	0	W	28-11
09/27	Jets	P	9	39	4.3	22	0	1	6	6.0	6	0	W	36-7
10/04	at Bears	P	9	15	1.7	6	0	1	16	16.0	16	0	W	19-11
10/11	at Browns	P	1	1	1.0	1	0	0	0	0.0	0	0	L	23-32
10/18	Bengals	P	1	-1	-1.0	-1	0	0	0	0.0	0	0	W	31-27
11/01	at Lions	P	20	89	4.5	16	1	1	24	24.0	24	0	W	41-21
11/08	Ravens	P	11	39	3.5	11	0	2	-1	-0.5	1	0	L	10-24
11/12	at Titans	P	8	28	3.5	18	0	0	0	0.0	0	0	W	34-17
11/22	Packers	P	4	21	5.3	8	0	1	15	15.0	15	0	W	34-31+
11/29	Titans	Р	6	22	3.7	11	0	3	35	11.7	21	0	L	26-45
12/06	at Texans	Р	5	12	2.4	5	0	2	6	3.0	11	0	W	26-20
12/13	at Raiders	Р	1	3	3.0	3	0	1	4	4.0	4	0	W	44-27
12/20	Texans	Р	0	0	0.0	0	0	0	0	0.0	0	0	W	27-20
12/27	at Steelers	P	0	0	0.0	0	0	0	0	0.0	0	0	L	24-28
2020 TO	OTALS	15-0	84	308	3.7	22	1	12	105	8.8	24	0	10-5	

^{+ -} Overtime

2018 GAME-BY-GAME POSTSEASON STATISTICS (COLTS)

				RUS	SHING				REC	EIVING				
DATE	OPPONENT	P/S	NO.	YDS.	AVG.	LG	TD	NO.	YDS.	AVG.	LG	TD	W/L	SCORE
01/05	at Texans	Р	2	9	4.5	6	0	0	0	0.0	0	0	W	21-7
01/12	at Chiefs	Р	0	0	0.0	0	0	0	0	0.0	0	0	L	13-31
2018 TO	TALS	2-0	2	9	4.5	6	0	0	0	0.0	0	0	1-1	

2020 GAME-BY-GAME POSTSEASON STATISTICS (COLTS)

				RUS	SHING				REC	EIVING				
DATE	OPPONENT	P/S	NO.	YDS.	AVG.	LG	TD	NO.	YDS.	AVG.	LG	TD	W/L	SCORE
01/09	at Bills					RES	SERVE/CO	OVID-19					L	24-27
2020 TO	OTALS	0-0	0	0	0.0	0	0	0	0	0.0	0	0	0-1	



CHRIS WILLIAMS

DEFENSIVE TACKLE



CHRIS WILLIAMS: ORIGINALLY SIGNED BY THE COLTS AS AN UNDRAFTED FREE AGENT ON APRIL 29, 2020.



6-2-300 LBS (2ND YEAR WITH THE COLTS) RORN: 6/16/98



4TH-AND-SHORT

- Spent his entire rookie season on the Indianapolis practice squad.
- In 2019, he earned First Team All-NEC
- Named a Second Team All-NEC choice in
- Competed in the 2020 East-West Shrine

DOWN THE STRETCH

What is on your bucket list: I want to make the Hall of Fame and travel a lot.

Do you have a pregame ritual: Just visualize myself making plays before the game

Do you have any nicknames: My grandmother calls me yeti because my hands and feet were always big.

Who is your mentor: Terrance Knighton

Who is your favorite artist: Roddy Rich and Meek Mill

What is your favorite vacation spot: Puerto Rico

What is your favorite TV show: Anything involving

What are your pet peeves: People chewing with their mouth open

Do you have any hidden talents: I like to say I'm creative and can do anything with a little practice.

What are your hobbies off the field: Going to restaurants, video games and finding ways to get better at football

66 CHRIS WILLIAMS

DEFENSIVE TACKLE



NFL HIGHLIGHTS

• Spent the entire 2020 season on the Colts practice squad.

COLLEGE HIGHLIGHTS

- Appeared in 42 games (27 starts) at Wagner (2016-19) and totaled 105 tackles (41 solo), 22.0 tackles for loss, 6.0 sacks, one pass defensed, three forced fumbles, one fumble recovery and three blocked kicks.
- In 2019, he earned First Team All-NEC honors after starting 12 games and finishing with 62 tackles (21 solo), 11.5 tackles for loss, 4.0 sacks, one pass defensed, three forced fumbles, one fumble recovery and one blocked kick. In a win over LIU, he totaled 2.0 sacks.
- Named a Second Team All-NEC choice in 2018 after he started 11 games and totaled 25 tackles (11 solo), 6.5 tackles for loss, 1.0 sack and two blocked kicks. He recorded three or more tackles in six games.
- In 2017, he saw action in 11 games (four starts) and tallied 13 tackles (six solo), 2.0 tackles for loss and 1.0 sack.
- As a freshman, he appeared in eight games and accumulated five tackles (three solo) and 2.0 tackles for loss

PERSONAL

- Attended Lafayette High School in Brooklyn, N.Y.
- Earned First Team All-Conference honors while in high school.
- Played in the 2020 East-West Shrine Bowl.
- In 2020, he volunteered at multiple Colts community events, including a mobile pantry distribution, Election Day initiative and caroled virtually for kids at Riley Hospital for Children.
- A native of Brooklyn. N.Y.

ADDITIONAL TRANSACTIONS

- Signed by Indianapolis to a reserve/future contract on January 10, 2021.
- Signed to the Colts practice squad on September 6, 2020.
- Waived by Indianapolis on September 5, 2020.
- Signed by the Colts as an undrafted free agent on April 29, 2020.

		CHR	IS W	/ILI	LIA	٩N	1S' -	NF	L F	REG	ULA	R S	SEAS	so	N S	STA	ΙΤΙ	ST	ICS			A COL	90.05 1.11			
							T/	ACKLE	S			II.	NTERC	EPT	IONS	3	FU	MB	LES			ST			MIS	SC
DATE	TEAM	GP	GS	TK	S	Α	TFL	YDS	SK	YDS	QBH	NO	YDS	LG	TD	PD	FF	FR	YDS	TK	S	Α	FF	FR	S	Α
2020	Colts	0	0	0	0	0	0	0	0.0	0.0	0	0	0	0	0	0	0	0	0	0	0	0	0	0	0	0
TOTAL	S	0	0	0	0	0	0	0	0.0	0.0	0	0	0	0	0	0	0	0	0	0	0	0	0	0	0	0

	7 80	CH	IRIS	W	/IL	LI	AMS	S' - I	NF	L PC	DST:	SEA	ASO	N S	STA	۱T۶	ST	ICS	3			A TO				
TACKLES INTERCEPTIONS FUMB DATE TEAM GP GS TK S A TFL YDS SK YDS QBH NO YDS LG TD PD FF FR										MBI	LES			ST			MIS	sc								
DATE	TEAM	GP	GS	TK	S	Α	TFL	YDS	SK	YDS	QBH	NO	YDS	LG	TD	PD	FF	FR	YDS	TK	S	Α	FF	FR	S	Α
2020	Colts	0	0	0	0	0	0	0	0.0	0.0	0	0	0	0	0	0	0	0	0	0	0	0	0	0	0	0
TOTAL	S	0	0	0	0	0	0	0	0.0	0.0	0	0	0	0	0	0	0	0	0	0	0	n	0	0	0	0

66 CHRIS WILLIAMS



2020 GAME-BY-GAME REGULAR-SEASON STATISTICS (COLTS)

					TAC	(LES			INT	ERCEP	TIONS	FU	MBLES		S	T	MIS	SC		
DATE	OPPONENT	P/S	TK S	Α	SK YD	S TFL	YDS	QBH	NO Y	YDS L	G TD PD	FF	FR YDS	S TK	SA	A FF FI	S	Α	W/L	SCORE
09/13	at Jaguars								PR	ACTICE	SQUAD								L	20-27
09/20	Vikings								PR	ACTICE	SQUAD								W	28-11
09/27	Jets								PR	ACTICE	SQUAD								W	36-7
10/04	at Bears								PR	ACTICE	SQUAD								W	19-11
10/11	at Browns								PR	ACTICE	SQUAD								L	23-32
10/18	Bengals								PR	ACTICE	SQUAD								W	31-27
11/01	at Lions								PR	ACTICE	SQUAD								W	41-21
11/08	Ravens								PR	ACTICE	SQUAD								L	10-24
11/12	at Titans								PR	ACTICE	SQUAD								W	34-17
11/22	Packers								PR	ACTICE	SQUAD								W	34-31+
11/29	Titans								PR	ACTICE	SQUAD								L	26-45
12/06	at Texans								PR	ACTICE	SQUAD								W	26-20
12/13	at Raiders								PR	ACTICE	SQUAD								W	44-27
12/20	Texans								PR	ACTICE	SQUAD								W	27-20
12/27	at Steelers								PR	ACTICE	SQUAD								L	24-28
01/03	Jaguars								PR	ACTICE	SQUAD								W	28-14
2020 TO	PIATO		0.0	n	nn n	n n	n	n	n	n	n n n	n	Λ .	n n	0 (n n	n n	n	11.5	

^{⊥ -} Overtime

2020 GAME-BY-GAME POSTSEASON STATISTICS (COLTS)

					T	ACKL	ES.			IN	ITERC	EPT	ION	S	FU	MB	LES			ST			MIS	SC		
DATE	OPPONENT	P/S	TK	S A	SK	YDS	TFL	YDS	QBH	NO	YDS	LG	TD	PD	FF	FR	YDS	TK	S	Α	FF	FR	S	Α	W/L	SCORE
01/09	at Bills									F	PRACT	CE S	QUA	D											L	24-27
2020 TO	TALS		0	0 0	0.0	0.0	0	0	0	0	0	0	0	0	0	0	0	0	0	0	0	0	0	0	0-1	

KHARI WILLIS

U

SAFETY (CARR-oc)

KHARI WILLIS: SELECTED BY THE COLTS IN THE FOURTH ROUND (109TH OVERALL) OF THE 2019 NFL DRAFT.



5-11 • 215 LBS NFL EXP: 3 (3RD YEAR WITH THE COLTS) BORN: 5/7/96



4TH-AND-SHORT

- In his first two seasons, he tallied 153 tackles (116 solo), 5.0 tackles for loss, 2.0 sacks, seven passes defensed, two interceptions (one returned for a touchdown), one forced fumble and three special teams stops in 28 games (23 starts).
- Participated in the Colts Youth Football Camp and the Lids for Kids event.
- His cousin is Colts Ring of Honor member Bill Brooks, who was with the team from 1986-92.
- One of Michigan State's recipients for the Big Ten Conference Medal of Honor, which recognizes academic and athletic excellence.

DOWN THE STRETCH

Bucket list: I want to travel the world and go overseas a little bit.

Pregame ritual: I pray before every game.

Nicknames: Big Guy because I was big when I was a baby.

Favorite vacation spot: Cancun, Mexico

Favorite TV show: "All American"

Best advice you've ever gotten: Don't look around and worry about what other people have, just focus on what God gave you and make the most out of it.

Inspiration/mentor: My father because he kept me level headed and was always looking for ways for me to get better as a person, not just as a player.

Pet peeves: I am claustrophobic so I hate being in small spaces.

Hidden talents: I'm not bad at playing the piano and I write poetry.

Favorite athlete growing up: LeBron James

Hobbies off the field: I like to play 2K and Madden. I also like doing community service.

KHARI WILLIS

C

CARR-co)

A SPEECH HEARD AROUND THE COUNTRY

Willis had the opportunity to speak at the Big Ten Media Luncheon in 2018 after he was nominated by then Michigan State Head Coach Mark Dantonio and was selected by the media. He was the first MSU football player to speak at the event since Kirk Cousins in 2011. Willis delivered an eight-minute speech that touched on how Big Ten athletes have a platform to impact their communities. Willis spoke about his childhood and being inspired by the Big Ten athletes he watched while growing up in Jackson, Mich. He ended up just bringing a few bullet points to the podium and felt prepared. "I went up there and after 20-30 seconds I just sunk in and started being myself," Willis said. He received a standing ovation for the speech and it has been viewed more than 276,000 times on Twitter.



NFL HIGHLIGHTS

- Has seen action in 28 games (23 starts) and has tallied 153 tackles (116 solo), 5.0 tackles for loss, 2.0 sacks, seven passes defensed, two interceptions (one returned for a touchdown), one forced fumble and three special teams stops. Has started one postseason game and recorded five tackles (four solo).
- Started 14 games in 2020 and registered 82 tackles (63 solo), 3.0 tackles for loss, 2.0 sacks, six passes defensed, two interceptions (one returned for a touchdown), one forced fumble and three special teams stops. In Week 6 vs. Cincinnati, he tallied a career-high 10 solo tackles while also adding one pass defensed. In Week 14 at Las Vegas, he registered six tackles (five solo), two passes defensed and one interception returned for a touchdown. He became the fourth Colts player in 2020 to have a pick-six. In Week 16 at Pittsburgh, he recorded five tackles (three solo), 1.0 tackle for loss, his second-career sack, one pass defensed and one special teams stop. Started one postseason game and recorded five tackles (four solo).
- In 2019, appeared in 14 games (nine starts) and totaled 71 tackles (53 solo), 2.0 tackles for loss and one pass defensed. Started his first-career game in Week 4 vs. Oakland and tallied nine tackles (eight solo), 1.0 tackle for loss and one pass defensed. In Week 14 at Tampa Bay, he had a team-high 11 tackles (nine solo).

COLLEGE HIGHLIGHTS

- Played in 46 games (30 starts) at Michigan State and finished with 196 tackles (98 solo), 6.5 tackles for loss, 4.0 sacks, 20 passes defensed, four interceptions and one forced fumble.
- In 2018, he was named a Third Team All-Big Ten

BILL BROOKS' COUSIN

Even before being drafted by the Colts, Willis already had a tie to Indianapolis. Willis' cousin is Colts Ring of Honor member, Bill Brooks. "Bill and I have always had a great relationship," Willis said. When Willis was younger and played AAU basketball, his team would travel to Indianapolis and stay with the Brooks family. In high school, Brooks would make the trip up to Jackson, Mich. to watch Willis play both football and basketball. He has

been in contact with Brooks and now that he is in Indianapolis, he is excited to grow their relationship even more. "We have always stuck together and have a great relationship, and I am looking forward to continuing to build it while I'm here."



COLLEGE HIGHLIGHTS CONT...

selection by the media and All-Big Ten honorable mention by the coaches after he started all 13 games and finished with 84 tackles (41 solo), 1.0 tackle for loss, 10 passes defensed and two interceptions. He gathered three awards at the team awards banquet, including the MSU Biggie Munn Award (most inspirational on defense), MSU Football Players Association Community Service Award and the MSU Captains Award.

- In 2017, he earned Honorable Mention All-Big Ten recognition after he started all 13 games and totaled 71 tackles (39 solo), 5.5 tackles for loss, 4.0 sacks, three passes defensed, two interceptions and one forced fumble. He won the team's Jim Adams Award, which is awarded to the unsung hero on defense.
- Played in 11 games (one start) in 2016 and recorded 30 tackles (16 solo) and two passes defensed. He earned Academic All-Big Ten honors. Also ranked second on the team with six tackles on special teams.
- In 2015, he appeared in nine games (three starts) and accumulated 11 tackles (two solo) and one pass defensed

- Attended Lumen Christi High School in Jackson, Mich. and played under Herb Brogan.
- Ranked the No. 50 best safety by Scout.com.
- Listed among the state's top seniors by The Detroit News (No. 4), 247Sports (No. 9), Lansing State Journal (No. 10), Detroit Free Press (No. 14) and ESPN.com (No. 17).
- Named a finalist for the Michigan High School Player of the Year by The Ann Arbor News.
- Selected as the Division 5-6 Player of the Year by The Associated Press.
- Named to the Detroit News and Detroit Free Press Dream Team.
- Also played running back in high school, and as a senior he rushed 241 times for 2,800 yards and 31 touchdowns.

37

KHARI WILLIS



SAFETY (CARR-oc)

PERSONAL CONT...

- He set the Lumen Christi single-game, single-season and career rushing yards records.
- Earned Associated Press Division 5-6 all-state honors as a junior after rushing for 1,262 yards and 22 touchdowns.
- Was one of Michigan State's recipients for the Big Ten Conference Medal of Honor, which recognizes academic and athletic excellence.
- Won the Chester Brewer Leadership Award from MSU, which is presented to a graduating senior in his last year of eligibility for distinguished performance in athletics and possessing a high degree of leadership qualities.
- Attended numerous Colts' mobile pantry distributions during the 2020 season as part of the No One Runs on Empty program.
- Participated in the NFL's My Cause My Cleats initiative and represented the the American Cancer Society (2020) and the Martin Luther King Community Center (2019).
- In 2019, he participated in the Colts Youth Football Camp and the Lids for Kids event.
- His cousin is Bill Brooks, former Indianapolis wide receiver and Colts Ring of Honor member who was with the team from 1986-92.

700		ŀ	HARI	WII	LLIS	S' -	- NF	L R	REG	SUL	AR S	SE <i>F</i>	ASO	N S	ST <i>F</i>	\TI	ST	IC:	S			of the				
				9 71 53 18 2 5 0.0 0.0 1 0 0 0 0 1 0 0 0 0 0 0 0 0 0 0																						
DATE	TEAM	G	GS GS	TK	S	Α	TFL	YDS	SK	YDS	QBH	NO	YDS	LG	TD	PD	FF	FR	YDS	TK	S	Α	FF	FR	S	Α
2019	Colts	1	1 9	71	53	18	2	5	0.0	0.0	1	0	0	0	0	1	0	0	0	0	0	0	0	0	0	0
2020	Colts	1	1 14	82	63	19	3	17	2.0	15.0	4	2	93	50t	1	6	1	0	0	3	2	1	0	0	0	0
TOTAL	S	2	3 23	153	116	37	5	22	2.0	15.0	5	2	93	50T	1	7	1	0	0	3	2	1	0	0	0	0

	7 41		KHA	RI	W	ILI	LIS'	- NI	=L	POS	STSE	EAS	SON	ST	ΑT	'IS	TIC	S					A STATE OF THE STA			
							T/	ACKLE	S			II	NTERC	EPT	ONS	3	FU	MBI	LES			ST			MI	SC
DATE	TEAM	GP	GS	TK	S	Α	TFL	YDS	SK	YDS	QBH	NO	YDS	LG	TD	PD	FF	FR	YDS	TK	S	Α	FF	FR	S	Α
2020	Colts	1	1	5	4	1	0	0	0.0	0.0	0	0	0	0	0	0	0	0	0	0	0	0	0	0	0	0
TOTAL	S	1	1	5	4	1	0	0	0.0	0.0	0	0	0	0	0	0	0	0	0	0	0	0	0	0	0	0

SINGLE-GAME HIGHS: DEFENSIVE

Total Tackles 11 at Tampa Bay Buccaneers, Dec 08, 2019 Tackles For Loss 1 at Pittsburgh Steelers, Dec 27, 2020 10 vs. Cincinnati Bengals, Oct 18, 2020 ...4 more at 1.

...1 more at 10. Interceptions 1 at Las Vegas Raiders, Dec 13, 2020

Sacks 1.0 at Pittsburgh Steelers, Dec 27, 20201 more at 1.
....1 more at 1.0. Interception Return Yards 50 at Las Vegas Raiders, Dec 13, 203

...1 more at 1.0. Interception Return Yards 50 at Las Vegas Raiders, Dec 13, 2020
Passes Defensed 2 at Las Vegas Raiders, Dec 13, 2020
43 vs. Minnesota Vikings, Sep 20, 2020

The state of the s

Forced Fumbles 1 vs. Houston Texans, Dec 20, 2020

SINGLE-GAME HIGHS - POSTSEASON: DEFENSIVE

Total Tackles 5 at Buffalo Bills, Jan 09, 2021



37 KHARI WILLIS



2019 GAME-BY-GAME REGULAR-SEASON STATISTICS (COLTS)

					TA	CKLES			IN	TERCI	PTI	ONS	3	FUI	MBLES			ST			MIS	C		
DATE	OPPONENT	P/S	TK	S	A SK	YDS TE	L YDS	QBH	NO	YDS	LG	TD	PD	FF	FR YDS	TK	S	Α	FF	FR	S	Α	W/L	SCORE
09/08	at Chargers	Р	2	2	0.0	0.0	0 1	0 (0	0	0	0	0	0	0 0	0	0	0	0	0	0	0	L	24-30+
09/15	at Titans	Р	7	6	1 0.0	0.0	0 (0 (0	0	0	0	0	0	0 0	0	0	0	0	0	0	0	W	19-17
09/22	Falcons	Р	3	2	1 0.0	0.0	0 (0 (0	0	0	0	0	0	0 0	0	0	0	0	0	0	0	W	27-24
09/29	Raiders	S	9	8	1 0.0	0.0	1	1 0	0	0	0	0	1	0	0 0	0	0	0	0	0	0	0	L	24-31
10/06	at Chiefs	S	3	3	0.0	0.0	0 (0 (0	0	0	0	0	0	0 0	0	0	0	0	0	0	0	W	19-13
10/20	Texans	S	5	3	2 0.0	0.0	0 (0 (0	0	0	0	0	0	0 0	0	0	0	0	0	0	0	W	30-23
10/27	Broncos	Р	3	0	3 0.0	0.0	0 (0 (0	0	0	0	0	0	0 0	0	0	0	0	0	0	0	W	15-13
11/03	at Steelers	Р	1	1	0.0	0.0	0 (0 (0	0	0	0	0	0	0 0	0	0	0	0	0	0	0	L	24-26
11/10	Dolphins	S	8	7	1 0.0	0.0	1 4	4 0	0	0	0	0	0	0	0 0	0	0	0	0	0	0	0	L	12-16
11/17	Jaguars	S	3	3	0.0	0.0	0 (0 (0	0	0	0	0	0	0 0	0	0	0	0	0	0	0	W	33-13
11/21	at Texans									INA	CTIV	Ε											L	17-20
12/01	Titans	S	3	1	2 0.0	0.0	0 (0 (0	0	0	0	0	0	0 0	0	0	0	0	0	0	0	L	17-31
12/08	at Buccaneers	S	11	9	2 0.0	0.0	0 () 1	0	0	0	0	0	0	0 0	0	0	0	0	0	0	0	L	35-38
12/16	at Saints	S	10	6	4 0.0	0.0	0 (0 (0	0	0	0	0	0	0 0	0	0	0	0	0	0	0	L	7-34
12/22	Panthers	S	3	2	1 0.0	0.0	0 (0 (-	0	0	0	0	0	0 0	0	0	0	0	0	0	0	W	38-6
12/29	at Jaguars								01	N INAC	TIVE	LIS	Γ										L	20-38
2019 TO	OTALS	14-9	71	53	18 0.0	0.0	2 !	5 1	0	0	0	0	1	0	0 0	0	0	0	0	0	0	0	7-9	

2020 GAME-BY-GAME REGULAR-SEASON STATISTICS (COLTS)

					T	ACKLE	S			IN	ITERC	EPTI	ONS	8	FU	MB	LES			ST			MIS	SC		
DATE	OPPONENT	P/S	TK	S	A SK	YDS 1	ΓFL	YDS	QBH	NO	YDS	LG	TD	PD	FF	FR	YDS	TK	S	Α	FF	FR	S	Α	W/L	SCORE
09/13	at Jaguars	S	3	1	2 1.0	6.0	1	6	1	0	0	0	0	0	0	0	0	0	0	0	0	0	0	0	L	20-27
09/20	Vikings	S	3	3	0.0	0.0	0	0	0	1	43	43	0	1	0	0	0	0	0	0	0	0	0	0	W	28-11
09/27	Jets	S	8	6	2 0.0	0.0	0	0	0	0	0	0	0	0	0	0	0	0	0	0	0	0	0	0	W	36-7
10/04	at Bears	S	3	3	0.0	0.0	0	0	0	0	0	0	0	0	0	0	0	0	0	0	0	0	0	0	W	19-11
10/11	at Browns	S	3	0	3 0.0	0.0	0	0	0	0	0	0	0	0	0	0	0	0	0	0	0	0	0	0	L	23-32
10/18	Bengals	S	10	10	0.0	0.0	0	0	0	0	0	0	0	1	0	0	0	0	0	0	0	0	0	0	W	31-27
11/01	at Lions	S	6	4	2 0.0	0.0	1	2	1	0	0	0	0	0	0	0	0	1	1	0	0	0	0	0	W	41-21
11/08	Ravens	S	9	8	1 0.0	0.0	0	0	0	0	0	0	0	0	0	0	0	0	0	0	0	0	0	0	L	10-24
11/12	at Titans	S	8	5	3 0.0	0.0	0	0	0	0	0	0	0	0	0	0	0	0	0	0	0	0	0	0	W	34-17
11/22	Packers	S	4	3	1 0.0	0.0	0	0	0	0	0	0	0	0	0	0	0	0	0	0	0	0	0	0	W	34-31+
11/29	Titans	S	5	4	1 0.0	0.0	0	0	1	0	0	0	0	1	0	0	0	1	1	0	0	0	0	0	L	26-45
12/06	at Texans										INA	CTIVE													W	26-20
12/13	at Raiders	S	6	5	1 0.0	0.0	0	0	0	1	50	50	1	2	0	0	0	0	0	0	0	0	0	0	W	44-27
12/20	Texans	S	9	8	1 0.0	0.0	0	0	0	0	0	0	0	0	1	0	0	0	0	0	0	0	0	0	W	27-20
12/27	at Steelers	S	5	3	2 1.0	9.0	1	9	1	0	0	0	0	1	0	0	0	1	0	1	0	0	0	0	L	24-28
01/03	Jaguars									0	N INA	CTIVE	LIS	Γ											W	28-14
2020 TO	OTALS	14-14	82	63	19 2.0	15.0	3	17	4	2	93	50T	1	6	1	0	0	3	2	1	0	0	0	0	11-5	

^{+ -} Overtime

2020 GAME-BY-GAME POSTSEASON STATISTICS (COLTS)

						- 1	TACKL	ES.			IN	ITERC	EPT	ION	S	FU	IMB	LES			ST			MIS	SC		
DATE	OPPONENT	P/S	TK	S	Α	SK	YDS	TFL	YDS	QBH	NO	YDS	LG	TD	PD	FF	FR	YDS	TK	S	Α	FF	FR	S	Α	W/L	SCORE
01/09	at Bills	S	5	4	1	0.0	0.0	0	0	0	0	0	0	0	0	0	0	0	0	0	0	0	0	0	0	L	24-27
2020 TO	TALS	1-1	5	4	1	0.0	0.0	0	0	0	0	0	0	0	0	0	0	0	0	0	0	0	0	0	0	0-1	

ROB WINDSOR

DEFENSIVE TACKLE



ROB WINDSOR: ORIGINALLY SELECT-ED BY THE COLTS IN THE SIXTH ROUND (193RD OVERALL) OF THE 2020 NEL DRAFT.



6-4 · 286 LBS (2ND YEAR WITH THE COLTS) RORN: 1/15/97



4TH-AND-SHORT

- In his rookie season, he saw action in two games and tallied two solo tackles.
- Earned Second Team All-Big Ten honors in 2018.
- · Became the first player drafted from his hometown Fond du Lac. Wis. since 1995 (Cory Raymer).

DOWN THE STRETCH

What is on your bucket list: Travel to different countries to experience different cultures

Do you have any pets: Yes, I have a dog named Prince. He is a King Charles Cavalier who loves to cuddle.

Do you have a pregame ritual: Before a game I like to find a quiet place and visualize myself executing the game plan and making big plays in the backfield.

Do you have any nicknames: The Big Cheese

What is the best advice you've been given: Have a vision. You need to know where you want to go. That is the first step of getting there.

Who is your mentor: My football mentor is Chuck Smith. He helped me build a foundation to be the player I am today.

What is your favorite vacation spot: Elkhart Lake, Wisconsin

What is your favorite TV show: "Avatar: The Last Airbender

What are your pet peeves: Clutter in the house

Do you have any hidden talents: Sailing

What is one thing you can't live without: My fiancée

Who was your favorite athlete growing up: Shaquille O'Neal

What are your hobbies off the field: Hiking, fishing, camping, meditating and playing with my dog





DEFENSIVE TACKLE



MAKING THE HOMETOWN PROUD

Growing up in the city of Fond du Lac, Wis., Windsor knew he wanted to make it to the NFL. After starring at Fond du Lac High School, he became the first recruit from Wisconsin in Penn State's prior 11 freshman classes. He earned All-Big-Ten third-team honors by the coaches and then became the first player drafted from the city since Cory Raymer in 1995, who played 10 seasons with Washington.



NFL HIGHLIGHTS

Appeared in two games and tallied two solo tackles.
 Also spent time on the team's practice squad.

COLLEGE HIGHLIGHTS

- Appeared in 52 games (26 starts) at Penn State (2015-19) and tallied 121 tackles (49 solo), 20.0 tackles for loss, 14.0 sacks, three forced fumbles and three fumble recoveries.
- In 2019, he was named an All-Big Ten third-team selection by the coaches and All-Big Ten honorable mention by the media and Pro Football Focus after he started 13 games and accumulated 40 tackles (28 solo), 5.0 tackles for loss and 3.5 sacks. He won the Lions Pride Outstanding Senior Player Award for the greatest career contribution to Penn State Football. Also was named to the preseason Outland Trophy watch list.
- As a redshirt junior, he was named an All-Big Ten second-team selection by The Associated Press and earned All-Big Ten honorable mention recognition after he started 12 games and recorded 39 tackles in addition to career highs in tackles for loss (11.0), sacks (7.5) and forced fumbles (two). Selected as Big Ten Defensive Player of the Week after he recorded six tackles (five solo), 2.0 tackles for loss and 2.0 sacks vs. Wisconsin. His 0.63 sacks per game ranked sixth in the Big Ten.
- In 2017, he saw action in 13 games and totaled 19 tackles (six solo), 2.5 tackles for loss, 2.0 sacks, one forced fumble and three fumble recoveries. He ranked first in the Big Ten and fourth nationally in fumble recoveries.
- As a redshirt freshman, he appeared in 14 games (one start) and tallied 23 tackles (nine solo), 1.5 tackles for loss and 1.0 sack. He earned All-Big Ten All-Freshman team honorable mention honors. Made his first career start at Purdue and totaled three tackles.
- Redshirted the 2015 season.

PERSONAL

- Attended Fond du Lac (Wis.) High School and was a three-time letterman on the football team.
- As a senior, he earned first-team all-state honors from the Wisconsin Football Coaches Association and The Associated Press after he recorded 56 tackles, 13.0 tackles for loss and 5.5 sacks.
- Selected as the *Action Reporter Media* 2014 Defensive Player of the Year.
- As a junior, he was a Valley Football Association South second-team selection after compiling 42 tackles, 22.0 tackles for loss and 4.0 sacks.
- Rated a three-star prospect.
- Also played two years of basketball.
- Participated in the NFL's My Cause My Cleats initiative and represented Keep Indianapolis Beautiful (2020).
- In 2020, he participated in a Colts' mobile pantry distribution as part of the No One Runs on Empty program.
- Majored in telecommunications.
- · Engaged to his fiancée, Tedi.
- A native of Fond du Lac, Wis.

ADDITIONAL TRANSACTIONS

- Signed by Indianapolis to a reserve/future contract on January 10, 2021.
- Signed to the Colts practice squad on November 30, 2020.
- Signed to Indianapolis' active roster from the practice squad on November 28, 2020.
 Signed to the Colts practice squad on November 23,
- 2020.
- Signed to Indianapolis' active roster from the practice squad on November 21, 2020.
- Signed to the Colts practice squad on September 6, 2020.
- · Waived by Indianapolis on September 5, 2020.
- Selected by the Colts in the sixth round (193rd overall) of the 2020 NFL Draft.

93 ROB WINDSOR



		ROB	WIN	ND:	SC	DR	'S -	NF	L R	EG	ULA	R S	EAS	SOI	N S	STA	ΤI	ST	ICS							
					TACKLES INTERCEPTIONS FUMBLES														LES			ST			MIS	SC
DATE	TEAM	GP	GS	TK	S	Α	TFL	YDS	SK	YDS	QBH	NO	YDS	LG	TD	PD	FF	FR	YDS	TK	S	Α	FF	FR	S	Α
2020	Colts	2	0	2	2	0	0	0	0.0	0.0	0	0	0	0	0	0	0	0	0	0	0	0	0	0	0	0
TOTAL	e e	2		2	2	0	0		0.0	0.0	0	0	0	0	0	0	0	0	0	0	0	0	0	0		_

	7) 63	R	ов и	۷IV	۱D	S	OR'	1 - R	NFI	L PC	STS	SEA	SO	N S	STA	\TI:	ST	ICS	3			N. C.	200			
	TACKLES INTERCEPTIONS FUMBLES																ST			MIS	sc					
DATE	TEAM	GP	GS	TK	S	Α	TFL	YDS	SK	YDS	QBH	NO	YDS	LG	TD	PD	FF	FR	YDS	TK	S	Α	FF	FR	S	Α
2020	Colts	0	0	0	0	0	0	0	0.0	0.0	0	0	0	0	0	0	0	0	0	0	0	0	0	0	0	0
TOTAL	S	0	0	0	0	0	0	0	0.0	0.0	0	0	0	0	0	0	0	0	0	0	0	0	0	0	0	0

SINGLE-GAME HIGHS: DEFENSIVE

Total Tackles 1 vs. Tennessee Titans, Nov 29, 2020

...1 more at 1.

2020 GAME-BY-GAME REGULAR-SEASON STATISTICS (COLTS)

																					•			,			
						T.	ACKI	.ES			IN	ITERC	EPTI	ONS		FU	MBL	ES			ST			MIS	SC		
DATE	OPPONENT	P/S	TK	S	Α	SK	YDS	TFL	YDS	QBH	NO	YDS	LG	TD I	PD	FF	FR	YDS	ΤK	S	Α	FF	FR	S	Α	W/L	SCORE
09/13	at Jaguars										F	RACT	CE S	QUAI)											L	20-27
09/20	Vikings										F	RACT	CE S	QUAI)											W	28-11
09/27	Jets										F	RACT	CE S	QUAI)											W	36-7
10/04	at Bears										F	RACT	CE S	QUAI)											W	19-11
10/11	at Browns										F	RACT	CE S	QUAI)											L	23-32
10/18	Bengals										F	RACT	CE S	QUAI)											W	31-27
11/01	at Lions										F	RACT	CE S	QUAI)											W	41-21
11/08	Ravens										F	PRACT	CE S	QUA)											L	10-24
11/12	at Titans										F	RACT	CE S	QUAI)											W	34-17
11/22	Packers	Р	1	1	0	0.0	0.0	0	0	0	0	0	0	0	0	0	0	0	0	0	0	0	0	0	0	W	34-31+
11/29	Titans	Р	1	1	0	0.0	0.0	0	0	0	0	0	0	0	0	0	0	0	0	0	0	0	0	0	0	L	26-45
12/06	at Texans										F	RACT	CE S	QUAI)											W	26-20
12/13	at Raiders										F	RACT	CE S	QUAI)											W	44-27
12/20	Texans										F	RACT	CE S	QUAI)											W	27-20
12/27	at Steelers										R	ESERV	E/CC	IVID-1	9											L	24-28
01/03	Jaguars										F	RACT	CE S	DUA)											W	28-14
2020 T	DTALS	2-0	2	2	n	0.0	0.0	0	0	0	0	0	0	0	n	n	0	0	0	n	0	0	O	0	n	11-5	

^{+ -} Overtime

2020 GAME-BY-GAME POSTSEASON STATISTICS (COLTS)

					- 1	ACKI	LES			l IN	ITERC	EPT	IONS	S	FU	MB	LES			ST			MI	SC		
DATE	OPPONENT	P/S	TK	S A	SK	YDS	TFL	YDS	QBH	NO	YDS	LG	TD	PD	FF	FR	YDS	TK	S	Α	FF	FR	S	Α	W/L	SCORE
01/09	at Bills									F	PRACTI	CE S	SQUA	D											L	24-27
2020 TO	OTALS		0	0 0	0.0	0.0	0	0	0	0	0	0	0	0	0	0	0	0	0	0	0	0	0	0	0-1	

96

ANTWAUN **WOODS**

C

ANTWAUN WOODS: SIGNED BY THE COLTS AS A FREE AGENT ON MAY IL 2021

DEFENSIVE TACKLE



6-1 - 307 LBS NFL EXP: 4 (IST YEAR WITH THE COLTS) BORN: 1/3/93



COLLEGE:

4TH-AND-SHORT

- In his first five seasons, he tallied 83 tackles (35 solo), 4.0 tackles for loss, 2.5 sacks, one pass defensed and two fumble recoveries in 40 games (32 starts).
- In 2018 with Dallas, he recorded singleseason career highs in tackles (34), solo tackles (15), tackles for loss (2.0) and sacks (1.5).
- As a junior in high school, he was selected First Team Los Angeles Daily News All-Area.

DOWN THE STRETCH

What is on your bucket list: I want to travel the world with a backpack.

Do you have a pregame ritual: Don't think about the game until kickoff

Do you have any nicknames: Twaun or Twocka

What is your favorite food: BBQ

What is your favorite vacation spot: Hawaii

What is one thing you can't live without: My family

Who was your favorite athlete growing up: Michael Jordan

What are your hobbies off the field: Gaming and chilling

Who is your favorite artist: Youngavelli

DEFENSIVE TACKLE



VOWING TO ADAPT

Woods had to change his lifestyle to make it to the NFL. and that didn't change once he put on an NFL iersev. Growing up. Woods was a self-described knucklehead. who would street fight and was affiliated with gangs. He knew he needed to change, and Taft (Calif.) High School helped with that. While Woods starred on the football field, he fell behind in the classroom and had to take night classes during his senior year to ensure he had enough credits for USC. He became the first person in his family to graduate college while also starting at defensive tackle his last two seasons. Once he made it to the NFL, then-Dallas Defensive Coordinator Rod Marinelli told him he needed to change his diet and lose weight if he wanted to stay in the league. Woods made the correct changes, switching up his workout regime and he stopped eating and drinking late at night. He went on to set single-season career highs in 2018 with 34 tackles, 15 solo tackles, 2.0 tackles for loss and 1.5 sacks.

NFL HIGHLIGHTS

- Has competed in 40 career games (32 starts) in his time with the Dallas Cowboys (2018-20) and Tennessee Titans (2016-17) and has compiled 83 tackles (35 solo), 4.0 tackles for loss, 2.5 sacks, one pass defensed and two fumble recoveries. He has also started two postseason contests and has tallied seven tackles (four solo) and 1.0 tackle for loss.
- In 2020, he appeared in 14 games (seven starts) and recorded 23 tackles (seven solo), 1.0 tackle for loss and 1.0 sack
- Started all 10 games he appeared in during the 2019 season and tallied 23 tackles (11 solo), 1.0 tackle for loss and one fumble recovery.
- In 2018 with Dallas, he started all 15 games he appeared in and compiled single-season career highs in tackles (34), solo tackles (15), tackles for loss (2.0) and sacks (1.5). He also added one fumble recovery.
- Spent the entire 2017 season on the Tennessee practice squad.
- In 2016, he saw action in one contest with the Titans and registered three tackles (two solo). Also spent time on the Tennessee practice squad.

COLLEGE HIGHLIGHTS

- Appeared in 51 games (33 starts) at USC (2011-15) and recorded 113 tackles (48 solo), 14.5 tackles for loss, 8.0 sacks, two passes defensed and one fumble recovery.
- As a senior, he started all 13 games and compiled 41 tackles (16 solo), 7.0 tackles for loss, 3.0 sacks and one fumble recovery.
- In 2014, he appeared in 12 games (10 starts) and accumulated 37 tackles (17 solo), 1.0 tackle for loss, 1.0 sack and one pass defensed.
- As a redshirt sophomore, he competed in 13 games (six starts) and tallied 19 tackles (eight solo), 2.0 tackles for loss, 1.0 sack and one pass defensed.
- In 2012, he saw action in all 13 games (four starts) and recorded 16 tackles (seven solo), 4.5 tackles for loss and 3.0 sacks.
- Redshirted the 2011 season.

PERSONAL

- · Attended Taft High School in Woodland Hills, Calif.
- In 2010, he earned All-America honors from Under Armour and Super Prep.
- As a senior, he garnered Second Team Los Angeles Daily News All-Area accolades after playing defensive and offensive line.
- As a junior, he tallied 38 tackles and 4.0 sacks en route to being selected First Team Los Angeles Daily News All-Area.
- Majored in sociology.
- Married to his wife, Shelby, and they have a son, Antwaun Jr., and a daughter, Parker.
- A native of Los Angeles.

ADDITIONAL TRANSACTIONS

- Released by Dallas on May 5, 2021.
- . Signed by the Cowboys as a free agent on May 30, 2018.
- Waived by Tennessee on May 22, 2018.
- Signed by the Titans to a reserve/future contract on January 15, 2018.
- Signed to the Tennessee practice squad on September 3, 2017.
- Waived by the Titans on September 2, 2017.
- Signed by Tennessee as a free agent on December 28, 2016
- Released from the Titans practice squad on September
 27, 2016.
- Signed to the Tennessee practice squad on September 5, 2016
- Waived by the Titans on September 2, 2016.
- Originally signed by Tennessee as an undrafted free agent on May 9, 2016.



		ANTW	1UA	1 V	VO	OE	os'	- NF	LI	REG	ULA	AR S	SEA	sc	N	ST	ΑT	IS	TICS	3						
							TA	CKLE	S			IŅ	ITERC		ONS	3	FU	МВ	LES			ST			MI	SC
DATE	TEAM	GP	GS	TK	S	Α	TFL	YDS	SK	YDS	QBH	NO	YDS	LG	TD	PD	FF	FR	YDS	TK	S	Α	FF	FR	S	Α
2016	Titans	1	0	2	2	0	0	0	0.0	0.0	0	0	0	0	0	0	0	0	0	0	0	0	0	0	0	0
2017	Titans	0	0	0	0	0	0	0	0.0	0.0	0	0	0	0	0	0	0	0	0	0	0	0	0	0	0	0
2018	Cowboys	15	15	34	11	23	2	8	1.5	3.0	10	0	0	0	0	1	0	1	3	0	0	0	0	0	0	0
2019	Cowboys	10	10	29	15	14	1	3	0.0	0.0	2	0	0	0	0	0	0	1	0	0	0	0	0	0	0	0
2020	Cowboys	14	7	33	16	17	0	0	1.0	10.0	4	0	0	0	0	0	0	0	0	0	0	0	0	0	0	0
TOTAL	2	40	32	98	44	54	3	11	25	13.0	16	n	n	n	n	1	n	2	3	n	n	n	n	n	n	n

	No.	AN ⁻	TWA	۱U۱	1 V	VC	100	DS' -	N	FL F	os	ΓSΕ	AS	NC	Sī	TAT	'IS	TIC	cs			A CONTRACTOR OF THE PROPERTY O	Prof.	N. IV		
DATE	TEAM	GP	GS	TK	s	Α	T. TFL	ACKLE YDS	S SK	YDS	ΩВН		ITERC YDS				FU FF	MBI FR		TK	S	ST A	FF	FR	MI:	
2017	Titans	0	0	0	0	0	0	0	0.0	0.0	0	0	0	0	0	0	0	0	0	0	0	0	0	0	0	0
2018	Cowboys	2	2	7	5	2	1	8	0.0	0.0	0	0	0	0	0	0	0	0	0	0	0	0	0	0	0	0
TOTAL	S	2	2	7	5	2	1	8	0.0	0.0	0	0	0	0	0	0	0	0	0	0	0	0	0	0	0	0

SINGLE-GAME HIGHS: DEFENSIVE

Total Tackles 7 vs. Minnesota Vikings, Nov 10, 2019 Fumb

6 vs. Cleveland Browns, Oct 04, 2020

...1 more at 6.

Sacks 1.0 at Seattle Seahawks, Sep 27, 2020

...1 more at 1.0.

Passes Defensed 1 at Indianapolis Colts, Dec 16, 2018

Fumble Recoveries 1 vs. Philadelphia Eagles, Oct 20, 2019

...1 more at 1.

Tackles For Loss 1 vs. Los Angeles Rams, Dec 15, 2019

...2 more at 1.

SINGLE-GAME HIGHS - POSTSEASON: DEFENSIVE

Total Tackles 5 at Los Angeles Rams, Jan 12, 2019
2 vs. Seattle Seahawks, Jan 05, 2019
2 vs. Seattle Seahawks, Jan 05, 2019

2 vs. seattle seallawks, sall us, 2013

2016 GAME-BY-GAME REGULAR-SEASON STATISTICS (TITANS)

						TA	CKLE	S				INTER	CEF	NOITS	IS	F	FUMI	BLES	:			ST			MIS	SC		
DATE	OPPONENT	P/S	TK	S	A :	SK Y	DS 1	ΓFL	YDS	QBH	N	IO YDS	L	G TD	PD	F	F FR	YD	S	TK	S	Α	FF	FR	S	Α	W/L	SCORE
09/11	Vikings											NOT (NC	ROST	ER												L	16-25
09/18	at Lions											NOT (NC	ROST	ER												W	16-15
09/25	Raiders											NOT (NC	ROST	ER												L	10-17
10/02	at Texans											NOT (NC	ROST	ER												L	20-27
10/09	at Dolphins											NOT (NC	ROST	ER												W	30-17
10/16	Browns											NOT (NC	ROST	ER												W	28-26
10/23	Colts											NOT (NC	ROST	ER												L	26-34
10/27	Jaguars											NOT (NC	ROST	ER												W	36-22
11/06	at Chargers											NOT (NC	ROST	ER												L	35-43
11/13	Packers											NOT (NC	ROST	ER												W	47-25
11/20	at Colts											NOT (NC	ROST	ER												L	17-24
11/27	at Bears											NOT (NC	ROST	ER												W	27-21
12/11	Broncos											NOT (NC	ROST	ER												W	13-10
12/18	at Chiefs											NOT (NC	ROST	ER												W	19-17
12/24	at Jaguars											NOT (NC	ROST	ER												L	17-38
01/01	Texans	Р	2	2	0 (0.0	0.0	0	0	0		0 0)	0 0	0		0 0)	0	0	0	0	0	0	0	0	W	24-17
2016 TO	DTALS	1-0	2	2	0 (0.0	0.0	0	0	0		0 ()	0 0	0		0 0)	0	0	0	0	0	0	0	0	9-7	



2017 GAME-BY-GAME REGULAR-SEASON STATISTICS (TITANS)

					TA	CKLES			III	NTERCE	PTIONS	F	UMBLI	ES		S	Г	MIS	SC		
DATE	OPPONENT	P/S	TK S	Α	SK Y	DS TF	L YDS	QBH	NO	YDS	LG TD F	D F	FR Y	'DS	TK	S A	FF FF	S	Α	W/L	SCORE
09/10	Raiders									DID NO	T PLAY									L	16-26
09/17	at Jaguars									DID NO	T PLAY									W	37-16
09/24	Seahawks									DID NO	T PLAY									W	33-27
10/01	at Texans									DID NO	T PLAY									L	14-57
10/08	at Dolphins									DID NO	T PLAY									L	10-16
10/16	Colts									DID NO	T PLAY									W	36-22
10/22	at Browns									DID NO	T PLAY									W	12-9+
11/05	Ravens									DID NO	T PLAY									W	23-20
11/12	Bengals									DID NO	T PLAY									W	24-20
11/16	at Steelers									DID NO	T PLAY									L	17-40
11/26	at Colts									DID NO	T PLAY									W	20-16
12/03	Texans									DID NO	T PLAY									W	24-13
12/10	at Cardinals									DID NO	T PLAY									L	7-12
12/17	at 49ers									DID NO	T PLAY									L	23-25
12/24	Rams									DID NO	T PLAY									L	23-27
12/31	Jaguars									DID NO	T PLAY									W	15-10
2017 TO	PIATO		0.0	n	n n	በበ	n n	۱ ۱	n n	n	0 0	0 (1 N	n	n	0 (n n	1 0	n	9_7	

^{+ -} Overtime

2018 GAME-BY-GAME REGULAR-SEASON STATISTICS (COWBOYS)

					TA	ACKLE	S			IN	TERCI	PTI	ONS	S	FU	МВІ	LES			ST			MIS	SC		
DATE	OPPONENT	P/S	TK	S	A SK	YDS 1	TFL	YDS	QBH	NO	YDS	LG	TD	PD	FF	FR	YDS	TK	S	Α	FF	FR	S	Α	W/L	SCORE
09/09	at Panthers	S	1	0	1 0.0	0.0	0	0	1	0	0	0	0	0	0	0	0	0	0	0	0	0	0	0	L	8-16
09/16	Giants	S	1	0	1 1.0	3.0	0	0	0	0	0	0	0	0	0	0	0	0	0	0	0	0	0	0	W	20-13
09/23	at Seahawks	S	6	2	4 0.0	0.0	0	0	0	0	0	0	0	0	0	0	0	0	0	0	0	0	0	0	L	13-24
09/30	Lions	S	2	0	2 0.0	0.0	0	0	1	0	0	0	0	0	0	0	0	0	0	0	0	0	0	0	W	26-24
10/07	at Texans	S	2	1	1 0.0	0.0	0	0	1	0	0	0	0	0	0	0	0	0	0	0	0	0	0	0	L	16-19+
10/14	Jaguars	S	1	0	1 0.5	0.0	0	0	0	0	0	0	0	0	0	0	0	0	0	0	0	0	0	0	W	40-7
10/21	at Washington	S	3	1	2 0.0	0.0	1	4	0	0	0	0	0	0	0	0	0	0	0	0	0	0	0	0	L	17-20
11/05	Titans	S	4	2	2 0.0	0.0	0	0	0	0	0	0	0	0	0	0	0	0	0	0	0	0	0	0	L	14-28
11/11	at Eagles	S	2	1	1 0.0	0.0	0	0	2	0	0	0	0	0	0	0	0	0	0	0	0	0	0	0	W	27-20
11/18	at Falcons										INA	CTIVI	E												W	22-19
11/22	Washington	S	2	1	1 0.0	0.0	0	0	0	0	0	0	0	0	0	0	0	0	0	0	0	0	0	0	W	31-23
11/29	Saints	S	2	1	1 0.0	0.0	0	0	1	0	0	0	0	0	0	0	0	0	0	0	0	0	0	0	W	13-10
12/09	Eagles	S	4	2	2 0.0	0.0	0	0	0	0	0	0	0	0	0	0	0	0	0	0	0	0	0	0	W	29-23+
12/16	at Colts	S	0	0	0.0	0.0	1	4	1	0	0	0	0	1	0	0	0	0	0	0	0	0	0	0	L	0-23
12/23	Buccaneers	S	3	0	3 0.0	0.0	0	0	2	0	0	0	0	0	0	0	0	0	0	0	0	0	0	0	W	27-20
12/30	at Giants	S	1	0	1 0.0	0.0	0	0	1	0	0	0	0	0	0	1	3	0	0	0	0	0	0	0	W	36-35
2018 TO	DTALS	15-15	34	11	23 1.5	3.0	2	8	10	0	0	0	0	1	0	1	3	0	0	0	0	0	0	0	10-6	

+ - Overtime

2019 GAME-BY-GAME REGULAR-SEASON STATISTICS (COWBOYS)

					T/	ACKLE	S			IN	TERCI	PTI	ONS	1	FUI	MBI	LES			ST			MIS	C		
DATE	OPPONENT	P/S	TK	S	A SK	YDS 1	ΓFL	YDS	QBH	NO	YDS	LG '	TD	PD	FF	FR	YDS	TK	S	Α	FF	FR	S	Α	W/L	SCORE
09/08	Giants	S	2	1	1 0.0	0.0	0	0	0	0	0	0	0	0	0	0	0	0	0	0	0	0	0	0	W	35-17
09/15	at Washington	S	0	0	0.0	0.0	0	0	0	0	0	0	0	0	0	0	0	0	0	0	0	0	0	0	W	31-21
09/22	Dolphins										INJU	JRED	1												W	31-6
09/29	at Saints										INJU	JRED	1												L	10-12
10/06	Packers										INJU	JRED	1												L	24-34
10/13	at Jets	S	2	1	1 0.0	0.0	0	0	0	0	0	0	0	0	0	0	0	0	0	0	0	0	0	0	L	22-24
10/20	Eagles	S	1	0	1 0.0	0.0	0	0	2	0	0	0	0	0	0	1	0	0	0	0	0	0	0	0	W	37-10
11/04	at Giants	S	4	2	2 0.0	0.0	0	0	0	0	0	0	0	0	0	0	0	0	0	0	0	0	0	0	W	37-18
11/10	Vikings	S	7	4	3 0.0	0.0	0	0	0	0	0	0	0	0	0	0	0	0	0	0	0	0	0	0	L	24-28
11/17	at Lions	S	1	0	1 0.0	0.0	0	0	0	0	0	0	0	0	0	0	0	0	0	0	0	0	0	0	W	35-27
11/24	at Patriots	S	3	2	1 0.0	0.0	0	0	0	0	0	0	0	0	0	0	0	0	0	0	0	0	0	0	L	9-13
11/28	Bills										INJU	JRED													L	15-26
12/05	at Bears										INJU	JRED	1												L	24-31
12/15	Rams	S	5	3	2 0.0	0.0	1	3	0	0	0	0	0	0	0	0	0	0	0	0	0	0	0	0	W	44-21
12/22	at Eagles	S	4	2	2 0.0	0.0	0	0	0	0	0	0	0	0	0	0	0	0	0	0	0	0	0	0	L	9-17
12/29	Washington										INJU	JRED													W	47-16
2019 TO	DTALS	10-10	29	15	14 0.0	0.0	1	3	2	0	0	0	0	0	0	1	0	0	0	0	0	0	0	0	8-8	



2020 GAME-BY-GAME REGULAR-SEASON STATISTICS (COWBOYS)

																			`					,		
					T.	ACKL	S			IN	TERCI	PTI	ONS	S	FU	MB	LES			ST			MIS	C		
DATE	OPPONENT	P/S	TK	S	A SK	YDS	TFL	YDS	QBH	NO	YDS	LG	TD	PD	FF	FR	YDS	TK	S	Α	FF	FR	S	Α	W/L	SCORE
09/13	at Rams	Р	2	1	1 0.0	0.0	0	0	0	0	0	0	0	0	0	0	0	0	0	0	0	0	0	0	L	17-20
09/20	Falcons	P	2	0	2 0.0	0.0	0	0	0	0	0	0	0	0	0	0	0	0	0	0	0	0	0	0	W	40-39
09/27	at Seahawks	Р	3	2	1 1.0	10.0	0	0	2	0	0	0	0	0	0	0	0	0	0	0	0	0	0	0	L	31-38
10/04	Browns	P	6	3	3 0.0	0.0	0	0	0	0	0	0	0	0	0	0	0	0	0	0	0	0	0	0	L	38-49
10/11	Giants	P	1	1	0.0	0.0	0	0	0	0	0	0	0	0	0	0	0	0	0	0	0	0	0	0	W	37-34
10/19	Cardinals	P	1	1	0.0	0.0	0	0	0	0	0	0	0	0	0	0	0	0	0	0	0	0	0	0	L	10-38
10/25	at Washington	Р	3	0	3 0.0	0.0	0	0	0	0	0	0	0	0	0	0	0	0	0	0	0	0	0	0	L	3-25
11/01	at Eagles	S	3	2	1 0.0	0.0	0	0	1	0	0	0	0	0	0	0	0	0	0	0	0	0	0	0	L	9-23
11/08	Steelers	S	2	1	1 0.0	0.0	0	0	0	0	0	0	0	0	0	0	0	0	0	0	0	0	0	0	L	19-24
11/22	at Vikings	S	4	1	3 0.0	0.0	0	0	0	0	0	0	0	0	0	0	0	0	0	0	0	0	0	0	W	31-28
11/26	Washington	S	0	0	0.0	0.0	0	0	0	0	0	0	0	0	0	0	0	0	0	0	0	0	0	0	L	16-41
12/08	at Ravens	S	1	0	1 0.0	0.0	0	0	0	0	0	0	0	0	0	0	0	0	0	0	0	0	0	0	L	17-34
12/13	at Bengals	S	3	2	1 0.0	0.0	0	0	1	0	0	0	0	0	0	0	0	0	0	0	0	0	0	0	W	30-7
12/20	49ers	S	2	2	0.0	0.0	0	0	0	0	0	0	0	0	0	0	0	0	0	0	0	0	0	0	W	41-33
12/27	Eagles									IN	JURED	RES	ERV	Έ											W	37-17
01/03	at Giants									IN	JURED	RES	ERV	Έ											L	19-23
2020 TO	DTALS	14-7	33	16	17 1.0	10.0	0	0	4	0	0	0	0	0	0	0	0	0	n	n	0	0	0	n	6-10	

2017 GAME-BY-GAME POSTSEASON STATISTICS (TITANS)

					T/	CKLE	S			l II	NTERC	EPTI	ONS		FUI	ИΒΙ	LES			ST			MIS	C		
DATE	OPPONENT	P/S	TK S	Α:	SK 1	/DS 1	ΓFL	YDS	QBH	NC	YDS	LG	TD F	D	FF	FR	YDS	TK	S	ΑI	FF	FR	S	Α	W/L	SCORE
01/06	at Chiefs										PRACT	CE S	QUAD)											W	22-21
01/13	at Patriots										PRACT	CE S	QUAD)											L	14-35
2017 TO	TALS		0.0	0 0	0.0	0.0	0	0	0	-	0 0	0	0	0	0	n	0	0	0	n	0	n	0	0	1-1	

2018 GAME-BY-GAME POSTSEASON STATISTICS (COWBOYS)

						1	TACKL	ES			IN	TERC	EPT	ION	S	FU	ІМВ	LES			ST			MIS	C		
DATE	OPPONENT	P/S	TK	S	Α	SK	YDS	TFL	YDS	QBH	NO	YDS	LG	TD	PD	FF	FR	YDS	TK	S	Α	FF	FR	S	Α	W/L	SCORE
01/05	Seahawks	S	2	2	0	0.0	0.0	1	8	0	0	0	0	0	0	0	0	0	0	0	0	0	0	0	0	W	24-22
01/12	at Rams	S	5	3	2	0.0	0.0	0	0	0	0	0	0	0	0	0	0	0	0	0	0	0	0	0	0	L	22-30
2010 T	TALC	2.2	7	-	2	n n	0.0	- 1	0	n	0	0	n	n	n	n	0	0	n	n	n	n	n	n	n	1.1	

CORNERBACK



ROCK YA-SIN: SELECTED BY THE COLTS IN THE SECOND ROUND (34TH OVERALL) OF THE 2019 NFL DRAFT.



6-0 * 190 LBS NFL EXP: 3 (3RD YEAR WITH THE COLTS) BORN: 5/23/96



4TH-AND-SHORT

- In his first two seasons, he recorded 105 tackles (88 solo), 2.0 tackles for loss, 12 passes defensed, two interceptions, one forced fumble, one fumble recovery and two special teams stops in 28 games (22 starts).
- · Real name is Abdurrahman Ibn Ya-Sin.
- In 2019, he participated in the Colts Youth Football Camp and the Lids for Kids event.
- Earned a single-digit jersey at Temple, which is awarded to the nine toughest players on the team.
- A two-time state wrestling champion, who declined wrestling scholarships to pursue football.

DOWN THE STRETCH

What is on your bucket list: I want to have a successful NFL career. I want to get my bachelor's in psychology. I want to go to physical therapy school and get a master's degree. I also want to travel the world with my mom.

What is your pregame ritual: I like to go out and play catch before warmups with one of my teammates. Then come back in the locker room and listen to some Meek Mill.

Do you have any nicknames: Rock

Favorite artist: Meek Mill

Favorite food: Chicken wings

Favorite movie: "Bad Boys"

Favorite TV show: "Spartacus"

Who is a mentor that you look up to: Eric Berry

What is one thing you can't live without: My family

Who was your favorite athlete growing up: Troy Polamalu





ROCK YA-SIN

CORNERBACK

(va-SEEN)

A TOUGH DECISION

Ya-Sin was a two-time wrestling state champion in high school in two different weight classes (145 lbs and 152 lbs). He didn't test out football until his junior year of high school and after the season his wrestling coach gave him some wise words in terms of his football potential. "You just started playing football. In one year you've seen how far you have come, imagine how far you can go," his coach said. When Ya-Sin talked to Presbyterian College Head Coach Tommy Spangler he felt even more comfortable with his decision to play football instead of wrestling in college. "I believed in him. I trusted him," said Ya-Sin. He left wrestling scholarships on the table from Virginia Tech, Virginia and N.C. State. It all ended up paying off in the end when he eventually transferred to Temple and performed well enough to get invited to the NFL Combine and to be selected in the second round of the 2019 NFL



THE NAME ROCK

Ya-Sin is known by Rock now, but that wasn't always the case. He was born Abdurrahman Ibn Ya-Sin and didn't start going by Rock until he was in high school. During his sophomore year of high school, his wrestling coach, Keith Johnson, couldn't pronounce his first name and started calling him Rock. "It just stuck," Ya-Sin said. It didn't end up being on sport guides until his football coach started calling him Rock in 11th grade and added the name to the official roster.

NFL HIGHLIGHTS

- Has competed in 28 games (22 starts) and recorded 105 tackles (88 solo), 2.0 tackles for loss, 12 passes defensed, two interceptions, one forced fumble, one fumble recovery and two special teams stops.
- In 2020, he appeared in 13 games (eight starts) and registered 44 tackles (35 solo), seven passes defensed, one interception, one forced fumble and one special teams stop. In Week 11 vs. Green Bay, he tallied four tackles (three solo), one pass defensed and one interception.
- Played in 15 games (14 starts) in 2019 and accumulated 61 tackles (53 solo), 2.0 tackles for loss, five passes defensed, one interception, one fumble recovery and one special teams stop. In Week 7 vs. Houston, he had a career-high seven tackles (six solo). In Week 11 vs. Jacksonville, he recorded six tackles (five solo), 1.0 tackle for loss, one pass defensed and one interception.

HELP FROM A PRO BOWLER

Ya-Sin didn't start playing football until his junior year of high school after getting advice from his wrestling coach to try out the sport. Before his first season, Ya-Sin attended Eric Berry's summer football camp and had the opportunity to chat with Berry there. "He gave me some advice on working hard and putting my all into this." They still stay in touch to his day and Ya-Sin credits Berry's

advice as the start of his preparation for the NFL. "It really stuck with me for a long time." In the summer of 2019, Ya-Sin had the chance to be one of the coaches for Berry's camp.



COLLEGE HIGHLIGHTS

- Played in 45 games (35 starts) between his time at Presbyterian College (2015-17) and Temple (2018) and recorded 142 tackles, 5.0 tackles for loss, seven interceptions, 31 passes defensed and three fumble recoveries.
- In his lone season at Temple, he started 12 games and was named a First Team American Athletic Conference choice after finishing with 47 tackles (36 solo), 2.0 tackles for loss and 12 passes defensed. He earned a single-digit jersey, which are awarded to the nine toughest players on the team.
- In 2017 at Presbyterian College, he started 11 games and was named a First Team All-Big South selection after recording 49 tackles, a school-record five interceptions and two fumble recoveries.
- As a sophomore, he started 11 games and tallied 31 tackles, 2.0 tackles for loss, one fumble recovery, nine passes defensed and one defensive touchdown.
- In 2015, he appeared in 11 games (two starts) and accumulated 15 tackles and two passes defensed.

- · Attended Southwest Dekalb (Ga.) High School.
- Was a two-time all-county and all-region selection and Dekalb's leader in interceptions.
- A three-time region champion, three-time county champion and two-time state champion wrestler.
- . A member of both the honor roll and principal's list.
- Participated in the NFL's My Cause My Cleats initiative and represented Kids Against Hunger (2019-20).
- In 2019, he participated in the Colts Youth Football Camp and the Lids for Kids event.
- Born Abdurrahman Ibn Ya-Sin.



ROCK **YA-SIN** CORNERBACK



		RO	CK Y	′A-8	118	V'S	- N	IFL I	RE	GUI	_AR	SE	ASC	NC	ST	ΑT	IS	TIC	cs							
							TA	CKLES	S			II.	NTERC	ЕРТ	ION	S	FU	МВ	LES			ST			MI	SC
DATE	TEAM	GP	GS	TK	S	Α	TFL	YDS	SK	YDS	QBH	NO	YDS	LG	TD	PD	FF	FR	YDS	TK	S	Α	FF	FR	S	Α
2019	Colts	15	14	61	53	8	2	6	0.0	0.0	0	1	0	0	0	5	0	1	0	1	1	0	0	0	0	0
2020	Colts	13	8	44	35	9	0	0	0.0	0.0	0	1	0	0	0	7	1	0	0	1	1	0	0	0	0	0
TOTAL	c	20	22	105	00	17	2	6	0.0	0.0	n	2	n	n	n	12	- 1	- 1	n	2	2	n	n	n	n	n

			ROCI	K Y	Ά	s	IN'S	6 - N	IFL	РО	STS	EA	102	1 S	TA	TIS	TI	cs					30.00 - 12			
							T/	ACKLE	S			II	ITERC	EPTI	ONS	:	FU	IMB	LES			ST			MI	SC
DATE	TEAM	GP	GS	TK	S	Α	TFL	YDS	SK	YDS	QBH	NO	YDS	LG	TD	PD	FF	FR	YDS	TK	S	Α	FF	FR	S	Α
2020	Colts	0	0	0	0	0	0	0	0.0	0.0	0	0	0	0	0	0	0	0	0	0	0	0	0	0	0	0
TOTAL	S	0	0	0	0	0	0	0	0.0	0.0	0	0	0	0	0	0	0	0	0	0	0	0	0	0	0	0

SINGLE-GAME HIGHS: DEFENSIVE

Total Tackles 10 at New Orleans Saints, Dec 16, 2019 8 at Cleveland Browns, Oct 11, 2020.

7 vs. Houston Texans, Oct 20, 2019

Passes Defensed 2 vs. Cincinnati Bengals, Oct 18, 2020 1 at Pittsburgh Steelers, Dec 27, 2020

...9 more at 1. **Forced Fumbles**

1 vs. Cincinnati Bengals, Oct 18, 2020 Fumble Recoveries 1 at Tampa Bay Buccaneers, Dec 08, 2019 **Tackles For Loss** 1 at New Orleans Saints, Dec 16, 2019 ...1 more at 1.

Interceptions 1 vs. Green Bay Packers, Nov 22, 2020 ...1 more at 1.

Special Teams Tackles 1 at Houston Texans, Dec 06, 2020

...1 more at 1.

2019 GAME-BY-GAME REGULAR-SEASON STATISTICS (COLTS)

						T/	ACKL	ES			IN	TERCI	PT	IONS	8	FU	MBI	ES			ST			MIS	C		
DATE	OPPONENT	P/S	TK	S	Α	SK	YDS	TFL	YDS	QBH	NO	YDS	LG	TD	PD	FF	FR	YDS	TK	S	Α	FF	FR	S	Α	W/L	SCORE
09/08	at Chargers	S	2	2	0	0.0	0.0	0	0	0	0	0	0	0	0	0	0	0	0	0	0	0	0	0	0	L	24-30+
09/15	at Titans	S	3	1	2	0.0	0.0	0	0	0	0	0	0	0	0	0	0	0	0	0	0	0	0	0	0	W	19-17
09/22	Falcons	P	2	1	1	0.0	0.0	0	0	0	0	0	0	0	0	0	0	0	0	0	0	0	0	0	0	W	27-24
09/29	Raiders	S	4	4	0	0.0	0.0	0	0	0	0	0	0	0	1	0	0	0	0	0	0	0	0	0	0	L	24-31
10/06	at Chiefs	S	6	6	0	0.0	0.0	0	0	0	0	0	0	0	0	0	0	0	0	0	0	0	0	0	0	W	19-13
10/20	Texans	S	7	6	1	0.0	0.0	0	0	0	0	0	0	0	0	0	0	0	0	0	0	0	0	0	0	W	30-23
10/27	Broncos	S	4	4	0	0.0	0.0	0	0	0	0	0	0	0	0	0	0	0	1	1	0	0	0	0	0	W	15-13
11/03	at Steelers	S	2	2	0	0.0	0.0	0	0	0	0	0	0	0	0	0	0	0	0	0	0	0	0	0	0	L	24-26
11/10	Dolphins	S	4	4	0	0.0	0.0	0	0	0	0	0	0	0	1	0	0	0	0	0	0	0	0	0	0	L	12-16
11/17	Jaguars	S	6	5	1	0.0	0.0	1	2	0	1	0	0	0	1	0	0	0	0	0	0	0	0	0	0	W	33-13
11/21	at Texans											INA	CTIV	Æ												L	17-20
12/01	Titans	S	1	1	0	0.0	0.0	0	0	0	0	0	0	0	0	0	0	0	0	0	0	0	0	0	0	L	17-31
12/08	at Buccaneers	S	4	4	0	0.0	0.0	0	0	0	0	0	0	0	1	0	1	0	0	0	0	0	0	0	0	L	35-38
12/16	at Saints	S	10	8	2	0.0	0.0	1	4	0	0	0	0	0	0	0	0	0	0	0	0	0	0	0	0	L	7-34
12/22	Panthers	S	4	3	1	0.0	0.0	0	0	0	0	0	0	0	1	0	0	0	0	0	0	0	0	0	0	W	38-6
12/29	at Jaguars	S	2	2	0	0.0	0.0	0	0	0	0	0	0	0	0	0	0	0	0	0	0	0	0	0	0	L	20-38
2019 TO	OTALS	15-14	61	53	8	0.0	0.0	2	6	0	1	0	0	0	5	0	1	0	1	1	0	0	0	0	0	7-9	

+ - Overtime





2020 GAME-BY-GAME REGULAR-SEASON STATISTICS (COLTS)

						T/	ACKL	ES			IN	TERC	EPT	ION	S	FU	MBI	ES			ST			MIS	C		
DATE	OPPONENT	P/S	TK	S	Α	SK	YDS	TFL	YDS	QBH	NO	YDS	LG	TD	PD	FF	FR	YDS	TK	S	Α	FF	FR	S	Α	W/L	SCORE
09/13	at Jaguars	S	4	3	1	0.0	0.0	0	0	0	0	0	0	0	0	0	0	0	0	0	0	0	0	0	0	L	20-27
09/20	Vikings										0	N INA	CTIV	E LIS	T											W	28-11
09/27	Jets										0	N INA	CTIV	E LIS	T											W	36-7
10/04	at Bears	P	1	1	0	0.0	0.0	0	0	0	0	0	0	0	1	0	0	0	0	0	0	0	0	0	0	W	19-11
10/11	at Browns	S	8	6	2	0.0	0.0	0	0	0	0	0	0	0	1	0	0	0	0	0	0	0	0	0	0	L	23-32
10/18	Bengals	S	6	6	0	0.0	0.0	0	0	0	0	0	0	0	2	1	0	0	0	0	0	0	0	0	0	W	31-27
11/01	at Lions	S	2	1	1	0.0	0.0	0	0	0	0	0	0	0	0	0	0	0	0	0	0	0	0	0	0	W	41-21
11/08	Ravens	S	2	2	0	0.0	0.0	0	0	0	0	0	0	0	0	0	0	0	0	0	0	0	0	0	0	L	10-24
11/12	at Titans	P	4	3	1	0.0	0.0	0	0	0	0	0	0	0	0	0	0	0	0	0	0	0	0	0	0	W	34-17
11/22	Packers	S	4	3	1	0.0	0.0	0	0	0	1	0	0	0	1	0	0	0	0	0	0	0	0	0	0	W	34-31+
11/29	Titans	Р	3	2	1	0.0	0.0	0	0	0	0	0	0	0	0	0	0	0	0	0	0	0	0	0	0	L	26-45
12/06	at Texans	P	2	2	0	0.0	0.0	0	0	0	0	0	0	0	0	0	0	0	1	1	0	0	0	0	0	W	26-20
12/13	at Raiders	Р	4	4	0	0.0	0.0	0	0	0	0	0	0	0	1	0	0	0	0	0	0	0	0	0	0	W	44-27
12/20	Texans	S	0	0	0	0.0	0.0	0	0	0	0	0	0	0	0	0	0	0	0	0	0	0	0	0	0	W	27-20
12/27	at Steelers	S	4	2	2	0.0	0.0	0	0	0	0	0	0	0	1	0	0	0	0	0	0	0	0	0	0	L	24-28
01/03	Jaguars										0	N INA	CTIV	E LIS	T											W	28-14
2020 T	PIATO	13_8	44	25	q	n n	0.0	n	n	n	1	n	n	n	7	1	n	n	1	1	n	n	n	n	n	11.5	

^{+ -} Overtime

2020 GAME-BY-GAME POSTSEASON STATISTICS (COLTS)

					1	FACKI	LES .			l IN	ITERC	EPT	ION	S	FU	MB	LES			ST			MIS	C		
DATE	OPPONENT	P/S	TK	S	A SK	YDS	TFL	YDS	QBH	NO	YDS	LG	TD	PD	FF	FR	YDS	TK	S	Α	FF	FR	S	Α	W/L	SCORE
01/09	at Bills										INA	ACTI	VE												L	24-27
2020 T	DTALS		0	0	0.0	0.0	0	0	0	0	0	0	0	0	0	0	0	0	0	0	0	0	0	0	0-1	



2021 NFL DRAFT PICKS

KWITY PAYE

DEFENSIVE END

(OWIT-tee PAY

KWITY PAYE: SELECTED BY THE COLTS IN THE FIRST ROUND (21ST OVERALL) OF THE 2021 NFL DRAFT.





6-3 *265 LBS NFL EXP: ROOKIE BORN: 11/19/98



4TH-AND-SHORT

- Appeared in 38 games (20 starts) at Michigan (2017-20) and tallied 100 tackles (56 solo), 23.5 tackles for loss, 11.5 sacks, one pass defensed, one forced fumble and one fumble recovery.
- In 2020, he was selected a team captain and earned Second Team All-Big Ten honors from the media.
- His mother moved their family from the Republic of Guinea to Rhode Island when he was six months old.
- Named the 2016 Rhode Island Gatorade Player of the Year.

DOWN THE STRETCH

What is on your bucket list: I want to go skydiving.

What is the best advice you've been given: If your name is on it, make sure it's the best representation of you.

Who is your mentor: My mom

Who is your favorite artist J. Cole

What is your favorite vacation spot: South Africa

What is your favorite TV show: "Dexter"

What is your favorite movie: "Friday Night Lights"

What are your pet peeves: Loud chewing, lying, selfishness

What is one thing you can't live without: My

Who was your favorite athlete growing up: LeBron James

What are your hobbies off the field: Watch TV shows

KWITY **PAYE**

DEFENSIVE END

OWIT-tee PAY)

AN IMPROBABLE JOURNEY

Paye's family has gone through a lot for him to have the opporunity to play in the NFL. Paye's mother, Agnes, grew up in Liberia, but when she was 12 years old, a civil war broke out and the area became very unsafe. Her father had his house burned down, and she wasn't able to even check on him because of the war going on. Agnes moved the family when Paye was six months old from the Republic of Guinea to the Lockwood projects in Providence, R.I. Paye started playing football and decided to attend Bishop Hendricken, where former NFL player Will Blackmon played high school football. The only issue was that it was a private school that didn't come cheap, and Agnes would have to work two or even three jobs to cover the expenses. Paye had to convince his mom to let him attend because he felt that if he went there, received good grades and starred on the field, that he would have a good chance to land a scholarship to play football collegiately. Paye made it all worth it, earning Rhode Island's Gatorade Player of the Year award as well as being named Rhode Island's Defensive Player of the Year by USA Today. He was a part of four State championship teams en route to earning scholarship offers from many Division I programs, before selecting Michigan. At Michigan, he registered 100 tackles (56 solo), 23.5 tackles for loss and 11.5 sacks, setting him up to be a first-round draft pick. In an interview right after he was drafted, Paye was able to express his gratitude to his mother for helping him get where he is, saying, "She's done working. She's retired."



TUFF (THE UNIFORM FUNDING FOUNDATION)

While in college, one of Paye's teammates, Adam Shibley, had an idea to help under-served youth sports teams. He created the non-profit, TUFF (The Uniform Funding Foundation), that raises money to supply uniforms to youth sports teams that may not have the resources. Paye served as a board member, specifically the multicultural

and player relations director throughout college. On draft night, Paye decided to release a 1-of-1 NFT (non-fungible token) that people could bid on with all proceeds going to TUFF. He also signed four pairs of limited-edition Jordan cleats that were up for auction benefiting TUFF.



ALWAYS CARRYING MOTIVATION

Paye is a goal-driven man, and always wants to make sure he is staying focused on the prize. He has achieved the goal of making it to the NFL, but he is far from done. Paye has had the same wallet since sixth grade with a notecard that keeps him motivated. Some of the quotes on it are: "Nothing worth having comes easy," "Nothing will get in the way of me achieving my dreams," "Work hard and take care of my family," "God gives his toughest battles to his strongest soldiers" and "Remember when you wanted what you currently have." He also carries another notecard that includes different things he is thankful for, including his mom, his brothers, his coaches, his teammates, his athletic ability, his education, his close friends, the things he has and then his life. Paye says, "Those keep me grounded, keep me humble and remind me where I came from."



KWITY **PAYE**

DEFENSIVE END

(OWIT-tee PAY)

COLLEGE HIGHLIGHTS

- Appeared in 38 games (20 starts) at Michigan (2017-20) and tallied 100 tackles (56 solo), 23.5 tackles for loss, 11.5 sacks, one pass defensed, one forced fumble and one fumble recovery.
- As a senior team captain, he was selected Second Team All-Big Ten by the media after he started all four games he appeared in and registered 16 tackles (12 solo), a team-high 4.0 tackles for loss and 2.0 sacks. He also was named a Senior CLASS Award finalist and earned Academic All-Big Ten honors. Paye was selected as the team's Defensive Lineman of the Week against Minnesota after he started the game and recorded four solo tackles, 3.0 tackles for loss and 2.0 sacks.
- In 2019, he earned Second Team All-Big Ten accolades from the coaches after he started all 12 games and accumulated a single-season career-high 50 tackles (26 solo), a team-high 12.5 tackles for loss, 6.5 sacks and one fumble revovery. He was selected as the corecipient of the Richard Katcher Award (Michigan's best defensive lineman or outside linebacker) along with Aidan Hutchinson. Paye earned Academic All-Big Ten accolades. Named the team's Defensive Player of the Week against Rutgers after he started the game and tallied six tackles (four solo), 3.5 tackles for loss and 1.5 sacks.
- As a sophomore, he saw action in 13 games (four starts) and registered 29 tackles (18 solo), 5.5 tackles for loss, 2.0 sacks, one pass defensed and one forced fumble. He was named the team's Defensive Lineman of the Week for his performances at Northwestern, vs. Maryland and vs. Indiana. Started against Northwestern and accumulated four solo tackles, 2.0 tackles for loss and 2.0 sacks. Paye gamered Academic All-Big Ten honors.
- In 2017, he appeared in nine games and tallied five tackles, 1.5 tackles for loss and 1.0 sack. Registered three tackles, 1.0 tackle for loss and his first-career sack at Penn State.

- Attended Bishop Hendricken High School in Warwick, R.I. and was rated the No.1 player coming out of the state by ESPN.
- As a senior, he was named the 2016 Rhode Island Gatorade Player of the Year after he led the team to their seventh-consecutive state title and tallied 65 tackles, 12.0 tackles for loss and 4.5 sacks. He also registered 651 rushing yards and 13 touchdowns at running back.
- In 2016, he was named the USA Today Rhode Island Defensive Player of the Year.
- As a senior, he earned Under Armour All-America accolades.
- As a junior, he recorded 54 tackles and 3.5 sacks.
- Also competed in track and was a state champion in the long jump and part of the state champion 4x100 relay team.
- Born in the Republic of Guinea and moved to Rhode Island when he was six months old.
- His brother, Komotay Koffie, was a defensive back at New Mexico State (2017-19).
- Majored in Afro-American and African studies.
- First name is pronounced QWIT-tee.
 Last name is pronounced PAY.
- Grew up in Providence, R.I.



54 DAYO **ODEYINGBO**

DEFENSIVE END

DAYO ODEYINGBO: SELECTED BY THE COLTS IN THE SECOND ROUND (54TH OVERALL) OF THE 2021 NFL DRAFT.



6-6 · 286 LBS NFL EXP: ROOKIE BORN: 9/24/99



4TH-AND-SHORT

- Appeared in 44 games (29 starts) at Vanderbilt (2017-20) and recorded 125 tackles (62 solo), 31.0 tackles for loss, 12.0 sacks, three passes defensed, one interception, one forced fumble and two fumble recoveries.
- His 31.0 tackles for loss rank fifth in Vanderbilt history.
- · Was a senior team captain and earned Second Team All-SEC accolades.
- Full name is Temidayo Jordan Odeyingbo.
- His older brother, Dare, also played football at Vanderbilt and spent time with the Bengals and Buccaneers as a rookie in 2019.

BROTHERS. THEN TEAMMATES

Dayo's older brother, Dare, was a mentor for Dayo growing up. They attended different high schools in Irving, Texas with Dare attending Cistercian Prep and Davo attending Carrollton Ranchview, so they never competed on the same football team. Dare went on to play at Vanderbilt in 2015 seeing action in eight games as a true freshman. When Dayo was deciding where he wanted to play collegiately in 2016, his brother didn't want to persuade him one way or another. Dayo

still ended up choosing Vanderbilt and the brothers became teammates for the first time in their careers. They starred together on the defensive line, and they both earned opportunities in the NFL.





54 DAYO **ODEYINGBO**

U

DEFENSIVE END

FAMILY, FOOTBALL, FOOD.

Growing up, Odeyingbo and his brother were only allowed to watch certain channels on TV during the week — Food Network, Animal Planet and Discovery Channel. Odeyingbo enjoyed the Food Network, and naturally as a competitor, loved the shows with food competitions. He enjoyed cooking as a child, often assisting his mom in the kitchen at home. While at Vanderbilt, Odeyingbo decided to move off campus just so he was able to have a kitchen to cook in and would cook for his teammates from time to time.

COLLEGE HIGHLIGHTS

- Appeared in 44 games (29 starts) at Vanderbilt (2017-20) and recorded 125 tackles (62 solo), 31.0 tackles for loss, 12.0 sacks, three passes defensed, one interception, one forced fumble and two fumble recoveries. His 31.0 tackles for loss rank fifth in Vanderbilt history.
- As a senior team captain, he garnered Second Team All-SEC honors after he started all eight games he appeared in and accumulated 32 tackles (15 solo), a team-high 8.0 tackles for loss and a team-high 5.5 sacks.
- In 2019, he appeared in 12 games (11 starts) and registered 45 tackles (20 solo), a team-high 12.0 tackles for loss and 1.5 sacks. Tallied at least four tackles in six of his last eight games. Against East Tennessee State, he recorded seven tackles (three solo), 3.5 tackles for loss and 1.5 sacks.
- As a sophomore, he saw action in 12 games (10 starts) and accumulated 28 tackles (17 solo), 6.5 tackles for loss, 2.5 sacks, two passes defensed, one forced fumble and two fumble recoveries (one returned for a touchdown). Ranked second in tackles for loss among Commodores. Had a team-high two fumble recoveries and returned one for a touchdown. Against Mississippi, he recorded four solo tackles, 2.0 tackles for loss, 2.0 sacks and one pass defensed.
- In 2017, he competed in 12 games and tallied 20 tackles (10 solo), 4.5 tackles for loss, 2.5 sacks, one pass defensed and one interception. He was one of six Vanderbilt true freshmen to see game action. Recorded multiple tackles in eight games. Against Alabama A&M, he recorded two tackles, half a tackle for loss and his first-career interception.

- Attended Carrollton Ranchview High School in Irving, Texas and was rated a four-star prospect by ESPN and Scout.
- As a senior, he totaled 47 tackles, 20.0 tackles for loss, 7.0 sacks and three forced fumbles.
- Earned all-area honors in 2015 and 2016.
- Lettered in track as well in hurdles and shot put.
- · His parents are natives of Nigeria.
- His older brother, Dare, also played football at Vanderbilt (2015-18) and spent time with the Bengals and Buccaneers as a rookie in 2019.
- · Majored in medicine, health and society.
- Full name is Temidayo Jordan Odeyingbo.
- First name is pronounced DIE-oh.
- Last name is pronounced oh-DANG-boh.
- Grew up in Irving, Texas.



TIGHT END



KYLEN GRANSON: SELECTED BY THE COLTS IN THE FOURTH ROUND 027TH OVERALL) OF THE 2021 NFL DRAFT.



6-3 242 LBS NFL EXP: ROOKIE RORN-3/27/98



4TH-AND-SHORT

- Competed in 41 total games (30 starts) at SMU (2019-20) and Rice (2016-17) and recorded 129 receptions for 1.879 vards and 16 touchdowns.
- Holds the SMU school record for the most career receiving touchdowns (14) by a tight end and finished his career at SMU second in receptions (78) and receiving yards (1,257) by a tight end.
- In 2020, he garnered First Team All-AAC honors.
- · Held the last name of Skonning until his senior season of college, when he took the last name of his stepdad, David Granson.

KG'S KIDS

When Granson was little, he loved playing video games so his mom cut him a deal. For every minute he spent reading a book, he could earn an equal amount of time to play video games. It was supposed to be a form of discipline, but it led to Granson starting to enjoy reading instead of dreading it. It developed into passion of his, and he created his own 501 (c) (3) to help spread his love of reading to kids. KG's Kids works to expose students to the importance of reading by providing opportunities and supplies to help support student's reading careers. The foundation has donated books to classrooms, helped teachers build racially inclusive classroom libraries, and delivered backpacks to students with materials inside that keep students engaged with reading over the summer.









83 KYLEN GRANSON

U

TIGHT END

COLLEGE HIGHLIGHTS

- Appeared in 41 total games (30 starts) at SMU (2019-20) and Rice (2016-17) and recorded 129 receptions for 1,879 yards and 16 touchdowns. Holds the SMU school record for the most career receiving touchdowns (14) by a tight end. Finished his career at SMU second in receptions (78) and receiving yards (1,257) by a tight end.
- In 2020, he earned First Team All-AAC honors and was named to Dave Campbell's All-Texas College Second Team after he started all 10 games and recorded 35 receptions for 536 yards and a team-high five touchdowns. His yards per reception (15.31) ranked 10th in the AAC. At Temple, he registered six receptions for a single-game career-high 149 yards and one touchdown.
- As a junior at SMU, he was named Second Team All-AAC after he started all 13 games and tallied 43 receptions for 721 yards and nine touchdowns (a single-season career high by an SMU tight end). Also added two carries for 11 yards. Selected to Dave Campbell's All Texas College Offense. His nine receiving touchdowns were the 10th-most in a single season in school history. Tallied four consecutive games with a touchdown reception.
- Sat out the 2018 season due to NCAA transfer rules.
- In 2017 at Rice, he appeared in 10 games (five starts) and recorded 18 receptions for 241 yards as well as six carries for 51 yards.
- As a true freshman, he competed in eight games (two starts) as a true freshman and accumulated 33 receptions for a team-high 381 yards and two touchdowns. Also contributed 41 yards on four carries. His 33 receptions ranked second on the team.

- Attended Westlake High School in Austin, Texas and tallied 48 receptions for 739 yards and 11 touchdowns during his career.
- Was high school teammates with fellow 2021 Colts draft pick Sam Ehlinger.
- As a senior, he earned second team all-district honors after he recorded 39 receptions for 630 yards and 10 touchdowns while also rushing for 100 yards after missing the first seven games of the season.
- Qualified for regionals in the 4x200 relay in track.
- Garnered academic all-state honorable mention honors.
- Was a member of FCA and the National Honor Society.
- Held the last name of Skonning until his senior season of college, when he took the last name of his stepdad, David Granson.
- Grew up in Austin, Texas.





SHAWN DAVIS: SELECTED BY THE COLTS IN THE FIFTH ROUND (165TH OVERALL) OF THE 2021 NFL DRAFT.



5-11 * 206 LBS NFL EXP: ROOKIE BORN: 12/24/98



4TH-AND-SHORT

- Appeared in 37 games (16 starts) at Florida (2017-20) and tallied 124 tackles (76 solo), 5.5 tackles for loss, 15 passes defensed, five interceptions, one forced fumble and one fumble recovery.
- Garnered SEC Academic Honor Roll accolades in 2018 and 2019.
- First player from his high school to be drafted since Kevin Smith in 2008.

DOWN THE STRETCH

What is on your bucket list: Help contribute to the team and win a Super Bowl

Do you have a pregame ritual: Walk the locker room and say good luck to everyone

Do you have any nicknames: SD

What is the best advice you've been given: Never get bored with success

Who is your mentor: My parents

Who is your favorite artist: Rod Wave

What is your favorite food: Chili

Who was your favorite athlete growing up: Sean Taylor

What are your hobbies off the field: Playing video games and listening to music





31 SHAWN DAVIS

DEFENSIVE BACK

U

COLLEGE HIGHLIGHTS

- Appeared in 37 games (16 starts) at Florida (2017-20) and tallied 124 tackles (76 solo), 5.5 tackles for loss, 15 passes defensed, five interceptions, one forced fumble and one fumble recovery.
- In 2020, he appeared in seven games (six starts) and registered 40 tackles (24 solo), 2.0 tackles for loss, three passes defensed, two interceptions and one forced fumble. At Texas A&M, he recorded a team-high 12 tackles (eight solo) and 1.0 tackle for loss. Missed the final five games of the season due to injury.
- As a junior, he saw action in 12 games (nine starts) and accumulated 51 tackles (33 solo), 1.0 tackle for loss, six passes defensed and a single-season career-high three interceptions. His three interceptions tied for second on the team. Gamered SEC Academic Honor Roll accolades. Selected as the SEC Defensive Player of the Week after he tallied a team-high six tackles and one interception against Auburn. Was part of a Florida defense that ranked seventh nationally in scoring (15.5) and tied for the fourth-fewest touchdowns allowed (23).
- In 2018, he competed in nine games and posted 22 tackles (16 solo), 2.0 tackles for loss and five passes defensed. Selected to the SEC Academic Honor Roll. He was a member of a defense that led the nation in fourth quarter opponent passing efficiency (66.25) and ranked second in fourth quarter opponent completion percentage (40.5).
- As a true freshman, he saw action in nine games (one start) and totaled 11 tackles (three solo), half a tackle for loss, one pass defensed and one fumble recovery.

- Attended Miami Southridge (Fla.) Senior High School and earned first team all-state honors after leading his team to the 2016 Class 8A state championship.
- Rated a three-star prospect by 247Sports.
- As a junior, he posted 27 tackles and two interceptions.
- In 2013, he recorded four interceptions in four games.
- He is the first player from his high school to be drafted since Kevin Smith (Detroit Lions — third round, 64th overall) in 2008.
- Participated in the 2021 Senior Bowl.
- A native of Miami, Fla.



SAM EHLINGER

QUARTERBACK

U

SAM EHLINGER: SELECTED BY THE COLTS IN THE SIXTH ROUND (218TH OVERALL) OF THE 2021 NFL DRAFT.



6-2 * 225 LBS NFL EXP: ROOKIE BORN: 9/30/98



4TH-AND-SHORT

- Appeared in 46 games (43 starts) at Texas (2017-20) and completed 923-of-1,476 passes for 11,436 yards and 94 touchdowns with 27 interceptions. He also added 554 carries for 1,907 yards and 33 touchdowns.
- Only the seventh two-time captain (2019-20) in Texas history.
- Holds the school record for most gamewinning drives (seven).
- One of just three players in Division I history to throw for 11,000 yards and rush for 1,500 yards.
- Attended Westlake (Texas) High School, where Drew Brees and Nick Foles attended, and holds the school records for total yards (9,886) and passing yards (7,491).

TEXAS FOREVER

Most kids in Austin, Texas dream of playing guarterback for the Texas Longhorns someday. Ehlinger fulfilled that dream - and set records while doing it. After being a three-year starter at Westlake (Texas) High School and finishing as the school's all-time passing yards and passing touchdown leader, he had the opportunity to continue his football career in his hometown of Austin at Texas. He made an immediate impact on the program, starting six games as a true freshman and becoming the first Longhorn to lead the team in passing and rushing since Colt McCoy in 2008. Ehlinger finished his historic collegiate career having the fourth-most wins (27) as a Texas guarterback, serving as only the seventh two-time team captain in history. He concluded his career being selected as the Jason Witten Collegiate Man of the Year. A true Friday Night Lights story







SAM **EHLINGER**

QUARTERBACK

U

COLLEGE HIGHLIGHTS

- Appeared in 46 games (43 starts) at Texas (2017-20) and completed 923-of-1,476 passes for 11,436 yards and 94 touchdowns with 27 interceptions. He also added 554 carries for 1,907 yards and 33 touchdowns. He was voted a two-time team captain (2019, 2020), becoming only the seventh player in team history. Led Texas to 27 wins as the starting quarterback, which is the fourthmost in school history. Ranks fourth in Big 12 history in total touchdowns. Ehlinger was also a three-time Academic First Team All-Big 12 selection (2018-20).
- As a senior team captain, he earned Second Team All-Big 12 honors after he started all 10 games and completed 194-of-322 passes for 2,566 yards and 26 touchdowns with five interceptions. Also contributed 377 yards on 113 carries with eight touchdowns. Named the Co-Big 12 Football Scholar-Athlete of the Year. Selected the 2020 Jason Witten Collegiate Man of the Year. His 208 total points scored ranked sixth in the country. His 26 passing touchdowns were the seventh-most in single-season school history. He did not throw an interception in his last 139 passing attempts of his career.
- In 2019, he started all 13 games as a team captain and completed 296-of-454 passes for 3,663 yards and a single-season career-high 32 touchdowns with 10 interceptions. He added 163 carries for 663 yards and seven touchdowns. Ehlinger tallied the second-most total yards (4,326) in single-season school history. Named a semifinalist for the Maxwell Award and Davey O'Brien Award. He became the first Texas quarterback to throw at least three touchdown passes in four-straight games since 2008 (Colt McCoy). Selected as the 2019 Big 12 Preseason Offensive Player of the Year.
- As a sophomore, he started all 14 games and completed 275-of-425 passes for 3,292 yards and 25 touchdowns as well as five interceptions. Contributed to the ground game with 482 rushing yards on 164 carries and a single-season career-high 16 touchdowns. Recorded the most rushing touchdowns by a quarterback in Texas single-season history. He became the only player in Texas history to pass for at least 25 touchdowns and rush for at least 15 in the same season. His 3,292 passing yards were the fifth-most in single-season school history. Became only the fourth quarterback in school history to start the season with six straight 200-yard passing games.
- In 2017, he saw action in nine games (six starts) and completed 158-of-275 passes for 1,915 yards and 11 touchdowns with seven interceptions as well as 114 carries for 385 yards and two touchdowns. Led the team in both passing yards and rushing yards, becoming the first Longhorn to do so since Colt McCoy in 2008. He became only the eighth Texas true freshman starting quarterback to win at least one game.

- Attended Westlake High School in Austin, Texas and finished as the school's all-time leader in total yards (9,886) and passing yards (7,491).
- Was high school teammates with fellow 2021 Colts draft pick Kylen Granson.
- Selected as the 2015 Texas State Player of the Year.
- As a junior, he led Westlake to the state championship game and earned Offensive Player of the Year accolades after he tallied 4,041 passing yards and 1,325 rushing yards.
- As a sophomore, he earned District Newcomer honors after tallying 2,543 passing yards and 42 total touchdowns.
- Rated the No. 4 dual-threat quarterback recruit in the country.
- · Participated in the 2021 Senior Bowl.
- His brother, Jake, played linebacker at Texas.
- · Last name is pronounced EL-in-gurr.
- A native of Austin, Texas.



MIKE STRACHAN

WIDE RECEIVER

MIKE STRACHAN: SELECTED BY THE COLTS IN THE SEVENTH ROUND (229TH OVERALLI OF THE 2021 NFL DRAFT.



6-5 * 225 LBS NFL EXP: ROOKIE BORN: 8/13/97



4TH-AND-SHORT

- Competed in 29 games (22 starts) at Charleston (2016-19) and tallied 127 receptions for 2.332 yards and 27 touchdowns.
- Garnered Second Team All-America honors in 2019 after he set the single-season school records in receptions (78), receiving yards (1,319) and touchdowns (19).
- Holds the single-game school records for most receptions (13 vs. Urbana) and receiving yards (207 vs. Notre Dame College).
- · Ran track at Charleston and set the school record in the 400 meters (47.59).
- · A native of Freeport. Bahamas.

MIKE **STRACHAN**

WIDE RECEIVER

THE FAMILY WAY

Growing up in the Bahamas. Strachan always had his sights on football, which is something most kids from Freeport don't even know about. Strachan had an upper hand though, with a father who played football in the states - in high school in South Florida and also collegiately at Bethune-Cookman. Although his dad, Jerome Strachan, never made it to the NFL, he wanted to give his kids all the resources to pursue their dreams of doing so. As a child, Strachan would practice football drills with his dad, sometimes even having to do them at a golf course because that is where the best grass was. Jerome decided to send Strachan to the states when he was a sophomore in high school so he was able to play against solid competition and hopefully get noticed by colleges. He attended Liberty Christian Academy in Lynchburg, Va., and finished his career there earning a scholarship to Charleston, Now, Strachan's little brother, Prince, is trying to follow a similar path. Prince currently attends John Carroll High School in Fort Pierce, Fla. During the COVID-19 pandemic, Prince lived with Strachan and trained with him, gaining 20 pounds of muscle while preparing for the 2021 season. The untypical path that Jerome took to chase his NFL dreams years ago has led his two boys to follow in his footsteps and make the family proud.



COLLEGE HIGHLIGHTS

- · Competed in 29 games (22 starts) at Charleston (2016-19) and tallied 127 receptions for 2,332 yards and 27 touchdowns.
- Opted out of the 2021 spring season after the fall season was cancelled due to the COVID-19 pandemic.
- In 2019, he garnered Second Team All-America and First Team All-MEC accolades after he started all 11 games and recorded 78 receptions for 1.319 yards and 19 touchdowns. He set the single-season school records in receptions (78), receiving yards (1,319) and touchdowns (19). Registered 100-vard receiving games in seven contests and tallied at least one receiving touchdown in 10 games. He posted at least 145 receiving yards in each of the first three games. Set the school record for the most receptions in a single game (13) against Urbana and also set the Charleston singlegame record for most receiving yards (207) against Notre Dame College. Against Glenville State, he earned MEC Player of the Week honors after accumulating nine receptions for 175 yards.
- Started all 11 games in 2018 and posted 48 receptions for 1,007 yards and eight touchdowns. He earned First Team All-MEC honors and became the first player in school history to reach 1,000 receiving yards in a single season. Strachan tallied at least one touchdown in eight
- In 2017, he saw action in seven games and tallied one reception for six yards.
- Redshirted the 2016 season.

- Attended Liberty Christian Academy in Lynchburg, Va. and helped the team win a state championship in 2013.
- As a senior, he garnered all-conference honors.
- Also ran track at Charleston and set the school record in the 400 meters (47.59).
- Also lettered in basketball and track in high school.
- Didn't move to Virginia until before his sophomore
- Invited to the 2021 NFLPA Collegiate Bowl, but it was canceled due to the COVID-19 pandemic.
- His father, Jerome, played wide receiver at Bethune-Cookman.
- A native of Freeport, Bahamas.



WILL FRIES: SELECTED BY THE COLTS IN THE SEVENTH ROUND (248TH OVERALL) OF THE 2021 NFL DRAFT.



6-6 * 305 LBS NFL EXP: ROOKIE



4TH-AND-SHORT

- Appeared in 48 games (42 starts) at Penn State (2016-20). He started 26 games at right tackle, nine at left tackle, six at right guard and one at left guard.
- · Selected as Penn State's Big Ten Sportsmanship Award winner in 2020.
- In 2020, he earned Second Team All-Big Ten honors.
- Garnered All-Big Ten honorable mention accolades from the coaches and media in 2019.

DOWN THE STRETCH

What is on your bucket list: I want to go shark fishing.

Do you have a pregame ritual: I take a lap around the field.

What is the best advice you've been given: How you do one thing is how you do everything.

Who is your mentor: My dad

Who is your favorite artist: Blake Shelton

What is your favorite TV show: "The Sopranos"

What is your favorite movie: "Interstellar"

What are your pet peeves: Loud chewing

What is one thing you can't live without: Floss picks

Who was your favorite athlete growing up: Nick Mangold

What are your hobbies off the field: Fishing and barbecue



WILL FRIES

GUARD/TACKLE

COLLEGE HIGHLIGHTS

- Appeared in 48 games (42 starts) at Penn State (2016-20). He started 26 games at right tackle, nine at left tackle, six at right guard and one at left guard. Selected as Penn State's Big Ten Sportsmanship Award winner in 2020.
- As a redshirt senior, he earned Second Team All-Big Ten honors after he started all nine games on the offensive line. Started the first three games at right tackle before starting the final six at right guard. He was named to Phil Steele's Second Team All-Big Ten list after he helped pave the way for a Penn State offense that ranked second in the Big Ten in total offense (430.3).
- In 2019, he garnered All-Big Ten honorable mention accolades by the coaches and media after he started all 13 games at right tackle. In the Cotton Bowl, he was part of an offensive line that set a school bowl-game program record in points scored (53) and registered the second-most total vards (529) in school bowl-game history. He also was one of 11 players on the roster to earn their degree before the Cotton Bowl.
- As a redshirt sophomore, he saw action in 13 games (11 starts). He made seven starts at right tackle and four at left tackle. Against Michigan State's No. 1 rush defense, he helped the Penn State offense register 205 vards on the ground.
- In 2017, he competed in 13 games (nine starts) as a redshirt freshman. He recorded starts at left tackle (five), right tackle (three) and left guard (one). He was named Honorable Mention All-Freshman Team by Big Ten Network
- Redshirted the 2016 season

- Attended Cranford (N.J.) High School and played on both the offensive line and defensive line.
- · As a senior, he was a team captain at right guard and defensive lineman and helped lead the team to an undefeated season and a state championship.
- Rated a four-star prospect by Rivals.
- Also lettered on the track and field team in the shot put and lettered one year in basketball.
- Invited to the 2021 East-West Shrine Bowl and the NFLPA Collegiate Bowl, but both events were canceled due to the COVID-19 pandemic.
- Majored in economics.
- A native of Cranford, N.J.



2021 COLLEGE FREE AGENTS

TARIK **BLACK**

WIDE RECEIVER





6-3 • 213 LBS **COLLEGE**: TEXAS **NFL EXP**: ROOKIE **BORN**: 2/10/98

CAREER TRANSACTIONS

 Signed by the Colts as an undrafted free agent on May 6, 2021.

COLLEGE HIGHLIGHTS

- Appeared in 29 games (10 starts) in his time at Texas (2020) and Michigan (2017-19) and totaled 50 receptions for 747 yards and three touchdowns.
- In 2020, he appeared in eight games (one start) with the Longhorns and compiled 10 receptions for 240 yards and one touchdown.
- As a junior, he competed in 12 games (five starts) with Michigan and registered single-season career highs in receptions (25) and receiving yards (323) while also adding one touchdown. Against Middle Tennessee State, he recorded team highs in receptions (four) and receiving yards (80) while adding one receiving touchdown.
- In 2018, he saw action in six games (one start) and tallied four receptions for 35 yards. Missed the first seven games of the season due to injury.
- · As a true freshman, he started all three games he

played in and registered 11 receptions for 149 yards and one touchdown. Didn't play in the team's last 10 games due to injury.

- Attended Cheshire (Conn.) Academy and finished with 2,239 receiving yards during his career.
- Earned All-America and all-state accolades during his high school career.
- As a senior, he tallied 40 receptions for 703 yards and 11 touchdowns as well as 150 rushing yards.
- . Competed in the 2017 U.S. Army All-American Bowl.
- Named to the New England Preparatory School Athletic Council All-New England Class A squad all four years in high school.
- Ranked as the No. 1 player in Connecticut by 247Sports.
- In 2016, he was selected to the All-USA Connecticut Football Team.
- Graduated from the College of Literature, Science and the Arts at Michigan.
- · A native of Hamden, Conn.

DEON JACKSON

RUNNING BACK





5-11 • 216 LBS **COLLEGE**: DUKE **NFL EXP**: ROOKIE **BORN:** 2/18/99

CAREER TRANSACTIONS

 Signed by the Colts as an undrafted free agent on May 6, 2021.

COLLEGE HIGHLIGHTS

- Appeared in 48 games (31 starts) at Duke (2017-20) and registered 526 carries for 2,267 yards and 18 touchdowns as well as 61 receptions for 534 yards and four touchdowns. He ranks sixth in school history in career rushing attempts and rushing yards.
- As a senior team captain, he started all 11 games and tallied 161 carries for 682 yards and five touchdowns.
 He also added 10 receptions for 85 yards. He completed one pass for a 29-yard touchdown.
- In 2019, he recorded a team-high 641 yards on 172 carries with six touchdowns while also adding 21 receptions for 192 yards and two touchdowns. He also contributed 70 yards on three kickoff returns.
- As a sophomore, he earned Second Team All-ACC honors after he saw action in 13 games (eight starts) and totaled 161 carries for a team-high 847 yards and seven touchdowns. Also contributed 26 receptions for 253 yards and two touchdowns. On

special teams, he returned 23 kickoffs for 502 yards. His rushing yards ranked 10th in single-season school history. At Pittsburgh, he set the Duke single-game record with 403 all-purpose yards (162 rushing, 89 receiving and 152 kickoff return).

 In 2017, he competed in 12 games and tallied 97 yards on 32 carries. Added four receptions for four yards as well as two kickoffs for 39 yards.

- · Attended Pace Academy in Atlanta.
- As a junior, he led the team to the 2015 state championship after he rushed for 1,562 yards and 10 touchdowns.
- Ranked a three-star prospect by ESPN, Rivals and Scout.
- Also played basketball.
- His father played running back at The Citadel (1996-99) and his mother earned All-America honors as a track athlete at Miami (FL).
- His brother, DarQuez, played wide receiver at Presbyterian College (2014-17).
- A native of Atlanta.





6-2 • 221 LBS COLLEGE: BYU NFL EXP: ROOKIE BORN: 12/7/95

CAREER TRANSACTIONS

 Signed by the Colts as an undrafted free agent on May 6, 2021.

COLLEGE HIGHLIGHTS

- Saw action in 47 games (25 starts) at BYU (2017-20) and totaled 204 tackles (122 solo), 15.0 tackles for loss, 5.0 sacks, 15 passes defensed, five interceptions (one returned for a touchdown), four forced fumbles and five fumble recoveries.
- In 2020, he appeared in 12 games (nine starts) and registered 83 tackles (46 solo), 4.5 tackles for loss, 4.0 sacks, two passes defensed, one interception (returned for a touchdown), three forced fumbles and three fumble recoveries. In their win at Navy, he tallied five solo tackles, 2.0 tackles for loss, 2.0 sacks and one forced fumble en route to winning the Bronko Nagurski National Defensive Player of the Week honor, becoming only the second BYU player to earn the award.
- As a redshirt junior, he competed in 13 games (10 starts) and totaled 60 tackles (41 solo), 4.5 tackles for loss, seven passes defensed, two interceptions and two fumble recoveries. Prior to the season, he was named to the watch list for the Polynesian College

Football Player of the Year Award.

- In 2018, he was named to the Phil Steele All-Independent Second Team after he saw action in 11 games (six starts) and recorded 50 tackles (30 solo), 6.0 tackles for loss, 1.0 sack, six passes defensed, two interceptions and one forced fumble.
- As a redshirt freshman, he saw action in 11 games and registered 11 tackles (five solo).
- · Redshirted in 2016.

- Attended Brighton High School in Cottonwood Heights, Utah.
- · Rated a three-star recruit by ESPN and Scout.
- Earned first team all-region honors as a senior and junior.
- Selected to the USA Today First Team All-State squad.
- Played both receiver and defensive back in high school.
- Has six uncles and 11 cousins who have played or currently play college football.
- Married to his wife, Breanna, and they have a son, Foster.
- A native of Cottonwood Heights, Utah.

85 TYLER VAUGHNS

WIDE RECEIVER





6-2 • 184 LBS COLLEGE: USC NFL EXP: ROOKIE BORN: 6/1/97

CAREER TRANSACTIONS

 Signed by the Colts as an undrafted free agent on May 6, 2021.

COLLEGE HIGHLIGHTS

- He saw action in 45 games (38 starts) at USC (2016-20) and totaled 222 receptions for 2,801 yards and 20 touchdowns, 30 punt returns for 267 yards and one touchdown, one kickoff return for 10 yards and one passing touchdown. He finished third in school history and tied for 15th in Pac-12 history in career receptions.
- In 2020, he was named a Second Team All-Pac-12 choice after he appeared in six games (five starts) and registered 33 receptions for 406 yards and three touchdowns, while adding three punt returns for 13 yards. He was a 2021 East-West Shrine Bowl invitee.
- In his redshirt junior year, he garnered Honorable Mention All-Pac-12 honors after he competed in 13 games (11 starts) and recorded 74 receptions for 912 and six touchdowns. He also added seven punt returns for 46 yards and one kickoff return for 10 yards.
- In 2018, he saw action in 12 games (11 starts) and tallied 58 receptions for 674 yards and six touchdowns, while adding 19 punt returns for 199 yards and one touchdown. Also registered a passing

touchdown. He was named an Honorable Mention All-Pac-12 choice.

- As a redshirt freshman, he was named Honorable Mention All-Pac-12 after he competed in 14 games (10 starts) and registered 57 receptions for 809 yards and five touchdowns. He also recorded one punt return for nine yards.
- · Redshirted the 2016 season.

PERSONAL

- Attended Bishop Amat Memorial High School in La Puente, Calif.
- Selected to the 2015 Prep Star All-American Dream Team and the *Orange County Register* Fab 15 First Team his senior year.
- As a senior, he was named to the USA Today First Team All-California.
- His older brother, Aaren, was a wide receiver at Mt. San Antonio College and Utah State. His other older brother, Geoffrey, played defensive back at Mt. San Antonio College and his younger brother Jonathan, is a defensive back at UCLA.
- Attributes his pass-catching ability to a ballet class he took in high school.
- · Also lettered in basketball and baseball.
- Majored in communications.
- · A native of Pasadena, Calif.



2020 TOTAL STATS



2020

RECORD: 11-5 COACH: FRANK REICH SECOND – AFC SOUTH DIVISION HOME: 6-2 ROAD: 5-3 DIV: 4-2 CONF: 7-5 NCONF: 4-0

*Sellout ^Roof/Window Open #Roof Open/Window Closed @Roof Closed/Window Open

"Sellout "Rooi/Wil								
DATE RESULTS	OPPONENT A		SCORING TOP					S TP
9/13 L 20-27	@ Jacksonville	14,100	Blankenship 0	0	0 43/			0 139 0 72
9/20 W 28-11	MINNESOTA	^2,500	Taylor 11 Hines 3	1 4		/0 0/ /0 0/		0 72 0 44
9/27 W 36-7	NY JETS	^7.480	Hilton 0			/O 0/		0 32
10/4 W 19-11	@ Chicago	,	Burton 2	5 3		/O O/		30
10/11 L 23-32	@ Cleveland	11.759	Pascal 0	5		/0 0/		30
10/18 W 31-27	CINCINNATI	^12,453	Brissett 3	0		/0 0/		18
11/1 W 41-21	@ Detroit	12,400	Doyle 0	3		/0 0/		18
,		410 000	Carrie 0 Alie-Cox 0	0		/0 0/ /0 0/	'0 0 1 '0 0 1	0 12 0 12
11/8 L 10-24	BALTIMORE	^12,200	Wilkins 1	Ő		/O O/	0 1	0 8
11/12 W 34-17	@ Tennessee	13,949	Willis 0	ŏ		/O O/		5 6
11/22 W 34-31 OT	GREEN BAY	12,495	Rodgers 0	0		/0 0/		0 6
11/29 L 26-45	TENNESSEE	12,464	Pittman Jr. 0	1		/0 0/		0 6
12/6 W 26-20	@ Houston	12,316	Moore 0	0		/0 0/		0 6
12/13 W 44-27	@ Las Vegas		X. Rhodes 0 Houston 0	0		/0 0/ /0 0/		0 6
12/20 W 27-20	HOUSTON	9,992	Buckner 0	0		/O 0/		1 2
12/27 L 24-28	@ Pittsburgh		COLTS 20	24	6 43/			3 451
1/3 W 28-14	JACKSONVILLE	9,976	OPPONENTS 16	24	3 41/			1 362
1/9 L 24-27	@ Buffalo	6,772	2-Point: Conver	sions: Te	eam 3/5,	Oppone	nts: 2/2	
.,0	0 24.14.10	١,,,,	FGS 1-1	9 20-2	9 30-39	40-49	9 50+	Tot.
TEAM STATISTICS	COLTS	OPP	Blankenship 0/	0 10/1	0 12/13	9/11		32/37
TOTAL FIRST DOWNS	364	329	COLTS 0/	0 10/1	0 12/13	9/11		32/37
Rushina	129	94	OPPONENTS 0/					19/23
	201	203	Blankenship:	(38,	30, 25) (2 1) (21, 3 40) () (43	28, 38, 31	3, 44) (42	2,
Passing				41, 4	1) (21, 3	0, 44, 30	(32, 37	,
Penalty	34	32		25) (4U) () (43) (24, 43) (5U,	DE\
3rd Down: M/A/Pct.		86/203/42.4		(35.1	2, 43, 39 53) (28) (22 24	6 49)	ונים
4th Down: M/A/Pct.	16/26/61.5	6/14/42.6						
TOTAL NET YARDS	6049	5314	OPP.:	(50,	46) (21) (55, 48) (4) (27) (2	4, 36, 46	i)
Avg. Per Game	378.1	332.1		26	55, 48) (4 (49) (52,	8) (48) (50, 44) 25, 22) /	22
Total Plays	1032	992		31) (JJ, J4) (4	23, 23) (4	LJ,
Avg. Per Play	5.9	5.4	BUGUING			****		
NET YARDS RUSHING	1996	1448	RUSHING	NO.	YDS.	AVG. 5.0	LG 62t	TD
Avg. Per Game	124.8	90.5	Taylor Hines	232 89	1169 380	4.3	31	11 3
Total Rushes	459	390	Wilkins	84	380	3.7	22	1
Net Yards Passing	4053	3866	Harris	6	46	7.7	19	0
Avg. Per Game	253.3	241.6	Mack	4	26	6.5	18	0
			Pittman	3	26	8.7	21	0
Sacked/Yards Lost	21/133	40/261	Brissett P. Campbell	17 2	19 16	1.1 8.0	5 9	3
Gross Yards	4186	4127	Dulin	2	11	5.5	8	Ö
Attempts/Completio		562/369	Burton	2	3	1.5	2t	2
Completion Pct.	67.2	65.7	Rivers	18	-8	-0.4	3	0
Had Intercepted	11	15	COLTS	459	1996	4.3	62t	20
PUNTS/AVERAGE	49/45.2	64/44.3	OPPONENTS	390	1448	3.7	31	16
NET PUNTING AVG.	39.6	38.8	RECEIVING	NO.	YDS.	AVG.	LG	TD
PENALTIES/YARDS	94/899	86/755	Hines	63	482	7.7	29t	4
FUMBLES/BALL LOST	8/4	19/10	Hilton	56	762	13.6	50	5
TOUCHDOWNS			Pascal	44	629	14.3	42t	5 1
	50	43			Eng			
			Pittman	40	503	12.6	45t	1
Rushing	20	16	Pittman Taylor	40 36	299	8.3	39t	1 2
Rushing Passing	20 24	16 24	Pittman	40 36 31 28	299 394 250	8.3 12.7 8.9	39t 45 20	2
Rushing Passing Returns	20 24 6	16 24 3	Pittman Taylor Alie-Cox Burton Doyle	40 36 31 28 23	299 394 250 251	8.3 12.7 8.9 10.9	39t 45 20 28	2 3 3
Rushing Passing	20 24	16 24	Pittman Taylor Alie-Cox Burton Doyle Johnson	40 36 31 28 23	299 394 250 251 255	8.3 12.7 8.9 10.9 18.2	39t 45 20 28 55	2 3 3 0
Rushing Passing Returns TIME OF POSSESSION	20 24 6 31:01	16 24 3 28:59	Pittman Taylor Alie-Cox Burton Doyle Johnson Wilkins	40 36 31 28 23 14 12	299 394 250 251 255 105	8.3 12.7 8.9 10.9 18.2 8.8	39t 45 20 28 55 24	2 3 3 0 0
Rushing Passing Returns TIME OF POSSESSION SCORE BY PERIOD	20 24 6 31:01	16 24 3 28:59 4 OT TOTAL	Pittman Taylor Alie-Cox Burton Doyle Johnson Wilkins Harris	40 36 31 28 23 14 12	299 394 250 251 255 105 79	8.3 12.7 8.9 10.9 18.2 8.8 7.9	39t 45 20 28 55 24 21	2 3 3 0 0
Rushing Passing Returns TIME OF POSSESSION SCORE BY PERIOD COLTS	20 24 6 31:01 S 1 2 3 1	16 24 3 28:59 4 OT TOTAL 17 3 451	Pittman Taylor Alie-Cox Burton Doyle Johnson Wilkins	40 36 31 28 23 14 12	299 394 250 251 255 105	8.3 12.7 8.9 10.9 18.2 8.8	39t 45 20 28 55 24	2 3 3 0 0
Rushing Passing Returns TIME OF POSSESSION SCORE BY PERIOD	20 24 6 31:01	16 24 3 28:59 4 OT TOTAL 17 3 451	Pittman Taylor Alie-Cox Burton Doyle Johnson Wilkins Harris P. Campbell Dulin Mack	40 36 31 28 23 14 12 10 6	299 394 250 251 255 105 79 71 53 30	8.3 12.7 8.9 10.9 18.2 8.8 7.9 11.8 17.7	39t 45 20 28 55 24 21 21 34	2 3 0 0 0 0
Rushing Passing Returns TIME OF POSSESSION SCORE BY PERIOD COLTS	20 24 6 31:01 S 1 2 3 1	16 24 3 28:59 4 OT TOTAL 17 3 451	Pittman Taylor Alie-Cox Burton Doyle Johnson Wilkins Harris P. Campbell Dulin Mack Fountain	40 36 31 28 23 14 12 10 6 3	299 394 250 251 255 105 79 71 53 30 23	8.3 12.7 8.9 10.9 18.2 8.8 7.9 11.8 17.7 10.0 11.5	39t 45 20 28 55 24 21 21 34 19	2 3 0 0 0 0
Rushing Passing Returns TIME OF POSSESSION SCORE BY PERIOD COLTS	20 24 6 31:01 S 1 2 3 1	16 24 3 28:59 4 OT TOTAL 17 3 451	Pittman Taylor Alie-Cox Burton Doyle Johnson Wilkins Harris P. Campbell Dulin Mack	40 36 31 28 23 14 12 10 6	299 394 250 251 255 105 79 71 53 30	8.3 12.7 8.9 10.9 18.2 8.8 7.9 11.8 17.7	39t 45 20 28 55 24 21 21 34	2 3 0 0 0 0

INTERCEPTIONS Moore Willis Carrie X. Rhodes Blackmon Walker Okereke Ya-Sin COLTS OPPONENTS	NO. 4 2 2 2 2 1 1 1 1 15 11	YDS. 45 93 47 44 19 11 7 0 266 109	AVG. 11.3 46.5 23.5 22.0 9.5 11.0 7.0 0.0 17.7 9.9	29t 50t 47t 44t 15 11 7 0 50t	TD 1 1 1 0 0 0 4 1
PUNTING NO. R.Sanchez 42 Allen 6 COLTS 49 OPPONENTS 64	YDS. 1940 276 2216 2832	46.2 46.0 45.2 44.3	TB IN2 4 18 1 2 5 20 2 17	60 51 60	1 0 1 1
PUNT RETURNS Hines Rodgers COLTS OPPONENTS	NO. 30 1 31 23	FC 14 1 15 10	YDS. AV 300 10 12 12 312 10 177 7	.0 26 .0 12	TD 0 0 0
KICKOFF RETURNS Rodgers T. Smith Dulin Hines Pascal Wilkins COLTS OPPONENTS	NO. 24 8 6 3 1 1 43 51	YDS. 692 180 143 70 23 3 1111 1087	AVG. 28.8 22.5 23.8 23.3 23.0 3.0 25.8 21.3	LG 101t 33 41 27 23 3 101t 42t	TD 1 0 0 0 0 0 0 1 1 1

USUAL STARTERS PRO BOWLERS IN BOLDFACE

	OFFENSE		DEFENSE
WR	T.Y. Hilton	DE	Justin Houston
LT	Anthony Castonzo	DT	DeForest Buckner
LG	Quenton Nelson	NT	Grover Stewart
C	Ryan Kelly	DE	Denico Autry
RG	Mark Glowinski	WLB	Darius Leonard
RT	Braden Smith	MLB	Anthony Walker
TE	Jack Doyle	SAM	Bobby Okereke
TE	Mo Alie-Cox	CB	Kenny Moore II
WR	Zach Pascal	FS	Julian Blackmon
QB	Philip Rivers	SS	Khari Willis
RB	Jonathan Taylor	CB	Xavier Rhodes

PASSING	ATT.	COMP.	YDS.	PCT.	AVG./ATT.	TD	TD%	INT.	INT.%	LG	SACKED	RATING
Rivers	543	369	4169	68.0	7.7	24	4.4	11	2.0	55	19/118	97.0
Brissett	8	2	17	25.0	2.1	0	0.0	0	0.0	13	2/15	39.6
Pascal	1	0	0	0.0	0.0	0	0.0	0	0.0		0/0	39.6
COLTS	552	371	4,186	67.2	7.6	24	4.3	11	2.0	55	21/133	95.9
OPPONENTS	562	369	4.127	65.7	7.3	24	4.3	15	2.7	73	40/261	90.5

2020 DEFENSIVE STATS



2020 REGULAR SEASON INDIANAPOLIS COLTS DEFENSIVE STATS (THROUGH WEEK 17)

POS.	PLAYER	TKL.	AST.	COMB	SACKS	SACKS/YDS.	TFL	QBH	INT./YDS.	PD	FF	FR
WLB	D. Leonard	86	46	132	3.0	3.0/21.0	7	3	0/0	7	3	2
MLB	A. Walker	64	27	91	0.0	0.0/0.0	2	1	1/11	5	0	1
SS	K. Willis	63	19	82	2.0	2.0/15.0	3	4	2/93	6	1	0
CB	K. Moore II	67	12	79	2.0	2.0/11.0	4	3	4/45	13	1	0
SAM	B. Okereke	57	15	72	0.0	0.0/0.0	4	1	1/7	6	0	2
DT	D. Buckner	37	21	58	9.5	9.5/58.0	10	26	0/0	3	2	1
NT	G. Stewart	40	13	53	0.5	0.5/3.5	6	5	0/0	1	0	0
CB	R. Ya-Sin	35	9	44	0.0	0.0/0.0	0	0	1/0	7	1	0
FS	J. Blackmon	35	7	42	0.0	0.0/0.0	3	0	2/19	6	1	0
CB	X. Rhodes	35	7	42	0.0	0.0/0.0	0	0	2/44	12	0	0
DE	D. Autry	20	13	33	7.5	7.5/43.5	9	10	0/0	0	0	0
CB	T. Carrie	21	6	27	0.0	0.0/0.0	1	0	2/47	8	0	1
DE	J. Houston	19	6	25	8.0	8.0/64.5	8	12	0/0	0	1	2
DT	T. Lewis	19	5	24	4.0	4.0/20.0	8	6	0/0	2	0	0
DE	A. Muhammad	19	4	23	2.0	2.0/17.0	2	6	0/0	0	1	0
SS	T. Wilson	17	3	20	0.0	0.0/0.0	2	0	0/0	1	0	0
NT	T. Stallworth	5	7	12	0.5	0.5/2.5	1	1	0/0	0	0	1
MLB	Z. Franklin	7	3	10	0.0	0.0/0.0	0	0	0/0	0	0	0
FS	M. Hooker	5	2	7	0.0	0.0/0.0	0	0	0/0	0	0	0
	R I. Rodgers	4	1	5	0.0	0.0/0.0	0	0	0/0	0	0	0
DE	K. Turay	3	1	4	1.0	1.0/5.0	1	3	0/0	0	0	0
DE	B. Banogu	2	2	4	0.0	0.0/0.0	0	0	0/0	0	0	0
	C. Marsh	3	0	3	0.0	0.0/0.0	0	0	0/0	0	0	0
	R. Windsor	2	0	2	0.0	0.0/0.0	0	0	0/0	0	0	0
	K. Cline	1	1	2	0.0	0.0/0.0	0	0	0/0	0	0	0
DT	S. Day	1	1	2	0.0	0.0/0.0	0	0	0/0	1	0	0
FS	G. Odum	0	1	1	0.0	0.0/0.0	0	0	0/0	0	0	0
	COLTS TOTALS	667	232	899	40.0	40.0/261.0	71	81	15/266	78	11	10
	OPP. TOTALS	687	300	987	21.0	21.0/133.0	62	57	11/109	65	5	5

Tkl.=Tackle, Ast.=Assist, Comb=Combined, TFL=Tackle for a Loss, QBH=Quarterback Hits, Int.=Interception, PD=Pass Defense, FF=Forced Fumble, FR=Fumble Recovery

2	020 COLTS SPECIA	L TI	AM	S	
POS.	PLAYER	TKIS	ASST	TOTAL	. FF BL
FS	Odum, George	14	6	20	1 0
MLB	Franklin, Zaire	7	2	9	0 0
SAM	Speed, E.J.	7	2	9	0 1
MLB	Glasgow, Jordan	6	3	9	0 0
WR	Dulin, Ashton	4	3	7	0 0
SS	Wilson, Tavon	6	0	6	0 0
CB	Carrie, T.J.	4	1	5	0 0
LS	Rhodes, Luke	3	0	3	0 0
SS	Willis, Khari	2	1	3	0 0
	Marsh, Cassius	2	0	2	1 0
CB	Smith, Tremon	2	0	2	0 0
RB	Wilkins, Jordan	2	0	2	0 0
WLB	Adams, Matthew	1	1	2	0 0
TE	Burton, Trey	1	1	2	0 0
LB/PR/KR	Rodgers, Isaiah	1	1	2	0 0
DE	Banogu, Ben	0	2	2	0 0
WR	Johnson, Marcus	1	0	1	0 0
CB	Moore II, Kenny	1	0	1	0 0
MLB	Walker, Anthony	1	0	1	0 0
CB	Ya-Sin, Rock	1	0	1	0 0
SS	Campbell, Ibraheim	0	1	1	0 0
	TOTALS	66	24	90	2 1

SACKS		INTERCEPTION		TACKLES FOR	920	DACCEC DEEE	MCED	QUARTERBACK	ште
PLAYER	NO	PLAYER		PLAYER		PLAYER		PLAYER	NO
D. Buckner		K. Moore II	4	D. Buckner	10			D. Buckner	26
J. Houston	8.0	J. Blackmon	2	D. Autry	9	X. Rhodes	12	J. Houston	12
D. Autry	7.5	T. Carrie	2	J. Houston	8	T. Carrie	8	D. Autry	10
T. Lewis	4.0	X. Rhodes	2	T. Lewis	8	D. Leonard	7	T. Lewis	6
D. Leonard	3.0	K. Willis	2	D. Leonard	7	R. Ya-Sin	7	A. Muhammad	6
K. Moore II	2.0	B. Okereke	1	G. Stewart	6	J. Blackmon	6	G. Stewart	5
A. Muhammad	2.0	A. Walker	1	K. Moore II	4	B. Okereke	6	K. Willis	4
K. Willis	2.0	R. Ya-Sin	1	B. Okereke	4	K. Willis	6	D. Leonard	3
K. Turay	1.0			J. Blackmon	3	A. Walker	5	K. Moore II	3
T. Stallworth	0.5			K. Willis	3	D. Buckner	3	K. Turay	3
G. Stewart	0.5			A. Muhammad	2	T. Lewis	2	B. Okereke	1
				A. Walker	2	S. Day	1	T. Stallworth	1
				T. Wilson	2	G. Stewart	1	A. Walker	1
				T. Carrie	1	T. Wilson	1		
				T. Stallworth	1				
				K. Turay	1				



100.0



WEEK 1

Indianapolis Colts 20, Jacksonville Jaguars 27 14,100 U TIAA Bank Field U Sep 13, 2020



Indianapolis Colts 7	10	0	3	_	20
Jacksonville Jaguars0	14	3	10		27

			SCORING DRIVES		
TEAM	QTR	TIME	SCORING PLAY	IND	JAX
Colts	1	11:42	N.Hines 12 yd. run (R.Blankenship kick) (7-63, 3:18)	7	0
Jaguars	2	10:42	D.Chark 6 yd. pass from G.Minshew (J.Lambo kick) (4-27, 2:08)	7	7
Colts	2	04:45	N. Hines 8 yd. pass from P. Rivers (R. Blankenship kick) (11-75, 5:57)	14	7
Jaguars	2	01:38	L.Shenault 15 yd. pass from G.Minshew (J.Lambo kick) (9-75, 3:07)	14	14
Colts	2	00:05	R.Blankenship 38 yd. Field Goal (7-47, 1:33)	17	14
Jaguars	3	03:30	J.Lambo 50 yd. Field Goal (7-48, 4:12)	17	17
Colts	4	09:39	R.Blankenship 25 yd. Field Goal (14-72, 8:51)	20	17
Jaguars	4	05:56	K.Cole 22 yd. pass from G.Minshew (J.Lambo kick) (6-75, 3:43)	20	24
Jaguars	4	02:50	J.Lambo 46 yd. Field Goal (4-3, 1:34)	20	27

INC	IANA	POL	IS C	OLTS					JACK	SON	VIL	LE JA	GUA	RS			
PASSING	ATT	СР	YDS	SK/YD	TD	LG	INT	RTG	PASSING	ATT	CP	YDS	SK/YD	TD	LG	INT	RT
Philip Rivers	46	36	363	0/0	1	35	2	88 7	Gardner Minshew II	20	19	173	4/23	3	28	0	142
Jacoby Brissett	0	0	0	1/6	0	0	0	0.0	TOTAL	20	19	173	4/23	3	28	0	142
TOTAL	46	36	363	1/6	1	35	2	88.7					,,	_		-	
RUSHING	А	П	YD	S .	AVG		LG	TD	RUSHING		ATT	YD	S	AVG		LG	1
Nyheim Hines		7	2	8	4.0		12t	1	James Robinson		16		52	3.9		12	
Marlon Mack		4	2	6	6.5		18	0	Gardner Minshew II		5		9	3.8		11	
Jonathan Taylor		9	2	2	2.4		9	0	Laviska Shenault Jr.		2		0	5.0		5	
Parris Campbell		1		9	9.0		9	0	TOTAL		23		1	4.0		12	
Philip Rivers		1		3	3.0		3	0									
TOTAL		22	8	8	4.0		18	1									
RECEIVING		10	YDS		AVG		LG	TD	RECEIVING		NO.	YD	•	AVG		LG	1
Nyheim Hines	IN.	8	45		5.6		9	10	Keelan Cole Sr	ľ	5	4		9.4		22t	- 1
Parris Campbell		6	7		11.8		21	0	Laviska Shenault Jr		3	3		12.3		18	
Jonathan Taylor		6	67		11.8		35	0	D.J. Chark Jr.		3	2		8.3		12	
T Y Hilton		4	50		13.3		30 20	0	Chris Thompson		2		o fi	3.0		4	
Jack Dovle		3	49		16.3		28	0	James Robinson		1	2		28.0		28	
Marlon Mack		3	30		10.3		19	0	Collin Johnson		1	1.		14.0		14	
Mn Alie-Cox		2	20		10.0		13	0	Tyler Eifert		1		4 R	8.0		8	
Zach Pascal		2	18		9.0		12	0	Chris Conlev		1		6	6.0		6	
Michael Pittman Jr		2	10		5.0		5	0	Bruce Miller		1		o 2	2.0		2	
		36	363				35	1			1		2 D	0.0		0	
TOTAL		3b	30.	3	10.1		35	- 1	James O'Shaughnessy TOTAL		19	17		9.1		28	
TOP DEFENSE	TOT		OLO	AST	SCK		YDS	INT	TOP DEFENSE	T01		SOLO	AST	SC		YDS	IN
Darius Leonard	10		5	5	0.0		0.0	0	Josh Jones	12		6	6	0.		0.0	
Anthony Walker	7		5	2	0.0		0.0	0	Myles Jack	11		8	3	1.		6.0	
DeForest Buckner	6		4	2	0.0)	0.0	0	Joe Schobert	8	3	5	3	0.	0	0.0	
FIELD GOALS	FC	GM/FG	iΑ	PERCE	NT		RES	SULTS	FIELD GOALS		FGM,	/FGA	PE	RCENT	г	RE	SULT
Rodrigo Blankenship		2	-3	6	6.7	38	G, 30L	U. 25G	Josh Lambo			2-2		100.0)	50)G. 46
			-				.,	.,									.,

66.7

TOTAL

The Colts were defeated by the Jacksonville Jaguars in the season opener, 27-20.
Indianapolis scored on its first offensive drive of the game following a Nyheim Hines 12-
yard touchdown run. The Jaguars countered with their first score in the second quarter,
prior to Hines adding his second touchdown on an eight-yard reception. Jacksonville
again tied the game on a Laviska Shenault 15-yard touchdown before Rodrigo
Blankenship added a 38-yard field goal for the Colts to give Indianapolis a 17-10 halftime
lead. The Jaguars outscored the Colts in the second half, 13-3. Indianapolis mounted an
eight-play drive at the end of the game, however a fourth down pass to T.Y. Hilton fell
incomplete as Jacksonville sealed the win. In his debut with the team, Philip Rivers
completed 36-of-46 passes for 363 yards, one touchdown, and two interceptions for an
88.7 passer rating. Hines led the team in rushing and finished with eight receptions for 45
yards to go along with his two touchdowns. Defensively, the Colts recorded 4.0 sacks led
hy 2 0 from Denico Autry

TOTAL

TEAM STATISTICS	COLTS	JAGUARS
First Downs	27	17
3rd-Down Eff. (Made/Att/Pct)	4/12/33%	5/10/50%
4th-Down Eff. (Made/Att/Pct)	1/3/33%	0/0/0%
Total Net Yards	445	241
Total Plays	69	47
Yards Per Play	6.4	5.1
Rushes/Net Yards	22/88	23/91
Net Passing	357	150
Pass Attempts/Completions	46/36	20/19
Had Intercepted	2	0
Sacked/Yards Lost	1/6	4/23
Punts/Average	0/0.0	3/45.3
Penalties/Yards	5/80	6/61
Fumbles/Lost	0/0	0/0
Possession Time	33:23	26:37

2-2





WEEK 2

Minnesota Vikings 11, Indianapolis Colts 28 2,500 U Lucas Oil Stadium U Sep 20, 2020



0 11 8 Indianapolis Colts 0 15 3 10 28

			SCORING DRIVES		
TEAM	QTR	TIME	SCORING PLAY	MIN	IND
Vikings	1	09:01	D.Bailey 21 yd. Field Goal (13-75, 5:59)	3	0
Colts	2	11:45	J.Taylor 5 yd. run (R.Blankenship kick) (4-35, 1:29)	3	7
Colts	2	04:54	K.Cousins sacked in end zone by D.Buckner for a Safety	3	9
Colts	2	01:10	R.Blankenship 28 yd. Field Goal (8-58, 3:44)	3	12
Colts	2	00:24	R.Blankenship 38 yd. Field Goal (4-9, 0:21)	3	15
Colts	3	09:27	R.Blankenship 38 yd. Field Goal (4-2, 1:26)	3	18
Colts	4	14:00	Z.Pascal 2 yd. pass from P.Rivers (R.Blankenship kick) (10-65, 6:25)	3	25
Colts	4	08:47	R.Blankenship 44 yd. Field Goal (6-36, 3:43)	3	28
Vikings	4	05:20	D.Cook 3 yd. run (D.Cook run) (8-75, 3:27)	11	28

· · · · · · · · · · · · · · · · · · ·		3.000k 0 yu	. 1011 (5.00	JOK TUITY	(0 70, 1	U.L.						
	MINNES	IV ATC	(INGS					IN	DIANAP	OLIS C	OLTS	
PASSING	ATT	CP YDS	SK/YD	TD	LG	INT	RTG	PASSING	ATT CI	P YDS	SK/YD	TI
Kirk Cousins	26	11 113	3/18	0	24	3	15.9	Philip Rivers	25 1	9 214	2/11	
TOTAL	26	11 113	3/18	0	24	3	15.9	TOTAL	25 1	9 214	2/11	
RUSHING	AT	T YI	os	AVG	LO	G	TD	RUSHING	ATT	YE	S	AVG
Dalvin Cook	1	4	63	4.5	10	6	1	Jonathan Taylor	26	10	01	3.9
Alexander Mattison		3	13	4.3	11	1	0	Jordan Wilkins	9		10	4.4
C.J. Ham		1	4	4.0		4	0	Parris Campbell	1		7	7.0
TOTAL	1	8	80	4.4	10	6	1	Philip Rivers	4		3	0.8
								TOTAL	40	1	51	3.8
RECEIVING	NO) YD	S .	AVG	LG	G	TD	RECEIVING	NO	YD	S I	AVG
Justin Jefferson	:	3 4	14	14.7	22	2	0	Mo Alie-Cox	5	11	1	22.2
Adam Thielen	:	3 3	31	10.3	18	8	0	Michael Pittman Jr.	4	3	7	9.3
Dalvin Cook	:	2	8	4.0	6	6	0	T.Y. Hilton	3	2	8	9.3
Bisi Johnson		1 2	24	24.0	24	4	0	Zach Pascal	3	1	9	6.3
Alexander Mattison		1	3	3.0		3	0	Jonathan Taylor	2		9	4.5
Irv Smith Jr.		1	3	3.0		3	0	Ashton Dulin	1		6	6.0
TOTAL	11	1 11	13	10.3	2	4	0	Nyheim Hines	1		4	4.0
								TOTAL	19	21	4	11.3
TOP DEFENSE	TOT	SOLO	AST	SCK	YI	DS	INT	TOP DEFENSE	TOT	SOLO	AST	S
Eric Kendricks	12	11	1	0.0	- (0.0	0	Darius Leonard	6	5	1	
Eric Wilson	7	5	2	0.0	- (0.0	1	Kenny Moore II	5	4	1	
Holton Hill	7	7	0	1.0	(0.0	0	Bobby Okereke	3	2	1	
FIELD GOALS	F	GM/FGA	PEI	RCENT		RESU	JLTS	FIELD GOALS	FGM/F	GA I	PERCENT	ſ
Dan Bailey		1-1		100.0			21G	Rodrigo Blankenship		4-4	100.0)
TOTAL		1-1		100.0				TOTAL		4-4	100.0)

The Colts earned their first win of the season after defeating the Minnesota Vikings, 28-11, in the home opener at Lucas Oil Stadium. Following a Minnesota field goal on its opening offensive possession, Indianapolis scored 28 unanswered points, which lasted opening virensive possession, inclinations of source of the fourth quarter. Jonathan Taylor scored his first touchdown of the season on a five-yard carry in the first quarter. Taylor finished the game with 101 rushing yards on 26 carries. Following a DeForest Buckner safety, Colts kicker Rodrigo Blankenship converted three consecutive field goals of 28, 38, and 38 yards. Zach Pascal added his first touchdown of the season on a two-yard pass in the fourth quarter and Blankenship added a 44-yard field goal en route to the 17-point victory. Philip Rivers completed 19-of-25 a says and relia guaren route of unity point victors. This privace some pleases for 214 yards and one touchdown in his first start at Lucas Oil Stadium. Mo Alie-Cox led the team with a career-high 111 receiving yards. The 100-yard performances from Taylor and Alie-Cox marked the first time the Colts had both a 100-yard rusher and receiver in the same game since 2010. Defensively, Indianapolis limited the Vikings to 175 total yards while adding three interceptions and 3.0 sacks in addition to Buckner's safety.

	INDIANA	PO	LIS C	OLTS			
PASSING	ATT	CP	YDS	SK/YD	TD	LG IN	r RTC
Philip Rivers	25	19	214	2/11	1	33	1 97.1
TOTAL	25	19	214	2/11	1	33	1 97.
RUSHING	ρ	TT	YD	S	AVG	LG	TI
Jonathan Taylor		26	10	11	3.9	13	-
Jordan Wilkins		9	4	10	4.4	9	
Parris Campbell		1		7	7.0	7	
Philip Rivers		4		3	0.8	3	
TOTAL		40	15	i1	3.8	13	
RECEIVING	1	10	YD	S	AVG	LG	TI
Mo Alie-Cox		5	11	1	22.2	33	
Michael Pittman Jr.		4	3	7	9.3	16	
T.Y. Hilton		3	2	8	9.3	28	
Zach Pascal		3	1		6.3	14	
Jonathan Taylor		2		9	4.5	5	
Ashton Dulin		1		6	6.0	6	
Nyheim Hines		1		4	4.0	4	
TOTAL		19	21	4	11.3	33	
TOP DEFENSE	T01	г :	SOLO	AST	SCK	YDS	IN
Darius Leonard	6	ò	5	1	0.0	0.0	
Kenny Moore II	Ę	5	4	1	0.0	0.0	
Bobby Okereke	3	3	2	1	0.0	0.0	
FIELD GOALS	FG	M/FG	A 1	PERCEN	Т	R	ESULT
Rodrigo Blankenship		4-	-4	100.	0 2	8G. 38G. 3	88G. 44

TEAM STATISTICS	VIKINGS	COLTS
First Downs	12	24
3rd-Down Eff. (Made/Att/Pct)	2/9/22%	3/11/27%
4th-Down Eff. (Made/Att/Pct)	0/0/0%	1/1/100%
Total Net Yards	175	354
Total Plays	47	67
Yards Per Play	3.7	5.3
Rushes/Net Yards	18/80	40/151
Net Passing	95	203
Pass Attempts/Completions	26/11	25/19
Had Intercepted	3	1
Sacked/Yards Lost	3/18	2/11
Punts/Average	4/42.0	2/43.5
Penalties/Yards	6/45	9/93
Fumbles/Lost	0/0	1/0
Possession Time	21:35	38:25





WEEK 3

New York Jets 7, Indianapolis Colts 36 7,480 () Lucas Oil Stadium () Sep 27, 2020



LG 45

13

LG TD

22 0

0 0

22

25

13

12

YDS INT 0.0 0 0.0 0 0.0 0

125.6

61.5

TD

0

n

 New York Jets
 7
 0
 0
 —
 7

 Indianapolis Colts
 7
 10
 14
 5
 —
 36

			SCORING DRIVES		
TEAM	QTR	TIME	SCORING PLAY	NYJ	IND
Colts	1	12:25	X.Rhodes 44 yd. interception return (R.Blankenship kick)	0	7
Jets	1	05:12	B.Berrios 16 yd. pass from S.Darnold (S.Ficken kick) (14-88, 7:13)	7	7
Colts	2	14:11	M.Alie-Cox 1 yd. pass from P.Rivers (R.Blankenship kick) (11-75, 5:59)	7	14
Colts	2	08:38	R.Blankenship 42 yd. Field Goal (6-53, 2:51)	7	17
Colts	3	05:21	J.Taylor 1 yd. run (R.Blankenship kick) (10-55, 5:07)	7	24
Colts	3	00:00	T.Carrie 47 yd. interception return (R.Blankenship kick)	7	31
Colts	4	04:50	S.Darnold sacked in end zone by J.Houston for a Safety	7	33
Colts	4	02:04	R.Blankenship 41 yd. Field Goal (5-33, 2:46)	7	36

	NEW	YOF	RK JE	TS						INDIAN	APO	LIS C	OLTS	
PASSING	ATT	CP	YDS	SK/YD	TD	LG	INT	RTG	PASSING	ATT	СР	YDS	SK/YD	TD
Sam Darnold	29	17	168	2/17	1	28	3	47.0	Philip Rivers	21	17	217	0/0	
TOTAL	29	17	168	2/17	1	28	3	47.0	Jacoby Brissett	4	2	17	0/0	
				7					TOTAL	25	19	234	0/0	
RUSHING		ATT	YD	S i	AVG		LG	TD	RUSHING		ATT	YD	S	AVG
Frank Gore		15	5	57	3.8		10	0	Jonathan Taylor		13	5	59	4.
a'Mical Perine		7	2	24	3.4		11	0	Jordan Wilkins		9	3	39	4.3
Sam Darnold		5	2	20	4.0		8	0	Nyheim Hines		7	2	21	3.0
Kalen Ballage		2		8	4.0		4	0	Jacoby Brissett		2		0	0.0
TOTAL		29	10)9	3.8		11	0	TOTAL		31	11	19	3.8
RECEIVING	ı	NO	YD	s /	AVG		LG	TD	RECEIVING		NO	YD	s	AVG
Kalen Ballage		5	4	4	8.8		21	0	Nyheim Hines		4	4		10.0
Braxton Berrios		4	6		16.0		28	1	T.Y. Hilton		3	5		17.3
Chris Herndon		3	2		7.0		9	0	Mo Alie-Cox		3	5		16.7
_awrence Cager		2	3		17.5		19	0	Michael Pittman Jr.		3	2		8.7
a'Mical Perine		2	-		-0.5		3	0	Zach Pascal		2	3		17.0
Frank Gore		1		5	5.0		5	0	Daurice Fountain		2	2	3	11.5
TOTAL		17	16	8	9.9		28	1	Jordan Wilkins		1		6	6.0
									Jonathan Taylor		1		3	3.0
									TOTAL		19	23	4	12.3
TOP DEFENSE	T01	Т :	SOLO	AST	SCI	(YDS	INT	TOP DEFENSE	TO	Г	SOLO	AST	S
Bradley McDougald	10	0	5	5	0.0)	0.0	0	Darius Leonard	1	0	6	4	
Avery Williamson	9	9	5	4	0.0)	0.0	0	Khari Willis		8	6	2	
Marcus Maye	1	В	4	4	0.0)	0.0	0	Anthony Walker		6	5	1	
FIELD GOALS		FGM/		PER	CENT		RES	SULTS	FIELD GOALS	F	GM/F	GA	PERCI	ENT
	No	o Field	Goals						Rodrigo Blankenship			2-3		66 7

Possession Time

The Colts improved to 2-1 after defeating the New York Jets, 36-7, at Lucas Oil Stadium. Indianapolis opened the game with an interception return for a touchdown by Xavier Rhodes. It was one of two interceptions Rhodes had in the game. Following a Jets touchdown to tie the contest in the first quarter, the Colts scored 29 unanswered points including a Philip Rivers touchdown pass to Mo-Alie Cox, a Jonathan Taylor touchdown run, an interception returned for a touchdown by T.J. Carrie, two field goals from Rodrigo Blankenship and a Justin Houston safety. Rivers completed 17-0-12 passes for 217 yards and one touchdown for a 125.6 quarterback rating. He became the sixth player in NFL instory to surpass 60,000 passing yards and 400 touchdowns. Taylor led the team in rushing with 13 carries for 59 yards and a score and 1.Y. Hilton led the team in receiving with 52 yards on three receptions. Defensively, the Colts posted 16 points as a unit on two interception returns for touchdowns and a safety. It marked the team's first game with back-to-back interception returns for touchdowns and a safety. It marked the team's first game with back-to-back interception returns for touchdowns should be safety. It marked the team's first game with back-to-back anaes with a safety since 1950.

FIELD GOALS	FGM/FGA	PERCENT	RESULTS
Rodrigo Blankenship	2-3	66.7	42G, 41RU, 41G
TOTAL	2-3	66.7	
TEAM STATISTICS		JETS	COLTS
First Downs		15	21
3rd-Down Eff. (Made/Att/Pct)		3/12/25%	3/10/30%
4th-Down Eff. (Made/Att/Pct)		0/1/0%	1/1/100%
Total Net Yards		260	353
Total Plays		60	56
Yards Per Play		4.3	6.3
Rushes/Net Yards		29/109	31/119
Net Passing		151	234
Pass Attempts/Completions		29/17	25/19
Had Intercepted		3	0
Sacked/Yards Lost		2/17	0/0
Punts/Average		5/42.0	4/43.8
Penalties/Yards		7/57	4/40
Fumbles / Lost		0/0	0/0





WEEK 4

Indianapolis Colts 19, Chicago Bears 11 Soldier Field () Oct 4, 2020



Indianapolis Colts 7	6	3	3	—	19
Chicago Bears 0	3	0	8		11

			SCORING DRIVES		
TEAM	QTR	TIME	SCORING PLAY	IND	СНІ
Colts	1	08:08	M.Alie-Cox 13 yd. pass from P.Rivers (R.Blankenship kick) (6-53, 3:35)	7	0
Bears	2	09:24	C.Santos 27 yd. Field Goal (9-84, 4:55)	7	3
Colts	2	03:47	R.Blankenship 21 yd. Field Goal (14-67, 5:37)	10	3
Colts	2	00:06	R.Blankenship 30 yd. Field Goal (8-43, 1:59)	13	3
Colts	3	00:55	R.Blankenship 44 yd. Field Goal (10-54, 5:11)	16	3
Colts	4	03:47	R.Blankenship 30 yd. Field Goal (13-66, 7:12)	19	3
Bears	4	01:35	A.Robinson 16 yd. pass from N.Foles (D.Montgomery run) (8-90, 2:12)	19	11

	INDIANA	APO	LIS C	OLTS						CHIC	AGO) BEA	RS				
PASSING	ATT	CP	YDS	SK/YD	TD	LG	INT	RTG	PASSING	ATT	CP	YDS	SK/YD	TD	LG	INT	RTG
Philip Rivers	29	16	190	1/4	1	36	0	86.9	Nick Foles	42	26	249	1/8	1	33	1	76.4
TOTAL	29	16	190	1/4	1	36	0	86.9	TOTAL	42	26	249	1/8	1	33	1	76.4
RUSHING		ΙΤΤ	YD	S .	AVG	-	.G	TD	RUSHING	Į.	ATT	YD	S .	AVG		LG	TD
Jonathan Taylor		17	6	8	4.0		16	0	David Montgomery		10	2	7	2.7		6	0
Nyheim Hines		9	2	4	2.7		12	0	Cordarrelle Patterson		3		5	1.7		4	0
Jordan Wilkins		9	1	5	1.7		6	0	Nick Foles		2		1	-0.5		0	0
Philip Rivers		3	-	4	-1.3		-1	0	Darnell Mooney		1		3	-3.0		-3	0
TOTAL		38	10	3	2.7		16	0	TOTAL		16	2	8	1.8		6	0
RECEIVING	1	10	YDS		AVG	ı	.G	TD	RECEIVING		NO	YDS	6 1	AVG	-	LG	TD
Zach Pascal		3	58	3	19.3		36	0	Allen Robinson II		7	10	l	14.4		27	1
T.Y. Hilton		3	29)	9.7		13	0	Darnell Mooney		5	5:	2	10.4		33	0
Nyheim Hines		3	8		2.7		15	0	Jimmy Graham		4	3:		8.3		11	0
Trey Burton		2	16		8.0		8	0	David Montgomery		3	31)	10.0		17	0
Marcus Johnson		1	27		27.0		27	0	Anthony Miller		3	11	3	5.3		12	0
Jordan Wilkins		1	16	i	16.0		16	0	Ted Ginn Jr.		2	1	1	5.5		6	0
Mo Alie-Cox		1	13		13.0		3t	1	Demetrius Harris		1		3	6.0		6	0
Jack Doyle		1	12		12.0		12	0	Cordarrelle Patterson		1)	0.0		0	0
Jonathan Taylor		1	11		11.0		11	0	TOTAL		26	24	9	9.6		33	1
TOTAL		16	190)	11.9		36	1									
TOP DEFENSE	TO	г 9	SOLO	AST	SCI	()	/DS	INT	TOP DEFENSE	TO	Т	SOLO	AST	SCK	('	YDS	INT
Anthony Walker	11	1	9	2	0.0)	0.0	0	Roquan Smith	1;	3	10	3	0.0)	0.0	0
Bobby Okereke		3	6	2	0.0		0.0	0	Tashaun Gipson Sr.		9	8	1	0.0		0.0	0
Kenny Moore II		5	5	0	0.0)	0.0	0	Akiem Hicks		6	3	3	0.0)	0.0	0
FIELD GOALS	FG	M/FG	A P	ERCENT			RES	ULTS	FIELD GOALS		FGM	/FGA	PEF	CENT		RES	SULTS

Cairo Santos

TOTAL

The Colts improved to 3-1 on the season after defeating the Chicago Bears, 19-11, at Soldier Field. Indianapolis took at 7-10 and following its opening drive on a 13-yard touchdown pass from Philip Rivers to Mo Alie-Cox. Following a Bears field goal in the second quarter, Rodrigo Blankenship connected on field goals from 21 and 30 yards to give the Cots a 13-3 haltrime lead. Blankenship then converted field goals in the third (44 yards) and fourth (30 yards) quarters giving Indianapolis a 19-3 advantage. The Bears talled their first touchdown with 13-5 remaining in the game, but failed to recover an onside kick as the Colts clinched the victory. Indianapolis' defense finished with 3.0 tackles for loss, 1.0 sack, seven passes defenses and one interception while limiting Chicago to 4-of-14 on third down (29 percent). They have held opponents to 11 points or less in each of the last three weeks. Justin Houston logged four tackles, 2.0 tackles for loss, and 1.0 sack. Rivers completed 16-of-29 passes for 190 yards and one touchdown for an 86.9 quarterback traing. Jonathan Taylor led the team in rushing with 17 carries for 88 yards and 26H Pascal pacced all receivers with three catches for 58 yards.

100.0

100.0

21G. 30G. 44G. 30G

Rodrigo Blankenship

TEAM STATISTICS	COLTS	BEARS
	001.0	
First Downs	18	16
3rd-Down Eff. (Made/Att/Pct)	8/19/42%	4/14/29%
4th-Down Eff. (Made/Att/Pct)	1/2/50%	0/0/0%
Total Net Yards	289	269
Total Plays	68	59
Yards Per Play	4.3	4.6
Rushes/Net Yards	38/103	16/28
Net Passing	186	241
Pass Attempts/Completions	29/16	42/26
Had Intercepted	0	1
Sacked/Yards Lost	1/4	1/8
Punts/Average	5/50.4	7/44.7
Penalties/Yards	8/76	8/103
Fumbles/Lost	0/0	0/0
Possession Time	32:28	27:32

100.0

100.0

27G





WEEK 5

Indianapolis Colts 23, Cleveland Browns 32 11,759 U FirstEnergy Stadium U Oct 11, 2020



Indianapolis Colts 7	3	10	3	_	23
Cleveland Browns	17	7	5	_	32

			SCORING DRIVES		
TEAM	QTR	TIME	SCORING PLAY	IND	CLE
Browns	1	10:24	C.Parkey 24 yd. Field Goal (10-69, 4:36)	0	3
Colts	1	06:00	J.Taylor 4 yd. run (R.Blankenship kick) (9-72, 4:24)	7	3
Browns	2	14:06	K.Hunt 2 yd. pass from B.Mayfield (C.Parkey kick) (14-81, 6:54)	7	10
Colts	2	10:15	R.Blankenship 32 yd. Field Goal (7-61, 3:51)	10	10
Browns	2	05:58	R.Higgins 15 yd. pass from B.Mayfield (C.Parkey kick) (9-75, 4:17)	10	17
Browns	2	00:13	C.Parkey 36 yd. Field Goal (12-64, 4:00)	10	20
Browns	3	12:15	R.Harrison 47 yd. interception return (C.Parkey kick)	10	27
Colts	3	12:00	I.Rodgers 101 yd. kickoff return (R.Blankenship kick) (0-0, 0:15)	17	27
Colts	3	03:58	R.Blankenship 37 yd. Field Goal (10-29, 5:15)	20	27
Browns	4	14:39	Penalty on P.Rivers enforced in end zone for a Safety	20	29
Colts	4	02:50	R.Blankenship 25 yd. Field Goal (12-63, 4:15)	23	29
Browns	4	00:21	C.Parkey 46 yd. Field Goal (8-40, 2:29)	23	32

32G, 37G, 25G

TOTAL

100.0

100.0

שאו	ANA	PU	LISC	OLTS				
PASSING	ATT	CP	YDS	SK/YD	TD	LG	INT	RTG
Philip Rivers	33	21	243	1/3	0	36	2	60.5
TOTAL	33	21	243	1/3	0	36	2	60.5
RUSHING	AT	Т	YD	S	AVG		LG	TD
Jonathan Taylor	1	12	5	7	4.8		10	1
Nyheim Hines		3		8	2.7		5	0
Ashton Dulin		1		3	3.0		3	0
Jordan Wilkins		1		1	1.0		1	0
Philip Rivers		1	-	1	-1.0		-1	0
TOTAL	1	18	6	8	3.8		10	1
RECEIVING	N	0	YDS	3	AVG		LG	TD
T.Y. Hilton		6	69	3	11.5		18	0
Trey Burton		5	33	3	6.6		10	0
Marcus Johnson		3	50		17.7		36	0
Nyheim Hines		2	22	2	11.0		18	0
Ionathan Taylor		2	17	7	8.5		13	0
Zach Pascal		2	15	5	7.5		14	0
Ashton Dulin		1	34	1	34.0		34	0
ГОТAL	2	1	243	3	11.6		36	0
TOP DEFENSE	TOT	5	SOLO	AST	SCK	(YDS	INT
Bobby Okereke	10		8	2	0.0		0.0	1
Rock Ya-Sin	8		6	2	0.0		0.0	0
Anthony Walker	7		5	2	0.0		0.0	1
Altitiony walker								

Indianapolis Colts fell to 3-2 on the season after being defeated wms, 32 - 23, at First Energy Stadium. Following a Browns field g e., Jonathan Taylor gave the Colts a 7-3 lead with a four-yard to veland then took a 20-10 halftime advantage following touchdow shard Higgins, and a Cody Parkey field goal. Their Browns increaver of the control of the stade	oal on their opening uchdown run. was Kareem Hunt, sed their lead with an apolis responded uuchdown. Rodrigo I to 27-20. Indianapolis fety and a 46-yard field ad 21-0f-33 passes for ith 12 carries for 57 ng with six receptions
tributed with an interception.	Valker edeli

Rodrigo Blankenship

TOTAL

	CLEVEL	ANI) BR	SNWC				
PASSING	ATT	СР	YDS	SK/YD	TD	LG I	NT	RTG
Baker Mayfield	37	21	247	1/4	2	32	2	72.7
Odell Beckham Jr.	1	1	18	0/0	0	18	0	118.8
TOTAL	38	22	265	1/4	2	32	2	75.0
	-		200	٠,٠	-	-	-	70.0
RUSHING	- 1	ATT	YE	S	AVG	L	G	TD
Kareem Hunt		20		72	3.6	1	0	(
D'Ernest Johnson		8		32	4.0	2	8	0
Baker Mayfield		2		17	8.5	1		0
Andy Janovich		2		4	2.0		2	0
Odell Beckham Jr.		1		-1	-1.0	-	1	0
TOTAL		33	13	24	3.8	2	8	(
RECEIVING	- 1	NO.	YD		AVG	L		TD
Odell Beckham Jr.		5		8	11.6	2		0
Austin Hooper		5	5		11.4	1		0
Jarvis Landry		4	8		22.0	3		0
Rashard Higgins		3	3		10.3	15		1
Kareem Hunt		3	2		7.0	1		1
David Njoku		1		6	6.0		6	0
D'Ernest Johnson		1		4	4.0		4	0
TOTAL		22	26	5	12.0	3	2	2
TOP DEFENSE	TO:	т .	SOLO	AST	SCI	, v	DS	INT
B.I. Goodson		9	3	A31	0.0		0.0	1141
Denzel Ward		5	4	1	0.0		0.0	0
Kevin Johnson		5	3	2	0.0	-	0.0	0
KOVIII OOIIII30II			3	- 4	0.0	u	0.0	
FIELD GOALS	F	GM/F	GA	PERC	ENT		RE	SULTS
Cody Parkey			3-3		0.00	24	G, 36	G, 46G

TEAM STATISTICS	COLTS	BROWNS
First Downs	15	22
3rd-Down Eff. (Made/Att/Pct)	4/11/36%	10/17/59%
4th-Down Eff. (Made/Att/Pct)	1/1/100%	1/1/100%
Total Net Yards	308	385
Total Plays	52	72
Yards Per Play	5.9	5.3
Rushes/Net Yards	18/68	33/124
Net Passing	240	261
Pass Attempts/Completions	33/21	38/22
Had Intercepted	2	2
Sacked/Yards Lost	1/3	1/4
Punts/Average	1/54.0	2/46.5
Penalties/Yards	5/34	2/10
Fumbles/Lost	0/0	1/0
Possession Time	25:15	34:45

100.0





WEEK 6

Cincinnati Bengals 27, Indianapolis Colts 31 12,453 \(\mathcal{U}\) Lucas Oil Stadium \(\mathcal{U}\) Oct 18, 2020



Cincinnati Bengals	14	10	3	0	_	27
Indianapolis Colts	0	21	0	10	_	31

			SCORING DRIVES		
TEAM	QTR	TIME	SCORING PLAY	CIN	IND
Bengals	1	11:17	G.Bernard 2 yd. run (R.Bullock kick) (7-43, 2:48)	7	0
Bengals	1	03:18	J.Burrow 2 yd. run (R.Bullock kick) (12-78, 5:59)	14	0
Bengals	2	14:56	J.Mixon 7 yd. run (R.Bullock kick) (4-70, 1:49)	21	0
Colts	2	12:18	T.Burton 1 yd. run (R.Blankenship kick) (7-87, 2:38)	21	7
Bengals	2	08:04	R.Bullock 47 yd. Field Goal (9-46, 4:14)	24	7
Colts	2	04:38	T.Burton 10 yd. pass from P.Rivers (R.Blankenship kick) (9-75, 3:26)	24	14
Colts	2	00:15	Z.Pascal 17 yd. pass from P.Rivers (R.Blankenship kick) (9-72, 2:43)	24	21
Bengals	3	03:32	R.Bullock 55 yd. Field Goal (13-62, 6:03)	27	21
Colts	4	14:55	J.Doyle 14 yd. pass from P.Rivers (R.Blankenship kick) (7-75, 3:37)	27	28
Colts	4	04:03	R.Blankenship 40 vd. Field Goal (10-40, 3:59)	27	31

	CINCINN	ΑTI	BEN	GAL	5			
PASSING	ATT	СР	YDS	SK/YE) TD	LG	INT	RTG
Joe Burrow	39	25	313	2/13		67	1	78.3
TOTAL	39	25	313	2/13		67	1	78.3
TUTAL	33	23	313	2/13) U	07		70.3
RUSHING	A	TT	YD	S	AVG		.G	TD
Joe Mixon		18	5	4	3.0		9	1
Tyler Boyd		1	2	5	25.0		25	0
Giovani Bernard		8	1	5	1.9		9	1
Joe Burrow		3		2	0.7		2t	1
Tee Higgins		1		2	2.0		2	0
Samaje Perine		1		0	0.0		0	0
TOTAL		32	9	8	3.1		25	3
RECEIVING		10	YDS	:	AVG		.G	TD
A.J. Green		8	96	ì	12.0		19	0
Tee Higgins		6	125	5	20.8		67	0
Tyler Boyd		5	54	1	10.8		23	0
Giovani Bernard		3	13	}	4.3		7	0
Joe Mixon		2	15	i	7.5		8	0
Mike Thomas		1	10)	10.0		10	0
TOTAL		25	313	3	12.5		67	0
TOP DEFENSE	T01	· ;	SOLO	AST	SCK	,	/DS	INT
Vonn Bell		3	9	0	0.0		0.0	0
Jessie Bates III		5	5	0	0.0		0.0	1
Darius Phillips	4	1	4	0	0.0		0.0	0
FIELD GOALS	F	GM/F	GA	PERC	ENT		RES	SULTS
Randy Bullock		- :	2-3		66.7	47	G, 55G	, 48RU
TOTAL			2-3		66.7			

With Cincinnati driving at the end of the game needing a touchdown, Julian Blackmon intercepted his second pass of the season with 46 seconds remaining to seal the win. Philip Filvers completed 29-0f-44 passes for 371 yards and three touchdowns for a 105- passer rating. Marcus, Johnson contributed with his second career 100-yard receiving game (108) and Jonathan Taylor led the team with 12 carries for 60 yards. Khari Willis the team and set a career-high with 10 tackles and DeForest Buckner contributed with	
the team and set a career-high with 10 tackles and DeForest Buckner contributed with five tackles, 1.0 sack, 2.0 tackles for loss and four quarterback hits.	

-								_
	NDIANA	NΡΟ	LIS C	OLTS				
PASSING	ATT	CP	YDS	SK/YD	TD	LG	INT	RTG
Philip Rivers	44	29	371	1/0	3	55	1	105.4
TOTAL	44	29	371	1/0	3	55	1	105.4
RUSHING	- 1	TT	YD	S	AVG		LG	TD
Jonathan Taylor		12	6	30	5.0		21	0
Trey Burton		1		1	1.0		1t	1
Jordan Wilkins		1		-1	-1.0		-1	0
Philip Rivers		1		-1	-1.0		-1	0
TOTAL		15	Ę	59	3.9		21	1
RECEIVING	- 1	10	YD	S	AVG		LG	TD
Marcus Johnson		5	10		21.6		55	0
Vyheim Hines		5	2	7	5.4		11	0
Frey Burton		4	5	8	14.5		20	1
Jonathan Taylor		4	5	5	13.8		22	0
Zach Pascal		4	5	4	13.5		22	1
DeMichael Harris		3	2	9	9.7		13	0
Jack Doyle		3	2	9	9.7		17	1
Γ.Y. Hilton		1	1	1	11.0		11	0
TOTAL		29	37	1	12.8		55	3
TOP DEFENSE	T0	г	SOLO	AST	SC	K	YDS	INT
Chari Willis	11)	10	0	0	.0	0.0	0
Kenny Moore II		3	7	1	0	.0	0.0	0
Anthony Walker			7	0	0		0.0	0
,				_	-			-
FIELD GOALS		FGM	/FGA	PF	RCEN'	т	RF	SULTS
Rodrigo Blankenship			1-1		100.		1112	40G
TOTAL			1-1		100.			100

TEAM STATISTICS	BENGALS	COLTS
First Downs	22	23
3rd-Down Eff. (Made/Att/Pct)	8/17/47%	7/11/64%
4th-Down Eff. (Made/Att/Pct)	2/2/100%	0/0/0%
Total Net Yards	398	430
Total Plays	73	60
Yards Per Play	5.5	7.2
Rushes/Net Yards	32/98	15/59
Net Passing	300	371
Pass Attempts/Completions	39/25	44/29
Had Intercepted	1	1
Sacked/Yards Lost	2/13	1/0
Punts/Average	3/43.7	3/45.7
Penalties/Yards	6/20	6/55
Fumbles/Lost	1/0	1/1
Possession Time	34:28	25:32

M.Jones 25 vd. pass from M.Stafford (M.Prater kick) (2-32, 0:37)

N.Hines 22 yd. pass from P.Rivers (R.Blankenship kick) (4-61, 2:13)

J.Doyle 7 yd. pass from P.Rivers (R.Blankenship kick) (10-73, 3:49)

SCK vns INT

1.0 15 N

nn

PERCENT

n

RESULTS

AST





QTR

05:42

11:10

05:32

TEAM

Lions

Colts Colts

TOP DEFENSE

Darius Leonard

Robby Okereke

FIELD GOALS

Khari Willis

WEEK 8 Indianapolis Colts 41. Detroit Lions 21 Ford Field () Nov 1, 2020



IND DFT

20 20 1/1 28 14 25 1/1

25 21

TD LG INT

> 3 73

AVG

10.0

14

0.2

2.2

AVG

9.3

28.3

18 N

13.0

7.5

2/15

5/36.8 3/19

37:46

73

IG ΤN

10

5 n

LG TD

73

24

25t

Qt 5 n

vns INT

n n n

8 0

RESULTS

LIONS

7/14/50%

0/1/0%

326 60

13/29

297

42/24

5/39

5/52.4 4/76

22-14

48WL

96.9

0

n

n

DETROIT LIONS YDS

336

vns

29

YDS

65

113

54

30

15

42 24 336 5/39

42

ΔΤΤ

5

6

13

NO

Λ

2

Indianapolis Colts 0 Detroit Lions 7	20 0	0 7	21 7	_	41 21
SCORING DRIVE	ES .				

Matthew Stafford

TOTAL

RUSHING

Jamal Agnew Matthew Stafford

Adrian Peterson

D'Andre Swift

RECEIVING

Marvin Hall

T.J. Hockenson

Danny Amendola

Marvin Jones Jr

Kerryon Johnson

D'Andre Swift

Sacked/Yards Lost

Punts/Average Penalties/Yards

Possession Time

TOTAL

CUILS	4	03.32								ilih kicki (I	
Colts	2	00:56								d, wr) (6-48	
Lions	3	11:08								ater kick) (8	3-68, 3:5
Colts	4	13:34				un (J.W					
Colts	4	13:26								enship kick)	
Lions	4	12:15								er kick) (4-	75, 1:11)
Colts	4	07:01	T.	Burtor	ı 2 yd. rı	ın (kick f	ailed, v	vr) (12	!-73, 5:	14)	
		IND	IAN/	APO	LIS C	OLTS	3				
PASSING			ATT	CP	YDS	SK/YD		LG	INT	RTG	P#
Philip Rivers			33	23	262	2/15		29t	0	123.5	Ma
Zach Pascal			1	0	0	0/0		0	0	39.6	TO
TOTAL			34	23	262	2/15	3	29T	0	120.0	
RUSHING			I	ATT	ΥĽ		AVG		LG	TD	RU
Jordan Wilkins				20		39	4.5		16	1	Ja
Jonathan Taylo	or			11		22	2.0		6	0	Ma
Nyheim Hines				5		8	1.6		6	0	Ad
Trey Burton				1		2	2.0		2t	1	D'/
Philip Rivers				2		-2	-1.0		0	0	TO
TOTAL				39	1	19	3.1		16	2	
RECEIVING			- 1	00	YD	S	AVG		LG	TD	RE
Nyheim Hines				3	5		18.0		29t	2	T.J
Zach Pascal				3	4		14.7		20	0	Ma
Mo Alie-Cox				3	3		12.3		15	0	Da
Trey Burton				3		9	3.0		8	0	Ma
Marcus Johnson	on			2	3		19.5		21	0	D'A
Jack Doyle				2	1		9.0		11	1	Ke
Jonathan Taylo	or			2		9	4.5		5	0	Jes
T.Y. Hilton				2		9	4.5		5	0	Ad
Jordan Wilkins	:			1	2		24.0		24	0	T0
Ashton Dulin				1	1		13.0		13	0	
Michael Pittma	an Jr.			1		6	6.0		6	0	
TOTAL				23	26	2	11.4		29T	3	

Jesse James	1	2.	3 :	23.0
Adrian Peterson	1		ó	5.0
TOTAL	24	33	•	14.0
TOP DEFENSE	TOT	SOLO	AST	SCK
Jamie Collins Sr.	11	7	4	0.0
Tracy Walker	10	5	5	0.0
Romeo Okwara	6	5	1	1.0
FIELD GOALS	FGN	//FGA	PER	CENT
Matt Prater		0-1		0.0
TOTAL		0-1		0.0
TEAM STATISTICS			COLT	S
irst Downs				26
rd-Down Eff. (Made/Att/Pct)			7/14/5	60%
th-Down Eff. (Made/Att/Pct)			1/1/10	10%
otal Net Yards				366
otal Plays				75
ards Per Play				4.9
lushes/Net Yards				119
let Passing				247
ass Attempts/Completions			34	1/23
lad Intercepted				0

The Colts improved to 5-2 on the season and 3-0 all-time at Ford Field following a 41-21 victory against the Detroit Lions. The Lions posted the game's first touchdown on their ensuing possession following a blocked punt in the first quarter. Indianapolis responded with 20 unanswered points all in the second quarter on three touchdown passes from Philip Rivers to Nyheim Hines (two) and Jack Doyle (one). Detroit made it a one possession game following a nine-yard touchdown reception on their opening drive of the second half. Indianapolis then out the game out of reach with three touchdowns in the fourth quarter. Jordan Wilkins punched it in from the one-yard line, Kenny Moore contributed with a 29-yard interception return for a touchdown and Trey Burton added a two-vard rushing touchdown. It was his second rushing touchdown in as many games. The Colts defensed totaled 5.0 sacks, 9.0 tackles for loss, one interception returned for a touchdown, one forced fumble and one fumble recovery. The unit also held the Lions to 29 total rushing yards. Tyquan Lewis and Denico Autry each recorded 2.0 sacks in the win. Rivers completed 23-of-33 passes for 262 yards and three touchdowns for a 123.5 passer rating. Wilkins led the team with 20 rushes for a career-best 89 yards and one touchdown. Hines led the team in receiving with three catches for 54 yards and two touchdowns

FGM/FGA

No Field Goals

TOT SOLO





WEEK 9

Baltimore Ravens 24, Indianapolis Colts 10 12,200 \(\times\) Lucas Oil Stadium \(\times\) Nov 8, 2020



 Baltimore Ravens
 7
 0
 7
 10
 —
 24

 Indianapolis Colts
 7
 3
 0
 0
 —
 10

	SCORING DRIVES											
TEAM	QTR	TIME	SCORING PLAY	BAL	IND							
Colts	1	05:33	J.Taylor 1 yd. run (R.Blankenship kick) (8-65, 4:41)	0	7							
Ravens	1	01:11	C.Clark 65 yd. fumble return (J.Tucker kick)	7	7							
Colts	2	00:45	R.Blankenship 43 yd. Field Goal (11-68, 4:38)	7	10							
Ravens	3	05:43	G.Edwards 1 yd. run (J.Tucker kick) (10-54, 5:15)	14	10							
Ravens	4	11:08	L.Jackson 9 yd. run (J.Tucker kick) (14-75, 8:23)	21	10							
Ravens	4	02:08	J.Tucker 48 yd. Field Goal (4-6, 2:12)	24	10							

	BALTIM	ORI	E RA'	VENS					
PASSING	ATT	СР	YDS	SK/YD	TD	LG	INT	RTG	PASS
Lamar Jackson	23	19	170	2/14	0	21	0	97.5	Philip
TOTAL	23	19	170	2/14	0	21	0	97.5	Jacob
									TOTA
RUSHING	A	TT	YD	S	AVG		LG	TD	RUSH
Lamar Jackson		13	5	8	4.5		9t	1	Jordan
J.K. Dobbins		12	3	80	2.5		8	0	DeMic
Gus Edwards		11	2	23	2.1		5	1	Jonath
Matt Skura		1		0	0.0		0	0	Nyheir
Devin Duvernay		1		-1	-1.0		-1	0	TOTA
TOTAL		38	11	0	2.9		9T	2	
RECEIVING	N	10	YD	S	AVG	ı	.G	TD	RECE
Nick Boyle		4	4	6	11.5		21	0	Zach F
Willie Snead IV		4	3	7	9.3		14	0	Micha
Marquise Brown		3	3	8	12.7		20	0	DeMi
Mark Andrews		3	2	2	7.3		13	0	Mo A
Gus Edwards		2	1	1	5.5		7	0	Nyhei
J.K. Dobbins		2		5	2.5		6	0	Marcu
Miles Boykin		1	1	1	11.0		11	0	Jonat
TOTAL	1	19	17	0	8.9		21	0	Jorda
									Trey E
TOP DEFENSE	TOT		SOLO	AST	SCK	()	YDS	INT	TOP I
Matthew Judon	7		5	2	0.0)	0.0	0	Darius
Jimmy Smith	6		4	2	0.0			0	Bobby
Malik Harrison	6		3	3	0.0)	0.0	0	Khari
FIELD GOALS		FGM/	FGA	PE	RCENT		RES	SULTS	FIELD
Justin Tucker			1-1		100.0			48G	Rodrig

The Colts fell to 5-3 after being defeated by the Baltimore Ravens, 24-10, at Lucas Oil Stadium. Indianapolis pleced topether an impressive first half defensively as the unit held the Ravens offense to five consecutive punts and 55 total net yards. Jonathan Taylor gave the Colts a 7-0 lead with his one-yard touchdown run at the 5-33 mark of the first quarter. Baltimore responded with a fumble recovery for a touchdown from minutes later to the the game at 7-7. Indianapolis took a 10-7 hittine lead on Rodrigo Blankership's 43-yard field goal. Baltimore shutout the Colts in the second half and scored 17 unanswered points on two touchdown runs and a Justin Tucker 48-yard field goal. Philip Rivers completed 26-61-44 passes for 227 yards and one interception for a 63-4 passer arting. Jordan Wilkins led the team in rushing with 11 carries for 39 yards and Zach Pascal led the team in receiving with five receptions for 55 yards. Defensively, Darius Loonard contributed with 15 tackles (13 solo), 1.0 tackle for loss and one fumble recovery. Al-Quadin Muhammad and Denico Autry also contributed with 1.0 sack each.
--

	INDIANA	NPO	LIS C	OLTS										
PASSING ATT CP YDS SK/YD TD LG INT RTG														
	43	25	227		0	21		62 B						
Philip Rivers	43	25	0	0/0	0	0	1	39.6						
Jacoby Brissett TOTAL	44	25	227	0/0	0	21	1	61.5						
IUIAL	44	23	221	U/U	U	21		01.0						
RUSHING	-	ΛTT	YD	S	AVG	L	ì	TD						
Jordan Wilkins		11	3	89	3.5	- 1	1	0						
DeMichael Harris		2	2	28	14.0	11	6	0						
Jonathan Taylor		6	2	27	4.5	- 1	1	1						
Nyheim Hines		2	1	8	9.0	14	4	0						
TOTAL		21	11	2	5.3	1	6	1						
RECEIVING		NO.	YD	S	AVG	LO	ì	TD						
Zach Pascal		5	5	5	11.0	20)	0						
Michael Pittman Jr.		4	5	6	14.0	18		0						
DeMichael Harris		4	2	7	6.8		3	0						
Mo Alie-Cox		3	4	3	14.3	2		0						
Nyheim Hines		2	2	0	10.0	17	7	(
Marcus Johnson		2	1	4	7.0	10)	0						
Jonathan Taylor		2		7	3.5		5	0						
Jordan Wilkins		2		1	-0.5			0						
Trey Burton		1		6	6.0	6		0						
TOTAL		25	22	7	9.1	21	1	0						
TOP DEFENSE	TO:		SOLO	AST	SCK		os	INT						
Darius Leonard	1		13	2	0.0		0.0	0						
Bobby Okereke		9	7	2	0.0		0.0	0						
Khari Willis		9	8	1	0.0	1 (0.0	0						
FIELD GOALS		FGM/	FGA	PEI	RCENT		RES	SULTS						
Rodrigo Blankenship			1-1		100.0			43G						
TOTAL			1.1		100.0									

TEAM STATISTICS	RAVENS	COLTS
First Downs	19	20
3rd-Down Eff. (Made/Att/Pct)	5/13/38%	2/12/17%
4th-Down Eff. (Made/Att/Pct)	1/1/100%	2/4/50%
Total Net Yards	266	339
Total Plays	63	65
Yards Per Play	4.2	5.2
Rushes/Net Yards	38/110	21/112
Net Passing	156	227
Pass Attempts/Completions	23/19	44/25
Had Intercepted	0	1
Sacked/Yards Lost	2/14	0/0
Punts/Average	6/44.7	4/51.0
Penalties/Yards	5/55	4/30
Fumbles/Lost	3/1	2/1
Possession Time	33:26	26:34





WEEK 10

Indianapolis Colts 34, Tennessee Titans 17 13,949 U Nissan Stadium U Nov 12, 2020



 Indianapolis Colts
 3
 10
 14
 7
 —
 34

 Tennessee Titans
 7
 10
 0
 0
 —
 17

			SCORING DRIVES		
TEAM	QTR	TIME	SCORING PLAY	IND	TEN
Titans	1	11:50	D.Foreman 5 yd. pass from R.Tannehill (S.Gostkowski kick) (6-67, 3:10)	0	7
Colts	1	00:36	R.Blankenship 24 yd. Field Goal (11-69, 4:30)	3	7
Titans	2	11:12	S.Gostkowski 50 yd. Field Goal (8-43, 4:24)	3	10
Colts	2	07:49	N.Hines 13 yd. pass from P.Rivers (R.Blankenship kick) (8-80, 3:23)	10	10
Titans	2	02:54	J.Smith 1 yd. run (S.Gostkowski kick) (9-75, 4:55)	10	17
Colts	2	00:00	R.Blankenship 43 yd. Field Goal (13-51, 2:54)	13	17
Colts	3	02:51	N.Hines 2 yd. run (R.Blankenship kick) (4-27, 1:18)	20	17
Colts	3	01:52	T.Carrie 6 yd. return of blocked punt (R.Blankenship kick)	27	17
Colts	4	09:21	J.Brissett 2 yd. run (R.Blankenship kick) (4-66, 2:50)	34	17

	NDIANA	APO	LIS C	OLTS	5				TE	NNE	SSE	E TIT	ANS				
PASSING	ATT	CP	YDS	SK/YD	TD	LG	INT	RTG	PASSING	ATT	CP	YDS	SK/YD	TD	LG	INT	RTG
Philip Rivers	39	29	308	1/11	1	40	0	105.5	Ryan Tannehill	27	15	147	1/10	1	21	0	83.4
TOTAL	39	29	308	1/11	1	40	0	105.5	TOTAL	27	15	147	1/10	1	21	0	83.4
RUSHING	,	\TT	YE	16	AVG		LG	TD	RUSHING	,	ATT	YD	c	AVG		LG	TD
Nyheim Hines	,	12		70	58		14	1	Derrick Henry	,	19	10		5.4		20	0
Jordan Wilkins		8		28	3.5		18	0	Jeremy McNichols		3		6	8.7		16	0
Michael Pittman Jr		1		21	21.0		21	0	D'Onta Foreman		7		8	2.6		8	0
Jonathan Taylor		7		12	1.7		4	0	Rvan Tannehill		2		9	4.5		5	0
Jacoby Brissett		1		2	2.0		2t	1	Jonnu Smith		1		1	1.0		1t	1
TOTAL		29	1:		4.6		21	2	TOTAL		32	15		4.9		20	1
TOTAL		23		30	4.0			-	TOTAL		J.			7.5		20	
RECEIVING	1	10	YD	S	AVG		LG	TD	RECEIVING	1	NO	YD	S I	AVG		LG	TD
Michael Pittman Jr.		7	10	1	14.4		40	0	Corey Davis	5 67		13.4		20		0	
Nyheim Hines		5	4	5	9.0		13t	1	Jonnu Smith	2 1		1 7.0		8		0	
T.Y. Hilton		4	4	0	10.0		12	0	Cameron Batson	2			8 4.0		5		0
Zach Pascal		4	3	3	8.3		18	0	A.J. Brown		1	2	1	21.0		21	0
Trey Burton		3	2	4	8.0		14	0	Khari Blasingame		1	1	3	13.0		13	0
Mo Alie-Cox		3	1	9	6.3		11	0	Jeremy McNichols		1		В	8.0		8	0
Jonathan Taylor		2	2	5	12.5		14	0	Derrick Henry		1		6	6.0		6	0
DeMichael Harris		1	2	1	21.0		21	0	Anthony Firkser		1		5	5.0		5	0
TOTAL		29	30	8	10.6		40	1	D'Onta Foreman		1		5	5.0		5t	1
									TOTAL		15	14	7	9.8		21	1
TOP DEFENSE	T01		SOLO	AST	SC	v	YDS	INT	TOP DEFENSE	TO	т ,	SOLO	AST	SCK	,	YDS	INT
Darius Leonard		3	3010	A31	0		0.0	0	Kevin Byard	10		SULU 6	4	0.0		0.0	0
Khari Willis			5	3	0.		0.0	0	Kenny Vaccaro		υ 8	5	3	0.0		0.0	0
Anthony Walker		5	2	3	0.		0.0	0	Javon Brown		8 7	5	2	0.0		0.0	0
Anthony walker	:)	Z	3	U.	U	U.U	U	Jayon Brown		/	5	2	U.U	J	U.U	U
FIELD GOALS		FGM/	/FGA	PE	RCENT	Г	RE	SULTS	FIELD GOALS		FGM/	FGM/FGA		PERCENT		RESULT	
Rodrigo Blankenship			2-2		100.0	0	24	1G, 43G	Stephen Gostkowski			1-2		50.0		50G,	44WF
TOTAL			2-2		100.0	0			TOTAL			1-2		50.0			

Indianapolis improved to 6-3 following a 34-17 victory against the Tennessee Titans at Nissan Stadium. The Titans took a 7-0 lead with a touchdown on their opening offensive possession. The teams traded field goals before the Colts ted the score on a 13-yard Nyheim Hines touchdown reception. Tennessee added its second touchdown of the game on a one-yard touchdown run prior to Rodrigo Blankenshis politiful the uprights on his second field goal of the game as the clock hit 0:00 in the second quarter. The Colts shutout the Titans in the second half, scoring three touchdowns in the process. Hines added his second score of the game on a two-yard run while T.J. Carrier returned a blocked punt for a touchdown 59 seconds later. Backup quarterback Jacoby Brissett contributed with his first touchdown of the season on a two-yard run in the fourth quarter. Philip Rivers completed 29-of -39 passes for 308 yards and one touchdown for a 105.5 passer rating. He passed Dan Marin for the fifth-most passing yards in NRL history. Hines led the team with 70 rushing yards while adding 45 receiving yards and rookie Michael Pittman, Jr. posted his first career 100-yard game (101). Defensively, Darius Leonard led the team with nier tackeer 1100-yard game (101). Defensively, Darius Leonard led the team with michael seckles (three solo) while Denico Autry totaled 1.0 sack.

TEAM STATISTICS	COLTS	TITANS
First Downs	26	25
3rd-Down Eff. (Made/Att/Pct)	4/12/33%	3/10/30%
4th-Down Eff. (Made/Att/Pct)	3/5/60%	0/1/0%
Total Net Yards	430	294
Total Plays	69	60
Yards Per Play	6.2	4.9
Rushes/Net Yards	29/133	32/157
Net Passing	297	137
Pass Attempts/Completions	39/29	27/15
Had Intercepted	0	0
Sacked/Yards Lost	1/11	1/10
Punts/Average	1/46.0	3/21.3
Penalties/Yards	9/73	3/30
Fumbles/Lost	0/0	0/0
Possession Time	31:18	28:42





WEEK 11

Green Bay Packers 31, Indianapolis Colts 34 (OT) 12,495 ∪ Lucas Oil Stadium ∪ Nov 22, 2020



 Green Bay Packers
 7
 21
 0
 3
 0 —
 31

 Indianapolis Colts
 7
 7
 11
 6
 3 —
 34

			SCORING DRIVES		
TEAM	QTR	TIME	SCORING PLAY	GB	IND
Packers	1	08:21	R.Tonyan 25 yd. pass from A.Rodgers (M.Crosby kick) (7-51, 4:06)	7	0
Colts	1	05:45	M.Pittman 45 yd. pass from P.Rivers (R.Blankenship kick) (5-75, 2:36)	7	7
Packers	2	09:55	A.Jones 2 yd. run (M.Crosby kick) (6-60, 4:14)	14	7
Packers	2	07:48	D.Adams 5 yd. pass from A.Rodgers (M.Crosby kick) (4-29, 1:53)	21	7
Colts	2	01:52	T.Burton 17 yd. pass from P.Rivers (R.Blankenship kick) (12-75, 5:56)	21	14
Packers	2	00:16	J.Williams 4 yd. pass from A.Rodgers (M.Crosby kick) (6-75, 1:36)	28	14
Colts	3	07:43	R.Blankenship 37 yd. Field Goal (14-56, 7:17)	28	17
Colts	3	01:59	J.Doyle 6 yd. pass from P.Rivers (N.Hines run) (10-55, 3:57)	28	25
Colts	4	11:12	R.Blankenship 32 yd. Field Goal (8-50, 3:56)	28	28
Colts	4	08:56	R.Blankenship 43 yd. Field Goal (4-3, 2:06)	28	31
Packers	4	00:03	M.Crosby 26 yd. Field Goal (10-86, 1:22)	31	31
Colts	OT	07:10	R.Blankenship 39 vd. Field Goal (4-8, 2:02)	31	34

GF	REEN	BAY	PAC	KERS	3				INDIANAPOLIS COLTS										
PASSING	ATT	CP	YDS	SK/YD	TD	LG	INT	RTG	PASSING	ATT	CP	YDS	SK/YD	TD	LG	INT	RTG		
Aaron Rodgers	38	27	311	1/10	3	47	1	110.7	Philip Rivers	36	24	288	1/8	3	45t	1	107.2		
TOTAL	38	27	311	1/10	3	47	1	110.7	TOTAL	36	24	288	1/8	3	45T	1	107.2		
RUSHING		ATT	YD	2	AVG		LG	TD	RUSHING		ATT	YE	2	AVG		LG	TD		
Aaron Jones	,	10		11	4.1		15	1	Jonathan Taylor		22		30	41		18	0		
Aaron Rodgers		3		13	4.3		9	0	Jordan Wilkins		4		21	5.3		8	0		
Jamaal Williams		5		12	2.4		4	0	DeMichael Harris		2		19	9.5		19	0		
TOTAL		18		66	3.7		15	1	Jacoby Brissett		2		9	4.5		5	0		
101712			•	,,,	0.7				Nyheim Hines		6		2	0.3		4	0		
									Philip Rivers		1		-1	-1.0		-1	0		
									TOTAL		37		10	3.8		19	0		
RECEIVING	- 1	00	YD:	S	AVG		LG	TD	RECEIVING	1	NO	YD:	S	AVG		LG	TD		
Davante Adams		7	10	6	15.1		33	1	Jonathan Taylor		4	2	4	6.0		9	0		
Robert Tonyan		5	4		8.8		25t	1	Michael Pittman Jr.		3	6		22.0		45t	1		
Aaron Jones		4	3		7.5		14	0	Zach Pascal		3	5		18.0		20	0		
Marquez Valdes-Scantling		3	5		18.3		47	0	T.Y. Hilton		3	3		12.0		23	0		
Jace Sternberger		3	2		7.7		12	0	Nyheim Hines		3	3		10.3		13	0		
Allen Lazard		2	1		9.0		10	0	Trey Burton		2	2		12.5		17t	1		
Equanimeous St. Brown		1	2		23.0		23	0	Mo Alie-Cox		2	1		8.0		8	0		
Marcedes Lewis		1		8	8.0		8	0	Jordan Wilkins		1	1	5	15.0		15	0		
Jamaal Williams		1		4	4.0		4t	1	Marcus Johnson		1	1		14.0		14	0		
TOTAL		27	31	1	11.5		47	3	Jack Doyle		1		6	6.0		6t	1		
									DeMichael Harris		1		1	1.0		1	0		
									TOTAL		24	28	В	12.0	4	15T	3		
TOP DEFENSE	TO	г (SOLO	AST	SC	K	YDS	INT	TOP DEFENSE	TO	т	SOLO	AST	SC	K	YDS	INT		
Christian Kirksev	1		6	5	0		0.0	1	Kenny Moore II		0	10	0	0		0.0	0		
Raven Greene		9	6	3	0.		0.0	0	Darius Leonard		6	4	2	0.		0.0	0		
Adrian Amos		7	4	3	0.		0.0	0	Julian Blackmon		5	5	0	0.		0.0	0		
FIELD GOALS		FGM/		PE	RCEN'		RE	SULTS	FIELD GOALS			RCENT					SULTS		
Mason Croshy			1-1		100 (n		26G	Rodrigo Blankenship		4-5	80.0		50CR	37G 3	32G 43	39G		

TOTAL

The Colts improved to 7-3 on the year following a 34-31 overtime victory against the Green Bay Packers at Lucas Oil Stadium. Green Bay imped out a 28-14 halfitime lead on three passing touchdowns from Aaron Rodgers and an Aaron Jones two-yard run. Green Bay drove 75 yards in six plays and scored its fourth touchdown with 16 seconds remaining in the second quarter. Michael Pittman 1, scored his first career touchdown for the Colts and Trey Burton found the end zone on a 17-yard pass from Philip Rivers in the second quarter. Indianapolis generated 17 unanswered points in the second half and held the Packers scoreless until the 0.03 mark in the fourth quarter (field goal) which took the game into overtime. After Green Bay won the coin toss, Colts safety Julian Blackmon forced a fumble which was recovered by DeForest Buckner to set up the game-winning 39-yard field goal from Rodrigo Blankenship. Rivers completed 24-of-36 passes for 288 yards, three touchdowns and one interception for a 107.2 passer rating. Jonathan Taylor led the team with 22 rushes for 90 yards and Pittman Jr. led the team with three catches for 66 yards and one score. Defensively, comerback Kenny Moore tidd his single-game career-high with 10 tackles while Justin Houston added three tackles and 1.0 sack.

100 0

TOTAL

TEAM STATISTICS	PACKERS	COLTS
First Downs	21	23
3rd-Down Eff. (Made/Att/Pct)	4/9/44%	6/16/38%
4th-Down Eff. (Made/Att/Pct)	0/1/0%	2/2/100%
Total Net Yards	367	420
Total Plays	57	74
Yards Per Play	6.4	5.7
Rushes/Net Yards	18/66	37/140
Net Passing	301	280
Pass Attempts/Completions	38/27	36/24
Had Intercepted	1	1
Sacked/Yards Lost	1/10	1/8
Punts/Average	3/39.0	2/35.5
Penalties/Yards	7/45	8/116
Fumbles/Lost	3/3	1/1
Possession Time	27:49	35:01

80 N





WEEK 12

Tennessee Titans 45, Indianapolis Colts 26 12,464 U Lucas Oil Stadium U Nov 29, 2020



LG INT 50 0 0

> 11 0 0

50 10

14

23

VDS INT

nn 0

RESULTS

1 በ 1.0

2 50 39.6

81.2 ΤN IG 10 n

> TD n

> > n n

> > n

0

Tennessee Titans	14	21	3	7	_	45
Indianapolis Colts	. 7	7	0	12	_	26

			SCORING DRIVES		
TEAM	QTR	TIME	SCORING PLAY	TEN	IND
Titans	1	09:12	D.Henry 12 yd. run (S.Gostkowski kick) (10-75, 5:48)	7	0
Colts	1	02:34	T.Burton 11 yd. pass from P.Rivers (R.Blankenship kick) (12-75, 6:38)	7	7
Titans	1	00:09	A.Brown 69 yd. pass from R.Tannehill (S.Gostkowski kick) (4-75, 2:25)	14	7
Colts	2	12:51	J.Brissett 1 yd. run (R.Blankenship kick) (6-75, 2:18)	14	14
Titans	2	06:15	D.Henry 1 yd. run (S.Gostkowski kick) (8-65, 3:29)	21	14
Titans	2	01:41	D.Henry 11 yd. run (S.Gostkowski kick) (9-86, 2:44)	28	14
Titans	2	00:20	R.Tannehill 1 yd. run (S.Gostkowski kick) (5-44, 0:53)	35	14
Titans	3	00:44	S.Gostkowski 49 yd. Field Goal (8-32, 4:54)	38	14
Colts	4	13:23	J.Brissett 1 yd. run (run failed) (9-75, 2:21)	38	20
Colts	4	02:34	T.Hilton 5 yd. pass from P.Rivers (pass failed) (11-94, 3:21)	38	26
Titans	4	02:29	A.Brown 42 yd. kickoff return (S.Gostkowski kick) (0-0, 0:05)	45	26

	TENNE	SSI	EE TI	TANS					<u>II</u>	IDIANA	\P0	LIS C	OLTS	
PASSING	ATT	CP	YDS	SK/YD	TD	LG	INT	RTG	PASSING	ATT	CP	YDS	SK/YD	1
Ryan Tannehill	22	13	221	1/1	1	69t	0	108.3	Philip Rivers	42	24	295	1/6	
TOTAL	22	13	221	1/1	1	69T	0	108.3	Jacoby Brissett	2	0	0	1/9	
				,					TOTAL	44	24	295	2/15	
RUSHING		ATT	YI	os	AVG		LG	TD	RUSHING	ı	ΛTT	YD	S .	A۷
Derrick Henry		27	1	78	6.6		31	3	Nyheim Hines		10	2	9	2
O'Onta Foreman		4		28	7.0		12	0	Jordan Wilkins		6	2	2	3
Jeremy McNichols		8		20	2.5		6	0	Jacoby Brissett		4		3	(
Cameron Batson		1		5	5.0		5	0	DeMichael Harris		1		2	2
Ryan Tannehill		2		3	1.5		2	1	TOTAL		21	5	6	2
Logan Woodside		3		-5	-1.7		-1	0						
TOTAL		45	2	29	5.1		31	4						
RECEIVING		NO	YD	S	AVG		LG	TD	RECEIVING	- 1	NO.	YDS	6 1	A۷
A.J. Brown		4	ç	18	24.5		69t	1	Nyheim Hines		8	66	ì	8
Corey Davis		3	7	0	23.3		37	0	T.Y. Hilton		4	8		20
Geoff Swaim		3	3	10	10.0		12	0	Trey Burton		3	42	2	14
Derrick Henry		2		7	3.5		4	0	Jordan Wilkins		3	35	5	11
Khari Blasingame		1	1	6	16.0		16	0	Michael Pittman Jr.		2	28	3	14
TOTAL		13	22	1	17.0		69T	1	Mo Alie-Cox		2	19	3	5
									Zach Pascal		1	23	3	23
									DeMichael Harris		1			1
									TOTAL		24	29!	5	12
TOP DEFENSE	TO	Т	SOLO	AST	SC	K	YDS	INT	TOP DEFENSE	TO	г	SOLO	AST	
Kenny Vaccaro		9	7	2	0	.0	0.0	0	Darius Leonard	14	4	9	5	
Kevin Byard		7	7	0		.0	0.0	0	Anthony Walker		ŝ	3	3	
DaQuan Jones		4	3	1	0	.0	0.0	0	Al-Quadin Muhammad	!	5	3	2	
FIELD GOALS		FGM	/FGA	PI	RCEN	Т	RE	SULTS	FIELD GOALS		FGM,		PEF	RC
Stephen Gostkowski			1-1		100.	0		49G		No	Field	l Goals		
TOTAL			1-1		100.	0								

The Colts fell to 7-4 on the season after being defeated by the Tennessee Titans, 45-26, at Lucas Oil Stadium. The score was tied at 14-14 midway through the second quarter before Tennessee added three rushing touchdowns in the last 6:15 of the quarter, two of which from Derrick Henry, to take a 35-14 halftime lead. Indianapolis was limited to 12 points in the second half on a touchdown run from Jacoby Brissett and a five-yard touchdown reception from T.Y. Hilton as the Colts were unable to make up the difference. Philip Rivers completed 24-of-42 passes for 295 yards, two touchdowns and one interception for an 84.9 passer rating. Hilton led the team with four receptions for 81 yards and a score while Nyheim Hines added eight receptions for 66 yards. Defensively, Darius Leonard led the team with 14 tackles (10 solo), 1.0 sack and one pass defensed.

TEAM STATISTICS	TITANS	COLTS
First Downs	28	27
3rd-Down Eff. (Made/Att/Pct)	5/12/42%	5/13/38%
4th-Down Eff. (Made/Att/Pct)	1/1/100%	1/2/50%
Total Net Yards	449	336
Total Plays	68	67
Yards Per Play	6.6	5.0
Rushes/Net Yards	45/229	21/56
Net Passing	220	280
Pass Attempts/Completions	22/13	44/24
Had Intercepted	0	1
Sacked/Yards Lost	1/1	2/15
Punts/Average	4/40.0	5/50.8
Penalties/Yards	9/63	6/50
Fumbles/Lost	0/0	0/0
Possession Time	35:33	24:27





WEEK 13

Indianapolis Colts 26, Houston Texans 20 12,316 () NRG Stadium () Houston, Texas () Dec 6, 2020



Indianapolis Colts	14	10	0	2	_	26
Houston Texans	10	10	0	0	_	20

TEAM	QTR	TIME	SCORING PLAY	IND	HOU
Colts	1	09:52	T.Hilton 21 yd. pass from P.Rivers (R.Blankenship kick) (6-67, 3:28)	7	0
Texans	1	07:51	D.Watson 11 yd. run (K.Fairbairn kick) (4-75, 2:01)	7	7
Texans	1	04:33	K.Fairbairn 52 yd. Field Goal (6-26, 1:48)	7	10
Colts	1	00:41	N. Hines 5 yd. run (R. Blankenship kick) (8-72, 3:52)	14	10
Colts	2	09:17	J.Taylor 39 yd. pass from P.Rivers (R.Blankenship kick) (6-57, 3:15)	21	10
Texans	2	04:39	Da. Johnson 6 yd. run (K. Fairbairn kick) (9-75, 4:38)	21	17
Colts	2	01:12	R.Blankenship 42 yd. Field Goal (10-55, 3:27)	24	17
Texans	2	00:05	K.Fairbairn 34 yd. Field Goal (8-58, 1:07)	24	20
Colts	4	06:02	D.Watson sacked in end zone by J.Houston for a Safety	26	20

IN	DIANA	APO	LIS C	OLTS	3					HOUS'	ΓOΝ	TEX	ANS				
PASSING	ATT	СР	YDS	SK/YD	TD	LG	INT	RTG	PASSING	ATT	CP	YDS	SK/YD	TD	LG	INT	RTG
Philip Rivers	35	27	285	3/23	2	39t	0	119.3	Deshaun Watson	38	26	341	5/33	0	64	1	85.5
TOTAL	35	27	285	3/23	2	39T	0	119.3	TOTAL	38	26	341	5/33	0	64	1	85.5
RUSHING		TT	YE	s	AVG		LG	TD	RUSHING		ATT.	YD	S	AVG		LG	TD
Jonathan Taylor		13		91	7.0		24		David Johnson	•	10		14	44		19	1
Jordan Wilkins		5		12	2.4		5	0	Deshaun Watson		7		18	5.4		1t	1
Nyheim Hines		6		10	1.7		5t	1	Duke Johnson		2		8	4.0		4	0
Jacoby Brissett		2		1	0.5		2	0	TOTAL		19	9	10	4.7		19	2
Philip Rivers		2		-2	-1.0		-1	0									_
DeMichael Harris		1		-3	-3.0		-3	0									
TOTAL		29	10	9	3.8		24	1									
RECEIVING		10	YD	s	AVG		LG	TD	RECEIVING		NO	YD	s	AVG		.G	TD
T Y Hilton	•	8	11		13.8		21t	1	Keke Coutee		8	14		17.6		64	0
Michael Pittman Jr		5	4	ĥ	9.2		13	0	Duke Johnson		6	2	4	4.0		9	0
Jonathan Taylor		3	4	4	14.7		39t	1	Chad Hansen		5	10	1	20.2		28	0
Mo Alie-Cox		3	2	3	7.7		17	0	Brandin Cooks		5	6	5	13.0		23	0
Nyheim Hines		3	2	2	7.3		9	0	Jordan Akins		2	1	0	5.0		9	0
Jordan Wilkins		2		6	3.0		11	0	TOTAL		26	34	1	13.1	-	64	0
Jack Doyle		1	1	2	12.0		12	0									
Trey Burton		1	1	1	11.0		11	0									
Zach Pascal		1	1	1	11.0		11	0									
TOTAL		27	28	5	10.6		39T	2									
TOP DEFENSE	TO	Г	SOLO	AST	SC	K	YDS	INT	TOP DEFENSE	TO	Г :	SOLO	AST	SCK	,	/DS	INT
Anthony Walker	10)	6	4	0	.0	0.0	0	Tyrell Adams	1:	2	4	8	0.0		0.0	0
Kenny Moore II		3	6	2	0	.0	0.0	1	Zach Cunningham		9	5	4	0.0		0.0	0
Darius Leonard		3	4	2	0	.0	0.0	0	Justin Reid		7	6	1	0.0		0.0	0
FIELD GOALS		FGM	/FGA	PE	RCEN	Т	RE	SULTS	FIELD GOALS	F	GM/F	βA	PERCEI	VT		RES	SULTS
Rodrigo Blankenship			1-1		100.	0		42G	Ka'imi Fairbairn		-	2-3	66	3.7	52G	. 53W	R. 34G
TOTAL			1-1		100.				TOTAL			2-3		5.7			,

The Indianapolis Colts matched its best start since 2014, improving to 8-4 following 26-20 win against the Houston Texans at NRG Stadium. In a tale of two halves, the Colts jumped out to a 24-20 lead after two quarters following touchdown receptions from T.V. Hilton and Jonathan Taylor, a touchdown run from Nyheim Hines, and a field goal from Rodrigo Blankenship. The Texans kept pace with two touchdown runs and two field goals in the first half. Following a scoreless third quarter, the Colts logged a safety on Justin Houston's third sack of the game to take a six point lead. With under two minutes to play, Houston drove 73 yards in eight plays looking for the game-winning score, however a botched snap was fumbled and recovered by Indianapolis linebacker Anthony Walker to seat the win. Philip Rivers completed 27-of-35 passes for 268 yards and two touchdown soft and 113.3 passer rating. Hilton contributed with his first 100-yard game of the season (110) while adding a touchdown and Taylor led the team in rushing with 91 yards on 13 carries. Defensively, the Colts logged 5.0 sacks led by Justin Houston who had 3.0. Kenny Moore II tallied an interception while Anthony Walker led the team with 10 tackles, one pass defensed and one fumble recovery.

Ka imi ramaimi	2-3	00./	52G, 53VVN, 34G
TOTAL	2-3	66.7	
TEAM STATISTICS		COLTS	TEXANS
First Downs		25	20
3rd-Down Eff. (Made/Att/Pct)		3/11/27%	5/13/38%
4th-Down Eff. (Made/Att/Pct)		1/2/50%	0/0/0%
Total Net Yards		371	398
Total Plays		67	62
Yards Per Play		5.5	6.4
Rushes/Net Yards		29/109	19/90
Net Passing		262	308
Pass Attempts/Completions		35/27	38/26
Had Intercepted		0	1
Sacked/Yards Lost		3/23	5/33
Punts/Average		5/47.0	3/48.3
Penalties/Yards		7/50	3/30
Fumbles/Lost		0/0	2/1
Possession Time		33:32	26:28





WEEK 14

Indianapolis Colts 44, Las Vegas Raiders 27 Allegiant Stadium () Dec 13, 2020



Indianapolis Colts	10	10	7	17	_	44
Las Vegas Raiders	7	7	6	7	_	27

			SCORING DRIVES		
TEAM	QTR	TIME	SCORING PLAY	IND	LV
Colts	1	08:52	R.Blankenship 25 yd. Field Goal (10-68, 6:08)	3	0
Colts	1	02:59	T.Hilton 7 yd. pass from P.Rivers (R.Blankenship kick) (11-72, 4:50)	10	0
Raiders	1	00:09	F.Moreau 47 yd. pass from D.Carr (D.Carlson kick) (5-76, 2:50)	10	7
Raiders	2	10:38	N.Agholor 21 yd. pass from D.Carr (D.Carlson kick) (8-83, 3:23)	10	14
Colts	2	09:03	T.Hilton 41 yd. pass from P.Rivers (R.Blankenship kick) (3-68, 1:35)	17	14
Colts	2	00:00	R.Blankenship 20 yd. Field Goal (13-78, 3:30)	20	14
Raiders	3	09:41	D.Carlson 25 yd. Field Goal (13-68, 5:19)	20	17
Colts	3	07:27	J.Taylor 62 yd. run (R.Blankenship kick) (5-75, 2:14)	27	17
Raiders	3	00:13	D.Carlson 23 yd. Field Goal (14-70, 7:14)	27	20
Colts	4	09:23	J.Taylor 3 yd. run (R.Blankenship kick) (10-75, 5:50)	34	20
Colts	4	06:50	R.Blankenship 35 yd. Field Goal (4-9, 2:25)	37	20
Colts	4	05:22	K.Willis 50 yd. interception return (R.Blankenship kick)	44	20
Raiders	4	00:55	D.Carr 5 yd. run (D.Carlson kick) (13-75, 4:27)	44	27

	INDIANAPOLIS COLTS								LAS VEGAS RAIDERS									
PASSING	ATT	CP	YDS	SK/YD	TD	LG	INT	RTG	PASSING	ATT	CP	YDS	SK/YD	TD	LG	INT	RTG	
Philip Rivers	28	19	244	0/0	2	41t	0	118.8	Derek Carr	45	31	316	0/0	2	47t	2	85.0	
TOTAL	28	19	244	0/0	2	41T	0	118.8	Zay Jones	1	1	29	0/0	0	29	0	118.8	
									TOTAL	46	32	345	0/0	2	47T	2	87.7	
RUSHING		ATT	YD	S .	AVG		LG	TD	RUSHING		ATT	YE	S	AVG		LG	TE	
Jonathan Taylor		20	15	0	7.5		62t	2	Josh Jacobs		13		49	3.8		18		
Nyheim Hines		7	5	8	8.3		31	0	Derek Carr		3		12	4.0		5t		
Jordan Wilkins		1		3	3.0		3	0	Jalen Richard		2		10	5.0		6	(
Michael Pittman Jr.		1		3	3.0		3	0	Devontae Booker		4		8	2.0		6	(
Jacoby Brissett		2	-	2	-1.0		-1	0	TOTAL		22		79	3.6		18	1	
TOTAL		31	21	2	6.8		62T	2										
RECEIVING		NO	YDS	: .	AVG		LG	TD	RECEIVING		NO	YD	9	AVG		LG	TE	
T Y Hilton		5	86		17.2		41t	2	Darren Waller		7	7		10.7		29		
Nyheim Hines		4	17		4.3		6	0	Nelson Agholor		5	10		20.0		36		
Jack Doyle		3	44		14.7		28	0	Hunter Renfrow		5	3		7.6		13	(
Michael Pittman Jr.		2	47		21.0		23	0	Jalen Richard		4	3		7.8		11	(
Jonathan Taylor		2	15		7.5		20	0	Josh Jacobs		3	2	5	8.3		14		
Zach Pascal		1	27	,	27.0		27	0	Henry Ruggs III		3		8	6.0		6	(
Mo Alie-Cox		1	9	3	9.0		9	0	Devontae Booker		3	1	1	3.7		4	(
Jordan Wilkins		1		1	4.0		4	0	Foster Moreau		1	4	7	47.0		47t		
TOTAL		19	244	ı	12.8		41T	2	Alec Ingold		1		0	0.0		0	(
									TOTAL		32	34	5	10.8	4	7T	- 2	
TOP DEFENSE	TO	Т	SOLO	AST	SC	K	YDS	INT	TOP DEFENSE	TO	Т	SOLO	AST	SC	K	YDS	IN	
Darius Leonard	1		8	3		.0	0.0	0	Johnathan Abram		2	6	6	0.		0.0		
Anthony Walker		8	3	5		.0	0.0	0	Nicholas Morrow		8	5	3	0.		0.0	i	
Bobby Okereke		6	5	1		.0	0.0	0	Lamarcus Joyner		7	6	1	0.		0.0	(
FIELD GOALS		FGM/F	GA	PERC	ENT		RE	SULTS	FIELD GOALS		FGIV	/FGA	PE	RCEN'	Т	RE	SULTS	
Rodrigo Blankenship		G. 11/1	3-3		00.00			IG, 35G	Daniel Carlson		. 314	2-2		100.			G, 23	
TOTAL			3-3		00.0		200, 20	, , , , , ,	TOTAL			2-2		100.			.c, 200	
					00.0									.00.				

The Colts improved to 9-4 following a 44-27 victory against the Las Vegas Raiders at Allegiant Stadium. The 44 points are the most the Colts have scored in a game dating back to 2014. Indianapolis took a 10-7 lead in the first quarter following a T.Y. Hilton seven-yard touchdown reception and a Rodrigo Blankenship 25-yard field goal. The Raiders then gained a 14-10 advantage early in the second quarter before Philip Rivers connected on a 41-yard touchdown pass to Hilton. Blankenship added his second field goal to give the Colts at 20-14 halfitme lead. Indianapolis posted 24 points in the second half on two Jonathan Taylor touchdown runs, an interception return for a touchdown from Khari Willis and Blankenship's third field goal. The Indy defense limited the Raiders to 13 points in the second half helping to seal the victory. Rivers completed 19-of-28 passes for 244 yards, two touchdowns and a 118.8 passer rating. Taylor set a career-high with 150 rushing yards and two scores while Hilton led the team in receiving for the third consecutive game with five receptions for 86 yards and two scores. Defensively, Darius Leonard led the team with five receptions for 86 yards and two scores. Defensively, Darius Leonard led the team with five solo tackley, a one-handed interception and one forced fumble.

TEAM STATISTICS	COLTS	RAIDERS
		-
First Downs	25	26
3rd-Down Eff. (Made/Att/Pct)	8/11/73%	8/12/67%
4th-Down Eff. (Made/Att/Pct)	0/0/0%	0/0/0%
Total Net Yards	456	424
Total Plays	59	68
Yards Per Play	7.7	6.2
Rushes/Net Yards	31/212	22/79
Net Passing	244	345
Pass Attempts/Completions	28/19	46/32
Had Intercepted	0	2
Sacked/Yards Lost	0/0	0/0
Punts/Average	1/41.0	1/47.0
Penalties/Yards	6/50	6/33
Fumbles/Lost	0/0	1/1
Possession Time	28:35	31:25





WEEK 15

Houston Texans 20, Indianapolis Colts 27 9,992 \(\times\) Lucas Oil Stadium \(\times\) Indianapolis, Ind. \(\times\) Dec 20, 2020



Houston Texans 0	10	3	7	_	20
Indianapolis Colts14	0	3	10	_	27

TEAM	QTR	TIME	SCORING PLAY	нои	INI
Colts	1	05:49	J.Taylor 5 yd. run (R.Blankenship kick) (10-81, 5:39)	0	7
Colts	1	00:52	Z.Pascal 11 yd. pass from P.Rivers (R.Blankenship kick) (4-42, 2:22)	0	13
Texans	2	03:46	C.Hansen 38 yd. pass from D.Watson (K.Fairbairn kick) (7-79, 4:09)	7	14
Texans	2	00:00	K.Fairbairn 23 yd. Field Goal (12-76, 1:43)	10	14
Colts	3	08:27	R.Blankenship 35 yd. Field Goal (13-58, 6:33)	10	17
Texans	3	01:19	K.Fairbairn 31 yd. Field Goal (12-55, 7:08)	13	17
Colts	4	13:31	R.Blankenship 53 yd. Field Goal (6-40, 2:48)	13	20
Texans	4	07:25	K.Coutee 9 yd. pass from D.Watson (K.Fairbairn kick) (10-80, 6:06)	20	20
Colts	4	01:47	Z.Pascal 5 yd. pass from P.Rivers (R.Blankenship kick) (12-75, 5:38)	20	27

НС	UST	ON	TEX	ANS					IN	DIANA	4PO	LIS C	OLTS				
PASSING	ATT	CP	YDS	SK/YD	TD	LG	INT	RTG	PASSING	ATT	CP	YDS	SK/YD	TD	LG	INT	RTG
Deshaun Watson	41	33	373	5/31	2	38t	0	120.8	Philip Rivers	28	22	228	1/5	2	41	0	124.4
TOTAL	41	33	373	5/31	2	38T	0	120.8	Jacoby Brissett	1	0	0	0/0	0	0	0	39.6
101712	••	00	0.0	0,01	_			120.0	TOTAL	29	22	228	1/5	2	41	0	121.0
RUSHING	A	TT	YD	S	AVG		LG	TD	RUSHING	1	ATT	YD	S	AVG		LG	TD
David Johnson		8	2		3.4		8	0	Jonathan Taylor		16	8	33	5.2		14	1
Deshaun Watson		6		5	4.2		9	0	Nyheim Hines		5	4	13	8.6		23	0
Buddy Howell		5	2	2	4.4		7	0	Jacoby Brissett		1		2	2.0		2	0
Scottie Phillips		2		9	4.5		5	0	Philip Rivers		1		-1	-1.0		-1	0
TOTAL		21	8	3	4.0		9	0	TOTAL		23	12	27	5.5		23	1
RECEIVING	N	0	YDS		AVG		LG	TD	RECEIVING	1	NO	YD	S .	AVG		LG	TD
David Johnson	1	11	108		9.6		31	0	Zach Pascal		5	7	9	15.8		26	2
Brandin Cooks		6	59	l	9.8		16	0	T.Y. Hilton		4	7	1	17.8		41	0
Keke Coutee		5	53	1	10.6		15	1	Jonathan Taylor		4		2	3.0		7	0
Jordan Akins		5	50		10.0		20	0	Michael Pittman Jr.		2	1	9	9.5		13	0
Chad Hansen		2	55		27.5		38t	1	Jack Doyle		2	1	4	7.0		7	0
Kahale Warring		2	32	!	16.0		23	0	Mo Alie-Cox		2	1	4	7.0		10	0
Pharaoh Brown		1	11		11.0		11	0	Nyheim Hines		2	1	1	5.5		9	0
Scottie Phillips		1	7		7.0		7	0	Trey Burton		1		8	8.0		8	0
TOTAL	3	33	373	1	11.3	;	38T	2	TOTAL		22	22	8	10.4		41	2
TOP DEFENSE	TOT		SOLO	AST	SC	v	YDS	INT	TOP DEFENSE	TO	т	SOLO	AST	SCI	,	YDS	INT
Tyrell Adams	11		8	3	0		0.0	0	Darius Leonard	10		9	A31	0		0.0	0
Zach Cunningham	10		9	1	0		0.0	0	Khari Willis		9	8	1	0.		0.0	0
Lonnie Johnson Jr	9		7	2	0		0.0	0	Kenny Moore II		7	6	1	0.		0.0	0
Lonnie Johnson Jr.	9		/	2	U	.U	U.U	U	Kenny ividore ii		/	О		U.	U	U.U	U
FIELD GOALS		FGM/	FGA	PE	RCEN	Т	RE	SULTS	FIELD GOALS		FGM	/FGA	PEI	RCENT	Г	RE	SULTS
Ka'imi Fairbairn			2-2		100.	0	23	G, 31G	Rodrigo Blankenship			2-2		100.0)	35	G, 53G
TOTAL			2-2		100.	0		.,	TOTAL			2-2		100.0)		.,

The Colts improved to 10.4 following a 27.20 victory against the Houston Texans Indianapolis swept its division rival for the first time since 2017. The Colts jumped out to a 14-0 lead in the first quarter with touchdowns on its first two possessions of the game. Jonathan Taylor found the end zone on a five-yard run and Zach Pascal caught an 11-yard touchdown pass from Philip Rivers. Houston nothed 10 points in the final 3.46 of the second quarter to cut the Colts halftime lead to 14-10. The teams traded field goals in the second quarter to cut the Colts halftime lead to 14-10. The teams traded field goals in the fourth quarter before Houston tied the game with a nine-yard Keke Coutree touchdown reception at the 7.25 mark. Indianapolis regained the lead with a flive-yard Pascal touchdown and the defense sealed the win recovering a fumble in the end zone as the Texans were driving to tie the game. Rivers completed 22-of-28 passes for 228 yards and two touchdowns for a 124.4 passer rating. Taylor led the team in receiving with five receptions of the 3 yards and one socroe on 16 carries while Pascal all dit he team in receiving with five receptions for 73 yards and two touchdowns. Defensively, Danus Leonard led the team with 21 cackles (nine solo) and the game-clinching forced fumble, while DeForest Buckner notched a career-high 3.0 sacks and one force fumble.

TEAM STATISTICS	TEXANS	COLTS
First Downs	22	20
3rd-Down Eff. (Made/Att/Pct)	8/15/53%	6/11/55%
4th-Down Eff. (Made/Att/Pct)	1/2/50%	1/1/100%
Total Net Yards	425	350
Total Plays	67	53
Yards Per Play	6.3	6.6
Rushes/Net Yards	21/83	23/127
Net Passing	342	223
Pass Attempts/Completions	41/33	29/22
Had Intercepted	0	0
Sacked/Yards Lost	5/31	1/5
Punts/Average	2/47.5	2/45.5
Penalties/Yards	5/24	4/35
Fumbles/Lost	3/2	0/0
Possession Time	30:50	29:10





WEEK 16

Indianapolis Colts 24, Pittsburgh Steelers 28 Heinz Field U Dec 27, 2020



 Indianapolis Colts
 7
 14
 3
 0
 —
 24

 Pittsburgh Steelers
 0
 7
 7
 14
 —
 28

			SCORING DRIVES		
TEAM	QTR	TIME	SCORING PLAY	IND	PIT
Colts	1	09:48	J.Taylor 6 yd. run (R.Blankenship kick) (9-70, 4:45)	7	0
Steelers	2	13:47	J.Conner 1 yd. run (M.Wright kick) (3-3, 0:50)	7	7
Colts	2	06:35	J.Taylor 1 yd. run (R.Blankenship kick) (12-85, 7:12)	14	7
Colts	2	04:02	Z.Pascal 42 yd. pass from P.Rivers (R.Blankenship kick) (2-43, 0:48)	21	7
Colts	3	09:23	R.Blankenship 28 yd. Field Goal (10-65, 5:37)	24	7
Steelers	3	03:16	Di. Johnson 39 yd. pass from B.Roethlisberger (M.Wright kick) (1-39, 0:07)	24	14
Steelers	4	14:52	E.Ebron 5 yd. pass from B.Roethlisberger (M.Wright kick) (5-74, 1:51)	24	21
Steelers	4	07:38	J.Smith-Schuster 25 yd. pass from B.Roethlisberger (M.Wright kick) (10-84, 4:28)	24	28

	NDIANA	APO	LIS C	OLTS	8		
PASSING	ATT	CP	YDS	SK/YD	TD	LG IN	T RTG
Philip Rivers	34	21	270	5/32	. 1	42t	1 84.2
TOTAL	34	21	270	5/32	1	42T	1 84.2
RUSHING		ATT	YE	S	AVG	LG	TD
Jonathan Taylor		18		74	4.1	18	2
Nyheim Hines		8	4	14	5.5	11	0
Ashton Dulin		1		8	8.0	8	0
Jacoby Brissett		1		1	1.0	1	0
TOTAL		28	12	27	4.5	18	2
RECEIVING	- 1	NO.	YD	S	AVG	LG	TD
Jack Doyle		4	5	0	12.5	18	0
Nyheim Hines		4	2	0	5.0	11	0
Zach Pascal		3	6		21.3	42t	1
T.Y. Hilton		3	6		20.0	25	0
Michael Pittman Jr.		3	3		12.7	26	0
Trey Burton		3	1		6.0	11	0
Mo Alie-Cox		1	2		20.0	20	0
TOTAL		21	27	0	12.9	42T	1
TOP DEFENSE	T0		SOLO	AST	SC		
Darius Leonard	1	0	4	6	0.		
Kenny Moore II		6	4	2	0.		
T.J. Carrie		6	4	2	0.	0 0.0	0
FIELD GOALS		FGM,	/FGA	PE	RCENT		ESULTS
Rodrigo Blankenship			1-1		100.0		28G
TOTAL			1-1		100.0)	

The Colts fell to 10-5 following a 28-24 loss against the Indianapolis jumped out to a 247 lead early in the third Taylor touchdown runs, a Zach Pascal 42-yard touchdown loss, a Zach Pascal 42-yard touchdown touchdown runs, a Zach Pascal 42-yard touchdown runs, a Zach Pascal 42-yard touchdown receptions in the final goal. The Steelers then responded with receptions in the final drive of the contest. Philip Rivers completed one touchdown and one interception for an 49-42 passer or	quarter following two Jonathan n reception and a Rodrigo t three consecutive touchdown evented a late Colts touchdown 22-of-35 passes for 270 yards, ating. He tied Dan Marino for the
fifth-most passing touchdowns in NFL history. Pascal led and T.Y. Hilton moved into third place on the team's all-t Marvin Harrison and Reggie Wayne. Defensively, Darius tackles and 1.0 tackle for loss. He set a Colts record for their first three seasons and tied Patrick Willis for the se tackles (41 games).	ime receiving yardage list behind Leonard led the team with 10 he most tackles by a player in

	PITTSBU	RGH	I STE	ELE	रऽ			
PASSING	ATT	CP	YDS	SK/YD		LG IN		TG
Ben Roethlisberger	49	34	341	1/9		39t		9.3
TOTAL	49	34	341	1/9	3	39T	0 10	9.3
RUSHING		ATT	YI	os	AVG	LG		TD
James Conner		5		21	4.2	12		1
Diontae Johnson		1		2	2.0	2		0
Benny Snell Jr.		6		0	0.0	2		C
Ben Roethlisberger		2		-1	-0.5	0		0
TOTAL		14		22	1.6	12		1
RECEIVING		NO	YD	S	AVG	LG		TD
JuJu Smith-Schuster		9	ç	16	10.7	25t		1
Diontae Johnson		8	7	4	9.3	39t		- 1
Eric Ebron		5	4	17	9.4	11		1
James Conner		5	4	15	9.0	10		0
Chase Claypool		4	5	i4	13.5	34		C
James Washington		2	2	0.	10.0	13		0
Vance McDonald		1		5	5.0	5		0
TOTAL		34	34	1	10.0	39T		3
TOP DEFENSE	TO	T	SOLO	AST	SC	K YD	S I	INT
Avery Williamson	1	14	9	5	1	.0 8.	0	0
Minkah Fitzpatrick		8	6	2	0	.0 0.	0	0
Alex Highsmith		7	3	4	0	.0 0.	0	0
•								
FIELD GOALS		FGM	/FGA	P	ERCEN	т	RESUL	TS
	N		Goals			-	50.	

TEAM STATISTICS	COLTS	STEELERS
First Downs	21	26
3rd-Down Eff. (Made/Att/Pct)	5/13/38%	4/11/36%
4th-Down Eff. (Made/Att/Pct)	0/1/0%	0/1/0%
Total Net Yards	365	354
Total Plays	67	64
Yards Per Play	5.4	5.5
Rushes/Net Yards	28/127	14/22
Net Passing	238	332
Pass Attempts/Completions	34/21	49/34
Had Intercepted	1	0
Sacked/Yards Lost	5/32	1/9
Punts/Average	5/42.4	6/48.0
Penalties/Yards	9/83	6/49
Fumbles/Lost	1/1	1/0
Possession Time	32:28	27:32





WEEK 17

Jacksonville Jaguars 14, Indianapolis Colts 28 9,976 () Lucas Oil Stadium () Jan 3, 2021



Jacksonville Jaguars	0	7	7	0	_	14
Indianapolis Colts1	0	10	0	8	_	28

			SCORING DRIVES		
TEAM	QTR	TIME	SCORING PLAY	JAX	IND
Colts	1	10:16	T.Hilton 6 yd. pass from P.Rivers (R.Blankenship kick) (6-78, 2:43)	0	7
Colts	1	01:16	R.Blankenship 22 yd. Field Goal (13-80, 7:26)	0	10
Colts	2	11:40	J.Taylor 1 yd. run (R.Blankenship kick) (3-15, 1:17)	0	17
Colts	2	02:38	R.Blankenship 24 yd. Field Goal (7-43, 3:43)	0	20
Jaguars	2	00:27	L.Shenault Jr. 9 yd. pass from M.Glennon (A.Rosas kick) (7-75, 2:11)	7	20
Jaguars	3	06:26	L.Shenault Jr. 8 yd. pass from M.Glennon (A.Rosas kick) (10-61, 5:41)	14	20
Colts	4	03:35	J.Taylor 45 yd. run (P.Rivers-T.Hilton pass) (2-50, 0:51)	14	28

	JACKSON	NVIL	LE JA	GUAF	RS				INDIAN	٩PO	LIS C	OLTS			
SING	ATT	г ср	YDS	SK/YD	TD	LG IN	T RTG	PASSING	ATT	CP	YDS	SK/YD	TD	LG IN	IT
e Glennon	42	2 26	261	6/31	2	21	0 95.4	Philip Rivers	27	17	164	0/0	1	25	1
AL	42	2 26	261	6/31	2	21	0 95.4	TOTAL	27	17	164	0/0	1	25	1
HING		ATT	YD	٠ ،	AVG	LG	TD	RUSHING		ATT	YD	c	AVG	LG	
Ogunbowale		14	5		3.6	11	0	Jonathan Taylor		30	25		84	56	
Godwin		1		3	3.0	3	0	Nyheim Hines		2		7	8.5	20	
Glennon		1		2	2.0	2	0	Jacoby Brissett		2		3	1.5	2	
ska Shenault Jr		1		2	-2.0	-2	0	Michael Pittman Jr		1		2	2.0	2	
AL		17	5		3.1	11	0	Philip Rivers		2		-2	-1.0	-1	
			-	-			-	TOTAL		37	27		7.4	56	
EIVING		NO	YDS	6 /	AVG	LG	TD	RECEIVING		NO	YD	S .	AVG	LG	
Conley		7	87	7	12.4	17	0	Nyheim Hines		6	5	0	8.3	14	
ska Shenault Jr.		6	68	3	11.3	21	2	T.Y. Hilton		3	2	7	9.0	15	
Ogunbowale		4	22		5.5	11	0	Jack Doyle		3	1		5.7	8	
Godwin Godwin		3	32		10.7	21	0	Zach Pascal		2	4		20.5	25	
an Cole Sr.		3	23		7.7	12	0	Michael Pittman Jr.		2	2	8	14.0	15	
es O'Shaughnessy	/	1	10)	10.0	10	0	Jonathan Taylor		1		1	1.0	1	
Eifert		1	10		10.0	10	0	TOTAL		17	16	4	9.6	25	
Saubert		1	9		9.0	9	0								
AL		26	261	1	10.0	21	2								
DEFENSE	TO	DT	SOLO	AST	SCK	YDS	INT	TOP DEFENSE	T0	Т	SOLO	AST	SCK	YD	3
od Wilson		9	3	6	0.0	0.0	0	Darius Leonard	1	0	8	2	1.0	5.)
Schobert		9	5	4	0.0	0.0	0	Kenny Moore II		8	5	3	1.0	0.)
Herndon		8	7	1	0.0	0.0	0	Grover Stewart		5	4	1	0.5	3.	ō
D GOALS		FGM	/FGA	PFR	CENT		ESULTS	FIELD GOALS	FGM/F	GΔ PF	RCENT				RES
D 00.120	N		Goals		.02141		LUULIU			2-4	50.0		226	. 24G. 56	
													220	, 2 .3, 50	J. 1,
	N	No Field	l Goals					Rodrigo Blankenship TOTAL		2-4 2-4	50.0 50.0		220	,	24G, 56

The Indianapolis Colts finished with an 11-5 record and a playoff berth for the second time in the last three seasons following a 28-14 victory against Jacksonville at Lucas Oil Stadium. The Colts jumped out to a 20-0 lead through two quarters on touchdowns from T.Y. Hilton and Jonathan Taylor and two field goals from Rodrigo Blankenship. Jacksonville responded with two unanswered touchdowns from Lavikas Shenault to cut Indianapolis' lead to 28-14. With 3.35 remaining in the contest, Jonathan Taylor seampered for a 45-yard touchdown which put the game out of reach. Taylor finished with a career day setting a new franchise record for single-game rushing yards (253) in addition to reaching 1.000 yards on the season. Philip Rivers completed 17-d-27 passes for 164 yards, one touchdown and one interception for a 76.8 passer rating. Defensively, Darius Leonard led the team with 10 tackles in addition to 1.0 sack and one forced fumble while Deferos Euchner totaled four tackles. 2.0 sacks and one ass defensed.

TEAM STATISTICS	JAGUARS	COLTS
First Downs	18	23
3rd-Down Eff. (Made/Att/Pct)	5/15/33%	3/10/30%
4th-Down Eff. (Made/Att/Pct)	0/2/0%	0/0/0%
Total Net Yards	283	437
Total Plays	65	64
Yards Per Play	4.4	6.8
Rushes/Net Yards	17/53	37/273
Net Passing	230	164
Pass Attempts/Completions	42/26	27/17
Had Intercepted	0	1
Sacked/Yards Lost	6/31	0/0
Punts/Average	7/47.9	4/43.3
Penalties/Yards	3/54	1/15
Fumbles/Lost	1/1	1/0
Possession Time	26:22	33:38





AFC WILD CARD PLAYOFF GAME Indianapolis Colts 24, Buffalo Bills 27 6,772 \(\text{D} \) Bills Stadium \(\text{D} \) Jan 9, 2021

27

 Indianapolis Colts
 3
 7
 0
 14
 —
 24

 Buffalo Bills
 7
 7
 3
 10
 —
 27

			SCORING DRIVES		
TEAM	QTR	TIME	SCORING PLAY	IND	BUF
Colts	1	05:29	R.Blankenship 30 yd. Field Goal (8-52, 3:39)	3	0
Bills	1	01:49	D.Knox 3 yd. pass from J.Allen (T.Bass kick) (8-85, 3:40)	3	7
Colts	2	08:07	J.Taylor 1 yd. run (R.Blankenship kick) (9-65, 5:27)	10	7
Bills	2	00:14	J.Allen 5 yd. run (T.Bass kick) (10-96, 1:32)	10	14
Bills	3	11:05	T.Bass 46 yd. Field Goal (9-44, 3:55)	10	17
Bills	4	14:10	S.Diggs 35 yd. pass from J.Allen (T.Bass kick) (9-77, 4:22)	10	24
Colts	4	11:32	Z.Pascal 9 yd. pass from P.Rivers (run failed) (7-75, 2:38)	16	24
Bills	4	08:08	T.Bass 54 yd. Field Goal (7-39, 3:24)	16	27
Colts	4	06:13	J.Doyle 27 yd. pass from P.Rivers (P.Rivers-J.Doyle pass) (5-76, 1:55)	24	27

	NDIANA	POL	.IS C	OLTS				
PASSING	ATT	СР	YDS	SK/YD	TD	LG	INT	RTG
Philip Rivers	46	27	309	0/0	2	32	0	93.5
TOTAL	46	27	309	0/0	2	32	0	93.5
RUSHING	A.	TT	YD	S	AVG		LG	TE
Jonathan Taylor		21	7	8	3.7		20	1
Nyheim Hines		6		5	12.5		33	(
Michael Pittman Jr.		1	1		11.0		11	(
Jacoby Brissett		1		0	0.0		0	(
Philip Rivers		1		1	-1.0		-1	(
TOTAL		30	16	3	5.4		33	1
RECEIVING	N	0	YDS	3	AVG		LG	TD
Jack Doyle		7	70)	10.0	2	7t	1
Michael Pittman Jr.		5	90)	18.0		32	(
Mo Alie-Cox		4	32	2	8.0		16	(
Zach Pascal		3	3	7	12.3		17	- 1
Trey Burton		3	34		11.3		19	(
T.Y. Hilton		2	32		16.0		23	(
Jonathan Taylor		2	- (3.0		6	(
Nyheim Hines		1			8.0		8	(
TOTAL	2	27	309	9	11.4		32	2
TOP DEFENSE	TOT	S	0L0	AST	SCK	('	YDS	IN
Darius Leonard	12		9	3	0.0)	0.0	(
Julian Blackmon	5		5	0	0.0)	0.0	(
Kenny Moore II	5		4	1	0.0)	0.0	(
FIELD GOALS	F	GM/F		PEI	RCENT			SULTS
Rodrigo Blankenship			1-2		50.0		30G	, 33RL

The Colts were defeated by the Buffalo Bills in an AFC Wild Card meeting, 27-24, at Bills
Stadium. Indianapolis took a 10-7 lead into the second quarter on a Rodrigo Blankenship field goal and a Jonathan Taylor one-vard score. With the Colts driving again, Buffalo
recorded a goal line stand and drove 96 yards on their ensuing possession to take a 14-10 halftime advantage. The Bills notched a field goal on their opening possession of the
second half and posted a 35-yard touchdown pass to Stefon Diggs at the start of the fourth quarter to take a 24-10 lead. Indianapolis then answered with a nine-yard
touchdown pass to Zach Pascal at the 11:32 mark of the fourth quarter. Following another Buffalo field goal. Colts guarterback Philip Rivers found Jack Dovle for a 27-yard
build here goal, coits quarterback rining hives build acknowled to a 27-yard touchdown reception to cut the Bills lead to three. The Indianapolis defense forced a punt and with 2:30 remaining in the contest drove 39 yards on its next possession but failed to
and with 2.50 relaining if the contest drive 39 years of its large bussession but reflect to score. Rivers completed 27–04 passes for 309 years and two touchdowns for a 93.5 passer rating. Jonathan Taylor led the team in rushing with 21 carries for 78 yards and a score while Michael Pittman Jr. led with five receptions for 90 yards. Defensively. Darius
Leonard led the team with 12 tackles while Denico Autry added 1.5 sacks and one forced fumble.

50.0

	BUFE	ΑL	O BIL	LS_				
	JO1 1		0 011					
PASSING	ATT	CP	YDS	SK/YD	TD	LG	INT	RTG
Josh Allen	35	26	324	2/23	2	37	0	121.6
TOTAL	35	26	324	2/23	2	37	0	121.6
RUSHING	F	TT	YI	os	AVG		LG	TD
Josh Allen		11		54	4.9		16	1
Zack Moss		7		21	3.0		8	0
Devin Singletary		3		21	7.0		13	0
TOTAL		21		96	4.6		16	1
				_				
RECEIVING	ı	VO.	YD		AVG		LG	TD
Cole Beasley		7		57	8.1		16	0
Stefon Diggs		6		28	21.3		36	1
Gabriel Davis		4		35	21.3		37	0
Zack Moss		4		26	6.5		10	0
Devin Singletary		3	- 2	23	7.7		14	0
Dawson Knox		2		5	2.5		3t	1
TOTAL		26	32	24	12.5		37	2
TOP DEFENSE	T01	Г	SOLO	AST	SC	K	YDS	INT
Matt Milano	11	1	7	4	0	.0	0.0	0
Jordan Poyer		9	7	2	0	.0	0.0	0
Tremaine Edmunds		9	6	3	0	.0	0.0	0
FIELD GOALS		FGN	I/FGA	PE	RCEN			SULTS
Tyler Bass			2-2		100.		46	G, 54G
TOTAL			2-2		100.	0		

TEAM STATISTICS	COLTS	BILLS
First Downs	27	22
3rd-Down Eff. (Made/Att/Pct)	9/17/53%	2/9/22%
4th-Down Eff. (Made/Att/Pct)	2/4/50%	0/0/0%
Total Net Yards	472	397
Total Plays	76	58
Yards Per Play	6.2	6.8
Rushes/Net Yards	30/163	21/96
Net Passing	309	301
Pass Attempts/Completions	46/27	35/26
Had Intercepted	0	0
Sacked/Yards Lost	0/0	2/23
Punts/Average	2/36.5	4/47.0
Penalties/Yards	2/10	2/7
Fumbles/Lost	1/0	1/0
Possession Time	34:17	25:43

PLAYER PARTICIPATION



	@ JAX			@ CHI			@ DET		@ TEN	GB		@ HOU			@ PIT	JAX			-	
PLAYERS	9/13	9/20	9/27	10/4	10/11	10/18	11/1	11/8	11/12	11/22	11/29	12/6	12/13		12/27	1/3	GP		DNP	IN
Matthew Adams	P	P	IR P	IR	IR P	IR	IR P	P P	<i>R/C19</i>	N	P	P	P	P	P P	P P	9	0	0	1
Mo Alie-Cox	٨	TE ^	Λ	TE ^	٨	N A	٨	٨	٨	TE ^	٨	TE P	TE P	TE PS	NOT	NOT	15	6	0	-
Ryan Allen	PS	PS	PS	PS	PS	PS	PS	PS	PS	X	2	0	0	0						
Darius Anderson Bruce Anderson III	IR	IR	IR	NOT	NOT	NOT	NOT	NOT	NOT	NOT	NOT	NOT	NOT	NOT	NOT	NOT	0	0	0	0
Christian Angulo	۸	Λ	Λ	۸	NOT	PS	NOT	NOT	NOT	NOT	NOT	NOT	NOT	NOT	NOT	NOT	0	0	0	0
Eli Ankou	N	N	N	N	N	۸	٨	٨	٨	٨	٨	٨	٨	٨	Λ	٨	0	0	0	5
Denico Autry	DE	DE	DE	DE	DE	DE	P	DE	DE	R/C19	R/C19	DE	DE	DE	DE	DE	14	13	0	0
Ben Banogu	P	P	P	P	P	P	P	N	N	N	N	N	N	P	P	N	9	0	0	7
Julian Blackmon	N	P	FS	FS	FS	FS	FS	FS	FS	FS	FS	FS	FS	FS	FS	FS	15	14	0	1
Rodrigo Blankenship	P	P	P	P	P	P	P	P	P	P	P	P	P	P	P	P	16	0	0	0
Jacoby Brissett	P	X	P	X	X	X	X	P	P	P	P	P	P	P	P	P	11	0	5	0
DeForest Buckner	DT	DT	DT	DT	R/C19	DT	DT	Р	DT	DT	15	14	0	0						
Trey Burton	IR	IR	IR	Р	Р	Р	TE	Р	TE	Р	Р	TE	TE	Р	Р	Р	13	4	0	0
Ibraheim Campbell	PS	PS	Р	Р	Р	NOT	PS	PS	PS	PS	PS	PS	Р	R/C19	R/C19	Р	5	0	0	0
Parris Campbell	WR	WR	IR	IR	IR	IR	IR	IR	IR	IR	IR	IR	IR	IR	IR	IR	2	2	0	0
T.J. Carrie	Р	Р	СВ	N	Р	Р	Р	Р	СВ	Р	Р	Р	Р	Р	Р	Р	15	2	0	1
Ron'Dell Carter	٨	٨	Λ	N	N	N	N	GXGD	٨	٨	۸	٨	٨	٨	٨	٨	0	0	0	5
Anthony Castonzo	LT	LT	LT	LT	Ν	LT	LT	LT	LT	LT	LT	Ν	LT	LT	Ν	IR	12	12	0	3
Andre Chachere	PS	PS	PS	PS	PS	PS	PS	PS	PS	PS	0	0	0	0						
Le'Raven Clark	Р	Р	Р	Р	LT	Р	Р	Р	Р	RT	Р	LT	IR	IR	IR	IR	12	3	0	0
Kameron Cline	PS	PS	PS	PS	Р	PS	PS	PS	PS	PS	1	0	0	0						
Chris Covington	٨	٨	٨	٨	٨	٨	٨	٨	٨	٨	۸	٨	٨	PS	PS	NOT	0	0	0	0
Sheldon Day	IR	IR	IR	IR	IR	Р	Р	Р	Р	NOT	NOT	NOT	NOT	NOT	NOT	NOT	4	0	0	0
Jack Doyle	TE	N	TE	TE	TE	TE	TE	TE	N	Р	TE	TE	Р	TE	TE	TE	14	12	0	2
Ashton Dulin	Р	Р	P	Р	Р	P	Р	IR	IR	IR	Р	Р	Р	Р	P	P	13	0	0	0
Jacob Eason	N	N	N	N	N	N	N	N	N	N	N	N	N	N	Ν	N	0	0	0	16
Jake Eldrenkamp	PS	PS	PS	PS	X	Р	PS	PS	PS	PS	PS	PS	PS	PS	Р	PS	2	0	1	0
Daurice Fountain	PS	P	P	P	P	N	NOT	Р	PS	PS	PS	PS	PS	PS	PS	PS	5	0	0	1
Zaire Franklin	P	P	P	P	P	P	P	P	P	P	SAM	SAM	P	P	P	P	16	2	0	0
Matt Gay		PS P	PS P	PS P	PS P	PS	PS	PS	PS	A P	۸	A P	٨	_			0	0	0	0
Jordan Glasgow	P	'		-		P	P	P	P		P		_	R/C19	R/C19	P	13	0	0	0
Mark Glowinski	RG	RG ^	RG	RG	RG	RG	RG	RG	RG	RG	RG	RG	RG	RG	RG	RG	16	16	0	0
Najee Goode Chaz Green	P	P	P	P	PS P	PS N	NOT P	<i>NOT</i>	NOT P	NOT P	NOT P	NOT P	NOT P	NOT P	NOT RT	<i>NOT</i>	0	1	0	0
Farrod Green	PS	P	PS	PS	PS	PS	PS	PS	PS	PS	PS	PS	PS	PS	PS	PS	15	0	0	0
Gerri Green	PS	NOT	NOT	NOT	NOT	NOT	NOT	NOT	NOT	NOT	NOT	NOT	NOT	NOT	NOT	NOT	0	0	0	0
Jonas Griffith	٨	٨	Λ	۸	PS	NOT	NOT	NOT	NOT	NOT	NOT	NOT	NOT	NOT	NOT	NOT	0	0	0	0
DeMichael Harris	PS	PS	PS	PS	PS	P	PS	P	P	P	P	P	N	N	P	N	7	0	0	3
Hale Hentges	٨	۸	PS	PS	PS	PS	PS	PS	PS	PS	PS	PS	NOT	NOT	NOT	NOT	0	0	0	0
T.Y. Hilton	WR	N	WR	WR	WR	WR	WR	WR	WR	WR	15	15	0	1						
Nyheim Hines	P	P	P	P	P	P	P	P	P	RB	RB	P	P	P	P	P	16	2	0	0
Krishawn Hogan	٨	٨	٨	PS	NOT	NOT	NOT	NOT	NOT	NOT	NOT	NOT	NOT	NOT	NOT	NOT	0	0	0	0
Will Holden	٨	۸	۸	٨	۸	۸	۸	۸	٨	٨	۸	۸	N	N	LT	N	1	1	0	3
Malik Hooker	FS	FS	IR	IR	IR	IR	IR	IR	IR	IR	IR	IR	IR	IR	IR	IR	2	2	0	0
Justin Houston	DE	DE	DE	DE	DE	DE	DE	DE	DE	DE	16	16	0	0						
Joey Hunt	PS	PS	PS	Χ	Х	Χ	Р	Х	R/C19	Χ	1	0	5	0						
Darius Jackson	PS	NOT	PS	PS	PS	NOT	NOT	NOT	NOT	NOT	0	0	0	0						
Marcus Johnson	NOT	NOT	PS	Р	WR	WR	Р	WR	Р	Р	Р	Р	Р	Р	Ν	NOT	11	3	0	1
Sam Jones	NOT	NOT	NOT	NOT	NOT	NOT	NOT	NOT	NOT	PS	0	0	0	0						
Chad Kelly	PS	PS	PS	NOT	NOT	NOT	NOT	NOT	NOT	NOT	NOT	NOT	NOT	NOT	NOT	NOT	0	0	0	0
Ryan Kelly	C	C	C	C	C	C	С	C	C	C	N	С	C	C	C	С	15	15	0	1
Darius Leonard	WLB	WLB	WLB	WLB	N	N	WLB	WLB	WLB	WLB	WLB	WLB	WLB	WLB	WLB	WLB	14	14	0	2
Tyquan Lewis	Р	P	P	Р	Р	Р	P	Р	Р	DE	DE	Р	Р	DT	Р	P	16	3	0	0
Marlon Mack	RB	IR	IR	IR	IR	IR	IR	IR	IR	IR	IR	IR	IR	IR	IR	IR	1	1	0	0
Cassius Marsh	٨	٨	٨	٨	٨	٨	PS	PS	P	Р	Р	PS	NOT	NOT	Р	NOT	4	0	0	0
Kenny Moore II	Р	CB	CB	CB	CB	CB	CB	CB	Р	CB	CB	CB	CB	CB	CB	CB	16	14	0	0
Al-Quadin Muhammad	P	P	P	P	P	P	P	P	P	P	P	P	P	P	P	P	16	0	0	0
Quenton Nelson	LG	LG	LG	LG	LG	LG	LG	LG	LG	LG	16	16	0	0						
Carter O'Donnell	PS P	PS	PS	PS	PS	PS	PS	PS	<i>PS</i>	<i>PS</i>	PS	PS	PS	PS	<i>PS</i>	PS P	0	0	0	0
George Odum	۲	Р	Р	Р	Р	Р	Р	Р	۲	۲	Р	Р	Р	Р	۲	۲	16	0	0	0

PLAYER PARTICIPATION



Bobby Okereke	SAM	SAM	Р	SAM	SAM	SAM	Р	Р	SAM	Р	N	N	SAM	Р	Р	SAM	14	8	0	2
Zach Pascal	WR	WR	WR	Р	WR	Р	WR	WR	16	14	0	0								
Dezmon Patmon	Ν	N	Ν	N	Ν	N	Ν	Ν	N	N	N	N	N	N	Ν	Р	1	0	0	15
Paul Perkins	NOT	PS	PS	PS	PS	PS	PS	PS	0	0	0	0								
Danny Pinter	Р	Р	Р	Р	Χ	Х	Χ	Р	Р	Р	С	Р	Р	Р	Р	Р	13	1	3	0
Michael Pittman Jr.	Р	Р	WR	IR	IR	IR	Р	WR	WR	WR	WR	Р	Р	WR	WR	WR	13	8	0	0
Austin Rehkow	٨	٨	٨	٨	٨	٨	٨	٨	٨	٨	٨	٨	٨	٨	PS	PS	0	0	0	0
Luke Rhodes	Р	Р	Р	Р	Р	Р	Р	Р	Р	Р	Р	Р	Р	Р	Р	Р	16	0	0	0
Xavier Rhodes	CB	CB	CB	CB	CB	CB	CB	CB	16	16	0	0								
Philip Rivers	QB	QB	QB	QB	QB	QB	QB	QB	16	16	0	0								
Isaiah Rodgers	Р	Р	Р	Р	Р	Р	Р	Р	Р	N	N	Р	Р	Р	Ν	Р	13	0	0	3
Rigoberto Sanchez	Р	Р	Р	Р	Р	Р	Р	Р	Р	Р	Р	Ν	N	Р	Р	Р	14	0	0	2
Braden Smith	RT	N	RT	RT	RT	RT	R/C19	RT	14	14	0	1								
Tremon Smith	PS	PS	Р	Р	Р	Р	Ν	Р	N	Р	Р	Р	N	N	Р	Р	10	0	0	4
E.J. Speed	Р	N	Р	Р	Р	Р	Р	Р	Р	Р	Р	Р	Р	Р	Р	Р	15	0	0	1
Taylor Stallworth	Р	Р	Р	Р	Р	Р	Р	Р	Р	Р	DT	Р	Р	Р	Р	Р	16	1	0	0
Grover Stewart	NT	NT	NT	NT	NT	NT	NT	NT	16	16	0	0								
Will Sunderland	NOT	NOT	NOT	NOT	NOT	NOT	PS	PS	PS	PS	PS	PS	PS	PS	PS	PS	0	0	0	0
Charlie Taumoepeau	PS	PS	PS	٨	٨	٨	٨	٨	٨	٨	٨	٨	٨	٨	٨	٨	0	0	0	0
Jonathan Taylor	Р	RB	Р	R/C19	RB	RB	RB	RB	RB	15	13	0	0							
Noah Togiai	Ν	Р	Р	N	N	Р	Ν	Ν	Р	N	N	IR	IR	IR	IR	N	4	0	0	8
Kemoko Turay	R/PUP	Р	Р	Р	Р	Р	Р	Р	7	0	0	0								
Jared Veldheer	٨	٨	٨	٨	٨	٨	٨	٨	٨	٨	٨	٨	٨	٨	٨	LT	1	1	0	0
Andrew Vollert	NOT	NOT	NOT	NOT	NOT	NOT	PS	NOT	0	0	0	0								
Anthony Walker	MLB	MLB	MLB	MLB	MLB	MLB	MLB	MLB	16	16	0	0								
J'Marcus Webb	NOT	NOT	NOT	NOT	PS	PS	Р	PS	1	0	0	0								
Jordan Wilkins	Р	Р	Р	Р	Р	Р	Р	Р	Р	Р	Р	Р	Р	Р	Р	٨	15	0	0	0
Chris Williams	PS	PS	PS	PS	PS	PS	PS	PS	0	0	0	0								
Khari Willis	SS	SS	SS	Ν	SS	SS	SS	N	14	14	0	2								
Tavon Wilson	Р	Р	Р	Р	Р	Р	Р	Ν	Р	Р	Р	SS	Р	Р	Р	SS	15	2	0	1
Rob Windsor	PS	Р	Р	PS	PS	PS	R/C19	PS	2	0	0	0								
Ethan Wolf	٨	٨	PS	PS	NOT	NOT	NOT	NOT	NOT	NOT	NOT	NOT	NOT	NOT	NOT	NOT	0	0	0	0
Rock Ya-Sin	CB	N	N	Р	СВ	СВ	CB	CB	Р	CB	Р	Р	Р	CB	CB	N	13	8	0	3

LEGEND:

CAPS=Starter, P=Player was a substitution, N=On Inactive List, X=Did Not Play (Non-injury), GXGD=Game Inactive, NOT=Not on Roster, PS=Practice Squad, R/C19=Reserve/COVID-19, IR=Injured Reserve, R/PUP=Reserved/PUP, ^=With Other Team

2020 GAME-BY-GAME STARTERS



					2020 REGULAR	SEASON				
					OFFENS					
	OPPONENT	LT	LG	C	RG	RT	TE	WR	QB	RB
9/13		Anthony Castonzo		, ,	Mark Glowinski	Braden Smith	Jack Doyle	Parris Campbell/ T.Y. Hilton/ Zach Pascal	Philip Rivers	Marlon Mack
9/20	Minnesota	Anthony Castonzo	Quenton Nelson	Ryan Kelly	Mark Glowinski	Braden Smith	Mo Alie-Cox	Parris Campbell/ T.Y. Hilton/ Zach Pascal	Philip Rivers	Jonathan Taylor
9/27	N.Y. Jets	Anthony Castonzo	Quenton Nelson	Ryan Kelly	Mark Glowinski	Braden Smith	Jack Doyle	Michael Pittman Jr./ T.Y. Hilton/ Zach Pascal	Philip Rivers	Jonathan Taylor
10/4	at Chicago	Anthony Castonzo	Quenton Nelson	Ryan Kelly	Mark Glowinski	Braden Smith	Mo Alie-Cox/ Jack Doyle	T.Y. Hilton/ Zach Pascal	Philip Rivers	Jonathan Taylor
10/11	at Cleveland	Le'Raven Clark	Quenton Nelson	Ryan Kelly	Mark Glowinski	Braden Smith	Jack Doyle	T.Y. Hilton/ Marcus Johnson/ Zach Pascal	Philip Rivers	Jonathan Taylor
10/18	Cincinnati	Anthony Castonzo	Quenton Nelson	Ryan Kelly	Mark Glowinski	Braden Smith	Jack Doyle	T.Y. Hilton/ Marcus Johnson/ Zach Pascal	Philip Rivers	Jonathan Taylor
11/1	at Detroit	Anthony Castonzo	Quenton Nelson	Ryan Kelly	Mark Glowinski	Braden Smith	Trey Burton/ Jack Doyle	T.Y. Hilton/ Zach Pascal	Philip Rivers	Jonathan Taylor
11/8	Baltimore	Anthony Castonzo	Quenton Nelson	Ryan Kelly	Mark Glowinski	Braden Smith	Jack Doyle	Michael Pittman Jr./ Marcus Johnson/ Zach Pascal	Philip Rivers	Jonathan Taylor
11/12	at Tennessee	Anthony Castonzo	Quenton Nelson	Ryan Kelly	Mark Glowinski	Braden Smith	Trey Burton	Michael Pittman Jr./ T.Y. Hilton/ Zach Pascal	Philip Rivers	Jonathan Taylor
11/22	Green Bay	Anthony Castonzo	Quenton Nelson	Ryan Kelly	Mark Glowinski	Le'Raven Clark	Mo Alie-Cox	Michael Pittman Jr./ T.Y. Hilton/ Zach Pascal	Philip Rivers	Nyheim Hines
11/29	Tennessee	Anthony Castonzo	Quenton Nelson	Danny Pinter	Mark Glowinski	Braden Smith	Jack Doyle	Michael Pittman Jr./ T.Y. Hilton/ Zach Pascal	Philip Rivers	Nyheim Hines
12/6	at Houston	Le'Raven Clark	Quenton Nelson	Ryan Kelly	Mark Glowinski	Braden Smith	Mo Alie-Cox/ Trey Burton/ Jack Doyle	T.Y. Hilton	Philip Rivers	Jonathan Taylor
12/13	at Las Vegas	Anthony Castonzo	Quenton Nelson	Ryan Kelly	Mark Glowinski	Braden Smith	Mo Alie-Cox/ Trey Burton	T.Y. Hilton/ Zach Pascal	Philip Rivers	Jonathan Taylor
12/20	Houston	Anthony Castonzo	Quenton Nelson	Ryan Kelly	Mark Glowinski	Braden Smith	Mo Alie-Cox/ Jack Doyle	Michael Pittman Jr./ T.Y. Hilton	Philip Rivers	Jonathan Taylor
12/27	at Pittsburgh	Will Holden	Quenton Nelson	Ryan Kelly	Mark Glowinski	Chaz Green	Jack Doyle	T.Y. Hilton/ Zach Pascal	Philip Rivers	Jonathan Taylor
1/3	Jacksonville	Jared Veldheer	Quenton Nelson	Ryan Kelly	Mark Glowinski	Braden Smith	Jack Doyle	Michael Pittman Jr./ T.Y. Hilton/ Zach Pascal	Philip Rivers	Jonathan Taylor

2020 GAME-BY-GAME STARTERS ()



						GULAR SEASO	N				
DATE	OPPONENT	DE	DT	NT	DE	WLB	MLB	SAM	FS	SS	CB
9/13			DeForest Buckner						Malik Hooker	Khari Willis	Xavier Rhodes/ Rock Ya-Sin
9/20	Minnesota	Justin Houston	DeForest Buckner	Grover Stewart	Denico Autry	Darius Leonard	Anthony Walker	Bobby Okereke	Malik Hooker	Khari Willis	Kenny Moore II/ Xavier Rhodes
9/27	N.Y. Jets	Justin Houston	DeForest Buckner	Grover Stewart	Denico Autry	Darius Leonard	Anthony Walker	=	Julian Blackmon	Khari Willis	Kenny Moore II/ Xavier Rhodes/ T.J. Carrie
10/4	at Chicago	Justin Houston	DeForest Buckner	Grover Stewart	Denico Autry	Darius Leonard	Anthony Walker	Bobby Okereke	Julian Blackmon	Khari Willis	Kenny Moore II/ Xavier Rhodes
10/11	at Cleveland	Justin Houston	DeForest Buckner	Grover Stewart	Denico Autry	-	Anthony Walker	Bobby Okereke	Julian Blackmon	Khari Willis	Kenny Moore II/ Xavier Rhodes/ Rock Ya-Sin
10/18	Cincinnati	Justin Houston	DeForest Buckner	Grover Stewart	Denico Autry		Anthony Walker	Bobby Okereke	Julian Blackmon	Khari Willis	Kenny Moore II/ Xavier Rhodes/ Rock Ya-Sin
11/1	at Detroit	Justin Houston	DeForest Buckner	Grover Stewart	Tyquan Lewis	Darius Leonard	Anthony Walker	=	Julian Blackmon	Khari Willis	Kenny Moore II/ Xavier Rhodes/ Rock Ya-Sin
11/8	Baltimore	Justin Houston	DeForest Buckner	Grover Stewart	Denico Autry	Darius Leonard	Anthony Walker		Julian Blackmon	Khari Willis	Kenny Moore II/ Xavier Rhodes/ Rock Ya-Sin
11/12	at Tennessee	Justin Houston	DeForest Buckner	Grover Stewart	Denico Autry	Darius Leonard	Anthony Walker	Bobby Okereke	Julian Blackmon	Khari Willis	T.J. Carrie/ Xavier Rhodes
11/22	Green Bay	Justin Houston	DeForest Buckner	Grover Stewart	Tyquan Lewis	Darius Leonard	Anthony Walker		Julian Blackmon	Khari Willis	Kenny Moore II/ Xavier Rhodes/ Rock Ya-Sin
11/29	Tennessee	Justin Houston	Taylor Stallworth	Grover Stewart	Tyquan Lewis	Darius Leonard	Anthony Walker	Zaire Franklin	Julian Blackmon	Khari Willis	Kenny Moore II/ Xavier Rhodes
12/6	at Houston	Justin Houston	DeForest Buckner	Grover Stewart	Denico Autry	Darius Leonard	Anthony Walker	Zaire Franklin	Julian Blackmon	Tavon Wilson	Kenny Moore II/ Xavier Rhodes
12/13	at Las Vegas	Justin Houston	DeForest Buckner	Grover Stewart	Denico Autry	Darius Leonard	Anthony Walker	Bobby Okereke	Julian Blackmon	Khari Willis	Kenny Moore II/ Xavier Rhodes
12/20	Houston	Justin Houston	Tyquan Lewis	Grover Stewart	Denico Autry	Darius Leonard	Anthony Walker	=	Julian Blackmon	Khari Willis	Kenny Moore II/ Xavier Rhodes/ Rock Ya-Sin
12/27	at Pittsburgh	Justin Houston	DeForest Buckner	Grover Stewart	Denico Autry	Darius Leonard	Anthony Walker		Julian Blackmon	Khari Willis	Kenny Moore II/ Xavier Rhodes/ Rock Ya-Sin
1/3	Jacksonville	Justin Houston	DeForest Buckner	Grover Stewart	Denico Autry	Darius Leonard	Anthony Walker	Bobby Okereke	Julian Blackmon	Tavon Wilson	Kenny Moore II/ Xavier Rhodes

					2020 POST OFFER					
DATE	OPPONENT	LT	LG	C	RG	RT	TE	WR	QB	RB
1/9	at Buffalo	Jared Veldheer	Quenton Nelson	Ryan Kelly	Mark Glowinski	Braden Smith		T.Y. Hilton/ Michael Pittman Jr.	Philip Rivers	Jonathan Taylor

						STSEASON					
					DEI	FENSE					
DATE	OPPONENT	DE	DT	NT	DE	WLB	MLB	SAM	FS	SS	СВ
1/9	at Buffalo	Justin Houston	DeForest Buckner	Grover Stewart	Denico Autry	Darius Leonard	Anthony Walker		Julian Blackmon	Khari Willis	T.J. Carrie/
											Kenny Moore II/
											Xavier Rhodes

TEAM OFFENSE GAME-BY-GAME STATS



			2020 RF	GUI AF	R SEAS	ON CO	ITS GA	MF-B	Y-GAM	F OFFF	NSF						
	09/13	09/20	09/27	10/04	10/11	10/18	11/01	11/08	11/12	11/22	11/29	12/06	12/13	12/20	12/27	01/03	
	@			@	@		@		@			@	@		@		
	JAX	MIN	NYJ	CHI	CLE	CIN	DET	BAL	TEN	GB	TEN	HOU	LV	HOU	PIT	JAX	Totals
FIRST DOWNS																	
Total	27	24	21	18	15	23	26	20	26	23	27	25	25	20	21	23	364
Rushing	5	11	6	5	4	5	9	7	11	10	6	8	10	10	10	12	129
Passing	17	10	14	9	10	18	15	11	14	12	17	15	10	10	10	9	201
Penalty	5	3	1	4	1	0	2	2	1	1	4	2	5	0	1	2	34
THIRD DOWNS																	
Attempts	12	11	10	19	11	11	14	12	12	16	13	11	11	11	13	10	197
Converted	4	3	3	8	4	7	7	2	4	6	5	3	8	6	5	3	78
Percentage	33.3%	27.3%	30.0%	42.1%	36.4%	63.6%	50.0%	16.7%	33.3%	37.5%	38.5%	27.3%	72.7%	54.5%	38.5%	30.0%	39.6%
FOURTH DOWNS																	
Attempts	3	1	1	2	1	0	1	4	5	2	2	2	0	1	1	0	26
Converted	1	i	1	1	i	Ö	1	2	3	2	1	1	0	i	Ö	Ö	16
Percentage		100.0%					100.0%						0	100.0%		Ö	61.5%
	00.070	100.070	100.070	00.070	100.070		100.070	7 00.0 70	00.070	100.070	, 00.0 ,0	00.070		100.070	0.0 /0		011070
TOT. OFFENSE	445	354	353	289	308	430	366	339	430	420	336	371	456	350	365	437	6.049
Net Yards	69	67	56	68	52	60	75	65	69	74	67	67	59	53	67	64	1.032
Plays	6.4	5.3	6.3	4.3	5.9	7.2	4.9	5.2	6.2	5.7	5.0	5.5	7.7	6.6	5.4	6.8	5.9
Avg./Play	0.4	0.0	0.3	4.3	ວ.ອ	1.2	4.9	J.Z	0.2	3.7	5.0	0.0	1.1	0.0	3.4	0.0	3.3
RUSHING		454	440	100	00	F0	110	440	100	4.40		100	040	107	107	070	4 000
Net Yards	88	151	119	103	68	59	119	112	133	140	56	109	212	127	127	273	1,996
Rush. Att.	22	40	31	38	18	15	39	21	29	37	21	29	31	23	28	37	459
Avg./Att.	4.0	3.8	3.8	2.7	3.8	3.9	3.1	5.3	4.6	3.8	2.7	3.8	6.8	5.5	4.5	7.4	4.3
PASSING																	
Net Yards	357	203	234	186	240	371	247	227	297	280	280	262	244	223	238	164	4,053
Attempts	46	25	25	29	33	44	34	44	39	36	44	35	28	29	34	27	552
Completions	36	19	19	16	21	29	23	25	29	24	24	27	19	22	21	17	371
Intercepted	2	1	0	0	2	1	0	1	0	1	1	0	0	0	1	1	11
Gross Yards	363	214	234	190	243	371	262	227	308	288	295	285	244	228	270	164	4,186
Sacked	1.0	2.0	0.0	1.0	1.0	1.0	2.0	0.0	1.0	1.0	2.0	3.0	0.0	1.0	5.0	0.0	21.0
Yards Lost	6	11	0	4	3	0	15	0	11	8	15	23	0	5	32	0	133
ADVANCES																	
Rushes	22	40	31	38	18	15	39	21	29	37	21	29	31	23	28	37	459
Completions	36	19	19	16	21	29	23	25	29	24	24	27	19	22	21	17	371
Totals	58	59	50	54	39	44	62	46	58	61	45	56	50	45	49	54	830
Total Drives	9	10	10	11	11	11	11	12	8	14	12	12	9	8	12	13	173
PENALTIES				-													
Number	5	9	4	8	5	6	3	4	9	8	6	7	6	4	9	1	94
Yards	80	93	40	76	34	55	19	30	73	116	50	50	50	35	83	15	899
	00	30	40	70	34	00	10	30	75	110	30	30	30	- 55	00	10	033
FUMBLES	0			0	0				0		0			0			
Number	0	1 0	0	0	0	1	1	2	0	1	0	0	0	0	1	1	8
Lost	U	U	0	0	0	1	0	1	0	1	0	0	0	0	1	0	4
PUNTING																	
Yards	0	87	175	252	54	137	184	204	46	71	254	235	41	91	212	173	2,216
Punts	0	2	4	5	1	3	5	4	1	2	5	5	1	2	5	4	49
Net Avg.	0.0	43.5	43.8	42.8	49.0	41.7	30.3	37.8	44.0	35.5	40.4	38.0	30.0	45.5	38.2	34.3	39.6
Gross Avg.	0.0	43.5	43.8	50.4	54.0	45.7	36.8	51.0	46.0	35.5	50.8	47.0	41.0	45.5	42.4	43.3	45.2
SCORING																	
Points	20	28	36	19	23	31	41	10	34	34	26	26	44	27	24	28	451
Ω1	7	0	7	7	7	0	0	7	3	7	7	14	10	14	7	10	107
02	10	15	10	6	3	21	20	3	10	7	7	10	10	0	14	10	156
03	0	3	14	3	10	0	0	0	14	11	0	0	7	3	3	0	68
Q4	3	10	5	3	3	10	21	Ō	7	6	12	2	17	10	Ō	8	117
OT	0	0	0	Ō	Ō	0	0	0	0	3	0	0	0	0	0	Ō	3
TD Rushing	1	1	1	Ō	1	1	2	1	2	0	2	1	2	1	2	2	20
TD Passing	1	i	1	1	Ö	3	3	Ö	1	3	2	2	2	2	1	1	24
TD KO Returns	0	Ö	0	Ö	1	0	0	0	0	0	0	0	0	0	Ö	Ö	1
TD Punt Returns	0	0	0	0	Ö	0	0	0	0	0	0	0	0	0	0	0	Ö
TD Sp. Teams	0	0	0	0	0	0	0	0	1	0	0	0	0	0	0	0	1
TD Def. Returns	0	0	2	0	0	0	1	0	Ó	0	0	0	1	0	0	0	4
FG Attempts	3	4	3	4	3	1	Ö	1	2	5	0	1	3	2	1	4	37
FG Made	2	4	2	4	3	1	0	i	2	4	0	1	3	2	1	2	32
Safety	0	1	1	0	0	Ó	0	Ö	0	0	0	1	0	0	Ö	0	3
2-Pt Attempts	0	0	Ö	0	0	0	1	0	0	1	2	0	0	0	0	1	5
2-Pt Made	0	0	0	0	0	0	1	0	0	1	0	0	0	0	0	1	3
Time of Possession	33:23		30:08	32:28	25:15	25:32	37:46	26:34		35:01	24:27	33:32		29:10	32:28		497:40
111116 01 1 0992991011	00.20	00.20	00.00	02.20	20.10	20.02	U7.7U	20.04	01.10	00.01	47.41	JU.JZ	20.00	20.10	02.20	55.50	,,,,,,

TEAM DEFENSE GAME-BY-GAME STATS



			2020 F	EGIII	AR SFA	SON CO	II TS G	ΔMF-R	V-GAM	F DEF	FNSF						
	09/13	09/20	09/27	10/04	10/11	10/18	11/01	11/08	11/12	11/22	11/29	12/06	12/13	12/20	12/27	01/03	
	@			@	@		@		@			@	@		@		
	JAX	MIN	NYJ	CHI	CLE	CIN	DET	BAL	TEN	GB	TEN	HOU	LV	HOU	PIT	JAX	Totals
FIRST DOWNS																	
Total	17	12	15	16	22	22	20	19	25	21	28	20	26	22	26	18	329
Rushing	4	3	7	2	7	6	2	9	9	7	16	4	7	4	4	3	94
Passing	11	5	7	12	15	14	17	9	9	13	9	15	17	17	18	15	203
Penalty	2	4	1	2	0	2	1	1	7	1	3	1	2	1	4	0	32
THIRD DOWNS	40		40		47	47		40	40		40	40	40	45		45	
Attempts	10	9	12	14	17	17	14	13	10	9	12	13	12	15	11	15	203
Converted	5	2	3	4	10	8	7	5	3	4	5	5	8	8	4	5	86
Percentage	50.0%	22.2%	25.0%	28.6%	58.8%	47.1%	50.0%	38.5%	30.0%	44.4%	41.7%	38.5%	66.7%	53.3%	36.4%	33.3%	42.4%
FOURTH DOWNS																	
Attempts	0	0	1	0	1	2	1	1	1	1	1	0	0	2	1	2	14
Converted	0	0	0	0	1	2	0	1	0	0	1	0	0	1	0	0	6
Percentage	0	0	0.0%	0	100.0%	100.0%	0.0%	100.0%	0.0%	0.0%	100.0%	0	0	50.0%	0.0%	0.0%	42.9%
TOT. OFFENSE																	
Net Yards	241	175	260	269	385	398	326	266	294	367	449	398	424	425	354	283	5,314
Plays	47	47	60	59	72	73	60	63	60	57	68	62	68	67	64	65	992
Avg./Play	5.1	3.7	4.3	4.6	5.3	5.5	5.4	4.2	4.9	6.4	6.6	6.4	6.2	6.3	5.5	4.4	5.4
RUSHING																	
Net Yards	91	80	109	28	124	98	29	110	157	66	229	90	79	83	22	53	1,448
Rush. Att.	23	18	29	16	33	32	13	38	32	18	45	19	22	21	14	17	390
Avg./Att.	4.0	4.4	3.8	1.8	3.8	3.1	2.2	2.9	4.9	3.7	5.1	4.7	3.6	4.0	1.6	3.1	3.7
PASSING																	
Net Yards	150	95	151	241	261	300	297	156	137	301	220	308	345	342	332	230	3,866
Attempts	20	26	29	42	38	39	42	23	27	38	22	38	46	41	49	42	562
Completions	19	11	17	26	22	25	24	19	15	27	13	26	32	33	34	26	369
Intercepted	0	3	3	1	2	1	1	0	0	1	0	1	2	0	0	0	15
Gross Yards	173	113	168	249	265	313	336	170	147	311	221	341	345	373	341	261	4,127
Sacked	4.0	3.0	2.0	1.0	1.0	2.0	5.0	2.0	1.0	1.0	1.0	5.0	0.0	5.0	1.0	6.0	40.0
Yards Lost	23	18	17	8	4	13	39	14	10	10	1	33	0	31	9	31	261
ADVANCES																	
Rushes	23	18	29	16	33	32	13	38	32	18	45	19	22	21	14	17	390
Completions	19	11	17	26	22	25	24	19	15	27	13	26	32	33	34	26	369
Totals	42	29	46	42	55	57	37	57	47	45	58	45	54	54	48	43	759
Total Drives	10	10	11	11	9	11	12	10	9	13	12	11	9	8	13	12	171
PENALTIES																	
Number	6	6	7	8	2	6	4	5	3	7	9	3	6	5	6	3	86
Yards	61	45	57	103	10	20	76	55	30	45	63	30	33	24	49	54	755
FUMBLES																	
Number	0	0	0	0	1	1	3	3	0	3	0	2	1	3	1	1	19
Lost	0	0	0	0	0	0	1	1	0	3	0	1	1	2	0	1	10
PUNTING																	
Yards	136	168	210	313	93	131	262	268	64	117	160	145	47	95	288	335	2,832
Punts	3	4	5	7	2	3	5	6	3	3	4	3	1	2	6	7	64
Net Avg.	45.3	32.0	37.2	35.9	43.0	38.0	46.0	41.2	16.0	36.0	40.0	41.0	45.0	41.0	37.5	42.1	38.8
Gross Avg.	45.3	42.0	42.0	44.7	46.5	43.7	52.4	44.7	21.3	39.0	40.0	48.3	47.0	47.5	48.0	47.9	44.3
SCORING																	
Points	27	11	7	11	32	27	21	24	17	31	45	20	27	20	28	14	362
01	0	3	7	0	3	14	7	7	7	7	14	10	7	0	0	0	86
02	14	0	0	3	17	10	0	0	10	21	21	10	7	10	7	7	137
03	3	0	0	0	7	3	7	7	0	0	3	0	6	3	7	7	53
04	10	8	0	8	5	0	7	10	0	3	7	0	7	7	14	0	86
OT	0	0	0	0	0	0	0	0	0	0	0	0	0	0	0	0	0
TD Rushing	0	1	0	0	0	3	0	2	1	1	4	2	1	0	1	0	16
TD Passing	3	0	1	1	2	0	3	0	1	3	1	0	2	2	3	2	24
TD KO Returns	0	0	0	0	0	0	0	0	0	0	1	0	0	0	0	0	1
TD Punt Returns	0	0	0	0	0	0	0	0	0	0	0	0	0	0	0	0	0
TD Sp. Teams	0	0	0	0	0	0	0	0	0	0	0	0	0	0	0	0	0
TD Def. Returns	0	0	0	0	1	0	0	1	0	0	0	0	0	0	0	0	2
FG Attempts	2	1	0	1	3	3	1	1	2	1	1	3	2	2	0	0	23
FG Made	2	1	0	1	3	2	0	1	1	1	1	2	2	2	0	0	19
Safety	0	0	0	0	1	0	0	0	0	0	0	0	0	0	0	0	1
2-Pt Attempts	0	1	0	1	0	0	0	0	0	0	0	0	0	0	0	0	2
2-Pt Made	0	1	0	1	0	0	0	0	0	0	0	0	0	0	0	0	2
Time of Possession	26:37	21:35	29:52	27:32	34:45	34:28	22:14	33:26	28:42	27:49	35:33	26:28	31:25	30:50	27:32	26:22	465:10

INDIVIDUAL PASSING GAME-BY-GAME



PASSING:						PH	IILIP RIVE	RS					
DATE OPP.	ATT	CMP	YDS	СМР%	Y/A	Y/C	TD	TD%	INT	INT%	LG	SK/YD	RATE
09/13 at Jacksonville	46	36	363	78.3%	7.9	10.1	1	2.2%	2	4.3%	35	0/0	88.7
09/20 Minnesota	25	19	214	76.0%	8.6	11.3	1	4.0%	1	4.0%	33	2/11	97.8
09/27 N.Y. Jets	21	17	217	81.0%	10.3	12.8	1	4.8%	0	0.0%	45	0/0	125.6
10/04 at Chicago	29	16	190	55.2%	6.6	11.9	1	3.4%	0	0.0%	36	1/4	86.9
10/11 at Cleveland	33	21	243	63.6%	7.4	11.6	0	0.0%	2	6.1%	36	1/3	60.5
10/18 Cincinnati	44	29	371	65.9%	8.4	12.8	3	6.8%	1	2.3%	55	1/0	105.4
11/01 at Detroit	33	23	262	69.7%	7.9	11.4	3	9.1%	0	0.0%	29t	2/15	123.5
11/08 Baltimore	43	25	227	58.1%	5.3	9.1	0	0.0%	1	2.3%	21	0/0	62.8
11/12 at Tennessee	39	29	308	74.4%	7.9	10.6	1	2.6%	0	0.0%	40	1/11	105.5
11/22 Green Bay	36	24	288	66.7%	8.0	12.0	3	8.3%	1	2.8%	45t	1/8	107.2
11/29 Tennessee	42	24	295	57.1%	7.0	12.3	2	4.8%	1	2.4%	50	1/6	84.9
12/06 at Houston	35	27	285	77.1%	8.1	10.6	2	5.7%	0	0.0%	39t	3/23	119.3
12/13 at Las Vegas	28	19	244	67.9%	8.7	12.8	2	7.1%	0	0.0%	41t	0/0	118.8
12/20 Houston	28	22	228	78.6%	8.1	10.4	2	7.1%	0	0.0%	41	1/5	124.4
12/27 at Pittsburgh	34	21	270	61.8%	7.9	12.9	1	2.9%	1	2.9%	42t	5/32	84.2
01/03 Jacksonville	27	17	164	63.0%	6.1	9.6	1	3.7%	1	3.7%	25	0/0	76.8
TOTALS	543	369	4,169	68.0%	7.7	11.3	24	4.4%	11	2.0%	55	19/118	97.0

PASSII	NG:						JAC	OBY BRIS	SETT					
DATE	OPP.	ATT	СМР	YDS	CMP%	Y/A	Y/C	TD	TD%	INT	INT%	LG	SK/YD	RATE
09/13	at Jacksonville	0	0	0	0.0%	0.0	0.0	0	0.0%	0	0.0%		1/6	0.0
09/20	Minnesota						DID NOT	PLAY (NOI	V-INJURY)					
09/27	N.Y. Jets	4	2	17	50.0%	4.3	8.5	0	0.0%	0	0.0%	13	0/0	61.5
10/04	at Chicago						DID NOT	PLAY (NOI	V-INJURY)					
10/11	at Cleveland						DID NOT	PLAY (NOI	V-INJURY)					
10/18	Cincinnati						DID NOT	PLAY (NOI	V-INJURY)					
11/01	at Detroit						DID NOT	PLAY (NOI	V-INJURY)					
11/08	Baltimore	1	0	0	0.0%	0.0	0.0	0	0.0%	0	0.0%	-	0/0	39.6
11/12	at Tennessee	0	0	0	0.0%	0.0	0.0	0	0.0%	0	0.0%		0/0	0.0
11/22	Green Bay	0	0	0	0.0%	0.0	0.0	0	0.0%	0	0.0%		0/0	0.0
11/29	Tennessee	2	0	0	0.0%	0.0	0.0	0	0.0%	0	0.0%	-	1/9	39.6
12/06	at Houston	0	0	0	0.0%	0.0	0.0	0	0.0%	0	0.0%		0/0	0.0
12/13	at Las Vegas	0	0	0	0.0%	0.0	0.0	0	0.0%	0	0.0%		0/0	0.0
12/20	Houston	1	0	0	0.0%	0.0	0.0	0	0.0%	0	0.0%	-	0/0	39.6
12/27	at Pittsburgh	0	0	0	0.0%	0.0	0.0	0	0.0%	0	0.0%		0/0	0.0
01/03	Jacksonville	0	0	0	0.0%	0.0	0.0	0	0.0%	0	0.0%		0/0	0.0
TOTAL	S	8	2	17	25.0%	2.1	8.5	0	0.0%	0	0.0%	13	2/15	39.6

PASSII	NG:						ZI	ACH PASC	AL					
DATE	OPP.	ATT	CMP	YDS	CMP%	Y/A	Y/C	TD	TD%	INT	INT%	LG	SK/YD	RATE
09/13	at Jacksonville	0	0	0	0.0%	0.0	0.0	0	0.0%	0	0.0%		0/0	0.0
09/20	Minnesota	0	0	0	0.0%	0.0	0.0	0	0.0%	0	0.0%		0/0	0.0
09/27	N.Y. Jets	0	0	0	0.0%	0.0	0.0	0	0.0%	0	0.0%		0/0	0.0
10/04	at Chicago	0	0	0	0.0%	0.0	0.0	0	0.0%	0	0.0%		0/0	0.0
10/11	at Cleveland	0	0	0	0.0%	0.0	0.0	0	0.0%	0	0.0%		0/0	0.0
10/18	Cincinnati	0	0	0	0.0%	0.0	0.0	0	0.0%	0	0.0%		0/0	0.0
11/01	at Detroit	1	0	0	0.0%	0.0	0.0	0	0.0%	0	0.0%		0/0	39.6
11/08	Baltimore	0	0	0	0.0%	0.0	0.0	0	0.0%	0	0.0%		0/0	0.0
11/12	at Tennessee	0	0	0	0.0%	0.0	0.0	0	0.0%	0	0.0%		0/0	0.0
11/22	Green Bay	0	0	0	0.0%	0.0	0.0	0	0.0%	0	0.0%		0/0	0.0
11/29	Tennessee	0	0	0	0.0%	0.0	0.0	0	0.0%	0	0.0%		0/0	0.0
12/06	at Houston	0	0	0	0.0%	0.0	0.0	0	0.0%	0	0.0%		0/0	0.0
12/13	at Las Vegas	0	0	0	0.0%	0.0	0.0	0	0.0%	0	0.0%		0/0	0.0
12/20	Houston	0	0	0	0.0%	0.0	0.0	0	0.0%	0	0.0%		0/0	0.0
12/27	at Pittsburgh	0	0	0	0.0%	0.0	0.0	0	0.0%	0	0.0%		0/0	0.0
01/03	Jacksonville	0	0	0	0.0%	0.0	0.0	0	0.0%	0	0.0%		0/0	0.0
TOTAL	S	1	0	0	0.0%	0.0	0.0	0	0.0%	0	0.0%	0	0/0	39.6

INDIVIDUAL PASSING GAME-BY-GAME



PASSI	NG:						C	HAD KELL	Y					
DATE	OPP.	ATT	CMP	YDS	CMP%	Y/A	Y/C	TD	TD%	INT	INT%	LG	SK/YD	RATE
09/13	at Jacksonville						PR.	ACTICE SQL	JAD					
09/20	Minnesota						PR.	ACTICE SQL	JAD					
09/27	N.Y. Jets						PR.	ACTICE SQL	JAD					
10/04	at Chicago						No	OT ON ROS	TER					
10/11	at Cleveland						No	OT ON ROS	TER					
10/18	Cincinnati						No	OT ON ROS	TER					
11/01	at Detroit			NOT ON ROSTER										
11/08	Baltimore		NOT ON ROSTER											
11/12	at Tennessee						No	OT ON ROS	TER					
11/22	Green Bay						No	OT ON ROS	TER					
11/29	Tennessee						No	OT ON ROS	TER					
12/06	at Houston						No	OT ON ROS	TER					
12/13	at Las Vegas						No	OT ON ROS	TER					
12/20	Houston						No	OT ON ROS	TER					
12/27	at Pittsburgh						No	OT ON ROS	TER					
01/03	Jacksonville						No	OT ON ROS	TER					
TOTAL	S	0	0	0	0.0%	0.0	0.0	0	0.0%	0	0.0%		0/0	0.0

PASSII	NG:						JA	COB EAS	<u>ON</u>					
DATE	OPP.	ATT	СМР	YDS	CMP%	Y/A	Y/C	TD	TD%	INT	INT%	LG	SK/YD	RATE
09/13	at Jacksonville						ΟΛ	INACTIVE I	LIST					
09/20	Minnesota						ΟΛ	INACTIVE I	LIST					
09/27	N.Y. Jets						ΟΛ	INACTIVE I	LIST					
10/04	at Chicago						ΟΛ	INACTIVE I	LIST					
10/11	at Cleveland							INACTIVE						
10/18	Cincinnati						ΟΛ	INACTIVE I	LIST					
11/01	at Detroit						ΟΛ	INACTIVE I	LIST					
11/08	Baltimore						ΟΛ	INACTIVE I	LIST					
11/12	at Tennessee							INACTIVE						
11/22	Green Bay						ΟΛ	INACTIVE I	LIST					
11/29	Tennessee							INACTIVE						
12/06	at Houston							INACTIVE						
12/13	at Las Vegas						OΛ	INACTIVE I	LIST					
12/20	Houston						OΛ	INACTIVE I	LIST					
12/27	at Pittsburgh						OΛ	INACTIVE I	LIST					
01/03	Jacksonville						OΛ	INACTIVE I	LIST					
TOTAL	s	0	0	0	0.0%	0.0	0.0	0	0.0%	0	0.0%		0/0	0.0

INDIVIDUAL RUSHING GAME-BY-GAME



RUSHING:		JONA	THAN TA	YLOR			NY	HEIM HIN	IES			JORI	DAN WILE	(INS	
DATE OPP.	NO.	YDS	AVG	LG	TD	NO.	YDS	AVG	LG	TD	NO.	YDS	AVG	LG	TD
09/13 at Jacksonville	9	22	2.4	9	0	7	28	4.0	12t	1	0	0	0.0		0
09/20 Minnesota	26	101	3.9	13	1	0	0	0.0		0	9	40	4.4	9	0
09/27 N.Y. Jets	13	59	4.5	16	1	7	21	3.0	11	0	9	39	4.3	22	0
10/04 at Chicago	17	68	4.0	16	0	9	24	2.7	12	0	9	15	1.7	6	0
10/11 at Cleveland	12	57	4.8	10	1	3	8	2.7	5	0	1	1	1.0	1	0
10/18 Cincinnati	12	60	5.0	21	0	0	0	0.0		0	1	-1	-1.0	-1	0
11/01 at Detroit	11	22	2.0	6	0	5	8	1.6	6	0	20	89	4.5	16	1
11/08 Baltimore	6	27	4.5	11	1	2	18	9.0	14	0	11	39	3.5	11	0
11/12 at Tennessee	7	12	1.7	4	0	12	70	5.8	14	1	8	28	3.5	18	0
11/22 Green Bay	22	90	4.1	18	0	6	2	0.3	4	0	4	21	5.3	8	0
11/29 Tennessee		RES	ERVE/COVI	D-19		10	29	2.9	10	0	6	22	3.7	11	0
12/06 at Houston	13	91	7.0	24	0	6	10	1.7	5t	1	5	12	2.4	5	0
12/13 at Las Vegas	20	150	7.5	62t	2	7	58	8.3	31	0	1	3	3.0	3	0
12/20 Houston	16	83	5.2	14	1	5	43	8.6	23	0	0	0	0.0		0
12/27 at Pittsburgh	18	74	4.1	18	2	8	44	5.5	11	0	0	0	0.0		0
01/03 Jacksonville	30	253	8.4	56	2	2	17	8.5	20	0					
TOTALS	232	1,169	5.0	62T	11	89	380	4.3	31	3	84	308	3.7	22	1

RUSHI	NG:		DEM	CHAEL HA	ARRIS			MA	RLON MA	CK			MICHA	EL PITTM	AN JR.	
DATE	OPP.	NO.	YDS	AVG	LG	TD	NO.	YDS	AVG	LG	TD	NO.	YDS	AVG	LG	TD
09/13	at Jacksonville			ACTICE SQL			4	26	6.5	18	0	0	0	0.0		0
09/20	Minnesota		PR/	ACTICE SQL	JAD			INJ	JRED RESE	RVE		0	0	0.0		0
09/27	N.Y. Jets			ACTICE SQL					JRED RESE			0	0	0.0		0
10/04	at Chicago		PR/	ACTICE SQL	JAD			INJ	JRED RESE	RVE			INJU	JRED RESE	RVE	
10/11	at Cleveland		PR.	ACTICE SQL	JAD			INJ	JRED RESE	RVE			INJU	JRED RESE	RVE	
10/18	Cincinnati	0	0	0.0		0		INJ	JRED RESE	RVE			INJU	JRED RESE	RVE	
11/01	at Detroit	PRACTICE SQUAD 2 28 14 0 16 0						INJ	JRED RESE	RVE		0	0	0.0		0
11/08	Baltimore	2	2 28 14.0 16 (INJ	JRED RESE	RVE		0	0	0.0		0
11/12	at Tennessee	0	0	0.0		0		INJ	JRED RESE	RVE		1	21	21.0	21	0
11/22	Green Bay	2	19	9.5	19	0		INJ	JRED RESE	RVE		0	0	0.0		0
11/29	Tennessee	1	2	2.0	2	0		INJ	JRED RESE	RVE		0	0	0.0		0
12/06	at Houston	1	-3	-3.0	-3	0		INJ	JRED RESE	RVE		0	0	0.0		0
12/13	at Las Vegas		ON	INACTIVE	LIST			INJ	JRED RESE	RVE		1	3	3.0	3	0
12/20	Houston	ON INACTIVE LIST INJURED RESERVE								0	0	0.0		0		
12/27	at Pittsburgh	0	0	0.0		0		INJ	JRED RESE	RVE		0	0	0.0		0
01/03	Jacksonville		ON	INACTIVE	LIST			INJ	JRED RESE	RVE		1	2	2.0	2	0
TOTAL				0	4	26	6.5	18	0	3	26	8.7	21	0		

RUSHI	NG:		JAC	OBY BRIS	SETT			PARE	IS CAMP	BELL			AS	HTON DUI	LIN		
DATE	OPP.	NO.	YDS	AVG	LG	TD	NO.	YDS	AVG	LG	TD	NO.	YDS	AVG	LG	TD	
09/13	at Jacksonville	0	0	0.0		0	1	9	9.0	9	0	0	0	0.0		0	
09/20	Minnesota		DID NOT	PLAY (NON	I-INJURY)		1	7	7.0	7	0	0	0	0.0		0	
09/27	N.Y. Jets	2	0	0.0		0			<i>IRED RESE</i>			0	0	0.0		0	
10/04	at Chicago			PLAY (NON					JRED RESE			0	0	0.0		0	
10/11	at Cleveland			PLAY (NON					<i>IRED RESE</i>			1	3	3.0	3	0	
10/18	Cincinnati		DID NOT	PLAY (NON	I-INJURY)			INJ	JRED RESE	RVE		0	0	0.0		0	
11/01	at Detroit		DID NOT PLAY (NON-INJURY)									0	0	0.0		0	
11/08	Baltimore	0	O O O.O O INJURED RESERVE									INJI	JRED RESE	RVE			
11/12	at Tennessee	1	2	2.0	2t	1		INJ	JRED RESE	RVE			INJI	JRED RESE	RVE		
11/22	Green Bay	2	9	4.5	5	0		INJ	JRED RESE	RVE			INJI	JRED RESE	RVE		
11/29	Tennessee	4	3	0.8	2	2		INJ	JRED RESE	RVE		0	0	0.0		0	
12/06	at Houston	2	1	0.5	2	0		INJ	JRED RESE	RVE		0	0	0.0		0	
12/13	at Las Vegas	2	-2	-1.0	-1	0		INJ	IRED RESE	RVE		0	0	0.0		0	
12/20	Houston	1	2	2.0	2	0		INJ	JRED RESE	RVE		0	0	0.0		0	
12/27	at Pittsburgh	1	1	1.0	1	0		INJ	JRED RESE	RVE		1	8	8.0	8	0	
01/03	Jacksonville	2	3	1.5	2	0		INJ	IRED RESE	RVE		0 0 0.0					
TOTAL	S	17	19	1.1	5	3	2	16	8.0	9	0	2	11	5.5	8	0	

RUSHI	NG:		TR	EY BURTO	ON			PH	IILIP RIVE	RS	
DATE	OPP.	NO.	YDS	AVG	LG	TD	NO.	YDS	AVG	LG	TD
09/13	at Jacksonville			URED RESE			1	3	3.0	3	0
09/20	Minnesota		INJ	URED RESE	RVE		4	3	0.8	3	0
09/27	N.Y. Jets		INJ	URED RESE	RVE		0	0	0.0		0
10/04	at Chicago	0	0	0.0		0	3	-4	-1.3	-1	0
10/11	at Cleveland	0	0	0.0		0	1	-1	-1.0	-1	0
10/18	Cincinnati	1	1	1.0	1t	1	1	-1	-1.0	-1	0
11/01	at Detroit	1	2	2.0	2t	1	2	-2	-1.0		0
11/08	Baltimore	0	0	0.0		0	0	0	0.0		0
11/12	at Tennessee	0	0	0.0		0	0	0	0.0		0
11/22	Green Bay	0	0	0.0		0	1	-1	-1.0	-1	0
11/29	Tennessee	0	0	0.0		0	0	0	0.0		0
12/06	at Houston	0	0	0.0		0	2	-2	-1.0	-1	0
12/13	at Las Vegas	0	0	0.0		0	0	0	0.0		0
12/20	Houston	0	0	0.0		0	1	-1	-1.0	-1	0
12/27	at Pittsburgh	0	0	0.0		0	0	0	0.0		0
01/03	Jacksonville	0	0	0.0		0	2	-2	-1.0	-1	0
TOTAL	S	2	3	1.5	2T	2	18	-8	-0.4	3	0

INDIVIDUAL RECEIVING GAME-BY-GAME



RECEIV	'ING:		Ţ	Y. HILTOI	N			ZA	CH PASC	AL			MICHA	EL PITTM	AN JR.	
DATE	OPP.	NO.	YDS	AVG	LG	TD	NO.	YDS	AVG	LG	TD	NO.	YDS	AVG	LG	TD
09/13	at Jacksonville	4	53	13.3	20	0	2	18	9.0	12	0	2	10	5.0	5	0
09/20	Minnesota	3	28	9.3	28	0	3	19	6.3	14	1	4	37	9.3	16	0
09/27	N.Y. Jets	3	52	17.3	25	0	2	34	17.0	20	0	3	26	8.7	13	0
10/04	at Chicago	3	29	9.7	13	0	3	58	19.3	36	0		INJU	JRED RESE	RVE	
10/11	at Cleveland	6	69	11.5	18	0	2	15	7.5	14	0		INJU	JRED RESE	RVE	
10/18	Cincinnati	1	11	11.0	11	0	4	54	13.5	22	1		INJU	JRED RESE	RVE	
11/01	at Detroit	2	9	4.5	5	0	3	44	14.7	20	0	1	6	6.0	6	0
11/08	Baltimore		ON	INACTIVE	LIST		5	55	11.0	20	0	4	56	14.0	18	0
11/12	at Tennessee	4	40	10.0	12	0	4	33	8.3	18	0	7	101	14.4	40	0
11/22	Green Bay	3	36	12.0	23	0	3	54	18.0	20	0	3	66	22.0	45t	1
11/29	Tennessee	4	81	20.3	50	1	1	23	23.0	23	0	2	28	14.0	14	0
12/06	at Houston	8	110	13.8	21t	1	1	11	11.0	11	0	5	46	9.2	13	0
12/13	at Las Vegas	5	86	17.2	41t	2	1	27	27.0	27	0	2	42	21.0	23	0
12/20	Houston	4	71	17.8	41	0	5	79	15.8	26	2	2	19	9.5	13	0
12/27	at Pittsburgh	3	60	20.0	25	0	3	64	21.3	42t	1	3	38	12.7	26	0
01/03	Jacksonville	3	27	9.0	15	1	2	41	20.5	25	0	2	28	14.0	15	0
TOTAL	S	56	762	13.6	50	5	44	629	14.3	42T	5	40	503	12.6	45T	1

RECEIV	/ING:		NY	HEIM HIN	ES			М	O ALIE-CO	X			JONA	THAN TA	YLOR	
DATE	OPP.	NO.	YDS	AVG	LG	TD	NO.	YDS	AVG	LG	TD	NO.	YDS	AVG	LG	TD
09/13	at Jacksonville	8	45	5.6	9	1	2	20	10.0	13	0	6	67	11.2	35	0
09/20	Minnesota	1	4	4.0	4	0	5	111	22.2	33	0	2	9	4.5	5	0
09/27	N.Y. Jets	4	40	10.0	12	0	3	50	16.7	45	1	1	3	3.0	3	0
10/04	at Chicago	3	8	2.7	15	0	1	13	13.0	13t	1	1	11	11.0	11	0
10/11	at Cleveland	2	22	11.0	18	0	0	0	0.0		0	2	17	8.5	13	0
10/18	Cincinnati	5	27	5.4	11	0		ON	INACTIVE .	LIST		4	55	13.8	22	0
11/01	at Detroit	3	54	18.0	29t	2	3	37	12.3	15	0	2	9	4.5	5	0
11/08	Baltimore	2	20	10.0	17	0	3	43	14.3	21	0	2	7	3.5	5	0
11/12	at Tennessee	5	45	9.0	13t	1	3	19	6.3	11	0	2	25	12.5	14	0
11/22	Green Bay	3	31	10.3	13	0	2	16	8.0	8	0	4	24	6.0	9	0
11/29	Tennessee	8	66	8.3	19	0	2	19	9.5	11	0		RESI	ERVE/COVI	D-19	
12/06	at Houston	3	22	7.3	9	0	3	23	7.7	17	0	3	44	14.7	39t	1
12/13	at Las Vegas	4	17	4.3	6	0	1	9	9.0	9	0	2	15	7.5	20	0
12/20	Houston	2	11	5.5	9	0	2	14	7.0	10	0	4	12	3.0	7	0
12/27	at Pittsburgh	4	20	5.0	11	0	1	20	20.0	20	0	0	0	0.0		0
01/03	Jacksonville	6	50	8.3	14	0	0	0	0.0		0	1	1	1.0	1	0
TOTAL	S	63	482	7.7	29T	4	31	394	12.7	45	2	36	299	8.3	39T	1

RECEI	VING:		MAR	CUS JOH!	NSON			J	ACK DOY	.E			TR	EY BURT	DN	
DATE	OPP.	NO.	YDS	AVG	LG	TD	NO.	YDS	AVG	LG	TD	NO.	YDS	AVG	LG	TD
09/13	at Jacksonville		NO	T ON ROS	TER		3	49	16.3	28	0		INJ	JRED RESI	RVE	
09/20	Minnesota		NO	T ON ROS	TER			ON	INACTIVE	LIST			INJ	JRED RESI	RVE	
09/27	N.Y. Jets		PRA	ACTICE SQL	UAD		0	0	0.0		0		INJ	JRED RESI	RVE	
10/04	at Chicago	1	27	27.0	27	0	1	12	12.0	12	0	2	16	8.0	8	0
10/11	at Cleveland	3	53	17.7	36	0	0	0	0.0		0	5	33	6.6	10	0
10/18	Cincinnati	5	108	21.6	55	0	3	29	9.7	17	1	4	58	14.5	20	1
11/01	at Detroit	2	39	19.5	21	0	2	18	9.0	11	1	3	9	3.0	8	0
11/08	Baltimore	2	14	7.0	10	0	0	0	0.0		0	1	6	6.0	6	0
11/12	at Tennessee	0	0	0.0		0			INACTIVE			3	24	8.0	14	0
11/22	Green Bay	1	14	14.0	14	0	1	6	6.0	6t	1	2	25	12.5	17t	1
11/29	Tennessee	0	0	0.0		0	0	0	0.0		0	3	42	14.0	19	1
12/06	at Houston	0	0	0.0		0	1	12	12.0	12	0	1	11	11.0	11	0
12/13	at Las Vegas	0	0	0.0		0	3	44	14.7	28	0	0	0	0.0		0
12/20	Houston	0	0	0.0		0	2	14	7.0	7	0	1	8	8.0	8	0
12/27	at Pittsburgh		ON	INACTIVE	LIST		4	50	12.5	18	0	3	18	6.0	11	0
01/03	Jacksonville		NO	T ON ROS	TER		3	17	5.7	8	0	0	0	0.0		0
TOTAL	S	14	255	18.2	55	0	23	251	10.9	28	3	28	250	8.9	20	3

INDIVIDUAL RECEIVING GAME-BY-GAME



RECEIV	/ING:		JOR	DAN WILI	KINS			DEMI	CHAEL HA	ARRIS			PARE	IS CAMP	BELL	
DATE	OPP.	NO.	YDS	AVG	LG	TD	NO.	YDS	AVG	LG	TD	NO.	YDS	AVG	LG	TD
09/13	at Jacksonville	0	0	0.0		0		PRA	ACTICE SQ	<i>JAD</i>		6	71	11.8	21	0
09/20	Minnesota	0	0	0.0		0		PRA	ACTICE SQ	<i>YAD</i>		0	0	0.0		0
09/27	N.Y. Jets	1	6	6.0	6	0		PRA	ACTICE SQ	UAD .			INJU	JRED RESE	RVE	
10/04	at Chicago	1	16	16.0	16	0		PRA	ACTICE SQ	UAD .			INJU	JRED RESE	RVE	
10/11	at Cleveland	0	0	0.0		0		PRA	ACTICE SQ	<i>YAD</i>			INJU	JRED RESE	RVE	
10/18	Cincinnati	0	0	0.0		0	3	29	9.7	13	0		INJU	JRED RESE	RVE	
11/01	at Detroit	1	24	24.0	24	0		PRA	ACTICE SQ	UAD .			INJU	JRED RESE	RVE	
11/08	Baltimore	2	-1	-0.5	1	0	4	27	6.8	13	0		INJU	JRED RESE	RVE	
11/12	at Tennessee	0	0	0.0		0	1	21	21.0	21	0		INJU	JRED RESE	RVE	
11/22	Green Bay	1	15	15.0	15	0	1	1	1.0	1	0		INJU	JRED RESE	RVE	
11/29	Tennessee	3	35	11.7	21	0	1	1	1.0	1	0		INJU	JRED RESE	RVE	
12/06	at Houston	2	6	3.0	11	0	0	0	0.0		0		INJU	JRED RESE	RVE	
12/13	at Las Vegas	1	4	4.0	4	0		ON	INACTIVE	LIST			INJU	JRED RESE	RVE	
12/20	Houston	0	0	0.0		0		ON	INACTIVE	LIST			INJU	JRED RESE	RVE	
12/27	at Pittsburgh	0	0	0.0		0	0	0	0.0		0		INJU	JRED RESE	RVE	
01/03	Jacksonville							ON	INACTIVE	LIST			INJU	JRED RESE	RVE	
TOTAL	S	12	105	8.8	24	0	10	79	7.9	21	0	6	71	11.8	21	0

RECEI\	/ING:		AS	HTON DU	LIN			MA	RLON MA	CK			DAUR	ICE FOUN	TAIN	
DATE	OPP.	NO.	YDS	AVG	LG	TD	NO.	YDS	AVG	LG	TD	NO.	YDS	AVG	LG	TD
09/13	at Jacksonville	0	0	0.0		0	3	30	10.0	19	0		PRA	CTICE SQL	IAD	
09/20	Minnesota	1	6	6.0	6	0		INJ	JRED RESE	RVE		0	0	0.0		0
09/27	N.Y. Jets	0	0	0.0		0		INJ	JRED RESE	RVE		2	23	11.5	12	0
10/04	at Chicago	0	0	0.0		0		INJ	JRED RESE	RVE		0	0	0.0		0
10/11	at Cleveland	1	34	34.0	34	0		INJ	JRED RESE	RVE		0	0	0.0		0
10/18	Cincinnati	0	0	0.0		0		INJ	JRED RESE	RVE			ON.	INACTIVE .	LIST	
11/01	at Detroit	1	13	13.0	13	0		INJ	JRED RESE	RVE			NO	T ON ROS	TER	
11/08	Baltimore		INJ	URED RESE	RVE			INJ	JRED RESE	RVE		0	0	0.0		0
11/12	at Tennessee		INJ	URED RESE	RVE			INJ	JRED RESE	RVE			PRA	CTICE SQL	IAD	
11/22	Green Bay		INJ	URED RESE	RVE			INJ	JRED RESE	RVE			PRA	CTICE SQL	IAD	
11/29	Tennessee	0	0	0.0		0		INJ	JRED RESE	RVE			PRA	CTICE SQL	IAD	
12/06	at Houston	0	0	0.0		0		INJ	JRED RESE	RVE			PRA	CTICE SQL	IAD	
12/13	at Las Vegas	0	0	0.0		0		INJ	JRED RESE	RVE			PRA	CTICE SQL	IAD	
12/20	Houston	0	0	0.0		0		INJ	JRED RESE	RVE			PRA	CTICE SQL	IAD	
12/27	at Pittsburgh	0	0	0.0		0		INJ	JRED RESE	RVE			PRAC:		IAD	
01/03	Jacksonville	0	0	0.0		0		INJ	URED RESE	RVE			PRA	CTICE SQL	IAD	
TOTAL	S	3	53	17.7	34	0	3	30	10.0	19	0	2	23	11.5	12	0

INDIVIDUAL DEFENSIVE GAME-BY-GAME



_																																			=
						DEN	IICO	AU1	RY									BEI	I BANO	GU								JU	LIAI	N BLACE	(M	N			
DATE	OPP.	S	Α	TK	TFL	TFLY	SK	SKY	INT	FR	FF	PR	PD	S	Α	TK	TFL	TFLY	SK SKY	INT	FR	FF	PR	PD	S	Α	TK	TFL'	TFLY	SK SKY	INT	FR	FF	PR I	PD
09/13	at Jacksonville	2	0	2	2	9	2.0	9.0	0	0	0	2	0	0	1	1	0	0	0.0 0.0	0	0	0	0	0					ON I	NACTIVE	LIST				
09/20	Minnesota	1	0	1	0	0	0.0	0.0	0	0	0	0	0	1	1	2	0	0	0.0 0.0	0	0	0	0	0	2	0	2	0	0	0.0 0.0	0	0	0	0	2
09/27	N.Y. Jets	4	1	5	0	0	0.0	0.0	0	0	0	1	0	1	0	1	0	0	0.0 0.0	0	0	0	0	0	1	0	1	0	0	0.0 0.0	0	0	0	0	0
10/04	at Chicago	0	0	0	0	0	0.0	0.0	0	0	0	0	0	0	0	0	0	0	0.0 0.0	0	0	0	0	0	1	0	1	0	0	0.0 0.0	1	0	0	0	3
10/11	at Cleveland	3	4	7	1	1	0.0	0.0	0	0	0	0	0	0	0	0	0	0	0.0 0.0	0	0	0	0	0	3	1	4	0	0	0.0 0.0	0	0	0	0	0
10/18	Cincinnati	0	1	1	0	0	0.0	0.0	0	0	0	0	0	0	0	0	0	0	0.0 0.0	0	0	0	0	0	2	0	2	0	0	0.0 0.0	1	0	0	0	1
11/01	at Detroit	2	0	2	2	14	2.0	14.0	0	0	0	2	0	0	0	0	0	0	0.0 0.0	0	0	0	0	0	3	1	4	0	0	0.0 0.0	0	0	0	0	0
11/08	Baltimore	1	1	2	1	1	1.0	1.0	0	0	0	1	0						NACTIVE						3	0	3	1	1	0.0 0.0	0	0	0	0	0
11/12	at Tennessee	2	2	4	1	10	1.0	10.0	0	0	0	1	0						INACTIVE						3	1	4	1	4	0.0 0.0	0	0	0	0	0
11/22	Green Bay					RESE	RVE,	/COVI	D-19									ON I	NACTIVE	LIST					5	0	5	0	0	0.0 0.0	0	0	1	0	0
11/29	Tennessee					RESE	RVE,	/COVI	D-19										NACTIVE						1	1	2	0	0	0.0 0.0	0	0	0	0	0
12/06	at Houston	1	0	1	1	0	0.0	0.0	0	0	0	0	0						NACTIVE						3	1	4	0	0	0.0 0.0	0	0	0	0	0
12/13	at Las Vegas	0	0	0	0	0	0.0	0.0	0	0	0	0	0					ON I	NACTIVE	LIST					1	1	2	0	0	0.0 0.0	0	0	0	0	0
12/20	Houston	3	1	4	1	7	1.5	9.5	0	0	0	2	0	0	0	0	0	0	0.0 0.0	0	0	0	0	0	0	1	1	0	0	0.0 0.0	0	0	0	0	0
12/27	at Pittsburgh	1	2	3	0	0	0.0	0.0	0	0	0	0	0	0	0	0	0		0.0 0.0	0	0	0	0	0	2	0	2	0	0	0.0 0.0	0	0	0	0	0
01/03	Jacksonville	0	1	1	0	0	0.0	0.0	0	0	0	1	0					ON I	NACTIVE	LIST					5	0	5	1	2	0.0 0.0	0	0	0	0	0
TOTAL	.S	20	13	33	9	42	7.5	43.5	0	0	0	10	0	2	2	4	0	0	0.0 0.0	0	0	0	0	0	35	7	42	3	7	0.0 0.0	2	0	1	0	6

					DE	FOR	EST	BUC	KN	ER								L	J. CARR	IE									(AI	ЛER	10	I CI	INE				
DATE	OPP.	S	Α	TK	TFL	TFLY	SK	SKY	INT	FR	FF	PR I	PD	S	Α	TK	TFL	TFLY	SK SKY	INT	FR	FF	PR	PD	S	Α	TK	TFL						FR	FF	PR	PD
09/13	at Jacksonville	4	2	6	1	2	0.0	0.0	0	0	0	0	0	0	0	0	0	0	0.0 0.0	0	0	0	0	0					PR	4 <i>CTI</i>	CE	SQU	IAD				Т
09/20	Minnesota	1	2	3	1	5	1.5	9.0	0	0	0	4	0	1	0	1	0	0	0.0 0.0	1	0	0	0	2					PR	4 <i>CTI</i>	CE	SQU	IAD				
09/27	N.Y. Jets	4	2	6	0	0	0.0	0.0	0	0	0	1	0	2	1	3	0	0	0.0 0.0	1	0	0	0	1					PR	4 <i>CTI</i>	CE	SQU	IAD				
10/04	at Chicago	1	2	3	0	0	0.0	0.0	0	0	0	3	1				_	ON I	NACTIVE	LIST	_		_							4 <i>CTI</i>							
10/11	at Cleveland	3	2	5	0	0	0.0	0.0	0	0	0	1	0	0	0	0	0	0	0.0 0.0	0	0	0	0	0					PR	4 <i>CTI</i>	CE	SQU	IAD				
10/18	Cincinnati	4	1	5	2	8	1.0	8.0	0	0	0	4	0	1	0	1	0	0	0.0 0.0	0	0	0	0	0					PR	4 <i>CTI</i>	CE	SQU	IAD				
11/01	at Detroit	0	1	1	0	0	0.0	0.0	0	0	0	0	0	0	0	0	0	0	0.0 0.0	0	0	0	0	1						4 <i>CTI</i>							
11/08	Baltimore	2	3	5	0	0	0.0	0.0	0	0	1	0	0	1	0	1	0	0	0.0 0.0	0	0	0	0	0					PR	4 <i>CTI</i>	CE	SQU	IAD				
11/12	at Tennessee	3	2	5	0	0	0.0	0.0	0	0	0	3	0	0	1	1	0	0	0.0 0.0	0	0	0	0	2					PR	4 <i>CTI</i>	CE	SQU	IAD				
11/22	Green Bay	1	0	1	0	0	0.0	0.0	0	1	0	0	0	0	0	0	0	0	0.0 0.0	0	0	0	0	0					PR	4 <i>CTI</i>	CE	SQU	IAD				
11/29	Tennessee					RESE	RVE/	COVII	D-19					2	0	2	0	0	0.0 0.0	0	0	0	0	0	1	1	2	0	0			0.0		0	0	0	0
12/06	at Houston	4	0	4	2	8	2.0	8.0	0	0	0	3	0	1	0	1	0	0	0.0 0.0	0	0	0	0	1						4 <i>CTI</i>							
12/13	at Las Vegas	3	1	4	0	0		0.0	0	0	0	1	0	2	1	3	1	2	0.0 0.0	0	0	0	0	0						4 <i>CTI</i>							
12/20	Houston	3	1	4	2	12	3.0	19.0	0	0	1	4	0	2	1	3	0	0	0.0 0.0	0	0	0	0	0						4 <i>CTI</i>							
12/27	at Pittsburgh	1	1	2	0	0	0.0	0.0	0	0	0	0	1	4	2	6	0	0	0.0 0.0	0	0	0	0	1						4 <i>CTI</i>							
01/03	Jacksonville	3	1	4	2	14	2.0	14.0	0	0	0	2	1	5	0	5	0	0	0.0 0.0	0	1	0	0	0					PR	4 <i>CTI</i>	CE	SQU	IAD				
TOTAL	.S	37	21	58	10	49	9.5	58.0	0	1	2	26	3	21	6	27	1	2	0.0 0.0	2	1	0	0	8	1	1	2	0	0	0.	.0	0.0	0	0	0	0	0

						SHI	ELI	ON	D/	١Y								;	ZAIR	E FRAN	KLI	N								MAI	JK I	HOC	KER				
DATE	OPP.	S	Α	TK							FR	FF	PR	PD	S	Α	TK	TFL	TFLY	SK SKY	IN	r FF	FF	PF	PD	S	Α	TK	TFL	TFLY	SK	SKY	/ INT	FR	FF	PR	PD
09/13	at Jacksonville					INJL	JRE	D RE	SÉF	?VE					0	0	0	0	0	0.0 0.0	0	0	0	0	0	3	2	5	0	0	0.0	0.0	0	0	0	0	0
09/20	Minnesota					INJL									0	0	0	0	0	0.0 0.0	0	0	0	0	0	2	0	2	0			0.0		0	0	0	0
09/27	N.Y. Jets					INJL									1	0	1	0	0	0.0 0.0	0	0	0	0	0								ERVE				
10/04	at Chicago					INJL	JRE	D RE	SEF	?VE					0	0	0	0	0	0.0 0.0	0	0	0	0	0								SERVE				П
10/11	at Cleveland					INJL	JRE	D RE	SEF	?VE					4	3	7	0	0	0.0 0.0	0	0	0	O	0	П				INJL	IRED	RES	SERVE				П
10/18	Cincinnati	1	0	1	0	0	0.	0 0.	0	0	0	0	0	0	0	0	0	0	0	0.0 0.0	0	0	0	0	0								ERVE				П
11/01	at Detroit	0	0	0	0	0	0.	0 0.	0	0	0	0	0	1	0	0	0	0	0	0.0 0.0	0	0	0	0	0					INJU	IRED	RES	SERVE				П
11/08	Baltimore	0	0	0	0	0	0.	0 0.	0	0	0	0	0	0	0	0	0	0	0	0.0 0.0	0	0	0	O	0	П				INJL	IRED	RES	SERVE				П
11/12	at Tennessee	0	1	1	0	0	0.	0 0.	0	0	0	0	0	0	0	0	0	0	0	0.0 0.0	0	0	0	0	0	П				INJL	IRED	RES	ERVE				П
11/22	Green Bay							N RC							0	0	0	0	0	0.0 0.0	0	0	0	0	0								SERVE				
11/29	Tennessee							N RC							2	0	2	0	0	0.0 0.0	0	0	0	0	0	П				INJL	IRED	RES	SERVE				П
12/06	at Houston					NO	ΤO	N RC	ST	ER					0	0	0	0	0	0.0 0.0	0	0	0	0	0	П				INJL	IRED	RES	ERVE				П
12/13	at Las Vegas							N RC							0	0	0	0	0	0.0 0.0	0	0	0	0	0								SERVE				
12/20	Houston							N RC							0	0	0	0	0	0.0 0.0	0	0	0	0	0								SERVE				П
12/27	at Pittsburgh							N RO							0	0	0	0	0	0.0 0.0	0	0	0	0	0								SERVE				
01/03	Jacksonville					NO	ΤO	N RO	ST	ER					0	0	0	0	0	0.0 0.0	0	0	0	0	0	Γ				INJL	IRED	RES	SERVE				
TOTAL	S	1	1	2	0	0	0.	0 0.	0	0	0	0	0	1	7	3	10	0	0	0.0 0.0	0	0	0	0	0	5	2	7	0	0	0.0	0.0	0	0	0	0	0

					J	UST	IN	HOUS	TOI	V							П	DARI	US I	EON	ARI	D								TYO	UAN I	ΕW	VIS				П
DATE	OPP.	S	Α	TK	TFL	TFLY	SK	SKY	INT	FR	FF	PR	PD	S	Α	TK	TFL	TFLY	SK	SKY	INT	FR	FF	PR	PD	S	Α	TK	TFL	TFLY	SK SI	CΥ	INT	FR	FF	PR F	D
09/13	at Jacksonville	2	0	2	1	8	1.0	8.0	0	0	0	1	0	5	5	10	0	0	0.0	0.0	0	0	0	0	0	0	0	0	0	0	0.0 0	.0	0	0	0	0	0
09/20	Minnesota	1	1	2	0	0	0.5	4.0	0	0	0	1	0	5	1	6	1	2	0.0	0.0	0	0	0	0	1	1	1	2	1	5	1.0 5	.0	0	0	0	1	0
09/27	N.Y. Jets	1	0	1	1	6	1.0	6.0	0	0	0	1	0	6	4	10	1	1	0.0	0.0	0	0	0	0	1	0	0	0	0	0	0.0 0	.0	0	0	0	0	0
10/04	at Chicago	3	1	4	2	11	1.0	8.0	0	0	0	2	0	1	0	1	0	0	0.0	0.0	0	0	0	0	0	0	0	0	0	0	0.0 0	.0	0	0	0	0	0
10/11	at Cleveland	0	1	1	0	0	0.0	0.0	0	0	0	1	0						İΝΑ	TIVE						0	0	0	0	0	0.0 0	.0	0	0	0	0	0
10/18	Cincinnati	0	0	0	0	0	0.0	0.0	0	0	0	0	0					ON.	INAC	TIVE I	IST					2	3	5	1	1	0.5 2	.5	0	0	0	1	0
11/01	at Detroit	1	0	1	0	0	0.0	0.0	0	1	0	0	0	7	2	9	1	2	1.0	15.0	0	0	1	1	0	3	0	3	2	10	2.0 10	0.0	0	0	0	2	1
11/08	Baltimore	0	0	0	0	0	0.0	0.0	0	0	0	0	0	13	2	15	1	0	0.0	0.0	0	1	0	0	0	0	0	0	0	0	0.0 0	.0	0	0	0	0	0
11/12	at Tennessee	0	0	0	0	0	0.0	0.0	0	0	0	1	0	3	6	9	0	0	0.0	0.0	0	0	0	0	0	3	0	3	2	2	0.0 0	.0	0	0	0	0	0
11/22	Green Bay	2	1	3	1	10	1.0	10.0	0	0	0	1	0	4	2	6	0	0	0.0	0.0	0	1	0	0	1	3	0	3	0	0	0.0 0	.0	0	0	0	0	0
11/29	Tennessee	2	0	2	0	0	0.0	0.0	0	0	0	0	0	9	5	14	1	1	1.0	1.0	0	0	0	1	1	5	0	5	1	0	0.0 0	.0	0	0	0	0	1
12/06	at Houston	4	0	4	2	8	3.0	25.0	0	0	1	3	0	4	2	6	0	0	0.0	0.0	0	0	0	0	1	0	0	0	0	0	0.0 0	.0	0	0	0	1	ŌΠ
12/13	at Las Vegas	0	1	1	0	0	0.0	0.0	0	0	0	0	0	8	3	11	1	3	0.0	0.0	0	0	0	0	0	1	0	1	1	3	0.0 0	.0	0	0	0	0	o
12/20	Houston	1	0	1	0	0	0.0	0.0	0	1	0	0	0	9	6	15	0	0	0.0	0.0	0	0	1	0	0	0	1	1	0	0	0.5 2	.5	0	0	0	1	0
12/27	at Pittsburgh	1	0	1	1	0	0.0	0.0	0	0	0	0	0	4	6	10	1	1	0.0	0.0	0	0	0	0	0	1	0	1	0	0	0.0 0	.0	0	0	0	0	0
01/03	Jacksonville	1	1	2	0	0	0.5	3.5	0	0	0	1	0	8	2	10	0	0	1.0	5.0	0	0	1	1	2	0	0	0	0	0	0.0 0	.0	0	0	0	0	0
TOTAL	S	19	6	25	8	43	8.0	64.5	0	2	1	12	0	86	46	132	7	10	3.0	21.0	0	2	3	3	7	19	5	24	8	21	4.0 20	.0	0	0	0	6	2

INDIVIDUAL DEFENSIVE GAME-BY-GAME



						CAS	SIU	S M	ARS	Н		_						KEN	NY	M00	REI	ī						Α	L-Q	UAD	IN MUH	ΑN	IMA	D		
DATE	OPP.	S	Α	TK	TFL	TFLY	/ SI	SKY	IN	T FR	FF	PR	PD	S	Α	TK	TFL	TFL	/ S	K SKY	INT	FR	FF	PR	PD	S	Α	TK	TFL	TFLY	SK SKY	IN	r FR	FF	PR I	D
09/13	at Jacksonville						Ja	guars						2	0	2	0	0	0.	0.0	0	0	0	0	1	0	0	0	0	0	0.0 0.0	0	0	0	0	0
09/20	Minnesota						Jaį	guars						4	1	5	0	0	0.	0.0	1	0	0	0	2	0	0	0	0	0	0.0 0.0	0	0	0	1	0
09/27	N.Y. Jets						Jaį	guars						2	0	2	1	11	1.	0 11.0	0	0	0	1	0	0	0	0	0	0	0.0 0.0	0	0	0	2	0
10/04	at Chicago						Ja	guars						5	0	5	0	0	0.	0.0	0	0	0	0	0	1	0	1	0	0	0.0 0.0	0	0	0	0	0
10/11	at Cleveland						Ja	guars						2	2	4	0	0	0.	0.0	0	0	0	0	0	2	1	3	0	0	1.0 4.0	0	0	1	1	0
10/18	Cincinnati						Ja	guars						7	1	8	1	6	0.	0.0	0	0	0	0	2	1	0	1	0	0	0.0 0.0	0	0	0	0	0
11/01	at Detroit					PRA	CTI	CE SO	UAL)				3	0	3	0	0	0.	0.0	1	0	0	1	2	1	1	2	0	0	0.0 0.0	0	0	0	0	0
11/08	Baltimore					PRA	CTI	CE SO	UAL)				3	0	3	0	0	0.	0.0	0	0	0	0	0	4	0	4	2	15	1.0 13.0	0	0	0	1	0
11/12	at Tennessee	1	0	1	0	0	0.0	0.0	0	0	0	0	0	0	0	0	0	0	0.	0.0	0	0	0	0	0	0	0	0	0	0	0.0 0.0	0	0	0	0	0
11/22	Green Bay	0	0	0	0	0	0.0	0.0	0	0	0	0	0	10	0	10	0	0	0.	0.0	0	0	0	0	0	1	0	1	0	0	0.0 0.0	0	0	0	0	0
11/29	Tennessee	2	0	2	0	0	0.0	0.0	0	0	0	0	0	3	0	3	0	0	0.	0.0	0	0	0	0	0	3	2	5	0	0	0.0 0.0	0	0	0	0	0
12/06	at Houston					PRA	CTI	CE SO	ŨAL)		_		6	2	8	0	0	0.	0.0	1	0	0	0	3	1	0	1	0	0	0.0 0.0	0	0	0	0	0
12/13	at Las Vegas							I ROS						5	0	5	0	0	0.	0.0	1	0	1	0	1	1	0	1	0	0	0.0 0.0	0	0	0	0	0
12/20	Houston							I ROS						6	1	7	1	2	0.	0.0	0	0	0	0	0	2	0	2	0	0	0.0 0.0	0	0	0	1	0
12/27	at Pittsburgh							I ROS						4	2	6	0	0	0.	0.0	0	0	0	0	1	0	0	0	0	0	0.0 0.0	0	0	0	0	0
01/03	Jacksonville					NO	T OI	I ROS	TER					5	3	8	1	1	1.	0.0	0	0	0	1	1	2	0	2	0	0	0.0 0.0	0	0	0	0	0
TOTAL	S	3	0	3	0	0	0.0	0.0	0	0	0	0	0	67	12	79	4	20	2.	0 11.0	4	0	1	3	13	19	4	23	2	15	2.0 17.0	0	0	1	6	0

_		_				050								_			-			251/	_				_			٠.		ED DUI0	D.F.	_		
					_			E OD											BY OKE				_							ER RHO				
DATE	OPP.	S	Α	TK	TFL	TFLY		(SKY	INT	FR	FF	PR	PD	S	Α	TK	TFL	TFLY	SK SKY	INT	FR	FF	PR	PD	s	Α	TK	TFL	TFLY	SK SKY	INT	FR	FF	PR PD
09/13	at Jacksonville	0	0	0	0	0	0.0	0.0	0	0	0	0	0	1	0	1	0	0	0.0 0.0	0	0	0	0	0	2	0	2	0	0	0.0 0.0	0	0	0	0 0
09/20	Minnesota	0	0	0	0	0	0.0	0.0	0	0	0	0	0	2	1	3	0	0	0.0 0.0	0	0	0	0	0	0	0	0	0	0	0.0 0.0	0	0	0	0 1
09/27	N.Y. Jets	0	0	0	0	0	0.0	0.0	0	0	0	0	0	3	1	4	0	0	0.0 0.0	0	0	0	0	0	1	0	1	0	0	0.0 0.0	2	0	0	0 2
10/04	at Chicago	0	0	0	0	0	0.0	0.0	0	0	0	0	0	6	2	8	1	1	0.0 0.0	0	0	0	0	0	3	0	3	0	0	0.0 0.0	0	0	0	0 2
10/11	at Cleveland	0	0	0	0	0	0.0	0.0	0	0	0	0	0	8	2	10	0	0	0.0 0.0	1	0	0	0	1	1	2	3	0	0	0.0 0.0	0	0	0	0 0
10/18	Cincinnati	0	0	0	0	0	0.0	0.0	0	0	0	0	0	5	2	7	0	0	0.0 0.0	0	0	0	0	2	3	0	3	0	0	0.0 0.0	0	0	0	0 3
11/01	at Detroit	0	0	0	0	0	0.0	0.0	0	0	0	0	0	6	1	7	2	6	0.0 0.0	0	0	0	1	0	3	0	3	0	0	0.0 0.0	0	0	0	0 0
11/08	Baltimore	0	1	1	0	0	0.0	0.0	0	0	0	0	0	7	2	9	1	1	0.0 0.0	0	1	0	0	0	2	1	3	0	0	0.0 0.0	0	0	0	0 1
11/12	at Tennessee	0	0	0	0	0	0.0	0.0	0	0	0	0	0	3	1	4	0	0	0.0 0.0	0	0	0	0	1	2	1	3	0	0	0.0 0.0	0	0	0	0 1
11/22	Green Bay	0	0	0	0	0	0.0	0.0	0	0	0	0	0	1	0	1	0		0.0 0.0	0	0	0	0	0	1	0	1	0	0	0.0 0.0	0	0	0	0 0
11/29	Tennessee	0	0	0	0	0	0.0	0.0	0	0	0	0	0						INACTIVE						1	0	1	0	0	0.0 0.0	0	0	0	0 0
12/06	at Houston	0	0	0	0	0	0.0	0.0	0	0	0	0	0						INACTIVE						2	1	3	0	0	0.0 0.0	0	0	0	0 1
12/13	at Las Vegas	0	0	0	0	0	0.0	0.0	0	0	0	0	0	5	1	6	0	0	0.0 0.0	0	0	0	0	1	1	0	1	0	0	0.0 0.0	0	0	0	0 0
12/20	Houston	0	0	0	0	0	0.0	0.0	0	0	0	0	0	5	1	6	0	0	0.0 0.0	0	1	0	0	1	7	0	7	0	0	0.0 0.0	0	0	0	0 0
12/27	at Pittsburgh	0	0	0	0	0	0.0	0.0	0	0	0	0	0	3	0	3	0	0	0.0 0.0	0	0	0	0	0	3	2	5	0	0	0.0 0.0	0	0	0	0 1
01/03	Jacksonville	0	0	0	0	0	0.0	0.0	0	0	0	0	0	2	1	3	0	0	0.0 0.0	0	0	0	0	0	3	0	3	0	0	0.0 0.0	0	0	0	0 0
TOTAL	.S	0	1	1	0	0	0.0	0.0	0	0	0	0	0	57	15	72	4	8	0.0 0.0	1	2	0	1	6	35	7	42	0	0	0.0 0.0	2	0	0	0 12

						ISAL	ΑH	RODG	ER	S							TA۱	/LOF	STALL	WO	RTH	1						G	ROV	ER STEV	VAI	RT		
DATE	OPP.	S	Α	TK	TFL	. TFL	Y 8	SK SKY	INT	FR	FF	PR	PD	S	Α	TK	TFL	TFLY	SK SKY	INT	FR	FF	PR	PD	S	Α	TK	TFL	TFLY	SK SKY	INT	FR	FF	PR PD
09/13	at Jacksonville	0	0	0	0	0	0	0.0 0.0	0	0	0	0	0	0	0	0	0	0	0.0 0.0	0	0	0	0	0	3	1	4	0	0	0.0 0.0	0	0	0	0 0
09/20	Minnesota	1	0	1	0	0	0	0.0 0.0	0	0	0	0	0	2	0	2	0	0	0.0 0.0	0	0	0	0	0	2	0	2	0	0	0.0 0.0	0	0	0	0 0
09/27	N.Y. Jets	1	0	1	0	0	C	0.0 0.0	0	0	0	0	0	0	0	0	0	0	0.0 0.0	0	0	0	0	0	3	0	3	1	1	0.0 0.0	0	0	0	0 0
10/04	at Chicago	1	0	1	0	0	0	0.0 0.0	0	0	0	0	0	0	1	1	0	0	0.0 0.0	0	0	0	0	0	1	2	3	0	0	0.0 0.0	0	0	0	0 0
10/11	at Cleveland	0	0	0	0	0	0	0.0 0.0	0	0	0	0	0	0	0	0	0	0	0.0 0.0	0	0	0	0	0	4	2	6	0	0	0.0 0.0	0	0	0	0 0
10/18	Cincinnati	0	0	0	0	0	0	0.0 0.0	0	0	0	0	0	0	1	1	0	0	0.5 2.5	0	0	0	1	0	4	1	5	0	0	0.0 0.0	0	0	0	0 0
11/01	at Detroit	0	0	0	0	0	C	0.0 0.0	0	0	0	0	0	0	0	0	0	0	0.0 0.0	0	0	0	0	0	1	1	2	0	0	0.0 0.0	0	0	0	0 0
11/08	Baltimore	0	0	0	0	0	C	0.0 0.0	0	0	0	0	0	1	0	1	1	2	0.0 0.0	0	0	0	0	0	3	1	4	2	1	0.0 0.0	0	0	0	0 1
11/12	at Tennessee	1	0	1	0	0	0	0.0 0.0	0	0	0	0	0	0	1	1	0	0	0.0 0.0	0	0	0	0	0	3	2	5	1	1	0.0 0.0	0	0	0	0 0
11/22	Green Bay					ON		ACTIVE I	LIST					0	0	0	0	0	0.0 0.0	0	0	0	0	0	1	1	2	0	0	0.0 0.0	0	0	0	0 0
11/29	Tennessee						IN	ACTIVE						2	2	4	0	0	0.0 0.0	0	0	0	0	0	3	1	4	0	0	0.0 0.0	0	0	0	0 0
12/06	at Houston	0	0	0	0	0	C	0.0 0.0	0	0	0	0	0	0	1	1	0	0	0.0 0.0	0	0	0	0	0	3	0	3	0	0	0.0 0.0	0	0	0	1 0
12/13	at Las Vegas	0	1	1	0	0	0	0.0 0.0	0	0	0	0	0	0	0	0	0	0	0.0 0.0	0	1	0	0	0	2	0	2	0	0	0.0 0.0	0	0	0	1 0
12/20	Houston	0	0	0	0	0		0.0 0.0	0	0	0	0	0	0	1	1	0	0	0.0 0.0	0	0	0	0	0	1	0	1	0	0	0.0 0.0	0	0	0	0 0
12/27	at Pittsburgh					ON	IN	ACTIVE I	IST					0	0	0	0	0	0.0 0.0	0	0	0	0	0	2	0	2	1	1	0.0 0.0	0	0	0	1 0
01/03	Jacksonville	0	0	0	0	0	0	0.0 0.0	0	0	0	0	0	0	0	0	0	0	0.0 0.0	0	0	0	0	0	4	1	5	1	2	0.5 3.5	0	0	0	2 0
TOTAL	S	4	1	5	0	0	0	0.0 0.0	0	0	0	0	0	5	7	12	1	2	0.5 2.5	0	1	0	1	0	40	13	53	6	6	0.5 3.5	0	0	0	5 1

		KEMOKO TURAY								ANTHONY WALKER										KHARI WILLIS																	
DATE	OPP.	S	Α	TK	TFL			SKY		FR	FF	PR	PD	S	Α	TK	TFL	TFLY	SK	SKY	INT	FR	FF	PR	PD	S	Α	TK	TFL	TFLY	/ S	K SKY	INT	FR	FF	PR	PD
09/13	at Jacksonville					RE.	SER	VED/F	UP					5	2	7	0	0	0.0	0.0	0	0	0	0	0	1	2	3	1	6	1	.0 6.0	0	0	0	1	0
09/20	Minnesota	RESERVED/PUP 1										1	0	1	0	0	0.0	0.0	0	0	0	0	0	3	0	3	0	0	0	.0 0.0	1	0	0	0	1		
09/27	N.Y. Jets	RESERVED/PUP									5	1	6	0	0	0.0	0.0	0	0	0	1	0	6	2	8	0	0	0	.0 0.0	0	0	0	0	0			
10/04	at Chicago	RESERVED/PUP									9	2	11	0	0	0.0	0.0	0	0	0	0	0	3	0	3	0	0	0	.0 0.0	0	0	0	0	0			
10/11	at Cleveland	RESERVED/PUP									5	2	7	1	0	0.0	0.0	1	0	0	0	2	0	3	3	0	0	0	.0 0.0	0	0	0	0	0			
10/18	Cincinnati	RESERVED/PUP									7	0	7	0	0	0.0	0.0	0	0	0	0	0	10	0	10	0	0	0	.0 0.0	0	0	0	0	1			
11/01	at Detroit	RESERVED/PUP									1	0	1	1	3	0.0	0.0	0	0	0	0	0	4	2	6	1	2	0	.0 0.0	0	0	0	1	0			
11/08	Baltimore	RESERVED/PUP									5	2	7	0	0	0.0	0.0	0	0	0	0	1	8	1	9	0	0	0	.0 0.0	0	0	0	0	0			
11/12	at Tennessee	RESERVED/PUP								2	3	5	0	0	0.0	0.0	0	0	0	0	0	5	3	8	0	0	0	.0 0.0	0	0	0	0	0				
11/22	Green Bay	0	0	0	0	0	0.0	0.0	0	0	0	0	0	2	0	2	0	0	0.0	0.0	0	0	0	0	0	3	1	4	0	0	0	.0 0.0	0	0	0	0	0
11/29	Tennessee	0	0	0	0	0	0.0	0.0	0	0	0	0	0	3	3	6	0	0	0.0	0.0	0	0	0	0	0	4	1	5	0	0	0	.0 0.0	0	0	0	1	1
12/06	at Houston	1	1	2	0	0	0.0	0.0	0	0	0	0	0	6	4	10	0	0	0.0	0.0	0	1	0	0	1				_		IN.	<i>ACTIVE</i>	_			_	
12/13	at Las Vegas	1	0	1	0	0	0.0	0.0	0	0	0	0	0	3	5	8	0	0	0.0	0.0	0	0	0	0	0	5	1	6	0	0	0	.0 0.0	1	0	0	0	2
12/20	Houston	0	0	0	0	0	0.0	0.0	0	0	0	0	0	5	1	6	0	0	0.0	0.0	0	0	0	0	0	8	1	9	0	0	0	.0 0.0	0	0	1	0	0
12/27	at Pittsburgh	0	0	0	0	0	0.0	0.0	0	0	0	0	0	2	1	3	0	0	0.0	0.0	0	0	0	0	0	3	2	5	1	9		.0 9.0	0	0	0	1	1
01/03	Jacksonville	1	0	1	1	5	1.0	5.0	0	0	0	3	0	3	1	4	0	0	0.0	0.0	0	0	0	0	1				_	ON	ĺΝΑ	CTIVE	LIST			_	П
TOTAL	S	3	1	4	1	5	1.0	5.0	0	0	0	3	0	64	27	91	2	3	0.0	0.0	1	1	0	1	5	63	19	82	3	17	2	.0 15.0	2	0	1	4	6

INDIVIDUAL DEFENSIVE GAME-BY-GAME



		TAVON WILSON									ROB WINDSOR									ROCK YA-SIN																
						TFL												FL											TFL							
DATE	OPP.	S	Α	TK	TFL	Υ	SK	SKY	INT	FR	FF	PR	PD	S	Α	TK	TFL		SK SKY			FF	PR I	PD	S	Α .	TK	TFL	Υ	SK	SKY	INT	FR	FF	PR I	PD
09/13	at Jacksonville	0	0	0	0	0	0.0	0.0	0	0	0	0	0						CTICE SC						3	1	4	0				0	0	0	0	0
09/20	Minnesota	0	0	0	0	0	0.0	0.0	0	0	0	0	0						CTICE SC												TIVE					П
09/27	N.Y. Jets	4	0	4	2	6	0.0	0.0	0	0	0	0	1	PRACTICE SQUAD											ON INACTIVE LIST											
10/04	at Chicago	0	0	0	0	0	0.0	0.0	0	0	0	0	0						CTICE SC						1	0	1	0	0	0.0		0	0	0	0	1
10/11	at Cleveland	1	0	1	0	0	0.0	0.0	0	0	0	0	0						CTICE SC						6	2	8	0	0	0.0	0.0	0	0	0	0	1
10/18	Cincinnati	0	0	0	0	0	0.0	0.0	0	0	0	0	0						CTICE SC						6	0	6	0	0	0.0	0.0	0	0	1	0	2
11/01	at Detroit	0	0	0	0	0	0.0	0.0	0	0	0	0	0						CTICE SC						1	1	2	0	0	0.0	0.0	0	0	0	0	0
11/08	Baltimore	ON INACTIVE LIST								PRACTICE SQUAD							П	2	0	2	0	0	0.0	0.0	0	0	0	0	0							
11/12	at Tennessee	1	0	1	0	0	0.0	0.0	0	0	0	0	0				P	RAI	CTICE SC	UAL)				3	1	4	0	0	0.0	0.0	0	0	0	0	0
11/22	Green Bay	0	0	0	0	0	0.0	0.0	0	0	0	0	0	1	0	1	0	0	0.0 0.0	0	0	0	0	0	3	1	4	0	0	0.0	0.0	1	0	0	0	1
11/29	Tennessee	1	0	1	0	0	0.0	0.0	0	0	0	0	0	1	0	1	0	0	0.0 0.0	0	0	0	0	0	2	1	3	0	0	0.0	0.0	0	0	0	0	ō
12/06	at Houston	3	1	4	0	0	0.0	0.0	0	0	0	0	0				F	RAI	CTICE SC	ÜAL)		•	П	2	0	2	0	0	0.0	0.0	0	0	0	0	0
12/13	at Las Vegas	1	2	3	0	0	0.0	0.0	0	0	0	0	0				P	RAI	CTICE SC	UAL)				4	0	4	0	0	0.0	0.0	0	0	0	0	1
12/20	Houston	0	0	0	0	0	0.0	0.0	0	0	0	0	0				F	RAI	CTICE SC	UAL)				0	0	0	0	0	0.0	0.0	0	0	0	0	0
12/27	at Pittsburgh	2	0	2	0	0	0.0	0.0	0	0	0	0	0				RI	ESE	RVE/COL	(ID-1	9				2	2	4	0	0	0.0	0.0	0	0	0	0	1
01/03	Jacksonville	4	0	4	0	0	0.0	0.0	0	0	0	0	0				P	RAI	CTICE SC	UAL)								ON	İΝΑC	TIVE	LIST				П
TOTAL	S	17	3	20	2	6	0.0	0.0	0	0	0	0	1	2	0	2	0	0	0.0 0.0	0	0	0	0	0	35	9	44	0	0	0.0	0.0	1	0	1	0	7

2020 REGULAR SEASON STANDINGS



FINAL 2020 REGULAR SEASON STATISTICS

AMERIC	CAN	F00 ⁻	TBA	LL CO	NFERE	NCE	NATIONAL FOOTBALL CONFERENCE												
AFC EAST	W	L	Т	PCT	PF	PA	NFC EAST	W	L	T	PCT	PF	PA						
z - Buffalo	13	3	0	.813	501	375	z - Washington	7	9	0	.438	335	329						
Miami	10	6	0	.625	404	338	N.Y. Giants	6	10	0	.375	280	357						
New England	7	9	0	.438	326	353	Dallas	6	10	0	.375	395	473						
N.Y. Jets	2	14	0	.125	243	457	Philadelphia	4	11	1	.281	334	418						
AFC NORTH	w	L	Т	PCT	PF	PA	NFC NORTH	w	L	Т	PCT	PF	PA						
z - Pittsburgh	12	4	0	.750	416	312	* - Green Bay	13	3	0	.813	509	369						
x - Baltimore	11	5	0	.688	468	303	x - Chicago	8	8	0	.500	372	370						
x - Cleveland	11	5	0	.688	408	419	Minnesota	7	9	0	.438	430	475						
Cincinnati	4	11	1	.281	311	424	Detroit	5	11	0	.313	377	519						
AFC SOUTH	w	L	Т	PCT	PF	PA	NFC SOUTH	w	L	т	PCT	PF	PA						
z - Tennessee	11	5	0	.688	491	439	z - New Orleans	12	4	0	.750	482	337						
x - Indianapolis	11	5	0	.688	451	362	x - Tampa Bay	11	5	0	.688	492	355						
Houston	4	12	0	.250	384	464	Carolina	5	11	0	.313	350	402						
Jacksonville	1	15	0	.063	306	492	Atlanta	4	12	0	.250	396	414						
AFC WEST	w	L	Т	PCT	PF	PA	NFC WEST	w	L	Т	PCT	PF	PA						
* - Kansas City	14	2	0	.875	473	362	z - Seattle	12	4	0	.750	459	371						
Las Vegas	8	8	0	.500	434	478	x - L.A. Rams	10	6	0	.625	372	296						
L.A. Chargers	7	9	0	.438	384	426	Arizona	8	8	0	.500	410	367						
Denver	5	11	0	.313	323	446	San Francisco	6	10	0	.375	376	390						

- x Clinched Wild Card
- z Clinched Division
- * Clinched Division and Homefield Advantage







INDIANAPOLIS COLTS HISTORY

The roots of the franchise go back to December 28, 1946, when the bankrupt Miami Seahawks of the All-America Football Conference were purchased and relocated to Baltimore by a group headed by Bob Rodenberg. As the result of a contest in Baltimore, won by Charles Evans of Middle River, Md., the team was renamed the "Colts."

On September 7, 1947, wearing green and silver uniforms, the Colts, under Head Coach Cecil Isbell, won their initial AAFC game, 16-7, over the Brooklyn Dodgers. The team concluded its inaugural season before a record Baltimore crowd of 51,583 by Iosing to the New York Yankees, 21-7. The Colts finished with a 2-11-1 record, good for a fourth-place finish in the Eastern Division.

The Colts completed the 1948 season with a 7-8 record, tying the Buffalo Bills for the division title.

The Colts compiled a 1-11 mark in 1949.

The AAFC and NFL merged in 1950, and the Colts joined the NFL.

After posting a 1-11 record for the second consecutive year, the franchise was dissolved by the league on January 18, 1951, because of its failing financial condition.

After two seasons without professional football, NFL Commissioner Bert Bell challenged the franchise in December of 1952 to sell 15,000 season tickets within six weeks in order to re-enter the NFL. That 15,000-ticket quota was reached in four weeks and three days.

On January 23, 1953, under the principal ownership of Carroll Rosenbloom, the NFL's Dallas Texans franchise was moved to Baltimore where, keeping the "Colts" nickname, the Texans team colors of blue and white were inherited.

Before their first NFL season, the "new" Baltimore Colts engineered one of the biggest trades in sports history. In a deal with Cleveland involving 15 players, Baltimore received 10 Browns in exchange for five Colts. Among the players traded to Baltimore were Don Shula, Bert Rechichar, Carl Taseff and Art Spinney. These players helped the Colts open 1953 with a 13-9 upset of Chicago in a game where Rechichar booted a then-NFL record 56-yard field goal.

In 1954, the Colts hired Weeb Ewbank as head coach. Ewbank guided the Colts for nine seasons (the longest tenure of any Colts head coach) and won two conference and NFL championships.

On November 30, 1958, the Colts clinched their first Western Conference title with a 35-27 win over San Francisco before a record home sellout crowd of 57,557. Four weeks later, Baltimore won its first NFL title, downing the New York Giants, 23-17, in the fabled "sudden-death" overtime contest at Yankee Stadium.

The Colts repeated as champion in 1959, clinching their second conference crown after defeating the Giants, 31-16, in Baltimore for the NFL Championship.

In 1963, Shula replaced Ewbank as the team's third head coach since 1953. During 1963, QB-John Unitas led the Colts offense to eight team records and set a then-NFL seasonal mark of 237 completions.

The Colts won a then-club record 11 consecutive games in 1964, en route to clinching their third conference title. That season, WR-Raymond Berry caught his 506th career pass and RB-Lenny Moore scored 20 touchdowns, then both NFL records.



1963 - John Unitas





1953 - Don Shula

1954 - Weeb Ewbank

1953 - Baltimore Colts





1964 - Tom Matte

In 1965, Baltimore tied Green Bay for the conference title. With HB-Tom Matte quarterbacking the club because of injuries to Unitas and Gary Cuozzo, the Colts lost a controversial 13-10 "sudden-death" playoff contest to the Packers.

Under Shula, Baltimore made its first Super Bowl appearance in 1968. The club won the Coastal Division with a 13-1 mark, then defeated Minnesota, 24-14, in the Western Conference Championship game and blanked Cleveland, 34-0, for the NFL Championship. The team faced the American Football League Champion New York Jets in Super Bowl III, losing a 16-7 upset.

In May of 1969, the NFL merged with the AFL and Baltimore, Pittsburgh and Cleveland joined the old AFL teams to form the American Football Conference of the NFL.

As members of the AFC Eastern Division, the Colts won their first AFC game, 16-14, over San Diego on September 20, 1970. After clinching the division title, the Colts topped Cincinnati, 17-0, and Oakland, 27-17, to win the AFC Championship. On January 17, 1971, the Colts defeated Dallas in Super Bowl V, 16-13, on K-Jim O'Brien's 32-yard field goal with five seconds remaining in the game.

In July of 1972, the Colts came under new ownership as Robert Irsay acquired the club from Rosenbloom in exchange for the Los Angeles Rams.

In 1974, two Colts set NFL records as RB-Lydell Mitchell rushed 40 times at the New York Jets and QB-Bert Jones completed 17 consecutive passes versus the Jets. Mitchell led the NFL with 72 receptions. In 1975, Mitchell became the first Colts player with a 1,000-plus yard season, gaining 1,193 yards on 789 rushes.

After a 2-12 record in 1974, Baltimore's fortunes changed with the hiring of Ted Marchibroda as head coach in February of 1975. Marchibroda led the Colts to three consecutive division titles before posting consecutive 5-11 seasons in 1978 and 1979.

Mike McCormack replaced Marchibroda as head coach in January of 1980. The Colts improved to 7-9 in 1980 before recording a 2-14 mark in 1981.

On December 21, 1981, Frank Kush succeeded McCormack as head coach.

After two weeks of action in 1982, a players' strike resulted in the cancellation of seven games, and the NFL played a ninegame schedule. The Colts finished with a record of 0-8-1. Baltimore received the first pick of the 1983 NFL Draft and selected QB-John Elway. Six days later, the Colts traded Elway to Denver for OT-Chris Hinton,

Elway to Denver for OT-Chris Hinton, QB-Mark Herrmann and its firstround pick in 1984.

In 1983, the Colts finished
7-9, forging the biggest
turnaround in NFL
history for a team
that had gone
winless in the
previous season.
Hinton started
at right guard
in the Pro
Bowl. RBs-Curtis
Dickey and Randy

McMillan combined for nearly 2,000 rushing yards as the club led the AFC and ranked second in the NFL.

Professional football came to Indianapolis on March 28, 1984, when Robert Irsay moved the historic NFL franchise from Baltimore to Indianapolis.

Following the 1984 season, Robert Irsay and General Manager Jim Irsay appointed Rod Dowhower as head coach on January 28, 1985. Indianapolis earned a

1960s

1970s



1964 - Lenny Moore




1987 - Eric Dickerson

1968 - Western Conference Championship Game



1970 - Tom Nowatzke



1972 - Robert Irsay



5-11 mark with a club that rushed for a conference-leading 2,439 yards, fifth-best in the NFL. The team's 5.0 yards per carry rushing average marked the first time in a decade an AFC team achieved that feat.

On December 1, 1986, Ron Meyer succeeded Dowhower as head coach. Meyer led the club to the division title in 1987, before falling in the divisional round at Cleveland, 38-21.

RB-Eric Dickerson, acquired in a blockbuster trade on October 31, 1987, won the NFL rushing title in 1988 with 1,659 yards.

Indianapolis earned a 9-7 record in 1988 and an 8-8 mark in 1989, but lost playoff positions on the last weekend of each season.

The Colts were 7-9 in 1990. Meyer earned a 36-35 regular season record before being succeeded by Rick Venturi on October 1, 1991.

Marchibroda returned as head coach on January 28, 1992. He led the Colts to a 9-7 record in 1992, the second time he guided the team to a then NFL-best eight-game one-season turnaround.

The Colts posted a 4-12 record in 1993 and an 8-8 mark in 1994.

The 1995 Colts earned a 9-7 record and gained playoff wins at San Diego and Kansas City before falling, 20-16, at Pittsburgh in the AFC Championship Game.



1995 - AFC Championship Game

Marchibroda's tenure ended on February 9, 1996. His 73 career victories tied Shula for the most in Colts history. Lindy Infante became head coach on February 15, 1996. The Colts were 9-7 in 1996, reaching the playoffs in consecutive seasons for the first time since 1975-77.

Jim Irsay became Owner and Chief Executive Officer in 1997, and Bill Polian was named president on December 22, 1997, one day after the club finished a 3-13 season.

Jim Mora succeeded Infante as head coach on January 12, 1998. The Colts were 3-13 in 1998. RB-Marshall Faulk's 2,227 scrimmage yards set a club seasonal mark, while QB-Peyton Manning (326-of-575 passes for 3,739 yards and 26 touchdowns) set NFL rookie records in every passing category.



1998 - Peyton Manning

At 13-3 in 1999, the Colts produced a then-NFL record 10-game one-season turnaround. The club won 11 straight games, kying then the franchise record achieved in 1964 and 1975-76. Manning, RB-Edgerrin James and WR-Marvin Harrison earned Pro Bowl honors, while K-Mike Vanderjagt won the NFL scoring title. The club earned its first playoff game in Indianapolis, but fell to Tennessee. 19-16.

The Colts were 10-6 in 2000, but lost in overtime at Miami, 23-17, in the Wild Card round. The back-to-back 10-plus-victory seasons were a first for the club since 1976-77. Manning (4,413) and James (1,709, 2,303) won the NFL passing, rushing and scrimmage yards titles.

The Colts were 6-10 in 2001, but Manning (4,131) and Harrison (109) had outstanding yardage and reception seasons. Tony Dungy succeeded Mora as head coach on January 22, 2002.

In 2002, Dungy led the Colts to a 10-6 record before losing in the Wild Card round at the New York Jets, 41-0. Manning became the first NFL player with four consecutive 4,000-plus passing yard seasons, while Harrison set a then-NFL seasonal record with 143 receptions and became the only NFL player with 100-plus receptions in four consecutive seasons.

In 2003, the Colts were 12-4, won the AFC South and advanced to the AFC Championship Game, falling at New England, 24-14. K-Mike Vanderjagt set a then NFL record with 41 consecutive field goals made, including all 37 attempts in 2003.

Dungy led the Colts to a 12-4 mark and the AFC South title in





1983 - Chris Hinton



1987 - Eric Dickerson & Jim Irsay



1994 - Jim Harbaugh



1994 - Marshall Faulk



2004. Manning set NFL seasonal records with 49 touchdown passes (since broken) and a 121.1 rating, while the club set seasonal-bests with 522 points and 6,475 net yards (since broken). The Colts topped Denver, 49-24, in the Wild Card Playoffs before losing at New England, 20-3.

In 2005, Dungy directed the Colts to a 14-2 record, which set the franchise record for seasonal wins. The club became then only the fourth in NFL history to earn a 13-0 start. The Colts fell in the Divisional Playoffs to Pittsburgh, 21-18. Dungy topped 100 career victories, while the Colts passed 400 wins in franchise history.

In 2006, the Colts were 12-4 and captured the fourth world championship in franchise history with a 29-17

win over Chicago in Super Bowl XLI in Miami

Gardens, Fla. The club defeated Chicago after

besting three prior playoffs foes, Kansas City

(23-8), Baltimore (15-6) and New England

with

the Divisional Playoffs to

In 2008, the Colts

were 12-4, extending

their league mark with

six consecutive 12-plus-

San Diego, 28-24.

(38-34).

seasons

23-17.

by a first-year head coach. Manning won an unprecedented fourth AP NFL MVP honor. The club set league marks for most consecutive regular season wins (23, 2008-09) and most regular season decade wins (115, 2000-09). Indianapolis defeated Baltimore, 20-3, and the New York Jets, 30-17, before falling to New Orleans, 31-17, in Super Bowl XLIV in Miami Gardens, Fla.

The Colts were 10-6 in 2010, won the AFC South and tied the NFL mark with a ninth consecutive playoff appearance (Dallas, 1975-83). It was the club's ninth straight season with 10-plus victories. The club fell in the Wild Card Playoffs to the New York Jets, 17-16.

> Following a 2-14 campaign in 2011, Vice Chairman Bill Polian, Vice President & General Manager Chris Polian and Head Coach Jim Caldwell were all relieved of their duties. Jim Irsay and the organization hired Ryan Grigson to serve as the team's new general manager and Chuck Pagano as the team's new head coach.

The 2012 Colts faced one of the most unique years in franchise history. The team quickly experienced adversity when their head coach, Chuck Pagano, was diagnosed with a curable form of leukemia four weeks into the season. The Colts rallied around their ailing head coach and the "CHUCKSTRONG" campaign en route to accomplishing one of their main goals - extending the season for Pagano's return. Offensive Coordinator/Interim Head Coach Bruce Arians guided the team to a 9-3 record in Pagano's absence and clinched a playoff berth with the team's 20-13 victory at Kansas City. In the regular season finale. Pagano returned for the first time since his absence and capitalized the team's goal, defeating the Houston 2000 - Edgerrin James Texans.

In 2007, the Colts were 13-3, won a club-record fifth straight division title and became the first NFL team with five consecutive 12-plus victories. The club fell in victory seasons. The club became the first in NFL history to win at least seven consecutive games in five consecutive seasons. Manning won his third AP NFL MVP award. Indianapolis fell in the Wild Card Playoffs in overtime at San Diego,

Jim Caldwell succeeded Dungy as head coach on January 12, 2009. Dungy finished as the only coach in Colts history to post 10-plus wins and earn playoff appearances in seven straight seasons. In 2009, the club was 14-2 and became only the third team to start a season 14-0. The club extended its records to seven consecutive seasons with 12-plus victories and six years with a winning streak exceeding seven games. Caldwell tied the rookie mark for seasonal victories by an NFL head coach, and he earned the most consecutive wins to open a season and a career





2006 - Super Bowl XLI Championship Ring





Indianapolis fell short in an AFC Wild Card Playoff meeting at Baltimore, who won the ensuing Super Bowl. Although it was a difficult end to the season, the year was filled with highlights. The Colts finished with an 11-5 regular season record and tied the third-largest one-year turnaround in NFL history. Pagano and Arians earned dual Coach of the Year honors from several media outlets while Grigson was named the Executive of the Year from PFW/PFWA and *The Sporting News*. Three players represented the Colts in the Pro Bowl, including Luck, Mathis and Wayne. In his rookie season, Luck led the Colts to the most wins by a No. 1 overall draft pick in NFL history while setting records for the most passing yards (4,374), attempts (627) and 300-yard passing games (six) by a rookie in NFL history.

Indianapolis concluded the 2013 campaign with an 11-5 regular season record, while earning its first AFC South Division title since 2010. The team also won its first playoff game since 2009 after defeating the Kansas City Chiefs in an AFC Wild Card meeting, 45-44, which was the second-largest comeback in NFL postseason history. The Colts tallied a perfect 6-0 division record and became the first NFL team to finish a season with the least amount of turnovers (14) and penalties (66) since 2002. Three players including Mathis, Luck and LS-Matt Overton were named to the Pro Bowl. Mathis led the NFL and set a career-high with 19.5 sacks, earning the inaugural Deacon Jones Award. He also became the franchise all-time sack leader (111.0) en route to Associated Press First Team NFL All-Pro honors.



2013 - Robert Mathis

The Colts finished the 2014 campaign with an 11-5 regular season record, while earning their second consecutive AFC South Division title. The team also won two postseason contests and made it back to the AFC Championship game for the first time since 2009. Indianapolis notched its third consecutive 11-win season in 2014, which made Pagano only the second head coach in NFL history to earn 11 wins in each

of his first three seasons with a team. The Colts recorded a perfect 6-0 division record for the second straight year, marking the first time in franchise history they've accomplished the feat in back-to-back seasons. They also claimed their ninth AFC South title since 2002, which is the second-most division titles of any NFL team during that span. Seven Colts players earned Pro Bowl honors in 2014, including S-Mike Adams, CB-Vontae Davis, Hilton, ILB-D'Qwell Jackson, Luck, P-Pat McAfee and Vinatieri McAfee and Vinatieri also earned Associated Press First Team NFL All-Pro accolades.



2014 - Andrew Luck

In 2015, the Colts finished with an 8-8 record and a winning record in the AFC South Division for the fourth consecutive year. Following a Week 5 victory against the Houston Texans, Indianapolis set an NFL record for the most consecutive wins against a division opponent with 16. QB-Matt Hasselbeck finished with a 5-3 record as a starter, filling in for an injured Andrew Luck. RB-Frank Gore logged the team's highest rushing total dating back to 2007 with 967 yards and Indianapolis' defense finished with five touchdowns, which tied the franchise record for the most in a season (1975 and 1994). The team featured three Pro Bowlers, including Adams, Davis and Hilton who all made their second consecutive appearances. The season was highlighted with a victory against the undefeated and eventual Super Bowl Champion Denver Broncos in a Week 9 contest at Lucas Oil Stadium. Indianapolis' defense limited the Broncos to 35 rushing yards while the Colts offense compiled one of its most impressive offensive performances of the year with 365 net yards.

The Colts finished with an 8-8 record in 2016 and missed the playoffs in back-to-back years for the first time since 1997-98. Hilton led the NFL in receiving yards (1,448) and Gore recorded the team's first 1,000-yard rushing season dating back to 2007 (1,025). Gore also posted two 100-yard rushing contests, which







2015 - T.Y. Hilton



were the first for the Colts since 2012. OLB Erik Walden ranked tied for eighth in the league with a career-high 8.0 sacks. On special teams, Vinatieri set a new NFL record for consecutive field goals made with 44 dating back to the 2015 season and McAfee led the league in punting average (49.3). Mathis concluded his 14-year career for Indianapolis. He finished first in franchise history in sacks (123.0) and sacks in a season (19.5 in 2013) and holds the NFL record for career sack-forced fumbles (47). Hilton and McAfee were both selected to the Pro Bowl. Gore was the recipient of the 2016 Art Rooney Sportsmanship Award. Following the season, the Colts hired Chris Ballard as the team's new general manager.

In 2017, the Colts finished 4-12 and battled injuries throughout the season as 27 players were placed on the team's Injured Reserve List. With Andrew Luck missing the season due to injury, the team turned to second-year QB-Jacoby Brissett, who was acquired via trade with the New England Patriots. Brissett threw for 3,098 yards with 13 touchdowns and seven interceptions. Gore finished with 1,206 yards from scrimmage to extend his NFL record to 12 consecutive seasons with at least 1,200-plus scrimmage yards. Gore also became the fifth all-time leading rusher in NFL history. TE-Jack Doyle had a career year with 80 receptions for 690 yards and four touchdowns en route to his first career Pro Bowl. His reception total ranked as the second-most in franchise single-season history among tight ends. Hilton compiled 966 yards and four touchdowns as he was selected to his fourth consecutive Pro Bowl. Defensively, second-year ILB-Antonio Morrison led the team with 108 tackles while OLB-Jabaal Sheard

paced the team with 5.5 sacks. On special

teams, Vinatieri finished with 109 points. It

marked the 20th time

his

he eclipsed 100-

plus points in a

season which

league record.

P-Rigoberto

Sanchez

ranked fourth

in net punting

average

(42.6) and

was named

extended

the PFWA All-Rookie Team. Following the season, the team parted ways with Pagano and hired Frank Reich to serve as the team's new head coach.

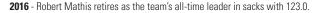
In 2018, the Colts became the third team in NFL history to start a season 1-5 and make the playoffs, finishing the year 10-6. Indianapolis defeated the Houston Texans in an AFC Wild Card Playoff contest before falling to the Kansas City Chiefs in an AFC Divisional Playoff matchup the following week. It was the team's first appearance in the playoffs dating back to 2014. Luck started all 16 games after missing the 2017 season and threw for 4,593 yards and 39 touchdowns. He was voted the NFL's Comeback Player of the Year and was named to the Pro Bowl. Hilton logged his fifth career 1,000-yard receiving season and TE-Eric Ebron caught 13 touchdowns which led all tight ends in the league. Ebron was named to his first career Pro Bowl. RB-Marlon Mack led the team in rushing with 908 yards while adding 10 total touchdowns. The Colts offensive line ranked first in the NFL with the fewest sacks allowed. The unit was led by rookie G/C-Quenton Nelson who was selected to the Pro Bowl and was named a First Team All-Pro. Defensively, rookie LB-Darius Leonard led the league in tackles with 163 while contributing with 7.0 sacks, 12.0 tackles for loss, four forced fumbles, two fumble recoveries, two interceptions and eight passes defensed. He was named a First Team All-Pro and was voted as the NFL's Defensive Rookie of the Year. DT/ DE-Denico Autry led the team with 9.0 sacks and CB-Kenny Moore II led the Colts with three interceptions. Vinatieri totaled 113 points and became the NFL's all-time leading point scorer. Reich was named the AFC Coach of the Year by the NFL 101

Committee and Ballard was named the Executive of the Year by the PFWA.

In 2019, the Colts finished with a 7-9 record. For the second consecutive year, G/C-Quenton Nelson (first team) and LB-Darius Leonard (second team) were selected to the Associated Press NFL All-Pro Team. Nelson, Leonard, TE-Jack Doyle and C-Ryan Kelly were all selected to the Pro Bowl as well. Following Andrew Luck's retirement in August, QB-Jacoby Brissett started 15 games and threw for 2,942 yards and 18 touchdowns for an 88.0 passer rating. RB-Marlon

Mack contributed with his first 1,000-yard rushing season and WRs-T.Y. Hilton and Zach Pascal each recorded five touchdown receptions. Defensively, LB-Anthony Walker led the team in tackles with 123 while free agent signee DE-Justin Houston paced the team in sacks with 11.0.

The Colts finished the 2020 season with an 11-5 record (4-2 in the AFC South) and clinched their second playoff appearance under Head Coach Frank Reich. Indianapolis was one of four







2016 - Frank Gore





2020 - Colts First Team All-Pros

teams to finish in the top 10 in overall defense (eighth) and offense (10th). The Colts tied for the most Associated Press All-Pro selections (six) and the most First Team All-Pro choices (four) as defensive tackle DeForest Buckner (First Team), center Ryan Kelly (Second Team), linebacker Darius Leonard (First Team), guard/center Quenton Nelson (First Team), safety George Odum (First Team) and long snapper Luke Rhodes (Second Team) all earned honors. Additionally, Kelly, Leonard and Nelson were each named to the Pro Bowl. Offensively, the Colts ranked in the top-10 in the NFL in points per game (ninth) as the offensive line tied for the second-fewest sacks allowed. Quarterback Philip Rivers completed 369-of-543 passes for 4,169 yards with 24 touchdowns and 11 interceptions for a 97.0 passer rating. His completion percentage was the second-best mark in single-season franchise history and ranked eighth in the league. Rookie running back Jonathan Taylor compiled 232 carries for 1,169 yards and 11 touchdowns. He became just the fifth rookie in franchise history to register 1,000 rushing yards. Taylor finished third in the NFL in rushing yards and sixth in scrimmage yards (1,468), while leading all rookies in each category. Wide recevier T.Y. Hilton caught 56 passes for a teamhigh 762 yards and five touchdowns. He became the fourth player in franchise history to hit 9,000 career receiving yards (9,360) and the sixth player to reach 9,000 career scrimmage yards (9,415). Defensively, the Colts ranked eighth in the NFL in yards per game, second in rushing yards per game and tied for 10th in points per game. In 2020, Indianapolis tied for fifth in the league with 25 takeaways. Buckner compiled 58 tackles (37 solo), 10.0 tackles for loss, 9.5 sacks, three passes defensed, two forced fumbles and one fumble recovery. He established a single-season franchise record for the most sacks (9.5) by a defensive tackle. Leonard compiled 132 tackles (86 solo), 7.0 tackles for loss, 3.0 sacks, seven passes defensed, three forced fumbles and two fumble recoveries. Since 2000, he became just the fourth player in team history to register 100 tackles in each of their first three seasons in the league. Since 1987, Leonard is just the 10th player in NFL history to reach 400 career tackles in their first three seasons and tied for the second-fastest player to do it (41 games). On special teams, Odum led the NFL with 20 special teams tackles. He tied for the fifth-most special teams tackles by a Colts player in a single season since 1994. Rookie kicker Rodrigo Blankenship converted 32-of-37 field goals and 43-of-45 extra points for 139 points. He established the franchise rookie record for points scored, field goals made and extra points made. Blankenship finished fifth in the NFL in field goals made and total points.

In 66 years of National Football League competition, the Colts have achieved a 557-497-7 record, including four world championships and 21 conference or division titles.





In Memoriam



Robert Irsay March 5, 1923 – January 14, 1997



Harriet P. Irsay *June 9, 1921 – July 11, 2008*



HALL OF FAME COLTS

THREE OR MORE SEASONS AS A MEMBER OF THE COLTS



ART DONOVAN DT 6-3 265 Boston College Colts: 1953-1961, Inducted: 1968

- First Colts Hall of Fame inductee who also played with Baltimore (1950), the New York Yanks (1951) and the Dallas Texans (1952).
- Was All-Pro from 1954-1957 and played in five Pro Bowls.
- . Born on June 5, 1925, in the Bronx, N.Y.
- . Jersey No. 70 retired.
- · Passed away August 4, 2013.



RAYMOND BERRY WR 6-2 187 Southern Methodist Colts: 1955-1967, Inducted: 1973

- Caught 631 passes for 9,275 yards and 68 touchdowns for his career and retired as NFL's all-time receptions leader.
- Was an All-Pro selection, led the NFL in receptions from 1958-1960 and was selected to six Pro Bowls.
- Caught 12 passes for 178 yards in 1958 NFL Championship win over the New York Giants.
- · Member of NFL's 75th Anniversary Team.
- Born on February 27, 1933, in Corpus Christi, Texas.
- Jersey No. 82 retired.



GINO MARCHETTI DE 6-4 245 San Francisco Colts: 1953-1964, 1966, Inducted: 1972

- Acclaimed as greatest defensive end in pro football history during induction to NFL's 50th Anniversary Team in 1969 and named to 75th Anniversary Team.
- Tabbed All-Pro from 1956-1964
- Pro Bowl selection from 1954-1964, missing only the 1959
 Pro Bowl following an ankle injury from the 1958 NFL
 Championship win over the New York Giants.
- · Retired initially prior to 1965 season, but returned in 1966.
- Born on January 2, 1927, in Smithers, W. Va.
- Jersev No. 89 retired.
- · Passed away April 29, 2019.



JIM PARKER G/T 6-3 272 Ohio State Colts: 1957-1967, Inducted: 1973

- Member of the Professional and National Football Foundation Hall of Fame.
- Named to modern all-time All-America collegiate team in 1969
- Was All-Pro and played in the Pro Bowl from 1958-1965 (eight consecutive years).
- Played in 139 consecutive games into 1967 season before retiring.
- · Named to NFL's 75th Anniversary Team.
- Born on April 3, 1934, in Macon, Ga.
- Jersey No. 77 retired.
- Passed away July 18, 2005.



HALL OF FAME COLTS



LENNY MOORE RB/FL 6-1 190 Penn State Colts: 1956-1967, Inducted: 1975

- · Retired ninth all-time with 12,451 all-purpose yards.
- Was club's career leading rusher with 1,069 carries for 5,174 yards and 63 touchdowns rushing.
- Totaled 363 catches for 6,039 yards and 48 touchdowns receiving in 143 career games.
- · Had 678 career points on 113 touchdowns.
- Set NFL records with touchdowns in 18 consecutive games and 11 consecutive games with a rushing touchdown.
- Was 1956 Rookie of the Year and 1964 Comeback Player of the Year (20 touchdowns).
- Was All-Pro from 1958-1961, 1964 and selected to seven Pro Bowls.
- · Born on November 25, 1933, in Reading, Pa.
- · Jersey No. 24 retired.



WEEB EWBANK Head Coach

Colts: 1954-1962, Inducted: 1978

- Led the Colts to World Championships in 1958 and 1959.
- Had 59-52-1 mark in club-record nine seasons as head coach.
- Led New York Jets to Super Bowl III win over Colts to become the only coach to post NFL and AFL Championships.
- · Career mark was 130-129-7 in 20 seasons.
- . Born on May 6, 1907, in Richmond, Ind.
- Passed away November 17, 1998.



JOHN UNITAS QB 6-1 196 Louisville Colts: 1956-1972, Inducted: 1979

- Ended 18-year career as NFL leader for passes attempted (5,186), completed (2,830), yards gained (40,239), most seasons with 3,000-plus yards (three), most games with 300-plus yards (26) and most touchdown passes (290).
- Had 62.9 postseason completion percentage and gained 1,177 yards in championship play.
- Only Colt to serve on 1958, 1959 and 1970 Championship teams.
- NFL records included most consecutive seasons leading NFL in touchdown passes (four) and most consecutive games with a scoring pass (47), one of sport's most remarkable feats.
- In 17 seasons with club, set 22 records.
- Was NFL MVP three times, played in 10 Pro Bowls (a Colts record) and was First Team All-Pro from 1958-1959, 1964, 1965, 1967.
- Member of NFL's 75th Anniversary Team.
- Born on May 7, 1933, in Pittsburgh.
- · Jersey No. 19 retired.
- Passed away September 11, 2002.



TED HENDRICKS LB 6-7 215 Miami (FL)

Colts: 1969-1973, Inducted: 1990

- Retired in 1983 as NFL leader with 215 consecutive games played (70 as Colt).
- Was four-time First Team All-Pro pick who appeared in eight Pro Bowls.
- Was all-conference three times as Colt and eight times for career (1969-1983).
- . Member of Colts' Super Bowl V squad.
- . Member of NFL's 75th Anniversary Team.
- · Had 25 career blocked kicks.
- Born on November 1, 1947, in Guatemala City, Guatemala.



HALL OF FAME COLTS



JOHN MACKEY TE 6-2 224 Syracuse Colts: 1963-1971, Inducted: 1992

- . Was the second Hall of Fame tight end inductee.
- Caught 331 passes for 5,236 yards and 38 touchdowns for Colts.
- · Punishing blocker with speed.
- Was All-Pro from 1966-1968 and selected to five Pro Bowls, the first after his rookie season.
- Had 75-yard touchdown reception in Super Bowl V victory over Dallas.
- . Member of NFL's 50th Anniversary Team.
- Born on September 24, 1941, in Queens borough of New York City.
- Passed away July 6, 2011.



DON SHULA Colts: 1953-1956, Head Coach: 1963-1969, Inducted: 1997

- NFL's winningest head coach (328-156-6, regular season; 347-173-6, overall, 1963-95) and one of the most successful coaches in Colts history (71-23-4 regular season; 73-26-4, overall, 1963-1969).
- Only Colts Hall of Fame inductee to play and be head coach with club.
- Led Colts to winning records throughout tenure and to Super Bowl III.
- Joined Colts from Browns in historic 15-player trade in 1953.
- . Born on January 4, 1930, in Grand River, Ohio.



ERIC DICKERSON RB 6-3 220 Southern Methodist Colts: 1987-1991, Inducted: 1999

- Totaled 1,258 carries for 5,194 yards and 32 touchdowns with Colts.
- . Won NFL rushing title in 1988 with 1,659 yards.
- . Had three 1,000-plus rushing seasons with Colts.
- . Set NFL record with 2,105 rushing yards in 1984.
- · Had 64 career 100-plus rushing games.
- Retired with 2,996 career rushes for 13,259 yards and 90 touchdowns in 146 games.
- · Rushing yards were second in NFL history upon retirement.
- Was All-Pro 1983-1984, 1986-1988 and played in six Pro Bowls.
- Born on September 2, 1960, in Sealy, Texas.



MARSHALL FAULK RB 5-10 211 San Diego State Colts: 1994-1998, Inducted: 2011

- Totaled 1,389 carries for 5,320 yards and 42 rushing touchdowns and 297 receptions for 2,804 yards and nine touchdowns receiving with the Colts.
- Had four 1,000-plus rushing seasons and one 2,000-plus scrimmage yards season with Colts.
- In his career, carried the ball 2,836 times for 12,279 yards and 100 touchdowns while adding 767 catches for 6,875 yards and 36 receiving touchdowns good for 19,154 scrimmage yards in 176 career games.
- Was a First Team All-Pro from 1999-2001 and played in seven Pro Bowls (was rookie MVP).
- · Born on February 26, 1973, in New Orleans.



HALL OF FAME COLTS



BILL POLIAN Colts: President (1998-2010), Vice Chairman (2011), Inducted: 2015

- Spent 32 seasons in the NFL, including 14 with the Colts.

 Was sight division to residuate the control of the colors.
- Won eight division championships, two conference championships and reached the Super Bowl twice with the Colts.
- With the Colts, earned the team's fourth world championship with a victory against Chicago in Super Bowl XLI.
- Along with his tenure in Buffalo, reached the Super Bowl on five occassions between the Bills and Colts.
- Was named The Sporting News Executive of the Year on six occassions, including two with the Colts (1999 and 2009).
- With the Colts, advanced to the postseason 11 times during a 12-year span and posted 10 or more wins in each of those playoff years.
- From 2000-09, the Colts produced 115 regular season wins, which at the time was the most in a decade by any NFL club.
- Born on December 8, 1942, in the Bronx, N.Y.



TONY DUNGY Colts: Head Coach (2002-08), Inducted: 2016

- Logged a career regular season coaching record of 139-69 (.668) and an 85-27 mark (.759) in his seven seasons with the Colts. He is the winningest head coach in Colts history.
- Became the first African American head coach to win the Super Bowl after leading the Colts to a 29-17 victory over the Chicago Bears in Super Bowl XLI.
- Became the third individual to win the Super Bowl as a player and head coach.
- Recorded 10 career 10-win seasons, including seven consecutive with the Colts.
- Made 11 career playoff appearances and set an NFL record for consecutive playoff appearances by a head coach with his 10th-straight in 2008.
- Led the Colts to become the first NFL team with six consecutive 12-win seasons (2003-08).
- Became the first head coach in NFL history to defeat all 32
- Earned six division titles (five AFC South, one NFC Central).
- Assisted the club in earning a previous NFL record for the most regular season wins (115) in a decade by any NFL club (2000, 100).
- Born on October 6, 1955, in Jackson, Mich.



MARVIN HARRISON WR 6-0 185 Syracuse Colts: 1996-2008, Inducted: 2016

- Finished his career with 1,102 receptions for 14,580 yards and 128 touchdowns.
- Upon retirement, ranked second in the NFL in receptions, fourth in receiving yards and fifth in receiving touchdowns.
- Holds Indianapolis career records in receptions, receiving yards, 100-yard games (59) and receiving touchdowns.
- Is Indianapolis' single season record holder for receptions (143 in 2002), receiving yards (1,722 in 2002) and receiving touchdowns (15 in 2001 and 2004).
- Held a previous NFL record for receptions in a season with 143 in 2002.
- Was an eight-time Pro Bowl and Associated Press All-Pro selection.
- A member of the NFL All-Decade Team (2000-09).
- Compiled eight straight years with 1,000-plus receiving yards.
- A member of the Colts Super Bowl XLI championship team.
- Born on August 25, 1972, in Philadelphia, Pa.



GEORGE YOUNG Colts: Scout (1968-69), Coach (1970-74) Inducted: 2020

- Inducted as a member of the Pro Football Hall of Fame's Centennial Class in conjunction with the NFL's celebration of its 100th season.
- Got his start in the league with the Colts in 1968 as a scout for then-head coach Don Shula.
- Was named the offensive line coach for the Colts in 1970 as the team defeated the Dallas Cowboys in Super Bowl V.
- Served as the Colts offensive coordinator in 1973 and was in the position for two seasons.
- Was the director of pro scouting for the Dolphins from 1975-79 and then served as the general manager of the New York Giants for 19 seasons from 1979-1997.
- · Was named the NFL's Executive of the Year five times.
- Joined the NFL as its Senior Vice President of Football Operations in 1998.
- · Born on September 22, 1930, in Baltimore, Md.
- Passed away December 9, 2001.



HALL OF FAME COLTS



EDGERRIN JAMES RB 6-0 219 Miami (FL) Colts: 1999-2005, Inducted: 2020

- Upon retirement, ranked 11th all-time in rushing yards (12,246). Also finished his career with 3,028 attempts, a 4.0 rushing average, 80 rushing touchdowns, 3,364 receiving yards and 11 receiving touchdowns.
- Eclipsed 1,500-plus rushing yards in four seasons and won back-to-back rushing titles his first two seasons in the NFL.
- Holds Colts career records in rushing attempts (2,188), rushing yards (9,226), 100-yard rushing games (49) and rushing touchdowns (64).
- Also set club record for rushing yards in a season (1,709 in 2000) and second-most in a game (219 on 10/15/00 against Seattle).
- Named NFL Offensive Rookie of the Year in 1999 where he totaled 369 rushing attempts for 1,553 yards, 13 touchdowns and 10 100-yard rushing games (all Colts rookie records).
- Four-time Pro Bowl selection (1999-2000, 2004-2005) and three-time Associated Press All-Pro selection.
- Member of the NFL All-Decade Team (2000-2009)
- Named NFL Rookie of the Month twice, AFC Offensive Player of the Month three times and AFC Offensive Player of the Week six times.
- . Born on August 3, 1978, in Immokalee, Fla.



PEYTON MANNING QB 6-5 230 Tennessee Colts: 1998-2011, Inducted: 2021

- Completed 6,125-of-9,380 passes for 71,940 yards and 539 touchdowns during his 18-year career with the Colts and Broncos, which all ranked in the top five in NFL history upon his retirement.
- Is a two-time Super Bowl Champion (XLI, 50).
- Is the only five-time MVP and his 14 Pro Bowls are tied for the most in league history.
- Was named All-Pro 10 times (seven first-team, three second -team), AFC Offensive Player of the Week 27 times and AFC Offensive Player of the Month eight times.
- Registered the second-most wins by a starting quarterback (200 victories in the regular season and playoffs).
- Finished with 186 regular season wins and helped lead his teams to the playoffs 15 times.
- His 14 career 4,000-yard passing seasons are a league record and he owns 102 total games with 300-plus passing yards.
- Holds Colts seasonal and career records in completions, attempts and touchdowns and also holds the team record in career games started with 208.
- From 2000-09, the Colts produced 115 regular season wins, which at the time was the most in a decade by any NFL club.
- Led the Colts to a franchise-record 14 victories in 2005 and 2009 and helped lead the club to become the first in NFL history to win 11-plus and 12-plus games in seven consecutive seasons.
- . Born on March 24, 1976, in New Orleans.
- . Jersey No. 18 retired, the first in Indianapolis Colts history.

HALL OF FAME QUICK HIT

1968 Art Donovan

1972 Gino Marchetti

1973 Raymond Berry

1973 Jim Parker

1975 Lenny Moore

1978 Weeb Ewbank

1979 John Unitas

1990 Ted Hendricks

1992 John Mackey

1997 Don Shula

1999 Fric Dickerson

2011 Marshall Faulk

2015 Bill Polian

2016 Tony Dungy

2016 Marvin Harrison

2020 George Young

2020 Edgerrin James

2021 Peyton Manning



INDIANAPOLIS COLTS RING OF HONOR



ROBERT IRSAY Owner

Colts: 1972-1997, Inducted: 1996

- · First inductee into the Colts Ring of Honor.
- Purchased the Los Angeles Rams in 1972 and traded the franchise to Carroll Rosenbloom for the Baltimore Colts in July of that year.
- . Moved the Colts to Indianapolis on March 28, 1984.
- Under Irsay's ownership, the Colts reached the playoffs six times and claimed four division titles.
- Born on March 5, 1923, in Chicago.
- Passed away January 14, 1997.



BILL BROOKS WR 6-0 188 Boston Colts: 1986-1992, Inducted: 1998

- First player inducted into the Colts Ring of Honor.
- Caught 411 passes for 5,818 yards and 28 touchdowns during his time with the Colts.
- Was the team's top receiver in five of his seven seasons with the Colts.
- Tallied six straight seasons (1986-1991) with 50-plus receptions.
- Totaled 65 receptions for a career-high 1,131 yards and eight touchdowns his rookie season, which all remain Colts rookie records
- Recorded an 84-yard touchdown reception, which stands as the second-longest rookie reception in franchise history.
- · Currently works in the Colts front office.
- Born on April 6, 1964, in Boston.



TED MARCHIBRODA Head Coach

Colts: 1975-1979, 1992-1995, Inducted: 2000

- First head coach inducted into the Colts Ring of Honor.
- Compiled a 71-67 (.514) record in nine years with the Colts.
- Clinched three AFC Eastern Division titles and four postseason appearances.
- Served as a radio color commentator for the Colts from 1999-2006.
- . Born on March 15, 1931, in Franklin, Pa.
- Passed away January 16, 2016.



CHRIS HINTON G/T 6-4 300 Northwestern Colts: 1983-1989, Inducted: 2001

• Second player inducted into the Colts Ring of Honor.

- Started 93-of-94 games during his seven seasons with the Colts.
- Earned six of his seven Pro Bowl selections as a member of the Colts.
- Helped block for four 1,000-yard Colts rushers.
- Born on July 31, 1961, in Chicago.



INDIANAPOLIS COLTS RING OF HONOR



JIM HARBAUGH QB 6-3 215 Michigan Colts: 1994-1997, Inducted: 2005

- Third player inducted into the Colts Ring of Honor.
- In 53 games (46 starts), completed 746-of-1,230 passes (60.7%) for 8,705 yards, 49 touchdowns and 26 interceptions for an 86.6 passer rating.
- Completed 61-of-119 passes for 688 yards, five touchdowns and three interceptions in four postseason games.
- Achieved career highs in touchdown passes (17), completion percentage (63.7) and passer rating (100.7) in 1995, which earned him Pro Bowl, Comeback Player of the Year and AFC Player of the Year honors.
- Born on December 23, 1963, in Toledo, Ohio.



COLTS NATION Fans

Colts: 1953-Present, Inducted: 2007

. The best and loudest fans in the NFL.



TONY DUNGY Head Coach

Colts: 2002-2008, Inducted: 2010

- Second head coach inducted into the Colts Ring of Honor.
- Winningest coach in Colts history with an 85-27 (.759) record over his seven seasons with the team.
- Led the Colts to victory in Super Bowl XLI, the team's second Super Bowl win in franchise history.
- Finished with 10-or-more wins and made the playoffs every year with the team.
- Captured five AFC South Division titles.
- . Inducted into the Pro Football Hall of Fame in 2016.
- · Born on October 6, 1955, in Jackson, Mich.



MARVIN HARRISON WR 6-0 185 Syracuse Colts: 1996-2008, Inducted: 2011

- Fourth player inducted into the Colts Ring of Honor.
- Holds franchise career records for receptions (1,102), receiving yards (14,580), receiving touchdowns (128) and 100-yard receiving games (59).
- Also holds single-season club records for receptions (143 in 2002), receiving yards (1,722 in 2002), receiving touchdowns (15 in 2001 & 2004) and 100-yard receiving games (10 in 2002).
- Ranks fifth in NFL history in receptions, fifth in receiving touchdowns and ninth in receiving yards.
- Eight-time Pro Bowl and Associated Press All-Pro selection (1999-2006), two-time NFL receptions leader (2000, 2002) and receiving yards leader (1999, 2002).
- Member of the NFL All-Decade Team (2000-2009).
- Named AFC Offensive Player of the Month three times and AFC Offensive Player of the Week twice.
- Inducted into the Pro Football Hall of Fame in 2016.
- Born on August 25, 1972, in Philadelphia.



INDIANAPOLIS COLTS RING OF HONOR



EDGERRIN JAMES RB 6-0 219 Miami (FL) Colts: 1999-2005, Inducted: 2012

- Fifth player inducted into the Colts Ring of Honor.
- Holds franchise career records in rushing attempts (2,188), rushing yards (9,226), 100-yard rushing games (49) and rushing touchdowns (64).
- Also set club record for rushing yards in a season (1,709 in 2000) and second-most in a game (219 on 10/15/00 against Seattle).
- Totaled 369 rushing attempts for 1,553 yards, 13 touchdowns and had 10 100-yard rushing games his rookie season, which all remain Colts rookie records.
- Four-time Pro Bowl selection (1999-2000, 2004-2005).
- Member of the NFL All-Decade Team (2000-2009).
- Named NFL Rookie of the Month twice, AFC Offensive Player of the Month three times and AFC Offensive Player of the Week six times.
- . Born on August 3, 1978, in Immokalee, Fla.



ERIC DICKERSON RB 6-3 220 Southern Methodist Colts: 1987-1991, Inducted: 2013

- · Sixth player inducted into the Colts Ring of Honor.
- Totaled 1,258 rushing attempts for 5,194 yards and 32 touchdowns while adding 138 receptions for 1,082 yards and three touchdowns during his career with the Colts.
- Posted three consecutive 1,000-yard rushing seasons in his first three years with the team.
- In 1988, won the NFL rushing title after recording 1,659 yards to go along with 14 touchdowns. Claimed four NFL rushing titles during his NFL career (1983-86, 1988).
- Set an NFL single-season record with 2,105 rushing yards in 1984
- Earned three of his six career Pro Bowls (1987-89) and two of his five career All-Pro (1987-88) selections during his time with the Colts.
- Ranks second in Colts history in career 100-yard rushing games (24), fourth in rushing attempts and yards and eighth in rushing touchdowns.
- Is the NFI's ninth leading rusher all-time and was inducted into the Pro Football Hall of Fame in 1999.
- . Born on September 2, 1960, in Sealy, Texas.



MARSHALL FAULK RB 5-10 211 San Diego State Colts: 1994-1998, Inducted: 2013

- · Seventh player inducted into the Colts Ring of Honor.
- During his five years with the Colts, compiled 1,389 carries for 5,320 yards and 42 touchdowns while adding 297 catches for 2,804 yards and nine touchdowns.
- Totaled 8,124 scrimmage yards and 51 total touchdowns with the Colts.
- Posted four 1,000-yard rushing seasons (1994-95, 1997-98) with the Colts, including one season (1998) with 2,000-plus scrimmage yards.
- Earned three of his seven career Pro Bowls (1994-95, 98) and three of his six career (1994-95, 98) All-Pro honors with the Colts.
- Was named the NFL Offensive Rookie of the Year in 1994, was a three-time NFL Offensive Player of the Year and was the NFL MVP in 2000.
- Ranks third in franchise history in career rushing attempts and yards and fourth in rushing touchdowns and 100-yard rushing performances (14).
- Is the first player in NFL history to gain 2,000 yards from scrimmage in four straight seasons (1998-2001) and the second to eclipse the 1,000-yard mark in both rushing and receiving in the same season (1999).
- Inducted into the Pro Football Hall of Fame in 2011.
- . Born on February 26, 1973, in New Orleans.



JEFF SATURDAY C 6-2 295 North Carolina Colts: 1999-2011, Inducted: 2015

- Eighth player inducted into the Colts Ring of Honor.
- Spent 13 seasons with the Colts and competed in 197 games with 132 wins.
- Named to six career Pro Bowls (five with the Colts), was a two-time First Team All Pro (2005 and 2007) and was a three-time PFWA All-Conference choice (2005-07).
- With the Colts, appeared in the playoffs 11 times, won eight division titles and appeared in two Super Bowls.

 Western to the Colta for the college of
- Was part of the Colts' fourth world championship with a victory over Chicago in Super Bowl XLI.
 Was part of a team that produced 115 wins from 2000-09, a then-NFL record for wins by a team in a single decade.
- Started 170 games with Peyton Manning as a quarterbackcenter duo, which is the most in NFL history. The duo posted a 120-50 record.
- Born on June 18, 1975, in Atlanta.



INDIANAPOLIS COLTS RING OF HONOR



BILL POLIAN Colts: President (1998-2010), Vice Chairman (2011), Inducted: 2016

- . Spent 14 seasons with the Indianapolis Colts.
- Won eight division championships, two conference championships and reached the Super Bowl twice with the Colts.
- · With the Colts, earned the team's fourth world championship with a victory against Chicago in Super Bowl XLI.
- Was named The Sporting News Executive of the Year on two occassions with the Colts (1999 and 2009).
- Advanced to the postseason 11 times during a 12-year span and posted 10 or more wins in each of those playoff years.
- . From 2000-09, the Colts produced 115 regular season wins, which at the time was the most in a decade by any NFL club.
- Inducted into the Pro Football Hall of Fame in 2016.
- . Born on December 8, 1942 in the Bronx, N.Y.



PEYTON MANNING QB 6-5 230 Tennessee Colts: 1998-2011, Inducted: 2017

. Spent 13 seasons with the Indianapolis Colts.

- Guided the Colts to their second Super Bowl victory (Super Bowl XII) in franchise history while reaching the AFC Championship game again following the 2009 regular season. Was named Super Bowl XII NVP:
- Became the NFL's first four-time Associated Press Most Valuable Player (2003-04, 2008-09). Was selected to play in 11 Pro Bowls as a member of the Colts (1999-2000, 2002-2010), which is tied for the franchise-best.
- Holds club seasonal and career records in completions, attempts and touchdowns and also holds the team record in career games started with 208.
- From 2000-09, the Colts produced 115 regular season wins, which at the time was the most in a decade by any NFL club.
- Led the team to a franchise-record 14 victories in 2005 and 2009 and helped lead the club to become the first in NFL history to win 11-plus and 12-plus games in seven consecutive seasons.
- In his 18-year NFL career (with the Colts and Broncos), ranks in the top five in league history in every major passing statis-tic, including attempts, completions, yards and touchdowns.
- Was the 2005 Walter Payton NFL Man of the Year Award
- · Born on March 24, 1976, in New Orleans.
- Jersey No. 18 retired, the first in Indianapolis Colts history.



During the 2017 season, the Colts unveiled a statue honoring Peyton Manning on the north plaza outside of Lucas Oil Stadium. The statue was created by local sculptor and fireman Ryan Feeney.



INDIANAPOLIS COLTS RING OF HONOR



REGGIE WAYNE WR 6-0 203 Miami (FL) Colts: 2001-2014, Inducted: 2018

- . Spent 14 seasons with the Indianapolis Colts.
- Played in 211 games (197 starts), the most games in franchise history.
- Totaled 1,070 receptions for 14,345 yards and 82 touchdowns.
- Upon retirement ranked in the top 10 in NFL history in receptions and receiving yards.
- · Registered 43 100-yard receiving games.
- Was a member of the Colts Super Bowl XLI championship team following the 2006 season.
- Was a six-time Pro Bowl selection and was a First Team Associated Press NFL All-Pro in 2010.
- · Born on November 17, 1978, in New Orleans.



DWIGHT FREENEY DE 6-1 268 Syracuse

Colts: 2002-2012, Inducted: 2019

- . Spent 11 seasons with the Indianapolis Colts.
- A three-time Associated Press First Team All-Pro and seven-time Pro Bowl selection.
- Was a member of the Colts Super Bowl XLI championship team following the 2006 season.
- Over 16 NFL seasons (including time with San Diego, Arizona, Atlanta, Detroit and Seattle), played in 218 career games and totaled 341 tackles, 125.5 sacks, 63.0 tackles for loss, 47 forced fumbles, 16 passes defensed and four fumble recoveries.
- Finished his career tied for 17th in NFL history in sacks and fifth in forced fumbles
- As a rookie in 2002, set the Colts rookie sack record with 13.0.
- Born on February 19, 1980, in Hartford, Conn.



ROBERT MATHIS DE 6-2 245 Alabama A&M Colts: 2003-2016, Inducted: 2021

- Spent all 13 seasons of his career with the Colts and is the team's all-time leader in sacks with 123.0.
- Was a member of the Colts Super Bowl XLI championship team following the 2006 season.
- Named to six consecutive Pro Bowls (2008-2013) and was voted an Associated Press and Sporting News First Team All-Pro in 2013
- In 2013, won the inaugural Deacon Jones Award as the NFI's sack leader with 19.5 (also a Colts single-season record). Became the second member in Colts history to lead the league in sacks (Dwight Freeney, 2004).
- Established an NFL record with 47 career sack-forced fumbles.
- Named NFL 101 AFC Defensive Player of the Year in 2013.
- Had five career 10.0-plus sack seasons.
- Compiled a franchise-record 29 multiple-sack contests and three career 3.0-plus sack games.
- Named AFC Defensive Player of the Week on five occasions and AFC Defensive Player of the Month four times. He is tied with Dwight Freeney for the most Defensive Player of the Week awards in franchise history.
- · Named the team's recipient of the 2011 Ed Block Courage Award.
- · Born on February 26, 1981, in Atlanta.



RETIRED COLTS JERSEYS



PEYTON MANNING 1998-2011



JOHN UNITAS 1956-1972



BUDDY YOUNG 1953-1955



LENNY MOORE 1956-1967









ART DONOVAN 1953-1961



JIM PARKER 1957-1967



RAYMOND BERRY 1955-1967



GINO MARCHETTI 1953-1964, 1966











COLTS POSTSEASON GAMES

NFL CHAMPIONSHIP – DEC. 28, 1958 YANKEE STADIUM

BALTIMORE 23, NEW YORK 17 — Attendance 64,185. Quarterback John Unitas took the Colts 80 yards in 13 plays, the last a one-yard carry by Alan Ameche through the right side of the Giant line at 8:15 of "sudden death" overtime. The regulation game ended 17-17 when Baltimore's Steve Myhra booted a 20-yard field goal seconds from the gun. It has been called "The Greatest Game Ever Played" and the 64,185 who watched it at Yankee Stadium agree.

	1	2	3	4	OT.	F
Baltimore	0	14	0	3	6	23
New York	3	0	7	7	0	17



The Colts and Giants battle in "The Greatest Game Ever Played."

NFL CHAMPIONSHIP – DEC. 27, 1959 BALTIMORE MEMORIAL STADIUM

BALTIMORE 31, NEW YORK 16 — Attendance 57,545. The Giants led 9-7 after three periods by virtue of three field goals by Pat Summerall, but Baltimore's defensive backfield took charge in the final quarter, three times making interceptions that resulted in scores. Colts quarterback John Unitas scored one touchdown and passed for two before a home crowd of 57,545 in Memorial Stadium.

	1	2	3	4	F
New York	3	3	3	7	16
Baltimore	7	0	0	24	31

NFL CHAMPIONSHIP – DEC. 27, 1964 CLEVELAND STADIUM

CLEVELAND 27, BALTIMORE 0 — Attendance 79,544. Both teams drew blanks in the first half, but the Browns nailed down the World Championship with a 17-point third quarter Quarterback Frank Ryan and fullback Jim Brown made the Cleveland attack click, as it rolled up 20 first downs to Baltimore's 11 and outgained the Colts 339 to 181 yards. Ryan completed 11-of-18 passes for 206 yards and three touchdowns — all to end Gary Collins from distances of 18, 42 and 51 yards, while the brilliant Brown bulled for 114 yards on 27 shots as Cleveland controlled the ball.

	1_	2	3	4	_ F
Baltimore	0	0	0	0	0
Cleveland	0	0	17	10	27

NFL WESTERN DIVISION PLAYOFF – DEC. 26, 1965 LAMBEAU FIELD

GREEN BAY 13, BALTIMORE 10 — Attendance 50,484. A courageous effort by the undermanned Colts was doomed by a pair of Don Chandler field goals — one with 1:58 remaining from 22 yards to tie the score and a second of 25 yards to conclude 13:39 of "sudden death" action. The Colts had jumped ahead 7-0, after 21 seconds of play when Don Shinnick scooped up Bill Anderson's fumble and trudged 25 yards to the end zone. They protected their edge tenaciously until the finish as Tom Matte went the route at quarterback, rushing for 57 yards and passing for 40. Zeke Bratkowski, subbing for the injured Bart Starr, completed 22-of-39 aerials for 248 yards. The Packers ran 81 plays to the Colts' 59 and led in first downs, 23-9.

	1	2	3	4	OT	F
Baltimore	7	3	0	0	0	10
Green Bay	0	0	7	3	3	13

NFL PLAYOFF – DEC. 22, 1968 BALTIMORE MEMORIAL STADIUM

BALTIMORE 24, MINNESOTA 14 — Attendance 60,238. It was a cold, rainy day when the Colts won the Western Conference Championship. The Vikings provided some uncomfortable moments after the Colts obtained a big lead. It was not until late in the first half that the Colts were able to nab a 7-0 lead on Earl Morrall's pass to Tom Mitchell after Willie Richardson's diving catch of a 33-yard aerial put the ball at the three. John Mackey's touchdown reception and Mike Curtis' 60-yard return of a fumble made it 21-0 after three quarters. Vikings quarterback Joe Kapp fired touchdown passes to Bill Martin and Bill Brown before time expired.

	1	2	3	4	F
Minnesota	0	0	0	14	14
Baltimore	0	7	14	3	24

NFL CHAMPIONSHIP – DEC. 29, 1968 CLEVELAND STADIUM

BALTIMORE 34, CLEVELAND 0 – Attendance 80,628. After a scoreless first period, Baltimore's Tom Matte scored two of his record-tying three touchdowns in a 17-point Colts second quarter. Meanwhile, the capacity crowd of 80,628 saw the Browns held scoreless for only the second time in the club's history as the Colts registered their fourth shutout of the season.

	1	2	3	4	F
Baltimore	0	17	7	10	34
Cleveland	0	0	0	0	0

SUPER BOWL III – JAN. 12, 1969 MIAMI ORANGE BOWL

NEW YORK JETS 16, BALTIMORE 7 – Attendance 75,337. Jets' quarterback Joe Namath "guaranteed" victory before the game, then led the AFL to its first Super Bowl victory after defeating a Baltimore team that had lost one-of-16 games all season. Namath completed 17-of-28 passes for 206 yards and directed a steady attack that dominated the NFL champions after the Jets defense had intercepted Colts quarterback Earl Morrall three times in the first half. The Jets had 337 total yards, including 121 yards rushing by Matt Snell. John Unitas, who had missed most of the season with a sore elbow, came off the bench and led Baltimore to its only touchdown late in the fourth quarter after New York led, 16-0.



New York (AFL) 0 7 6 3 16 Baltimore (NFL) 0 0 0 7 7



Tom Matte

AFC DIVISIONAL – DEC. 26, 1970 BALTIMORE MEMORIAL STADIUM

BALTIMORE 17, CINCINNATI 0 — Attendance 51,127. John Unitas connected with touchdown passes to Roy Jefferson and Ed Hinton and led the Colts into the AFC title game by defeating Cincinnati. The Baltimore defense came through on a cold, windy day and limited Cincinnati to 63 yards rushing and 76 yards passing. Norm Bulaich picked up 116 yards on 25 carries. Jim O'Brien connected with a 44-yard field goal and missed one from the same distance. A 49-yard field goal try by Horst Muhlmann was blocked by Ray May. Mike Curtis made the game's only interception, picking off one of Virgil Carter's fourth quarter passes, to set up an eventual final Colts score.

	1	2	3	4	F
Cincinnati	0	0	0	0	0
Baltimore	7	3	0	7	17

AFC CHAMPIONSHIP – JAN. 3, 1971 BALTIMORE MEMORIAL STADIUM

BALTIMORE 27, OAKLAND 17 — Attendance 56,368. John Unitas' passing and play calling, and the running of rookie Norm Bulaich powered the Colts to the AFC Championship. Bulaich scored twice and Unitas picked up 245 yards on 11 completions, with his key one coming in the fourth quarter on a 68-yard touchdown reception by Ray Perkins out of a formation with four wide receivers. George Blanda threw touchdown passes to Fred Biletnikoff and Warren Wells but was intercepted three times. Ed Hinton caught five passes for 115 yards.

	1	2	3	4	F
Oakland	0	3	7	7	17
Baltimore	3	7	10	7	27

SUPER BOWL V – JAN. 17, 1971 MIAMI ORANGE BOWL

BALTIMORE 16, DALLAS 13 – Attendance 79,204. Colts rookie Jim O'Brien climaxed one of the zaniest professional football games ever played by lofting a 32-yard field goal through the uprights with five seconds left to give Baltimore a 16-13 Super Bowl win. The game totaled 11 turnovers, which prevented a fluid, artistic performance but contributed to the drama of the

contest. Dallas nearly put the game away early in the third period when, leading 13-6, the Cowboys recovered Jim Duncan's fumble on the second half kickoff and zipped to the Colts' two-yard line. Duane Thomas, however, fumbled on the next play. Rick Volk provided Baltimore with the opportunity to tie halfway through the fourth period when he intercepted Craig Morton on the Dallas 33 and returned it to the three-yard line. Tom Nowatzke scored and it was 13-13. Mike Curtis intercepted another Morton pass on the Dallas 41 in the final minute and ran it back to the 28-yard line. The Colts stopped the clock with nine seconds left and O'Brien made history. Morton's desperation pass on the final play of the game was intercepted by Jerry Logan.

	1_	2	3	4	F
Baltimore (AFC)	0	6	0	10	16
Dallas (NFC)	3	10	0	0	13



Jim O'Brien splits the uprights with five seconds remaining to seal the Colts first Super Bowl victory.

AFC DIVISIONAL – DEC. 26, 1971 CLEVELAND STADIUM

BALTIMORE 20, CLEVELAND 3 — Attendance 74,082. Don Nottingham, playing for the injured Norm Bulaich, scored two touchdowns and rushed for 92 yards, while Baltimore's strong defense dominated play in a 20-3 victory over the Browns. Jim O'Brien added two field goals for the Colts and Don Cockroft, who had two kicks blocked by Bubba Smith, produced Cleveland's only points. Rick Volk intercepted two of Bil Nelsen's passes and Charlie Stukes picked off a third. John Unitas blended the strong running of Nottingham with passes to his favorite target, tight end Tom Mitchell, who caucht five balls for 73 yards.

	1_	2	3	4	F
Baltimore	0	14	3	3	20
Cleveland	0	0	3	0	3

AFC CHAMPIONSHIP – JAN. 2, 1972 MIAMI ORANGE BOWL

MIAMI 21, BALTIMORE 0 – Attendance 75,629. The Colts, despite playing without starting running backs Norm Bulaich and Tom Matte, compiled 302 yards to Miami's 286, but were damaged by the Dolphins' big plays – Bob Griese's 75-yard touchdown pass to Paul Warfield in the first period and Dick Anderson's 62-yard interception return for a touchdown in the third quarter. Larry Csonka carried five yards for a fourth quarter touchdown for Miami. John Unitas completed 20-of-36 passes for 224 yards, but the Colts were shutout for the first time since Dec. 5. 1965.



	1_	2	3	4	<u>_t</u>
Baltimore	0	0	0	0	0
Miami	0	7	7	7	21

AFC DIVISIONAL – DEC. 27, 1975 THREE RIVERS STADIUM

PITTSBURGH 28, BALTIMORE 10 — Attendance 49,053. The Colts kept the game close with the defending Super Bowl champions until the final period, even without the services of starting quarterback Bert Jones. Jones sustained a severe bruise to his throwing arm on the first offensive series and was unable to return until the fourth quarter. Backup Marty Domres generated a second quarter score with a five-yard touchdown toss to Glenn Doughty. The Colts trailed 14-10 after three quarters before Pittsburgh's Terry Bradshaw scored on a two-yard run midway through the final period. Andy Russell iced the victory in the final two minutes when he returned a Jones fumble 93 yards.

	1_	2	3	4	F
Baltimore	0	7	3	0	10
Pittsburgh	7	0	7	14	28

AFC DIVISIONAL – DEC. 19, 1976 BALTIMORE MEMORIAL STADIUM

PITTSBURGH 40, BALTIMORE 14 — Attendance 60,020. The Colts were playing "catch-up" ball all afternoon as the Steelers struck early and often. On the third play of the game, Pittsburgh stunned the Colts defense with a 76-yard touchdown bomb from Terry Bradshaw to Frank Lewis. Baltimore countered with a first quarter Bert Jones touchdown pass to Roger Carr covering 17 yards, but it would be the Colts' only score until the final period. A 60-yard kickoff return by Theo Bell and a 50-yard Franco Harris run were key plays in building the Steelers' 26-7 halftime lead. The Pittsburgh offense amassed 526 total yards as Bradshaw threw for 264 and Harris picked up 132 on the ground.

	1_	2	3	4	_F
Pittsburgh	9	17	0	14	40
Baltimore	7	0	0	7	14

AFC DIVISIONAL – DEC. 24, 1977 BALTIMORE MEMORIAL STADIUM

OAKLAND 37, BALTIMORE 31 — Attendance 60,763. In one of the longest football games ever played, the Colts and Raiders needed six quarters to decide their AFC playoff game. An Errol Mann 22-yard field goal with only 26 seconds left in regulation tied the game at 31. After a scoreless fifth quarter, Oakland ended the game when Ken Stabler hit Dave Casper for a 10-yard score. The lead changed hands nine times throughout the game. The Colts had some outstanding individual efforts in all facets of the game. Ron Lee came off the bench to rush for 46 yards and two touchdowns on 11 carries. Bruce Laird intercepted two passes and returned one 61 yards for a touchdown. Marshall Johnson raced 87 yards on a kickoff for a score.

	1_	2	3	4	0T	0T	_F
Oakland	7	0	14	10	0	6	37
Baltimore	0	10	7	14	0	0	31

AFC PLAYOFF – JAN. 9, 1988 CLEVELAND STADIUM

CLEVELAND 38, INDIANAPOLIS 21 — Attendance 79,838. In the team's first playoff game as a franchise in Indianapolis, the Colts and Browns traded first half touchdowns before Cleveland seized control with 17 unanswered second half points on the way to a 38-21 win. Cleveland held a slight edge (404-315) in net yards and held running back Eric Dickerson to 50 yards on 15 carries. Bernie Kosar was 20-of-31 for 229 yards and three scores, while Jack Trudeau hit 21-of-33 tosses for 251 yards and two touchdowns.

	1_	2	3	4	F
Indianapolis	7	7	0	7	21
Cleveland	7	7	7	17	38

AFC WILD CARD – DEC. 31, 1995 SAN DIEGO JACK MURPHY STADIUM

INDIANAPOLIS 35, SAN DIEGO 20 — Attendance 61,182. The Colts posted their first playoff win since 1971 as Jim Harbaugh tossed two scoring passes and ran for a touchdown, while rookie Zack Crockett set a club playoff rushing mark with 147 yards on 13 carries. The Colts made the sixth lead change of the game stand when Harbaugh hit Sean Dawkins on a 42-yard touchdown pass late in the third quarter. Crockett, who tallied a 33-yard touchdown first half rush, burst for a 66-yard touchdown dash in the final quarter to decide the outcome. The Colts intercepted Stan Humphries four times. Crockett was one-of-12 Colts not born when the team last won a playoff game.

	1_	2	3	4	F
Indianapolis	0	14	7	14	35
San Diego	3	7	7	3	20



Zach Crockett rushed for 147 yards against San Diego.

AFC DIVISIONAL – JAN. 7, 1996 ARROWHEAD STADIUM

INDIANAPOLIS 10, KANSAS CITY 7 — Attendance 77,594. The Colts topped the AFC top-seeded Chiefs, 10-7, when Lin Elliott's 42-yard field goal was wide left with 37 seconds remaining. Jim Harbaugh guided the club on a marathon 18-play, 77-yard second quarter march to tie the contest with a five-yard touchdown toss to Floyd Turner. The Colts pirated three Kansas City passes, one by Ashley Ambrose that set up a 30-yard Cary Blanchard third quarter field goal. Fourth quarter interceptions by Quentin Coryatt and Eugene Daniel helped spoil the Chiefs' 8-0 home mark. The game was played in 11 degree weather with a wind chill of -9 degrees. The win tied Ted Marchibroda with Don Shula as the then winniningest head coach in club history.

	1	2	3	4	F
Indianapolis	0	7	3	0	10
Kansas City	7	0	0	0	7



AFC CHAMPIONSHIP – JAN. 14, 1996 THREE RIVERS STADIUM

PITTSBURGH 20, INDIANAPOLIS 16 — Attendance 61,062. In one of the most compelling AFC Championship Games, the Colts title bid ended when a Jim Harbaugh desperation end zone pass at the gun eluded the grasp of Aaron Bailey. The game stood 13-9 in Pittsburgh's favor in the final quarter when Harbaugh hit Floyd Turner on a 47-yard touchdown strike with 8:46 to go. Unable to run out the clock, the Colts punted to Pittsburgh with 3:03 remaining. Neil O'Donnell teamed with Ernie Mills on a 37-yard pass to the Colts one-yard line, where Bam Morris eventually scored with 1:34 left. Harbaugh marched the Colts from their 15-yard line to the Steelers 29 with five seconds left before his final pass fell incomplete.

	1	2	3	4	F
Indianapolis	3	3	3	7	16
Pittsburgh	3	7	3	7	20

AFC WILD CARD – DEC. 29, 1996 THREE RIVERS STADIUM

PITTSBURGH 42, INDIANAPOLIS 14 — Attendance 58,078. Pittsburgh rushed for 231 yards and five touchdowns to eliminate the Colts from the playoffs, 42-14. Eugene Daniel's 59-yard interception return for a touchdown and Aaron Bailey's nine-yard touchdown reception from Jim Harbaugh (12-32-134, 1 TD/1 INT) gave the Colts a 14-13 halftime lead. Pittsburgh exploited Indianapolis on the ground, rolling to a 190-yard advantage. The game turned in the third quarter with a 91-yard touchdown drive by Pittsburgh. The Steelers tallied 21 points in the final quarter. It was the first time the Colts made the playoffs in consecutive seasons since 1975-77.

	1	2	3	4	F
Indianapolis	0	14	0	0	14
Pittsburgh	10	3	8	21	42

AFC DIVISIONAL – JAN. 16, 2000 RCA DOME

TENNESSEE 19, INDIANAPOLIS 16 — Attendance 57,097. A 9-6 field goal struggle through 30 minutes turned to Tennessee's advantage early in the third quarter on Eddie George's (26-162, 17D) 68-yard touchdown rush. The Titans pushed the count to 19-9 on four Al Del Greco field goals, while the Colts were held in check on offense. Peyton Manning (19-42-227) scored on a 15-yard touchdown rush with 1:51 left, but the Colts could threaten no further. The Colts were out-rushed 197-78, and Manning was under pass rush pressure throughout the game. This was the club's first playoff game as hosts since 1977.

	1	2	3	4	F
Tennessee	0	6	7	6	19
Indianapolis	3	6	0	7	16

AFC WILD CARD – DEC. 30, 2000 PRO PLAYER STADIUM

MIAMI 23, INDIANAPOLIS 17 — Attendance 73,193. Indianapolis surrendered a 14-0 lead in dropping a 23-17 overtime decision at Miami. Mike Vanderjagt hit field goals of 32, 26 and 50 yards, but missed from 49 yards 5:44 into overtime. Peyton Manning was 17-32-194, 1 TD and Edgerrin James was 21-107 rushing, but the Colts defense yielded 258 rushing yards. Lamar Smith's (40-209, 2 TDs) 17-yard touchdown rush 11:26 into overtime decided the contest.

	1_	2	3	4	OT.	_F
Indianapolis	3	11	0	3	0	17
Miami	0	0	7	10	6	23

AFC WILD CARD – JAN. 4, 2003 GIANTS STADIUM

NEW YORK JETS 41, INDIANAPOLIS 0 – Attendance 78,524. The Jets bolted to a 24-0 halftime lead and added 17 second half points to post a 41-0 win. Chad Pennington (19-25-222, 3 TDs) threw for three scoring passes, while LaMont Jordan was 20-102, 2 TDs. Peyton Manning was 14-31-137, 2 INTs, while the Colts rushed 14-52. Marvin Harrison was 4-47 receiving.

	1_	2	3	4	F
Indianapolis	0	0	0	0	0
New York	7	17	10	7	41

AFC WILD CARD – JAN. 4, 2004 RCA DOME

INDIANAPOLIS 41, DENVER 10 — Attendance 56,586. The Colts scored on their first seven possessions behind Peyton Manning (22-26-377, 5 TDs) to post the franchise's first home playoff win since 1971. Manning set the club playoff record for touchdown passes. He teamed with Marvin Harrison (46t, 23t) and Brandon Stokley (31t, 87t) on scoring plays. The Colts scored 31 first half points to spur the win.

	1_	2	3	4	<u> </u>
Denver	3	0	0	7	10
Indianapolis	14	17	10	0	41



Peyton Manning set the team's single-game playoff record with five touchdown passes against Denver

AFC DIVISIONAL – JAN. 11, 2004 ARROWHEAD STADIUM

INDIANAPOLIS 38, KANSAS CITY 31 — Attendance 79,159. Indianapolis scored on six-of-eight possessions to defeat Kansas City. Peyton Manning was 22-30-304, 3 TDs, while Edgerrin James was 26-125, 2 TDs rushing (11t, 1t). The Colts led the entire contest, amassing 31 of their points in the first three quarters. Indianapolis netted 434 yards of offense and did not punt for the second consecutive playoff game. Marvin Harrison (6-98), Reggie Wayne (6-83, 1 TD; 19t) and Brandon Stokley (4-57, 1 TD; 29t) had big days. Priest Holmes rushed 24 times for 176 yards with two rushing touchdowns for the Chiefs.

	1_	2	3	4	_ <u>F</u>
Indianapolis	14	7	10	7	38
Kansas City	3	7	14	7	31



AFC CHAMPIONSHIP – JAN. 18, 2004 GILLETTE STADIUM

NEW ENGLAND 24, INDIANAPOLIS 14 — Attendance 68,436. New England opened up a 15-0 halftime lead in topping the Colts in the conference title bout. Adam Vinatieri booted field goals of 31, 25, 27, 21 and 34 yards to help provide the difference. Edgerrin James' two-yard touchdown run in the third quarter brought the Colts within eight points. Indianapolis scored on a seven-yard Marcus Pollard reception with 2:27 left, but one final Colts possession failed. New England sacked Peyton Manning four times and intercepted four passes in a contest played in snowy conditions and 32 degree weather.

	1_	2	3	4	F
Indianapolis	0	0	7	7	14
New England	7	8	6	3	24

AFC WILD CARD – JAN. 9, 2005 RCA DOME

INDIANAPOLIS 49, DENVER 24 — Attendance 56,609. The Colts took a 35-3 halftime lead in beating Denver, 49-24. Peyton Manning (27-33-458, 4 TDs/1 INT), passed for 361 yards and three scores in the first half, while Reggie Wayne (10-221, 2 TDs; 35t, 43t) set the club's single-game playoff mark for receiving yards. Indianapolis produced 396 of its 530 net yards in the opening half. Manning and Edgerrin James (18-63, 1 TD) had two of the club's three rushing touchdowns. The Colts 49 points established a club playoff record.

	1_	2	3	4	F
Denver	0	3	14	7	24
Indianapolis	14	21	0	14	49

AFC DIVISIONAL – JAN. 16, 2005 GILLETTE STADIUM

NEW ENGLAND 20, INDIANAPOLIS 3 – Attendance 68,756. Controlling the ball for 37:43 of the contest, including 21 of the game's final 30 minutes, New England posted a 20-3 victory over the Colts. The Patriots gained a 6-3 halftime lead as Adam Vinatieri (24, 31) and Mike Vanderjagt (23) had second quarter field goals. Tom Brady (18-27-144, 1 TD) later guided 87- and 94-yard touchdown drives, aided by Corey Dillon (23-144). The Patriots defense forced three turnovers and limited the Colts to 46 rushing yards. Peyton Manning was 27-42-238, 1 INT, but New England amassed 210 rushing yards.

	1_	2	3	4	F
Indianapolis	0	3	0	0	3
New England	0	6	7	7	20

AFC DIVISIONAL – JAN. 15, 2006 RCA DOME

PITTSBURGH 21, INDIANAPOLIS 18 — Attendance 57,449. Pittsburgh assumed a 7-0 lead on its first possession and grew the lead to 21-3 entering the fourth quarter, then withstood a late Colts charge to win 21-18. Indianapolis overcame a sluggish start to have a final chance to force overtime as Peyton Manning (22-38-290, 1 TD) marched the Colts back into contention. Manning hit Dallas Clark on a 50-yard touchdown pass early in the final period, then Edgerrin James tallied on a three-yard touchdown rush with 4:24 left to mount the charge. Nick Harper returned a late fumble 35 yards to give the Colts one final chance. The club moved to the Pittsburgh 28-yard line, but Mike Vanderjagt was wide right with a 46-yard field goal with 17 seconds remaining.

	1	2	3	4	_ F
Pittsburgh	14	0	7	0	2
Indiananolis	Λ	3	Λ	15	18

AFC WILD CARD – JAN. 6, 2007 RCA DOME

INDIANAPOLIS 23, KANSAS CITY 8 — Attendance 57,215. Indianapolis scored the initial 16 points and held Kansas City without a first down for the game's opening 42 minutes in posting a 23-8 win. Adam Vinatieri (48, 19, 50) hit three field goals and Joseph Addai (25-122, 1 TD) tallied on a sixyard touchdown burst before Peyton Manning (30-38-268, 1 TD/3 INTs) hit Reggie Wayne on a five-yard touchdown strike early in the fourth quarter. Indianapolis produced 4.0 sacks and three takeaways, while allowing 44 yards on 17 rushes. Indianapolis outgained Kansas City, 435-126, including 188-44 on the ground, marking the fewest net yards and rushing yards allowed in club playoff history.

	1	2	3	4	F
Kansas City	0	0	8	0	8
Indianapolis	6	3	7	7	23

AFC DIVISIONAL – JAN. 13, 2007 M&T BANK STADIUM

INDIANAPOLIS 15, BALTIMORE 6 — Attendance 71,162. Adam Vinatieris five field goals (23, 42, 51, 38, 35) helped produce a 15-6 win at Baltimore. The Colts scored seven minutes into the game and moved to a 9-3 halftime lead in a contest they never trailed. Vinatieri's final field goal with 23 seconds remaining sealed the win, set a club playoff record and tied the league mark he already shared with six other kickers. Peyton Manning was 15-30-170, 2 INTs. Indianapolis had 100 rushing yards, while the Ravens amassed 83. A resilient Colts defense produced 2.0 sacks and four takeaways.

	1	2	3	4	F
Indianapolis	6	3	3	3	15
Baltimore	0	3	0	3	6

AFC CHAMPIONSHIP – JAN. 21, 2007 RCA DOME

INDIANAPOLIS 38, NEW ENGLAND 34 – Attendance 57,433. Erasing an 18-point deficit with a 32-point second half flurry, the Colts captured the AFC Championship, 38-34, over New England. Peyton Manning (27-47-349, 1 TD/INT) scored on a one-yard touchdown rush, tossed a one-yard touchdown pass and guided the club to 17 fourth quarter points. Indianapolis had 455 net yards, with second half scoring drives of 76, 76, 67, 59 and 80 yards. Joseph Addai's three-yard touchdown rush with 1:00 left was the winning score. Adam Vinatieri hit field goals of 42, 26 and 36 yards, while Jeff Saturday (fumble recovery) and Dan Klecko (one-yard touchdown reception) scored touchdowns. New England bolted to a 21-3 lead before the Colts produced the largest championship game comeback in NFL Super Bowl-era history. Indianapolis knotted the contest at 21-21, 28-28 and 31-31 during the comeback.

	1_	2	3	4	_F
New England	7	14	7	6	34
Indianapolis	3	3	15	17	38





The Colts produced the largest championship game comeback in NFL Super Bowl era history with a 38-34 win against New England.

SUPER BOWL XLI – FEB. 4, 2007 DOLPHIN STADIUM

INDIANAPOLIS 29, CHICAGO 17 - Attendance 74,512. The Colts earned a fourth World Championship in besting Chicago in Super Bowl XLI, 29-17. The Colts overcame a 14-6 second quarter deficit. Led by Peyton Manning (25-38-247, 1 TD/ INT), a rushing attack that produced 191 yards and a defense that surrendered only 11 first downs and 265 net yards while producing five turnovers, the Colts outscored the Bears 23-3 over the game's final 41 minutes. Manning hit Reggie Wayne (2-61, 1 TD; 53t) for the club's first score. Dominic Rhodes tallied a one-yard touchdown rush in the second quarter, and Indianapolis did not relinquish the lead. Adam Vinatieri added field goals of 29, 24 and 20 yards, then Kelvin Hayden's 56-yard touchdown interception return early in the fourth quarter provided the final points. Manning earned Most Valuable Player honors, becoming the first Colts Super Bowl MVP. Addai (10-66) set a then Super Bowl reception mark for a running back.

	1_	2	3	4	F
Indianapolis	6	10	6	7	29
Chicago	14	0	3	0	17



The Colts defeated Chicago in Super Bowl XLI for the team's fourth World Championship.

AFC DIVISIONAL – JAN. 13, 2008 RCA DOME

SAN DIEGO 28, INDIANAPOLIS 24 — Attendance 56,950. In a contest featuring six lead changes, San Diego took a 28-24 Divisional Playoff victory over Indianapolis. The Chargers were directed by Philip Rivers (14-19-264, 3 TDs/1 INT) for the first three quarters and by Billy Volek (3-4-48/3-(-1), 1 TD rushing) for the final quarter. Volek's score proved to be the decisive tally. Peyton Manning was 33-48-402, 3 TDs/2 INTs, teaming on scoring plays with Reggie Wayne (7-76, 1 TD; 9t), Anthony Gonzalez (4-79, 1 TD; 55t) and Dallas Clark (6-95, 1 TD; 25t). Indianapolis suffered turnovers at the San Diego 22-, 11- and two-yard lines, and failed to convert a possession inside the 10 in the final three minutes.

	1_	2	3	4	F
San Diego	0	7	14	7	28
Indianapolis	7	3	7	7	24

AFC WILD CARD – JAN. 3, 2009 QUALCOMM STADIUM

SAN DIEGO 23, INDIANAPOLIS 17 - Attendance 68,082. San Diego tied the contest on a 26-yard field goal in the final minute of regulation, then scored on an overtime-opening possession to top Indianapolis, 23-17. Darren Sproles produced 328 total yards (23-105, 2 TDs rushing; 9t, 22t/5-45 receiving/4-106 KOR/3-72 PR), and his second rushing touchdown settled the outcome. Peyton Manning was 25-42-310, 1 TD, combining with Dallas Clark (7-33), Anthony Gonzalez (6-97) and Reggie Wayne (4-129, 1 TD; 72t) to help keep the Colts in the hunt. Mike Scifres was 6-52.7, (six inside the 20) for the Chargers. Two first half boots pinned the Colts deep and resulted in short touchdown drives. His final kick to the Colts one in the last three minutes set the stage for the tying score. Manning joined quarterbacks Brett Favre, Dan Marino, John Elway and Joe Montana as the only players with 40,000-plus regular-season and 4,000-plus playoff passing yards.

	1_	2	3	4	OT	F
Indianapolis	7	3	7	0	0	17
San Diego	0	14	0	3	6	23

AFC DIVISIONAL – JAN. 16, 2010 LUCAS OIL STADIUM

INDIANAPOLIS 20, BALTIMORE 3 - Attendance 67,535. Breaking a 3-3 tie with 14 points in the final two minutes of the second quarter, Indianapolis produced a 20-3 victory over Baltimore. The Colts and Ravens traded field goals on their first possessions in a game where touchdowns were a premium. Peyton Manning was 30-44-246, 2 TDs/1 INT, teaming with Austin Collie (4-52, 1 TD; 10t) and Reggie Wayne (8-63, 1 TD; 3t) for the scores that gave the Colts a cushion. Collie's score broke the tie, while Wayne's scoring reception came with three seconds left in the first half as the Colts built a 17-3 lead. Matt Stover opened the game with a 44-yard field goal, and his 33-yard boot early in the fourth quarter provided the final points. Indianapolis forced four takeaways in the second half to earn the win. Reggie Wayne became the 11th player with 1,000-plus playoff receiving yards. Indianapolis limited the potent Baltimore rushing attack to 87 yards. The attendance of 67,535 set a franchise record.

	1_	2	3	4	F
Baltimore	3	0	0	0	3
Indianapolis	3	14	0	3	20



AFC CHAMPIONSHIP – JAN. 24, 2010 LUCAS OIL STADIUM

INDIANAPOLIS 30, NEW YORK JETS 17 - Attendance 67.650. Erasing an 11-point second quarter deficit by scoring the game's final 24 points, Indianapolis earned a 30-17 victory over the New York Jets in the AFC Championship Game. The Jets bolted to a 17-6 lead, but the Colts cut it to 17-13 just prior to the half. Indianapolis then tallied 17 second half points to produce the victory. Peyton Manning was 26-39-377, 3 TDs, teaming with Pierre Garcon (11-151, 1 TD; 4t) and Austin Collie (7-123, 1 TD; 16t) on the majority of his completions. Dallas Clark (4-35, 1 TD) tallied a 15-yard touchdown reception midway through the fourth quarter to give the club a 10-point lead, and the final of three Matt Stover fields goals (25, 19, 21) with 2:29 to play marked the game's final points. Manning produced his seventh career 300-plus passing playoff game. This marked the fourth time the club had two 100-plus receivers in a playoff game. Jim Caldwell became the fifth rookie head coach to reach the Super Bowl. The attendance of 67,650 set a franchise record. The Colts qualified for their fourth Super Bowl (III, V, XLI, XLIV), with all four of those contests played in Miami.

	1_	2	3	4	F
New York	0	17	0	0	17
Indianapolis	0	13	7	10	30

SUPER BOWL XLIV – FEB. 7, 2010 SUN LIFE STADIUM

NEW ORLEANS 31, INDIANAPOLIS 17 - Attendance 74,059. Scoring the first 10 points of the game and with a chance to tie matters in the waning minutes, Indianapolis fell to New Orleans in Super Bowl XLIV, 31-17, at Sun Life Stadium in Miami Gardens, Fla. The Colts bolted to a 10-0 first guarter advantage on 53- and 96-yard scoring drives, the second one ending on a 19-yard touchdown pass from Peyton Manning (31-45-333, 1 TD/INT) to Pierre Garcon (5-66, 1 TD). New Orleans cut the halftime deficit with two second quarter field goals by Garrett Hartley (46, 44, 47), with the 44-yarder coming at the gun. After recovering a second half-opening onside kick, Drew Brees (32-39-288, 2 TDs) hit Pierre Thomas on a 16-yard touchdown pass for a 13-10 Saints lead. Joseph Addai (13-77, 1 TD) tallied on a four-yard touchdown rush as the Colts took a 17-13 lead midway through the third quarter. Hartley's third boot later in the quarter cut the margin to 17-16. Brees hit Jeremy Shockey on a two-yard touchdown pass, and his twopoint pass to Lance Moore with 5:42 left in the game gave New Orleans a 24-17 lead. A final Colts chance to square the title contest ended with Tracy Porter's 74-yard interception return for a touchdown with 3:12 left. Manning recorded his eighth career 300-plus passing postseason game. Super Bowl XLIV generated an average of 106.5 million viewers to become the most watched program in United States history. The contest was seen by an estimated 153.4 million viewers.

	1	2	3	4	F
New Orleans	0	6	10	15	31
Indianapolis	10	0	7	0	17

AFC WILD CARD – JAN. 8, 2011 LUCAS OIL STADIUM

NEW YORK JETS 17, INDIANAPOLIS 16 — Attendance 65,332. A low-scoring, seesaw battle was settled at the final gun as Nick Folk booted a 32-yard field goal as the New York Jets topped the Colts, 17-16. Indianapolis earned 7-0, 10-7 and 16-14 leads, with the final one coming with 53 seconds remaining on Adam Vinatieri's 50-yard field goal. Peyton Manning was 18-26-225 passing, finding Pierre Garcon (5-112, 1 TD; 57t) for the first score. LaDainian Tomlinson (16-82, 2 TDs) had two second half one-yard touchdown rushes, tying the contest, then giving New York a 14-10 lead with 9:59 left. Vinatieri hit two other field goals (47, 32) and cut the deficit to 14-13 with 4:37 to go. The Jets rushed 38-169, while the Colts were 27-93.

	1	2	3	4	F
New York	0	0	7	10	17
Indianapolis	0	7	3	6	16

AFC WILD CARD – JAN. 6, 2013 M&T BANK STADIUM

BALTIMORE 24, INDIANAPOLIS 9 - Attendance 71,379. The Colts fell to the Baltimore Ravens by a 24-9 margin in an AFC Wild Card Playoff meeting at M&T Bank Stadium. Andrew Luck completed 28-of-54 passes for 288 yards and became the first quarterback selected No. 1 overall to start a postseason game as a rookie. Luck compiled the second-most passing yards by a rookie quarterback in a playoff game and set an NFL record for passing attempts (54) by a rookie in a single postseason game. Reggie Wayne led the team in receiving with nine catches for 114 yards. With nine catches, he improved to second all-time in postseason career receptions (92) and fourth in postseason career receiving yards (1,242). The Colts kept the game close at halftime as two Adam Vinatieri field goals cut Baltimore's lead to 10-6. Big plays held the Ravens momentum in the second half, however, as Dennis Pitta and Anguan Boldin recorded touchdown receptions of 20 and 18 yards, respectively. Boldin led both teams in receiving with 145 yards while Bernard Pierce logged 103 rushing yards. Defensively for the Colts, Robert Mathis notched sack number 4.5 in his postseason career, while contributing with seven tackles.

	1	2	3	4	F
Indianapolis	0	6	3	0	9
Baltimore	0	10	7	7	24

AFC WILD CARD – JAN. 4, 2014 LUCAS OIL STADIUM

INDIANAPOLIS 45, KANSAS CITY 44 - Attendance 63,551. After falling behind by 28 points in the second half of play, the Colts recorded the second-largest comeback in NFL postseason history, completing a 45-44 victory against Kansas City in a Wild Card meeting. The two teams combined for 1,049 net yards, which set a new NFL postseason mark while the 536 net yards. from the Colts set a franchise postseason record. Quarterback Andrew Luck threw for 443 yards and four touchdowns in the win. Down 28 points, Luck rallied Indianapolis to three touchdowns in a nine-minute span in the third quarter to bring the team within 10 points of the Chiefs lead. Luck then recovered a fumble for a five-yard touchdown prior to finding wide receiver T.Y. Hilton for the 64-yard game-winning touchdown with 4:21 remaining in the fourth quarter. Luck's passing yardage and touchdown total both rank as the second-highest marks in franchise postseason history. Wide receiver T.Y. Hilton tallied a



career-day with 13 catches for 224 yards and two touchdowns. His 13 catches tied for the second-most in an NFL postseason game and his 224 yards ranked as the third-most in league postseason annals. Running back Donald Brown contributed with a rushing and receiving touchdown and became the first Colts player with a rushing and receiving score in a playoff game in the Super Bowl era. Defensively, Robert Mathis contributed with a sack-forced fumble to go along with three tackles.

	1_	2	3	4	F
Kansas City	10	21	10	3	44
Indianapolis	7	3	21	14	45



Quarterback Andrew Luck led the Colts to the second-largest comeback in NFL postseason history with a Wild Card victory against Kansas City.

AFC DIVISIONAL – JAN. 11, 2014 GILLETTE STADIUM

NEW ENGLAND 43, INDIANAPOLIS 22 - Attendance 68,756. Indianapolis' 2013 season came to a close after the Colts fell to the New England Patriots in an AFC Divisional Playoff meeting, 43-22. The Patriots jumped out to an early 14-0 lead after LeGarrette Blount found the end zone on back-to-back drives. Blount led both teams in rushing with 166 yards and four touchdowns. The Colts found the scoreboard in the first guarter when wide receiver LaVon Brazill hauled in his first of two touchdowns from quarterback Andrew Luck. Following Blount's third score of the game in the second guarter. Indianapolis tallied eight unanswered points on two Adam Vinatieri field goals and a safety. The 21-15 deficit was as close as the Colts would get as Patriots running back Stevan Ridley tallied two rushing touchdowns and Blount added his fourth score of the contest in the second half en route to a 21-point victory. Luck completed 20-of-41 passes for 331 yards, two touchdowns and four interceptions for a 53.0 passer rating. Wide receiver T.Y. Hilton led the team in receiving with four catches for 103 yards and Brazill finished with two receptions for 73 yards and two touchdowns.

	1_	2	3	4	
Indianapolis	7	5	10	0	22
New England	14	7	8	14	43

AFC WILD CARD – JAN. 4, 2015 LUCAS OIL STADIUM

INDIANAPOLIS 26, CINCINNATI 10 - Attendance 63,385. The Colts advanced to the AFC Divisional Playoff round with a 26-10 victory over the Cincinnati Bengals at Lucas Oil Stadium. Following a 13-10 halftime advantage, Indianapolis notched 13 unanswered second half points and the defense held the Bengals to five consecutive three-and-outs. The Colts offense totaled their third-highest single-game postseason net yardage total (482 yards) as Andrew Luck completed 31-of-44 passes for 376 yards and one touchdown for a 104.0 passer rating. Luck gave Indianapolis a 20-10 lead when he found Donte Moncrief for a 36-vard touchdown in the third quarter. Adam Vinatieri contributed with 14 points, which is the third-most by a player in a single postseason game in Colts history. His four field goals made were the second-most by a kicker in Colts postseason history and he set the team record for the longest field goal in a postseason game with his 53-yard conversion in the fourth quarter. Daniel Herron tied the team record for receptions by a running back in a postseason contest (10) while T.Y. Hilton recorded his third career postseason game with 100-plus receiving yards (103). Defensively, Jerrell Freeman led the team in tackles while adding 1.5 sacks and one forced fumble.

	1_	2	3	4	F
Cincinnati	7	3	0	0	10
Indianapolis	7	6	10	3	26



The Colts offense posted 482 yards in a win against Cincinnati.

AFC DIVISIONAL – JAN. 11, 2015 SPORTS AUTHORITY FIELD AT MILE HIGH

INDIANAPOLIS 24, DENVER 13 - Attendance 76,867. Indianapolis advanced to the AFC Championship Game following a 24-13 victory over the Denver Broncos at Sports Authority Field at Mile High. The win snapped a three-game playoff road losing streak, which dated back to 2006. Denver scored a touchdown on its opening offensive drive of the game, however the Colts defense countered by holding the Broncos to three punts and one fumble on their next four possessions. Indianapolis posted back-to-back touchdown drives in the second guarter en route to a 14-10 halftime lead. Daniel Herron found the end zone on a six-yard rush followed by Andrew Luck's first touchdown pass of the game to Dwayne Allen (three yards). Luck then opened the third quarter with a 15-vard touchdown pass to Hakeem Nicks. giving the Colts a 21-10 advantage. Indianapolis' defense only allowed one second half field goal and limited Denver to 288 net yards in the victory. Luck finished the game having completed



27-of-43 passes for 265 yards, two touchdowns and two interceptions for a 76.2 passer rating. Herron led the team with 23 carries for 63 yards while adding eight receptions for 32 yards. Defensively, Vontae Davis contributed a postseason career-high five passes defensed.

	1	2	3	4	F
Indianapolis	0	14	7	3	24
Denver	7	3	0	3	13

AFC CHAMPIONSHIP – JAN. 18, 2015 GILLETTE STADIUM

NEW ENGLAND 45, INDIANAPOLIS 7 - Attendance 68,756. Indianapolis' season came to an end in the AFC Championship Game following a 45-7 defeat against the New England Patriots at Gillette Stadium. The Patriots took a 14-0 lead in the first quarter scoring touchdowns on their second and third possessions of the game. Following a D'Qwell Jackson interception, the Colts drove 73 yards in 10 plays and cut the score to 14-7 after a Zurlon Tipton one-vard touchdown run. That's as close as Indianapolis would get as the defense surrendered four consecutive touchdown drives in the second half, two of which were capped by running back LeGarrette Blount. Blount finished the game with 148 rushing yards and three touchdowns. For the Colts, Andrew Luck completed 12-of-33 passes for 126 yards, no touchdowns and two interceptions. Daniel Herron led the team with 10 rushes for 51 yards (5.1 avg.) with a long rush of 17 yards. He added two receptions for 11 yards. In three postseason contests in 2015, he totaled 20 receptions which ranks as the fourth-most catches by a Colt in a single postseason in franchise history. Following his lone extra point of the game, Adam Vinatieri set a then NFL record with his 30th career postseason game played surpassing Jerry Rice's mark of 29 games.

	1	2	3	4	F
Indianapolis	0	7	0	0	7
New England	14	3	21	7	45

AFC WILD CARD – JAN. 5, 2019 NRG STADIUM

INDIANAPOLIS 21, HOUSTON 7 - Attendance 71,798. The Colts won their Wild Card Playoff meeting against the Houston Texans, 21-7, at NRG Stadium. Indianapolis scored touchdowns on three of its first four possessions of the game to take a 21-0 lead at halftime. Andrew Luck threw touchdown passes to Eric Ebron and Dontrelle Inman while Marlon Mack contributed with a two-yard rushing touchdown. Houston scored the only points of the second half when Keke Coutee found the end zone on a six-yard reception with 10:57 remaining in the fourth guarter. The Texans got the ball back after forcing a Colts punt, but turned the ball over on downs, which clinched the victory for Indianapolis. Luck threw for 222 yards and two touchdowns while Marlon Mack led both teams in rushing with 148 yards and one score on 24 carries. Defensively, Darius Leonard led the team with 13 tackles while Kenny Moore II contributed with one interception and 1.0 sack.

	1	2	3	4	F
Indianapolis	14	7	0	0	21
Houston	0	0	0	7	7

AFC DIVISIONAL – JAN. 12, 2019 ARROWHEAD STADIUM

KANSAS CITY 31, INDIANAPOLIS 13 — Attendance 76,765. The Colts season ended following an AFC Divisional Playoff loss to the Kansas City Chiefs, 31-13, at Arrowhead Stadium. The Chiefs took a 17-0 lead in the second quarter following touchdown runs from Damien Williams and Tyreek Hill and a Harrison Butker 39-yard field goal. Indianapolis got on the board in the second quarter with a blocked punt recovered by Zach Pascal for a touchdown. Chiefs quarterback Patrick Mahomes added a four-yard touchdown run with 1:40 remaining in the second quarter to give Kansas City a 24-7 halftime lead. The teams traded touchdowns in the fourth quarter as Kansas City clinched a 31-13 victory. Andrew Luck threw for 203 yards and one touchdown and T.Y. Hilton caught four passes for 60 yards and one score. Defensively, Darius Leonard led the team with 14 tackles while adding one forced fumble and one fumble recovery.

	1_	2	3	4	_ F
Indianapolis	0	7	0	6	13
Kansas City	14	10	0	7	31

AFC WILD CARD – JAN. 9, 2021 BILLS STADIUM

BUFFALO 27, INDIANAPOLIS 24 - Attendance 6,772. The Colts were defeated by the Bills, 27-24, at Bills Stadium. Indianapolis took a 10-7 lead into the second quarter on a Rodrigo Blankenship field goal and a Jonathan Taylor one-yard score. With the Colts driving again, Buffalo recorded a goal line stand and drove 96 yards on its ensuing possession to take a 14-10 halftime advantage. The Bills notched a field goal on their opening possession of the second half and posted a 35-yard touchdown pass to Stefon Diggs at the start of the fourth quarter to take a 24-10 lead. Indianapolis then answered with a nine-yard touchdown pass to Zach Pascal at the 11:32 mark of the fourth quarter. Following another Buffalo field goal, Colts quarterback Philip Rivers found Jack Doyle for a 27-yard touchdown reception to cut the Bills lead to three. The Indianapolis defense forced a punt and with 2:30 remaining in the contest drove 39 yards on its next possession but failed to score. Rivers completed 27-of-46 passes for 309 yards and two touchdowns for a 93.5 passer rating. Taylor led the team in rushing with 21 carries for 78 yards and a score while Michael Pittman Jr. led with five receptions for 90 yards. Defensively, Darius Leonard led the team with 12 tackles while Denico Autry added 1.5 sacks and one forced fumble.



Wide receiver Michael Pittman Jr. totaled 90 receiving yards in his playoff debut



ALL-TIME HONORS

ALL-PRO AND ALL-NFL TEAMS

(BOLD designates first-team)

RB-Alan Ameche

WR-Raymond Berry

DE-Gino Marchetti

RB-Lenny Moore OT-Jim Parker LB-Bill Pellington

DB-Bobby Boyd

DE-Gino Marchetti

- 1	F	R	FI	N	n
-	_	<u>u</u>	_		ᅩ

AP-Associated Press HOF-Pro Football Hall of Fame PFWA-Pro Football Writers of Amer. SI-Sports Illustrated

CPFN-College and Pro Football Newsweekly NEA-Newspaper Enterprise Association SN-Sporting News

FD-Football Digest NYN-New York (Daily) News UPI-United Press International USA-USA Today

AP. NYN

AP, UPI, NEA, NYN

FN-Football News PFW-Pro Football Weekly

	1950
WR-Paul Salata	AP
HB-Billy Stone	AP
	1953
LB-Alex Agase	AP, UPI
OG-Dick Barwegan	AP
C-Brad Ecklund	NYN
HB-Tom Keane	AP, UPI, NYN
OG-Bill Lange	NYN
DB-Bert Rechichar	UPI, NYN, AP
RB-George Taliaferro	AP
	1954
DT-Art Donovan	AP, UPI, NYN, SN
HB-Tom Keane	UPI
DE-Gino Marchetti	AP, UPI

	1955
RB-Alan Ameche	AP, UPI, SN, NYN, NEA
LB-Joe Campanella	AP
DT-Art Donovan	AP, UPI, NEA, SN, NYN
DT-Tom Finnin	AP
DE-Gino Marchetti	NEA, NYN, AP
DB-Bert Rechichar	NEA, NYN, UPI, AP
QB-George Shaw	AP
C-Dick Szymanski	UPI, NYN, AP

1956

UPİ

	1330
RB-Alan Ameche	AP, NYN, NEA
DT-Art Donovan	AP, NEA, NYN, UPI
DE-Gino Marchetti	NEA, NYN, AP, UPI
RB-Lenny Moore	NYN

DB-Bert Rechichar

	195/
WR-Raymond Berry	AP
DB-Milt Davis	AP, UPI, NYN
DT-Art Donovan	AP, UPI, NEA, NYN
DE-Gino Marchetti	AP, NEA, UPI, NYN
RB-Lenny Moore	UPI, NEA
TE-Jim Mutscheller	UPI, NEA, NYN
OG-Art Spinney	NYN
QB-John Unitas	NEA, AP, UPI, NYN

	1958
RB-Alan Ameche	AP, UPI, NYN, NEA
WR-Raymond Berry	AP, UPI, NEA, NYN
DT-Art Donovan	NYN, UPI, AP, NEA
DT-Gene Lipscomb	AP, UPI, NEA, NYN
DE-Gino Marchetti	AP, NEA, UPI, NYN
RB-Lenny Moore	AP, UPI, NEA, NYN
DB-Andy Nelson	NYN, AP, UPI, NEA
OT-Jim Parker	AP, UPI, NEA, NYN
LB-Bill Pellington	NEA
OG-Alex Sandusky	UPI
OG-Art Spinney	AP, UPI, NEA
DB-Carl Taseff	AP, UPI
QB-John Unitas	NEA, AP, UPI, NYN

DB-Milt Davis DT-Gene Lipscomb DT-Gene Lipscomb DE-Gino Marchetti RB-Lenny Moore DB-Andy Nelson OT-Jim Parker LB-Bill Pellington LB-Don Shinnick OG-Art Spinney DB-Carl Taseff OB-John Unitas	NEA, UPI, NYN AP, UPI, NYN, NEA AP, NEA, UPI, NYN AP, NEA, NYN, UPI NYN, UPI AP, UPI, NEA, NYN NEA UPI UPI, NYN, AP, NEA UPI NEA, AP, UPI, NYN
	1960
WR-Raymond Berry DE-Ordell Braase DT-Art Donovan DT-Gene Lipscomb DE-Gino Marchetti RB-Lenny Moore DB-Andy Nelson C-Buzz Nutter OT-Jim Parker LB-Bill Pellington DB-John Sample LB-Don Shinnick OG-Art Spinney QB-John Unitas	AP, UPI, NEA, NYN, NYN, UPI AP, NEA, NYN, UPI AP, NEA, UPI, NYN AP, UPI, NEA, NYN UPI, NEA UPI AP, UPI, NEA, NYN NEA, UPI NYN UPI NEA, UPI NYN UPI NEA, UPI UPI, NYN, NEA
WR-Raymond Berry	1961 NEA, UPI
vvii-naymonu beny	INLA, ULI

AP, NEA, UPI, NYN AP, UPI, NEA, NYN AP, NEA, NYN, UPI

1962 UPI, NEA

AP, NEA, UPI, FN

NEA

DB-Andy Nelson OT-Jim Parker LB-Bill Pellington LB-Don Shinnick	UPI AP, NEA, FN, UPI UPI, NEA UPI
	1963
WR-Raymond Berry	AP, UPI
DB-Bobby Boyd	AP
TE-John Mackey	UPI
DE-Gino Marchetti	NEA, NYN, AP, UPI
OT-Jim Parker	AP, NEA, UPI, NYN
LB-Don Shinnick	AP
C-Dick Szymanski	AP
QB-John Ünitas	AP, UPI, NYN, NEA
	4004
W/D D D	<u>1964</u>
WR-Raymond Berry	UPI
DB-Bobby Boyd	AP, UPI, NEA, NYN, FN



1964 (cont)

DE-Ordell Braase DB-Jerry Logan DE-Gino Marchetti RB-Lenny Moore OT-Jim Parker LB-Bill Pellington OT-George Preas OG-Alex Sandusky LB-Steve Stonebreaker C-Dick Szymanski QB-John Únitas OT-Bob Voael

UPI AP, NEA, UPI, NYN, FN AP, UPI, NEA, NYN, FN AP, UPI, NEA, NYN, FN NEA, AP, UPI

AP, UPI, NEA AP, UPI, NEA, NYN UPI, NYN AP. UPI

NEA, AP, UPI, NYN, FN NEA. UPI

1965

WR-Raymond Berry DB-Bobby Boyd DE-Ordell Braase LB-Dennis Gaubatz TE-John Mackey WR-Jimmy Orr OT-Jim Parker OG-Alex Sandusky LB-Steve Stonebreaker NYN, UPI, NEA C-Dick Szymanski QB-John Únitas OT-Bob Vogel

NEA, AP, NYN AP, UPI, NEA, NYN, FN NEA. NYN. UPI FN, UPI AP. UPI AP, NEA, UPI, NYN AP. UPI. NEA. NYN. FN

UPI AP. UPI

NEA, AP, UPI, NYN NEA. NYN. AP. UPI

1966 UP

WR-Raymond Berry DB-Bobby Boyd DF-Ordell Braase TE-John Mackey OT-Jim Parker OT-Bob Voael

UPI. PFWA. AP. NYN NEÁ, AP, UPI AP, UPI, NEA, NYN, PFWA NYN, UPI LIPI

DB-Bobby Boyd DE-Ordell Braase TF-John Mackey DT-Fred Miller WR-Willie Richardson C-Dick Szymanski OB-John Unitas OT-Bob Vogel

DB-Rick Volk

1967 FN. UPI NYN, AP, UPI, NEA, FN AP, NEA, NYN, UPI, FN

AP, UPI, NEA, NYN, NEA FΝ NEA, AP, UPI, NYN, FN

NEA FN

1968

DB-Bobby Boyd LB-Mike Curtis DB-Jerry Logan TE-John Mackey DT-Fred Miller QB-Earl Morrall OG-Glenn Ressler WR-Willie Richardson DT-Billy Ray Smith DE-Bubba Śmith OT-Bob Voael DB-Rick Volk

AP, UPI, NYN, FN, PFWA AP, UPI, NYN, FN, PFWA, PFW, NEA PFWA AP. UPI. NEA. NYN. PFWA. FN. PFW UPI, NYN, PFWA AP. UPI. NEA. NYN. FN. PFWA NYN, FN PFWA

AP, UPI, NYN, PFWA NYN, UPI, FN, PFWA, AP, NEA NEA. PFWA. UPI

1969

C-Bill Curry LB-Mike Curtis P-David Lee **RB-Tom Matte** OT-Bob Vogel DB-Rick Volk

AP. UPI. PFW NEA, NYN HOF, PFWA, NEA, PFW NEA, PFW LIPL NYN NEÁ



Jim Parker

1970 PFWA P-David Lee DE-Bubba Smith FN. PFWA 1971

C-Bill Curry LB-Mike Curtis LB-Ted Hendricks DE-Bubba Smith DR-Rick Volk

NEA, FN, PFWA AP, NEA, FN, PFWA, PFW FN, AP, NEA, PFWA, PFW NEA. PFWA, AP

LB-Ted Hendricks AP. NEA

LB-Ted Hendricks NFA

I B-Mike Curtis

DF-Fred Cook DE-John Dutton OT-George Kunz RB-Lvdell Mitchell IB-Stan White

1975 NYN AP, FN, PFWA AP. FN. PFW. PFWA **CPFN** FΝ

1973

1974

WR-Roger Carr DE-John Dutton DT-Joe Fhrmann QB-Bert Jones OT-George Kunz K-Toni Linhart RB-Lvdell Mitchell NYN, AP, PFWA, NEA AP, NYN, PFWA PFWA AP. PFWA. NEA. FN. NYN PFWA, AP, NEA NYN AP. NYN

1977 DT-Mike Barnes SN, NYN DB-Lvle Blackwood AΡ AP, NEA QB-Bert Jones AP, NEA OT-George Kunz AP RB-Lydell Mitchell NYN I B-Stan White

1983 K-Raul Allegre FD NFA P-Rohn Stark AP. FD. NEA



	1984		1999
LB-Vernon Maxwell P-Rohn Stark	CPFN NEA, CPFN	TE-Ken Dilger OT-Tarik Glenn	FD CPFN
1 Holli Otalk		WR-Marvin Harrison	AP, CPFN, FD, PFW/PFWA, SI, SN
C-Ray Donaldson	1985 AP	RB-Edgerrin James QB-Peyton Manning	AP, CPFN, FD, PFW/PFWA, SN, USA AP, CPFN, FD
OT-Chris Hinton	NYN, AP, NEA, FD	ST-Ratcliff Thomas	SI
P-Rohn Stark	NEA, AP	K-Mike Vanderjagt	SI, AP, CPFN, FD
C-Ray Donaldson	1986	WR-Marvin Harrison	2000 CPFN, FD, PFW/PFWA, SI, AP
OT-Chris Hinton	AP	RB-Edgerrin James	FD, SN, AP, CPFN
P-Rohn Stark	NEA, CPFN, AP	QB-Peyton Manning	AP
V D D: :	1987	M/D A A . III .	2001
K-Dean Biasucci I B-Duane Bickett	USA, AP, NEA, CPFN, FD USA, AP, NEA	WR-Marvin Harrison	CPFN, AP
RB-Eric Dickerson	AP, PFWA, NEA, SN, CPFN, USA, FD,		2002
C Pay Danaldoon	PFW	WR-Marvin Harrison	AP, CPFN, FD, PFW/PFWA, SI, SN
C-Ray Donaldson OT-Chris Hinton	NYN, AP, NEA, FD SN. FD. CPFN		2003
LB-Cliff Odom	CPFN	DE-Dwight Freeney	FD, AP
OG-Ron Solt	NEA, CPFN, FD, AP	WR-Marvin Harrison QB-Peyton Manning	SI, SN, AP, FD AP, SN, PFW/PFWA, FD
	1988	C-Jeff Saturday	FD
K-Dean Biasucci	SN, NYN, AP	K-Mike Vanderjagt	AP, PFW/PFWA, SN, FD, SI
LB-Duane Bickett RB-Fric Dickerson	AP Ap, Pfwa, Nea, SN, USA, FD, Pfw,		2004
	CPFN	DE-Dwight Freeney	AP, PFW/PFWA, CPFN, SI, SN, FD
C-Ray Donaldson OT-Chris Hinton	CPFN, NEA, AP NEA, AP	WR-Marvin Harrison RB-Edgerrin James	FD, SN, AP, CPFN FD, SI, SN, AP, CPFN
OT-GIIIS HIIILOH	NEA, AI	QB-Peyton Manning	AP, SN, PFW/PFWA, FD, SI, CPFN
	1989	C-Jeff Saturday	FD
OT-Chris Hinton	AP, NEA	DE-Dwight Freeney	AP, PFW/PFWA, SN
	1990	WR-Marvin Harrison	AP
LB-Jeff Herrod P-Rohn Stark	AP NFA, AP	LB-Cato June	PFW/PFWA, AP Si
PR-Clarence Verdin	PFW, CPFN, AP	OG-Ryan Lilja QB-Peyton Manning	AP, SN, PFW/PFWA
		DB-Bob Sanders	AP
LB-Jeff Herrod	1992 AP	C-Jeff Saturday	AP
P-Rohn Stark	NEA, CPFN, SN, FD, AP	W.D. M	2006
PR-Clarence Verdin OT-Will Wolford	AP AP	WR-Marvin Harrison QB-Peyton Manning	AP, PFW/PFWA, SI, SN, USA SI, USA, AP
O1-VVIII VVOIIOIU	A	C-Jeff Saturday	USA, AP
D. D. Iv. Charle	1993 AP	WR-Reggie Wayne	USA
P-Rohn Stark			
DD Day Duaharan	1994 AP		
DB-Ray Buchanan RB-Marshall Faulk	AP, CPFN, FD		
RB-Marshall Faulk	1995 AP		
QB-Jim Harbaugh	FD		
	1996		
K-Cary Blanchard	AP, PFW/PFWA, SN, FD, CPFN		
P-Chris Gardocki	AP, PFW/PFWA, SN, FD		
	1998		
RB-Marshall Faulk	AP, SI, CPFN, FD		
P-Chris Gardocki	CPFN		
		Dwight Freeney	



Dwight Freeney



	2007		2014
DB-Bob Sanders	AP, PFW/PFWA, SI, USA, SN	K-Adam Vinatieri	AP, PFW/PFWA, SN
C-Jeff Saturday	AP, PFW/PFWA, SI. USA	P-Pat McAfee	AP, PFW/PFWA
WR-Reggie Wayne	SI, AP		2016
	2008	P-Pat McAfee	SN
TE-Dallas Clark	SI		2018
QB-Peyton Manning	AP, PFW/PFWA, SI	G-Quenton Nelson LB-Darius Leonard	AP, SN, PFW/PFWA AP
	2009		2019
TE-Dallas Clark	SI, AP, PFW PFWA, SN	G-Quenton Nelson LB-Darius Leonard	AP, SN, PFW/PFWA
DE-Dwight Freeney	AP, PFW/PFWA, SI, SN		2020
QB-Peyton Manning	AP, SN, PFW PFWA, SI	DT-DeForest Buckner LB-Darius Leonard	AP, PFW/PFWA AP, SN
WR-Reggie Wayne	AP	G-Quenton Nelson S-George Odum	AP, SN, PFW/PFWA AP, PFW/PFWA
	2010	C-Ryan Kelly	AP AP
WR-Reggie Wayne	AP, PFW/PFWA	LS-Luke Rhodes	AP
	2013		
LB-Robert Mathis	AP, SN, PFW/PFWA		



In 2018, LB-Darius Leonard and G/C-Quenton Nelson were each selected as Associated Press First Team All-Pros. Leonard and Nelson join Pro Football Hall of Famers Dick Butkus and Gale Sayers (Chicago, 1965) as the second pair of rookie teammates to be selected First Team All-Pro since the Associated Press started selecting All-Pro teams in 1940.



ALL-CONFERENCE SELECTIONS

		1956	
RB-Alan Ameche	SN		DT-Gino Marchetti
DT-Art Donovan	SN		OT-Jim Parker
DT-Gino Marchetti	SN		
		1957	DT-Gino Marchetti
WR-Raymond Berry	SN		
DB-Milt Davis	SN		
DT-Art Donovan	SN		DT-Gino Marchetti
DT-Gino Marchetti	SN		RB-Lenny Moore
RB-Lenny Moore	SN		OT-Jim Parker
OT-Jim Parker	SN		LB-Bill Pellington
		1958	QB-John Unitas
WR-Raymond Berry	SN	1330	
DT-Gene Lipscomb	SN		WR-Jimmy Orr
DT-Gino Marchetti	SN		OT-Jim Parker
RB-Lenny Moore	SN		LB-Steve Stonebreake
LB-Andy Nelson	SN		OT-Bob Vogel
LB-Bill Pellington	SN		
OG-Art Spinney	SN		
QB-John Unitas	SN		P-David Lee
			TE-John Mackey
		1959	OT-Bob Vogel
WR-Raymond Berry	SN		
DT-Gino Marchetti	SN		DD D 11 D 1
RB-Lenny Moore	SN		DB-Bobby Boyd
LB-Andy Nelson OT-Jim Parker	SN		TE-John Mackey
OB-John Unitas	SN SN		WR-Willie Richardson OB-John Unitas
UB-JOHN UNITAS	211		OT-Bob Vogel
		1960	O1-bon voger
WR-Raymond Berry	SN		
DT-Gene Lipscomb	SN		DB-Bobby Boyd
RB-Lenny Moore	SN		TE-John Mackey
LB-Andy Nelson	SN		QB-Earl Morrall
OT-Jim Parker	SN		OG-Dan Sullivan
QB-John Unitas	SN		OT-Bob Vogel
		1961	
DT-Gino Marchetti	SN		LB-Mike Curtis
			P-David Lee
RB-Lenny Moore	SN		
RB-Lenny Moore LB-Andy Nelson OT-Jim Parker	SN SN SN		RB-Tom Matte OT-Bob Vogel



Gino Marchetti

OT-Jim Parker	SN			
LB-Bill Pellington	SN			
QB-John Unitas	SN			
QD-JUIII UIII as	311			
	1965			
WR-Jimmy Orr	SN			
OT-Jim Parker	SN			
LB-Steve Stonebreaker	SN			
OT-Bob Vogel	SN			
D.D	<u>1966</u>			
P-David Lee	SN			
TE-John Mackey	SN			
OT-Bob Vogel	SN			
	1967			
DB-Bobby Boyd	SN			
TE-John Mackey	SN			
WR-Willie Richardson	SN			
QB-John Unitas	SN			
OT-Bob Vogel	SN			
	1968			
DB-Bobby Boyd	SN			
TE-John Mackey	SN			
QB-Earl Morrall	SN			
OG-Dan Sullivan	SN			
OT-Bob Vogel	SN			
1969				
LB-Mike Curtis	SN			
P-David Lee	SN			
RB-Tom Matte	SN			
OT-Bob Vogel	SN			
·				
DD Marra Dulaiah	1970			
RB-Norm Bulaich	UPI-2			
C-Bill Curry	UPI-HM			
LB-Mike Curtis	UPI-2			

LB-Ted Hendricks	UPI-HM			
WR-Eddie Hinton	UPI-HM UPI-HM			
	UPI-HM			

SN, UPI-1

SN, UPI-HM

UPI-2

UPI-2

DE-Bubba Smith

QB-John Unitas

OT-Bob Vogel

DB-Rick Volk

1962 SN SN

1963 SN

1964 SN SN



	1971		1983	
C-Bill Curry	AP, UPI, PFW, SN	K-Raul Allegre	UPI-2	
LB-Mike Curtis	UPI-2	OT-Chris Hinton	UPI-2, PFW	
LB-Ted Hendricks	AP-1, UPI-1, SN, PFW	P-Rohn Stark	UPI-2	
DB-Jerry Logan	SN, UPI-2			
LB-Ray May	UPI-HM		1984	
DE-Bubba Smith	SN, UPI-1, AP-1, PFW	P-Rohn Stark	UPI-2	
DB-Charlie Stukes	UPI-HM			
OT-Bob Vogel	UPI-2, PFW	00.5	1985	
DB-Rick Volk OG-John Williams	AP-1, PFW, UPI-2	CB-Eugene Daniel OT-Chris Hinton	FN UPI-1	
OG-John Williams	UPI-HM	P-Rohn Stark	UPI-1 UPI-1, FN	
	1972	r-nulli Staik	UFI-1, FIN	
C-Bill Curry	UPI-HM		1986	
LB-Ted Hendricks	AP-1, UPI-1	C-Ray Donaldson	UPI-2	
EB Tou Hondrioko	711 1, 011 1	OT-Chris Hinton	PFW, UPI-1, FN	
	1973	P-Rohn Stark	UPI-1, FN, PFW	
LB-Ted Hendricks	AP-1, UPI-2			
			1987	
	1974	K-Dean Biasucci	UPI-1, PFW, FN	
LB-Mike Curtis	UPI-2	LB-Duane Bickett	UPI-1, PFW, FN	
		RB-Eric Dickerson	UPI-1, PFW, FN	
TE D 101 :	1975	C-Ray Donaldson	UPI-2	
TE-Raymond Chester	UPI-HM	OT-Chris Hinton	UPI-2, PFW	
DE-Fred Cook DE-John Dutton	NYN AD 1 LIDI 2 CM	OG-Ron Solt	UPI-1, PFW, FN	
DT-Joe Ehrmann	AP-1, UPI-2, SN UPI-HM		1988	
QB-Bert Jones	UPI-2	LB-Duane Bickett	UPI-2	
OT-George Kunz	AP-1, UPI-1, SN, PFW, NYN	RB-Eric Dickerson	UPI-1, PFW, FN	
RB-Lydell Mitchell	UPI-2	C-Ray Donaldson	UPI-2, PFW, FN	
= ,		OT-Chris Hinton	UPI-2	
	1976			
WR-Roger Carr	AP-1, UPI-2, SN, PFW, NYN		1989	
OG-Elmer Collett	UPI-HM	C-Ray Donaldson	UPI-2, FN	
DE-Fred Cook	UPI-2	OT-Chris Hinton	PFW, UPI-1	
DE-John Dutton	AP-1, SN, UPI-1, PFW, NYN	P-Rohn Stark	FN	
DT-Joe Ehrmann	UPI-1, NYN	PR-Clarence Verdin	PFW	
QB-Bert Jones OT-George Kunz	AP-1, UPI-1, NYN		4000	
K-Toni Linhart	AP-1, UPI-1, SN, PFW, NYN UPI-1, SN, PFW, NYN	LB-Jeff Herrod	1990 UPI-2, FN	
RB-Lydell Mitchell	AP-1, UPI-1, SN, NYN	P-Rohn Stark	UPI-2, FIN UPI-1, PFW	
TID LYGGII WITGIIGII	AI 1, 011 1, 010, 10110	PR-Clarence Verdin	PFW, UPI-1, FN	
	1977	TH Glaronoo Vorain	11 11, 011 1, 111	
DT-Mike Barnes	SN, UPI-2		1992	
S-Lyle Blackwood	UPI-HM	TE-Kerry Cash	FN	
DE-Fred Cook	UPI-2, SN	P-Rohn Stark	FN, PFW	
DE-John Dutton	UPI-1, PFW	PR-Clarence Verdin	PFW, UPI-1, FN	
DT-Joe Ehrmann	UPI-HM			
OT-George Kunz	UPI-1, SN, PFW		1994	
K-Toni Linhart	UPI-2	DB-Ray Buchanan	UPI-2	
RB-Lydell Mitchell	UPI-1, SN, PFW	RB-Marshall Faulk	UPI-1, PFW, FN	
LB-Stan White	UPI-2		4005	
	1980	RB-Marshall Faulk	1995 UPI-2	
DB-Bruce Laird	UPI-HM, PFW, NYN	QB-Jim Harbaugh	UPI-2 UPI-1, PFW, FN	
חים-חומים Falla	OTTTIIVI, IT VV, INTIN	αρ-σιιι HarbaugH	OTT-1, IT VV, IIV	
	1982		1996	
P-Rohn Stark	UPI-2, NYN	K-Cary Blanchard	UPI-1, FN	
	•	P-Chris Gardocki	UPI-1, FN	
			*	





	l Fa	

Marshall Faulk		
	1998	
RB-Marshall Faulk	PFW, FN	
	1999	
OT-Tarik Glenn	FN	
WR-Marvin Harrison	FN, PFW/PFWA	
RB-Edgerrin James	FN, PFW/PFWA	
QB-Peyton Manning	FN, PFW/PFWA	
K-Mike Vanderjagt	FN	
	2000	
WR-Marvin Harrison	FN, PFW/PFWA	
RB-Edgerrin James	FN, PFW/PFWA	
	2001	
WR-Marvin Harrison	FN, PFW/PFWA	
	2002	
WR-Marvin Harrison	PFW/PFWA	
	2003	
DE-Dwight Freeney	PFW/PFWA	
WR-Marvin Harrison	PFW/PFWA	
QB-Peyton Manning	PFW/PFWA	
K-Mike Vanderjagt	PFW/PFWA	
	2004	
DE-Dwight Freeney	PFW/PFWA	
WR-Marvin Harrison	PFW/PFWA	
QB-Peyton Manning	PFW/PFWA	
	2005	
DE-Dwight Freeney	PFW/PFWA	
WR-Marvin Harrison	PFW/PFWA	
RB-Edgerrin James	PFW/PFWA	
LB-Cato June	PFW/PFWA	
QB-Peyton Manning	PFW/PFWA	
S-Bob Sanders	PFW/PFWA	
C-Jeff Saturday	PFW/PFWA	
	2006	
WR-Marvin Harrison	PFW/PFWA	
QB-Peyton Manning	PFW/PFWA	
	FFVV/FFVVA	

	2007	
S-Bob Sanders	PFW/PFWA	
C-Jeff Saturday	PFW/PFWA	
WR-Reggie Wayne	PFW/PFWA	
	2008	
QB-Peyton Manning	PFW/PFWA	
DE-Robert Mathis	PFW/PFWA	
	2009	
TE-Dallas Clark	PFW/PFWA	
DE-Dwight Freeney	PFW/PFWA	
QB-Peyton Manning	PFW/PFWA	
	2010	
DE-Dwight Freeney	PFW/PFWA	
DE-Robert Mathis	PFW/PFWA	
WR-Reggie Wayne	PFW/PFWA	
	2013	
LB-Robert Mathis	PFW/PFWA	
	2014	
P-Pat McAfee	PFW/PFWA	
K-Adam Vinatieri	PFW/PFWA	
	2016	
WR-T.Y. Hilton	PFW/PFWA	_
P-Pat McAfee	PFW/PFWA	
	2018	
LB-Darius Leonard	PFW/PFWA	
G-Quenton Nelson	PFW/PFWA	
	2019	
LB-Darius Leonard	PFW/PFWA	
G-Quenton Nelson	PFW/PFWA	
	2020	
DT-DeForest Buckner	PFW/PFWA	
C-Ryan Kelly	PFW/PFWA	
LB-Darius Leonard	PFW/PFWA	
G-Quenton Nelson	PFW/PFWA	
S-George Odum	PFW/PFWA	



NFL ALL-ROOKIE TEAMS

1972 - OT-Tom Drougas (PFW)

1974 - DE-John Dutton (PFWA, UPI, PFW, FD) DE-Fred Cook (UPI, FD)

1976 - DT-Ken Novak (PFWA) 1979 - DB-Larry Braziel (PFWA)

1980 - WR-Ray Butler (PFWA, UPI, PFW, FD)

1981 - DT-Bubba Green (PFW) DE-Donnell Thompson (PFWA, UPI, PFW)

1982 - WR-Matt Bouza (FD) LB-Johnie Cooks (PFWA) DT-Leo Wisniewski (PFWA, PFW) P-Rohn Stark (PFWA, PFW, FD) DB-James Burroughs (FD) DE-Fletcher Jenkins (PFW)

1983 - OG-Chris Hinton (PFWA, UPI, FD) LB-Vernon Maxwell (PFWA, UPI, FD) OT-Jim Mills (UPI)

1984 - OG-Ron Solt (PFWA, UPI, PFW, FD) DE-BlaiseWinter (PFWA, UPI, PFW, FD)

1985 - LB-Duane Bickett (PFWA, UPI, FD)
DB-Anthony Young (UPI)

1986 - WR-Bill Brooks (PFWA, UPI, PFW, FD) DE-Jon Hand (PFW)

1987 - DB-Freddie Robinson (UPI, PFW, FD) 1988 - LB-O'Brien Alston (PFWA, UPI, PFW, FD)

OB-Chris Chandler (PFWA, UPI, PFW, CPFN, FD) 1989 - WR-Andre Rison (PFWA, UPI, PFW, CPFN, FD)

1990 - QB-Jeff George (PFWA, UPI, PFW, CPFN, FD, FN)

1992 - LB-Quentin Coryatt (PFWA) DE-Steve Emtman (PFWA, FN)

1993 - DB-Ray Buchanan (FN) 1994 - RB-Marshall Faulk (PFWA, CPFN, FN)

1995 - TE-Ken Dilger (PFWA, FN) 1996 - WR-Marvin Harrison (FN)

1997 - OG-Tarik Glenn (CPFN, PFW/PFWA)

1998 - DL-Larry Chester (PFW/PFWA)

QB-Peyton Manning (CPFN, PFW/PFWA, FN, FD) QG-Steve McKinney (PFW/PFWA) WR-Jerome Pathon (CPFN, PFW/PFWA, FN, FD)

K-Mike Vanderjagt (CPFN, PFW/PFWA, FN, FD)

1999 - RB-Edgerrin James (CPFN, FD, FN, PFW/PFWA) LB-Milke Peterson (FD, FN, PFW/PFWA) P-Hunter Smith (CPFN, PFW/PFWA) KR-Terrence Wilkins (FD, FN, PFW/PFWA)

2001 - DB-Idrees Bashir (PFW/PFWA)

2002 - DE-Dwight Freeney (PFW/PFWA)

2003 - TE-Dallas Clark (FD)
DE-Robert Mathis (FD)
OG-Steve Sciullo (FD)
2004 - OG-Jake Scott (FD)

2007 - DT-Ed Johnson (PFW/PFWA) OT-Tony Ugoh (PFW/PFWA)

2008 - OG-Mike Pollak (PFW/PFWA) C-Jamey Richard (PFW/PFWA)

2009 - WR-Austin Collie (PFW/PFWA, SN) DB-Jacob Lacey (PFW/PFWA, SN) P-Pat McAfee (PFW/PFWA, SN)

2010 - LB-Pat Angerer (PFW/PFWA, SN)

2012 - TE-Dwayne Allen (PFW/PFWA) WR/PR-T.Y. Hilton (PFW/PFWA)

2017 - P-Rigoberto Sanchez (PFW/PFWA)

2018 - LB-Darius Leonard (PFW/PFWA) G-Quenton Nelson (PFW/PFWA) T-Braden Smith (PFW/PFWA)

2020 - K-Rodrigo Blankenship (PFW/PFWA) LB-Jordan Glasgow (PFW/PFWA) CB-Isaiah Rodgers (PFW/PFWA) RB-Jonathan Taylor (PFW/PFWA)



PRO BOWL COLTS

(Selections by season; *MVP; #Did Not Play)

- 1953 Dick Barwegan, Art Donovan, Tom Keane, George Taliaferro
- 1954 Art Donovan (2), Gino Marchetti, Buddy Young
- 1955 Alan Ameche, Art Donovan (3), Gino Marchetti (2), Bert Rechichar, Dick Szymanski
- 1956 Alan Ameche (2), Art Donovan (4), Gino Marchetti (3), Lenny Moore, Bert Rechichar (2)
- 1957 Alan Ameche (3), Art Donovan (5), Gino Marchetti (4), Jim Mutscheller, Bert Rechichar (3*), John Unitas
- 1958 Alan Ameche (4), Raymond Berry, Don Joyce, Gene Lipscomb, Gino Marchetti (5#), Lenny Moore (2), Jim Parker, John Unitas (2)
- 1959 Raymond Berry (2), Gene Lipscomb (2*), Gino Marchetti (6), Lenny Moore (3), Jim Parker (2), Art Spinney, John Unitas (3*)
- 1960 Raymond Berry (3#), Gino Marchetti (7), Lenny Moore (4), Andy Nelson, Jim Parker (3), Art Spinney (2), John Unitas (4*)
- 1961 Raymond Berry (4), Gino Marchetti (8), Lenny Moore (5), Jim Parker (4), John Unitas (5)
- 1962 Gino Marchetti (9), Lenny Moore (6), Jim Parker (5), Dick Szymanski (2), John Unitas (6)
- 1963 Raymond Berry (5), John Mackey, Gino Marchetti (10*), Jim Parker (6), John Unitas (7*)
- 1964 Raymond Berry (6), Bobby Boyd, Gino Marchetti (11), Lenny Moore (7), Jim Parker (7), Dick Szymanski (3), Bob Vogel, John Unitas (8)
- 1965 Jerry Logan, John Mackey (2), Jimmy Orr, Jim Parker (8), Bob Vogel (2)
- 1966 Ordell Braase, Lenny Lyles, John Mackey (3), John Unitas (9)
- 1967 Ordell Braase (2), John Mackey (4), Fred Miller, Willie Richardson, John Unitas (10), Bob Vogel (3), Rick Volk
- 1968 Bobby Boyd (2), Mike Curtis, John Mackey (5), Tom Matte, Fred Miller (2), Earl Morrall, Willie Richardson (2), Bob Vogel (4#)
- 1969 Tom Matte (2), Fred Miller (3#), Rick Volk (2)
- 1970 Mike Curtis (2), Jerry Logan (2), Bubba Smith
- 1971 Norm Bulaich, Bill Curry, Mike Curtis (3), Ted Hendricks, Jerry Logan (3), Bubba Smith (2), Bob Vogel (5), Rick Volk (3)
- 1972 Bill Curry (2), Ted Hendricks (2), Bruce Laird
- 1973 Ted Hendricks (3)
- 1974 Mike Curtis (4)
- 1975 John Dutton, George Kunz, Lydell Mitchell
- 1976 Roger Carr, John Dutton (2), Bert Jones, George Kunz (2), Toni Linhart, Lydell Mitchell (2)
- 1977 Mike Barnes, John Dutton (3), George Kunz (3), Toni Linhart (2), Lydell Mitchell (3)
- 1979 Joe Washington
- 1983 Chris Hinton
- 1985 Chris Hinton (2), Rohn Stark
- 1986 Ray Donaldson, Chris Hinton (3), Rohn Stark (2)

- 1987 Dean Biasucci, Duane Bickett, Eric Dickerson, Ray Donaldson (2), Chris Hinton (4), Ron Solt
- 1988 Eric Dickerson (2), Ray Donaldson (3), Chris Hinton (5)
- 1989 Eric Dickerson (3), Ray Donaldson (4), Chris Hinton (6)
- 1990 Rohn Stark (3), Clarence Verdin
- 1992 Rohn Stark (4), Clarence Verdin (2)
- 1994 Marshall Faulk (*)
- 1995 Marshall Faulk (2), Jim Harbaugh, Will Wolford
- 1996 Cary Blanchard, Chris Gardocki
- 1998 Marshall Faulk (3)
- 1999 Marvin Harrison, Edgerrin James, Peyton Manning
- 2000 Marvin Harrison (2), Edgerrin James (2), Peyton Manning (2)
- 2001 Ken Dilger, Marvin Harrison (3)
- 2002 Marvin Harrison (4), Peyton Manning (3)
- 2003 Dwight Freeney, Marvin Harrison (5), Peyton Manning (4), Mike Vanderjagt
- 2004 Dwight Freeney (2), Tarik Glenn, Marvin Harrison (6), Edgerrin James (3), Peyton Manning (5*)
- 2005 Dwight Freeney (3), Tarik Glenn (2), Marvin Harrison (7), Edgerrin James (4), Cato June, Peyton Manning (6), Bob Sanders, Jeff Saturday
- 2006 Tarik Glenn (3), Marvin Harrison (8#), Peyton Manning (7), Jeff Saturday (2), Reggie Wayne
- 2007 Joseph Addai, Antoine Bethea, Peyton Manning (8), Bob Sanders (2), Jeff Saturday (3), Reggie Wayne (2)
- 2008 Dwight Freeney (4), Peyton Manning (9), Robert Mathis, Reggie Wayne (3)
- 2009 Antoine Bethea (2#), Dallas Clark (#), Dwight Freeney (5#), Peyton Manning (10#), Robert Mathis (2#), Jeff Saturday (4#), Reggie Wayne (4#)
- 2010 Dwight Freeney (6#), Peyton Manning (11), Robert Mathis (3), Jeff Saturday (5), Reggie Wayne (5)
- 2011 Dwight Freeney (7)
- 2012 Reggie Wayne (6), Robert Mathis (5), Andrew Luck
- 2013 Robert Mathis (6), Andrew Luck (2), Matt Overton
- 2014 Mike Adams, Vontae Davis, T.Y. Hilton, D'Qwell Jackson, Andrew Luck (3), Pat McAfee, Adam Vinatieri (3)
- 2015 Mike Adams (2), Vontae Davis (2), T.Y. Hilton (2)
- 2016 T.Y. Hilton (3), Pat McAfee (2)
- 2017 Jack Doyle, T.Y. Hilton (4)
- 2018 Eric Ebron, Andrew Luck (4), Quenton Nelson
- 2019 Jack Doyle (2), Ryan Kelly, Darius Leonard, Quenton Nelson (2)
- 2020 Ryan Kelly (2), Darius Leonard (2), Quenton Nelson (3)



NFL MOST VALUABLE PLAYER AWARDS

QB-John Unitas NEA (1957,67), UPI (1959,64,67), SN (1959,64,67), AP (1964,67),

FN (1964)

AP (2003-04,08-09), PFW/PFWA QB-Peyton Manning

(2004.08-09) AP (1958) NFA (1964)

RB-I enny Moore QB-Earl Morrall AP. UPI. NEA. SN (1968) **OB-Bert Jones** AP, NEA, PFWA, NYN (1976)

HOF SUPER BOWL 50 GOLDEN TEAM

K-Adam Vinatieri

DE-Gino Marchetti

HOF NFL 50TH ANNIVERSARY TEAM

First - TE-John Mackey, DE-Gino Marchetti, QB-John Unitas Second - WR-Raymond Berry, DT-Art Donovan Third - RB-Lenny Moore

HOF NFL 75TH ANNIVERSARY TEAM

WR-Raymond Berry, LB-Ted Hendricks, DE-Gino Marchetti, OG-Jim Parker, QB-John Unitas

HOF NFL 1960-84 ALL-STAR TEAM

First-Team - WR-Raymond Berry, DE-Gino Marchetti, OG/T-Jim Parker, QB-John Unitas, HC-Don Shula (tie) Second-Team - LB-Ted Hendricks, TE-John Mackey

HOF NFL TEAMS OF THE DECADES

1950s - RB-Alan Ameche, G-Dick Barwegan, WR-Raymond Berry, DT-Art Donovan, DE-Gino Marchetti, RB-Lenny Moore, OG/T- Jim Parker

1960s - DB-Bobby Boyd, TE-John Mackey, QB-John Unitas

1970s - LB-Ted Hendricks 1980s - RB-Eric Dickerson

SUPER BOWL SILVER ANNIVERSARY TEAM

IB-Ted Hendricks

NFL EXECUTIVE OF THE YEAR

Joe Thomas - SN (1975), Bill Polian - FD (1999), PFW/PFWA (1999, 2005, 09), SN (1999,09), Ryan Grigson - SN (2012), PFW/PFWA (2012), Chris Ballard - PFW/PFWA (2018)

NFL COACH OF THE YEAR

Weeh Fwhank AP. UPI (1958)

Don Shula UPI (1964), SN (1964, 68), AP (1964, 67-tied, 68), NYN (1964, 67, 68)

Ted Marchibroda AP. PFW. SN. FD. NYN (1975) Ron Meyer PFWA (1987)

Tony Dunay SN, SI (2005) Bruce Arians AP (2012)

NFL OFFENSIVE PLAYER OF THE YEAR

QB-Earl Morrall PFW (1968), QB-Bert Jones AP (1976) QB-Peyton Manning AP (2004), PFW/PFWA (2004, 08-09)

NFL DEFENSIVE PLAYER OF THE YEAR

DB-Bob Sanders AP, PFW/PFWA (2007)

NFL ROOKIE OF THE YEAR

RB-Alan Ameche SN, UPI (1955) RB-Lenny Moore UPI (1956) WR-Jimmy Orr UPI (1958)

RB-Marshall Faulk SN, PFWA, SI, FD, CPFN, NEA (1994)

RB-Edgerrin James SN. SI (1999)

NFL OFFENSIVE ROOKIE OF THE YEAR

RB-Marshall Faulk - AP, PFW, FD (1994)

RB-Edgerrin James - AP, CPFN, FD, FN, PFW, USA (1999)

NFL PLAYER OF THE YEAR

QB-Peyton Manning - SN (2003-04), FD (2003-04)

NFL COMEBACK PLAYER OF THE YEAR

K-Jim Martin AP (1963) RB-Lenny Moore AP (1964)

PFW/PFWA (1995) QB-Jim Harbaugh

QB-Andrew Luck AP, SN, PFW/PFWA (2018)

NFL DEFENSIVE ROOKIE OF THE YEAR AP, PFW/PFWA (1983)

LB-Vernon Maxwell LB-Duane Bickett AP (1985)

AP, PFW/PFWA (2018) LB-Darius Leonard

NATIONAL 100-YARD CLUB NFL OUTSTANDING BLOCKER

OG-Jim Parker - (1964)

NFL LINEBACKER OF THE YEAR

LB-Mike Curtis - FD (1974)

NFL MOST VALUABLE LINEMAN

DE-Gino Marchetti - AP (1958)

NFL KICKER OF THE YEAR

K-Cary Blanchard - PFW (1996)

NFL GOLDEN TOE AWARD

K-Toni Linhart - PFW (1976), K-Mike Vanderjagt - PFW/PFWA (2003)

AFC COACH OF THE YEAR

Ron Mever UPI, FN (1987)

Ted Marchibroda PFWA, NYN (1975), CPFN (1992)

AFC MOST VALUABLE PLAYER

OB-Bert Jones - NYN (1975, 76)

AFC PLAYER OF THE YEAR

OB-Bert Jones UPI (1976) OB-Jim Harbaugh UPI (1995) QB-Peyton Manning FN (1999)

HC-Chuck Pagano

LB-Robert Mathis

& Bruce Arians

HC-Frank Reich

AFC ROOKIE OF THE YEAR

RB-Marshall Faulk - UPI (1994)

KANSAS CITY COMMITTEE OF 101 AWARDS

LB-Mike Curtis AFC Defensive MVP (1970) HC-Ted Marchibroda AFC Coach of the Year (1975) **OB-Bert Jones** AFC Offensive MVP (1976) HC-Ron Mever AFC Coach of the Year (1987) QB-Jim Harbaugh AFC Offensive Player of the Year (1995)

HC-Jim Mora AFC Coach of the Year (1999) QB-Peyton Manning AFC Offensive Player of the Year (1999, 2003-05, 08-09)

HC-Tony Dungy AFC Coach of the Year (2005) AFC Defensive Player of the Year (2005) DE-Dwight Freeney DB-Bob Sanders

AFC Defensive Player of the Year (2007) AFC Coach of the Year (2012)

AFC Defensive Player of the Year (2013)

AFC Coach of the Year (2018)



WASHINGTON DC TOUCHDOWN CLUB

QB-John Unitas HC-Weeb Ewbank RB-Lenny Moore HC-Don Shula

QB-Bert Jones

NFL MVP (1957, 58-tied, 67) NFL Coach of the Year (1958) NFL MVP (1964)

NFL Coach of the Year (1964, 68) HC-Ted Marchibroda NFL Coach of the Year (1975) AFC Offensive MVP (1976)

BYRON "WHIZZER" WHITE AWARD

QB-Peyton Manning (2004), OT-Tarik Glenn (2006)

PHILADELPHIA MAXWELL CLUB

QB-John Unitas - NFL MVP (1959, 64, 67) QB-Peyton Manning - Professional Player of the Year (2003-04) HC-Tony Dungy - Outstanding Professional Coach of the Year (2005) HC-Chuck Pagano and Bruce Arians - Greasy Neale Award Coach of the Year (2012)

GEORGE HALAS AWARD

QB-Bert Jones (1979), QB-Jim Harbaugh (1997), HC-Tony Dungy (2006), HC-Chuck Pagano (2013)

SPORTS ILLUSTRATED NFL PLAYER OF THE YEAR

RB-Marshall Faulk (1998), QB-Peyton Manning (2004, 08-09)

WALTER PAYTON NFL MAN OF THE YEAR AWARD

QB-Peyton Manning (2005)

ART ROONEY SPORTSMANSHIP AWARD

RB-Frank Gore (2016)

SUPER BOWL MOST VALUABLE PLAYER

QB-Peyton Manning (2006-Super Bowl XLI)

DEACON JONES AWARD

LB-Robert Mathis (2013)

NFL ALL-DECADE TEAMS (2000-09)

NFL

Tony Dungy (Head Coach), DE-Dwight Freeney, WR-Marvin Harrison, RB-Edgerrin James, OB-Peyton Manning, K-Adam Vinatieri * OB-Peyton Manning, C-Jeff Saturday,

Sporting News

K-Adam Vinatieri

Sports Illustrated * QB-Peyton Manning, Howard Mudd (Asst. Coach), ABill Polian (General Manager), K-Adam Vinatieri

*Denotes Player-of-the-Decade ^Denotes General Manager of the Decade

NFLPA MACKEY AWARDS

P-David Lee QB-Earl Morrall KR-Preston Pearson KR-Jim Duncan KR-Bruce Laird RB-Lydell Mitchell K-Toni Linhart DB-Lyle Blackwood RB-Joe Washington P-Rohn Stark DB-Mike Prior RB-Eric Dickerson KR-Clarence Verdin WR-Reggie Langhorne RB-Marshall Faulk K-Cary Blanchard

P-Chris Gardocki

1966, 69 NFL Puntina 1968 NFL Passing 1968 NFL Kick Returns 1970 AFC Kick Returns 1972 AFC Kick Returns 1974, 75 (tie), 77 AFC Receiving 1976 AFC Kick-Scoring 1977 AFC Interceptions 1979 AFC Receiving 1983, 85, 86, 92 AFC Punting 1987 AFC Interceptions 1987, 88 Rushing; 1988 TDs (tied) 1989, 90 AFC Punt Returns 1993 AFC Receptions 1995 AFC TDs (tied) 1996 AFC Scoring 1996 NFL Net Punting Average

AFC PLAYERS OF THE WEEK

1984 - QB-Mike Pagel (9/9 at Houston)

1985 - WR-Wayne Capers (10/27 vs. Green Bay) DB-Eugene Daniel (10/27 vs. Green Bay)

1986 - DB-Leonard Coleman (10/12 vs. New Orleans) DT-Harvey Armstrong (12/22 at LA Raiders)

1987 - QB-Gary Hogeboom (10/4 at Buffalo) LB-Duane Bickett (11/1 at NY Jets) LB-Cliff Odom (11/15 at Miami) RB-Eric Dickerson (12/27 vs. Tampa Bay)

1988 - RB-Eric Dickerson (10/23 at San Diego) LB-Duane Bickett (11/27 vs. New England)

1989 - DB-Keith Taylor (10/22 at Cincinnati) DB-Mike Prior (12/10 vs. Cleveland)

QB-Jack Trudeau (12/17 vs. Miami) 1990 - QB-Jack Trudeau (9/30 at Philadelphia)

1991 - QB-Jeff George (11/10 at NY Jets) 1992 - LB-Chip Banks (9/6 vs. Cleveland)

DE-Steve Emtman (10/25 at Miami) 1993 - LB-Duane Bickett (9/26 vs. Cleveland) K-Dean Biasucci (10/31 vs. New England) K-Dean Biasucci (12/5 at NY Jets)

1994 - DB-Ray Buchanan (12/4 at Seattle)

1995 - RB-Marshall Faulk (10/1 vs. St. Louis Rams) QB-Jim Harbaugh (10/8 at Miami) K-Cary Blanchard (10/15 vs. San Francisco) LB-Tony Bennett (11/26 vs. Miami)

1996 - PR-Marvin Harrison (9/8 at NY Jets) K-Cary Blanchard (9/15 at Dallas) K-Cary Blanchard (11/17 vs. NY Jets) DB-Jason Belser (12/5 vs. Philadelphia) WR-Marvin Harrison (12/15 at Kansas City)

1997 - QB-Paul Justin (11/16 vs. Green Bay)

TE-Ken Dilger (12/14 vs. Miami) 1998 - QB-Peyton Manning (11/15 vs. NY Jets) RB-Marshall Faulk (12/13 vs. Cincinnati)

1999 - QB-Peyton Manning (9/26 at San Diego) RB-Edgerrin James (10/31 vs. Dallas) RB-Edgerrin James (11/21 at Philadelphia) K-Mike Vanderjagt (12/5 at Miami)

2000 - QB-Peyton Manning (9/25 vs. Jacksonville) K-Mike Vanderjagt (10/1 at Buffalo) RB-Edgerrin James (10/15 at Seattle) RB-Edgerrin James (12/11 vs. Buffalo) QB-Peyton Manning (12/24 vs. Minnesota)

2001 - QB-Peyton Manning (9/23 at Buffalo) 2002 - DE-Dwight Freeney (11/10 at Philadelphia) K-Mike Vanderjagt (11/24 at Denver)

WR-Marvin Harrison (12/15 at Cleveland) 2003 - QB-Peyton Manning (9/28 at New Orleans) WR-Marvin Harrison (10/6 at Tampa Bay) DE-Dwight Freeney (11/2 at Miami) K-Mike Vanderjagt (12/7 at Tennessee) QB-Peyton Manning (12/14 vs. Atlanta)

2004 - RB-Edgerrin James (9/19 at Tennessee) QB-Peyton Manning (9/26 vs. Green Bay) QB-Peyton Manning (11/14 vs. Houston) RB-Edgerrin James (11/21 at Chicago) OB-Peyton Manning (11/25 at Detroit)
OB-Peyton Manning (12/26 vs. San Diego)
2005 - LB-Gary Brackett (9/11 at Baltimore)

P-Hunter Smith (9/18 vs. Jacksonville) DE-Robert Mathis (10/23 at Houston)

QB-Peyton Manning (11/7 at New England) 2006 - K-Adam Vinatieri (9/10 at NY Giants) QB-Peyton Manning (9/17 vs. Houston) PR-Terrence Wilkins (9/24 vs. Jacksonville) QB-Peyton Manning (10/22 vs. Washington) K-Adam Vinatieri (10/29 at Denver) RB-Joseph Addai (11/26 vs. Philadelphia) DE-Dwight Freeney (12/18 vs. Cincinnati)



QB-Peyton Manning (12/31 vs. Miami) 2007 - DB-Bob Sanders (9/16 at Tennessee) DE-Dwight Freeney (10/22 at Jacksonville) RB-Joseph Addai (10/28 at Carolina) QB-Peyton Manning (12/2 vs. Jacksonville) PR-T.J. Rushing (12/16 at Oakland) ST-Darrell Reid (12/23 vs. Houston)

2008 - LB-Gary Brackett (10/5 at Houston) QB-Peyton Manning (10/12 vs. Baltimore) K-Adam Vinatieri (11/2 vs. New England) QB-Peyton Manning (11/16 vs. Houston) DE-Robert Mathis (11/30 at Cleveland) QB-Peyton Manning (12/18 at Jacksonville)

2009 - TE-Dallas Clark (11/8 vs. Houston) QB-Peyton Manning (11/15 vs. New England)

2010 - DE-Dwight Freeney (11/1 vs. Houston) K-Adam Vinatieri (11/14 vs. Cincinnati) QB-Peyton Manning (12/9 at Tennessee) K-Adam Vinatieri (1/2 vs. Tennessee)

2011 - DE-Robert Mathis (12/22 vs. Houston) 2012 - WR-Reggie Wayne (10/7 vs. Green Bay) QB-Andrew Luck (11/4 vs. Miami) CB-Darius Butler (11/8 at Jacksonville) WR/PR-T.Y. Hilton (11/25 vs. Buffalo) CB-Cassius Vaughn (12/9 vs. Tennessee) CB-Vontae Davis (12/30 vs. Houston)

2013 - QB-Andrew Luck (10/20 vs. Denver) K-Adam Vinatieri (11/14 at Tennessee) LB-Jerrell Freeman (12/22 at Kansas City) K-Adam Vinatieri (12/29 vs. Jacksonville)

2014 - QB-Andrew Luck (9/21 at Jacksonville) P-Pat McAfee (10/9 at Houston) ILB-D'Owell Jackson (11/30 vs. Washington) OLB-Jonathan Newsome (12/28 at Tennessee)

2015 - P-Pat McAfee (9/27 at Tennessee) S-Mike Adams (10/8 at Houston) CB-Darius Butler (11/8 vs. Denver) OLB-Robert Mathis (12/27 at Miami)

2016 - K-Adam Vinatieri (10/9 vs. Chicago) RB-Jordan Todman (11/6 at Green Bay) QB-Andrew Luck (12/5 at New York Jets) OLB-Robert Mathis (1/1 vs. Jacksonville)

2017 - K-Adam Vinatieri (10/8 vs. San Francisco) WR-T.Y. Hilton (11/5 at Houston)

2018 - LB-Darius Leonard (9/16 at Washington) S-Mike Mitchell (10/21 vs. Buffalo) K-Adam Vinatieri (10/28 at Oakland) QB-Andrew Luck (11/18 vs. Tennessee) DT/DE-Denico Autry (12/9 at Houston) LB-Darius Leonard (12/30 at Tennessee)

2018 - LB-Darius Leonard (9/16 at Washington) 2019 - QB-Jacoby Brissett (10/20 vs. Houston) DE-Justin Houston (10/6 at Kansas City) K-Adam Vinatieri (10/27 vs. Denver) RB-Nyheim Hines (12/22 vs. Carolina)

2020 - CB-Xavier Rhodes (9/27 vs. New York Jets)

LB-E.J. Speed (11/12 at Tennessee) K-Rodrigo Blankenship (11/22 vs. Green Bay) CB-Kenny Moore II (12/13 at Las Vegas) DT-DeForest Buckner (12/20 vs. Houston) LB-Darius Leonard (1/3/21 vs. Jacksonville)

NFL OFFENSIVE PLAYER OF THE WEEK (PLAYOFFS)

2003 - QB-Peyton Manning (1/4/04 vs. Denver) 2004 - WR-Reggie Wayne (1/9/05 vs. Denver)

AFC PLAYERS OF THE MONTH

1988 - RB-Eric Dickerson (December) 1995 - QB-Jim Harbaugh (October)

1996 - K-Cary Blanchard (November) 1999 - WR-Marvin Harrison (September)

RB-Edgerrin James (November) 2000 - P-Hunter Smith (September)

RB-Edgerrin James (October) 2002 - WR-Marvin Harrison (November)

2003 - QB-Peyton Manning (September) K-Mike Vanderjagt (October) K-Mike Vanderjagt (November) K-Mike Vanderjagt (December)

2004 - QB-Peyton Manning (November) DE-Dwight Freeney (December/January)

2005 - DE-Dwight Freeney (September) RB-Edgerrin James (October)

P-Hunter Smith (December/January) 2006 - QB-Peyton Manning (October)

WR-Marvin Harrison (December)

2008 - DE-Dwight Freeney (November) 2009 - QB-Peyton Manning (September)

DE-Robert Mathis (November) 2010 - DE-Robert Mathis (September) 2013 - LB-Robert Mathis (October)

LB-Robert Mathis (December) 2014 - P-Pat McAfee (September)

QB-Andrew Luck (November)

2015 - K-Adam Vinatieri (November) 2016 - K-Adam Vinatieri (October)

2018 - QB-Andrew Luck (November)

LB-Darius Leonard (December)

2020 - DT-DeForest Buckner (December)

NFL ROOKIE OF THE MONTH

1999 - RB-Edgerrin James (September) RB-Edgerrin James (November)

2001 - RB-Dominic Rhodes (December) 2002 - DE-Dwight Freeney (November)

DE-Dwight Freeney (December)

2006 - RB-Joseph Addai (November)

2018 - LB-Darius Leonard (September) G-Quenton Nelson (October)

2020 - RB-Jonathan Taylor (December)



Robert Mathis earned four AFC Player of the Month selections, tied with Peyton Manning for the most in team history.



ALUMNI

The following compilation of Colts alumni includes every player who has ever appeared in a Colts uniform during a regular season National Football League game since 1953. Asterisk (*) denotes players and coaches who were on Colts World Championship teams. The numbers following college listings are jersey numbers. The numbers at the end of the column are seasons played.

COACHES

	CU
Adams, Klayton - Boise State	2019-20
Ahrens, Dave – Wisconsin	
Anderson, Roy – Howard	2012-15
Arians, Bruce – Virginia Tech	1998-00, 12
Arnsparger, Bill – Miami (0)	1964-69
Baker, Brian - Maryland	
*Ball, Herman-Davis - Elkins	1956-62
Banks, Quadrian – Texas	2016
Batta, Tom – Kent State	
Baughan, Maxie - Georgia Tech	1975-79
Becker, John - Cal State Northridge	1985-88
Berbenich, Tim - Hamilton	
Bettcher, James - U of St. Francis	2012
*Bielski, Dick - Maryland	1964-72, 77-81
Blache, Greg - Notre Dame	1994-98
Blackledge, Ron - Bowling Green	1992-96
Borgonzi, Dave – Amherst	2018-20
Boutselis, George – North Carolina	1975-81
Boyd, Bob – Oklahoma	
Boyer, Brant - Arizona	2012-15
Boyles, Tyler – Shawnee State	2020
Brady, Marcus - Cal State Northridge	2018-20
Bratkowski, Zeke – Georgia	1982-84
Bresnahan, Chuck - Navy	1996-97
*Bridgers, John – Auburn	
Briner, Greg – Cal Western	
Bruney, Fred - Ohio State	
Bullough, Hank - Michigan State	1970-72
Burtnett, Leon – SW Kansas	1987-91
*Caldwell, Jim - Iowa	2002-11
Callahan, Ray – Kentucky	1973
Carson, Bud – North Carolina	1982
Catavolos, George – Purdue	1984-93, 98-01
*Christensen, Clyde - North Carolina	2002-15
Chudzinski, Rob – Miami (Fla.)	2014-17
Cooter, Jim Bob – Tennessee	2009-11
Coyer, Larry - Marshall	2009-10
Croom, Sylvester – Alabama	1991
Cumiskey, Frank – Ohio State	1954-56
Cunningham, Gunther – Oregon	1982-84
Davis, Charles – UCLA	1996-97
DeGuglielmo, Dave - Boston	2018
Doll, Don – USC	1974
Douglas, Otis - William & Mary	1953
Dovell, Whitey - Maryland	1975-78
Dowhower, Rod – San Diego State	1985-86
Drayton, Maurice – The Citadel	2016-17
*Dungy, Tony – Minnesota	2002-08
Eberflus, Matt – Toledo	
Emanuel, Gary – Plymouth State	
*Ewbank, Weeb - Miami (0)	
Fakes, Zane – Ball State	
Fangio, Vic – E. Stroudsburg St	
FitzGerald, Jeff – Oregon State	2012-15
Fitzsimmons, Devin – Bucknell	
**	***

HES	
Foerster, Chris – Colorado State	2002-03
Franklin, Bobby – Mississippi	
*Frazier, Leslie – Alcorn State	2005-06
Frazier, Parks – Murray State	2018-20
Furness, Steve - Rhode Island	
Gannon, Jonathan – Louisville	
Geis, Wayne – Lock Haven	
Gibbs, Alex – Davidson	1992
Gilbert, Joe – Hamilton College	2012-17
Gillhamer, Mike – Humboldt St	2012-15
Giufre, Frank - Syracuse	
Goodwin, Harold – Michigan	2012
Grantham, Todd - Va. Tech	
Groh, Mike – Virginia	2020
Hamilton, Pep – Howard	2013-15
Hawkins, Ralph – Maryland	1978
Herrmann, Jim – Michigan	
Hill, George – Denison	1985-88
Hostler, Jim - Indiana Univ. (Pa.)	2015-17
*Howell, Richard - Davidson	
Hull, Lee - Holy Cross	2016
*Huey, Gene – Wyoming	
Hufnagel, John – Penn State	2001
Hughes, Tom – Purdue	
Hunter, Hal – Pittsburgh	
Hunter, Hal – Northwestern	
*Idzik, John – Maryland	
Infante, Lindy – Florida	1995-97
Jackson, Milt – Tulsa	
Johnson, Bobby - Miami (0)	2018
Johnson, Jerrod – Texas A&M	2020
Johnson, Jim – Missouri	1994-97
Jones, Rusty - Springfield College	2018-20
Kennan, Larry - LaVerne	1989-90
Khayat, Ed – Tulane	1977-81
Krein, Darren - Miami (Fla.)	2016-17
Kuhlmann, Hank – Missouri	1994-97
Kush, Frank - Michigan State	1982-84
Lal, Sanjay – Washington	
Lauterbur, Frank - Mt. Union	1955-56, 74-77
Lovat, Tom – Utah	
Maalouf, Marwan - Baldwin Wallace	2012
Mann, Richard – Arizona S	
Manning, Tom – Mount Union	
Manusky, Greg - Colgate	
Marandino, Roger - Kean University	2012-15
Marchetti, Gino – USF	1963
Marciano, Tony – Indiana Univ. (Pa.)	1998-01
Marchibroda, Ted – St. Bona	1975-79, 92-95
Marshall, John – Washington	1986-88
Mathis, Robert - Alabama A&M	2017-18
Matthews, Billie - Southern	1985-86
*McCafferty, Don - Ohio State	1959-72
McCormack, Mike - Kansas	1980-81
McCulley, Pete - Louisiana Tech	1973-76



McKenney, Doug - Springfield College/Missis	ssippi St. 2018-20
McMahon, Tom – Carroll College	2013-17
*Meeks, Ron – Arkansas State	
*Metzelaars, Pete – Wabash	2004-11
Meyer, Ron – Purdue	1986-91
Michael, Jason – Western Kentucky	2019-20
Miller, Red – Western Illinois	1971-72
Molesworth, Keith - Monmouth	1953
Monachino, Ted – Missouri	2016-17
Mora, Jim – Occidental	
*Moore, Tom – Iowa	1998-10
*Mudd, Howard - Hillsdale (Mich.) Col	1998-09
Muir, Bill - Susquehanna	1989-91
*Murphy, Mike – Huron	1998-11
Murphy, Russ – Davidson	1954
Mutscheller, Jim – Notre Dame	1963
Myers, Chip – NW Oklahoma	
Nicolau, Nick – S. Connecticut	
Noll, Chuck – Dayton	
Norvell, Jay – Iowa	
Overstreet II, David – Missouri	
Pagano, Chuck – Wyoming	
Pagano, John – Mesa State	1998-01
Painter, Dwain – Rutgers	1992-93
Patullo, Kevin – South Florida	2018-20
Peay, Francis – Missouri	
Pellington, Bill – Rutgers	
Perry, Rod — Colorado	
Phair, Mike – Arizona State	
Philbin, Joe – Washington & Jefferson	
Podell, Ryan – Ball State	
Popovich, Jeff – Miami	
Powers, Clyde – Oklahoma	
Prince, Ron – Appalachian State	
*Purnell, Russ – Whittier College	2002-08
Raich, Matt – Westminster College	2020
Rathman, Tom – Nebraska	
Reich, Frank – Maryland	2008-11 18-20
Richards, Ray – Nebraska	
*Reynolds, Diron – Wake Forest	
Roberts, Alfredo – Miami	2012-15
Robertson, Jay – Northwestern	1992-93. 97
Robinson, Jimmy – Georgia Tech	1994-97
Ross, Frank – John Carroll	
Rowen, Keith – Stanford	1985-88
Rychleski, Ray – Millersville State Coll	2009-11
*Rymkus, Lou – Notre Dame	
	DI.

Sandusky, John – Villanova	1959-72
Scarnecchia, Dante – Cal Western	
Schnellenberger, Howard – Kentucky	
Schottenheimer, Brian - Florida	2016-17
Seely, Brad - South Dakota State	
Sefcik, George – Notre Dame	
Shaw, Bob – Ohio State	
Shula, Don – John Carroll	
Sidwell, Steve – Colorado	
Singleton, Jemal – Air Force	2016-17
Sirianni, Nick – Mount Union	2018-20
Smith, Jerry – Wisconsin	
Spencer, Kevin – Springfield College	1998-01
Strausser, Chris – Chico State	
Symank, John – Florida	
Szymanski, Dick – Notre Dame	
Teerlinck, Bill – Chadron State	
*Teerlinck, John – Western Illinois	
Terlecky, Shawn – Mercyhurst	
Theder, Roger – W. Michigan	1002 04
Thomas, Joe – Ohio Northern	105/ 7/
Thomas, Pat – Texas A&M	
Thomas, Ricky — Alabama	
Tillman, Rusty – Northern Arizona	
Tobin, Vince – Missouri	
*Torine, Jon – Springfield College	
Turner, Ron – Pacific	2010 11
Twyner, Gunnard – Western Illinois	2010-11
Valesente, Bob – Ithaca	1982-83
Ventrone, Bubba – Villanova	
Venturi, Rick – Northwestern	
Vitt, Joe – Towson State	
Voris, Dick – San Jose State	
Walker, David – Syracuse	
Wasylik, Nick – Ohio State	
Weber, Chuck - West Chester State	
Westhoff, Mike – Wichita State	
White, Brad – Wake Forest	
Wietecha, Ray – Northwestern	
*Williams, Alan – William & Mary	
Williams, Charlie - Colorado St	
Williams, Greg - North Carolina	
*Winner, Charlie – Washington	
Woods, Carlos - Delaware State	
Young, George - Bucknell	
Zupancic, Tom – Indiana Central	
Zwahlen Ernie – Oregon St	1979

PLAYERS

	Abramowitz, Sid (T) Tulsa6	39/74	83,87
	Achica, George (NT) USC	62	85
	Adams, Kris (WR) UTEP	81	12
	Adams, Matthew (LB) Houston	49	18-20
	Adams, Mike (S) Delaware	29	14-16
*	Addai, Joseph (RB) LSU	29	06-11
	Addison, Mario (DE) Troy	97	11-12
	Adongo, Daniel (OLB) Pretoria (South Africa	a) 56	13,15
	Afalava, Al (DB) Oregon State	23	10
	Agase, Alex (G) Illinois	62	53
	Agee, Mel (DE) Illinois	90	91-92
	Ahrens, Dave (LB) Wisconsin	57	85-87
	Aiken, Kamar (WR) Central Florida	17	17

K9		
Al-Jabbar, Abdul-Karim (RB) UCLA	33	00
Alberts, Trev (LB) Nebraska	51	94-96
Alie-Cox, Mo (TE) Virginia Commonwealth	81	18-20
Allegre, Raul (K) Texas	2	83-85
Allen, Brian (RB) Stanford	43	02-03
Allen, Dwayne (TE) Clemson	83	12-16
Allen, Gerald (B) Omaha	44	66
Alexander, Elijah (LB) Kansas St	50	96-98
Alexander, Rufus (LB) Oklahoma	59	08
Allen, Ryan (P) Louisiana Tech	6	20
Alley, Don (F) Adams St	29	67
Alston, Mack (TE) UMES	83	77-80
Alston, O'Brien (LB) Maryland	97	88-89



Ambrose, Ashley (DB) Ms. Val. St	33	92-95
*Ameche, Alan (B) Wisconsin	35	55-60
Amman Richard (DE) Florida St	73	72-73
Anderson, Colt (S) Montana	32	14-15
Anderson, Don (DB) Purdue	20	
Anderson, Henry (DT) Stanford		
Anderson, Jamaal (DE) Arkansas		
Anderson, Kim (DB) Arizona St		
Anderson, Larry (DB) La. Tech		
Anderson, Willie (WR) UCLA	84	95
Andrews, John (TE) Indiana	36/88	73-74
Andrews, Josh (C) Oregon State	63	18-19
Andrus, Shane (K) Murray State		
Angerer, Pat (LB) Iowa		
Arbuckle, Charles (TE) UCLA		
Archer, Brandon (LB) Kansas St		
Armour, Phillip (C) N. Texas State		
Armstrong, Harvey (NT) SMU		
Aromashodu, Devin (WR) Auburn	80	07
Asante, Larry (DB) Nebraska	25	13
Atkinson, Jess (K) Maryland	14	88
Austin, Billy (DB) New Mexico		
Austin, Ocie (DB) Utah St.		
Austin, Thomas (C) Clemson		
Autry, Denico (DT) Mississippi State		
Auzenne, Troy (T) California		
Averno, Sisto (G) Muhlenberg	60	53-54
Avery, Donnie (WR) Houston	11	12
Ayers, Akeem (OLB) UCLA	56	16
Bacon, Waine (DB) Alabama		
Bailey, Aaron (WR) Louisville		
Bailey, Don (C) Miami	61	84-85
Bailey, Don (C) Miami Bailey, Elmer (WR) Minnesota	61 87	84-85 82
Bailey, Don (C) Miami Bailey, Elmer (WR) Minnesota Bailey, Jim (DT) Kansas	61 87 65/79	84-85 82 70-74
Bailey, Don (C) Miami Bailey, Elmer (WR) Minnesota Bailey, Jim (DT) Kansas Baker, Jason (P) Iowa	61 87 65/79	84-85 82 70-74
Bailey, Don (C) Miami	61 87 65/79 9 60	84-85 70-74 04 78-79
Bailey, Don (C) Miami	61 87 65/79 9 60 84	84-85 70-74 04 78-79 93-94
Bailey, Don (C) Miami	61 87 65/79 9 60 84	84-85 70-74 04 78-79 93-94
Bailey, Don (C) Miami	61 87 65/79 9 60 84 62	84-85 70-74 04 78-79 93-94 88-91
Bailey, Don (C) Miami	61	84-85 70-74 04 78-79 93-94 88-91
Bailey, Don (C) Miami Bailey, Elmer (WR) Minnesota Bailey, Jim (DT) Kansas Baker, Jason (P) Iowa Baker, Ron (G) Oklahoma St Baker, Shannon (WR) Florida St Baldinger, Brian (T) Duke Baldinger, Gary (DL) Wake Forest Baldischwiler, Karl (T) Oklahoma	61	84-85 70-74 04 78-79 93-94 88-91 90 83,.85-86
Bailey, Don (C) Miami	61	84-85
Bailey, Don (C) Miami	61	
Bailey, Don (C) Miami	61	
Bailey, Don (C) Miami	61	
Bailey, Don (C) Miami Bailey, Elmer (WR) Minnesota Bailey, Jim (DT) Kansas. Baker, Jason (P) Iowa Baker, Ron (G) Oklahoma St Baker, Shannon (WR) Florida St Baldinger, Brian (T) Duke Baldinger, Gary (DL) Wake Forest Baldischwiler, Karl (T) Oklahoma Baldwin, Bob (B) Clemson Baldwin, Ervin (DE) Michigan St Ball, Lance (RB) Maryland Ball, Michael (DB) Southern *Ball, Sam (T) Kentucky	61	
Bailey, Don (C) Miami Bailey, Elmer (WR) Minnesota Bailey, Jim (DT) Kansas Baker, Jason (P) Iowa Baker, Shannon (WR) Florida St Baldinger, Brian (T) Duke Baldinger, Gary (DL) Wake Forest Baldinger, Karl (T) Oklahoma Baldwin, Bob (B) Clemson Baldwin, Ervin (DE) Michigan St Ball, Lance (RB) Maryland Ball, Michael (DB) Southern *Ball, Sam (T) Kentucky Ballage, Pat (S) Notre Dame	61 87 65/79 9 60 84 62 94 72 34 94 27 31 73 26/40	
Bailey, Don (C) Miami		
Bailey, Don (C) Miami		
Bailey, Don (C) Miami Bailey, Elmer (WR) Minnesota Bailey, Jim (DT) Kansas Baker, Jason (P) Iowa Baker, Shannon (WR) Florida St Baldinger, Brian (T) Duke Baldinger, Gary (DL) Wake Forest Baldinger, Karl (T) Oklahoma Baldwin, Bob (B) Clemson Baldwin, Ervin (DE) Michigan St Ball, Lance (RB) Maryland Ball, Michael (DB) Southern *Ball, Sam (T) Kentucky Ballage, Pat (S) Notre Dame		
Bailey, Don (C) Miami Bailey, Elmer (WR) Minnesota Bailey, Elmer (WR) Minnesota Bailey, Jim (DT) Kansas Baker, Jason (P) lowa Baker, Ron (G) Oklahoma St Baker, Shannon (WR) Florida St Baldinger, Gary (DL) Wake Forest Baldinger, Gary (DL) Wake Forest Baldischwiler, Karl (T) Oklahoma Baldwin, Bob (B) Clemson Baldwin, Ervin (DE) Michigan St. Ball, Lance (RB) Maryland Ball, Michael (DB) Southern *Ball, Sam (T) Kentucky Ballage, Pat (S) Notre Dame Ballard, Quinton (NT) Elon Ballard, Vick (RB) Mississippi St. Banes, Joey (OL) Houston	618765/799 65/799 96084	
Bailey, Don (C) Miami Bailey, Elmer (WR) Minnesota Bailey, Elmer (WR) Minnesota Bailey, Jim (DT) Kansas. Baker, Jason (P) Iowa Baker, Ron (G) Oklahoma St Baker, Shannon (WR) Florida St Baldinger, Brian (T) Duke Baldinger, Gary (DL) Wake Forest Baldischwiler, Karl (T) Oklahoma Baldwin, Bob (B) Clemson Baldwin, Ervin (DE) Michigan St Ball, Lance (RB) Maryland Ball, Michael (DB) Southern *Ball, Sam (T) Kentucky Ballage, Pat (S) Notre Dame Ballard, Quinton (NT) Elon Ballard, Vick (RB) Mississippi St Banes, Joey (OL) Houston Banks, Chip (LB) USC		
Bailey, Don (C) Miami Bailey, Elmer (WR) Minnesota Bailey, Jim (DT) Kansas. Baker, Jason (P) Iowa Baker, Ron (G) Oklahoma St Baker, Shannon (WR) Florida St. Baldinger, Brian (T) Duke Baldinger, Gary (DL) Wake Forest Baldischwiler, Karl (T) Oklahoma Baldwin, Bob (B) Clemson Baldwin, Ervin (DE) Michigan St. Ball, Lance (RB) Maryland Ball, Michael (DB) Southern Ball, Sam (T) Kentucky Ballage, Pat (S) Notre Dame Ballard, Quinton (NT) Elon Ballard, Vick (RB) Mississippi St Banes, Joey (OL) Houston Banks, Chip (LB) USC. Banks, Chuck (RB) WV Tech		
Bailey, Don (C) Miami Bailey, Elmer (WR) Minnesota Bailey, Jim (DT) Kansas Baker, Jason (P) Iowa Baker, Ron (G) Oklahoma St Baker, Shannon (WR) Florida St Baldinger, Brian (T) Duke Baldinger, Gary (DL) Wake Forest Baldischwiler, Karl (T) Oklahoma Baldwin, Bob (B) Clemson Baldwin, Ervin (DE) Michigan St Ball, Lance (RB) Maryland Ball, Michael (DB) Southern **Ball, Sam (T) Kentucky Ballage, Pat (S) Notre Dame Ballard, Quinton (NT) Elon Ballard, Vick (RB) Mississippi St Banes, Joey (DL) Houston Banks, Chip (LB) USC Banks, Chuck (RB) WV Tech Banks, Roy (WR) E. Illinois		
Bailey, Don (C) Miami Bailey, Elmer (WR) Minnesota Bailey, Elmer (WR) Minnesota Bailey, Jim (DT) Kansas. Baker, Jason (P) lowa Baker, Ron (G) Oklahoma St. Baker, Shannon (WR) Florida St. Baldinger, Gary (DL) Wake Forest Baldinger, Gary (DL) Wake Forest Baldinger, Gary (DL) Wake Forest Baldischwiler, Karl (T) Oklahoma Baldwin, Bob (B) Clemson Baldwin, Ervin (DE) Michigan St. Ball, Lance (RB) Maryland Ball, Michael (DB) Southern *Ball, Sam (T) Kentucky Ballage, Pat (S) Notre Dame Ballard, Quinton (NT) Elon Ballard, Quinton (NT) Elon Ballard, Vick (RB) Mississippi St Banes, Joey (OL) Houston Banks, Chip (LB) USC. Banks, Chuck (RB) WY Tech Banks, Roy (WR) E. Illinois Banogu, Ben (DE) TCU		
Bailey, Don (C) Miami Bailey, Elmer (WR) Minnesota Bailey, Elmer (WR) Minnesota Bailey, Jim (DT) Kansas. Baker, Jason (P) lowa Baker, Ron (G) Oklahoma St. Baker, Shannon (WR) Florida St. Baldinger, Brian (T) Duke Baldinger, Gary (DL) Wake Forest Baldinger, Gary (DL) Wake Forest Baldischwiler, Karl (T) Oklahoma Baldwin, Ervin (DE) Michigan St. Ball, Lance (RB) Maryland Ball, Michael (DB) Southern *Ball, Sam (T) Kentucky Ballage, Pat (S) Notre Dame Ballard, Quinton (NT) Elon Ballard, Vick (RB) Mississippi St Banes, Joey (DL) Houston Banks, Chip (LB) USC Banks, Chuck (RB) WV Tech Banks, Roy (WR) E. Illinois Banogu, Ben (DE) TCU Banta, Bradford (TE) USC		
Bailey, Don (C) Miami Bailey, Elmer (WR) Minnesota Bailey, Elmer (WR) Minnesota Bailey, Jim (DT) Kansas. Baker, Jason (P) Iowa Baker, Ron (G) Oklahoma St Baker, Shannon (WR) Florida St Baldinger, Brian (T) Duke Baldinger, Gary (DL) Wake Forest Baldischwiler, Karl (T) Oklahoma Baldwin, Bob (B) Clemson Baldwin, Ervin (DE) Michigan St Ball, Lance (RB) Maryland Ball, Anic (DB) Southern *Ball, Sam (T) Kentucky Ballage, Pat (S) Notre Dame Ballard, Quinton (NT) Elon Ballard, Vick (RB) Mississippi St Banes, Joey (OL) Houston Banks, Chip (LB) USC Banks, Chuck (RB) WV Tech Banks, Roy (WR) E. Illinois Banogu, Ben (DE) TCU Banta, Bradford (TE) USC Barber, Kantroy (RB) West Virginia		
Bailey, Don (C) Miami Bailey, Elmer (WR) Minnesota Bailey, Elmer (WR) Minnesota Bailey, Jim (DT) Kansas. Baker, Jason (P) Iowa Baker, Ron (G) Oklahoma St Baker, Shannon (WR) Florida St. Baldinger, Brian (T) Duke Baldinger, Gary (DL) Wake Forest Baldischwiler, Karl (T) Oklahoma Baldwin, Bob (B) Clemson Baldwin, Ervin (DE) Michigan St. Ball, Lance (RB) Maryland Ball, Michael (DB) Southern **Ball, Sam (T) Kentucky Ballage, Pat (S) Notre Dame Ballard, Quinton (NT) Elon Ballard, Vick (RB) Mississippi St Banes, Joey (OL) Houston Banks, Chip (LB) USC Banks, Chuck (RB) W Tech Banks, Roy (WR) E. Illinois Banogu, Ben (DE) TCU Banta, Bradford (TE) USC Barber, Kantroy (RB) West Virginia Barber, Michael (LB) Clemson		
Bailey, Don (C) Miami Bailey, Elmer (WR) Minnesota Bailey, Elmer (WR) Minnesota Bailey, Jim (DT) Kansas Baker, Jason (P) lowa Baker, Ron (G) Oklahoma St Baker, Shannon (WR) Florida St Baldinger, Barin (T) Duke Baldinger, Gary (DL) Wake Forest Baldischwiler, Karl (T) Oklahoma Baldwin, Ervin (DE) Michigan St Ball, Lance (RB) Maryland Ball, Michael (DB) Southern *Ball, Sam (T) Kentucky Ballage, Pat (S) Notre Dame Ballard, Quinton (NT) Elon Ballard, Vick (RB) Mississippi St. Banes, Joey (DL) Houston Banks, Chip (LB) USC. Banks, Chuck (RB) WV Tech Banks, Roy (WR) E. Illinois Banogu, Ben (DE) TCU Barber, Kantroy (RB) West Virginia Barber, Kantroy (RB) West Virginia Barber, Kintoel (LB) Clemson. Barnes, Ernie (NT) Miss. St	618765/799 96084	
Bailey, Don (C) Miami Bailey, Elmer (WR) Minnesota Bailey, Elmer (WR) Minnesota Bailey, Jim (DT) Kansas. Baker, Jason (P) Iowa Baker, Ron (G) Oklahoma St Baker, Shannon (WR) Florida St. Baldinger, Brian (T) Duke Baldinger, Gary (DL) Wake Forest Baldischwiler, Karl (T) Oklahoma Baldwin, Bob (B) Clemson Baldwin, Ervin (DE) Michigan St. Ball, Lance (RB) Maryland Ball, Michael (DB) Southern **Ball, Sam (T) Kentucky Ballage, Pat (S) Notre Dame Ballard, Quinton (NT) Elon Ballard, Vick (RB) Mississippi St Banes, Joey (OL) Houston Banks, Chip (LB) USC Banks, Chuck (RB) W Tech Banks, Roy (WR) E. Illinois Banogu, Ben (DE) TCU Banta, Bradford (TE) USC Barber, Kantroy (RB) West Virginia Barber, Michael (LB) Clemson	618765/799 96084	
Bailey, Don (C) Miami Bailey, Elmer (WR) Minnesota Bailey, Elmer (WR) Minnesota Bailey, Jim (DT) Kansas Baker, Jason (P) lowa Baker, Ron (G) Oklahoma St Baker, Shannon (WR) Florida St Baldinger, Barin (T) Duke Baldinger, Gary (DL) Wake Forest Baldischwiler, Karl (T) Oklahoma Baldwin, Ervin (DE) Michigan St Ball, Lance (RB) Maryland Ball, Michael (DB) Southern *Ball, Sam (T) Kentucky Ballage, Pat (S) Notre Dame Ballard, Quinton (NT) Elon Ballard, Vick (RB) Mississippi St. Banes, Joey (DL) Houston Banks, Chip (LB) USC. Banks, Chuck (RB) WV Tech Banks, Roy (WR) E. Illinois Banogu, Ben (DE) TCU Barber, Kantroy (RB) West Virginia Barber, Kantroy (RB) West Virginia Barber, Kintoel (LB) Clemson. Barnes, Ernie (NT) Miss. St		
Bailey, Don (C) Miami Bailey, Elmer (WR) Minnesota Bailey, Elmer (WR) Minnesota Bailey, Jim (DT) Kansas. Baker, Jason (P) Iowa Baker, Ron (G) Oklahoma St Baker, Shannon (WR) Florida St Baldinger, Brian (T) Duke Baldinger, Gary (DL) Wake Forest Baldinger, Gary (DL) Wake Forest Baldischwiler, Karl (T) Oklahoma Baldwin, Ervin (DE) Michigan St Ball, Lance (RB) Maryland Ball, Anichael (DB) Southern *Ball, Sam (T) Kentucky Ballage, Pat (S) Notre Dame Ballard, Quinton (NT) Elon Ballard, Vick (RB) Mississippi St Banes, Joey (OL) Houston Banks, Chip (LB) USC Banks, Chuck (RB) WV Tech Banks, Roy (WR) E. Illinois Banogu, Ben (DE) TCU Banta, Bradford (TE) USC Barber, Kantroy (RB) West Virginia Barber, Michael (LB) Clemson Barnes, Ernie (NT) Miss. St Barnes, Lionel (DE) La—Monroe Barnes, Mike (DT) Miami (Fla.)		
Bailey, Don (C) Miami Bailey, Elmer (WR) Minnesota Bailey, Elmer (WR) Minnesota Bailey, Jim (DT) Kansas. Baker, Jason (P) Iowa Baker, Ron (G) Oklahoma St Baker, Shannon (WR) Florida St Baldinger, Brian (T) Duke Baldinger, Gary (DL) Wake Forest Baldischwiler, Karl (T) Oklahoma Baldwin, Bob (B) Clemson Baldwin, Ervin (DE) Michigan St Ball, Lance (RB) Maryland Ball, Lance (RB) Maryland Ball, Michael (DB) Southern *Ball, Sam (T) Kentucky Ballage, Pat (S) Notre Dame Ballard, Quinton (NT) Elon Ballard, Quinton (NT) Elon Ballard, Vick (RB) Mississispipi St Banes, Joey (OL) Houston Banks, Chip (LB) USC Banks, Chuck (RB) WV Tech Banks, Roy (WR) E. Illinois Banogu, Ben (DE) TCU Banta, Bradford (TE) USC Barber, Kantroy (RB) West Virginia Barber, Michael (LB) Clemson Barnes, Ernie (NT) Miss. St Barnes, Lionel (DE) La.—Monroe Barnes, Mike (DT) Miami (Fla.) Barvegan, Dick (G) Purdue		
Bailey, Don (C) Miami Bailey, Elmer (WR) Minnesota Bailey, Elmer (WR) Minnesota Bailey, Jim (DT) Kansas Baker, Jason (P) lowa Baker, Ron (G) Oklahoma St Baker, Shannon (WR) Florida St Baldinger, Brian (T) Duke Baldinger, Gary (DL) Wake Forest Baldischwiler, Karl (T) Oklahoma Baldwin, Bob (B) Clemson Baldwin, Ervin (DE) Michigan St Ball, Lance (RB) Maryland Ball, Michael (DB) Southern *Ball, Sam (T) Kentucky Ballage, Pat (S) Notre Dame Ballard, Quinton (NT) Elon Ballard, Vick (RB) Mississippi St Banes, Joey (OL) Houston Banks, Chip (LB) USC Banks, Chuck (RB) W Tech Banks, Chyck (RB) W Tech Banks, Roy (WR) E. Illinois Banogu, Ben (DE) TCU Banta, Bradford (TE) USC Barber, Kantroy (RB) West Virginia Barber, Michael (LB) Clemson Barnes, Ernie (NT) Miss. St Barnes, Lionel (DE) La—Monroe Barnes, Mike (DT) Miami (Fla.) Barvegan, Tock (G) Purdue Basham, Tarell (OLB) Ohio	618765/799 96084	
Bailey, Don (C) Miami Bailey, Elmer (WR) Minnesota Bailey, Elmer (WR) Minnesota Bailey, Jim (DT) Kansas. Baker, Jason (P) Iowa Baker, Ron (G) Oklahoma St Baker, Shannon (WR) Florida St Baldinger, Brian (T) Duke Baldinger, Gary (DL) Wake Forest Baldischwiler, Karl (T) Oklahoma Baldwin, Bob (B) Clemson Baldwin, Ervin (DE) Michigan St Ball, Lance (RB) Maryland Ball, Lance (RB) Maryland Ball, Michael (DB) Southern *Ball, Sam (T) Kentucky Ballage, Pat (S) Notre Dame Ballard, Quinton (NT) Elon Ballard, Quinton (NT) Elon Ballard, Vick (RB) Mississispipi St Banes, Joey (OL) Houston Banks, Chip (LB) USC Banks, Chuck (RB) WV Tech Banks, Roy (WR) E. Illinois Banogu, Ben (DE) TCU Banta, Bradford (TE) USC Barber, Kantroy (RB) West Virginia Barber, Michael (LB) Clemson Barnes, Ernie (NT) Miss. St Barnes, Lionel (DE) La.—Monroe Barnes, Mike (DT) Miami (Fla.) Barvegan, Dick (G) Purdue	618765/799 96084	

Bates, Trevor (OLB) Maine	50	16
Baylor, John (DB) Sou. Miss		
Baylor, Tim (DB) Morgan State		
Beach, Pat (TE) Wash. St	 81	82-83 85-91
Bell, Joique (RB) Wayne State	35 35	10
Bell, Kerwin (QB) Florida		
Bell, Mark (DE) Colorado St	48/9n	83-84
Bellini, Mark (WR) BYU		
Belser, Jason (DB) Oklahoma		
Benhart, Eugene (QB) W. Illinois		
Benjamin, Bill (LB) San Jose St		
Bennett, Cornelius (LB) Alabama		
Bennett, Tony (LB) Mississippi		
Benson, Mitchell (DL) TCU		
Bentley, Albert (RB) Miami (Fla.)		
Bentley, Kevin (LB) Northwestern		
Berra, Tim (WR) Massachusetts		
Berry, Bertrand (LB) Notre Dame		
*Berry, Raymond (E) SMU	82	55-67
Bertuca, Tony (LB) Cal-St. Chico	51	74
*Bethea, Antoine (DB) Howard		
Beutler, Tom (LB) Toledo	53	71
Biasucci, Dean (K) W. Carolina	4/5	84 86-94
Bickett, Duane (LB) USC	50	85-93
Bielski, Dick (E) Maryland	31	62-63
Bighead, Jack (E) Pepperdine		
Bird, Cory (DB) Va. Tech.	41	01-04
Blackman, Jon (OL) Purdue	71	98
Blackmon, Julian (S) Utah	32	20
Blackmon, Robert (DB) Baylor	25	97-98
Blackwood, Lyle (S) TSU	44	77-80
Blados, Brian (OL) N. Carolina	63	91
Blanchard, Cary (K) Oklahoma St		
Blandin, Ernie (T) Tulane		
Blankenship, Rodrigo (K) Georgia	3	20
Bleick, Tom (B) Georgia Tech	25	66
Blevins, Tony (DB) Kansas	26	99-00
Blue, Forrest (C) Auburn		
Blythe, Austin (C) Iowa		
Boddy-Calhoun, Briean (CB) Minnesota.		
Boehm, Evan (C/G) Missouri		
Boggs, Mark (T) Ball State		
*Boiman, Rocky (LB) Notre Dame		
Bond, Deyshawn (C) Cincinnati		
Bonham, Shane (DT) Tennessee		
Bostic, Jon (ILB) Florida	57	1/
Bouza, Matt (WR) California	.85/87	82-89
Boyd, Bob (DB) Oklahoma		
Braase, Ordell (DE) S. Dakota		
Bracelin, Greg (LB) California		
*Brackett, Gary (LB) Rutgers		
Bradshaw, Ahmad (RB) Marshall	30	10.15
Brady, Jeff (LB) Kentucky	44 F1	13-13
Brady, Kerry (K) Hawaii		
Bragg, Mike (P) Richmond		
Brandes, John (TE) Cameron		
Brandon, Michael (DE) Florida		
Bratzke, Chad (DE) E. Kentucky	92	99-03
Bray, Quan (WR) Auburn		
Brayton, Tyler (DE) Colorado	96	11
Braziel, Larry (DB) USC	47	79-81
Brazill, LaVon (WR) Ohio	15	12-13



Brent, K.J. (WR) Wake Forest	15	17
Brethauer, Monte (E) Oregon		
Brewer, Dewell (RB) Oklahoma		
Brien, Doug (K) California		
Brissett, Jacoby (QB) N.C. State		
*Brock, Raheem (DE) Temple		
Bronson, Ben (WR) Baylor		
Brooks, Bill (WR) Boston U		
Brooks, Chris (WR) Nebraska		
Brooks, Rodregis (DB) UAB		
Brotzki, Bob (T) Syracuse		
Broughton, Willie (NT) Miami		
Brown, Andre (RB) N. Carolina St		
Brown, Barry (E) Florida		
Brown, Cornelius (DB) Texas-El Paso	30	10
Brown, Donald (RB) Connecticut	21	10 00 12
Brown, Ed (QB) USF Brown, Gordon (RB) Tulsa	14	00
Brown, Jalil (DB) Colorado		
Brown, Jerry (OLB) Illinois		IZ
*Brown, Ray (DB) Mississippi Brown, Sergio (S) Notre Dame	າດ	
Drown, Sergio (5) Notre Dame	30	12-14
Brown, Stevie (DB) Michigan		
Brown, Timmy (RB) Ball State		
Brown, Travis (QB) N. Arizona		
Bryan, Walter (B) Texas Tech		
Bryant, Matt (K) Baylor		
Bryant, Steve (WR) Purdue		
Buchanan, Ray (DB) Louisville		
Buckner, DeForest (DT) Oregon		
*Bulaich, Norm (RB) TCU		/U-/2
Bullitt, Melvin (DB) Texas A&M		
Bulluck, Brian (LB) NC State		
Burke, Randy (WR) Kentucky		
Burkett, Jack (LB) Auburn		
Burleson, Jason (TE) Texas		
Burns, Vincent (DT) Kentucky		
Burris, Jeff (DB) Notre Dame		
Burroughs, James (CB) Mich. St		
Burroughs, Sammie (LB) Port. St	53	96-97
Burton, Trey (TE) Florida		
Burwell, Tyreek (T) Cincinnati		
Butcher, Paul (LB) Wayne St		
Butler, Darius (CB) Connecticut		
Butler, Ray (WR) USC		
Butler, Victor (LB) Oregon State	55	14
Cable, Tom (OG) Idaho	63	87
Cain, Deon (WR) Clemson	11	19
Caldwell, David (DB) William & Man		
*Call, Jack (B) Colgate		
Call, Kevin (OT) Colorado St		
Campanella, Joe (T) Ohio St		
Campbell, Ibraheim (S) Northwesterr		
Campbell, John (LB) Minnesota		
Campbell, Parris (WR) Ohio State		
Cannida, James (DT) Nevada-Reno		
Cannon, Mark (C) Texas-Arlington	58	91
Carter, Delone (RB) Syracuse	34	11-12
Capers, Wayne (WR) Kansas		85-86
Caron, Roger (T) Harvard	67/74	85-86
Carr, Roger (WR) Louisiana Tech	81	74-81
Carrie, T.J. (CB) Ohio		
Carter, Chris (LB) Fresno State	53/43	14,16

Control Torres (CD) Florido Chata	ar.	15
Carter, Tony (CB) Florida State Carthens, Milt (T) Michigan		
Carthon, Maurice (RB) Ark. St		
*Carthon, Ran (RB) Florida		
Carver, Melvin (RB) UNLV		
Cash, Kerry (TE) Texas	88	91-94
Castonzo, Anthony (T) Boston College		
Chandler, Chris (QB) Washington		
Chapman, Josh (DL) Alabama		
*Chapman, Kory (RB) Jacksonville St		
Charleston, Jeff (DE) Idaho State	60	07
Chatman, Ricky (LB) LSU	52	8/
Cheatham, Ernie (T) Loyola LA		
Cherilus, Gosder (T) Boston College Cherry, Stan (LB) Morgan State		
Chester, Larry (DL) Temple		
Chester, Raymond (TE) Morgan St		
Cheyunski, Jim (LB) Syracuse	59	75-76
Choice, Tashard (RB) Georgia Tech	43	13
Chorak, Jason (LB) Washington	93	98
Chorovich, Dick (T) Miami (O)	78	55-56
Chung, Eugene (OL) Va. Tech	66	97
Clancy, Sam (DL) Pittsburgh		
*Clark, Dallas (TE/FB) lowa	44	03-11
Clark, Ken (RB) Nebraska		
Clark, Le'Raven (G/T) Texas Tech		
Clark, Rico (DB) Louisville		
Clarks, Conrad (DB) NE Louisiana		
Clemens, Bob (B) Pittsburgh Cline, Kameron (DT) South Dakota		
Clinkscale, Dextor (S) S.C. State		
Clancy, Sam (DL) Pittsburgh		
Cloherty, Colin (TE) Brown		
Cofer, Mike (K) N.C. State		
Coffman, Chase (TE) Missouri		
Cogdill, Gail (E) Washington St	80	68
Cole, Terry (RB) Indiana	34	68-69
Cole, Trent (LB) Cincinnati		
Coleman, Leonard (DB) Vanderbilt		
Coley, James (TE) Clemson		
Coley, Trevon (DT) Florida Atlantic		
Collett, Elmer (G) SF State		
Collie, Austin (WR) BYU* *Collins, Jerome (TE) Notre Dame		
Collins, Kerry (QB) Penn State		
Colquitt, Craig (P) Tennessee		
Colteryahn, Lloyd (E) Maryland	87	54-56
Colvin, Jim (T) Houston		
Condren, Brannon (DB) Troy		
Conjar, Larry (B) Notre Dame	48	69-70
Conley, Steven (LB) Arkansas	59	98
Conlin, Chris (OL) Penn State		
Conner, Kavell (LB) Clemson		
Cook, Fred (DE) So. Mississippi		
*Cooke, Ed (E) Maryland		
Cooks, Johnie (LB) Miss. St		
Corrett Overtin (LR) Toyon State		
Coryatt, Quentin (LB) Texas A&M Cosby, Quan (WR) Texas		
Cota, Chad (DB) Oregon		
Coutre, Larry (B) Notre Dame		
Covington, John (DB) Notre Dame		
Cox, Aaron (WR) Arizona State		
,		50



0 11 1 11 1 (DD) D	00	
Craddock, Nate (RB) Parsons		
Cribbs, Joe (RB) Auburn		
Cribbs, Josh (RS) Kent State	16	14
Criswell, Jeff (G) Graceland	62	87
Crockett, Zack (RB) Florida State	32	Q5_Q2
Cromostic Antonio (CD) Florido Ctoto	21	10
Cromartie, Antonio (CB) Florida State		
Crosby, Cleveland (DE) Arizona		
Crosby, Cliff (DB) Maryland Crouch, Terry (G) Oklahoma	31	01-03
Crouch Terry (G) Oklahoma	75	82
Culver, Rodney (RB) Notre Dame	35	07_03
Cunningham, Justice (TE) South Carolina.	86	13
Cunningham, Pat (OL) Texas A&M		
Cuozzo, Gary (QB) Virginia	15	63-66
*Curry, Bill (C) Georgia Tech	50	67-72
Curry, Craig (DB) Texas	45	87
Curry, Chang (DI) Miami	01	07
Curry, Shane (DL) Miami		
*Curtis, Mike (LB) Duke		
*Curtis, Tom (DB) Michigan	25	70-71
Daniel, Eugene (CB) LSU	38	84-96
Daniel, Kenny (S) San Jose St		
Daniels, Darrell (TE) Washington		
Darby, Byron (NT) USC		
Davenport, Joe Dean (TE) Arkansas4	9/80	01-03
Davenport, Najeh (RB) Miami (Fla.)	49	
*David, Jason (DB) Wash. St		
Davidson, Cotton (QB) Baylor	/10/2	E4 E7
Daviusuii, Guttuii (QB) Bayiui 10/	13/2	34, 37
Davis, Akeem (S) Memphis	35	15
Davis, Buster (LB) Florida St	52	08
Davis, Carl (DT) lowa	76	19
Davis, Carey (RB) Illinois	44	N4
Davis, Lee (DB) Mississippi	20	07
*Davis, Milt (DB) UCLA		
Davis, Norman (G) Grambling	63	6/
Davis, Preston (CB) Baylor	27	84-86
Davis, Ted (LB) Georgia Tech	35	64-66
Davis, Travis (NT) Michigan St	95	91
Davis, Vontae (CB) Illinois	Z3	12-17
Davis, Wendell (WR) LSU	10	95
Dawkins, Sean (WR) California	87	93-97
Dawson, Clifton (RB) Harvard	30	07-08
Dawson, Keyunta (DL) Tex. Tech		
Dawson, Lake (WR) Notre Dame		
Dawson, JaJuan (WR) Tulane	11	03
Day, Sheldon (DT) Notre Dame	91	20
*DeCarlo, Art (E) Georgia	1/23	57-60
Dee, Donnie (TE) Tulsa	48	88-89
Delaney, Jeff (S) Pittsburgh	2/	02 02
DelBello, Jack (B) Miami (Fla.)		
DeMulling, Rick (G) Idaho		
Denson, Autry (RB) Notre Dame	20	02
Dent, Richard (DE) Tenn. State	96	96
DeRoo, Brian (WR) Redlands U		
Desir, Pierre (CB) Lindenwood		
DeVan, Kyle (G) Oregon State		
Dickel, Dan (LB) Iowa	55	74-77
Dickerson, Eric (RB) SMU	29	87-91
Dickey, Curtis (RB) Tex. A&M		
Diehl, John (T) Virginia		
*Diem, Ryan (OT) N. Illinois	/ 0	
LUPIU BVAD ILLLI IV IIIIDOIS	74	
Diles, Zac (LB) Kansas State	54	11
	54	11
Diles, Zac (LB) Kansas State Dilger, Ken (TE) Illinois	54 85	11 95-01
Diles, Zac (LB) Kansas State	54 85 10	11 95-01 79

Dixon, Randy (G) Pittsburgh	69	87-95
Dixon, Titus (WR) Troy State	87	89
Dixon, Zachary (RB) Temple	31	80-82
Doering, Chris (WR) Florida		
Doering, Jason (DB) Wisconsin		
Domres, Marty (QB) Columbia		
Donaldson, Ray (C) Georgia		
*Donovan, Art (DT) Boston Col	70	53-61
Dorsett, Phillip (WR) Miami (Fla.)	15	15-16
*Dorsey, DeDe (RB) Lindenwood	30	06
*Doss, Mike (DB) Ohio State	20	03-06
Doughty, Glenn (WR) Michigan	35	72-79
Doyle, Jack (TE) Western Kentucky	84	13-20
Drougas, Tom (T) Oregon	74	72-73
Dulin, Ashton (WR) Malone* *Duncan, James (DB) Md. St	16	19-20
Dunlap, Len (DB) N. Tex. St	46	71
Dunn, Perry Lee (RB) Mississippi		
*Dupre, L.G. (RB) Baylor		
Durham, Steve (DE) Clemson		
Dutton, John (DE) Nebraska		
Ebron, Eric (TE) North Carolina	85	18-19
Echols, Mike (DB) Wisconsin		
Ecklund, Brad (C) Oregon	50	53
Edds, A.J. (LB) Iowa	52	11
Edmunds, Randy (LB) Ga. Tech		
Edwards, Dan (E) Georgia		
Edwards, Lavar (OLB) LSU		
Eggers, Dough (LB) S. Dakota St		
Ehrmann, Joe (DT) Syracuse Eisenhooth, Stan (OL) Towson St	/b	/3-80
Elsenhouth, Stan (UL) Towson St	0/ 70	
Ekern, Andy (T) Missouri Eldrenkamp, Jake (G) Washington		
Eldridge, Brody (TE) Oklahoma		
Elias, Keith (RB) Princeton		
Elko, Bill (NT) LSU		
Embree, Mel (E) Pepperdine		
Emtman, Steve (DT) Wash		
Enke, Fred (QB) Arizona		
Erickson, Craig (QB) Miami (Fla.)		
Essex, Trai (G) Northwestern		
Etheredge, Carlos (TE) Miami		
Evans, Darren (RB) Virginia Tech		
Fabiano, Anthony (C) Harvard		
Farley, Matthias (S) Notre Dame		
Faulk, Marshall (RB) San Diego St		
Faulkner, Jeff (DL) Southern	94	90
Favors, Greg (LB) Miss. State	51	02
Fayson, Jarred (WR) Illinois		
Feagin, Wiley (G) Houston	61	61-62
Feamster, Tom (T) Florida St		
Feasel, Grant (C) Abilene Christian		
*Federkeil, Dan (OT) Calgary	76	06-09
Federspiel, Joe (LB) Kentucky	50	81
Felton, Jerome (FB) Furman		
Felts, Bob (B) Florida A&M	47	65
Ferguson, Joe (QB) Arkansas	12	90
Ferguson, Josh (RB) Illinois	34/39	16-17
Fernandes, Ron (DE) E. Michigan		
Fields, Greg (DE) Grambling	79	79-80
Fields, Jitter (DB) Texas	29	87
Figaro, Cedric (LB) Notre Dame		
Finn, Jim (RB) Penn	36	00-02



Finnin, Tom (DT) Detroit. 77. 53-56 Fleener, Coby (TE) Stanford. 80. 12-15 *Fletcher, Bryan (TE) UCLA. 81. 05-07 Flowers, Bernie (E) Purdue. 81. 55 Flowers, Bernie (E) Purdue. 81. 53 Floyd, Anthony (DB) Louisville. 39. 03-04 Fokou, Moise (ILB) Maryland. 58. 12 Foley, Tim (T) Notre Dame. 78. 81 Fontenot, AI (DE) Baylor. 99. 97-98 Foote, Chris (C) USC. 66. 80-81 Footman, Dan (DE) Florida St. 98. 97-98 Forsett, Justin (FIB) California. 30. 08 Foster, Brandon (DB) Texas. 39. 08 Foster, Eric (DT) Rutgers. 68. 08-11 Fountain, Daurice (WR) Northern lowa. 10. 18, 20 Francisco, Aaron (DB) BYU. 43. 09-10 Franklin, Alubrayo (DL) Tennessee. 97. 13 Franklin, Cleveland (RB) Baylor. 28. 80-82 Frazikin, Villie (WR) Oklahoma. 30. 72 Franklin, Zaire (LB) Syracuse. 44. 18-20 Frazier, Derrick (DB) Texas A&M. 31. 96 Freeman, Jerrell (ILB) M.H.Baylor. 50. 12-15 *Freeney, Dwight (DE) Syracuse. 93. 02-12 Freitas, Makoa (T) Arizona. 76. 03-04 Fultz, Mike (DT) Nebraska. 72/92. 81 Funchess, Devin (WR) Michigan. 17. 19 Gagliano, Bob (DB) Utah State. 11. 88 Gambol, Chris (T) lowa. 74. 88 Ganas, Rusty (DT) S. Carolina. 73. 71 *Gandy, Dylan (G) Texas Tech. 57. 05-07 Garcon, Pierre (WR) Mt. Union. 85. 08-11 Gardner, Ellis (OL) Georgia Tech. 65. 84 *Gardner, Gilbert (LB) Purdue. 51. 04-06 Gardocki, Chris (F) Clemson. 17. 95-98 Garrett, Mike (P) Georgia. 9. 81 Garry, Ben (RB) So. Mississippi. 29. 98-06 Gardocki, Chris (F) Clemson. 17. 95-98 Garrett, Mike (P) Georgia. 9. 81 Garry, Ben (GB) So. Mississippi. 29. 98-06 Gaubatz, Dennis (LB) LSU. 53. 65-69 Geathers, Clayton (S) Central Florida. 42/26. 15-19 George, Jeremiah (ILB). 19. 19. 19. 19. 19. 19. 19. 19. 19. 19	F: . T (DT) D		50.50
*Fletcher, Bryan (TE) UCLA			
Flowers, Bernie (E) Purdue			
Flowers, Dick (B) Northwestern	*Fletcher, Bryan (TE) UCLA	81	05-07
Floyd, Anthony (DB) Louisville 39 .03-04 Fokou, Moise (ILB) Maryland 58 .12 Foley, Tim (T) Notre Dame 78 .81 Fontenot, AI (DE) Baylor 99 .97-98 Foote, Chris (C) USC .66 .80-81 Footman, Dan (DE) Florida St 98 .97-98 Forsett, Justin (RB) California 30 .08 Forsett, Justin (RB) California 30 .08 Foster, Brandon (DB) Texas 39 .08 Foster, Eric (DT) Rutgers .68 .08-11 Fountain, Daurice (WR) Northern Iowa 10 .18, 20 Francisco, Aaron (DB) BYU 43 .09-10 Franklin, Aubrayo (DL) Tennessee 97 .13 Franklin, Cleveland (RB) Baylor 28 .80-82 Franklin, Willie (WR) Oklahoma 30 .72 Franklin, Zaire (LB) Syracuse 44 .18-20 Frezier, Derrick (DB) Texas A&M .31 .96 Freeman, Jerrell (ILB) M.H. Baylor 50 .12-15 Freeman, Josh (QB) Kansas State 5 .15 *Freeney, Dwight (DE) Syracuse 93 .02-12 Freitas, Makoa (T) Arizona 76 .03-04 Fultz, Mike (DT) Nebraska 72/92 .81 Funchess, Devin (WR) Michigan 17 .19 Gagliano, Bob (QB) Utah State 11 .88 Gambol, Chris (T) Iowa 74 .88 Ganas, Rusty (DT) S. Carolina 73 .71 *Gandy, Dylan (G) Texas Tech 57 .05-07 Garcon, Pierre (WR) Mt. Union .85 .08-11 *Gardin, Ron (DB) Arizona .30 .70-71 Gardner, Ellis (OL) Georgia Tech .65 .84 *Gardner, Gilbert (LB) Purdue .51 .04-06 Gardocki, Chris (P) Clemson .17 .95-98 Garrett, Mike (P) Georgia .9 .81 Garry, Ben (RB) So. Mississispi .29 .79-80 Garrett, Mike (P) Georgia .9 .81 Garry, Ben (RB) So. Mississispi .29 .79-80 Gilbert, Ben (G) Ohio State .65 .91 Gilbon, David (DE) USC .26 .02 Giguere, Sam (WR) Sherbrooke .14 .09 Gilbert, Ben (G) Ohio State .69 .00-01 Gilburg, Tom (T) Syracuse .73 .61-65 Gill, John (DT) Northwestern .69 .09 Gill, Owen (RB) Iowa .44 .85-86 Ginn, Hubert (RB) Florida & M79-96 Gilsc, Gary (B) Colo A&M .79-96 Goldard, Johnathan (LB) Marshall .55/96 .05-06 Goldsteyn, Jerry (OB) N. Illinois .12/15 .79	Flowers, Bernie (E) Purdue	81	56
Floyd, Anthony (DB) Louisville 39 .03-04 Fokou, Moise (ILB) Maryland 58 .12 Foley, Tim (T) Notre Dame 78 .81 Fontenot, AI (DE) Baylor 99 .97-98 Foote, Chris (C) USC .66 .80-81 Footman, Dan (DE) Florida St 98 .97-98 Forsett, Justin (RB) California 30 .08 Forsett, Justin (RB) California 30 .08 Foster, Brandon (DB) Texas 39 .08 Foster, Eric (DT) Rutgers .68 .08-11 Fountain, Daurice (WR) Northern Iowa 10 .18, 20 Francisco, Aaron (DB) BYU 43 .09-10 Franklin, Aubrayo (DL) Tennessee 97 .13 Franklin, Cleveland (RB) Baylor 28 .80-82 Franklin, Willie (WR) Oklahoma 30 .72 Franklin, Zaire (LB) Syracuse 44 .18-20 Frezier, Derrick (DB) Texas A&M .31 .96 Freeman, Jerrell (ILB) M.H. Baylor 50 .12-15 Freeman, Josh (QB) Kansas State 5 .15 *Freeney, Dwight (DE) Syracuse 93 .02-12 Freitas, Makoa (T) Arizona 76 .03-04 Fultz, Mike (DT) Nebraska 72/92 .81 Funchess, Devin (WR) Michigan 17 .19 Gagliano, Bob (QB) Utah State 11 .88 Gambol, Chris (T) Iowa 74 .88 Ganas, Rusty (DT) S. Carolina 73 .71 *Gandy, Dylan (G) Texas Tech 57 .05-07 Garcon, Pierre (WR) Mt. Union .85 .08-11 *Gardin, Ron (DB) Arizona .30 .70-71 Gardner, Ellis (OL) Georgia Tech .65 .84 *Gardner, Gilbert (LB) Purdue .51 .04-06 Gardocki, Chris (P) Clemson .17 .95-98 Garrett, Mike (P) Georgia .9 .81 Garry, Ben (RB) So. Mississispi .29 .79-80 Garrett, Mike (P) Georgia .9 .81 Garry, Ben (RB) So. Mississispi .29 .79-80 Gilbert, Ben (G) Ohio State .65 .91 Gilbon, David (DE) USC .26 .02 Giguere, Sam (WR) Sherbrooke .14 .09 Gilbert, Ben (G) Ohio State .69 .00-01 Gilburg, Tom (T) Syracuse .73 .61-65 Gill, John (DT) Northwestern .69 .09 Gill, Owen (RB) Iowa .44 .85-86 Ginn, Hubert (RB) Florida & M79-96 Gilsc, Gary (B) Colo A&M .79-96 Goldard, Johnathan (LB) Marshall .55/96 .05-06 Goldsteyn, Jerry (OB) N. Illinois .12/15 .79	Flowers, Dick (B) Northwestern	18	53
Fokou, Moise (ILB) Maryland 58 12 Foley, Tim (T) Notre Dame 78 81 Fontenot, AI (DE) Baylor 99 97-98 Forote, Chris (C) USC 66 80-81 Footman, Dan (DE) Florida St 98 97-98 Forsett, Justin (RB) California 30 08 Foster, Brandon (DB) Texas 39 08 Foster, Eric (DT) Rutgers 68 08-11 Fountain, Daurice (WR) Northern Iowa 10 18, 20 Francisco, Aaron (DB) BYU 43 09-10 Franklin, Aubrayo (DL) Tennessee 97 13 Franklin, Cleveland (RB) Baylor 28 80-82 Franklin, Willie (WR) Oklahoma 30 72 Franklin, Zaire (LB) Syracuse 44 18-20 Frazier, Derrick (DB) Texas A&M 31 96 Freeman, Jerrell (ILB) M.H. Baylor 50 12-15 Freeman, Josh (DB) Kansas State 5 15 *Freeney, Dwight (DE) Syracuse 93 02-12 Freitas, Makoa (T) Arizona 76 03-04 Fultz, Mike (DT) Nebraska 72/92 81 Funchess, Devin (WR) Michigan 17 19 Gagliano, Bob (DB) Utah State 11 88 Gambol, Chris (T) Iowa 74 88 Ganas, Rusty (DT) S. Carolina 73 71 *Gardon, Pierre (WR) Mt. Union 85 08-11 *Gardin, Ron (DB) Arizona 75 Garcon, Pierre (WR) Mt. Union 85 08-11 *Gardin, Ron (DB) Arizona 95-98 Garrett, Mike (P) Georgia Tech 65 84 *Gardner, Ellis (OL) Georgia Tech 65 91 Gardocki, Chris (P) Clemson 17 95-98 Garrett, Mike (P) Georgia 99 79-80 Gaubatz, Dennis (LB) LSU 53 65-69 Gaubatz, Dennis (LB) LSU 53 65-69 Gaubatz, Dennis (LB) LSU 53 65-69 Gaubret, Clayton (S) Central Florida 42/26 15-19 Geathers, Clifton (DE) S. Carolina 66 12 George, Jeff (DB) Illinois 11 99-93 George, Jeffemiah (LB) Msississippi 29 79-80 Gaubatz, Dennis (LB) LSU 53 65-69 Gill, John (DT) Northwestern 69 09 Gilbert, Ben (G) Ohio State 69 00-01 Gilburg, Tom (T) Syracuse 73 61-65 Gill, John (DT) Northwestern 69 09 Gilbert, Ben (G) Ohio State 69 00-01 Gilburg, Tom (T) Syracuse 73 61-65 Gill, John (DT) Northwestern 69 09 Gilbert, Ben (G) Ohio State 69 00-01 Gilburg, Tom (T) Syracuse 73 61-65 Gill, John (DT) Northwestern 69 09 Gilbert, Ben (G) Ohio State 69 00-01 Gilburg, Tom (T) Syracuse 73 61-65 Gill, Owen (RB) Iowa 44 85-86 Ginn, Hubert (RB) Florida A&M 77 6-16 Gilover-Wright, Tay (CB) Utah State 39 15 Glover-Wright, Tay (CB) Utah Sta	Floyd, Anthony (DB) Louisville	39	03-04
Foley, Tim (T) Notre Dame	Fokou, Moise (ILB) Maryland	58	12
Fontenot, AI (DE) Baylor			
Foote, Chris (C) USC			
Footman, Dan (DE) Florida St. 98. 97-98 Forsett, Justin (RB) California. 30. 08 Foster, Brandon (DB) Texas 39. 08 Foster, Eric (DT) Rutgers 68. 08-11 Fountain, Daurice (WR) Northern Iowa 10. 18, 20 Francisco, Aaron (DB) BYU 43. 09-10 Franklin, Aubrayo (DL) Tennessee 97. 13 Franklin, Cleveland (RB) Baylor 28. 80-82 Franklin, Willie (WR) Oklahoma 30. 72 Franklin, Zaire (LB) Syracuse 44. 18-20 Frazier, Derrick (DB) Texas A&M 31. 96 Freeman, Jerrell (ILB) M.H.Baylor 50. 12-15 Freeman, Josh (DB) Kansas State 5. 15 *Freeney, Dwight (DE) Syracuse 93. 02-12 Freitas, Makoa (T) Arizona 76. 03-04 Fultz, Mike (DT) Nebraska 72/92. 81 Funchess, Devin (WR) Michigan. 17. 19 Gagliano, Bob (DB) Utah State 11. 88 Gambol, Chris (T) Iowa 74. 88 Ganas, Rusty (DT) S. Carolina 73. 71 *Gardon, Pierre (WR) Mt. Union 85. 08-11 *Gardin, Ron (DB) Arizona 30. 70-71 Gardoner, Flirs (OL) Georgia Tech. 65. 84 *Gardner, Gilbert (LB) Purdue 51. 04-06 Gardocki, Chris (P) Clemson. 17. 95-98 Garrett, Mike (P) Georgia Tech. 65. 84 *Gardner, Gilbert (LB) Purdue 51. 04-06 Gardocki, Chris (P) Clemson. 17. 95-98 Garrett, Mike (P) Georgia Tech. 65. 84 *Gardner, Clifton (DE) S. Carolina 95. 88 Garrett, Mike (P) Georgia Tech. 65. 84 *Gardner, Clighert (LB) Purdue 51. 04-06 Gardocki, Chris (P) Clemson. 17. 95-98 Garrett, Mike (P) Georgia Tech. 65. 84 *Gardner, Clighert (LB) Purdue 51. 04-06 Gardocki, Chris (P) Clemson. 17. 95-98 Garrett, Mike (P) Georgia Tech. 65. 84 *Gardner, Clighert (LB) Purdue 51. 04-06 Gardocki, Chris (P) Clemson. 17. 95-98 Garrett, Mike (P) Georgia Tech. 65. 91 Gilbert, Ben (G) Ohio State 69. 00-01 Gilbert, Ben (G) Ohio State 69. 00-01 Gilbert, Ben (G) Ohio State 69. 00-01 Gilbert, Ben (G) Ohio State 69. 00-01 Gilbert, Ben (G) Ohio State 69. 00-01 Gilbert, Ben (G) Ohio State 69. 00-01 Gilbert, Ben (G) Ohio State 69. 00-01 Gilbert, Ben (G) Ohio State 69. 00-01 Gilbert, Ben (G) Ohio State 69. 00-01 Gilbert, Ben (G) Ohio State 69. 00-01 Gillort, Gary (B) Lowa 44. 85-86 Ginn, Hubert (RB) Florida A&M 47. 61 Glover-Wright, Tay (CB) Utah Sta			
Forsett, Justin (RB) California	Footman Dan (DE) Florida Ct	00	00-01
Foster, Brandon (DB) Texas			
Foster, Eric (DT) Rutgers			
Fountain, Daurice (WR) Northern Iowa 10. 18, 20 Francisco, Aaron (DB) BYU 43. 09-10 Franklin, Aubrayo (DL) Tennessee. 97. 13 Franklin, Cleveland (RB) Baylor 28. 80-82 Franklin, Willie (WR) Oklahoma 30. 72 Franklin, Zaire (LB) Syracuse 44. 18-20 Frazier, Derrick (DB) Texas A&M. 31. 96 Freeman, Jerrell (ILB) MH Baylor 50. 12-15 Freeman, Jerrell (ILB) MH Baylor 50. 12-15 Freeman, Jerrell (ILB) Syracuse 93. 02-12 Freitas, Makoa (T) Arizona 76. 03-04 Fultz, Mike (DT) Nebraska 72/92. 81 Funchess, Devin (WR) Michigan. 17. 19 Gagliano, Bob (QB) Utah State 11. 88 Gambol, Chris (T) Iowa 74. 88 Ganas, Rusty (DT) S. Carolina 73. 71 "Gandy, Dylan (G) Texas Tech 57. 05-07 Garcon, Pierre (WR) Mt. Union 85. 08-11 "Gardin, Ron (DB) Arizona 30. 70-71 Gardner, Ellis (OL) Georgia Tech. 65. 84 "Gardner, Gilbert (LB) Purdue 51. 04-06 Gardocki, Chris (P) Clemson 17. 95-98 Garrett, Mike (P) Georgia - 9. 81 Garry, Ben (RB) So. Mississippi 29. 79-80 Gaubatz, Dennis (LB) LSU 53. 65-69 Geathers, Clayton (S) Central Florida 42/26. 15-19 Geathers, Clayton (S) Central Florida 42/26. 15-19 Geathers, Clayton (S) Central Florida 42/26. 15-19 George, Jefemiah (ILB) 59. 17 Giannetti, Frank (DL) Penn State 69. 00-01 Gillburg, Tom (T) Syracuse 73. 75 George, Jefemiah (ILB) 59. 17 Giannetti, Frank (DL) Penn State 69. 00-01 Gillburg, Tom (T) Syracuse 73. 61-65 Gill, John (DT) Northwestern 69. 09 Gill, Owen (RB) Iowa 44. 85-86 Ginn, Hubert (RB) Florida A&M 27/39. 73 "Giordano, Matt (DB) California 43. 05-08 Glasgow, Jordan (LB) Michigan 59. 20 Glasgow, Jordan (LB) Michigan 59. 20 Glasgow, Jordan (LB) Michigan 59. 20 Glasgow, Jordan (LB) Michigan 59. 20 Glasgow, Jordan (LB) Michigan 59. 20 Glasgow, Jordan (LB) Michigan 59. 20 Glasgow, Jordan (LB) Michigan 59. 20 Glasgow, Jordan (LB) Michigan 59. 20 Glasgow, Jordan (LB) Michigan 59. 20 Glasgow, Jordan (LB) Michigan 59. 20 Glasgow, Jordan (LB) Michigan 59. 20 Glasgow, Jordan (LB) Michigan 59. 20 Glasgow, Jordan (LB) Michigan 59. 20 Glover-Wright, Tay (CB) Utah State 39. 15 Glover-Wright, Tay (CB) Utah St			
Francisco, Aaron (DB) BYU 43 09-10 Franklin, Aubrayo (DL) Tennessee 97 13 Franklin, Cleveland (RB) Baylor 28 80-82 Franklin, Willie (WR) Oklahoma 30 72 Franklin, Zaire (LB) Syracuse 44 18-20 Frazier, Derrick (DB) Texas A&M 31 96 Freeman, Jerrell (ILB) M.H.Baylor 50 12-15 Freeman, Josh (DB) Kansas State 5 15 Freeney, Dwight (DE) Syracuse 93 02-12 Freitas, Makoa (T) Arizona 76 03-04 Fultz, Mike (DT) Nebraska 72/92 81 Funchess, Devin (WR) Michigan 17 19 Gagliano, Bob (DB) Utah State 11 88 Gambol, Chris (T) Iowa 74 88 Ganas, Rusty (DT) S. Carolina 73 71 "Gardy, Dylan (G) Texas Tech 57 05-07 Garcon, Pierre (WR) Mt. Union 85 08-11 "Gardin, Ron (DB) Arizona 30 70-71 Gardner, Ellis (OL) Georgia Tech 65 84 "Gardner, Gilbert (LB) Purdue 51 04-06 Gardocki, Chris (P) Clemson 17 95-98 Garrett, Mike (P) Georgia 9 81 Garry, Ben (RB) So. Mississippi 29 79-80 Gaubatz, Dennis (LB) LSU 53 65-69 Geathers, Clayton (S) Central Florida 42/26 15-19 Geathers, Clayton (S) Central Florida 42/26 15-19 Geathers, Clayton (S) Central Florida 42/26 15-19 Geathers, Clayton (S) Central Florida 42/26 15-19 George, Jeff (DB) Illinois 11 90-93 George, Jeremiah (ILB) 59 17 Giannetti, Frank (DL) Penn State 65 91 Gilbert, Ben (G) Ohio State 69 00-01 Gillburt, Tom (T) Syracuse 73 61-65 Gill, John (DT) Northwestern 69 09 Gillbert, Ben (G) Ohio State 69 00-01 Gillourg, Tom (T) Syracuse 73 61-65 Gill, John (DT) Northwestern 69 09 Gillort, Gary (B) Loalifornia 43 05-08 Glasgow, Jordan (LB) Michigan 59 20 Glasgow, Jordan (LB) Michigan 59 20 Glasgow, Jordan (LB) Michigan 59 20 Glasgow, Jordan (LB) Michigan 59 20 Glasgow, Jordan (LB) Michigan 59 20 Glasgow, Jordan (LB) Michigan 59 20 Glasgow, Jordan (LB) Michigan 59 20 Glasgow, Jordan (LB) Michigan 59 20 Glasgow, Jordan (LB) Michigan 59 20 Glasgow, Jordan (LB) Michigan 59 20 Glasgow, Jordan (LB) Michigan 59 20 Glasgow, Jordan (LB) Michigan 59 20 Glasgow, Jordan (LB) Michigan 59 20 Glasgow, Jordan (LB) Michigan 59 20 Glasgow, Jordan (LB) Michigan 59 20 Glodard, Johnathan (LB) Marshall 55/96 05-06 Golsteyn, Je	Foster, Eric (DT) Rutgers	68	08-11
Franklin, Aubrayo (DL) Tennessee 97 13 Franklin, Cleveland (RB) Baylor 28 80-82 Franklin, Willie (WR) Oklahoma 30 72 Franklin, Zaire (LB) Syracuse 44 18-20 Frazier, Derrick (DB) Texas A&M 31 96 Freeman, Jerrell (ILB) M.H.Baylor 50 12-15 Freeman, Josh (OB) Kansas State 5 15 *Freeney, Dwight (DE) Syracuse 93 02-12 Freitas, Makoa (T) Arizona 76 03-04 Fultz, Mike (DT) Nebraska 72/92 81 Funchess, Devin (WR) Michigan 17 19 Gagliano, Bob (OB) Utah State 11 88 Gambol, Chris (T) Iowa 74 88 Ganas, Rusty (DT) S. Carolina 73 71 *Gandy, Dylan (G) Texas Tech 57 05-07 Garcon, Pierre (WR) Mt. Union 85 08-11 *Gardin, Ron (DB) Arizona 30 70-71 *Gardocki, Chris (P) Clemson 17 95-98 Gardocki, Chris (P) Clemson 17 95-98 <	Fountain, Daurice (WR) Northern Iowa.	10	18, 20
Franklin, Cleveland (RB) Baylor 28 80-82 Franklin, Willie (WR) Oklahoma 30 72 Franklin, Zaire (LB) Syracuse 44 18-20 Frazier, Derrick (DB) Texas A&M 31 96 Freeman, Jerrell (ILB) M.H.Baylor 50 12-15 Freeman, Josh (QB) Kansas State 5 15 *Freeney, Dwight (DE) Syracuse 93 02-12 Freitas, Makoa (T) Arizona 76 03-04 Fultz, Mike (DT) Nebraska 72/92 81 Funchess, Devin (WR) Michigan 17 19 Gagliano, Bob (QB) Utah State 11 88 Gambol, Chris (T) Iowa 74 88 Gansa, Rusty (DT) S. Carolina 73 71 *Gandy, Dylan (G) Texas Tech 57 05-07 Garcon, Pierre (WR) Mt. Union 85 08-11 *Gardin, Ron (DB) Arizona 30 70-71 *Gardon, Flierie (WB) Mt. Union 85 08-11 *Gardore, Gilbert (LB) Purdue 51 04-06 Gardocki, Chris (P) Clemson 17 95-98			
Franklin, Willie (WR) Oklahoma			
Franklin, Zaire (LB) Syracuse 44. 18-20 Frazier, Derrick (DB) Texas A&M 31. 96 Freeman, Jerrell (ILB) M.H.Baylor 50. 12-15 *Freeman, Josh (DB) Kansas State 5. 15 *Freeney, Dwight (DE) Syracuse 93. 02-12 Freitas, Makoa (T) Arizona 76. 03-04 Fultz, Mike (DT) Nebraska 72/92. 81 Funchess, Devin (WR) Michigan 17. 19 Gagliano, Bob (DB) Utah State 11. 88 Gambol, Chris (T) Iowa 74. 88 Ganas, Rusty (DT) S. Carolina 73. 71 *Gardy, Dylan (G) Texas Tech 57. 05-07 Garcon, Pierre (WR) Mt. Union 85. 08-11 *Gardin, Ron (DB) Arizona 30. 70-71 Gardner, Ellis (OL) Georgia Tech. 65. 84 *Gardner, Gilbert (LB) Purdue 51. 04-06 Gardocki, Chris (P) Clemson 17. 95-98 Garrett, Mike (P) Georgia 19. 91. 91. 95-98 Garrett, Mike (P) Georgia 19. 91. 91. 91. 91. 91. 91. 91. 91. 91.			
Frazier, Derrick (DB) Texas A&M	Franklin, Willie (WR) Oklahoma	30	72
Freeman, Jerrell (ILB) M.H.Baylor	Franklin, Zaire (LB) Syracuse	44	18-20
Freeman, Jerrell (ILB) M.H.Baylor	Frazier, Derrick (DB) Texas A&M	31	96
Freeman, Josh (QB) Kansas State 5. 15 *Freeney, Dwight (DE) Syracuse 93. 02-12 Freitas, Makoa (T) Arizona. 76. 03-04 Fultz, Mike (DT) Nebraska 72/92. 81 Funchess, Devin (WR) Michigan. 17. 19 Gagliano, Bob (QB) Utah State 11. 88 Gambol, Chris (T) Iowa 74. 88 Gamas, Rusty (DT) S. Carolina. 73. 71 *Gandy, Dylan (G) Texas Tech 57. 05-07 Garcon, Pierre (WR) Mt. Union 85. 08-11 *Gardin, Ron (DB) Arizona 30. 70-71 Gardner, Ellis (OL) Georgia Tech 65. 84 *Gardner, Gilbert (LB) Purdue 51. 04-06 Gardocki, Chris (P) Clemson 17. 95-98 Garrett, Mike (P) Georgia. 9. 81 Garry, Ben (RB) So. Mississippi 29. 79-80 Gaubatz, Dennis (LB) LSU 53. 65-69 Geathers, Clayton (S) Central Florida 42/26. 15-19 Geathers, Clifton (DE) S. Carolina 66. 12 George, Jeff (DB) Illinois 11. 90-93 George, Jeremiah (ILB) 59. 17 Giannetti, Frank (DL) Penn State 65. 91 Gibson, David (DE) USC 26. 02 Giguere, Sam (WR) Sherbrooke 14. 09 Gill, Owen (RB) Iowa 44. 85-86 Ginn, Hubert (RB) Florida A&M 27/39. 73 *Giordano, Matt (DB) California 43. 05-08 Glasgow, Jordan (LB) Michigan 59. 20 Glasgow, Jordan (LB) Michigan 59. 20 Glasgow, Jordan (LB) Michigan 59. 20 Glasgow, Jordan (LB) Michigan 59. 20 Glasgow, Nesby (DB) Washington 25. 79-87 Glenn, Cody (LB) Nebraska 52. 09-10 Gilover-Wright, Tay (CB) Utah State 39. 15 Glovinski, Mark (G) West Virginia 64. 17-20 *Goddard, Johnathan (LB) Marshall 55/96. 00-06 Golsteyn, Jerry (QB) N. Illinois 12/15. 79	Freeman, Jerrell (ILB) M.H.Baylor	50	12-15
*Freeney, Dwight (DE) Syracuse 93. 02-12 Freitas, Makoa (T) Arizona 76. 03-04 Fultz, Mike (DT) Nebraska 72/92. 81 Funchess, Devin (WR) Michigan. 17. 19 Gagliano, Bob (QB) Utah State 11. 88 Gambol, Chris (T) Iowa 74. 88 Ganas, Rusty (DT) S. Carolina 73. 71 'Gandy, Dylan (G) Texas Tech 57. 05-07 Garcon, Pierre (WR) Mt. Union 85. 08-11 *Gardin, Ron (DB) Arizona 30. 70-71 Gardene, Fllis (OL) Georgia Tech 65. 84 *Gardner, Gilbert (LB) Purdue 51. 04-06 Gardocki, Chris (P) Clemson 17. 95-98 Garrett, Mike (P) Georgia 19. 95-98 Garrett, Mike (P) Georgia 19. 97-80 Gaubatz, Dennis (LB) LSU 53. 65-69 Geathers, Clayton (S) Central Florida 42/26. 15-19 Geathers, Clifton (DE) S. Carolina 66. 12 George, Jeff (DB) Illinois 11. 90-93 George, Jeremiah (ILB) 59. 17 Giannetti, Frank (DL) Penn State 65. 91 Gibson, David (DE) USC 26. 02 Giguere, Sam (WR) Sherbrooke 14. 09 Gilbert, Ben (G) Ohio State 69. 00-01 Gill, Owen (RB) Iowa 44. 85-86 Ginn, Hubert (RB) Florida A&M 27/39. 73 *Giordano, Matt (DB) California 43. 05-08 Glasgow, Jordan (LB) Michigan 59. 20 Glasgow, Jordan (LB) Michigan 59. 20 Glasgow, Jordan (LB) Michigan 59. 20 Glasgow, Jordan (LB) Michigan 59. 20 Glisk, Gary (B) Colo A&M 47. 61 Glover-Wright, Tay (CB) Utah State 39. 15 Glovinski, Mark (G) West Virginia 64. 17-20 *Goddard, Johnathan (LB) Marshall 55/96. 05-06 Golsteyn, Jerry (QB) N. Illinois 12/15. 79			
Freitas, Makoa (T) Arizona			
Fultz, Mike (DT) Nebraska 72/92 81 Funchess, Devin (WR) Michigan. 17. 19 Gagliano, Bob (QB) Utah State 11. 88 Gambol, Chris (T) Iowa 74. 88 Ganas, Rusty (DT) S. Carolina 73. 71 *Gandy, Dylan (G) Texas Tech 57. 05-07 Garcon, Pierre (WR) Mt. Union 85. 08-11 *Gardin, Ron (DB) Arizona 30. 70-71 Gardner, Ellis (OL) Georgia Tech 65. 84 *Gardner, Gilbert (LB) Purdue 51. 04-06 Gardocki, Chris (P) Clemson. 17. 95-98 Garrett, Mike (P) Georgia 99. 81 Garry, Ben (RB) So. Mississippi 29 79-80 Gaubatz, Dennis (LB) LSU 53. 65-69 Geathers, Clayton (S) Central Florida 42/26. 15-19 Geathers, Clifton (DE) S. Carolina 66. 12 George, Ed (T) Wake Forest 73. 75 George, Jeff (DB) Illinois 11. 90-93 George, Jeremiah (ILB) 59. 17 Giannetti, Frank (DL) Penn State 65. 91 Gibson, David (DE) USC 26. 02 Giguere, Sam (WR) Sherbrooke 14. 09 Gillbert, Ben (G) Ohio State 69. 00-01 Gilburg, Tom (T) Syracuse 73. 61-65 Gill, John (DT) Northwestern 69. 09 Gill, Owen (RB) Iowa 61 Ginn, Hubert (RB) Florida A&M 27/39. 73 *Giordano, Matt (DB) California 43. 05-08 Glasgow, Jordan (LB) Michigan 59. 20 Glasgow, Jordan (LB) Michigan 59. 20 Glasgow, Nesby (DB) Washington 25. 79-87 Glenn, Cody (LB) Nebraska 52. 09-10 *Gilover-Wright, Tay (CB) Utah State 39. 15 Glover-Wright, Tay (CB) Utah State 39. 15 Glover-Wright, Tay (CB) Utah State 39. 15 Glover-Wright, Tay (CB) Utah State 39. 15 Glovery, Jerry (QB) N. Illinois 12/15. 79			
Funchess, Devin (WR) Michigan			
Gagliano, Bob (QB) Utah State 11 88 Gambol, Chris (T) Iowa 74 88 Ganas, Rusty (DT) S. Carolina 73 71 "Gandy, Dylan (G) Texas Fech 57 05-07 Garcon, Pierre (WR) Mt. Union 85 08-11 "Gardon, Ron (DB) Arizona 30 70-71 Gardner, Ellis (OL) Georgia Tech 65 84 *Gardocki, Chris (P) Clemson 17 95-98 Garrett, Mike (P) Georgia 9 81 Garry, Ben (RB) So. Mississispipi 29 79-80 Gaubatz, Dennis (LB) LSU 53 65-69 Geathers, Clayton (S) Central Florida 42/26 15-19 Geathers, Clayton (S) Central Florida 42/26 15-19 George, Jeff (QB) Illinois 11 90-93 George, Jeff (QB) Illinois 11 90-93 George, Jeremiah (ILB) 59 17 Giannetti, Frank (DL) Penn State 65 91 Gibbert, Ben (G) Ohio State 69 00-01 Gillburg, Tom (T) Syracuse 73 61-65			
Gambol, Chris (T) Iowa 74 88 Ganas, Rusty (DT) S. Carolina 73 71 *Gandy, Dylan (G) Texas Tech .57 .05-07 Garcon, Pierre (WR) Mt. Union .85 .08-11 *Gardin, Ron (DB) Arizona .30 .70-71 Gardner, Ellis (OL) Georgia Tech .65 .84 *Gardner, Gilbert (LB) Purdue .51 .04-06 Gardocki, Chris (P) Clemson .17 .95-98 Garrett, Mike (P) Georgia .9 .81 Garry, Ben (RB) So. Mississippi .29 .79-80 Gaubatz, Dennis (LB) LSU .53 .65-69 Geathers, Clayton (S) Central Florida .42/26 .15-19 Geathers, Clifton (DE) S. Carolina .66 .12 George, Ed (T) Wake Forest .73 .75 George, Jeremiah (ILB) .59 .17 Giannetti, Frank (DL) Penn State .65 .91 Gison, David (DE) USC .26 .02 Gilbert, Ben (G) Ohio State .69 .00 Gillor, Tom (T) Syracuse .73 .61-65			
Ganas, Rusty (DT) S. Carolina			
*Gandy, Dylan (G) Texas Tech			
Garcon, Pierre (WR) Mt. Union			
*Gardin, Ron (DB) Arizona			
Gardner, Ellis (OL) Georgia Tech	Garcon, Pierre (WR) Mt. Union	85	08-11
*Gardner, Gilbert (LB) Purdue	*Gardin, Ron (DB) Arizona	30	70-71
Gardocki, Chris (P) Clemson			
Garrett, Mike (P) Georgia. 9. 81 Garry, Ben (RB) So. Mississippi 29. 79-80 Gaubatz, Dennis (LB) LSU 53. 65-69 Geathers, Clayton (S) Central Florida 42/26. 15-19 Geathers, Clifton (DE) S. Carolina 66. 12 George, Ed (T) Wake Forest 73. 75 George, Jeff (QB) Illinois 11. 90-93 George, Jeremiah (ILB) 59. 17 Giannetti, Frank (DL) Penn State 65. 91 Gibson, David (DE) USC 26. 02 Giguere, Sam (WR) Sherbrooke 14. 09 Gilbert, Ben (G) Ohio State 69. 00-01 Gilburg, Tom (T) Syracuse 73. 61-65 Gill, John (DT) Northwestern 69. 09 Gill, Owen (RB) Iowa 44. 85-86 Ginn, Hubert (RB) Florida A&M 27/39. 73 *Giordano, Matt (DB) California 43. 05-08 Glasgow, Jordan (LB) Michigan 59. 20 Glasgow, Nesby (DB) Washington 25. 79-87 Glenn, Cody (LB) Nebraska 52. 09-10 Glick, Gary (B) Colo. A&M 47. 61 Glover-Wright, Tay (CB) Utah State 39. 15 Glovinski, Mark (G) West Virginia 64. 17-20 *Goddard, Johnathan (LB) Marshall 55/96. 05-06 Golsteyn, Jerry (QB) N. Illinois 12/15. 79			
Garry, Ben (RB) So. Mississippi 29 .79-80 Gaubatz, Dennis (LB) LSU 53 .65-69 Geathers, Clayton (S) Central Florida .42/26 .15-19 Geathers, Clifton (DE) S. Carolina .66 .12 George, Ed (T) Wake Forest .73 .75 George, Jeff (QB) Illinois .11 .90-93 George, Jeremiah (ILB) .59 .17 Giannetti, Frank (DL) Penn State .65 .91 Gibson, David (DE) USC .26 .02 Giguere, Sam (WR) Sherbrooke .14 .09 Gilbert, Ben (G) Ohio State .69 .00-01 Gilburg, Tom (T) Syracuse .73 .61-65 Gill, John (DT) Northwestern .69 .09 Gill, Owen (RB) Iowa .44 .85-86 Ginn, Hubert (RB) Florida A&M .27/39 .73 *Giordano, Matt (DB) California .43 .05-08 Glasgow, Vesby (DB) Washington .25 .79-87 *Glenn, Cody (LB) Nebraska .52 .09-10 *Glenn, Tarik (OT) California .78			
Gaubatz, Dennis (LB) LSU 53. 65-69 Geathers, Clayton (S) Central Florida 42/26. 15-19 Geathers, Clifton (DE) S. Carolina 66. 12 George, Ed (T) Wake Forest 73. 75 George, Jeff (DB) Illinois 11. 90-93 George, Jeff (DB) Illinois 11. 90-93 George, Jeremiah (ILB) 59. 17 Giannetti, Frank (DL) Penn State 65. 91 Gibson, David (DE) USC 26. 02 Giguere, Sam (WR) Sherbrooke 14. 09 Gilbert, Ben (G) Ohio State 69. 00-01 Gilburg, Tom (T) Syracuse 73. 61-65 Gill, John (DT) Northwestern 69. 09 Gill, Owen (RB) Iowa 44. 85-86 Ginn, Hubert (RB) Florida A&M 27/39. 73 *Giordano, Matt (DB) California 43. 05-08 Giasgow, Jordan (LB) Michigan. 59. 20 Glasgow, Nesby (DB) Washington 25. 79-87 Glenn, Cody (LB) Nebraska 52. 09-10 *Glenn, Tarik (OT) California 78. 97-06 Glick, Gary (B) Colo. A&M 47. 61 Glover-Wright, Tay (CB) Utah State 39. 15 Glowinski, Mark (G) West Virginia 64. 17-20 *Goddard, Johnathan (LB) Marshall. 55/96. 05-06 Golsteyn, Jerry (QB) N. Illinois 12/15. 79	Garrett, Mike (P) Georgia	9	81
Geathers, Clayton (S) Central Florida 42/26	Garry, Ben (RB) So. Mississippi	29	79-80
Geathers, Clayton (S) Central Florida 42/26	Gaubatz, Dennis (LB) LSU	53	65-69
Geathers, Clifton (DE) S. Carolina			
George, Ed (T) Wake Forest			
George, Jeff (QB) Illinois			
George, Jeremiah (ILB) 59. 17 Giannetti, Frank (DL) Penn State 65. 91 Gibson, David (DE) USC 26. 02 Giguere, Sam (WR) Sherbrooke 14. 09 Gilbert, Ben (G) Ohio State 69. 00-01 Gilburg, Tom (T) Syracuse 73. 61-65 Gill, John (DT) Northwestern 69. 09 Gill, Owen (RB) Iowa 44. 85-86 Ginn, Hubert (RB) Florida A&M 27/39. 73 *Giordano, Matt (DB) California 43. 05-08 Glasgow, Jordan (LB) Michigan 59. 20 Glasgow, Nesby (DB) Washington 25. 79-87 Glenn, Cody (LB) Nebraska 52. 09-10 *Glenn, Tarik (DT) California 78. 97-06 Glick, Gary (B) Colo. A&M 47. 61 Glover-Wright, Tay (CB) Utah State 39. 15 Glowinski, Mark (G) West Virginia 64. 17-20 *Goddard, Johnathan (LB) Marshall 55/96. 05-06 Golsteyn, Jerry (QB) N. Illinois 12/15. 79	George Jeff (OR) Illinois	11	90-93
Giannetti, Frank (DL) Penn State	George Jeremish (ILR)	50	17
Gibson, David (DE) USC			
Giguere, Sam (WR) Sherbrooke			
Gilbert, Ben (G) Ohio State 69. 00-01 Gilburg, Tom (T) Syracuse. 73. 61-65 Gill, John (DT) Northwestern 69. 09 Gill, Owen (RB) Iowa. 44. 85-86 Ginn, Hubert (RB) Florida A&M 27/39. 73 *Giordano, Matt (DB) California 43. 05-08 Glasgow, Jordan (LB) Michigan. 59. 20 Glasgow, Nesby (DB) Washington 25. 79-87 Glenn, Cody (LB) Nebraska 52. 09-10 *Glenn, Tarik (OT) California 78. 97-06 Glick, Gary (B) Colo. A&M 47. 61 Glover-Wright, Tay (CB) Utah State 39. 15 Glowinski, Mark (G) West Virginia 64. 17-20 *Goddard, Johnathan (LB) Marshall. 55/96. 05-06 Golsteyn, Jerry (QB) N. Illinois 12/15. 79			
Gilburg, Tom (T) Syracuse			
Gill, John (DT) Northwestern			
Gill, Owen (RB) lowa			
Ginn, Hubert (RB) Florida A&M			
*Giordano, Matt (DB) California 43			
Glasgow, Jordan (LB) Michigan			
Glasgow, Nesby (DB) Washington 25	*Giordano, Matt (DB) California	43	05-08
Glenn, Cody (LB) Nebraska	Glasgow, Jordan (LB) Michigan	59	20
*Glenn, Tarik (OT) California	Glasgow, Nesby (DB) Washington	25	79-87
Glick, Gary (B) Colo. A&M 47 61 Glover-Wright, Tay (CB) Utah State 39 15 Glowinski, Mark (G) West Virginia 64 17-20 *Goddard, Johnathan (LB) Marshall 55/96 05-06 Golsteyn, Jerry (DB) N. Illinois 12/15 79			
Glover-Wright, Tay (CB) Utah State	*Glenn, Tarik (OT) California	78	97-06
Glowinski, Mark (G) West Virginia			
Glowinski, Mark (G) West Virginia	Glover-Wright, Tay (CB) Utah State	39	15
*Goddard, Johnathan (LB) Marshall55/9605-06 Golsteyn, Jerry (QB) N. Illinois12/1579			
Golsteyn, Jerry (QB) N. Illinois			
Gonzalez, Anthony (WR) Ohio St			
	Gonzalez, Anthony (WR) Ohio St	11	07-11

Gonzalez, Joaquin (OL) Miami (Fla.)		
Good, Denzelle (T) Mars Hill		
Goode, Chris (DB) Alabama Goode, Najee (LB) West Virginia	3/	87-93
*Goode, Tom (C) Mississippi St		
Gordon, Lennox (RB) N. Mexico		
Gordy, Josh (CB) Central Michigan	27	12-14
Gore, Frank (RB) Miami (Fla.)	23	15-17
Grace, Jermaine (ILB) Miami (Fla.)		
Graham, Nick (DB) Tulsa	42	8
*Gramatica, Martin (K) Kansas St		
Grant, Alan (DB) Stanford	26	90-91
*Grant, Bob (LB) Wake Forest	51	68-70
Grant, Ryan (WR) Tulane		
Grant, Stephen (LB) W. Virginia		
Graves, Marsharne (T) Arizona Gray, Carlton (DB) UCLA		
Gray, Cecil (DL) North Carolina		
Gray, Derwin (DB) BYU	/ J	93-97
Green, Anthony (DT) N. Carolina St	91	81
Green, Chaz (T) Florida	75	20
Green, E.G. (WR) Florida State	84	98-00
Green, Farrod (TE) Mississippi State	41	20
Green, Marshay (CB) Mississippi	30	12
Green, T.J. (S) Clemson	32	16-17
Greene, Scott (RB) Mich. St		
Gregory, Ken (E) Whittier		
Griffin, Wade (T) Mississippi	69	77-81
Griggs, Perry (KR) Troy State		
Grimm, Dan (G) Colorado		
Grimsley, Ed (LB) Akron		
Grissom, Geneo (DE) Oklahoma Groce, Clif (RB) Texas A&M		
Gronkowski, Chris (FB) Arizona		
Gross, Lee (C) Auburn		
Guy, Lawrence (DE) Arizona State		
Guy, Winston (S) Kentucky		
Guzman, Ramon (LB) Buffalo		
Haddad, Drew (WR) Buffalo	84	01-02
Haeg, Joe (T/G) North Dakota State	73	16-19
*Hagler, Tyjuan (LB) Cincinnati	56	05-10
Haines, John (DL) Texas	90	86
Hairston, Nate (CB) Temple	27	17-18
Hall, De'von (DB) Utah State	45	09
Hall, Randy (CB) Idaho	33	74,76
Hall, Roy (WR) Ohio State		
Hall, Steven (DB) Kentucky Hamilton, Joe (QB) Georgia Tech	35	96
Hamilton, Joe (QB) Georgia Tech Hamlin, Ken (DB) Arkansas		
Hamm, Bob (DE) NevReno		
Hampton, Jermaine (DB) N. III	95 17	07 01_02
Hancock, Kevin (LB) Baylor	4 7	87
Hand, Jon (DE) Alabama		
Hankins, Johnathan (DT) Ohio State	95	17
Harbaugh, Jim (QB) Michigan	4/12	94-97
Harbour, James (WR) Mississippi		
Hardeman, Don (RB) Texas A&M Kingsvil		
Hardin, Steve (OL) Oregon	66	96
Harness, Jim (B) Mississippi St	20/41	56
Harold, George (B) Allen	42	66-67
*Harper, Nick (DB) Ft. Valley St	25	01-06
Harper, Shawn (T) Indiana	75	95
Harris, DeMichael (WR) Southern Miss.	12	20



Harris, Joe (LB) Georgia Tech		
Harris, Sean (LB) Arizona	55	01
Harris, Walt (DB) Miss. State	21	02-03
Harris, Wendell (DB) LSU		
Harrison, Bob (B) Ohio U		
Harrison, Dwight (DB) Texas A&I	Zö	/8-/9
Harrison, Jonotthan (C) Florida	/Z	14-1b
*Harrison, Marvin (WR) Syracuse		
Hart, Jeff (T) Oregon State	68	79-83
Hart, Mike (RB) Michigan	32	08-10
*Hartsock, Ben (TE) Ohio State	80	04-06
Harvey, Mario (ILB) Marshall		
Hasselbeck, Matt (QB) Boston College		
Hatchett, Derrick (CB) Texas		
Hathaway, Steve (LB) W.Virginia		
Hauck, Tim (DB) Montana		
Havili, Stanley (RB) USC		
*Havrilak, Sam (B) Bucknell		
*Hawkins, Alex (B) S. Carolina	25	59-65, 67-68
Hawthorne, Greg (TE) Baylor	83	. 87
*Hayden, Kelvin (DB) Illinois		
Haymond, Alvin (DB) Southern U		
Hazel, Matt (WR) Coastal Carolina	14	1/
Heard, Kellen (DT) Memphis		
Heffern, Shawn (OL) Notre Dame	79	87
Heimkreiter, Steve (LB) Notre Dame	58	80
Hemphill, Darryl (FS) W. Texas St		
*Hendricks, Ted (LB) Miami (Fla.)		
Henry, Bernard (WR) Arizona St		
Henry, Steve (DB) Emporia State	44	01
Hepburn, Lonnie (CB) Texas So	43	/1-/2
Hermann, John (B) UCLA		
Herosian, Brian (S) Connecticut		
Herremans, Todd (G) Saginaw Valley St	79	15
Herrera, Amarlo (LB) Georgia	49	15
Herrmann, Mark (QB) Purdue		
Herrod, Jeff (LB) Mississippi		
Herron, Daniel (RB) Ohio State		
Herzing, Adam (WR) Cal-Poly		
Hester, Jessie (WR) Florida State		
Hetherington, Chris (RB) Yale	44	96-98
Hewitt, Ryan (TE) Stanford	45	18
Heyward, Craig (RB) Pittsburgh	33	98
Heyward-Bey, Darrius (WR) Maryland		
Hickman, Dallas (LB) California		
Hickman, Justin (OLB) UCLA		
Hicks, Brandon (DT) Bowling Green	/ Z	
Hicks, Dwight (S) Michigan	29	86
Hilger, Rust (QB) Oklahoma St	7/12	90-91
Hill, Anthony (TE) NC State		
***************************************	83	11
*Hill, Jerry (RB) Wyoming	83	11
*Hill, Jerry (RB) Wyoming Hill, Michael (RB) Missouri Western St	83 45	11 61,63-70
Hill, Michael (RB) Missouri Western St	83 45 23	61,63-70 14
Hill, Michael (RB) Missouri Western St Hills, Tony (T) Texas	45 23 78	61,63-70 14 12
Hill, Michael (RB) Missouri Western St Hills, Tony (T) Texas Hilliard, Corey (T) Oklahoma St	45 23 78	11 61,63-70 14 12
Hill, Michael (RB) Missouri Western St Hills, Tony (T) TexasHilliard, Corey (T) Oklahoma St *Hilton, Roy (DE) Jackson St.	45 23 78 72	61,63-70 14 12 07-08 65-73
Hill, Michael (RB) Missouri Western St Hills, Tony (T) Texas Hilliard, Corey (T) Oklahoma St "Hilton, Roy (DE) Jackson St. Hilton, T.Y. (WR) Florida Int	83 45 73 78 72 85	
Hill, Michael (RB) Missouri Western St Hills, Tony (T) Texas. Hilliard, Corey (T) Oklahoma St Hilton, Roy (DE) Jackson St. Hilton, T.Y. (WR) Florida Int. Hines, Jermale (DB) Ohio State	83 45 73 72 85 13	11 61,63-70 14 12 07-08 65-73 12-20
Hill, Michael (RB) Missouri Western St Hills, Tony (T) Texas Hilliard, Corey (T) Oklahoma St *Hilton, Roy (DE) Jackson St Hilton, T.Y. (WR) Florida Int Hines, Jermale (DB) Ohio State Hines, Nyheim (RB) N.C. State	83 45 78 72 85 13 26	
Hill, Michael (RB) Missouri Western St Hills, Tony (T) Texas. Hilliard, Corey (T) Oklahoma St Hilton, Roy (DE) Jackson St. Hilton, T.Y. (WR) Florida Int. Hines, Jermale (DB) Ohio State	83 45 78 72 85 13 26	
Hill, Michael (RB) Missouri Western St. Hills, Tony (T) Texas. Hilliard, Corey (T) Oklahoma St. *Hilton, Roy (DE) Jackson St. Hilton, T.Y. (WR) Florida Int. Hines, Jermale (DB) Ohio State. Hines, Nyheim (RB) N.C. State Hinton, Chris (G/T) Northwestern.	83 45 78 72 85 13 26 21	
Hill, Michael (RB) Missouri Western St. Hills, Tony (T) Texas. Hilliard, Corey (T) Oklahoma St. *Hilton, Roy (DE) Jackson St. Hilton, T.Y. (WR) Florida Int. Hines, Jermale (DB) Ohio State. Hines, Nyheim (RB) N.C. State. Hinton, Chris (G/T) Northwestern. Hinton, Chuck (DT) N. Carolina Central.	83 45 23 78 72 85 13 26 21 75	
Hill, Michael (RB) Missouri Western St. Hills, Tony (T) Texas. Hilliard, Corey (T) Oklahoma St. *Hilton, Roy (DE) Jackson St. Hilton, T.Y. (WR) Florida Int Hines, Jermale (DB) Ohio State. Hines, Nyheim (RB) N.C. State. Hinton, Chris (G/T) Northwestern. Hinton, Chuck (DT) N. Carolina Central. *Hinton, Ed (WR) Oklahoma	83 45 23 78 72 85 26 21 75 75	
Hill, Michael (RB) Missouri Western St. Hills, Tony (T) Texas. Hilliard, Corey (T) Oklahoma St. *Hilton, Roy (DE) Jackson St. Hilton, T.Y. (WR) Florida Int. Hines, Jermale (DB) Ohio State. Hines, Nyheim (RB) N.C. State. Hinton, Chris (G/T) Northwestern. Hinton, Chuck (DT) N. Carolina Central.	83 45 78 72 85 26 75 75 33	11

Hogan, Krishawn (WR) Marion	81	17
Hogeboom, Gary (OB) C. Michigan	7	86-88
Holcomb, Kelly (QB) MTSU	13	96-00
Holden, Will (T) Vanderbilt	69	20
Hollier, Dwight (LB) N. Carolina		
Holloway, Cornell (DB) Pittsburgh	25	90-92
Holmberg, Rob (LB) Penn State		
Holmes, Darick (RB) Portland State		
Holmes, Khaled (C/G) USC		
Holmes, Mike (DB) Syracuse	2n	11
Holsey, Bernard (DL) Duke		
Holt, John (CB) W. Texas State		
Hooker, Malik (S) Ohio State		
Horn, Dick (B) Stanford		
Houchin, Thomas (DE) Kansas St	67	
Houston, Justin (DE) Georgia	 19/50	19_20
Howard, Marcus (DE) Georgia		
Howe, Garry (DT) Colorado		
Howell, Delano (S) Stanford		
Hoyer, Brian (QB) Michigan State		
Huard, Brock (QB) Washington		
Hudson, Nat (G) Georgia		
Huff, Ken (G) N. Carolina		
Huffman, Darvell (WR) Boston U Hugasian, Harry (B) Stanford	ၓϽ	91
Hugasian, Harry (B) Stanioru	31	
Hughes, Dante (DB) California		
Hughes, Jerry (DE) TCU	92	10-12
Hughes, Montori (DL) Tennessee-Martin		
Hughes, Robert (RB) Notre Dame		
Humber, Ramon (LB) N.Dakota St		
Humiston, Mike (LB) Weber St		
Humm, David (QB) Nebraska		
Humphrey, Ronald (RB) Ms. V. St	Z5	94-95
Humphries, Leonard (DB) Penn St		
Hunley, LaMonte (LB) Arizona		
Hunt, George (K) Tennessee		
Hunt, Joey (C) TCU		
Hunt, Margus (DE) SMU		
Hunter, Ivy Joe (RB) Kentucky		
Hunter, James (NT) USC		
Hutchins, Von (DB) Mississippi		
Hutton, Trevor (G) Utah State		
Huzvar, John (RB) Pittsburgh		
Hyde, Glenn (T) Pittsburgh	65	82
Ijalana, Ben (G) Villanova	/9	11
Iorio, Joe (C) Penn State		
Inman, Dontrelle (WR) Virginia1		
Insley, Trevor (WR) NevReno		
Irving, Nate (LB) North Carolina St		
Ismail, Qadry (WR) Syracuse	83	02
Jackson, Andrew (LB) Western Kentucky		
Jackson, D'Qwell (LB) Maryland		
Jackson, Edwin (ILB) Georgia Southern		
Jackson, Ken (G) Texas		
Jackson, Marcus (DL) Purdue		
Jackson, Mark (WR) Purdue		
*Jackson, Marlin (DB) Michigan		
Jackson, Victor (DB) Bowie State	39	86
Jackson, Wavery (OL) Va. Tech	74	98-02
Jacquet, Nate (WR) San Diego St	18	97
James, Brandon (WR) Florida		
James, Charles II (CB) Charleston Southern	ı 38	16
James, Edgerrin (RB) Miami	32	99-05



James, Javarris (RB) Miami	42	10
James, June (LB) Texas		
James, Tommy (B) Ohio St		
Jarvis, Ralph (DL) Temple	93	90
Jaworski, Matt (LB) Colgate	59	91
Jean Francois, Ricky (DL) LSU		
Jefferson, Joseph (DB) W. Kentucky	29	02-05
*Jefferson, Roy (WR) Utah	87	70
Jenkins, Fletcher (DE) Washington	94	82
*Jennings, Tim (DB) Georgia		
Johnson, Andre (WR) Miami (Fla.)		
Johnson, Anthony (RB) Notre Dame	23	90-93
Johnson, Anthony (DE) LSU	97	17
Johnson, Antonio (DT) Miss. St	99	08-12
Johnson, Cam (LB) Virginia* *Johnson, Charlie (T) Okla. St	59	13-14
*Johnson, Charlie (T) Okla. St	74	06-10
*Johnson, Cornelius (G) Va. Union		
Johnson, Curtis (DE) Clark Atlanta Univ.		
Johnson, Ed (DT) Penn State		
Johnson, Ellis (DT) Florida		
Johnson, Ezra (DE) Morris Brown		
Johnson, Gary Don (DT) Baylor		
Johnson, Greg (DT) Florida State		
Johnson, Jason (C) Kansas St		
Johnson, Kelley (WR) Colorado		
Johnson, Marcus (WR) Texas		
Johnson, Marshall (WR) Hou	. 29/80	/5-/8
Johnson, Terrence (DB) Cal (PA)		
Johnson, Wayne (QB) Georgia		
Jones, Arthur (DT) Syracuse		
Jones, Bert (QB) LSU		
Jones, Brian (LB) Texas		
Jones, Bryant (DB) Toledo		
Jones, Dominique (TE) Shepherd		
Jones, Isaac (WR) Purdue		
Jones, Joe (TE) Va. Tech		
Jones, Matt (RB) Florida		
Jones, Mike (TE) Texas A&M		
Jones, Richard (DB) Texas A&I		
Jones, Ricky (LB) Tuskegee Jordan, Antony (LB) Vanderbilt		
Jordan, Steve (K) USC		
Joseph, Vance (DB) Colorado		
*Joyce, Don (DE) Tulane		
*June, Cato (LB) Michigan		
Justice, Steve (C/G) Wake Forest	JJ	 DQ-00
Justice, Winston (T) USC		
Justin, Paul (QB) Arizona State		
Justin, Sid (CB) Long Beach St.		
Kaczmarek, Mike (LB) Southern III	57 57	
Kafentzis, Mark (S) Hawaii		
Kalis, Kyle (G) Michigan		
Kalmanir, Tom (B) Nevada		
Kapinos, Jeremy (P) Penn State		
Karim, Deji (RB) Southern Illinois		
Keane, Tom (DB) W. Virginia		
Kearse, Tim (WR) San Jose St.		
*Keiaho, Freddy (LB) San Diego St		
Keith, Kenton (RB) New Mexico St		
Kellar, Scott (NT) N. Illinois		
Kelly, Ryan (C) Alabama		
Kennedy, Jimmie (TE) Colorado St		
Kent, Joey (WR) Tennessee		
, ,		

Kerkorian, Gary (QB) Stanford	18	54-56, 58
Kern, Rex (DB) Ohio State	44	71-73
Kerr, Zach (NT) Delaware	94	14-16
Keur, Josh (TE) Michigan State		
Kiel, Blair (QB) Notre Dame		
Kight, Danny (K) Augusta State	7	99-00
King, Brandon (DB) Purdue		
King, Deon (LB) Norfolk State	50	16
King, Justin (WR) Penn State	21	12
King, Mitch (DT) lowa	75	10
King, Shawn (DE) NE Louisiana		
Kirchiro, Bill (G) Maryland		
Kirchner, Mark (T) Baylor		
Kirkland, Mike (QB) Arkansas		
Kirouac, Lou (T) Boston College	61	64
Kitchings, Desmond (WR) Furman		
*Klecko, Dan (DT) Temple61	/90/92	06-07
Klecko, Joe (NT) Temple	73	88
Knight, Steve (OL) Tennessee		
Kofler, Matt (QB) San Diego State		
Koman, Bill (G) North Carolina		
Kostelnik, Ron (T) Cincinnati		
Kovac, Ed (B) Cincinnati	43	60
Krahl, Jim (DT) Texas Tech	90	/9-80
Krauss, Barry (LB) Alabama		
Krieger-Coble, Henry (TE) lowa	45	1/
*Krouse, Ray (DE) Maryland	/8	58
Kunz, George (T) Notre Dame		
Labinjo, Mike (LB) Michigan State		
*LaCasse, Ryan (DE) Syracuse		
Lacey, Jacob (DB) Oklahoma St		
La Fleur, Greg (TE) LSU		
Laird, Bruce (DB) American Intl		
Landry, Greg (QB) Massachusetts		
Landry, LaRon (DB) LSU		
Langas, Bob (E) Wayne		
Lange, Bill (G) Dayton		
Langford, Kendall (DE) Hampton		
Langhorne, Reggie (WR) Elizabeth City		
LaPointe, Ron (TE) Penn State		
Larson, Kurt (LB) Michigan State		
*Larson, Lynn (T) Kansas State		
Laskey, Bill (LB) Michigan	ວ I	11-12
Lattimore, Brian (RB) SE Mo. State Lawton, Luke (RB) McNeese State	Z I	91
Leaks, Roosevelt (RB) Texas	45 40	U/
Leberman, Bob (B) Syracuse	40 40	E/-
*Lee, David (P) Louisiana Tech		
Lee, Keith (DB) Colorado State	49 42	00-70
Lee, Monte (C) Texas		
Lee, Ron (RB) West Virginia		
Leeuwenburg, Jay (OG) Colorado	54 50	06 00
Lefeged, Joe (DB) Rutgers		
Leiding, Jeff (LB) Texas		
Leigeb, Brian (DB) Cen. Michigan	9Z	00-07 02
Lengel, Matt (TE) Eastern Kentucky	40	10
Leonard, Darius (LB) South Carolina Sta		
Lesane, Jimmy (B) Virginia	21	5/1-55
Lester, Keith (TE) Murray St		
*Lewis, Harold (B) Houston		
Lewis, Joe (T) Compton		
Lewis, Ryan (CB) Pittsburgh		
Lewis, Tyquan (DT) Ohio State		
Lowis, 19quan (D1) Onto State	54	10-20



*Lilia Duan (C) Vancas State	CE	04.00
*Lilja, Ryan (G) Kansas State Lindley, Ryan (QB) San Diego State		
Linhart, Toni (K) Austria Tech		
Linkenbach, Jeff (OT) Cincinnati		
Linn, Jack (T) West Virginia		
Linne, Aubrey (E) TCU		
*Lipscomb, Gene (DT) Miller H.S	76	56-60
Little, Jack (T) Texas A&M		
Lockett, J.W. (B) Okla. Central		
*Logan, Jerry (DB) W. Texas St		
Looney, Joe Don (RB) Oklahoma		
Lopienski, Tom (RB) Notre Dame		
Lorick, Tony (RB) Arizona St		
Louis, Lance (G) San Diego St		
Lowdermilk, Kirk (C) Ohio State	63	93-96
Lowery, Dwight (S) San Jose State	33	15
Lowry, Orlando (LB) Ohio St		
Luce, Derrel (LB) Baylor		
Luck, Andrew (QB) Stanford	12	12-18
Lush, Mike (DB) E. Stroudsburg St	28	86
Luther, Ed (QB) San Jose St	11	86
Lutrus, Scott (LB) Connecticut		
*Lyles, Lenny (DB) Louisville		
Lynch, Corey (DB) Appalachian State		
Mack, Marlon (RB) South Florida		
Mackey, Dee (E) E. Texas St		
*Mackey, John (TE) Syracuse		
Macklin, David (DB) Penn State		
MacLeod, Tom (LB) Minnesota		
Madison, Anthony (DB) Alabama		09
Maggitt, Curt (LB) Tennessee		
Mahaffey, Ryan (FB) Northern Iowa		
Mahlum, Eric (G) California		
*Maitland, Jack (RB) Williams		
Majkowski, Don (QB) Virginia		93-94
Mallard, Josh (DT) Georgia Mandarich, Tony (T) Michigan St		UZ
*Manning, Peyton (QB) Tenn		
Manoa, Tim (RB) Penn State	10 ///	
Maples, Butch (C) Baylor	44 52	
*Marchetti, Gino (DE) USF		
Marsh, Cassius (DE) UCLA	7 3/ 03 55	20
Marshall, Greg (DT) Oregon St	66	78
Martin, Jim (K) Notre Dame		
Martin, Robbie (WR) Cal Poly-SLO		
Martin, Ronald (S) LSU		
Martin, Sammy (WR) LSU	86	91
Martin, Steve (DT) Missouri	90	96-98
Mason, Lindsey (T) Kansas	79	83
Mathews, Jason (T) Tex. A&M	67/74	94-97
Mathews, Ricardo (DT) Cincinnati	91	10-13
Mathias, Ric (DB) WiscLaCrosse	42	98
Mathis, Dedric (DB) Houston	26	96-97
*Mathis, Robert (DE) Alabama A&M	98	03-13,15-16
Matich, Trevor (OL) BYU	64	92-93
Matte, Tom (RB) Ohio St		
Mattes, Ron (T) Virginia		
Mattiace, Frank (DL) Holy Cross		
*Matuszak, Marv (B) Tulsa		
Mauck, Carl (LB) So. Illinois		
Maulet, Arthur (CB) Memphis		
*Maxwell, Tom (B) Texas A&M	42	69-70
Maxwell, Vernon (LB) Arizona St	56	83-84

*May, Ray (LB) USC		
Mayo, Ron (TE) Morgan State		
Mbu, Joey (NT) Houston		
McAfee, Pat (P) West Virginia		
McCall, Reese (TE) Auburn		
McCauley, Don (RB) N.Carolina	Z3	/1-81
McClendon, Jacques (OG) Tenn		
McClendon, Skip (DL) Arizona St McCloskey, Mike (HB) Penn State		
McCloughan, Dave (DB) Colorado		
McCoy, Tony (NT) Florida		
McDaniel, Emmanuel (DB) E.Carolina		
McDonald, Devon (LB) Notre Dame		
McDonald, Dewey (S) California (Pa.)		
McDonald, Quintus (LB) Penn St		
McDougal, Kevin (RB) Colo. St		
McElroy, Leeland (RB) Texas A&M	34	99
McElroy, Ray (DB) E. Illinois	40	95-98
*McFarland, Anthony (DT) LSU		
McGill, T.Y. (DT) North Carolina State		
McGlynn, Mike (G/C) Pittsburgh		
McGregor, Keli (TE) Colorado St	83	85
McGuire, Kaipo (WR) BYU	10/11	97-98
McHan, Lamar (QB) Arkansas		
McKinney, Steve (G) Texas A&M	76	98-01
McLaughlin, Chase (K) Illinois	5	19
McLemore, Chris (RB) Arizona	36	87
McLemore, Thomas (TE) Southern	81	95
McMillan, Chuck (B) John Carroll		
McMillan, Randy (RB) Pittsburgh		
McNanie, Sean (DL) San Diego St		
McNary, Josh (LB) Army		
McNeill, Mike (TE) Nebraska		
McNichols, Jeremy (RB) Boise State		
McPhail, Buck (RB) Oklahoma		
McQuaid, Dan (OL) UNLV		
Meadows, Adam (T) Georgia		
Melvin, Rashaan (CB) Northern Illinois		
Memmelaar, Dale (G) Wyoming Mendenhall, Ken (C) Oklahoma		
Meredith, Jamon (T) South Carolina		
Merritts, Jim (DL) West Virginia		
Metcalf, Bo (FB) Baylor		
Mewhort, Jack (G) Ohio State		14-17
Michael, Christine (RB)		
Michaels, Lou (DE, K) Kentucky		
Mickens, Arnold (RB) Butler		
Middleton, Frank (RB) Florida A&M	43	84-85
Mike-Mayer, Steve (K) Maryland		
Mildren, Jack (S) Oklahoma		
Miller, Brandon (DT) Georgia	65	00
Miller, Chuckie (DB) UCLA		
Miller, Dan (K) Miami (Fla.)	1	82
Miller, Eddie (WR) South Carolina	86	92-93
*Miller, Fred (DT) LSU		
Miller, Kyle (TE) Mount Union		
Miller, Prince (DB) Georgia		
Milligan, Rolan (S) Toledo	42	18-19
Mills, Jim (T) Hawaii	76	83-84
Milton, Chris (CB) Georgia Tech	40/28	16-18
Mingo, Barkevious (OLB) LSU		
Mioduszewski, Ed (B) Wm. & Mary		
Miranda, Paul (DB) Central Florida	21	99



Mitchell, Lydell (RB) Penn State	26	72-77
Mitchell, Mike (S) Ohio	34	18
Mitchell, Pete (TE) Boston College		
*Mitchell, Tom (TE) Bucknell		
Moala, Fili (DT) USC	95	09-13
Moncrief, Donte (WR) Mississippi	10	14-17
Montgomery, Monty (DB) Houston	34	97-99
Mooney, Ed (LB) Texas Tech		
Moore, Alvin (RB) Arizona State	22	02 04
Moore, Corey (S) Georgia		
Moore, Devin (RB) Wyoming	45	10
Moore, Henry (B) Arkansas	27	57
Moore, Jimmy (G) Ohio State	65	81
Moore, Kenny (WR) Wake Forest		
Moore II, Kenny (CB) Valdosta State		17 20
ivioore II, Kenny (CB) valdosta State	4Z/Z3	17-20
Moore, Larry (OL) Michigan		
*Moore, Lenny (RB) Penn State	24	56-67
Moore, Mewelde (RB) Tulane	26/37	12
Moore, Sio (LB) Connecticut		
Moore, Skai (LB) South Carolina		
*Moorehead, Aaron (WR) Illinois	85	03-07
Morgan, DaJuan (DB) N. Car. St	34	10
Morgan, Stanley (WR) Tenn	86/88	90
*Morrall, Earl (QB) Michigan St		
Morris, Darryl (CB) Texas State		
*Morris, Rob (LB) Brigham Young		
Morris, Stephen (QB) Miami (Fla.)	7	16
Morrison, Antonio (ILB) Florida	44	16-17
Morrison, Don (T) Texas-Arl	79	78
Morrison, Steve (LB) Michigan		
Morton, Mike (LB) N. Carolina	51	
Mosier, John (TE) Kansas		
Moss, Roland (RB, TE) Toledo		
Moss, Zefross (T) Alabama St	73	89-94
Moten, Adrian (LB) Maryland		
Mount, Deiontrez (LB) Louisville		
Mrosko, Bob (TE) Penn State		
Muhammad, Al-Quadin (DE) Miami (Fla	a.) 97	18-20
Muhammad, Mustafah (DB) Fres. St	21/31	99-00
Muir, Dan (DT) Kent State		
Muamba, Henoc (LB) St. Francis Xavie		
Mumphord, Lloyd (CB) Texas So		
*Mungro, James (RB) Syracuse		
Munsey, Nelson (CB) Wyoming	31	72-77
	04	02
Murphy, Rob (G) Ohio State	b I	
Murphy, Rob (G) Ohio State		gq
Murray, Dan (LB) E. Stroudsburg St	52	
Murray, Dan (LB) E. Stroudsburg St Murray, Walter (WR) Hawaii	52 86	86-87
Murray, Dan (LB) E. Stroudsburg St Murray, Walter (WR) Hawaii Murtha, Greg (T) Minnesota	52 86 78	86-87 82
Murray, Dan (LB) E. Stroudsburg St Murray, Walter (WR) Hawaii	52 86 78	86-87 82
Murray, Dan (LB) E. Stroudsburg St Murray, Walter (WR) Hawaii Murtha, Greg (T) Minnesota* *Mutscheller, Jim (E) Notre Dame	52 .86 78 84	86-87 82 54-61
Murray, Dan (LB) E. Stroudsburg St Murray, Walter (WR) Hawaii. Murtha, Greg (T) Minnesota *Mutscheller, Jim (E) Notre Dame Myers, Bob (T) Ohio St	52 .86 78 84 79	86-87 82 54-61 55
Murray, Dan (LB) E. Stroudsburg St Murray, Walter (WR) Hawaii Murtha, Greg (T) Minnesota *Mutscheller, Jim (E) Notre Dame Myers, Bob (T) Ohio St *Myhra, Steve (LB, K) N. Dakota	52	86-87 82 54-61 55
Murray, Dan (LB) E. Stroudsburg St Murray, Walter (WR) Hawaii Murtha, Greg (T) Minnesota *Mutscheller, Jim (E) Notre Dame Myers, Bob (T) Ohio St *Myhra, Steve (LB, K) N. Dakota Myslinski, Tom (OL) Tennessee		86-87 52 55 55 57-61
Murray, Dan (LB) E. Stroudsburg St Murray, Walter (WR) Hawaii		86-87 54-61 55 57-61 98
Murray, Dan (LB) E. Stroudsburg St Murray, Walter (WR) Hawaii. Murtha, Greg (T) Minnesota *Mutscheller, Jim (E) Notre Dame Myers, Bob (T) Ohio St *Myhra, Steve (LB, K) N. Dakota Myslinski, Tom (OL) Tennessee Nagle, Browning (OB) Louisville Naposki, Eric (LB) Connecticut	52	86-87 54-61 55 57-61 98 94
Murray, Dan (LB) E. Stroudsburg St Murray, Walter (WR) Hawaii	52	86-87 54-61 55 57-61 98 94
Murray, Dan (LB) E. Stroudsburg St Murray, Walter (WR) Hawaii. Murtha, Greg (T) Minnesota *Mutscheller, Jim (E) Notre Dame Myers, Bob (T) Ohio St *Myhra, Steve (LB, K) N. Dakota Myslinski, Tom (OL) Tennessee. Nagle, Browning (QB) Louisville Naposki, Eric (LB) Connecticut. Neal, Dan (C) Kentucky	52 86 78 84 79 65 67 18 51 50 50	86-87 54-61 55 57-61 98 94 89
Murray, Dan (LB) E. Stroudsburg St Murray, Walter (WR) Hawaii. Murtha, Greg (T) Minnesota *Mutscheller, Jim (E) Notre Dame Myers, Bob (T) Ohio St *Myhra, Steve (LB, K) N. Dakota Myslinski, Tom (OL) Tennessee. Nagle, Browning (QB) Louisville Naposki, Eric (LB) Connecticut Neal, Dan (C) Kentucky. Neal, Leon (RB) Washington	52	86-87 54-61 55 57-61 98 94 89 73-74
Murray, Dan (LB) E. Stroudsburg St Murray, Walter (WR) Hawaii Murtha, Greg (T) Minnesota *Mutscheller, Jim (E) Notre Dame Myers, Bob (T) Ohio St. *Myhra, Steve (LB, K) N. Dakota Myslinski, Tom (OL) Tennessee Nagle, Browning (OB) Louisville. Naposki, Eric (LB) Connecticut. Neal, Dan (C) Kentucky Neal, Leon (RB) Washington *Nelson, Andy (DB) Memphis St	52	
Murray, Dan (LB) E. Stroudsburg St Murray, Walter (WR) Hawaii. Murtha, Greg (T) Minnesota *Mutscheller, Jim (E) Notre Dame Myers, Bob (T) Ohio St *Myhra, Steve (LB, K) N. Dakota Myslinski, Tom (OL) Tennessee Nagle, Browning (OB) Louisville Naposki, Eric (LB) Connecticut Neal, Dan (C) Kentucky Neal, Leon (RB) Washington *Nelson, Andy (DB) Memphis St *Nelson, Dennis (T) Illinois State	52	
Murray, Dan (LB) E. Stroudsburg St Murray, Walter (WR) Hawaii. Murtha, Greg (T) Minnesota. *Mutscheller, Jim (E) Notre Dame. Myers, Bob (T) Ohio St *Myhra, Steve (LB, K) N. Dakota. Myslinski, Tom (OL) Tennessee. Nagle, Browning (QB) Louisville. Naposki, Eric (LB) Connecticut. Neal, Dan (C) Kentucky. Neal, Leon (RB) Washington. *Nelson, Andy (DB) Memphis St *Nelson, Dennis (T) Illinois State. Nelson, Jim (LB) Penn State.	52	86-87 54-61 55 57-61 98 94 89 73-74 96-97 57-63 70-74
Murray, Dan (LB) E. Stroudsburg St Murray, Walter (WR) Hawaii. Murtha, Greg (T) Minnesota *Mutscheller, Jim (E) Notre Dame Myers, Bob (T) Ohio St *Myhra, Steve (LB, K) N. Dakota Myslinski, Tom (OL) Tennessee Nagle, Browning (QB) Louisville Naposki, Eric (LB) Connecticut Neal, Dan (C) Kentucky Neal, Leon (RB) Washington *Nelson, Andy (DB) Memphis St *Nelson, Dennis Tilllinois State Nelson, Jim (LB) Penn State Nelson, Quenton (G) Notre Dame	52 86 78 84 79 65 65 51 50 20 80 68 57 56	
Murray, Dan (LB) E. Stroudsburg St Murray, Walter (WR) Hawaii. Murtha, Greg (T) Minnesota. *Mutscheller, Jim (E) Notre Dame. Myers, Bob (T) Ohio St *Myhra, Steve (LB, K) N. Dakota. Myslinski, Tom (OL) Tennessee. Nagle, Browning (QB) Louisville. Naposki, Eric (LB) Connecticut. Neal, Dan (C) Kentucky. Neal, Leon (RB) Washington. *Nelson, Andy (DB) Memphis St *Nelson, Dennis (T) Illinois State. Nelson, Jim (LB) Penn State.	52 86 78 84 79 65 65 51 50 20 80 68 57 56	
Murray, Dan (LB) E. Stroudsburg St Murray, Walter (WR) Hawaii. Murtha, Greg (T) Minnesota *Mutscheller, Jim (E) Notre Dame Myers, Bob (T) Ohio St *Myhra, Steve (LB, K) N. Dakota Myslinski, Tom (OL) Tennessee. Nagle, Browning (OB) Louisville. Naposki, Eric (LB) Connecticut Neal, Dan (C) Kentucky. Neal, Leon (RB) Washington *Nelson, Andy (DB) Memphis St. *Nelson, Dennis (T) Illinois State Nelson, Jim (LB) Penn State Nelson, Quenton (G) Notre Dame. Nettles, Doug (CB) Vanderbilt	52	86-878254-615557-6194999496-9757-6370-7403-0418-2074-79
Murray, Dan (LB) E. Stroudsburg St Murray, Walter (WR) Hawaii. Murtha, Greg (T) Minnesota *Mutscheller, Jim (E) Notre Dame Myers, Bob (T) Ohio St *Myhra, Steve (LB, K) N. Dakota Myslinski, Tom (OL) Tennessee Nagle, Browning (QB) Louisville Naposki, Eric (LB) Connecticut Neal, Dan (C) Kentucky Neal, Leon (RB) Washington *Nelson, Andy (DB) Memphis St *Nelson, Dennis Tilllinois State Nelson, Jim (LB) Penn State Nelson, Quenton (G) Notre Dame	52 86 78 84 79 65 67 18 50 20 20 20 68 57 56 30 94	

Newsome, Jonathan (LB) Ball State	91	14-15
Newton, Jim (OT) Utah State	69	03
Newton, Mike (DB) Buffalo		
Nichols, Ricky (WR) East Carolina		
*Nichols, Robbie (LB) Tulsa		
Nicks, Hakeem (WR) North Carolina	14	14
Nixon, Xavier (T) Florida	/1	13-14
Noble, James (WR) S.F. Austin		
Noga, Al (DE) Hawaii Nottingham, Don (RB) Kent St	99 10	71_72
Novak, Ken (DT) Purdue		
*Nowatzke, Tom (RB) Indiana		
Nugent, Terry (QB) Colo. State		
Nunn, Freddie Joe (DE) Miss		
Nussmeier, Doug (QB) Idaho	10	98
*Nutter, Buzz (C) VPI	50	54-60, 65
Nwokorie, Chukie (DE) Purdue	91	99-02
Nyers, Dick (B) Indiana Central	21/80	56-57
Oatis, Victor (WR) N.W. Louisiana		
*O'Brien, Jim (K, WR) Cincinnati		
O'Dell, Stu (LB) Indiana		
Odom, Cliff (LB) Texas-Arlington		
Odum, George (S) Central Arkansas Ojinnaka, Quinn (T) Syracuse	3U en	18-20
Okereke, Bobby (LB) Stanford	09 50	11 10 ₋ 20
Okine, Earl (DE) Florida		
Oldham, Ray (S) Mid. Tenn. St		
Olds, Bill (RB) Nebraska	38	73-75
Olive, Bobby (WR) Ohio State		
Oliver, Hubert (FB) Arizona		
Olsen, Hans (DT) BYU		
Olsen, Seth (G) Iowa	73	11-12
O'Neal, Calvin (LB) Michigan	51	78
O'Neal, Robert (DB) Clemson	32	93-94
*O'Neil, Keith (LB) N. Arizona		
Ontko, Bob (LB) Penn State Orduna, Joe (RB) Nebraska	51	8/
Orlovsky, Dan (QB) Connecticut		
*Orr, Jimmy (E) Georgia		
Orvis, Herb (DT) Colorado		
O'Steen, Dwayne (DB) San Jose St		
Ours, Wes (FB) W. Virginia		
Overton, Matt (LS) W. Washington	45	12-16
Owens, Luke (T) Kent St	72	57
Owens, R.C. (E) Coll. Of Idaho	27	62-63
Ozdowski, Mike (DE) Virginia	51/71	78-81
Padjen, Gary (LB) Arizona St		
Pagel, Mike (QB) Arizona St	18	82-85
Painter, Curtis (QB) Purdue	7	09-11
Palmer, Nathan (WR) N. Illinois		
Pankey, Irv (T) Penn State		
Paris, William (OL) Michigan Parker, Anthony (DB) Arizona St		
*Parker, Jim (T/G) Ohio State		
Parker, Steve (DE) E. Illinois		
Parrish, James (OL) Temple		
Parry, David (DT) Stanford		
Pascal, Zach (WR) Old Dominion	14	18-20
Patera, Jack (LB) Oregon	61	55-57
Pathon, Jerome (WR) Washington	86	98-01
Patmon, Dezmon (WR) Washington Sta	ıte 85	20
Patrick, Garin (OL) Louisville	64/68	95-97
Patten, Joel (T) Duke	65	87-88



Patterson, Eric (CB) Ball State	//1	15
Pear, Dave (DT) Washington		
Pearson, Preston (RB) Illinois		
Peguese, Willis (DE) Miami		
Peko, Kyle (DT) Oregon State		
Peko, Tupe (C/G) Michigan State	56	02-04
*Pellington, Bill (LB) Rutgers	36/65	53-64
Pelton, Mike (DL) Auburn		
Pender, David (DB) Purdue		
Pendleton, Jeris (DL) Ashland		
Pepper, Gene (G) Mississippi		
Perkins, Bruce (RB) Arizona State		
*Perkins, Ray (WR) Alabama		
Perry, Joe (RB) Compton CC (CA) Perry, Josh (OLB) Ohio State		
Perryman, Jim (DB) Milikin		
Person, Mike (C) Montana State		
Peter, Christian (DT) Nebraska		
Petersen, Ted (T) Eastern Illinois		
Peterson, Gerald (T) Texas		
Peterson, Mike (LB) Florida		
Petrowski, Jamie (TE) Indiana St		
Petties, Neal (E) San Diego St		
Phillips, Carroll (DE) Illinois		
Phillips, Ryan (LB) Idaho		
Phillips, Shawn (LB) Purdue		
Pierson, Pete (T) Washington		
Pinkney, Reggie (DB) E. Carolina	37	79-81
Pinter, Danny (G) Ball State		
Pipkins, Lenzy (CB) Oklahoma State		
Pitcock, Quinn (DT) Ohio State		
Pittman, Charlie (RB) Penn St	42	71
Pittman Jr., Michael (WR) USC		
Plantz, Ron (OL) Notre Dame		
Plummer, Bruce (DB) Miss. St Plummer, Chad (WR) Cincinnati		
*Plunkett, Sherm (T) Md. St		
Pollak, Mike (G) Arizona State		
Pollard, Marcus (TE) Bradley		
Poole, Barney (E) Army, Miss		
Poole, Tyrone (DB) Fort Valley St	38	98-00
Pope, Kendyll (LB) Florida Sate	55	04
Porter, Ricky (RB) Slippery Rock, Pa	20	83
Porter, Ron (LB) Idaho		
Porter, Tracy (WR) LSU	87	83-84
Potts, Roosevelt (RB) NE Louisiana	35/42	93-97
Powell, Carl (DL) Louisville		
Powers, Jerraud (DB) Auburn		
Prater, Shaun (CB) Iowa		
Pratt, Robert (G) N. Carolina		
*Preas, George (T) VPI		
Price, Sheldon (CB) UCLA		
*Pricer, Billy (RB) Oklahoma Prior, Mike (DB) Illinois State	31	5/-6U
*Proehl, Ricky (WR) Wake Forest	39 11	87-9Z
Pruitt, James (WR) Cal. StFul	11 10/86	98_80
Pugh, David (DT) Virginia Tech		
Purifoy Loucheiz (CB) Florida		
Pyatt, Brad (WR) N. Colorado		
Pyle, Palmer (G) Michigan St		
Quarles, Kelcy (DT) South Carolina	73	14
Quinn, Mike (QB) S.F. Austin		
Raba, Bob (TE) Maryland		

Radachowsky, George (DB) Boston Col.	21	01.05
Radecic, Scott (LB) Penn St		
Radosevich, George (C) Pitt		
Raiff, Jim (G) Dayton		
Rainey, Chris (RB) Florida		
Ramsey, LaJuan (DT) Southern Cal		
Ramsey, Tom (QB) UCLA		
Randle, Tate (CB) Texas Tech	35	83-80
Randolph, Thomas (DB) Kansas St	Z1	99
Ransdell, Bill (QB) Kentucky	J	00
Ratigan, Brian (LB) Notre Dame		
Ratliff, Keiwan (DB) Florida		
Ray, John (OL) West Virginia		
Raymond, Gerry (G) Boston Col		
Rayner, Dave (K) Michigan State		
*Reagor, Montae (DT) Texas Tech		
*Rechichar, Bert (DB/K) Tenn	44	53-59
Redd, Glen (LB) BYU	58	86
Redding, Cory (DE) Texas		
Redmond, Adam (G) Harvard		
Reece, Geoff (C) Washington St		
Reed, David (WR) Utah		
Reed, Mark (QB) Moorhead St, Minn		
Reese, Guy (T) SMU		
*Reid, Darrell (DT) Minnesota		
*Reid, Dexter (DB) N. Carolina		
Reid, Spencer (LB) BYU		
Reitz, Joe (G) W. Michigan	76	11-16
Remo, Roger (LB) Syracuse		
Renfro, Dean (B) N. Texas St		
*Ressler, Glenn (G) Penn State		
Rhodes, Danny (LB) Arkansas		
*Rhodes, Dominic (RB) Midwest St 30		
Rhodes, Luke (LB/LS) William & Mary	46	16-20
Rhodes, Luke (LB/LS) William & Mary Rhodes, Xavier (CB) Florida State	46 27	16-20 20
Rhodes, Luke (LB/LS) William & Mary Rhodes, Xavier (CB) Florida State Rice, Simeon (DE) Illinois	46 27 78	16-20 20 07
Rhodes, Luke (LB/LS) William & Mary Rhodes, Xavier (CB) Florida State	46 27 78	16-20 20 07
Rhodes, Luke (LB/LS) William & Mary. Rhodes, Xavier (CB) Florida State. Rice, Simeon (DE) Illinois. Richard, Jamey (C) Buffalo. *Richardson, Jerry (E) Wofford	46 27 78 61	16-20 20 07 08-11
Rhodes, Luke (LB/LS) William & Mary. Rhodes, Xavier (CB) Florida State	46 27 78 61 .87 .37	
Rhodes, Luke (LB/LS) William & Mary. Rhodes, Xavier (CB) Florida State Rice, Simeon (DE) Illinois. Richard, Jamey (C) Buffalo* Richardson, Jerry (E) Wofford Richardson, Mike (DB) Notre Dame Richardson, Trent (RB) Alabama	46 27 78 61 87 37 34	
Rhodes, Luke (LB/LS) William & Mary. Rhodes, Xavier (CB) Florida State Rice, Simeon (DE) Illinois. Richard, Jamey (C) Buffalo* Richardson, Jerry (E) Wofford Richardson, Mike (DB) Notre Dame Richardson, Trent (RB) Alabama Richardson, Willie (WR) Jackson St	46 27 78 61 87 37 34 87	
Rhodes, Luke (LB/LS) William & Mary. Rhodes, Xavier (CB) Florida State Rice, Simeon (DE) Illinois. Richard, Jamey (C) Buffalo* Richardson, Jerry (E) Wofford Richardson, Mike (DB) Notre Dame Richardson, Trent (RB) Alabama	46 27 78 61 87 37 34 87	
Rhodes, Luke (LB/LS) William & Mary. Rhodes, Xavier (CB) Florida State. Rice, Simeon (DE) Illinois. Richard, Jamey (C) Buffalo. *Richardson, Jerry (E) Wofford. Richardson, Mike (DB) Notre Dame. Richardson, Trent (RB) Alabama. Richardson, Willie (WR) Jackson St Ricketts, Tom (G) Pittsburgh. Rideaux, Darrell (DB) USC.		
Rhodes, Luke (LB/LS) William & Mary. Rhodes, Xavier (CB) Florida State. Rice, Simeon (DE) Illinois. Richard, Jamey (C) Buffalo. Richardson, Jerry (E) Wofford. Richardson, Mike (DB) Notre Dame. Richardson, Trent (RB) Alabama. Richardson, Willie (WR) Jackson St. Ricketts, Tom (G) Pittsburgh. Rideaux, Darrell (DB) USC. Ridder, Tim (T) Notre Dame.	46 27 78 61 87 37 34 87 87 87 87 38 72	
Rhodes, Luke (LB/LS) William & Mary. Rhodes, Xavier (CB) Florida State. Rice, Simeon (DE) Illinois. Richard, Jamey (C) Buffalo. *Richardson, Jerry (E) Wofford. Richardson, Mike (DB) Notre Dame. Richardson, Trent (RB) Alabama. Richardson, Willie (WR) Jackson St Ricketts, Tom (G) Pittsburgh. Rideaux, Darrell (DB) USC.	46 27 78 61 87 37 34 87 87 87 87 38 72	
Rhodes, Luke (LB/LS) William & Mary. Rhodes, Xavier (CB) Florida State. Rice, Simeon (DE) Illinois. Richard, Jamey (C) Buffalo. *Richardson, Jerry (E) Wofford Richardson, Mike (DB) Notre Dame. Richardson, Mike (DB) Notre Dame. Richardson, Willie (WR) Jackson St. Rickatts, Tom (G) Pittsburgh Rideaux, Darrell (DB) USC. Ridder, Tim (T) Notre Dame. Ridgeway, Hassan (DT) Texas Riley, Butch (LB) Texas A&I.		
Rhodes, Luke (LB/LS) William & Mary. Rhodes, Xavier (CB) Florida State. Rice, Simeon (DE) Illinois. Richard, Jamey (C) Buffalo. *Richardson, Jerry (E) Wofford Richardson, Mike (DB) Notre Dame. Richardson, Mike (DB) Notre Dame. Richardson, Willie (WR) Jackson St. Rickatts, Tom (G) Pittsburgh Rideaux, Darrell (DB) USC. Ridder, Tim (T) Notre Dame. Ridgeway, Hassan (DT) Texas Riley, Butch (LB) Texas A&I.		
Rhodes, Luke (LB/LS) William & Mary. Rhodes, Xavier (CB) Florida State. Rice, Simeon (DE) Illinois. Richard, Jamey (C) Buffalo. *Richardson, Jerry (E) Wofford Richardson, Mike (DB) Notre Dame. Richardson, Trent (RB) Alabama. Richardson, Willie (WR) Jackson St. Ricketts, Tom (G) Pittsburgh Rideaux, Darrell (DB) USC. Ridder, Tim (T) Notre Dame. Ridgeway, Hassan (DT) Texas. Riley, Butch (LB) Texas A&I. Riley, Eugene (TE) Ball State. Rison, Andre (WR) Michigan St.		
Rhodes, Luke (LB/LS) William & Mary. Rhodes, Xavier (CB) Florida State. Rice, Simeon (DE) Illinois. Richard, Jamey (C) Buffalo. *Richardson, Jerry (E) Wofford Richardson, Mike (DB) Notre Dame. Richardson, Trent (RB) Alabama. Richardson, Willie (WR) Jackson St. Ricketts, Tom (G) Pittsburgh Rideaux, Darrell (DB) USC. Ridder, Tim (T) Notre Dame. Ridgeway, Hassan (DT) Texas. Riley, Butch (LB) Texas A&I. Riley, Eugene (TE) Ball State. Rison, Andre (WR) Michigan St.		
Rhodes, Luke (LB/LS) William & Mary. Rhodes, Xavier (CB) Florida State. Rice, Simeon (DE) Illinois. Richardson, Jerry (E) Wofford. Richardson, Mike (DB) Notre Dame. Richardson, Mike (DB) Notre Dame. Richardson, Willie (WR) Jackson St. Richardson, Willie (WR) Jackson St. Richardson, Willie (WR) Jackson St. Richardson, Willie (WR) Jackson St. Richardson, Trent (BB) USC. Ridder, Tim (T) Notre Dame. Ridgeway, Hassan (DT) Texas. Riley, Butch (LB) Texas A&I. Riley, Eugene (TE) Ball State.		
Rhodes, Luke (LB/LS) William & Mary. Rhodes, Xavier (CB) Florida State. Rice, Simeon (DE) Illinois. Richardson, Jerry (E) Wofford. Richardson, Mike (DB) Notre Dame. Richardson, Trent (RB) Alabama. Richardson, Willie (WR) Jackson St. Ricketts, Tom (G) Pittsburgh. Rideaux, Darrell (DB) USC. Ridder, Tim (T) Notre Dame. Ridgeway, Hassan (DT) Texas. Riley, Butch (LB) Texas A&l. Riley, Eugene (TE) Ball State. Rison, Andre (WR) Michigan St. Rivers, Philip (DB) N.C. State.		
Rhodes, Luke (LB/LS) William & Mary. Rhodes, Xavier (CB) Florida State. Rice, Simeon (DE) Illinois. Richard, Jamey (C) Buffalo. *Richardson, Jerry (E) Wofford. Richardson, Mike (DB) Notre Dame. Richardson, Trent (RB) Alabama. Richardson, Willie (WR) Jackson St. Ricketts, Tom (G) Pittsburgh. Rideaux, Darrell (DB) USC. Ridder, Tim (T) Notre Dame. Ridgeway, Hassan (DT) Texas. Riley, Butch (LB) Texas A&I. Riley, Eugene (TE) Ball State. Rison, Andre (WR) Michigan St. Rivers, Philip (DB) N.C. State. Roberg, Mike (TE) Idaho.		
Rhodes, Luke (LB/LS) William & Mary. Rhodes, Xavier (CB) Florida State. Rice, Simeon (DE) Illinois. Richard, Jamey (C) Buffalo. Richardson, Jerry (E) Wofford. Richardson, Mike (DB) Notre Dame. Richardson, Trent (RB) Alabama. Richardson, Willie (WR) Jackson St. Ricketts, Tom (G) Pittsburgh. Rideaux, Darrell (DB) USC. Ridder, Tim (T) Notre Dame. Ridgeway, Hassan (DT) Texas. Riley, Butch (LB) Texas A&l. Riley, Butch (LB) Texas A&l. Riley, Fugene (TE) Ball State. Rison, Andre (WR) Michigan St. Rivers, Philip (QB) N.C. State. Roberg, Mike (TE) Idaho. Robinson, Charles (G) Morgan St. Robinson, Freddie (DB) Alabama. Robinson, Giion (TE) Mo. West St.		
Rhodes, Luke (LB/LS) William & Mary. Rhodes, Xavier (CB) Florida State. Rice, Simeon (DE) Illinois. Richard, Jamey (C) Buffalo. Richardson, Jerry (E) Wofford. Richardson, Mike (DB) Notre Dame. Richardson, Trent (RB) Alabama. Richardson, Willie (WR) Jackson St. Ricketts, Tom (G) Pittsburgh. Rideaux, Darrell (DB) USC. Ridder, Tim (T) Notre Dame. Ridgeway, Hassan (DT) Texas. Riley, Butch (LB) Texas A&l. Riley, Butch (LB) Texas A&l. Riley, Fugene (TE) Ball State. Rison, Andre (WR) Michigan St. Rivers, Philip (QB) N.C. State. Roberg, Mike (TE) Idaho. Robinson, Charles (G) Morgan St. Robinson, Freddie (DB) Alabama. Robinson, Giion (TE) Mo. West St.		
Rhodes, Luke (LB/LS) William & Mary. Rhodes, Xavier (CB) Florida State. Rice, Simeon (DE) Illinois. Richard, Jamey (C) Buffalo. *Richardson, Jerry (E) Wofford. Richardson, Mike (DB) Notre Dame. Richardson, Willie (WB) Jackson St. Richardson, Willie (WR) Jackson St. Richardson, Willie (WR) Jackson St. Richardson, Willie (WR) Jackson St. Richardson, Willie (WR) Jackson St. Richardson, Willie (WR) Jackson St. Richardson, Willie (WR) Jackson St. Rideaux, Darrell (DB) USC. Ridder, Tim (T) Notre Dame. Ridgeway, Hassan (DT) Texas. Riley, Butch (LB) Texas A&I. Riley, Eugene (TE) Ball State Rison, Andre (WR) Michigan St. Rivers, Philip (DB) N.C. State Roberg, Mike (TE) Idaho. Robinson, Charles (G) Morgan St. Robinson, Freddie (DB) Alabama.		
Rhodes, Luke (LB/LS) William & Mary. Rhodes, Xavier (CB) Florida State. Rice, Simeon (DE) Illinois. Richard, Jamey (C) Buffalo. *Richardson, Jerry (E) Wofford *Richardson, Mike (DB) Notre Dame. Richardson, Mike (DB) Notre Dame. Richardson, Willie (WR) Jackson St. Rickatts, Tom (G) Pittsburgh Rideaux, Darrell (DB) USC. Ridder, Tim (T) Notre Dame Ridgeway, Hassan (DT) Texas. Riley, Butch (LB) Texas A&I. Riley, Eugene (TE) Ball State Rivers, Philip (QB) N.C. State Roberg, Mike (TE) Idaho Robinson, Charles (G) Morgan St. Robinson, Gipon (DE) Malbama. Robinson, Gipon (DE) Molabama. Robinson, Gipon (DE) Mississippi St Robinson, Josh (RB) Mississippi St		
Rhodes, Luke (LB/LS) William & Mary. Rhodes, Xavier (CB) Florida State. Rice, Simeon (DE) Illinois		
Rhodes, Luke (LB/LS) William & Mary. Rhodes, Xavier (CB) Florida State. Rice, Simeon (DE) Illinois		
Rhodes, Luke (LB/LS) William & Mary. Rhodes, Xavier (CB) Florida State. Rice, Simeon (DE) Illinois		
Rhodes, Luke (LB/LS) William & Mary. Rhodes, Xavier (CB) Florida State. Rice, Simeon (DE) Illinois. Richard, Jamey (C) Buffalo. *Richardson, Jerry (E) Wofford *Richardson, Mike (DB) Notre Dame. Richardson, Mike (DB) Notre Dame. Richardson, Trent (RB) Alabama Richardson, Willie (WR) Jackson St. Ricketts, Tom (G) Pittsburgh Rideaux, Darrell (DB) USC. Ridder, Tim (T) Notre Dame Ridgeway, Hassan (DT) Texas. Riley, Butch (LB) Texas A&I Riley, Eugene (TE) Ball State. Rison, Andre (WR) Michigan St. Rivers, Philip (OB) N.C. State Robinson, Charles (G) Morgan St. Robinson, Charles (G) Morgan St. Robinson, Gijon (TE) Mo. West St. Robinson, Gijon (TE) Mo. West St. Robinson, Josh (RB) Mississippi St. Robinson, Josh (RB) Mississippi St. Robinson, Roderick (QB) ArkPB. Roby, Courtney (WR) Indiana. Rodgers, Isaiah (CB) Massachusetts		
Rhodes, Luke (LB/LS) William & Mary. Rhodes, Xavier (CB) Florida State. Rice, Simeon (DE) Illinois. Rice, Simeon (DE) Illinois. Richard, Jamey (C) Buffalo. Richardson, Jerry (E) Wofford. Richardson, Mike (DB) Notre Dame. Richardson, Mike (DB) Notre Dame. Richardson, Willie (WR) Jackson St. Ricketts, Tom (G) Pittsburgh. Rideaux, Darrell (DB) USC. Ridder, Tim (T) Notre Dame. Ridgeway, Hassan (DT) Texas. Riley, Butch (LB) Texas A&I. Riley, Eugene (TE) Ball State. Rison, Andre (WR) Michigan St. Rivers, Philip (DB) N.C. State. Robers, Mike (TE) Idaho. Robinson, Charles (G) Morgan St. Robinson, Gipon (TE) Mo. West St. Robinson, Gipon (TE) Mo. West St. Robinson, Josh (RB) Mississippi St. Robinson, Patrick (CB) Florida State. Robinson, Roderick (DB) Ark-PB. Roby, Courtney (WR) Indiana. Rodgers, Isaiah (CB) Massachusetts. Rogers, Chester (WR) Grambling State.		
Rhodes, Luke (LB/LS) William & Mary. Rhodes, Xavier (CB) Florida State. Rice, Simeon (DE) Illinois		
Rhodes, Luke (LB/LS) William & Mary. Rhodes, Xavier (CB) Florida State. Rice, Simeon (DE) Illinois. Rice, Simeon (DE) Illinois. Richard, Jamey (C) Buffalo. Richardson, Jerry (E) Wofford. Richardson, Mike (DB) Notre Dame. Richardson, Mike (DB) Notre Dame. Richardson, Willie (WR) Jackson St. Ricketts, Tom (G) Pittsburgh. Rideaux, Darrell (DB) USC. Ridder, Tim (T) Notre Dame. Ridgeway, Hassan (DT) Texas. Riley, Butch (LB) Texas A&I. Riley, Eugene (TE) Ball State. Rison, Andre (WR) Michigan St. Rivers, Philip (DB) N.C. State. Robers, Mike (TE) Idaho. Robinson, Charles (G) Morgan St. Robinson, Gipon (TE) Mo. West St. Robinson, Gipon (TE) Mo. West St. Robinson, Josh (RB) Mississippi St. Robinson, Patrick (CB) Florida State. Robinson, Roderick (DB) Ark-PB. Roby, Courtney (WR) Indiana. Rodgers, Isaiah (CB) Massachusetts. Rogers, Chester (WR) Grambling State.		



Rowe, David (DT) Penn State	74	78
Royal, Andre (LB) Alabama		
Rucker, Chris (DB) Michigan St	36	11
Rudnick, Tim (DB) Notre Dame	43	74
*Rushing, T.J. (DB) Stanford	20/34	na-n9
Rypien, Mark (QB) Wash. State		
Saar, Brad (LB) Ball State	59	87
Salisbury, Sean (QB) USC	8/13	87
Sally, Jerome (NT) Missouri		
Salter, Bryant (DB) Pittsburgh	/ G //6	76
*Sample, John (DB) Maryland St	11/17	58-60
Sanchez, Rigoberto (P) Hawaii		
*Sanders, Bob (DB) Iowa		
Sanders, Glen (LB) Louisiana Tech	Z1 E0	04-10
*Sandusky, Alex (G) Clarion		
*Sanford, Leo (C) Louisiana Tech		
Sankey, Darnell (ILB) Sacramento State		
Santi, Tom (TE) Virginia		
Sapp, Gerome (DB) Notre Dame		
Satele, Samson (C) Hawaii		
Satterwhite, Howard (WR/KR) Sam Housto		
*Saturday, Jeff (C) North Carolina		
Saul, Bill (LB) Penn State		
Saunders, Weslye (TE) S. Carolina		
Sauter, Cory (QB) Minnesota		
Schlichter, Art (QB) Ohio State Schmiesing, Joe (DT/DE) N.M. St	10 75	02, 04-03
*Schobel, Bo (DE) TCU	/ J	
Schultz, William (OL) USC		
Scioli, Brad (DE) Penn State		
Sciullo, Steve (G) Marshall		
Scott, Chris (DE) Purdue		
Scott, Freddie (WR) Amherst		
Scott, Freddie (WR) Penn State		
*Scott, Jake (G) Idaho		
Senn, Jordan (LB) Portland State		
Session, Clint (LB) Pittsburgh		
Sharkey, Ed (G) Duke, Nevada		
*Shaw, George (QB) Oregon		
Shello, Kendel (DL) Southern		
Sheard, Jabaal (DE) Pittsburgh		
Sheppard, Kelvin (LB) LSU		
*Sherer, Dave (E) SMU		
Sherwin, Tim (TE) Boston Col Shields, Burrell (B) John Carroll		
Shields, Lebron (G) Tennessee		
Shields, Paul (RB) Arizona		
Shinners, John (G) Xavier* *Shinnick, Don (LB) UCLA*	04	/2
Shipley, A.Q. (C) Penn State		
Shiver, Sanders (LB) Carson-Newman Shlapak, Boris (K) Michigan State	54	70-83
Shoulders, Darin (T) Tulane		
Shula, David (WR) Dartmouth	85	
Shula, Don (DB) John Carroll		
Siani, Mike (WR) Villanova		
Silva, Jamie (DB) Boston College		
Simmons, Dave (LB) N. Carolina		
Simmons, John (CB) SMU		
Simmons, Stacey (WR) Florida		
Simmons, Tony (WR) Wisconsin		
*Simon, Corey (DT) Florida Sate		
Simon, John (OLB) Ohio State	51	1/

Simonini, Ed (LB) Texas A&M	56	76-81
Simonson, Dave (T) Minnesota		
Simpson, Chad (RB) Morgan St	35	08-09
*Simpson, Jack (B) Florida	41	58-60
Sims, Ernie (LB) Florida State		
Sims, Marvin (RB) Clemson	39	80-81
Sims, Thomas (DL) Pittsburgh		
Sims, Tommy (S) Tennessee		
Sinnot, John (T) Brown		
Siragusa, Tony (NT) Pittsburgh		
Slauson, Matt (G) Nebraska		
Slutzker, Scott (TE) Iowa		
Small, Torrance (WR) Alcorn State		
Smedley, Eric (DB) Indiana		
*Smith, Billy Ray (T) Ark		
Smith, Braden (T) Auburn		
*Smith, Bubba (DE) Michigan St		
Smith, Byron (DE) California		
Smith, Ed (LB) Vanderbilt	51 52	00 01
Smith, Detron (RB) Texas A&M	20/42	no-01
Smith, D'Joun (CB) Florida Atlantic		
Smith, Holden (WR) California	0/	
*Smith, Hunter (P) Notre Dame		
Smith, Ollie (WR) Tennessee St		
Smith, Phil (WR) San Diego St		
Smith, Taj (WR) Syracuse		
Smith, Tevaun (WR) lowa	1/	Ib
Smith, Thomas (DB) N. Carolina		
Smith, Tremon (CB) Central Arkansas		
Smith, Zeke (LB) Auburn		
Smolinski, Mark (B) Wyoming		
*Snow, Justin (TE) Baylor		
Snyder, Pat (OL) Purdue	5/	91
	40	4.0
Sokoli, Kristjan (DE) Buffalo		
Solt, Ron (G) Maryland	66	84-88, 92
Solt, Ron (G) Maryland* *Sommer, Mike (RB) George Wash	66 26	84-88, 92 59-61
Solt, Ron (G) Maryland* *Sommer, Mike (RB) George Wash *Sorgi, Jim (QB) Wisconsin	66 26	84-88, 92 59-61 04-09
Solt, Ron (G) Maryland*Sommer, Mike (RB) George Wash*Sorgi, Jim (QB) Wisconsin	66 26 12 60	84-88, 92 59-61 04-09
Solt, Ron (G) Maryland *Sommer, Mike (RB) George Wash *Sorgi, Jim (QB) Wisconsin Sowell, Bradley (T) Mississippi Speed, E.J. (LB) Tarleton State	66 26 12 60	84-88, 92 59-61 04-09 12
Solt, Ron (G) Maryland*Sommer, Mike (RB) George Wash*Sorgi, Jim (QB) Wisconsin	66 26 12 60 45	84-88, 92 59-61 04-09 12 19-20
Solt, Ron (G) Maryland		84-88, 92 59-61 04-09 12 19-20 17
Solt, Ron (G) Maryland		84-88, 92 04-09 12 19-20 17 72-74
Solt, Ron (G) Maryland *Sommer, Mike (RB) George Wash. *Sorgi, Jim (QB) Wisconsin. Sowell, Bradley (T) Mississippi. Speed, E.J. (LB) Tarleton State. Spence, Sean (ILB) Miami (Fla.). Speyrer, Cotton (WR) Texas. *Spinney, Art (G) Boston College. Stablein, Brian (WR) Ohio St		84-88, 92 59-61 04-09 12 19-20 17 72-74 53-60 94-97
Solt, Ron (G) Maryland *Sommer, Mike (RB) George Wash *Sorgi, Jim (QB) Wisconsin Sowell, Bradley (T) Mississippi Speed, E.J. (IB) Tarleton State Spence, Sean (ILB) Miami (Fla.) Speyrer, Cotton (WR) Texas *Spinney, Art (G) Boston College Stablein, Brian (WR) Ohio St Stallworth, Taylor (DT) South Carolina		
Solt, Ron (G) Maryland *Sommer, Mike (RB) George Wash *Sorgi, Jim (QB) Wisconsin Sowell, Bradley (T) Mississippi Speed, E.J. (IB) Tarleton State Spence, Sean (ILB) Miami (Fla.) Speyrer, Cotton (WR) Texas *Spinney, Art (G) Boston College Stablein, Brian (WR) Ohio St Stallworth, Taylor (DT) South Carolina Stanback, Harry (DE) N. Carolina		84-88, 92 59-61 04-09 12 17 72-74 53-60 94-97 20
Solt, Ron (G) Maryland *Sommer, Mike (RB) George Wash *Sorgi, Jim (DB) Wisconsin Sowell, Bradley (T) Mississippi Speed, E.J. (LB) Tarleton State Spence, Sean (ILB) Miami (Fla.) Speyrer, Cotton (WR) Texas *Spinney, Art (G) Boston College Stablein, Brian (WR) Ohio St Stallworth, Taylor (DT) South Carolina Stanback, Harry (DE) N. Carolina *Standeford, John (WR) Purdue		84-88, 92 59-61 04-09 12 19-20 17 72-74 53-60 94-97 20 82
Solt, Ron (G) Maryland		84-88, 92 59-61 04-09 12 19-20 17 72-74 53-60 94-97 20 82
Solt, Ron (G) Maryland *Sommer, Mike (RB) George Wash *Sorgi, Jim (QB) Wisconsin Sowell, Bradley (T) Mississippi Speed, E.J. (LB) Tarleton State Spence, Sean (ILB) Miami (Fla.) Speyrer, Cotton (WR) Texas *Spinney, Art (G) Boston College *Stablein, Brian (WR) Ohio St Stallworth, Taylor (DT) South Carolina *Standeford, John (WR) Purdue *Stargell, Tonny (DB) Tenn. State Stark, Rohn (P) Florida State		
Solt, Ron (G) Maryland *Sommer, Mike (RB) George Wash *Sorgi, Jim (QB) Wisconsin Sowell, Bradley (T) Mississispin Speed, E.J. (IB) Tarleton State Spence, Sean (ILB) Miami (Fla.) Speyrer, Cotton (WR) Texas *Spinney, Art (G) Boston College Stablein, Brian (WR) Ohio St. Stallworth, Taylor (DT) South Carolina *Standack, Harry (DE) N. Carolina *Standeford, John (WR) Purdue Staryell, Tonny (DB) Tenn. State Stark, Rohn (P) Florida State Staysniak, Joe (T) Ohio State		84-88, 92 59-61 04-09 12 19-20 17 72-74 53-60 94-97 20 82 06 92-93 82-94 92-95
Solt, Ron (G) Maryland *Sommer, Mike (RB) George Wash *Sorgi, Jim (QB) Wisconsin Sowell, Bradley (T) Mississippi Speed, E.J. (IB) Tarleton State Spence, Sean (ILB) Miami (Fla.) Speyrer, Cotton (WR) Texas *Spinney, Art (G) Boston College Stablein, Brian (WR) Ohio St Stallworth, Taylor (DT) South Carolina *Standeford, John (WR) Purdue Starylell, Tonny (DB) Tenn. State Stark, Rohn (P) Florida State Staysniak, Joe (T) Ohio State Stevens, Howard (RB) Louisville		84-88, 92
Solt, Ron (G) Maryland *Sommer, Mike (RB) George Wash *Sorgi, Jim (DB) Wisconsin Sowell, Bradley (T) Mississippi Speed, E.J. (IB) Tarleton State Spence, Sean (ILB) Miami (Fla.) Speyrer, Cotton (WR) Texas *Spinney, Art (G) Boston College Stablein, Brian (WR) Ohio St Stallworth, Taylor (DT) South Carolina *Standack, Harry (DE) N. Carolina *Standack, Harry (DE) N. Carolina *Standeford, John (WR) Purdue Stargell, Tonny (DB) Tenn. State Stark, Rohn (P) Florida State Staysniak, Joe (T) Ohio State Stevens, Howard (RB) Louisville Steward, Jason (DT) Fresno St		
Solt, Ron (G) Maryland *Sommer, Mike (RB) George Wash *Sorgi, Jim (QB) Wisconsin Sowell, Bradley (T) Mississippi Speed, E.J. (LB) Tarleton State Spence, Sean (ILB) Miami (Fla.). Speyrer, Cotton (WR) Texas *Spinney, Art (G) Boston College Stablein, Brian (WR) Ohio St Stallworth, Taylor (DT) South Carolina *Standack, Harry (DE) N. Carolina *Standeford, John (WR) Purdue Stark, Rohn (P) Florida State Staysniak, Joe (T) Ohio State Stevens, Howard (RB) Louisville Steward, Jason (DT) Fresno St Steward, Grover (DT) Albany State		
Solt, Ron (G) Maryland *Sommer, Mike (RB) George Wash *Sorgi, Jim (QB) Wisconsin Sowell, Bradley (T) Mississippi Speed, E.J. (IB) Tarleton State Spence, Sean (ILB) Miami (Fla.) Speyrer, Cotton (WR) Texas *Spinney, Art (G) Boston College *Stablein, Brian (WR) Ohio St Stallworth, Taylor (DT) South Carolina *Standeford, John (WR) Purdue *Standeford, John (WR) Purdue Stargell, Tonny (DB) Tenn. State Staryll, Tonny (DB) Tenn. State Staysniak, Joe (T) Ohio State Stevens, Howard (RB) Louisville Steward, Jason (DT) Fresno St Stewart, Grover (DT) Albany State Stith, Shyrone (RB) Va. Tech		
Solt, Ron (G) Maryland *Sommer, Mike (RB) George Wash *Sorgi, Jim (QB) Wisconsin Sowell, Bradley (T) Mississispin Speed, E.J. (IB) Tarleton State Spence, Sean (ILB) Miami (Fla.) Speyrer, Cotton (WR) Texas *Spinney, Art (G) Boston College Stablein, Brian (WR) Ohio St Stallworth, Taylor (DT) South Carolina *Standeford, John (WR) Purdue Stargell, Tonny (DB) Tenn. State Stargell, Tonny (DB) Tenn. State Staysniak, Joe (T) Ohio State Stevens, Howard (RB) Louisville Steward, Jason (DT) Fresno St Stewart, Grover (DT) Albany State Stith, Shyrone (RB) Va. Tech Stock, Mark (WR) VMI		
Solt, Ron (G) Maryland *Sommer, Mike (RB) George Wash *Sorgi, Jim (QB) Wisconsin Sowell, Bradley (T) Mississippi Speed, E.J. (IB) Tarleton State Spence, Sean (ILB) Miami (Fla.) Speyrer, Cotton (WR) Texas *Spinney, Art (G) Boston College Stablein, Brian (WR) Ohio St Stallworth, Taylor (DT) South Carolina *Stanback, Harry (DE) N. Carolina *Standeford, John (WR) Purdue Stark, Rohn (P) Florida State Stark, Rohn (P) Florida State Staysniak, Joe (T) Ohio State Stevens, Howard (RB) Louisville Steward, Jason (DT) Fresno St Steward, Jason (DT) Fresno St Stewart, Grover (DT) Albany State Stith, Shyrone (RB) Va. Tech Stock, Mark (WR) VMI *Stokley, Brandon (WR) SW La		
Solt, Ron (G) Maryland *Sommer, Mike (RB) George Wash *Sorgi, Jim (QB) Wisconsin Sowell, Bradley (T) Mississippi Speed, E.J. (LB) Tarleton State Spence, Sean (ILB) Miami (Fla.). Speyrer, Cotton (WR) Texas *Spinney, Art (G) Boston College Stablein, Brian (WR) Ohio St Stallworth, Taylor (DT) South Carolina *Standeford, John (WR) Purdue Stardell, Tonny (DB) Tenn. State Stark, Rohn (P) Florida State Staysniak, Joe (T) Ohio State Stevard, Jason (DT) Fresno St Steward, Jason (DT) Fresno St Steward, Grover (DT) Albany State Stith, Shyrone (RB) Va. Tech Stock, Mark (WR) VMI *Stokley, Brandon (WR) SW La Stone, Avatus (B) Syracuse		
Solt, Ron (G) Maryland *Sommer, Mike (RB) George Wash *Sorgi, Jim (QB) Wisconsin Sowell, Bradley (T) Mississippi Speed, E.J. (LB) Tarleton State Spence, Sean (ILB) Miami (Fla.) Speyrer, Cotton (WR) Texas *Spinney, Art (G) Boston College Stablein, Brian (WR) Ohio St Stallworth, Taylor (DT) South Carolina Standack, Harry (DE) N. Carolina *Standeford, John (WR) Purdue Stargell, Tonny (DB) Tenn. State Starysniak, Joe (T) Ohio State Staysniak, Joe (T) Ohio State Stevens, Howard (RB) Louisville Stewart, Grover (DT) Albany State Stith, Shyrone (RB) Va. Tech Stock, Mark (WR) VMI *Stokley, Brandon (WR) SW La Stone, Avatus (B) Syracuse Stonebreaker, Steve (LB) Detroit		
Solt, Ron (G) Maryland *Sommer, Mike (RB) George Wash *Sorgi, Jim (QB) Wisconsin Sowell, Bradley (T) Mississispi Speed, E.J. (IB) Tarleton State Spence, Sean (ILB) Miami (Fla.) Speyrer, Cotton (WR) Texas *Spinney, Art (G) Boston College Stablein, Brian (WR) Ohio St Stallworth, Taylor (DT) South Carolina *Standeford, John (WR) Purdue Stargell, Tonny (DB) Tenn. State Stargell, Tonny (DB) Tenn. State Stargell, Tonny (DB) Tenn. State Starysniak, Joe (T) Ohio State Stevens, Howard (RB) Louisville Steward, Jason (DT) Fresno St Stewart, Grover (DT) Albany State Stith, Shyrone (RB) Va. Tech Stock, Mark (WR) VMI *Stokley, Brandon (WR) SW La Stonebreaker, Steve (LB) Detroit Stover, Matt (K) Louisiana Tech		
Solt, Ron (G) Maryland *Sommer, Mike (RB) George Wash *Sorgi, Jim (QB) Wisconsin Sowell, Bradley (T) Mississispin Speed, E.J. (IB) Tarleton State Spence, Sean (ILB) Miami (Fla.) Speyrer, Cotton (WR) Texas *Spinney, Art (G) Boston College Stablein, Brian (WR) Ohio St. Stallworth, Taylor (DT) South Carolina *Standeford, John (WR) Purdue Stargell, Tonny (DB) Tenn. State Stark, Rohn (P) Florida State Stark, Rohn (P) Florida State Stevens, Howard (RB) Louisville Stevenst, Grover (DT) Albany State Stith, Shyrone (RB) Va. Tech Stock, Mark (WR) WMI *Stokley, Brandon (WR) SW La Stone, Avatus (B) Syracuse Stover, Matt (K) Louisiana Tech Stover, Matt (K) Louisiana Tech Street, Devin (WR) Pittsburgh		
Solt, Ron (G) Maryland *Sommer, Mike (RB) George Wash *Sorgi, Jim (QB) Wisconsin Sowell, Bradley (T) Mississippi Speed, E.J. (LB) Tarleton State Spence, Sean (ILB) Miami (Fla.). Speyrer, Cotton (WR) Texas *Spinney, Art (G) Boston College Stablein, Brian (WR) Ohio St Stallworth, Taylor (DT) South Carolina *Standeford, John (WR) Purdue Stardeli, Tonny (DB) Tenn. State Stark, Rohn (P) Florida State Stark, Rohn (P) Florida State Stavens, Howard (RB) Louisville Steward, Jason (DT) Fresno St Steward, Jason (DT) Fresno St Steward, Grover (DT) Albany State Stith, Shyrone (RB) Va. Tech Stock, Mark (WR) VMI *Stokley, Brandon (WR) SW La Stone, Avatus (B) Syracuse Stoner, Matt (K) Louisiana Tech Street, Devin (WR) Pittsburgh Street, George (DB) Notre Dame		
Solt, Ron (G) Maryland *Sommer, Mike (RB) George Wash *Sorgi, Jim (QB) Wisconsin Sowell, Bradley (T) Mississippi Speed, E.J. (LB) Tarleton State Spence, Sean (ILB) Miami (Fla.) Speyrer, Cotton (WR) Texas *Spinney, Art (G) Boston College Stablein, Brian (WR) Ohio St Stallworth, Taylor (DT) South Carolina Stanback, Harry (DE) N. Carolina *Standeford, John (WR) Purdue Stardel, Tonny (DB) Tenn. State Stark, Rohn (P) Florida State Stark, Rohn (P) Florida State Stavysniak, Joe (T) Ohio State Stevens, Howard (RB) Louisville Stevens, Howard (RB) Louisville Stewart, Grover (DT) Albany State Stith, Shyrone (RB) Va. Tech Stock, Mark (WR) WII *Stokley, Brandon (WR) SW La Stone, Avatus (B) Syracuse Stone, Avatus (B) Syracuse Stroet, Devin (WR) Pittsburgh Streeter, George (DB) Notre Dame Strickland, Donald (DB) Colorado		
Solt, Ron (G) Maryland *Sommer, Mike (RB) George Wash *Sorgi, Jim (QB) Wisconsin Sowell, Bradley (T) Mississippi Speed, E.J. (LB) Tarleton State Spence, Sean (ILB) Miami (Fla.). Speyrer, Cotton (WR) Texas *Spinney, Art (G) Boston College Stablein, Brian (WR) Ohio St Stallworth, Taylor (DT) South Carolina *Standeford, John (WR) Purdue Stardeli, Tonny (DB) Tenn. State Stark, Rohn (P) Florida State Stark, Rohn (P) Florida State Stavens, Howard (RB) Louisville Steward, Jason (DT) Fresno St Steward, Jason (DT) Fresno St Steward, Grover (DT) Albany State Stith, Shyrone (RB) Va. Tech Stock, Mark (WR) VMI *Stokley, Brandon (WR) SW La Stone, Avatus (B) Syracuse Stoner, Matt (K) Louisiana Tech Street, Devin (WR) Pittsburgh Street, George (DB) Notre Dame		



Studebaker, Andy (LB) Wheaton		
*Stukes, Charles (DB) Md. St		
Stynchula, Andy (T) Penn State		
*Sullivan, Dan (G,T) Boston Col	71	62-72
Swoope, Craig (DB) Illinois	26	87-88
Swoope, Erik (TE) Miami (Fla.)		15-16. 18
Sword, Sam (LB) Michigan		
*Szymanski, Dick (C/LB) Notre Dame.		
Tabor, Tom (DT) Baylor	JZ	33, 37-00
Taliaferro, George (B) Indiana		02
Tamme, Jacob (TE) Kentucky		08-11
*Taseff, Carl (B) John Carroll	23	53-61
Tate, David (DB) Colorado		
Taylor, David (T) Catawba	64	73-79
Taylor, Hosea (DE) Houston	90	81, 83
Taylor, Jim Bob (QB) Georgia Tech	12	83
Taylor, Jonathan (RB) Wisconsin	28	20
Taylor, Keith (DB) Illinois	27	88-91
Taylor, Shakial (CB) Kansas		10
Teichelman, Lance (DL) Texas A&M	47	
Tell III, Marvell (CB) USC		
Tepper, Mike (G) California		
Tevaseu, Martin (NT) UNLV		
Thomas, Ahmad (LB) Oklahoma		
Thomas, Donald (G) Connecticut		
Thomas, Jaimie (G) Maryland	73	10
Thomas, Jesse (B) Mich. St	40/41	55-57
*Thomas, Josh (DE) Syracuse		
Thomas, Josh (CB) Buffalo	35	15
Thomas, Kevin (DB) USC	21	11
Thomas, Mark (DL) N. Car. St		
Theres Manuelle (LD) N. Gdl. St	73/90	90-01
Thomas, Marquise (LB) Miss Thomas, Ratcliff (LB) Maryland	94	93
Thomas, Ratcliff (LB) Maryland	51/55	98-00
Thomas, Spencer (DB) Washburn	46	/6
Thompson, Arland (G) Baylor		
Thompson, Aundra (WR) E. TX. St	21	83
Thompson Don (DE) Dichmond		00
Thompson, Don (DE) Richmond	83	62-63
Thompson, Donnel (LB/FB) Wisc	83	62-63
Thompson, Donnel (LB/FB) Wisc	47/5	62-63 01-03
Thompson, Donnel (LB/FB) Wisc Thompson, Donnell (DE) N.Carolina .	47/5 99	62-63 01-03 81-91
Thompson, Donnel (LB/FB) Wisc Thompson, Donnell (DE) N.Carolina . Thompson, Norm (DB) Utah	47/5 99 43	62-63 01-03 81-91
Thompson, Donnel (LB/FB) Wisc Thompson, Donnell (DE) N.Carolina . Thompson, Norm (DB) Utah Thompson, Ricky (WR) Baylor	47/5 99 43 88	62-63 01-03 81-91 77-79
Thompson, Donnel (LB/FB) Wisc Thompson, Donnell (DE) N.Carolina . Thompson, Norm (DB) Utah Thompson, Ricky (WR) Baylor Thornton, David (LB) N. Carolina	47/5 99 43 88 50	62-63 81-91 77-79 76-77
Thompson, Donnel (LB/FB) Wisc Thompson, Donnell (DE) N. Carolina . Thompson, Norm (DB) Utah Thompson, Ricky (WR) Baylor Thornton, David (LB) N. Carolina Thornton, Hudh (G) Illinois	47/599 43	62-63 81-91 77-79 76-77 02-05
Thompson, Donnel (LB/FB) Wisc Thompson, Donnell (DE) N. Carolina . Thompson, Norm (DB) Utah Thompson, Ricky (WR) Baylor Thornton, David (LB) N. Carolina Thornton, Hugh (G) Illinois Thornton, Reggie (WR) Bowl. Green		62-63 01-03 81-91 77-79 76-77 02-05 13-15
Thompson, Donnel (LB/FB) Wisc Thompson, Donnell (DE) N.Carolina Thompson, Norm (DB) Utah Thompson, Ricky (WR) Baylor Thornton, David (LB) N. Carolina Thornton, Hugh (G) Illinois Thornton, Reggie (WR) Bowl. Green Thorp, Don (NT) Illinois		
Thompson, Donnel (LB/FB) Wisc Thompson, Donnell (DE) N.Carolina Thompson, Norm (DB) Utah Thompson, Ricky (WR) Baylor Thornton, David (LB) N. Carolina Thornton, Hugh (G) Illinois Thornton, Reggie (WR) Bowl. Green Thorp, Don (NT) Illinois Thorpe, Craphonso (WR) Florida St		
Thompson, Donnel (LB/FB) Wisc		
Thompson, Donnel (LB/FB) Wisc Thompson, Donnell (DE) N Carolina . Thompson, Norm (DB) Utah Thompson, Ricky (WR) Baylor Thornton, David (LB) N. Carolina Thornton, Hugh (G) Illinois Thornton, Reggie (WR) Bowl. Green Thorp, Don (NT) Illinois Thorpe, Craphonso (WR) Florida St *Thurston, Fred (G) Valparaiso Tipton, Zurlon (RB) Central Michigan		
Thompson, Donnel (LB/FB) Wisc Thompson, Donnell (DE) N Carolina . Thompson, Norm (DB) Utah Thompson, Ricky (WR) Baylor Thornton, David (LB) N. Carolina Thornton, Hugh (G) Illinois Thornton, Reggie (WR) Bowl. Green Thorp, Don (NT) Illinois Thorpe, Craphonso (WR) Florida St *Thurston, Fred (G) Valparaiso Tipton, Zurlon (RB) Central Michigan Togiai, Noah (TE) Oregon State		
Thompson, Donnel (LB/FB) Wisc Thompson, Donnell (DE) N Carolina . Thompson, Norm (DB) Utah Thompson, Ricky (WR) Baylor Thornton, David (LB) N. Carolina Thornton, Hugh (G) Illinois Thornton, Reggie (WR) Bowl. Green Thorp, Don (NT) Illinois Thorpe, Craphonso (WR) Florida St *Thurston, Fred (G) Valparaiso Tipton, Zurlon (RB) Central Michigan Togiai, Noah (TE) Oregon State		
Thompson, Donnel (LB/FB) Wisc Thompson, Donnell (DE) N Carolina Thompson, Norm (DB) Utah Thompson, Ricky (WR) Baylor Thornton, David (LB) N. Carolina Thornton, Hugh (G) Illinois Thornton, Reggie (WR) Bowl. Green Thorp, Don (NT) Illinois Thorpe, Craphonso (WR) Florida St *Thurston, Fred (G) Valparaiso Tipton, Zurlon (RB) Central Michigan Togiai, Noah (TE) Oregon State Toler, Greg (DB) St. Paul's College		
Thompson, Donnel (LB/FB) Wisc Thompson, Donnell (DE) N.Carolina Thompson, Norm (DB) Utah Thompson, Ricky (WR) Baylor Thornton, David (LB) N. Carolina Thornton, Hugh (G) Illinois Thornton, Reggie (WR) Bowl. Green Thorp, Don (NT) Illinois Thorpe, Craphonso (WR) Florida St *Thurston, Fred (G) Valparaiso Tipton, Zurlon (RB) Central Michigan Togiai, Noah (TE) Oregon State Toler, Greg (DB) St. Paul's College Tolzien, Scott (DB) Wisconsin		
Thompson, Donnel (LB/FB) Wisc		
Thompson, Donnel (LB/FB) Wisc Thompson, Donnell (DE) N Carolina Thompson, Norm (DB) Utah Thompson, Ricky (WR) Baylor Thornton, David (LB) N. Carolina Thornton, Hugh (G) Illinois Thornton, Reggie (WR) Bowl. Green Thorp, Don (NT) Illinois Thorpe, Craphonso (WR) Florida St *Thurston, Fred (G) Valparaiso Tipton, Zurlon (RB) Central Michigan Togiai, Noah (TE) Oregon State Toler, Greg (DB) St. Paul's College Tolzien, Scott (QB) Wisconsin Tomberlin, Pat (T) Florida St Toner, Ed (RB) Boston Col		
Thompson, Donnel (LB/FB) Wisc Thompson, Donnell (DE) N Carolina Thompson, Norm (DB) Utah Thompson, Ricky (WR) Baylor Thornton, David (LB) N. Carolina Thornton, Hugh (G) Illinois Thornton, Reggie (WR) Bowl. Green Thorp, Don (NT) Illinois Thorpe, Craphonso (WR) Florida St *Thurston, Fred (G) Valparaiso Tipton, Zurlon (RB) Central Michigan Togiai, Noah (TE) Oregon State Toler, Greg (DB) St. Paul's College Toller, Greg (DB) St. Paul's College Tomberlin, Pat (T) Florida St Toner, Ed (RB) Boston Col Tongue, Marco (CB) Bowie St		
Thompson, Donnel (LB/FB) Wisc		
Thompson, Donnel (LB/FB) Wisc		
Thompson, Donnel (LB/FB) Wisc		
Thompson, Donnel (LB/FB) Wisc		
Thompson, Donnel (LB/FB) Wisc		
Thompson, Donnel (LB/FB) Wisc		
Thompson, Donnel (LB/FB) Wisc		
Thompson, Donnel (LB/FB) Wisc		
Thompson, Donnel (LB/FB) Wisc		

Trudeau, Jack (QB) Illinois	10	86-93
Tryon, Justin (DB) Arizona St	20	10-11
Tuinei, Van (DL) Arizona	96	98
Tullis, Willie (CB) Troy State		
Tupa, Tom (QB) Ohio State		
Turay, Kemoko (DE) Rutgers		
Turbin, Robert (RB) Utah State	33	.16-18
Turner, Bake (F) Texas Tech	30	62
Turner, Bake (E) Texas Tech	88	.94-95
Turner, Ricky (QB) Wash. State	12	88
Ugoh, Tony (T) Arkansas		
*Ulrich, Matt (G) Northwestern	69	.05-06
*Unitas, John (QB) Louisville	19	.56-72
*Utecht, Ben (TE) Minnesota47/		
Utt, Ben (G) Georgia Tech		
Van Divier, Randy (T) Washington		
Van Duyne, Bob (G) Idaho		
Vance, Eric (DB) Vanderbilt		
Vander Laan, Jason (TE) Ferris State		
Vander Poel, Mark (T) Col72/	75	.91-92
Vanderbeek, Matt (LB) Mich. St.	58	.90-92
Vanderbeek, Matt (LB) Mich. St Vanderjagt, Mike (K) W. Va12/	13	.98-05
Varga, Tyler (RB) Yale	38	15
Varty, Mike (LB) Northwestern	51	75
Vaughn, Cassius (CB) Mississippi	32	.12-13
Vaughn, Chip (DB) Wake Forest		
Veldheer, Jared (T) Hillsdale		
Venuto, Jay (QB) Wake Forest		
Venzke, Patrick (T) Idaho		
Verdin, Clarence (WR) SW Lou		
Vessels, Billy (RB) Oklahoma		
Vickers, Kipp (OL) Miami	71	.93-97
*Vinatieri, Adam (K) S. Dakota St	. 4	.06-19
Virkus, Scott (DE) San Fran. CC	94	.84-85
*Vogel, Bob (T) Ohio St	72	.63-72
Von der Ahe, Scott (LB) Arizona St	51	97
*Volk, Rick (DB) Michigan	21	.67-75
Vollers, Kurt (T) Notre Dame	60	05
Vujnovich, Jeremy (T/G) Louisana College	67	.16-17
Waechter, Henry (DE) Nebraska	71	.83-84
Walczak, Mark (TE) Arizona83/	84	87
Walden, Erik (LB) Middle Tennessee State	93	.13-16
Walker, Anthony (LB) Northwestern50/		
Walker, Joe (DB) Nebraska		
Walker, Tony (LB) SE Mo. St		
Wallace, Jackie (S) Arizona		
Walls, Raymond (DB) So. Miss		
Walsh, Steve (QB) Miami		
Walters, Troy (WR) Stanford		
Ward, Jihad (DT) Illinois		
Ward, Jim (QB) Gettysburg		
Warren, Lamont (RB) Colorado		
Washington, Charles (DB) Cameron	46	89
Washington, Joe (RB) Oklahoma	20	.78-80
Washington, Marcus (LB) Auburn		
Washington, Ronnie (LB) NE Lou	57	89
Watts, Damon (DB) Indiana	36	.94-97
*Wayne, Reggie (WR) Miami	87	.01-14
Weathers, Clarence (WR) Del. St	85	89
Webb, J'Marcus (T) West Texas A&M61/		
Welch, Jim (B) SMU		
Wells, Mike (DT) lowa		
Welsh, Jonathan (DE) Wisconsin	99	05



Werner, E	Bjoern (LB) Florida State	92	13-15
West, De	rek (T) Colorado	72	95-97
Westerm	an, Jamaal (LB) Rutgers	97	12
Whalen,	Griff (WR) Stanford	17	12-15
Wheeler,	Philip (LB) Ga. Tech	50	08-11
White, Bl	air (WR) Michigan St	15	10-11
White, Bo	ob (B) Stanford	25	55
	rad (DT) Tennessee		
White, D	.J. (CB) Georgia Tech	37	17
White, St	tan (LB) Ohio State	.53/54	72-79
White, W	/ill (DB) Florida	21	93
Whitehur	st, Charlie (QB) Clemson	6	15
Whitesid	e, Keyon (LB) Tenn	52	03-04
Whitting	ton, Bernard (DE) Indiana	95	94-00
	loug (G) Boston College		
	nn, Casey (OL) Iowa		
	Jermaine (TE) Georgia		
	I.J. (S) Georgia Southern		
Wilkerso	n, Daryl (DE) Houston	92	81
	Jordan (RB) Mississippi		
	Terrence (WR) Virginia		
Williams	, Brandon (TE) Oregon	85	17
Williams	, Chad (WR) Grambling State	11	19
Williams	, Duke (S) Nevada	31	16
	, Frankie (CB) Purdue		
	, John (RB) Wisconsin		
	, John (G) Minnesota		
	, Jonathan (RB) Arkansas		
Williams	, Josh (DT) Michigan	96	00-05
	, Kendall (CB) Arizona St		
	, Kerwynn (RB) Utah State		
	, Kevin (WR) USC		
	, Newton (RB) Arizona St		
	, Oliver (WR) Illinois		
	, Payton (DB) Fresno St		
	, Ricky (RB) Texas Tech		
	, Sid (LB) Southern		
	, Steve (DT) Western Car		
	, Teddy (CB) Texas-San Antonio		
	, Trey (RB) Texas A&M		
Williams	, Vaughn (DB) Stanford	40	84

	Williams, Warren (RB) Miami	44	93
	Willis, Khari (S) Michigan State	37	19-20
	Willy, Drew (QB) Buffalo		
	Wilson, Abu (RB) Utah State		
	Wilson, Butch (E) Alabama	86	63-67
	Wilson, Jamie (OL) Marshall	71	99
	Wilson, Quincy (CB) Florida	31	17-19
	Wilson, Tavon (S) Illinois	31	20
	Wilmot, Trevor (LB) Indiana	96	95
	Windauer, Bill (DT) lowa	65	73-74
	Windsor, Rob (DT) Penn State	93	20
	Wingate, Elmer (E) Maryland	84/89	53
	Winkler, Jim (T) Texas A&M	76/79/84	53
	Winn, Billy (DT) Boise State	99	15
	Winter, Blaise (DE) Syracuse	96	84
	Wisniewski, Leo (NT) Penn St	69	82-84
	Wolford, Will (T) Vanderbilt	67	93-95
	Womble, Royce (RB) N. Texas St	26	54-57
	Wonsley, George (RB) Miss. St	34	84-88
	Wood, Mike (K) S.E. Missouri	16	81-82
	Woods, AI (NT) LSU	99	17-18
	Woods, Mike (LB) Cincinnati		
	Wooten, Tito (DB) NE Louisiana	28	99
	Workman, Vince (RB) Ohio State	46	95-96
	Worsley, Victor (LB) North Carolina		
4	Wright, George (DT) Houston	60/74	70-71
	Wright, Johnnie (RB) S.CCol	38	82
	Wright, Keith (DL) Missouri	97	04
	Wright, Steve (T) Northern Iowa	73	83-84
	Wright, Terry (DB) Temple		
	Ya-Sin, Rock (CB) Temple		
	Yeboah-Kodie, Phil (LB) Penn St	57	96
	Yohn, Dave (C) Gettysburg		
	Young, Anthony (DB) Temple		
	Young, Buddy (B) Illinois	22	53-55
	Young, Dave (TE) Purdue		
	Young, Dick (B) Chattanooga	24/31	55-56
	Young, Fredd (LB) New Mex. St	56	88-90
	Zabel, Steve (LB) Oklahoma	58	79
	Zbikowski, Tom (S) Notre Dame		
	Zgonina, Jeff (DL) Purdue	90	98



The following players and coaches were members of the Baltimore Colts teams that played in the All American Football Conference and then in the NFL during the 1947-1950 seasons.

COACHES

Campofreda, Nick - W. Md	1947
Conkright, Bill – Oklahoma	1949
Crow, Clem - Notre Dame	
Defilippo, Lou - Fordham	1948
Drigkill Walter - Colorado	10/10

Edmonds, Don - Indiana	1947
Hewlett, Andy - Davidson	1947
Hunt, Joel – Texas A&M	1947
Isbell, Cecil – Purdue	.1947-49
Michalaka Mika Bann Ctata	10/0

Miner, Wayne - Notre Dame	1950
O'Rourke, Charlie Boston College.	1949
Pirro, Rocco – Catholic U	
Stidham, Tom – Haskell19	947-48
Taylor, John – Ohio State	1947

PLAYERS47 Leonard, Bill (E) Notre Dame.

		PL
Akins, Frank (B) Washington St		47
Arton Lon (T) Santa Clara Calif	11	/12
Averno, Sisto (G) Muhlenberg College Barweger, Dick (G) Purdue	32	50
Barwegen, Dick (G) Purdue	31	48-49
Bechtol, Hub (E) Texas	57	47-49
Beson, Warren (C) Minnesota	32	49
Berezney, Pete (T) Notre Dame	47	48
Black, John (B) Mississippi State	85	4
Blanda, George (QB) Kentucky	64	50
Blandin, Ernie (T) Tulane	41	48-50
Blount, Lamar (E) Mississippi St	59	47
Brown, Hardy (LB) Tulsa Buksar, George (B) Purdue, USF	73	50
Buksar, George (B) Purdue, USF	77	50
Burk, Adrian (QB) Baylor	68	50
Campbell, Leon (B) Arkansas	78	50
Case, Ernie (B) UCLA	67	47
Castiglia, Jim (B) Georgetown	29	47
Coleman, Herb (C) Notre Dame	.22/29	48
Collins, Albin (B) LSU	88	50
Colo, Don (T) Brown	45	50
Cooper, Ken (C) Vanderbilt Corley, Elbert (C) Mississippi State	33	49-50
Corley, Elbert (C) Mississippi State	22	48
Cowan, Bob (C) Indiana	83	45
Crisler, Hal (E) San Jose State	56	50
Cure, Armand (B) Rhode Island	62	47
Davis, Lamar (E) Ga. Tech Dellerba, Spiro (B) Ohio State	51	47-49
Dellerba, Spiro (B) Ohio State	.71/77	48-49
Donovan, Art (DT) Boston Col	.49//U	5ს
Dudish, Andy (B) Georgia	88	47
Faunce, Everett (B) Minnesota	89	49
Filchock, Frank (B) Indiana	64	50
Fletcher, Arthur (E) Washburn	53	50
Fowler, Aubrey (B) Arkansas	80	48
French, Barry (G) Purdue	35	47-50
Galvin, John (B) Purdue	63	4
Gambino, Lucien (B) Maryland	.77/89	48-49
Garrett, Bill (G) Miss. St.	30	48-49
Getchell, Gorham (E) Temple		
Gillory, Byron (B) Texas	8/	49
Grain, Ed (G) Penn	33/45	4/-48
Grossman, Rex (B) Indiana	/4	4/-48, 50
Groves, George (G) Marquette Handley, Dick (C) Fresno State	3/	48
Handley, Dick (C) Fresno State	24	4 <i>1</i>
Hekkers, George (T) Wisconsin	44	4 <i>1</i>
Higgins, Luke (G) Notre Dame 31,	/32/38	4/
Hillenbrand, Bill (B) Indiana	82	47-48
Jagade, Harry (B) Indiana	/b	45
Jenkins, Jon (T) Dartmouth	4/	49-50
Jensen, Bob (E) Iowa State	54	5 <u>l</u>
Jones, Ralph (E) Alabama	52	4 <i>1</i>
Kasap, Mike (T) Illinois	46	4
Kelly, Bob (B) Notre Dame	89	45
King, Ed (G) Boston College	34	5
Kingery, Wayne (B) LSU Kissell, Vito (B) Holy Cross	<u>४</u> 0	49
KISSEII, VITO (B) HOIY Uross	/ Z	50
Klug, Al (T) Marquette	აწ/41	4/-48
Kodba, Joe (C) Purdue Konetsky, Floyd (E) Florida	28	4 <i>1</i>
Konetsky, Floyd (E) Florida	54	4 <i>1</i>
Landrigan, Jim (T) Holy Cross-Dartmouth	59	4/
Leicht, Jake (B) Oregon	81	48-49

-	_eonard, Bill (E) Notre Dame	54	. 49	3
	io, Augie (G) Georgetown	37	. 47	7
	ivingstone, Bob (B) Notre Dame	86	.50)
	Madar, Elmer (E) Michigan			
	Maggioli, Achille (B) Notre Dame	80	. bl	J
	Marino, Vic (G) Ohio State	34	.41	!
	Maves, Earl (B) Wisconsin		.48	3
	Mayne, Lew (B) Texas			
	Mazzanti, Gino (B) Arkansas	83	.51	J
	McCormick, Len (Ć) Baylor Mellus, John (T) Villanova	28	. 48	3
	Viellus, John (1) Villanova	484/	-45	J
	Vertes, Bus (B) Iowa	/34/	-48	3
	Meyer, Gil (E) Wake Forest	55	.4	/
	Mobley, Rudy (B) Hardin-Simmons			
	Murray, Earl (G) Purdue			
	Mutryn, Chet (B) Xavier			
	Nelson, Bob (C) Baylor			
	Nemeth, Steve (B) Notre Dame	48	. 47	7
	Nolander, Don (C) Minnesota	22	.47	7
	North, John (E) Vanderbilt	5548	-50)
	Nowaskey, Bob (DE) Washington	5248	-50)
	Oristaglio, Bob (È) Penn	57	.50)
	O'Rourke, Chas. (B) Boston Col			
	Owens, Jim (E) Oklahoma			
	Page, Paul (B) SMU	88	.49	9
	Perina, Bob (B) Princeton	84	.50)
	Perpich, George (T) Georgetown	48	47	7
	Pfohl, Bob (B) Purdue	8548	-49	9
	Phillips, Mike (C) W. Maryland	21	.47	7
	Poole, Oliver (E) Mississippi			
	Prewitt, Felto (C) Tulsa	20	.49	9
	Rich, Herb (B) Vanderbilt	87	.50)
	Ruthstrom, Ralph (B) SMU	84	.49	9
	Salata, Paul (E) USCSchweder, John (G) Penn37,	51	.50)
	Schweder, John (G) Penn37,	/66	.50)
	Schwenk, Bud (B) Wash. U40,	/64	47	7
	Sidorik, Alex (T) Miss. St	4448	-49	9
	Sigurdson, Sig (E) Lutheran	56	47	7
	Simmons, Jack (G) Detroit	32	. 48	3
	Sinkwich, Frank (B) Georgia	76	47	7
	Smith, Joe (E) Texas Tech	56	. 48	3
	Spaniel, Frank (B) Notre Dame	85	.50)
	Spavital, Jim (B) Okla. A&M	76	.50)
	Spinney, Art (G) Boston College	53	.50)
	Spruill, Jim (T) Rice	4648	-49	9
	Stewart, Ralph (C) Missouri-N.D	20	.48	3
	Stone, Bill (B) Bradley	8249	-50	j
	Sylvester, John (B) Temple	83	.48	3
	Terrell, Ray (B) Mississippi			
	Fillman, Alonzo (C) Oklahoma	22	.49	9
	Tittle, Y.A. (QB) LSU	6348	-50)
	Frebotich, Ivan (B) St. Mary's	77	47	7
1	Trebotich, Ivan (B) St. Mary's	/69 48	-49	7
١	Vardian, John (B) Ft. Pierce	8747	-48	3
1	Nedemeyer Herman (B) St. Mary's	87	40	q
1	Williams, Joel (C) Texas	22	.50)
,	Williams, Windell (E) Rice	53	45	á
,	Wright John (B) Maryland	71	4	7
,	Wright, John (B) Maryland Yokas, Frank (G) Great Lakes NTS	30	4	7
	Zalejski, Ernie (B) Notre Dame	89	5r	ì
	Zorich, George (G) Northwestern			



ALL-TIME JERSEY NUMBERS

Based on players with game participation or included on active game-day rosters. De-activated or inactive gameday players are included. Asterisk (*) denotes pre-1953 Colts

- 1 Matt Bryant, Pat McAfee, Dan Miller (3)
- 2 Raul Allegre, Tim Brown, Brian Hoyer, Josh Johnson, Toni Linhart, Rigoberto Sanchez, Boris Shlapak, Gino Torretta (8)
- 3 Rodrigo Blankenship, Mike Cofer, Joe Hamilton, Rohn Stark, Matt Stover, Ryan Lindley (6)
- 4 Dean Biasucci, Mike Bragg, Jim Harbaugh, Adam Vinatieri, Steve Walsh (5)
- 5 Dean Biasucci, Travis Brown, Kerry Collins, Craig Colquitt, Josh Freeman, Blair Kiel, Chase McLaughlin, Steve Mike-Mayer, Drew Stanton (9)
- 6 Ryan Allen, Jose Cortez, Steve Jordan, Chad Kelly, Dan Orlovsky, Charlie Whitehurst (6)
- 7 Jacoby Brissett, Craig Erickson, Martin Gramatica, Rusty Hilger, Gary Hogeboom, Brock Huard, Danny Kight, Bert Jones, Don Majkowski, Stephen Morris, Curtis Painter, Tom Tupa (12)
- 8 Shane Andrus, Chandler Harnish, Matt Hasselbeck, Mark Reed, Roderick Robinson, Sean Salisbury, Rigoberto Sanchez (7)
- 9 Jason Baker, Kerry Brady, Jacob Eason, Mike Garrett, Mark Herrmann, Brad Kaaya, Bill Ransdell (7)
- 10 Doug Brien, Wendell Davis, Bucky Dilts, Daurice Fountain, Martin Gramatica, David Humm, George Hunt, Kaipo McGuire, Donte Moncrief, Doug Nussmeier, Nathan Palmer, Courtney Roby, Art Schlichter, Taj Smith, Mark Stock, Jack Trudeau, Terrence Wilkins (17)
- 11 Donnie Avery, Quan Bray, Deon Cain, JaJuan Dawson, Bob Gagliano, Jeff George, Anthony Gonzalez, Ryan Grant, David Humm, Paul Justin, Greg Landry, Josh Lenz, Ed Luther, Kaipo McGuire, Jack Mildren, Michael Pittman Jr., Ricky Proehl, Mike Quinn, Cory Sauter, Chad Williams (20)
- 12 Kerwin Bell, Quan Cosby, Joe Ferguson, Jerry Golsteyn, Jim Harbaugh, DeMichael Harris, Rusty Hilger, Desmond Kitchings, Matt Koffer, Andrew Luck, Jim Sorgi, Don Strock, Jim Bob Taylor, Bill Troup, Ricky Turner, Mike Vanderjagt (16)
- 13 T.Y. Hilton, Kelly Holcomb, Sean Salisbury, Mike Vanderjagt (4)

- 14 Jess Atkinson, Cary Blanchard, Ed Brown, Marty Domres, Sam Giguere, Matt Hazel, Billy Joe Hobert, Lamar McHan, Hakeem Nicks, Terry Nugent, Zach Pascal, Tom Ramsey, George Shaw, Jay Venuto (14)
- 15 K.J. Brent, LaVon Brazill, Parris Campbell, Gary Cuozzo, Chris Doering, Phillip Dorsett, Jerry Golsteyn, Adam Herzing, Dontrelle Inman, Isaac Jones, Mike Kirkland, Earl Morrall, Freddie Scott, Tony Simmons, Mark Stock, Craphonso Thorpe, Blair White (17)
- 16 Josh Cribbs, Ashton Dulin, Marcus Johnson, Joey Kent, Bobby Olive, Chad Plummer, Dave Rayner, Da'Rick Rodgers, Mark Rypien, Cory Sauter, Scott Tolzien, Jim Ward, Drew Willy, Mike Wood (14)
- 17 Kamar Aiken, Ray Brown, Chris Chandler, Austin Collie, Fred Enke, Devin Funchess, Chris Gardocki, Sam Havrilak, Steve Ishmael, Lamar McHan, Philip Rivers, Hunter Smith, Tevaun Smith, Griff Whalen (14)

18

Eugene Benhart, Ben Bronson, Cotton Davidson, Dick Flowers, Dick Horn, Nate Jacquet, Gary Kerkorian, Peyton Manning, Browning Nagle, Bobby Olive, Mike Pagel RETIRED FOR PEYTON MANNING (11)



Cotton Davidson, Jack DelBello, John Unitas RETIRED FOR JOHN UNITAS (3)

- 20 Albert Bentley, Jeff Burris, Darius Butler, Milt Davis, Autry Denson, Mike Doss, Jim Harness, Bob Harrison, John Hermann, Mike Holmes, Dante Hughes, Jerry Logan, Leon Neal, Ricky Porter, *Felto Prewitt, Dean Renfro, T.J. Rushing, *Ralph Stewart, George Taliaferro, Justin Tryon, Joe Walker, Jackie Wallace, Joe Washington, Jordan Wilkins (24)
- 21 Jalil Brown, Walter Bryan, Cotton Davidson, Vontae Davis, Art DeCarlo, Shaun Draughn, Walt Harris, Nyheim Hines, John Holt, Tom Keane, Justin King, Brian Lattimore, Paul Miranda, Mustafah Muhammad, Dick Nyers, *Mike Phillips, George Radachowsky, Bob Sanders, Thomas Smith, Kevin Thomas, Aundra Thompson, Billy Vessels, Rick Volk, Lamont Warren, Will White, Kevin Williams, Teddy Williams (27)



*Herb Coleman, *Elbert Corley, *Don Nolander, *Alonzo Tillman, *Joel Williams, Buddy Young RETIRED FOR BUDDY YOUNG (6)

23 Kenny Daniel, Vontae Davis, Art DeCarlo, Keith Elias, Frank Gore, Leonard Humphries, Tim Jennings, Anthony Johnson, Terrance Johnson, Jack Maitland, Dedric Mathis, Don McCauley, Alvin Moore, Kenny Moore II, James Mungro, Bruce Plummer, Loucheiz Purifoy, Carl Taseff, Al Afalava (19)



Larry Coutre, *Dick Handley, Lenny Moore, Dick Young RETIRED FOR LENNY MOORE (4)

- 25 Larry Asante, Robert Blackmon, Tom Bleick, Jalil Brown, John Call, Tony Carter, Michael Coe, Tom Curtis, Nesby Glasgow, Nick Harper, Alex Hawkins, Cornell Holloway, Ronald Humphrey, Marlon Mack, Ray Oldham, Jerraud Powers, Chris Rainey, Patrick Robinson, Don Shula, Bob White (20)
- 26 Kim Anderson, Waine Bacon, Pat Ballage, Vick Ballard, Tony Blevins, Dewell Brewer, Rodregis Brooks, Clayton Geathers, David Gibson, Alan Grant, Carlton Gray, Wendell Harris, Kelvin Hayden, Jermale Hines, Delano Howell, Dion Lewis, KeLenny Lyles, Dedric Mathis, Prince Miller, Ed Mioduszewski, Lydell Mitchell, Mewelde Moore, Preston Pearson, Shaun Prater, Mike Sommer, Craig Swoope, Morgan Trent, Royce Womble, Rock Ya-Sin (29)
- 27 Lance Ball, Rico Clark, Preston Davis, Curtis Dickey, Hubert Ginn, Josh Gordy, Clif Groce, Winston Guy, Nate Hairston, Darryl Hemphill, Von Hutchins, Tim Jennings, Jacob Lacey, Tom Matte, David Macklin, Arnold Mickens, Henry Moore, R.C. Owens, Ray Perkins, Thomas Randolph, Xavier Rhodes, Howard Stevens, Keith Taylor, Terry Wright (24)



- 28 Idrees Bashir, Briean Boddy-Calhoun, Stevie Brown, Lee Davis, Marshall Faulk, Cleveland Franklin, Perry Griggs, Dwight Harrison, Marlin Jackson, *Joe Kodba, Mike Lush, *Len McCormick, Bo Metcalf, Chuckie Miller, Chris Milton, *Bob Nelson, Jimmy Orr, Howard Satterwhite, Cotton Speyrer, Jonathan Taylor, Jordan Todman, Greg Toler, Ed Toner, Payton Williams, Tito Wooten, Tom Zbikowski (26)
- 29 Mike Adams, Joseph Addai, Don Alley, "Bill Baumgartner, Jason Belser, "Jim Castiglia, "Herb Coleman, Eric Dickerson, Jitter Fields, Ben Garry, Brian Herosian, Dwight Hicks, Malik Hooker, Robert Hughes, Joseph Jefferson, Marshall Johnson, Mark Kafentzis (17)
- 30 Larry Anderson, Melvin Carver, David Caldwll, Joe Cribbs, Clifton Dawson, DeDe Dorsey, Justin Forsett, Willie Franklin, *Bill Garrett, Ron Gardin, Lennox Gordon, Derwin Gray, Marshay Green, Alvin Haymond, John Huzvar, LaRon Landry, Rashaan Melvin, *Earl Murray, Doug Nettles, George Odum, Hubert Oliver, Dominic Rhodes, D'Joun Smith, Shyrone Stith, Donald Strickland, Bake Turner, Abu Wilson, *Frank Yokas (28)
- 31 Michael Ball, *Dick Barwegan, Dick Bielski, Donald Brown, Jalil Brown, Kory Chapman, Leonard Coleman, Antonio Cromartie, Cliff Crosby, Zachary Dixon, Perry Lee Dunn, Mike Echols, Derrick Frazier, *Luke Higgins, Harry Hugasian, Jimmy Lesane, Robbie Martin, Dewey McDonald, Chuck McMillan, Buck McPhail, Mustafah Muhammad, Nelson Munsey, Billy Pricer, Keiwan Ratliff, Burrell Shields, Steve Stonebreaker, Duke Williams, Quincy Wilson, Tavon Wilson, Dick Young (30)
- 32 Colt Anderson, *Sisto Averno, *Warren Beson, Julian Blackmon, Ken Clark, Jalen Collins, Nate Craddock, Zack Crockett, Mike Curtis, Darren Evans, T.J. Green, Mike Hart, *Luke Higgins, Edgerrin James, Joe Don Looney, Arthur Maulet, Randy McWillan, Robert O'Neal, *Jack Simmons, Mark Smolinski, Cassius Vaughn (21)
- 33 Abdul-Karim al-Jabbar, Ashley Ambrose, Vick Ballard, Melvin Bullitt, Ibraheim Campbell, *Ken Cooper, Curtis Dickey, *Ed Grain, Clif Groce, Randy Hall, Craig Heyward, Eddie Hinton, Bryant Jones, Tony Lorick, Dwight Lowery, Dominic Rhodes, Robert Turbin, Jonathan Williams, *George Zorich (19)

- 34 Bob Baldwin, Ray Buchanan, Delone Carter, Terry Cole, Jeff Delaney, Jason Doering, Josh Ferguson, Matt Jones, "Ed King, Ron Lee, "Vic Marino, Leeland McElroy, Jeremy McNichols, Mike Mitchell, Monty Montgomery, Tom Nowatzke, Bruce Perkins, Joe Perry, Trent Richardson, Josh Robinson, Isaiah Rodgers, T.J. Rushing, George Wonsley, Rock Ya-Sin (24)
- 35 Alan Ameche, Ran Carthon, Conrad Clarks, Rodney Culver, Akeem Davis, Ted Davis, Pierre Desir, Glenn Doughty, Jim Duncan, *Barry French, Ken Hamlin, Steven Hall, Joe Lefeged, J.W. Lockett, Darryl Morris, Dwayne O'Steen, Roosevelt Potts, Tate Randle, Keiwan Ratliff, Chad Simpson, Tremon Smith, Josh Thomas, Ricky Williams (23)
- 36 Don Anderson, John Andrews, John Baylor, Barry Brown, Norm Bulaich, Jim Finn, Don Hardeman, Daniel Herron, Deji Karim, Kenton Keith, Tom Lopienski, Chris McLemore, Corey Moore, Bill Pellington, Dexter Reid, Chris Rucker, Zollie Toth, Damon Watts (18)
- 37 Ocie Austin, Chuck Banks, Chad Cota, Chris Goode, "George Groves, D.J. Killings, Brandon King, "Augie Lio, Anthony Madison, Mewelde Moore, Joe Orduna, Reggie Pinkney, Lenzy Pipkins, Mike Richardson, "John Schweder, Zurlon Tipton, Eric Vance, D.J. White, J.J. Wilcox, Frankie Williams, Kerwynn Williams, Khari Willis, Anthony Young [23]
- 38 Sergio Brown, T.J. Carrie, Eugene Daniel, *Luke Higgins, John Huzvar, Charles James II, *Al Klug, Ryan Lewis, Christine Michael, Mike Newton, Bill Olds, Tyrone Poole, Dominic Bhodes, Gerome Sapp, Tyler Varga, Johnnie Wright (16)
- 39 Cornelius Brown, John Covington, Josh Ferguson, Anthony Floyd, Brandon Foster, Hubert Ginn, Tay Glover-Wright, Stanley Havili, Victor Jackson, Richard Jones, Emmanuel McDaniel, Mike Prior, Paul Shields, Marvin Sims, Detron Smith, Marvell Tell III, Jonathan Williams, Newton Williams (18)
- 40 Darius Anderson, Pat Ballage, Bobby Boyd, Tom Kalmanir, Bruce Laird, Bob Leberman, Brian Leigeb, Jack Maitland, Ronald Martin, Ray McElroy, Chris Milton, Sheldon Price, Wilson Schwenk, Jamie Silva, Eric Smedley, Jesse Thomas, John L. Williams, Trey Williams, Vaughn Williams, Terry Wright (20)
- 41 Antoine Bethea, Cory Bird, Matthias Farley, Farrod Green, Jim Harness, *Al Klug, Tom Matte, Eric Patterson, John Simmons, Jack Simpson, Avatus Stone, Jesse Thomas (12)

- 42 Gordon Brown, Brannon Condren, Jason David, Jerome Felton, Clayton Geathers, Nick Graham, George Harold, Derrick Hatchett, Tommy James, Keith Lee, Corey Lynch, Ric Mathias, Tom Maxwell, Dave McCloughan, Rolan Milligan, Kenny Moore II, Lloyd Mumphord, Charlie Pittman, Roosevelt Potts, Detron Smith, Willie Tullis, Raymond Walls (22)
- 43 Brian Allen, Chris Carter, Tashard Choice, Aaron Francisco, Matt Giordano, Scott Greene, Lonnie Hepburn, Vance Joseph, Ed Kovac, Harold Lewis, Lenny Lyles, Kevin McDougal, Frank Middleton, Anthony Parker, Jim Perryman, Tim Rudnick, Norm Thompson, Ross Travis (18)
- 44 Gerald Allen, *Lee Artoe, Lyle Blackwood, Ahmad Bradshaw, Maurice Carthon, Dallas Clark, Zaire Franklin, Owen Gill, *George Hekkers, Steve Henry, Chris Hetherington, Darick Holmes, Sid Justin, Rex Kern, Tim Manoa, Antonio Morrison, Roland Moss, Wes Ours, Bert Rechichar, John Sample, *Al Sidorik, Ed Toner, Kendall Williams, Warren Williams (24)
- 45 James Burroughs, *Don Colo, Craig Curry, Carey Davis, L.G. Dupre, *Ed Grain, De'von Hall, Tim Hauck, Ryan Hewitt, Jerry Hill, Ivy Joe Hunter, Henry Krieger-Coble, Luke Lawton, Matt Overton, Mike Siani, Tommy Sims, E.J. Speed, Tony Stargell, Jason Vander Laan (19)
- 46 Kantroy Barber, Colin Cloherty, Leonard Dunlap, Dominique Jones, *Mike Kasap, Luke Rhodes, Bryant Salter, *Jim Spruill, George Streeter, Spencer Thomas, Marco Tongue, Charles Washington, Jim Welch, Vince Workman (14)
- 47 Billy Austin, Tim Baylor, *Peter Berezny, Larry Braziel, Dextor Clinkscale, Leonard Coleman, Jerome Collins, Darrell Daniels, Bob Felts, Gary Glick, Jermaine Hampton, *Jon Jenkins, Ryan Mahaffey, Jim Martin, Freddie Robinson, Gijon Robinson, John Sample, Weslye Saunders, Charlie Stukes, Shakial Taylor, Ben Utecht, Clive Walford (22)
- 48 Mark Bell, Bob Clemens, Larry Conjar, Donnie Dee, Roosevelt Leaks, *John Mellus, Dan Moore, Deiontrez Mount, Don Nottingham, Darnell Sankey, Justin Snow (11)
- 49 Matthew Adams, Jason Burleson, Joe Dean Davenport, Najeh Davenport, *Art Donovan, Chris Gronkowski, Amarlo Herrera, Mike Jones, David Lee, Mike McCloskey, Pete Mitchell, *Steve Nemeth, Cliff Odom, *George Perpich, Josh Perry, James Pruitt, *Al Sidorik, David Tate (18)



- 50 Elijah Alexander, Trevor Bates, Duane Bickett, Forrest Blue, Rocky Boiman, Bill Curry, Brad Ecklund, Grant Feasel, Joe Federspiel, Jerrell Freeman, Joe Harris, Justin Houston, Deon King, Larry Moore, Dan Neal, Buzz Nutter, Geoff Reece, Bill Saul, David Thornton, Anthony Walker, Philip Wheeler (21)
- 51 Pat Angerer, Trev Alberts, Chip Banks, Tony Bertuca, Jeff Brady, *Lamar Davis, Greg Favors, Gilbert Gardner, Phillip Glover, Bob Grant, Kevin Hancock, Ricky Jones, Bill Laskey, Sio Moore, Mike Morton, Henoc Muamba, Eric Naposki, Calvin O'Neal, Bob Ontko, Mike Ozdowski, Ron Rogers, *Paul Salata, Jordan Senn, John Simon, Mike Strofolino, Ratcliff Thomas, Mike Varty, Scott Von der Ahe, Jihad Ward, Victor Worsley, Dave Yohn (31)
- 52 Ben Banogu, Greg Bracelin, Ricky Chatman, Buster Davis, A.J. Edds, Randy Edmunds, Cody Glenn, Najee Goode, Lee Gross, Ramon Guzman, D'Owell Jackson, "Ralph Jones, Mike Kaczmarek, Tom MacLeod, Barkevious Mingo, Steve Morrison, Dan Murray, Robbie Nichols, "Bob Nowaskey, Mike Peterson, Scott Radecic, George Radosevich, Brian Ratigan, Kelvin Sheppard, Ed Smith, Dick Szymanski, Keyon Whiteside (27)
- 53 Brandon Archer, Michael Barber, Tom Beutler, Sammie Burroughs, Paul Butcher, Chris Carter, Kavell Conner, Ray Donaldson, "Arthur Fletcher, Dennis Gaubatz, Edwin Jackson, Steve Justice, Darius Leonard, "Elmer Madar, Butch Maples, Keith O'Neil, "Art Spinney, Marcus Washington, Stan White, "Windell Williams (20)
- 54 Phillip Armour, Bill Benjamin, Zac Diles, Tom Goode, Mario Harvey, Jeff Herrod, Fred Hoaglin, Andrew Jackson, *Bob Jensen, Freddy Keiaho, *Floyd Konetsky, *Bill Leonard, David Parry, *Oliver Poole, Butch Riley, Sanders Shiver, Ahmad Thomas, Donnel Thompson, Nate Tripplett, Anthony Walker, Stan White (21)
- 55 Jackie Burkett, Victor Butler, John Campbell, Quentin Coryatt, Dan Dickel, Johnathan Goddard, Sean Harris, Mario Harvey, Justin Hickman, Nate Irving, Barry Krauss, Cassius Marsh, "Gil Meyer, Sio Moore, Skai Moore, "John North, Stu O'Dell, Shaun Phillips, Kendyll Pope, Ron Porter, Leo Sanford, Clint Session, Ernie Sims, Sean Spence, Ratcliff Thomas (25)

- 56 Daniel Adongo, Akeem Ayers, Tony Bennett, *Hal Crisler, Jermaine Grace, Ed Grimsley, Tjyuan Hagler, Dwight Hollier, LaMonte Hunley, Brian Jones, Scott Lutrus, Vernon Maxwell, Ray May, Quenton Nelson, Tupe Peko, Ryan Phillips, Spencer Reid, Danny Rhodes, Andre Royal, *Sig Sigurdson, Ed Simonini, *Joe Smith, Fredd Young (23)
- 57 Dave Ahrens, "Hub Bechtol, Kevin Bentley, Bertrand Berry, Jon Bostic, Jerry Brown, Brian Bulluck, Dylan Gandy, Dallas Hickman, Mike Humiston, Devon McDonald, Josh McNary, Ken Mendenhall, Adrian Moten, Jim Nelson, "Bob Oristaglio, Pat Snyder, Kemoko Turay, Ronnie Washington, Phil Yeboah-Kodie (20)
- 58 Tarell Basham, Gary Brackett, Mark Cannon, Trent Cole, Cedric Figaro, Moise Fokou, Steve Hathaway, Steve Heimkreiter, June James, Jay Leeuwenburg, Orlando Lowry, Derrel Luce, Ed Mooney, Bobby Okereke, Glen Redd, Glen Sanders, Andy Studebaker, Matt Vanderbeek, Steve Zabel (19)
- 59 Rufus Alexander, *Lamar Blount, Stan Cherry, Jim Cheyunski, Jeremiah George, *Gorham Getchell, Jordan Glasgow, Stephen Grant, Rob Holmberg, Ramon Humber, Matt Jaworski, Cam Johnson, Jason Johnson, Cato June, *Jim Landrigan, Kurt Larson, Orlando Lowry, *Jim Owens, Carroll Phillips, Brad Saar, Andy Studebaker, Mike Woods (22)
- 60 Sisto Averno, Ron Baker, Marik Boggs, Jeff Charleston, Jake Eldrenkamp, Joe Iorio, Jason Johnson, Lance Louis, Dan McQuaid, Gary Padjen, Gene Pepper, George Preas, Jim Raiff, Dave Simonson, Bradley Sowell, Kurt Vollers, George Wright (17)
- 61 Don Bailey, Dick Barwegan, Josh Chapman, Anthony Fabiano, Wiley Feagin, Marshame Graves, Trevor Hutton, Cornelius Johnson, Lou Kirouac, Dan Klecko, Tony McCoy, Rob Murphy, Jack Patera, Jeris Pendleton, Robert Pratt, Adam Redmond, Jamey Richard, Zeke Smith, J'Marcus Webb (19)
- 62 George Achica, Alex Agase, Brian Baldinger, Le 'Raven Clark, Jeff Criswell, "Armand Cure, Khaled Holmes, Ken Huff, Ellis Johnson, Palmer Pyle, Glenn Ressler, A.O. Shipley, Don Thorp (13)
- 63 Josh Andrews, Mike Barnes, Brian Blados, Austin Blythe, Norman Davis, *John Galvin, Nat Hudson, Mark Kirchner, Steve Knight, Kirk Lowdermilk, Danny Pinter, Gerry Raymond, Jeff Saturday, A.O. Shipley, Art Spinney, *Y.A. Tittle, Isaiah Williams (17)

- 64 *George Blanda, Larry Chester, Dillon Day, Rick DeMulling, *Frank Flichock, Mark Glowinski, Bill Kirchiro, Trevor Matich, Marv Matuszak, Jamon Meredith, Garin Patrick, Kelcy Quarles, Samson Satele, Bo Schobel, *Wilson Schwenk, Ed Sharkey, John Shinners, Darin Shoulders, David Taylor, Fred Thurston, Ben Utt, Doug Widell, Sid Williams (23)
- 65 Thomas Austin, Jim Bailey, Joey Banes, Tyreek Burwell, Ellis Gardner, Frank Giannetti, Kellen Heard, Glenn Hyde, Bill Koman, Ron Kostelnik, Ryan Lilja, Eric Mahlum, Carl Mauck, Jack McClendon, Jim Merritts, Brandon Miller, Jimmy Moore, Steve Myhra, Joel Patten, Dave Pear, Bill Pellington, Kristjan Sokoli, Jared Veldheer, Patrick Venzke, Bill Windhauer (25)
- 66 Emie Cheatham, Eugene Chung, Elmer Collett, Chris Conlin, Kyle DeVan, Trai Essex, Chris Foote, Clifton Geathers, Steve Hardin, Bill Lange, Greg Marshall, *Charles O'Rourke, Charley Robinson, *John Schweder, Don Shinnick, Ian Silberman, Ron Solt, Donald Thomas (18)
- 67 Evan Boehm, Roger Caron, *Ernie Case, Jim Colvin, Doug Eggers, Stan Eisenhooth, Dan Grimm, Lawrence Guy, Thomas Houchin, Lynn Larson, Jack Linn, Monte Lee, Jason Mathews, Andrew McDonald, T.Y. McGill, Dale Memmelaar, Tom Myslinski, Hans Olsen, Ron Plantz, Mike Tepper, Arland Thompson, Tony Ugoh, *Sam Vacanti, Bob Van Duyne, Jeremy Vujnovich, Will Wolford (26)
- 68 Willie Broughton, *Adrian Burk, Milt Carthens, Eric Foster, Jeff Hart, Joey Hunt, Kyle Kalis, Josh Mallard, Dennis Nelson, Garin Patrick, John Ray, Caraun Reid, Tom Ricketts, Alex Sandusky, Matt Slauson, Jason Stewart, Martin Tevaseu, Pat Tomberlin, Casey Wiegmann (19)
- 69 Sid Abramowitz, Deyshawn Bond, Randy Dixon, Ben Gilbert, John Gill, Wade Griffin, Will Holden, Winston Justice, Jim Newton, Quinn Ojinnaka, Pete Pierson, Hugh Thomton, Matt Ulrich, Leo Wisniewski (14)



Art Donovan RETIRED FOR ART DONOVAN (1)

71 Jon Blackman, Kevin Call, *Spiro Dellerba, Ryan Diem, Denzelle Good, Xavier Nixon, Mike Ozdowski, Gery Palmer, Ted Peterson, Glenn Robinson, Dan Sullivan, Kipp Vickers, Henry Waechter, Jamie Wilson, *John Wright (15)



- 72 Karl Baldischwiler, Shane Bonham, Vincent Burns, Kevin Call, Fred Cook, Pat Cunningham, Byron Darby, Steve Durham, Mike Fultz, Jonotthan Harrison, Brandon Hicks, Corey Hilliard, Garry Howe, *Vito Kissell, Joe Lewis, Jeff Linkenbach, Jack Little, Larry Moore, Luke Owens, Mike Person, George Radosevich, Tim Ridder, Braden Smith, Mark Vander Poel, Bob Vogel, Derek West (26)
- 73 Richard Amman, Sam Ball, *Hardy Brown, Joe Campanella, Cleveland Crosby, Ron Femandes, Rusty Ganas, Ed George, Tom Gilburg, Joe Haeg, Joe Klecko, Steve Knight, Adam Meadows, *Bus Mertes, Zefross Moss, Seth Olsen, Kelcy Quarles, Jake Scott, Lebron Shields, Jamie Thomas, J'Marcus Webb, Steve Wright (22)
- 74 Sid Abramowitz, Bob Brotzki, Roger Caron, Anthony Castonzo, Tom Drougas, Chris Gambol, Joaquin Gonzalez, *Rex Grossman, Ken Jackson, Waverly Jackson, Charlie Johnson, Jason Mathews, Ken Novak, Dave Rowe, Bill Schultz, Steve Sciullo, Billy Ray Smith, Steve Williams, George Wright (19)
- 75 Troy Auzenne, Jim Colvin, Terry Crouch, Cecil Gray, Chaz Green, Geneo Grissom, Shawn Harper, Chris Hinton, Chuck Hinton, George Kunz, Gino Marchetti, Ron Mattes, Mike McGlynn, Jack Mewhort, Irv Pankey, James Parrish, Guy Reese, Joe Schmiesing, Mark Thomas, Michael Toudouze, Larry Tripplett, Mark Vander Poel, John Williams (23)
- 76 Sam Clancy, Carl Davis, Joe Ehrmann, Dan Federkeil, Makoa Freitas, Marcus Jackson, *Harry Jagade, Anthony Johnson, Don Joyce, Gene Lipscomb, Steve McKinney, Fred Miller, Jim Mills, Kyle Peko, Gerald Petersen, Joe Reitz, Jerome Sally, *Frank Sinkwich, *Jim Spavital, Taylor Stallworth, Tom Tabor, Jim Winkler (22)
- 77
- *George Buksar, *Spiro Dellerba, Tom Finnen, *Lucien Gambino, Jim Parker, *Ivan Trebotich RETIRED FOR JIM PARKER (6)
- 78 *Ernie Blandin, *Leon Campbell, Gosder Cherilus, Dick Chorovich, John Diehl, John Dutton, Tim Foley, Tarik Glenn, Jon Hand, Tony Hills, Ryan Kelly, Ray Krouse, Greg Murtha, Steve Parker, Mike Pollak, Simeon Rice, Bubba Smith, Don Thorp (18)

- 79 Justin Anderson, Eli Ankou, Harvey Armstrong, Jim Bailey, Raheem Brock, Andy Ekern, Steve Emtman, Tom Feamster, Greg Fields, Shawn Heffern, Todd Herremans, Bernard Holsey, Ben Ijalana, Greg Johnson, Tony Mandarich, Lindsey Mason, Lou Michaels, Bob Myers, Don Morrison, Bubba Paris, Sherman Plunkett, John Sinnot, Joe Staysniak, Randy Van Divier, Jim Winkler (25)
- 80 Devin Aromashodu, Aaron Bailey, Jack Bighead, Monte Brethauer, Bill Brooks, Steve Bryant, Trey Burton, Ray Butler, Gail Cogdill, Aaron Cox, Joe Dean Davenport, Coby Fleener, *Aubrey Fowler, Ben Hartsock, Marshall Johnson, *Wayne Kingery, *Achille Maggioli, Mike McNeil, Andy Nelson, Ricky Nichols, Dick Nyers, Jim O'Brien, Jamie Petrowski, Chester Rogers, Ollie Smith, Terrence Wilkins (26)
- 81 Kris Adams, Mo Alie-Cox, Charles Arbuckle, Hank Baskett, Pat Beach, Ordell Braase, Roger Carr, Brody Eldridge, Carlos Etheredge, Bryan Fletcher, Bernie Flowers, Darrius Heyward-Bey, Krishawn Hogan, Andre Johnson, Joe Jones, *Jake Leicht, Thomas McLemore, *Rudy Mobley, *Chet Mutryn, Billy Newsome, Marcus Pollard, Art Spinney, Devin Street, Dave Young (24)



Raymond Berry, Dan Edwards, *Billy Hillenbrand, *Billy Stone RETIRED FOR RAYMOND BERRY (4)

- 83 Dwayne Allen, Mack Alston, Bradford Banta, *Bob Cowan, Roy Hall, Greg Hawthorne, Ted Hendricks, Anthony Hill, Trevor Insley, Qadry Ismail, Marcus Johnson, Don Joyce, Josh Keur, Greg LaFleur, Bob Langas, Ron Mayo, *Gino Mazzanti, Keli McGregor, Barney Poole, Tim Sherwin, Billy Ray Smith, Brandon Stokley, Andy Stynchula, *John Sylvester, *Ray Terrell, Don Thompson, Clarence Verdin, Mark Walczak (28)
- 84 Flipper Anderson, Shannon Baker, Tim Berra, Mark Boyer, Randy Burke, Jack Doyle, E.G. Green, Drew Haddad, Jessie Hester, Mark Jackson, Kelley Johnson, Tom Mitchell, Jim Mutscheller, Victor Oatis, *Bob Perina, Neal Petties, Brad Pyatt, *Ralph Ruthstrom, Scott Slutzker, Holden Smith, John Standeford, Jacob Tamme, Mark Walczak, Elmer Wingate, Jim Winkler (25)

- 85 *John Black, Matt Bouza, Chase Coffman, Ed Cooke, Ken Dilger, Eric Ebron, Mel Embree, Pierre Garcon, Roy Hilton, Darvell Huffmann, Tim Kearse, Jimmie Kennedy, Reggie Langhorne, Ron LaPointe, Dee Mackey, Aaron Moorehead, Dezmon Patmon, *Bob Pfohl, Bob Raba, David Reed, Andre Rison, Mike Roberg, Weslye Saunders, David Shula, Stacey Simmons, *Frank Spaniel, Floyd Turner, Clarence Weathers, Jermaine Wiggins, Brandon Williams (30)
- 86 Roy Banks, Deion Branch, Monte Brethauer, Justice Cunningham, Hale Hentges, Dontrelle Inman, Matt Lengel, *Bob Livingstone, Sammie Martin, Reese McCall, Eddie Miller, Kyle Miller, Stanley Morgan, Walter Murray, Jerome Pathon, James Pruitt, Tom Santi, Freddie Scott, Dave Sherer, Phil Smith, Brian Stablein, Erik Swoope, Reggie Thornton, Noah Togiai, Ben Utecht, Troy Walters, Oliver Williams, Butch Wilson, Dave Young (29)
- 87 Elmer Bailey, Mark Bellini, Matt Bouza, Wayne Capers, Raymond Chester, James Coley, Lloyd Colteryahn, Sean Dawkins, Lake Dawson, Brian DeRoo, Titus Dixon, "Byron Gillory, James Harbour, Roy Jefferson, Aubrey Linne, James Noble, Chad Plummer, Tracy Porter, "Herb Rich, Jerry Richardson, Willie Richardson, Eugene Riley, Andre Rison, Torrance Small, *John Vardian, Reggie Wayne, *Herman Wedemeyer [27]
- 88 John Andrews, John Brandes, Monte Brethauer, Kerry Cash, *Albin Collins, *Andy Dudish, Ken Gregory, Marvin Harrison, Bernard Henry, Keith Lester, John Mackey, Robbie Martin, *Lew Mayne, Stanley Morgan, John Mosier, Bob Mrosko, Herb Orvis, *Paul Page, Ricky Thompson, Floyd Turner (20)



*Everett Faunce, *Lucien Gambino, *Bob Kelly, Gino Marchetti, Elmer Wingate, *Ernie Zalejski RETIRED FOR GINO MARCHETTI (6)

90 Mel Agee, Jamaal Anderson, Mark Bell, Steve Emtman, John Haines, Ezra Johnson, Gary Don Johnson, Dan Klecko, Jim Krahl, Kendall Langford, Steve Martin, Sean McNanie, Daniel Muir, Gary Padjen, Montae Reagor, Cory Redding, Grover Stewart, Hosea Taylor, Mark Thomas, Jeff Zgonina (20)



- 91 Trevon Coley, Shane Curry, Sheldon Day, Anthony Green, Antony Jordan, Ricardo Mathews, Jonathan Newsome, Chukie Nwokorie, Roger Remo, Hassan Ridgeway, Byron Smith, Josh Thomas (12)
- 92 Chad Bratzke, Kameron Cline, Mike Fultz, Marcus Howard, Jerry Hughes, Margus Hunt, James Hunter, Ed Johnson, Dan Klecko, Mike Labinjo, Jeff Leiding, Curt Maggitt, Anthony McFarland, Steve Morrison, Carl Powell, Thomas Sims, Tony Walker, Bjoern Werner, Brad White, Daryl Wilkerson (20)
- 93 Lionel Barnes, Jason Chorak, Dwight Freeney, Ralph Jarvis, Freddie Joe Nunn, Cliff Odom, Jabaal Sheard, Harry Stanback, Erik Walden, Rob Windsor (10)
- 94 Gary Baldinger, Ervin Baldwin, Jeff Faulkner, Nate Hobgood-Chittick, Montori Hughes, Fletcher Jenkins, Curtis Johnson, Scott Kellar, Zach Kerr, Tyquan Lewis, Joey Mbu, Tony McCoy, Rob Morris, Drake Nevis, Marquise Thomas, Scott Virkus (16)
- 95 Ernie Barnes, Mitchell Benson, Ron'Dell Carter, Travis Davis, Lavar Edwards, Bob Hamm, Johnathan Hankins, Montori Hughes, Skip McClendon, Fili Moala, Earl Okine, David Pugh, Darrell Reid, Chris Scott, Mike Wells, Bernard Whittington (15)
- 96 Henry Anderson, Denico Autry, Tyler Brayton, Josh Chapman, Steven Conley, Keyunta Dawson, Richard Dent, Bill Elko, Johnathan Goddard, Shawn King, Quintus McDonald, Willis Peguese, Dave Simmons, Don Thorp, Van Tuinei, Josh Williams, Trevor Wilmot, Blaise Winter (18)
- 97 Mario Addison, O'Brien Alston, Quentin Ballard, Cornelius Bennett, James Cannida, Antonio Dixon, Aubrayo Franklin, Art Jones, Frank Mattiace, Al-Quadin Muhammad, Dan Muir, Christian Peter, Quinn Pitcock, Scott Radecic, Nick Rogers, Kendel Shello, Corey Simon, Jamaal Westerman, Keith Wright (19)
- 98 Johnie Cooks, Dan Footman, Robert Mathis, Tony Siragusa, Sam Sword (5)
- 99 Michael Brandon, DeForest Buckner, Al Fontenot, Justin Houston, Ricky Jean Francois, Antonio Johnson, Ed Johnson, Ryan LaCasse, T.Y. McGill, Al Noga, Mike Pelton, LaJuan Ramsey, Brad Scioli, Lance Teichelman, Donnell Thompson, Jonathan Welsh, Billy Winn, Al Woods (18)



COLTS DRAFT HISTORY

COLTS FIRST ROUND DRAFT CHOICES

1953-Billy Vessels, HB, Oklahoma 1954-Cotton Davidson, QB, Baylor

1955-George Shaw, QB, Oregon (bonus) Alan Ameche, FB, Wisconsin

1956-Lenny Moore, HB, Penn State 1957-Jim Parker, T, Ohio State

1958-Lenny Lyles, HB, Louisville

1959-Jackie Burkett, C-LB, Auburn 1960-Ron Mix, T, Southern Cal

1961-Tom Matte, HB, Ohio State 1962-Wendell Harris, HB, LSU

1963-Bob Vogel, T, Ohio State 1964-Mary Woodson, HB, Indiana

1965-Mike Curtis, FB-LB, Duke

1966-Sam Ball, T, Kentucky 1967-Bubba Smith, T, Michigan State

Jim Detwiler, HB, Michigan 1968-John Williams, G, Minnesota

1969-Eddie Hinton, FL, Oklahoma 1970-Norm Bulaich, RB, TCU

1971-Don McCauley, RB, N. Carolina Leonard Dunlap, DB, N. Texas St.

1972-Tom Drougas, T. Oregon 1973-Bert Jones, QB, LSU

Joe Ehrmann, DT, Syracuse 1974-John Dutton, DE, Nebraska Roger Carr, WR, Louisiana Tech 1975-Ken Huff, G. North Carolina 1976-Ken Novak, DT, Purdue 1977-Randy Burke, WR, Kentucky 1978-Reese McCall, TE, Auburn

1979-Barry Krauss, LB, Alabama 1980-Curtis Dickey, RB, Texas A&M

Derrick Hatchett, CB, Texas 1981-Randy McMillan, RB, Pittsburgh Donnell Thompson, DE, N. Carolina

1982-Johnie Cooks, LB, Mississippi St. Art Schlichter, QB, Ohio State

1983-John Elway, QB, Stanford 1984-Leonard Coleman, CB, Vanderbilt Ron Solt, G, Maryland

1985-Duane Bickett, LB, Southern Cal 1986-Jon Hand, DE, Alabama

1987-Cornelius Bennett, LB, Alabama 1988-No Selection

1989-Andre Rison, WR, Michigan State 1990-Jeff George, QB, Illinois

1991-No Selection

1992-Steve Emtman, DT. Washington Quentin Coryatt, LB, Texas A&M 1993-Sean Dawkins, WR, California 1994-Marshall Faulk, RB, San Diego St.

Trev Alberts, LB, Nebraska 1995-Ellis Johnson, DE/T, Florida 1996-Marvin Harrison, WR. Syrcause 1997-Tarik Glenn, T, California

1998-Peyton Manning, QB, Tennessee 1999-Edgerrin James, RB, Miami 2000-Rob Morris, LB, Brigham Young

2001-Reggie Wayne, WR, Miami 2002-Dwight Freeney, DE, Syracuse

2003-Dallas Clark, TE, Iowa 2004-No Selection

2005-Marlin Jackson, CB, Michigan 2006-Joseph Addai, RB, LSU

2007-Anthony Gonzalez, WR, Ohio State 2008-No Selection

2009-Donald Brown, RB, Connecticut 2010-Jerry Hughes, DE, Texas Christian 2011-Anthony Castonzo, T, Boston College

2012-Andrew Luck, QB, Stanford 2013-Bjoern Werner, OLB, Florida State 2014-No Selection

2015-Phillip Dorsett, WR, Miami 2016-Ryan Kelly, C, Alabama

2017-Malik Hooker, S. Ohio State 2018-Quenton Nelson, G. Notre Dame

2019-No Selection 2020-No Selection

2021-Kwity Pave, DE, Michigan

COLTS DRAFT SELECTIONS BY YEAR

1947

SPECIAL - Arnold Tucker, B, West Point; Ernie Case, B, UCLA

REGULAR

- 1. Elmer Madar, E, Michigan
- Hubert Bechtol, E, Texas
- Tommy Mont, B. Maryland
- Weldon Humble, G, Rice
- Russ Deal, T, Indiana Don Malmberg, T, UCLA
- Vic Schwall, B, Northwestern
- Howard Turner, B, North Carolina State
- 9. Franklin Hubbell, E, Tennessee
- 10. Gaston Burgeois, G, Tulane
- 11. James Brieske, C, Michigan
- 12. Rudy Mobley, B, Hardin. Simmons
- 13. Gerald Doherty, B, Delaware
- 14. Bill Baumgartner, E, Minnesota
- 15. Jim Kekeris, T, Missouri

SUPPLEMENTARY

- 16. John North, E, Vanderbilt
- 17. Jim Canady, B, Texas
- 18. Howie Brown, G, Indiana
- 19. John Sims, B, Tulane
- 20. Bert Vander Clute, G, Wesleyan
- 21. Tony Stalloni, T, Delaware
- 22. Jean Lamoure, G, Fresno State
- 23. Leo Daniels, B, Texas A&M
- 24. M. "Tex" Reilly, B, Colorado
- 25. Jim Landrigan, T, Holy Cross

1948

- Bobby Layne, B, Texas
- William Garrett, T, Mississippi State
- Earl Cook, G, SMU
- Dan Sandifer, B, LSU
- Joe Smith, E, Texas Tech Gene Ruszkowski, T. Ohio U.
- Jim Batchelor, B, East Texas State
- Rex Olson, B, Brigham Young
- Aubrey Fowler, B, Arkansas
- 10. Jack Fitch, B, North Carolina
- 11. Don Ettinger, T, Kansas
- 12. Paul Redfield, T, Colgate
- 13. Stan Magdziak, B, William & Mary
- 14. Dick Deranek, B, Indiana
- 15. Robert Norman, B, Washington & Lee
- 16. Charles Working, B, Washington & Lee
- 17. George Sparter, C, North Carolina
- 18. Rollin Prather, E. Kansas State
- 19. Norman Mosely, B, Alabama
- 20. Carmen Ragonese, B, New Hampshire 21. Bob Walker, B, Colorado Mines
- 22. Ray Borneman, B, Texas
- 23. Pete Tillman, C, Oklahoma
- 24. Robert Pfohl, B, Purdue
- 25. Lou Levanti, C, Illinois
- 26. Sam Zatkoff, E, Illinois
- 27. Harry Jagade, B. Indiana
- 28. Ben Bendrick, B, Wisconsin 29. Rex Grossman, B, Indiana
- 30. Dick Reinking, E. SMU

1949

*SECRET - Richard Harris, T, Texas Levi Jackson, B, Yale

REGULAR

- George Sims, B, Baylor
- Bob Gage, B, Clemson
- No Choice
- Ralph Kohl, T, Michigan
- Wallace Jones, E, Kentucky
- Frank Pattee, B, Kansas
- Fred Folger, B, Duke
- Bob Prymuski, T, Illinois
- 9. Everett Faunce, B, Minnesota
- 10. Kale Alexander, T, South Carolina
- 11. Paul Page, B, SMU
- 12. James Owens, E, Oklahoma 13. Warren Beson, C. Minnesota
- David Moon, B. SMU
- 15. Jon Jenkins, T. Dartmouth
- John O'Quinn, E, Wake Forest
- 17. John Clyde Geary, T, Conn. Wesleyan
- 18. Albert Sanders, T, Miss. Southern
- 19. Guy Sundheim, C, Northwestern
- 20. Mernie Lazier, B, Illinois
- 21. Harry Larche, T, Arkansas State
- 22. No Choice
- 23. No Choice
- 24. No Choice 25. Joe Grothus, G, Iowa
- 26. Byron Gillory, B, Texas
- 27. Bob Cox. E. North Carolina
- 28. Bob DeMoss, B, Purdue
- 29. George Pryor, B, Wake Forest



(43)

1950

- Adrian Burk, QB, Baylor
 Loop Campbell, B. Arkansa
- Leon Campbell, B, Arkansas
- 3. Don Colo, T, Brown
- 4. Earl Murray, G, Purdue
- 5. Jack Halliday, G, SMU
- 6. Herb Rich, B, Vanderbilt
- 7. Art Bok, B, Dayton
- 8. Dick Harris, C, Texas
- 9. Bill Bass, B, Arkansas
- 10. Errol Fry, G, Texas
- 11. Joe Romanosky, T, St. Bonaventure 12. Bill Dey, B, Dartmouth
- 13. Ray Stone, E, Texas
- 14. Mitch Smiarowski, C, St. Bonaventure
- 15. Art Spinney, E, Boston College
- 16. Dave Fisher, B, SW Louisiana
- 17. Ralph Murphy, G, Rice
- 18. Charley Schoolmaster, C, Western Mich
- 19. Bill Waddail, B, Auburn
- 20. Sheldon Dunlap, G, Cincinnati
- 21. Tom Phillips, B, Baldwin Wallace
- 22. Chip Armstrong, C, Occidental
- 23. Harry Wettlauter, E, Pennsylvania 24. Bill Petroski, T, Holy Cross
- 25. Jim Pepper, G. Syracuse
- 25. Jim Pepper, G, Syracuse
- 26. Gino Mazzanti, B, Arkansas
- Mitford Johnson, B, Baylor
 John Adcock, T, Auburn
- 29. Bob Graham, B. Pennsylvania
- 30. Tom Blake, G, Cincinnati (NY Bulldogs)

ALLOCATION

Chet Mutryn, B, Buffalo Bills Bob Livingstone, B, Buffalo Bills Albin Collins, E, Chicago Rockets Art Donovan, DT, Buffalo Bills

1953 (Pos: 1st)

- 1. Billy Vessels, HB, Oklahoma
- 2. Bernie Flowers, E, Purdue
- 3. Buck McPhail, FB, Oklahoma
- 4. Tom Catlin, C, Oklahoma
- 5. Jack Little, T, Texas A&M
- 6. Jim Sears, HB, USC
- 7. Bill Athey, G, Baylor
- 8. Jim Prewett, T, Tulsa
- 9. Bob Blair, TE, TCU
- 10. John Cole, HB, Arkansas
- 11. Gene Rossi, HB, Cincinnati
- 12. Kaye Vaughn, G, Tulsa
- 13. Bobby Moorhead, HB, Georgia Tech
- 14. Frank Continetti, G, George Wash.
- 15. Buddy Sutton, HB, Arkansas
- 16. Jim Currin, E, Dayton
- 17. George Rambour, T, Dartmouth
- 18. LeRoy Labat, HB, LSU
- 19. Bill Powell, HB, California
- 20. Pete Russo, T, Indiana
- 21. Frank Kirby, T, Bucknell
- 22. Merlin Gish, C, Kansas
- 23. Mike Houseplan, G, Tulane

- 24. Monte Brethauer, E, Oregon 25. Joe Szombathy, E, Syracuse
- 26. Scott Prescott, C, Minnesota
- 27. Ray Graves, HB, Texas A&M
- 28. Joe Sabol, HB, UCLA
- 29. Jack Alessandrini, G, Notre Dame
- 30. Tom Roche, T, Northwestern



Billy Vessels was the first draft selection of the Baltimore Colts in 1953.

1954 (Pos: 4th)

- 1. Cotton Davidson, QB, Baylor (4) 2. Larry Grigg, B, Oklahoma (15)
- 3. James Kincaid, B, South Carolina (28)
- Thomas Allman, B, West Virginia (39)
 Don Ellis, B, Texas A&M (52)
- To Cleveland for C-Tom Cosgrove
 Glenn Turner, B, Georgia Tech (76)
- 8. Dennis McCotter, G, Detroit U (87)
- Robert Adams, G, Shippensburg St.(100)
 Robert Schoonmaker, B, Missouri (111)
- 11. Robert Leberman, B, Syracuse (124) 12. Donald Chelf, T, Iowa (135)
- 13. Chuck McMillan, B, John Carroll(148)
- 14. Ordell Braase, T, S. Dakota State (159)
- Joseph D'Agostino, G, Florida (172)
 Alex Sandusky, C, Clarion St. Tchrs. (183)
- 17. Thomas Adkins, C, Kentucky (196
- 18. Richard Shinaut, B, Texas Western (207)
- 19. Charles Wenzlau, C, Miami (Oh.)(220)
- 20. Raymond Berry, E, SMU (231) 21. Robert Lade, G, Nebraska St. Tchrs. (244)
- 22. Robert Meyer, T, Ohio State (255)
- 23. Leon Hardeman, B, Georgia Tech (268)
- 24. Donald Kerlin, B, Concordia (279) 25. Pepper Rodgers, B, Georgia Tech (292)
- 26. Jesus Esparza, T, N. Mexico A&M (303)
- 27. William Sennett, C, Georgia Tech (316)
- 28. Raymond Ecstrom, C, Westminster (327) 29. Claude Taliaferro, B, Illinois (340)
- 30. Patrick Abbruzzi, B, Rhode Island (351)

1955 (Pos: 2nd)

- Bonus Pick George Shaw, QB, Oregon

 1. Alan Ameche, B, Wisconsin (2)
- Richard Szymanski, C, Notre Dame (15)
 L.G. Dupre, B, Baylor (26)
- 4A. Tom Feamster, E, Florida State (3

- 4B. Jack Patera, G, Oregon (Choice from New York)
- George Preas, G, VPI (50)
 Leo Lewis, B, Lincoln U. (Mo.) (63)
- 7. Frank McDonald, C, Miami (Fla.) (74) 8. Dale Meinert, G, Oklahoma A&M (87)
- 9A. Walter Bryan, B, Texas Tech (98)
- 9B. William Evans, G, Miami (Ohio) (103) (Choice from New York)
- 10. Jesse Arnelle, E, Penn State (111) 11. Emil Radik, B, Omaha (122)
- 12. Dick Chorovich, T, Miami (Ohio) (135) 13. Pat Abbruzzi, B, Rhode Island (146) 14. John Lee, B, Georgia Tech (159)
- 15. Gerald Peterson, T, Texas (170) 16. Dick Laswell T TCLI (183)
- 16. Dick Laswell, T, TCU (183) 17. Wesley Clark, T, Miss. Southern(194)
- 18. Charles Shepard, B, N. Texas St. (207)
- 19. James Cobb, T, Abilene Christian (218) 20. Charles Cianciola, C, Lawrence Col. (231)
- 21. Nick Manych, C, Mich. St. Normal (242) 22. Jerry Welch, B, S. Dakota State (255)
- 23. Dick McNamara, B, Minnesota (266)
- 24. Alex Esquivel, B, Mex. City Col. (279) 25. Richard Grann, T, Rhode Island (290)
- 26. Marion Minker, T, Bucknell (303)
- 27. James Locke, T, VPI (314) 28. Robert Myers, T, Ohio State (327)
 - 29. Bill Waters, T, Austin College (338)

1956 (Pos: 8th)

- 1. Lenny Moore, HB, Penn State (8)
 2. Dick Donlin, E, Hamline (20)
 3. Bob Pascal, HB, Duke (32)
- 4. B.C. Inabinet, T, Clemson (42) 5. Herb Gray, E, Texas (54) 6. Don Schmidt, HB, Texas Tech (66)
- 7. Bill Waters, T, Austin (78)
- 8. Bill Koman, G, North Carolina (90) 9. John Lewis, E, Michigan State (102) 10. Gene Scott, HB, Centre (114)
- 11. Dennis Shaw, E, North Texas St. (126) 12. Steve Myhra, G, North Dakota (138)
- 13. Jack Hill, HB, Utah State (150) 14. Ted Schwanger, HB, Tenn. Poly (162) 15. John Polzer, LB, Virginia (174)

16. Gene Hendrix, HB, Drake

17. Bill Danenhauer, E, Emporia (198) 18. Earl Looman, G, Stetson (210)

(186)

- 19. Bob Fyvie, T, Lafayette (222) 20. Bob Hill, FB, Jackson (234)
- 21. Jim Harness, HB, Mississippi State(246) 22. Pat Del Vicaro, G, Miss. Southern (258) 23. Al Stephenson, T, Idaho State (270)
- 24. Bobby Fox, HB, East Texas State (282) 25. Bradley Mills, HB, Kentucky (294)
- 26. Jim Lohr, G, Southeastern Missouri (306) 27. Herb Hartwell, HB, Virginia (318)
- 28. John Shearer, QB, Shepherd (330) 29. Jim Rusher, E, Kansas State (342)
- 30. Terry Sweeney, HB, M. Tenn. State (353)



1957 (Pos: 7th)	21. Jim Faulk, HB, Texas Christian (249) 22. Bob McKee, E, Monmouth (260)	9B. Don Perkins, HB, New Mexico (106) (From Philadelphia for B-Jimmy Carr)
1. Jim Parker, T, Ohio State (7) 2. Don Shinnick, LB, UCLA (19)	23. Phil Parslow, HB, UCLA (273) 24. Bobby Sandlin, HB, Tennessee (284)	10A. Ernest Barnes, C, (112) N. Carolina Col.
3. Luke Owens, T, Kent State (31) 4. Jackie Simpson, HB, Florida (43)	25. Jim Roundtree, HB, Florida (297)	10B. Bobby Boyd, QB, Oklahoma (119)
5. Ron Underwood, HB, Arkansas (53)	26. Bob Grimes, G, Central Michigan (308)	(From Wash. for G-Hanson Churchwell)
6. Bill Pricer, FB, Oklahoma (64)	27. George Dintiman, HB, Lock Haven (321) 28. Jim Murphy, T, (332)	11. Bob Wehking, C, Florida (130) 12. Bill Bucek, HB, Rice (143)
7. Reuben Saage, HB, Baylor (78) 8. Jack Harmon, HB, E. Oregon State (89)	East Tennessee State	13. Jim Nemeth, C, South Carolina(154)
9. Robert White, T, Otterbein (100)	29. Doug Padgett, E, Duke (345)	14. Dale Johannsen, T, (167)
10. Joe Grisham, E, Austin Peay (114)	30. Gary Lund, G, Utah State (356)	Augustana Col. 15. Larry Grantham, E, Mississippi (178)
11. Andy Nelson, QB, Memphis State (125) 12. Don Simonic, T, Tennessee Poly (136)	1959 (Pos: 12th)	16. George Boynton, HB, (191)
13. John Call, HB, Colgate (150)	1. Jackie Burkett, C, LB, Auburn (12)	E. Texas State
14. Joe Guido, HB, Youngstown (161)	2. Dave Sherer, E, SMU (24)	17. Jim Beaver, T, Florida (202) 18. Dan Sheehan, T, Chattanooga (215)
15. Hall Whitley, C, Texas A&I (172)	3. To Detroit for DE-Ray Krouse (36) 4. Zeke Smith, G-LB, Auburn (48)	19. Bill Carpenter, E, Army (226)
16A. Joe Cannavino, HB, Ohio State (184) (From Pitt. for RB-Charles Shepard)	5. Hanson Churchwell, G-LB, (60)	20. Bob Hogue, T, Shepherd (239)
16B. Ed Prelock, T, Kansas (186)	Mississippi	1061 (Book 7th)
17. Dan Wisniewski, G, Pittsburgh (197)	6. Palmer Pyle, T, Michigan State (72)	1961 (Pos: 7th) 1A. Tom Matte, HB, Ohio State
18. Jim Villa, HB, Allegheny (208) 19. Charles Froehle, T, St. John's Minn. (222)	7. Harold Lewis, HB, Houston (84) 8. Tom Coffey, HB, West Texas State (96)	1B. To San Francisco for E-Dee Mackey
20. Walt Livingston, HB, Heidelberg (233)	9. Tom Brown, G, Minnesota (108)	2. Tom Gilburg, T, Syracuse
21. Owen Mulholland, HB, Houston (244)	10. Don Stewart, E, SMU (120)	3. Jerry Hill, HB, Wyoming
22. Chet Van Atta, LB, Kansas (258) 23. Connie Baird, E, Hardin-Simmons (269)	11. Tom Stephens, HB, Syracuse (132) 12. Richard Wood, QB, Auburn (144)	4. Ken Gregory, E, Whittier 5A. Ron Osborne, T, Clemson
24. Harwood Hoeft, E, S. Dakota State (280)	13. Rudy Smith, G-T, Mississippi (156)	5B. Ed Dyas, FB, Auburn
25. Harlon Geach, T, College of Idaho (294)	14. Ferdie Burket, HB, SE Oklahoma (168)	(From Pittsburgh for DB-Bert Rechichar)
26. Joe Unitas, T, Louisville (305)	15. Ted Foret, T, Auburn (180) 16. Morris Keller, T, Clemson (192)	Don Kern, HB, VMI Ike Grimsley, HB, MIchigan State
27. Len DeMalon, LB, St. Vincent's (Pa.) (316) 28. Walt Schneiter, T, Colorado (330)	17. Leroy Bergan, T, (204)	8. Paul Terhes, QB, Bucknell
29. Bob Rasmussen, G, Minnesota (341)	South Dakota State	9. Pete Nicklas, T, Baylor
30. Bob Bailey, E, Thiel (352)	18. Opie Bandy, E-LB, Tulsa (216)	10. Bob Clemens, HB, Pitt
1958 (Pos: 10th)	19. Milton Crain, C-LB, Mississippi (228) 20. Paul Balonick, C-LB, NC State (240)	11. Ralph White, T, Bowling Green12. Dick Reynolds, T, North Carolina State
1. Leonard Lyles, HB, Louisville (10)	21. John Herrnstein, FB, Michigan (252)	13. Dallas Garber, FB, Marietta
2. Bob Stransky, HB, Colorado (23)	22. Lonny Leatherman, T, TCU (264)	14. Bob Hunt, T, SMU
3. Joe Nicely, G, West Virginia (34)	23. Bob Davis, HB, Houston (276) 24. Bob Novogratz, G-LB, Army (288)	 E.A. Sims, E, New Mexico State Tom Weisner, FB, Wisconsin
4. Les Walters, E, Penn State (47) 5A.Raymond Brown, QB-HB, (49)	25. Ed Kieffer, HB, Syracuse (300)	17. Steve Jastrzembski, E, Pittsburgh
Mississippi	26. Rene Lorio, HB, (312)	18. Wilson Allison, T, Baylor
(From Chi. Card. for DT-Tom Finnin)	Mississippi Southern 27. Thurman Terry, T, (324)	 Joe Novsek, T, Tulsa Al Kimbrough, HB, Northwestern
5B. To New York for RB-Henry Moore(57) 6. Bob Taylor, E, Vanderbilt (68)	Rice University	26. 74 Ministragii, 112, Wordi Wooteiii
7A. John Sample, HB, Maryland State(78)	28. Fred Long, FB, Iowa (336)	STATE OF THE PARTY
(From Pittsburgh for B-Dick Young)	29. Perry McGriff, E, Florida (348) 30. Blair Weese, FB, (360)	
7B. John Diehl, T, Virginia (81) 8. Floyd Peters, G, (92)	West Virginia Tech	
San Francisco State 9. Harold Bullard, FB, Lenoir-Rhyne (105)	1960 (Pos: 10th)	
10. Ray Schamber, HB, South Dakota (116)	1. Ron Mix, T, USC (10)	ENG A A SE
11. Bobby Jordan, HB, VMI (129)	2A. Don Floyd, T, TCU (23)	
12. Tommy Addison, T, South Carolina (140) 13. Jerry Richardson, E, Wofford (153)	2B. Marvin Terrell, G, Mississippi (24) (From New York for QB-George Shaw)	30
14. Ken Hall, HB-FB, Texas A&M (164)	3. Jim Welch, HB, SMU (34)	
15. Les Carney, HB, Ohio (177)	4. Gerhard Schwedes, HB, (47)	
16. Arch Matsos, G-LB, (188) Michigan State	Syracuse 5. Marvin Lasater, HB, TCU (58)	Tom Matte was the Colts first pick in the 1961 draft.
17. James Reese, QB, Minnesota (201)	6. Al Bansavage, G, USC (71)	
18. Dave Lloyd, C, Georgia (212)	7. Jerry Beabout, T, Purdue (82)	
19. Tim Murnen, G, Bowling Green (225)	8. Jim Colvin, T, Houston (95) 9A Bob Hall T Kent State (103)	

(236) 9A. Bob Hall, T, Kent State

(103)

20. Tom Forrestal, QB, Navy



1962 (Pos: 9th)

- 1. Wendell Harris, HB, Louisiana State 2. Bill Saul, LB, Penn State
- 3. Dan Sullivan, T, Boston College
- Jim Dillard, HB, Oklahoma State 4.
- 5A. To Green Bay for QB-Lamar McHan
- 5B. Jerry Croft, G, Bowling Green (Choice from Pittsburgh)
- 6. To Washington for DB-Gary Glick
- 7. Fred Miller, T, Louisiana State
- 8. Pete Brokaw, HB, Syracuse
- Roy Walker, FB. Purdue (From Dallas for RB-Don Perkins)
- Walt Rappold, QB, Duke
- 10. Fred Moore, T, Memphis State
- 11. Scott Tyler, HB, Miami, Ohio
- Bake Turner, HB, Texas Tech
- Charles Holmes, FB, Maryland State 13.
- Stinson Jones, HB, VMI
- Joe Monte, G, Furman
- Ray Abruzzese, HB, Alabama
- Bill Knocke, HB, Fresno State
- Mel Rideout, QB, Richmond Fred Gillett, HB, Los Angeles State
- 20. Herm McKee, HB, Washington State

1963 (Pos: 5th)

- Bob Vogel, T, Ohio State
- John Mackey, E-HB, Syracuse
- Butch Wilson, FB, Alabama (From Pittsburgh for DB-John Sample) To St. Louis for E-Dick Bielski
- 4A. Jerry Logan, HB, West Texas State
- 4B. Harlow Fullwood, T, Virginia Union (From Chicago for DB-Pete Manning) Bill Ventura, E. Richmond
- 5.
- Jerry Cook, HB, Texas 6.
- 7. Willie Richardson, E, Jackson State
- Dave Haves, FB, Penn State
- 9. Don Trull, QB, Baylor
- Bill Siekierski, G, Missouri
- Winston Hill, T, Texas Southern
- Butch Maples, C, Baylor
- Paul Watters, T, Miami (Ohio)
- 14. Neil Petties, E, San Diego State 15
- Leon Mavity, HB, Colorado
- Dick Quast, E, Memphis State 16.
- Kern Carson, HB, San Diego State
- Luther Woodruff, T, North Carolina A&T
- Steve Berzansky, FB, West Virginia
- D.L. Hurd, E, San Francisco State

1964 (Pos: 8th)

- Mary Woodson, HB, Indiana
- Tony Lorick, HB, Arizona State
- To Dallas for RB-J.W. Lockett
- 4. Ted Davis, LB, Georgia Tech
- 5. Ed Lothamer, T, Michigan State
- Jim Mazurek, T, Syracuse
- 7. Ken Sugarman, T, Whitworth
- 8. John Williamson, LB, Louisiana Tech
- Vince Turner, HB, Missouri

- 10. To Detroit for K-Jim Martin
- 11. John Paglio, T, Syracuse
- 12. Ken Graham, HB, Washington State
- 13. Charlie Parker, T, Southern Mississippi
- 14. John Case, E, Clemson
- 15. Larry Kramer, T. Nebraska
- 16. Roger Lopes, FB, Michigan State
- 17. Don Green, HB, Susquehanna
- 18. Alvin Haymond, HB, Southern U Owen Dejanovich, T, ASU (Flagstaff)
- 20. John Butler, FB, San Diego State

1965 (Pos: 14th)

- Mike Curtis, FB-LB, Duke
- 2. Ralph Neely, T, Oklahoma
- 3A. To San Francisco for WR-Raymond Berry
- 3B. Glenn Ressler, G, Penn State (From Pittsburgh for HB-Mary Woodson, LB-Bill Saul)
- 4A. Dave Johnson, HB, San Jose State
- 4B. Martin Schottenheimer, LB. Pitt
- (From Washington for RB-J.W. Lockett) John McGuire, E, Syracuse
- 6A. Al Atkinson, T, Villanova
- 6B. Bob Felts, HB, Florida A&M (From New York for DB-Andy Nelson, WR-R.C. Owens)
- 7. John Kolocek, T, Corpus Christi
- g Roosevelt Davis, T, Tennessee A&I
- q Tom Bleick, HB, Georgia Tech
- George Harold, HB, Allen U
- Lamar Richardson, F. Fisk U. Ted Radosovich, G, Cincinnati
- Bruce Airheart, HB, North Dakota State
- Jerry Fishman, LB, Maryland
- 15 Roy Hilton, E, Jackson State
- Steve Tensi, QB, Florida State 16.
- 17. Fred Reichardt, E, Wisconsin
- Charley King, HB, Purdue
- Barry Brown, E-LB, Florida
- 20A. George Haffner, QB, McNeese State
- 20B. Raymond Johnson, C, Prairie View (From Washington for K-Jim Martin)



Mike Curtis was the team's first-round choice in 1965

1966 (Pos: 15th)

- Sam Ball, T, Kentucky
- 2. Butch Allison, G, Missouri
- 3. Rick Kestner, E, Kentucky
- 4A. Rod Sherman, FL, Southern California (From Dallas for G/T-Ralph Neely)
- 4B. Hoyle Granger, FB, Mississippi State 5. Choice to Dallas
- Stas Maliszewski, LB, Princeton
- 7A. Dave Ellis, T, North Carolina State (From San Francisco for DT-Dan La Rose)
- Ray Perkins, FL, Alabama
- 8A. Gerald Allen, HB, Omaha (From Minnesota for T-Larry Kramer)
- 8B Jack White, QB, Penn State
- Gerald Gross, HB, Auburn
- Claude Brownlee, DE, Benedict
- 11. Eric Crabtree, HB, Pittsburgh
- Jim Carter, G, Tennessee A&I
- 13. Bob Hadrick, E, Purdue
- 14. Jim Ward, QB, Gettysburg
- 15. Lee Garner, LB, Mississippi
- Rod Stewart, E. Duke
- Randy Matson, T, Texas A&M Ed Toner, T, Massachusetts
- Ken Duke, FB, Morgan State
- Tom Carr, T, Morgan State

1967 (Pos: 20-18-19)

- 1A. Bubba Smith, DE, Michigan State(1) (From N.O. for QB-Gary Cuozzo, OL-Butch Allison & D17-67)
- 1B. Jim Detwiler, HB, Michigan (20)
- Rick Volk, DB, Michigan (45)
- 3A. Norman Davis, G. Grambling (54)
- (From N.O. in QB-Gary Cuozzo trade) 3B. Leon Ward, LB. Oklahoma State (71).
- Charles Stukes, DB. (100)Maryland St.
- Ron Porter, LB, Idaho (126)6A. Terry Southall, QB, Baylor (137)
- (From Atlanta for T-Lou Kirouac)
- To Atlanta for G-Dale Memmelaar Bo Rein, FL, Ohio State (179)
- 8A. Lee Anderson, DT, Bishop (From St. L. for LB-Mike Strofolino)
- Cornelius Johnson, T. Va. Union (204) Ron Kirkland, HB, Nebraska (229)
- Leigh Gilbert, FB, (258)
- Northern Illinois Herman Reid, T, St. Augustine's (290)
- 12A.Preston Pearson, DB, Illinois (From Pittsburgh for G-Jim Carter) 12B. J.B. Christian, G, (307)
- Oklahoma State 13. Marc Allen, DT, (335)
- West Texas State 14. Pat Conley, LB, Purdue (359)
- 15. Bob Wade, DB, Morgan State (385) 16. Don Alley, FL, Adams State (413)
- 17. To N.O. in QB-Gary Cuozzo trade



4000 (D 22 24)	4070 (D 404h)	9 D2 724D Evia Allan M/D
1968 (Pos: 23-24)	1970 (Pos: 18th)	& D2-724B. Eric Allen, WR, Michigan State
 John Williams, T, Minnesota (23) Bob Grant, LB, Wake Forest (50) 	 Norm Bulaich, RB, TCU (18) Jim Bailey, DT, Kansas (44) 	(From S.D. for DT-George Wright)
3. Rich O'Hara, E, Northern Arizona(78)	2. Jim Bailey, DT, Kansas (44) 3A. Jim O'Brien, K-WR, Cincinnati (70)	5A. Don Croft, DT, Texas El Paso (115)
4. James Duncan, DB, Maryland St.(107)	3B. Ara Person, TE, Morgan State (74)	(From New England for DB-Ron Gardin)
5A. Paul Elzey, LB, Toledo (126)	(From Phil. for LB-Ron Porter)	5B. To New Orleans for G-John Shinners
(From N.Y. for DT-Bob Lurtsema)	4A. Steve Smear, DT, Penn State (95)	6. Bruce Laird, S, American Intl. (152)
5B. To Cleveland for P-David Lee	(From Wash, for LB-Dennis Gaubatz)	7A. John Sykes, RB, Morgan State (169)
6. Choice to Atlanta	4B. To Green Bay for T-Ron Kostelnik	(From Wash. for LB-Bob Grant)
7. Anthony Andrews, HB, (188)	5. Billy Newsome, DE, Grambling (122)	7B. To Oak. for LB-Bill Laskey & D2-72
Hamp. Inst.	6. Ron Gardin, FL, Arizona (148)	8A. Al Qualls, LB, Oklahoma (191)
8. Tommy Davis, DT, (216)	7. Gordon Slade, QB, Davidson (174)	(From S.D. for DT-George Wright)
Tennessee A&I	8. Bob Bouley, T, Boston College (199)	8B. Van Brownson, QB, Nebraska (204)
9. Terry Cole, FB, Indiana (242)	9. Barney Harris, CB, Texas A&M (226)	9A. Gary Hambell, DT, Dayton (215)
10A. Ocie Austin, DB, Utah State (257)	Dick Palmer, LB, Kentucky (252)	(From G.B. for DT-Jim DeLisle) 9B. To Cleveland for LB-Tom Beutler
(From Wash. for RB-Gerald Allen)	11. George Edwards, RB, (278)	10. Dave Schilling, RB, Oregon State (256)
10B. Ed Tomlin, FB, Hampton Inst. (270)	Fairmont St.	11. Fred DeBernardi, DE, (282)
11. Bill Pickens, G, Houston (296)	12. Don Burrell, FL, Angelo State (304)	Tex. El Paso
12. James Jackson, DT, (324)	13. Dave Polak, LB, Bowling Green (330)	12. Gary Theiler, TE, Tennessee (308)
Jackson St.	14. Tom Curtis, S, Michigan (356)	13. Herb Washington, WR, Mich. St. (334)
13. Howie Tennebar, G, Kent State (350)	15. Philip Gary, DE, Kentucky State (382)	14. John Morris, C, Missouri Valley(359)
14. Charles Mitchell, TE, (378)	16. Jack Maitland, RB, Williams (408)	15. Robin Parkhouse, LB, Alabama (386)
Alabama St. 15. Jeff Beaver, QB, North Carolina (404)	17. Alvin Pearman, RB, Colgate (434)	16. Gary Wichard, QB, C.W. Post (412)
16. Walt Blackledge, FL, (432)	1971 (Pos: 26th)	17. Stan White, LB, Ohio State (438)
San Jose St. (432)	·	
17. Ray Pederson, G, (458)	1A. Don McCauley, RB, (22)	1973 (Pos: 10th)
St. Coll. of Iowa	North Carolina (From Miami for Don Shula)	1A. Bert Jones, QB, Louisiana State (2)
	1B. Leonard Dunlap, DB, (26)	(From N.O. for DE-Billy Newsome
1969 (Pos: 25th)	N. Texas St.	& D4-73)
1. Ed Hinton, FL, Oklahoma (25)	2. Bill Atessis, DT, Texas (52)	1B. Joe Ehrmann, DT, Syracuse (10)
2A. Ted Hendricks, LB, Miami (33)	3. Karl Douglas, QB, Texas A&I (78)	2. Mike Barnes, DE, Miami (35)
(From N.O. for RB-Tony Lorick)	4. To Pittsburgh for WR-Roy Jefferson	3A. Bill Olds, RB, Nebraska (61)
2B. Tom Maxwell, DB, Texas A&M (51)	5. John Andrews, TE, Indiana (130)	(From Houston for C-Bill Curry)
3. Dennis Nelson, T, Illinois State (77)	6. Ken Frith, DT, (156)	3B. Jamie Rotella, LB, Tennessee (62)
4A. Jackie Stewart, FB, Texas Tech (87)	Northeast Louisiana	4A. Gery Palmer, T, Kansas (83)
(From Wash. for RB-Gerald Allen)	7. Gordon Bowdell, WR, Mich. St.(182)	(From Phil. for RB-Norm Bulaich) 4B. Ollie Smith, WR, Tennessee State(85)
4B. To Atlanta for G-Dan Grimm	8. Willie Bogan, DB, Dartmouth (207)	(From S.D. for DB-Leonard Dunlap)
5A. To Atlanta for G-Dan Grimm	9. Bill Burnett, RB, Arkansas (234)	4C. To New Orleans for D1-73
5B. King Dunlap, DT, Tennessee A&I (129)	10. Rex Kern, QB, Ohio State (260)	5. David Taylor, G, Catawba (114)
 Bill Fortier, G, Louisiana State (154) A. Gary Fleming, LB, Stanford (163) 	11. Dave Jones, LB, Baylor (286)	6. To N.O. for G-John Shinners
7A. Gary Fleming, LB, Stanford (163) (From N.O. in QB-Gary Cuozzo trade)	12A.Bob Wuensch, T, Texas (294) (From Pitt. for RB-Preston Pearson,	7. To Denver for TE-John Mosier
7B. Roland Moss, RB, Toledo (181)	DB-Ocie Austin)	8A. Ray Oldham, DB, (189)
8. Sam Havrilak, DB, Bucknell (207)	12B. Bill Triplett, WR, (312)	Mid. Tennessee
9A. George Wright, DT, (210)	Michigan State	(From San Diego for RB-Tom Matte)
Sam Houston	13. Tom Neville, LB, Yale (338)	8B. Bill Windauer, G, Iowa (191)
(From Atlanta for C-Phil Sobocinski)	14. Mike Mikolayunas, RB, Davidson(364)	9. To Wash. for WR-Cotton
9B. Larry Good, QB, Georgia Tech (232)	15. Mike Hogan, LB, Michigan State (390)	Speyrer & D1-73
10. Marion Griffin, TE, Purdue (259)	16. Rich Harrington, DB, Houston (416)	10. To N.Y. Jets for DT-Chuck Hinton
11. Ken Delaney, T, Akron (285)	17. Don Nottingham, RB, Kent State (441)	11. Dan Neal, C, Kentucky (270)
Butch Riley, LB, Texas A&I (310)		12. Bernard Thomas, DE, (295) W. Michigan
13. Carl Mauck, LB, (337)	1972 (Pos: 22nd)	13. Tom Pierantozzi, QB, (322)
Southern Illinois	1. Tom Drougas, T, Oregon (22)	West Chester (322)
14. Dave Bartlett, LB, Colorado (363)	2A. Jack Mildren, S, Oklahoma (46)	14. Ed Williams, RB, West Virginia (347)
15. George Thompson, DB, (389)	(From Oak. for DB-Tom Maxwell,	15. Jackie Brown, DB, (374)
Marquette	D4 & D7-72)	South Carolina
16. Jim McMillan, FL, The Citadel (415)	2B. Glenn Doughty, WR, Michigan (47)	16. Marty Januszkiewicz, RB, (399)
17. Joe Cowan, FL, Johns Hopkins (441)	(From Wash. for LB-Bob Grant)	Syracuse
	2C. Lydell Mitchell, RB, Penn State (48)	17. Guy Falkenhagen, T, (426)
	3. To Oakland for WR-Eldridge Dickey	N. Michigan
	4A. To Oak. for LB-Bill Laskey (104)	





Bert Jones, the Colts first pick in the 1973 draft, spent nine seasons with the team (1973-1981).

1974 (Pos: 5th)

- 1A. John Dutton, DE, Nebraska (5)1B. Roger Carr, WR, Louisiana Tech (24) (From L.A. for OG-John Williams)
- 2A. Fred Cook, DE, Sou. Mississippi (32) 2B. Ed Shuttlesworth, RB, Michigan (37)
- 2B. Ed Shuttlesworth, HB, Michigan (37 (From Phil. for RB-Norm Bulaich) 3A. Glenn Robinson, LB. (57
- 3A. Glenn Hobinson, LB, (5/)Oklahoma St.3B. Robert Pratt, G, North Carolina (67)
- (From Denver for LB-Ray May)
 4. Tony Bell, DB, Bowling Green (84)
- 5A. To Detroit for LB-Ed Mooney
- 5B. Doug Nettles, DB, Vanderbilt (129 (From Minn. for DB-Charlie Stukes)
- 6A. To Miami for RB-Hubert Ginn
- Danny Rhodes, LB, Arkansas (140 (From N.E. for DB-Jack Mildren)
 Noah Jackson, G, Tampa (161
- 7A. Noah Jackson, G, Tampa (161)
 7B. Dan Dickel, LB, Iowa (170)
 (From Denver for LB-Bill Laskey)
- 7C. Freddie Scott, WR, Amherst (174) (From Buffalo for TE-John Mosier)
- 8A. Greg Latta, TE, Morgan State (188)
- 8B. Paul Miles, RB, Bowling Green (198) (From Denver for LB-Ray May)
- 9. To Wash. for WR-Cotton Speyrer & D1-73
- 10A.Bob Van Duyne, G, Idaho (240) 10B. Glenn Ellis, DT, Elon (257) (From L.A. for DB-Jerry Logan)
- 11. Tim Rudnick, DB, Notre Dame (265) 12A. Dave Simonson, T, Minnesota (292)
- 12B. Bob Bobrowski, QB, Purdue (3C (From Wash. for LB-Ed Mooney)
- 13. Randy Hall, DB, Idaho
- 14. Ed Collins, WR, Rice (344)15. Pat Kelly, LB, Richmond (369)
- Pat Kelly, LB, Richmond (369)
 Dave Margavage, T, Kentucky (396)
- 17A. Tim Berra, WR, Massachusetts (421)17B. Buzzy Lewis, DB, Florida State (436)(From Wash. for OG-Cornelius Johnson)

1975 (Pos: 1st)

- 1A. To Atl. for OT-George Kunz & D1-75 1B. Ken Huff, G, North Carolina (3)
- (From Atl. in OT-George Kunz trade)

 2. To G.B. for LB-Tom MacLeod & D8-75
- 3A. Mike Washington, DB, Alabama(53)

4B. Paul Linford, DT, Brigham Young(93) (From N.Y. Jets for DT-Jim Bailey)
5. Roosevelt Leaks, RB Texas (105)
6A. To Atl. in OT-George Kunz trade

4A. Marshall Johnson, RB, Houston (80)

Dave Pear, DT, Washington

(From Chi. for rights to TE-Greg Latta)

(56)

- 6B. Don Westbrook, WR, Nebraska(131)
- (From N.Y. Giants for DE-Roy Hilton)
 7A. Kim Jones, RB, Colorado State(157)
- 7B. Steve Joachim, QB, Temple (160) (From Chi. for rights to TE-Greg Latta)
- Derrel Luce, LB, Baylor (168) (From Chi. for rights to TE-Greg Latta)
 John Bushong DF W Kentucky (184)
- 8A. John Bushong, DE, W. Kentucky (184)8B. Greg Denboer, TE, Michigan (187) (From Denver for T-Tom Drougas)
- 8C. Mario Cage, RB, NW Louisiana(192) (From G.B. in LB-Ted Hendricks trade)
- 9. Royce McKinney, DB, (209 Kentucky St.
- Phil Waganheim, P, Maryland (236)
 Dave Hazel, WR, Ohio State (261)
- 12. Brad Storm, LB, Iowa State (288) 13. John Roman, G, Idaho State (313)
- 14. Mike Smith, C, SMU (339)
- 15. John Goodie, RB, Langston (365) 16A, Bill Malouf, WR-DB, Mississippi (392)
- 16B. Mike Evavold, DT, Macalester (399) (From S.F. in conditional trade)
- 16C. Bob Smith, DB, Maryland (409) (From Oak. for D13 & D17-76)
- 17A. David McKnight, LB, Georgia (416) 17B. Mike Bengard, DE, NW Iowa (426)
- (From S.F. in conditional trade) 17C. Frank Russell, WR, Maryland (440) (From Oak, for D13 & D17-76)

1976 (Pos: 20th)

- Ken Novak, DT, Purdue (20)
 To Pitt. for rights to T-Ed George
 Ed Simonini, LB, Texas A&M (81)
- 3B. Ron Lee, RB, West Virginia (90) (From T.B. for DB-Mike Washington)
- (From T.B. for DB-Mike Washington)
 4. To Pitt. for rights to T-Ed George
- 5A. Sanders Shiver, LB, Car.-Newman (From Chi. for rights to G-N. Jackson)
- 5B. Mike Kirkland, QB, Arkansas (143) 6. To Buffalo for LB-Jim Cheyunski
- 7. To Chicago for D7-75 & D5-76
- 8. Ricky Thompson, WR, Baylor (228)
 9. Stu Levenick, T, Illinois (258)
 10. Tim Paylor, DR, Marson State (289)
- 10. Tim Baylor, DB, Morgan State (283)11. Rick Gibney, DT, Georgia Tech (310)
- 12. Frank Stavroff, K, Indiana (3 13. To Oakland for D16 & D17-75
- 14. Jeremiah Cummings, DE, (394) Alb. (Ga.) St.
- 15. Gary Alexander, T, Clemson (424) 16A.Mike Fuhrman, TE, (449)
 - Memphis St. (From Wash. for WR-Cotton Speyrer)

16B. Steve Ludwig, C, Miami (Fla.) (451) 17. To Oakland for D16 & D17-75

1977 (Pos: 26th)

- 1. Randy Burke, WR, Kentucky (26)
- Mike Ozdowski, DE, Virginia (53)
 To St, Louis for DB-Norm Thompson
- To Washington for RB-Herb Mul-Key
- 5. To N.O. for RB-Howard Stevens6. Calvin O'Neal, LB, Michigan (163)
- 7. Blanchard Carter, T, (193) Nev.-Las Vegas
 - 8. Kenneth Helms, T-C, Georgia (220) 9. Glen Capriola, RB, (247)
 - Boston College 10. Ron Baker, G, Oklahoma State (277) 11. Brian Ruff, LB, The Citadel (304)
 - 12. Bill Deutsch, RB, North Dakota (331)

1978 (Pos: 25th)

- 1. Reese McCall, TE, Auburn (25)
- Mike Woods, LB, Cincinnati (52)
 To San Francisco for C-Forrest Blue
- To Detroit for DT-Herb Orvis
- 5A. Frank Myers, OT, Texas A&M (117) (From S.F. for QB-Marty Domres)
- 5B. To Kansas City for LB-Willie Lanier
- 6. Ben Garry, RB, S. Mississippi (161)
- Jeff Logan, RB, Ohio State (191)
 Monte Anthony, RB, Nebraska (218)
- 9. Dave Studdard, OT, Texas (245)
- 10. Dallas Owens, DB, Kentucky (275)
- 11. Henry Mason, WR, (302) Cent. Missouri
- 12. Bruce Allen, P, Richmond (329)

1979 (Pos: 6th)

- 1. Barry Krauss, LB, Alabama (6)
- To Oakland for WR-Mike Siani
 To Tampa Bay for RB-Don Hardeman
- 3B. Kim Anderson, DB, Arizona State(69)
 (From Houston for D3 & D7-79)
- 4. To Detroit for QB-Greg Landry
- Larry Braziel, DB, USC (115)
 To Buffalo for DB-Dwight Harrison
- 6B. Jim Moore, OT, Ohio State (150) (From Wash. for WR-Ricky Thompson)
- 7. To Houston for D3-79 8A. Steve Heimkreiter, LB, (197)
- Notre Dame

 8B. Nesby Glasgow, DB, Washington (207)
- (From Minn. for OT-Frank Myers)

 9. Russ Henderson, P, Virginia (224)
- 10. Steven Stephens, TE, (254) Oklahoma St.
- 11. John Priestner, LB, W. Ontario (280)
- 12. Charles Green, WR, (306) Kansas State



1980 (Pos: 5th)

- 1A. Curtis Dickey, RB, Texas A&M (5)Derrick Hatchett, DB, Texas (24)(From Dallas for DE-John Dutton)
- 2A. Ray Donaldson, C, Georgia (32)2B. Tim Foley, OT, Notre Dame (51)
- (From Dallas for DE-John Dutton) 3 To Detroit for QB-Greg Landry
- Ray Butler, WR, USC 4
- 5. To Kansas City for RB-Mark Bailey

(88)

- Chris Foote, C, USC (144)
- Wesley Roberts, DE, TCU (170)8A. Ken Walter, OT, Texas Tech (195)(From Detroit for LB-Stan White)
- To Denver for P-Bucky Dilts
- Mark Bright, RB, Temple (227)10. Larry Stewart, OT, Maryland (254)
- 11. Ed Whitley, TE, Kansas State (280)
- 12A.Randy Bielski, K, Towson State(311) 12B. Marvin Sims, RB, Clemson (324)
- (From Denver for RB-Don Hardeman)



Ray Donaldson was a four-time Pro Bowler with the Colts.

1981 (Pos: 12-11)

- 1A. Randy McMillan, RB, Pittsburgh (12) 1B. Donnell Thompson, DT,
- N. Carolina (From Minn, for D2a, D2b & D5-81)
- 2A. To Minnesota for D1-81
- 2B. To Minnesota for D1-81
- Randy Van Divier, OT, Washington (68) 3.
- Tim Sherwin, TE, Boston College (94) 4
- 5. To Minnesota for D1-81
- Bubba Green, DT. (149)N. Carolina St. (178)
- Obed Ariri, K. Clemson
- 8A. Ken Sitton, DB, Oklahoma (204)8B. Hosea Taylor, DT, Houston (220)(From Phil, for OG-Ron Baker)
- Tim Gooch, DE, Kentucky
- 10A. Gregg Gerken, LB, N. Arizona (256)(From S.F. for DT-Jim Krahl)
- 10B. Trent Bryant, DB, Arkansas (259)11. Holden Smith, WR, California (288)
- 12. Eric Scoggins, LB, USC

1982 (Pos: 2-1)

- 1A. Johnie Cooks, LB, Mississippi St. (2) 1B. Art Schlichter, QB. Ohio State
- (From L.A. for QB-Bert Jones) Leo Wisniewski, NT, Penn State (28)
- 2B. Rohn Stark, P, Florida State (From L.A. for QB-Bert Jones)
- 3. James Burroughs, DB, (57)
- Michigan St. Mike Pagel, QB, Arizona State (84)
- 5. Terry Crouch, OG, Oklahoma Pat Beach, TE, (140)
- Washington State Fletcher Jenkins, NT, (169)
- Washington Tony Loia, OG, Arizona State 8. (196)
- Tony Berryhill, C, Clemson (225)
- Tom Deery, DB, Widener (252)Lamont Meacham, DB, (280)
- W. Kentucky 12. Johnny Wright, RB, S, Carolina (307)

1983 (Pos: 1st)

- John Elway, QB, Stanford 1. 2. Vernon Maxwell, LB, Arizona State (29)
- 3. George Achica, NT, USC 4 Phil Smith, WR, San Diego State (85)
- 5. Sid Abramowitz, OT, Tulsa To San Diego for K-Mike Wood
- Grant Feasel, C, Abilene Christian (161 (From S.D. for DB-Bruce Laird)
- Alvin Moore, RB, Arizona State(169)
- To Denver for OT-Glenn Hyde 9A. Jim Mills, OT, Hawaii (225)
- Chris Rose, OT, Stanford (241)(From Atl. for P-Dave Smigelsky)
- 10. Ronald Hopkins, DB, Murray St.(252) Jim Bob Taylor, QB, (280)
- Georgia Tech Carl Williams, WR, (308)Tex. Southern

1984 (Pos: 8th)

- 1A. Leonard Coleman, DB. Vanderbilt (8) 1B. Ron Solt, OG, Maryland (From Denver for QB-John Elway)
- Blaise Winter, DT, Syracuse (35)
- Chris Scott, DT, Purdue 4A. Craig Curry, DB, Texas
- George Wonsley, RB, Miss. St. (103) (From Seattle for WR-Roger Carr)
- 5A. Golden Tate, WR, Tennessee St. (120) 5B. Kevin Call, OT, Colorado State (130) (From Seattle for OG-Robert Pratt)
- 6. Dwight Beverly, RB, Illinois
- 7. To Det. for OT-Karl Baldischwiler 8. Eugene Daniel, DB, Louisiana St. (205)
- 9. To Dallas for K-Raul Allegre
- To Detroit for WR-Tracy Porter
- 11. Bob Stowe, OT, Illinois
- 12. Steve Hathaway, DE, W. Virginia (317)

USFL SUPPLEMENTAL DRAFT

- Paul Bergmann, TE, UCLA
- Albert Bentley, RB, Miami
- Byron Smith, DT, California

1985 (Pos: 5-4)

- Duane Bickett, LB, USC (5)2. Don Anderson, DB. Purdue (32)Anthony Young, DB, Temple (61)
- Willie Broughton, DE, Miami (88)
- Roger Caron, OT, Harvard 6. To Dallas for OT-Steve Wright
- James Harbour, WR, Mississippi (173) Ricky Nichols, WR, East Carolina (200)
- Mark Boyer, TE, USC (229)
- 10. Andre Pinesett, DT, Cal-Fullerton (256) 11. To L.A. for DB-George Radachowsky
- 12. David Burnette, OT, C. Arkansas (312)



Duane Bickett was the first pick for Indianapolis in the 1985 NFI Draft

1986 (Pos: 7-6-5-4)

- Jon Hand, DE, Alabama (4)(From N.O. for D1 & D3-86)
- 2B. Jack Trudeau, QB. Illinois (47)(From Dallas in D2 swap for QB-Gary Hogeboom)
- 3. To New Orleans for D1-86
- Bill Brooks, WR, Boston University(86)
- Scott Kellar, DT, Northern Illinois(117)
- 5B. Gary Walker, C, Boston University(124) (From S.D. for LB-Vernon Maxwell)
- To L.A. for D7a, D7b & D12-86 7A. Steve O'Malley, NT, N. Illinois (171)
- 7B. Chris White, K, Illinois (From L.A. for D6-86)
- 7C. Tommy Sims, DB, Tennessee (190) (From L.A. for D6-86)
- Trell Hooper, DB, Memphis State(198)
- Bob Brotzki, OT, Syracuse 10A.To St. Louis for LB-Dave Ahrens
- 10B. Pete Anderson, C, Georgia (266)(From S.D. for QB-Mark Herrmann)
- To Buffalo for QB-Matt Kofler
- 12A. Steve Wade, DT, Vanderbilt 12B. Isaac Williams, DT, Florida State (326)
- (From L.A. for D6-86)



1987 (Pos: 2nd)

(58)

- Cornelius Bennett, LB, Alabama 2. To Wash, for WR-Walter Murray
- 3. Chris Gambol, OT, Iowa
- 4. Randy Dixon, OT, Pittsburgh (85)
- 5. Roy Banks, WR, Eastern Illinois (114)
- 6. Freddie Robinson, DB, Alabama (142) 7
- Mark Bellini, WR, Brigham Young (170) 8A. To Tampa Bay for DB-John Holt
- 8B. Chuckie Miller, DB. UCLA (From Buffalo for OT-Roger Caron)
- 9A. To N.Y. Giants for DB-Kenny Daniel
- 9B. Bob Ontko, LB, Penn State (247)(From Cleve, for QB-Mike Pagel)
- 10. Chris Goode, DB, Alabama
- 11. Jim Revnosa, DE, Arizona State (281) 12. David Adams, RB, Arizona (309)

1988 (Pos: 21-20-22)

- 1 To LA for BB-Fric Dickerson
- 2. To L.A. for RB-Eric Dickerson
- 3. Chris Chandler, QB, Washington (76)
- 4. Michael Ball, DB, Southern Univ. (104)
- 5. John Baylor, DB, S. Mississippi (129)
- 6. To Wash. for WR-Clarence Verdin
- 7. To N.Y. Giants for DT-Jerome Sally 8. To Buffalo for OT-Roger Caron
- 9 Jeff Herrod, LB, Mississippi
- (270)10. O'Brien Alston, LB, Maryland
- 11. Donnie Dee, TE, Tulsa (297)
- 12A. Aatron Kenney, WR, (308)Wis.-St. Point
- (From Det. for QB-Derrick Ramsey) 12B. Tim Vesling, K, Syracuse (327)

1989 (Pos: 15-17-16)

- 1A. To Seattle for LB-Fredd Young Andre Rison, WR, Michigan State (22)
- (From Phil. for OG-Ron Solt) To L.A. for RB-Eric Dickerson
- 3. Mitchell Benson, DT, TCU
- 4. Pat Tomberlin, OT, Florida State (99)
- 5. To Washington for D4 & D8-90
- 6. Quintus McDonald, LB, Penn St. (155)
- Ivy Joe Hunter, RB, Kentucky (182)
- Charles Washington, DB, (185)Cameron (From NYG for TE-Tim Sherwin)
- 8. Kurt Larson, LB, Michigan State (212)
- William Mackall, WR. (239)Tenn.-Martin
- 10. Jim Thompson, OT, Auburn 11. Wayne Johnson, QB, Georgia (296)
- 12A. William Dubose, RB, S.C. State (314) (From T.B. for QB-Joe Ferguson)
- 12B. Steve Taylor, QB, Nebraska

1990 (Pos: 12-11-14-13)

- Jeff George, QB, Illinois (From Atl. for OT-Chris Hinton, WR-Andre Rison, D5-90 & D1-91)
- 1B. To Seattle for LB-Fredd Young

- 2. Anthony Johnson, RB. (36)Notre Dame
- 3. To San Diego for LB-Chip Banks Stacev Simmons, WR, Florida
- (From Atl. with rights to D1-90) William Schultz, OG, USC (94)
- 4C. Alan Grant, DB. Stanford (103)(From Washington for D5-89)
- 4D. Pat Cunningham, OT, Texas A&M(106) (From Phil. for OG-Ron Solt)
- 5. To Atlanta for D1 & D4-90
- 6. Tony Walker, LB, SE Missouri St. (148)
- James Singletary, LB, E. Carolina (179) Ken Clark, RB, Nebraska
- 8B. Harvey Wilson, DB, (213)
- Southern Univ. (From Washington for D5-89)
 - Darvell Huffman, WR,
- (232)Boston Univ.
- To Dallas for OT-Zefross Moss
- 11. Carnel Smith, DE, Pittsburgh 12A.Gene Benhart, QB, W. Illinois (311)
- (From S.D. for DB-Leonard Coleman) 12B. Dean Brown, OG, Notre Dame (316)

1991 (Pos: 14-13)

- To Atlanta for D1 & D4-90
- 2. Shane Curry, DE, Miami (40)
- 3. Dave McCloughan, DB, Colorado (69)Mark Vander Poel, OT, Colorado (96)
- Kerry Cash, TE, Texas (125)
- Mel Agee, DE, Illinois (152)
- James Bradley, WR, Michigan St.(181) Tim Bruton, TE, Missouri (208)
- Howard Griffith, RB, Illinois (236)10. Frank Giannetti, LB, Penn State (263)
- 11. Jerry Crafts, OT, Louisville (292)
- 12. Rob Luedeke, C, Penn State (319)

1992 (Pos: 1st)

- 1A. Steve Emtman, DT, Washington 1B. Quentin Coryatt, LB, Texas A&M (2) (From T.B. for QB-Chris Chandler)
- 2. Ashley Ambrose, DB, (29)Miss. Val. St.
 - To L.A. for OT-Irv Pankey
- 4A. Rodney Culver, RB, Notre Dame (85) 4B. Anthony McCoy, NT, Florida (105)
- (From Raid. for RB-Eric Dickerson) Maury Toy, RB, UCLA
- Shoun Habersham, WR, UT-Chat. (141)
- Derek Steele, DE, Maryland (169)
- 8A. Jason Belser, DB. Oklahoma (197)8B. Ronald Humphrey, RB, (212)Miss. Val. St.
 - (From Raid, for RB-Eric Dickerson)
- 9. Eddie Miller, WR, South Carolina(225) 10. Stephen Grant, LB, West Virginia(253)
- 11. To L.A. for OT-Iry Pankey
- 12. Michael Brandon, DE, Florida

1993 (Pos: 16-15-17)

- 1. Sean Dawkins, WR, California 2A. To Pittsburgh for D2 & D4-93
- 2B. Roosevelt Potts, RB, NE Louisiana(49) (From Pittsburgh for D2-93)
- 3A. Ray Buchanan, DB, Louisville (65)(From L.A. for D3 & D5-93)
 - 3B. To L.A. D3-93
- 4A. Derwin Gray, DB, Brigham Young (92) (From Chicago for D4 & D6-93)
- 4B. To Chicago for D4-93
- 4C. Devon McDonald, LB, Notre Dame (107) (From Pittsburgh for D2-93)
- To L.A. for D3-93
- 6A. Carlos Etheredge, TE, Miami 6B. To Chicago for D4-93
- Lance Lewis, RB, Nebraska
- (184)Marquise Thomas, LB, Mississippi (211)

1994 (Pos: 2-3)

- 1A. Marshall Faulk, RB, San Diego St. (2)
- Trev Alberts, LB, Nebraska (5)
- (From L.A. for D1 & D3-94) Eric Mahlum, OG, California
- 3A. Jason Mathews, OT, Texas A&M (67)
- 3B. To L.A. for D1-94 Bradford Banta, TE, USC (106)
- John Covington, DB, Notre Dame(133)
- Lamont Warren, RB, Colorado (164)
- Lance Teichelman, DL, (196)Texas A&M

1995 (Pos: 15-16)

- 1. Ellis Johnson, DE/T, Florida (15)
- Ken Dilger, TE, Illinois 2. (48)
- Zack Crockett, RB, Florida State (79)3.
- Ray McElroy, DB, Eastern Illinois(114) Derek West, OT, Colorado (149)
- Brian Gelzheiser, LB, Penn State (187)
- Jessie Cox, LB, Texas-Southern (223)

1996 (Pos: 22-21-20-19-18)

- 1A. Marvin Harrison, WR, Syracuse (19) (From Atl. in QB-Jeff George trade)
- 1B. To T.B. for QB-Craig Erickson
- 2. Dedric Mathis, DB, Houston (51)Scott Slutzker, TE, Iowa (82)
- Brian Milne, RB, Penn State (115)
- Steve Martin, DT, Missouri (151)
- 6A. Keith Conlin. OT. Penn State (191)6B. Mike Cawley, QB, James Madison (205)
- (Compensatory Pick) 7. Adrian Robinson, DB, Baylor (232)

1997 (Pos: 19-18-17-21-20)

- 1. Tarik Glenn, OT, California (19)
- Adam Meadows, OT, Georgia (48)3A. To San Francisco for D3-97, D5-97
- 3B. Bert Berry, LB, Notre Dame (84)(From San Francisco for D3-97)
- 4. Delmonico Montgomery, DB, Houston

1. Rob Morris, LB, Brigham Young (28)

2. Marcus Washington, LB, Auburn (59)

3. David Macklin, DB, Penn State (91) 4. Josh Williams, DT, Michigan (122) 5A. Matt Johnson, OG, Brigham Young (138)



SECTION ALC:	Total Control of the State of t	THE RESERVE OF THE PERSON NAMED IN
5A. Nathaniel Jacquet, WR, San Diego St. 5B. Carl Powell, DE, Louisville (From San Francisco for D3-97) 6. Scott Von Der Ahe, LB, Arizona St. 7. Clarence Thompson, DB, Knoxville College (219) 1998 (Pos: 1st) 1. Peyton Manning, QB, Tennessee (1) 2. Jerome Pathon, WR, Washington (32) 3A. To Carolina for President Bill Polian 3B. E.G. Green, WR, Florida State (71) (From Baltimore for QB-Jim Harbaugh) 4A. To Baltimore for QB-Jim Harbaugh 4B. Steve McKinney, OG, Texas A&M(93) (From Balt. for D4-98, D5-98, D6-98) 4C. To Baltimore for D4-98 5B. Antony Jordan, LB, Vanderbilt (135) (From Cincinnati for QB-Paul Justin) 6. To Baltimore for D4-98 7A. Aaron Taylor, OL, Nebraska (190) 7B. Cory Gaines, DB, Tennessee (231) (Compensatory Pick)	5B. To New Orleans with D6-00 for D5-00 6. To New Orleans with D5-00 for D5-00 7A. Rob Renes, DT, Michigan (235) 7B. Rodregis Brooks, DB, Ala. Birm. (238) (From Oakland for D6-01) 2001 (Pos: 22-21-23) 1A. To N.Y. Giants for D1, D3, D6-01 1B. Reggie Wayne, WR, Miami (30) (From N.Y. Giants for D1-01) 2A. Idrees Bashir, DB, Memphis (37) (From Dallas for D2-01 3A. To Dallas for D2-01 3B. Cory Bird, DB, Virginia Tech (91) (From N.Y. Giants for D1-01) 4. Ryan Diem, OG, Northern Illinois(118) 5. Raymond Walls, DB, Southern Mississippi 6A. To Oakland for D7-00 6B. Jason Doering, DB, Wisconsin (193) (From N.Y. Giants for D1-01) 7. Rick DeMulling, OG, Idaho (220) 2002 (Pos: 11-10-9-8) 1. Dwight Freeney, DE, Syracuse (11) 2. Larry Tripplett, DT, Washington (42)	2004 (Pos: 29-28-27-26) 1. To Atlanta with D3-04 for D2, D3, D4-04 2A. To Pittsburgh for D2, D4-04 (From Atl. with D3, D4-04 for D1, D3-04) 2B. Bob Sanders, DB, Iowa (44) (From Pittsburgh with D4-04 for D2-04) 2C. To Clev. with D5-04 for D3, D5, D6-04 3A. Ben Hartsock, TE, Ohio State (68) (From Cle. with D5, D6-04 for D2, D5-04) 3B. Gilbert Gardner, LB, Purdue (69) (From Atl. with D2, D4-04 for D1, D3-04) 3C. To Atlanta with D1-04 for D2, D3, D4-04 4A. Kendyll Pope, LB, Florida State (107) (From Pittsburgh with D2-04 for D2-04) 4B. To Houston for DE-Robert Mathis 4C. Jason David, DB, Washington State(125) (From Atl. with D2, D3-04 for D1, D3-04) 5A. Jake Scott, OT, Idaho (141) 5B. To Cle. with D3, D6-04 for D2, D5-04) 5B. To Cle. with D3, D6-04 for D2, D5-04) 6A. Von Hutchins, DB, Mississippi (173) (From Cle. with D3, D5-04 for D2, D5-04) 6B. Jim Sorgi, OB, Wisconsin (193) 7A. To Tampa Bay for DB-David Gibson 7B. David Kimball, K, Penn State (229) (From St. Louis for DB-Rich Coady)
Edgerrin James, RB, Miami (4) A. To Carolina for DB-Tyrone Poole B. Mike Peterson, LB, Florida (36) (From St. Louis for RB-Marshall Faulk) Brandon Burlsworth, OG, Arkansas (63) 4A. Paul Miranda, DB, Central Florida (96) (From S.F. for D4-99, D6-99) 4B. To S.F. with D6-99 for D4-99	W. Kentucky 4. David Thomton, LB, North Carolina (106) 5. To Seattle for OB-Brock Huard 6a. David Pugh, DT, Virginia Tech (182) 6b. James Lewis, DB, Miami (183) (From St. Louis for WR-Terrence Wilkins) 6c. Brian Allen, RB, Stanford (204) (From St. Louis for P-John Baker)	2005 (Pos: 29-28) 1. Marlin Jackson, DB, Michigan (29) 2. Kelvin Hayden, DB, Illinois (60) 3. Vincent Burns, DT, Kentucky (92) 4A. Dylan Gandy, C/G, Texas Tech (129) 4B. Matt Giordano, DB, California (135) (Compensatory)
5A. To Pittsburgh for LB-Steven Conley 5B. Brad Scioli, DE, Penn State (138) (From St. Louis for RB-Marshall Faulk) 6. To S.F. with D4-99 for D4-99 7A. Hunter Smith, P, Notre Dame (210)	7. Josh Mallard, DE, Georgia (220) 2003 (Pos: 24-26-25) 1. Dallas Clark, TE, Iowa (24) 2. Mike Doss, DB, Ohio State (58)	5A. Jonathan Welsh, DE, Wisconsin (148) (From Philadelphia for D4-06) 5B. Rob Hunt, C/G, (165) North Dakota State 5C. Tyjuan Hagler, LB, Cincinnati (173)
7B. Corey Terry, LB, Tennessee (250) (Compensatory Pick)	Donald Strickland, DB, Colorado (90) Steve Sciullo, OG, Marshall (122) A. Robert Mathis, DE, Alabama A&M(138) (From Houston for D4-04) B. Keyon Whiteside, LB, Tennessee (162)	(Compensatory) 6. Dave Rayner, K, Michigan State (202) 7. Anthony Davis, RB, Wisconsin (243) 2006 (Pos: 30)
	6A. Cato June, DB, Michigan (198) 6B. Makoa Freitas, OT, Arizona (208) (Compensatory) 7. To New Orleans for RB-Ricky Williams	Joseph Addai, RB, Louisiana State(30) Tim Jennings, DB, Georgia (62) Freddy Keiaho, LB, (94) San Diego State To Philadelphia for DE-Jonathan Welsh Michael Toudouze, OT, (162)
Colts 1999 draft selection, running back Edgerrin James, leads the franchise in career rushing yardage (9,226).	A () 56	Texas Christian 6A. Charlie Johnson, OT, (199) Oklahoma State 6B. Antoine Bethea, DB, Howard (207)
2000 (Pos: 28)	A COLUMN	(Compensatory)

Robert Mathis, a fifth-round selection in the 2003 NFL Draft, leads the franchise in sacks (123.0).

7. T.J. Rushing, DB, Stanford

(From Tennessee for D6-07)

(238)



2007 (Pos: 32)

- Anthony Gonzalez, WR, Ohio State (32)
 A.Tony Ugoh, OT, Arkansas (42) (From San Francisco for D4a-07, D1-08)
- 2B. To Tampa Bay for DT-Booger McFarland
- 3A. Daymeion Hughes, DB, California (95) 3B. Quinn Pitcock, DT, Ohio State (98)
- (Compensatory) 4A.To San Francisco with D1-08 for D2a-07
- (From New Orleans for DB-Jason David) 4B. Brannon Condren, DB, Troy (131)
- 4C. Clint Session, LB, Pittsburgh (136) (Compensatory)
- 5A.Roy Hall, WR, Ohio State (169)
- 5B. Michael Coe, DB, Alabama State(173) (Compensatory)
- 6. To Tennessee for DB-T.J. Rushing
- 7. Keyunta Dawson, DE, Texas Tech (242)

2008 (Pos: 29-28-30)

- 1. To San Francisco with D4a-07 for D2-07
- Mike Pollak, OG, Arizona State (59)
 Philip Wheeler, LB, Georgia Tech (93)
- 4. Jacob Tamme, TE, Kentucky (127)
- 5. Marcus Howard, DE, Georgia (161) 6A. Tom Santi, TE, Virginia (196)
- 6B. Steve Justice, C, Wake Forest (201) (Compensatory)
- 6C. Mike Hart, RB, Michigan (202) (Compensatory)
- 6D. Pierre Garcon, WR, Mount Union(205) (Compensatory)
- 7. Jamey Richard, OG, Buffalo (236)

2009 (Pos: 27-29-28)

- Donald Brown, RB, Connecticut (27)
 2A. Fili Moala, DT, Southern California(56) (From Miami for D2b-09, D5-09)
- 2B. To Miami with D5-09 for D2a-09
- 3. Jerraud Powers, DB, Auburn (92) 4A. Austin Collie, WR, Brigham Young(127)
- 4A. Austin Collie, WH, Brigham Young(127) 4B. Terrance Taylor, DT, Michigan (136) (Compensatory)
- 5. To Miami with D2b-09 for D2a-09
- 6. Curtis Painter, QB, Purdue (201) 7A.Pat McAfee, P, West Virginia (222)
- (From Philadelphia for D6-10) 7B. Jaimie Thomas, OG, Maryland (236)

2010 (Pos: 22-21-23)

(94)

- 1. Jerry Hughes, DE, Texas Christian(31) 2. Pat Angerer, LB, Iowa (63)
- 3. Kevin Thomas, DB, USC
- 4. Jacques McClendon, OG, Tennessee (129)
- 5. Brody Eldridge, TE, Oklahoma (162)6. To Philadelphia for D7a-09
- 7A. Ricardo Mathews, DT, Cincinnati(238)
- 7B. Kavell Conner, LB, Clemson (240) (Compensatory)
- 7C. Ray Fisher, DB, Indiana (246) (Compensatory)

2011 (Pos: 31)

- Anthony Castonzo, OT,
 Boston College
 (22)
- 2A.Ben Ijalana, OG, Villanova (49) (From Washington for D2b-11, D5-11)
- 2B. To Washington with D5-11 for D2a-11
- Drake Nevis, DT, Louisiana State (87)
- Delone Carter, RB, Syracuse (119)
 To Washington with D2b-11 for D2a-11
- To Washington with D2b-11 for D2a-11
 Chris Rucker, DB, Michigan State (188)
- 7. To Washington for DB-Justin Tyron

2012 (Pos: 1-2)

- 1. Andrew Luck, QB, Stanford (1) 2. Coby Fleener, TE, Stanford (34)
- 3A. Dwayne Allen, TE, Clemson (64) 3B. T.Y. Hilton, WR. (92)
- 3B.T.Y. Hilton, WR, Florida International
- (From San Francisco for D4-12, D5-13)
- 5A. Josh Chapman, DT, Alabama (136) 5B. Vick Ballard, RB, Mississippi (170)
- (Compensatory)
 6. LaVon Brazill, WR, Ohio (206)
- (Compensatory)
- 7A. Justin Anderson, OG, Georgia (208) 7B. Tim Fugger, LB, Vanderbilt (214)
- 7B. Tim Fugger, LB, Vanderbilt (214 (From Jacksonville through the New York Jets for D6-12)

(253)

7C. Chandler Harnish, QB, Northern III. (Compensatory)



Quarterback Andrew Luck was the No. 1 overall selection in the 2012 NFL Draft.

2013 (Pos: 24)

- Bjoern Werner, OLB, Florida State(24)
 To Miami for CB-Vontae Davis
 Hugh Thornton, G, Illinois (86)
- 4. Khaled Holmes, C/G, USC (121)
- 5A. Montori Hughes, DT, UT Martin (139) (From Cleveland for D4-14)
- 5B. To San Francisco with D4-12
- 6. John Boyett, S, Oregon (192) 7A. Kerwynn Williams, RB, (230) Utah State
- 7B. Justice Cunningham, TE, (254) South Carolina (Compensatory)

2014 (Pos: 26-27)

- 1. To Cleveland for RB-Trent Richardson
- Jack Mewhort, T/G, Ohio State (59)
 Donte Moncrief, WR, Mississippi (90)
- Donte Moncriet, WH, Mississippi (90
 To Cleveland for DT-Montori Hughes
- 5. Jonathan Newsome, DE, Ball State (166)
- 6. Andrew Jackson, ILB, Western
- Kentucky (203) 7A. Ulrick John, T, Georgia State (232)
- (From Baltimore for C-A.Q. Shipley)

7B. To St. Louis for CB-Josh Gordy

2015 (Pos: 29)

- Phillip Dorsett, WR, Miami
 To Tampa Bay with D4b-15 for D3a-15, D4a-15
- 3A. D'Joun Smith, CB, Florida Atlantic (65) (From Tampa Bay with D4a-15 for D2-15, D4b-15)
- 3B. Henry Anderson, DE, Stanford (93)
- 4A. Clayton Geathers, S, Central Florida (109) (From Tampa Bay with D3a-15 for D2-15, D4b-15)
- 4B. To Tampa Bay with D2-15 for D3a-15, D4a-15
- 5A. David Parry, DT, Stanford (151) (From San Francisco for D5b-15, D7a-15)
- 5B. To San Francisco with D7a-15 for D5a-15
- 6A. Josh Robinson, RB, Mississippi State (205)
- 6B. Amarlo Herrera, ILB, Georgia (207) (From Seattle for CB-Marcus Burley)
- 7A.To San Francisco with D5b-15 for D5a-15)
 - 7B. Denzelle Good, T, Mars Hill (255) (Compensatory)

2016 (Pos: 18-17-19)

- 1. Ryan Kelly, C, Alabama (18)
- 2A. To Green Bay for D2-16, D4a-16, D7-16
- 2B.T.J. Green, S, Clemson (57 (From Green Bay with D4a-16, D7-16 for D2-16)
- 3. Le'Raven Clark, T, Texas Tech (82
- 4A. Hassan Ridgeway, DT, Texas (116 4B. Antonio Morrison, ILB, Florida (125 (From Green Bay with D2-16, D7-16
- (From Green Bay with D2-16, D7-16 for D2-16)

 5. Joe Haeq, T, North Dakota State(155)
- 6. To Oakland for ILB-Sio Moore
- 7A.Trevor Bates, OLB, Maine (239) 7B. Austin Blythe, C, Iowa (248)
- (From Green Bay with D2-16, D4a-16 for D2-16)



(21)

2017 (Pos: 15-14-16)

(46)

(80)

- 1. Malik Hooker, S, Ohio State (15)
- Quincy Wilson, CB, Florida
 Tarell Basham, OLB, Ohio
- 4A. To San Francisco for D4c-17, D5b-17
- 4B. Zach Banner, T, USC (137) (From New England for TE-Dwayne Allen, D6-17)
- 4C. Marlon Mack, RB, South Florida (143) (From San Francisco with D5b-17 for D4a-17)
- 4D. Grover Stewart, DT, Albany State(144) 5A. Nate Hairston, CB, Temple (158)
- 5B. Anthony Walker, ILB, Northwestern (161) (From San Francisco with D4c-17 for D4a-17)
- 6. To New England with TE-Dwayne Allen for D4b-17
- 7. To Cleveland for DT-Billy Winn

2018 (Pos: 3-4)

- 1A.To New York Jets for D1-18, D2a-18, D2b-18, D2-19
- Quenton Nelson, G, Notre Dame (From New York Jets with D2a-18, D2b-18, D2-19 for D1-17)
- 2A. Darius Leonard, LB, S. Carolina St.(36)
- 2B. Braden Smith, G, Auburn (37) (From New York Jets with D1-17, D2b-18, D2-19 for D1-17)
- 2C. To Philadelphia for D2-18, D5-18
- 2D. Kemoko Turay, DE, Rutgers (52) (From Philadelphia with D5-18 for D2c-18)
- 2E. Tyquan Lewis, DE, Ohio State (64) (From Cleveland for D3-18, D6-18)
- 3. To Cleveland for D2-18
- 4. Nyheim Hines, RB, N.C. State (104)
- 5A.To Oakland for D5-18, D6-18
- 5B. Daurice Fountain, WR, Northern Iowa (159) (From Oakland with D6-18 for D5a-18)
- Jordan Wilkins, RB, Mississippi (169) (From Philadelphia with D2c-18 for D2c-18)
- 6A.To Cleveland with D3-18 for D2-18 6B. Deon Cain, WR, Clemson (185)
- (From Oakland with D5b-18 for D5a-18)
- 7A. Matthew Adams, LB, Houston (221 7B. Zaire Franklin, LB, Syracuse (235 (From New York Jets for DT-Henry Anderson)



Darius Leonard was named the NFL's 2018 Defensive Rookie of the Year.

2019 (Pos: 26-27)

- 1. To Washington for D2-19, D2-20 2A. Rock Ya-Sin, CB, Temple (34)
- (From New York Jets with D2a-18, D2b-18, D2-19 for D1-18)
- 2B. To Cleveland for D2c-19, D5a-19
- 2B. Ben Banogu, LB, TCU (49) (From Cleveland with D5a-19 for D2b-19)
- 2C. Parris Campbell, WR, Ohio State (59) 3. Bobby Okereke, LB, Stanford (89)
- 4A. Khari Willis, S, Michigan State (109) (From Oakland for D4b-19. D4c-19)
- 4B. To Oakland with D4c-19 for D4a-19
- 4C. To Oakland with D4b-19 for D4a-19
 5A. Marvell Tell III, CB, USC (144)
 From Cleveland with D2c-19 for D2b-
- 5B. E.J. Speed, LB, Tarleton State (164) 6. Gerri Green, DE, Miss, State (199)
- 7A. Jackson Barton, T, Utah (240)
 7B. Javon Patterson, C, Mississippi (246)
 From Philadelphia for DT-Hassan
 Ridgeway

2020 (Pos: 13-12-11-16-15-14)

- To San Francisco for DT-DeForest Buckner
- 2A. Michael Pittman Jr., WR, USC (34) (From Washington for D2-19)
- 2B. Jonathan Taylor, RB, Wisconsin (41) (From Cleveland for D2-20, D5-20)
- 3A. To Detroit with D6-20 for D3-20, D5-20, D6-20
- 3B. Julian Blackmon, S. Utah (85)
- Jacob Eason, QB, Washington (122)
 Danny Pinter, G, Ball State (149) (From Detroit with D3-20, D6-20 for
- D3-20, D6-20)
 6A. Rob Windsor, DT, Penn State (193)
 6B. Isaiah Rodgers, CB, UMass (211)
 (From Now York, Jote for CB Quipey
- (From New York Jets for CB-Quincy Wilson) 6C. Dezmon Patmon, WR, Wash. St. (212)
- (From New England with D6-20 for D6-20)
 6D.Jordan Glasgow, LB, Michigan (213)
- 6D. Jordan Glasgow, LB, Michigan (213 (From New England with D6-20 for D6-20)

2021 (Pos: 21-22-22-21)

- 1. Kwity Pave, DE, Michigan
- 2. Dayo Odeyingbo, DE, Vanderbilt (54)
 - To Philadelphia with conditional D2-22 for QB-Carson Wentz
 - . Kylen Granson, TE, SMU (127)
- 5. Shawn Davis, S, Florida (165) 6A. To New Orleans for D6b-21, D7a-21
- 6B. Sam Ehlinger, QB, Texas (218) (From New Orleans with D7a-21 for D6a-21)
- Mike Strachan, WR, Charleston (229) (From New Orleans with D6b-21 for D6a-21)
- 8. Will Fries, G/T, Penn State (248)



FREE AGENCY (1993-2021)

UNRESTRICTED FREE AGENTS LISTED ONLY

2021

Players Signed by Colts (4): T-Julién Davenport (Miami); S-Sean Davis (Pittsburgh); G-Chris Reed (Carolina); T-Sam Tevi (Los Angeles Chargers).

Former Colts Signed by Other Clubs (6): DT/DE-Denico Autry (Tennessee); QB-Jacoby Brissett (Miami); T-Le'Raven Clark (Philadelphia); CB-Tremon Smith (Houston); LB-Anthony Walker (Cleveland); S-Tavon Wilson (San Francisco).

2020

Players Signed by Colts (2): DT-Sheldon Day (San Francisco); QB-Phillip Rivers (Los Angeles Chargers). Former Colts Signed by Other Clubs (5): C-Josh Andrews (New York Jets); DT-Trevon Coley (Arizona); TE-Eric Ebron (Pittsburgh); WR-Devin Funchess (Green Bay); T/G-Joe Haeg (Tampa Bay).

2019

Players Signed by Colts (2): WR-Devin Funchess (Carolina); RB-Spencer Ware (Kansas City).

Former Colts Signed by Other Clubs (5): LB-Najee Goode (Jacksonville); WR-Ryan Grant (Oakland); WR-Dontrelle Inman (New England); S-J.J. Wilcox (Atlanta); DT-Al Woods (Seattle).

2018

Players Signed by Colts (4): DT/DE-Denico Autry (Oakland); WR-Ryan Grant (Washington); G-Matt Slauson (Los Angeles Chargers); ILB-Najee Goode (Philadelphia).

Former Colts Signed by Other Clubs (5): ILB-Jon Bostic (Pittsburgh); RB-Frank Gore (Miami); CB-Rashaan Melvin (Oakland); OLB-Barkevious Mingo (Seattle); WR-Donte Moncrief (Jacksonville).

2017

Players Signed by Colts (11): WR-Kamar Aiken (Baltimore); ILB-Jon Bostic (Detroit); DT-Johnathan Hankins (New York Giants); DE-Margus Hunt (Cincinnati); P-Jeff Locke (Minnesota); OLB-Barkevious Mingo (New England); G/C-Brian Schwenke (Tennessee); OLB-Jabaal Sheard (New England); OLB-John Simon (Houston); ILB-Sean Spence (Tennessee); TE-Brandon Williams (Seattle).

Former Colts Signed by Other Clubs (3): S-Mike Adams (Carolina); LB-Chris Carter (Washington); G-Hugh Thornton (Atlanta).

2016

Players Signed by Colts (4): CB-Patrick Robinson (San Diego); RB-Jordan Todman (Pittsburgh); QB-Scott Tolzien (Green Bay); RB-Robert Turbin (Dallas).

Former Colts Signed by Other Clubs (5): S-Colt Anderson (Buffalo); TE-Coby Fleener (New Orleans); ILB-Jerrell Freeman (Chicago); S-Dwight Lowery (San Diego); CB-Greg Toler (Washington).

2015

Players Signed by Colts (5): WR-Vincent Brown (Oakland); OLB-Trent Cole (Philadelphia); RB-Frank Gore (San Francisco); ILB-Nate Irving (Denver); S-Dwight Lowery (Atlanta).

Former Colts Signed by Other Clubs (3): S-Sergio Brown (Jacksonville); CB-Josh Gordy (New York Giants); DE-Cory Redding (Arizona).

2014

Players Signed by Colts (3): DT-Arthur Jones (Baltimore); WR-Hakeem Nicks (New York Giants); S-Colt Anderson (Philadelphia).

Former Colts Signed by Other Clubs (8): S-Antoine Bethea (San Francisco); RB-Donald Brown (San Diego); ILB-Kavell Conner (San Diego); WR-Darrius Heyward-Bey (Pittsburgh); G-Jeff Linkenbach (Kansas City); DE-Ricardo Mathews (Houston); G-Mike McGlynn (Washington); CB-Cassius Vaughn (Detroit).



2013

Players Signed by Colts (8): T-Gosder Cherilus (Detroit); DT-Aubrayo Franklin (San Diego); DT-Ricky Jean Francois (San Francisco); S-LaRon Landry (New York Jets); OLB-Lawrence Sidbury (Atlanta); G-Donald Thomas (New England); CB-Greg Toler (Arizona); OLB-Erik Walden (Green Bay).

Former Colts Signed by Other Clubs (6): WR-Donnie Avery (Kansas City); LB-Moise Fokou (Tennesse); NT-Antonio Johnson (Tennessee); G-Seth Olsen (Minnesota); CB-Jerraud Powers (Arizona); QB-Drew Stanton (Arizona).

2012

Players Signed by Colts (6): WR-Donnie Avery (Tennessee); OL-Mike McGlynn (Cincinnati); DT-Brandon McKinney (Baltimore); DL-Cory Redding (Baltimore); C-Samson Satele (Oakland); S-Tom Zbikowski (Baltimore).

Former Colts Signed by Other Clubs (12): DE-Jamaal Anderson (Cincinnati); FS-Stevie Brown (New York Giants); FB-Jerome Felton (Minnesota); WR-Pierre Garcon (Washington); WR-Anthony Gonzalez (New England); CB-Jacob Lacey (Detroit); OT-Quinn Ojinnaka (St. Louis); QB-Dan Orlovsky (Tampa Bay); C-Mike Pollak (Carolina); C-Jeff Saturday (Green Bay); TE-Jacob Tamme (Denver); LB-Philip Wheeler (Oakland).

2011

Players Signed by Colts (1): LB-Ernie Sims (Philadelphia).

Former Colts Signed by Other Clubs (1): LB-Clint Session (Jacksonville).

2010

Players Signed by Colts (0): None.

Former Colts Signed by Other Clubs (0): None.

2009

Players Signed by Colts (1): LB-Adam Seward (Carolina).

Former Colts Signed by Other Clubs (4): DB-Keiwan Ratliff (Pittsburgh); DT-Darrell Reid (Denver); RB-Dominic Rhodes (Buffalo); P-Hunter Smith (Washington).

2008

Players Signed by Colts (0): None.

Former Colts Signed by Other Clubs (3): LB-Rocky Boiman (Philadelphia); DT-Dan Klecko (Philadelphia); OG-Jake Scott (Tennessee).

2007

Players Signed by Colts (2): OG-Rick DeMulling (Detroit); TE-Mike Seidman (Carolina).

Former Colts Signed by Other Clubs (4): DB-Jason David (New Orleans); DB-Nick Harper (Tennessee); LB-Cato June (Tampa Bay); RB-Dominic Rhodes (Oakland).

2006

Players Signed by Colts (1): K-Adam Vinatieri (New England).

Former Colts Signed by Other Clubs (4): RB-Edgerrin James (Arizona); LB-David Thornton (Tennessee); DT-Larry Tripplett (Buffalo); K-Mike Vanderjagt (Dallas).

2005

Players Signed by Colts (1): DT-Corey Simon (Philadelphia).

Former Colts Signed by Other Clubs (3): DB-Idrees Bashir (Carolina); OG-Rick DeMulling (Detroit); LB-Jim Nelson (Baltimore).

2004

Players Signed by Colts (0): None.

Former Colts Signed by Other Clubs (4): WR-JaJuan Dawson (New York Giants); DB-David Macklin (Arizona); LB-Marcus Washington (Washington); WR-Terrence Wilkins (Miami).

2003

Players Signed by Colts (4): DB-Rich Coady (Tennessee); LB-Jim Nelson (Minnesota); DT-Montae Reagor (Denver); WR-Brandon Stokley (Baltimore).

Former Colts Signed by Other Clubs (3): RB-Jim Finn (New York Giants); DE-Chukie Nwokorie (Green Bay); LB-Mike Peterson (Jacksonville).



2002

Players Signed by Colts (5): DT-James Cannida (Tampa Bay); LB-Greg Favors (Tennessee); DB-Walt Harris (Chicago); WR-Qadry Ismail (Baltimore); C/G-Jim Pyne (Philadelphia).

Former Colts Signed by Other Clubs (5): OG-Steve McKinney (Houston); OG-Larry Moore (Washington); WR-Jerome Pathon (New Orleans); LB-Ryan Phillips (New England); WR-Tony Simmons (Houston).

2001

Players Signed by Colts (2): DT-Christian Peter (New York Giants); LB-Mike Morton (Green Bay).

Former Colts Signed by Other Clubs (2): DB-Jason Belser (Kansas City); DE-Bernard Whittington (Cincinnati).

2000

Players Signed by Colts (1): DL-Bernard Holsey (New York Giants). Former Colts Signed by Other Clubs (0): None.

1999

Players Signed by Colts (7): LB-Jeff Brady (Carolina); DE-Chad Bratzke (New York Giants); QB-Stoney Case (Arizona); DB-Chad Cota (New Orleans); RB-Darick Holmes (Green Bay); OL-Sale Isaia (Baltimore); DE-Shawn King (Carolina).

Former Colts Signed by Other Clubs (4): P-Chris Gardocki (Cleveland); DB-Tim Hauck (Philadelphia); WR-Torrance Small (Philadelphia); DL-Jeff Zgonina (St. Louis).

1998

Players Signed by Colts (5): LB-Myron Baker (Carolina); DB-Jeff Burris (Buffalo); LB-Jeff Herrod (Philadelphia); OG-Tom Myslinski (Pittsburgh); WR-Torrance Small (St. Louis).

Former Colts Signed by Other Clubs (4): WR-Sean Dawkins (New Orleans); DB-Derwin Gray (Carolina); OT-Jason Mathews (Tampa Bay); WR-Brian Stablein (New England).

1997

Players Signed by Colts (3): DB-Robert Blackmon (Seattle); DE-Al Fontenot (Chicago); DB-Carlton Gray (Seattle). Former Colts Signed by Other Clubs (2): DB-Ray Buchanan (Atlanta-transitional); DT-Tony Siragusa (Baltimore).

1996

Players Signed by Colts (5): LB-Elijah Alexander (Denver); OT-Troy Auzenne (Chicago); DB-Derrick Frazier (Philadelphia); C/G-Jay Leeuwenburg (Chicago); OL-Doug Widell (Detroit).

Former Colts Signed by Other Clubs (3): DB-Ashley Ambrose (Cincinnati); OG-Joe Staysniak (Green Bay); OT-Will Wolford (Pittsburgh).

1995

Players Signed by Colts (3): WR-Willie "Flipper" Anderson (St. Louis); P-Chris Gardocki (Chicago); TE-Ed West (Green Bay).

Former Colts Signed by Other Clubs (7): K-Dean Biasucci (Pittsburgh); TE-Kerry Cash (Oakland); OL-Cecil Gray (Oakland); QB-Don Majkowski (Detroit); OT-Zefross Moss (Detroit); DT-Thomas Sims (Minnesota); P-Rohn Stark (Pittsburgh).

1994

Players Signed by Colts (2): LB-Tony Bennett (Green Bay); WR-Floyd Turner (New Orleans). Former Colts Signed by Other Clubs (0): None.

1993

Players Signed by Colts (3): WR-Aaron Cox (St. Louis); C-Kirk Lowdermilk (Minnesota); OT-Will Wolford (Buffalo).

Former Colts Signed by Other Clubs (2): WR-Bill Brooks (Buffalo); DB-Mike Prior (Green Bay).



"PLAN B" FREE AGENCY (1989-1992)

1992

Players Signed by Colts (5): WR-Reggie Langhorne (Cleveland); OL-Trevor Matich (New York Jets); OG-Ron Solt (Philadelphia); P/OB-Tom Tupa (Phoenix); LB-Carl Zander (Cincinnati).

Former Colts Signed by Other Clubs (9): OL-Brian Baldinger (Buffalo); TE-Pat Beach (New York Jets); OL-Brian Blados (Seattle); QB-Rusty Hilger (Seattle); LB-Matt Jaworski (Pittsburgh); LB-Brian Jones (Miami); RB-Bruce Perkins (Cleveland); DB-Keith Taylor (New Orleans); DB-Charles Washington (Green Bay).

1991

Players Signed by Colts (2): DL-Travis Davis (New Orleans); LB-Cedric Figaro (San Diego).

Former Colts Signed by Other Clubs (6): LB-O'Brien Alston (Los Angeles Raiders); DL-Jeff Faulkner (Phoenix); RB-Ivy Joe Hunter (New England); LB-Kurt Larson (Green Bay); TE-Eugene Riley (Detroit); LB-Matt Vanderbeek (Minnesota).

1990

Players Signed by Colts (0): None.

Former Colts Signed by Other Clubs (8): TE-Mark Boyer (New York Jets); TE-John Brandes (Washington); DE-Ezra Johnson (Houston); LB-Cliff Odom (Miami); DB-Anthony Parker (New York Jets); DB-Bruce Plummer (San Diego); OG-Ben Utt (Atlanta); DB-Charles Washington (Kansas City).

1989

Players Signed by Colts (7): DB-Keith Bostic (Houston); LB-Phillip Brown (Atlanta); DL-Sam Clancy (Cleveland); C-Stan Eisenhooth (Seattle); DB-Bruce Plummer (Miami); WR-Clarence Weathers (Cleveland); DL-Mitch Willis (Atlanta).

Former Colts Signed by Other Clubs (7): WR-Mark Bellini (Phoenix); DT-Byron Darby (Los Angeles Rams); QB-Gary Hogeboom (Phoenix); LB-Barry Krauss (Cleveland); LB-Orlando Lowry (Kansas City); OT-Joel Patten (San Diego); DB-Willie Tullis (Detroit).

*List includes Unrestricted, Restricted and "Plan B" free agents and does not include free agents signed after being waived.





COLTS REGULAR SEASON ATTENDANCE HISTORY BY OPPONENT

HOME GAMES

OPPONENT	NO.	ATTENDANCE	LARGEST	DATE	SMALLEST	DATE
Dolphins	38	2,106,776	66,479	11/4/12	19,073	1/2/83
Patriots	38	2,046,933	67,476	11/15/09	34,127	12/20/81
Bills	34	1,781,163	64,366	11/25/12	37,927	9/30/79
Jets	35	1,750,397	67,222	12/27/09	*7,480	9/27/20
Titans	28	1,577,084	67,188	1/2/11	*12,464	11/29/20
Rams	22	1,184,835	66,004	11/10/13	27,268	11/22/53
Jaguars	20	1,177,400	67,147	12/19/10	*9,976	1/3/21
49ers	22	1,173,843	66,229	11/1/09	23,875	11/28/54
Lions	22	1,155,511	66,281	12/14/08	25,159	10/3/53
Packers	23	1,153,622	67,020	10/7/12	*12,495	11/22/20
Texans	19	1,120,454	66,957	12/30/12	*9,992	12/20/20
Bears	21	1,104,276	66,822	9/7/08	23,093	11/21/54
Washington	17	941,664	65,352	11/30/15	32,944	12/23/56
Browns	16	900,156	65,035	9/18/11	37,285	11/2/75
Bengals	17	848,275	67,404	11/14/10	*12,453	10/18/20
Chargers	15	845,515	66,085	11/28/10	47,950	11/30/86
Broncos	14	826,968	67,248	12/13/09	37,959	11/10/74
Steelers	11	654,284	66,583	11/24/16	42,575	11/3/57
Vikings	11	579,668	63,912	9/16/12	*2,500	9/20/20
Cardinals	11	574,820	63,137	9/17/17	32,782	11/22/81
Chiefs	10	531,561	66,869	10/10/10	29,936	12/21/80
Cowboys	8	488,311	67,471	12/5/10	56,860	10/31/99
Falcons	8	473,226	65,218	11/6/11	56,715	9/17/67
Eagles	8	447,464	64,871	9/15/15	44,952	12/19/93
Raiders	7	398,673	65,412	9/8/13	41,023	9/28/75
Buccaneers	7	377,874	65,696	11/29/15	39,756	9/9/79
Saints	6	338,304	66,420	10/25/15	48,480	9/27/98
Giants	6	331,397	67,275	9/19/10	27,088	10/2/54
Ravens	6	314,003	66,153	10/12/08	*12,200	11/8/20
Seahawks	4	231,790	66,608	10/6/13	49,876	10/2/94
Panthers	4	179,192	63,928	11/27/11	58,182	12/27/98
TOTAL	508	27.615.439				

^{*}Played during 2020 COVID-19 season





ROAD GAMES

							OVERALL
OPPONENT	NO.	ATTENDANCE	LARGEST	DATE	SMALLEST	DATE	TOTAL
Dolphins	35	2,192,485	80,010	12/16/72	45,236	12/4/88	4,299,261
Patriots	38	2,037,931	68,756	2004, 05, 06, 10,11,12	19,429	12/6/92	4,084,864
Bills	36	2,179,720	79,404	10/16/94	9,860	10/4/87	3,960,883
Jets	36	2,168,836	79,469	9/20/98	33,684	12/13/92	3,919,233
Titans	24	1,463,605	69,978	12/30/18	*13,949	11/12/20	3,040,689
Rams	22	1,278,054	100,202	12/6/58	26,696	12/5/53	2,462,889
Texans	19	1,292,146	71,891	10/16/16	*12,316	12/6/20	2,412,600
Jaguars	20	1,227,843	83,764	10/2/16	*14,100	9/13/20	2,405,243
Lions	21	1,120,272	80,638	11/16/80	*0	11/1/20	2,275,783
49ers	22	1,040,827	69,732	9/22/13	23,432	12/13/53	2,214,670
Bears	22	1,027,979	66,944	11/5/00	*0	10/4/20	2,132,255
Packers	21	874,094	78,437	11/6/16	18,713	10/18/53	2,027,716
Browns	14	932,010	80,132	10/14/62	*11,759	10/11/20	1,832,166
Broncos	11	830,945	76,939	9/7/15	74,680	10/15/89	1,657,913
Washington	14	713,097	87,883	10/17/10	23,566	10/31/54	1,654,761
Bengals	13	700,862	65,995	11/20/05	43,991	12/7/80	1,549,137
Chargers	12	603,767	68,428	11/23/08	25,363	9/8/19	1,449,282
Steelers	15	748,530	64,043	11/9/08	*0	12/27/20	1,402,814
Chiefs	12	749,771	78,357	9/3/00	21,762	11/24/85	1,281,332
Vikings	14	674,304	66,820	12/18/16	30,787	9/23/62	1,253,972
Eagles	11	666,488	72,200	11/15/81	27,813	11/15/53	1,113,952
Giants	10	662,602	78,622	9/10/06	33,982	11/13/55	993,999
Cowboys	8	495,331	91,899	12/21/15	25,500	10/30/60	983,642
Falcons	9	499,028	70,433	11/22/15	30,397	12/7/86	972,254
Raiders	10	453,992	62,000	12/16/07	*0	12/13/20	852,665
Cardinals	5	251,220	62,692	9/27/09	31,885	12/2/90	826,040
Ravens	7	492,391	71,320	11/22/09	68,898	11/29/98	806,394
Saints	7	459,872	80,636	10/19/69	49,009	12/24/89	798,176
Seahawks	8	476,149	68,872	10/1/17	39,574	12/4/94	707,939
Buccaneers	7	326,687	65,647	10/6/03	25,577	12/15/85	704,561
Panthers	4	259,827	74,136	11/2/15	49,841	12/3/95	439,019

TOTAL 506 28,900,665
*Played during 2020 COVID-19 season

56,516,104

COLTS IN OVERTIME

	*Playoffs **Playoffs (Double 0	Overtime)	#Season Open	ier	
DATE	OPPONENT	SITE	COIN TOSS	SCORE	ELAPSED
12/28/58*	N.Y. Giants RESULT: Alan Ameche 1 run	New York	N.Y. Giants	W 23-17	8:15
12/26/65*	Green Bay RESULT: Don Chandler 25 FG	Green Bay	Green Bay	L 10-13	13:39
12/14/75	Miami RESULT: Toni Linhart 31 FG	Baltimore	Miami	W 10-7	12:44
12/24/77**	Oakland RESULT: Dave Casper 10 pass from Ken Stabler	Baltimore	Colts	L 31-37	15:43
9/9/79#	Tampa Bay RESULT: Neil O'Donoghue 31 FG	Baltimore	Colts	L 26-29	1:41
12/19/82	Green Bay RESULT: Tie Game	Baltimore	Green Bay	T 20-20	15:00
9/4/83#	New England RESULT: Johnie Cooks 52 fumble return	Foxboro	New England	W 29-23	0:30
9/25/83	Chicago RESULT: Raul Allegre 33 FG	Baltimore	Colts	W 22-19	4:51
9/4/88#	Houston RESULT: Tony Zendejas 35 FG	Indianapolis	Colts	L 14-17	3:51



COLTS IN OVERTIME (CONT...)

DATE	OPPONENT	SITE	COIN TOSS	SCORE	ELAPSED
10/29/89	New England RESULT: Greg Davis 51 FG	Indianapolis	New England	L 20-23	9:57
12/10/89	Cleveland RESULT: Mike Prior 58 interception return	Indianapolis	Cleveland	W 23-17	10:54
12/8/91	New England RESULT: Michael Timpson 45 pass from Hugh Millen	Foxboro	Colts	L 17-23	8:55
10/11/92	N.Y. Jets RESULT: Dean Biasucci 47 FG	Indianapolis	Colts	W 6-3	3:01
11/15/92	New England RESULT: Charlie Baumann 18 FG	Indianapolis	Colts	L 34-37	3:25
11/29/92	Buffalo RESULT: Dean Biasucci 40 FG	Indianapolis	Colts	W 16-13	3:51
9/3/95#	Cincinnati RESULT: Doug Pelfrey 47 FG	Indianapolis	Cincinnati	L 21-24	2:36
9/10/95	N.Y. Jets RESULT: Mike Cofer 52 FG	East Rutherford	N.Y. Jets	W 27-24	4:27
10/8/95	Miami RESULT: Cary Blanchard 27 FG	Miami	Colts	W 27-24	4:58
10/6/96	Buffalo RESULT: Steve Christie 39 FG	Buffalo	Colts	L 13-16	9:22
12/11/96	Buffalo RESULT: Cary Blanchard 49 FG	Indianapolis	Buffalo	W 13-10	8:14
9/27/98	New Orleans RESULT: Cam Cleeland 33 pass from Danny Wuerffel	Indianapolis	New Orleans	L 13-19	6:10
12/30/00*	Miami RESULT: Lamar Smith 17 run	Miami	Miami	L 17-23	11:26
11/24/02	Denver RESULT: Mike Vanderjagt 51 FG	Denver	Colts	W 23-20	5:38
10/6/03	Tampa Bay RESULT: Mike Vanderjagt 29 FG	Tampa Bay	Tampa Bay	W 38-35	11:13
10/12/03	Carolina RESULT: John Kasay 47 FG	Indianapolis	Carolina	L 20-23	5:39
12/26/04	San Diego RESULT: Mike Vanderjagt 30 FG	Indianapolis	Colts	W 34-31	2:47
1/13/09*	San Diego RESULT: Darren Sproles 22 run	San Diego	San Diego	L 17-23	6:20
12/15/10	Dallas RESULT: David Buehler 38 FG	Indianapolis	Colts	L 28-31	7:05
10/28/12	Tennessee RESULT: Vick Ballard 16 pass from Andrew Luck	Tennessee	Colts	W 19-13	4:49
10/4/15	Jacksonville RESULT: Adam Vinatieri 27 FG	Indianapolis	Jacksonville	W 16-13	10:24
11/2/15	Carolina RESULT: Graham Gano 52 FG	Carolina	Colts	L 26-29	9:38
10/16/16	Houston RESULT: Nick Novak 33 FG	Houston	Colts	L 23-26	6:47
9/17/17	Arizona RESULT: Phil Dawson 30 FG	Indianapolis	Colts	L 13-16	6:58
10/8/17	San Francisco RESULT: Adam Vinatieri 51 FG	Indianapolis	Colts	W 26-23	13:22
12/10/17	Buffalo RESULT: LeSean McCoy 21 run	Buffalo	Buffalo	L 7-13	13:27
9/30/18	Houston RESULT: Ka'imi Fairbairn 37 FG	Indianapolis	Colts	L 34-37	10:00



DATE	OPPONENT	SITE	COIN TOSS	SCORE	ELAPSED
9/8/19	Los Angeles Chargers RESULT: Austin Ekeler 7 run	Los Angeles	Chargers	L 24-30	4:59
11/22/20	Green Bay RESULT: Rodrigo Blankenship 39 FG	Indianapolis	Packers	W 34-31	2:50

REGULA	R SEASON	16-16-1	PLAYOFFS	1-4	BALTIMOI	RE (1953-83)	INDIANAF	POLIS (1984-Present)
Home	10-10-1		Home	0-1	Overall	4-3-1	Overall	13-17
Away	6-6		Away	1-3	Home	2-2-1	Home	8-9
					Away	2-1	Away	5-8

WIN COIN TOSS 8-11 LOSE COIN TOSS 9-9-1

COLTS OVERTIME RECORDS BY OPPONENT

Arizona	0-1	Denver	1-0	N.Y. Giants	1-0
Buffalo	2-2	Green Bay	1-1-1	N.Y. Jets	2-0
Carolina	0-2	Houston	0-2	Oakland/Las Vegas	0-1
Chicago	1-0	Jacksonville	1-0	San Diego/Los Angeles	1-2
Cincinnati	0-1	Miami	2-1	San Francisco	1-0
Cleveland	1-0	New England	1-3	Tampa Bay	1-1
Dallas	0-1	New Orleans	0-1	Tennessee	1-1





SERVICE

SERVICE

MOST GAMES PLAYED

ZII	Reggie vvayne, ZUU1-14	
208	Peyton Manning, 1998-10	
206	John Unitas, 1956-72	
205	Adam Vinatieri, 2006-19	
198	Eugene Daniel, 1984-96	
197	Rohn Stark, 1982-94	
197	Jeff Saturday, 1999-11	
192	Justin Snow, 2000-11	
192	Robert Mathis, 2003-16	
190	Marvin Harrison, 1996-08	
184	David Lee, 1966-78	
184	Ray Donaldson, 1980-92	

MOST CONSECUTIVE GAMES PLAYED

208	Peyton Manning, 1998-
192	Justin Snow, 2000-11
189	Reggie Wayne, 2001-13
160	Hunter Smith, 1999-08
155	Jerry Logan, 1963-72

MOST SE	ASONS
17	John Unitas, 1956-72
14	Peyton Manning, 1998-11
14	Reggie Wayne, 2001-14
14	Robert Mathis, 2003-16
14	Adam Vinatieri, 2006-19
13	Gino Marchetti, 1953-64, 1966
13	Raymond Berry, 1955-67
13	Dick Szymanski, 1955, 1957-68
13	David Lee, 1966-78
13	Ray Donaldson, 1980-92
13	Rohn Stark, 1982-94
13	Eugene Daniel, 1984-96
13	Marvin Harrison, 1996-08
13	Jeff Saturday, 1999-11

SCORING

SCORING

MOST CONSECUTIVE GAMES SCORING

130	Adam Vinatieri, G1-2006/G16-2014
118	Mike Vanderjagt, G10-1998/G16-2005
58	Lou Michaels, G13-1965/G14-1969
55	Steve Myhra, G8-1957/G14-1961
55	Dean Biasucci, G11-1987/G2-1991

MOST CONSECUTIVE GAMES SCORING (ROOKIE)

16	Rodrigo Blankenship, G1-16, 202
14	lim O'Brian G1-1/L 1970

	01111 0 111011, 01 1 1, 1070
11	Raul Allegre, G1-11, 1983
10	Buck McPhail, G1-10, 1953
7	Curtis Dickey G7-13 1980

- Alan Ameche, G1-5, 1955
- 5 Steve Myhra, G8-12, 1957

Jonathan Taylor, G12-16, 2020

MOST SEASONS LEADING TEAM 12 Adam Vinatieri, 2006-08, 2010-18

- q Dean Biasucci, 1986-94
- 8 Mike Vanderjagt, 1998-05
- 5 Lenny Moore, 1956-58, 1960, 1964
- 4 Lou Michaels, 1965-68
- 4 Toni Linhart, 1974, 1976-78

MOST CONSECUTIVE SEASONS LEADING TEAM

10 Adam Vinatieri, 2010-19 9 Dean Biasucci, 1986-94 8 Mike Vanderjagt, 1998-05

- 4 Lou Michaels, 1965-68
- 3 Lenny Moore, 1956-58
- 3 Jim O'Brien, 1970-72 3 Toni Linhart, 1976-78
 - 3 Raul Allegre, 1983-85
- Adam Vinatieri, 2006-08

POINTS

MOST POINTS (GAME)

- 24 Lenny Moore vs. Chi, Oct. 4, 1958
- 24 Lenny Moore vs. L.A. Rams, Oct. 16, 1960
- 24 Lenny Moore vs. Min, Oct. 1, 1961 2/
- Lydell Mitchell vs. Buf, Oct. 12, 1975 24 Eric Dickerson vs. Den, Oct. 31, 1988
- Joseph Addai vs. Phi, Nov. 26, 2006 24

MOST POINTS (ROOKIE-GAME)

- Joseph Addai vs. Phi, Nov. 26, 2006 24
- 18 Billy Vessels vs. L.A. Rams, Nov. 25, 1956
- 18 Marshall Faulk vs. Hou, Sept. 4, 1994
- 18 Marvin Harrison at K.C., Dec. 15, 1996
- 18 Edgerrin James at Phi, Nov. 21, 1999 18 Edgerrin James at Cle. Dec. 26, 1999

MOST KICK-SCORING POINTS (GAME)

- 18 Lou Michaels vs. S.F., Sept. 25, 1966
- 17 Lou Michaels vs. Stl, Oct. 12, 1964
- 17 Cary Blanchard at Buf, Sept. 21, 1997
- 17 Mike Vanderjagt, vs. Den, Jan. 6, 2002 17 Mike Vanderjagt at Ten, Dec. 7, 2003
- Adam Vinatieri vs. Chi, Oct. 9, 2016

MOST POINTS (SEASON)

- Mike Vanderjagt, 2003 157
- 145 Mike Vanderjagt, 1999
- 140 Adam Vinatieri, 2014
- 140 Adam Vinatieri, 2013
- 139 Rodrigo Blankenship, 2020 135 Cary Blanchard, 1996
- 129 Adam Vinatieri, 2010
- 125 Mike Vanderjagt, 2001
- 125 Adam Vinatieri, 2016
- 121 Mike Vanderjagt, 2000 121 Mike Vanderjagt, 2005
- 120 Lenny Moore, 1964

MOST POINTS (ROOKIE)

139 Rodrigo Blankenship, 2020

- Raul Allegre, 1983
- 104 Mike Vanderjagt, 1998
- 102 Edgerrin James 1999
- 93 Jim O'Brien, 1970
- 78 Curtis Dickey, 1980

MOST NON KICK-SCORING POINTS (SEASON)

- Lenny Moore, 1964 120 Edgerrin James, 2000 110
- 102 Edgerrin James, 1999
- Joseph Addai, 2007 92

MOST SEASONS 100+ POINTS

- 11 Adam Vinatieri, 2006-08, 2010, 2012-18 8 Mike Vanderiagt, 1998-05
- Lou Michaels, 1964-65, 1967-68 4
- 2 Cary Blanchard, 1996-97
- 2 Edgerrin James, 1999-00
 - - Allegre/Biasucci/Linhart/Martin/Moore/Blankenship

MOST CONSECUTIVE SEASONS 100+ POINTS

- 8 Mike Vanderjagt, 1998-05
- 7 Adam Vinatieri, 2012-18
- 3
- Adam Vinatieri, 2006-08 Lou Michaels, 1964-65, 1967-68
- 2 Cary Blanchard, 1996-97
 - Edgerrin James, 1999-00



MOST POINTS (CAREER)

Adam Vinatieri, 2006-19 1,515 995 Mike Vanderiagt, 1998-05 702 Dean Biasucci, 1984, 1986-94 778 Marvin Harrison, 1996-08 678 Lenny Moore, 1956-67

TOUCHDOWNS

GAME

MOST (GAME)

Lenny Moore vs. Chi, Oct. 4, 1958

Lenny Moore vs. L.A. Rams, Oct. 16, 1960

4 Lenny Moore vs. Min, Oct. 1, 1961

Lydell Mitchell vs. Buf, Oct. 12, 1975 Δ Eric Dickerson vs. Den, Oct. 31, 1988

Joseph Addai vs. Phi. Nov. 26, 2006

MOST (ROOKIE-GAME)

Joseph Addai vs. Phi, Nov. 26, 2006

Billy Vessels vs. L.A. Rams, Nov. 25, 1956

3 Marshall Faulk vs. Hou, Sept. 4, 1994

3 Marvin Harrison at K.C., Dec. 15, 1996 3

Edgerrin James at Phi, Nov. 21, 1999 Edgerrin James at Cle. Dec. 26, 1999

MOST CONSECUTIVE GAMES SCORING TO

18 Lenny Moore, G7-9-1963, G1-1964/G1-1965

Lydell Mitchell, G6-1975/G2-1976 11

8 Edgerrin James, G3-10, 2005

Raymond Berry, G8-1959/G2-1960 7

Curtis Dickey, G7-13, 1980

MOST CONSECUTIVE GAMES SCORING TD (ROOKIE)

Curtis Dickey, G7-13, 1980

Alan Ameche, G1-5, 1955

5 Jonathan Taylor, G12-16, 2020

Δ Lenny Moore, G3-6, 1956

4 Marshall Faulk, G8-11,1994 James Mungro, G11-14, 2002

SEASON

MOST (SEASON)

Lenny Moore, 1964 20

Edgerrin James, 2000

Edgerrin James, 1999

15 Lenny Moore, 1961

Lydell Mitchell, 1975 15

15 Eric Dickerson, 1988

15 Marvin Harrison, 2001

15 Marvin Harrison, 2004

Joseph Addai, 2007

MOST SEASONS LEADING TEAM

Lenny Moore, 1956-58, 1960-61, 1964

5 Marvin Harrison, 1996, 2001-02, 2004, 2006

4 Marshall Faulk, 1994-95, 1997-98

Edgerrin James, 1999-00, 2003, 2005 4

3 Tom Matte, 1967-69

Curtis Dickey, 1980-81, 1983

MOST CONSECUTIVE SEASONS LEADING TEAM

Lenny Moore, 1956-58

Tom Matte, 1967-69

MOST 10+ TD SEASONS

Marvin Harrison, 1999-06

Lenny Moore, 1957-58, 1960-61, 1964

4 Edgerrin James, 1999-00, 2003, 2005

3 Tom Matte 1967-69

Marshall Faulk, 1994-95, 1998

3 Reggie Wayne, 2004, 2007, 2009

2 Addai/Berry/Clark/Dickey/McCauley/Orr

Bulaich/Carr/Dickerson/Mitchell/Rhodes/Stokley/Ebron/Taylor

MOST CONSECUTIVE 10+ TD SEASONS

Marvin Harrison, 1999-06 8 3 Tom Matte, 1967-69

2 Lenny Moore, 1957-58, 1960-61 2 Raymond Berry, 1959-60

2 Don McCauley, 1975-76

2 Curtis Dickey, 1980-81

Marshall Faulk, 1994-95 2 2 Edgerrin James, 1999-00

MOST (ROOKIE)

17 Edgerrin James, 1999

13 Curtis Dickey, 1980

12 Marshall Faulk, 1994

12 Jonathan Taylor, 2020 10

Dominic Rhodes, 2001 (3 times) Last: Rodney Culver, 1992 9

CAREER

MOST (CAREER)

128 Marvin Harrison, 1996-08

113 Lenny Moore, 1956-67

82 Reggie Wayne, 2001-14

75 Edgerrin James, 1999-05 68 Raymond Berry, 1955-67

P.A.T.S

GAME

MOST MADE (GAME)

Tom Feamster vs. L.A. Rams, Nov. 5, 1956

Steve Myhra vs. G.B., Nov. 2, 1958 8

7 Steve Myhra vs. Chi, Oct. 4, 1958 Lou Michaels vs. Chi. Sept. 27, 1964 7

Lou Michaels at Atl, Nov. 12, 1967

Toni Linhart vs. NYJ. Nov. 16, 1975 7

7 Toni Linhart vs. Buf, Dec. 12, 1976

Raul Allegre vs. Buf, Oct. 6, 1985

7 Dean Biasucci vs. Den, Oct. 31, 1988

Mike Vanderjagt at N.O., Sept. 28, 2003

7 Mike Vanderjagt vs. Hou, Nov. 14, 2004

Adam Vinatieri vs. Was. Nov. 30, 2014 MOST MADE (ROOKIE-GAME)

Tom Feamster vs. LA Rams, Nov. 5, 1956

SEASON

MOST ATTEMPTS (SEASON)

Mike Vanderjagt, 2004 60

54 Lou Michaels, 1964

52 Toni Linhart, 1975

52 Mike Vanderjagt, 2005 51 Steve Myhra, 1958

Steve Myhra, 1959 51

Adam Vinatieri, 2007 51

51 Adam Vinatieri, 2010

MOST

ATTEMPTS (ROOKIE) 45 Rodrigo Blankenship, 2020

38 Jim O'Brien, 1970

26 Tom Feamster, 1956

24 George Hunt, 1973

24 Raul Allegre, 1983 Buck McPhail 1953

23 Mike Vanderjagt, 1998



MOST MADE (SEASON)

- Mike Vanderjagt, 2004 59
 - 53 Lou Michaels, 1964
- 52 Mike Vanderjagt, 2005
- 51 Toni Linhart, 1975
- 51 Adam Vinatieri, 2010

MOST MADE (ROOKIE) 43 Rodrigo Blankenship, 2020

- 36 Jim O'Brien, 1970
- 24 Tom Feamster, 1956
- George Hunt, 1973 22
- 22 Raul Allegre, 1983 Buck McPhail 1953
- HIGHEST PERCENTAGE (SEASON-20 ATT.)
- 100 Lou Michaels, 1965
 - 100 Jim O'Brien, 1972
 - 100 Toni Linhart, 1974
 - 100 Dean Biasucci (3), 1987, 1992, 1994
- 100 Cary Blanchard (3), 1995-97
- 100 Mike Vanderiagt (6), 1998-00, 2002-03, 2005
- 100 Adam Vinatieri (8) 2006, 2008, 2010-14, 2016
- 100 Matt Stover, 2009

HIGHEST PERCENTAGE (ROOKIE-SEASON-20 ATT.)

- 100 Mike Vanderiagt, 1998
- 95.6 Rodrigo Blankenship, 2020
- 947 Jim O'Brien, 1970
- 923 Tom Feamster, 1956
- 91.7 George Hunt, 1973 Raul Allegre, 1983

CARFER

MOST ATTEMPTS (CAREER)

- 524 Adam Vinatieri, 2006-19
- 346 Mike Vanderiagt, 1998-05
- 270 Lou Michaels, 1964-69
- 261 Dean Biasucci, 1984, 1986-94 194 Toni Linhart, 1974-79

MOST MADE (CAREER)

- 507 Adam Vinatieri, 2006-19
- Mike Vanderjagt, 1998-05 344
- 263 Lou Michaels, 1964-69
- 255 Dean Biasucci, 1984, 1986-94
- 184 Toni Linhart, 1974-79

MOST CONSECUTIVE PATS

- Adam Vinatieri, 2010-15 209
- 149 Mike Vanderjagt, 2001-04
- 125 Mike Vanderjagt, 1998-01
- 103 Lou Michaels 1964-66
- Adam Vinatieri, 2007-09

HIGHEST PERCENTAGE (CAREER-50 MIN.)

- 100 Cary Blanchard, 1995-97
- 99 4 Mike Vanderjagt, 1998-05
- Dean Biasucci, 1984, 1986-94 97 7
- 97.4 Lou Michaels, 1964-69
- Adam Vinatieri, 2006-19

FIELD GOALS

GAME

MOST ATTEMPTS (GAME)

- Steve Myhra vs. Stl Cardinals, Nov. 19, 1961
- I nu Michaels at Atl, Nov. 13, 1966
- 6 Toni Linhart vs. NYJ, Nov. 28, 1976
- Raul Allegre at Phi, Oct. 30, 1983

Dean Biasucci vs. Mia. Sept. 25, 1988 MOST ATTEMPTS (ROOKIE-GAME)

- Raul Allegre at Phi. Oct. 30, 1983
 - Jim O'Brien vs. Phi, Dec. 6, 1970 5
 - Raul Allegre at Den, Nov. 11, 1983 5
 - Rodrigo Blankenship vs. GB, Nov. 22, 2020

MOST FGS MADE (GAME)

- Lou Michaels vs. S.F., Sept. 25, 1966 5
- 5 Raul Allegre at Phi. Oct. 30, 1983
- Dean Biasucci vs. Mia, Sept. 25, 1988 5 5 Cary Blanchard at Buf. Sept. 21, 1997
- 5 Mike Vanderjagt vs. Den, 1/6/2002
- 5 Mike Vanderjagt vs. Bal, Oct. 13, 2002
- 5 Mike Vanderiagt at Ten. Dec. 7, 2003
- 5 Adam Vinatieri vs. Ten. Dec. 1, 2013
- 5 Adam Vinatieri vs. Chi. Oct. 9, 2016

MOST FGS MADE (ROOKIF-GAME)

- Raul Allegre at Phi, Oct. 30, 1983 5
- Raul Allegre at Den, Dec. 11, 1983 4 4 Mike Vanderjagt vs. Buf, Oct. 11, 1998
- Mike Vanderjagt vs. Car, Dec. 27, 1998 4
- 4 Rodrigo Blankenship vs. Min. Sept. 30, 2020
- Rodrigo Blankenship at Chi, Oct. 4, 2020
- Rodrigo Blankenship vs. G.B. Nov. 23, 2020

HIGHEST PERCENTAGE (GAME-5 MIN.)

- Lou Michaels vs. S.F., Sept. 25, 1966 100
 - Cary Blanchard at Buf, Sept. 21, 1997
- 100 Mike Vanderjagt vs. Den, Jan. 6, 2002
- 100 Mike Vanderjagt vs. Bal, Oct. 13, 2002 100 Mike Vanderiagt at Ten. Dec. 7, 2003
- 100 Adam Vinatieri vs. Ten, Dec. 1, 2013
- 100 Adam Vinatieri vs. Chi, Oct. 9, 2016

MOST 50+ FIELD GOALS (GAME)

- Dean Biasucci vs. Mia, Sept. 25, 1988 2
- Mike Vanderjagt at Den, Nov. 24, 2002
- Adam Vinatieri vs. Den., Oct. 27, 2019 2
- 2 Adam Vinatieri at S.D., Oct. 14, 2013
- 2 Adam Vinatieri vs. Chi, Oct. 9, 2016
- Adam Vinatieri vs. S.F., Oct. 8, 2017

LONGEST FIELD GOAL

- 58 Dan Miller at S.D., Dec. 26, 1982
- 56 Bert Rechichar vs. Chi, Sept. 27, 1953
- 55 Raul Allegre at Den, Dec. 11, 1983
- 55 Dean Biasucci at Den, Oct. 15, 1989
- Dean Biasucci at Mia, Dec. 30, 1990
- Adam Vinatieri vs. Den, Oct. 27, 2019
- 55 Adam Vinatieri vs. Den, Nov. 8, 2015
- 5/ Raul Allegre vs. S.D., Nov. 4, 1984
- Dean Biasucci at N.E., Nov. 11, 1990
- 54 Dean Biasucci at Sea, Sept. 29, 1991 54 Mike Vanderiagt at Den. Nov. 24, 2002
- 54 Adam Vinatieri vs. Jax, Oct. 4, 2015
- 54 Adam Vinatieri vs. Chi. Oct. 9, 2016
- 54 Adam Vinatieri vs. Hou, Dec. 31, 2017
- 54 Adam Vinatieri at N.E., Oct. 4, 2018
- 54 Adam Vinatieri at Hou, Dec. 9, 2018

LONGEST FIELD GOAL (ROOKIE)

- 58 Dan Miller at S.D., Dec. 26, 1982
- 55 Raul Allegre at Den, Dec. 11, 1983
- 53 Raul Allegre at Cin, Oct. 2, 1983 53
- Mike Vanderjagt at Bal, Nov. 29, 1998 53 Rodrigo Blankenship vs. Hou, Dec. 20, 2020
- Mike Vanderjagt, vs. N.O., Sept. 27, 1998

MOST CONSECUTIVE GAMES SCORING FIELD GOALS 23

- Mike Vanderjagt, G15-16, 2002/G1-4, G6, 2004 21 Cary Blanchard, G3-1996/G1-7, 1997
- Mike Vanderjagt, G3-16, 1999/G1-7, 2000 21
- Dean Biasucci, G8-16, 1988/G1-9, 1989 16 Adam Vinatieri, G8-16, 2015/G1-7, 2016

SEASON

MOST ATTEMPTS (SEASON)

- Cary Blanchard, 1997 41
- 40 Carv Blanchard, 1996 40 Adam Vinatieri, 2013
- Steve Mvhra, 1961



39	Jim Martin, 1963	HIGHE	ST PERCENTAGE (CAREER-30 MIN.)
39	Lou Michaels, 1966	87.5	Mike Vanderjagt, 1998-05
	ATTEMPTS (ROOKIE)	86.5	Rodrigo Blankenship, 2020
37	Rodrigo Blankenship, 2020	85.3	Adam Vinatieri, 2006-19
35	Raul Allegre, 1983	82.9	Cary Blanchard, 1995-97
34 MOST	Jim O'Brien, 1970	72.2 70.4	Raul Allegre, 1983-85
37	FGS MADE (SEASON-16 MIN.) Mike Vanderiget 2002		Dean Biasucci, 1984, 1986-94 CONSECUTIVE SUCCESSFUL FIELD GOALS
36	Mike Vanderjagt, 2003 Cary Blanchard, 1996	*44	Adam Vinatieri, G4-16, 2015/G1-9, 2016
35	Adam Vinatieri, 2013	42	Mike Vanderjagt, G15-16, 2002/G1, 2004
34	Mike Vanderjagt, 1999	35	Adam Vinatieri, G14-16, 2013/G1-16, 2014
32	Cary Blanchard, 1997	28	Mike Vanderjagt, G7-16, 1999/G1-2000
32	Rodrigo Blankenship, 2020	20	Adam Vinatieri, G2-11, 2017
HIGHE	ST PERCENTAGE (SEASON-20 MIN.)	*= NFL	Record
100	Mike Vanderjagt, 2003	MOST	50+ FIELD GOALS (CAREER)
96.8	Adam Vinatieri, 2014	37	Adam Vinatieri, 2006-19
92.9	Adam Vinatieri, 2010	18	Dean Biasucci, 1984, 1986-94
92.6	Mike Vanderjagt, 2000	14	Mike Vanderjagt, 1998-05
92.6	Adam Vinatieri, 2015	7	Raul Allegre, 1983-85
87.1	ST PERCENTAGE (ROOKIE-20 MIN.) Mike Vanderjagt, 1998	7	Cary Blanchard, 1995-97
86.5	Rodrigo Blankenship, 2020		CONSC. SUCCESSFUL 50+ FIELD GOALS
85.7	Raul Allegre, 1983	9	Adam Vinatieri, 2015-16
57.1	George Hunt, 1973	7	Adam Vinatieri, 2013-14
MOST	FGS MADE (ROOKIE)	6	Cary Blanchard, 1995-96
32	Rodrigo Blankenship, 2020	5 5	Mike Vanderjagt, 2001-03
30	Raul Allegre, 1983	ິນ	Adam Vinatieri, 2016-17
27	Mike Vanderjagt, 1998	DI	ICHING
19	Jim O'Brien, 1970	KU	JSHING
	50+ FIELD GOALS (SEASON)	RUSH	IING ATTEMPTS
7	Adam Vinatieri, 2016		ATTEMPTS (GAME)
6	Dean Biasucci, 1988 Mike Venderingt, 1999	40	Lydell Mitchell at NYJ, Oct. 20, 1974
5	Mike Vanderjagt, 1998 Cary Blanchard, 1996	38	Edgerrin James at Sea, Oct. 15, 2000
5	Adam Vinatieri, 2017	36	Eric Dickerson vs. Buf, Dec. 18, 1988
4	Raul Allegre, 1983	36	Edgerrin James vs. NYJ, Nov. 16, 2003
4	Adam Vinatieri, 2012	36	Frank Gore at Buf, Dec. 11, 2017
4	Adam Vinatieri, 2013	MOST	ATTEMPTS (ROOKIE-GAME)
4	Adam Vinatieri, 2015	34	Dominic Rhodes at Buf, Nov. 4, 2001
4	Adam Vinatieri, 2018	32	Edgerrin James at N.E., Sept. 19, 1999
	SEASONS 50+ FIELD GOALS	31	Frank Middleton at NYJ, Nov. 11, 1984
10	Dean Biasucci, 1984, 1986-94	31 30	Dominic Rhodes vs. Den, Jan.6, 2002
10	Adam Vinatieri, 2008, 2011-19	29	Jonathan Taylor vs. Jax, Jan. 4, 2020 Dominic Rhodes vs. Atl, Dec. 16, 2001
5	Mike Vanderjagt, 1998-99, 2001-03 Cary Blanchard, 1995-97		ATTEMPTS (SEASON)
2	Allegre/Michaels/Rechichar	388	Eric Dickerson, 1988
	CONSC. SEASONS 50+ FGS	387	Edgerrin James, 2000
10	Dean Biasucci, 1984, 1986-94	369	Edgerrin James, 1999
8	Adam Vinatieri, 2011-18	360	Edgerrin James, 2005
3	Cary Blanchard, 1995-97	334	Edgerrin James, 2004
3	Mike Vanderjagt, 2001-03		ATTEMPTS (ROOKIE)
2	Raul Allegre, 1983-84	369	Edgerrin James, 1999
2	Mike Vanderjagt, 1998-99	314	Marshall Faulk, 1994
		233	Dominic Rhodes, 2001
CARE	ER	232 226	Jonathan Taylor, 2020 Joseph Addai, 2006
MOST	ATTEMPTS (CAREER)	213	Alan Ameche, 1955
394	Adam Vinatieri, 2006-19		SEASONS LEADING TEAM
250	Dean Biasucci, 1984, 1986-94	6	Edgerrin James, 1999-00, 2002-05
248	Mike Vanderjagt, 1998-05	5	Alan Ameche, 1955-59
197	Lou Michaels, 1964-69	5	Tom Matte, 1963, 1967-69, 1971
116 MOST	Toni Linhart, 1974-79	5	Lydell Mitchell, 1973-77
336	FGS MADE (CAREER) Adam Vinatieri, 2006-19	5	Eric Dickerson, 1987-91
217	Mike Vanderjagt, 1998-05	5	Marshall Faulk, 1994-98
176	Dean Biasucci, 1984, 1986-94		CONSC. SEASONS LEADING TEAM
107	Lou Michaels, 1964-69	5 5	Alan Ameche, 1955-59
87	Cary Blanchard, 1995-97	5	Lydell Mitchell, 1973-77 Eric Dickerson, 1987-91
		5	Marchall Faulk 1004 09

Marshall Faulk, 1994-98

Edgerrin James, 2002-05

5 4



4	Incanh	ichhA	2006-09	

MOST SEASONS 100+ ATTEMPTS

- Edgerrin James, 1999-05
- Randy McMillan, 1981-86 ĥ
- 6 Joseph Addai, 2006-11
- Alan Ameche, 1955-59
- 5 Tom Matte, 1963, 1967-69, 1971 Lydell Mitchell, 1973-77 5
- 5 Eric Dickerson, 1987-91
 - Marshall Faulk, 1994-98

MOST CONSC. SEASONS 100+ ATTEMPTS

- Edgerrin James, 1999-05
- Randy McMillan, 1981-86
- 6 Joseph Addai, 2006-11
- Alan Ameche, 1955-59 5 Lydell Mitchell, 1973-77
- 5 Fric Dickerson, 1987-91
- 5 Marshall Faulk, 1994-98
- MOST GAMES WITH ATTEMPTS (CAREER)
- 163 John Unitas, 1956-72
- 154 Peyton Manning, 1998-11
- 134 Lenny Moore, 1956-67
- Tom Matte 1961-72 126 Don McCauley, 1971-81

MOST ATTEMPTS (CAREER)

- Edgerrin James, 1999-05 2 188
- 1.391 Lydell Mitchell, 1972-77 1.389
- Marshall Faulk, 1994-98 1 258 Eric Dickerson, 1987-91
- 1,200 Tom Matte, 1961-72

RUSHING YARDS

MOST YARDS (GAME)

- 253 Jonathan Taylor vs. Jax, Jan. 4, 2020 219
- Edgerrin James at Sea, Oct. 15, 2000 204 Edgerrin James at Chi. Nov. 21, 2004
- 100
- Norm Bulaich vs. NYJ, Sept. 19, 1971 196 Eric Dickerson vs. T.B., Dec. 27, 1987
- 194 Alan Ameche vs. Chi, Sept. 25, 1955

MOST YARDS (ROOKIF-GAME 150+ YARDS)

Jonathan Taylor vs. Jax, Jan. 4, 2020 253

- 194 Alan Ameche vs. Chi, Sept. 25, 1955
- 185 Lenny Moore vs. G.B., Oct. 28, 1956
- Dominic Rhodes vs. Atl. Dec. 16, 2001
- 171 Joseph Addai, vs. Phi, Nov. 26, 2006
- 153 Alan Ameche, vs. Det, Oct. 1, 1955

MOST CONSC. 100+ GAMES

- Edgerrin James, G14-16, 2000/G1-2, 2001 5
- Edgerrin James, G5-9, 2005 5
- Eric Dickerson, G8-11, 1987 4
- Δ Edgerrin James, G7-10, 1999
- Edgerrin James, G10-13, 2004

MOST 100+ GAMES (ROOKIE)

- 10 Edgerrin James, 1999
- 5 Dominic Rhodes, 2001 4 Marshall Faulk, 1994
- 3 Alan Ameche, 1955
- 3 Jonathan Taylor, 2020 2 Lenny Moore 1956
- 2 Roosevelt Potts, 1993
- Joseph Addai, 2006

MOST YARDS (SEASON)

- 1 709 Edgerrin James, 2000 Eric Dickerson, 1988 1.659
- 1,553
- Edgerrin James, 1999
- 1.548 Edgerrin James, 2004 1.506 Edgerrin James, 2005

MOST YARDS (ROOKIE)

- Edgerrin James, 1999 1.553
- 1,282 Marshall Faulk, 1994

- 1.169 Jonathan Taylor, 2020
 - 1.104 Dominic Rhodes, 2001 1.081 Joseph Addai, 2006
- 961 Alan Ameche, 1955

MOST 100+ GAMES (SEASON)

- 10 Edgerrin James, 1999 q Edgerrin James, 2000
- 9 Edgerrin James, 2005
- 8 Eric Dickerson, 1988
- 8 Edgerrin James, 2004

MOST SEASONS LEADING TEAM

- Edgerrin James, 1999-00, 2002-05 6
- 5 Alan Ameche, 1955-59
- Lvdell Mitchell, 1973-77 5
- Eric Dickerson, 1987-91 Marshall Faulk, 1994-98 5

MOST YARDS TWO RUSHERS (SEASON)

- Dickey (1,122)/McMillan (802), 1983 1.924
 - 1.889 Dickerson (1,659)/Bentley (230), 1988 1.825 James (1,709)/Manning (116), 2000
- 1.802 James (1.548)/Rhodes (254), 2004
- Rhodes (1,104)/James (662), 2001 1,766

MOST CONSC. SEASONS LEADING TEAM

- 5 Alan Ameche, 1955-59
- 5 Lvdell Mitchell, 1973-77
- 5 Eric Dickerson, 1987-91
- 5 Marshall Faulk, 1994-98
- 4 Edgerrin James, 2002-05

Joseph Addai, 2006-09 MOST 100+ GAMES (CAREER)

- 49 Edgerrin James, 1999-05
- 24 Eric Dickerson, 1987-91
- Lydell Mitchell, 1972-77 16
- Marshall Faulk, 1994-98 Joseph Addai, 2006-11 8

MOST YARDS (CAREER)

- Edgerrin James, 1999-05 9.226
- 5 487 Lvdell Mitchell, 1972-77 5,320 Marshall Faulk, 1994-98
- 5 194 Eric Dickerson, 1987-91
- 5,174 Lenny Moore, 1956-67

RUSHING TOUCHDOWNS MOST TOUCHDOWNS (GAME)

- 4 Eric Dickerson vs. Den, Oct. 31, 1988
- Δ Joseph Addai vs. Phi, Nov. 26, 2006
- Alan Ameche at G.B., Oct. 13, 1957 3
- Lenny Moore vs. L.A. Rams, Oct. 16, 1960 3 Tom Matte vs. Was, Nov. 2, 1969 3
- 3 Don McCauley at Mia, Nov. 23, 1975
- 3 Randy McMillan vs. N.E., Dec. 1, 1985
- 3 Marshall Faulk vs. Hou, Sept. 4, 1994
- 3 Marshall Faulk vs. Stl, Oct. 1, 1995 2 Edgerrin James at Cle, Dec. 26, 1999
- 3 Edgerrin James at Sea, Oct. 15, 2000
- 2
- Edgerrin James vs. Buf, Dec. 11, 2000 3 Edgerrin James vs. NYJ, Nov. 16, 2003
- 3 Edgerrin James vs. Stl, Oct. 17, 2005

MOST TOUCHDOWNS (ROOKIE-GAME)

- 4 Joseph Addai vs. Phi, Nov. 26, 2006
- 3 Marshall Faulk vs. Hou, Sept. 4, 1994
- 3 Edgerrin James at Cle, Dec. 26, 1999
- (25 times) Last: Jonathan Taylor vs. Jax, Jan. 4, 2020

MOST CONSC. GAMES RUSHING TDS

- Lenny Moore, G8-9-1963/G9, 1964 11
- 9 Lydell Mitchell, G8-14-1975/G1, 1976 7 Curtis Dickey, G9-15, 1980
- 6 Tom Matte, G2-7, 1969
- 6 Edgerrin James, G5-10, 2005



MOST CONSC. GAMES RUSHING TDS (ROOKIE)

- Curtis Dickey, G9-15, 1980
- 5 Alan Ameche, G1-5, 1955
- Lenny Moore, G3-6, 1956 4 James Mungro, G11-14, 2002
 - Jonathan Taylor, G13-16, 2020

MOST TOUCHDOWNS (SEASON)

- Lenny Moore, 1964
- 14 Eric Dickerson, 1988
- 13 Edgerrin James (3), 1999-00, 2005
- Joseph Addai, 2007
 - Tom Matte, 1969
- 11 11 Lvdell Mitchell, 1975
- Curtis Dickey, 1980
- Marshall Faulk (2), 1994-95
- 11 Edgerrin James, 2003
- Jonathan Taylor, 2020

MOST TOUCHDOWNS (ROOKIE)

- 13 Edgerrin James, 1999
 - Curtis Dickey, 1980 Marshall Faulk, 1994
- 11 11 Jonathan Taylor, 2020
- 9 Alan Ameche, 1955
- q Dominic Rhodes, 2001

MOST GAMES WITH TOUCHDOWNS (SEASON)

- 12 Lenny Moore, 1964
- q Lydell Mitchell, 1975
- 9 Eric Dickerson, 1988
- q Edgerrin James (2), 2000, 2005 9 Joseph Addai (2), 2007, 2009
- MOST GAMES WITH TOUCHDOWNS (ROOKIE)
- Alan Ameche, 1955
- 8 Curtis Dickey, 1980
- Edgerrin James, 1999 8
- Jonathan Taylor, 2020 8
- Rodney Culver, 1992 7
- Marshall Faulk, 1994 Dominic Rhodes, 2001

MOST SEASONS LEADING TEAM

- Lenny Moore, 1956*, 1960-61, 1964, 1965*, 1966*
- Alan Ameche, 1955, 1956*, 1957-59 5
- 5 Randy McMillan, 1982*, 1983-84, 1986*
- Marshall Faulk, 1994-98
- Edgerrin James, 1999-00, 2003-05
- *= Tied for Team Lead

MOST CONSC. SEASONS LEADING TEAM

- 5 Alan Ameche, 1955-59 (1956*)
- Randy McMillan, 1982-86 (1982*, 1986*)
- 5 Marshall Faulk, 1994-98
- Eric Dickerson, 1988-91 (1990*)
- *= Tied for Team Lead

MOST GAMES WITH TOUCHDOWNS (CAREER)

- 44 Edgerrin James, 1999-05
- 37 Tom Matte, 1961-72
- 33 Lenny Moore, 1956-67
- 32 Don McCauley, 1971-81
- 32 Marshall Faulk, 1994-98

MOST TOUCHDOWNS (CAREER)

- 64 Edgerrin James, 1999-05
- Lenny Moore, 1956-67 45 Tom Matte, 1961-72
- 12 Marshall Faulk, 1994-98
- 40 Alan Ameche, 1955-60
- Don McCauley, 1971-81

RUSHING AVERAGE

HIGHEST AVERAGE (GAME-10 ATT)

- *Lenny Moore vs. G.B., Oct. 28, 1956 142
- 113 Lenny Moore at Det, Oct. 19, 1958
- 11.3 Marshall Faulk at Bal, Nov. 29, 1998
- *Lenny Moore at Cle. Nov. 11, 1956 10.9 Donald Brown vs. Ten, Dec. 18, 2011 10 1
- *= Rookie

HIGHEST AVERAGE (SEASON-80 ATT)

- 75 Lenny Moore, 1956
- 7.3 Lenny Moore, 1958
- Lenny Moore, 1961 7.0
- 53 Donald Brown 2013
- George Wonsley, 1985 5.2

HIGHEST AVERAGE (ROOKIE-80 ATT. 4.5+)

- 7.5 Lenny Moore, 1956
- 5.1 Tony Lorick, 1964
- 5.0 Jonathan Taylor, 2020 4.8 Joseph Addai, 2006
- 4.7 Dominic Rhodes, 2001
- Curtis Dickey, 1980 45
- 4.5 Alan Ameche, 1955

LONGEST RUSHES

- 80t Tom Matte vs. Stl, Oct. 12, 1964
- RΠt Donald Brown vs. Ten, Dec. 18, 2011
- *Alan Ameche vs. Chi. Sept. 25, 1955
- *Lenny Moore vs. G.B., Oct. 28, 1956 79t
- 77t *Dominic Rhodes at K.C., Oct. 25, 2001 *- Rookie

HIGHEST AVERAGE (CAREER-300 ATT/4.0)

- 4.8 Lenny Moore, 1956-67
- 4.5 Albert Bentley, 1985-91
- 4.4 Curtis Dickey, 1980-85 44 Marlon Mack, 2017-20
- Donald Brown, 2009-13 4.3
- 4.2 Alan Ameche, 1955-60
- 4.2 Edgerrin James, 1999-05

PASSING

PASSING ATTEMPTS

MOST ATTEMPTS (GAME)

- 62 Andrew Luck vs. Hou, Sept. 30, 2018
- 59 Jeff George at Was, Nov. 7, 1993 59
- Andrew Luck at N.E., Oct. 4, 2018 57 Jack Trudeau at NYJ, Nov. 16, 1986
- 57 Peyton Manning at Hou, Sept. 12, 2010
- 56 Peyton Manning at S.D., Nov. 11, 2007
- Andrew Luck vs. G.B., Oct. 7, 2012

55 MOST ATTEMPTS (ROOKIE-GAME)

- 57 Jack Trudeau at NYJ, Nov. 16, 1986
- 55 Andrew Luck vs. G.B., Oct. 7, 2012
- 54 Andrew Luck at Det., Dec. 2, 2012 53
- Jack Trudeau vs. NYJ, Sept. 28, 1986

52 Peyton Manning vs. N.E., Nov. 1, 1998

MOST 40+ ATTEMPT GAMES

- 59 Peyton Manning, 1998-11
- Andrew Luck, 2012-18 36
- 9 Jack Trudeau, 1986-93
- John Unitas, 1956-72 g
- 8 Bert Jones, 1973-81 Jeff George, 1990-93

MOST GAMES WITH ATTEMPTS (CAREER)

Jack Trudeau, 1986-93

- 208 Peyton Manning, 1998-11
- John Unitas, 1956-72 202
- **Q7** Bert Jones, 1973-81
- 86 Andrew Luck, 2012-18

61



MOOT	ATTEMPTO (05400A))		ANAFO MUTU COMPLETIONS
	ATTEMPTS (SEASON)		GAMES WITH COMPLETIONS
679 639	Peyton Manning, 2010 Andrew Luck, 2018	208 200	Peyton Manning, 1998-11 John Unitas, 1956-72
627	Andrew Luck, 2018 Andrew Luck, 2012	96	Bert Jones, 1973-81
616	Andrew Luck, 2012 Andrew Luck, 2014	86	Andrew Luck, 2012-18
591	Peyton Manning, 2002	61	Jack Trudeau, 1986-93
575	Peyton Manning, 1998		GAMES 20+ COMPLETIONS (CAREER)
	ATTEMPTS (ROOKIE)	153	Peyton Manning, 1998-11
627*	Andrew Luck, 2012	63	Andrew Luck, 2012-18
575	Peyton Manning, 1998	33	John Unitas, 1956-72
417	Jack Trudeau, 1986	20	Bert Jones, 1973-81
334	Jeff George, 1990	17	Jeff George, 1990-93
237	George Shaw, 1955		CONSC. GAMES 20+ COMPLETIONS
* = NFL		14	
MOST	SEASONS LEADING TEAM (ATT/COMP)	13	Peyton Manning, G1-14, 2010 Andrew Luck, G15-16, 2013, G1-11, 2014
15	John Unitas, 1956-67, 1969-71	12	Peyton Manning, G3-14, 2003
13	Peyton Manning, 1998-10	12	Peyton Manning, G3-14, 2009
6	Bert Jones, 1974-77, 1980-81	11	Andrew Luck, G4-G7, 2015/G1-G7, 2016
6	Andrew Luck, 2012-16, 2018		COMPLETIONS (SEASON)
4	Mike Pagel, 1982-85	450	Peyton Manning, 2010
4	Jeff George, 1990-93	430	Andrew Luck, 2018
4	Jim Harbaugh, 1994-97	393	Peyton Manning, 2009
	SEASONS 200+ ATTEMPTS	392	Peyton Manning, 2002
13	John Unitas, 1957-67, 1969-70	380	Andrew Luck, 2014
13	Peyton Manning, 1998-10	379	Peyton Manning, 2003
6	Bert Jones, 1974-77, 1980-81		COMPLETIONS (ROOKIE)
6	Andrew Luck, 2012-18	339	Andrew Luck, 2012
4	Mike Pagel, 1982-85	326	Peyton Manning, 1998
4	Jeff George, 1990-93	204	Jack Trudeau, 1986
4	Jim Harbaugh, 1994-97	181	Jeff George, 1990
	CONSC. SEASONS LEADING TEAM (ATT/COMP)	129	Chris Chandler, 1988
13	Peyton Manning, 1998-10		SEASONS 150+ COMPLETIONS
12	John Unitas, 1956-67	13	Peyton Manning, 1998-11
5	Andrew Luck, 2012-16	12	John Unitas, 1959-67, 1969-70
4	Bert Jones, 1974-77	6	Andrew Luck, 2012-18
4	Mike Pagel, 1982-85	5	Bert Jones, 1975-77, 1980-81
4	Jeff George, 1990-93	4	Jeff George, 1990-93
4	Jim Harbaugh, 1994-97	MOST	CONSECUTIVE COMPLETIONS
	S. SEASONS 200+ ATTEMPTS	23	Peyton Manning vs. Det/at Jax, Dec. 14-Dec. 18, 2008
13	Peyton Manning, 1998-10	17	Bert Jones vs. NYJ, Dec. 15, 1974
11 6	John Unitas, 1957-67 Andrew Luck, 2012-18	17	Peyton Manning vs. Cle/at Ten, Sept. 25-Oct. 2, 2005
4	Bert Jones, 1974-77	17	Peyton Manning vs. Den/at Jax, Dec. 13-Dec. 17, 2009
		16	Peyton Manning at Ten, Oct. 11, 2009
4	Mike Pagel, 1982-85	16	Jacoby Brissett vs. Atl, Sept. 22, 2019
4	Jeff George, 1990-93	CONSC	. SEASONS 150+ COMPLETIONS
	Jim Harbaugh, 1994-97 ATTEMPTS (CAREER)	13	Peyton Manning, 1998-10
7,210		9	John Unitas, 1959-67
5,110		6	Andrew Luck, 2012-18
3,290		4	Jeff George, 1990-93
2,464		3	Bert Jones, 1975-77
1,536		3	Jim Harbaugh, 1995-97
			COMPLETIONS (CAREER)
CUMI	PLETIONS	4,682	Peyton Manning, 1998-11
MOST	COMPLETIONS (GAME)	2,796	John Unitas, 1956-72
40	Peyton Manning at Hou, Sept. 12, 2010	2,000	Andrew Luck, 2012-18
40	Andrew Luck vs. Hou, Sept. 30, 2018	1,382	Bert Jones, 1973-81
39	Andrew Luck vs. Cin, Sept. 9, 2018	874	Jeff George, 1990-93
38	Peyton Manning at N.E., Nov. 21, 2010	COMP	PLETION PERCENTAGE
38	Andrew Luck at N.E., Oct. 4, 2018	HIGHES	ST PERCENTAGE (GAME-15 ATT)
37	Jeff George at Was, Nov. 7, 1993	87.5	Peyton Manning vs. Ten, Dec. 30, 2007 (14-16)
37	Peyton Manning vs. Ten, Nov. 3, 2002	85.3	Peyton Manning at Jax, Dec. 18, 2008 (29-34)
	COMPLETIONS (ROOKIE-GAME)	85.0	John Unitas at Atl, Nov. 12, 1967 (17-20)
31	Andrew Luck vs. G.B., Oct. 7, 2012	84.2	John Unitas vs. Mia, Dec. 11, 1971 (16-19)
30	Peyton Manning vs. N.E., Nov. 1, 1998	83.3	Peyton Manning vs. Atl, Dec. 14, 2003 (25-30)
30	Andrew Luck vs. Mia, Nov. 4, 2012		ST PERCENTAGE (ROOKIE-GAME-20 ATT)
27	Jack Trudeau at NYJ, Nov. 16, 1986	75	John Unitas vs. L.A. Rams, Nov. 25, 1956 (18-24)
27	Peyton Manning at Bal, Nov. 29, 1998	70.4	Peyton Manning at Atl, Dec. 6, 1998 (19-27)
27	Andrew Luck at N.E., Nov. 18, 2012	70.4	

68.4

Andrew Luck at Ten, Oct. 28, 2012 (26-38)



68.2	George Shaw at L.A. Rams, Dec. 5, 1955 (15-22)	MOST YARDS (ROOKIE)
	ST PERCENTAGE (SEASON-200 ATT)	4,374 * Andrew Luck, 2012
68.8	Peyton Manning, 2009	3,739 Peyton Manning, 1998
68.0	Philip Rivers, 2020	2,225 Jack Trudeau, 1986
67.6	Peyton Manning, 2004	2,152 Jeff George, 1990
67.3	Peyton Manning, 2005	1,619 Chris Chandler, 1988
67.3	Andrew Luck, 2018	*= NFL Record
67	Peyton Manning, 2003	MOST SEASONS LEADING TEAM (YDS/TDS)
66.8	Peyton Manning, 2008	14 John Unitas, 1956-67, 69-70
HIGHES	ST PERCENTAGE (ROOKIE-SEASON-100 ATT)	13 Peyton Manning, 1998-11
56.7	Peyton Manning, 1998	6 Bert Jones, 1974-77, 1980-81
55.6	John Unitas, 1956	6 Andrew Luck, 2012-18
55.4	Chris Chandler, 1988	4 Mike Pagel, 1982-85
54.2	Jeff George, 1990	4 Jeff George, 1990-93
54.1	Andrew Luck, 2012	4 Jim Harbaugh, 1994-97
	ST PERCENTAGE (CAREER-1,000 ATT)	MOST CONSC. SEASONS LEADING TEAM (YDS/TDS)
64.9	Peyton Manning, 1998-11	13 Peyton Manning, 1998-10
60.8	Andrew Luck, 2012-18	12 John Unitas, 1956-67
60.7	Jim Harbaugh, 1994-97	5 Andrew Luck, 2012-16
57.0	Jeff George, 1990-93	4 Bert Jones, 1974-77
56.1	Bert Jones, 1973-81	4 Mike Pagel, 1982-85
PASS	ING YARDS	4 Jeff George, 1990-93 4 Jim Harbaugh, 1994-97
	YARDS (GAME)	MOST 2,000+ SEASONS 13 John Unitas, 1957-67, 1969-70
472	Peyton Manning at K.C., Oct. 31, 2004	13 Peyton Manning, 1998-10
464	Andrew Luck vs. Hou, Sept. 30, 2018	5 Bert Jones, 1975-77, 1980-81
440 433	Peyton Manning vs. Jax, Sept. 25, 2000 Peyton Manning at Hou, Sept. 12, 2010	5 Andrew Luck, 2012-14, 2016, 2018
433	Andrew Luck vs. Mia, Nov. 4, 2012	3 Jeff George, 1990-91, 1993
425	Peyton Manning vs. Ten, Dec. 5, 2004	3 Jim Harbaugh, 1995-97
	YARDS (ROOKIE-GAME)	MOST CONSC. 2,000+ SEASONS
433*	Andrew Luck vs. Mia, Nov. 4, 2012	13 Peyton Manning, 1998-10
391	Andrew Luck vs. Mila, Nov. 4, 2012 Andrew Luck at Det, Dec. 2, 2012	11 John Unitas, 1957-67
362	Andrew Luck vs. G.B., Oct. 7, 2012	3 Bert Jones, 1975-77
359	Jack Trudeau at NYJ, Nov. 16, 1986	3 Jim Harbaugh, 1995-97
357	Peyton Manning at Bal, Nov. 29, 1998	3 Andrew Luck, 2012-14
*= NFL I		MOST YARDS (CAREER)
	300+ GAMES (SEASON)	54,828 Peyton Manning, 1998-11
10	Andrew Luck, 2014	39,768 John Unitas, 1956-72
9	Peyton Manning, 2009	23,671 Andrew Luck, 2012-18
7	Peyton Manning, 2010	17,663 Bert Jones, 1973-81
7	Andrew Luck, 2018	9,647 Jack Trudeau, 1986-93
6	Peyton Manning (2), 2004, 2006	PASSING TOUCHDOWNS
6	Andrew Luck, 2012	MOST TOUCHDOWNS (GAME)
	300+ GAMES (ROOKIE)	6 Peyton Manning at N.O., Sept. 28, 2003
6*	Andrew Luck, 2012	6 Peyton Manning at N.S., 36pt. 20, 2003
4	Peyton Manning, 1998	5 Gary Cuozzo at Min, Nov. 14, 1965
2	Jack Trudeau, 1986	5 Gary Hogeboom at Buf, Oct. 4, 1987
1	John Unitas, 1956	5 Peyton Manning vs. Atl, Dec. 14, 2003
*= NFL I		5 Peyton Manning vs. G.B., Sept. 26, 2004
	300+ GAMES (CAREER)	5 Peyton Manning at K.C., Oct. 31, 2004
63	Peyton Manning, 1998-11	5 Peyton Manning vs. Hou, Nov. 14, 2004
33	Andrew Luck, 2012-18	5 Andrew Luck vs. Was, Nov. 30, 2014
26	John Unitas, 1956-72	MOST TOUCHDOWNS (ROOKIE-GAME)
8	Bert Jones, 1973-81	4 Andrew Luck at Det, Dec. 2, 2012
7	Jeff George, 1990-93	3 John Unitas vs. L.A. Rams, Nov. 25, 1956
	CONSC. 300+ GAMES	3 Jeff George at Cin, Nov. 25, 1990
8 5	Andrew Luck, G3-10, 2014 Peyton Manning, G1-5, 2009	3 Jeff George vs. Was, Dec. 22, 1990
3		3 Peyton Manning at S.F., Oct. 18, 1998
3	John Unitas, G12-14, 1963 Peyton Manning, G6-8, 2006	3 Peyton Manning vs. NYJ, Nov. 15, 1998
3	Peyton Manning, Go-o, 2000 Peyton Manning, G7-9, 2009	3 Peyton Manning at Bal, Nov. 29, 1998
3	Andrew Luck, G4-6, 2018	3 Peyton Manning vs. Cin, Dec. 13, 1998
	YARDS (SEASON)	HIGHEST TD PCT. (GAME-20 ATT)
4,761		24.00 Peyton Manning at N.O., Sept. 28, 2003
4,700		23.53 Peyton Manning at Balt, Dec. 9, 2007
4,593		21.43 Peyton Manning at Det, Nov. 25, 2004
4,557		20.00 John Unitas at Atl, Nov. 12, 1967
4,500		20.00 Gary Hogeboom at Buf, Oct. 4, 1987
4,413		
7,410	, manning, 2000	



HIGHEST TD PCT. (ROOKIE-GAME-20 ATT) 12.50 John Unitas vs. L.A. Rams, Nov. 25, 1956 11.54 Peyton Manning vs. Cin, Dec. 13, 1998 10.00 Mike Pagel vs. Cin, Dec. 5, 1982 10.00 Peyton Manning at S.F., Oct. 18, 1998 9.88 Peyton Manning at S.F., Oct. 18, 1998 9.86 Peyton Manning at S.F., Oct. 18, 1998 9.86 Peyton Manning at S.F., Oct. 18, 1999 MOST GAMES WITH TOUCHDOWNS (SEASON) 15 Peyton Manning (5), 1998, 2000, 2002, 2004, 2006 15 Andrew Luck (2), 2014, 2016 14 Andrew Luck, 2018 14 Peyton Manning (5), 1999, 2001, 2007-08, 2010 4.79 Jeff George, 1990	
11.54 Peyton Manning vs. Cin, Dec. 13, 1998 3.98 Jim Harbaugh, 1994-97 10.00 Mike Pagel vs. Cin, Dec. 5, 1982 HIGHEST TD PCT. (SEASON-200 A 10.00 Peyton Manning at S.F., Oct. 18, 1998 9.86 Peyton Manning, 2004 9.68 Jeff George at Cin, Nov. 25, 1990 8.72 John Unitas, 1959 MOST GAMES WITH TOUCHDOWNS (SEASON) 8.2 Earl Morrall, 1968 15 Peyton Manning (5), 1998, 2000, 2002, 2004, 2006 8.16 John Unitas, 1965 15 Andrew Luck (2), 2014, 2016 7,97 John Unitas, 1957 14 Andrew Luck, 2018 HIGHEST TD PCT. (ROOKIE-SEAS 14 Peyton Manning (5), 1999, 2001, 2007-08, 2010 4 79 Jeff George, 1990	
10.00 Mike Pagel vs. Cin, Dec. 5, 1982 HIGHEST TD PCT. (SEASON-200 A)	
10.00 Peyton Manning at S.F., Oct. 18, 1998 9.86 Peyton Manning, 2004	\TT\
9.88 Jeff George at Cin, Nov. 25, 1990 8.72 John Unitas, 1959 MOST GAMES WITH TOUCHDOWNS (SEASON) 8.2 Earl Morrall, 1968 15 Peyton Manning (5), 1998, 2000, 2002, 2004, 2006 8.16 John Unitas, 1965 Andrew Luck (2), 2014, 2016 7.97 John Unitas, 1957 H4 Andrew Luck, 2018 HIGHESTTD PCT. (ROOKIE-SEAS 14 Peyton Manning (5), 1999, 2001, 2007-08, 2010 4.79 Jeff George 1990	N11)
MOST GAMES WITH TOUCHOOWNS (SEASON) 8.2 Earl Morrall, 1968 15 Peyton Manning (5), 1998, 2000, 2002, 2004, 2006 8.16 John Unitas, 1965 15 Andrew Luck (2), 2014, 2016 7.97 John Unitas, 1965 14 Andrew Luck, 2018 HIGHEST D PCT. (ROOKIE-SEAS 14 Peyton Manning (5), 1999, 2001, 2007-08, 2010 4 79 Jeff George, 1990	
15 Peyton Manning (s), 1998, 2004, 2004, 2004, 2006 8.16 John Unitas, 1965 7.97 John Unitas, 1957 14 Andrew Luck, 2018 HIGHEST TD PCT. (ROOKIE-SEAS) 4.79 Life George, 1990	
14 Andrew Luck, 2018 HIGHEST TD PCT. (ROOKIE-SEAS Peyton Manning (5), 1999, 2001, 2007-08, 2010 4 79 Life Gentrie, 1990	
14 Peyton Manning (5), 1999, 2001, 2007-08, 2010 HIGHEST TO PCT. (ROURIE-SEAS	
	ON-100 ATT)
12 For Morrell 1969 4.55 John Unitas, 1950	
12 Poyton Manning 2000 4.52 Peyton Manning 1998	
12 Androw Luck 2012 4.22 George Snaw, 1955	
MOST GAMES WITH TOUCHDOWNS (ROOKIE) 3.7 Bert Jones, 1973 LONGEST TOUCHDOWN PASSES	
15 Peyton Manning, 1998 90t Jones to Roger Carr vs. N	
13 Andrew Luck, 2012 89t United to John Mackey at	
9 Jeff George, 1990 89t Jones to Roger Carr at Bu	
8 Chris Chandler, 1988 99t United to Tom Matte ve A	
7 George Shaw, 1955 87t Painter to Pierre Garcon a	T.B., Oct. 3, 2011
7	
40 Pouton Manning 2004	
40 Androw Luck 2014	
39 Andrew Luck 2018 821 Sliaw to Buddy Young at C	
33 Peyton Manning (3), 2000, 2009-10 78t Manning to Marshall Faul 71t Sorgi to Reggie Wayne at	
32 John Unitas, 1959 70t Luck to T.Y. Hilton ve. Hou	
31 Peyton Manning (2), 2006-07 MOST TOUCHDOWNS (CARFFR)	, Dec. 30, 2012
31 Andrew Luck, 2016 200 Poyton Manning, 1909, 11	
MOST TOUCHDOWNS (ROUKIE) 287 John Unites 1956-72	
26 Peyton Manning, 1998 171 Andrew Luck, 2012-18	
23 Andrew Luck, 2012 122 Bert Jones, 1973-81 16 Jeff George, 1990 42 Bert Jones, 1973-81	
10 George Shaw, 1955 49 Jim Harbaugh, 1994-97	
9 John Unitas, 1956 PASSING AVERAGE	
MOST GAMES WITH TOUCHDOWNS (CAREER) HIGHEST AVG. PER ATTEMPT (G/	AME-20 ATT)
182 Peyton Manning, 1998-11 18.50 John Unitas at Atl, Nov.	
144 John Unitas, 1956-72 15.67 John Unitas vs. Det, No	
76 Andrew Luck, 2012-18 15.64 John Unitas vs. Min, De	
68 Bert Jones, 1973-81 14.65 Peyton Manning at Bal,	
31 Mike Pagel, 1982-85 HIGHEST AVG. PER ATTEMPT (RO	
31 Mike Pagel, 1982-95 HIGHEST AVG. PER ATTEMPT (R 31 Jim Harbaugh, 1994-97 12.21 John Unitas vs. L.A. Rar	ns, Nov. 25, 1956
31 Mike Pagel, 1982-95 HIGHEST AVG. PER ATTEMPT (R 31 Jim Harbaugh, 1994-97 12.21 John Unitas vs. L.A. Rar MOST CONSC. GAMES PASSING TDS 11.32 Jeff George vs. NYJ, No	ns, Nov. 25, 1956 ov. 18, 1990
31 Mike Pagel, 1982-95 HIGHEST AVG. PER ATTEMPT (Rd 31 Jim Harbaugh, 1994-97 12.21 John Unitas vs. LA. Rar MOST CONSC. GAMES PASSING TDS 11.32 Jeff George vs. NYJ, No 47 John Unitas, G10-1956/G10-1960 10.47 John Unitas at Det, Nov	ns, Nov. 25, 1956 ov. 18, 1990 r. 18, 1956
31 Mike Pagel, 1982-85 HIGHEST AVG. PER ATTEMPT (R 31 Jim Harbaugh, 1994-97 12.21 John Unitas vs. L.A. Rar MOST CONSC. GAMES PASSING TDS 11.32 Jeff George vs. NYJ, No. 47 John Unitas, G10-1956/G10-1960 10.47 John Unitas at Det, No. 33 Andrew Luck, G1-2014-G9-2015/G1-2016-G16-2016/G1-2018-G11-2018 HIGHEST AVG. PER ATTEMPT (SI G11-2018 9.26t John Unitas, 1964	ns, Nov. 25, 1956 ov. 18, 1990 r. 18, 1956
31 Mike Pagel, 1982-85 HIGHEST AVG. PER ATTEMPT (Rt 31 Jim Harbaugh, 1994-97 12.21 John Unitas vs. LA. Rar MOST CONSC. GAMES PASSING TDS 11.32 Jeff George vs. NYJ, No 47 John Unitas, G10-1956/G10-1960 10.47 John Unitas at Det, No 33 Andrew Luck, G1-2014-G9-2015/G1-2016-G16-2016/G1-2018-G11-2018 HIGHEST AVG. PER ATTEMPT (SI 611-2018 John Unitas, 1964 27 Peyton Manning, G4-1998/G14-1999 9,18t John Unitas, 1968	ns, Nov. 25, 1956 ov. 18, 1990 r. 18, 1956
Mike Pagel, 1982-85 HIGHEST AVG. PER ATTEMPT (RC 131 Jinn Harbaugh, 1994-97 12.21 John Unitas vs. LA. Rar MOST CONSC. GAMES PASSING TDS 11.32 Jeff George vs. NYJ, No. 33 Andrew Luck, G1-2014-G9-2015/G1-2016-G16-2016/G1-2018 G11-2018 G11-2018 G11-2018 G11-2018 John Unitas, 3164 9.26t John Unitas, 3164 9.26t John Unitas, 3164 9.18t John Unitas, 3168 9.18t 9.18	ns, Nov. 25, 1956 ov. 18, 1990 r. 18, 1956
Mike Pagel, 1982-85	ns, Nov. 25, 1956 v. 18, 1990 t. 18, 1956 ASON-200 ATT)
Mike Pagel, 1982-95 HIGHEST AVG. PER ATTEMPT (Rt	ns, Nov. 25, 1956 v. 18, 1990 t. 18, 1956 (ASON-200 ATT)
Mike Pagel, 1982-85 HIGHEST AVG. PER ATTEMPT (RC	ns, Nov. 25, 1956 v. 18, 1990 t. 18, 1956 (ASON-200 ATT)
Mike Pagel, 1982-85	ns, Nov. 25, 1956 v. 18, 1990 t. 18, 1956 (ASON-200 ATT)
Mike Pagel, 1982-85	ns, Nov. 25, 1956 v. 18, 1990 t. 18, 1956 ASON-200 ATT)
Mike Pagel, 1982-85	ns, Nov. 25, 1956 v. 18, 1990 t. 18, 1956 ASON-200 ATT)
Mike Pagel, 1982-85	ns, Nov. 25, 1956 v. 18, 1990 t. 18, 1956 EASON-200 ATT) DOKIE-SEASON-100 ATT)
Mike Pagel, 1982-85	ns, Nov. 25, 1956 v. 18, 1990 t. 18, 1956 EASON-200 ATT) DOKIE-SEASON-100 ATT)
Mike Pagel, 1982-85	ns, Nov. 25, 1956 v. 18, 1990 t. 18, 1956 (ASON-200 ATT) DOKIE-SEASON-100 ATT)
Mike Pagel, 1982-85	ns, Nov. 25, 1956 v. 18, 1990 t. 18, 1956 cason-200 att) Dokie-Season-100 att)
Mike Pagel, 1982-85	ns, Nov. 25, 1956 v. 18, 1990 t. 18, 1956 cason-200 att) Dokie-Season-100 att)
Mike Pagel, 1982-85	ns, Nov. 25, 1956 v. 18, 1990 t. 18, 1956 EASON-200 ATT) OOKIE-SEASON-100 ATT) AREER-1,000 ATT)
Mike Pagel, 1982-85	ns, Nov. 25, 1956 v. 18, 1990 t. 18, 1956 EASON-200 ATT) DOKIE-SEASON-100 ATT) AREER-1,000 ATT)
Mike Pagel, 1982-85 HIGHEST AVG. PER ATTEMPT (RC 12.21 John Unitas vs. LA. Rar MOST CONSC. GAMES PASSING TDS 11.32 Jeff George vs. NYJ, No. 33 Andrew Luck, G1-2014-G9-2015/G1-2016-G16-2016/G1-2018-G11-2018 11.32 Jeff George vs. NYJ, No. 34 Michest Avg. PER ATTEMPT (St 12.20 Michest Avg.	ns, Nov. 25, 1956 v. 18, 1990 t. 18, 1956 c.ASON-200 ATT) DOKIE-SEASON-100 ATT) AREER-1,000 ATT) E-20 ATT) v. 26, 1960
Mike Pagel, 1982-85	ns, Nov. 25, 1956 v. 18, 1990 t. 18, 1990 cASON-200 ATT) OOKIE-SEASON-100 ATT) AREER-1,000 ATT)
Mike Pagel, 1982-85	ns, Nov. 25, 1956 v. 18, 1990 t. 18, 1990 CASON-200 ATT) DOKIE-SEASON-100 ATT) AREER-1,000 ATT) -20 ATT) v. 26, 1960 v. 10, 1963 t. 2, 1960
Mike Pagel, 1982-85	ns, Nov. 25, 1956 v. 18, 1990 v. 18, 1990 cias on-200 att) DOKIE-SEASON-100 att) AREER-1,000 att) E-20 att) v. 26, 1960 v. 10, 1963 v. 19, 1963 g. 1975
Mike Pagel, 1982-85	ns, Nov. 25, 1956 v. 18, 1990 t. 18, 1990 c. 18, 1956 c. ASON-200 ATT) DOKIE-SEASON-100 ATT) AREER-1,000 ATT) v. 26, 1960 v. 10, 1963 t. 2, 1960 g. 1975



- 18.47 John Unitas at Det, Nov. 18, 1956
 - 17.79 Jeff George vs. NYJ. Nov. 18, 1990
 - 17 67 Jeff George at N.E., Nov. 11, 1990 George Shaw vs. S.F., Nov. 27, 1955
- 16.67 16.29 Andrew Luck at Det. Dec. 2, 2012

HIGHEST AVG. PER COMP (SEASON-200 ATT)

- John Unitas, 1964 17.87
- 16.31 John Unitas, 1960
- 15.98 Farl Morrall, 1968
- 15.43 John Unitas, 1965 15.02 John Unitas, 1959
- HIGHEST AVG. PER COMP (ROOKIE-SEASON-100 ATT)
 - John Unitas, 1956 13.62
 - 13 33 George Shaw, 1955
 - 12.90 Andrew Luck, 2012
 - 12.55 Chris Chandler, 1988
- 12 53 Bert Jones, 1973
- HIGHEST AVG. PER COMP (CAREER-1,000 ATT)
- 14.22 John Unitas, 1956-72 12.78 Bert Jones, 1973-81
- 12.45 Mike Pagel, 1982-85
- 11.88 Jack Trudeau, 1986-93
- 11.83 Andrew Luck, 2012-18

INTERCEPTIONS

MOST INTERCEPTIONS (GAME)

- Peyton Manning at S.D., Nov. 11, 2007
- Fred Enke at G.B., Oct. 18, 1953
- Fred Enke at Det. Nov. 17, 1953. 5
- 5 John Unitas vs. S.F., Nov. 26, 1960
- 5 John Unitas at G.B., Oct. 8, 1961
- John Unitas at Det, Nov, 20, 1966 5
- John Unitas vs. Chi, Nov. 29, 1970 Bill Troup vs. Mia, Sept. 10, 1978

MOST INTERCEPTIONS (ROOKIE-GAME)

- George Shaw vs. G.B., Oct. 29, 1955 4
- Λ Bert Jones vs. NYJ, Sept. 23, 1973
- 4 Bert Jones vs. N.O., Sept. 30, 1973
- Δ Mike Kirkland at Mia, Oct. 29, 1978
- 4 Jack Trudeau vs. N.E., Nov. 9, 1986
- Jack Trudeau at NYJ, Nov. 16, 1986
- Jeff George vs. N.E., Sept. 16, 1990 Δ

MOST INTERCEPTIONS (SEASON-200 ATT)

Peyton Manning, 1998 28

- 24 John Unitas, 1960
- 24 John Unitas, 1961
- 24 John Unitas, 1966
- John Unitas, 1962
- 23 Peyton Manning, 2001
- MOST INTERCEPTIONS (ROOKIE-SEASON-100 ATT)

28 Peyton Manning, 1998

- 19 George Shaw, 1955
- 18 Jack Trudeau, 1986
- 18 Andrew Luck, 2012
- 13 Jeff George, 1990

MOST INTERCEPTIONS (CAREER)

- 246 John Unitas, 1956-72
- 198 Peyton Manning, 1998-11
- 97 Bert Jones, 1973-81
- 83 Andrew Luck, 2012-18
- 62 Jack Trudeau, 1986-93

FEWEST INTERCEPTIONS (SEASON-200 ATT)

- Jim Harbaugh, 1997 (309) 4
- Matt Hasselbeck, 2015 (256)
- 5 Jim Harbaugh, 1995 (314)
- Jacoby Brissett, 2019 (447)
- 6 John Unitas, 1964 (305)
- ĥ Marty Domres, 1972 (222)
- 6 Jack Trudeau, 1987 (229)

- 6 Jeff George, 1993 (407)
- 6 Jim Harbaugh, 1994 (202)

FEWEST INTERCEPTIONS (ROOKIE-SEASON-100 ATT)

- Mike Pagel, 1982 (221) 7
- 10 John Unitas, 1956 (198)
- 12 Bert Jones, 1973 (108) 12
- Chris Chandler, 1988 (233) 13 Jeff George, 1990 (334)

LOWEST INTERCEPTION PCT. (SEASON-200 ATT)

- 1.29 Jim Harbaugh, 1997
- Jacoby Brissett, 2019 1.3
- 1.48 Jeff George, 1993
- 1 49 Jacoby Brissett, 2017

1.58 Andrew Luck, 2013 LOWEST INTERCEPTION PCT. (ROOKIE-SEASON-100 ATT)

- Andrew Luck, 2012 2.87
- Mike Pagel, 1982 3 17
- 3 89 Jeff George, 1990 4 32 Jack Trudeau, 1986
- 4 87 Peyton Manning, 1998

LOWEST INTERCEPTION PCT. (CAREER-1,000 ATT)

- Jim Harbaugh, 1994-97
- 25 Andrew Luck, 2012-18
- 2.7 Peyton Manning, 1998-11
- 3 በ Jeff George, 1990-93
- 3.9 Bert Jones, 1973-81

MOST CONSC. PASSES WITHOUT INTERCEPTION (CAREER)

- 202 Jeff George, G10-16, 1993
- 190 Peyton Manning, G13-16, 2006/G2, 2007
- 179 Jim Harbaugh, G3-9, 1996
- Jim Harbaugh, G6-7, 12-16, 1997 179
- 167 Jacoby Brissett, G12-12, 2017/G2-14, 2019
- 165 Peyton Manning, G16, 2009/G1-4, 2010 Andrew Luck, G13-16, 2012/G1-2, 2013 165

PASSER RATING

HIGHEST RATING (SEASON-200 ATT)

- 121.1 Peyton Manning, 2004
- 104 1 Peyton Manning, 2005
- 102.5 Bert Jones, 1976
- 101 0 Peyton Manning, 2006 100.7 Jim Harbaugh, 1995

HIGHEST RATING (ROOKIE-SEASON-100 ATT)

- 76.5 Andrew Luck, 2012
- John Unitas, 1956 74.0
- Jeff George, 1990 738
- Peyton Manning, 1998 71.2 67.2 Chris Chandler, 1988

HIGHEST RATING (CAREER-1,000 ATT)

- 94.9 Peyton Manning, 1998-1
- 89.5 Andrew Luck, 2012-18
- Jim Harbaugh, 1994-97 86.6 John Unitas, 1956-72
- Bert Jones, 1973-81

RECEIVING

RECEPTIONS

MOST RECEPTIONS (GAME)

- 15 Reggie Wayne at Jax, Oct. 3, 2010
 - Marvin Harrison at Cle, Dec. 26, 1999
- 14 Marvin Harrison vs. Dal, Nov. 17, 2002
- Dallas Clark vs. Hou, Nov. 8, 2009
- 14 Reggie Wayne vs. Dal, Dec. 5, 2010

MOST RECEPTIONS (ROOKIE-GAME)

- 11 Randy McMillan vs. NYJ, Nov. 8, 1981
- 9 Randy McMillan at Mia, Nov. 1, 1981
- 9 Bill Brooks at NYJ, Nov. 16, 1986
- 9 Nyheim Hines vs. Hou., Sept. 30, 2018 8 Sean Dawkins vs. Dal, Oct. 10, 1993



8	Marshall Faulk vs. Was, Oct. 23, 1994	TRIO OF 50+ SEASONAL REC	
8	Austin Collie at Ten, Oct. 11, 2009	Brooks (63)/Rison (52)/E	
	CONSC. GAMES WITH RECEPTION	Bentley (71)/Brooks (62)	
190	Marvin Harrison, G1-1996/G16-2008	Langhorne (85)/Hester (
134	Reggie Wayne, G1-2006/G16-2014	Turner (52)/Faulk (52)/D	
87	T.Y. Hilton, G1-2015/G16-2020	Harrison (64)/Faulk (56),	
77	Marshall Faulk, G1-1994/G16-1998	Faulk (86)/Harrison (59),	
64	Dallas Clark, G1-2006/G6-2010	Harrison (102)/James (6	
62 MOST	Jessie Hester, G3-1990/G16-1993 GAMES 10+ RECEPTIONS (SEASON)	Harrison (94)/Wayne (6)	7)/Stokley (68)/James (51), 2004
6	Marvin Harrison, 2002		larrison (60)/Gonzalez (57), 2008
3	Raymond Berry, 1960)/Collie (60)/Addai (51), 2009
3	Joe Washington, 1979		7)/Tamme (67)/Collie (58), 2010
3	Marvin Harrison, 2000	Wayne (106)/Avery (60)	
3	Reggie Wayne (3), 2007, 2009-10	Hilton (82)/Wayne (64)	
	RECEPTIONS (SEASON)	Hilton (69)/Moncrief (6	
143	Marvin Harrison, 2002		Hines (63)/Rogers (53) 2018
115	Marvin Harrison, 1999	MOST GAMES WITH RECEP	
111	Reggie Wayne, 2010	205 Reggie Wayne, 200	
109	Marvin Harrison, 2001	190 Marvin Harrison, 19	
106	Reggie Wayne, 2012	142 Raymond Berry, 195	
MOST	RECEPTIONS (ROOKIE)	131 T.Y. Hilton, 2012-2	
65	Bill Brooks, 1986	116 Lenny Moore, 1956-	
64	Marvin Harrison, 1996	113 Don McCauley, 197	1-81
63	Nyheim Hines, 2018	MOST GAMES 10+ RECEPTION	ONS (CAREER)
62	Edgerrin James, 1999	16 Marvin Harrison, 199	6-08
60	Austin Collie, 2009	15 Reggie Wayne, 2001-	14
52	Andre Rison, 1989	11 Raymond Berry, 1955	-67
MOST	SEASONS LEADING TEAM	3 Don McCauley, 1971-	·81
9	Marvin Harrison, 1996-97, 1999-04, 2006	3 Lydell Mitchell, 1972	-77
8	Raymond Berry, 1957-61, 1964-66	3 Joe Washington, 197	8-80
7	Reggie Wayne, 2005, 2007-08, 2009*-12	3 Anthony Johnson, 19	
6	T.Y. Hilton, 2013-16, 2018-19	3 Dallas Clark, 2003-11	
4	Lydell Mitchell, 1974-77	3 T.Y. Hilton, 2012-18	
4	Bill Brooks, 1987-89, 1991	MOST RECEPTIONS (CAREE	
	d for Team Lead	1,102 Marvin Harrison, 1	
	CONSC. SEASONS LEADING TEAM	1,070 Reggie Wayne, 20	
6	Marvin Harrison, 1999-04	631 Raymond Berry, 19	
6	Reggie Wayne, 2007-08, 2009*-12	608 T.Y. Hilton, 2012-	
5	Raymond Berry, 1957-61	427 Dallas Clark, 2003	-11
4	Lydell Mitchell, 1974-77	RECEIVING YARDS	
	T.Y. Hilton, 2013-16	MOST YARDS (GAME)	
	ied for Team Lead SEASONS 50+ RECEPTIONS	224 Raymond Berry at W	/as, Nov. 10, 1957
12	Marvin Harrison, 1996-06, 2008	223 T.Y. Hilton at Hou,	
11	Reggie Wayne, 2003-12, 2014	212 Reggie Wayne vs. G	
8	T.Y. Hilton, 2012-18, 20	210 Roger Carr at NYJ, (Oct. 24, 1976
7	Raymond Berry, 1958-62, 1965-66	203 Reggie Langhorne a	
6	Bill Brooks, 1986-91	200 Reggie Wayne vs. D	al, Dec. 5, 2010
5	Edgerrin James, 1999-00, 2002-04	MOST YARDS (ROOKIE-GAN	
CONS		177 Bill Brooks at NYJ, I	Nov. 16, 1986
11	Marvin Harrison, 1996-06	144 John Mackey vs. Mi	n, Dec. 8, 1963
10	Reggie Wayne, 2003-12	135 Andre Rison vs. Cle,	
7	T.Y. Hilton, 2012-18		Moncrief vs. Was, Nov. 30, 2014
6	Bill Brooks, 1986-91	MOST 100+ GAMES (SEASO	
5	Raymond Berry, 1958-62	10 Marvin Harrison, 200	
	RECEPTIONS 2 PLAYERS (SEASON)	9 Marvin Harrison, 199	
204	Harrison (143)/James (61), 2002	8 Marvin Harrison, 200	
200	Clark (100)/Wayne (100), 2009	7 Raymond Berry, 1960	
181	Harrison (95)/Wayne (86), 2006	6 Marvin Harrison (4), 2	2001, 2003, 2005-06
178	Wayne (111)/Garcon (67)/Tamme (67), 2010	6 Reggie Wayne, 2007	
177	Harrison (115)/James (62), 1999	6 T.Y. Hilton, 2014	
	RECEPTIONS 3 PLAYERS (SEASON)	6 T.Y. Hilton, 2016	_
260	Clark (100)/Wayne (100)/Collie (60), 2009	MOST 100+ GAMES (ROOKIE	:)
253	Harrison (143)/James (61)/Wayne (49), 2002	5 T.Y. Hilton, 2012	
245	Wayne (111)/Garcon (67)/Tamme (67), 2010	3 Andre Rison, 1989	
231	Harrison (86)/Wayne (77)/Stokley (68), 2004	2 Ray Perkins, 1967	
221	Harrison (95)/Wayne (86)/Addai (40), 2006	2 Bill Brooks, 1986	
		2 Marvin Harrison, 1996 2 Anthony Gonzalez, 200	7

2

Anthony Gonzalez, 2007



2	Donte Moncrief, 2014	3	Marvin Harrison vs. Mia, Nov. 11, 2001	
	100+ GAMES (CAREER)	3	Marvin Harrison at N.O., Sept. 28, 2003	
59	Marvin Harrison, 1996-08	3	Brandon Stokley at Det, Nov. 25, 2004	
43	Reggie Wayne, 2001-14	3	Marvin Harrison at Det, Nov. 25, 2004	
34	T.Y. Hilton, 2012-20	3	Reggie Wayne at Den, Oct. 29, 2006	
23	Raymond Berry, 1955-67	3	Marvin Harrison vs. Cin, Dec. 18, 2006	
18	Jimmy Orr, 1961-70	3	Dallas Clark vs. Den, Dec. 13, 2009	
	CONSC. 100+ GAMES	3	T.Y. Hilton at Hou, Nov. 3, 2013	
6	Raymond Berry, G5-10, 1960	3	Dwayne Allen at NYJ, Dec. 5, 2016	
4	Marvin Harrison, G12-15, 1999	MOST	TOUCHDOWNS (ROOKIE-GAME)	
4	Marvin Harrison, G5-8, 2000 Marvin Harrison, G2-5, 2002	3	Marvin Harrison at K.C., Dec. 15, 1996	
4	Marvin Harrison, G9-12, 2002	2	John Mackey vs. Min, Dec. 8, 1963	
4	Marvin Harrison, G4-7, 2003	2	Ray Perkins vs. S.F., Oct. 1, 1967	
	YARDS (SEASON)	2	Marshall Johnson at NYJ, Oct. 26, 1975	
1,722		2	Bill Brooks at Hou, Nov. 23, 1986	
1,663		2	Anthony Gonzalez at Bal, Dec. 9, 2007	
1,524		2 2	Austin Collie at Ten, Oct. 11, 2009 Blair White at N.E., Nov. 21, 2010	
1,510	Reggie Wayne, 2007	2	T.Y. Hilton at N.E., Nov. 18, 2012	
1,448		2	Da'Rick Rogers at Cin, Dec. 8, 2013	
MOST	YARDS (ROOKIE)	2	Donte Moncrief vs. Was, Nov. 30, 2014	
1,131	Bill Brooks, 1986	2	Nyheim Hines vs. Hou, Sept. 30, 2018	
861	T.Y. Hilton, 2012	MOST	GAMES WITH TOUCHDOWNS (SEASON)	
836	Marvin Harrison, 1996	11	Marvin Harrison, 2004	
820 726	Andre Rison, 1989	10	Raymond Berry, 1959	
	John Mackey, 1963 ARD SEASONS	10	Marvin Harrison, 2000	
8	Marvin Harrison, 1996-2008	10	Eric Ebron, 2018	
8	Reggie Wayne, 2001-14	10	Reggie Wayne, 2004	
5	T.Y. Hilton, 2012-18	9	Marvin Harrison (2), 2001, 05	
1	Raymond Berry, 1955-67	9	Reggie Wayne (2), 2007, 09	
1	Roger Carr, 1974-81		GAMES WITH TOUCHDOWNS (CAREER)	
1	Bill Brooks, 1986-92	90 73	Marvin Harrison, 1996-08	
1	Reggie Langhorne, 1992-93	56	Reggie Wayne, 2001-14 Raymond Berry, 1955-67	
1	Brandon Stokley, 2003-06	39	Lenny Moore, 1956-67	
1	Dallas Clark, 2003-11	38	Dallas Clark, 2003-11	
	SEASONS LEADING TEAM	38	T.Y. Hilton, 2012-2020	
9	Marvin Harrison, 1996-97, 1999-03, 2005-06		CONSC. GAMES RECEIVING TDS	
7 7	Reggie Wayne, 2004, 2007-12	7	Raymond Berry, G8-12-1959/G2-1960	
5	T.Y. Hilton, 2013-18, 20 Jimmy Orr, 1962-65, 1968	5	Jim Mutscheller, G12-1956/G4-1957	
5	Bill Brooks, 1986-89, 1991	5	Jim Mutscheller, G11-12-1958/G3-1959	
	CONSC. SEASONS LEADING TEAM	5	Raymond Berry, G10-11-1958/G3-1959	
6	Reggie Wayne, 2007-12	5	Jimmy Orr, G12-14-1962/G2-1963	
6	T.Y. Hilton, 2013-18	5	Raymond Berry, G5-9, 1965	
5	Marvin Harrison, 1999-03	5 5	Marvin Harrison, G10-14, 2004 Dallas Clark, G2-6, 2007	
4	Jimmy Orr, 1962-65	5	Reggie Wayne, G3-7, 2009	
4	Bill Brooks, 1986-89	5	Donte Moncrief, G8-12, 2016	
	YARDS (CAREER)		TOUCHDOWNS (SEASON)	
14,58		15	Marvin Harrison (2), 2001, 2004	
14,34		14	Marvin Harrison, 2000	
9,360 9,275		14	Raymond Berry, 1959	
6,039		13	Eric Ebron, 2018	
		12	Marvin Harrison (3), 1999, 2005-06	
	IVING TOUCHDOWNS	12	Reggie Wayne, 2004	
	TOUCHDOWNS (GAME)	MOST		
3	Jim Mutscheller at G.B. Oct. 13, 1957	8	Bill Brooks, 1986	
3	Raymond Berry at Dal, Oct. 30, 1960	8 7	Marvin Harrison, 1996 John Mackey, 1963	
3	Raymond Berry vs. G.B., Nov. 6, 1960	7	Austin Collie, 2009	
3	Lenny Moore vs. Min, Oct. 1, 1961	7	T.Y. Hilton, 2012	
3	Jimmy Orr vs. Was, Dec. 8, 1962 Jimmy Orr vs. L.A. Rams, Oct. 4, 1964		SEASONS LEADING TEAM	
3	Roger Carr vs. Cin, Sept. 19, 1976	11	Marvin Harrison, 1996-97, 1998*, 1999-06	
3	Marvin Harrison at K.C., Dec. 15, 1996	4	Raymond Berry, 1958-60, 1964*	
3	Ken Dilger vs. Mia, Dec. 14, 1997	4	Glenn Doughty, 1973*, 1974*, 1975*, 1977*	
3	Marvin Harrison at S.F., Oct. 18, 1998	*= Tied	d for Team Lead	
3	Marvin Harrison at N.E., Sept. 19, 1999	MOST	CONSC. SEASONS LEADING TEAM	
3	Marvin Harrison vs. Min, Dec. 24, 2000	11	Marvin Harrison, 1996-97, 98*, 1999-06	
3	Marvin Harrison vs. Buf. Sept. 23, 2001	3	Glenn Doughty, 1973*, 1974*, 1975*	

3 3

Marvin Harrison vs. Buf, Sept. 23, 2001

Raymond Berry, 1958-60

10603



3	Jim Mutscheller 1955-57
3	Willie Richardson, 1967-68, 1969
3	Dallas Clark, 2007, 2008*, 2009*

*- Tied for Team Lead

LONGEST TOUCHDOWN RECEPTIONS

Carr from Jones vs. NYJ. Nov. 16, 1975 Mackey from Unitas at LA Rams, Oct. 30, 1966

89t Carr from Jones at Buf. Nov. 9, 1975 88t Matte from Unitas vs. Atl. Sept. 17, 1967 87t Garcon from Painter at T.B., Oct. 3, 2011

Hilton from Luck vs. N.O., Oct. 25, 2015 87t LONGEST TOUCHDOWN RECEPTIONS (ROOKIE)

85t Faulk from Jim Harbaugh vs. Was, Oct. 23, 1994 Brooks from Jack Trudeau at S.F., Oct. 5, 1986 84t 80t Wilkins from Peyton Manning at Phi, Nov. 21, 1999 79t Moncrief from Andrew Luck vs. Was, Nov. 30, 2014

Womble from Garry Kerkorian vs. S.F., Nov. 28, 1954 78t MOST TOUCHDOWNS (CAREER)

Marvin Harrison, 1996-08 128 Reggie Wayne, 2001-14 68 Raymond Berry, 1955-67 50 Jimmy Orr. 1961-70 T.Y. Hilton, 2012-2020 50

RECEIVING AVERAGE

HIGHEST AVERAGE (GAME-3 REC)

48.8 Raymond Berry at Dal, Oct. 30, 1960 117 Donte Moncrief vs. Was. Nov. 30, 2014

Lenny Moore, 1956-67

42.0 Roger Carr at NYJ, Oct. 24, 1976 Marcus Pollard at N.O., Nov. 18, 2001 42 N

40.0 Torrance Small at Sea, Dec. 20, 1998

HIGHEST AVERAGE (ROOKIE-GAME-3 REC) 44.7 Donte Moncrief vs. Was. Nov. 30, 2014

35 N Marshall Johnson at NYJ, Oct. 26, 1975 28.8 John Mackey vs. Min. Dec. 8, 1963

28.3 Royce Womble vs. S.F., Nov. 22, 1954

T.Y. Hilton vs. Jax, Sept. 23, 2012 28 3

HIGHEST AVERAGE (SEASON-30 REC)

25.9 Roger Carr, 1976 21.7 Jimmy Orr. 1964 21.0 Roger Carr, 1978

20.8 Lenny Moore, 1960 John Mackey, 1963 20.7

HIGHEST AVERAGE (ROOKIE-30 REC)

John Mackey, 1963 20.7 17 A Bill Brooks, 1986 17.2 T.V. Hilton, 2012

16.9 Ray Butler, 1980

Andre Rison, 1989 15.8 HIGHEST AVERAGE (CAREER-100 REC)

193 Jimmy Orr, 1961-70 188 Roger Carr, 1974-81 Ray Butler, 1980-85

16.8 Jim Mutscheller, 1954-61

16.6 Lenny Moore, 1956-67

PUNT RETURNS

GAME

MOST (GAME)

Nesby Glasgow at K.C., Sept. 2, 1979

Howard Stevens vs. T.B., Oct. 3, 1976

7 Alvin Haymond vs. Det, Oct. 10, 1965

7 Alvin Haymond vs. L.A. Rams, Nov. 27, 1966

Larry Anderson vs. Den, Sept. 11, 1983 7

Robbie Martin at S.F., Oct. 5, 1986

MOST (ROOKIE-GAME)

Nesby Glasgow at K.C., Sept. 2, 1979

ß Bruce Laird vs. Buf, Dec. 3, 1972

MOST YARDS (GAMF)

Nyheim Hines vs. Car. Dec. 22, 2019 195

Carl Taseff at G.B., Oct. 14, 1956 148

Ray Buchanan vs. S.D., Nov. 3, 1996 Clarence Verdin at N.E., Nov. 11, 1990 124

111 T.Y. Hilton, vs. Buf. Nov. 25, 2012 Ron Gardin vs. Mia. Nov. 1, 1970.

MOST YARDS (GAME-ROOKIE)

111 T.Y. Hilton vs. Buf, Nov. 25, 2012

110 Ron Gardin vs. Mia, Nov. 1, 1970

Dewell Brewer vs. Mia, Dec. 18, 1994 107

102 Marvin Harrison at NYJ, Sept. 8, 1996 87 Leonard Dunlap vs. NYJ, Sept. 19, 1971

HIGHEST AVERAGE (GAME-2 MIN)

65.0 Nyheim Hines vs. Car, Dec. 22, 2019

47.0 T.J. Rushing at Oak, Dec. 16, 2007 37.5 Ron Gardin vs. NYJ, Sept. 19, 1971

37 N Carl Taseff at G.B., Oct. 14, 1956

36.7 *Ron Gardin vs. Mia. Nov. 1, 1970

323 Clarence Verdin at Mia. Oct. 25, 1992

*= Rookie MOST FAIR CATCHES (GAME)

6 Griff Whalen vs. Cin, Oct. 19, 2014

Griff Whalen vs. Jax, Oct. 5, 2015

5 *T.Y. Hilton vs. G.B., Oct. 7, 2012

Timmy Brown at NYG, Nov. 2, 1968 Λ

4 *Ron Gardin at Mia, Nov. 22, 1970 *Marvin Harrison at Buf. Oct. 6, 1996 Λ

4 *Brad Pyatt vs. Hou, Oct. 26, 2003

Δ Griff Whalen at Ten. Sept. 27, 2015

4 Chester Rogers vs. Buf. Oct. 21, 2018

*= Rookie

LONGEST TOUCHDOWN RETURN

qnt Carl Taseff at G.B., Oct. 14, 1956

90t T.J. Rushing at Oak, Dec. 16, 2007 84t Nyheim Hines vs. Car. Dec. 22, 2019

84t Clarence Verdin at Mia. Oct. 25, 1992

82t Ray Buchanan vs. S.D., Nov. 3, 1996

82t Terrence Wilkins vs. Jax. Sept. 24, 2006

SEASON

MOST (SEASON)

44 *Nesby Glasgow, 1979 12 *Dewell Brewer, 1994

41 Alvin Haymond, 1965

*Terrence Wilkins, 1999 41

40 Alvin Haymond, 1966

40 Robbie Martin, 1985

*= Rookie

MOST YARDAGE (SEASON)

443 Robbie Martin, 1985

403 Alvin Havmond, 1965

396 Howard Stevens, 1975

396 Clarence Verdin, 1990

388 *Terrence Wilkins, 1999

*= Rookie

HIGHEST AVERAGE (SEASON-14 MIN)

13.1 T.J. Rushing, 2007

129 Clarence Verdin, 1989

Clarence Verdin, 1990 12.8

Wendell Harris, 1964 126

118 Ron Gardin, 1970

HIGHEST AVERAGE (ROOKIE-14 MIN)

11.8 Ron Gardin, 1970

11.5 T.Y. Hilton, 2012 100 Jerry Logan, 1963

98 Marvin Harrison, 1996

Terrence Wilkins, 1999 9.5



- 28 Chester Rogers, 2018
 - 25 Troy Walters, 2005
 - 22 T.J. Rushing, 2009
 - 20 *Ron Gardin, 1970
 - 20 Rick Volk. 1971
 - 18 *T.Y. Hilton, 2012 18 Griff Whalen, 2015
 - *= Rookie

MOST TOUCHDOWNS (SEASON)

- Nyheim Hines, 2019
- Clarence Verdin, 1992

CAREER

PUNT RETURNS MOST (CAREER)

- 155 Clarence Verdin, 1988-93
- 11Q Terrence Wilkins, 1999-01, 2003, 2006
- 112 Carl Taseff, 1953-61
- 1na Howard Stevens, 1975-77
- 108 Alvin Haymond, 1964-67

MOST YARDAGE (CAREER)

- 1.537 Clarence Verdin, 1988-93
- 1,065 Terrence Wilkins, 1999-01, 2003, 2006
- 1,012 Howard Stevens, 1975-77
- 911 Alvin Haymond, 1964-67
- Carl Taseff, 1953-61 826

HIGHEST AVERAGE (CAREER-30 MIN)

- Nyheim Hines, 2018-2020 14.9
- Ron Gardin, 1970-71 13.5
- 9.9 Clarence Verdin, 1988-93
- 9.8 T.Y. Hilton, 2012-20
- 97 Robbie Martin, 1985-86 9.3 Howard Stevens, 1975-77

MOST FAIR CATCHES (CAREER)

- 55 Rick Volk, 1967-75
- 5/ Clarence Verdin, 1988-93
- 53 Troy Walters, 2002-05 47 Terrence Wilkins, 1999-01, 2003, 2006
- 45 Chester Rogers, 2016-18
- 42 Griff Whalen, 2013-15

MOST TOUCHDOWNS (CAREER)

- Clarence Verdin, 1988-93
- Terrence Wilkins, 1999-01, 03, 06 3
- 2 Nyheim Hines, 2018-19
- Carl Taseff 1953-62
 - Brewer/Gardin/Glasgow/Hilton/Logan/Martin/Rushing

PLAYS FROM SCRIMMAGE

ATTEMPTS

MOST ATTEMPTS (GAME)

- Lydell Mitchell at NYJ, Oct. 20, 1974 42
- 42 Edgerrin James vs. NYJ, Nov. 16, 2003
- 39 Eric Dickerson vs. Buf, Dec. 18, 1988
- 30 Edgerrin James at Sea, Oct. 15, 2000
- 39 Edgerrin James at Jax, Dec. 11, 2005
- MOST ATTEMPTS (ROOKIE-GAME)
- 38 Dominic Rhodes at Buf, Nov. 4, 2001
- 34 Edgerrin James vs. Dal, Oct. 31, 1999
- 33 Rodney Culver at N.E., Dec. 6, 1992
- 33 Edgerrin James at N.E., Sept. 19, 1999
- 33 Dominic Rhodes vs. S.F., Nov. 25, 2001
- Dominic Rhodes vs. Den. Jan. 6, 2002
- 33 Kenton Keith vs. T.B., Oct. 7, 2007

MOST ATTEMPTS (SEASON)

- 450 Edgerrin James, 2000
- 431 Edgerrin James, 1999
- 424 Eric Dickerson, 1988

410 Marshall Faulk, 1998 404

Edgerrin James, 2005 MOST ATTEMPTS (ROOKIE)

- 431 Edgerrin James, 1999
- 366 Marshall Faulk, 1994
- 268 Jonathan Taylor, 2020
- 267 Dominic Rhodes, 2001
- 266 Joseph Addai, 2006 240 Alan Ameche, 1955

MOST SEASONS 200+ ATTEMPTS

- Edgerrin James, 1999-00, 2002-05 6
- 5 Lydell Mitchell 1973-77
- 5 Marshall Faulk, 1994-98
- 4 Eric Dickerson, 1987-89, 1991
- 3 Tom Matte, 1968-69, 1971 3
 - Curtis Dickey, 1980-81, 1983 Randy McMillan, 1983, 1985-86
- 3 3 Joseph Addai, 2006-07, 2009
- 3 Frank Gore, 2015-17

CONSC. SEASONS 200+ ATTEMPTS

- 5 Lydell Mitchell, 1973-77
- 5 Marshall Faulk, 1994-98
- 4 Edgerrin James, 2002-05
- 2 Eric Dickerson, 1987-89
- 3 Frank Gore, 2015-17
- Addai/Ameche/Dickey/James/Matte/McMillan/Washington

MOST ATTEMPTS (CAREER)

- 2544 Edgerrin James, 1999-05
- 1689 Lvdell Mitchell, 1972-77
 - 1686 Marshall Faulk, 1994-98
- Tom Matte, 1961-72
- 1431 Lenny Moore, 1956-67

YARDS

MOST YARDS (GAME)

- Marshall Faulk at Bal, Nov. 29, 1998 267
- 254 Jonathan Taylor vs. Jax. Jan. 4, 2020
- 240 Anthony Johnson vs. N.E., Nov. 15, 1992
- Eric Dickerson vs. T.B., Dec. 27, 1987 229 228 Edgerrin James at Sea, Oct. 15, 2000
- Joseph Addai vs. N.F., Nov. 4, 2007 226

MOST YARDS (ROOKIE-GAME)

254 Jonathan Taylor vs. Jax, Jan. 4, 2020

- 213 Marshall Faulk vs. Was, Oct. 23, 1994
- 212 Lenny Moore vs. G.B., Oct. 28, 1956
- 209 Edgerrin James vs. Dal, Oct. 31, 1999
- 208 Joseph Addai vs. Phi, Nov. 26, 2006 Edgerrin James vs. K.C., Nov. 7, 1999 199
- Edgerrin James at Phi, Nov. 21, 1999 199

MOST 100+ GAMES (SEASON) 15

- Edgerrin James, 2000 Marshall Faulk, 1998 13
- 13
- Edgerrin James, 2004
- Edgerrin James, 2005 12 Edgerrin James, 1999
- MOST 100+ GAMES (ROOKIE)

12 Edgerrin James, 1999

- q Marshall Faulk, 1994
- 6 Joseph Addai, 2006 6
- Jonathan Taylor, 2020 5 Dominic Rhodes, 2001
- T.Y. Hilton, 2012 5

MOST CONSC. 100+ GAMES

- 16 Lydell Mitchell, G8-14-1975/G1-Sep.1, 1976
- 13 Edgerrin James, G1-13, 2005
- 12 Edgerrin James, G1-12, 2000
- 10 Edgerrin James, G4-13, 2004
- 9 Marshall Faulk, G6-14, 1998 9 Edgerrin James, G7-15, 1999



MOST CONSC. 100+ GAMES (ROOKIE)

- Edgerrin James, G7-15, 1999
- 3 Marshall Faulk, G8-10, 1994
- Tony Lorick, G7-9, 1964 3
- Addai/Ameche/Brooks/Harrison/McMillan/Moore/Rhodes

MOST 100+ GAMES (CAREER)

- 75 Edgerrin James, 1999-05
- 59 Marvin Harrison, 1996-07
- 47 Lenny Moore, 1956-67 43 Reggie Wayne, 2001-14
- 42 Lydell Mitchell, 1972-77

MOST 150+ GAMES (SEASON)

- Edgerrin James, 2000
- Marshall Faulk, 1998 6
- 5 Lenny Moore, 1958 Eric Dickerson, 1988
- 5 Edgerrin James, 2004

MOST 150+ GAMES (ROOKIE)

- Edgerrin James, 1999
- Marshall Faulk, 1994
- 3 Dominic Rhodes, 2001
- Alan Ameche, 1955

2 Jonathan Taylor, 2020

Addai/Brooks/McMillan/Moore

MOST 150+ GAMES (CAREER)

- Edgerrin James, 1999-05 25
- Lenny Moore, 1956-67
- Marshall Faulk, 1994-98 13
- 12 Eric Dickerson, 1987-91
- 12 T.Y. Hilton, 2012-2020

Lydell Mitchell, 1972-77

MOST YARDS (SEASON)

- 2.303 Edgerrin James, 2000
- 2 227 Marshall Faulk 1998 2.139
- Edgerrin James, 1999 2 036 Eric Dickerson, 1988
- 2.031 Edgerrin James, 2004

MOST YARDS (ROOKIE)

- 2,139 Edgerrin James, 1999
- Marshall Faulk, 1994 1 804
- 1,468 Jonathan Taylor, 2020
- Joseph Addai, 2006 1 // 106
- 1.328 Dominic Rhodes, 2001

MOST 1.000+ SEASONS

- Marvin Harrison, 1999-06
- R Reggie Wayne, 2004-14
- 6 Lenny Moore, 1957-61, 1964
- 6 Edgerrin James, 1999-00, 2002-05
- Lydell Mitchell, 1973-77 5
- Marshall Faulk, 1994-98

5 T.Y. Hilton, 2013-18

MOST CONSC. 1.000+ SEASONS 8 Marvin Harrison, 1999-06

- Reggie Wayne, 2004-10
- Lenny Moore, 1957-61 5
- Lydell Mitchell, 1973-77
- Marshall Faulk, 1994-98

MOST 1,500+ SEASONS

- 5 Edgerrin James, 1999-00, 2003-05
- Marshall Faulk, 1994-95, 1997-98
- 3 Lydell Mitchell, 1975-77
- Marvin Harrison, 1999, 2001-02
- Eric Dickerson, 1988-89

PCT. OF NET YARDAGE SEASONAL LEADERS

- 43.5 Marshall Faulk, 1998 (2,227-5,116)
- Eric Dickerson, 1988 (2,036-4,870) 41.8
- 40.9 Marshall Faulk, 1994 (1,804-4,413)
- 38.8 Lydell Mitchell, 1977 (1,779-4,588)
- 38 6 Lydell Mitchell, 1975 (1,737-4,498)

MOST YARDS (CAREER)

- Marvin Harrison, 1996-08 14.608
- 14.345 Reggie Wayne, 2001-14
- 12.065 Edgerrin James, 1999-05 11.213 Lenny Moore, 1956-67
- 9.415 T.Y. Hilton, 2012-20
- 9.275 Raymond Berry, 1955-67

SACKS

GAME

MOST (GAME)

- 4.5 Johnie Cooks at L.A. Raiders, Nov. 25, 1984
- Λ Chip Banks vs. Cle, Sept. 6, 1992
- 4 Duane Bickett at NYJ, Nov. 1, 1987
- Duane Bickett at N.E., Dec. 6, 1992 35
- 2 (23 times) Last: DeForest Buckner vs. Hou, Dec. 21, 2020

MOST (ROOKIE-GAME)

- 3 Vernon Maxwell vs. Den. Sept. 11, 1983
- (13 times) Last: T. Lewis, Dec. 16, 2018

SFASON

- MOST (SEASON)
- 19.5 Robert Mathis, 2013
 - 16 Dwight Freeney, 2004
- 13.5 Dwight Freeney, 2009
- 13 Dwight Freeney, 2002
- 12 Chad Bratzke, 1999

MOST GAMES SACKS (SEASON)

- 12 Robert Mathis, 2013
- Dwight Freeney, 2009 11
- 11 Robert Mathis, 2005 10 Dwight Freeney, 2002
- 10 Justin Houston, 2019
- 9 Dwight Freeney, 2004
- 9 Dwight Freeney, 2005 q Robert Mathis, 2010
- 9 Erik Walden, 2016

MOST GAMES MULTI-SACKS (SEASON)

- Robert Mathis, 2013
- Chad Bratzke, 1999
- 5 Dwight Freeney, 2004 Robert Mathis, 2006 Λ
- Robert Mathis, 2008

MOST (ROOKIF)

- 13 Dwight Freeney, 2002
 - 11 Vernon Maxwell, 1983
- 7 Darius Leonard, 2018 6.5 Jonathan Newsome, 2014
- 6 Duane Bickett, 1985
- Jon Hand, 1986

CARFFR

MOST (CAREER)

- Robert Mathis, 2003-16
- 107.5 Dwight Freeney, 2002-12
- Duane Bicket, 1985-93 50
- ΔN Donnell Thompson, 1981-91
- Chad Bratzke, 1999-03 37

MOST GAMES SACKS (CAREER)

- 94 Robert Mathis, 2003-16
- 81 Dwight Freeney, 2002-12
- Duane Bickett, 1985-93
- 37 Donnell Thompson, 1982-91 32 Jon Hand, 1986-93

MOST GAMES MULTI-SACKS (CAREER)

- 29 Robert Mathis, 2003-16
- 25 Dwight Freeney, 2002-12
- 10 Duane Bickett, 1986-93 Chad Bratzke, 1999-01



INTERCEPTIONS

GAME

MOST (GAME)

- Bert Rechichar vs. Chi, Sept. 27, 1953
- Tom Keane at Phi, Nov. 15, 1953
- 3
- Tom Keane at L.A. Rams, Dec. 4, 1954
- Gary Glick at Was, Nov. 26, 1961 3 Jerry Logan at NYJ, Oct. 18, 1970
- Jackie Wallace at N.E., Sept. 12, 1976 Lyle Blackwood vs. NYJ, Nov. 20, 1977 3
- Eugene Daniel vs. G.B., Oct. 27, 1985
- Leonard Coleman vs. N.O., Oct. 12, 1986
- Mike Prior vs. Phx, Dec. 20, 1992

MOST (ROOKIE-GAME)

(15 times) Most: Milt Davis (3)/Ray Brown (3)/Bobby Boyd (2)/Last: Clint Session at S.D., Nov. 11, 2007

MOST YARDS RETURNED (GAME)

- 121 *Milt Davis at Chi. Nov. 17, 1957
- 116 Andy Nelson vs. G.B., Nov. 2, 1958
- 113 Ray Buchanan at N.E., Dec. 11, 1994 107
- Kelvin Havden vs. Cin. Dec. 7, 2008 97 Fugene Daniel vs. NYJ, Oct. 29, 1995
- * = Rookie

HIGHEST RETURN AVERAGE (GAME-2 INT)

- 60.5 *Milt Davis at Chi, Nov. 17, 1957
- 58 Andy Nelson vs. G.B., Nov. 2, 1958 56.5 Ray Buchanan at N.E., Dec. 11, 1994
- Kelvin Havden vs. Cin, Dec. 7, 2008 53.5
- 47.5 Dwight Lowery at Ten., Sept. 27, 2015
- *= Rookie

LONGEST RETURN

- Eugene Daniel vs. NYJ, Oct. 29, 1995 97t
- 94t *Rick Volk at Chi. Oct. 8, 1967
- Q4t *James Burroughs at Min, Dec. 12, 1982 Rick Volk at S.F., Oct. 13, 1968
- *Steve Emtman at Mia, Oct. 25, 1992
- Ray Buchanan at N.E., Dec. 11, 1994
- *= Rookie

SFASON

MOST (SEASON)

- Tom Keane, 1953
- Milt Davis, 1957
- Lyle Blackwood, 1977 10
- 9 Bobby Boyd, 1964 9 Bobby Boyd, 1965

MOST (ROOKIE)

- 10 Milt Davis, 1957
- 8 Ray Brown, 1958
- 7 Bobby Boyd, 1960
- ĥ Rick Volk, 1967 6
- Eugene Daniel, 1984 MOST GAMES INTERCEPTIONS (SEASON)

8 Bobby Boyd, 1964

- Tom Keane, 1953
- 7 Milt Davis, 1957
- Bobby Boyd, 1962, 1965
- Ray Buchanan, 1994

MOST GAMES INTERCEPTIONS (ROOKIE)

- Milt Davis, 1957
 - Eugene Daniel, 1984
- Ray Brown, 1958 5
- Bobby Boyd, 1960
- 5 Rick Volk, 1967

MOST CONSC. GAMES INTERCEPTIONS (ROOKIE)

- Milt Davis, G1-3, 1957
- 3 Don Shinnick, G1-3, 1957
- 3 Eugene Daniel, G13-15, 1984

3 Malik Hooker, G2-4, 2017

MOST GAMES 2+ INTERCEPTIONS (ROOKIE)

- 3 Milt Davis, 1957
- 2 Ray Brown, 1958
- 2 Bobby Boyd, 1960
- Braziel/Daniel/Eggers/Jones/Nelson/Session/Volk

MOST YARDS RETURNED (SEASON)

- 225 Keith Taylor, 1989
- 221 Ray Buchanan, 1994
- 219 Milt Davis, 1957
- Andv Nelson, 1958 199 185 Bobby Boyd, 1964

MOST YARDS RETURNED (ROOKIE)

- Milt Davis, 1957 219
- Ray Brown, 1958 149
- 145 Rick Volk, 1967
- 132 Bobby Boyd, 1960 James Burroughs, 1982

HIGHEST RETURN AVERAGE (ROOKIE-4 INT)

- 24.2 Rick Volk. 1967
- 21 9 Milt Davis, 1957
- 18.9 Bobby Boyd, 1960
- 186 Ray Brown, 1958

HIGHEST RETURN AVERAGE (SEASON-4 INT)

- 36.5 Lyle Blackwood, 1978
- 32.1 Keith Taylor, 1989
- 32.0 Gary Brackett 2007
- 31.5 Jackie Wallace, 1975 30.3 Nick Harner, 2003

MOST TOUCHDOWNS (SEASON)

- 3 Ray Buchanan, 1994
- Milt Davis*, 1957
- Jerry Logan, 1965, 1970 2
- Jackie Wallace, 1975 2 Lyle Blackwood, 1978 2
- 2 Jason Belser, 1996
- 2 Cato June, 2005
 - 2 Kelvin Havden, 2010
- Darius Butler, 2012 2 *= Rookie

CAREER

MOST (CAREER)

- 57 Bobby Boyd, 1960-68 37 Don Shinnick, 1957-68
- 35 Eugene Daniel, 1984-96
- 34 Jerry Logan, 1963-72
- Andy Nelson, 1957-63

MOST GAMES INTERCEPTIONS (CAREER)

- 48 Bobby Boyd, 1960-68 31 Jerry Logan, 1963-72
- 31 Eugene Daniel, 1984-96
- 29 Rick Volk, 1967-75
- 28 Don Shinnick, 1957-68

MOST CONSC. GAMES INTERCEPTIONS (CAREER)

- 5 Ray Buchanan, G10-14, 1994
- Δ Carl Taseff, G8-11, 1958
- 4 Don Shinnick, G11-12-1959/G1-2-1960
- Charlie Stukes, G2-5, 1971

MOST GAMES 2+ INTERCEPTIONS (CAREER)

- 9 Bobby Boyd, 1960-68
- 9 Don Shinnick, 1957-68
- 6 Milt Davis, 1957-60
- ĥ Andy Nelson, 1957-63 Stan White, 1972-79

MOST YARDS RETURNED (CAREER)

- 994 Bobby Boyd, 1960-68
- 518 Rick Volk 1967-75
- Eugene Daniel, 1984-96 423
- Milt Davis, 1957-60



397	Jerry Logan, 1963-72		***
	ST RETURN AVERAGE (CAREER-12 INT)	SEAS	ON
22.5	Jason Belser, 1992-00		SEASON)
22.2	Ray Buchanan, 1993-94	99	Bucky Dilts, 1979
20.5	Gary Brackett, 2003-11	98	Rohn Stark, 1984
19.9	Bruce Laird, 1972-81	92	David Lee, 1978 Rohn Stark, 1983
19.6	Lyle Blackwood, 1977-80	88	Pat McAfee, 2011
	TOUCHDOWNS (CAREER)		ROOKIE)
5	Jerry Logan, 1963-72	84	Rigoberto Sanchez, 2017
4	Bobby Boyd, 1960-68	72	Cotton Davidson, 1954
3	Milt Davis, 1957-60	64	Pat McAfee, 2009
3	Andy Nelson, 1957-63	58	Hunter Smith, 1999
3	Ray Buchanan, 1993-94	54	Ray Brown, 1958
3	Eugene Daniel, 1984-96 Jason Belser, 1992-00	MOST	PUNT YARDS (SEASON)
3	Kelvin Hayden, 2005-10	4,383	Rohn Stark, 1984
3	Darius Butler, 2012-17	4,124	Rohn Stark, 1983
	C. GAMES WITH TOUCHDOWNS	4,098	Pat McAfee, 2011
2	Ray Buchanan, G13-14, 1994	4,052	Pat McAfee, 2015
	.,,	3,764	Rigoberto Sanchez, 2017
			PUNT YARDS (ROOKIE)
PU	JNTING	3,764 2,837	Rigoberto Sanchez, 2017 Pat McAfee, 2009
		2,678	
GAM		2,467	Hunter Smith, 1999
	(GAME)	2,233	David Lee, 1966
12	Chris Gardocki at Buf, Oct. 6, 1996		ST AVERAGE (SEASON-32 MIN)
11	Cotton Davidson at Chi, Oct. 10, 1954	49.3	Pat McAfee, 2016
11	Joe Don Looney at S.F., Nov. 29, 1964	48.2	Pat McAfee, 2012
11	David Lee at Mia, Nov. 11, 1973	47.7	Pat McAfee, 2015
	David Lee at N.E., Oct. 19, 1975 (ROOKIE-GAME)	46.7	Pat McAfee, 2014
11	Cotton Davidson at Chi, Oct. 10, 1954	46.6	Pat McAfee, 2011
11	Joe Don Looney at S.F., Nov. 29, 1964		ST AVERAGE (ROOKIE-32 MIN)
9	Ray Brown at Chi, Nov. 16, 1958	45.6	David Lee, 1966
9	David Lee vs. L.A. Rams, Nov. 27, 1966	44.8	Rigoberto Sanchez, 2017
MOST	PUNT YARDS (GAME)	44.4	Rohn Stark, 1982 (9-game season)
551	Chris Gardocki at Buf, Oct. 6, 1996	44.3	Pat McAfee, 2009
517	Pat McAfee vs. N.O., Oct. 25, 2015	43.0	Tom Gilburg, 1961
462	Rohn Stark at Den, Dec. 11, 1983	40.0+ G	AMES (SEASON-3 PUNT MIN) Pat McAfee, 2011
456	Rohn Stark at N.E., Oct. 2, 1988	16	Pat McAfee, 2015
451	Pat McAfee vs. Atl, Nov. 6, 2011	15	Chris Gardocki, 1998
	PUNT YARDS (GAME-ROOKIE)	14	Rohn Stark, 1983
445	Joe Don Looney at S.F., Nov. 29, 1964	14	Pat McAfee, 2012
425	Cotton Davison at Chi, Oct. 10, 1954	14	Pat McAfee, 2014
409 405	David Lee vs. L.A. Rams, Nov. 27, 1966 Ray Brown at Chi, Nov. 16, 1958	50.0+ G	AMES (SEASON-3 PUNT MIN)
339	Pat McAfee vs. N.E., Nov. 15, 2009	5	Pat McAfee, 2012
	B BLOCKED (GAME)	5	Pat McAfee, 2016
2	David Lee at Mia, Nov. 11, 1973	4	Pat McAfee, 2011
	TOUCHBACKS (GAME)	4	Pat McAfee, 2015
4	Rohn Stark at Buf, Oct. 20, 1985	4	Pat McAfee, 2016
4	Rohn Stark vs. Mia, Nov. 6, 1993	4 DUNTO	Rigoberto Sanchez, 2020
4	Rohn Stark at T.B., Sept. 11, 1994		BLOCKED (SEASON)
MOST	INSIDE 20 (GAME)	2 2	David Lee (3), 1973, 1977, 1978 Bucky Dilts, 1979
6	Pat McAfee vs. Den, Oct. 20, 2013	2	Mike Bragg, 1980
5	David Lee at Stl, Dec. 4, 1976	2	Rohn Stark (2), 1985, 1987
5	Rohn Stark at N.E., Nov. 11, 1990	2	Hunter Smith, 1999
5	Pat McAfee vs. Hou, Dec. 20, 2015		
HIGHE	ST AVERAGE GAME (3 MIN)		TOUCHBACKS (SEASON)
57.7	Hunter Smith at Hou, Sept. 23, 2007	14	Rohn Stark, 1985
56.7	Pat McAfee vs. N.E., Nov. 16, 2014	13 12	Rohn Stark, 1993
56.5	Hunter Smith at K.C., Sept. 3, 2000	12	David Lee, 1967 Rohn Stark, 1982
56.3	David Lee* vs. S.F., Sept. 25, 1966	12	Hunter Smith, 2001
56.2	Rohn Stark vs. Den, Oct. 13, 1985		FOUCHBACKS (ROOKIE)
*= Ro	ookie	12	Rohn Stark, 1982
		8	Hunter Smith, 1999
		6	D-+ A4- A4 0000

6

4

Pat McAfee, 2009

Brown/Sherer



MOST INSIDE 20 (SEASON)

- 20 Pat McAfee, 2014
 - 28 Pat McAfee, 2015
 - Rigoberto Sanchez, 2017 28
- 27 Pat McAfee, 2013
- 26 Hunter Smith, 2002
- 26 Pat McAfee, 2012

CAREER

MOST (CAREER)

- Rohn Stark, 1982-94
- 838 David Lee, 1966-78
- 577 Hunter Smith, 1999-08
- Pat McAfee, 2009-16 575
- 277 Chris Gardocki, 1995-98

MOST PUNT YARDS (CAREER)

- Rohn Stark, 1982-94 43 162
- 34.019 David Lee, 1966-78
- 26,669 Pat McAfee, 2009-16 25.040
- Hunter Smith, 1999-08 12 ///3 Chris Gardocki, 1995-98

HIGHEST AVERAGE (CAREER-75 MIN)

- 46.4 Pat McAfee, 2009-16
- 45.3 Rigoberto Sanchez, 2017-20
- 44.8 Chris Gardocki, 1995-98
- 43.8 Rohn Stark, 1982-94 43.4 Hunter Smith, 1999-08

PUNTS BLOCKED (CAREER)

- David Lee, 1966-78
- Rohn Stark, 1982-94
- Hunter Smith, 1999-08 5
- Pat McAfee, 2009-16

Bragg/Dilts/Sanchez 40.0+ GAMES (CAREER-3 PUNT MIN)

- Rohn Stark, 1982-94 144
- 104 Pat McAfee, 2009-16
- 96 David Lee, 1966-78
- qn Hunter Smith, 1999-08 46 Chris Gardocki, 1995-98

46 Rigoberto Sanchez, 2017-20

- 50.0+ GAMES (CAREER-3 PUNT MIN)
- Pat McAfee, 2009-16 23
- Rohn Stark, 1982-94
- Hunter Smith, 1999-08 14
- David Lee, 1966-78 6
- Rigoberto Sanchez, 2017-20 5

Chris Gardocki, 1995-98 MOST TOUCHBACKS (CAREER)

- Rohn Stark, 1982-94
 - 79
 - David Lee, 1966-78 Hunter Smith, 1999-08 61
 - Pat McAfee, 2009-16 49
 - Chris Gardocki, 1995-98
- MOST INSIDE 20 (CAREER, since 1976)

224 Rohn Stark, 1982-94

- 102 Hunter Smith 1999-08
- 193 Pat McAfee, 2009-16
- 92 Rigoberto Sanchez, 2017-20
- QΩ Chris Gardocki, 1995-98

LONGEST PUNTS

- 76 David Lee at NYG, Oct. 17, 1971
- 74 Pat McAfee vs. Chi, Oct. 9, 2016
- 72 Rohn Stark at Mia. Sept. 23, 1984
- Chris Gardocki at S.D., Oct. 27, 1997
- Pat McAfee at Den, Sept. 18, 2016 72

LONGEST PUNTS (ROOKIE)

- 64 Joe Don Looney at Det, Oct. 25, 1964
- 64 David Lee vs. S.F., Sept. 25, 1966
- 64 David Lee at L.A. Rams, Oct. 30, 1966
- 62 Joe Don Looney at L.A. Rams, Nov. 22, 1964

- 61 Tom Gilburg vs. L.A. Rams, Sept. 17, 1961
- 61 Hunter Smith vs. Was. Dec. 19, 1999
- 61 Rigoberto Sanchez at Sea. Oct. 3, 2017

KICKOFF RETURNS

GAME

MOST (GAME)

- 9 Brandon James vs. S.D., Nov. 28, 2010
- 8 Aaron Bailev at S.D., Oct. 26, 1997
- 8 Terrence Wilkins at Bal. Dec. 2, 2001
- 8 Dominic Rhodes at K.C., Oct. 31, 2004 7 Nesby Glasgow at N.E., Nov. 18, 1979
 - Albert Bentley at NYJ, Dec. 10, 1988 7
 - Mark Stock vs. S.D., Nov. 3, 1996 Nate Jacquet at Min Dec 21 1997
 - 7 Troy Walters vs. NYG, Dec. 22, 2002
- Dominic Rhodes vs. S.D. Dec. 18, 2005

MOST (ROOKIE-GAME)

- Brandon James vs. S.D., Nov. 28, 2010 9
- Nesby Glasgow at N.E., Nov. 18, 1979
- Nate Jacquet at Min, Dec. 21, 1997 7
- Bruce Laird vs. NYJ, Sept. 24, 1972
- Nesby Glasgow vs. N.E., Oct. 28, 1979 6
- 6 Stacev Simmons at Phi. Sept. 30, 1990
- Dominic Rhodes at K.C., Oct. 25, 2001 6 Pierre Garcon at Ten. Oct. 27, 2008

MOST YARDAGE (GAME)

- 236 Dominic Rhodes vs. S.D., Dec. 26, 2004
- 213 Aaron Bailey vs. Sea. Sept. 14, 1997
- 212 Isaiah Rodgers at Cle, Oct. 11, 2020
- 199 Aaron Bailev at Cin. Dec. 22, 1996
- 195 Alvin Haymond vs. Phi, Nov. 21, 1965
- 188 Trov Walters vs. NYG, Dec. 22, 2002

MOST YARDAGE (GAME-ROOKIE)

- Isaiah Rodgers at Cle, Oct. 11, 2020 212
- Bruce Laird vs. NYJ, Sept. 24, 1972 177 Brad Pyatt at T.B., Oct. 6, 2003
- Lenny Lyles vs. Was, Oct. 26, 1958 155
- 153 Terrence Wilkins vs. Mia, Oct. 10, 1999
- 150 Pierre Garcon at Ten, Oct. 27, 2008
- Brandon James vs. S.D., Nov. 28, 2010 150

HIGHEST AVERAGE (GAME-2 MIN)

- Jordan Todman at GB, Nov. 6, 2016 80 U
- 66.0 Aaron Bailev at Jax. Dec. 10, 1995 63.5
- Preston Pearson at S.F., Oct. 13, 1968 62 N Cotton Speyrer vs. Buf. Nov. 25, 1973
- 59.5 Johnny Sample vs. Chi, Oct. 2, 1960
- TOUCHDOWNS ON OPENING KICKOFF COLTS

- 104 Buddy Young at Phi, Nov. 11, 1953 99 Jordan Todman at G.B., Nov. 6, 2016
- 96 Preston Pearson at S.F., Oct. 13, 1968
- 95 Ronald Humphrey at Pit. Sept. 18, 1994
- 95 Aaron Bailey at Jax, Dec. 10, 1995

TOUCHDOWNS ON OPENING KICKOFF OPPONENTS

- 99 Allen Carter vs. N.E., Dec. 21, 1975 99 Jacoby Ford at Oak Dec. 26, 2010
 - Sammy Martin vs. N.E., Nov. 27, 1988
- Darren Sproles at S.D., Nov. 11, 2007
- Jerome Mathis at Hou, Sept. 23, 2007

SEASON

MOST (SEASON)

- 55 Aaron Bailey, 1997
- Trov Walters, 2002
- 52 Terrence Wilkins, 2006
- 51 Terrence Wilkins, 1999 50 Nesby Glasgow, 1979
- Clarence Verdin, 1993



MOST (I	ROOKIE)
51	Terrence Wilkins, 1999
50	Nesby Glasgow, 1979
31	Joe Lefeged, 2011
29	Bruce Laird, 1972
24	Isaiah Rodgers, 2020
22	Pierre Garcon, 2008
MOST Y	ARDAGE (SEASON)
1,272	Terrence Wilkins, 2006
1,206	Aaron Bailey, 1997
1,188	Dominic Rhodes, 2004
1,150	Troy Walters, 2002
1,134	Terrence Wilkins, 1999
MOST Y	ARDAGE (ROOKIE)
1,134	Terrence Wilkins, 1999
1,126	Nesby Glasgow, 1979
843	Bruce Laird, 1972
692	Isaiah Rodgers, 2020
578	Joe Lefeged, 2011
570	Quan Bray, 2015
	T AVERAGE (SEASON-14 MIN)
35.4	Jim Duncan, 1970
35.1	Preston Pearson, 1968
32.0	Josh Cribbs, 2014
30.7	Alvin Haymond, 1965
29.9	Jordan Todman, 2016
	T AVERAGE (ROOKIE-14 MIN)
29.1	Bruce Laird, 1972
28.8	Isaiah Rodgers, 2020
28.6	Brad Pyatt, 2003
27.1	Quan Bray, 2015
25.4	Dominic Rhodes, 2001
25.2	Bake Turner, 1962
MOST T	OUCHDOWNS (SEASON)
2	Lenny Lyles, 1958
2	Preston Pearson, 1968
CAREE	iR Control of the Con
KICKOF	FRETURNS MOST (CAREER)
176	Terrence Wilkins, 1999-01, 2003, 2006
169	Clarence Verdin, 1988-93
153	Aaron Bailey, 1994-98
148	Albert Bentley, 1985-91
137	Bruce Laird, 1972-81
MOST Y	ARDAGE (CAREER)
4,017	Terrence Wilkins, 1999-01, 2003, 2006
3,501	Aaron Bailey, 1994-98

3,420	Clarence Verdin, 1988-93
3,406	Bruce Laird, 1972-81
3,175	Albert Bentley, 1985-91
HIGHES	ST AVERAGE (CAREER-30 MIN)
32.6	Jim Duncan, 1969-71
27.9	Johnny Sample, 1958-60
27.5	Buddy Young, 1953-55
27.4	Lenny Lyles, 1958, 61-69
26.8	Preston Pearson, 1967-68
LONGE	ST RETURNS
104t	Buddy Young at Phi, Nov. 15, 1953
103t	Lenny Lyles vs. Chi, Oct. 4, 1958
102t	Preston Pearson at Det, Nov. 10, 1968
101t	Lenny Lyles vs. Was, Oct. 26, 1958
101t	Cotton Speyrer vs. Buf, Nov. 25, 1973
101t	Deji Karim vs. Hou, Dec. 30, 2012
101t	Isaiah Rodgers at Cle, Oct. 11, 2020
LONGE	ST NON-SCORING RETURN
Colts:	90 Kendall Williams at Cin, Oct. 2, 1983
	90 Brad Pyatt at T.B., Oct. 6, 2003
Opp:	96 Joe Arenas at S.F., Dec. 16, 1956
MOST 1	TOUCHDOWNS (CAREER)
2	Lenny Lyles, 1958, 1961-69
2	Preston Pearson, 1967-68
2	Jim Duncan, 1969-71
2	Aaron Bailey, 1994-97
2	Dominic Rhodes, 2001-06, 2008, 2010
FU	MBLES
FUME	HES.
MUST	RECOVERIES (GAME)

(22 times) Last: Josh Mallard vs. Dal, Nov. 17, 2002 MOST CONSECUTIVE GAMES RECOVERIES

3 Fred Cook, G8-10, 1975

(42 times) Last: Barkevious Mingo, G8-9, 2017 LONGEST FUMBLE RETURNS

95t Chukie Nwokorie at NYJ, Sept. 9, 2001 78t Quentin Coryatt at Pit, Sept. 18, 1994

75t Tony Bennett vs. Hou, Sept. 4, 1994

68t Gary Brackett at Hou, Oct. 5, 2008

64t Stan White vs. Buf, Dec. 12, 1976

MOST RECOVERIES (SEASON)

Barney Poole, 1953 6

Stan White, 1973 6



V	VIN-LOSS-T	IE	
WII	IS		
MOS	T WINS (SEASON)		
14	2005	11	2012
14	2009	11	2013
13	1968	11	2014
13	1999	11	2020
13	2007	10	1965
12	1964	10	1971
12	2003	10	1975
	2004	10	1977
	2006	10	2000
	2008	10	2002
	1967	10	2010
11	1970	10	2018
	1976		
	T CONSECUTIVE WII		
23		.E. to Dec. 17, 2009 at J	
13		Bal to Dec. 11, 2005 at J	
11		G.B. to Nov. 29, 1964 vs.	
11		YJ to Sept. 19, 1976 vs.	
11		'J to Dec. 12, 1999 at Cl	В
	T CONSECUTIVE HO		
13		al to Dec. 13, 2009 vs. D	en
12		i to Oct. 7, 2007 vs. T.B.	
11	,	lin to Dec. 4, 2005 vs. Te	n
MOS	T CONSECUTIVE ROA	AD WINS	

LOSSES

11

23

MOST LOSSES (SEASON)

1991

MOST CONSECUTIVE LOSSES

14 Sept 13, 1981 vs. Buf to Dec. 13, 1981 at Was

Nov. 9, 2008 at Pit to Dec. 17, 2009 at Jax

Dec. 18, 1966 at S.F. to Dec. 10, 1967 vs. N.O.

Sept. 23, 1968 at Atl to Dec. 15, 1968 at L.A. Rams Sept. 11, 2005 at Bal to Dec. 11, 2005 at Jax MOST CONSECUTIVE GAMES WITHOUT LOSS Nov. 2, 2008 vs. N.E. to Dec. 17, 2009 at Jax

MOST CONSECUTIVE HOME LOSSES

Sept. 22, 1974 vs. G.B. to Oct. 12, 1975 vs. Buf

MOST CONSECUTIVE ROAD LOSSES Sept. 20, 1981 at Den to Dec. 26, 1982 at S.D.

TIFS

MOST TIED GAMES (SEASON)

2 1967

MOST CONSECUTIVE TIES

2 Oct. 15, 1967 vs. L.A. Rams to Oct. 22, 1967 at Min

SCORING

POINTS

COLTS MOST (QUARTER)

vs. Mia, Dec. 14, 1997 (2nd) 31

28 (7 times) Last: at T.B., Oct. 6, 2003 (4th)

27 (3 times) Last: at Cin, Dec. 7, 1980 (4th)

24 (7 times) Last: vs. Buf, Oct. 21, 2018 (2nd)

at Bal. Dec. 9, 2007 (1st)

OPP MOST (QUARTER)

vs. Cle, Dec. 1, 1991 28

28 at Stl. Dec. 30, 2001

28 at Pit, Oct. 26, 2014

27 at N.E., Nov. 18, 1979

25 vs. Mia, Oct. 10, 1999

COLTS MOST (HALF)

45 vs. Den, Oct. 31, 1988 (1)

42 vs. L.A. Rams, Nov. 25, 1956 (2)

38 vs. G.B., Oct. 13, 1957 (2) 37 at Bal. Dec. 9, 2007 (1)

OPP MOST (HALF)

42 at Jax. Dec. 13, 2015 (2)

at Chi. Oct. 21, 1956 (2) 30 vs. Chi, Nov. 25, 1962 (2) 37

at N.E., Nov. 23, 1980 (2) 36 at Sea, Oct. 1, 2017 (2)

COLTS MOST (GAME)

58 vs. Buf. Dec. 12, 1976

56 vs. L.A., Rams Nov. 25, 1956 56 vs. G.B., Nov. 2, 1958

vs. Den, Oct. 31, 1988

at N.O., Sept. 28, 2003

OPP MOST (GAME)

62 at N.O., Oct. 23, 2011 at N.E., Nov. 18, 2012 59

at Chi. Oct. 21, 1956

vs. Chi, Nov. 25, 1962 at Min, Sept. 28, 1969

ULIS	ULIS (SEASUN)					
MOS	T	FEWEST				
522	2004	113	1982			
458	2014	131	1954			
451	2020	143	1991			
450	2007	182	1953			
447	2003	189	1993			

0	PP (SEASON)					
	MOST		FEWEST			
	533	1981	140	1971		
	486	2001	144	1968		
	444	1998	198	1967		
	430	2011	203	1958		
	421	1978	221	1977		

LARGEST VICTORY MARGIN

56 vs. G.B., Nov. 2, 1958 (Colts 56, Packers 0)

52 vs. Chi. Sept. 27, 1964 (Colts 52, Bears 0)

44 vs. Atl, Dec. 1, 1968 (Colts 44, Falcons 0)

43 at Buf, Oct. 10, 1971 (Colts 43, Bills 0)

42 at Atl, Nov. 12, 1967 (Colts 49, Falcons 7)

LARGEST DEFEAT MARGIN

57 vs. Chi, Nov. 25, 1962 (Bears 57, Colts 0)

55 at N.O., Oct. 23, 2011 (Saints 62, Colts 7)

48 vs. L.A. Rams, Sept. 26, 1954 (Rams 48, Colts 0)

at Mia, Nov. 11, 1973 (Dolphins 44. Colts 0) 44

43 at L.A. Rams, Dec. 5, 1953 (Rams 45, Colts 2)

MOST POINTS BOTH TEAMS

vs. Chi, Oct. 4, 1958 (Colts 51, Bears 38) 89

85 at Chi, Oct. 21, 1956 (Colts 58, Bears 27)

85 at Pit, Oct. 26, 2014 (Steelers 51, Colts 34)

at N.E., Nov. 18, 2012 (Patriots 59, Colts 24)

82 at Cin, Nov. 20, 2005 (Colts 45, Bengals 37)

FEWEST POINTS BOTH TEAMS

6 vs. Buf. Dec. 1, 74 (Bills 6, Colts 0)

ß vs. NYJ, Oct. 11, 87 (Colts 6, Jets 0) 6 at N.E., Dec. 6, 92 (Colts 6, Patriots 0)

at Jax, Dec. 2, 2018 (Jaguars 6, Colts 0)

q vs. NYJ, Oct. 11, 1992 (Colts 6, Jets 3)

MOST SHUTOUTS (SEASON)

COLTS: 3 1968/1971 **OPP** 3 1972

MOST CONSC. SHUTOUTS (OPP)

2 (Sept. 4 - Sept. 10, 1978)

(Nov. 21. - Nov. 28. 1982) 2

(Nov. 1 - Nov. 8, 1992)

COLTS MOST CONSC. GAMES SCORING

Jan. 2, 1994 to Oct. 16, 2017 375

104 Oct 24 1954 to Nov 18 1962

90 Dec. 12, 1965 to Oct. 8, 1972

61 Nov. 27, 1983 to Nov. 15. 1987

55 Nov. 29, 1987 to Sept. 8, 1991



OPP M	OST CONS. G	AMES SCORING		50	1984	25	1970
176		97 to Dec. 18, 2008			RUSH TDS (SI		
161	Nov. 1, 197	6 to Oct. 4, 1987		MOS		FEWEST	
86	Sept. 13, 20	09 to Oct. 9, 2014		29	1964		1991
81	Dec. 13, 19	32 to Dec. 7, 1997		29	1904	3 4	1954
68	Oct. 31, 198	8 to Nov. 29, 1992		26	1976	4	1982
TOUC	HDOWNS			24	1958	4	1993
				23	1971	6	2015
	MOST (GAME			23	1988	U	2010
8	vs. L.A., Rams			ODD D		COM/	
8	vs. G.B., Nov.				USH TDS (SEA	FEWEST	
7		t: vs. Was, Nov. 30, 2014		MOS			1007
6		t: vs. Was, Nov. 30, 2014		30	1981	5	1967
	OST (GAME)			23	1991	6	1968
8	at Chi, Oct. 21			21	1953	6	1970
8	vs. Chi, Nov. 2			21	1954	6 7	1987
8	at N.O., Oct. 2			21	1978		1966
8	at N.E., Nov. 1				PASS TDS (SI		
7	at Min, Sept. 2			MOS		FEWEST	1000
7	at Pit, Oct. 26,			51	2004	6	1982
7	at Jax, Dec. 13			42	2014	9	1954
	MOST PASSI			39	2018	9	1974
6	at N.O., Sept.			34	2009	10	1971
6	at Det., Nov. 2			00	2018		1991
5	vs. G.B., Nov.			33	1959		1993
5	at Dal, Oct. 30				2000		
5	vs. Min, Dec.				2010		
5	at Min, Nov. 1			32	2007		
5	vs. Det, Oct. 1				2016		
5	vs. Buf, Oct. 4				ASS TDS (SEA		
5	vs. Atl, Dec. 1-			MOS		FEWEST	
5	vs. G.B., Sept	26, 2004		37	1981	6	2008
5	at K.C., Oct. 3	1, 2004		31	1983	8	1960
5	vs. Hou, Nov.	14, 2004		31	1984	9	1958
5	vs. Was, Nov.			30	2001	9	1968
OPP M	OST PASSING	(GAME)		29	1978	9	1971
7	at Min, Sept. 2	28, 1969			2015		
6	vs. NYJ, Sept.	24, 1972			2019		
6	at Pit, Oct. 26,				RETURN TDS		
5	at Chi, Oct. 21	, 1956		COL		OPP	
5	at S.D., Dec. 2			7	1994	8	1973
5	at Pit, Sept. 8,			6	1968	7	2001
5	at N.O., Oct. 2				1970	6	1977
5	at Dal, Dec. 2			5	(12 times)		1980
COLTS	MOST RUSHI			4	(5 times)		2010
5	at Det, Oct. 19						2017
5	vs. Was, Nov.					5	(6 times)
5	vs. Hou, Nov.					4	(13 times)
5	vs. Buf, Oct. 6				DEFENSIVE TI		
5	vs. Den, Oct. 3			COL	TS	OPP	
	OST RUSHING			5	1975	6	1973
5	vs. Cle, Nov. 1				1994		2001
5	vs. Oak, Sept.				2015		2017
	(SEASON)			4	(12 times)	5	2014
MOS		FEWEST		3	(8 times)	4	(10 times)
66	2004	12	1982			3	(9 times)
54	1964	14	1954	MOST	KICK RETURN	TDS (SEASON)	
0.	2007	14	1991	COL		OPP	
53	1958	16	1993	3	1970	4	2007
00	2005	22	1974		1989	3	1977
53	2009	LL	10/4	2	(10 times)		1979
-00	2014						2006
52	1975					2	(9 times)
UL	2018			DOW	TC ACTED TO		
						DUCHDOWNS	
ODP (C		FEWEST			(GAME)		
			1968	8	vs. L.A Rams,	Nov. 25, 1956	
MOS		16				2 1000	
68	1981	16		8	vs. G.B., Nov. 1	2, 1908	
MOS 68 57	1981 2001	18	1971	0PP (G		2, 1908	
MOS 68	1981						



	7	at Chi, Oct. 3	21, 1956				
	7	at Min, Sept. 28, 1969					
	7 at Pit, Oct. 26, 2014						
(COLTS	(SEASON)					
	MOS	T	FEWEST				
	64	2004	11	1982			
	53	1964	12	1954			
	52	2005	14	1991			
	51	1975	15	1993			
		2010	21	1997			
	50	2009					
		2014					
(OPP (SEASON)						
	MOS	T	FEWEST				
	65	1981	15	1968			
	53	1978	17	1971			
	52	2001	21	1967			
	49	2011	24	2005			
	47	1984	25	1966			
				1970			

	GO	

c	TC	TOOM	/CAI	ME

5	at I A	Rams.	Der 4	1954

- vs. S.F., Sept. 25, 1966
- at Phi. Oct. 30, 1983
- vs. Mia, Sept. 25, 1988 5
- at Buf, Sept. 21, 1997 5
- 5 vs. Den. Jan. 6, 2002
- vs. Bal, Oct. 13, 2002
- 5 at Ten, Dec. 7, 2003
- 5 vs. Ten, Dec. 1, 2013
- 5 vs. Chi. Oct. 9, 2016

OPP MOST (GAME)

- 7 at NYJ, Oct. 14, 2018
 - at Was. Nov. 18, 1973 5
- 5 at N.E., Dec. 3, 1989 vs. Cin. Sept. 3, 1995 5
- 5 at S.D., Oct. 26, 1997 vs. NYJ. Dec. 23, 2001
- 5 vs. Mia, Dec. 31, 2006
- at Min, Sept. 14, 2008
- 5 at Bal, Nov. 22, 2009
 - vs. S.D., Nov. 28, 2010
- 5 vs. Hou, Dec. 11, 2016
 - at Ten, Oct. 16, 2017

COLTS MOST ATT (GAME)

at L.A. Rams, Dec. 4, 1954

OPP MOST ATT (GAME)

- 7 at NYJ, Oct. 14, 2018 at N.E., Dec. 3, 1989
- 6 at NYJ, Nov. 29, 1981
- 6 at Buf. Sept. 9, 1990
- at S.D., Oct. 26, 1997 6
- 6 vs. NYJ. Dec. 23, 2001
- 6 at Min, Sept. 14, 2008
 - at Bal, Nov. 22, 2009

COLTS (SEASON)

MOST		FEWEST	
37	2003	3	1956
36	1996	5	1958
35	2013	6	1959
34	1999	7	1953
32	1997	7	1957
	2020		

OPP (SEASON)

MOST		FEWEST		
34	2016	5	1971	
33	2008	6	1958	

32	1989	6	1975
32	1990	8	1956
31	2010	9	(3 times)
	2017		

COLTS MOST ATT (SEASON)

41	1997	
40	1996/2013	
39	1961/63/66/72	

1999 37 1967/03/2020

OPP	MOST	ATT	(SEASON)
43	10	QQ/10	aan

40 2016

38

- 38 1995/2008/2017
- 1998 37 36

2001/2009/2010 COLTS FEWEST ATT (SEASON)

- 14 1958 16 1956
- 17 1978

OPP FEWEST ATT (SEASON)

10 1975

2008

- 14 1955 1953 16
- 1958

TOTAL FIRST DOWNS

TOTAL FIRST DOWNS

COLTS MOST (GAME)

- 34 vs. Hou, Sept. 17, 2006 22
- vs. NYJ. Dec. 15, 1974
- vs. Hou, Dec. 23, 2007 at Mia. Nov. 15, 1987

OPP MOST (GAME)

- at S.F., Oct. 18, 1998 36
- 36 at N.O., Oct. 23, 2011
- at Min, Sept. 28, 1969 34 at Phi. Nov. 15, 1981 34
- 34 at Pit, Oct. 26, 2014

COLTS FEWEST (GAME)

- at Mia. Nov. 11, 1973 4
- 5 at N.E., Nov. 11, 1990
- at L.A. Rams, Dec. 5, 1953 6
- vs. Det, Nov. 6, 1954

OPP FEWEST (GAME)

- 3 vs. S.F., Nov. 22, 1959
- at Buf, Oct. 10, 1971 Δ
- vs. S.F., Oct. 13, 1963 5
- vs. Stl, Sept. 17, 1972

MOST BOTH TEAMS

- at Pit, Oct. 26, 2014 60
- 58 vs. Hou, Sept. 30, 2018
- 57 vs. NYJ, Dec. 15, 1974
- 56 at K.C., Oct. 31, 2004
- 55 at Hou, Nov. 29, 2009
- 55 vs. Ten. Nov. 29, 2020
- 54 at Mia, Nov. 15, 1987
- 54 vs. Atl. Sept. 22, 2019

FEWEST BOTH TEAMS 19

- at Buf, Dec. 1, 1974 19 at N.E., Nov. 11, 1990
- 21 at Mia, Nov. 11, 1973

COLTS (SEASON)

MOS	T	FEWEST	FEWEST		
379	2004	152	1982		
376	2006	157	1953		
371	2014	169	1954		
366	2010	206	1955		



364 OPP (SE	2020 (ASON)	216	1956
MOST	Г	FEWEST	
406	1981	166	1971
353	2016	188	1958
343	1984	195	1959
	2011	195	1960
341	1998	197	1982
338	1980		
RUSH	NG FIRS	T DOWNS	

RUSHING FIRST DOWNS

COLTS	MOST	(GAME)

18	at Det, Oct. 19, 1958
18	vs. S.F., Nov. 22, 1959
10	vo Buf Oot C 100E

vs. Den, Sept. 30, 2007 18 OPP MOST (GAME)

OFF IV	IUSI (GAIVIE)
19	vs. Mia, Oct. 29, 1972
19	vs. Dal, Dec. 6, 1981
18	at G.B., Oct. 18, 1953

COLT	S FEWEST (GAME)
0	vs. L.A., Rams Nov. 27, 1966
0	at N.E., Nov. 11, 1990
0	vs. Phi, Dec. 19, 1993
0	vs. Ari, Jan. 1, 2006

0 vs. S.D., Nov. 28, 2010 0 vs. Stl. Nov. 10, 2013

0 at Dal, Dec. 21, 2014 0 at Pit, Dec. 6, 2015

0 vs. Hou, Oct. 21, 2019 OPP FEWEST (GAMF)

0 vs. Chi, Oct. 5, 1	1957	
0 vs. S.F., Oct. 13,	, 1963	

0 at Buf, Oct. 10, 1971 0 at T.B., Sept. 11, 1994 0 at Ari, Sept. 27, 2009

0 at Min. Dec. 18, 2016

COLIS	CULIS (SEASUN)			
MOS	T	FEWEST		
153	1988	55	1991	
146	1983	62	1982	
133	1976	64	1960	
131	1975	66	1954	
131	1985	69	2009	
131	2019		2011	
0 DD /0				

OPP (SEASON)

MOST		FEWEST	
162	1981	60	1971
153	1978	65	1959
151	1993	69	1957
150	2006	70	1958
140	1980	70	1969
	1991		

PASSING FIRST DOWNS

COLTS MOST (GAME)

23	at Jax, Oct. 3, 2010
23	vs. Hou, Sept. 30, 2018
22	vs. NYJ, Dec. 15, 1974
22	at N.E., Nov. 21, 2010
22	vs. Mia, Nov. 4, 2012
22	at Jax, Sept. 21, 2014

OPP MOST (GAME)

25	at Pit, Oct. 26, 2014
24	at Min, Sept. 28, 1969
24	at Mia, Sept. 15, 1985
23	vs. Mia, Dec. 9, 1984
22	at S.F. Oct. 18, 1998

COLTS FEWEST (GAME)

OPP	FEWEST (GAME)	
1	at Mia, Nov. 23, 1975	
1	vs. Buf, Oct. 13, 1974	
1	at Cle, Sept. 16, 1973	

1 at G.B., Nov. 24, 1991 at Hou, Sept. 22, 2002

COLTS (SEASON)

MOS	Г	FEWEST	
253	2010	66	1953
251	2014	79	1963
241	2006	80	1982
	2009	90	1954
238	2004	92	1995
237	2018		
236	2014		

OPP (SEASON)

MOST		FEWEST	
225	2016	89	1982
214	1981	95	1953
210	2015	95	1971
209	2004	98	1955
207	2019	98	1960

PENALTY FIRST DOWNS

COLTS MOST (GAME)

ULIS	WOST (GAWL)
9	vs. Pit, Oct. 30, 1977
7	vs. G.B., Nov. 2, 1958
7	vs. Det, Nov. 19, 1967
7	vs. Buf, Dec. 17, 1978
7	vs. Pit, Sept. 14, 1980
7	at Ten, Sept. 19, 2004
7	at Phi, Nov. 7, 2010
7	at Pit, Oct. 26, 2014
7	vs. Den, Nov. 8, 2015

OPP MOST (GAME)

7 at Ten, Nov. 12, 2020

(11 times) Last: vs Den, Oct. 27, 2019

COLTS (COLTS (SEASON)					
MOST	Ī	FEWEST				
47	2004	10	1982			
44	2019	11	1956			
42	2012	12	1962			
40	2014					
39	2015					
38	2016					
	2018					
NPP (SE	(MOZA					

MOS	T	FEWEST		
35	2016	8	1996	
34	1980	11	1960	
33	2012		1971	
	2017		2009	
32	1983	12	1958	
	2003		1959	
	2015			
	2020			
31	2014			

NET YARDS

GAME

COLTS MOST

COLI 3 MOS I				
595	at Atl, Nov. 12, 1967			
576	vs. Min, Dec. 16, 1962			
574	vs. L.A. Rams, Nov. 25, 1956			
567	vs. Ten, Dec. 5, 2004			
555	vs. Buf, Sept. 23, 2001			



орр мо	OST		
639	at Pit, Oct	. 26, 2014	
622		ept. 28, 1969	
597		ec. 13, 1953	
590		ct. 31, 2004	
583 COLTS I		pt. 4, 1978	
69	vs. Det, No	v 6 1954	
70		ns, Dec. 5,1953	
86	at N.E., Oc		
88	at Buf, Nov	. 28, 1982	
99	at S.D., No	v. 1, 1992	
OPP FE			
49		t. 10, 1971	
89 94		lct. 3, 1976 ec. 6, 1992	
97		lov. 26, 1961	
113		Sept. 25, 1960	
	OTH TEAM		
1,095		Oct. 31, 2004	
1,087		ct. 26, 2014	
997		Rams, Nov. 25, 1956	
985		, Sept. 24, 1972	
964	at G.B., BOTH TE	Nov. 15, 1959	
328	at Buf, De		
346		ov. 11, 1984	
355	vs. NYJ, (Oct. 29, 1995	
359		ec. 6, 1992	
373	at Buf, Oc	t. 20, 1985	
SEASO	ON		
COLTS			
MOST	Ī	FEWEST	
6,506	2014	2,483	1982
6,475	2004	2,716	1953
6,179	2018	2,934	1954
6,141	2000	3,464	1955
6,092 OPP	2010	3,506	1973
MOST	г	FEWEST	
6.793	1981	2.852	1971
6,126	2016	3,284	1958
6,066	2015	3,296	1982
5,988	2012	3,317	1960
5,935	2011	3,377	1968
0=	- I I I I I I	/= DL 4.V/0	
OF	FENSI	VE PLAYS	
GAME			
COLTS I	vs. G.B., 00	+ 7 2012	
88	at S.F., Sep		
88		ec. 14, 1975	
87	vs. Den, No	ov. 10, 1974	
86	vs. T.B., Oc	t. 3, 1976	
OPP MO			
88	vs. N.E., 00		
86	at T.B., Oct		
85 84	vs. Dal, De	c. 6, 1981 pt. 30, 2018	
84		ot. 28, 1969	
84	vs. Buf, De		
84		ot. 21, 2009	
COLTS			
35		ot. 21, 2009	
37	vs. Den De		
38	at Buf Nov		
41	vs. Mia Oc	L. ZO, 199U	

41 at N.E. Oct. 8, 2000

OPP FE	OPP FEWEST					
34	vs. NYJ, No	ov. 16, 2003				
38	vs. Ten, De					
39	at S.F., Sept. 22, 1963					
40	at Chi, Sept					
40	vs. T.B., Oc	t. 7, 2007				
SEAS	ON					
COLTS	_					
MOS		FEWEST	1000			
1,117	1979 2012	596 840	1982 1964			
1,109 1,105	2012	849	1966			
1,088	2010	851	1968			
1,070	2018	860	1970			
OPP						
MOS		FEWEST				
1,116	1984	605	1982			
1,111	1981	746	1971			
1,109	1989 1994	818 827	1967 1963			
1,090 1,084	2009	847	1973			
1,004	2003	047	1373			
RII	SHING					
no	SIIIIVU					
RUSH	ING ATTE	MPTS				
COLTS	MOST (GAN	IE)				
60	vs. S.F., No	v. 22, 1959				
58	at NYJ, Oct	:. 20, 1974				
58	at Atl, Nov.					
57	at NYJ, No					
53 53	vs. Hou, No at Phi, Oct.					
	OST (GAME)					
66	vs. Dal, Dec					
58	at N.E., Dec					
56	at G.B., Oct	. 18, 1953				
56						
53 at Mia, Oct. 27, 1974 COLTS FEWEST (GAME)						
10	vs. Ari 1/1/					
10	vs. Ten 12/3					
10	at Hou 9/12					
10						
10	at Dal 12/2					
	WEST (GAN					
9	at Jax 11/1					
11	at Buf 10/1					
12	at NYJ 12/1 at Den 12/1					
12	vs. T.B. 10/					
12	at Ari 9/27/					
12	at Jax 11/8	/2012				
12	vs. Cin 10/1	9/2014				
	(SEASON)	FFINEST				
MOS ¹	1983	FEWEST 293	1982			
566	1983	335	1990			
565	1976	345	1960			
545	1988	354	1991			
536	1973	364	1954			
	1975					
	OPP (SEASON)					
MOS		FEWEST	1050			
662	1978	325	1959			
607 575	1981 1993	331 348	1958 1982			
574	1980	352	1971			
559	1984	375	1957			
	1060					

1968



RUSHI	NG YARDS		The state of the s	1.04		Nov. 29, 2015	
COLTS	MOST (GAME)			1.10		Jan. 1, 2006	
318	vs. G.B., Oct.				VS. L.A. I	Rams, Sept. 26, 1954	
316	at Det, Oct. 1			0.36			
305	at Cle, Nov. 1			0.50		Oct. 10, 1971 Nov. 3, 1957	
299	vs. Hou, Dec.	22, 1985		0.50			
281	vs. Buf, Oct. (1.11		Sept. 29, 1957 Oct. 28, 1956	
	ST (GAME)	.,		1.11		lct., 14, 1962	
375	at Jax, Dec. 1	10, 2006			(SEASON)	ICL., 14, 190Z	
354	vs. Dal, Dec.			MOS		FEWEST	
352	at K.C., Dec.						1002
315	at Mia, Nov.			5.1	1956	2.9	1992
313	at Min, Sept,			5.0	1985	3.3	1979
MOST B	OTH TEAMS	,		4.7 4.6	1958 1961	3.3 3.3	1970 1991
548		s, Nov. 22, 1953			1983	3.4	
510	vs. Dal, Dec.			4.5	2001	3.4	1996
469	at Chi, Oct. 1				2001		2008
454		Dec. 9, 1961		ODD (C			
449	vs. Den, Sept				EASON)	FEWEST	
FEWES1	BOTH TEAM			MOS			1057
87	at Den, Sept.			5.3	2006	3.1	1957
97	vs. Pit, Oct. 3			5.2	1953	3.2	1971
106	vs. Cle, Sept.			5.1	2012	3.5	1969
109	vs. N.E., Nov			4.8	1959	3.5	1995
115	at NYJ, Oct.			4.7	1998	3.6	(6 times)
	EWEST (GAM						
1	at Dal, Dec. 21			PA	SSIN		
4	vs. Det, Sept.						
11	vs. Ari, Jan. 1,			PASS	ING ATTE	MPIS	
18	vs. Stl, Nov. 1			COLTS	MOST (GA	ME)	
19		Sept. 26, 1954		62	vs. Hou, S	ept. 30, 2018	
19	vs. N.E., Nov.			59	at N.E., 0	ct. 4, 2018	
	WEST (GAME)			59	at Was, N	ov. 7, 1993	
4	at Buf, Oct. 10			57	at NYJ, N	ov. 16, 1986	
15	vs. Pit, Nov. 3,			57	at Hou, Se	pt. 12, 2010	
17	vs. T.B., Oct. 7			56	at S.D., N	ov. 11, 2007	
20	vs. G.B., Oct. 2			54	vs. NYJ, D	lec. 15, 1974	
20	at Cle, Oct. 14			54	at S.D., Se	ept. 26, 1999	
	SEASON)	,		54	at N.E., 0	ct. 8, 2000	
MOST		FEWEST		54	at Det, De	c. 2, 2012	
2,695	1983	1,044	1982	OPP M	OST (GAMI	E)	
2,439	1985	1,102	1992	62	at NYJ, 0	ct. 18, 1970	
2,309	1976	1,169	1991	57	vs. Hou, S	ept. 4, 1994	
2,249	1988	1,274	2008	57	at Den, Se	pt. 26, 2010	
2.217	1975	1,275	1954	56	at Min, Se	pt. 28, 1969	
2,130	2019	,		56	vs. Ten, D	ec. 18, 2011	
OPP (SE				COLTS	FEWEST (G		
MOST		FEWEST		7	at L.A. Ra	ms, Dec. 18, 1965	
3.010	1978	1,113	1971	8	vs. Mia, D	ec. 9, 1973	
2,768	2006	1,174	1957	11	at Atl, No	v. 17, 1974	
2,665	1981	1,291	1958	12	vs. Chi, Se	pt. 25, 1955	
2,566	1998	1,339	1968	12	at G.B., Se	ept. 20, 1964	
2,521	1993	1,400	1969	OPP FE	WEST (GA	ME)	
				9		t. 23, 2005	
	NG AVERAG			11	at N.E., De	ec. 26, 1993	
	BEST (GAME)			12		ov. 3, 1963	
8.52	at Bal, Nov.	29, 1998		12	at Buf, Oc	t. 13, 1991	
8.00	at G.B., Nov.	. 13, 1954		12		ov. 12, 2006	
7.95	vs. G.B., Oct	. 28, 1956		COLTS	(SEASON)		
7.80	vs. Dal, Dec.	6, 1981		MOS		FEWEST	
7.77		s, Oct. 9, 1961		679	2010	266	1955
OPP BE	ST (GAME)			661	2014	279	1956
8.93	at Jax, Dec.	10, 2006		644	2018	283	1982
8.12	at Min, Nov.	17, 1963		628	2012	300	1973
8.00	at Det, Nov.	25, 2004		619	2015	313	1954
8.00	at K.C., Dec.				EASON)		
7.77	vs. L.A. Ram	s, Nov. 22, 1953		MOS		FEWEST	
COLTS L	EAST (GAME)			598	1994	246	1982
0.10	at Dal, Dec.	21, 2014		585	2015	297	1956
0.29	vs. Det, Sept	t. 22, 1991		583	2009	298	1960
				300	2000	200	.000



582	2016	312	1974	FEWEST	BOTH TEAMS (GRO	OSS)	
569	1995	313	1972	124	vs. Buf, Dec. 17, 197		
COMI	PLETIONS			128	at Buf, Nov. 28, 198	2	
	MOST (GAME)			142	at Mia, Nov. 23, 197		
40	at Hou, Sept. 1	2 2010		144	at N.E., Oct. 19, 197		
40	vs. Hou, Sept. 1				EWEST (GAME-GRO	OSS)	
39	vs. Cin, Sept. 9			21	at Cle, Nov. 11, 1956		
38	at N.E., Oct. 4,			35 44	vs. Mia, Dec. 9, 1973		
38	at N.E., Nov. 2			44	vs. Buf, Oct. 18, 1974		
37	at Was, Nov. 7	7, 1993		53	vs. Cle, Sept. 26, 197 vs. L.A. Rams, Nov. 2		
37	vs. Ten, Nov. 3	3, 2002			WEST (GAME-GROS		
OPP M	OST (GAME)			46	vs. Was, Oct. 26, 195		
40	at Pit, Oct. 26,			46	at Buf, Dec. 1, 1974		
38	vs. Ten, Dec. 1			47	vs. Hou, Oct. 14, 1979	9	
37	at Den, Sept. 2			48	at Hou, Oct. 23, 2005		
36	at Min, Sept. 2			50	at G.B., Nov. 24, 1991	1	
34 34	at NYJ, Oct. 18 vs. Buf, Oct. 8,				MOST (GAME-NET)		
34	vs. G.B., Sept.			472	at K.C., Oct. 31, 200		
34	at Bal, Sept. 1			451	vs. Min, Dec. 16, 19		
34	at N.E., Oct. 4,			440 437	vs. Jax, Sept. 25, 20		
34	at Pit, Dec. 27,			437	vs. Hou, Sept. 30, 20 at Atl, Nov. 12, 1967		
COLTS	FEWEST (GAM	E)		419	vs. Atl, Sept. 17, 190		
3	at L.A. Rams, De	ec. 18, 1965		419	at Hou, Sept. 12, 20		
3	vs. Cle, Sept. 26			419	vs. Mia, Nov. 4, 201		
3	vs. Buf, Dec. 17,				OST (GAME-NET)		
3	at Buf, Nov. 28,	1982		530	at Min, Sept. 28, 19	69	
	WEST (GAME)	1050		522	at Pit, Oct. 26, 2014		
4	vs. Was, Oct. 26 vs. T.B., Oct. 3,			522	vs. Chi, Oct. 9, 2016		
		1370		490	vs. NYJ, Sept. 24, 1		
	(SEASON)			472	at Den, Sept. 26, 20	10	
MOS		FEWEST	1000	COLTS F	EWEST (GAME-NET	")	
450 432	2010 2018	126 134	1953 1955	1	vs. Buf, Oct. 13, 1974		
432	2018	137	1973	4	at Cle, Sept. 16, 1973		
402	2009	142	1982	5	at Cle, Nov. 11, 1956		
393	2008	158	1956	9	vs. L.A. Rams, Nov. 2		
	EASON)	100	1000	11	at N.E., Oct. 23, 1977		
MOS		FEWEST		6	WEST (GAME-NET) at Hou, Oct. 23, 2005		
394	2019	138	1982	13	vs. T.B., Oct. 3, 1976		
384	2018	144	1960	16	vs. Was, Oct. 26, 195	8	
378	2016	158	1955	23	at N.E., Dec. 6, 1992		
372	2009	161	1961	27	vs. Hou, Oct. 14, 1979	9	
369	2020	165	1953	COLTS (SEASON-GROSS)		
364	2004		1956	MOST		EWEST	
PASS	ING YARDS			5,062		,613	1982
COLTS	MOST (GAME-	GROSS)		4,732		,625	1953
472	at K.C., Oct. 3			4,700		,746	1973
469	vs. Min, Dec.			4,605 4,595		,795 ,995	1955 1954
464	vs. Hou, Sept				ASON-GROSS)	,550	1304
440	vs. Jax, Sept.			MOST		EWEST	
433 433	at Hou, Sept.			4,411		,920	1982
	vs. Mia, Nov. OST (GAME-GR			4,365		,027	1971
538	at Min, Sept.			4,232		,068	1960
522	at Pit, Oct. 26			4,231	2019 2	,248	1958
496	vs. NYJ, Sept			4,228	1981 2	,288	1955
476	at Den, Sept.			4,123	2017		
474	at T.B., Dec. 8				SEASON-NET)		
469	vs. T.B., Oct.			MOST		EWEST	
	BOTH TEAMS (GROSS)		4,894		,257	1953
922	at Pit, Oct. 26			4,623		,439	1982
		. 24. 1972		4,609 4,515		,475	1973 1955
872	vs. NYJ, Sept				7009	,631	
861	at K.C., Oct. 3	31, 2004					
861 839	at K.C., Oct. 3 vs. Hou, Sept	31, 2004 . 30, 2018		4,461	2018 1	,659	1954
861 839 801	at K.C., Oct. 3 vs. Hou, Sept at Den, Sept.	31, 2004 . 30, 2018 . 26, 2010		4,461 OPP (SE	2018 1 (ASON-NET)	,659	
861 839	at K.C., Oct. 3 vs. Hou, Sept	31, 2004 . 30, 2018 . 26, 2010		4,461	2018 1 FASON-NET)		
861 839 801	at K.C., Oct. 3 vs. Hou, Sept at Den, Sept.	31, 2004 . 30, 2018 . 26, 2010		4,461 OPP (SE MOST	2018 1 FASON-NET) F F 2016 1	,659 EWEST	1954



4.114	2015	4.000	1000	ODD (O	FACON)		
4,114	2015	1,823	1982		EASON)	FEMFOT	
3,982	2019 2017	1,913 1,993	1961 1958	MOS 59	1975	FEWEST 11	1982
3,892	2017	1,333	1330	57	1964	13	1981
	BOTH TEAMS	P (NET)		56	1976	20	2000
918	vs. Chi, Oct			47	1966	21	1974
907	at Pit, Oct.			47	1977	21	1993
859	at K.C., Oct						1000
822		ept. 24, 1972			S LOST - S		
797		pt. 26, 2010				ACKS (GAME)	
	F BOTH TEAL			91	vs. N.E., No		
54	at N.E., Oct			73	vs. K.C., Sej		
81	at Mia, No			73	vs. Stl, Oct.		
86	vs. Buf, De			72	at Buf, Dec.		
109	vs. Hou, Oc			72	vs. Cle, Dec		
112	at Buf, Oct.				OS LOST SAC		
COMP	I ETION DE	RCENTAGE		102		ns, Nov. 22, 1964	
				97		pt. 23, 1962	
	BEST (GAME			76	at Buf, Oct		
85.3		c. 18, 2008 (29-34)		75		v. 17, 1963	
83.9		c. 14, 2003 (26-31)		74		et. 26, 1975	
83.3		t. 16, 1994 (20-24)		74	vs. T.B., 00	ct. 3, 1976	
82.6 82.1		ept. 25, 2005 (19-23)		MOS	(SEASON)	FEWEST	
	ST (GAME-2	et. 29, 2006 (32-39)		487	1991	86 86	2008
96.7		ec. 16, 2019 (29-30)		480	1978	89	2006
95.0		ept. 13, 2020 (20-27)		436	1984	90	2009
90.5		c. 21, 2014 (18-20)		424	1990	91	2010
88.6		ct. 23, 2011 (31-35)		418	1997	95	2005
86.4		ov. 18, 2001 (19-22)			EASON)	33	2003
86.2		ct. 28, 1973 (25-29)		MOS		FEWEST	
85.7		ept. 21, 1980 (18-21)		496	1975	97	1982
		, , , , , , , , , , , , , , , , , , ,		489	1964	100	1981
	SEASON)	WORGT		461	1976	121	1993
BEST	2005	WORST	1953	407	1961	155	1959
67.38		39.50	1973	401	1966	157	2006
67.21	2020	45.67					
67.18 67.08	2008 2018	49.87 50.00	1983 1906	771	IRNOVE	DC	
66.98		50.12	1984	10	INICAL	.113	
OPP (SE		JU.12	1304	PASS	ES HAD IN	TERCEPTED	
BEST	.AUUII)	WORST			MOST (GAM		
71.20	2011	45.87	1961	8	vs. NYJ, Sep	•	
70.84		46.28	1958	6	at G.B., Oct.		
70.10	2019	47.38	1977	6	vs. Mia, Sept		
68.40	2008	48.32	1960	6	at S.D., Nov.		
67.39	2005	48.72	1959				
66.54	2010				OST (GAME)		
	S ALLOWE			7 7		s, Dec. 4, 1954	
		Marine Control of the Party of		,	vs. Chi, Oct. 2		
	MOST (GAM			9	BOTH TEAM		
12	vs. Stl, Oct.			9	at Phi, Nov. 1		
10	vs. T.B., Sep			9	at NYJ, Oct. vs. NYJ, Sep		
8	at Buf, Dec.				(SEASON)	1. 23, 1873	
8	vs. N.E., Nov			MOS		FEWEST	
8	vs. Sea, Sep			30	1978	8	1975
	at Det, Nov. DST (GAME)	25, 1997		29	1961	9	1964
11		s, Nov. 22, 1964		28	1998	•	2006
11	vs. Cle, Sept			27	1953		2017
10	at Buf, Nov.				1966	10	(6 times)
10	at K.C., Nov.				1969	11	(5 times)
10	vs. Jax, Oct.			OPP (S	EASON)		
COLTS (SEASON)				MOS		FEWEST	
MOST		FEWEST		40	1959	5	1982
62	1997	13	2009	35	1958	8	1998
58	1984	14	1999	32	1967	8	2011
57	1991		2004	30	1960	9	1990
56	2017		2008	30	1977		
		15	2006				
		16	2010				



FUM	FUMBLES								
COLTS	COLTS MOST (GAME)								
7	vs. Mia, Oct.	23, 1983							
6	at NYJ, Nov.	14, 1971							
6	vs. NYJ, Sep	t. 28, 1986							
6	at NYJ, Nov.	16, 1986							
6	vs. Jax, Nov.	23, 2014							
OPP N	NOST (GAME)								
8	at N.E., Oct.	7, 1973							
COLTS	S (SEASON)								
MO	ST	FEWEST							
41	1986	8	2020						
38	1978	10	1998						
37	1972	11	2009						
36	1979	13	1967						
	1987		2006						
			2008						

	OPP (S	SEASON)		
MOST		ST	FEWEST	
	43	1987	11	2012
	42	1953	11	1982
	41	1986	14	1970
	37	2002	15	2011
	36	1978	16	2000
		2004		2001
				2019

14

FUMBLES LOST

COLTS MOST (GAME)

5 at Det, Oct. 20, 1957

at G.B., Sept. 29, 1963 OPP MOST (GAME)

5 vs. L.A. Rams, Nov. 23, 1958

COLTS (SEASON)

MOST		FEWEST	
25	1963	4	2013
22	1972		2020
21	1953	5	1998
	1979		2007
20	1986		2008
	1993		2009
		6	2017
		7	2004
			2016
		8	1955
			1967
			1988
			2005
			2010

OPP (SEASON)

MOS	T	FEWEST	
27	1953	3	2012
25	1987	6	1982
22	1973	7	2017
21	1976	8	1961
20	1978		1967
	1988		2000
			2015
			2010

TOTAL TURNOVERS

COLTS MOST (GAME)

8 at G.B., Oct. 8, 1961 (6i/2f) vs. Cle, Sept. 26, 1971 (5i/3f) 8 8 vs. NYJ, Sept. 23, 1973 (8i)

- OPP MOST (GAME)
- 9 vs. L.A. Rams, Nov. 23, 1958 (5f/4i)
- 9 at L.A. Rams. Dec. 4, 1954 (7i/2f) 8
 - at S.F., Nov. 29, 1954 (5i/3f) 8 vs. Chi. Oct. 2, 1960 (7i/1f)
- 8 at Phi, Nov. 15, 1963 (6i/2f)

COLIS	JULIO (SEASUN)					
MOS	T	FEWEST				
48	1953	14	2013			
47	1978	15	2017			
44	1962		2020			
42	1961	17	2008			
40	1979	18	1975			
		19	1964			
			2005			
			2006			
			2007			
	48 47 44 42	47 1978 44 1962 42 1961	MOST FEWEST 48 1953 14 47 1978 15 44 1962 17 42 1961 17 40 1979 18	FEWEST 48 1953 14 2013 47 1978 15 2017 44 1962 2020 42 1961 17 2008 40 1979 18 1975 19 1964 2005 2005 2006		

OPP (SEASON)

SII (OLNOOIE)						
MOS	T	FEWEST				
56	1953	11	1982			
52	1958	15	2012			
49	1959	17	2011			
47	1977	19	1998			
45	1987	20	2017			

TURNOVER DIFFERENTIAL

COLTS (SEASON)

COLIS	GULIS (SEASUN)						
BEST		WORST					
+30	1958	-18	1961				
+26	1959	-14	1969				
+23	1975	-14	1993				
+22	1964	-14	1998				
+21	1977	-13	1974				
		-13	2001				

PENALTIES

GAME

COLTS MOST

16	at Den, Dec. 11, 1983
15	at Buf, Sept. 18, 1983
14	at K.C., Sept. 2, 1979

at Buf, Sept. 21, 1997

OPP MO	ST
19	vs. Buf, Sept. 23, 2001
17	vs. Pit, Oct. 30, 1977
16	vs. Chi, Dec. 5, 1965
15	vs. Chi, Nov. 21, 1954
15	at NYJ, Sept. 8, 1996
15	vs. S.D., Nov. 3, 1996
15	at N F Sant 10 1000

COLTS FEWEST

0	vs. S.F., Oct. 26, 1969
0	at GB, Sept. 10, 1966
0	vs. NYJ, Oct. 30, 1994

- 0 at K.C., Dec. 15, 1996 0 at Cle, Dec. 26, 1999
 - 0 vs. CAR, Dec. 22, 2019

OPP FEWEST

0 at L.A. Rams, Dec. 18, 1965

vs. Stl, Oct. 12, 1964

SEASON

COLTS							
	MOST	Г	FEWEST				
	137	1979	51	1960			
	122	1992	52	1967			
	120	1983	52	1982			
		2018	53	1956			



108	2015	55	1958	0	vs. N.E., Ser	ot. 1, 1991	
106	1981			0	vs. Buf., Sep	ot. 23, 2001	
	1997				vs. Ten., Dec		
	1998			0	at Hou., Oct.	. 23, 2005	
	2004			0	at Jax., Sept	t. 13, 2020	
OPP				OPP FE	NEST		
MOST		FEWEST		0	at S.F. 12/13	3/53	
133	2015	58	1963	0	vs. G.B. 11/6	6/60	
131	2013	59	1960	0	at Dal 9/4/7	8	
130	1999	JJ	1964	0	at Phi 11/15	/81	
128	2012		1982	0	at Buf 9/9/9	0	
125	2012	60	1957	0	vs. Jax 12/2	/07	
123	2003	00	1958	PUNT	S (SEASO	N)	
		CAME	1000	COLTS			
	S PENALIZED) - GAIVIE		MOST	r	FEWEST	
COLTS N				101	1979	42	1961
153	at Buf, Sept.			98	1984	46	1982
151	at Buf, Oct. 1			94	1978	48	2006
131	at Ten, Oct. 2			91	1983	49	1966
127	at Chi, Oct. 16			88	2011	70	1967
126	at Mia, Oct. 1	5, 1987		00	2011		1968
OPP MO		04 4054					2020
148	vs. Chi, Nov.			OPP			2020
146	vs. N.E., Nov.			MOST	Γ	FEWEST	
145	at Jax, Oct. 2			95	1979	41	1982
142	vs. Chi, Dec. S			90	2014	47	1973
139	vs. Dal, Oct. 1						2006
YARDS	S PENALIZEC) - SEASON		88	1971	48	1981
COLTS				83	1975	50	1959
MOST	•	FEWEST			1999	52	2004
1,239	1979	433	1982		2014		
986	1983	458	1967	82	1987		
958	1992	483	1973		2000		
953	2018	504	1960	PHINT	ING AVER	AGE	
943	1995	507	1956			AUL	
OPP				BEST	SEASON)	WORST	
MOST	Ī	FEWEST		48.41		34.47	1957
1,208	2012	466	1982	48.41		36.21	1979
1,168	2015	486	1956	47.57	2013	37.14	1974
1,159	2016	538	1960		2012	37.19	1954
1,115	2018	543	2008	46.57		37.13	1958
1,093	1999	546	1957	OPP (SE		37.23	1330
				BEST	.Addit/	WORST	
PU	NTS			47.52	2016	35.74	1978
				47.50		36.21	1977
PUNTS	S (GAME)			47.04	2012	36.89	1976
COLTS N	MOST			46.41	1960	37.17	1987
12	at NYJ, Sept. 2	25, 1977		46.30		37.40	1973
12	at Buf, Oct. 6,	1996					
11	at Chi, Oct. 10,	1954		IIVI	TEDCE	PTION RETUR	N VDC
11	at S.F., Nov. 29	9, 1964		1117	IENCE	FIIUN NEIUN	เพ รบอ.
11	at Mia, Nov. 1	1, 1973		INTER	CEPTION	RETURN YARDS	
11	at N.E., Oct. 19	9, 1975			MOST (GAN		
OPP MO	ST (GAME)						
11	vs. NYJ Sept.	19, 1971		144 138		Nov. 2, 1958 ov. 17, 1957	
11	at K.C. Sept. 2	, 1979		136		et. 13, 1968	
11	at Buf Oct. 6, 1	996		135		ec. 10, 1989	
11	vs. Hou Dec. 1,	, 2002		126		ec. 11, 1994	
11	vs. Cin Oct. 19	, 2014			at N.E., D		
	OTH TEAMS			162		ov. 27, 1977	
23	at Buf. Oct. 6,	1996		161		ct. 19, 2008	
21	at K.C. Sept. 2			143		lov. 4, 1984	
20	vs. Den Spet. 1			132		Nov. 15, 1992	
20	vs. Hou Dec. 1,			129		Dec. 15, 1974	
20	vs. N.O. Oct. 2	5, 2015			SEASON)	Joc. 13, 13/4	
COLTS F				MOST		FEWEST	
	vs. Cle., Nov. 1,			577	1959	75	1985
	vs. Det., Nov. 19			514	1958	87	1974
0	at S.D., Nov. 7,	19/6		317	1000		10/1



493	1975	97	1998
483	1968	100	2016
453	1967	106	1969
OPP (SI	EASON)		
MOS	T	FEWEST	
545	2001	109	2020
529	1978	111	1975
469	1953	117	1983
461	1992	119	1964
438	1966	119	2011
COLTS	MOST TDS		
4	1959/1965/	1968/1975/1996/2012/20	15/2020

1967/1970/1994 3

OPP MOST TDS

6 2001

1973/1992/2010/2017

PUNT RETURNS

vs. N.O., Oct. 25, 2015

PUNT RETURNS

COLTS	COLTS MOST (GAME)					
9	at L.A. Rams, Nov. 22, 1964					
9	vs. L.A. Rams, Nov. 27, 1966					
9	at K.C., Sept. 2, 1979					
8	vs. Det, Oct. 10, 1965					
8	vs. NYJ, Sept. 19, 1971					
8	vs. T.B., Oct. 3, 1976					
8	at N.E., Nov. 11, 1990					
8	vs. Buf, Oct. 13, 1974					
8	vs. Den, Oct. 22, 1978					
8	vs. S.D., Nov. 26, 1989					

COLTS (SEASON)

8

OULIG	OLIO (GLAGGIE)					
MOS	ST	FEWEST				
53	1963	12	1981			
48	1955	14	1982			
48	1964	22	2008			
45	1965		2016			
	1966	23	1960			
	2014		2006			
		24	1973			
			2004			
			2005			
			2018			
			2019			

OPP (SEASON)

MOST	Γ	FEWEST	
62	1984	15	1960
55	1983	17	2016
53	1978	18	1961
52	1986	19	1963
51	1975		1968
	1989		2017

PUNT RETURN YARDS

COLTS MOST (GAME)

195	vs. Car, Dec. 22, 2019
164	vs. NYJ, Sept. 19, 1971
148	at G.B., Oct. 14, 1956
141	vs. S.D., Nov. 3, 1996
124	at N.E., Nov. 11, 1990
111	vs. Buf, Nov. 25, 2012
ODD 840	OT (OABAT)

OPP MOST (GAME)

145	vs. Stl, Nov. 10, 2013
123	at K.C., Nov. 2, 1980
117	vs. N.E., Nov. 15, 2009
117	at N.E., Nov. 18, 2012
114	at G.B., Dec. 7, 1968

COLTS LEAST (GAME)

-8	at S.D., Oct. 23, 1988
-5	at Pit, Nov. 22, 1992
-5	at S.D., Nov. 11, 2007

OPP LEAST (GAME)

)F F	LLASI (GAIVIL)	
-5	vs. Hou, Sept. 13, 1992	
-4	vs. Phi, Dec. 6, 1970	
-3	vs. Hou. Dec. 31, 2017	

COLTS (SEASON) MOST **FEWEST**

	485	1963	56	1981		
	453	1964	78	1982		
	449	1985	108	2011		
	447	1996	127	1960		
	439	1975	129	1973		
0	OPP (SEASON)					
	MOST		FEWEST			
	642	1983	48	1960		
	600	1984	62	1968		

80

1955

2017

2018

1989 550 2011 93 COLTS MOST TDS (SEASON)

2019 2

572 1985

558

OPP MOST TDS (SEASON)

2015 1956

FAIR CATCHES

COLTS	MOST (GAME)
6	vs. Cin, Oct. 19, 2014
6	vs. Jax, Oct. 4, 2015
5	vs. Det, Dec. 7, 1969
5	at N.E., OCt. 3, 1971
5	vs. L.A. Rams, Nov. 8, 1
5	vs. G.B., Oct. 7, 2012

vs. Den, Oct. 27, 2019 5

UPP MUST (GAME)				
6	at S.F., Oct. 13, 1968			
6	vs. Jax, OCt. 22, 2017			

5 at Mia, Nov. 11, 1979

MOSI (SEASON)				
COLT	rs	OPP		
34	1971	27	2017	
28	2015	24	1979	
	2018			
26	1970	23	2015	
25	2005	22	2010	
	2013	21	1973	
	2014		2000	
24	1992		2011	
	2010			
	2011			

KICKOFF RETURNS

KICKOFF RETURNS

COLTS MOST (GAME) 9 at Chi. Oct. 21, 1956

0	ut om, out. 21, 1000
9	at N.E., Nov. 18, 1979
9	at Buf, Sept. 21, 1997
Q	at Rall Dec. 2, 2001

9 vs. S.D., Nov. 28, 2010

OPP MOST (GAME)

10	vs. Buf, Dec. 12, 1976
10	vs. Den, Oct. 31, 1988
9	at N.O., Sept. 28, 2003
a	ve Top Doc 5 2004



COLTS	(SEASON)		
MOS	т	FEWEST	
84	1981	17	2018
	2001	28	2017
74	1978	31	2011
74	1986		2019
71	1998	32	1971
70	1979		2016
		24	1050

OPP (SEASON)

MOST		FEWEST	
93	2003	8	2015
92	2004	19	2011
89	2005		2019
87	2001	24	2017
83	1999	25	1982
		26	2014

KICKOFF RETURN VARDS

KIOKO	TI HETOING TAILDO	
COLTS	MOST (GAME)	
274	vs. NYJ, Sept. 24, 1972	
252	vs. S.D., Dec. 26, 2004	
219	at Dal, Sept. 4, 1978	
213	vs. Sea, Sept. 14, 1997	
212	at Cle, Oct. 11, 2020	
204	at Chi, Oct. 21, 1956	
204	vs. Cin, Oct. 11, 1981	
OPP MOST (GAME)		

268	at Sea, Oct. 15, 2000
266	at Hou, Oct. 23, 2005
249	vs. NYJ, Nov. 16, 2003
233	at Hou, Sept. 23, 2007
230	vs. Chi, Oct. 4, 1958
230	vs. N.E., Dec. 21, 1975

COLTS LEAST (GAME)

0 (43 times) Last: vs. Car Dec. 22, 2019

OPP LEAST (GAME)

-2 at G.B., Oct. 19, 2008

COLTS (SEASON) 1,832 2001

MOST

1,960 2004

1,651	1981	578	2011
1,648	1978	590	2017
1,545	2004	679	1971
1,510	2003	707	2019
OPP (SE	ASON)		
MOST		FEWEST	
2,029	2006	156	2015
	2007	441	2017
2.006	2001	470	2019
1,999	2003	538	1982
1,999 1,978	2003 2005	538 551	1982 1993

FEWEST

2018

337

COLTS MOST TDS (SEASON)

1958/1968 2

OPP MOST TDS (SEASON) 3 2007

1977/2003/2006

COMEBACKS AND LEADS LOST

COMERACKS AND LEADS LOST

COIVIL	COMIEDACKS AND LEADS LOST				
COLTS	COLTS LARGEST COMEBACKS				
Deficit	Date	Opponent	Trailed/Qtr.	Result	
28*	1/4/2014	Kansas City	10-38/3rd	W 45-44	
21	11/9/1975	@ Buffalo	7-28/2nd	W 42-35	
21	9/10/1995	@ N.Y. Jets	3-24/3rd	W 27-24 OT	
21	10/8/1995	@ Miami	3-24/3rd	W 27-24 OT	
21	10/6/2003	@ Tampa Bay	14-35/4th	W 38-35 OT	
21	10/18/2020	Cincinnati	0-21/2nd	W 31-27	
20	11/30/1958	San Francisco	7-27/3rd	W 35-27	
18	12/18/1977	New England	3-21/3rd	W 30-24	
18	10/9/1977	Miami	10-28/2nd	W 45-28	
18	9/15/1996	@ Dallas	3-21/2nd	W 25-24	
18	10/7/2012	Green Bay	3-21/3rd	W 30-27	
18	11/3/2013	@ Houston	6-24/3rd	W 27-24	
17	10/12/1958	@ Green Bay	0-17/2nd	W 24-17	
17	11/29/1970	Chicago	0-17/2nd	W 21-20	
17	12/27/1992	@ Cincinnati	0-17/3rd	W 21-17	
17	10/17/2005	St. Louis	0-17/2nd	W 45-28	
17	10/5/2008	@ Houston	10-27/4th	W 31-27	
17	11/15/2009	New England	14-31/4th	W 35-34	
17	11/29/2009	@ Houston	0-17/2nd	W 35-27	

COLTS LARGEST LEADS LOST

Lead	Date	Opponent	Ahead / Qtr.	Result
26	9/21/1997	@ Buffalo	26-0/2nd	L 35-37
24	10/20/1957	@ Detroit	27-3/3rd	L 27-31
21	10/27/1957	Green Bay	21-0/4th	L 21-24
21	10/18/1998	@ San Francisco	21-0/2nd	L 31-34
21	9/19/1999	@ New England	28-7/2nd	L 28-31
21	9/10/2000	Oakland	21-0/2nd	L 31-38
19	12/11/1983	@ Denver	19-0/4th	L 19-21
17	9/9/1979	Tampa Bay	17-0/2nd	L 26-29
17	10/9/1988	@ Buffalo	17-0/2nd	L 23-34
17	10/9/2011	Kansas City	24-7/2nd	L 24-28
17	12/27/2020	@ Pittsburgh	24-7/3rd	L 24-28
14	10/1/1978	Philadelphia	14-0/4th	L 14-17
14	12/8/1991	@ New England	17-3/3rd	L 17-23 OT
14	9/18/1994	@ Pittsburgh	14-0/2nd	L 21-31
14	10/23/1994	Washington	17-3/2nd	L 27-41
14	11/29/1998	@ Baltimore	24 -10/2nd	L 31-38
14	12/6/1998	@ Atlanta	21-7/2nd	L 21-28
14	11/18/2001	@ New Orleans	14-0/1st	L 20-34
14	12/3/2006	@ Tennessee	14-0/2nd	L 17-20
14	10/16/2016	@ Houston	23-9/4th	L 23-26 OT



SI	ERVICE	
MOST	GAMES:	
21	Reggie Wayne, 2002-14	
19	Peyton Manning, 1998-11	
19	Jeff Saturday, 1999-11	
18	Justin Snow, 2000-11	
18	Robert Mathis, 2003-13	
17	Dwight Freeney, 2002-12	
16	Raheem Brock, 2002-09	
16	Ryan Diem, 2002-11	
16	Marvin Harrison, 1996-08	
15	Gary Brackett, 2003-10	
15	Hunter Smith, 1999-08	
15	Adam Vinatieri, 2006-18	
13	Tarik Glenn, 1997-06	
10	Antoine Dether 2000 12	

SCORING

MOST POINTS

12

CAREEK:	
121	Α

- dam Vinatieri, 2006-18 56
- Reggie Wayne, 2001-14
- 54 Mike Vanderiagt, 1998-05 20 Edgerrin James, 1999-05

Dallas Clark, 2003-11

26 Jim O'Brien, 1970-72

GAME-

- Colts: 18 Tom Matte at Cle. Dec. 29, 1968 (3 TD rushing)
 - Adam Vinatieri at Bal, Jan. 13, 2007
 - 14 Adam Vinatieri vs. Cin, Jan. 4, 2015
- 12 (16 times) Last: LaVon Brazill at N.E., Jan. 11, 2014 LeGarrette Blount at N.E., Jan. 11, 2014 (4 TD rushing) 24
- 18 Gary Collins at Cle, Dec. 27, 1964 (3 TD receiving) Dave Casper vs. Oak, Dec. 24, 1977 (3 TD receiving)
 - LeGarrette Blount at N.E., Jan. 19, 2015 (3 TD rushing
 - 16 Adam Vinatieri at N.E., Jan. 18, 2004 14
 - Ryan Succop vs. K.C., Jan. 4, 2014 Stevan Ridley at N.E., Jan. 11, 2014
 - - 13 Al Del Greco vs. Ten, Jan. 16, 2000 12 (11 times) Last: Knile Davis vs. K.C., Jan. 4, 2014

MOST TOUCHDOWNS

CAREER:

- 9 Reggie Wayne, 2001-14
- 5 Edgerrin James, 1999-05
- 4 Dallas Clark, 2003-11
- Δ Joseph Addai, 2006-11
- Tom Matte, 1961-72
- Peyton Manning, 1998-11
- 3 Brandon Stokley, 2003-06

T.Y. Hilton, 2012-18

GAME:

- Colts: 3 Tom Matte at Cle. Dec. 29, 1968 (3 TD rushing)
 - (13 times) Last: LaVon Brazill at N.E., Jan. 11, 2014
- 4 LeGarrette Blount at N.E., Jan. 11, 2014 (4 TD rushing) Unn:
 - 3 Gary Collins at Cle, Dec. 27, 1964 (3 TD receiving)
 - 3 Dave Casper vs. Oak. Dec. 24, 1977 (3 TD receiving)
 - LeGarrette Blount at N.E., Jan. 18, 2015 (3 TD rushing)
 - (10 times) Last: LaDainian Tomlinson vs. NYJ, Jan. 8, 2011

MOST POINTS KICK-SCORING

CAREER:

- Adam Vinatieri, 2006-18
- 54 Mike Vanderjagt, 1998-05
- 26 Jim O'Brien, 1970-72
- 25 Matt Stover, 2009
- 21 Lou Michaels, 1964-69

21 Carv Blanchard, 1995-97

CAME.

- Colts: Adam Vinatieri at Bal. Jan. 13, 2007
 - 1.4 Adam Vinatieri vs. Cin. Jan. 4, 2015 12 Adam Vinatieri vs. N.E., Jan. 21, 2007
 - 12 Matt Stover vs. NYJ, 1/24/2010
 - 11 Mike Vanderiagt vs. Denver. 1/4/2004
 - 11 Adam Vinatieri vs. K.C., Jan. 6, 2007
- 11 Adam Vinatieri vs. Chi. Feb. 4, 2007* Opp:
 - 16 Adam Vinatieri at N.E., Jan. 18. 2004 14 Ryan Succop vs. K.C., Jan. 4, 2014
 - 13 Al Del Greco vs. Ten, Jan. 16, 2000
 - John Hall at NYJ, Jan. 4, 2003
 - Garrett Hartley vs. N.O., Feb. 7, 2010*

MOST FIELD GOALS

CAREER: 11

- 30 Adam Vinatieri, 2006-18
 - Mike Vanderjagt, 1998-05
- 6 Jim O'Brien, 1970-72
- 6 Matt Stover, 2009 4 Lou Michaels, 1964-69
- Cary Blanchard, 1995-97

GAME-

Colts: Adam Vinatieri at Bal, Jan. 13, 2007

- Adam Vinatieri vs. Cin, Jan. 4, 2015 Δ
- 3 Cary Blanchard at Pit, Jan. 14, 1996
- 2 Mike Vanderjagt vs. Ten, Jan. 16, 2000
- 3 Mike Vanderjagt at Mia, Dec. 30, 2000
- 2 Adam Vinatieri vs. K.C., Jan. 6, 2007
- 3 Adam Vinatieri vs. N.E., Jan. 21, 2007
- 3 Adam Vinatieri vs. Chi. Feb. 4, 2007*
- 3 Matt Stover vs. NYJ. Jan. 24, 2010
- 3 Adam Vinatieri vs. NYJ, Jan. 8, 2011
- 3 Adam Vinatieri at Bal. Jan. 6, 2013 000 5 Adam Vinatieri at N.E., 1/18/2004
 - 4 Al Del Greco vs. Ten, 1/16/2000
 - Pat Summerall vs. NYG, 12/27/1959 3
 - Jim Turner vs. N.Y. Jets, 1/12/1969* 3
 - Garrett Hartley vs. N.O., 2/7/2010* 3

MOST FIELD GOAL ATTEMPTS

CAREER:

- 35 Adam Vinatieri, 2006-18
- 14 Jim O'Brien, 1970-72
- 14 Mike Vanderjagt, 1998-05 8
- Lou Michaels, 1964-69
- 7 Cary Blanchard, 1995-97
- Matt Stover, 2009

GAME:

Colts:

- Adam Vinatieri at Bal, Jan. 13, 2007 (5-5) Jim O'Brien vs. Oak. Jan. 3, 1971 (2-4) 4
 - Cary Blanchard at Pit, Jan. 14, 1996 (3-4)
 - Δ
 - Mike Vanderjagt at Mia, Dec. 30, 2000 (3-4) Adam Vinatieri vs. Chi, Feb. 4, 2007* (3-4)
 - Δ Adam Vinatieri at Bal. Jan. 6, 2013 (3-4)
- 4 Adam Vinatieri vs. Cin, Jan. 4, 2015 (4-4)
- Opp: 5 Adam Vinatieri at N.E., Jan. 18. 2004 (5-5)
 - Λ Al Del Greco vs. Ten, Jan. 16, 2000 (4-4)
 - (8 times) Last: Garrett Hartley vs. N.O., Feb. 7, 2010* (3-3

LONGEST FIELD GOAL COLTS

- 53 Adam Vinatieri vs. Cin, Jan. 4, 2015
- Adam Vinatieri at Bal, Jan. 6, 2013 52
- 51 Adam Vinatieri at Bal. Jan. 13, 2007
- 50 Mike Vanderjagt at Mia, Dec. 30, 2000
- 50 Adam Vinatieri vs. K.C., Jan. 6, 2007
- 50 Adam Vinatieri vs. NYJ, Jan. 8, 2011
- Adam Vinatieri vs. K.C., Jan. 6, 2007 48
- 48 Adam Vinatieri at Bal, Jan. 13, 2007



LONGEST FIELD GOAL OPP.

- Mike Nugent vs. Cin, Jan. 4, 2015
- 54 John Carnev at S.D., Dec. 31, 1995
- 54 Tyler Bass at Buf, Jan. 9, 2021
- 51 Matt Stover at Bal. Jan. 13, 2007
- 50 Norm Johnson at Pit. Dec. 29, 1996 Al Del Greco vs. Ten, Jan. 16, 2000

MOST POINT AFTER ATTEMPTS

CAREER:

- 31 Adam Vinatieri, 2006-18
- 21 Mike Vanderjagt, 1998-05
- q Lou Michaels, 1964-69
- a Cary Blanchard, 1995-97 Jim O'Brien, 1970-72 8

GAME-

- Colts: Mike Vanderjagt vs. Den, Jan. 9, 2005
 - Adam Vinatieri vs. K.C., Jan. 4, 2014
 - Cary Blanchard at S.D., Dec. 31, 1995 5
 - 5 Mike Vanderjagt vs. Den, Jan. 4, 2004
 - 5 Mike Vanderiagt at K.C. Jan. 11, 2004
- Opp: Stephen Gostkowski at N.E., Jan. 18, 2015 6
 - Matt Bahr at Cle. Jan. 9, 1988
 - John Hall at NYJ, Jan. 4, 2003 5
 - Ryan Succop vs. K.C., Jan. 4, 2014 5
 - Stephen Gostkowski at N.E., Jan. 11, 2014 5
 - (7 times) Last: Nate Kaeding vs. S.D., Jan. 13, 2008

RUSHING

MOST ATTEMPTS

CARFFR:

- 158 Joseph Addai, 2006-11
- 157 Edgerrin James 1999-05
 - qg Dominic Rhodes, 2001-06, 2008, 2010

GAME:

- Lydell Mitchell at Pit. Dec. 27, 1975 (26-63) Colts:
 - 26 Edgerrin James at K.C., Jan. 11, 2004 (26-125)
 - 25 Norm Bulaich vs. Cin, Dec. 26, 1970 (25-116)
 - Joseph Addai vs. K.C., Jan. 6, 2007 (25-122) 25
- Lamar Smith at Mia. Dec. 30, 2000 Opp: ΛN 30 Matt Snell vs. NYJ, Jan. 12, 1969* (30-121)
 - 30 LeGarrette Blount at N.E., Jan. 18, 2015
 - Jim Brown at Cle, Dec. 27, 1964 (27-114)

 - Franco Harris at Pit. Dec. 27, 1975 (27-153)

MOST YARDS

CAREER:

- Joseph Addai, 2006-11 621
- Edgerrin James, 1999-05 616
- 407 Dominic Rhodes, 2001-06, 2008, 2010

GAME:

- Marlon Mack at Hou, Jan. 5, 2019 (24-148) Colts:
 - 147 Zack Crockett at S.D., Dec. 31, 1995 (13-147) 125 Edgerrin James at K.C., Jan. 11, 2004 (26-125)
 - 122 Joseph Addai vs. K.C., Jan. 6, 2007 (25-122)
 - 116 Tom Matte vs. NYJ, Jan. 12, 1969* (11-116)

 - 116 Norm Bulaich vs. Cin, Dec. 26, 1970 (25-116)
- 209 Lamar Smith at Mia. Dec. 30, 2000 (40-209) Onn:
 - 176 Priest Holmes at K.C., Jan. 11, 2004 (24-176)
 - 166 LeGarrette Blount at N.E., Jan. 11, 2014
 - Eddie George vs. Ten, Jan. 16, 2000 (26-162) 162
 - 153 Franco Harris at Pit, Dec. 27, 1975 (27-153)
 - 148 LeGarrette Blount at N.E., Jan. 18, 2015 Corey Dillon at N.E., Jan. 16, 2005 (23-144) 144
- HIGHEST AVERAGE (MIN. 15 CARRIES)

CAREER:

- 8.1 Zack Crockett, 1995-97
- 5.9 Marlon Mack, 2017-18

- 4.4 John Unitas, 1956-72
- 12 Alan Ameche, 1955-60
- 4.2 Tom Matte, 1961-72
- Dominic Rhodes, 2001-06, 2008. 2010 12

GAME:

- Colts: 11.3 Zack Crockett at S.D., Dec. 31, 1995
 - 10 G Tom Matte vs. NYJ. Jan. 12, 1969* 6.2 Marlon Mack at Hou. Jan. 5, 2019
 - 5.5 Jerry Hill at Cle. Dec. 29, 1968
- 7 5 Thomas Jones vs. Chi. Feb. 4, 2007* Opp:
 - 7.3 Franco Harris vs. Pit, Dec. 19, 1976 Priest Holmes at K.C., Jan. 11, 2004

MOST RUSHING TOUCHDOWNS

CAREER:

- 5 Edgerrin James, 1999-05
- Δ Joseph Addai, 2006-11
- 3 Tom Matte, 1961-72
- 3 Peyton Manning, 1998-11

GAME:

Opp:

- Tom Matte at Cle, Dec. 29, 1968 Colts:
 - Alan Ameche at NYG, Dec. 28, 1958
 - 2 Edgerrin James at K.C., Jan. 11, 2004
 - Norm Bulaich vs. Oak, Jan. 3, 1971 2
 - Don Nottingham at Cle, Dec. 26, 1971 2
 - Bon Lee vs. Oak. Dec. 24, 1977
 - 2 Zack Crockett at S.D., Dec. 31, 1995
 - LeGarrette Blount at N.E., Jan. 11, 2014 Δ
 - 2 LeGarrette Blount at N.E., Jan. 18, 2015
 - 2 Reggie Harrison vs. Pit, Dec. 19, 1976
 - Jerome Bettis at Pit, Dec. 29, 1996
 - 2 Kordell Stewart at Pit. Dec. 29, 1996
 - Lamar Smith at Mia, Dec. 30, 2000
 - 2 LaMont Jordan at N.Y. Jets. Jan. 4, 2003
 - Priest Holmes at K.C., Jan. 11, 2004
 - 2 Darren Sproles at S.D., Jan. 3, 2009
 - LaDainian Tomlinson vs. NYJ, Jan. 8, 2011

LONGEST RUSH

LONGEST RUSH

- Zack Crockett at S.D., Dec. 31, 1995 Colts: 66t
 - 58t Tom Matte vs. NYJ. Jan. 12, 1969*
 - Dominic Rhodes vs. Chi, Feb. 4, 2007* 36t
 - 73t LeGarrette Blount at N.E., Jan. 11, 2014
 - 68t Eddie George vs. Ten. Jan. 16, 2000
 - 52 Thomas Jones vs. Chi, Feb. 4, 2007*
 - 50 Franco Harris vs. Pit, Dec. 19, 1976

LONGEST RUSHING TOUCHDOWN LONGEST RUSHING TOUCHDOWN

- Colts: 66t Zack Crockett at S.D., Dec. 31, 1995
 - 33t Zack Crockett at S.D., Dec. 31, 1995
 - 13t Ron Lee vs. Oak. Dec. 24, 1977
 - 12t Tom Matte at Cle, Dec. 27, 1968
 - 73t LeGarrette Blount at N.E., Jan. 11, 2014
 - 68t Eddie George vs. Ten. Jan. 16, 2000
 - 36t Tyreek Hill at K.C., Jan. 12, 2019
 - Jon Witman at Pit, Dec. 29, 1996
 - 30t Clarence Davis vs. Oak, Dec. 24, 1977

PASSING

MOST ATTEMPTS

CAREER:

- 718 Peyton Manning, 1998-11
- 328 Andrew Luck, 2012-18
- 226 John Unitas, 1956-72

Game:

- Andrew Luck at Bal, Jan. 6, 2013 (28-54-288-0-1) Colts: 54
 - 48 Peyton Manning vs. S.D., Jan. 13, 2008 (33-48-402-3-2)



47	Peyton Manning at N.E., Jan. 18, 2004 (23-47-237-1-4)
47	Peyton Manning vs. N.E., Jan. 21, 2007 (27-47-349-1-1)
46	Philip Rivers at Buf, Jan. 9, 2021 (27-46-309-2-0)
45	Peyton Manning vs. N.O., Feb. 7, 2010* (31-45-333-1-1)
45	Andrew Luck vs. K.C., Jan. 4, 2014 (29-45-443-4-3)
44	Peyton Manning vs. Bal, Jan. 16, 2010 (30-44-246-2-1)
44	Andrew Luck vs. Cin, Jan. 4, 2015 (31-44-376-1-0)
13	Andrew Luck at Den Jan 11 2015 (27-43-265-2-2)

000 47 Stan Humphries at S.D., Dec. 31, 1995 (23-47-292-2-4)

16 Alex Smith vs. K.C., Jan. 4, 2014 (30-46-363-4-0) 46

Peyton Manning vs. Den, Jan. 11, 2015 (26-46-211-1-0) ЛΛ Joe Kapp vs. Min, Dec. 22, 1968 (26-44-287-2-2)

41 Neil O'Donnell at Pit, Jan. 14, 1996 (25-41-205-1-1) 11 Patrick Mahomes at K.C., Jan. 19, 2019 (27-41-278-0-0)

Kenny Stabler vs. Oak, Dec. 24, 1977 (21-40-345-3-2) 40

MOST COMPLETIONS

CAREER:	
453	Peyton Manning, 1998-11
185	Andrew Luck, 2012-18
120	John Unitas, 1956-72

400	reytui	i Maililly, 1990-11
185	Andre	w Luck, 2012-18
120	John l	Jnitas, 1956-72
GAME:		
Colts:	33	Peyton Manning vs. S.D., Jan. 13, 2008 (33-48-402-3-2)
	31	Peyton Manning vs. N.O., Feb. 7, 2010* (31-45-333-1-1)
	31	Andrew Luck vs. Cin, Jan. 4, 2015 (31-44-376-1-0)
	30	Peyton Manning vs. K.C., Jan. 6, 2007 (30-38-268-1-3)
	30	Peyton Manning vs. Bal, Jan. 16, 2010 (30-44-246-2-1)
Орр:	32	Drew Brees vs. N.O., Feb. 7, 2010* (32-39-288-2-0)
	30	Alex Smith vs. K.C., Jan. 4, 2014 (30-46-363-4-0)

27 Patrick Mahomes at K.C., Jan. 12, 2019 (27-41-278-0-0) Joe Kapp vs. Min, Dec. 22, 1968 (26-44-287-2-2) 26

26 Peyton Manning vs. Den. Jan. 11, 2015 (26-46-211-1-0) 26 Josh Allen at Buf, Jan. 9, 2021 (26-35-324-2-0) 25 Neil O'Donnell at Pit. Jan. 14, 1996 (25-41-205-1-1)

24 Jake Plummer vs. Den, Jan. 9, 2005 (24-34-284-2-1)

MOST YARDS

CARFFR:

5389 Peyton Manning, 1998-11 2 254 Andrew Luck, 2012-18 1663 John Unitas, 1956-72

GAME: Colts: 458 Peyton Manning vs. Den. Jan. 9, 2005 (27-33-458-4-1) 436 Andrew Luck vs. K.C., Jan. 4, 2014 (29-45-436-4-3)

> 4N2 Peyton Manning vs. S.D., Jan. 13, 2008 (33-48-402-3-2) 377 Peyton Manning vs. Den., Jan. 4, 2004 (22-26-377-5-0)

Peyton Manning vs. N.Y. Jets, Jan. 24, 2010 377 26-39-377-3-0)

376 Andrew Luck vs. Cin. Jan. 4, 2015 (31-44-376-1-0) 349 John Unitas at N.Y. Giants, Dec. 28, 1958 (26-40-349-1-1)

349 Peyton Manning vs. N.E., Jan. 21, 2007 (27-47-349-1-1)

Alex Smith vs. K.C., Jan. 4, 2014 (30-46-363-4-0) Opp: 363 345 Kenny Stabler vs. Oak, Dec. 24, 1977 (21-40-345-3-2)

Josh Allen at Buf, Jan. 9, 2021 (26-35-324-2-0) 324 292

Stan Humphries at S.D., Dec. 31, 1995 (23-47-292-2-4) Drew Brees vs. N.O., Feb. 7, 2010* (32-39-288-2-0) 288

HIGHEST COMPLETION PERCENTAGE (MIN. 50 ATT/CAREER, 15 ATT/GAME)

CAREER:

63 1 Peyton Manning, 1998-11 56.4 Andrew Luck, 2012-18 53.1 John Unitas, 1956-72

GAME:

Colts: 84.6 Peyton Manning vs. Den, Jan. 4, 2004 (22-26-377-5-0) Peyton Manning vs. Den, Jan. 9, 2005 (27-33-458-4-1) 81 8

78.9 Peyton Manning vs. K.C., Jan. 6, 2007 (30-38-268-1-3 Drew Brees vs. N.O., Feb. 7, 2010* (32-39-288-2-0) Opp: 82.1

Terry Bradshaw vs. Pit, Dec. 19, 1976 (14-18-264-3-1) 77.8 76.7 Jake Plummer vs. Den, Jan. 4, 2004 (23-30-181-1-2)

MOST TOUCHDOWN PASSES

CAREER:

29 Peyton Manning, 1998-11 12 Andrew Luck, 2012-18

7 John Unitas, 1956-72

GAME:

Onn:

Peyton Manning vs. Den, Jan. 4, 2004 (22-26-377-5-0) Colts: 5

Peyton Manning vs. Den. Jan. 2005 (27-33-458-4-1)

Δ Andrew Luck vs. K.C., Jan. 4, 2014 (29-45-436-4-3)

3 Peyton Manning at K.C., Jan. 11, 2004 (22-30-304-3-0) 3 Peyton Manning vs. S.D., Jan. 13, 2008 (33-48-402-3-2)

3 Peyton Manning vs. N.Y. Jets, Jan. 24, 2010 (26-39-377-3-0)

Δ Alex Smith vs. K.C., Jan. 4, 2014 (30-46-363-4-0). 3 Frank Ryan at Cle, Dec. 27, 1964 (11-18-206-3-1)

3 Terry Bradshaw vs. Pit. Dec. 19, 1976 (14-18-264-3-0)

3 Kenny Stabler vs. Oak, Dec. 24, 1977(21-40-345-3-2) Bernie Kosar at Clev, Jan. 9, 1988 (20-31-229-3-1) 3

3 Chad Pennington at N.Y. Jets, Jan. 4, 2003 (19-25-222-3-0)

Philip Rivers vs. S.D., Jan. 13, 2008 (14-19-264-3-1) 3 Tom Brady at N.E., Jan. 18. 2015 (23-35-226-3-1)

(9 times) Last: Josh Allen at Buf, Jan. 9, 2021 26-35-324-2-01

MOST PASSES HAD INTERCEPTED

CARFER-

19 Peyton Manning, 1998-11 13 Andrew Luck, 2012-18 10 John Unitas, 1956-72

GAME:

Peyton Manning at N.E., Jan. 18, 2004 (23-47-237-1-4) Colts: 4

> Andrew Luck at N.E., Jan. 11, 2014 (20-41-331-2-4) Δ

3 Earl Morrall vs. N.Y. Jets, Jan. 12, 1969* (6-17-71-0-3)

John Unitas at Mia, Jan. 2, 1972 (20-36-224-0-3) 3 3 Peyton Manning vs. K.C., Jan. 6, 2007 (30-38-268-1-3)

Andrew Luck vs. K.C., Jan. 4, 2014 (29-45-436-4-3) 3

(9 times) Last: Andrew Luck at N.E., Jan. 18. 2015

(12-33-126-0-2) Opp: 4 Stan Humphries at S.D., Dec. 31, 1995 (23-47-292-2-4)

George Blanda vs. Oak, Jan. 3. 1971 (17-32-271-2-3) Craig Morton vs. Dal, Jan. 17, 1971* (12-26-127-1-3)

Bill Nelsen at Cle, Dec. 26, 1971 (9-21-104-0-3) 3

Steve Bono at K.C., Jan. 7, 1996 (11-25-122-1-3) 3 Jay Fiedler at Mia, Dec. 30, 2000 (19-34-185-1-3)

LONGEST PASS PLAY

LONGEST PASS PLAY

Colts: 87t Peyton Manning to Brandon Stokley vs. Den, Jan. 4, 2004

John Unitas to John Mackey vs. Dal, Jan. 17, 1971* Peyton Manning to Reggie Wayne at S.D., Jan. 3, 2009 72t

John Unitas to Ray Perkins vs. Oak, Jan. 3, 1971

Opp: 80t Mark Sanchez to Braylon Edwards vs. N.Y. Jets, Jan. 24,

79t Alex Smith to Donnie Avery vs. K.C., Jan. 4, 2014

76t Terry Bradshaw to Frank Lewis vs. Pit, Dec. 19, 1976

Bob Griese to Paul Warfield at Mia, Jan, 2, 1972

RECEIVING

MOST RECEPTIONS

CAREER:

93 Reggie Wayne, 2001-14 65

Marvin Harrison, 1996-08 64 Dallas Clark, 2003-11

GAME:

Colts: 13 T.Y. Hilton vs. K.C., Jan. 4, 2014 (13-224, 2 TDs)

Raymond Berry at NYG, Dec. 28, 1958 (12-178, 1 TD)

11 Pierre Garcon vs. NYJ, Jan. 24, 2010 (11-151, 1 TD)

10 Reggie Wayne vs. Den, Jan. 9, 2005 (10-221, 2 TDs)

Joseph Addai vs. Chi, Feb. 4, 2007* (10-66)



9 Dallas Clark vs. K.C., Jan. 6, 2007 (9-103)	
9 Dallas Clark vs. K.C., Jan. 6, 2007 (9-103)	

Joseph Addai vs. S. D., Jan. 13, 2008 (9-67) 9 9 Reggie Wayne at Bal, Jan. 6, 2013 (9-114)

Opp: 10 Ronnie Harmon at S.D., Dec. 31, 1995 (10-133) Bob Schnelker vs. NYG, Dec. 27, 1959 (9-175, 1 TD) q

> 9 Ray Rice vs. Bal, Jan. 16, 2010 (9-60) 9 Julian Edelman at N.E., Jan. 18, 2015 (9-98)

MOST YARDS

CARFFR:

1254 Reggie Wayne, 2001-14 883 Marvin Harrison, 1996-08 847 Dallas Clark, 2003-11

MOST VADDS GAME

Colts: 224	T.Y. Hilton vs. K.C., Jan. 4, 2014 (13-224, 2 TDs)
221	Reggie Wayne vs. Den. Jan. 9, 2005 (10-221, 2 TDs.

Raymond Berry at NYG, Dec. 28, 1958 (12-178, 1 TD) 178

151 Pierre Garcon vs. NYJ, Jan. 24, 2010 (11-151, 1 TD) Willie Richardson vs. Min, Dec. 22, 1968 (6-148) 148

144 Brandon Stokley vs. Den, Jan. 4, 2004 (4-144) Bob Schnelker vs. NYG, Dec. 27, 1959 (9-175, 1 TD) 000 175

150 Dwayne Bowe vs. K.C., Jan. 4, 2014 (8-150, 1 TD)

Anguan Boldin at Bal, Jan. 6, 2013 (5-145, 1 TD) 145 George Sauer vs. NYJ, Jan. 12, 1969* (8-133)

133 Ronnie Harmon at S.D., Dec. 31, 1995 (10-133) Gary Collins at Cle, Dec. 27, 1964 (5-130, 3 TD) 130

128 Stefon Diggsat Buf, Jan. 9, 2021 (6-128, 1TD) 125 Paul Warfield at Mia, Jan. 2, 1972 (2-125, 1 TD) 113 Cliff Branch vs. Oak, Dec. 24, 1977 (6-113)

HIGHEST AVERAGE (MIN. 10 REC., 2 REC/GAME)

CARFFR:

21.1 Eddie Hinton, 1969-72 18.9 Lenny Moore, 1956-67

18.9 Willie Richardson, 1963-69, 1971

GAME-

Lenny Moore vs. NYG. Dec. 27, 1959 (3-126, 1 TD) Colts: 42 0

Ray Perkins vs. Oak, Jan. 3, 1971 (2-80, 1 TD) 40 N

John Mackey vs. Dal. Jan. 17, 1971* (2-80, 1 TD) 40 N Opp: 62.5 Paul Warfield at Mia, Jan. 2, 1972 (2-125, 1 TD)

Frank Lewis vs. Pit. Dec. 19, 1976 (2-103, 1 TD) Braylon Edwards vs. NYJ, Jan. 24, 2010 (2-100, 1 TD)

MOST TOUCHDOWN RECEPTIONS

CARFFR:

Reggie Wayne, 2001-14

Λ Dallas Clark 2003-11

3 Brandon Stokley, 2003-06

2 Pierre Garcon, 2008-11

3 T.Y. Hilton, 2012-18

Austin Collie, 2009-12

2 Marvin Harrison, 1996-08

John Mackey, 1963-71

2 Floyd Turner, 1994-95

LaVon Brazill, 2012-13

GAME-

Opp:

Colts Marvin Harrison vs. Den, Jan. 4, 2004

Brandon Stokley vs. Den, Jan. 4, 2004 2 Reggie Wayne vs. Den, Jan. 9, 2005

T.Y. Hilton vs. K.C., Jan. 4, 2014 2

2 LaVon Brazill at N.E., Jan. 11, 2014

3 Gary Collins at Cle, Dec. 27, 1964

Dave Casper vs. Oak, Dec. 24, 1977

Lynn Swann vs. Pit, Dec. 19, 1976

LONGEST RECEPTION

Colts:

Brandon Stokley from Peyton Manning vs. Den, Jan. 4, 2004 87t 75t John Mackey from John Unitas vs. Dal, Jan. 17, 1971*

Reggie Wayne from Peyton Manning at S.D., Jan. 3, 2009 72t

68t Ray Perkins from John Unitas vs. Oak, Jan. 3, 1971

64t T.Y. Hilton from Andrew Luck vs. K.C., Jan. 4, 2014

60 Lenny Moore from John Unitas at NYG, Dec. 28, 1958

Opp:

80t Braylon Edwards from Mark Sanchez vs. N.Y. Jets. 1/24/2010

79t Donnie Avery from Alex Smith vs. K.C., 1/4/2014

76t Frank Lewis from Terry Bradshaw vs. Pit, 12/19/1976 75t Paul Warfield from Bob Griese at Mia. 1/2/1972

62t Kyle Rote from Charlie Conerly at N.Y. Giants, 12/28/1958

56t Richie Anderson from Chad Pennington at N.Y. Jets. 1/4/2003

Darren Sproles from Philip Rivers vs. S.D., 1/13/2008

YARDS FROM SCRIMMAGE

MOST ATTEMPTS

CAREER:

204 Joseph Addai, 2006-11

185 Edgerrin James, 1999-05

109 Dominic Rhodes, 2001-06, 2008, 2010

MOST ATTEMPTS GAME:

Colts: 32 Joseph Addai vs. K.C., Jan. 6, 2007 (25 rush/7 rec.)

Daniel Herron at Den, Jan. 11, 2015 (23 rush/8 rec.) 31

30 Lydell Mitchell at Pit, Dec. 27, 1975 (26 rush/4 rec.)

Joseph Addai vs. Chi. Feb. 4. 2007* (19 rush/10 rec.) 29

Opp: 43 Lamar Smith at Mia. Dec. 30, 2000 (40 rush/3 rec.)

Matt Snell vs. N.Y. Jets. Jan. 12. 1969* (30 rush/4 rec.) 34

Jim Brown at Cle, Dec. 27, 1964 (27 rush/3 rec.) 30

30 LeGarrette Blount at N.E., Jan. 18, 2015 (30 rush) Damien Williams at K.C., Jan. 12, 2019 (25 rush/5 rec.) 30

MOST YARDS

CAREER:

1254 Reggie Wayne, 2001-14 919 Joseph Addai, 2006-11

883 Marvin Harrison, 1996-08

GAME:

Colts: 224 T.Y. Hilton vs. K.C., Jan. 4, 2014 (224 rec.)

221 Reggie Wayne vs. Den, Jan. 9, 2005 (221 rec.)

178 Raymond Berry at NYG, Dec. 28, 1958 (178 rec.)

157 Zack Crockett at S.D., Dec. 31, 1995 (147 rush/10 rec.)

Unn. 227 Lamar Smith at Mia. Dec. 30, 2000 (209 rush/18 rec.)

208 Priest Holmes at K.C., Jan. 11, 2004 (176 rush/32 rec.)

Eddie George vs. Ten. Jan. 16, 2000 (162 rush/14 rec.) 176

Bob Schnelker vs. NYG, Dec. 27, 1959 (175 rec.) 175

PUNTING

MOST PUNTS

CAREER:

60 David Lee 1966-78

52 Hunter Smith, 1999-08

39 Pat McAfee, 2009-14

GAME:

Colts David Lee vs. Oak. Dec. 24, 1977

> 9 David Lee at Pit. Dec. 27, 1975 8

Tom Gilburg at G.B., Dec. 26, 1965

8 Chris Gardocki at Pit. Dec. 29, 1996

9 Ron Widby vs. Dal. Jan. 17. 71* Unn:

8 Dave Lewis vs. Cin, Dec. 26, 1970 Ray Guy vs. Oak, Dec. 24, 77 R

Kevin Huber vs. Cin, Jan. 4, 2015

MOST PUNT YARDS

CAREER:

2397 David Lee, 1966-78

Hunter Smith, 1999-08

2288 1830 Pat McAfee, 2009-14

GAME:

Colts: David Lee vs. Oak, Dec. 24, 1977



	361	David Lee at Pit, Dec. 27, 1975
	340	Hunter Smith vs. Ten, Jan. 16, 2000
Opp:	380	Kevin Huber vs. Cin, Jan. 4, 2015
	377	Ron Widby vs. Dal, Jan. 17, 1971*
	374	Ray Guy vs. Oak, Dec. 24, 1977
	316	Mike Scifres at S.D, Jan. 3, 2009
HIGHE	ST PUI	NTING AVERAGE (MIN. 2/CAREER, 3
ATT/G	AME)	THE RESERVE OF THE PARTY OF THE
CAREER	:	
46.9	Pat M	IcAfee, 2009-14
43.0	Rigol	berto Sanchez, 2017-20
44.0	Hunte	er Smith, 1999-08
41.1	Chris	Gardocki, 1995-97
GAME:		

Colts: 52.8 Hunter Smith vs. N.E., Jan. 21, 2007 (4-211) 51.8 Pat McAfee at N.E., Jan. 11, 2014 (5-259) 51.5 Pat McAfee vs. Cin. Jan. 4, 2015 (4-206) 50.8 Baymond Brown at NYG. Dec. 28, 1958 (4-203). 50.0

Chris Gardocki at Pit, Jan. 14, 1996 (4-200) 59.0 Mike Scifres vs. S.D., Jan. 13, 2008 (3-177) Mike Scifres at S.D., Jan. 3, 2009 (6-316) 52.7

52.3 Dustin Colquitt vs. K.C., Jan. 6, 2007 (6-314)

MOST TOUCHBACKS

CAREER:

David Lee, 1966-78 Hunter Smith, 1999-08

MOST TOUCHBACKS GAME: Colts: 2 David Lee at Pit. Dec. 27, 1975

Pat McAfee vs. Cin, Jan. 4, 2015 Rigoberto Sanchez at K.C., Jan. 12, 2019 Onn Sean Weatherford vs. NYJ, Jan. 8, 2011

Ray Guy vs. Oak, Dec. 24, 1977

MOST PUNTS BLOCKED

CAREER:

David Lee. 1966-78

GAME:

Colts: David Lee vs. Oak. Dec. 24, 1977 Dustin Colquitt at K.C., Jan. 12, 2019 Unn:

LONGEST PUNT

CAME.

Colts: Pat McAfee vs. Cin, Jan. 4, 2015 Hunter Smith at S.D., Jan 3, 2009 63 60 Hunter Smith at S.D., Jan. 3, 2009 Rohn Stark at Cle, Jan. 9, 1988 58 58 Hunter Smith vs. N.E., Jan. 21, 2007 58 Pat McAfee at N.E., Jan. 11, 2014 58 Pat McAfee at N.E., Jan. 18, 2015 Mike Scifres at S.D., Jan. 3, 2009 Opp: 67 66 Dustin Colquitt vs. K.C., Jan. 6, 2007 Mike Scifres vs. S.D., Jan. 13, 2008

PUNT RETURNS

MOST RETURNS

CAREER:

15 Terrence Wilkins, 1999-01, 2003, 2006 13 Ron Gardin, 1970-71

12 Rick Volk, 1967-75

GAME:

Colts: Ron Gardin vs. Cin, Dec. 26, 1970

Rick Volk at Mia, Jan. 2, 1972

Jahine Arnold at Pit. Dec. 29, 1996 5 5 Josh Cribbs vs. Cin, Jan. 4, 2015

4 (7 times) Last: T.J. Rushing vs. Bal, Jan. 16, 2010

Opp: 5 Neil Colzie vs. Oak. Dec. 24, 1977

Jahine Arnold at Pit. Dec. 29, 1996 5

5 Antwaan Randle El vs. Pit, Jan. 15, 2006 5 Tyreek Hill at K.C., Jan. 12, 2019

Tamarick Vanover at K.C., Jan. 7, 1996 Jacoby Jones at Bal. Jan. 6, 2013

4 MOST YARDS

CAREER: Terrence Wilkins, 1999-01, 2003, 2006 167 79 T.J. Rushing, 2006-09 Ray Buchanan, 1993-96

71 GAME:

Colts: Ray Buchanan at S.D., Dec. 31, 1995

46 T.J. Rushing vs. S.D., Jan. 13, 2008

42 Terrence Wilkins vs. Chi, Feb. 4, 2007*

Opp: 77 Jahine Arnold at Pit. Dec. 29, 1996 72 Darren Sproles at S.D., Jan. 3, 2009

Leroy Kelly at Cle, Dec. 26, 1971

Julian Edelman at N.E., Jan. 18, 2015

HIGHEST AVERAGE (MIN. 4 RETURNS, 2/GAME)

CARFER

11.8 Ray Buchanan, 1993-96

Terrence Wilkins, 1999-01, 2003, 2006

103 Howard Stevens, 1975-77

111 GAME:

Colts: 26.0 Ray Buchanan at S.D., Dec. 31, 1995 (2-52)

15.3 T.J. Rushing vs. S.D., Jan. 13, 2008 (3-46)

14.0 Terrence Wilkins vs. Chi, Feb. 4, 2007* (3-42)

24.0 Darren Sproles at S.D., Jan. 3, 2009 (3-72)

23.7 Leroy Kelly at Cle, Dec. 26, 1971 (3-71) 23.7 Julian Edelman at N.E., Jan. 18, 2015 (3-71)

Andre Hastings at Pit, Jan. 14, 1996 (3-53) 17 7

LONGEST RETURN

GAME:

Colts: 46 Ray Buchanan at S.D., Dec. 31, 1995

> 24 Terrence Wilkins vs. Ten, Jan. 16, 2000

T.J. Rushing vs. S.D., Jan. 13, 2008

48 Leroy Kelly at Cle, Dec. 26, 1971

45 Julian Edelman at N.E., Jan. 18, 2015

34 Jacoby Jones at Bal, Jan. 6, 2013

33 Andre Hastings at Pit, Jan. 14, 1996

KICKOFF RETURNS

MOST RETURNS

CAREER:

20 Terrence Wilkins, 1999-00, 2003, 2006

19 Dominic Rhodes, 2001-06, 2008, 2010

12 Chad Simpson, 2008-09

GAME:

Colts: Albert Bentley at Cle, Jan. 9, 1988

(6 times) Last: Chad Simpson vs. N.O., Feb. 7, 10*

Opp: Dante Hall at K.C., Jan. 11, 2004

(4 times) Last: Ellis Hobbs vs. N.E., Jan. 21, 2007

MOST YARDS

CAREER:

417 Dominic Rhodes, 2001-06, 2008, 2010

386 Terrence Wilkins, 1999-01, 2003, 2006

258 Chad Simpson, 2008-09

GAME:

Opp:

Colts 134 Marshall Johnson vs. Oak, Dec. 24, 77

T.J. Rushing vs. S.D., Jan. 13, 2008 129

121 Dominic Rhodes at N.E., Jan. 18, 04

114 Albert Bentley at Cle. Jan. 9, 1988

111 Chad Simpson vs. N.O., Feb. 7, 10*

Ellis Hobbs vs. N.E., Jan. 21, 2007 220

Dante Hall at K.C., Jan. 11, 2004 208

Carl Garrett vs. Oak, Dec. 24, 1977 169



HIGHES	ST AVERAGE (MIN. 3/CAREER, 2/GAME)
CAREER:	
44.7	Marshall Johnson, 1975-80
30.0	LaVon Brazill, 2012-13
29.0	Josh Cribbs, 2014
27.8	Preston Pearson, 1967-68
27.7	Charlie Pittman, 1971
GAME:	
Colts: 4	4.7 Marshall Johnson vs. Oak, Dec. 24, 1977 (3-136, 1 TD)
3	3.5 Josh Cribbs vs. Cin, Jan. 4, 2015 (2-67)
3	0.0 LaVon Brazill vs. K.C., Jan. 4, 2014 (3-90)

- Preston Pearson vs. NYJ, Jan. 12, 1969* (2-59) Charlie Pittman at Mia, Jan. 2, 1972 (2-58) 29.0
 - 27.7 Chad Simpson vs. NYJ Jan. 24, 2010 (3-83)
- Opp: 36.7 Ellis Hobbs vs. N.E., Jan. 21, 2007 (6-220) 33.8 Carl Garrett vs. Oak, Dec. 24, 1977 (5-169) 30.0 Phil King vs. N.Y. Giants Dec. 27, 1959 (2-60) 30.0 Jacoby Jones at Baltimore Jan. 6, 2013 (2-60)

LONGEST RETURN

GAME:				
Colts:	87t	Marshall Johnson vs. Oak, Dec. 24, 1977		
	38	Charlie Pittman at Mia, Jan. 2, 1972		
	38	Albert Bentley at Cle, Jan. 9, 1988		
	38	Josh Cribbs vs. Cin, Jan. 4, 2015		
Орр:	92t	Dante Hall at K.C., Jan. 11, 2004		
	92t	Devin Hester vs. Chi, Feb. 4, 2007*		
	80	Ellie Hobbe ve. N.E., Jan. 21, 2007		

SACKS

	UNUNU			
CAREER:				
9 Dwight Freeney, 2002-12				
6.5	Robert Mathis, 2003-14			
3	Larry Tripplett, 2002-05			
3	Kenny Moore II, 2017-20			
GAME:				
	9 6.5 3 3			

Dwight Freeney vs. K.C., Jan. 6, 2007 Dwight Freeney at S.D., Jan. 3, 2009 2 Robert Mathis at S.D., Jan. 3, 2009 Kenny Moore II at K.C., Jan. 19, 2019 2

INTERCEPTIONS

MOST INTERCEPTIONS

CAREER:

- 5 Jerry Logan, 1963-72
- Rick Volk, 1967-75 5
- 4 Antoine Bethea, 2006-13
- Mike Curtis, 1965-75 2 3 Kelvin Hayden, 2005-10

GAME:

- Colts: Johnny Sample vs. NYG, Dec. 27, 1959
 - Rick Volk at Cle, Dec. 26, 1971
 - Lloyd Mumphord at Pit, Dec. 27, 1975

2	Bruce Laird vs. Oak, Dec. 24, 1977
2	Jason Belser at S.D., Dec. 31, 1995
2	Chad Cota at Mia, Dec. 30, 2000

- 2 David Macklin vs. Den. Jan. 4, 2004 Opp: Ty Law at N.E., Jan. 18, 2004
- Randy Beverly vs. NYJ, Jan. 12, 1969*
 - Chuck Howley vs. Dal, Jan. 17, 1971* 2 2 Ty Law vs. K.C., Jan. 6, 2007 Ed Reed at Bal, Jan. 13, 2007
 - Husain Abdullah vs. K.C., Jan. 4, 2014

MOST RETURN YARDS

CAREER:	
112	Rick Volk, 1967-75
76	Johnny Sample, 1958-60
72	Eugene Daniel, 1984-96
GAME:	

- Colts: 76 Johnny Sample vs. NYG, Dec. 27, 1959 68 Jason Belser at S.D., Dec. 31, 1995
 - 67 Lloyd Mumphord at Pit, Dec. 27, 1975 74 Tracy Porter vs. N.O., Feb. 7, 2010* Dick Anderson at Mia, Jan. 2, 1971 62 48 Frank Minnifield at Cle, Jan. 9, 1988

HIGHEST AVERAGE (MINIMUM 3) Rick Volk. 1967-75

Kelvin Hayden, 2005-10

CAREER: 22.4 20.0

G

13.2 Jerry Logan, 1963-72				
AME (MIN. 2):				
Colts:	38.0	Johnny Sample vs. NYG, Dec. 27, 1959		
	34.0	Jason Belser at S.D., Dec. 31, 1995		
	33.5	Lloyd Mumphord at Pit, Dec. 27, 1975		
Opp:	21.5	Ty Law vs. K.C., Jan. 6, 2007		

Chuck Howley vs. Dal, Jan. 17, 1971*

LONGEST RETURN-TD RETURNS

11 0

Colts:	61t	Bruce Laird vs. Oak, Dec. 24, 1977
	59t	Eugene Daniel at Pit, Dec. 29, 1996
	58t	Lloyd Mumphord at Pit, Dec. 27, 1975
	56t	Kelvin Hayden vs. Chi, Feb. 4, 2007*
	42t	Johnny Sample vs. NYG, Dec. 27, 1959
Орр:	74t	Tracy Porter vs. N.O., Feb. 7, 2010*
	62t	Dick Anderson at Mia, Jan. 2, 1972
	48t	Frank Minnifield at Cle, Jan. 9, 1988
	39t	Asante Samuel vs. N.E., Jan. 21, 2007
	38t	Ed Reed vs. Ral. Jan. 16, 2010

FUMBLES

FUMBLE RETURNS FOR TOUCHDOWNS

•	CONDEE HE COME CON TOCOMBOTTIO				
	Colts:	60	Mike Curtis vs. Min, Dec. 22, 1968		
		25	Don Shinnick at G.B., Dec. 26, 1965		
	Орр:	93	Andy Russell at Pit, Dec. 27, 1975		

at K.C., Jan. 12, 2019



e c	ORIN	ic.		2	(7 times) Last: vs. N.Y. Jets, Jan. 8, 2011			
3 6	UKII	NG	MOST PASSING TOUCHDOWNS					
POINT	S		Colts:	5	vs. Den, Jan. 4, 2004			
MOST	POINTS		_	4	vs. Den, Jan. 9, 2005			
Colts:	49	vs. Den, Jan. 9, 2005		4	vs. K.C., Jan. 4, 2014 at K.C., Jan. 11, 2004			
	45	vs. K.C., Jan. 4, 2014		3	vs. S.D., Jan. 13, 2008			
	41	vs. Den, Jan. 4, 2004		3	vs. NYJ, Jan. 24, 2010			
	38	at K.C., Jan. 11, 2004	Орр:	4	vs. K.C., Jan. 4, 2014			
	38	vs. N.E., Jan. 21, 2007		3	at Cle, Dec. 27, 1964			
Opp	35 45	at S.D., Dec. 31, 1995	_	3	vs. Pit, Dec. 19, 1976			
Орр:	45	at N.E., Jan. 18, 2015 vs. K.C., Jan. 4, 2014		3	vs. Oak, Dec. 24, 1977			
	43	at N.E., Jan. 11, 2014		3	at Cle, Jan. 9, 1988			
	42	at Pit, Dec. 29, 1996		3	at NYJ, Jan. 4, 2003 vs. S.D., Jan. 13, 2008			
	41	at N.Y. Jets, Jan. 4, 2003		3	at N.E., Jan. 18, 2015			
	40	vs. Pit, Dec. 19, 1976	MOST D		IVE TOUCHDOWNS			
	38	at Cle, Jan. 9, 1988	Colts:	1	vs. N.Y. Giants, Dec. 28, 1958			
FF14/F01	37	vs. Oak, Dec. 24, 1977		1	at G.B., Dec. 26, 1965			
Colts:	T POINT 0	at Cle, Dec. 27, 1964		1	vs. Min, Dec. 22, 1968			
CUITS.	0	at Mia, Jan. 2, 1972	_	1	vs. Oak, Dec. 24, 1977			
	0	at N.Y. Jets, Jan. 4, 2003		1	at Pit, Dec. 29, 1996 vs. Chi, Feb. 4, 2007*			
	3	at N.E., Jan. 16, 2005		1	at K.C., Jan. 12, 2019			
Орр:	0	at Cle, Dec. 29, 1968	Орр:	1	vs. Mia, Jan. 2, 1972			
	0	vs. Cin, Dec. 26, 1970	Орр.	1	vs. Pit, Dec. 27, 1975			
	3	at Cle, Dec. 26, 1971		1	at Cle, Jan. 9, 1988			
	3	vs. Bal, Jan. 16, 2010		1	vs. N.E., Jan. 21, 2007			
89 89		BOTH TEAMS C., Jan. 4, 2014 (Colts 45, Chiefs 44)		1	vs. N.E., Feb. 7, 2010*			
73		n, Jan. 9, 2005 (Colts 49, Broncos 24)	PATS					
72		E., Jan. 21, 2007 (Colts 38, Patriots 34)	MOST PATS/ATTEMPTS					
69		, Jan. 11, 2004 (Colts 38, Chiefs 31)	Colts:	7/7	vs. Den, Jan. 9, 2005			
68		k, Dec. 24, 1977 (Raiders 37, Colts 31, 2 OT)	COILS.	6/6	vs. K.C., Jan. 4, 2014			
65		, Jan. 11, 2014 (Patriots 43, Colts 22)		5/5	at S.D., Dec. 31, 1995			
59		Jan. 9, 1988 (Browns 38, Colts 21)		5/5	vs. Den, Jan. 4, 2004			
17		S BOTH TEAMS Dec. 26, 1970 (Colts 17, Bengals 0)		5/5	at K.C., Jan. 11, 2004			
17		Jan. 7, 1996 (Colts 10, Chiefs 7)	Opp:	6/6	at N.E., Jan. 18, 2015			
21		Jan. 2, 1972 (Dolphins 21, Colts 0)		5/5	at Cle, Jan. 9, 1988			
21		Jan. 13, 2007 (Colts 15, Ravens 6)		5/5	at NYJ, Jan. 4, 2003			
23	(5 time	s) Last: vs. Bal, Jan. 16, 2010 (Colts 20, Ravens 3)		5/5 5/5	vs. K.C., Jan. 4, 2014 at N.E., Jan. 11, 2014			
TOUC	HDOW	NS		4/5	vs. Pit, Dec. 19, 1976			
MOST T	OUCHD	OWNS		4/4	(8 times) Last: at K.C., Jan. 12, 2019			
Colts:	7	vs. Den, Jan. 9, 2005	FIELD	GOALS				
	6	vs. K.C., Jan. 4, 2014	MOST F					
	5	at S.D., Dec. 31, 1995	Colts:	5	at Bal, Jan. 13, 2007			
	5	vs. Den, Jan. 4, 2004		4	vs. Cin, Jan. 4, 2015			
0	5	at K.C., Jan. 11, 2004		3	(9 times) Last: at Bal, Jan. 6, 2013			
Орр:	6	at N.E., Jan. 11, 2014 at N.E., Jan. 18, 2015	Opp:	5	at N.E., Jan. 18, 2004			
	5	vs. Pit, Dec. 19, 1976		4	vs. Ten, Jan. 16, 2000			
	5	vs. Oak, Dec. 24, 1977		3	vs. N.Y. Giants, Dec. 27, 1959			
	5	at Cle, Jan. 9, 1988			vs. N.Y. Jets, Jan. 12, 1969*			
	5	at Pit, Dec. 29, 1996			vs. N.O., Feb. 7, 2010* vs. K.C., Jan. 4, 2014			
	5	at NYJ, Jan. 4, 2003	MOST F	IFI D GO	DAL ATTEMPTS			
	5	vs. K.C., Jan. 4, 2014	Colts:	5	at Bal, Jan. 13, 2007			
MOST	4 RUSHINI	(6 times) Last: at K.C., Jan. 12, 2019 G TOUCHDOWNS		4	(6 times) Last: vs. Cin, Jan. 4, 2015			
Colts:		at Cle, Dec. 29, 1968	Орр:	5	at N.E., Jan. 18, 2004			
50.13.	3	at S.D., Dec. 31, 1995		4	vs. Ten, Jan. 16, 2000			
	3	vs. Den, Jan. 9, 2005		3	(9 times) Last: vs. K.C., Jan. 4, 2014			
	2	(7 times) Last: vs. N.E., Jan. 21, 2007						
Орр:	6	at N.E., Jan. 11, 2014	YΑ	rds				
	5	at Pit, Dec. 29, 1996	MOST N	ET YAF	RDS			
	3	at Pit, Dec. 27, 1975	Colts:	536	vs. K.C., Jan. 4, 2014			
	3	at S.D., Jan. 3, 2009		530	vs. Den, Jan. 9, 2005			
	3	at N.E., Jan. 18, 2015 at K.C. Jan. 12, 2019		482	vs. Cin, Jan. 4, 2015			

479

vs. Den, Jan. 4, 2004



			E			
	472	at Buf, Jan. 9, 2021	115		al, Jan. 17, 1971* (Cowboys 59, Colts 56)	
	461 455	vs. NYJ, Jan. 24, 2010 vs. N.E., Jan. 21, 2007	115	at NY	J, Jan. 4, 2003 (Jets 69, Colts 46)	
	452	at NYG, Dec. 28, 1958	EID	CT D	OMANO	
Орр:	526	vs. Pit, Dec. 19, 1976	- IFIK	ח ו 9	OWNS	
орр.	513	vs. K.C., Jan. 4, 2014	MOST			
	491	vs. Oak, Dec. 24, 1977	Colts:	32	vs. N.E., Jan. 21, 2007	
	439	at Bal, Jan. 6, 2013		29	vs. S.D., Jan. 13, 2008	
	434	at Mia, Dec. 30, 2000		28	vs. K.C., Jan. 6, 2007	
	433	at K.C., Jan. 12, 2019		27	(5 times) Last: at Buf, Jan. 9, 2021	
	429	at S.D., Dec. 31, 1995	Орр:	30	vs. K.C., Jan. 4, 2014	
	419	at N.E., Jan. 11, 2014		29	vs. Pit, Dec. 19, 1976	
	411	vs. S.D., Jan. 13, 2008		29	at K.C., Jan. 12, 2019 vs. Oak, Dec. 24, 1977	
	NET YAR			28 28	at N.E., Jan. 18, 2015	
Colts:	146	at Pit, Dec. 29, 1996 at Pit, Dec. 27, 1975		27	at S.D., Dec. 31, 1995	
	154 170	vs. Pit, Dec. 19, 1976		26	at Mia, Dec. 30, 2000	
	175	at G.B., Dec. 26, 1965		26	at NYJ, Jan. 4, 2003	
	176	at NYJ, Jan. 4, 2003		26	at S.D., Jan. 3, 2009	
Орр:	126	vs. K.C., Jan. 6, 2007	FEWEST			
орр.	139	vs. Cin, Dec. 26, 1970	Colts:	8	at Pit, Dec. 29, 1996	
	165	at Cle, Dec. 26, 1971		9	at G.B., Dec. 26, 1965	
				10	at Pit, Dec. 19, 1976	
PI /	AYS			10	at NYJ, Jan. 4, 2003	
			Opp:	11 7	at Cle, Dec. 27, 1964 vs. Cin, Dec. 26, 1970	
TOTAL	PLAYS		Opp:	7	vs. K.C., Jan. 6, 2007	
MOST P	LAYS			10	at NYG, Dec. 28, 1958	
Colts:	87	at Bal, Jan. 6, 2013		10	vs. Dal, Jan. 17, 1971*	
	83	at NYG, Dec. 28, 1958		11	at Cle, Dec. 26, 1971	
	82	vs. Oak, Dec. 24, 1977		11	vs. Chi, Feb. 4, 2007*	
	81	vs. Chi, Feb. 4, 2007*	MOST B			
	80	vs. K.C., Jan. 6, 2007	58		., Jan. 4, 2014 (Colts 28, Chiefs 30)	
Opp.	80 89	vs. N.E., Jan. 21, 2007 vs. Oak, Dec. 24, 1977	51		, Jan. 11, 2004 (Colts 27, Chiefs 24)	
Opp:	84	at Mia, Dec. 30, 2000	50		c, Dec. 24, 1977 (Raiders 28, Colts 22)	
	81	at G.B., Dec. 26, 1965	49 49		., Jan. 21, 2007 (Colts 32, Patriots 17) ., Jan. 13, 2008 (Colts 29, Chargers 20)	
	80	at S.D., Dec. 31, 1995	49		Jan. 9, 2021 (Colts 27, Bills 22)	
	80	vs. K.C., Jan. 4, 2014	48		Jan. 9, 1988 (Browns 25, Colts 23)	
	78	at K.C., Jan. 12, 2019	FEWEST			
	76	at N.E., Jan. 18, 2015	23		Dec. 26, 1970 (Colts 16, Bengals 7)	
	75	vs. Min, Dec. 22, 1968	24	vs. Dal	, Jan. 17, 1971* (Colts 14, Cowboys 10)	
FEWEST		- 4 NIV I I 4 2000	26		Dec. 27, 1975 (Steelers 16, Colts 10)	
Colts:	46	at NYJ, Jan. 4, 2003	27		Dec. 26, 1971 (Colts 16, Browns 11)	
	47 52	at Cle, Dec. 27, 1964 at Pit, Dec. 29, 1996	28		Jan. 13, 2007 (Colts 15, Ravens 13)	
	52	at N.E., Jan. 18, 2015	MOST R Colts:	изпінц 13		
	53	vs. Min, Dec. 22, 1968	COILS.	13	at Cle, Dec. 29, 1968 vs. K.C., Jan. 6, 2007	
	53	vs. Pit, Dec. 19, 1976		12	vs. Cin, Dec. 26, 1970	
Opp:	45	at Mia, Jan. 2, 1972		12	vs. Chi, Feb. 4, 2007*	
	45	vs. K.C., Jan. 6, 2007		10	vs. Oak, Dec. 24, 1977	
	46	vs. Cin, Dec. 26, 1970		10	at S.D., Dec. 31, 1995	
	48	vs. Chi, Feb. 4, 2007*		10	at K.C., Jan. 11, 2004	
MOCT	51	at Bal, Jan. 13, 2007		10	at Hou, Jan. 5, 2019	
171		FH TEAMS ;, Dec. 24, 1977 (Raiders 89, Colts 82)		10	at Buf, Jan. 9, 2021	
145		, Jan. 18, 2004 (Colts 76, Patriots 69)	Opp:	16	at Pit, Dec. 29, 1996	
145		., Jan. 4, 2014 (Colts 65, Chiefs 80)		16	at Mia, Dec. 30, 2000	
143		Jan. 6, 2013 (Colts 87, Ravens 56)		14 13	at N.E., Jan. 18, 2015 at Pit, Dec. 27, 1975	
143		Jan. 12, 2019 (Colts 56, Chiefs 87)		13	at NYJ, Jan. 4, 2003	
141	at G.B.	, Dec. 26, 1965 (Packers 81, Colts 60)		13	at N.E., Jan. 11, 2014	
139		Dec. 30, 2000 (Dolphins 84, Colts 55)		12	vs. Pit, Dec. 19, 1976	
139		., Jan. 21, 2007 (Colts 80, Patriots 59)		12	at K.C. Jan. 12, 2019	
139		, Jan. 3, 2009 (Chargers 74, Colts 65)	FEWEST			
139 EEWEST		, Jan. 11, 2015 (Colts 71, Broncos 68) OTH TEAMS	Colts:	0	at Pit, Dec. 29, 1996	
107		Dec. 27, 1964 (Browns 60, Colts 47)		0	at N.E., Jan. 16, 2005	
112		Dec. 26, 1970 (Colts 66, Bengals 46)		2	vs. Min, Dec. 22, 1968	
112		, Jan. 4, 2004 (Broncos 58, Colts 54)		2	at NYJ, Jan. 4, 2003	
113		Jan. 2, 1972 (Colts 68, Dolphins 45)		3	vs. NYG, Dec. 27, 1959	
	-/			3	vs. Ten, Jan. 16, 2000	



	3	vs. Bal, Jan. 16, 2010		210	at N.E., Jan. 16, 2005
	3	at N.E., Jan. 11, 2014		YARDS	
Орр:	2	at Cle, Dec. 29, 1968	Colts:	41	at Pit, Dec. 29, 1996
	2	vs. Cin, Dec. 26, 1970		42	vs. Bal, Jan. 16, 2010
	2	vs. K.C., Jan. 6, 2007		44	vs. S.D., Jan. 13, 2008
	2	vs. Bal, Jan. 16, 2010		46 50	at N.E., Jan. 16, 2005 vs. Min, Dec. 22, 1968
	3	at NYG, Dec. 28, 1958	Орр:	44	vs. K.C., Jan. 6, 2007
	3	vs. Chi, Feb. 4, 2007* vs. N.O., Feb. 7, 2010*	Орр.	51	vs. N.O., Feb. 7, 2010*
MOST P				56	at Cle, Dec. 29, 1968
Colts:	23	vs. K.C., Jan. 4, 2014		63	vs. Cin, Dec. 26, 1970
oone.	21	vs. S.D., Jan. 13, 2008		69	at Cle, Dec. 26, 1971
	20	vs. N.E., Jan. 21, 2007	ATTEN	APTS .	A STATE OF THE STA
	19	vs. NYJ, Jan. 24, 2010	the second secon		
	18	vs. Den, Jan. 9, 2005		TTEMPTS 50	vs. Oak, Dec. 24, 1977
	17	at NYG, Dec. 28, 1958	Colts:	47	at G.B., Dec. 26, 1965
	17	vs. Den, Jan. 4, 2004		47	vs. Cin, Dec. 26, 1970
	17	at K.C, Jan. 11, 2004		43	at Cle, Dec. 26, 1971
	17 17	at N.E., Jan. 16, 2005 at Buf, Jan. 9, 2021		42	vs. Chi, Feb. 4, 2007*
0			Opp:	51	at Pit, Dec. 29, 1996
Орр:	20 17	at S.D., Dec. 31, 1995 vs. Min, Dec. 22, 1968		48	at Mia, Dec. 30, 2000
	17	vs. Oak, Dec. 24, 1977		47	vs. Oak, Dec. 24, 1977
	16	vs. N.O., Feb. 7, 2010*		46	at N.E., Jan. 11, 2014
	16	vs. K.C., Jan. 4, 2014		43	vs. NYJ, Jan. 12, 1969*
	16	at Buf, Jan. 9, 2021		43	at Pit, Dec. 27, 1975
	15	vs. Pit, Dec. 19, 1976		ATTEMPT	
	15	at N.E., Jan. 18, 2004	Colts:	14 14	at N.Y. Jets, 1/4/2003 vs. Pit, 1/15/2006
FEWEST				14	at K.C., 1/12/2019
Colts:	2	at G.B., Dec. 26, 1965		15	at Pit, 12/29/1996
	4	at Cle, Dec. 27, 1964 vs. Cin, Dec. 26, 1970		15	at N.E., 1/16/2005
	4	at Pit, Dec. 27, 1975		18	vs. S.D., 1/13/2008
	6	vs. Dal, Jan. 17, 1971*		19	vs. N.O., 2/7/2010*
Орр:	3	at Pit, Dec. 27, 1975		19	vs. K.C., 1/4/2014
~ []	4	at Mia, Jan. 2, 1972		19	at N.E., 1/18/2015
	5	(5 times) Last: vs. K.C., Jan. 6, 2007	Opp:	16	at Hou, 1/5/2019
MOST B				17	vs. K.C., 1/6/2007
Colts:	4	vs. Dal, Jan. 17, 1971*		18 19	vs. N.O., 2/7/2010*
	4	vs. Pit, Dec. 19, 1976		19	vs. Chi, 2/4/2007* vs. Bal, 1/16/2010
	4	vs. Oak, Dec. 24, 1977 vs. S.D., Jan. 13, 2008		20	at Bal, 1/13/2007
	4	at N.E., Jan. 18, 2015		20	at Den, 1/11/2015
	3	(6 times) Last: at Bal, Jan. 6, 2013	MOST A		BOTH TEAMS
Орр:	3	at Cle, Dec. 27, 1964	97	vs. Oak, D	ec. 24, 1977 (Colts 50, Raiders 47)
орр.	3	at G.B., Dec. 26, 1965	86		ec. 26, 1965 (Colts 47, Packers 39)
	3	vs. Oak, Dec. 24, 1977	84		c. 27, 1975 (Steelers 43, Colts 41)
	3	at Pit, Jan. 14, 1996	71		ec. 30, 2000 (Dolphins 48, Colts 23)
	3	vs. Pit, Jan. 15, 2006			S BOTH TEAMS
	3	at S.D., Jan. 3, 2009	37 44		eb. 7, 2010* (Colts 19, Saints 18) no. 16, 2010 (Colts 25,
	3	at Den, Jan. 11, 2015	45		an. 9, 2005 (Colts 24, Broncos 21)
	3	at K.C., Jan. 12, 2019	46		n. 4, 2015 (Colts 21, Bengals 25)
	2	(6 times) Last: vs. S.D., Jan. 13, 2008	47		. 14, 1996 (Steelers 24, Colts 23)
DII	CIIII	NO.	47	at K.C., Ja	n. 12, 2019 (Colts 14, Chiefs 33)
ΚU	SHII	NG	48		an. 13, 2008 (Chargers 30, Colts 18)
RUSHI	NG VA	ARDS	48	vs. Den, J	an. 11, 2015 (Broncos 20, Colts 28)
MOST Y			<u> </u>		
Colts:	200	at Hou, Jan. 5, 2019	РΛ	SSING	
outs.	191	vs. Chi, Feb. 4, 2007*	I A	OOIIIG	
	188	vs. K.C., Jan. 6, 2007	YARDS	S	
	187	vs. Oak, Dec. 24, 1977	MOST Y	ARDS	
	184	at Cle, Dec. 29, 1968	Colts:	458	vs. Den, Jan. 9, 2005
	178	at S.D., Dec. 31, 1995		436	vs. K.C., Jan. 4, 2014
Орр:	258	at Mia, Dec. 30, 2000		402	vs. S.D., Jan. 13, 2008
	234	at N.E., Jan. 11, 2014		394	vs. Den, Jan. 4, 2004
	231	at Pit, Dec. 29, 1996		377	vs. NYJ, Jan. 24, 2010
	225	vs. Pit, Dec. 19, 1976		368	vs. Cin, Jan. 4, 2015
	211	at Pit, Dec. 27, 1975		349	at NYG, Dec. 28, 1958



	349	vs. N.E., Jan. 21, 2007	81	at Bu	f, Jan. 9, 2021 (Colts 46, Bills 35)
Opp	345	vs. Oak, Dec. 24, 1977	79		al, Jan. 16, 2010 (Colts 44, Ravens 35)
Opp:	363		79		in, Jan. 4, 2015 (Colts 44, Bengals 35)
	312	vs. K.C., Jan. 4, 2014 vs. S.D., Jan. 13, 2008	78		D., Jan. 3, 2009 (Colts 42, Chargers 36)
			77		II, Jan. 6, 2013 (Colts 54, Ravens 23)
	308	vs. Pit, Dec. 19, 1976	77		C., Jan. 12, 2019 (Colts 36, Chiefs 41)
	302	vs. NYJ, Jan. 24, 2010			MPTS BOTH TEAMS
	288	vs. N.O., Feb. 7, 2010*			
FEWEST		. O. D. D. 00 1005	35 38		Dec. 27, 1975 (Colts 22, Steelers 13) Dec. 27, 1964 (Colts 20, Browns 18)
Colts:	40	at G.B., Dec. 26, 1965	38		
	95	at Cle, Dec. 27, 1964			, Dec. 26, 1970 (Bengals 21, Colts 17)
	100	at Pit, Dec. 27, 1975	44		, Jan. 2, 1972 (Colts 36, Dolphins 8)
	112	at K.C., Jan. 7, 1996	48		es) Last: at Cle, Dec. 26, 1971 (Browns 27, Colts 21)
	126	at N.E., Jan. 18, 2015	COMP	LETIO	NS
	137	at NYJ, Jan. 4, 2003	MOST C	OMPL	FTIONS
Opp:	93	vs. Cin, Dec. 26, 1970	Colts:	33	vs. S.D., Jan 13, 2008
	103	at Pit, Dec. 27, 1975	COILS.	31	vs. K.C., Jan. 6, 2007
	107	vs. K.C., Jan. 6, 2007		31	vs. N.O., Feb. 7, 2010*
	112	vs. Ten, Jan. 16, 2000			
MOST Y	ARDS BO	TH TEAMS		31	vs. Cin, Jan. 4, 2015
799	vs. K.C.	, Jan. 4, 2014 (Colts 436, Chiefs 363)		30 29	vs. Bal, Jan. 16, 2010
742	vs. Den	, Jan. 9, 2005 (Colts 458, Broncos 284)			vs. K.C., Jan. 4, 2014
714	vs. S.D	., Jan. 13, 2008 (Colts 402, Chargers 312)		28	at Bal, Jan. 6, 2013
679		. Jets, Jan. 24, 2010 (Colts 377, Jets 302)		27	vs. Den, Jan. 9, 2005
633		Jan. 9, 2021 (Colts 309, Bills 324)		27	at N.E., Jan. 16, 2005
621	vs. N.O	., Feb. 7, 2010* (Colts 333, Saints 288)		27	vs. N.E., Jan. 21, 2007
606		Jan. 18, 2015 (Colts 209, Patriots 397)		27	at Den, Jan. 11, 2015
581		, Jan. 21, 2007 (Colts 349, Patriots 232)		27	at Buf, Jan. 9, 2021
		BOTH TEAMS	Opp:	32	vs. N.O., Feb. 7, 2010*
203		Dec. 27, 1975 (Steelers 103, Colts 100)		30	vs. K.C., Jan. 4, 2014
238		, Dec. 26, 1970 (Colts 145, Bengals 93)		29	at Hou, Jan. 5, 2019
264		, Jan. 7, 1996 (Chiefs 152, Colts 112)		27	at K.C., Jan. 12, 2019
274		Dec. 26, 1971 (Colts 143, Browns 131)		26	vs. Min, Dec. 22, 1968
		Bec. 20, 1071 (0010 140, Blowns 101)		26	at Den, Jan. 11, 2015
ATTEM	IP15		177	26	at Buf, Jan. 9, 2021
MOST A	TTEMPTS	S		25	at Pit, Jan. 14, 1996
Colts:	54	at Bal, Jan. 6, 2013		24	vs. Den, Jan. 9, 2005
	48	vs. S.D., Jan. 13, 2008	FEWES1	COME	PLETIONS
	47	at N.E., Jan. 18, 2004	Colts:	5	at G.B., Dec. 26, 1965
	47	vs. N.E., Jan. 21, 2007		6	vs. Cin, Dec. 26, 1970
	46	at Buf, Jan. 9, 2021		8	at Pit, Dec. 27, 1975
	45	vs. N.O., Feb. 7, 2010*		11	(4 times) Last: vs. Pit, Dec. 19, 1976
	45	vs. K.C., Jan. 4, 2014	Орр:	4	at Mia, Jan. 2, 1972
	44	vs. Bal, Jan. 16, 2010		8	vs. Cin, Dec. 26, 1970
	44	vs. Cin, Jan. 4, 2015		8	at Pit, Dec. 27, 1975
Орр:	49	at Hou, Jan. 5, 2019		11	at Cle, Dec. 27. 1964
	47	at S.D., Dec. 31, 1995	MOST C	OMPL	ETIONS BOTH TEAMS
	46	vs. K.C., Jan. 4, 2014	63	vs. N	.O., Feb. 7, 2010* (Saints 32, Colts 31)
	46	at Den, Jan. 11, 2015	59		C., Jan. 4, 2014 (Colts 29, Chiefs 30)
	44	vs. Min, Dec. 22, 1968			n, Jan. 11, 2015 (Colts 27, Broncos 26)
			53	at De	
			53 53		
	41	at G.B., Dec. 26, 1965	53	at Bu	f, Jan. 9, 2021 (Colts 27, Bills 26)
	41 41	at G.B., Dec. 26, 1965 at Pit, Jan. 14, 1996	53 51	at Bu vs. D	f, Jan. 9, 2021 (Colts 27, Bills 26) en, Jan. 9, 2005 (Colts 27, Broncos 24)
	41 41 41	at G.B., Dec. 26, 1965 at Pit, Jan. 14, 1996 at K.C., Jan. 12, 2019	53 51 51	at Bu vs. D at Ba	f, Jan. 9, 2021 (Colts 27, Bills 26) en, Jan. 9, 2005 (Colts 27, Broncos 24) I, Jan. 6, 2013 (Colts 28, Ravens 23)
EEWEST	41 41 41 40	at G.B., Dec. 26, 1965 at Pit, Jan. 14, 1996 at K.C., Jan. 12, 2019 vs. Oak, Dec. 24, 1977	53 51 51 50	vs. D at Ba vs. S.	f, Jan. 9, 2021 (Colts 27, Bills 26) en, Jan. 9, 2005 (Colts 27, Broncos 24) I, Jan. 6, 2013 (Colts 28, Ravens 23) D., Jan. 13, 2008 (Colts 33, Chargers 17)
	41 41 41 40 ATTEMP	at G.B., Dec. 26, 1965 at Pit, Jan. 14, 1996 at K.C., Jan. 12, 2019 vs. Oak, Dec. 24, 1977	53 51 51 50 50	vs. Do at Ba vs. S. vs. Ba	f, Jan. 9, 2021 (Colts 27, Bills 26) en, Jan. 9, 2005 (Colts 27, Broncos 24) I, Jan. 6, 2013 (Colts 28, Ravens 23) D., Jan. 13, 2008 (Colts 33, Chargers 17) al, Jan. 16, 2010 (Colts 30, Ravens 20)
FEWEST Colts:	41 41 41 40 ATTEMP 12	at G.B., Dec. 26, 1965 at Pit, Jan. 14, 1996 at K.C., Jan. 12, 2019 vs. Oak, Dec. 24, 1977 TS at G.B., Dec. 26, 1965	53 51 51 50 50 49	at Bu vs. D at Ba vs. S. vs. B vs. D	f, Jan. 9, 2021 (Colts 27, Bills 26) en, Jan. 9, 2005 (Colts 27, Broncos 24) I, Jan. 6, 2013 (Colts 28, Ravens 23) D., Jan. 13, 2008 (Colts 33, Chargers 17) al, Jan. 16, 2010 (Colts 30, Ravens 20) en, Jan. 4, 2004 (Colts 26, Broncos 23)
	41 41 41 40 * ATTEMP 12 17	at G.B., Dec. 26, 1965 at Pit, Jan. 14, 1996 at K.C., Jan. 12, 2019 vs. Oak, Dec. 24, 1977 TS at G.B., Dec. 26, 1965 vs. Cin, Dec. 26, 1970	53 51 51 50 50 49 49	at Bu vs. D at Ba vs. S. vs. Ba vs. D vs. C	f, Jan. 9, 2021 (Colts 27, Bills 26) en, Jan. 9, 2005 (Colts 27, Broncos 24) I, Jan. 6, 2013 (Colts 28, Ravens 23) D., Jan. 13, 2008 (Colts 33, Chargers 17) al, Jan. 16, 2010 (Colts 30, Ravens 20) en, Jan. 4, 2004 (Colts 26, Broncos 23) in, Jan. 4, 2015 (Colts 31, Bengals 18)
	41 41 40 ATTEMP 12 17 20	at G.B., Dec. 26, 1965 at Pit, Jan. 14, 1996 at K.C., Jan. 12, 2019 vs. Oak, Dec. 24, 1977 TS at G.B., Dec. 26, 1965 vs. Cin, Dec. 26, 1970 at Cle, Dec. 27, 1964	53 51 51 50 50 49 49	at Bu vs. D at Ba vs. S. vs. B vs. D vs. C	f., Jan. 9, 2021 (Colts 27, Bills 26) en, Jan. 9, 2005 (Colts 27, Broncos 24) l, Jan. 6, 2013 (Colts 28, Ravens 23) D., Jan. 13, 2008 (Colts 33, Chargers 17) al, Jan. 16, 2010 (Colts 30, Ravens 20) en, Jan. 4, 2004 (Colts 26, Broncos 23) in, Jan. 4, 2015 (Colts 31, Bengals 18) PLETIONS BOTH TEAMS
Colts:	41 41 40 ** ATTEMP 12 17 20 21	at G.B., Dec. 26, 1965 at Pit, Jan. 14, 1996 at K.C., Jan. 12, 2019 vs. Oak, Dec. 24, 1977 TS at G.B., Dec. 26, 1965 vs. Cin, Dec. 26, 1970 at Cle, Dec. 27, 1964 at Cle, Dec. 26, 1971	53 51 51 50 50 49 49 FEWEST 14	at Bu vs. D at Ba vs. S. vs. B vs. D vs. Ci	f, Jan. 9, 2021 (Colts 27, Bills 26) en, Jan. 9, 2005 (Colts 27, Broncos 24) t, Jan. 6, 2013 (Colts 28, Broncos 24) D., Jan. 13, 2008 (Colts 33, Chargers 17) al, Jan. 16, 2010 (Colts 30, Ravens 20) en, Jan. 4, 2004 (Colts 26, Broncos 23) in, Jan. 4, 2015 (Colts 31, Bengals 18) PLETIONS BOTH TEAMS n, Dec. 26, 1970 (Bengals 8, Colts 6)
	41 41 40 * ATTEMP 12 17 20 21 8	at G.B., Dec. 26, 1965 at Pit, Jan. 14, 1996 at K.C., Jan. 12, 2019 vs. Oak, Dec. 24, 1977 TS at G.B., Dec. 26, 1965 vs. Cin, Dec. 26, 1970 at Cle, Dec. 27, 1964 at Cle, Dec. 26, 1971 at Mia, Jan. 2, 1972	53 51 51 50 50 49 49 FEWES1 14	at Bu vs. D at Ba vs. S. vs. B vs. C r COMF vs. C at Pit	f, Jan. 9, 2021 (Colts 27, Bills 26) en, Jan. 9, 2005 (Colts 27, Broncos 24) l, Jan. 6, 2013 (Colts 28, Ravens 23) D., Jan. 13, 2008 (Colts 33, Chargers 17) al, Jan. 16, 2010 (Colts 30, Ravens 20) en, Jan. 4, 2004 (Colts 26, Broncos 23) in, Jan. 4, 2015 (Colts 31, Bengals 18) PLETIONS BOTH TEAMS n, Dec. 26, 1970 (Bengals 8, Colts 6) , Dec. 27, 1975 (Colts 8, Steelers 8)
Colts:	41 41 40 * ATTEMP 12 17 20 21 8 13	at G.B., Dec. 26, 1965 at Pit, Jan. 14, 1996 at K.C., Jan. 12, 2019 vs. Oak, Dec. 24, 1977 TS at G.B., Dec. 26, 1965 vs. Cin, Dec. 26, 1970 at Cle, Dec. 27, 1964 at Cle, Dec. 26, 1971 at Mia, Jan. 2, 1972 at Pit, Dec. 27, 1975	53 51 51 50 50 49 49 FEWES1 14 16 22	at Bu vs. D at Ba vs. S. vs. Bi vs. Ci r COMF vs. Ci at Pit vs. D	f., Jan. 9, 2021 (Colts 27, Bills 26) en, Jan. 9, 2005 (Colts 27, Broncos 24) l, Jan. 6, 2013 (Colts 28, Ravens 23) D., Jan. 13, 2008 (Colts 33, Chargers 17) al, Jan. 16, 2010 (Colts 30, Ravens 20) en, Jan. 4, 2004 (Colts 26, Broncos 23) n, Jan. 4, 2015 (Colts 31, Bengals 18) PLETIONS BOTH TEAMS n, Dec. 26, 1970 (Bengals 8, Colts 6) , Dec. 27, 1975 (Colts 8, Steelers 8) al, Jan. 9, 1966# (Cowboys 15, Colts 7)
Colts:	41 41 40 7 ATTEMP 12 17 20 21 8 13 18	at G.B., Dec. 26, 1965 at Pit, Jan. 14, 1996 at K.C., Jan. 12, 2019 vs. Oak, Dec. 24, 1977 TS at G.B., Dec. 26, 1965 vs. Cin, Dec. 26, 1970 at Cle, Dec. 27, 1964 at Cle, Dec. 26, 1971 at Mia, Jan. 2, 1972 at Pit, Dec. 27, 1975 at NYG, Dec. 28, 1958	53 51 51 50 50 49 49 FEWES1 14 16 22 23	at Bu vs. D at Ba vs. S. vs. B vs. D vs. Ci r COMF vs. Ci at Pit vs. D at Cle	f, Jan. 9, 2021 (Colts 27, Bills 26) en, Jan. 9, 2005 (Colts 27, Broncos 24) I, Jan. 6, 2013 (Colts 28, Ravens 23) D., Jan. 13, 2008 (Colts 33, Chargers 17) al, Jan. 16, 2010 (Colts 30, Ravens 20) en, Jan. 4, 2004 (Colts 26, Broncos 23) in, Jan. 4, 2015 (Colts 31, Bengals 18) PLETIONS BOTH TEAMS in, Dec. 26, 1970 (Bengals 8, Colts 6) in, Dec. 27, 1975 (Colts 8, Steelers 8) al, Jan. 9, 1966 (Cowboys 15, Colts 7) in, Dec. 27, 1984 (Colts 12, Browns 11)
Colts:	41 41 40 FATTEMP 12 17 20 21 8 13 18	at G.B., Dec. 26, 1965 at Pit, Jan. 14, 1996 at K.C., Jan. 12, 2019 vs. Oak, Dec. 24, 1977 TS at G.B., Dec. 26, 1965 vs. Cin, Dec. 26, 1970 at Cle, Dec. 27, 1964 at Cle, Dec. 26, 1971 at Mia, Jan. 2, 1972 at Pit, Dec. 27, 1975 at NYG, Dec. 28, 1958 at Cle, Dec. 27, 1964	53 51 51 50 50 49 49 FEWES1 14 16 22	at Bu vs. D at Ba vs. S. vs. B vs. D vs. Ci r COMF vs. Ci at Pit vs. D at Cle	f., Jan. 9, 2021 (Colts 27, Bills 26) en, Jan. 9, 2005 (Colts 27, Broncos 24) l, Jan. 6, 2013 (Colts 28, Ravens 23) D., Jan. 13, 2008 (Colts 33, Chargers 17) al, Jan. 16, 2010 (Colts 30, Ravens 20) en, Jan. 4, 2004 (Colts 26, Broncos 23) n, Jan. 4, 2015 (Colts 31, Bengals 18) PLETIONS BOTH TEAMS n, Dec. 26, 1970 (Bengals 8, Colts 6) , Dec. 27, 1975 (Colts 8, Steelers 8) al, Jan. 9, 1966# (Cowboys 15, Colts 7)
Colts: Opp:	41 41 40 40 ATTEMP 12 17 20 21 8 13 18 18	at G.B., Dec. 26, 1965 at Pit, Jan. 14, 1996 at K.C., Jan. 12, 2019 vs. Oak, Dec. 24, 1977 TS at G.B., Dec. 26, 1965 vs. Cin, Dec. 26, 1970 at Cle, Dec. 27, 1964 at Cle, Dec. 26, 1971 at Mia, Jan. 2, 1972 at Pit, Dec. 27, 1975 at NYG, Dec. 28, 1958 at Cle, Dec. 27, 1976 vs. Oak, Jan. 3, 1971	53 51 51 50 50 49 FEWES1 14 16 22 23 23	at Bu vs. D at Ba vs. S vs. B vs. D vs. Ci r COMF vs. Ci at Pit vs. D at Cle vs. D	f, Jan. 9, 2021 (Colts 27, Bills 26) en, Jan. 9, 2005 (Colts 27, Broncos 24) I, Jan. 6, 2013 (Colts 28, Ravens 23) D., Jan. 13, 2008 (Colts 33, Chargers 17) al, Jan. 16, 2010 (Colts 30, Ravens 20) en, Jan. 4, 2004 (Colts 26, Broncos 23) in, Jan. 4, 2015 (Colts 31, Bengals 18) PLETIONS BOTH TEAMS in, Dec. 26, 1970 (Bengals 8, Colts 6) in, Dec. 27, 1975 (Colts 8, Steelers 8) al, Jan. 9, 1966# (Cowboys 15, Colts 7) in, Dec. 27, 19864 (Colts 12, Browns 11) al, Jan. 17, 1971* (Cowboys 12, Colts 11)
Colts: Opp:	41 41 40 7 ATTEMP 12 17 20 21 8 13 18 18 21	at G.B., Dec. 26, 1965 at Pit, Jan. 14, 1996 at K.C., Jan. 12, 2019 vs. Oak, Dec. 24, 1977 TS at G.B., Dec. 26, 1965 vs. Cin, Dec. 26, 1970 at Cle, Dec. 27, 1964 at Cle, Dec. 26, 1971 at Mia, Jan. 2, 1972 at Pit, Dec. 27, 1975 at NYG, Dec. 28, 1958 at Cle, Dec. 27, 1964 vs. Oak, Jan. 3, 1971	53 51 51 50 50 49 49 FEWES1 14 16 22 23 23 TOUC!	at Bu vs. D at Ba vs. S vs. B vs. C vs. C COMF vs. C at Pit vs. D at Cle vs. D	f, Jan. 9, 2021 (Colts 27, Bills 26) en, Jan. 9, 2005 (Colts 27, Broncos 24) I, Jan. 6, 2013 (Colts 28, Ravens 23) D., Jan. 13, 2008 (Colts 33, Chargers 17) al, Jan. 16, 2010 (Colts 30, Ravens 20) en, Jan. 4, 2004 (Colts 26, Broncos 23) in, Jan. 4, 2015 (Colts 31, Bengals 18) PLETIONS BOTH TEAMS In, Dec. 26, 1970 (Bengals 8, Colts 6) In, Dec. 27, 1975 (Colts 8, Steelers 8) al, Jan. 9, 1966# (Cowboys 15, Colts 7) In, Dec. 27, 1974 (Colts 12, Browns 11) al, Jan. 17, 1971* (Cowboys 12, Colts 11) INS
Colts: Opp: MOST A' 91	41 41 40 ATTEMP 12 17 20 21 8 13 18 18 21 TTEMPTS vs. K.C.,	at G.B., Dec. 26, 1965 at Pit, Jan. 14, 1996 at K.C., Jan. 12, 2019 vs. Oak, Dec. 24, 1977 TS at G.B., Dec. 26, 1965 vs. Cin, Dec. 26, 1970 at Cle, Dec. 27, 1964 at Cle, Dec. 26, 1971 at Mia, Jan. 2, 1972 at Pit, Dec. 27, 1975 at NVG, Dec. 28, 1958 at Cle, Dec. 27, 1964 vs. Oak, Jan. 3, 1971 S BOTH TEAMS Jan. 4, 2014 (Colts 45, Chiefs 46)	53 51 50 50 50 49 49 FEWES1 16 22 23 23 TOUC!	at Bu vs. D at Ba vs. S. vs. B vs. D vs. Ci at Pit vs. D at Cle vs. D	f, Jan. 9, 2021 (Colts 27, Bills 26) en, Jan. 9, 2005 (Colts 27, Broncos 24) l, Jan. 6, 2013 (Colts 28, Ravens 23) D., Jan. 13, 2008 (Colts 30, Ravens 20) en, Jan. 13, 2008 (Colts 30, Ravens 20) en, Jan. 4, 2004 (Colts 26, Broncos 23) in, Jan. 4, 2015 (Colts 31, Bengals 18) PLETIONS BOTH TEAMS n, Dec. 26, 1970 (Bengals 8, Colts 6) , Dec. 27, 1975 (Colts 8, Steelers 8) al, Jan. 9, 1966# (Cowboys 15, Colts 7) e, Dec. 27, 1984 (Colts 12, Browns 11) al, Jan. 17, 1971* (Cowboys 12, Colts 11) INS DOWNS
Opp: MOST A 91 89	41 41 40 40 ATTEMP 12 17 20 21 8 13 18 21 TTEMPTS vs. K.C., at Den,	at G.B., Dec. 26, 1965 at Pit, Jan. 14, 1996 at K.C., Jan. 12, 2019 vs. Oak, Dec. 24, 1977 TS at G.B., Dec. 26, 1965 vs. Cin, Dec. 26, 1970 at Cle, Dec. 27, 1964 at Cle, Dec. 26, 1971 at Mia, Jan. 2, 1972 at Pit, Dec. 27, 1975 at NYG, Dec. 28, 1958 at Cle, Dec. 27, 1964 vs. Oak, Jan. 3, 1971 S BOTH TEAMS Jan. 4, 2014 (Colts 45, Chiefs 46) Jan. 11, 2015 (Colts 43, Broncos 46)	53 51 51 50 50 49 49 FEWES1 14 16 22 23 23 TOUC!	at Bu vs. D at Ba vs. S vs. B vs. C vs. C f COMF vs. C at Pit vs. D at Cle vs. D tOUCHE 5	f, Jan. 9, 2021 (Colts 27, Bills 26) en, Jan. 9, 2005 (Colts 27, Broncos 24) I, Jan. 6, 2013 (Colts 28, Ravens 23) D., Jan. 13, 2008 (Colts 33, Chargers 17) al, Jan. 16, 2010 (Colts 30, Ravens 20) en, Jan. 4, 2004 (Colts 26, Broncos 23) in, Jan. 4, 2015 (Colts 31, Bengals 18) PLETIONS BOTH TEAMS n, Dec. 26, 1970 (Bengals 8, Colts 6) n, Dec. 27, 1975 (Colts 8), Steelers 8) al, Jan. 9, 1966# (Cowboys 15, Colts 7) e, Dec. 27, 1964 (Colts 12, Browns 11) al, Jan. 17, 1971* (Cowboys 12, Colts 11) INS DOWNS vs. Den, Jan. 4, 2004
Opp: MOST A 91 89 84	41 41 40 ATTEMP 12 17 20 21 8 13 18 18 21 TTEMPTS vs. K.C., at Den, at N.E.,	at G.B., Dec. 26, 1965 at Pit, Jan. 14, 1996 at K.C., Jan. 12, 2019 vs. Oak, Dec. 24, 1977 TS at G.B., Dec. 26, 1965 vs. Cin, Dec. 26, 1970 at Cle, Dec. 27, 1964 at Cle, Dec. 27, 1964 at Cle, Dec. 28, 1971 at Mia, Jan. 2, 1972 at Pit, Dec. 27, 1975 at NYG, Dec. 28, 1958 at Cle, Dec. 27, 1964 vs. Oak, Jan. 3, 1971 S BOTH TEAMS Jan. 4, 2014 (Colts 45, Chiefs 46) Jan. 11, 2015 (Colts 43, Broncos 46) Jan. 11, 2015 (Colts 47, Patriots 37)	53 51 50 50 50 49 49 FEWES1 16 22 23 23 TOUC!	at Bu vs. D at Ba vs. S vs. B vs. D vs. Ci COMF vs. Ci at Pit vs. D at Cle vs. D HDOW COUCHE 5 4	f, Jan. 9, 2021 (Colts 27, Bills 26) en, Jan. 9, 2005 (Colts 27, Broncos 24) I, Jan. 6, 2013 (Colts 28, Ravens 23) D., Jan. 13, 2008 (Colts 33, Chargers 17) al, Jan. 16, 2010 (Colts 30, Ravens 20) en, Jan. 4, 2004 (Colts 26, Broncos 23) in, Jan. 4, 2015 (Colts 31, Bengals 18) PLETIONS BOTH TEAMS in, Dec. 26, 1970 (Bengals 8, Colts 6) in, Dec. 27, 1975 (Colts 8, Steelers 8) al, Jan. 9, 1966 (Cowboys 15, Colts 7) in, Dec. 27, 1964 (Colts 12, Browns 11) al, Jan. 17, 1971* (Cowboys 12, Colts 11) NIS DOWNS vs. Den, Jan. 4, 2004 vs. Den, Jan. 9, 2005
Colts: Opp: MOST A 91 89 84 84	41 41 40 40 40 40 40 40 40 40 40 40 41 40 40 41 40 40 40 40 40 40 40 40 40 40 40 40 40	at G.B., Dec. 26, 1965 at Pit, Jan. 14, 1996 at K.C., Jan. 12, 2019 vs. Oak, Dec. 24, 1977 TS at G.B., Dec. 26, 1965 vs. Cin, Dec. 26, 1970 at Cle, Dec. 27, 1964 at Cle, Dec. 28, 1971 at Mia, Jan. 2, 1972 at Pit, Dec. 27, 1975 at NYG, Dec. 28, 1958 at Cle, Dec. 27, 1964 vs. Oak, Jan. 3, 1971 S BOTH TEAMS Jan. 4, 2014 (Colts 45, Chiefs 46) Jan. 11, 2015 (Colts 43, Broncos 46) Jan. 18, 2004 (Colts 47, Britriots 37) Feb. 7, 2010* (Colts 45, Saints 39)	53 51 50 50 49 49 FEWES1 16 22 23 23 TOUC!	at Bu vs. D at Ba vs. S vs. B vs. D vs. C COMF vs. C at Pit vs. D at Cle vs. D HDOW COUCHE 5 4 4	f, Jan. 9, 2021 (Colts 27, Bills 26) en, Jan. 9, 2005 (Colts 27, Broncos 24) l, Jan. 6, 2013 (Colts 28, Broncos 24) l, Jan. 13, 2008 (Colts 33, Chargers 17) al, Jan. 16, 2010 (Colts 30, Ravens 20) en, Jan. 4, 2004 (Colts 26, Broncos 23) in, Jan. 4, 2015 (Colts 31, Bengals 18) PLETIONS BOTH TEAMS n, Dec. 26, 1970 (Bengals 8, Colts 6) p. Dec. 27, 1975 (Colts 8, Steelers 8) al, Jan. 9, 1966# (Colts 12, Browns 11) al, Jan. 17, 1971* (Cowboys 15, Colts 11) INS DOWNS vs. Den, Jan. 4, 2004 vs. Den, Jan. 9, 2005 vs. K.C., Jan. 4, 2014
Opp: MOST A 91 89 84	41 41 40 ATTEMP 12 17 20 21 8 13 18 21 TTEMPTS vs. K.C., at Den, at N.E., vs. N.D., vs. N.E.,	at G.B., Dec. 26, 1965 at Pit, Jan. 14, 1996 at K.C., Jan. 12, 2019 vs. Oak, Dec. 24, 1977 TS at G.B., Dec. 26, 1965 vs. Cin, Dec. 26, 1970 at Cle, Dec. 27, 1964 at Cle, Dec. 27, 1964 at Cle, Dec. 28, 1971 at Mia, Jan. 2, 1972 at Pit, Dec. 27, 1975 at NYG, Dec. 28, 1958 at Cle, Dec. 27, 1964 vs. Oak, Jan. 3, 1971 S BOTH TEAMS Jan. 4, 2014 (Colts 45, Chiefs 46) Jan. 11, 2015 (Colts 43, Broncos 46) Jan. 11, 2015 (Colts 47, Patriots 37)	53 51 50 50 49 49 FEWES1 16 22 23 23 TOUC!	at Bu vs. D at Ba vs. S vs. B vs. D vs. Ci COMF vs. Ci at Pit vs. D at Cle vs. D HDOW COUCHE 5 4	f, Jan. 9, 2021 (Colts 27, Bills 26) en, Jan. 9, 2005 (Colts 27, Broncos 24) I, Jan. 6, 2013 (Colts 28, Ravens 23) D., Jan. 13, 2008 (Colts 33, Chargers 17) al, Jan. 16, 2010 (Colts 30, Ravens 20) en, Jan. 4, 2004 (Colts 26, Broncos 23) in, Jan. 4, 2015 (Colts 31, Bengals 18) PLETIONS BOTH TEAMS in, Dec. 26, 1970 (Bengals 8, Colts 6) in, Dec. 27, 1975 (Colts 8, Steelers 8) al, Jan. 9, 1966 (Cowboys 15, Colts 7) in, Dec. 27, 1964 (Colts 12, Browns 11) al, Jan. 17, 1971* (Cowboys 12, Colts 11) NIS DOWNS vs. Den, Jan. 4, 2004 vs. Den, Jan. 9, 2005



	3	vs. NYJ, Jan. 24, 2010		
Орр:	vs. K.C., Jan 4, 2014			
	3	(6 times) Last: at N.E., Jan. 18, 2015		
SACKS				
MOST TIP	ALC C	ACKED.		
Colts:	6/50	vs. Oak. Dec. 24. 1977		
COILS.	5/45	vs. Oak, Dec. 24, 1977 vs. Pit. Dec. 19. 1976		
	5/43	vs. Pit, Dec. 19, 1976 vs. Pit. Jan. 15. 2006		
	-,			
	5/28	at Pit, Dec. 27, 1975		
	4/35	at NYG, Dec. 28, 1958		
	4/35	vs. Min, Dec. 22, 1968		
	4/35	at Pit, Dec. 29, 1996		
Opp:	5/48	vs. Oak, Jan. 3, 1971		
	5/35	at Cle, Dec. 26, 1971		
	4/34	at Cle, Dec. 29, 1968		
	4/27	at S.D., Jan. 3, 2009		
	4/25	vs. K.C., Jan. 6, 2007		
	4/25	at K.C., Jan. 12, 2019		
MOST YA	RDS L	OST ATTEMPTING TO PASS		
Colts:	57	vs. NYG, Dec. 28, 1958		
	50	vs. Oak, Dec. 24, 1977		
	45	vs. Pit, Dec. 19, 1976		
	43	vs. Pit, Jan. 15, 2006		
Орр:	48	vs. Oak, Jan. 3, 1971		
	45	vs. NYG, Dec. 27, 1959		
	35	at Cle, Dec. 26, 1971		
	34	at Cle, Dec. 29, 1968		
INTERC	EPTI0	NS		

vs. NYJ, Jan. 12, 1969*

at N.E., Jan. 18, 2004

at N.E., Jan. 11, 2014

vs. Dal, Jan. 17, 1971* at Mia, Jan. 2, 1972

vs. K.C., Jan. 6, 2007

vs. K.C., Jan. 4, 2014 at S.D., Dec. 31, 1995

Opp:	4	at S.D., Dec. 31, 1995
	3	(6 times) Last: at Mia, Dec. 30, 2000

MOST INTERCEPTIONS

4

4

3

3

3

3

Colts:

Opp:

PUI		NG
PUNTS		
MOST		
Colts:	13	vs. Oak, Dec. 24, 1977
	9	at Pit, Dec. 27, 1975
	8	at G.B., Dec. 26, 1965
	8	at Pit, Dec. 29, 1996
	7	at K.C., Jan. 12, 2019
	6	(10 times) Last: vs. Bal, Jan. 16, 2010
Орр:	9	vs. Dal, Jan. 17, 1971*
	8	vs. Cin, Dec. 26, 1970
	8	vs. Oak, Dec. 24, 1977
	8	vs. Cin, Jan. 4, 2015
	6	(8 times) Last: at Den, Jan. 11, 2015
FEWEST		
Colts:	0	vs. Den, Jan. 4, 2004
	0	at K.C., Jan. 11, 2004
	1	at N.E., Jan. 18, 2004
	1	vs. S.D., Jan. 13, 2008
	1	vs. K.C., Jan. 4, 2014
Opp:	0	at K.C., Jan. 11, 2004
	1	vs. Pit, Dec. 19, 1976
	1	at Cle, Jan. 9, 1988
	2	(7 times) Last: vs. K.C., Jan. 4, 2014

To the second

vs. N.E., Jan. 21, 2007

51.4 **PENALTIES**

10

PENALTIES
MOST

Colts:	10	at Den, Jan. 11, 2015
	10	at K.C., Jan. 12, 2019
	9	vs. Pit, Jan. 15, 2006
	9	at S.D., Jan. 3, 2009
	9	vs. Cin, Jan. 4, 2015
	8	vs. Oak, Dec. 24, 1977
	7	vs. Pit, Dec. 19, 1976
	7	at Cle, Jan. 9, 1988
	7	vs. Ten, Jan. 16, 2000
Орр:	12	vs. Pit, Dec. 19, 1976
	10	vs. Dal, Jan. 17, 1971*

	9	at Bal, Jan. 6, 2013
FEWEST		
Colts:	1	at Mia, Dec. 30, 2000
	1	at K.C., Jan. 11, 2004
1		vs. NYJ, Jan. 24, 2010
	2	vs. Oak, Jan. 3, 1971
	2	at Mia, Jan. 2, 1972
	2	at NYJ, Jan. 4, 2003
	2	vs. NYJ,Jan. 8, 2011
	2	at Hou, Jan. 5, 2019
Орр:	1	vs. Cin, Dec. 26, 1970
	1	at Mia, Jan. 2, 1972
	2	(6 times) Last: at Den. Jan. 11, 2015

vs. S.D., Jan. 13, 2008 vs. Ten, Jan. 16, 2000

	MOST	BOTH TEAMS	
	19	vs. Pit, Dec. 19, 1976 (Steelers 12, Colts 7)	
	16	vs. Ten, Jan. 16, 2000 (Titans 9, Colts 7)	
	16	at K.C., Jan. 12, 2019 (Colts 10, Chiefs 6)	
	15	vs. Oak, Dec. 24, 1977 (Colts 8, Raiders 7)	
	15	vs. S.D., Jan. 13, 2008 (Chargers 10, Colts 5)	
	15	vs. Cin, Jan. 4, 2015 (Colts 9, Bengals 6)	
	14	vs. Dal. Jan. 17, 1971* (Cowboys 10, Colts 4)	



at Bal, Jan. 6, 2013 (Ravens 9, Colts 5)

FEWEST BOTH TEAMS

- at Mia, Jan. 2, 1972 (Colts 2, Dolphins 1)
- vs. Oak. Jan. 3, 1971 (Colts 2, Raiders 2) (5 times) Last: vs. NYJ, Jan. 8, 2011 (Jets 3, Colts 2)

YARDS

MOST YARDS

Colts:	82	vs. Oak, Dec. 24, 1977
	75	at Cle, Jan. 9, 1988
	74	at S.D., Jan. 3, 2009
	70	at K.C., Jan. 12, 2019
	67	vs. Pit, Jan. 15, 2006
	67	at Den, Jan. 11, 2015
	66	vs. Cin, Jan. 4, 2015
	63	vs. Cin, Dec. 26, 1970
Onn:	133	vs. Dal. Jan. 17, 1971*

vs. Pit, Dec. 19, 1976

vs. S.D., Jan. 13, 2008

vs. Ten, Jan. 16, 2000

at Bal, Jan. 6, 2013

at Hou, Jan. 5, 2019

67 FFWFST YARDS

79

78

70

LEVELUI	IAIIDO	
Colts:	5	at K.C., Jan. 11, 2004
	5	vs. NYJ, Jan. 24, 2010
	10	vs. Oak, Jan. 3, 1971
	10	at Mia, Dec. 30, 2000
	10	at NYJ, Jan. 4, 2003
	10	vs. NYJ, Jan. 8, 2011
	10	at Buf, Jan. 9, 2021
	15	at NYG, Dec. 28, 1958
	15	at Cle, Dec. 29, 1968
Opp:	5	vs. Cin, Dec. 26, 1970
	7	at Buf, Jan. 9, 2021
	8	vs. Pit, Jan. 15, 2006
	8	at Den, Jan. 11, 2015
	12	at Mia, Jan. 2, 1972
	13	vs. K.C., Jan. 6, 2007
	15	at N.E., Jan. 18, 2004
	15	vs. NYJ, Jan. 8, 2011

	15	vs. K.C., Jan. 4, 2014	
MOST Y	ARDS BOT	TH TEAMS	
164	vs. Dal, J	, Jan. 17, 1971* (Cowboys 133, Colts 31)	
147	vs. Pit, D	Dec. 19, 1976 (Steelers 88, Colts 59)	
147	vs. Oak, I	r, Dec. 24, 1977 (Colts 82, Raiders 65)	
138	vs. Ten, c	, Jan. 16, 2000 (Titans 78, Colts 60)	
133	vs. S.D.,	., Jan. 13, 2008 (Chargers 79, Colts 54)	
124	at K.C., J	Jan. 12, 2019 (Colts 70, Chiefs 54)	
114	at S.D., J	, Jan. 3, 2009 (Colts 74, Chargers 40)	
FFWFS1	VARDS RO	ROTH TEAMS	

17	at Buf, Jan. 9, 2021 (Colts 10, Bills 7)
25	vs. NYJ, Jan. 8, 2011 (Jets 15, Colts 10)
30	vs. Oak, Jan. 3, 1971 (Raiders 20, Colts 10)
32	at Mia, Jan. 2, 1972 (Colts 20, Dolphins 12)
34	vs. K.C., Jan. 4, 2014 (Colts 19, Chiefs 15)
35	at K.C., Jan. 11, 2004 (Chiefs 30, Colts 5)
35	at N.E., Jan. 18, 2004 (Colts 20, Patriots 15)

FUMBLES

Colts:	5	vs. Dal, Jan. 17, 1971* (5/4)			
	4	at K.C., Jan. 7, 1996 (4/0)			
	3	vs. Den, Jan. 4, 2004 (3/1)			
	3	at N.E., Jan. 16, 2005 (3/2)			
	3	at Bal, Jan. 13, 2007 (3/0)			
Opp:	6	at NYG, Dec. 28, 1958 (6/4)			
	6	at Cle, Dec. 26, 1971 (6/2)			
	4	vs. Oak, Dec. 24, 1977 (4/2)			
	4	vs. Chi, Feb. 4, 2007* (4/3)			
	3	at G.B., Dec. 26, 1965 (3/2)			
	3	at Pit, Dec. 27, 1975 (3/2)			
	3	vs. Bal, Jan. 16, 2010 (3/2)			
	3	at N.E., Jan. 11, 2014			
	3	at K.C., Jan. 12, 2019 (3/1)			
MOST FU	MOST FUMBLES LOST				

	J	dt N.G., Jdll. 12, 2013 (3/1)			
MOST FL	MOST FUMBLES LOST				
Colts:	4	vs. Dal, Jan. 17, 1971* (5/4)			
	2	(5 times) Last: vs. Chi, Feb. 4, 2007* (2/2)			
Opp:	4	at NYG, Dec. 28, 1958 (6/4)			
	3	vs. Chi, Feb. 4, 2007* (4/3)			
	2	(8 times) Last: at Bal. Jan. 6, 2013 (2/2)			

EWEST	FUM	BLES	
Colts:	0	(13 times) Last: at Hou, Jan. 5, 2019	
	1	(18 times) Last: at Buf, Jan. 9, 2021	
Орр:	0	(9 times) Last: at Hou, Jan. 5, 2019	
	1	(21 times) Last: atBuf, Jan. 9, 2021	
FWFST	FILM	RIFCINCT	

Colts:	0	(27 times) Last: at Buf, Jan. 9, 2021
	1	(16 times) Last: at K.C., Jan. 12, 2019
Орр:	0	(21 times) Last: at Buf, Jan. 9, 2021
	1	/10 times Last: at K C Jan 12 2010

1 (19 times) Last: at K.C., Jan. 12, 2019

MOSI	LOIMBLE 2 ROTH LEWIN 2	
8	at NYG, Dec. 28, 1958 (Giants 6, Colts 2)	
8	at Cle, Dec. 26, 1971 (Browns 6, Colts 2)	
6	vs. Dal, Jan. 17, 1971* (Colts 5, Cowboys 1)	
6	vs. Chi, Feb. 4, 2007* (Bears 4, Colts 2)	
5	(3 times) Last: at Ral Jan 13, 2007	

FEWEST FUMBLES BOTH TEAMS

0	at Mia, Dec. 30, 2000
0	vs. N.O., Feb. 7, 2010*
0	at Hou, Jan. 5, 2019
1	(11 times) Last: at N.E., Jan. 18, 2015 (Colts 1)
2	(10 times) Last: atBuf. Jan. 9, 2021 (Colts 1, Bills 1)

MOST FUMBLES LOST BOTH TEAMS at NYG, Dec. 28, 1958 (Giants 4, Colts 2)

0	at 141 a, Dec, 20, 1000 (dianto 4, 001to 2)
5	vs. Dal, Jan. 17, 1971* (Colts 4, Cowboys 1)
5	vs. Chi, Feb. 4, 2007* (Bears 3, Colts 2)
4	at Cle, Dec. 26, 1971 (Colts 2, Browns 2)

3 (4 times) Last: at Bal, Jan. 6, 2013 (Ravens 2, Colts 1)

FEWEST FUMBLES LOST BOTH TEAMS

0 (16 times) Last:at Buf, Jan. 9, 2021

(12 times) Last: at Den, Jan. 11, 2015 (Broncos 1)

OPPONENTS BEST GAMES



BEST

SCORING

- Paul Hornung at G.B., Oct. 8, 1961 33
- Jim Brown vs. Cle. Nov. 1, 1959
- Paul Hornung vs. G.B., Dec. 12, 1965 30
- Marshall Faulk at Stl. Dec. 30, 2001 Jonas Gray vs. N.E., Nov. 16, 2014 24

MOST KICK-SCORING POINTS

- 24 Jason Myers vs. NYJ, Oct. 14, 2018
- 18 Nate Kaeding vs. S.D., Nov. 28, 2010
- 18 Ryan Succop at Ten, Oct. 16, 2017
- Greg Davis at S.D., OCt. 26, 1997 17
- 17 John Hall vs. NYJ, Dec. 23, 2001
- Shavne Graham at Hou. Dec. 16, 2012
- Curt Knight at Was, Nov. 18, 1973 16 Jason Staurovsky vs. N.F., Dec. 3, 1989 16
- Doug Pelfrey vs. Cin, Spet. 3, 1995
- Olindo Mare vs. Mia. Dec. 31, 2006 16
- 16 Nick Novak vs. Hou, Dec. 11, 2016

MOST TOUCHDOWNS

- Jim Brown vs. Cle, Nov. 1, 1959
- 5 Paul Hornung vs. G.B., Dec. 12, 1965
- 4 Paul Hornung at G.B., Oct. 8, 1961
 - Λ Marshall Faulk at Stl, Dec. 30, 2001
- Jonas Grav vs. N.E., Nov. 16, 2014

MOST PATS

- John Kasav at N.O., Oct. 23, 2011 8
- Stephen Gostkowski at N.E., Nov. 18, 2012
- 7 George Blanda at Chi. Oct. 21, 1956
- 7 Fred Cox at Min, Sept. 28, 1969

Shaun Suisham at Pit, Oct. 26, 2014

- MOST PAT ATTEMPTS George Blanda at Chi, OCt. 21, 1956
- 8 John Kasay at N.O., Oct. 23, 2011
- 8 Roger Leclerc vs. Chi. Nov. 25, 1962
- Fred Cox at Min, Sept. 28, 1969
- 7 Shaun Suisham at Pit. Oct. 26, 2014
- Jason Myers at Jax. Dec. 13, 2015.

MOST FIFI D GOALS

- Jason Mevers at NYJ, Oct. 14, 2018 7 5
- Curt Knight at Was, Nov. 18, 1973 5
- Jason Staurovsky at N.E., Dec. 3, 1989
- 5 Doug Pelfrey vs. Cin, Sept. 3, 1995
- Greg Davis at S.D., Oct. 26, 1997 5
- John Hall vs. NYJ, Dec. 23, 2001
- 5 Olindo Mare vs. Mia, Dec. 31, 2006
- 5 Ryan Longwell at Min, Sept. 14, 2008
- 5 Billy Cundiff at Bal, Nov. 22, 2009
- 5 Nate Kaeding vs. S.D., Nov. 28, 2010
- 5 Shayne Graham at Hou, Dec. 16, 2012
- Nick Novak vs. Hou, Dec. 11, 2016 5
- Ryan Succop at Ten, Oct. 16, 2017

MOST FIELD GOAL ATTEMPTS

- Jason Staurovsky at N.E., Dec. 3, 1989 Jason Meyers at NYJ, Oct. 14, 2018 7
- 6 Pat Leahy at NYJ, Nov. 29, 1981
- Greg Davis at S.D., Oct. 26, 1997 6
 - Scott Norwood at Buf, Sept. 9, 1990
- John Hall vs. NYJ, Dec. 23, 2001
- 6 Ryan Longwell at Min, Sept. 14, 2008
- Billy Cundiff at Bal, Nov. 22, 2009

LONGEST FIFLD GOAL

- 60 Rob Bironas at Ten, Dec. 3, 2006
- 50 Josh Scobee at Jax. Oct. 3, 2010
- Sebastian Janikowski at Oak, Dec. 26, 2010
- 56 Chip Lohmiller vs. Was, Dec. 22, 1990
- 56 Kris Brown vs. Hou. Nov. 8, 2009

RUSHING

MOST ATTEMPTS

- 37 Jonas Gray vs. N.E., Nov. 16, 2014
- Curtis Martin at N.E., Nov. 24, 1996 35
- 33 Rodney Hampton at NYG, Dec. 12, 1993
- Fred Jackson at Buf, Jan. 3, 2010
- Arian Foster at Hou, Sept. 12, 2010 33

MOST YARDS

- 231 Arian Foster at Hou, Sept. 12, 2010
- 226 Jamaal Charles at K.C., Dec. 23, 2012
- 216 Barry Sanders at Det, Nov. 23, 1997
 - Fred Jackson at Buf, Jan. 3, 2010
- Dan Towler vs. L.A. Rams, Nov. 22, 1953 205

HIGHEST AVG. (7 ATT. MIN)

- 146 Dan Towler vs. L.A. Rams, Nov. 22, 1953
- 1/16 Fred Taylor at Jax. Dec. 10, 2006
- 13.6 T.J. Yeldon vs. Jax, Oct. 22, 2017
- 13.3 Floyd Reid vs. G.B., Oct. 31, 1953 12.7 Nick Pietrosante at Det, Oct. 23, 1960

LONGEST RUSH

- Jamaal Charles at K.C., Dec. 23, 2012 86t
- 83t Michael Turner vs. S.D., Dec. 18, 2005
- 81t Rick Casares at Chi, Oct. 16, 1955
- 80t Barry Sanders at Det. Nov. 23, 1997
- 78t O.J. Simpson at Buf. Oct. 14, 1973
- 78t Kenneth Davis at Buf, Oct. 61991

MOST TOUCHDOWNS

- Jim Brown vs. Cle. Nov. 1, 1959
- Jonas Gray vs. N.E., Nov. 16, 2014

PASSING MOST ATTEMPTS

- 62 Joe Namath at NYJ Oct. 18, 1970
- Kyle Orton at Den, Spet. 26, 2010
- 52 Kurt Warner at Ari, Sept. 27, 2009
- 52 Eli Manning at NYG, Nov. 3, 2014 51 Steve Young at S.F., Oct. 18, 1998

MOST COMPLETIONS

- 40 Ben Roethlisberger at Pit Oct. 26, 2014
- Kyle Orton at Den Sept. 26, 2010.
- Joe Namath at NYJ Oct. 18, 1970 34
- 34 Tom Brady at NE Oct. 4, 2018
- 34 Ben Roethlisberger at Pit Dec. 27, 2020
- 22 Steve Young at S.F. Oct. 18, 1998
- 33 Seneca Wallace vs. Sea Oct. 4, 2009
- Brian Hoyer vs. Chi Oct. 9, 2016 22 33 Alex Smith at Was Sept. 16, 2018
- Deshaun Watson vs. Hou Dec. 21, 2020

MOST YARDS

- Ben Roethlisberger at Pit Oct. 26, 2014 522
- 496 Joe Namath vs. NYJ Sept. 24, 1972
- 476 Kyle Orton at Den Sept. 26, 2010
- 469 Vinny Testaverde vs. T.B. Oct. 16, 1988
- Joe Kapp at Min Sept. 28, 1969

HIGHEST COMP. PCT. (MIN. 20 ATT.)

- Gardner Minshew at Jax, Sept. 13, 2020)20-27) 95.0
- an n Tony Romo at Dal. Dec. 21, 2014 (18-20)
- 88.6 Drew Brees at N.O., Nov. 23, 2011 (31-35)
- 86.4 Aaron Brooks at N.O., Nov. 18, 2001 (19-22) Ken Stabler vs. Oak, Oct. 28, 1973 (25-29) 86.2
- Ken Stabler at Hou, Sept. 21, 1980 (18-21) 85.7

LONGEST COMPLETION

- 99t Karl Sweetan to Pat Studstill vs. Det, Oct. 16, 1966
 - 95t Todd Collins to Quinn Early vs. Buf, Dec. 1, 1996
- 92t Roger Staubach to Tony Dorsett at Dal, Sept. 4, 1978
- 91t Tom Brady to David Patten vs. N.E., Oct. 21, 2001 Jim Plunkett to Randy Vataha vs. N.E., Dec. 19, 1971 88t

MOST TD PASSES

- Joe Kapp at Min, Sept. 28, 1969 7
- 6 Joe Namath vs. NYJ, Sept. 24, 1972

OPPONENTS BEST GAMES



- 6 Ben Roethlisberger at Pit. Oct. 26, 2014
 - Dan Fouts at S.D., Dec. 26, 1982
 - 5 Mark Malone at Pit. Sept. 8, 1985
 - Drew Brees at N.O., Oct. 23, 2011

MOST INTERCEPTIONS

- Zeke Bratkowski vs. Chi, Oct. 2, 1960
- Norm Van Brocklin at L.A. Rams, Dec. 4, 1954 Joe Namath at NYJ, Oct. 18, 1970
- 6
- MOST ATTS NO INTS (GAME) 51
- Steve Young at S.F., Oct. 18, 1998 Blake Bortles vs. Jax, Oct. 4, 2015 50
- 49 Ben Roethlisberger at Pit, Oct. 26, 2014
- 49 Ben Roethlisberger at Pit. Dec. 27, 2020
- 48 Dan Marino at Mia, Sept. 15, 1985
- Donovan McNabb at Phi. Nov. 10, 2002
- 47
- Δ7 Colt McCoy vs. Was Nov. 30, 2014

RECEPTIONS

MOST RECEPTIONS

- Brandon Marshall vs. Den, Dec. 13, 2009 21
- Al Toon vs. NYJ. Nov. 6, 1988
- 13 Calvin Johnson at Det, Dec. 2, 2012
- Chris Thompson at Was, Sept. 16, 2018
- 12 Eddie Bell at NYJ, Oct. 18, 1970
- Henry Ellard at L.A. Rams, Sept. 17, 1989
- 12 Keith Byars at Phi, Sept. 30, 1990
- Ben Coates vs. N.F., Nov. 27, 1994
- 12 Jabar Gaffney at Den, Sept. 26, 2010 Andre Johnson vs. Hou. Dec. 30, 2012

MOST YARDS

- Dave Parks vs. S.F., Oct. 3, 1965 231
- Henry Ellard at L.A. Rams, Sept. 17, 1989 230
- Andre Johnson vs. Hou, Nov. 3, 2013 229
- 210 Drew Hill vs. Hou. Dec. 22, 1985
- Cris Collinsworth at Cin, Oct. 2, 1983 206

AVG. GAIN (3 REC. MIN)

- 50.3 Jack Snow vs. L.A. Rams, Oct. 15, 1967
- Harlon Hill at Chi. Oct. 10, 1954 48 N
- 41 7 Stanley Morgan at N.E., Sept. 18, 1978
- 41.7 Raghib Ismail at Oak, Oct. 22, 1995.
- 113 Nat Moore vs. Mia. Oct. 10, 1976

TOUCHDOWNS

(22 times) Last: Antonio Brown vs. Pit, Nov. 24, 2016

INTERCEPTIONS

MOST INTERCEPTIONS

- 3 Jim David vs. Det, Oct. 6, 1956
- Jack Christiansen at Det, Nov. 7, 1953
- Jack Butler vs. Pit, Nov. 3, 1957 3
- Jim Kerr at Was, Nov. 26, 1961 3
- 3 Johnny Robinson vs. K.C., Sept. 28, 1970
- Rich Sowells vs. NYJ, Sept. 23, 1973
- 3 Antonio Cromartie at S.D., Nov. 11, 2007

MOST RETURN YARDS

- Henry Jones at Buf, Sept. 20, 1992 105
- Aaron Rouse at G.B., Oct. 19, 2008 qq 92 Erik McMillan at NYJ, Oct. 1, 1989
- 87 Bobby Dillon at G.B., Oct. 14, 1956
- 87 Dave Robinson vs. G.B., Dec. 12, 1965
- Alfonzo Dennard at N.F. Nov. 18, 2012 87

LONGEST RETURN

- Aaron Rouse at G.B., Oct. 19, 2008 99t
- Eric McMillan at NYJ, Oct. 1, 1989
- 87t Dave Robinson vs. G.B., Dec. 12, 1965
- Alfonzo Dennard at N.E., Nov. 18, 2012
- 82t Henry Jones at Buf, Sept. 20, 1992
- Chris Singleton vs. N.E., Nov. 15, 1992

TOUCHDOWNS

Henry Jones at Buf, Sept. 20, 1992

PUNTING

MOST (GAME)

- 11 Steve O'Neal vs. NYJ, Sept. 19, 1971
- Bob Grupp at K.C., Sept. 2, 1979
- Chris Mohr at Buf, Oct. 6, 1996
- Chad Stanley vs. Hou. Dec. 1, 2002 11 Kevin Huber vs. Cin. Oct. 19, 2014

MOST VARDS

- 558 Kevin Huber vs. Cin. Oct. 19, 2014
- Bob Grupp at K.C., Sept. 2, 1979 511
- Thomas Morstead vs. N.O., Oct. 25, 2015 487
- **450** Steve O'Neal vs. NYJ. Sept. 19, 1971
- 444 Chris Mohr at Buf. Oct. 6, 1996

BEST AVG. (4-MIN)

- 55.6 Tom Tupa vs. N.F., Sept. 7, 1997
- 55.5 Shane Lechler vs. Oak, Oct. 10, 2004
- 54.7 Brett Kern at Ten. Dec. 28, 2014
- 54 5 Shane Lechler at Hou, Oct. 9, 2014
- 53.8 Brad Nortman at Jax, Oct. 2, 2016

LONGEST PUNT

- Chuck Ramsev vs. NYJ. OCt. 15, 1978 79
- 79 Brett Kern at Ten, Dec. 28, 2014
- Brad Nortman at Jax, OCt. 2, 2016 78
- Larry Barnes at S.F., Dec. 8, 1957 76

Bobby Walden at Min, Oct. 19, 67 **PUNT RETURNS**

MOST (GAME)

- Rick Upchurch vs. Den, Oct. 22, 1978 R
- 8 Phil McConkey vs. S.D., Nov. 26, 1989
- 8 Marcus Murphy vs. N.O., Oct. 25, 2015
- 7 Danny Reece vs. T.B., Sept. 9, 1979
- 7 Dino Hall at Cle, Oct. 26, 1981 7 Willie Drewery at Hou, Nov. 23, 1986
- Chris Hale at Buf, Sept. 20, 1992
- Fric Guliford at Car. Dec. 3, 1995

MOST YARDS

- Tavon Austin vs. Stl, Nov. 10, 2013 145
- 123 J.T. Smith at K.C. Nov. 2, 1980.
- Wes Welker vs. N.E. Nov. 15, 2009 117
- Julian Edelman at N.E. Nov. 18, 2012 111 Antwaan Randle-El vs. Was Oct. 22, 2006

LONGEST RETURN

- 98t Tayon Austin vs. Stl. 11/10/2013
- 91t Nate Burleson vs. Min, 11/8/2004
- 87t Antwaan Randle-El vs. Was, 10/22/2006
- 83t Omar Bolden vs. Den, 11/8/2015
- Stanley Morgan at N.E., 11/18/1979

HIGHEST AVG. (2 MIN)

- Julian Edelman at N.E., Nov. 18, 2012 58.5
- Antwaan Randle-El vs. Was, Oct. 22, 2006 55.5 48
- Nate Burleson vs. Min. Nov. 8, 2004 45.5 Jake Scott at Mia, Nov. 22, 1970
- 44 Willie Wood at G.B., Oct. 8, 1961

MOST FAIR CATCHES

- Jaydon Mickens vs. Jax, Oct. 22, 2017 6
- Kermit Alexander at S.F., Oct. 13, 1968 4 Thom Darden at Cle, Sept. 16, 1973
- 4 Rod Woodson vs. Pit, Oct. 6, 1991
- 4 Rod Woodson at Pit, Nov. 22, 1992
- 4 Walter Stanley at N.E., Dec. 6, 1992
- 4 Jeff Ogden at Mia, Dec. 17, 2000
- Δ Quan Cosby vs. Cin, Nov. 14, 2010
- 4 Keshawn Martin at Hou, Oct. 9, 2014 4 Corey Clement at Phi, Sept. 23, 2018
- 4 Chris Hogan vs. NYJ, Sept. 27, 2020

OPPONENTS BEST GAMES



KICKOFF RETURNS

MOST (GAME)

Allen Rossum at Phi, Nov. 21, 1999 8

Chris Johnson vs. Stl, Oct. 17, 2005

8 Tab Perry at Cin, Nov. 20, 2005

MOST YARDS

Jerome Mathis at Hou, Oct. 23, 2005 266

242 Jonathan Carter vs. NYJ, Nov. 16, 2003

233 Jerome Mathis at Hou, Sept. 23, 2007

211 Roell Preston vs. G.B., Nov. 16, 1997

206 Allen Carter vs. N.E., Dec. 21,1975 LONGEST RETURN

Brad Smith vs. NYJ, Dec. 27, 2009 106t

Tom Wilson vs. L.A. Rams, Nov. 25, 1956

Herb Adderley at G.B., Nov. 18, 1962 103t 103t Justin Miller at NYJ, Oct. 1, 2006

102t Curtis Brown at Buf. Sept. 24, 1978

LONGEST NON-SCORING RETURN 96 Joe Arenas at S.F., Dec. 16, 1956

HIGHEST AVG. (2 MIN)

67.3 Lenny Lyles at S.F., Dec. 18, 1960

62.0 Willie Galimore vs. Chi, OCt. 4, 1958 61.5 Tom Wilson vs. L.A. Rams, Nov. 25, 1956

60.0 Lance Rentzel at Min. Nov. 14, 1965

FUMBLE RETURNS

LONGEST

Clayton Fejedelem vs. Cin, Sept. 9, 2018 83t

80t Phil Wise at NYJ, Dec. 2, 1973

78t Darrell Green at Was, Nov. 7, 1993 Derrol Ray at NYJ, Sept. 7, 1980

OPPONENTS CAREER BEST



M	OST	1197	O.J. Simpson. Buf
			RUSHING TOUCHDOWNS
	POINTS	13	Paul Hornung, G.B.
207	Pat Leahy, NYJ	12	Jim Taylor, G.B./N.O.
143	Steve Christie, T.B./Buf	11	Rick Casares, Chi
140	Josh Scobee, Jax	10	Antowain Smith, Buf/N.E.
138	Paul Hornung, G.B.	10	Maurice Jones-Drew, Jax 100+ GAMES
122	Adam Vinatieri, N.E.	9	Curtis Martin, N.E./NYJ
122	Rob Bironas, Ten	8	Maurice Jones-Drew, Jax
	TOUCHDOWNS (R-P-RT)	7	Freeman McNeil, N.Y. Jets
16 16	Paul Hornung, G.B. (13-3-0) Andre Reed, Buf (0-16-0)	6	O.J. Simpson, Buf
14		6	Fred Taylor, Jax
14	Stanley Morgan, N.E. (0-13-1) Maurice Jones-Drew, Jax. (10-3-1)		PASSING ATTEMPTS
13	Rick Casares, Chi (11-2-0)	1030	Dan Marino, Mia
13	Jim Taylor, G.B./N.O. (12-1-0)	518	Drew Bledsoe, N.E./Buf
MOST		512	John Brodie, S.F.
69	Pat Leahy, NYJ	500	Joe Ferguson, Buf
52	John Smith. N.E.	500	Jim Kelly, Buf
47	Adam Vinatieri, N.E.		PASSING COMPLETIONS
42	George Blanda, Chi/Oak	624	Dan Marino Mia
	PAT ATTEMPTS	321	Tom Brady N.E.
74	Pat Leahy, NYJ	315	Drew Bledsoe N.E./Buf
56	John Smith, N.E.	300	Jim Kelly Buf
47	Adam Vinatieri, N.E.	275	John Brodie S.F.
44	Uwe Von Schamann, Mia		PASSING YARDS
43	George Blanda, Chi/Oak	7537	Dan Marino, Mia
43	Garo Yepremian, Det/Mia	3753	Tom Brady, N.E.
MOST		3752	Jim Kelly, Buf
46	Pat Leahy, NYJ	3667	Joe Ferguson, Buf
35	Steve Christie, T.B./Buf	3622	Drew Bledsoe, N.E./Buf
35	Josh Scobee, Jax	MOST	PASSING TOUCHDOWNS
31	Rob Bironas, Ten	54	Dan Marino, Mia
27	Olindo Mare, Mia/N.O./Sea/Car	32	Tom Brady, N.E.
MOST	FG ATTS	31	Joe Ferguson, Buf
62	Pat Leahy, NYJ	28	Jim Kelly, Buf
45	Josh Scobee, Jax	25	Drew Bledsoe, N.E./Buf
44	Steve Christie, T.B./Buf		PASSES INTERCEPTED
38	Rob Bironas, Ten	29	John Brodie, S.F.
34	Garo Yepremian, Det/Mia	27	Bart Starr, G.B.
	CONSECUTIVE FGS	24	Y.A. Tittle, S.F./NYG
18	Tony Franklin, Phi/N.E.	24	Steve Grogan, N.E.
15	Adam Vinatieri*, N.E.	22	Bill Wade, L.A. Rams/Chi
13	Nate Kaeding*, S.D.		300+ GAMES
13	Olindo Mare, Mia	7	Dan Marino, Mia
12	John Smith, N.E.	5	Warren Moon, Hou/Sea
12	Rob Bironas, Ten	5	Tom Brady, N.E.
	50+ FGS	4	Bill Wade, L.A. Rams/Chi
5	Rob Bironas, Ten	4	Blake Bortes, Jax
5	Josh Scobee, Jax	4	Ben Roethlisberger, Pit
4	Jason Hanson, Det	3	Joe Namath, NYJ
2	John Carney, S.D./N.O.	3	Brian Sipe, Cle
2	Steve Christie, T.B./Buf	3	Brett Favre, G.B.
2	Sebastian Janikowski, Oak	3	Brian Hoyer, Hou/Chi/S.F.
2	Nate Kaeding, S.D.	3 MOST	Carson Palmer Cin/Ari
2	Chip Lohmiller, Was		RECEPTIONS
2	Jim Martin, Det/Bal/Was	128	Andre Reed, Buf
2	Nick Novak, Hou	125 79	Andre Johnson, Hou
2	Pete Stoyanovich, Mia/K.C.	79	Al Toon, NYJ
	RUSHING ATTEMPTS	79 74	Stanley Morgan, N.E.
345	Curtis Martin, N.E./NYJ		Irving Fryar, N.E./Mia/Phi/Was
304	Thurman Thomas, Buf		RECEPTION YARDS
271	Maurice Jones-Drew, Jax	1718 1621	Andre Johnson Hou
251	Jim Taylor, G.B./N.O.		Andre Johnson, Hou
250 MOST	O.J. Simpson, Buf	1615 1094	Stanley Morgan, N.E.
	RUSHING YARDS	1094	Billy Wilson, S.F.
1645		10/2	Tony Martin, Atl/Mia/S.D.
1428	Maurice Jones-Drew, Jax		

1251

1230

Fred Taylor, Jax Thurman Thomas, Buf

OPPONENTS CAREER BEST



MOST	TOUCHDOWN RECEPTIONS	MOST F	
16	Andre Reed, Buf	106	Chris Mohr, Buf/Atl
13	Stanley Morgan, N.E.	83	John Kidd, Buf/S.D./Mia/NYJ
11	Nat Moore, Mia	81	Tommy Davis, S.F.
10	Andre Johnson, Hou	78	Rich Camarillo, N.E./Ari/Hou
8	Wesley Walker, NYJ	78	Reggie Roby, Mia/Was/S.F.
8	Billy Wilson, S.F.	78	Brett Kern, Ten/Den
8	Billy Howton, G.B./Dal	MOST F	PUNT YARDS
8	Howard Cassady, Det	4278	Chris Mohr, Buf/Atl
8	Tony Martin, Atl/Mia/S.D.	3603	Tomy Davis, S.F.
8	Bill McColl, Chi	3574	John Kidd, Buf/S.D./Mia/NYJ
MOST	100+ GAMES	3521	Shane Lechler, Oak/Hou
8	Stanley Morgan, N.E.	3497	Brett Kern, Ten/Den
6	Andre Johnson, Hou	HIGHES	T AVERAGE (MIN. 25 ATT.)
5	Tony Martin, Atl/Mia/S.D.	48.2	Shane Lechler, Oak/Hou
4	Harlon Hill, Chi	47.6	Kevin Huber, Cin
4	Jimmy Smith, Jax	46.5	Boyd Dowler, G.B.
MOST	INTERCEPTIONS	46.5	Yale Lary, Det
11	Bobby Dillon, G.B.	45.8	Brian Moorman, Buf
10	Jack Christiansen, Det	MOSTT	TOUCHBACKS
9	Dick LeBeau, Det	12	Chris Mohr, Buf
8	Michael Haynes, N.E./Oak	11	Rich Camarillo, N.E./Ari/Hou
MOST	INTERCEPTION YARDS	9	Yale Lary, Det
181	Bobby Dillon, G.B.	9	Lee Johnson, Cin/Cle/N.E./Ten
172	Herb Adderley, G.B.	8	Tom Tupa, Cle/N.E./NYJ/T.B.
140	Michael Haynes, N.E./Oak	8	Craig Hentrich, G.B./Ten
139	Hank Gremminger, G.B.	MOSTI	NSIDE 20
137	Glenn Blackwood, Mia	28	Shane Lechler, Oak/Hou
MOST	TOUCHDOWNS	27	Rich Camarillo, N.E./Ari/Hou
2	Kevin Burnett, Dal/S.D.	26	John Kidd, Buf/S.D./Mia/NYJ
2	Henry Jones, Buf	26	Chris Mohr, Buf/Atl
2	Ty Law, N.E.	25	Brett Kern, Ten/Den
2	Otis Smith, N.E./NYJ		



RECORDS

100-	YARD	RUSHING	GAMES	(194)
No-Yds	Date	Player	No-Yds	Date

		100-Y	ARD R	JSHING G <i>i</i>	AMES	(194)		
Date	Player	No-Yds	Date	Player	No-Yds	Date	Player	No-Yds
1/3/21	Taylor vs. Jax.	30-253	9/30/73	Mitchell vs. NO	22-133	12/26/70*	Bulaich vs. Cin.	25-116
10/15/00	James at Sea.	38-219	12/9/97	Faulk at NYJ	23-133	9/17/89	Dickerson at LA Rams	21-116
11/21/04	James at Chi.	23-204	10/28/18	Mack at Oak.	25-132	11/16/97	Faulk vs. GB	17-116
9/19/71	Bulaich vs. NYJ	22-198	10/6/19	Mack at KC	29-132	10/14/01	James vs. Oak.	26-116
2/27/87	Dickerson vs. TB	33-196	11/19/89	Dickerson vs. NYJ	31-131	11/17/19	Williams vs. Jax	13-116
9/25/55	Ameche vs. Chi.	15-194	11/12/00	James vs. NYJ	31-131	9/26/76	Mitchell at Dal.	27-115
11/29/98	Faulk at Balt.	17-192	12/6/81	Dickey vs. Dal.	15-130	9/20/81	Dickey at Den.	12-115
10/28/56	Moore vs. GB	13-185	12/5/99	James at Mia.	23-130	12/20/87	Dickerson at SD	23-115
11/30/75	Mitchell vs. KC	26-178	12/10/17	Gore at Buf.	36-130	12/13/98	Faulk vs. Cin.	26-115
10/1/95	Faulk vs. St.L Rams	-	12/4/94	Faulk at Sea.	27-129	11/30/58	Moore vs. SF	8-114
12/16/01	Rhodes vs. Atl.	29-177	12/19/10	Brown vs. Jax.	14-129	9/18/77	Mitchell at Sea.	32-114
9/8/19	Mack at LAC	25-174	12/24/00	James vs. Minn.	26-128	9/30/84	McMillan vs. Buf.	16-114
9/22/85	Wonsley vs. Det.	27-170	9/18/05	James vs. Jax.	27-128	11/10/02	Mungro at Phil.	28-114
12/28/03	James at Hou.	27-171	10/17/10	Addai at Was.	17-128	10/10/93	Potts vs. Dal.	18-113
11/26/06	Addai vs. Phil.	24-171	9/13/98	Faulk at NE	29-127	2/4/07*	Rhodes vs. Chi.	21-113
10/23/88	Dickerson at SD	30-169	11/16/03	James vs. NYJ	36-127	10/22/72	McCauley at NYJ	26-112
12/4/88	Dickerson at Mia.	31-169	11/8/64	Lorick at Chi.	14-126	11/9/75	Mitchell at Buf.	27-112
12/18/88	Dickerson vs. Buf.	36-166	10/29/78	Washington at Mia		10/6/85	McMillan vs. Buf.	20-112
12/21/86	Bentley at Raid.	25-162	10/27/85	McMillan vs. GB	24-126	9/12/99	James vs. Buf.	26-112
11/25/56	Ameche vs. LA Rams	20-162	12/23/01	Rhodes vs. NYJ	17-126	12/17/00	James at Mia.	32-112
12/18/11	Brown vs. Ten.	16-161	12/14/03	James vs. Atl.	20-126	11/4/07	Addai vs. N.E.	26-112
								29-111
10/11/87	Banks vs. NYJ	25-159	10/21/18	Mack vs. Buf	19-126	11/7/77	Mitchell vs. Was.	
10/31/88	Dickerson vs. Den.	21-159	9/25/88	Dickerson vs. Mia.	30-125	10/17/99	James at NYJ	26-111
10/20/74	Mitchell at NYJ	40-156	1/11/04*	James at KC	26-125	12/11/00	James vs. Buf.	27-111
11/15/87	Dickerson at Mia.	30-154	9/3/00	James at KC	28-124	9/23/01	James vs. Buf.	23-111
10/1/55	Ameche vs. Det.	21-153	10/22/00	James vs. NE	20-124	9/25/66	Lorick vs. SF	18-110
11/21/99	James at Phil.	22-152	9/19/04	James at Ten.	21-124	11/19/67	Matte vs. Det.	17-110
10/22/89	Dickerson at Cin.	31-152	11/28/05	James vs. Pit.	29-124	12/18/83	Dickey vs. Hou.	23-110
11/17/74	Mitchell at Atl.	33-151	12/4/83	Dickey vs. NYJ	18-123	12/30/90	Dickerson at Mia.	20-110
12/13/20	Taylor at LV	20-150	11/8/04	James vs. Minn.	26-123	10/30/94	Faulk vs. NYJ	24-110
1/5/19*	Mack at Hou.	24-148	11/13/54	Taseff vs. GB@M	15-122	11/9/97	Faulk vs. Cin.	18-110
12/31/95*	Crockett at SD	13-147	11/26/61	Moore at Was.	6-122	9/30/73	McCauley vs. NO	20-109
9/6/81	McMillan at NE	16-146	11/13/05	James vs. Hou.	26-122	10/30/83	McMillan at Phil.	19-109
11/1/87	Bentley at NYJ	29-145	1/6/07*	Addai vs. KC	25-122	9/4/88	Dickerson vs. Hou.	24-109
11/25/90	Dickerson at Cin.	22-143	9/16/84	Dickey vs. St.L Cards.	23-121	11/17/99	James vs. KC	20-109
9/4/94	Faulk at Hou.	23-143	10/7/07	Keith vs. TB	28-121	11/17/19	Mack vs. Jax	14-109
10/21/01	James vs. NE	30-143	11/11/56	Moore at Cle.	11-120	11/11/56	Ameche at Cle.	18-108
10/17/05	James vs. St.L Rams	23-143	11/22/59	Ameche vs. SF	25-120	10/17/71	Bulaich at NYG	15-108
11/16/58	Ameche at Chi.	26-142	12/15/63	Matte vs. LA Rams	13-120	12/15/85	McMillan at TB	13-108
12/16/73	Mitchell vs. NE	34-142	9/14/03	James vs. Ten.	30-120	11/14/99	James at NYG	16-108
		17-142		Mitchell at NYG				
10/9/77	Mitchell vs. Mia.		12/7/75		23-119	11/23/03	James at Buf.	28-108
9/9/04	James at NE	30-142	12/30/18	Mack at Ten.	25-119	9/25/05	James vs. Cle.	27-108
1/6/02	Rhodes vs. Den.	31-141	10/16/60	Moore vs. LA Rams		10/12/75	Mitchell vs. Buf.	19-107
10/29/00	James vs. Det.	31-139	10/2/88	Dickerson at NE	29-118	12/17/89	Dickerson vs. Mia.	21-107
10/23/05	James at Hou.	21-139	9/19/99	James at NE	32-118	12/30/00*	James at Mia.	21-107
12/16/18	Mack vs. Dal.	27-139	11/26/00	James vs. Mia.	26-118	12/4/05	James vs. Ten.	28-107
11/8/87	Dickerson vs. SD	35-138	9/6/07	Addai vs. NO	23-118	9/17/61	Perry vs. LA Rams	18-106
9/15/02	James vs. Mia.	30-138	11/7/53	Huzvar at Det.	19-117	11/23/75	Mitchell at Mia.	26-106
12/10/89	Dickerson vs. Cle.	26-137	10/29/55	Ameche vs. GB	22-117	9/19/76	Mitchell vs. Cin.	27-106
11/22/53	Taliaferro vs. LA Rams	16-136	11/2/69	Matte vs. Was.	21-117	11/4/79	Washington vs. Cin.	22-106
10/19/58	Moore at Det.	12-136	11/22/87	Dickerson at NE	27-117	9/10/89	Dickerson vs. SF	19-106
11/1/76	Mitchell vs. Hou.	28-136	9/19/88	Dickerson at Cle.	22-117	11/17/02	James vs. Dal.	24-106
11/29/87	Dickerson vs. Hou.		12/16/90	Dickerson at NYJ	28-117	10/16/16	Gore at Hou.	22-106
10/10/04	James vs. Oak.	32-136	12/1/91	Dickerson vs. Cle.	16-117	11/5/61	Perry vs. GB	21-105
9/30/07	Addai vs. Den.	19-136	10/31/99	James vs. Dal.	27-117	11/25/04	James at Det.	23-105
9/9/01	James at NYJ	28-135	1/12/69*	Matte vs NYJ	11-116	12/5/04	James vs. Ten.	18-105
-, 0, 0 .	2200 000	_0 .00	., , 00				2200 10. 10	.0 .00



Date	Player	No-Yds
10/9/05	James at SF	21-105
11/16/08	Addai vs. Hou.	22-105
12/16/12	Ballard at Hou.	18-105
12/9/73	Mitchell vs. Mia.	35-104
9/11/94	Faulk at TB	18-104
11/25/01	Rhodes vs. SF	27-104
10/26/03	James vs. Hou.	23-104
12/12/04	James at Hou.	28-104
11/7/05	James at NE	34-104
11/21/19	Williams at Hou.	26-104
10/18/98	Faulk at SF	17-103
12/26/99	James at Cle.	28-103
11/23/80	Dickey at NE	16-102
12/21/97	Faulk at Minn.	23-102
10/25/01	James at KC	27-102
12/5/96	Faulk vs. Phil.	16-101
12/12/99	James vs. NE	20-101
12/18/16	Gore at Minn.	26-101
9/20/20	Taylor vs. Minn.	26-101
11/12/61	Perry at Minn.	19-100
10/6/85	Bentley vs. Buf.	17-100
1/2/94	Potts vs. Buf.	14-100
11/4/01	Rhodes at Buf.	24-100
12/24/06	Addai at Hou.	15-100
10/28/07	Addai at Car.	23-100
12/31/17	Gore vs. Hou.	24-100

^{*}Postseason Game

LEADERS: Edgerrin James, 51; Eric Dickerson, 24; Lydell Mitchell, 16; Marshall Faulk, 14; Joseph Addai, 9; Marlon Mack, 8; Alan Ameche, 7; Curtis Dickey, 6; Randy McMillan, 6; Lenny Moore, 6; Dominic Rhodes, 6; Frank Gore, 4; Tom Matte, 4; Albert Bentley, 3; Norm Bulaich, 3; Doe Perry, 3; Jonathan Taylor, 3; Donald Brown, 2; Tony Lorick, 2; Don McCauley, 2; Roosevelt Potts, 2; Joe Washington, 2; Jonathan Williams, 2; Vick Ballard, 1; Chuck Banks, 1; Zack Crockett, 1; John Huzvar, 1; Kenton Keith, 1; James Mungro, 1; George Taliaferro, 1; Carl Taseff, 1; George Wonsley, 1.

AGAINST OPPONENT: Jets, 16; Bills, 14; Dolphins, 14; Patriots, 13; Texans, 12; Titans, 11; Rams, 8; Bengals, 7; Browns, 7; Chiefs, 7; Lions, 7; 49ers, 7; Cowboys, 6; Packers, 6; Vikings, 6; Bears, 5; Chargers, 5; Eagles, 5; Jaguars, 5; Raiders, 5; Broncos, 4; Buccaneers, 4; Washington, 4; Falcons, 3; Giants, 3; Seahawks, 3; Cardinals, 1; Panthers, 1; Ravens, 1; Steelers, 1.

TWO 100-YARD RUSHERS: Moore (120), Ameche (108) at Cle. 11/11/56; Mitchell (133), McCauley (109) vs. NO 9/30/73; McMillan (112), Bentley (100) vs. Buf. 10/6/85; Williams (116), Mack (109) vs. Jax. 11/17/19: Total: 4



Date			300	YARD PAS	SING GA	MES	(172)	
9,39,18 484 Luck vs. Hou. 462-464-40 10/4/09 353 Manning vs. Sea. 31.41.553-2-1 1/4/14 443 Luck vs. KC 29.45-443-43 11/10/13 353 Luck vs. Sti. 29.47-353-1-3 9/25/00 440 Manning vs. Jax. 23.63-440-40 10/23/16 353 Luck vs. Sti. 29.47-353-1-3 1/4/12 433 Luck vs. Mia. 30.48-433-2-0 12/3/06 351 Manning at Lea 27-39-353-3-0 11/4/12 433 Luck vs. Mia. 30.48-433-2-0 12/3/06 351 Manning at Lea 27-39-353-3-0 12/5/04 42 Manning vs. Ene. 25.34-25-2 12/3/06 351 Manning at Lea 28-35-1-2 1/3/07 401 Manning vs. Ene. 25.34-25-2 12/21/97 349 Manning vs. Mia. 30.48-433-2-0 12/3/06 351 Manning vs. Mia. 30.48-433-2-0 12/3/06 351 Manning at Sti. 28-36-34-1-1 11/3/07 402 Manning vs. Sti. 23-24-421-42 12/19/70 348 Manning vs. Mia. 30.48-433-2-1 12/19/70 349 Manning vs. Sti. 23-24-421-42 12/19/70 349 Manning vs. Sti. 23-24-401-2-1 11/9/03 347 Manning vs. Dt. 29-40-348-2-1 19/17/67 401 Manning vs. NVJ 27-35-4011-0 11/9/3 347 Manning at Jax. 28-45-347-2-2 11/21/10 396 Manning vs. Hou. 26-38-400-3-0 10/29/06 345 Manning at Lea 28-45-347-2-2 11/21/10 396 Manning vs. Cle. 23-41-339-2-1 10/19/14 344 Luck vs. Gin. 17-22-344-3-0 11/16/68 342 Luck vs. Fin. 29-41-339-1 10/19/14 344 Luck vs. Gin. 17-22-344-3-0 11/16/68 360 Manning at NE 38-52-396-43 11/25/18 331 Luck vs. Mia. 30-37-343-3-2 11/25/18 391 Luck vs. Fin. 29-41-339-4-1 11/25/18 343 Luck vs. Gin. 27-42-344-2-0 11/26/04 393 Manning vs. Ge 29-40-339-4-1 10/16/68 360 Manning at NE 34-47-338-1-1 11/25/18 343 Luck vs. Gin. 27-42-344-3-0 11/26/04 393 Manning vs. Ge 29-45-3391-4-3 11/26/06 396 Manning at NE 34-47-338-4-1 11/26/09 370 Manning at Me. 29-45-3391-4-3 11/26/09 370 Manning at Me. 29-45-3391-4-3 11/26/09 370 Manning at Me. 29-45-3391-4-3 11/26/09 370 Manning at Me. 29-45-3391-4-3 11/26/09 370 Manning at Me. 29-45-3391-4-3 11/26/09 370 Manning at Me. 29-45-3391-4-3 11/26/09 370 Manning at Me. 29-45-3391-4-3 11/26/09 370 Manning at Me. 29-45-3391-4-3 11/26/09 370 Manning at Me. 29-45-3391-4-3 11/26/09 370 Manning at Me. 29-45-3391-4-3 11/26/09 370 Manning at Me. 29-45-3391-4-3 11/26/09	Date					0		C-A-YDS-TD-IN
1,9/105 *488	10/31/04	472	Manning at KC	25-44-472-5-1	10/1/67	353	Unitas vs. SF	22-37-353-2-0
1/4/14	9/30/18	464	Luck vs. Hou.	40-62-464-4-0	10/4/09	353	Manning vs. Sea.	31-41-353-2-1
9/25/00 440 Manning vs. Jax	1/9/05	*458	Manning vs. Den.	27-33-458-4-1	12/4/11	353	Orlovsky at NE	30-37-353-2-1
9/12/10 433 Luck vs. Mia. 40-57-433-40 10/3/10 352 Manning at Jax. 33-46-352-21 12/5/04 425 Manning vs. Enr. 25-33-425-32 12/28/58 349 Unitas at NY6 26-40-349-1-1 12/5/04 425 Manning vs. Enr. 25-33-425-32 12/28/58 349 Unitas at NY6 26-40-349-1-1 1/13/07 *402 Manning at SD 29-44-04-2-1 1/12/19/70 348 Morrall vs. NY1 33-33-434-4-1 1/13/07 *402 Manning vs. Enr. 25-33-425-32 12/28/58 349 Unitas at NY6 26-40-349-1-1 1/13/07 *402 Manning vs. SD 33-48-402-3-2 9/22/91 348 George vs. Det. 29-40-349-1-1 1/13/07 *402 Manning vs. NU1 27-38-401-1-0 11/13/08 347 Manning us. Det. 27-38-401-1-0 11/13/08 347 Manning us. Det. 27-38-401-1-0 11/13/08 347 Manning us. SD 31-48-347-0-2 11/13/10 390 Manning vs. NU2 27-38-401-1-0 11/13/09 347 Manning us. SF 31-48-347-0-2 11/13/10 390 Unitas vs. Cle. 23-41-399-2-1 10/13/14 344 Luck vs. Cin. 27-43-43-2-1 11/13/10 396 Manning at NE 38-52-366-43 11/25/18 343 Luck vs. Cin. 27-43-333-4-1 11/25/18 343 Luck vs. Cin. 29-41-333-4-1 11/25/18 343 Luck vs. Cin. 29-41-333-4-1 11/25/18 340 Luck vs. Cin. 29-41-333-4-1 11/25/18 340 Luck vs. Cin. 29-41-333-4-1 11/16/97 340 Justes vs. Wis. 29-33-343-2-2 11/12/16/62 385 Unitas vs. Minn. 19-34-385-2-1 12/17/76 339 Unitas vs. Wis. NIJ 36-35-38-4-4 12/18/62 385 Unitas vs. Nimn. 19-34-385-2-1 12/17/76 339 Unitas vs. Wis. Det. 29-45-391-4-3 11/12/95 336 Manning at TB 34-47-385-2-1 12/17/76 339 Unitas vs. But. 29-33-33-4-1 12/16/63 380 Manning at Ait. 24-53-391-4-1 10/25/10 339 Manning at Ait. 24-53-391-4-1 10/25/10 339 Manning at Ait. 24-53-391-4-1 10/25/10 330 Manning vs. SD 2-24-53/39-4-1 10/25/10 330 Manning vs. SD 2-24-53/39-4-1 10/25/10 330 Manning vs. SD 2-24-53/39-4-1 10/25/10 330 Manning vs. SD 2-43-333-1-1 10/25/10 330 Manning vs. SD 2-24-53/39-4-1 10/25/10 330 Manning vs. SD 2-24-53/39-4-1 10/25/10 330 Manning vs. SD 2-24-53/39-4-1 10/25/10 330 Manning vs. SD 2-43-333-1-1 10/25/10 370 Manning vs. SD 2-43-333-1-1 10/25/10 370 Manning vs. SD 2-43-333-1-1 10/25/10 370 Manning vs. SD 2-43-33-31-1 10/25/10 370 Manning vs. Det. 29-43-33-1-1 11/25/10 370 Ma	1/4/14	*443	Luck vs. KC	29-45-443-4-3	11/10/13	353	Luck vs. Stl.	29-47-353-1-3
11/41/2	9/25/00	440	Manning vs. Jax.	23-36-440-4-0	10/23/16	353	Luck at Ten.	27-39-353-3-0
12/5/04 425	9/12/10	433	Manning at Hou.	40-57-433-3-0	10/3/10	352	Manning at Jax.	33-46-352-2-1
9/28/01 421 Manning vs. Buf. 23-29-421-42 1/21/07 *349 Manning vs. NE 27-47-349-1-1 1/13/07 *401 Manning vs. SD 348-402-2-1 1/21/07 348 George vs. Det. 29-40-348-2-1 9/17/67 401 Manning vs. ND 23-32-401-2-1 11/9/03 347 Manning vs. Buf. 28-45-347-2-2 9/17/66 401 Manning vs. ND 23-38-401-10 11/9/09 347 Manning vs. SF 31-48-347-2-0 9/17/66 400 Manning vs. Hou. 26-38-400-3-0 10/26/14 400 Luck at Ptt. 26-45-400-3-2 12/8/63 344 Unitas vs. Minn. 17-22-3443-0 10/26/14 400 Luck at Ptt. 26-45-400-3-2 12/8/63 344 Unitas vs. Minn. 17-22-3443-0 11/17/99 399 Luck at Hou. 27-41-399-2-1 11/8/66 342 Unitas vs. Was. 22-31-342-3-2 1/12/9/18 399 Manning at NE 38-23-96-3-3 11/26/66 342 Unitas vs. Was. 22-31-342-3-2 1/12/9/19 399 Luck at Det. 29-41-3393-4-1 17/25/18 344 Unitas vs. Was. 22-31-342-3-2 1/12/9/19 399 Luck at Det. 29-41-3394-1 17/12/17 340 Jones vs. NE 1930-3401-3-0 10/26/14 333 Luck vs. Ten 29-41-3394-1 17/16/97 340 Justin vs. Ge. 24-33-340-1-0 10/26/03 386 Manning at NE 38-23-39-4-1 12/17/67 330 Justin vs. Ge. 24-30-3401-10 10/26/03 386 Unitas vs. Minn. 19-34-385-4-1 12/17/67 330 Justin vs. Ge. 24-30-3340-1-0 10/26/03 386 Unitas vs. Minn. 19-34-385-4-0 12/26/07 339 Manning at NE 38-23-39-4-1 12/27/99 379 Manning vs. Det. 21-43-383-4-1 11/29/92 377 Trudeau vs. Buf. 26-41-337-0-1 19/27/09 379 Manning vs. Det. 22-26-377-5-0 10/26/03 344 Manning vs. NE 22-34-335-1-1 1/16/67 370 Unitas vs. NVJ 26-39-377-3-0 11/18/12 334 Luck vs. Det. 22-34-3370-4 11/18/12 334 Luck vs. Det. 22-34-3370-4 11/18/12 334 Luck vs. Det. 22-34-3370-4 11/18/12 334 Luck vs. Det. 22-34-3370-4 11/18/12 334 Luck vs. Det. 22-34-3370-4 11/18/12 334 Luck vs. Det. 22-34-3370-4 11/18/12 334 Luck vs. Det. 22-34-3370-4 11/18/12 334 Luck vs. Det. 22-34-3370-4 11/18/12 334 Luck vs. Det. 22-34-3370-4 11/18/12 334 Luck vs. SD 22-34-333-1-1 11/18/12 334 Luck vs. SD 22-34-333-1-1 11/18/12 334 Luck vs. SD 22-34-333-1-1 11/18/12 334 Luck vs. SD 22-34-333-1-1 11/18/12 334 Luck vs. SD 22-34-333-1-1 11/18/12 334 Luck vs. SD 22-34-333-1-1 11/18/12 334 Luck vs. SD 22-34-333	11/4/12	433	Luck vs. Mia.	30-48-433-2-0	12/3/06	351	Manning at Ten.	21-28-351-1-2
1/13/07	12/5/04	425	Manning vs. Ten.	25-33-425-3-2	12/28/58	*349	Unitas at NYG	26-40-349-1-1
173/07 402 Manning vs. SD 33-48-402-32 972/91 348 George vs. Det. 29-40-348-2-1 9/17/67 401 Unitas vs. Atl. 23-32-401-2-1 11/9/03 347 Manning at Jax. 28-45-347-2-2 11/16/03 401 Manning vs. NVJ. 27-36-4011-10 11/17/09 347 Manning at Den. 32-39-345-3-0 10/26/14 401 Luck at Ptt. 26-54-540-3-2 12/8/63 344 Unitas vs. Minn. 27-41-399-2-1 10/19/14 344 Luck vs. Cin. 27-42-344-2-0 11/17/99 397 Unitas vs. Cle. 23-41-397-4-3 11/6/66 342 Unitas vs. Was. 22-31-342-3-2 11/27/16 309 Manning at NE 38-29-398-4-3 11/25/16 343 Luck vs. Mina. 37-343-3-2 39/26/14 393 Luck at Det. 29-41-339-4-1 12/18/67 340 Jones vs. NE 19-30-340-3-0 12/27/12 391 Luck at Det. 29-41-339-4-1 12/18/67 340 Jones vs. NE 19-30-340-3-0 12/16/62 385 Unitas vs. Minn. 19-43-385-4-2 12/17/66 339 Unitas at SF 20-30-339-4-1 12/16/62 383 Manning at TB 34-47-385-2-1 12/17/66 339 Unitas at SF 20-30-339-4-1 12/16/60 383 Manning at TB 34-47-385-4-0 12/26/04 383 Manning at NF 31-47-385-4-0 12/26/09 385 Manning at NF 29-43-383-4-1 12/26/09 385 Manning at Aria 24-35-394-4-1 10/27/09 379 Manning at Aria 24-35-394-4 11/29/92 337 Trudeau vs. Buf. 26-43-336-1-2 12/26/09 383 Manning vs. Det. 26-43-387-3-0 11/18/12 334 Luck at NE 27-50-334-2-3 11/16/67 370 Unitas vs. Det. 17-24-376-2-1 10/27/10 335 Manning at NF 23-34-333-1-1 11/16/67 370 Unitas vs. Det. 17-24-376-2-1 10/27/10 335 Manning at NF 23-34-333-1-1 11/16/67 370 Unitas vs. NF 26-43-376-2-0 10/25/15 331 Luck at NE 29-43-333-3 11/16/67 370 Unitas vs. NF 26-43-376-2-1 10/27/10 335 Manning at NF 23-34-333-1 11/16/67 370 Unitas vs. NF 26-43-376-2-1 17/29/93 370 Unitas vs. NF 26-43-336-1-2 11/26/09 370 Unitas vs. NF 26-43-376-2-1 11/26/09 370 Unitas vs. NF 26-43-376-2-1 11/26/09 370 Unitas vs. N	9/23/01	421	Manning vs. Buf.	23-29-421-4-2	1/21/07	*349	Manning vs.NE	27-47-349-1-1
9/17/67 401 Unitas vs. Atl. 23-32-401-2-1 11/9/03 347 Manning at Jax. 28-45-347-2-2 11/16/03 401 Manning vs. NYJ 27-36-401-1-0 11/17/09 347 Manning vs. SF 31-48-347-0-0 10/26/14 400 Luck at Pit. 26-48-400-3-2 12/8/63 344 Unitas vs. Minn. 17-22-3443-3 11/2/9/18 399 Luck at Hou. 27-41-399-2-1 10/19/14 344 Luck vs. Cin. 27-42-3442-0 11/17/59 397 Unitas vs. Cle. 27-41-399-2-1 10/19/14 344 Luck vs. Cin. 27-42-3442-0 11/17/10 396 Manning at NE 38-52-396-4-3 11/5/16 342 Unitas vs. Was. 22-31-342-3-2 11/2/1/10 396 Luck vs. Ten 29-41-338-4-1 10/22/06 342 Manning vs. Was. 23-35-342-4-0 9/28/14 393 Luck vs. Ten 29-41-393-4-1 11/2/16/97 340 Jones vs. NE 19-30-340-3-0 11/2/2/12 391 Luck at Det. 24-54-391-4-3 11/16/97 340 Jones vs. NE 19-30-340-3-0 11/2/16/62 385 Unitas vs. Minn. 19-34-385-4-2 12/2/00 399 Manning at NE 34-47-386-2-1 12/15/74 385 Jones vs. NYJ 36-53-385-4-4 11/29/92 337 Trudeau vs. Buf. 26-43-339-4-1 12/2/6/04 383 Manning vs. SD 27-44-380-2-1 12/2/6/04 383 Manning vs. SD 27-44-380-2-1 12/2/6/04 377 Manning vs. Den. 22-26-377-5-0 10/8/00 334 Manning vs. NYJ 26-39-377-3-0 11/17/063 376 Unitas vs. Det. 37-53-36-3-1 11/17/063 376 Unitas vs. Net. Det. 37-44-376-2-1 12/72/10 377 Manning vs. NYJ 26-35-376-3-1 11/17/16/3 376 George at Was. 37-59-376-3-1 11/17/16/9 370 Unitas vs. NyJ 26-35-376-3-1 11/17/16/9 370 Unitas vs. NyJ 26-35-376-3-1 11/17/16/9 370 Unitas vs. NyJ 26-35-376-3-1 11/17/16/9 370 Unitas vs. NyJ 26-35-370-1 10/26/16 331 Luck vs. ND 23-43-331-1 11/12/67 370 Unitas vs. NyJ 26-35-370-1 10/26/16 331 Luck vs. ND 23-43-331-1 11/12/67 370 Unitas vs. NyJ 26-35-370-1 11/12/67 330 Manning vs. Ny 26-35-370-1 11/12/67 330 Manning vs. NP 26-35-370-1 11/12/67 330 Manning vs. NP 26-35-370-1 11/12/67 330 Manning vs. NP 26-35-370-1 11/12/67 330 Manning vs. NP 36-3331-1 11/12/67 330 Manning vs.	9/26/99	404	Manning at SD	29-54-404-2-1	12/19/70	348	Morrall vs. NYJ	18-33-348-4-1
11/16/03 401 Manning vs. NYJ 27.36-401-10 11/1/09 347 Manning vs. SF 31-48-347-0-0 10/26/14 400 Luck at Hou. 27-41-399-2-1 10/29/36 344 Unitas vs. Minn. 17-22-344-3-0 11/2/9/18 399 Luck at Hou. 27-41-399-2-1 10/19/14 344 Luck vs. Cin. 27-42-344-3-0 11/16/96 397 Unitas vs. Cin. 23-41-397-4-3 11/6/66 342 Unitas vs. Was. 23-33-345-3-2 11/21/10 396 Manning at NE 38-52-396-4-3 11/25/18 343 Luck vs. Min. 30-37-343-3-2 10/21/10 396 Manning at NE 38-52-396-4-3 11/25/18 343 Luck vs. Min. 30-37-343-3-2 10/27/10 342 Manning vs. Was. 25-35-342-4-0 10/27/10 349 Luck at Det. 24-54-391-4-3 11/16/97 340 Justin vs. GB 24-30-3401-0 12/17/66 385 Unitas vs. Minn. 19-34-385-4-2 12/21/766 339 Unitas vs. Minn. 19-34-385-4-2 12/23/00 339 Manning at NYJ 27-51-339-2-2 12/15/74 385 Luck vs. Det. 14-7385-4-0 11/26/99 337 Trudeau vs. Buf. 24-31-330-4-1 12/18/05 386 Luck vs. Det. 14-7385-4-0 12/18/05 386 Manning vs. Det. 24-35-37-5-0 10/27/10 336 Manning vs. Det. 24-36-377-5-0 10/27/10 337 Manning vs. Det. 24-36-377-5-0 10/27/10 334 Manning vs. Det. 24-36-377-5-0 10/27/10 334 Manning vs. Det. 24-36-377-5-0 10/25/15 333 Luck vs. NO 34-43-33-1-1 11/19/63 376 George at Was. 37-59-376-3-1 11/19/14 331 Luck vs. NO 34-43-33-1-1 11/26/70 370 Manning vs. Det. 27-43-36-2-1 10/25/15 333 Luck vs. NO 33-43-33-1-1 11/26/70 370 Manning vs. Det. 27-43-36-2-1 10/25/15 333 Luck vs. NO 33-43-33-1-1 11/26/70 370 Manning vs. Det. 27-43-36-2-1 10/25/15 333 Luck vs. NO 33-43-33-1-1 11/26/70 370 Manning vs. Det. 27-43-36-2-1 10/25/15 333 Luck vs. NO 33-43-33-1-1 11/26/70 370 Manning vs. Det. 27-43-36-2-1 10/25/15 333 Luck vs. NO 33-43-33-1-1 11/26/70 370 Manning vs. Det. 27-43-36-2-1 11/26/70 370 Manning vs. Det. 27-43-36-2-1 11/26/70 37	1/13/07	*402	Manning vs. SD	33-48-402-3-2	9/22/91	348	George vs. Det.	29-40-348-2-1
9/17/06 400	9/17/67	401	Unitas vs. Atl.	23-32-401-2-1	11/9/03	347	Manning at Jax.	28-45-347-2-2
10/26/14 400	11/16/03	401	Manning vs. NYJ	27-36-401-1-0	11/1/09	347	Manning vs. SF	31-48-347-0-0
12/9/18 399	9/17/06	400	Manning vs. Hou.	26-38-400-3-0	10/29/06	345	Manning at Den.	32-39-345-3-0
11/7/59 397 Unitas vs. Cle. 23-41-397-4-3 11/6/66 342 Unitas vs. Was. 22-31-342-3-2 11/27/10 396 Manning at NE 38-52-396-4-3 11/25/18 343 Luck vs. Mia. 30-37-343-3-2 9/26/04 393 Manning vs. GB 244-0393-5-0 10/22/206 342 Manning vs. GB 24-0393-5-0 10/22/206 342 Unitas vs. Cle. 29-41-393-4-1 12/18/77 340 Jones vs. NE 19-30-340-3-0 12/2/12 391 Luck at Det. 24-54-391-4-3 11/16/97 340 Justin vs. GB 24-30-340-1-0 12/6/603 386 Manning at TB 34-47-386-2-1 12/17/66 339 Unitas vs. Minn. 19-34-385-4-2 12/3/00 339 Manning at NB 20-39-3394-1 12/16/62 385 Unitas vs. Minn. 19-34-385-4-2 12/3/00 339 Manning at NB 20-39-3394-1 12/16/62 385 Luck vs. Det. 31-47-385-4-0 12/18/05 336 Manning vs. SD 27-44-383-2-1 12/26/04 383 Manning vs. SD 27-44-383-2-1 12/26/04 383 Manning vs. DD 27-44-383-2-1 12/26/04 377 Manning vs. DD 22-26-377-5-0 10/6/00 334 Manning vs. NE 22-34-335-1-1 1/24/10 *377 Manning vs. Det. 17-24-376-2-1 10/21/01 335 Manning vs. NE 22-34-335-1-1 1/21/06 376 Unitas vs. NYJ 26-43-376-2-1 10/25/15 333 Luck vs. NO 31-45-333-1-1 1/24/10 *376 Unitas vs. NYJ 26-43-376-2-1 10/25/15 333 Luck vs. NO 23-44-333-2-1 1/4/15 *376 Luck vs. Cin. 31-44-376-1-0 9/25/16 331 Luck vs. NO 24-37-331-1-1 10/18/20 371 Rivers vs. Cin. 29-44-371-3-1 11/15/92 330 George vs. NE 18-35-330-2-3 11/12/67 370 Unitas at Att. 17-20-370-4-0 11/29/94 330 George vs. NE 18-35-330-2-3 11/12/67 370 Luck at Den. 35-53-370-2-2 12/20/92 328 George vs. NE 18-35-330-2-3 11/12/67 370 Luck at Jax. 31-39-370-4-0 11/29/94 380 Manning vs. Det. 35-36-36-3-1 11/5/99 327 Manning vs. NE 24-437-331-1 11/29/05 36 Manning vs. SP 35-36-36-3-1 11/5/99 327 Manning vs. NE 24-37-331-1-1 11/30/14 370 Luck at Jax. 31-39-370-4-0 11/29/94 328 Manning at SD 34-56-328-6-6 11/29/94 388 Manning vs. SP 35-36-36-3-1 11/19/99 336 Manning vs. NE 24-37-331-1-1 11/29/95 36 Manning vs. Ne 35-36-36-3-1 11/19/99 370 Manning vs. Ne 35-36-36-3-1 11/19/99 370 Manning vs. Ne 35-36-36-3-1 11/19/99 370 Manning vs. Ne 35-36-36-3-1 11/19/99 370 Manning vs. Ne 35-36-36-3-1 11/19/99 370 Manning vs. Ne 35-36	10/26/14	400	Luck at Pit.	26-45-400-3-2	12/8/63	344	Unitas vs. Minn.	17-22-344-3-0
11/21/10 396 Manning at NE 38-52-396-4-3 11/25/18 343 Luck vs. Mia. 30-37-343-3-2 9/28/04 393 Luck vs. Ten 294-1393-4-1 10/22/06 342 Manning vs. Was. 25-35-342-4-0 12/2/12 391 Luck at Det. 24-54-391-4-3 11/16/97 340 Justin vs. GB 24-30-340-1-0 10/6/03 386 Manning at TB 34-47-3868-2-1 12/17/66 339 Unitas at SF 20-30-339-4-1 12/15/74 385 Jones vs. NYJ 36-53-385-4-4 11/29/92 337 Trudeau vs. Buf. 26-41-337-0-1 9/11/16 385 Jones vs. NYJ 36-53-385-4-4 11/29/92 337 Trudeau vs. Buf. 26-41-337-0-1 9/27/09 379 Manning at SD 27-44-383-2-1 12/20/98 335 Manning at SD 23-33-335-1-1 1/24/10 337 Manning at SD 26-45-337-3-0 11/18/15 334 Manning at SD 23-33-335-1-1 1/24/10 337 Manning at SD 26-43-337-3-0 11/18/16	12/9/18	399	Luck at Hou.	27-41-399-2-1	10/19/14	344	Luck vs. Cin.	27-42-344-2-0
9/28/04 393 Manning vs. GB 28-40-393-5-0 10/22/06 342 Manning vs. Was. 25-35-342-4-0 9/28/14 393 Luck vs. Ten 29-41-393-4-1 12/18/77 340 Jones vs. NE 19-30-340-3-0 12/18/77 340 Jones vs. NE 19-30-340-3-0 12/18/77 340 Jones vs. NE 19-30-340-3-0 12/18/76 340 Jones vs. NE 19-30-340-3-0 12/18/76 340 Jones vs. NE 19-30-340-3-0 12/18/76 340 Jones vs. NE 19-30-340-3-0 12/18/76 340 Jones vs. NE 19-30-340-3-0 12/18/76 340 Jones vs. NE 19-30-340-3-0 12/18/76 340 Jones vs. NE 19-30-340-3-0 12/18/76 340 Jones vs. NE 2-30-339-4-1 12/18/76 340 Jones vs. NE 19-30-339-4-1 12/18/76 340 Jones vs. NE 19-30-339-4-1 12/29/92 347 Trudeau vs. Buf. 26-41-337-0-1 12/29/92 347 Trudeau vs. Buf. 26-41-337-0-1 12/29/99 349 Manning vs. SD 26-45-336-1-2 12/28/04 343 Manning vs. SD 27-44-3483-2-1 12/29/99 345 Manning vs. NE 2-236-335-1-2 12/28/90 340 Manning vs. NE 2-236-335-1-2 12/28/90 340 Manning vs. NE 2-236-335-1-2 12/28/90 340 Manning vs. NE 2-236-335-1-2 12/28/90 340 Manning vs. NE 2-236-335-1-2 11/19/30 370 Junitas vs. Det. 17-24-376-2-1 10/87/00 340 Manning vs. NE 2-236-334-3-3 11/28/72 376 Luck vs. Cin. 29-44-371-3-1 11/28/70 370 Junitas vs. NVJ 26-45-376-2-0 10/25/15 333 Luck vs. NO 23-44-333-1-1 10/18/20 371 Rivers vs. Cin. 29-44-371-3-1 11/28/97 370 Junitas at Atl. 17-20-370-4-0 17/29/4 330 George vs. NE 18-35-330-2-3 11/12/29/3 370 Junitas vs. Mes 31-51-370-1-4 9/30/90 329 Trudeau at Phil. 19-40-329-3-1 9/21/14 370 Luck at Den. 35-53-370-2-2 12/20/92 328 George vs. Buf. 18-35-330-3 30-48-330-1-3 11/28/76 370 Junitas vs. Was. 19-27-370-5-1 11/3/02 327 Manning vs. NE 28-43-371-1 11/3/02 327 Manning vs. NE 28-43-370-3-1 11/3/02 370 Manning vs. NA 29-34-366-3-2 11/28/70 365 Manning vs. NA 34-63-65-3-2 11/28/70	11/1/59	397	Unitas vs. Cle.	23-41-397-4-3	11/6/66	342	Unitas vs. Was.	22-31-342-3-2
9/28/14 393 Luck at Det. 29-41-393-4-1 12/18/77 340 Jones vs. NE 19-30-340-3-0 12/2/12 391 Luck at Det. 24-54-391-4-3 11/16/97 340 Justin vs. GB 24-30-30-30-1-0 10/6/03 386 Manning at TB 34-47-386-2-1 12/17/66 339 Unitas at ST 20-30-339-4-1 12/16/62 385 Unitas vs. Minn. 19-34-385-4-2 12/3/00 339 Manning at NYJ 27-51-339-2-2 12/16/62 385 Unitas vs. Det. 31-47-385-4-0 12/18/05 336 Manning vs. Det. 26-45-336-1-2 12/26/04 383 Manning vs. Det. 27-44-383-2-1 12/20/98 335 Manning vs. Bu 22-34-335-1-1 19/27/09 379 Manning vs. Det. 22-26-377-5-0 10/8/00 334 Manning vs. Det. 22-34-333-1-1 11/4/10 *377 Manning vs. NPJ 26-53-376-2-0 10/8/00 334 Manning vs. Det. 27-50-334-2-3 11/17/93 376 Gritas vs. NPJ 26-53-36-2-0 10	11/21/10	396	Manning at NE	38-52-396-4-3	11/25/18	343	Luck vs. Mia.	30-37-343-3-2
12/2/12 391 Luck at Det. 24-54-391-4-3 11/16/97 340 Justin vs. GB 24-30-340-1-0 10/6/03 386 Manning at TB 34-47-386-2-1 12/17/66 339 Unitas at SF 20-30-339-4-1 12/15/74 385 Jones vs. NYJ 36-53-385-4-4 11/19/92 337 Trudeau vs. Buf. 26-41-337-0-1 12/26/04 383 Manning vs. DD 27-44-388-2-1 12/18/05 336 Manning vs. SD 26-45-336-1-2 19/27/09 379 Manning vs. DD 22-26-377-5-0 10/21/01 335 Manning vs. NE 22-39-335-1-1 1/24/10 *377 Manning vs. Den. 22-26-377-5-0 10/8/00 334 Manning at NE 31-54-334-1-0 1/17/9/33 376 Unitas vs. Det. 17-24-376-2-1 27/10 *333 Manning at NE 31-54-334-1-3 1/17/9/33 376 George at Was. 37-59-376-3-1 11/11/14 *331 Luck at NE 20-41-331-2-4 1/17/26/70 373 Initas vs. Was. 37-59-376-3-1 1/11/14<	9/26/04	393	Manning vs. GB	28-40-393-5-0	10/22/06	342	Manning vs. Was.	25-35-342-4-0
10/6/03 386 Manning at TB 34-47-386-2-1 12/16/66 339 Unitas at SF 20-30-339-41 12/16/62 385 Jones vs. NVJ 19-34-385-4-2 12/3/00 339 Manning at NVJ 27-51-339-2 12/15/74 385 Jones vs. NVJ 36-53-385-4-4 11/29/92 337 Trudeau vs. Buf. 26-45-336-1-2 12/26/04 383 Manning at Ari. 382-4-4 11/29/92 335 Manning vs. DD 26-45-336-1-2 12/26/04 387 Manning at Ari. 24-35-39-4-1 10/21/101 335 Manning at Sea. 23-39-335-1-1 1/4/04 *377 Manning vs. Den. 22-26-377-5-0 10/8/00 334 Lunk at NE 27-50-334-2-3 1/24/10 *376 Unitas vs. Det. 17-24-376-2-1 2/7/10 *333 Manning vs. NO 31-45-334-1-3 1/4/15 *376 Unitas vs. NYJ 26-45-376-2-0 10/25/15 333 Luck at NE 27-50-334-2-3 1/4/15 *376 Luck vs. Cin. 31-44-376-1-0 10/25/16 <	9/28/14	393	Luck vs. Ten	29-41-393-4-1	12/18/77	340	Jones vs. NE	19-30-340-3-0
12/16/62 385 Unitas vs. Minn. 19-34-385-4-2 12/3/00 339 Manning at NYJ 27-51-339-2-2 12/15/74 385 Jones vs. NYJ 36-53-385-4-4 11/29/92 337 Trudeau vs. Buf. 26-41-337-0-1 9/11/16 385 Luck vs. Det. 31-47-385-4-0 12/18/05 336 Manning vs. SD 26-45-336-1-2 12/26/04 383 Manning vs. SD 27-44-383-2-1 12/20/98 335 Manning vs. SD 26-45-336-1-1 14/04 377 Manning vs. Den. 22-26-377-5-0 10/8/00 334 Manning at NE 31-54-334-1-3 11/24/10 "377 Manning vs. Den. 22-26-377-5-0 10/8/00 334 Manning at NE 31-54-334-1-3 11/10/63 376 Unitas vs. Det. 17-24-376-2-1 2/7/10 "333 Luck vs. NO 31-45-333-1-1 19/24/72 376 Unitas vs. NYJ 26-45-376-2-0 10/25/15 333 Luck vs. NO 33-44-333-2-1 11/17/93 376 George at Was. 37-59-376-3-1 1/11/14 "331 Luck at NE 20-41-331-2-4 1/4/15 "376 Luck vs. Cin. 31-44-376-1-0 9/25/16 331 Luck vs. SD 24-37-331-1-1 10/18/20 371 Rivers vs. Cin. 29-44-371-3-1 11/15/92 330 George vs. NE 18-35-330-2-3 11/12/267 370 Unitas at Atl. 17-20-370-4-0 11/25/01 370 Manning vs. SF 31-51-370-1-4 9/30/90 329 Trudeau at Phil. 19-40-329-3-1 1/27/14 370 Luck at Den. 35-53-370-2-2 12/20/92 328 George vs. Pho. 25-41-328-1-1 1/30/14 370 Luck vs. Was. 19-27-370-5-1 11/30/2 377 Manning at Jax. 27-39-368-3-0 11/5/06 326 Manning at NE 34-328-2-6 10/9/14 370 Luck vs. Was. 19-27-370-5-1 11/15/09 327 Manning vs. NE 28-44-327-4-2 10/24/04 368 Manning at Jax. 27-39-368-3-0 11/5/06 326 Manning vs. NE 28-44-327-4-2 10/24/04 368 Manning at Jax. 27-39-368-3-0 11/5/06 326 Manning vs. NE 29-36-326-2-1 10/29/19 326 Manning at NE 20-36-326-2-1 10/29/19 365 Manning at Cin. 24-40-365-3-1 11/5/05 324 Unitas vs. GB@M 19-33-324-4-0 11/26/06 359 Trudeau at NyJ 27-57-359-1-4 11/26/60 324 Unitas vs. GB 20-29-324-4-1 11/26/60 359 Trudeau at NyJ 27-57-359-1-4 11/26/60 359 Unitas vs. Det. 22-40-357-2-3 10/9/16 322 Luck vs. Nig 23-36-322-2-1 11/26/60 359 Trudeau at NyJ 27-57-359-1-4 11/20/77 322 Luck vs. Cin. 29-46-3321-1-1 11/26/60 359 Trudeau at NyJ 27-57-359-1-4 11/20/77 321 Luck vs. Cin. 29-46-3321-1-1 11/26/60 359 Unitas vs. Det. 22-40-357-3-1 11/16/08 320 Mann	12/2/12	391	Luck at Det.	24-54-391-4-3	11/16/97	340	Justin vs. GB	24-30-340-1-0
12/15/74 385	10/6/03	386	Manning at TB	34-47-386-2-1	12/17/66	339	Unitas at SF	20-30-339-4-1
9/11/16 385 Luck vs. Det. 31-47-385-4-0 12/18/05 336 Manning vs. SD 26-45-336-1-2 12/26/04 383 Manning vs. SD 27-44-383-2-1 12/20/98 335 Manning at Sea 23-39-335-1-1 9/27/09 379 Manning at Ari. 24-35-379-4-1 10/21/01 335 Manning vs. NE 22-34-335-1-0 1/4/04 "377 Manning vs. Det. 22-26-377-5-0 10/8/00 334 Manning vs. NE 22-34-334-1-3 1/24/10 "377 Manning vs. NVJ 26-39-377-5-0 10/8/00 334 Manning vs. NE 27-50-334-2-3 11/10/63 376 Unitas vs. Det. 17-24-376-2-1 2/7/10 "333 Luck at NE 27-50-334-2-3 11/10/63 376 Unitas vs. Det. 17-24-376-2-1 2/7/10 "333 Luck vs. NO 31-45-333-1-1 9/24/72 376 Unitas vs. NVJ 26-45-376-2-0 10/25/15 331 Luck vs. NO 23-44-333-2-2 11/7/93 376 George at Was. 37-59-376-3-1 1/11/14 "331 Luck at NE 20-41-331-2-4 1/4/15 "376 Luck vs. Cin. 31-44-376-1-0 9/25/16 331 Luck vs. SD 24-37-331-1-1 10/18/20 371 Rivers vs. Cin. 29-44-371-3-1 11/15/92 330 George vs. NE 18-35-330-2-3 11/12/57 370 Unitas at Atl. 17-20-370-4-0 1/2/94 330 George vs. Buf. 30-48-330-1-0 11/25/01 370 Manning vs. SF 31-51-370-1-4 9/30/90 329 Trudeau at Phil. 19-40-329-3-1 1/3/04 370 Luck at Den. 35-53-370-2-2 12/20/92 328 George vs. Pho. 25-41-328-1-1 10/9/14 370 Luck at Hou. 25-44-370-3-1 11/13/02 327 Manning at SD 34-65-328-2-6 10/24/04 368 Manning at Jax. 27-39-368-3-0 11/5/06 326 Manning at NE 29-34-327-4-2 10/24/04 368 Manning at Jax. 27-39-368-3-0 11/5/06 326 Manning at NE 29-36-362-1 12/8/62 367 Unitas vs. Was. 25-36-367-4-1 12/8/13 365 Manning at Jax. 27-39-368-3-2 10/20/19 326 Brissett vs. Hou. 26-39-326-4-0 11/26/06 365 Manning at Jax. 29-34-364-3-0 10/31/65 324 Unitas vs. GB 20-29-324-4-1 11/26/06 359 Manning at Jax. 29-34-364-3-0 10/31/65 324 Unitas vs. GB 20-29-324-4-1 11/26/06 359 Trudeau at NYJ 27-57-359-1-4 11/26/06 324 Unitas vs. CB 23-322-2-0 11/26/06 357 Unitas vs. Det. 22-40-357-2-1 11/36/06 359 Unitas vs. Det. 22-40-357-2-1 11/36/06 359 Unitas vs. Det. 22-40-357-2-1 11/36/06 359 Unitas vs. Det. 22-40-357-3-1 11/16/08 320 Manning at NE 23-33-22-2-0 11/26/06 359 Unitas vs. Det. 22-40-357-3-1 11/26/06 359 Unitas v	12/16/62	385	Unitas vs. Minn.	19-34-385-4-2	12/3/00	339	Manning at NYJ	27-51-339-2-2
12/26/04 383 Manning vs. SD 27-44-383-2-1 12/20/98 335 Manning at Sea. 23-39-335-1-1 9/27/09 379 Manning at Ari. 24-35-379-4-1 10/21/01 335 Manning vs. NE 22-34-335-1-0 11/4/04 *377 Manning vs. Den. 22-26-377-5-0 10/8/00 334 Manning at NE 31-54-334-1-3 11/24/10 *377 Manning vs. NYJ 26-39-377-3-0 11/18/12 334 Luck at NE 27-50-334-2-3 11/10/63 376 Unitas vs. Det. 17-24-376-2-1 2/7/10 *333 Manning vs. NO 31-45-333-1-1 9/24/72 376 Unitas vs. NYJ 26-45-376-2-0 10/25/15 333 Luck vs. NO 23-44-333-3-2 11/7/93 376 George at Was. 37-59-376-3-1 1/11/14 *331 Luck at NE 20-41-331-2-4 1/4/15 *376 Luck vs. Cin. 31-44-376-1-0 9/25/16 331 Luck vs. SD 24-37-331-1-1 10/18/20 371 Rivers vs. Cin. 29-44-371-3-1 11/15/92 330 George vs. NE 18-35-330-2-3 11/12/67 370 Unitas at Ard. 17-20-370-4-0 17/294 330 George vs. Buf. 30-48-330-1-0 17/25/10 370 Manning vs. SF 31-51-370-1-4 9/30/90 329 Trudeau at Phil. 19-40-329-3-1 9/7/14 370 Luck at Den. 35-53-370-2-2 12/20/92 328 George vs. Pho. 25-41-328-1-1 11/30/14 370 Luck at Jax. 31-39-370-4-0 11/11/07 328 Manning at SD 34-56-328-2-6 10/9/14 370 Luck vs. Was. 19-27-370-5-1 11/3/02 327 Manning vs. NE 28-44-327-4-2 10/24/04 368 Manning at Jax. 27-39-368-3-0 11/5/06 326 Manning vs. Dat. 34-8-367-3-2 10/20/19 365 Manning vs. Vas. 34-8-367-3-2 10/20/19 365 Manning vs. Dat. 34-8-365-3-2 12/16/01 325 Manning vs. NE 29-32-53-1 11/20/05 365 Manning vs. Dat. 34-8-365-3-2 12/16/01 325 Manning vs. Att. 29-33-32-3-0 12/5/10 365 Manning vs. Dat. 36-48-365-3-2 12/16/01 325 Manning vs. Att. 29-33-32-3-0 11/5/98 364 Manning vs. Dat. 38-48-365-3-2 12/16/01 325 Manning vs. Att. 29-33-32-3-0 11/5/98 364 Manning at Alax. 36-46-365-3-2 12/16/01 325 Manning vs. Att. 29-33-32-3-0 11/5/98 364 Manning vs. Dat. 38-48-365-3-2 12/16/01 325 Manning vs. Att. 29-33-32-3-0 11/5/98 364 Manning vs. Dat. 38-48-365-3-2 12/16/01 325 Manning vs. Att. 29-33-32-3-0 11/16/86 359 Trudeau xt NYJ 27-57-359-1-1 11/20/77 322 Jones vs. NYJ 23-36-322-0 11/24/60 357 Manning vs. Dat. 38-48-365-3-2 12/16/01 325 Manning vs. Dat. 39-322-0 11/24	12/15/74	385	Jones vs. NYJ	36-53-385-4-4	11/29/92	337	Trudeau vs. Buf.	26-41-337-0-1
9/27/09 379 Manning at Ari. 24-35-379-4-1 10/21/01 335 Manning vs. NE 22-34-335-1-0 1/4/04 *377 Manning vs. Den. 22-26-377-5-0 10/8/00 334 Manning at NE 31-54-334-1-3 1/24/10 *377 Manning vs. NYJ 26-39-377-3-0 11/18/12 334 Luck at NE 27-50-3342-3 11/10/63 376 Unitas vs. NyJ 26-45-376-2-0 10/25/15 333 Luck vs. NO 23-44-333-3-2 11/7/93 376 George at Was. 37-59-376-3-1 1/11/14 *331 Luck at NE 20-41-331-2-4 1/4/15 *376 Luck vs. Cin. 31-44-376-1-0 9/25/16 331 Luck vs. SD 24-37-331-1-1 10/18/20 371 Rivers vs. Cin. 29-44-371-3-1 11/15/92 330 George vs. NE 18-35-330-2-3 11/12/67 370 Unitas at Atl. 17-20-370-4-0 1/2/94 330 George vs. Buf. 30-48-330-1-0 11/25/01 370 Manning vs. SF 31-51-370-1-4 9/30/90 329 Trudeau at Phil. 19-40-329-3-1 11/25/01 370 Luck at Den. 35-53-370-2-2 12/20/92 328 George vs. Pho. 25-41-328-1-1 11/30/14 370 Luck at Hou. 25-44-370-3-1 11/15/09 327 Manning vs. Ten. 37-50-327-2-1 11/30/14 370 Luck vs. Was. 19-27-370-5-1 11/15/09 327 Manning vs. Ten. 37-50-327-2-1 11/30/14 370 Luck vs. Was. 19-27-370-5-1 11/15/09 327 Manning vs. NE 28-44-327-4-2 10/24/04 368 Manning at Jax. 27-39-388-3-0 11/5/06 326 Manning at NE 20-36-3262-1 12/20/20 365 Manning vs. Oak. 33-48-367-3-2 12/20/05 365 Manning vs. Oak. 33-48-367-3-2 12/20/05 365 Manning vs. Dal. 36-48-365-2-4 10/4/18 365 Luck at NE 38-59-355-3-1 11/25/10 365 Manning vs. Dal. 36-48-365-3-2 12/16/01 325 Manning at Dax. 29-34-364-30-31/2/18/08 364 Manning at Jax. 29-34-364-30-30/2/18/08 369 Manning vs. Dal. 36-48-365-3-2 12/16/01 325 Manning at Dax. 29-34-364-30-32-2-1 11/25/68 359 Trudeau at NYJ 27-57-359-14 11/15/59 324 Unitas vs. GB@M 19-33-324-3-0 11/2/18/08 364 Manning at Dax. 29-34-364-30-30/37/20 363 Rivers at Jax. 36-46-363-1-2 12/11/05 324 Unitas vs. GB@M 19-33-324-3-0 11/2/37/18 365 Luck at NE 38-59-365-3-1 11/20/67 322 Luck vs. Chi. 28-39-322-1 12/4/60 357 Unitas vs. Det. 22-40-357-2-3 10/9/16 322 Luck vs. Chi. 28-39-322-1 12/2/3/18 357 Jones vs. Mia. 20-27-357-3-1 11/10/05 321 Manning at NE 28-37-321-3-1 11/2/3/18 357 Luck vs. NYG 31-47-357-2-1 1	9/11/16	385	Luck vs. Det.	31-47-385-4-0	12/18/05	336	Manning vs. SD	26-45-336-1-2
1/4/04 *377 Manning vs. Den. 22-26-377-5-0	12/26/04	383	Manning vs. SD	27-44-383-2-1	12/20/98		Manning at Sea.	23-39-335-1-1
1/24/10 *377 Manning vs. NYJ 26-39-377-3-0	9/27/09	379	Manning at Ari.	24-35-379-4-1	10/21/01	335	Manning vs. NE	22-34-335-1-0
11/10/63 376 Unitas vs. Det. 17-24-376-2-1 2/7/10 *333 Manning vs. NO 31-45-333-1-1 9/24/72 376 Unitas vs. NYJ 26-45-376-2-0 10/25/15 333 Luck vs. NO 23-44-333-3-2 11/7/93 376 George at Was. 37-59-376-3-1 1/11/14 *331 Luck at NE 20-41-331-2-4 1/4/15 *376 Luck vs. Cin. 31-44-376-1-0 9/25/16 331 Luck vs. SD 24-37-331-1-1 10/18/20 371 Rivers vs. Cin. 29-44-371-3-1 11/15/92 330 George vs. NE 18-35-330-2-3 11/12/67 370 Unitas at Atl. 17-20-370-4-0 11/294 330 George vs. Buf. 30-48-330-1-0 11/25/01 370 Manning vs. SF 31-51-370-1-4 9/30/90 329 Trudeau at Phil. 19-40-329-3-1 9/7/14 370 Luck at Den. 35-53-370-2-2 12/20/92 328 George vs. Pho. 25-41-328-1-1 9/21/14 370 Luck at Hou. 25-44-370-3-1 11/15/09 327 Manning at SD 34-56-328-2-6 10/9/14 370 Luck vs. Was. 19-27-370-5-1 11/15/09 327 Manning at SD 34-56-326-2-1 11/20/24/04 368 Manning at Jax. 27-39-368-3-0 11/5/06 326 Manning at NE 20-36-326-2-1 12/26/20 365 Manning vs. NYG 30-46-365-3-2 12/16/01 325 Manning at NE 20-36-326-2-1 11/20/05 365 Manning vs. NYG 30-46-365-3-2 12/16/01 325 Manning vs. Atl. 23-35-325-3-1 11/20/05 365 Manning at Cin. 24-40-365-3-1 9/26/10 325 Manning at Den. 27-43-325-3-0 12/5/10 365 Manning at Jax. 29-34-364-3-0 10/31/65 324 Unitas vs. GB 20-29-324-4-1 12/16/80 359 Trudeau at NYJ 27-57-359-1-4 11/20/77 322 Jones vs. NYJ 23-36-322-2-0 10/7/12 362 Luck vs. GB 31-55-362-2-1 12/16/60 357 Unitas vs. Det. 22-40-357-2-3 10/9/16 322 Luck vs. Chi. 28-39-322-2-0 11/2/9/98 357 Manning at Balt. 27-42-357-3-1 11/29/98 357 Manning at Balt. 27-42-357-3-1 11/29/98 357 Manning at Balt. 27-42-357-3-1 11/16/60 356 Unitas vs. SF 16-30-356-3-5 11/1/10/05 320 Manning vs. Hou. 18-27-320-5-2 11/3/14 354 Luck at NYG 25-46-354-4-0 11/16/08 320 Manning vs. Hou. 18-27-320-5-2 11/3/14 354 Luck at NYG 25-46-354-4-0 11/16/08 320 Manning vs. Hou. 30-46-320-2-0 11/3/14 354 Luck at NYG 25-46-354-4-0 11/16/08 320 Manning vs. Hou. 30-46-320-2-0	1/4/04	*377	Manning vs. Den.	22-26-377-5-0	10/8/00	334	Manning at NE	31-54-334-1-3
9/24/72 376 Unitas vs. NYJ 26-45-376-2-0 10/25/15 333 Luck vs. NO 23-44-333-3-2 11/7/93 376 George at Was. 37-59-376-3-1 1/11/14 *331 Luck at NE 20-41-331-2-4 1/4/15 *376 Luck vs. Cin. 31-44-376-1-0 9/25/16 331 Luck vs. SD 24-37-331-1-1 10/18/20 371 Rivers vs. Cin. 29-44-371-3-1 11/15/92 330 George vs. NE 18-35-330-2-3 11/12/67 370 Unitas at Atl. 17-20-370-4-0 1/2/94 330 George vs. Buf. 30-48-330-1-0 11/25/01 370 Manning vs. SF 31-51-370-1-4 9/30/90 329 Trudeau at Phil. 19-40-329-3-1 9/7/14 370 Luck at Den. 35-53-370-2-2 12/20/92 328 George vs. Pho. 25-41-328-1-1 9/21/14 370 Luck at Hou. 25-44-370-3-1 11/30/2 327 Manning at SD 34-56-328-2-6 10/9/14 370 Luck vs. Was. 19-27-370-5-1 11/15/09 327 Manning vs. NE 28-44-327-4-2 10/24/04 368 Manning at Jax. 27-39-368-3-0 11/5/06 326 Manning at NE 20-36-326-2-1 12/8/62 367 Unitas vs. Was. 25-36-367-4-1 12/8/13 326 Luck at Cin. 29-46-326-4-0 9/10/00 367 Manning vs. Oak. 33-48-367-3-2 10/20/19 326 Brissett vs. Hou. 26-39-326-4-0 12/22/02 365 Manning at Cin. 24-40-365-3-1 12/6/10 325 Manning vs. Dal. 36-48-365-3-2 12/16/01 325 Manning vs. Dal. 36-48-365-3-2 12/16/01 325 Manning vs. Dal. 36-48-365-3-2 11/6/60 324 Unitas vs. GB 20-29-324-4-1 12/18/08 364 Manning at Jax. 29-34-364-3-0 10/31/65 324 Unitas vs. GB 20-29-324-4-1 12/18/08 364 Manning at Jax. 29-34-364-3-0 10/31/65 324 Unitas vs. GB 20-29-324-4-1 12/18/08 364 Manning at Jax. 29-34-364-3-0 10/31/65 324 Unitas vs. GB 20-29-324-4-1 12/16/60 357 Unitas vs. Det. 22-40-357-2-3 10/9/16 322 Luck vs. Chi. 28-39-322-2-0 12/24/60 357 Unitas vs. Det. 22-40-357-2-3 10/9/16 322 Luck vs. Chi. 28-39-322-2-0 12/24/60 357 Unitas vs. SF 16-30-356-3-5 11/1/10/08 320 Manning vs. Hou. 30-46-320-2-0 11/3/14 354 Luck at NYG 25-46-354-4-0 11/16/08 320 Manning vs. Hou. 18-27-320-5-2 11/3/14 354 Luck at NYG 25-46-354-4-0 11/16/08 320 Manning vs. Hou. 18-27-320-5-2 11/3/14 354 Luck at NYG 25-46-354-4-0 11/16/08 320 Manning vs. Hou. 18-27-320-5-2 11/3/14 354 Luck at NYG 25-46-354-4-0 11/16/08 320 Manning vs. Hou. 30-46-320-2-0	1/24/10				11/18/12			
11/7/93 376 George at Was. 37-59-376-3-1 1/11/14 *331 Luck at NE 20-41-331-2-4 1/4/15 *376 Luck vs. Cin. 31-44-376-1-0 9/25/16 331 Luck vs. SD 24-37-331-1-1 10/18/20 371 Rivers vs. Cin. 29-44-371-3-1 11/15/92 330 George vs. NE 18-35-330-2-3 11/12/67 370 Unitas at Atl. 17-20-370-4-0 1/2/94 330 George vs. Buf. 30-48-301-0 11/25/01 370 Manning vs. SF 31-51-370-1-4 9/30/90 329 Trudeau at Phil. 19-40-329-3-1 9/7/14 370 Luck at Den. 35-53-370-2-2 12/20/92 328 George vs. Pho. 25-41-328-1-1 9/21/14 370 Luck at Hou. 25-44-370-3-1 11/1/07 328 Manning at SD 34-56-328-1-1 11/30/14 370 Luck vs. Was. 19-27-370-5-1 11/15/09 327 Manning vs. NE 28-44-327-2-1 11/28/62 367 Unitas vs. Was. 25-36-367-4-1 12/8/13 <							0	
1/4/15 *376 Luck vs. Cin. 31-44-376-1-0 9/25/16 331 Luck vs. SD 24-37-331-1-1 10/18/20 371 Rivers vs. Cin. 29-44-371-3-1 11/15/92 330 George vs. NE 18-35-330-2-3 11/12/67 370 Unitas at Atl. 17-20-370-4-0 1/2/94 330 George vs. NE 18-35-330-1-0 11/25/01 370 Manning vs. ST 31-51-370-1-4 9/30/90 329 Trudeau at Phil. 19-40-329-3-1 9/71/4 370 Luck at Den. 35-53-370-2-2 12/20/92 328 George vs. Pho. 25-41-328-1-1 9/21/14 370 Luck at Hou. 25-44-370-3-1 11/11/07 328 Manning at SD 34-56-328-2-6 10/9/14 370 Luck at Hou. 25-44-370-3-1 11/15/09 327 Manning vs. Da 37-50-327-2-1 11/30/14 370 Luck at Hou. 25-44-370-3-1 11/5/06 326 Manning vs. NE 28-44-327-4-2 10/24/04 368 Manning at Jax. 27-39-368-3-0 11/5/06								
10/18/20 371 Rivers vs. Cin. 29-44-371-3-1 11/15/92 330 George vs. NE 18-35-330-2-3 11/12/67 370 Unitas at Atl. 17-20-370-4-0 1/2/94 330 George vs. Buf. 30-48-330-1-0 11/25/01 370 Manning vs. SF 31-51-370-1-4 9/30/90 329 Trudeau at Phil. 19-40-329-3-1 9/7/14 370 Luck at Den. 35-53-370-2-2 12/20/92 328 George vs. Pho. 25-41-328-1-1 9/21/14 370 Luck at Jax. 31-39-370-4-0 11/11/07 328 Manning at SD 34-56-328-1-6 10/9/14 370 Luck at Hou. 25-44-370-3-1 11/3/02 327 Manning at SD 34-56-328-1-6 11/20/14 370 Luck vs. Was. 19-27-370-5-1 11/15/09 327 Manning vs. Da. 29-36-367-4-1 11/2/06 367 Unitas vs. Was. 25-36-367-4-1 12/8/13 326 Luck at Cin. 29-34-326-4-0 11/20/05 365 Manning vs. NYG 30-46-365-3-2 10/20/19								
11/12/67 370 Unitas at Atl. 17-20-370-4-0 1/2/94 330 George vs. Buf. 30-48-330-1-0 11/25/01 370 Manning vs. SF 31-51-370-1-4 9/30/90 329 Trudeau at Phil. 19-40-329-3-1 9/7/14 370 Luck at Den. 35-53-370-2-2 12/20/92 328 George vs. Pho. 25-41-328-1-1 19/21/14 370 Luck at Jax. 31-39-370-4-0 11/11/07 328 Manning at SD 34-56-328-2-6 10/9/14 370 Luck at Hou. 25-44-370-3-1 11/3/02 327 Manning vs. Ten. 37-50-327-2-1 11/30/14 370 Luck vs. Was. 19-27-370-5-1 11/15/09 327 Manning vs. Dr. 28-44-327-4-2 10/24/04 368 Manning at Jax. 27-39-368-3-0 11/5/06 326 Manning at NE 20-36-326-2-1 11/28/62 367 Unitas vs. Was. 25-36-367-4-1 12/8/13 326 Luck at Cin. 29-46-326-4-0 9/10/00 367 Manning vs. NYG 30-46-365-3-2 10/20/19 <td></td> <td></td> <td></td> <td></td> <td></td> <td></td> <td></td> <td></td>								
11/25/01 370 Manning vs. SF 31-51-370-1-4 9/30/90 329 Trudeau at Phil. 19-40-329-3-1 9/7/14 370 Luck at Den. 35-53-370-2-2 12/20/92 328 George vs. Pho. 25-41-328-1-1 9/21/14 370 Luck at Jax. 31-39-370-4-0 11/11/07 328 Manning at SD 34-56-328-2-6 10/9/14 370 Luck vs. Was. 19-27-370-5-1 11/30/2 327 Manning vs. Ten. 37-50-327-2-1 11/30/2 327 Manning vs. Ten. 37-50-327-2-1 11/30/2 368 Manning at Jax. 27-39-368-3-0 11/5/06 326 Manning at NE 20-36-326-2-1 12/8/62 367 Unitas vs. Was. 25-36-367-4-1 12/8/13 326 Luck at Cin. 29-46-326-4-0 9/10/00 367 Manning vs. Oak. 33-48-367-3-2 10/20/19 326 Brissett vs. Hou. 26-39-326-4-0 12/22/02 365 Manning at Cin. 24-40-365-3-2 12/16/01 325 Manning at Den. 27-43-325-3-1 11/20/05 365 Manning vs. Dal. 36-48-365-2-4 11/15/59 324 Unitas vs. GB@M 19-33-324-3-0 10/4/18 365 Luck at NE 38-59-365-3-2 11/6/60 324 Unitas vs. GB 20-29-324-4-1 12/18/08 364 Manning at Jax. 29-34-364-3-0 10/31/65 324 Unitas vs. GB 20-29-324-4-1 12/18/08 364 Manning at Jax. 29-34-364-3-0 10/31/65 324 Unitas vs. GB 20-29-324-4-1 12/18/08 369 Trudeau at NYJ 27-57-359-1-4 11/20/77 322 Jones vs. NYJ 23-36-322-2-1 12/4/60 357 Unitas vs. Det. 22-40-357-2-3 10/9/16 322 Luck vs. Chi. 28-39-322-2-0 12/24/60 357 Unitas vs. Set. 22-40-357-2-3 10/9/16 322 Luck vs. Chi. 28-39-322-2-0 11/29/98 357 Manning at Bat. 27-42-357-3-1 11/20/77 321 Luck vs. Mia. 29-37-321-3-1 11/29/98 357 Manning at Bat. 27-42-357-3-1 11/16/08 350 Manning at Bat. 27-42-357-3-1 11/16/08 350 Manning at Bat. 27-42-357-3-1 11/16/08 350 Manning at Bat. 27-42-357-3-1 11/14/04 354 Luck vs. NYG 31-47-357-2-1 11/14/04 350 Manning vs. Hou. 30-46-320-2-0 11/13/14 354 Luck at NYG 25-46-354-4-0 11/16/08 320 Manning vs. Hou. 30-46-320-2-0							0	
9/7/14 370 Luck at Den. 35-53-370-2-2 12/20/92 328 George vs. Pho. 25-41-328-1-1 9/21/14 370 Luck at Jax. 31-39-370-4-0 11/11/07 328 Manning at SD 34-56-328-2-6 10/9/14 370 Luck at Hou. 25-44-370-3-1 11/3/02 327 Manning vs. Ten. 37-50-327-2-1 11/30/14 370 Luck vs. Was. 19-27-370-5-1 11/15/09 327 Manning vs. NE 28-44-327-4-2 10/24/04 368 Manning at Jax. 27-39-368-3-0 11/5/06 326 Manning at NE 20-36-326-2-1 12/8/62 367 Unitas vs. Was. 25-36-367-4-1 12/8/13 326 Luck at Cin. 29-46-326-4-0 12/22/02 365 Manning vs. 0ak. 33-48-367-3-2 10/20/19 326 Brissett vs. Hou. 26-39-326-4-0 12/22/02 365 Manning vs. NYG 30-46-365-3-2 12/16/01 325 Manning vs. Atl. 23-35-325-3-1 11/20/05 365 Manning at Cin. 24-40-365-3-1 9/26/10 325 Manning at Den. 27-43-325-3-0 12/5/10 365 Manning vs. Dal. 36-48-365-2-4 11/15/59 324 Unitas vs. GB@M 19-33-324-3-0 10/4/18 365 Luck at NE 38-59-365-3-2 11/6/60 324 Unitas vs. GB@M 19-33-324-4-0 10/4/18 364 Manning at Jax. 29-34-364-3-0 10/31/65 324 Unitas vs. GB 20-29-324-4-1 12/18/08 364 Manning at Jax. 36-46-363-1-2 12/11/05 324 Manning at Jax. 29-34-364-3-0 10/31/65 324 Unitas vs. LA Rams 21-37-323-1-0 11/16/86 359 Trudeau at NYJ 27-57-359-1-4 11/20/77 322 Jones vs. NYJ 23-36-322-2-1 12/4/60 357 Unitas vs. Det. 22-40-357-2-3 10/9/16 322 Luck vs. Chi. 28-39-322-2-0 12/24/90 357 Manning at Balt. 27-42-357-3-1 11/20/75 321 Manning at NE 28-37-321-3-1 11/29/98 357 Manning at Balt. 27-42-357-3-1 11/16/08 350 Manning at Balt. 27-42-357-3-1 11/14/04 320 Manning vs. Hou. 18-27-320-5-2 11/3/14 354 Luck vs. NYG 31-47-357-2-1 11/14/04 320 Manning vs. Hou. 30-46-320-2-0							0	
9/21/14 370 Luck at Jax. 31-39-370-4-0 11/11/07 328 Manning at SD 34-56-328-2-6 10/9/14 370 Luck at Hou. 25-44-370-3-1 11/3/02 327 Manning vs. Ten. 37-50-327-2-1 11/3/0/14 370 Luck vs. Was. 19-27-370-5-1 11/15/09 327 Manning vs. NE 28-44-327-4-2 10/24/04 368 Manning at Jax. 27-39-368-3-0 11/5/06 326 Manning at NE 20-36-326-2-1 12/8/62 367 Unitas vs. Was. 25-36-367-4-1 12/8/13 326 Luck at Cin. 29-46-326-4-0 12/22/02 365 Manning vs. NYG 30-46-365-3-2 10/20/19 325 Manning vs. Atl. 23-35-325-3-1 11/20/05 365 Manning at Cin. 24-40-365-3-1 9/26/10 325 Manning at Den. 27-43-325-3-0 12/5/10 365 Manning vs. Dal. 36-48-365-2-4 11/15/59 324 Unitas vs. GB@M 19-33-324-3-0 10/4/18 365 Luck at NE 38-59-365-3-2 11/6/60 324 Unitas vs. GB@M 19-33-324-4-0 10/4/18 364 Manning at Jax. 29-34-364-3-0 10/31/65 324 Unitas vs. GB@M 19-33-324-4-0 10/7/12 362 Luck vs. GB 31-55-362-2-1 12/15/63 323 Unitas vs. LA Rams 21-37-323-1-0 11/16/86 359 Trudeau at NYJ 27-57-359-1-4 11/20/77 322 Jones vs. NYJ 23-36-322-2-1 11/20/98 357 Unitas vs. Det. 22-40-357-2-3 10/9/16 322 Luck vs. Chi. 28-39-322-2-0 11/2/3/18 357 Luck vs. NYG 31-47-357-2-1 11/10/10 320 Manning at NE 28-37-321-3-1 11/29/98 357 Unitas vs. SF 16-30-356-3-5 11/14/04 320 Manning vs. Hou. 30-46-320-2-0 11/3/14 354 Luck at NYG 25-46-354-4-0 11/16/08 320 Manning vs. Hou. 30-46-320-2-0			0					
10/9/14 370 Luck at Hou. 25-44-370-3-1 11/3/02 327 Manning vs. Ten. 37-50-327-2-1 11/30/14 370 Luck vs. Was. 19-27-370-5-1 11/15/09 327 Manning vs. NE 28-44-327-4-2 10/24/04 368 Manning at Jax. 27-39-368-3-0 11/5/06 326 Manning at NE 20-36-326-2-1 12/8/62 367 Unitas vs. Was. 25-36-367-4-1 12/8/13 326 Luck at Cin. 29-46-326-4-0 12/22/02 365 Manning vs. NYG 30-46-365-3-2 12/16/01 325 Manning vs. Atl. 23-35-325-3-1 11/20/05 365 Manning vs. Dal. 36-48-365-3-2 12/16/01 325 Manning vs. Atl. 23-35-325-3-1 11/20/05 365 Manning vs. Dal. 36-48-365-2-4 11/15/59 324 Unitas vs. GB@M 19-33-324-3-0 10/4/18 365 Luck at NE 38-59-365-3-2 11/6/06 324 Unitas vs. GB 20-29-324-4-1 12/18/08 364 Manning at Jax. 29-34-364-3-0 10/31/65 324 Unitas at SF 23-34-324-0 10/7/12 362 Luck vs. GB 31-55-362-2-1 12/15/63 323 Unitas vs. LA Rams 21-37-323-1-0 11/16/86 359 Trudeau at NYJ 27-57-359-1-4 11/20/77 322 Jones vs. NYJ 23-36-322-2-1 12/4/60 357 Unitas vs. Det. 22-40-357-2-3 10/9/16 322 Luck vs. Chi. 28-39-322-2-0 9/27/81 357 Jones vs. Mia. 20-27-357-3-1 11/29/98 357 Manning at Bat. 27-42-357-3-1 11/2/3/18 357 Luck vs. NYG 31-47-357-2-1 11/16/08 320 Manning vs. Hou. 30-46-320-2-0 11/16/08 350 Unitas vs. SF 16-30-356-3-5 11/14/04 320 Manning vs. Hou. 30-46-320-2-0 11/13/14 354 Luck at NYG 25-46-354-4-0 11/16/08 320 Manning vs. Hou. 30-46-320-2-0								
11/30/14 370 Luck vs. Was. 19-27-370-5-1 11/15/09 327 Manning vs. NE 28-44-327-4-2 10/24/04 368 Manning at Jax. 27-39-368-3-0 11/5/06 326 Manning at NE 20-36-326-2-1 12/8/62 367 Unitas vs. Was. 25-36-367-4-1 12/8/13 326 Luck at Cin. 29-46-326-4-0 9/10/00 367 Manning vs. NYG 30-46-365-3-2 10/20/19 326 Brissett vs. Hou. 26-39-326-4-0 11/20/05 365 Manning vs. NYG 30-46-365-3-2 12/16/01 325 Manning at Den. 27-43-325-3-0 12/5/10 365 Manning vs. Dal. 36-48-365-2-4 11/15/59 324 Unitas vs. GB@M 19-33-324-3-0 10/4/18 365 Luck at NE 38-59-365-3-2 11/6/60 324 Unitas vs. GB 20-29-324-4-1 12/18/08 364 Manning at Jax. 29-34-364-3-0 10/31/65 324 Unitas vs. GB 20-29-324-4-1 12/18/08 365 Luck vs. GB 31-55-362-2-1 12/15/63<								
10/24/04 368 Manning at Jax. 27-39-368-3-0 11/5/06 326 Manning at NE 20-36-326-2-1 12/8/62 367 Unitas vs. Was. 25-36-367-4-1 12/8/13 326 Luck at Cin. 29-46-326-4-0 9/10/00 367 Manning vs. Oak. 33-48-367-3-2 10/20/19 326 Brissett vs. Hou. 26-39-326-4-0 11/20/05 365 Manning vs. NYG 30-46-365-3-2 12/16/01 325 Manning at Den. 27-43-325-3-1 12/5/10 365 Manning vs. Dal. 36-48-365-2-4 11/15/59 324 Unitas vs. GB@M 19-33-324-3-0 10/4/18 365 Luck at NE 38-59-365-3-2 11/6/60 324 Unitas vs. GB 20-29-324-4-1 12/18/08 364 Manning at Jax. 29-34-364-3-0 10/31/65 324 Unitas vs. GB 20-29-324-4-1 10/7/12 362 Luck vs. GB 31-55-362-2-1 12/15/63 323 Unitas vs. LA Rams 21-33-324-2-0 11/16/86 359 Trudeau at NYJ 27-57-359-1-4 11/2							0	
12/8/62 367 Unitas vs. Was. 25-36-367-4-1 12/8/13 326 Luck at Cin. 29-46-326-4-0 9/10/00 367 Manning vs. Oak. 33-48-367-3-2 10/20/19 326 Brissett vs. Hou. 26-39-326-4-0 12/2/2/02 365 Manning vs. NYG 30-46-365-3-2 12/16/01 325 Manning vs. Atl. 23-35-325-3-1 11/20/05 365 Manning vs. Dal. 24-40-365-3-1 9/26/10 325 Manning at Den. 27-43-325-3-0 10/4/18 365 Luck at NE 38-59-365-3-2 11/15/59 324 Unitas vs. GB@M 19-33-324-3-0 10/4/18 365 Luck at NE 38-59-365-3-2 11/6/60 324 Unitas vs. GB 20-29-324-4-1 12/18/08 364 Manning at Jax. 29-34-364-3-0 10/31/65 324 Unitas vs. GB 20-29-324-4-1 9/13/20 363 Rivers at Jax. 36-46-363-1-2 12/11/05 324 Manning at Jax. 24-36-324-2-0 11/16/86 359 Trudeau at NYJ 27-57-359-1-4 11/20								
9/10/00 367 Manning vs. Oak. 33-48-367-3-2 10/20/19 326 Brissett vs. Hou. 26-39-326-4-0 12/22/02 365 Manning vs. NYG 30-46-365-3-2 12/16/01 325 Manning vs. Atl. 23-35-325-3-1 11/20/05 365 Manning at Cin. 24-40-365-3-1 9/26/10 325 Manning at Den. 27-43-325-3-0 12/5/10 365 Manning vs. Dal. 36-48-365-2-4 11/15/59 324 Unitas vs. GB@M 19-33-324-3-0 10/4/18 365 Luck at NE 38-59-365-3-2 11/6/60 324 Unitas vs. GB 20-29-324-4-1 12/18/08 364 Manning at Jax. 29-34-364-3-0 10/31/65 324 Unitas vs. GB 20-29-324-4-0 10/71/2 362 Luck vs. GB 31-55-362-2-1 12/11/05 324 Manning at Jax. 24-36-324-2-0 10/7/12 362 Luck vs. GB 31-55-362-2-1 12/15/63 323 Unitas vs. LA Rams 21-37-323-1-0 11/16/86 359 Trudeau at NYJ 27-57-359-1-4 11/20/77 322 Jones vs. NYJ 23-36-322-2-1 12/4/60 357 Unitas vs. Det. 22-40-357-2-3 10/91/6 322 Luck vs. Chi. 28-39-322-2-0 9/27/81 357 Jones vs. Mia. 20-27-357-3-1 11/7/05 321 Manning at NE 28-37-321-3-1 11/29/98 357 Manning at Balt. 27-42-357-3-1 11/10/17 321 Luck vs. Mia. 25-43-321-1-1 11/26/60 356 Unitas vs. SF 16-30-356-3-5 11/14/04 320 Manning vs. Hou. 18-27-320-5-2 11/3/14 354 Luck at NYG 25-46-354-4-0 11/16/08 320 Manning vs. Hou. 30-46-320-2-0								
12/2/2/02 365 Manning vs. NYG 30-46-365-3-2 12/16/01 325 Manning vs. Atl. 23-35-325-3-1 11/20/05 365 Manning at Cin. 24-40-365-3-1 9/26/10 325 Manning at Den. 27-43-325-3-0 12/5/10 365 Manning vs. Dal. 36-48-365-2-4 11/15/59 324 Unitas vs. GB@M 19-33-324-3-0 10/4/18 365 Luck at NE 38-59-365-3-2 11/6/60 324 Unitas vs. GB 20-29-324-4-1 12/18/08 364 Manning at Jax. 29-34-364-3-0 10/31/65 324 Unitas vs. GB 20-29-324-4-1 10/7/12 362 Rivers at Jax. 36-46-363-1-2 12/11/05 324 Manning at Jax. 24-36-362-1-2 10/7/12 362 Luck vs. GB 31-55-362-2-1 12/15/63 323 Unitas vs. LA Rams 21-37-323-1-0 11/16/86 359 Trudeau at NYJ 27-57-359-1-4 11/20/77 322 Jones vs. NYJ 23-36-322-2-1 11/2/4/00 357 Unitas vs. Det. 22-40-357-3-1								
11/20/05 365 Manning at Cin. 24-40-365-3-1 9/26/10 325 Manning at Den. 27-43-325-3-0 12/5/10 365 Manning vs. Dal. 36-48-365-2-4 11/15/59 324 Unitas vs. GB@M 19-33-324-3-0 10/4/18 365 Luck at NE 38-59-365-3-2 11/6/60 324 Unitas vs. GB 20-29-324-4-1 12/18/08 364 Manning at Jax. 29-34-364-3-0 10/31/65 324 Unitas at SF 23-34-324-4-0 9/13/20 363 Rivers at Jax. 36-46-363-1-2 12/11/05 324 Manning at Jax. 24-36-324-0 10/7/12 362 Luck vs. GB 31-55-362-2-1 12/15/63 323 Unitas vs. LA Rams 21-37-323-1-0 11/16/86 359 Trudeau at NYJ 27-57-359-1-4 11/20/77 322 Jones vs. NYJ 23-36-322-2-1 12/4/60 357 Unitas vs. Det. 22-40-357-3-1 10/9/16 322 Luck vs. Chi. 28-39-322-2-0 9/27/81 357 Jones vs. Mia. 20-27-357-3-1 11/7/05								
12/5/10 365 Manning vs. Dal. 36-48-365-2-4 11/15/59 324 Unitas vs. GB@M 19-33-324-3-0 10/4/18 365 Luck at NE 38-59-365-3-2 11/6/60 324 Unitas vs. GB 20-29-324-4-1 12/18/08 364 Manning at Jax. 29-34-364-3-0 10/31/65 324 Unitas at SF 23-34-324-4-0 9/13/20 363 Rivers at Jax. 36-46-363-1-2 12/11/05 324 Manning at Jax. 24-36-324-2-0 10/7/12 362 Luck vs. GB 31-55-362-2-1 12/15/63 323 Unitas vs. LA Rams 21-37-323-1-0 11/16/86 359 Trudeau at NYJ 27-57-359-1-4 11/20/77 322 Jones vs. NYJ 23-36-322-2-1 12/4/60 357 Unitas vs. Det. 22-40-357-2-3 10/9/16 322 Luck vs. Chi. 28-39-322-2-0 9/27/81 357 Jones vs. Mia. 20-27-357-3-1 11/7/05 321 Manning at NE 28-37-321-3-1 11/29/98 357 Manning at Balt. 27-42-357-3-1 9/15/13 <td></td> <td></td> <td>0</td> <td></td> <td></td> <td></td> <td>0</td> <td></td>			0				0	
10/4/18 365 Luck at NE 38-59-365-3-2 11/6/60 324 Unitas vs. GB 20-29-324-4-1 12/18/08 364 Manning at Jax. 29-34-364-3-0 10/31/65 324 Unitas at SF 23-34-324-4-0 9/13/20 363 Rivers at Jax. 36-46-363-1-2 12/11/05 324 Manning at Jax. 24-36-324-2-0 10/7/12 362 Luck vs. GB 31-55-362-2-1 12/15/63 323 Unitas vs. LA Rams 21-37-323-1-0 11/16/86 359 Trudeau at NYJ 27-57-359-1-4 11/20/77 322 Jones vs. NYJ 23-36-322-2-1 12/4/60 357 Unitas vs. Det. 22-40-357-2-3 10/9/16 322 Luck vs. Chi. 28-39-322-2-0 9/27/81 357 Jones vs. Mia. 20-27-357-3-1 11/7/05 321 Manning at NE 28-37-321-3-1 11/29/98 357 Manning at Balt. 27-42-357-3-1 9/15/13 321 Luck vs. Mia. 25-43-321-1-1 12/23/18 357 Luck vs. NYG 31-47-357-2-1 1/1/17					l .			
12/18/08 364 Manning at Jax. 29-34-364-3-0 10/31/65 324 Unitas at SF 23-34-324-4-0 9/13/20 363 Rivers at Jax. 36-46-363-1-2 12/11/05 324 Manning at Jax. 24-36-324-2-0 10/7/12 362 Luck vs. GB 31-55-362-2-1 12/15/63 323 Unitas vs. LA Rams 21-37-323-1-0 11/16/86 359 Trudeau at NYJ 27-57-359-1-4 11/20/77 322 Jones vs. NYJ 23-36-322-2-1 12/4/60 357 Unitas vs. Det. 22-40-357-2-3 10/9/16 322 Luck vs. Chi. 28-39-322-2-0 9/27/81 357 Jones vs. Mia. 20-27-357-3-1 11/70/5 321 Manning at NE 28-37-321-3-1 11/29/98 357 Manning at Balt. 27-42-357-3-1 9/15/13 321 Luck vs. Mia. 25-43-321-1-1 12/23/18 357 Luck vs. NYG 31-47-357-2-1 1/1/17 321 Luck vs. Mia. 25-40-321-2-1 11/26/60 356 Unitas vs. SF 16-30-356-3-5 11/14/04								
9/13/20 363 Rivers at Jax. 36-46-363-1-2 12/11/05 324 Manning at Jax. 24-36-324-2-0 10/7/12 362 Luck vs. GB 31-55-362-2-1 12/15/63 323 Unitas vs. LA Rams 21-37-323-1-0 11/16/86 359 Trudeau at NYJ 27-57-359-1-4 11/20/77 322 Jones vs. NYJ 23-36-322-2-1 12/4/60 357 Unitas vs. Det. 22-40-357-2-3 10/9/16 322 Luck vs. Chi. 28-39-322-2-0 9/27/81 357 Jones vs. Mia. 20-27-357-3-1 11/7/05 321 Manning at NE 28-37-321-3-1 11/29/98 357 Manning at Balt. 27-42-357-3-1 9/15/13 321 Luck vs. Mia. 25-43-321-1-1 12/23/18 357 Luck vs. NYG 31-47-357-2-1 1/1/17 321 Luck vs. Jax. 24-40-321-2-1 11/26/60 356 Unitas vs. SF 16-30-356-3-5 11/14/04 320 Manning vs. Hou. 18-27-320-5-2 11/3/14 354 Luck at NYG 25-46-354-4-0 11/16/08 320 Manning vs. Hou. 30-46-320-2-0								
10/7/12 362 Luck vs. GB 31-55-362-2-1 12/15/63 323 Unitas vs. LA Rams 21-37-323-1-0 11/16/86 359 Trudeau at NYJ 27-57-359-1-4 11/20/77 322 Jones vs. NYJ 23-36-322-2-1 12/14/60 357 Unitas vs. Det. 22-40-357-2-3 10/9/16 322 Luck vs. Chi. 28-39-322-2-0 9/27/81 357 Jones vs. Mia. 20-27-357-3-1 11/7/05 321 Manning at NE 28-37-321-3-1 11/29/98 357 Manning at Balt. 27-42-357-3-1 9/15/13 321 Luck vs. Mia. 25-43-321-1-1 12/2/3/18 357 Luck vs. NYG 31-47-357-2-1 1/1/17 321 Luck vs. Mia. 25-43-321-1-1 11/26/60 356 Unitas vs. SF 16-30-356-3-5 11/14/04 320 Manning vs. Hou. 18-27-320-5-2 11/3/14 354 Luck at NYG 25-46-354-4-0 11/16/08 320 Manning vs. Hou. 30-46-320-2-0								
11/16/86 359 Trudeau at NYJ 27-57-359-1-4 11/20/77 322 Jones vs. NYJ 23-36-322-2-1 12/4/60 357 Unitas vs. Det. 22-40-357-2-3 10/9/16 322 Luck vs. Chi. 28-39-322-2-0 9/27/81 357 Jones vs. Mia. 20-27-357-3-1 11/7/05 321 Manning at NE 28-37-321-3-1 11/29/98 357 Manning at Blat. 27-42-357-3-1 9/15/13 321 Luck vs. Mia. 25-43-321-1-1 12/23/18 357 Luck vs. NYG 31-47-357-2-1 1/1/17 321 Luck vs. Jax. 24-40-321-2-1 11/26/60 356 Unitas vs. SF 16-30-356-3-5 11/14/04 320 Manning vs. Hou. 18-27-320-5-2 11/3/14 354 Luck at NYG 25-46-354-4-0 11/16/08 320 Manning vs. Hou. 30-46-320-2-0							0	
12/4/60 357 Unitas vs. Det. 22-40-357-2-3 10/9/16 322 Luck vs. Chi. 28-39-322-2-0 9/27/81 357 Jones vs. Mia. 20-27-357-3-1 11/7/05 321 Manning at NE 28-37-321-3-1 11/29/98 357 Manning at Balt. 27-42-357-3-1 9/15/13 321 Luck vs. Mia. 25-43-321-1-1 12/23/18 357 Luck vs. NYG 31-47-357-2-1 1/1/17 321 Luck vs. Jax. 24-40-321-2-1 11/26/60 356 Unitas vs. SF 16-30-356-3-5 11/14/04 320 Manning vs. Hou. 18-27-320-5-2 11/3/14 354 Luck at NYG 25-46-354-4-0 11/16/08 320 Manning vs. Hou. 30-46-320-2-0								
9/27/81 357 Jones vs. Mia. 20-27-357-3-1 11/7/05 321 Manning at NE 28-37-321-3-1 11/29/98 357 Manning at Balt. 27-42-357-3-1 9/15/13 321 Luck vs. Mia. 25-43-321-1-1 12/23/18 357 Luck vs. NYG 31-47-357-2-1 1/1/17 321 Luck vs. Jax. 24-40-321-2-1 11/26/60 356 Unitas vs. SF 16-30-356-3-5 11/14/04 320 Manning vs. Hou. 18-27-320-5-2 11/3/14 354 Luck at NYG 25-46-354-4-0 11/16/08 320 Manning vs. Hou. 30-46-320-2-0								
11/29/98 357 Manning at Balt. 27-42-357-3-1 9/15/13 321 Luck vs. Mia. 25-43-321-1-1 12/23/18 357 Luck vs. NYG 31-47-357-2-1 1/1/17 321 Luck vs. Jax. 24-40-321-2-1 11/26/60 356 Unitas vs. SF 16-30-356-3-5 11/14/04 320 Manning vs. Hou. 18-27-320-5-2 11/3/14 354 Luck at NYG 25-46-354-4-0 11/16/08 320 Manning vs. Hou. 30-46-320-2-0								
12/23/18 357 Luck vs. NYG 31-47-357-2-1 1/1/17 321 Luck vs. Jax. 24-40-321-2-1 11/26/60 356 Unitas vs. SF 16-30-356-3-5 11/14/04 320 Manning vs. Hou. 18-27-320-5-2 11/3/14 354 Luck at NYG 25-46-354-4-0 11/16/08 320 Manning vs. Hou. 30-46-320-2-0								
11/26/60 356 Unitas vs. SF 16-30-356-3-5 11/14/04 320 Manning vs. Hou. 18-27-320-5-2 11/3/14 354 Luck at NYG 25-46-354-4-0 11/16/08 320 Manning vs. Hou. 30-46-320-2-0			0					
11/3/14 354 Luck at NYG 25-46-354-4-0 11/16/08 320 Manning vs. Hou. 30-46-320-2-0								
							0	



Date		Player	C-A-YDS-TD-IN	Date	Player		C-A-YDS-TD-IN
10/19/69	319	Unitas at NO	20-28-319-3-0			vs. Jax.	28-38-301-1-1
10/8/95	319	Harbaugh at Mia.	25-33-319-3-0		301 Luck at N		23-43-301-4-3
11/10/02	319	Manning at Phil.	18-23-319-3-0		300 Unitas vs		19-37-300-2-3
12/9/10	319	Manning at Ten.	25-35-319-2-0	*Postseason G			
9/9/18	319	Luck vs. Cin.	39-53-319-2-1				
12/1/19	319	Brissett vs. Ten.	25-40-319-1-2				
12/14/86	318	Hogeboom vs. Buf.	23-33-318-2-0				
10/18/92	318	George vs. SD	27-39-318-2-2				
12/14/08	318	Manning vs. Det.	28-37-318-1-0				
11/8/09	318	Manning vs. Hou.	34-50-318-1-1				
10/12/86	315	Trudeau vs. NO	24-44-315-2-1				
11/29/15	315	Hasselbeck vs. TB	26-42-315-2-0				
11/18/56	314	Unitas at Det.	17-30-314-0-1				
12/16/61	314	Unitas at SF	19-34-314-3-0				
9/28/03	314	Manning at NO	20-25-314-6-0				
10/8/17	314	Brissett vs. SF	22-34-314-0-1				
10/31/99	313	Manning vs. Dal.	22-34-313-1-0				
12/10/06	313	Manning at Jax.	25-50-313-0-1				
9/23/12	313	Luck vs. Jax.	22-46-313-2-1				
10/21/90	312	Trudeau vs. Den.	24-39-312-2-1				
9/16/07	312	Manning at Ten.	28-42-312-1-1				
10/5/14	312	Luck vs. Bal.	32-49-312-1-2				
10/18/15	312	Luck vs. NE	30-50-312-3-0				
12/23/07	311	Manning vs. Hou.	28-35-311-3-0				
9/14/08	311	Manning at Minn.	26-42-311-1-2				
10/11/81	310	Jones vs. Cin.	22-30-310-1-2				
11/30/97	310	Harbaugh at NE	22-41-310-2-0				
12/2/01	310	Manning at Bal.	27-48-310-2-1				
1/3/09	*310	Manning at SD	25-42-310-1-0				
9/22/19	310	Brissett vs. Atl.	28-37-310-2-0				
9/27/98	309	Manning vs. NO	19-32-309-1-3				
10/11/09	309	Manning at Ten.	36-44-309-3-1				
9/9/12	309	Luck at Chi.	23-45-309-1-3				
1/9/21	*309	Rivers at Buf.	27-46-309-2-0				
12/17/09	308	Manning at Jax.	23-30-308-4-1				
11/5/17	308	Brissett at Hou.	20-30-308-2-0				
11/12/20	308	Rivers at Ten.	29-39-308-1-0				
10/2/60	307	Unitas vs. Chi.	14-27-307-4-0				
9/28/75	307	Jones vs. Raid.	21-43-307-1-1				
10/17/10	307	Manning at Was.	25-38-307-2-0				
11/9/75	306	Jones at Buf.	14-22-306-2-1				
11/21/65	305	Unitas vs. Phil.	19-32-305-2-1				
11/25/79	304	Landry vs. Mia.	25-42-304-3-1				
10/21/02	304	Manning at Pit.	32-48-304-1-3				
1/11/04	*304	Manning at KC	22-30-304-3-0				
9/21/09	303	Manning at Mia.	14-23-303-2-0				
11/16/14	303	Luck vs. NE	23-39-303-2-1				
10/29/61	302	Unitas vs. Chi.	20-36-302-2-2				
10/6/68	302	Morrall vs. Chi.	14-25-302-4-1				
9/6/98	302	Manning vs. Mia.	21-37-302-1-3				
11/5/00	302	Manning at Chi.	26-39-302-2-1				
9/19/76	301	Jones vs. Cin.	14-29-301-3-3				
9/1/91	301	George vs. NE	27-42-301-1-2				

LEADERS: Peyton Manning, 71; Andrew Luck, 36; John Unitas, 27; Bert Jones, 8; Jeff George, 7; Jacoby Brissett, 5; Jack Trudeau, 5; Phillip Rivers, 4; Jim Harbaugh, 2; Earl Morrall, 2; Matt Hasselbeck, 1; Gary Hogeboom, 1; Paul Justin, 1; Greg Landry, 1; Dan Orlovsky, 1.

AGAINST OPPONENT: Patriots, 17; Jaguars, 13; Texans, 11; Titans, 10; 49ers, 9; Jets, 9; Bengals, 8; Chargers, 8; Dolphins, 8; Lions, 8; Washington, 7; Bears, 6; Bills, 6; Broncos, 6; Saints, 6; Packers, 5; Giants, 4; Falcons, 4; Chiefs, 3; Eagles, 3; Ravens, 3; Vikings, 3; Buccaneers, 2; Cardinals, 2; Cowboys, 2; Raiders, 2; Rams, 2; Seahawks, 2; Steelers, 2; Browns, 1; Panthers, 0.



		100-Y	ARD R	ECEIVING G	AMES	(367)		
Date	Player	No-Yds	Date		No-Yds	Date	Player	No-Yds
11/10/57	Berry at Was.	12-224	10/26/14	Hilton at Pit.	6-155	12/10/89	Rison vs. Cle.	5-135
1/4/14	*Hilton vs. KC	13-224	11/18/18	Hilton vs. Ten.	9-155	12/18/05	Harrison vs. SD	8-135
10/9/14	Hilton at Hou.	9-223	11/29/98	Small at Balt.	9-153	9/17/06	Wayne vs. Hou.	6-135
1/9/05	*Wayne vs. Den.	10-221	12/5/04	Stokley vs. Ten.	8-153	9/9/12	Wayne at Chi.	9-135
10/7/12	Wayne vs. GB	13-212	9/24/17	Hilton vs. Cle.	7-153	11/12/67	Perkins at Atl.	5-134
10/24/76	Carr at NYJ	5-210	10/21/90	Hester vs. Den.	8-152	12/7/69	Hinton vs. Det.	5-134
11/7/93	Langhorne at Was.	12-203	1/24/10	*Garcon vs. NYJ	11-151	10/15/00	Harrison at Sea.	7-134
12/5/10	Wayne vs. Dal.	14-200	11/24/68	Richardson vs. Minn.	6-150	12/9/07	Gonzalez at Balt.	6-134
12/9/18	Hilton at Hou.	9-199	10/13/02	Harrison vs. Balt.	12-150	11/30/14	Moncrief vs. Was.	3-134
9/19/76	Carr vs. Cin.	6-198	12/4/11	Garcon at NE	9-150	12/8/62	Orr vs. Was.	6-133
9/26/99	Harrison at SD	13-196	12/7/14	Hilton at Cle.	10-150	12/7/80	Carr at Cin.	7-133
9/26/99	Harrison at SD	13-196	10/25/15	Hilton vs. NO	4-150	1/4/04	*Harrison vs. Den.	7-133
10/3/10	Wayne at Jax.	15-196	9/28/58	Berry vs. Det.	10-149	10/23/16	Hilton at Ten.	7-133
9/28/70	Hinton vs. KC	11-190	11/10/63	Berry vs. Det.	5-148	10/30/66	Mackey at LA Rams	5-132
9/18/78	Carr at NE	6-187	12/22/68	*Richardson vs. Minn.		11/14/04	Stokley vs. Hou.	5-132
10/23/60	Berry at Det.	11-186	9/25/00	Wilkins vs. Jax.	9-148	12/17/09	Wayne at Jax.	5-132
9/24/67	Richardson at Phil.	11-184	11/1/09	Wayne vs. SF	12-147	12/13/15	Hilton at Jax.	4-132
9/26/04	Wayne vs. GB	11-184	12/15/57	Berry at LA Rams	7-146	12/16/62	Berry vs. Minn.	8-131
9/21/09	Clark at Mia.	7-183	10/26/69	Orr vs. SF	8-146	11/6/66	Berry vs. Was.	10-131
11/9/58	Moore at NYG	6-181	9/13/87	Brooks vs. Cin.	6-146	11/6/66	Orr vs. Was.	5-131
11/26/60	Berry vs. SF	9-181	9/23/01	Harrison vs. Buf.	7-146	10/22/07	Wayne at Jax.	9-131
12/8/57	Moore at SF	6-180	12/5/16	Hilton vs. NYJ	9-146	12/15/63	Berry vs. LA Rams	7-130
12/28/58	*Berry at NYG	12-178	10/3/11	Garcon at TB	2-146	9/2/79	Washington at KC	13-130
11/16/86	Brooks at NYJ	9-177	10/4/64	Orr vs. Rams	5-145	11/10/13	Hilton vs. Stl.	7-130
10/8/17	Hilton vs. SF	7-177	9/27/81	Butler vs. Mia.	4-145	10/29/89	Rison vs. NE	6-129
10/6/03	Harrison at TB	11-176	10/6/02	Harrison vs. Cin.	9-145	1/3/09	*Wayne at SD	4-129
11/5/17	Hilton at Hou	5-175	11/5/06	Harrison at NE	8-145	12/23/56	Mutscheller vs. Was.	
11/11/01	Harrison vs. Mia.	9-174	12/8/63	Mackey vs. Minn.	5-144	9/27/98	Faulk vs. NO	6-128
9/25/16	Hilton vs. SD	8-174	10/10/93	Dawkins vs. Dal.	8-144	11/15/98	Harrison vs. NYJ	9-128
12/15/02	Harrison at Cle.	9-172	9/15/02	Harrison vs. Mia.	11-144	11/25/01	Harrison vs. SF	8-128
12/3/06	Harrison at Ten.	7-172	1/4/04	*Stokley vs. Den.	4-144	1/6/02	Harrison vs. Den.	9-128
9/26/10	Collie at Den.	12-171	11/16/14	Fleener vs. NE	7-144	12/22/02	Harrison vs. NYG	10-128
10/9/16	Hilton vs. Chi.	10-171 8-169	10/1/61	Moore vs. Minn.	5-143 6-143	11/7/05	Harrison at NE	9-128 4-128
12/11/83	Henry at Den.	7-168	9/18/66	Mackey at Minn. Wavne vs. Hou.	10-143	11/28/05	Harrison vs. Pit. Berry vs. Minn.	4-128 8-127
11/29/59 9/23/01	Berry vs. LA Rams Pathon vs. Buf.	7-168 9-168	12/23/07 12/14/08	Clark vs. Det.	10-143	12/8/63 10/23/94	Faulk vs. Was.	8-127
10/28/07	Wayne at Car.	7-168	9/10/00	Harrison vs. Oak.	10-141	12/23/94	Harrison vs. NYJ	12-127
10/20/07	Orr vs. Det.	9-167	9/21/03	Wayne vs. Jax.	10-141	11/25/04	Harrison at Det.	12-127
11/21/65	Moore vs. Phil.	7-163	11/16/03	Harrison vs. NYJ	9-141	9/17/06	Harrison vs. Hou.	7-127
11/15/92	Johnson vs. NE	7-163	10/2/60	Moore vs. Chi.	4-140	11/30/14	Fleener vs. Was.	4-127
9/12/10	Collie at Hou.	11-163	11/11/07	Wayne at SD	10-140	10/11/53	Taliaferro at Chi.	5-126
9/13/09	Wayne vs. Jax.	10-162	10/6/13	Hilton vs. Sea.	5-140	12/27/59	*Moore vs. NYG	3-126
10/4/87	Murray at Buf.	7-161	11/26/60	Moore vs. SF	5-139	9/17/67	Mackey vs. Atl.	8-126
9/23/68	Orr at Atl.	5-160	12/4/60	Moore vs. Det.	4-139	11/17/68	Richardson vs. Stl.	5-126
11/10/68	Orr at Det.	5-160	10/16/88	Brooks vs. TB	7-139	11/18/01	Pollard at NO	3-126
10/1/89	Brooks at NYJ	7-159	12/6/64	Orr vs. Det.	5-138	9/27/09	Wayne at Ariz.	7-126
10/8/00	Harrison at NE	13-159	12/26/99	Harrison at Cle.	14-138	11/15/09	Wayne vs. NE	10-126
9/28/03	Harrison at NO	6-158	11/17/02	Harrison vs. Dal.	14-138	10/2/54	B. Young vs. NYG	2-125
12/2/07	Wayne vs. Jax.	8-158	10/29/06	Wayne at Den.	10-138	12/12/65	Berry vs. GB	10-125
11/23/58	Moore vs. LA Rams		12/23/18	Hilton vs. NYG	7-138	12/13/70	Jefferson at Buf.	5-125
10/21/01	Harrison vs. NE	8-157	11/6/60	Berry vs. GB	10-137	11/7/76	L. Mitchell at SD	8-125
11/1/59	Berry vs. Cle.	11-156	11/6/60	Moore vs. GB	8-137	10/15/95	Dilger vs. SF	7-125
9/8/96	Dilger at NYJ	7-156	11/10/02	Harrison at Phil.	6-137	12/5/99	Harrison at Mia.	8-125
10/24/99	Harrison vs. Cin.	8-156	12/11/05	Harrison at Jax.	6-137	11/20/05	Clark at Cin.	6-125
10/22/00	Harrison vs. NE	5-156	1/21/07	*Clark vs. NE	6-137	10/9/11	Garcon at Cin.	5-125
11/18/56	Berry at Det.	6-155	9/14/08	Gonzalez at Minn.	9-137	11/25/18	Hilton vs. Mia.	7-125
10/29/61	Moore vs. Chi.	7-155	11/12/72	Havrilak at SF	6-136	12/3/67	Hawkins vs. Dal.	8-124
10/21/62	Orr at Chi.	7-155	11/9/75	Carr at Buf.	2-136	10/31/71	Perkins vs. Pit.	2-124
12/29/13	Hilton vs. Jax.	11-155	12/6/09	Garcon vs. Ten.	6-136	11/6/78	Carr vs. Was.	4-124



Date	Player	No-Yds	Date	Player	No-Yds	Date	Player	No-Yds
9/12/99	Green vs. Buf.	5-124	9/23/12	Hilton vs. Jax.	4-113	12/5/96	Harrison vs. Phil.	6-106
12/7/03	Harrison at Ten.	10-124	1/6/13	*Wayne at Balt.	9-113	11/21/04	Wayne at Chi.	6-106
11/7/05	Wayne at NE	9-124	10/26/14	Moncrief at Pit.	7-113	12/5/04	Harrison vs. Ten.	4-106
9/15/13	Hilton vs. Mia.	6-124	11/25/56	Mutscheller vs. LA Ram	ıs 5-112	12/9/10	Wayne at Ten.	4-106
10/3/59	Berry vs. Chi.	8-123	10/15/61	Mutscheller at Chi.	4-112	9/11/11	Wayne at Hou.	7-106
11/8/64	Orr at Chi.	6-123	11/27/77	McCauley at Den.	11-112	12/22/11	Wayne vs. Hou.	8-106
12/17/95	Dawkins vs. SD	6-123	11/14/93	Langhorne vs. NYJ	8-112	10/20/19	Pascal vs. Hou.	6-106
12/26/04	Stokley vs. SD	7-123	10/24/04	Stokley vs. Jax.	7-112	10/31/54	Edwards at Was.	8-105
1/24/10	*Collie vs. NYJ	7-123	1/9/05	*Clark vs. Den.	6-112	12/16/61	Orr at SF	4-105
12/8/62	Berry vs. Was.	11-122	12/24/06	Harrison at Hou.	8-112	11/17/68	Mackey vs. Stl.	5-105
12/18/77	Chester vs. NE	4-122	1/8/11	*Garcon vs. NYJ	5-112	9/23/73	Doughty vs. NYJ	5-105
12/24/05	Stokley at Sea.	5-122	12/1/63	Orr at Was.	7-111	10/26/75	M. Johnson at NYJ	3-105
10/22/06	Wayne vs. Was.	7-122	10/10/71	Mitchell at Buf.	6-111	11/23/86	Brooks at Hou.	7-105
11/27/11	Wayne vs. Car.	5-122	10/8/89	Brooks vs. Buf.	5-111	9/22/91	Johnson vs. Det.	9-105
11/23/14	Hilton vs. Jax.	4-122	11/21/99	Wilkins at Phil.	4-111	10/18/92	Hester vs. SD	8-105
9/21/15	Moncrief vs. NYJ	7-122	12/26/04	Harrison vs. SD	6-111	10/1/94	Dawkins at Buf.	6-105
11/11/79	Washington at Mia.	10-121	11/19/06	Wayne at Dal.	7-111	9/19/99	Harrison at NE	7-105
9/12/99	Harrison vs. Buf.	8-121	9/16/12	Avery vs. Min.	9-111	11/22/07	Gonzalez at Atl.	6-105
11/10/02	Wayne at Phil.	6-121	12/30/12	Hilton vs. Hou.	4-111	12/18/08	Clark at Jax.	8-105
11/3/13	Hilton at Hou.	7-121	9/20/20	Alie-Cox vs. Minn.	5-111	9/28/14	Hilton vs. Ten.	6-105
10/29/17	Doyle at Cin.	12-121	11/4/62	Orr at SF	5-110	12/24/16	Hilton at Oak.	4-105
10/26/80	Carr vs. Stl.	9-120	10/1/67	Perkins vs. SF	5-110	10/4/18	Ebron at NE	9-105
11/30/97	Dawkins at NE	7-120	12/18/77	Doughty vs. NE	5-110	12/8/19	Johnson at TB	3-105
9/16/84	Porter vs. Stl.	4-120	9/26/93	Hester vs. Cle.	7-110	11/13/60	Berry at Chi.	6-104
12/20/98	Small at Sea.	3-120	9/22/02	Harrison at Hou.	8-110	10/6/68	Mackey vs. Chi.	7-104
11/1/98	Faulk vs. NE	9-119	9/26/04	Stokley vs. GB	8-110	10/6/68	Orr vs. Chi.	2-104
10/12/03	Harrison vs. Car.	8-119	12/10/06	Wayne at Jax.	8-110	10/27/85	Capers vs. GB	5-104
9/19/04	Wayne at Ten.	7-119	12/6/20	Hilton at Hou.	8-110	9/30/90	Bentley at Phil.	3-104
10/31/04	Harrison at KC	5-119	10/21/56	Mutscheller at Chi.	5-109	12/13/92	Cash at NYJ	7-104
10/31/04	Wayne at KC Clark vs. Hou.	6-119 14-119	11/8/59	Moore at Was.	4-109 3-109	12/22/02	Wayne vs. NYG	6-104 7-104
11/8/09 9/28/14	Wayne vs. Ten.	7-119	10/21/73 10/27/85	Doughty at Det. Bouza vs. GB	6-109	12/14/08 11/12/17	Wayne vs. Det. Rogers vs. Pit.	7-104 6-104
10/4/58	Moore vs. Chi.	3-118	11/14/99	Harrison at NYG	6-109	11/12/17	Mutscheller at Was.	6-104
12/12/99	Harrison vs. NE	6-118	10/29/00	Harrison vs. Det.	9-109	11/22/64	Mackey at LA Rams	4-103
10/12/08	Wayne vs. Balt.	8-118	12/3/00	Wilkins at NYJ	7-109	12/15/96	Harrison at KC	6-103
10/12/00	Berry vs. GB	10-117	12/24/00	Harrison vs. Minn.	12-109	9/25/00	Harrison vs. Jax.	2-103
12/4/60	Berry vs. Det.	10-117	10/2/05	Harrison at Ten.	9-109	12/8/02	Wayne at Ten.	5-103
12/19/99	Harrison vs. Was.	9-117	12/1/19	Pascal vs. Ten.	7-109	1/6/07	*Clark vs. KC	9-103
12/14/03	Harrison vs. Atl.	7-117	10/12/58	Moore vs. GB@M	6-108	10/17/10	Garcon at Was.	4-103
11/20/05	Wayne at Cin.	5-117	12/17/66	Orr at SF	4-108	1/11/14	*Hilton at NE	4-103
12/1/63	Matte at Was.	7-116	9/14/80	Carr vs. Pit.	6-108	1/4/15	*Hilton vs. Cin.	6-103
11/1/59	Moore vs. Cle.	5-115	10/31/88	Brooks vs. Den.	3-108	11/25/65	Mackey at Det.	5-102
12/5/59	Moore at SF	6-115	11/19/89	Rison vs. NYJ	5-108	12/15/74	Chester vs. NYJ	8-102
1/3/71	*Hinton vs. Oak.	5-115	11/13/05	Harrison vs. Hou.	7-108	11/9/75	Doughty at Buf.	3-102
9/24/72	Havrilak vs. NYJ	4-115	12/18/08	Wayne at Jax.	7-108	11/20/77	Chester vs. NYJ	5-102
9/3/00	Harrison at KC	9-115	11/22/09	Garcon at Balt.	6-108	9/6/98	Harrison vs. Mia.	5-102
9/6/07	Wayne vs. NO	7-115	11/7/10	Tamme at Phil.	11-108	11/22/98	Faulk at Buf.	8-102
12/11/16	Hilton vs. Hou.	9-115	11/4/12	Avery vs. Mia.	5-108	11/14/04	Clark vs. Hou.	3-102
9/30/18	Hilton vs. Hou.	4-115	10/18/20	M. Johnson vs. Cin.	5-108	11/25/12	Wayne vs. Buf.	8-102
11/30/58	Berry vs. SF	9-114	10/20/57	Mutscheller at Det.	5-107	11/4/12	Hilton vs. Mia.	6-102
9/24/72	Mitchell vs. NYJ	8-114	11/15/64	Moore vs. Minn.	3-107	12/28/58	*Moore at NYG	6-101
12/12/76	Carr vs. Buf.	4-114	11/24/02	Harrison at Den.	11-107	10/15/78	Doughty vs. NYJ	7-101
12/13/81	Carr at Was.	6-114	11/21/10	Wayne at NE	8-107	11/26/89	Brooks vs. SD	8-101
11/4/07	Addai vs. NE	5-114	11/14/13	Fleener at Ten.	8-107	11/19/95	Dawkins at NE	4-101
11/9/08	Wayne at Pit.	6-114	12/8/13	Rogers at Cin.	6-107	12/16/01	Pollard vs. Atl.	5-101
11/29/15	Moncrief vs. TB	8-114	10/19/14	Hilton vs. Cin.	7-107	12/1/02	Harrison vs. Hou.	9-101
10/2/60	Berry vs. Chi.	7-113	9/28/75	Doughty vs. Oak.	5-106	12/10/06	Harrison at Jax.	6-101
10/19/69	Orr at NO	5-113	10/10/76	Chester vs. Mia.	5-106	11/12/20	Pittman Jr. at Ten.	7-101
9/29/85	Butler at NYJ	4-113	11/17/91	Brooks vs. Chi.	7-106	10/20/57	Moore at Det.	6-100
9/10/06	Harrison at NYG	9-113	11/29/92	Arbuckle vs. Buf.	9-106	11/18/62	Orr at GB	5-100



Date	Player	No-Yds
10/24/65	Orr vs. LA Rams	5-100
10/31/71	Richardson vs. Pit.	4-100
11/10/91	Hester at NYJ	5-100
12/14/97	Dilger at NYJ	5-100
10/26/03	Harrison vs. Hou.	8-100
11/16/03	Clark vs. NYJ	5-100
11/18/12	Hilton at N.E.	6-100
12/2/12	Hilton at Det.	6-100
9/29/13	Wayne at Jax.	5-100
12/23/17	Hilton vs. Bal.	6-100

*Postseason Game

LEADERS: Marvin Harrison, 60; Reggie Wayne, 46; T.Y. Hilton, 37; Raymond Berry, 24; Lenny Moore, 19; Jimmy Orr, 18; Roger Carr, 10; Dallas Clark, 10; Bill Brooks, 9; John Mackey, 8; Pierre Garcon, 8; Brandon Stokley, 7; Glenn Doughty, 6; Jim Mutscheller, 6; Sean Dawkins, 5; Willie Richardson, 5; Raymond Chester, 4; Marshall Faulk, 4; Jessie Hester, 4; Donte Moncrief, 4; Austin Collie, 3; Ken Dilger, 3; Coby Fleener, 3; Anthony Gonzalez, 3; Eddie Hinton, 3; Ray Perkins, 3; Andre Rison, 3; Terrence Wilkins, 3; Donnie Avery, 2; Ray Butler, 2; Sam Havrilak, 2; Anthony Johnson, 2; Marcus Johnson, 2; Reggie Langhorne, 2; Tom Mitchell, 2; Zach Pascal, 2; Marcus Pollard, 2; Torrance Small, 2; Joe Washington, 2; Joseph Addai, 1; Mo Alie-Cox, 1; Charles Arbuckle, 1; Albert Bentley, 1; Matt Bouza, 1; Wayne Capers, 1; Kerry Cash, 1; Jack Doyle, 1; Eric Ebron, 1; Dan Edwards, 1; E. G. Green, 1; Alex Hawkins, 1; Bernard Henry, 1; Roy Jefferson, 1; Marshall Johnson, 1; Tom Matte, 1; Don McCauley, 1; Lydell Mitchell, 1; Walter Murray, 1; Jerome Pathon, 1; Michael Pittman Jr., 1; Tracy Porter, 1; Chester Rogers, 1; Da'Rick Rogers, 1; George Taliaferro, 1; Jacob Tamme, 1; Buddy Young, 1.

AGAINST OPPONENT: Jets, 26; Patriots, 25; Texans, 23; Lions, 20; Washington, 20; Jaguars, 19; Bears, 17; Titans, 17; 49ers, 15; Bills, 15; Dolphins, 13; Bengals, 12; Broncos, 12; Vikings, 12; Chargers, 11; Packers, 11; Eagles, 10; Giants, 10; Rams, 10; Chiefs, 9; Browns, 8; Steelers, 8; Ravens, 7; Cowboys, 6; Falcons, 6; Saints, 6; Buccaneers, 5; Cardinals, 5; Raiders, 4; Seahawks, 4; Panthers, 3.

TWO 100-YARD RECEIVERS: Mutscheller (107), Moore (100) at Det. 10/20/57; Berry (178), Moore (101) at NYG 12/28/58*; Berry (156), Moore (115) vs. Cle. 11/1/59; Moore (109), Mutscheller (103) at Was. 11/8/59; Moore (140), Berry (113) vs. Chi. 10/2/60; Berry (137), Moore (137) vs. GB 11/6/60; Berry (181), Moore (139) vs. SF 11/26/60; Moore (139), Berry (117) vs. Det. 12/4/60; Orr (131), Berry (127) vs. Was. 12/8/62; Matte (116), Orr (111) at Was. 12/1/63; Mackey (144), Berry (127) vs. Min. 12/8/63; Berky (131), Orr (131) vs. Was. 11/6/66; Mackey (104), Orr (104) vs. Chi. 10/6/68; Richardson (126), Mackey (105) vs. St. 11/17/68; Perkins (124), Richardson (100) vs. Pit. 10/31/71; Havrilak (115), T. Mitchell (114) vs. NYJ 9/24/72; Carr (136), Doughty (102) at Buf. 11/9/75; Chester (122), Doughty (110) vs. NE 12/18/77; Bouza (109), Capers (104) vs. GB 10/27/85; Green (124), Harrison (121) vs. Buf. 9/12/99; Wilkins (148), Harrison (103) vs. Jax. 9/25/00; Pathon (168), Harrison (146) vs. Buf. 9/23/01; Harrison (137), Wayne (121) at Phi. 1/10/02; Harrison (128), Wayne (104) vs. GB 9/26/04; Harrison (119), Wayne (194) at Chi. 11/10/04; Stokley (133), Harrison (106) vs. Ten. 12/5/04; Stokley (123), Harrison (111) vs. SD 12/26/04; Wayne (221), Clark (102) vs. Hou. 11/14/04; Stokley (153), Harrison (106) vs. Ten. 12/5/04; Stokley (123), Harrison (111) vs. Den. 12/1/06; Wayne (110), Harrison (110), Harrison (127) vs. Hou. 9/17/06; Wayne (110), Harrison (101) at Jax. 12/10/06; Clark (125), Wayne (104) vs. Det. 12/14/08; Wayne (108), Clark (105) at Jax. 12/18/08; Garcon (151), Collie (123) vs. NYJ 1/24/10*; Avery (108), Hilton (102) vs. Mas. 11/30/14, Total: 43



1.0	- P I	II S	RFC	FPT	I O N	GAMES	(79)
. I U) - F L	. บ ง	nEG		I U IV	UAIVIES	(/ 3 /

Date	Player	No-Yds	Date	Player	No-Yds	Date	Player	No-Yds
10/3/10	Wayne at Jax.	15-196	12/29/13	Hilton vs. Jax.	11-155	11/18/79	McCauley at NE	10-80
12/26/99	Harrison at Cle.	14-138	9/24/67	Richardson at Phi.	11-184	12/2/79	Washington at NYJ	10-57
11/17/02	Harrison vs. Dal.	14-138	9/28/70	Hinton vs. KC	11-190	9/15/91	Johnson at LA Raider	s 10-89
11/8/09	Clark vs. Hou.	14-119	11/10/74	Mitchell vs. Den.	11-90	11/24/91	Brooks vs. GB@M	10-70
12/5/10	Wayne vs. Dal.	14-200	11/27/77	McCauley at Den.	11-112	11/7/93	Johnson at Was.	10-83
12/15/74	Mitchell vs. NYJ	13-82	10/11/81	Dickey vs. Cin.	11-88	12/1/96	Faulk vs. Buf.	10-78
9/2/79	Washington at KC	13-130	11/8/81	McMillan vs. NYJ	11-68	9/10/00	Harrison vs. Oak.	10-141
9/26/99	Harrison at SD	13-196	9/1/91	Johnson vs. NE	11-87	12/22/02	Harrison vs. NYG	10-128
10/8/00	Harrison at NE	13-159	9/15/02	Harrison vs. Mia.	11-144	9/21/03	Wayne vs. Jax.	10-141
10/7/12	Wayne vs. GB	13-212	10/21/02	James at Pit.	11-82	12/7/03	Harrison at Ten.	10-124
1/4/14	*Hilton vs. KC	13-224	11/3/02	Harrison vs. Ten.	11-99	9/19/04	Harrison at Ten.	10-98
11/10/57	Berry at Was.	12-224	11/24/02	Harrison at Den.	11-107	1/9/05	*Wayne vs. Den.	10-221
12/28/58	*Berry at NYG	12-178	10/6/03	Harrison at TB	11-176	12/18/05	Wayne vs. SD	10-91
11/28/76	Mitchell vs. NYJ	12-64	9/26/04	Wayne vs. GB	11-184	10/29/06	Wayne at Den.	10-138
11/7/93	Langhorne at Was.	12-203	1/24/10	*Garcon vs. NYJ	11-151	2/4/07	*Addai vs. Chi.	10-66
12/24/00	Harrison vs. Minn.	12-109	9/12/10	Collie at Hou.	11-163	11/11/07	Wayne at SD	10-140
12/23/01	Harrison vs. NYJ	12-127	9/12/10	Clark at Hou.	11-80	12/23/07	Wayne vs. Hou.	10-143
10/13/02	Harrison vs. Balt.	12-150	11/7/10	Tamme at Phi.	11-108	9/7/08	Wayne vs. Chi.	10-86
11/25/04	Harrison at Det.	12-127	11/7/10	Wayne at Phi.	11-83	9/13/09	Wayne vs. Jax.	10-162
12/14/08	Clark vs. Det.	12-142	9/28/58	Berry vs. Det.	10-149	10/11/09	Addai at Ten.	10-53
12/30/07	Wayne vs. Ten.	12-87	10/25/59	Berry vs. GB	10-117	11/15/09	Wayne vs. NE	10-126
11/1/09	Wayne vs. SF	12-147	11/6/60	Berry vs. GB	10-137	12/7/14	Hilton at Cle.	10-150
9/26/10	Collie at Den.	12-171	12/4/60	Berry vs. Det.	10-117	1/4/15	*Herron vs. Cin.	10-85
10/29/17	Doyle at Cin.	12-121	12/12/65	Berry vs. GB	10-125	10/9/16	Hilton vs. Chi.	10-171
11/1/59	Berry vs. Cle.	11-156	11/6/66	Berry vs. Was.	10-131	12/2/18	Ebron at Jax.	10-81
10/23/60	Berry at Det.	11-186	11/12/78	McCauley at Sea.	10-88	*Postseas	on Game	
12/8/62	Berry vs. Was.	11-122	11/11/79	Washington at Mia.	10-121			

LEADERS: Marvin Harrison, 16; Reggie Wayne, 16; Raymond Berry 11; T.Y. Hilton, 4; Dallas Clark, 3; Anthony Johnson, 3; Don McCauley, 3; Lydell Mitchell, 3; Joe Washington, 3; Joseph Addai, 2; Austin Collie, 2; Bill Brooks, 1; Curtis Dickey, 1; Jack Doyle, 1; Eric Ebron, 1; Marshall Faulk, 1; Pierre Garcon, 1; Daniel Herron, 1; Eddie Hinton, 1; Edgerrin James, 1; Reggie Langhorne, 1; Randy McMillan, 1; Willie Richardson, 1; Jacob Tamme, 1.

TWO 10-PLUS RECEIVERS: Langhorne (12), Johnson (10) at Was. 11/7/93; Collie (11), Clark (11) at Hou. 9/12/10; Tamme (11), Wayne (11) at Phi. 11/7/10: Total: 3



			ΥE	A R - B	Y - Y E
SCORI	NG	TD	PAT	FG	TP
1953	Bert Rechichar	3	0-0	5-12	33
1954	Gary Kerkorian	1	11-12	5-10	32
1955	Bert Rechichar	0	25-26	10-24	55
1956	Lenny Moore	9	0-0	0-0	54
1957	Lenny Moore	11	0-0	0-0	66
1958	Lenny Moore	14	0-0	0-0	84
1959	Raymond Berry	14	0-0	0-0	84
1960	Lenny Moore	13	0-0	0-0	78
1961	Steve Myhra	0	33-34	21-39	96
1962	Dick Bielski	2	25-28	11-25	70
1963	Jim Martin	0	32-35	24-39	104
1964	Lenny Moore	20	0-0	0-0	120
1965	Lou Michaels	0	48-48	17-28	101
1966	Lou Michaels	0	35-36	21-39	98
1967	Lou Michaels	0	46-48	20-37	106
1968	Lou Michaels	0	48-50	18-28	102
1969	Tom Matte	13	0-0	0-0	78
1970	Jim O'Brien	0	36-38	19-34	93
1971	Jim O'Brien	0	35-36	20-29	95
1972	Jim O'Brien	2	24-24	13-31	75
1973	George Hunt	0	22-24	16-28	70
1974	Toni Linhart	0	22-22	12-20	58
1975	Lydell Mitchell	15	0-0	0-0	90
1976	Toni Linhart	0	49-51	20-27	109
1977	Toni Linhart	0	32-35	17-26	83
1978	Toni Linhart	0	27-31	8-17	51
1979	Steve Mike-Mayer	0	28-29	11-20	61
1980	Steve Mike-Mayer	0	43-46	12-23	79
1981	Curtis Dickey	10	0-0	0-0	60
1982	Mike Wood	0	6-6	6-10	24
1983	Raul Allegre	0	22-24	30-35	112
1984	Raul Allegre	0	14-14	11-18	47
1985	Raul Allegre	0	36-39	16-26	84
1986	Dean Biasucci	0	26-27	13-25	65
1987	Dean Biasucci	0	24-24	24-27	96
1988	Dean Biasucci	0	39-40	25-32	114
1989 1990	Dean Biasucci	U N	31-32	21-27	94
.000	Dean Biasucci Dean Biasucci	0	32-33	17-24	83
1991 1992	Dean Biasucci	0	14-14 24-24	15-26 16-29	59 72
1993	Dean Biasucci	0	15-16	26-31	93
1994	Dean Biasucci	0	37-37	16-24	85
1995	Marshall Faulk	14	0-0	0-0	84
1996	Cary Blanchard	0	27-27	36-40	135
1997	Cary Blanchard	0	21-21	32-41	117
1998	Mike Vanderjagt	0	23-23	27-31	104
1999	Mike Vanderjagt	0	43-43	34-38	145
2000	Mike Vanderjagt	0	46-46	25-27	121
2001	Mike Vanderjagt	0	41-42	28-34	125
2002	Mike Vanderjagt	0	34-34	23-31	103
2003	Mike Vanderjagt	0	46-46	37-37	157
2004	Mike Vanderjagt	0	59-60	20-25	119
2005	Mike Vanderjagt	0	52-52	23-25	121
2006	Adam Vinatieri	0	38-38	25-28	113
2007	Adam Vinatieri	0	49-51	23-29	118
2008	Adam Vinatieri	0	43-43	20-25	103
2009	Joseph Addai	13	0-0	0-0	78
2010	Adam Vinatieri	0	51-51	26-28	129

	A 11 E E	ADLIIO				
ı	SCORI	NG	TD	PAT	FG	TP
	2011	Adam Vinatieri	0	24-24	23-27	93
	2012	Adam Vinatieri	0	37-37	26-33	115
	2013	Adam Vinatieri	0	34-34	35-40	139
	2014	Adam Vinatieri	0	50-50	30-31	140
	2015	Adam Vinatieri	0	32-35	25-27	107
	2016	Adam Vinatieri	0	44-44	27-31	125
	2017	Adam Vinatieri	0	22-24	29-34	109
	2018	Adam Vinatieri	0	44-47	23-27	113
	2019	Adam Vinatieri	0	22-28	17-25	73
	2020	Rodrigo Blankensh	nip 0	43-45	32-37	139



Adam Vinatieri led the team in scoring for a franchise-record 13 seasons.



			Y	E A R	- B Y	- Y
RUSI	IING	Yards	Attempts	Avg.	Long	TD
1953	John Huzvar	515	119	4.3	36	4
1954	Buddy Young	311	70	4.4	57	2
1955	Alan Ameche	961	213	4.5	79	9
1956	Alan Ameche	858	178	4.8	43	8
1957	Alan Ameche	493	144	3.4	49	5
1958	Alan Ameche	791	171	4.6	22	8
1959	Alan Ameche	679	178	3.8	26	7
1960	Lenny Moore	374	91	4.1	57	4
1961	Joe Perry	675	168	4.0	27	3
1962	Lenny Moore	470	106	4.4	25	2
1963	Tom Matte	541	133	4.1	31	4
1964	Lenny Moore	584	157	3.7	32	16
1965	Jerry Hill	516	147	3.5	20	5
1966	Tony Lorick	524	143	3.7	41	3
1967	Tom Matte	636	147	4.3	30	9
1968	Tom Matte	662	183	3.6	23	9
1969	Tom Matte	909	235	3.9	26	11
1970	Norm Bulaich	426	139	3.0	15	3
1970	Norm Bulaich	741	152	4.9	67	8
1972	Don McCauley	675	178	3.8	36	2
1973	Lvdell Mitchell	963	253	3.8	36	2
1974	,		253 214	3.5	31	5
	Lydell Mitchell	757				
1975	Lydell Mitchell	1193	289	4.1	70	11
1976	Lydell Mitchell	1200	289	4.2	43	5
1977	Lydell Mitchell	1159	301	3.9	64	3
1978	Joe Washington	956	240	4.0	29	0
1979	Joe Washington	884	242	3.6	26	4
1980	Curtis Dickey	800	176	4.5	51t	11
1981	Curtis Dickey	779	164	4.8	67t	7
1982	Randy McMillan	305	101	3.0	13	1
1983	Curtis Dickey	1122	254	4.4	56	4
1984	Randy McMillan	705	163	4.3	31	5
1985	Randy McMillan	858	190	4.5	38	7
1986	Randy McMillan	609	189	3.2	28	3
1987	Eric Dickerson	1011	223	4.5	53	5
1988	Eric Dickerson	1659	388	4.3	41t	14
1989	Eric Dickerson	1311	314	4.2	21t	7
1990	Eric Dickerson	677	166	4.1	43	4
1991	Eric Dickerson	536	167	3.2	28	2
1992	Anthony Johnson	592	178	3.3	19	0
1993	Roosevelt Potts	711	179	4.0	34	0
1994	Marshall Faulk	1282	314	4.1	52	11
1995	Marshall Faulk	1078	289	3.7	40	11
1996	Marshall Faulk	587	198	3.0	43	7
1997	Marshall Faulk	1054	264	4.0	45	7
1998	Marshall Faulk	1319	324	4.1	68t	6
1999	Edgerrin James	1553	369	4.2	72	13
2000	Edgerrin James	1709	387	4.4	30	13
2001	Dominic Rhodes	1104	233	4.7	77t	9
2002	Edgerrin James	989	277	3.6	20	2
2003	Edgerrin James	1259	310	4.1	43	11
2004	Edgerrin James	1548	334	4.6	40	9
2005	Edgerrin James	1506	360	4.2	33	13
2006	Joseph Addai	1081	226	4.8	41	7
2007	Joseph Addai	1072	261	4.1	23	12
2008	Joseph Addai	544	155	3.5	23	5
2009	Joseph Addai	828	219	3.8	21t	10
2010	Donald Brown	497	129	3.9	49	2

•							
	RUSH	HING	Yards	Attempts	Avg.	Long	TD
	2011	Donald Brown	645	134	4.8	80t	5
	2012	Vick Ballard	814	211	3.9	26	2
	2013	Donald Brown	537	102	5.3	51t	6
	2014	Trent Richardson	579	159	3.3	27	3
	2015	Frank Gore	967	260	3.7	37t	6
	2016	Frank Gore	1025	263	3.9	22	4
	2017	Frank Gore	961	261	3.7	21	3
	2018	Marlon Mack	908	195	4.7	49	9
	2019	Marlon Mack	1091	247	4.4	63t	8
	2020	Jonathan Taylor	1169	232	5.0	62t	11



Edgerrin James led the Colts in rushing for a team-record six seasons.



				T E	An-	DI	- T I	
PASS	SING A	ttempts	Comp.	Pct.	Yards	TD	Int	
1953	Fred Enke	169	71	42.0	1054	8	15	
1954	Gary Kerkorian	217	117	53.9	1515	9	12	
1955	George Shaw	237	119	50.2	1586	10	19	
1956	John Unitas	198	110	55.6	1498	9	10	
1957	John Unitas	301	172	57.1	2550	24	17	
1958	John Unitas	263	136	51.7	2007	19	7	
1959	John Unitas	367	193	52.6	2899	32	14	
1960	John Unitas	378	190	50.3	3099	25	24	
1961	John Unitas	420	229	54.5	2990	16	24	
1962	John Unitas	389	222	57.1	2967	23	23	
1963	John Unitas	410	237	57.8	3481	20	12	
1964	John Unitas	305	158	51.8	2824	19	6	
1965	John Unitas	282	164	58.2	2530	23	12	
1966	John Unitas	348	195	56.0	2748	22	24	
1967	John Unitas	436	255	58.5	3428	20	16	
1968	Earl Morrall	317	182	57.4	2909	26	17	
1969	John Unitas	327	178	54.4	2342	12	20	
1970	John Unitas	321	166	51.7	2213	14	18	
1971	John Unitas	176	92	52.3	942	3	9	
1972	Marty Domres	222	115	51.8	1392	11	6	
1973	Marty Domres	191	93	48.7	1153	9	13	
1974	Bert Jones	270	143	53.0	1610	8	12	
1975	Bert Jones	344	203	59.0	2483	18	8	
1976	Bert Jones	343	207	60.4	3104	24	9	
1977	Bert Jones	393	224	57.0	2686	17	11	
1978	Bill Troup	296	154	52.0	1882	10	21	
1979	Greg Landry	457	270	59.1	2932	15	15	
1980	Bert Jones	446	248	55.6	3134	23	21	
1981	Bert Jones	426	244	57.3	3094	21	20	
1982	Mike Pagel	221	111	50.2	1281	5	7	
1983	Mike Pagel	328	163	49.7	2353	12	17	
1984	Mike Pagel	212	114	53.8	1426	8	8	
1985	Mike Pagel	394	199	50.5	2414	14	15	
1986	Jack Trudeau	417	204	48.9	2225	8	18	
1987	Jack Trudeau	229	128	55.9	1587	6	6	
1988	Chris Chandler	233	129	55.4	1619	8	12	
1989	Jack Trudeau	362	190	52.5	2317	15	13	
1990	Jeff George	334	181	54.2	2152	16	13	
1991	Jeff George	485	292	60.2	2910	10	12	
1992	Jeff George	306	167	54.6	1963	7	15	
1993	Jeff George	407	234	57.5	2526	8	6	
1994	Jim Harbaugh	202	125	61.9	1440	9	6	
1995	Jim Harbaugh	314	200	63.7	2575	17	5	
1996	Jim Harbaugh	405	232	57.3	2630	13	11	
1997	Jim Harbaugh	309	189	61.2	2060	10	4	
1998	Peyton Manning	575	326	56.7	3739	26	28	
1999	Peyton Manning	533	331	62.1	4135	26	15	

PASS	SING A	tempts	Comp.	Pct.	Yards	TD	Int
2000	Peyton Manning	571	357	62.5	4413	33	15
2001	Peyton Manning	547	343	62.7	4131	26	23
2002	Peyton Manning	591	392	66.3	4200	27	19
2003	Peyton Manning	566	379	67.0	4267	29	10
2004	Peyton Manning	497	336	67.6	4557	49	10
2005	Peyton Manning	453	305	67.3	3747	28	10
2006	Peyton Manning	557	362	65.0	4397	31	9
2007	Peyton Manning	515	337	65.4	4040	31	14
2008	Peyton Manning	555	371	8.66	4002	27	12
2009	Peyton Manning	571	393	8.66	4500	33	16
2010	Peyton Manning	679	450	66.3	4700	33	17
2011	Curtis Painter	243	132	54.3	1541	6	9
2012	Andrew Luck	627	339	54.1	4374	23	18
2013	Andrew Luck	570	343	60.2	3822	23	9
2014	Andrew Luck	616	380	61.7	4761	40	16
2015	Andrew Luck	293	162	55.3	1881	15	12
2016	Andrew Luck	545	346	63.5	4240	31	13
2017	Jacoby Brissett	469	276	58.8	3098	13	7
2018	Andrew Luck	639	430	67.3	4593	39	15
2019	Jacoby Brissett	447	272	60.9	2942	18	6
2020	Philip Rivers	543	369	68.0	4169	24	11



John Unitas led the Colts in passing for a franchise-record 15 seasons.



				YEA	R - B \	- Y
RECE	PTIONS	No.	Yards	Avg.	Long	TD
1953	Dan Edwards	35	312	8.9	32	3
1954	Dan Edwards	40	531	13.3	42	1
1955	Jim Mutscheller	33	518	15.7	48	7
1956	Jim Mutscheller	44	715	16.3	53	6
1957	Raymond Berry	47	800	17.0	67	6
1958	Raymond Berry	56	794	14.2	54	9
1959	Raymond Berry	66	959	14.5	55	14
1960	Raymond Berry	74	1298	17.5	70	10
1961	Raymond Berry	75	837	11.6	44	0
1962	Jimmy Orr	55	974	17.7	80	11
1963	Tom Matte	48	466	9.7	49	1
1964	Raymond Berry	43	663	15.4	46	6
1965	Raymond Berry	58	739	12.7	40	7
1966	Raymond Berry	56	786	14.0	40	7
1967	Willie Richardson	63	860	13.7	31	8
1968	John Mackey	45	644	14.3	45	5
1969	Willie Richardson	43	646	15.0	39	3
1970	Eddie Hinton	47	733	15.3	40	5
1971	Tom Mitchell	33	402	12.2	35	0
1972	Tom Mitchell	40	494	12.3	34	4
1973	Glenn Doughty	25	587	23.5	66	4
1974	Lydell Mitchell	72	544	7.6	24	2
1975	Lydell Mitchell	60	544	9.1	35	4
1976	Lydell Mitchell	60	555	9.3	40	3
1977	Lydell Mitchell	71	620	8.7	38	4
1978	Joe Washington	45	377	8.4	33	1
1979	Joe Washington	82	750	9.1	43t	3
1980	Roger Carr	61	924	15.1	43	5
1981	Randy McMillan	50	466	9.3	31	1
1982	Matt Bouza	22	287	13.0	34	2
1983	Bernard Henry	30	416	13.9	40t	4
1984	Ray Butler	43	664	15.4	74t	6
1985	Pat Beach	36	376	10.4	30	6
1986	Matt Bouza	71	830	11.7	33	5
1987	Bill Brooks	51	722	14.2	52t	3
1988	Bill Brooks	54	867	16.1	53t	3
1989	Bill Brooks	63	919	14.6	55t	4
1990	Albert Bentley	71	664	9.4	73	2
1991	Bill Brooks	72	888	12.3	46	4
1992	Reggie Langhorne	65	811	12.5	34	1
1993	Reggie Langhorne	85	1038	12.2	72t	3
1994	Floyd Turner	52	593	11.4	28	6
1995	Marshall Faulk	56	475	8.5	34	3
1996	Marvin Harrison	64	836	13.1	41	8
1997	Marvin Harrison	73	866	11.9	44	6
1998	Marshall Faulk	86	908	10.6	78t	4
1999	Marvin Harrison	115	1663	14.5	57t	13
1000	111111111111111111111111111111111	110	1000	1 1.0	0, 0	10

RECE	PTIONS	No.	Yards	Avg.	Long	TD
2000	Marvin Harrison	102	1413	13.9	78t	14
2001	Marvin Harrison	109	1524	14.0	68	15
2002	Marvin Harrison	143	1722	12.0	69	11
2003	Marvin Harrison	94	1272	13.5	79t	10
2004	Marvin Harrison	86	1113	12.9	59	15
2005	Reggie Wayne	83	1055	12.7	66t	5
2006	Marvin Harrison	95	1366	14.4	68t	12
2007	Reggie Wayne	104	1510	14.5	64	10
2008	Reggie Wayne	82	1145	14.0	65t	6
2009	Reggie Wayne	100	1264	12.6	65t	10
	Dallas Clark	100	1106	11.1	80t	10
2010	Reggie Wayne	111	1355	12.2	50	6
2011	Reggie Wayne	75	960	12.8	56t	4
2012	Reggie Wayne	106	1355	12.8	33	5
2013	T.Y. Hilton	82	1083	13.2	73t	5
2014	T.Y. Hilton	82	1345	16.4	73t	7
2015	T.Y. Hilton	69	1124	16.3	87t	5
2016	T.Y. Hilton	91	1448	15.9	63t	6
2017	Jack Doyle	80	690	8.6	26	4
2018	T.Y. Hilton	76	1270	16.7	68t	6
2019	T.Y. Hilton	45	501	11.1	35	5
2020	Nyheim Hines	63	482	7.7	29t	4
		7	100			



Marvin Harrison led the team in receptions for a franchiserecord nine seasons.



YEAR-BY-YEAR LEADERS

				YEA	R - B Y	- Y
KICKO	OFF RETURNS	No.	Yards	Avg.	Long	TD
1953	Larry Coutre	12	318	26.5	78	0
1954	Buddy Young	13	308	23.7	30	0
1955	Bob White	14	400	28.6	54	0
1956	Billy Vessels	16	379	23.7	42	0
1957	Jack Call	14	329	23.5	45	0
1958	Lenny Lyles	11	398	36.2	103t	2
1959	Johnny Sample	17	457	26.9	80	0
1960	Johnny Sample	18	519	28.8	94	1
1961	Lenny Lyles	28	672	24.0	64	0
1962	Bake Turner	20	504	25.2	37	0
1963	Tom Matte	16	331	20.7	34	0
1964	Tony Lorick	13	385	29.6	71	0
1965	Alvin Haymond	20	614	30.7	53	0
1966	Lenny Moore	18	453	25.2	54	0
1967	Lenny Moore	16	392	24.4	37	0
1968	Preston Pearson	15	527	30.4	102t	2
1969	Jim Duncan	19	560	29.5	92	1
1970	Jim Duncan	20	707	35.4	99	1
1971	Charlie Pittman	14	330	23.6	37	0
1972	Bruce Laird	29	843	29.1	73	0
1973	Cotton Speyrer	17	496	29.1	101t	1
1974	Bruce Laird	19	499	26.3	55	0
1975	Bruce Laird	31	799	25.8	65	0
1976	Howard Stevens	30	710	23.7	83	0
1977	Bruce Laird	24	541	22.5	35	0
1978	Marshall Johnson		927	22.6	57t	0
1979	Nesby Glasgow	50	1126	22.5	58t	0
1980	Nesby Glasgow	33	743	22.5	44t	0
1981	Zachary Dixon	36	737	20.5	46t 33t	0
1982	Larry Anderson	27 20	517	19.1 24.5		0
1983 1984	Kendall Williams Phil Smith	32	490		90t	1
1984	Albert Bentley	27	651 674	20.3 25.0	96t 48t	0
1986	Albert Bentley	32	687	21.5	37t	0
1987	Albert Bentley	22	500	22.7	45t	0
1988	Albert Bentley	39	775	19.9	40t	0
1989	Clarence Verdin	19	371	19.5	29t	0
1990	Stacey Simmons	19	348	18.3	34t	0
1991	Clarence Verdin	36	689	19.1	88t	1
1992	Clarence Verdin	39	815	20.9	42t	0
1993	Clarence Verdin	50	1050	21.0	38t	0
1994	Ronald Humphrey		783	22.4	95t	1
1995	Aaron Bailey	21	495	23.6	95t	1
1996	Aaron Bailey	43	1041	24.2	95t	1
1997	Aaron Bailey	55	1206	21.9	61t	0
1998	Aaron Bailey	34	759	22.3	44t	0
1999	Terrence Wilkins	51	1134	22.2	97t	1
2000	Jerome Pathon	26	583	22.4	48	0
2001	Terrence Wilkins	44	1007	22.9	50	0
2002	Troy Walters	53	1150	21.7	44	0
2003	Brad Pyatt	19	544	28.6	90	0
2004	Dominic Rhodes	48	1188	24.8	88t	1
2005	Dominic Rhodes	41	855	20.9	39	0
2006	Terrence Wilkins	52	1272	24.5	70	0
2007	T.J. Rushing	31	714	23.0	47	0
2008	Pierre Garcon	22	475	21.6	39	0
2009	Chad Simpson	38	898	23.6	93t	1

2010 Justin Tryon

14

299

21.4

39 0

Ē	ın L	LADLIIO						
	KICKO	FF RETURNS	No.	Yards	Avg.	Long	TD	
	2011	Joe Lefeged	31	578	18.6	51	0	
	2012	Cassius Vaughn	10	209	20.9	40	0	
	2013	David Reed	24	590	24.6	39	0	
	2014	Josh Cribbs	19	608	32.0	76	0	
	2015	Quan Bray	21	570	27.1	60	0	
	2016	Jordan Todman	16	478	29.9	99t	1	
	2017	Quan Bray	18	430	23.9	60	0	
	2018	Zach Pascal	14	297	21.2	29	0	
	2019	Zach Pascal	10	263	26.3	47	0	
	2020	Isaiah Rodgers	24	692	28.8	101t	1	



Terrence Wilkins holds the franchise single-season record for kickoff return yards with 1,272 in 2006.



				YE	: A K -	B A	- Y
PUNT	RETURNS	No.	Yards	Avg.	Long	TD	FC
1953	George Taliaferro	10	31	3.1	7	0	
1954	Buddy Young	14	60	4.3	16	0	
1955	Bert Rechichar	30	121	4.0	24	0	
1956	Carl Taseff	27	233	8.6	90	1	
1957	Bert Rechichar	22	233 71	3.2	22	0	
1958	Carl Taseff	29	196	6.8	33	0	
1959	Carl Taseff	15	104	6.9	25	0	
1960	Johnny Sample	14	101	7.2	26	0	
1961	Bob Boyd	18	173	9.6	46	0	
1962	Bake Turner	9	94	10.4	43	0	
1963	Jerry Logan	28	279	10.0	38	0	0
1964	Wendell Harris	17	214	12.6	39	0	5
1965	Alvin Haymond	41	403	9.8	55	0	9
1966	Alvin Haymond	40	347	8.7	64	0	8
1967	Alvin Haymond	26	155	6.0	31	0	4
1968	Rick Volk	25	198	7.9	24	0	7
1969	Rick Volk	10	58	5.8	14	0	6
1970	Ron Gardin	28	330	11.8	80	1	20
1971	Rick Volk	22	118	5.4	18	0	20
1972	Bruce Laird	34	303	8.9	42	0	11
1973	Bruce Laird	15	72	4.8	13	0	6
1974	Tim Berra	16	114	7.1	14	0	2
1975	Howard Stevens	36	396	11.0	53	0	8
1976	Howard Stevens	39	31	7.9	44	0	9
1977	Howard Stevens	34	301	8.9	24	0	6
1978	Marshall Johnson	25	143	5.7	17	0	10
1979	Nesby Glasgow	44	352	8.0	75t	1	11
1980	Nesby Glasgow	23	187	8.1	20	0	15
1981	David Shula	10	50	5.0	11	0	7
1982	Larry Anderson	8	54	6.8	28t	0	4
1983	Larry Anderson	20	138	6.9	20t	0	4
1984	Larry Anderson	27	182	6.7	19t	0	7
1985	Robbie Martin	40	443	11.1	70t	1	7
1986	Bill Brooks	18	141	7.8	18t	0	7
	Bill Brooks	22	136	6.2	17t	0	9
1987							
1988	Clarence Verdin	22	239	10.9	73t	1	7
1989	Clarence Verdin	23	296	12.9	49t	1	5
1990	Clarence Verdin	28	352	12.6	36t	0	3
1991	Clarence Verdin	25	163	6.6	22t	0	10
1992	Clarence Verdin	24	268	11.2	84t	2	12
1993	Clarence Verdin	30	173	5.8	24t	0	17
1994	Dewell Brewer	42	339	8.1	75t	1	8
1995	Ray Buchanan	16	113	7.1	17t	0	4
1996	Marvin Harrison	18	177	9.8	31t	0	9
1997	Brian Stablein	17	133	7.8	20t	0	9
1998	Aaron Bailey	19	176	9.3	33t	0	4
1999	Terrence Wilkins	41	388	9.5	39t	1	17
2000	Terrence Wilkins	29	240	8.3	36	0	13
2001	Terrence Wilkins	21	219	10.4	78	1	4
2002	Troy Walters	35	270	7.7	34	Ö	15
2002	Brad Pyatt	12	110	9.5	21	0	8
	,					-	-
2004	Jason David	8	50	6.3	13	0	4
2005	Troy Walters	21	172	8.2	29	0	25
2006	Terrence Wilkins	21	193	9.2	82t	1	13
2007	T.J. Rushing	19	249	13.1	90t	1	14
2008	Keiwan Ratliff	16	89	5.6	19	0	12
2009	T.J. Rushing	21	119	5.7	22	0	22
2010	Blair White	10	80	8.0	18	0	14

	-/						
PUNT	RETURNS	No.	Yards	Avg.	Long	TD	FC
2011	Pierre Garcon	16	44	2.8	20	0	8
2012	T.Y. Hilton	26	300	11.5	75t	1	18
2013	T.Y. Hilton	17	159	9.4	34	0	12
2014	Griff Whalen	26	187	7.2	22	0	17
2015	Quan Bray	21	166	7.9	33	0	7
2016	Chester Rogers	13	119	9.2	30	0	12
2017	Quan Bray	17	90	5.3	20	0	8
2018	Chester Rogers	23	215	9.3	51	0	28
2019	Chester Rogers	14	137	9.8	21	0	17
2020	Nyheim Hines	30	300	10.0	26	0	14



Clarence Verdin holds six seasons leading the team in punt returns, which is a franchise record.



YEAR-BY-YEAR LEADERS

				AFWK-RA-A		
INTE	RCEPTIONS	No.	Yards	Avg.	Long	TD
1953	Tom Keane	11	118	10.7	35	0
1954	Don Shula	5	84	16.8	25	0
1001	Tom Keane	5	22	4.4	7	0
1955	Bert Rechichar	6	109	18.2	40	0
		4	63		40	0
1956	Bert Rechichar			15.8		
1957	Milt Davis	10	219	21.9	75	2
1958	Andy Nelson	8	199	24.9	69	1
	Ray Brown	8	149	18.6	30	0
1959	Milt Davis	7	119	17.0	57	1
	Don Shinnick	7	70	10.0	23	0
1960	Bob Boyd	7	132	18.9	74	0
1961	Gary Glick	4	18	4.5	10	0
1962	Bob Boyd	7	163	23.3	38	0
1963	Jim Welch	4	49	12.3	15	0
1964	Bob Boyd	9	185	20.6	47	0
1965	Bob Boyd	9	78	8.7	24	1
	,	6	114	19.0	24 37t	1
1966	Bob Boyd					
1967	Bob Boyd	6	145	24.2	41t	1
	Rick Volk	6	145	24.2	94t	1
1968	Bob Boyd	8	160	20.0	49t	1
1969	Rick Volk	4	36	9.0	23t	0
1970	Jerry Logan	6	92	15.3	33t	2
1971	Charlie Stukes	8	95	11.9	40t	0
1972	Charlie Stukes	5	23	4.6	11t	0
1973	Stan White	4	40	10.0	22t	1
1974	Mike Curtis	3	24	8.0	11t	0
1975	Stan White	8*	135	16.9	32t	1
1976	Jackie Wallace	5	105	21.0	41t	0
1977	Lyle Blackwood	10	163	16.3	37t	0
	,				31t	
1978	Norm Thompson	6	52	8.7		0
1979	Sanders Shiver	4	85	21.2	52t	0
	Lyle Blackwood	4	63	15.8	27t	0
	Larry Braziel	4	49	12.2	31t	1
1980	Bruce Laird	5	71	14.2	18t	0
1981	Bruce Laird	3	59	19.7	24t	0
	Larry Braziel	3	35	11.7	27t	0
1982	Kim Anderson	2	25	12.5	25t	0
1983	Derrick Hatchett	4	36	9.0	25t	0
1984	Eugene Daniel	6	25	4.2	18t	0
1985	Eugene Daniel	8	53	6.6	29t	0
1986	Leonard Coleman	4	36	9.0	31t	0
1987	Mike Prior	6	57	9.5	38t	0
1988	Willie Tullis	4	36	9.0	20t	0
1989	Keith Taylor	7	225	32.1	80t	1
1990	Mike Prior	3	66	22.0	36t	0
1991	John Baylor	4	50	12.5	32t	0
1992	Mike Prior	6	44	7.3	19t	0
1993	Ray Buchanan	4	45	11.3	28t	0
1994	Ray Buchanan	8	221	27.6	90t	3
1995	Eugene Daniel	3	142	47.3	97t	1
	Ashley Ambrose	3	12	4.0	7t	0
1996	Jason Belser	4	81	20.3	44t	2
1997	Jason Belser	2	121	60.5	50t	1
1998	(Seven players tie	ed at 1	1)			
1999	Tyrone Poole	3	85	28.3	38	0
2000	Jeff Burris	4	38	9.5	27t	1
2001	Jeff Burris	3	69	23.0	30	1
2001	David Macklin	3	15	5.0	11	0
	David Middkilli	J	10	5.0		U

in Elmbeno										
INTER	RCEPTIONS	No.	Yards	Avg.	Long	TD				
2002	Mike Peterson	3	96	32.0	53	0				
2003	Nick Harper	4	121	30.3	75t	1				
2004	Jason David	4	36	9.0	34t	1				
2005	Cato June	5	115	23.0	36	2				
2006	Nick Harper	3	18	6.0	19	0				
	Cato June	3	14	4.7	8	0				
2007	Gary Brackett	4	128	32.0	49	0				
	Antoine Bethea	4	47	11.8	30	0				
2008	Melvin Bullitt	4	7	1.8	3	0				
2009	Antoine Bethea	4	19	4.8	19	0				
2010	Kelvin Hayden	2	56	28.0	31t	2				
	Jerraud Powers	2	11	5.5	11	0				
	Aaron Francisco	2	10	5.0	11	0				
2011	Joe Lefeged	2	25	12.5	25	0				
	Jerraud Powers	2	19	9.5	13	1				
2012	Darius Butler	4	101	25.3	51	2				
2013	Darius Butler	4	79	19.8	41t	1				
2014	Mike Adams	5	24	4.8	10	0				
2015	Mike Adams	5	63	12.6	38	1				
2016	Darius Butler	3	19	6.3	19	0				
2017	Malik Hooker	3	73	24.3	32	0				
	Rashaan Melvin	3	28	9.3	21	0				
2018	Kenny Moore II	3	52	17.3	32	0				
2019	Darius Leonard	5	92	18.4	80t	1				
2020	Kenny Moore II	4	45	11.3	29t	1				

*Tied for NFL Record (Linebackers)



Bob Boyd led the Colts in interceptions for a franchise-record seven seasons.



YEAR-BY-YEAR LEADERS

		YEAR-BY-Y
SACKS	S (*SINCE 1982)	No.
1982	Leo Wisniewski	2.5
1983	Vernon Maxwell	11.0
1984	Johnie Cooks	11.5
1985	Duane Bickett	6.0
1986	Duane Bickett	5.0
	Jon Hand	5.0
1987	Duane Bickett	8.0
1988	Jon Hand	5.0
1989	Jon Hand	10.0
1990	Sam Clancy	7.5
1991	(Three players tied)	5.0
1992	Chip Banks	9.0
1993	Jon Hand	5.5
1994	Tony Bennett	9.0
1995	Tony Bennett	10.5
1996	Richard Dent	6.5
1997	Dan Footman	10.5
1998	Ellis Johnson	8.0
1999	Chad Bratzke	12.0
2000	Chad Bratzke	7.5
2001	Chad Bratzke	8.5
2002	Dwight Freeney	13.0
2003	Dwight Freeney	11.0
2004	Dwight Freeney	16.0#
2005	Robert Mathis	11.5
2006	Robert Mathis	9.5
2007	Robert Mathis	7.0
2008	Robert Mathis	11.5
2009	Dwight Freeney	13.5
2010	Robert Mathis	11.0
2011	Robert Mathis	9.5
2012	Robert Mathis	8.0
2013	Robert Mathis	19.5#
2014	Jonathan Newsome	6.5
2015	Robert Mathis	7.0
	Kendall Langford	7.0
2016	Erik Walden	11.0
2017	Jabaal Sheard	5.5
2018	Denico Autry	9.0
2019	Justin Houston	11.0
2020	DeForest Buckner	9.5

#Led NFL



Robert Mathis set a franchise record and led the NFL with 19.5 sacks in 2013. He led the team in sacks for nine years.



YEAR-BY-YEAR LEADERS

				TEA	n - D	1 - 1
PUNT		No.	Yards	Avg.	Long	Blk
1953	George Taliaferro	65	2437	37.5	61	0
1954	Cotton Davidson	72	2678	37.2	55	1
1955	Monte Brethauer	55	2161	39.3	56	0
1956	Bert Rechichar	33	1277	38.7	56	0
1957	Cotton Davidson	47	1663	35.4	56	0
1958	Ray Brown	41	1635	39.9	60	0
1959	Dave Sherer	51	2132	41.8	60	0
1960	Ray Brown	52	2001	38.5	55	0
1961	Tom Gilburg	42	1804	43.0	61	0
1962		57	2384	41.8	62	0
	Tom Gilburg					
1963	Tom Gilburg	52	2173	41.8	64	0
1964	Joe Don Looney	32	1358	42.4	64	0
1965	Tom Gilburg	54	2139	39.6	66	0
1966	David Lee	49	2233	45.6	64	1
1967	David Lee	49	2079	42.4	68	0
1968	David Lee	49	1833	39.4	59	1
1969	David Lee	57	2580	45.3	66	0
1970	David Lee	63	2820	44.7	62	1
1971	David Lee	62	2542	41.0	76	0
1972	David Lee	57	2400	42.1	60	1
1973	David Lee	62	2398	38.7	60	2
1974	David Lee	71	2634	37.1	58	1
1975	David Lee	86	3402	39.6	62	1
1976	David Lee	59	2342	39.7	56	0
1977	David Lee	82	3142	38.3	59	2
1978	David Lee	92	3513	38.2	67	2
1979	Bucky Dilts	99	3657	36.9	53	2
1980	Mike Bragg	82	3203	39.1	59	2
1981	Mike Garrett	78	3071	39.4	57	0
1982	Rohn Stark	46	2044	44.4	60	0
1983	Rohn Stark	91	4124	45.3*	68	0
1984	Rohn Stark	98	4383	44.7	72	0
1985	Rohn Stark	78	3584	45.9*	68	2
1986	Rohn Stark	76	3432	45.2*	63	0
1987	Rohn Stark	61	2440	40.0	63	2
1988	Rohn Stark	64	2784	43.5	65	0
1989	Rohn Stark	79	3392	42.9	64	1
1990	Rohn Stark	71	3084	43.4	61	1
1991	Rohn Stark	82	3492	42.6	65	0
1992	Rohn Stark	83	3716	44.8	64	0
1993	Rohn Stark	83	3595	43.3	65	0
1994	Rohn Stark	73	3092	42.4	60	1
1995	Chris Gardocki	63	2681	42.6	69	0
1996	Chris Gardocki	68	3105	45.7	61	0
1997	Chris Gardocki	67	3034	45.3	72	0
		79				0
1998	Chris Gardocki		3583	45.4	62	
1999	Hunter Smith	58	2467	42.5	61	2
2000	Hunter Smith	65	2906	44.7	65	0
2001	Hunter Smith	68	3023	44.5	65	0
2002	Hunter Smith	66	2672	40.5	69	1
2003	Hunter Smith	62	2617	42.2	55	1
2004	Hunter Smith	54	2443	45.2	62	0
2005	Hunter Smith	52	2301	44.3	58	0
2006	Hunter Smith	47	2085	44.4	61	1
2007	Hunter Smith	52	2181	41.9	63	0
2008	Hunter Smith	53	2345	44.2	64	0
2009	Pat McAfee	64	2837	44.3	60	0
2010	Pat McAfee	65	2731	42.0	66	0

PUNT	ING	No.	Yards	Avg.	Long	Blk
2011	Pat McAfee	88	4098	46.6	64	1
2012	Pat McAfee	73	3520	48.2	64	1
2013	Pat McAfee	76	3499	46.0	65	1
2014	Pat McAfee	69	3221	46.7	61	0
2015	Pat McAfee	85	4052	47.7	63	0
2016	Pat McAfee	55	2711	49.3*	74	1
2017	Rigoberto Sanchez	84	3764	44.8	61	1
2018	Rigoberto Sanchez	57	2629	46.1	63	0
2019	Rigoberto Sanchez	59	2619	44.4	60	0
2020	Rigoberto Sanchez	42	1940	46.2	60	1

*Led NFL



Rohn Stark led the team in punting for a franchise-record 13 seasons and led the NFL in average in three separate years.



COLTS YEAR-BY-YEAR OFFENSIVE RANKINGS Total NFL-AFC Rank (since 1970), tied rank underlined

Year	Scori	ing	Net Of	fense	Rushin	g Avg.	Net Pa	assing	Sac	ks	Ints	S.	Pena	lties	KOR	Avg.	PR A	Avg.
2020	451	9-5	378.1	10-6	124.8	11-5	253.3	11-6	21	<u>2</u> -2	11	9-7	94	19-9	25.8	5-4	10.1	11-8
2019	361	<u>16</u> -6	327.4	25-11	133.1	7-3	194.3	30-15	32	- 9- <u>5</u>	10	12-7	79	1-1	22.8	13-7	17.4	1-1
2018	433	5-3	386.2	7-4	107.4	20-12	278.8	6-3	18	1-1	15	22-11	120	29-13	19.8	29-15	9.0	13-10
2017	263	30-15	284.6	31-15	103.8	22-12	180.8	30-15	56	32-16	9	<u>6</u> -3	92	<u>5</u> -3	21.1	18-9	6.0	28-13
2016	411	8-3	364.4	10-4	101.8	23-13	262.6	<u>5-3</u>	44	28-14	15	<u>18-9</u>	102	11-6	25.1	4-2	8.3	18-8
2015	333	24-11	321.4	28-15	89.9	29-14	231.5	22-13	37	<u>17</u> -7	19	28-13	108	18-8	24.3	13-3	6.9	27-14
2014	458	6-3	406.6	3-2	100.8	22-12	305.9	1-1	29	8-7	16	<u>19-10</u>	105	<u>14</u> -7	28.0	3-3	6.9	26-12
2013	391	<u>14</u> -6	341.8	15-6	108.9	<u>20-10</u>	232.8	17-8	32	6-4	10	<u>5-2</u>	66	1-1	23.5	14-9	9.9	14-6
2012	357	18-6	362.4	10-4	104.4	22-11	258.0	7-3	41	<u>23</u> -12	18	<u>26-13</u>	94	8-5	22.3	21-12	11.1	7-6
2011	243	<u>28-13</u>	286.8	30-15	99.6	26-14	187.2	27-14	35	<u>15</u> -10	14	<u>12-7</u>	76	<u>1</u> -1	18.6	32-16	3.4	32-16
2010	435	2-2	380.8	4-3	92.7	29-16	288.1	1-1	16	<u>1</u> -1	17	18-11	79	5-3	19.6	29-15	6.9	24-14
2009	416	7-3	363.1	9-4	80.9	32-16	282.2	2-2	13	1-1	19	<u>23-13</u>	74	2-2	22.2	18-11	5.2	28-15
2008	377	13-5	335.5	15-6	79.6	31-16	255.9	5-3	14	4-3	12	<u>9-6</u>	86	<u>14</u> -9	20.8	28-13	6.0	32-16
2007	450	3-2	358.7	5-2	106.6	18-11	252.1	6-2	23	7-5	14	<u>6-3</u>	67	3-2	21.8	22-11	11.2	6-3
2006	427	<u>2</u> -2	379.4	3-3	110.1	18-8	269.3	2-1	15	1-1	9	<u>2-1</u>	86	7-6	23.6	7-6	9.0	13-8
2005	439	2-1	362.4	3-2	106.4	16-9	256.0	3-2	20	1-1	11	<u>5</u> -4	94	<u>2</u> -1	19.9	<u>28</u> -16	7.6	<u>19</u> -11
2004	522	1-1	404.7	2-2	115.8	15-11	288.9	1-1	14	<u>1</u> -1	10	2-2	106	<u>9-7</u>	23.4	8-5	7.1	24-13
2003	447	<u>2</u> -2	367.1	3-2	105.9	19-9	261.2	1-1	19	<u>2</u> -1	10	3-2	92	<u>6</u> -3	23.6	<u>5</u> -4	7.7	<u>19-13</u>
2002	349	17-10 2-1	351.0	9-5 2-1	97.6	26-15 7-3	253.4	4-2	23	4-2 10-6	19	22-12	91	7-5	20.5	24-11 14-5	7.6	<u>26</u> -13 14-7
2001 2000	413 429	2-1 4-3	372.2 383.8	2-1 3-2	122.9 116.2	7-3 16-10	249.3 267.6	2-1 2-1	30 20		23	<u>26</u> -14 9-6	76 89	6-4	19.9	14-5 28-14	10.0 9.3	18-10
1999	429	4-3 3-1	357.9	3-2 4-1	103.8	19-11	254.1	2-1 4-1	14	<u>1-1</u> 1-1	15 17	9- <u>0</u> 15-9	81	<u>5-2</u> 3-1	20.9	28-14 15-7	9.5	15-8
1999	310	3-1 19-10	319.8	4-1 12-7	92.9	26-14	226.9	6-3	22	2-1	28	29-14	106	3-1 9- <u>4</u>	20.9	25-12	10.0	15-8
1997	313	20-13	304.3	19-12	107.9	17-8	196.4	19-10	62	28-15	17	20-14 20-11	106	3-4 18-8	21.2	23-12	8.0	21-10
1996	317	16-11	296.5	25-14	90.5	28-14	206.0	16-9	43	23-13	11	1-1	76	1-1	23.0	10-4	10.9	10-4
1995	331	16-10	307.4	22-12	115.9	11-8	191.5	23-12	49	27-14	11	4-2	97	12-3	21.1	<u>16</u> -10	6.6	29-14
1994	307	18-9	275.8	27-14	128.8	4-3	147.1	28-14	28	10-5	14	5-4	82	3-2	20.9	17-7	8.1	19-10
1993	189	27-13	294.1	22-12	80.5	28-14	213.6	8-5	29	4-3	15	12-8	94	14- <u>5</u>	19.7	<u>11</u> -4	5.8	27-14
1992	216	27-13	273.0	24-10	68.9	28-14	204.1	8-5	44	16-8	26	27-13	122	<u>27</u> -14	19.6	<u>11</u> -4	11.0	<u>5</u> -3
1991	143	28-14	234.3	28-14	73.1	28-14	161.2	27-14	57	27-13	16	11-6	85	<u>5-2</u>	19.3	11-6	6.3	28-14
1990	281	21-12	259.7	27-14	80.1	27-13	179.6	16-8	51	25-13	21	<u>20</u> -12	79	4-2	18.3	18-9	11.2	1-1
1989	298	20-9	300.8	23-12	115.8	17-8	185.0	24-12	28	4-3	17	<u>9</u> -5	89	9-6	19.4	13-5	12.4	2-1
1988	354	9-4	304.4	21-10	140.6	<u>4-2</u>	163.8	24-12	34	<u>13</u> -9	22	21-11	89	9-5	19.9	<u>15</u> -10	9.8	5-3
1987	300	18-9	333.0	13-7	142.9	6-4	190.1	19-10	24	2-2	16	<u>6</u> -3	90	7-4	20.3	<u>8</u> -3	5.5	14-14
1986	229	27-14	293.8	22-13	93.2	26-12	200.6	16-11	53	22-13	24	<u>20</u> -11	99	<u>13</u> -5	19.5	<u>17-9</u>	7.1	23-14
1985	320	17-10	312.9	19-10	152.4	5-1	160.4	26-14	35	3-3	20	<u>8</u> -4	87	6-4	20.9	14-7	10.7	5-3
1984	239	28-14	258.3	28-14	126.6	12-6	131.7	28-14	58	22-12	22	<u>15-7</u>	95	10-5	19.3	17-7	7.3	<u>19</u> -12
1983	264	26-14	313.6	21-10	168.4	2-1	145.2	28-14	47	<u>17-9</u>	22	<u>12-6</u>	120	26-12	19.3	15-9	6.7	25-12
1982	113	28-14	275.9	27-13	116.0	14-8	159.9	24-12	20	<u>9</u> -6	10	8-5	52	<u>10-3</u>	17.9	26-14	5.6	25-12
1981	259	26-14	306.8	21-13	115.6	23-12	191.1	17-10	37	<u>14</u> -7	23	<u>16-10</u>	106	<u>14-8</u>	19.7	17-10	4.7	28-14
1980	355	9-5	325.4	13-6	129.9	11-5	195.5	13-5	36	<u>14</u> -7	24	<u>13-5</u>	104	<u>18</u> -9	20.6	9-5	7.2	21-10
1979	271	22-12	302.9	20-10	104.6	26-12	198.3	10-8	52	25-13	19	9-5	137	28-14	20.0	15-7	8.0	15-11
1978	239	27-14	256.7	<u>24</u> -14	127.8	23-14	129.1	24-13	49	26-14	30	<u>23-11</u>	90	2-2	22.3	10-8	6.3	25-13
1977	295	6-4	327.7	6-3	151.6	9-6	176.1	3-2	26	<u>9</u> -7	12	<u>3-1</u>	77	5-4	19.0	23-12	7.7	19-12
1976	417	1-1	374.0	1-1	164.5	7-4	209.5	1-1	30	<u>9</u> -5	10	1-1	92	15-6	20.6	21-14	7.9	17-10
1975	395	2-2	321.3	12-7	158.4	8-5	162.9	13-7	38	<u>16-8</u>	8	1-1	80	8-2	22.9	9-7	10.5	6-6
1974	190	23-13	274.5	15-9	129.9	16-10	144.6	18-9	49	25-13	24	<u>20-10</u>	66	6-1	22.6	9-5	6.0	25-13
1973	226	<u>20</u> -11	250.4	20-10	145.1	11-6	105.4	22-11	32	<u>13</u> -6	25	<u>21</u> -10	57	5-3	22.4	14-8	5.4	24-13
1972	235	20-11	299.1	14-8	135.3	17-9	163.8	11-6	25	11-6	12	<u>3-2</u>	58	5-2	28.1	2-1	8.1	9-6
1971	313	<u>5</u> -3	290.8	12-7	153.5	5-2	137.3	21-11	27	13-7	21	<u>13</u> -6	57	1-1	21.2	22-10	8.2	5-3
1970	321	6-1	295.3	8-3	95.4	23-12	199.9	3-2	33	<u>12-5</u>	22	<u>15-6</u>	71	<u>5-2</u>	25.8	3-1	9.8	5-3
1969 1968	279 402	<u>8</u> 2	319.8 334.4	4	106.4 129.2	14 8	213.4 205.1	2	19 29	2 7	27 22	14 11	62 75	2 12	25.3 26.4	1	5.2 8.3	12
1968	394	2	357.7	1	129.2	8 11	240.2	2	29 25		17	2	75 52	2	23.5	7	7.7	<u>4</u> 5
1967	314	8	320.4	5	111.1	10	209.3	4	30	<u>4</u> <u>4</u>	27	∠ 12	64	4	21.5	9	7.7	2
1965	389	3	328.4	5 5	113.8	9	214.6	3	43	4 10	17	6	69	8	23.9	6	9.4	5
1303	505	J	520.4	J	113.0	J	214.0	J	+5	10	17	U	UJ	U	20.0	U	J J.4	J



COLTS YEAR-BY-YEAR OFFENSIVE RANKINGS Total NFL-AFC Rank (since 1970), tied rank underlined

Year	Scori	ing	Net Of	fense	Rushir	ng Avg.	Net Pa	essing	Sac	ks	Ints	s.	Pen	alties	KOR	Avg.	PR	Avg.
1964	428	1	341.4	1	143.4	5	198.0	2	39	7	9	2	74	8	23.7	6	9.4	6
1963	316	7	352.7	2	117.3	9	235.4	1	44	12	12	1	77	13	21.4	11	9.2	<u>5</u>
1962	293	8	333.3	5	114.4	11	218.9	5			25	9	63	<u>10</u>	23.0	8	8.0	6
1961	302	7	351.6	2	151.4	3	200.2	3			29	13	69	<u>11</u>	22.3	8	8.2	10
1960	288	4	353.8	1	107.4	11	246.3	1			24	10	51	4	21.9	7	5.5	10
1959	374	1	371.5	1	142.1	7	229.4	1			14	3	56	8	20.8	<u>6</u>	6.1	8
1958	381	1	378.3	1	177.3	2	201.0	6			11	1	55	<u>5</u>	25.4	2	6.1	5
1957	303	2	343.6	2	144.6	5	199.0	1			19	6	67	11	22.6	7	4.0	10
1956	270	4	343.8	4	183.7	2	160.1	6			18	3	53	5	19.3	12	7.1	5
1955	214	11	288.3	9	152.8	6	135.9	10			22	<u>6</u>	59	5	23.5	6	3.7	9
1954	131	12	244.5	12	106.3	10	139.1	10			22	4	71	<u>5</u>	18.7	12	5.1	8
1953	182	11	226.3	12	121.6	9	104.8	12			27	5	69	7	23.7	4	6.3	6



COLTS YEAR-BY-YEAR DEFENSIVE RANKINGS Total NFL-AFC Rank (since 1970), tied rank underlined

Year	Scoring	Net Defense	Rushing Avg.	Net Passing	Sacks	Ints.	Penalties	KOR Avg.	PR Avg.
2020	362 <u>10-5</u>	332.1 8-3	90.5 2-1	241.6 20-9	40 <u>12</u> -4	15 <u>7</u> -5	86 <u>18-9</u>	21.3 12-7	7.7 12-6
2019	373 18-10	346.8 16-8	97.9 7-4	248.9 23-12	41 15-7	15 7-4	111 <u>13-6</u>	24.7 25-14	5.9 8-5
2018	344 10-7	339.4 11-7	101.6 8-4	237.8 16-7	38 <u>19-8</u>	15 <u>9</u> - <u>7</u>	131 2-2	22.0 9-6	4.4 1-1
2017	404 30-14	367.1 30-16	120.4 26-13	246.6 28-14	25 31-16	13 <u>15</u> -7	102 <u>20</u> - <u>12</u>	19.2 4-3	4.2 3-1
2016	392 22-12	382.9 30-15	120.4 25-11	262.5 27-15	33 <u>19</u> - <u>7</u>	8 <u>29-15</u>	125 2-2	21.2 12-7	8.2 12-6
2015	408 25-13	379.1 26-15	122.0 25-13	257.1 24-13	35 <u>22</u> -12	16 <u>6-4</u>	133 1-1	19.5 3-3	10.7 28-14
2014	369 19-11	342.7 11-7	113.4 18-8	229.3 12-7	41 <u>9</u> -7	12 <u>21-8</u>	101 22-10	22.6 10-6	5.9 3-1
2013	336 9-4	357.1 20-10	125.1 26-13	231.9 13-8	42 <u>11-5</u>	15 <u>17</u> -8	112 <u>2-2</u>	25.2 27-14	13.7 31-16
2012	387 21-11	374.3 26-14	137.5 29-14	236.8 21-11	32 <u>23</u> -12	12 <u>20</u> - <u>9</u>	128 1-1	24.7 22-10	11.7 26-12
2011	430 28-14	370.9 25-13	143.9 29-15	227.0 15-11	29 <u>27</u> - <u>13</u>	8 <u>31</u> -16	84 32-32	30.7 32-16	11.5 19-10
2010	388 23-11	341.6 20-9	127.0 25-12	214.6 13-7	30 <u>23</u> - <u>9</u>	10 <u>30</u> - <u>15</u>	95 <u>17-8</u>	25.8 31-15	10.7 23-13
2009	307 8-5	339.2 18-9	126.5 24-11	212.7 14-9	34 <u>16-7</u>	16 15-8	92 <u>18-8</u>	25.3 31-15	8.4 16-9
2008	298 7-4	310.9 11-5	122.9 24-12	188.1 6-3	30 <u>16</u> -8	15 <u>11-7</u>	68 32-16	24.3 24-12	9.2 15-8
2007	262 1-1 360 23-14	279.7 3-2 332.3 21-12	106.9 15-6 173.0 32-16	172.8 2-1 159.3 2-2	28 <u>26-12</u> 25 30-16	22 <u>2-2</u> 15 20-12	85 <u>22</u> -8 86 26-11	25.0 29-15 26.0 30-14	13.9 32-16 13.1 31-16
2006 2005	247 2-1	307.1 11-4	110.1 16-8	196.9 15-5	25 <u>30</u> -16 46 <u>5-4</u>	18 9-5	119 14-6	20.0 30-14	10.9 30-15
2003	351 19-10	370.6 29-14	127.3 24-13	243.3 29-13	45 <u>3-4</u> 45 <u>3-1</u>	19 <u>9-7</u>	116 14-0	21.3 11-5	13.6 32-16
2004	336 20-12	299.3 11-8	127.3 24-13	175.6 5-3	31 23-11	15 <u>14-6</u>	123 27-14	21.5 11-3 21.5 <u>20</u> - <u>11</u>	10.0 20-10
2002	313 7-3	306.8 8-4	124.5 20-9	182.3 2-1	36 <u>16-7</u>	10 25-12	102 <u>16-7</u>	20.5 <u>6-5</u>	5.8 5-2
2001	486 31-16	357.2 29-16	132.2 25-12	225.0 27-15	40 16-9	15 <u>20</u> -10	96 <u>17-10</u>	23.1 26-13	13.9 30-15
2000	326 15-7	334.8 21-12	120.9 25-14	213.9 18-9	42 <u>12-6</u>	14 23-12	103 <u>15</u> -7	23.8 25-13	12.8 27-13
1999	333 17-13	326.3 15-11	107.2 18-11	219.1 18-12	41 12-7	10 29-15	130 30-16	22.0 19-10	16.2 31-16
1998	444 29-14	364.8 29-15	160.6 29-14	204.1 16-8	38 <u>18</u> -10	8 30-15	108 12-6	26.0 26-13	10.7 21-9
1997	401 26-12	303.4 10-5	127.1 26-13	176.3 4-1	37 <u>21</u> -9	12 <u>25</u> -13	102 17-9	24.1 29-14	11.4 22-10
1996	334 18-9	337.7 22-10	110.0 18-11	227.7 24-10	29 28-14	13 <u>23</u> - <u>12</u>	121 3-2	24.9 27-13	10.9 <u>19</u> -10
1995	316 5-2	314.2 <u>7</u> -5	91.1 6-3	223.1 24-12	29 <u>24</u> - <u>11</u>	13 <u>25</u> - <u>11</u>	111 10-6	22.7 <u>22</u> - <u>10</u>	11.8 26-13
1994	320 <u>14-6</u>	332.8 20-11	102.9 12-6	229.9 24-12	29 <u>17-9</u>	18 10-4	110 <u>19</u> - <u>9</u>	20.2 <u>9</u> - <u>6</u>	9.2 <u>16-8</u>
1993	378 27-14	352.4 28-14	157.6 28-14	194.8 12-4	21 28-14	10 <u>25</u> -14	87 <u>21</u> -12	14.9 1-1	8.6 11-5
1992	302 16-9	317.1 21-12	135.9 26-14	181.3 11-7	39 <u>16</u> -10	20 <u>10-6</u>	101 7-5	17.5 5-4	7.0 4-1
1991	381 26-13	320.4 20-8	145.4 28-14	175.0 4-2	29 <u>21</u> -11	15 <u>18</u> - <u>10</u>	88 22-11	17.4 8-5	11.0 25-12
1990	353 20-11	350.9 26-13	138.3 24-13	212.6 23-12	29 26-13	9 27-14	104 <u>9</u> -7	19.6 18-10	8.0 12-6
1989	301 <u>11</u> -7	350.7 22-11	129.8 22-10	220.9 15-12	46 6-3	21 9-4	103 16-8	19.2 12-6	10.9 25-13 11.3 27-14
1988 1987	315 <u>11</u> -4 238 1-1	331.0 17-7 303.3 6-3	105.9 8-2 119.3 15-6	225.1 25-13 184.0 3-2	30 <u>20-9</u> 39 14-5	15 <u>23-13</u> 20 <u>12</u> -6	118 <u>1-1</u> 85 25-13	22.1 26-12 17.8 3-3	11.3 27-14 9.6 18-9
1986	400 25-13	356.3 25-12	122.6 17-9	233.7 26-12	24 27-14	16 <u>22-10</u>	100 17-10	19.2 11-8	10.3 23-12
1985	386 21-11	349.9 19-9	134.1 18-10	215.9 19-10	36 <u>23</u> - <u>12</u>	16 25-13	90 20-9	20.2 12-8	13.3 27-13
1984	414 25-12	348.6 22-9	125.4 17-10	223.1 22-11	42 19-9	18 <u>18</u> -10	98 15-9	20.2 15-6	9.7 20-9
1983	354 19-10	352.5 23-11	132.4 17-7	220.1 21-11	41 <u>16-6</u>	20 20-9	79 28-14	18.7 9-5	11.7 28-14
1982	236 26-13	366.2 26-13	163.7 28-14	202.6 15-8	11 28-14	5 27-13	59 9-5	21.5 21-12	8.7 18-10
1981	533 28-14	424.6 28-14	166.6 26-12	258.0 27-13	13 28-14	16 <u>24</u> - <u>11</u>	101 19-10	20.1 11-5	9.1 19-11
1980	387 23-12	346.6 22-13	138.1 22-14	208.5 22-12	30 <u>20</u> -10	17 <u>22</u> -13	98 <u>16</u> -8	19.7 9-5	7.3 11-5
1979	351 19-10	317.1 15-9	144.1 19-10	173.0 15-7	39 13-5	23 <u>10-6</u>	112 7-5	18.7 5-2	6.9 11-6
1978	421 28-14	369.4 28-14	188.1 27-13	181.3 25-11	30 <u>20</u> - <u>8</u>	17 <u>24</u> - <u>12</u>	114 <u>8</u> - <u>4</u>	24.4 28-14	8.7 15-5
1977	221 11-5	284.9 17-8	128.4 9-6	156.4 21-8	47 <u>3</u> -2	30 2-2	78 <u>25</u> -12	25.2 27-14	10.9 22-10
1976	246 13-6	299.1 15-7	131.7 7-4	167.4 22-10	56 2-1	15 <u>18</u> -10	89 17- <u>8</u>	22.3 19-8	7.0 6-3
1975	269 10-6	298.1 12-7	130.1 7-4	168.0 13-7	59 1-1	29 2-2	79 20-12	23.6 20-9	10.1 18-8
1974	329 25-12	294.7 14-6	140.1 17-7	154.6 15-7	21 25-12	10 25-12	75 17-10	20.1 5-2	9.0 11-7
1973	341 21-11	320.6 21-11	149.2 14-8	171.4 23-12	25 <u>23</u> -13	15 <u>18</u> -9	69 <u>13</u> -8	22.6 12-5	10.0 21-12
1972	252 <u>11</u> -6	308.0 20-10	142.1 15-8	165.9 20-11	25 16-10	23 <u>7-6</u>	84 4-3	21.8 5-2	7.0 <u>12</u> -4
1971 1970	140 2-1 234 7-2	203.7 1-1 274.6 9-5	79.5 1-1 102.8 6-3	124.2 2-1 171.9 21-10	33 <u>8-4</u> 41 5-2	28 2-1 25 4-2	67 19-11 101 1-1	21.7 6-4 21.3 10-4	6.7 13-4 9.4 24-12
1970	234 7-2 268 <u>6</u>	332.1 13	102.8 6-3	232.1 15	33 <u>7</u>	25 4-2 15 13	101 <u>1-1</u> 74 7	20.6 6	9.4 24-12 5.2 9
1968	200 <u>0</u> 144 1	241.2 2	95.6 3	145.5 4	45 3	29 2	74 7	19.6 5	3.3 1
1967	198 2	274.5 5	100.8 4	173.7 7	36 <u>8</u>	32 <u>1</u>	82 7	22.8 9	6.9 9
1966	226 3	292.2 7	123.8 9	168.4 4	47 <u>3</u>	22 7	69 7	21.0 3	4.3 3
1965	284 4	288.9 5	105.9 4	183.0 7	39 <u>5</u>	22 6	80 2	21.4 3	7.6 8



Total NFL-AFC Rank (since 1970), tied rank underlined

Year	Scoring	Net Defense	Rushing Avg.	Net Passing	Sacks	Ints.	Penalties	KOR Avg.	PR Avg.
1964	225 1	280.7 3	128.4 8	152.3 2	57 1	23 3	59 13	21.3 2	7.0 3
1963	285 7	287.9 6	128.1 9	160.1 6	45 <u>2</u>	15 <u>11</u>	58 10	23.0 6	6.3 3
1962	288 6	294.5 5	107.4 3	187.1 6		23 <u>9</u>	71 2	27.6 14	7.9 7
1961	307 10	270.1 1	133.5 10	136.6 1		16 14	66 4	27.2 14	13.8 14
1960	234 6	276.4 4	132.6 8	143.8 2		30 <u>2</u>	59 <u>8</u>	28.5 13	3.2 1
1959	251 7	324.9 8	129.7 4	195.2 10		40 1	65 1	20.7 4	3.6 3
1958	203 2	273.7 2	107.6 1	166.1 5		35 1	60 7	28.9 12	4.4 <u>5</u>
1957	235 8	283.8 6	97.8 1	186.0 11		28 2	60 7	22.9 7	3.2 3
1956	322 11	348.0 11	159.7 7	188.3 12		13 12	62 <u>3</u>	23.6 8	3.9 2
1955	239 6	343.5 11	169.6 9	173.9 9		19 <u>7</u>	69 2	20.1 2	1.9 1
1954	279 <u>8</u>	327.5 5	135.8 8	191.7 7		20 9	92 2	20.2 3	3.3 3
1953	350 12	373.8 12	192.9 12	180.9 8		29 3	87 1	18.1 2	7.7 10



STATISTICS

1953

RECORD: 3-9 COACH: KEITH MOLESWORTH

HIFTH -	WESTERN	CONFERE	NCE
HUME.	2.4	CONE.	2 0

					HOME:	2-4			NF:		2-8							
					AWAY:	1-5		NC	ONF	:	1-1							
	PRES	EASON (3-3)		SCORING 1	TDR TDF	TDRT	r pat	FG	S	TP	PUNT		NO.	YDS.	AVG.	LG	BLK.
DATE RESUL	LTS (OPPONENT	ATTE	NDANCE	Rechichar	2	1		5-13		33	Taliafe		65	2438	37.5	61	0
8/15 L 7-	'-10 (@ Philadelph	ia	14,000	Huzvar	4 1					30	Keane		18	752	41.8	56	0
.,		@ Chicago		7,000	McPhail			21-23	2-5		27	COLTS		83	3190	38.4	61	0
8/26 W 13	3-6	@ Pittsburgh		15,000	Taliaferro	2 2					24	OPPO	NENTS	55	2217	40.3	65	0
		@ Cleveland		20,000	Young	3	1				24	DUNT	RETURNS	NO	YDS.	AVG.	LG	TD
		@ NY Giants		12,000	Edwards	3					18	Taliafe		10	31	AVG. 3.1	7	0
9/20 W 9	9-3	WASHINGTO	N	22,800	Taseff	1	1				12	Young	:110	6	9	1.5	9	0
					Embree	1					6	Coutre		4	38	9.5	25	0
		R SEASON (Kalmanir	1					6		szewski	4	13	3.3	5	0
DATE RESUL		OPPONENT	ATTE	NDANCE	Donovan		_			1	2	Kalma		2	19	9.5	14	0
		CHICAGO		23,715	COLTS	7 13	3	21-23	7-18		182	Taseff		1	71	71.0	71t	1
., .		DETROIT		25,159	OPPONENTS	21 21	4	45-46	9-16	1	350	Keane		1	3	3.0	3	0
		@ Chicago		35,316	BUGUING N		****					Rechic		1	Ō	0.0	Ō	Ō
		@ Green Bay	N.I	18,713	RUSHING N		AVG. 51	LG 5 4.3	TD			COLTS	S	29	184	6.3	71t	1
., .		WASHINGTO GREEN BAY	N	34,031	Huzvar Taliaferro	119 102	47				4 2	OPP0	NENTS	40	307	7.7	74	1
		@ Detroit		33,797 46.508	McPhail	53	13				0							
,		@ Philadelph	in	27,813	Young	40	13			-	0	KICKO)FF					
		OS ANGELES			Enke	28	9				0	RETUI	RNS	NO.	YDS.	AVG.	LG	TD
		SAN FRANCIS		26,005	Kalmanir	16	5			-	0	Taliafe	erro	16	331	20.7	39	0
		@ Los Angele			Mioduszewski		3				o l	Young		11	378	34.4	104t	1
		@ San Franci		23,432	DelBello	14	1.				0	Coutre		9	266	29.6	78	0
12/13 L 14	r4J (& Sali Halici	300	23,432	Taseff	1		1 1.0		-	1	Taseff		4	87	21.8	35	0
TEAM STATIST	ICS		COLTS	OPP	COLTS	376	145				,	Kalma		3	51	17.0	25	0
TOTAL FIRST DOV	WNS		157	232	OPPONENTS		231			-	21	Jackso	on	3	37	12.3	19	0
Rushing			75	121	OI I OILLIEI	110	201	J J.		•		Poole		2	24	12.0	21	0
Passing			66	95	RECEIVING	NO.	YDS	S. AVG	. LG	3	TD	Campa		2	13	6.5	13	0
Penalty			16	16	Edwards	35	31:	2 8.9	32	t	3	Rechic		1	28	28.0	28	0
TOTAL NET YARD	DS		2716	4486	Embree	23	27	2 11.8	3 24	4	1		szewski	1	25	25.0	25	0
Avg. Per Game			226.3	373.8	Taliaferro	20	34	6 17.3	3 54	4	2	Finnin		1	18	18.0	18	0
NET YARDS RUSI	HING		1459	2315	Young	12	20	1 16.8	3 49	t	3	COLTS		53	1258	23.7	104t	1
Avg. Per Game			121.6	192.9	Brethauer	10	13			5	0	OPPO	NENTS	40	724	18.1	28	0
Total Rushes			376	445	McPhail	10	3				0							
NET YARDS PASS			1257	2171	Huzvar	6	5				1		U	SUAL	. STAI	RTERS	3	
Avg. Per Game			104.8	180.9	Rechichar	3	15			-	2		PRO B	OWLE	RS IN	BOLD	FACE	
Tackled/Yards L	Lost		-368	-240	Keane	3	6				0		OFFENSE			DEFEN	ISF	
Gross Yards			1625	2411	Kalmanir	3	3				1		Mel Embre	ee.			arney P	nole
Att./Completion				321/165	Shula	1		6 6.0			0		Ernie Blan				rt Don	
Completion Pct.			39.5	51.4	Marchetti	0	1				0	LG	Dick Bar	wegan		RDT To	om Finn	in
Had Intercepted			27	29	COLTS OPPONENTS	126 165	162 241				13 21		Brad Ecklu			RDE G	ino Ma	chetti
PUNTS/AVERAGE				55/40.3	OFFUNENTS	100	241	1 14.0));	3	۷۱	RG	Bill Lange				ill Pellir	
PENALTIES/YARD			69/623	87/757	INTERCEPTIO	NS NO.	YDS	S. AVG	. LG	;	TD	RT	Jack Little			MLB S	isto Ave	erno
FUMBLES/BALL L	LU31		34/21	42/27	Keane	11	11				0	SE	Dan Edwa	rds		RLB A	lex Aga	se
TOUCHDOWNS			23	46 21	Rechichar	7	6				1	RB	John Huzv	ar		LCB B	ert Recl	nichar
Rushing			7		Shula	3	4			5	o l	QB	Fred Enke			RCB D	on Shul	а
Passing	_		13 1/2	21 3/1	Taseff	3	3				ō	RB	Buddy You	ng		LS C	arl Tase	ff
Defense/Kicking	ıy		1/2	3/1	Pellington	2	2	2 11.0) 22	2	0	RB	George T	aliafer	ro	RS T	om Kea	ine
SCORE BY PERI	ions	1 2	3 4	TOTAL	Brethauer	1	1	7 17.0) 17	7	0							
COLTS			39 61	182	Agase	1		5 5.0) [5	0							
OPPONENTS			83 85	350	Mioduszewski	1		0.0) ()	0							
00					COLTS	29	30	8 10.6	36	t	1							
					OPPONENTS	27	46	9 17.4	1 54	t	3							
PASSING		AT		COMP.	YDS.	PCT.		AVG./A		TD		TD%	INT.	IN	IT%	LG	R/	TING
Enke		16		71	1054	42.0		6.24		8		4.7	15		8.9	55		41.9
DelBello Taliaferro		6 5		27 15	229 211	44.3 27.3		3.75 3.84		1		1.6 3.6	5 5		8.2 9.1	66 45		25.9 17.3
Mioduszewski			0	11	113	36.7		3.04		2		6.7	2		6.7	17		42.8
Flowers			4	2	18	50.0		4.50		0)	0.0	0		0.0	12		62.5
COLTS		31		126	1625	39.5		5.09		13		4.1	27		8.5	66		34.5
OPPONENTS		32	1	165	2411	51.4		7.51		21	l	6.5	29		9.0	59		60.4



1954

RECORD: 3-9 COACH: WEEB EWBANK

SIXTH – WESTERN CONFERENCE HOME: 2-4 CONF: 2-8

HOME: 2-4 CONF: 2-8 AWAY: 1-5 NCONF: 1-1

								AWAI	. 1-3		IVO	JIVI .	- 1-	•						
		PRE	SEASO	N (4				SCORING	TDR TDF	TDR	r pat	FG :	S TP	PU	NT RETURNS	S NO.	YDS.	AVG.	LG	TD
DATE	RES	SULTS	OPPO	NENT	T I	ATTE	NDANCE	Kerkorian	1		11-12	5-10	32	You	ng	14	60	4.3	16	0
8/14	W	10-0	@ Phili	adelp	hia		10,031	Young	2 3				30	Tas	eff	8	52	6.5	13	0
8/22	W	27-21	@Pitts	burgh	1		11,750	Rechichar			1-1	6-13	19	Rec	hichar	6	22	3.7	9	0
9/10	L	16-21	@ Pitts	sburgl	h		10,000	Womble	3				18	Tali	aferro	5	34	6.8	18	0
9/15	W	20-2	@ Chic	ago			18,581	Edwards	1				6	CO	LTS	33	168	5.1	18	0
9/18	W	49-14	WASH	INGT	ON		19,380	Robinson		1			6	OP.	PONENTS	45	150	3.3	39	0
								Taliaferro	1				6							
		REGUL	AR SEA	ASON	I (3-9	9)		Taseff	1				6	KIC	KOFF					
DATE	RES	SULTS	OPPOI				NDANCE	Toth	1				6	RE	TURNS	NO.	YDS.	AVG.	LG	TD
9/26	L	0-48	LOS Af	NGFI '	FS RA	AMS	36.215	Finnin					1 2	You	ng	13	308	23.7	30	0
10/2		20-14	NEW Y				27,088	COLTS	4 9	1 1	12-13 1	1-23	1 131	Wo	mble	9	170	18.9	27	0
10/10	Ĺ	9-28	@ Chic		Gir til		27,845	OPPONENT					0 279	Tas	eff	7	167	23.9	35	0
10/16	Ĺ	0-35	@ Deti				48.272	OI T OILLIE	0 2		00	0 10	0 2/0	Tali	aferro	7	134	19.1	24	0
10/24	Ĺ	6-7	GREEN				28.680	RUSHING	NO.	YDS.	AVG.	LG	TD	Rec	hichar	3	26	8.7	12	0
10/31		21-24	@ Was				23,566	Young	70	311	4.4	57t	2	Pel	ington	2	26	13.0	14	0
11/6	Ĺ	3-27	DETRO		LUII		25,287	Toth	86	303	3.5	15	1		inson	1	19	19.0	19	0
11/13		13-24	Green		@ N.A:I		19.786	Taseff	41	228	5.0	32	0	Lan		1	18	18.0	18	0
11/21		13-24	CHICA		₩ IVIII	VV.	23,093	Womble	60	174		24	0	Joy		1	13	13.0		0
					21000			Taliaferro	48	157	3.3	29	0	Tot		1	13	13.0	13	0
11/28		17-13	SAN FI				23,875	Kerkorian	22	36	1.6	11	1		Millan	1	5	5.0	5	0
12/4		22-21				ams	30,744	Davidson		30	2.8	15	0	1			0	0.0	0	0
12/11	L	7-10	@ San	Franc	CISCO		26,856		11 19	29			0	Huz		1	_			0
		07100					000	Huzvar			1.5	6	-		losevich		0	0.0	0	
TEAM S					CL	OLTS	OPP	Shula	2	3		3	0	CO		48	899	18.7	35	0
TOTAL F		DUWNS				169	234	Enke	5	3		5	0	OP	PONENTS	29	587	20.2	40	0
Rushin						66	95	COLTS	364	1275		57t	4							
Passin						90	120	OPPONEN	ITS 425	1630	3.8	38	21		U	SUAI	L STAI	RTER	S	
Penalt						13	19	DEOEN/IN		VDO	****				PRO B	OWL	ERS IN	BOLD	FACE	
TOTAL N						2934	3930	RECEIVIN		YDS.		LG	TD							-
Avg. P						244.5	327.5	Edwards	40	531	13.3	42	1	14/0	OFFENSE				DEFENS	
NET YAF	RDS R	USHING	ì			1275	1630	Colteryahn		384	12.8	21	0	WF					Gino Ma	
Avg. P	er Gai	me			1	06.3	135.8	Womble	30	338		78t	3	LT	Ken Jacks				Art Don	
Total F	Rushes	S				364	425	Taseff	16	159		30	1	LG	Art Spinn				Tom Finn	
NET YAF	RDS P	ASSING				1659	2300	Young	15	272		78t	3	C	Buzz Nutt				Don Joyc	
Avg. P	er Gai	me			1	39.1	191.7	Taliaferro	14	122	8.7	29t	1	RG	Alex Sand				Bill Pellin	
Tackle	d/Yar	ds Lost				-336	-203	Toth	11	51	4.6	13	0	RT	Jack Little	е		MLB .	Joe Cam	panella
Gross						1995	2503	Bighead	6	89	14.8	25	0	SE	Dan Edwa	ards		RLB I	Doug Egg	gers
Att./Co		tions					330/178	Mutschelle	r 1	49	49.0	49	0	RB	Zollie Toth	h		LCB (Carl Tase	eff
Comple						52.1	53.9	COLTS	163	1995	12.2	78t	9	QB	Gary Kerk	orian		RCB I	Don Shul	la
Had In						22	20	OPPONEN		2503		80t	12	RB	Buddy Yo	ouna		LS .	Tom Kear	ne
PUNTS/					72		57/39.8	0110111				-		RB	Royce Wo				Bert Rech	
						/662	92/834	INTERCEPT	TONS NO.	YDS.	AVG.	LG	TD		,					
PENALTI								Shula	5	84	16.8	25	0							
FUMBLE						0/12	28/10	Keane	5	22	4.4	9	0							
TOUCHE		15				14	36	Eggers	3	18		10	0							
Rushin						4	21	Rechichar	2	27	13.5	21	0							
Passin						9	12	Taseff	2	15		15	0							
Defens	se/Kid	king				1/0	2/1	Leberman	2	0		0	0							
				_	_					0		0	0							
SCORE	BY P	ERIODS		2	3	4	TOTAL	Campanella												
COLTS			33		26	17	131	COLTS	20	166		25	0							
OPPON	IENTS	5	62	65	73	79	279	OPPONEN	ITS 22	232	10.5	50	1							
								PUNTING	NO.	YDS.	AVG.	LG	BLK.							
								Davidson	72	2680		55	DLK.							
								COLTS	72	2680		55	1							
								OPPONEN	ITS 57	2266	39.8	63	0							
PASSIN	ıc				ATT.		COMP.	YDS.	PCT.		VG./AT		ſD O	TD%	INT.	,,,	NT%	LG	D/	ATING
Kerkoria					VIII. 217		117	1515	53.9	A	6.98	ı. I	9	4.1	IN I. 12	II	N1% 5.5	78		66.9
Davidso					64		28	309	43.8		4.83		0	0.0	5		7.8	29		26.1
Enke					28		17	171	60.7		6.11		Ō	0.0	3		10.7	42		38.5
Taliaferr	0				2		0	Ö	0.0		0.00		0	0.0	1		50.0	0		0.0
					1		1	0	100.0		0.00		0	0.0	Ô		0.0	0		79.2
Keane														0.0			00.0			0.0
Toth					1		0	0	0.0		0.00		0	0.0	_1	1	100.0	0		0.0
					313 330		163 178	1995 2503	52.1 53.9		0.00 5.09 7.58		0 9 12	2.9 3.6	22 20	1	7.0 6.1	78 80	t	52.3 65.5



1955

RECORD: 5-6-1 COACH: WEEB EWBANK

FOURTH – WESTERN CONFERENCE

HOME: 4-1-1 CONF: 5-4-1 AWAY: 1-5 NCONF: 0-2

			SEASO					SCORING T	DR TDP				S TP		TING	NO.	YDS.			BLK.
DATE		SULTS	OPPO			ATTE	NDANCE	Rechichar	_	2	5-26 1	10-24	55	Breth		55	2161	39.3		0
8/13	L	6-21	@ Phil				8,006	Ameche	9				54	COL		55	2161	39.3		0
	W	61-0	@ Fort					Mutscheller	7				42	OPP	ONENTS	56	2234	39.9	63	0
8/30	T	28-28	WASH				23,280	Colteryahn	3				18							
9/6	L	14-17	@ NY		ts		20,000	Shaw	3				18		T RETURNS		YDS.			TD
9/10	W	24-14	@ Chio	ago			11,872		1 1				12	Rech	ichar	30	121	4.0		0
9/18	W	44-17	@Pitts	burg	h		20,754	Kerkorian	1			1-2	9	Tase	f	14	46	3.3	3 20	0
								Dupre	1				6	Pellir	ngton	1	6	6.0	6 (0
		REGUL/	AR SEA	SON	(5-6	i-1)		COLTS 1	5 11	0 2	5-26 1	11-26	0 214	Youn	g, D.	1	3	3.0	3	0
DATE	RES	SULTS	OPPO	NEN	T	ATTE	NDANCE	OPPONENTS 1	8 12	0 2	9-30 1	10-14	0 239	Pater	a	1	2	2.0) 2	0
9/25	W	23-17	CHICA	G0			36,167	RUSHING NO	D. YDS.	AVG.	LG	TD		Youn	g, B.	1	0	0.0	0 0	0
10/1	W	28-13	DETRO	IT			40,030	Ameche	213	961	4.5	79t	9	COL	S	48	178	3.7	24	0
10/8	W	24-20	Green	Bay (@ M	ilw.	40.199	Dupre	88	338	3.8	60	1	OPP	ONENTS	37	71	1.9	11	0
10/16		10-38	@ Chic				40.184	Shaw	68	301	4.4	37	3							
10/23		13-14	WASH		'ON		51,587	Young, B.	32	87	2.7	25	1	KICK	OFF					
10/29		14-10	GREEN				34,411	Young, D.	17	39	2.3		0	RETU	JRNS	NO.	YDS.	AVG.	. LG	TD
11/5		14-24	@ Det				53,874	Shields	10	34	3.4		0	Rech	ichar	9	235	26.1	59	0
11/13	Ĺ	7-17	@ Nev		k Gi-	ante	33.982	Hugasian	12	34	2.8		0	Youn		9	222	24.7		0
11/20		17-17	LOS AI				41.146	Kerkorian	6	20	3.7	12	1	Tase	0.	7	162	23.1		0
11/27		26-14	SAN F				33.485	Renfro	4	13	3.3		0	Whit		4	142	35.5		0
12/4		14-20					37,024		2	4	2.0		0	Ame	-	4	60	15.0		0
12/4	L	24-35	@ Los					Bryan	4	2	0.5		0	Youn		2	37	18.5		0
12/11	L	24-33	@ San	riai	CISC	U	35,371	Womble						Pellir		2	36	18.0		0
TEAM	СТАТ	CTICC				OLTS	OPP	COLTS	456	1833	4.0	79t	15			2	27	13.5		0
		DOWNS	,			206	234	OPPONENTS	448	2035	4.5	81t	18	Berry Renf		1	20			0
		DUVVINS)			93		RECEIVING	NO.	YDS.	AVG.	LG	TD	COL		40	941	20.0 23.5		
Rushir							120													0
Passir						92	98	Mutscheller	33	518	15.7	48	7	UPP	ONENTS	36	724	20.1	57	0
Penalt						21	16	Ameche	27	141	5.2		0							
1 JATOT						3464	4122	Colteryahn	21	251	12.0		3		U	SUAL	STAF	RTER	RS	
Avg. P						288.3	343.5	Young, B.	19	426	22.4		1		PRO E	BOWLE	RS IN	BOL	DFACE	
		RUSHING	i			1833	2035	Berry	13	205	15.8		0		OFFENSI				DEFENS	E
Avg. P						152.8	169.6	Dupre	10	153	15.3		0	WR				LDE	Gino Ma	_
Total I						456	448	Hugasian	3	32	10.7	13	0		Lloyd Colt					
		PASSING	ì			1631	2087	Shields	3	27	9.0		0	LT LG	George R				Art Don	
Avg. P						135.9	173.9	Young, D.	2	15	7.5		0		Art Spinn				Tom Finn	
		ds Lost				-164	-201	Womble	1	14	14.0		0	C	Dick Szy				Don Joyo	
Gross	Yards					1795	2288	Pellington	1	10	10.0		0	RG	Alex Sand				Bill Pellir	
Att./C	omple	tions			26	6/134	320/158	Taseff	1	3	3.0	3	0	RT	George Pr				Joe Cam	
Compl	letion	Pct.				50.4	49.4	COLTS	134	1795	13.4	82t	11	TE	Jim Muts				Doug Eg	
Had Ir	nterce	pted				22	19	OPPONENTS	158	2288	14.5	60	12	RB	Buddy Yo				Bert Rec	
PUNTS/	/AVER	AGE			5	5/39.3	56/39.9							QB	George S				Don Shu	
PENALT	TES/Y	ARDS			5	9/565	69/681	INTERCEPTION		YDS.		LG	TD	RB	Alan Am				Carl Tase	
FUMBLE	ES/BA	LL LOST				18/8	24/14	Rechichar	6	109	18.2		0	RB	L.G. Dupr	е		RS	Jesse Th	nomas
TOUCH	NOO	VS.				26	30	Shula	5	64	12.8	31	0							
Rushir	na					15	18	Campanella	2	35	17.5	23	0							
Passir						11	12	Pellington	2	17	8.5	12	0							
Defen		kina				0/0	0/0	Thomas	1	23	23.0	23	0							
501011	00/111	anny.				0,0	0,0	Patera	1	8	8.0	8	0							
SCORE	RV P	ERIODS	S 1	2	3	3 4	TOTAL	Bryan	1	4	4.0	4	0							
COLTS			5 I				214	Taseff	1	0	0.0		0							
OPPON	IFNT	8	36				239	COLTS	19	260	13.7	40	Ô							
JI T UN		•	30	12	U	, 02	233	OPPONENTS	22	269	12.2		0							
					_															
PASSII	NG				ATT.		COMP.	YDS.	PCT.	A	VG./AT		TD	TD%	INT.	IN	IT%	L		ATING
Shaw					237		119	1586	50.2		6.69		10	4.2	19		8.0	82		52.5
Kerkoria	an				29		15	209	51.7		7.21		1	3.4	3	,	10.3	48		47.1
COLTS					266		134	1795	50.4		6.75		11	4.1	22		8.3	82		51.5
OPPON	IFNT:	S			320		158	2288	49.4		7.15		12	3.8	19		5.9	60	1f	60.8



1956

RECORD: 5-7 COACH: WEEB EWBANK FOURTH – WESTERN CONFERENCE

HOME: 4-2 CONF: 3-7 AWAY: 1-5 NCONF: 2-0

							AVVAT:		-5		NC	UNI		Z-U	,						
			SEASON				SCORING		TDP	TDRT	PAT	FG	S	TP		TING	NO.		AVG.	LG	BLK.
DATE		ULTS	OPPONE		ATTE	NDANCE	Moore	8	1					54		ichar	33	1276	38.7		0
8/11		24-13	@ Philade			17,575	Ameche	8						48	Dupr		25	953	38.1		0
8/20		10-28	@ NY Gia			21,000	Mutscheller		6					36	COL		58	2229	38.4		0
8/25		37-16	@ Pittsbu			12,500	Dupre	2	2					24	OPP	ONENTS	56	2489	44.4	70	0
9/9		14-19	@ Philade			21,876	Feamster				24-26	0-3		24	DIIN	T RETURNS	C NIO	YDS.	AVG.	LG	TD
9/16	W :	21-13	WASHING	GIUN		28,471	Vessels	2	1		0.40	0.40		18	Tase		27	233	AVG.		טו 1
		BEOLII	AD 0540	ON /F	71		Rechichar		2		8-10	3-13		17	Moo		8	38	4.8		0
DATE		ULTS	AR SEAS OPPONE			NDANCE	Berry Taseff		Z	2				12 12		ichar	5	10	2.0		0
9/30		28-21	CHICAGO		AIIE	45,221	Womble		2	Z				12	Nyer		2	16	8.0		0
10/6		28-21 14-31	DFTROIT			42,627	Thomas		2	1				6	COL		42	297	7.1		1
10/0	_	33-38	Green Bar	u @ N	filoz	24.214	Unitas	1		- 1				6		ONENTS	39	153	3.9		2
10/14		27-58	@ Chicag		IIIVV.	48,364	Kerkorian	'			1-2			1	KICK		-		0.0	• • • • • • • • • • • • • • • • • • • •	-
10/28		28-21	GREEN B			40,086	COLTS	21	14	3 :	33-38	3-16	0	270		JRNS	NO.	YDS.	AVG.	LG	TD
11/11	W	21-7	@ Clevela			42,404	OPPONENT		22		40-43	8-19		322	Vess	els	16	379	23.7	42	0
11/18	Ľ	3-27	@ Detroit			55,788	OI TOTALITY			•	10 10	0 10	۰	OLL	Moo	re	10	129	12.9	21	0
11/25		56-21	LOS ANG		RAMS	40.321	RUSHING	NO. Y	DS. A	AVG.	LG	TD			Tase	ff	9	206	22.9	34	0
12/2	L	17-20	SAN FRA	NCISC	0	37.227	Ameche	1	178	858	4.8	4:	3	8	Dupr	е	7	148	21.1	35	0
12/9	Ĺ	7-31	@ Los An			51,037	Moore		86	649				8	Nyer	S	3	69	23.0	35	0
12/16	L	17-30	@ San Fr			43.791	Vessels		44	215	4.9	3	1	2	Youn	g, D.	3	40	13.3	18	0
12/23	W	19-17	WASHING			32,944	Dupre		49	182	3.7	2	1	2	Ame	che	2	38	19.0	25	0
							Unitas		28	155	5.5	3	4	1	Sand	lusky	1	24	24.0	24	0
TEAM				(COLTS	OPP	Womble		20	72	3.6	1.	2	0	Spini		1	10	10.0		0
TOTAL F		DOWNS			216	238	Shaw		20	63	3.2	! 1!	9	0		ngton	1	0	0.0		0
Rushir	9				106	109	Young, D.		5	7	1.4	. ;	3	0	Shuli		1	0	0.0		0
Passir	J				99	115	Taseff		1	2	2.0	1 :	2	0	COL		54	1043	19.3		0
Penalt					11	14	Rechichar		1	1			1	0	OPP	ONENTS	43	1015	23.6	103t	1
TOTAL					4125	4176	COLTS		132	2204			-	21							
	er Gar				343.8	348.0	OPPONEN'	TS 4	147	1916	4.3	3:	3	16		U	SUAL	. STAI	RTER	S	
NET YA					2204	1916	DEGENUING			VDO	****					PRO B	OWLE	RS IN	BOLI	DFACE	
J	er Gar				183.7	159.7	RECEIVING		10. 44	YDS. 715			-	TD		OFFENSE				DEFENS	F
	Rushes				432 1921	447 2260	Mutscheller		37	601	16.3 16.2		-	6 2	WR	Raymond				Gino Ma	
NET YA	nus r <i>i</i> Per Gar				160.1	188.3	Berry Ameche		26	189				0	LT	Ken Jacks				Art Don	
	ed/Yard				-289	-203	Dupre		16	216				2	LG	Art Spinn			RDT	Tom Finr	in
Gross		19 F091			2210	2463	Vessels		11	177				1	C	Buzz Nutt				Don Jov	
	omplet	tione		2	79/158		Moore		11	102			_	1	RG	Alex Sand	luskv			Bill Pelli	
	letion f			21	56.6	55.6	Womble		9	180				2	RT	George Pr	reas			Joe Cam	
	ntercep				18	13	Colteryahn		3	29				0	TE	Jim Muts	cheller		RLB	Doug Eg	gers
PUNTS/				5	8/38.4		Unitas		1	1			1	0	RB	Lenny M	oore		LCB	Bert Re	hichar
PENALT					53/507	62/486	COLTS	1	158	2210				14	QB	John Unit	as		RCB	Don Shu	la
FUMBLE					18/14	23/15	OPPONEN.		165	2463				22	RB	Alan Am	eche		LS	Carl Tase	eff
TOUCH					38	43	011011211					•	•		RB	L.G. Dupre	е		RS	Jesse Th	omas
Rushir		-			21	16	INTERCEPT	ONS N	10.	YDS.	AVG.	. L(;	TD							
Passir					14	22	Rechichar		4	63	15.8	42	2	0							
	se/Kic	kina			1/2	3/2	Thomas		2	36	18.0	2	3	0							
	,				-,-	-,-	Taseff		2	13	6.5	i 1	3	0							
SCORE	BY P	ERIODS	1	2 3	4	TOTAL	Patera		2	10				0							
COLTS			55 10	3 51	61	270	Eggers		1	6			6	0							
OPPON	IENTS	;	80 6	4 83	95	322	Pellington		1	4			4	0							
							Shula		1	2			2	0							
							COLTS OPPONEN	ΓS	13 18	134 275			_	0 2							
PASSII	NG			ATT.		COMP.	YDS.	PC			VG./AT	П.	TD		TD%	INT.	IN	IT%	L		ATING
Unitas				198		110	1498		5.6		7.57		9		4.5	10		5.1	54		74.0
Shaw				75		45	645		0.0		8.60		3		4.0	7		9.3	49		62.4
Moore Kerkoria	an			4		1 2	8 59	25 100	5.0 1 n		2.00		1		25.0 50.0	1		25.0 0.0	8° 40		39.6 158.3
COLTS	411			279		158	2210		5.6		7.92		14	ļ	5.0	18		6.5	54		72.1
OPPON	IENTS	;		297		165	2463		5.6		8.29		22		7.4	13		4.4	77		89.3



1957

RECORD: 7-5 COACH: WEEB EWBANK

THIRD - WESTERN CONFERENCE

HOME: 4-2 CONF: 6-4 AWAY: 3-3 NCONF: 1-1

		DDEG	SEASO	N /2	2.1\			SCORING	TDI	מחד כ	TOPT	DAT	FG	s	TP	DIJA	TING	NO.	vne	AVG	. LG	BLK.
DATE	RES	ULTS	OPPO			ΔΤΤΕ	NDANCE	Moore	3	ז וטר 7	1	PAI	ru	3	66	David		NU. 47	1664	35.4		DLN.
8/17		17-10	@ Phi				17,026	Mutscheller	-	8					48	Rech		5	157	31.4		0
8/24		24-24	@ Chi		Jilla		12,000	Ameche	5	2					42	Dupr		3	75	25.0		0
9/8		14-24	WASH		ON		34.352	Berry		6					36	COL		55	1896	34.5		Õ
9/15	W	27-9	@ Chi				17,216	Rechichar				22-25	3-13		31		ONENTS	56	2380	42.5		Õ
9/21		21-27	@ Chi)		21,182	Myhra				14-16	4-6		26	•••						_
-,				5			,	Dupre	2	2					24	PUN	T RETURN	S NO.	YDS.	AVG	. LG	TD
		REGUL	AR SE	ASOI	N (7-5	5)		Davis			2				12	Rech	ichar	22	71	3.2	22	0
DATE	RES	ULTS	OPPO				NDANCE	Marchetti			1				6	Tase	ff	7	60	8.8	49	0
9/29	W	34-14	DETRO				40.112	Shaw	1						6	Moo	re	2	0	0.0	0 (0
10/5	W	20-10	CHICA	GO.			46,558	Unitas	1						6	Shini	nick	1	2	2.0) 2	0
10/13	W	45-17	Green	Bay	@ Mi	lw.	26,322	COLTS	12	25	4	36-41	7-19	0	303	Davis	S	1	0	0.0	0 (0
10/20		27-31	@ Det				55.764	OPPONENT	S 10	19	0 :	29-29	10-21	1	235	COL	rs	33	133	4.0	49	0
10/27	L	21-24	GREEN	N BAY	/		48,510									OPP	ONENTS	34	109	3.2	28	0
11/3	L	13-19	PITTSI	BURG	Н		42,575	RUSHING	NO.	YDS.	AVG.	LG	TD			KICK	OFF					
11/10		21-17	@ Wa				33,149	Ameche		144	493		49	3	5	RET	JRNS	NO.	YDS.	AVG	. LG	TD
11/17	W	29-14	@ Chi				47,168	Moore		98	488	5.0	55	t	3	Nyer	S	17	350	20.6	46	0
11/24		27-21	SAN F		CISCO)	50.073	Dupre		101	375				2	Call		14	329	23.5	45	0
12/1		31-14	LOS A				52.060	Unitas		42	171			-	1	David	dson	5	79	15.8	3 21	0
12/8		13-17	@ Sar				59,950	Call		33	145				0	Price	г	2	40	20.0	23	0
12/15		21-37	@ Los			lams	52,560	Shaw		5	30				1	0we	ns	1	23	23.0	23	0
,	_						,	Pricer		2	18				0	Myhi	a	1	19	19.0	19	0
TEAM	STATI	STICS			CO	DLTS	OPP	Womble		7	18			7	0	Moo	re, H.	1	16	16.0	16	0
TOTAL F	IRST I	OOWNS				222	204	Myhra		1	1				0	Rech	ichar	1	0	0.0	0 0	0
Rushir	nq					91	69	Nyers		1	-4				0	Moo	re, L.	0	92	0.0	92t	1
Passir	ıq					117	118	COLTS		434	1735				12	COL	rs	42	948	22.6	92t	1
Penalt	.y					14	17	OPPONEN	TS	375	1174				10	OPP	ONENTS	49	1120	22.9	64	0
TOTAL I	NET YA	ARDS				4123	3406	0		0.0												
Avg. P	er Gar	ne			3	343.6	283.8	RECEIVING	ì	NO.	YDS.	AVG.	LG	ì	TD			SUAL	CTA	RTF	25	
NET YA	RDS R	USHING	i			1735	1174	Berry		47	800	17.0	67	t	6			BOWLE				
Avg. P	er Gar	ne			1	144.6	97.8	Moore		40	687	17.2	82	t	7				.no iiv	DUL		
Total I	Rushes					434	375	Mutscheller		32	558	17.4	66	t	8		OFFENS	_			DEFEN	
NET YA	RDS P	ASSING				2388	2232	Dupre		32	339	10.6	43	3	2	WR	Raymond				Gino Ma	
Avg. P	er Gar	ne			1	199.0	186.0	Ameche		15	137	9.1	40)	2	LT	Jim Parke	er		LDT	Art Don	ovan
Tackle	d/Yard	ls Lost				-220	-316	Womble		7	69	9.9	37	7	0	LG	Art Spinn	iey		RDT	Gene Lip	scomb
Gross	Yards					2608	2548	Call		4	18	4.5	i 8	3	0	C	Buzz Nutt	ter		RDE	Don Joyo	ce
Att./C	omple	tions			314	/177	342/175	COLTS		177	2608	14.7	82	t	25	RG	Alex San			LLB	Don Shir	
Compl	etion l	Pct.				56.4	51.2	OPPONEN	TS	175	2548	14.6	75	t	19	RT	George P				Jack Pat	
Had Ir	itercep	ted				19	28									TE	Jim Mut	schelle	r	RLB	Doug Eg	
PUNTS/					55,	/34.5	56/42.5	INTERCEPT	IONS	NO.	YDS.			ì	TD	RB	Lenny Mo	ore		LCB	Carl Tase	eff
PENALT	IES/YA	ARDS			67	/712	60/546	Davis		10	219				2	QB	John Un	itas		RCB	Milt Day	is
FUMBLE	S/BAI	LL LOST			2	2/12	29/12	Rechichar		5	33				0	RB	Alan Am	eche		LS	Andy Ne	Ison
TOUCH	OOWN	IS				41	29	Nelson		5	29				0	RB	L.G. Dupr	е		RS	Bert Red	chichar
Rushir	ng					12	10	Shinnick		2	31				0							
Passir	ıg					25	19	Patera		1	16	16.0	16	3	0							
Defen		king				3/1	0/0	DeCarlo		1	14				0							
								Taseff		1	7				0							
SCORE	BY P	ERIODS	1	2	3	4	TOTAL	Joyce		1	0				0							
COLTS			82	65	70	86	303	Moore		1	0				0							
OPPON	IENTS	;	34	75	28	98	235	Thomas		1	0	0.0	()	0							
								COLTS		28	349	12.5	75	t	2							
								OPPONEN	TS	19	180	9.5	28	3	0							
PASSII	uc.				ATT.		СОМР.	YDS.		PCT.		AVG./AT	т	TD		TD%	INT.	IN	IT%	L	C P4	ATING
Unitas	vd.				301		172	2550		57.1	,	8.47	1.	24		8.0	1N 1.	IIV	5.7	8		88.0
Shaw					9		5	58		55.6		6.44		1		11.1	17		11.1	0. 1		72.7
Davidso	in				2		0	0		0.0		0.00		0		0.0	1		0.0	- 1		0.0
Moore					2		0	0		0.0		0.00		0		0.0	0		0.0	(39.6
COLTS					314		177	2608		56.4		8.31		25		8.0	19		6.1	8		85.0
OPPON	IENTS	;			342		175	2548		51.2		7.45		19		5.6	28		8.2	7		60.2
					J .L			2010								0.0						



1958

WORLD CHAMPIONS

RECORD: 9-3 COACH: WEEB EWBANK

FIRST – WESTERN CONFERENCE

HOME: 6-0 CONF: 8-2 AWAY: 3-3 NCONF: 1-1

							AWAI.	J-J		INCO	ч.	171							
		PRE	SEASO	N (2-3-	1)		SCORING TOR	TDP	TDRT	PAT F	G S	TP	PUN	TING	NO.	YDS.	AVG.	LG	BLK.
DATE	RE	SULTS	OPP0	NENT	ATTE	NDANCE	Moore 7	7				84	Brow	'n	41	1635	39.9	60	0
8/16	L	28-30	@ Phil	adelphi	а	17.000	Myhra			48-51 4-1	0	60	Horn		19	617	32.5	48	0
8/23	T	31-31	@ Chi		_	14,000	Ameche 8	1			-	54	Ston	2	1	28	28.0	28	0
8/29	i	7-27		INGTO	d	18.131	Berry	9				54	Dupr	-	1	-4	-4.0	-4	0
9/6	Ĺ	10-13	@ Pitt		*	10,000	Mutscheller	7				42	COL		62	2276	36.7	60	0
		27-21							2			24		ONENTS	62	2736	44.1	60	0
9/14	W		GIANT			11,111	1		Z				UPP	OINEIN I 9	02	2/30	44.1	OU	U
9/21	W	42-21	@ NY	Giants		18,747	Dupre 3					18	DUM	T RETURNS	NO	YDS.	AVG.	LG	TD
							Unitas 3					18							
			AR SE	ASON (Rechichar	1		1-	4	9	Tase		29	196	6.8	33	0
DATE	RE	SULTS	OPP0	NENT	ATTE	NDANCE	Nelson		1			6	Rech		7	29	4.1	11	0
9/28	W	28-15	DETRO)IT		48,377	Pricer 1					6	Moo	re e	2	11	5.5	11	0
10/4	W	51-38	CHICA	GO		52,622	Shaw 1			0-1		6	Simp	son	1	1	1.0	1	0
10/12	W	24-17		Bay @	Milw	24,553	COLTS 24	26	3	48-52 5-1	4 0	381	COL	rs	39	237	6.1	33	0
10/19	W	40-14	@ Det			55.190	OPPONENTS 13	9		23-27 6-1		203	OPP	ONENTS	40	176	4.4	71t	1
10/26	W	35-10		INGTO	d	54.403	OI TOTALLETO TO				, ,	200							
11/2	W	56-0	GREEN		v.	51.333	RUSHING	NO.	YDS.	AVG.	LG	TD	KICK	OFF					
						. ,	Ameche	171	791	4.6	28	8		JRNS	NO.	YDS.	AVG.	LG	TD
11/9	L	21-24		v York (alants	71,164	Moore	82	598	7.3	73t	7	Lyles		11	398	36.2	103t	2
11/16	W	17-0	@ Chi			48,664							Price		9	168	18.7	28t	0
11/23	W	34-7			RAMS	57,557	Dupre	95	390	4.1	39	3					22.8	25t	0
11/30	W	35-27	SAN F	RANCIS	CO	57,557	Call	37	154	4.2	35	0	Moo		4	91			
12/6	L	28-30	@ Los	Angele	s Rams	100,202	Unitas	33	139	4.2	28	3	Simp		3	59	19.7	24t	0
12/14	L	12-21	@ San	Francis	CO	53,334	Lyles	22	41	1.7	27t	1	Rech	ichar	3	50	16.7	22t	0
12/28	w:	23-17 OT	@ Ne	w York	Giants	64.185	Pricer	10	26	2.6	4	1	Call		2	48	24.0	26t	0
,						- 1,1	Shaw	5	3	0.6	3	1	Tase	ff	1	50	50.0	50t	0
TEAM	STAT	ISTICS			COLTS	OPP	Brown	1	9	9.0	9	0	DeCa	ırlo	1	0	0.0	0t	0
		DOWNS			253	188	COLTS	456	2127	4.7	73t	24	COL	rs	34	864	25.4	103t	2
Rushi		DOTTING	,		117	70	OPPONENTS	331	1291	3.9	28	13		ONENTS	43	1241	28.9	99t	1
Passir					120	106	OI I ONLINIS	331	1231	3.3	20	10	•••						
					16	12	RECEIVING	NO.	YDS.	AVG.	LG	TD							
Penal		(A DDC					Berry	56	794	14.2	54	9		US	SUAL	. STAI	RTERS	3	
TOTAL					4539	3284	Moore	50	938	18.8	77t	7		PRO B	OWLE	ERS IN	BOLD	FACE	
Avg. F					378.3	273.7	Mutscheller	28	504	18.0	54t	7		OFFENSE			DEEL	ENSE	
		RUSHING	i		2127	1291		13	111	8.5	22	0	WR			LDE			
Avg. F					177.3	107.6	Dupre							Raymond				March	eπı
Total	Rushe	es			456	331	Ameche	13	81	6.2	18	1	LT	Jim Park		LDT		lonovan	
NET YA	ARDS	PASSING	i		2412	1993	Lyles	5	24	4.8	11	1	LG	Art Spinne		RDT		e Lipsco	omb
Avg. F	Per G	ame			201.0	166.1	Rechichar	4	34	8.5	12	1	C	Buzz Nutte		RDE		Joyce	
Tackle	ed/Ya	rds Lost			-125	-255	Call	4	28	7.0	12	0	RG	Alex Sand	usky	LLB	Leo S	Sanford	
Gross					2537	2248	Pricer	3	14	4.7	6	0	RT	George Pro	eas	MLB	Bill P	ellingtor	1
		etions				363/168	DeCarlo	1	10	10.0	10	0	TE	Jim Mutso	heller	RLB	Don 9	Shinnick	
				,	50.3	46.3	Pellington	1	-1	-1.0	-1	0	WR	Lenny Mo	ore	LCB	Carl 1	Taseff	
	IIELIUI					35	COLTS	178	2537	14.3	77t	26	0B	John Uni		RCB	Milt		
Comp																		Nelson	
Had Ir					11		OPPONENTS	168	2248	13.4	69t	q		Alan Ame	che	1.5		14010011	
Had Ir PUNTS,	/AVE	RAGE			62/37.3	62/44.1	OPPONENTS	168	2248	13.4	69t	9	RB	Alan Ame		LS)rourn	
Had Ir PUNTS, PENALT	/AVEI	rage /ards			62/37.3 55/518	62/44.1 60/555						-	RB	Alan Ame L.G. Dupre		LS RS		Brown	
Had Ir PUNTS, PENALT	/AVEI	RAGE			62/37.3	62/44.1	INTERCEPTIONS	S NO.	YDS.	AVG.	LG	TD						Brown	
Had Ir PUNTS, PENALT	/AVEI FIES/N ES/B/	rage /ards all lost			62/37.3 55/518	62/44.1 60/555	INTERCEPTIONS Nelson	S NO .	YDS . 199	AVG . 21.9	LG 69	TD						Brown	
Had In PUNTS, PENALT FUMBL	/AVEI FIES/N ES/B DOW	rage /ards all lost			62/37.3 55/518 26/11	62/44.1 60/555 31/17	INTERCEPTIONS Nelson Brown	8 8 8	YDS . 199 149	AVG. 21.9 6.6	LG 69 30	TD 1						Brown	
Had Ir PUNTS, PENALT FUMBL TOUCH Rushir	/AVEI FIES/\\ ES/B\\ DOW ng	rage /ards all lost			62/37.3 55/518 26/11 53	62/44.1 60/555 31/17 27	INTERCEPTIONS Nelson Brown Taseff	8 8 8 7	YDS. 199 149 52	AVG. 21.9 6.6 5.8	LG 69 30 17	TD 1 0 0						Brown	
Had In PUNTS, PENALT FUMBL TOUCH Rushii Passir	/AVEI FIES/\ ES/Bi DOW ng ng	rage Yards All Lost NS			62/37.3 55/518 26/11 53 24	62/44.1 60/555 31/17 27 13	INTERCEPTIONS Nelson Brown Taseff Pellington	8 8 8 7 4	YDS. 199 149 52 44	AVG. 21.9 6.6 5.8 15.5	LG 69 30 17 21	TD 1 0 0 0						Brown	
Had Ir PUNTS, PENALT FUMBL TOUCH Rushir	/AVEI FIES/\ ES/Bi DOW ng ng	rage Yards All Lost NS			62/37.3 55/518 26/11 53 24 26	62/44.1 60/555 31/17 27 13 9	INTERCEPTIONS Nelson Brown Taseff Pellington Davis	8 NO. 8 8 7 4 4	YDS. 199 149 52 44 40	AVG. 21.9 6.6 5.8 15.5 16.0	LG 69 30 17 21 28	TD 1 0 0 0 0 0						Brown	
Had Ir PUNTS, PENALT FUMBL TOUCH Rushin Passir Defen	/AVEI FIES/N ES/B DOW ng ng nse/Ki	RAGE /ARDS ALL LOST NS icking			62/37.3 55/518 26/11 53 24 26 1/2	62/44.1 60/555 31/17 27 13 9 3/2	INTERCEPTIONS Nelson Brown Taseff Pellington	8 8 8 7 4	YDS. 199 149 52 44 40 23	AVG. 21.9 6.6 5.8 15.5 16.0 14.0	LG 69 30 17 21	TD 1 0 0 0 0 0 0						Brown	
Had In PUNTS, PENALT FUMBL TOUCH Rushin Passir Defen	/AVEI FIES/N ES/B/ DOW ng ng ng nse/Ki	rage Yards All Lost NS	S 1	2	62/37.3 55/518 26/11 53 24 26 1/2 3 4	62/44.1 60/555 31/17 27 13 9 3/2	INTERCEPTIONS Nelson Brown Taseff Pellington Davis	8 NO. 8 8 7 4 4	YDS. 199 149 52 44 40	AVG. 21.9 6.6 5.8 15.5 16.0	LG 69 30 17 21 28	TD 1 0 0 0 0 0						Brown	
Had In PUNTS, PENALT FUMBL TOUCH Rushin Passin Defen SCORE COLTS	/AVEI FIES/N ES/B/ DOW ng ng nse/Ki	RAGE (/ARDS ALL LOST NS icking	S 1 92	2 93 6	62/37.3 55/518 26/11 53 24 26 1/2 3 4 33 133	62/44.1 60/555 31/17 27 13 9 3/2 TOTAL 381	INTERCEPTIONS Nelson Brown Taseff Pellington Davis Shinnick Sanford	8 NO. 8 8 7 4 4 3	YDS. 199 149 52 44 40 23 7	AVG. 21.9 6.6 5.8 15.5 16.0 14.0 7.0	LG 69 30 17 21 28 16	TD 1 0 0 0 0 0 0						Brown	
Had Ir PUNTS, PENALT FUMBL TOUCH Rushin Passir Defen	/AVEI FIES/N ES/B/ DOW ng ng nse/Ki	RAGE (/ARDS ALL LOST NS icking	S 1	2 93 6	62/37.3 55/518 26/11 53 24 26 1/2 3 4	62/44.1 60/555 31/17 27 13 9 3/2	INTERCEPTIONS Nelson Brown Taseff Pellington Davis Shinnick	8 NO. 8 8 7 4 4 3	YDS. 199 149 52 44 40 23	AVG. 21.9 6.6 5.8 15.5 16.0 14.0	LG 69 30 17 21 28 16 7	TD 1 0 0 0 0 0 0						Brown	
Had Ir PUNTS, PENALT FUMBL TOUCH Rushin Passir Defen SCORE COLTS OPPON	/AVEI FIES/N ES/Ba DOW ng ng nse/Ki E BY	RAGE (/ARDS ALL LOST NS icking	S 1 92	2 93 6 66 6	62/37.3 55/518 26/11 53 24 26 1/2 3 4 33 133 55 31	62/44.1 60/555 31/17 27 13 9 3/2 TOTAL 381 203	INTERCEPTIONS Nelson Brown Taseff Pellington Davis Shinnick Sanford COLTS OPPONENTS	8 NO. 8 8 7 4 4 3 1 35 11	YDS. 199 149 52 44 40 23 7 514 169	AVG. 21.9 6.6 5.8 15.5 16.0 14.0 7.0 14.7 15.4	LG 69 30 17 21 28 16 7 69 44t	TD 1 0 0 0 0 0 0 1 1 3	RB	L.G. Dupre		RS	Ray E		TING
Had Ir PUNTS, PENALT FUMBL TOUCH Rushin Passir Defen SCORE COLTS OPPON	/AVEI FIES/N ES/Ba DOW ng ng nse/Ki E BY	RAGE (/ARDS ALL LOST NS icking	S 1 92	2 93 6 66 6	62/37.3 55/518 26/11 53 24 26 1/2 3 4 33 133 5 31	62/44.1 60/555 31/17 27 13 9 3/2 TOTAL 381 203	INTERCEPTIONS Nelson Brown Taseff Pellington Davis Shinnick Sanford COLTS OPPONENTS	8 NO. 8 8 7 4 4 4 3 1 35 11	YDS. 199 149 52 44 40 23 7 514 169	AVG. 21.9 6.6 5.8 15.5 16.0 14.0 7.0 14.7 15.4	LG 69 30 17 21 28 16 7 69 44t	TD 1 0 0 0 0 0 1 1 3	RB	L.G. Dupre		RS	Ray E	RA	TING
Had Ir PUNTS, PENALT FUMBL TOUCH Rushin Passir Defen SCORE COLTS OPPON PASSII Unitas	/AVEI FIES/N ES/Ba DOW ng ng nse/Ki E BY	RAGE (/ARDS ALL LOST NS icking	S 1 92	2 93 6 66 6	62/37.3 55/518 26/11 53 24 26 1/2 3 4 33 133 55 31	62/44.1 60/555 31/17 27 13 9 3/2 TOTAL 381 203	INTERCEPTIONS Nelson Brown Taseff Pellington Davis Shinnick Sanford COLTS OPPONENTS YDS. 2007	8 NO. 8 8 7 4 4 3 1 35 11 PCT. 51.7	YDS. 199 149 52 44 40 23 7 514 169	AVG. 21.9 6.6 5.8 15.5 16.0 14.0 7.0 14.7 15.4 VG./ATT. 7.63	LG 69 30 17 21 28 16 7 69 44t	TD 1 0 0 0 0 0 0 0 1 3 3 D 9	RB TD% 7.2	INT.		RS RS 2.7	Ray E	RA	90.0
Had Ir PUNTS, PENALT FUMBL TOUCH Rushin Passir Defen SCORE COLTS OPPON PASSII Unitas Shaw	/AVEI FIES/N ES/Ba DOW ng ng nse/Ki E BY	RAGE (/ARDS ALL LOST NS icking	S 1 92	2 93 6 66 6 AT 26	62/37.3 55/518 26/11 53 24 26 1/2 3 4 63 133 65 31 T.	62/44.1 60/555 31/17 27 13 9 3/2 TOTAL 381 203 COMP.	INTERCEPTIONS Nelson Brown Taseff Pellington Davis Shinnick Sanford COLTS OPPONENTS YDS. 2007 531	8 8 7 4 4 3 1 35 11 PCT. 51.7 46.1	YDS. 199 149 52 44 40 23 7 514 169	AVG. 21.9 6.6 5.8 15.5 16.0 14.0 7.0 14.7 15.4 VG./ATT. 7.63 5.97	LG 69 30 17 21 28 16 7 69 44t	TD 1 0 0 0 0 0 1 3 0 9 7	TD% 7.2 7.9	INT. 7 4		RS #IT% 2.7 4.5	LG 77t 57t	RA	90.0 72.8
Had Ir PUNTS, PENALT FUMBL TOUCH Rushin Passir Defen SCORE COLTS OPPON PASSII Unitas Shaw Brown	/AVEI FIES/N DOW ng ng nse/Ki E BY I	RAGE (/ARDS ALL LOST NS icking	S 1 92	2 93 6 66 6 AT 26	62/37.3 55/518 26/11 53 24 26 1/2 3 4 33 133 55 31 T.	62/44.1 60/555 31/17 27 13 9 3/2 TOTAL 381 203 COMP. 136 41 1	INTERCEPTIONS Nelson Brown Taseff Pellington Davis Shinnick Sanford COLTS OPPONENTS YDS. 2007 531 -1	8 NO. 8 8 7 4 4 4 3 1 35 11 PCT. 51.7 46.1 50.0	YDS. 199 149 52 44 40 23 7 514 169	AVG. 21.9 6.6 5.8 15.5 16.0 14.0 7.0 14.7 15.4 VG_/ATT. 7.63 5.97 -0.50	LG 69 30 17 21 28 16 7 69 44t	TD 1 0 0 0 0 0 1 3 0 9 7 0	TD% 7.2 7.9 0.0	INT. 7 4 0		RS RS 2.7 4.5 0.0	Ray E LG 77t 57t -1	RA	90.0 72.8 56.3
Had Ir PUNTS, PENALT FUMBL TOUCH Rushin Passir Defen SCORE COLTS OPPON PASSII Unitas Shaw	/AVEI FIES/N ES/B DOW ng ng ng nse/Ki NENT	AAGE /ARDS ALL LOST NS icking PERIODS	S 1 92	2 93 6 66 6 AT 26	62/37.3 55/518 26/11 53 24 26 1/2 3 4 63 133 65 31 T. 13 19 24 44	62/44.1 60/555 31/17 27 13 9 3/2 TOTAL 381 203 COMP.	INTERCEPTIONS Nelson Brown Taseff Pellington Davis Shinnick Sanford COLTS OPPONENTS YDS. 2007 531	8 8 7 4 4 3 1 35 11 PCT. 51.7 46.1	YDS. 199 149 52 44 40 23 7 514 169	AVG. 21.9 6.6 5.8 15.5 16.0 14.0 7.0 14.7 15.4 VG./ATT. 7.63 5.97	LG 69 30 17 21 28 16 7 69 44t	TD 1 0 0 0 0 0 1 3 0 9 7 0	TD% 7.2 7.9	INT. 7 4		RS #IT% 2.7 4.5	LG 77t 57t	RA	90.0 72.8



1959

WORLD CHAMPIONS

RECORD: 9-3 COACH: WEEB EWBANK

FIRST - WESTERN CONFERENCE

HOME: 4-2 CONF: 9-1 AWAY: 5-1 NCONF: 0-2

								,,,,,,,,,,,,,,,,,,,,,,,,,,,,,,,,,,,,,,,	٠.					_						
		PRI	ESEASO	ON (4-	-2)			SCORING TOR	TDP	TDRT	PAT	FG	S T	Р	INTERCEPTIONS	NO.	YDS.	AVG	. LG	TD
DATE		SULTS	OPP0	NENT	1	ATTE	NDANCE	Berry	14				8	4	Davis	7	119	17.0	57t	1
8/14	W	29-0	vs. Col	lege A	All-St	ars	70,000	Myhra			50-51	6-17	6	8	Shinnick	7	70	10.0	23	0
8/21	W	28-3	@ NY	Giant	S		55,000	Ameche 7	1				4	8	Nelson	6	33	5.5	33t	1
8/28	W	23-10	WASH	INGTO	NC		22,409	Moore 2	6				4	8	Brown	5	89	17.8	3 44	0
9/4	W	30-21	@ Pitt	sburgh	h		39,555	Mutscheller	8				4	8	Szymanski	5	24	4.8	15t	1
9/13	L	13-35	@ Phil	adelpl	hia		15,928	Richardson	3				1	8	Pellington	4	99	24.8	30t	1
9/20	L	17-31	@ Chi	cago .			16,671	Sommer 2					1	2	Taseff	2	60	30.0	33	0
								Unitas 2					1	2	Lipscomb	1	49	49.0) 49	0
		REGUI	AR SE	ASON	1 (9-3)		Davis		1				6	Matuszak	1	23	23.0		0
DATE	RF9	SULTS	OPPO				NDANCE	Dupre	1					6	Sample	1	10	10.0		0
9/27	W	21-9	DFTRO		•		55.588	Nelson		1				6	Marchetti	1	1	0.0		0
10/3		21-26	CHICA				57,557	Pellington		1				6	COLTS	40	577	14.4		4
10/11		31-24	@ Det				54.197	Szymanski		1				6	OPPONENTS	14	199	14.2		2
10/18	W	21-7	@ Chi				48.430	Taseff		1				6	OFFUNENTS	14	133	14.4	. 31	2
10/15		38-21	GREEN				57,557	Rechichar				0-1		οl	PUNTING	NO.	YDS.	AVG	. LG	BLK.
		31-38	CLEVE				57,557	COLTS 13	33	5	50-51		0 37		Sherer	51	2132	41.8		0
11/1															Brown	2	89	44.5		0
11/8		24-27	@ Wa	-			32,773	OPPONENTS 16	13	2	29-31	12-22	U Z5	۱ ۱	COLTS	53	2221	41.9		0
11/15		28-24	Green			W.	25,521	RUSHING	NO.	YDS.	AVG.	. LG	т	.	OPPONENTS	50	2236	44.7		0
11/22		45-14	SAN F				57,557							- 1	OPPUNENTS	30	2230	44.	00	U
11/29		35-21	LOS A			MS	57,557	Ameche	178	679				7	PUNT RETURNS	NO	YDS.	AVG	. LG	TD
12/5		34-14	@ San				59,075	Moore	92	422				2	Sample	22	129	5.8		0
12/12		45-26	@ Los	0			65,528	Sommer	61	227	3.7			2	Taseff	15	104	6.6		0
12/27	W	31-16	NEW	YORK	GIA	NTS	57,545	Unitas	29	145				2						
								Pricer	34	128				0	Shinnick	1	0	0.0		0
TEAM					CO	LTS	OPP	Dupre	23	54				0	COLTS	38	233	6.1		0
TOTAL I	FIRST	DOWNS	3			267	195	Hawkins	12	44	3.7	11		0	OPPONENTS	33	120	3.6	30	0
Rushi	ng					95	65	Brown	2	4	2.0) 3	}	0	MINNOEL					
Passir	ng					148	118	Lewis	4	2	0.5	5 2	2	0	KICKOFF					
Penal	ty					24	12	COLTS	435	1705	3.9	531	1 1	3	RETURNS	NO.	YDS.	AVG		TD
TOTAL I	NET Y	ARDS			ž.	1458	3899	OPPONENTS	325	1557	4.8	701	1 1	6	Sample	17	457	26.9		0
Avg. F	er Ga	me			3	71.5	324.9								Sommer	8	166	20.8		0
		RUSHING	ì			1705	1557	RECEIVING	NO.	YDS.	AVG.	. LG	i T	D	Pricer	6	66	11.0		0
Ava. F			-			42.1	129.7	Berry	66	959	14.5	551	t 1	4	Rechichar	2	39	19.5	27	0
Total						435	325	Moore	47	846	18.0	71		6 l	Lewis	2	31	15.5	23	0
		PASSING				2753	2342	Mutscheller	44	699	15.9	401		8	Hawkins	1	21	21.0	21	0
Avg. F						29.4	195.2	Ameche	13	129				ĭ	Plunkett	1	12	12.0	12	0
		ds Lost				-185	-155	Sommer	7	111	15.7			iΙ	Davis	1	0	0.0	0	0
								Richardson	7	81	11.6			3	COLTS	38	792	20.8		Ō
Gross						2938	2497	Dupre	6	47	7.8			1	OPPONENTS	46	950	20.7		0
Att./C							351/171	Lewis	3	54				0	0		000		-	•
Comp						52.3	48.7													
Had Ir						14	40	Pricer	2	3				0	U	SUAI	L STAF	RTEF	RS	
PUNTS,						41.9		Sherer	1	9				0	PRO B	0WL	ERS IN	BOL	DFACE	
PENALT						/634	65/610	COLTS	196	2938				3	OFFENSE			- 1	DEFENSE	
FUMBL	ES/BA	ALL LOST				22/9	18/9	OPPONENTS	171	2497	14.6	811	1	3					JEFENSI Gino Ma	
TOUCH	DOWN	VS				51	31													
Rushi	ng					13	16								LT Jim Park		LD		Art Donov	
Passir	nq					33	13								LG Art Spinn				Gene Lip	
Defen	ise/Kio	ckina				4/1	2/0								C Buzz Nutte		RE		Oon Joyce	
															RG Alex Sand		LL		Bill Pellin	
SCORE	BY P	PERIODS	S 1	2	3	4	TOTAL								RT George Pr				Dick Szym	
COLTS			55	94	83	142	374								TE Jim Mutso		RL		Don Shinr	
OPPON	NENT:	S	31	90	85	45	251								WR Lenny Mo		LC		Carl Tasef	
			٠.	•	••										QB John Uni	tas	RO	CB I	Milt Davis	S
															RB Alan Ame	che	LS	3 /	Andy Nels	son
															RB Mike Som	mer	RS	3 .	John Sam	ple
									DOT		VG./A1	п	TD	т	D% INT.	- 11	NT%	-	0 0	ATING
PASSII	NG			Α	TT.		COMP.	YDS.	PCT.	Α	WU./A	11.	עו		D /0 1141.	- 11	NI%	L	b K/	111110
PASSII Unitas	NG				TT. 367		COMP. 193	YDS. 2899	52.6	A	7.90	11.	32		8.7 14	"	3.8	7		92.0
Unitas	NG				367		193	2899	52.6	А	7.90	11.	32	•	8.7 14		3.8	7	lt	92.0
Unitas Brown	NG				367 4		193	2899 14	52.6 25.0	A	7.90 3.50		32 0		8.7 14 0.0 0	"	3.8	7 1	lt 1t	92.0 41.7
Unitas Brown Moore	NG				367 4 3		193 1 2	2899 14 25	52.6 25.0 66.7	A	7.90 3.50 8.33		32 0 1		8.7 14 0.0 0 33.3 0	"	3.8 0.0 0.0	7 1- 1:	It It It	92.0 41.7 132.0
Unitas Brown Moore Dupre	NG			3	367 4 3 1		193 1 2 0	2899 14 25 0	52.6 25.0 66.7 0.0	А	7.90 3.50 8.33 0.00		32 0 1 0		8.7 14 0.0 0 33.3 0 0.0 0	"	3.8 0.0 0.0 0.0	7 14 1: (1t 4t 3t	92.0 41.7 132.0 39.6
Unitas Brown Moore		e		3	367 4 3		193 1 2	2899 14 25	52.6 25.0 66.7	А	7.90 3.50 8.33		32 0 1		8.7 14 0.0 0 33.3 0	"	3.8 0.0 0.0	7 14 1: (1t 4t 3t	92.0 41.7 132.0



1960

RECORD: 6-6 COACH: WEEB EWBANK FOURTH – WESTERN CONFERENCE

HOME: 4-2 CONF: 5-6 AWAY: 2-4 NCONF: 1-0

B/12 W 8/19 W 8/26 L 9/2 L 9/12 W 9/17 L	RESULTS V 32-7 V 14-10 . 21-31 . 28-34 V 30-7	vs. Col @ Dal @ St. @ Pitt WASH @ Phil	NENT llege A las Louis sburgh	T All S h DN		70,000 40,000 14,000 33,265 6,218 20,125	Moore Myhra Berry Hawkins Ameche Mutscheller Pricer Richardson	2 3	10 3 2 1	TDRT	PAT 35-37	FG 9-19	S	78 62 60 30 18 12 12 6	COLT OPP	TS ONENTS Treturns Dile Tf	NO. 52 52 54 NO. 14 6 3	YDS. 2001 2001 2506 YDS. 101 25	AVG. 38.5 38.5 46.4 AVG. 7.2 4.2 0.3	55 62 LG 26 7	BLK. 0 0 0 TD 0
	REGIII	LAR SE	NOSA	I (6-	6)		Sample		1	1				6	COL		23	127	5.5		0
DATE R	RESULTS	OPPO				NDANCE	Lipscomb						1	2	1	ONENTS	15	48	3.2		Ö
9/25 W		WASH				53,818	Shields						1	2	KICK						
10/2 W	V 42-7	CHICA	G0			57,808	COLTS	10	26	1	35-37	9-19	2	288	1	JRNS	NO.	YDS.	AVG.		TD
10/9 L		@ Gre				32,150	OPPONENT	S 17	8	2	27-27	15-30	0	234	Samp		18	519	28.8		1
10/16 W		LOS A		ES R	AMS	57,808									Taset		14	291	20.8		0
10/23 L		@ Det				53,854	RUSHING				LG	TD			Price Weld		6 4	88 80	14.7 20.0		0
10/30 W		@ Dal				25,500	Moore		91	374	4.1	571		4	Pellir		2	11	5.5		0
11/6 W		GREEN				57,808	Hawkins		76	267 263	3.5 3.3	17		2	Moor		1	23	23.0		0
11/13 W 11/27 L		@ Chi		ice	1	48,713	Ameche Unitas		80 36	263 195	5.4	16 27		3	Somr		1	10	10.0		0
11/27 L 12/4 L		SAN F		1361	J	57,808 57.808	Pricer		30 46	131	2.9	11		1	Kova		1	8	8.0		0
12/4 L 12/11 L		@ Los		loc F	2ame	75,461	Brown		40	25	12.5	23		0	COL		47	1030	21.9		1
12/11 L		@ San				57,269	Welch		5	23	4.6	7		0		ONENTS	44	1253	28.5		1
12/10 2	. 10 01	O Out	iiidiid	31000		07,200	Sample		1	7	7.0	7		0	-						
TEAM STA	ATISTICS			C	OLTS	OPP	Taseff		4	3	0.8	4		0		119	ειιαι	STAI	RTFR	2	
TOTAL FIRS	ST DOWNS	3			227	195	Kovac		4	1	0.3	5	,	0		PRO B				_	
Rushing					64	86	COLTS	3	45	1289	3.7	571	t	10				.iio iiv			
Passing					143	98	OPPONEN	TS 3	79	1591	4.2	661	t	17	WD	OFFENSE				DEFENS	
Penalty					20	11									WR LT	Raymond Jim Park				Gino Ma Art Dono	
TOTAL NET					4245	3317	RECEIVING		10.	YDS.		LG		TD	LG	Art Spinn				Gene Lig	
Avg. Per					353.8	276.4	Berry		74	1298	17.5	701		10	C	Buzz Nutte				Ordell B	
NET YARDS		j .			1289	1591	Moore		45	936	20.8	801		9	RG	Alex Sand				Bill Pelli	
Avg. Per					107.4 345	132.6 379	Hawkins		25	280	11.2 15.1	49		3	RT	George Pre				Dick Szy	
Total Rus NET YARDS		2			2956	1726	Mutscheller DeCarlo		18 8	271 116	14.5	431 22		0	TE	Jim Mutso				Don Shir	
Avg. Per		J			246.3	143.8	Richardson		8	90	11.3	23		1	WR	Lenny Mo				Bob Boy	
	Yards Lost				-208	-342	Pricer		8	77	9.6	21		1	QB	John Uni				Milt Dav	
Gross Yai					3164	2068	Ameche		7	56	8.0	19		Ö	RB	Alan Ame	che		LS	Andy N	elson
Att./Com				39		298/144	Kovac		2	27	13.5	25		0	RB	Alex Hawk	cins		RS	John Sa	mple
Completi					50.0	48.3	Taseff		1	13	13.0	13		0							
Had Inter					24	30	COLTS	1	96	3164	16.1	801	t	26							
PUNTS/AV	ERAGE			52	/38.5	54/46.4	OPPONEN	TS 1	44	2068	14.4	651	t	8							
PENALTIES	/YARDS			5	1/504	59/538															
FUMBLES/		Γ			24/12	20/9	INTERCEPTI	ONS N		YDS.		LG		TD							
TOUCHDO\	WNS				37	27	Boyd		7	132	18.9	74		0							
Rushing					10	17	Nelson		6	47	7.8	22		0							
Passing					26	. 8	Davis		6	32 40	5.3	19 11		0							
Defense/	Kıcking				0/1	1/1	Shinnick Sample		5 4	40 27	8.0 6.8	11		0							
SCORE BY	A DEDIUD	S 1	2	3	4	TOTAL	Szymanski		1	15	15.0	15		0							
COLTS	I L'ENIUD		123	3 44	68	288	Pellington		1	4	4.0	4		0							
OPPONEN	NTS.	23	48		101	234	COLTS		30	297	9.9	74		0							
OFFUNEN	113	23	40	UŽ	101	234	OPPONEN		24	272		801		1							
PASSING				TT.		СОМР.	YDS.	PC		A	VG./AT	T.	TD		TD%	INT.	IN	IT%	L		ATING
Unitas			3	378		190	3099	50	1.3		8.20		25		6.6	24		6.4	80)t	73.7
Brown				13		6	65	46			5.00		1		7.7	0		0.0	21		87.0
Moore				1		0	0		0.0		0.00		0		0.0	0		0.0	0		39.6
COLTS				392		196	3164	50			8.07		26		6.6	24		6.1	80		74.0
OPPONEN	NTS		2	298		144	2068	48	1.3		6.94		8		2.7	30		10.1	65	it	40.6



1961

RECORD: 8-6 COACH: WEEB EWBANK

THIRD - WESTERN CONFERENCE

HOME: 5-2 CONF: 6-6 AWAY: 3-4 NCONF: 2-0

8/12 8/18	W 1	LTS 1-24 3-3	SEASON (3-2 OPPONENT @ Pittsburgh MINNESOTA	ATTE	15,000 10,203	SCORING Myhra Moore Hawkins	TDR 7 4	8	TDRT	PAT 33-34		96 90 30	Gilb COL		NO. 42 42 64	YDS. 1804 1804 2648	43.0 43.0 43.0	61	BLK. 0 0
8/26 9/1 9/10	L 24	1-7 -35 I-20	@ Washingto @ Dallas @ NY Giants	n	20,302 19,000 50,787	Orr Perry Mutscheller Unitas	3	4 1 2				24 24 12 12	PUN Boy		S NO . 18 5	YDS. 173	AVG . 9.6		TD 0 0
	RI	FGIII	AR SEASON	8-6)		Smolinski	2	1				6		kins	4	20	5.0		0
DATE	RESUI		OPPONENT		NDANCE	Welch	1					6	Nels		4	19	4.8		0
9/17	W 27	-24	LOS ANGELES	RAMS	54.259	Marchetti						1 2	Harr	ison	1	16	16.0	16	0
9/24	L 15	-16	DETROIT		54,259	COLTS	17	17	0	33-34	21-39	1 302	Smo	linski	1	2	2.0	2	0
10/1	W 34	-33	MINNESOTA		54,259	OPPONENT	S 17	18	2	37-37	16-26	0 307	COL	TS	33	269	8.2	46	0
10/8		-45	@ Green Bay		38,669								OPF	PONENTS	18	248	13.8	72t	1
10/15		1-24	@ Chicago		48,719	RUSHING				LG	TD								
10/22		-14	@ Detroit		53,016	Perry		168	675	4.0	27	3		KOFF	NO	VDC	41/0		TD
10/29	L 20		CHICAGO		57,641	Moore		92	648	7.0	54t	7		URNS	NO. 28	YDS. 672	AVG. 24.0	LG 64	TD 0
11/5		-21	GREEN BAY		57,641	Hawkins		86	379	4.4	39	4	Lyle		11	250	22.7		0
11/12		1-28	@ Minnesota		38,010	Unitas		54	190	3.5	18 14	2	Wel		5	146	29.2		0
11/19 11/26		6-0 7-6	ST. LOUIS		56,112 41.062	Smolinski Welch		31	98 60	3.2 60.0	60t	0		ilinski	3	27	9.0		0
12/3		.7-0 I-17	@ Washingto SAN FRANCIS		57,641	Matte		13	54	4.2	11	0	Mat		2	50	25.0		0
12/3		-34	@ Los Angele			Sommer		6	10	1.7	9	0	Lew		1	14	14.0		0
12/16		-24	@ San Franci		45,517	Hill		1	4	4.0	4	0	Mat	uszak	1	14	14.0	14	0
12/10	VV Z/	-24	₩ Jaii i iaiici	SUU	43,317	McHan		4	1	0.3	7	0	Mad		1	6	6.0		0
TEAM S	STATIST	TICS		COLTS	OPP	COLTS		456	2119	4.6	60	17	Gred	gory	1	3	3.0	3	0
TOTAL F	IRST DO	WNS		274	232	OPPONEN		418	1869	4.5	54t	17	COL	TS	53	1182	22.3	64	0
Rushir	ng			124	108								OPF	PONENTS	57	1552	27.2	55	0
Passin	ıg			135		RECEIVING	i i	NO.	YDS.		LG	TD							
Penalt	,			15		Berry		75	873	11.6	44	0		U	SUAL	. STAI	RTER	S	
	NET YARI			4922		Moore		49	728	14.9	72t	8				RS IN			
	'er Game			351.6	270.1	Perry		34	322	9.5	27	1							
NFT YA														OFFERIOR				DECEMO	·c
	RDS RUS			2119		Mutscheller	r	20	370	18.5	45	2	IA/D	OFFENSI	_		IDE	DEFENS	
Avg. P	er Game			151.4	133.5	Mutscheller Hawkins	r	20 20	370 158	18.5 7.9	45 22	2	WR	Raymond	d Berry			Gino Ma	archetti
Avg. P Total F	er Game Rushes	9		151.4 456	133.5 418	Mutscheller Hawkins Orr	r	20 20 18	370 158 357	18.5 7.9 19.8	45 22 64	2 1 4	LT	Raymond Jim Park	d Berry cer		LDT	Gino Ma Art Dono	archetti ovan
Avg. P Total F NET YAI	er Game Rushes RDS PAS	SSING		151.4 456 2803	133.5 418 1913	Mutscheller Hawkins Orr Smolinski	r	20 20 18 9	370 158 357 100	18.5 7.9 19.8 11.1	45 22 64 25	2 1 4 1	LT LG	Raymond Jim Park Palmer Py	d Berry ker /le		LDT RDT	Gino Ma Art Dono Billy Ray	archetti ovan Smith
Avg. P Total F NET YAI Avg. P	'er Game Rushes RDS PAS 'er Game	SSING		151.4 456 2803 200.2	133.5 418 1913 136.6	Mutscheller Hawkins Orr Smolinski Mackey	r	20 20 18 9 4	370 158 357 100 66	18.5 7.9 19.8 11.1 16.5	45 22 64 25 19	2 1 4 1 0	LT LG C	Raymond Jim Park Palmer Py Dick Szyn	d Berry ker /le nanski		LDT RDT RDE	Gino Ma Art Dono Billy Ray Ordell Br	ovan Smith raase
Avg. P Total F NET YAI Avg. P Tackle	'er Game Rushes RDS PAS 'er Game d/Yards	SSING		151.4 456 2803 200.2 -215	133.5 418 1913 136.6 –407	Mutscheller Hawkins Orr Smolinski Mackey Sommer	г	20 20 18 9 4	370 158 357 100 66 31	18.5 7.9 19.8 11.1 16.5 31.0	45 22 64 25 19 31	2 1 4 1 0	LT LG C RG	Raymond Jim Park Palmer Py Dick Szyn Alex Sand	d Berry cer /le nanski dusky		LDT RDT RDE LLB	Gino Ma Art Dono Billy Ray Ordell Br Bill Pellir	archetti ovan Smith raase ngton
Avg. P Total F NET YAI Avg. P Tackle Gross	'er Game Rushes RDS PAS 'er Game d/Yards Yards	SSING E Lost		151.4 456 2803 200.2 -215 3018	133.5 418 1913 136.6 -407 2320	Mutscheller Hawkins Orr Smolinski Mackey Sommer Matte	r	20 20 18 9 4 1	370 158 357 100 66 31 8	18.5 7.9 19.8 11.1 16.5 31.0 8.0	45 22 64 25 19 31 8	2 1 4 1 0 0	LT LG C	Raymond Jim Park Palmer Py Dick Szyn	d Berry cer /le nanski dusky reas		LDT RDT RDE LLB MLB	Gino Ma Art Dono Billy Ray Ordell Br	ovan Smith raase ngton
Avg. P Total F NET YAI Avg. P Tackle Gross Att./C	er Game Rushes RDS PAS er Game d/Yards Yards ompletio	SSING Lost		151.4 456 2803 200.2 –215 3018 438/232	133.5 418 1913 136.6 -407 2320 351/161	Mutscheller Hawkins Orr Smolinski Mackey Sommer Matte Szymanski		20 20 18 9 4 1 1	370 158 357 100 66 31 8	18.5 7.9 19.8 11.1 16.5 31.0 8.0 5.0	45 22 64 25 19 31 8	2 1 4 1 0 0 0	LT LG C RG RT	Raymond Jim Park Palmer Py Dick Szyn Alex Sand George Pr Jim Muts	d Berry ker yle nanski dusky reas cheller		LDT RDT RDE LLB MLB RLB	Gino Ma Art Dono Billy Ray Ordell Br Bill Pellir Jack Bur	erchetti ovan Smith raase ngton kett nnick
Avg. P Total F NET YAI Avg. P Tackle Gross Att./C Compl	er Game Rushes RDS PAS er Game d/Yards Yards ompletio letion Pct	SSING Lost Lost ins t.		151.4 456 2803 200.2 -215 3018 438/232 53.0	133.5 418 1913 136.6 -407 2320 351/161 46.0	Mutscheller Hawkins Orr Smolinski Mackey Sommer Matte Szymanski COLTS	;	20 20 18 9 4 1 1	370 158 357 100 66 31 8 5	18.5 7.9 19.8 11.1 16.5 31.0 8.0 5.0	45 22 64 25 19 31 8 5	2 1 4 1 0 0 0 0	LT LG C RG RT TE	Raymond Jim Park Palmer Py Dick Szyn Alex Sand George Pr Jim Muts	d Berry ker yle nanski dusky reas scheller loore		RDT RDE LLB MLB RLB LCB	Gino Ma Art Dono Billy Ray Ordell Br Bill Pellir Jack Bur Don Shir	archetti ovan Smith raase ngton kett nnick
Avg. P Total F NET YAI Avg. P Tackle Gross Att./C Compl Had In	er Game Rushes RDS PAS er Game d/Yards Yards ompletion etion Pci	SSING Lost Lost ins t.		151.4 456 2803 200.2 -215 3018 438/232 53.0 29	133.5 418 1913 136.6 -407 2320 351/161 46.0 16	Mutscheller Hawkins Orr Smolinski Mackey Sommer Matte Szymanski	;	20 20 18 9 4 1 1	370 158 357 100 66 31 8	18.5 7.9 19.8 11.1 16.5 31.0 8.0 5.0	45 22 64 25 19 31 8	2 1 4 1 0 0 0	LT LG C RG RT TE WR	Raymond Jim Park Palmer Py Dick Szym Alex Sand George Pr Jim Muts Lenny M	d Berry ker yle nanski dusky reas scheller loore itas		RDT RDE LLB MLB RLB LCB	Gino Ma Art Dono Billy Ray Ordell Br Bill Pellin Jack Bur Don Shir Bob Boyo	archetti ovan Smith raase ngton kett nnick d
Avg. P Total F NET YAI Avg. P Tackle Gross Att./C Compl Had In PUNTS/	er Game Rushes RDS PAS er Game d/Yards Yards ompletio letion Pct	SSING Lost Ins t. ed iE		151.4 456 2803 200.2 -215 3018 438/232 53.0	133.5 418 1913 136.6 -407 2320 351/161 46.0 16 64/41.4	Mutscheller Hawkins Orr Smolinski Mackey Sommer Matte Szymanski COLTS	TS	20 20 18 9 4 1 1 232 161	370 158 357 100 66 31 8 5	18.5 7.9 19.8 11.1 16.5 31.0 8.0 5.0	45 22 64 25 19 31 8 5	2 1 4 1 0 0 0 0	LT LG C RG RT TE WR QB	Raymond Jim Park Palmer Py Dick Szym Alex Sand George Pr Jim Muts Lenny M John Un	d Berry ker yle nanski dusky reas scheller loore itas		LDT RDT RDE LLB MLB RLB LCB RCB	Gino Ma Art Dono Billy Ray Ordell Br Bill Pellir Jack Bur Don Shir Bob Boyo Gary Glic	archetti ovan Smith raase ngton kett nnick d
Avg. P Total F NET YAI Avg. P Tackle Gross Att./C Compl Had In PUNTS/ PENALT	er Game Rushes RDS PAS er Game d/Yards Yards ompletio letion Pci intercepte 'AVERAG	SSING Lost Lost ins t. ed E DS		151.4 456 2803 200.2 -215 3018 438/232 53.0 29 42/43.0	133.5 418 1913 136.6 -407 2320 351/161 46.0 16 64/41.4 66/547	Mutscheller Hawkins Orr Smolinski Mackey Sommer Matte Szymanski COLTS OPPONEN	TS	20 20 18 9 4 1 1 1 232 161 NO.	370 158 357 100 66 31 8 5 3018 2320	18.5 7.9 19.8 11.1 16.5 31.0 8.0 5.0 13.0	45 22 64 25 19 31 8 5 72t 84t	2 1 4 1 0 0 0 0 17 18 TD	LT LG C RG RT TE WR QB	Raymond Jim Park Palmer Py Dick Szym Alex Sand George Pr Jim Muts Lenny M John Un Joe Perry	d Berry ker yle nanski dusky reas scheller loore itas		LDT RDT RDE LLB MLB RLB LCB RCB	Gino Ma Art Dono Billy Ray Ordell Br Bill Pellii Jack Bur Don Shir Bob Boyo Gary Glic Andy Ne	archetti ovan Smith raase ngton kett nnick d
Avg. P Total F NET YAI Avg. P Tackle Gross Att./C Compl Had In PUNTS/ PENALT	er Game Rushes RDS PAS er Game d/Yards Yards ompletio letion Pct atercepte AVERAG IES/YARI ES/BALL	SSING Lost Lost ins t. ed E DS		151.4 456 2803 200.2 -215 3018 438/232 53.0 29 42/43.0 69/589	133.5 418 1913 136.6 -407 2320 351/161 46.0 16 64/41.4 66/547 19/8	Mutscheller Hawkins Orr Smolinski Mackey Sommer Matte Szymanski COLTS OPPONEN'	TS	20 20 18 9 4 1 1 1 232 161 NO. 4 3	370 158 357 100 66 31 8 5 3018 2320 YDS. 18	18.5 7.9 19.8 11.1 16.5 31.0 8.0 5.0 13.0 14.4 AVG. 4.5 14.3	45 22 64 25 19 31 8 5 72t 84t LG 10 27	2 1 4 1 0 0 0 0 17 18 TD 0	LT LG C RG RT TE WR QB	Raymond Jim Park Palmer Py Dick Szym Alex Sand George Pr Jim Muts Lenny M John Un Joe Perry	d Berry ker yle nanski dusky reas scheller loore itas		LDT RDT RDE LLB MLB RLB LCB RCB	Gino Ma Art Dono Billy Ray Ordell Br Bill Pellii Jack Bur Don Shir Bob Boyo Gary Glic Andy Ne	archetti ovan Smith raase ngton kett nnick d
Avg. P Total F NET YAI Avg. P Tackle Gross Att./C Compl Had In PUNTS/ PENALT FUMBLE	ler Game Rushes RDS PAS ler Game Id/Yards Yards ompletion letion Pct attercepte 'AVERAG IES/YARI ES/BALL DOWNS	SSING Lost Lost ins t. ed E DS		151.4 456 2803 200.2 -215 3018 438/232 53.0 29 42/43.0 69/589 21/13	133.5 418 1913 136.6 -407 2320 351/161 46.0 16 64/41.4 66/547 19/8	Mutscheller Hawkins Orr Smolinski Mackey Sommer Matte Szymanski COLTS OPPONEN INTERCEPT Glick Harrison Pellington	TS	20 20 18 9 4 1 1 1 232 161 NO.	370 158 357 100 66 31 8 5 3018 2320 YDS. 18 43 9	18.5 7.9 19.8 11.1 16.5 31.0 8.0 5.0 13.0 14.4 AVG. 4.5 14.3 3.0	45 22 64 25 19 31 8 5 72t 84t LG 10 27 4	2 1 4 1 0 0 0 0 17 18 TD 0 0	LT LG C RG RT TE WR QB	Raymond Jim Park Palmer Py Dick Szym Alex Sand George Pr Jim Muts Lenny M John Un Joe Perry	d Berry ker yle nanski dusky reas scheller loore itas		LDT RDT RDE LLB MLB RLB LCB RCB	Gino Ma Art Dono Billy Ray Ordell Br Bill Pellii Jack Bur Don Shir Bob Boyo Gary Glic Andy Ne	archetti ovan Smith raase ngton kett nnick d
Avg. P Total f NET YAI Avg. P Tackle Gross Att./C Compl Had In PUNTS/ PENALT FUMBLE TOUCHU	ler Game Rushes RDS PAS ler Game ler Game ler Game letion Pct letercepte LAVERAG JES/BALL DOWNS	SSING Lost Lost ins t. ed E DS		151.4 456 2803 200.2 -215 3018 438/232 53.0 29 42/43.0 69/589 21/13	133.5 418 1913 136.6 -407 2320 351/161 46.0 16 64/41.4 66/547 19/8 37	Mutscheller Hawkins Orr Smolinski Mackey Sommer Matte Szymanski COLTS OPPONEN INTERCEPT Glick Harrison Pellington Shinnick	TS	20 20 18 9 4 1 1 1 232 161 NO. 4 3 3 2	370 158 357 100 66 31 8 5 3018 2320 YDS. 18 43 9 15	18.5 7.9 19.8 11.1 16.5 31.0 8.0 5.0 13.0 14.4 AVG. 4.5 14.3 3.0 7.5	45 22 64 25 19 31 8 5 72t 84t LG 10 27 4 15	2 1 4 1 0 0 0 0 17 18 TD 0 0	LT LG C RG RT TE WR QB	Raymond Jim Park Palmer Py Dick Szym Alex Sand George Pr Jim Muts Lenny M John Un Joe Perry	d Berry ker yle nanski dusky reas scheller loore itas		LDT RDT RDE LLB MLB RLB LCB RCB	Gino Ma Art Dono Billy Ray Ordell Br Bill Pellii Jack Bur Don Shir Bob Boyo Gary Glic Andy Ne	archetti ovan Smith raase ngton kett nnick d
Avg. P Total F NET YAI Avg. P Tackle Gross Att./C Compl Had In PUNTS PENALT FUMBLE TOUCHE Rushir Passin	ler Game Rushes RDS PAS ler Game ler Game ler Game letion Pct letercepte LAVERAG JES/BALL DOWNS	ESING ELOST LOST TE EB EB DS LOST		151.4 456 2803 200.2 -215 3018 438/232 53.0 29 42/43.0 69/589 21/13 34	133.5 418 1913 136.6 -407 2320 351/161 46.0 66/41.4 66/547 19/8 37 17	Mutscheller Hawkins Orr Smolinski Mackey Sommer Matte COLTS OPPONEN INTERCEPT Glick Harrison Pellingtok Boyd	TS	20 20 18 9 4 1 1 1 232 161 NO. 4 3 3 2 2	370 158 357 100 66 31 8 5 3018 2320 YDS. 18 43 9 15	18.5 7.9 19.8 11.1 16.5 31.0 5.0 13.0 14.4 AVG. 4.5 14.3 3.0 7.5 0.0	45 22 64 25 19 31 8 5 72t 84t LG 10 27 4 15	2 1 4 1 0 0 0 0 17 18 TD 0 0	LT LG C RG RT TE WR QB	Raymond Jim Park Palmer Py Dick Szym Alex Sand George Pr Jim Muts Lenny M John Un Joe Perry	d Berry ker yle nanski dusky reas scheller loore itas		LDT RDT RDE LLB MLB RLB LCB RCB	Gino Ma Art Dono Billy Ray Ordell Br Bill Pellii Jack Bur Don Shir Bob Boyo Gary Glic Andy Ne	archetti ovan Smith raase ngton kett nnick d
Avg. P Total F NET YAI Avg. P Tackle Gross Att./C Compl Had In PUNTS/ PENALT FUMBLE TOUCHL Rushir Passin Defen:	er Game Rushes RDS PAS er Game d/Yards Yards ompletion Pct atercepte AVERAG IES/YARI ES/BALL DOWNS Ig g gse/Kickir	SSING ELOST Ins t. ed EE DS LOST		151.4 456 2803 200.2 -215 3018 438/232 53.0 29 42/43.0 69/589 21/13 34 17 0/0	133.5 418 1913 136.6 -407 2320 351/161 46.0 16 64/41.4 66/547 19/8 37 17 18	Mutscheller Hawkins Orr Smolinski Mackey Sommer Matte Szymanski COLTS OPPONEN INTERCEPT Glick Harrison Pellington Shinnick Boyd Burkett	TS	20 20 18 9 4 1 1 1 232 161 NO. 4 3 3 2 2 1	370 158 357 100 66 31 8 5 3018 2320 YDS. 18 43 9 15 0	18.5 7.9 19.8 11.1 16.5 31.0 8.0 5.0 13.0 14.4 AVG. 4.5 14.3 3.0 7.5 0.0 23.0	45 22 64 25 19 31 8 5 72t 84t LG 10 27 4 15 0	2 1 1 4 4 1 1 0 0 0 0 0 0 177 188 TD 0 0 0 0 0 0 0 0 0 0 0 0 0 0 0 0 0 0	LT LG C RG RT TE WR QB	Raymond Jim Park Palmer Py Dick Szym Alex Sand George Pr Jim Muts Lenny M John Un Joe Perry	d Berry ker yle nanski dusky reas scheller loore itas		LDT RDT RDE LLB MLB RLB LCB RCB	Gino Ma Art Dono Billy Ray Ordell Br Bill Pellii Jack Bur Don Shir Bob Boyo Gary Glic Andy Ne	archetti ovan Smith raase ngton kett nnick d
Avg. P Total F NET YAI Avg. P Tackle Gross Att./C Compil Had In PUNTS/ PENALT FUMBLE TOUCHI Rushir Passin Defen:	ler Game Rushes RDS PAS ler Game Id/Yards Yards ompletio letion Pct intercepte (AVERAG IES/YARI ES/BALL DOWNS	SSING ELOST Ins t. ed EE DS LOST	: 1 2	151.4 456 2803 200.2 -215 3018 438/232 53.0 29 42/43.0 69/589 21/13 34 17 0/0	133.5 418 1913 136.6 -407 2320 351/161 46.0 16 64/41.4 66/547 19/8 37 17 18 1/1	Mutscheller Hawkins Orr Smolinski Mackey Sommer Matte Szymanski COLTS OPPONEN INTERCEPT Glick Harrison Pellington Shinnick Boyd	TS	20 20 18 9 4 1 1 1 232 161 NO. 4 3 3 2 2 1	370 158 357 1000 666 311 8 5 3018 2320 YDS. 18 43 9 15 5 0 23 15	18.5 7.9 19.8 11.1 16.5 31.0 8.0 5.0 13.0 14.4 AVG. 4.5 14.3 3.0 7.5 0.0 23.0 15.0	45 22 64 25 19 31 8 5 72t 84t LG 10 27 4 15 0 23	2 1 4 4 1 0 0 0 0 0 0 0 0 0 0 0 0 0 0 0 0	LT LG C RG RT TE WR QB	Raymond Jim Park Palmer Py Dick Szym Alex Sand George Pr Jim Muts Lenny M John Un Joe Perry	d Berry ker yle nanski dusky reas scheller loore itas		LDT RDT RDE LLB MLB RLB LCB RCB	Gino Ma Art Dono Billy Ray Ordell Br Bill Pellii Jack Bur Don Shir Bob Boyo Gary Glic Andy Ne	archetti ovan Smith raase ngton kett nnick d
Avg. P Total F NET YAI Avg. P Tackle Gross Att./C Compl Had In PUNTS/ PENALT FUMBLE TOUCHL Rushir Passin Defen:	er Game Rushes RDS PAS er Game d/Yards Yards ompletio letion Pct atercepte YAVERAG IES/YARI ES/BALL DOWNS DI Se/Kickir BY PER	SSING ELOST Ins t. ed EDS LOST	1 2 72 101 (151.4 456 2803 200.2 -215 3018 438/232 53.0 29 42/43.0 69/589 21/13 34 17 0/0	133.5 418 1913 136.6 -407 2320 351/161 46.0 16 64/41.4 66/547 19/8 37 17 18	Mutscheller Hawkins Orr Smolinski Mackey Sommer Matte Szymanski COLTS OPPONEN INTERCEPT Glick Harrison Pellington Shinnick Boyd Burkett	TS IONS I	20 20 18 9 4 1 1 1 232 161 NO. 4 3 3 2 2 1	370 158 357 100 66 31 8 5 3018 2320 YDS. 18 43 9 15 0	18.5 7.9 19.8 11.1 16.5 31.0 8.0 5.0 13.0 14.4 AVG. 4.5 14.3 3.0 7.5 0.0 23.0	45 22 64 25 19 31 8 5 72t 84t LG 10 27 4 15 0	2 1 1 4 4 1 1 0 0 0 0 0 0 177 188 TD 0 0 0 0 0 0 0 0 0 0 0 0 0 0 0 0 0 0	LT LG C RG RT TE WR QB	Raymond Jim Park Palmer Py Dick Szym Alex Sand George Pr Jim Muts Lenny M John Un Joe Perry	d Berry ker yle nanski dusky reas scheller loore itas		LDT RDT RDE LLB MLB RLB LCB RCB	Gino Ma Art Dono Billy Ray Ordell Br Bill Pellii Jack Bur Don Shir Bob Boyo Gary Glic Andy Ne	archetti ovan Smith raase ngton kett nnick d
Avg. P Total I NET YAI Avg. P Tackle Gross Att./C Compl Had In PUNTS/ PENALT FUMBLE TOUCHI Rushir Passin Defen: SCORE COLTS OPPON	er Game Rushes RDS PAS Er Game d/Yards Yards oettion Pct titercepte AVERAG IES/YARIS 19 19 19 19 19 19 19 19 19 19 19 19 19	SSING ELOST Ins t. ed EDS LOST	1 2 72 101 (57 68 !	151.4 4566 2803 200.2 –215 301818 438/232 53.0 69/589 21/13 34 177 0/0 3 3 4 6 90 5 7	133.5 418 1913 136.6 -407 2320 351/161 46.0 16 64/41.4 66/547 19/8 37 17 18 1/1 TOTAL 302 307	Mutscheller Hawkins Orr Smolinski Mackey Sommer Matte Szymanski COLTS OPPONEN INTERCEPT Glick Harrison Pellington Shinnick Boyd Burkett Tasseff COLTS OPPONEN YDS.	TS P	20 20 18 9 4 1 1 1 232 161 NO. 4 3 3 2 2 1 1 1 1 1 1 1 232 1 1 1 1 1 1 1	370 158 357 100 66 31 8 5 3018 2320 YDS. 18 43 9 15 0 23 15 123 406	18.5 7.9 19.8 11.1 16.5 31.0 8.0 5.0 13.0 14.4 AVG. 4.5 14.3 3.0 7.5 0.0 23.0 15.0 14.0 14.0 14.0 14.0 15.0 16.0 17.0 17.0 17.0 17.0 17.0 17.0 17.0 17	45 22 64 25 19 311 8 5 72t 84t 15 0 23 15 27 4 4t T. 1 1 1 1 1 1 1 1 1 1 1 1 1 1 1 1 1 1 1	2 1 4 1 0 0 0 0 177 188 TD 0 0 0 0 0 0 0 0 0 0 0 0 0 0 0 0 0 0	LT LG C RG RT TE WR QB RB RB	Raymond Jim Parl Palmer P, Dick Szyn Alex Sand George P, Jim Muts Lenny M John Un Johe Perry Alex Haw	d Berry (er /le manski dusky reas ccheller oore iitas	IT%	LDT RDT RDE LLB MLB RLB LCB RCB LS RS	Gino Ma Art Donc Billy Ray Ordell Br Billy Ray Ordell Br Billy Ray Gr Gr Gr Gr Gr Gr Gr Gr Gr Gr Gr Gr Gr	archetti van Smith aase nigton kett ninick d d ck klson rision
Avg. P Total f NET YAI Avg. P Tackle Gross Att./C Compl) Had In PUNTS/ PENALT TOUCH Rushir Passin Defen: SCORE COLTS OPPON PASSIN Unitas	er Game Rushes RDS PAS Er Game d/Yards Yards oettion Pct titercepte AVERAG IES/YARIS 19 19 19 19 19 19 19 19 19 19 19 19 19	SSING ELOST Ins t. ed EDS LOST	1 2 72 101 (57 68 !	151.4 456 2803 200.2 –215 3018 438/232 53.0 69/589 21/13 34 17 7 0/0 3 46 66 90 7	133.5 418 1913 136.6 -407 2320 351/161 46.0 16 64/51.47 19/8 37 17 18 18 1/1 TOTAL 302 307	Mutscheller Hawkins Orr Smolinski Mackey Sommer Matte Szymanski COLTS OPPONEN INTERCEPT Glick Harrison Pellingston Shinnick Boyd Burkett Taseff COLTS OPPONEN YDS. 2990	TS PI 5	20 20 18 9 4 1 1 1 232 161 NO. 4 3 3 2 2 1 1 1 1 1 6 29	370 158 357 100 66 31 8 5 3018 2320 YDS. 18 43 9 15 0 23 15 123 406	18.5 7.9 19.8 11.1 16.5 31.0 8.0 13.0 14.4 AVG. 4.5 14.3 3.0 7.5 0.0 23.0 15.0 7.7 14.0 VG,/AT	45 22 64 25 19 311 8 5 72t 84t 15 0 23 15 27 4 4t T. 1 1 1 1 1 1 1 1 1 1 1 1 1 1 1 1 1 1 1	2 1 4 1 0 0 0 0 177 188 TD 0 0 0 0 0 0 0 0 0 0 0 0 0 0 0 0 0 0	LT LG C RG RT TE WR QB RB RB	Raymond Jim Parly Palmer Py Dick Szyn Alex Sand George Pr John Un Joe Perry Alex Haw	d Berry ker yle nanski dusky reas cheller loore itas	1T% 5.7	LDT RDT RDE LLB MLB RLB LCB RCB LS RS	Gino Ma Art Donco Billy Ray Ordell Br Billy Ray Ordell Br Billy Ray Bl Bob Boy Gary Glic Andy Ne Bob Harr	archetti van Smith Smith Arase aase agste d d d d kk Isson
Avg. P Total I NET YAI Avg. P Tackle Gross Att./C Compil Had In PUNTS/ PENALT TOUCHE Rushin Defen: SCORE COLTS OPPON PASSIN Unitas	er Game Rushes RDS PAS Er Game d/Yards Yards oettion Pct titercepte AVERAG IES/YARIS 19 19 19 19 19 19 19 19 19 19 19 19 19	SSING ELOST Ins t. ed EDS LOST	1 2 72 101 (57 68 !	151.4 4566 2803 200.2 -215 32 42/43.0 69/589 21/13 34 17 17 0/0 3 4 65 22 90 5 5 5 5 5 5 5 5 5 5 5 5 5 5 5 5 5 5	133.5 418 1913 136.6 -407 2351/161 46.0 16 66/547 19/8 37 17 18 1/1 TOTAL 302 307	Mutscheller Hawkins Orr Smolinski Mackey Sommer Matte Szymanski COLTS OPPONEN INTERCEPT Glick Harrison Pellington Shinninick Boyd Burkett Tasseff COLTS OPPONEN YDS. 2990 28	TTS PI 5 5 2	20 20 18 9 4 1 1 1 232 161 NO. 4 3 3 2 2 1 1 1 16 29 CT. 4.5 0.0	370 158 357 100 66 31 8 5 3018 2320 YDS. 18 43 9 15 0 23 15 123 406	18.5 7.9 19.8 11.1 16.5 31.0 8.0 5.0 13.0 14.4 AVG. 4.5 14.3 3.0 7.5 0.0 23.0 23.0 7.7 14.0 VG./AT 7.12 1.87	45 22 64 25 19 311 8 5 72t 84t 15 0 23 15 27 4 4t T. 1 1 1 1 1 1 1 1 1 1 1 1 1 1 1 1 1 1 1	2 1 4 1 0 0 0 0 0 0 0 0 0 0 0 1 TD TD 16 1 1	LT LG C RG RT TE WR OB RB RB	Raymond Jim Parl Palmer Py, Dick Szym Alex Sant George Pr Jim Mutst Lenny M John Un Joe Perry Alex Haw	d Berry ker yle nanski dusky reas cheller oore iitas	1 17% 5.7 26.7	LDT RDT RDE LLB MLB RLB LCB RCB LS RS	Gino Ma Art Donco Billy Ray Ordell Bi Jack Bur Don Shir Bob Boy Gary Glic Andy Ne Bob Harr	archetti vvan Smith raase ngton kett innick d kk llson aisson
Avg. P Total f NET YAI Avg. P Tackle Gross Att./C Compl) Had In PUNTS/ PENALT TOUCH Rushir Passin Defen: SCORE COLTS OPPON PASSIN Unitas	er Game Rushes RDS PAS Er Game d/Yards Yards oettion Pct titercepte AVERAG IES/YARIS 19 19 19 19 19 19 19 19 19 19 19 19 19	SSING ELOST Ins t. ed EDS LOST	1 2 72 101 (57 68 !	151.4 456 2803 200.2 –215 3018 438/232 53.0 69/589 21/13 34 17 7 0/0 3 46 66 90 7	133.5 418 1913 136.6 -407 2320 351/161 46.0 16 64/51.47 19/8 37 17 18 18 1/1 TOTAL 302 307	Mutscheller Hawkins Orr Smolinski Mackey Sommer Matte Szymanski COLTS OPPONEN INTERCEPT Glick Harrison Pellingston Shinnick Boyd Burkett Taseff COLTS OPPONEN YDS. 2990	TS Property Section 1981	20 20 18 9 4 1 1 1 232 161 NO. 4 3 3 2 2 1 1 1 1 1 6 29	370 158 357 100 66 31 8 5 3018 2320 YDS. 18 43 9 15 0 23 15 123 406	18.5 7.9 19.8 11.1 16.5 31.0 8.0 13.0 14.4 AVG. 4.5 14.3 3.0 7.5 0.0 23.0 15.0 7.7 14.0 VG,/AT	45 22 64 25 19 311 8 5 72t 84t 15 0 23 15 27 4 4t T. 1 1 1 1 1 1 1 1 1 1 1 1 1 1 1 1 1 1 1	2 1 4 1 0 0 0 0 177 188 TD 0 0 0 0 0 0 0 0 0 0 0 0 0 0 0 0 0 0	LT LG C RG RT TE WR QB RB RB	Raymond Jim Parly Palmer Py Dick Szyn Alex Sand George Pr John Un Joe Perry Alex Haw	d Berry ker yle nanski dusky reas cheller oore iitas	1T% 5.7	LDT RDT RDE LLB MLB RLB LCB RCB LS RS	Gino Ma Art Donc Art Donc Billy Ray Ordell Br Bill Pellin Jack Bur Don Shir Bob Boyy Gary Glici Andy Ne Bob Harr	archetti van Smith Smith Arase aase agste d d d d kk Isson
Avg. P Total f NET YAI Avg. P Tackle Gross Att./C Compl Had In PUNTS' PENALT FUMBLE TOUCHI Rushir Passin Defen: SCORE COLTS OPPON PASSIN Unitas McHan Moore	ler Game Rushes RDS PAS RDS PA	SSING ELOST Ins t. ed EDS LOST	1 2 72 101 (57 68 !	151.4 4566 2803 200.2 -2158 318438/232 53.0 29 42/43.0 69/589 21/13 33 46 66/589 T. 100 5 5 2	133.5 418 1913 136.6 -407 2320 351/161 46.0 16 64/41.4 66/547 19/8 37 17 18 1/1 TOTAL 302 307	Mutscheller Hawkins Orr Smolinski Mackey Sommer Matte Szymanski COLTS OPPONEN INTERCEPT Glick Harrison Pollington Shinnick Boyd Burkett Taseff COLTS OPPONEN YDS. 2990 28 0	TTS P 5 5 2	20 20 18 9 4 1 1 1 232 161 NO. 4 3 3 2 2 1 1 16 29 CT. 4.5 0.0 0.0	370 158 357 100 66 31 8 5 3018 2320 YDS. 18 43 9 15 0 23 15 123 406	18.5 7.9 19.8 11.1 16.5 31.0 5.0 13.0 5.0 13.0 4.5 14.3 3.0 7.5 0.0 23.0 15.0 7.7 14.0 VG_/AT 7.12 1.87	45 22 64 25 19 31 8 5 72t 84t LG 10 27 4 15 0 0 23 15 27 41t T. 1	2 1 4 1 0 0 0 0 0 17 18 TD 0 0 0 1 1 TD 16 1 0 0	LT LG C RG RT TE WR OB RB RB	Raymond Jim Parl Palmer Py Dick Szym Alex Sand George Pt Jim Muts Lenny M John Un Joe Perry Alex Haw	d Berry ker yle nanski dusky reas cheller oore iitas	1 17% 5.7 26.7 550.0	LDT RDT RDE LLB MLB RLB LCB RCB LS RS	Gino Ma Art Donce Art Donce Billy Ray Grdell Br Bill Pellin Jack Bur Don Shirr Bob Boyo Gary Glic Andy Ne Bob Harr	archetti vvan Smith smit



1962

RECORD: 7-7 COACH: WEEB EWBANK FOURTH – WESTERN CONFERENCE

HOME: 3-4 CONF: 5-7 AWAY: 4-3 NCONF: 2-0

							AVVAT.	4-3	•	IN	COIVI		2-0							
		PRI	ESEASO	N (3-2)			SCORING	TDR TD	P TDR1	PAT	FG	S	TP	INTERCEPTIONS	NO.	YDS.	AVG.	LG	TD	
DATE	RE	SULTS	00901	NENT	ATTE	NDANCE	Bielski	2		25-28	11-25		70	Boyd	7	163	23.3	38	0	
8/11	W	56-28	@ Phila	adelphia	1	18,530	Orr	11					66	Shinnick	5	16	3.3	9	0	
8/16	W	34-14		shington		25.632	Mackey	4					24	Nelson	4	20	5.0	10	0	
8/25	W	24-10	@ Dall			14,000	Hawkins	4					24	Harris	2	52	26.0	38	0	
9/2	Ľ	13-24	@ Min			29,544	Moore	2 2					24	Pellington	2	29	14.5	21	0	
9/9	Ī	9-20	@ Pitts			8.962	Matte	2 1					18	Burkett	2	21	10.5	12	0	
3/3	L	3-20	@ FILLS	.uurgii		0,302	Berry	2 3					18	Welch	1	30	30.0	30	0	
		DEOLU	4 D OF 4		1		Owens	2					12	COLTS	23			38	0	
			AR SEA				Smolinski	1 1					12			331	14.4			
DATE		SULTS	OPPOI			NDANCE	Harris	1 1		6-9	1-3		9	OPPONENTS	25	386	15.4	40	0	
9/16	W	30-27		NGELES	HAMS					6-9	1-3			PUNTING	NO.	YDS.	AVG.	LG	BLK.	
9/23	W	34-7	@ Min			30,787	Braase		1				6							
9/30	L	20-29	DETRO			57,966	Turner	1					6	Gilburg	57	2384	41.8	62	0	
10/7	L	13-21		RANCISO	00	54,158	Saul					1	2	McHan	1	22	22.0	22	0	
10/14	W	36-14	@ Clev			80,132	TEAM					1	2	COLTS	58	2406	41.5	62	0	
10/21	L	15-35	@ Chic			49,066	COLTS	9 27			12-28		293	OPPONENTS	67	2861	42.7	64	0	
10/28	L	6-17	GREEN	BAY		57,966	OPPONENTS	3 17 19	1	35-37	9-22	2	288							
11/4	W	22-3	@ San	Franciso	00	44,875								PUNT RETURNS	NO.	YDS.	AVG.	LG	TD	
11/11	W	14-2	@ Los	Anaeles	Rams	39.502	RUSHING	NO.		. AVO		.G	TD	Hawkins	11	42	3.8	12	0	
11/18	L	13-17	@ Gree	en Bav		38,669	Moore	106	47	0 4.	.4 2	25	2	Turner	10	95	9.5	43	0	
11/25	Ĺ	0-57	CHICAG			56,164	Perry	94	35	9 3.	.8 2	21	0	Harris	8	61	7.6	21	0	
12/2	Ĺ	14-21	@ Detr			53,012	Smolinski	85	26	5 3.	.1 1	11	1	Boyd	3	23	7.7	23	0	
12/8	W	34-21		INGTON		56.964	Matte	74	22	6 3	.1 2	29	2	Nelson	2	22	11.0	14	0	
12/16	W	42-17	MINNE			53,645	Unitas	50	13	7 2.	7 2	75	0	Shinnick	0	29	0.0	29	0	
12/10	VV	42-17	IVIIIVINE	AI UG.		00,040	Hawkins	29	8			3t	4	COLTS	34	272	8.0	43	0	
TEAM :	стлт	POLICE			COLTS	OPP	Turner	1	1			17	0	OPPONENTS	23	182	7.9	48	0	
		DOWNS		'	251	226	Orr	1	1			14	0	OFFUNENTS	23	102	1.3	40	U	
Rushir		DUVVING)		94	91	Boyd	2	1:			14 15	0	KICKOFF						
					145	119						-		RETURNS	NO.	YDS.	AVG.	LG	TD	
Passin							Clemens	2				6	0					42		
Penalt		4.000			12	16	McHan	4		4 1.		5	0	Matte	27	613	22.7		0	
TOTAL					4666	4123	COLTS	448	160		-	29	9	Turner	20	504	25.2	37	0	
Avg. P					333.3	294.5	OPPONENT	S 423	150	4 3.	.6 4	5t	17	Harris	3	86	28.7	31	0	
		RUSHING	ì		1601	1504						_		Hawkins	2	35	17.5	25	0	
Avg. P					114.4	107.4	RECEIVING		YDS			.G	TD	Smolinski	2	20	10.0	14	0	
Total F					448	423	Orr	55	97			0t	11	Diehl	1	5	5.0	5	0	
NET YA	RDS I	PASSING	i		3065	2619	Berry	51	68	7 13.	.5 3	37	3	COLTS	55	1263	23.0	42	0	
Avg. P	er Ga	ime			218.9	187.1	Mackey	25	39	6 15.	.8 5	57	4	OPPONENTS	52	1433	27.6	103t	1	
Tackle	ed/Yar	ds Lost			-265	-356	Owens	25	30	7 12.	.3 2	26	2							
Gross	Yards	3			3330	2975	Perry	22	19	4 8.	.8 3	32	0	10	CHAI	STAI	OTED	c		
Att./C	omple	etions		4	23/237	381/206	Moore	18	21	5 11.	9 8	30	2	_				_		
Compl					56.0	54.1	Bielski	15	20			22	2	PRO B	OWL	ERS IN	BOLL	DFACE		
Had In					25	23	Smolinski	13	12			3t	1	OFFENSE				DEFENS	Ε	
PUNTS/				r	58/41.5		Matte	8	8			22	il	WR Raymond	Berry		LDE	Gino Ma	rchetti	
PENALT					63/675		Hawkins	4	3			14	Ö	LT Jim Park				Jim Colv		
		ALL LOST			26/19	32/19		1				14 4t	1	LG Palmer Py				Billy Ray		
TOUCH					37	37	Turner		11					C Dick Szy				Ordell Br		
		N2			9		COLTS	237	333			0t	27	RG Alex Sand						
Rushir						17	OPPONENT	S 206	297	5 14.	.4 8	5t	19					Bill Pellir		
Passin					27	19								RT George Pr				Jack Bur		
Defen	se/Ki	cking			1/0	0/1								TE Dee Mack				Don Shin		
														WR Jimmy Or				Bob Boyo		
	BY	PERIODS			3 4	TOTAL								QB John Uni	tas			Wendell		
COLTS			62	60 42	2 129	293								RB Joe Perry			LS .	Andy Ne	lson	
OPPON	IENT	S	55	59 64	4 110	288								RB Lenny M	oore		RS .	Jim Wel	ch	
						00110	YDS.	PCT.		AVG./A	\TT	TE)	TD% INT.		NT%	.,	n n/	ATING	
PASSIN	NG			ATT		COMP.									11		LO			
Unitas	NG			389	3	222	2967	57.1		7.6	3	23	3	5.9 23	"	5.9	80	t	76.5	
Unitas McHan	NG			389 20))	222 10	2967 278	57.1 50.0		7.6 13.9	3 0	23	3	5.9 23 15.0 2	"	5.9 10.0	80 74	t t	76.5 95.8	
Unitas McHan Matte				389 20 13)) }	222 10 5	2967 278 85	57.1 50.0 38.5		7.6 13.9 6.5	3 0 4	23	3 3 1	5.9 23 15.0 2 7.7 0	"	5.9 10.0 0.0	80 74 30	t t	76.5 95.8 87.0	
Unitas McHan Matte Hawkin				389 20 13 1	3 3 1	222 10 5 0	2967 278 85 0	57.1 50.0 38.5 0.0		7.63 13.90 6.50 0.00	3 0 4 0	23	3 3 1	5.9 23 15.0 2 7.7 0 0.0 0	"	5.9 10.0 0.0 0.0	80 74 30 0	t t t	76.5 95.8 87.0 39.6	
Unitas McHan Matte Hawkins COLTS	S	0		389 20 13 1 423	3) 3 3	222 10 5 0 237	2967 278 85 0 3330	57.1 50.0 38.5 0.0 56.0		7.6 13.9 6.5 0.0 7.8	3 0 4 0 7	23	3 3 1 0	5.9 23 15.0 2 7.7 0 0.0 0 6.4 25	"	5.9 10.0 0.0 0.0 5.9	80 74 30 0 80	t t t	76.5 95.8 87.0 39.6 78.2	
Unitas McHan Matte Hawkin	S	S		389 20 13 1	3) 3 3	222 10 5 0	2967 278 85 0	57.1 50.0 38.5 0.0		7.63 13.90 6.50 0.00	3 0 4 0 7	23	3 3 1 0	5.9 23 15.0 2 7.7 0 0.0 0	"	5.9 10.0 0.0 0.0	80 74 30 0	t t t	76.5 95.8 87.0 39.6	



1963 RECORD: 8-6 COACH: DON SHULA

THIRD – WESTERN CONFERENCE

HOME: 4-3 CONF: 7-5 AWAY: 4-3 NCONF: 1-1

DATE RESULTS 8/10 W 26-21 8/17 W 21-7 8/24 W 17-14 8/31 W 27-21	SEASON (4-1) OPPONENT @ Philadelphia @ Cleveland @ Pittsburgh @ Washington @ Chicago	18,597 83,218 18,000 22,000 51,218	SCORING TD Martin Mackey Hill 5 Orr Matte 4 Moore 2	7 1 5 1		AT F0 -35 24-3		TP 104 42 30 30 30 30 24		rg 1	NO. 52 4 56 72	YDS. 2173 121 2294 3133 YDS.	AVG. 41.8 30.3 41.0 43.5	LG BLK. 64 0 55 0 64 0 64 0
DATE REGULS 9/15 L 28-37 9/22 W 20-14 9/29 L 20-31 10/6 L 3-10 10/13 W 20-3 10/20 W 25-21	AR SEASON (8-6)	51,218 ENDANCE 60,029 31,006 42,327 48,998 56,962 51,901	Berry Marchetti Boyd Nelson Lockett Lyles Colvin COLTS 11 OPPONENTS 16	1 20 19		-35 24-3 -36 12-2		18 6 6 6 6 2 316 285	Logar Hawk Richa Moor Hill COLT OPPO	n ins rdson e S DNENTS	28 17 5 2 1 53 19	279 156 43 7 0 485 119	10.0 9.2 8.6 3.5 0.0 9.2 6.3	38 0 50 0 19 0 7 0 0 0 50 0 23 0
11/3 L 7-17 11/10 W 24-21 11/17 W 37-34 11/24 L 16-17 12/1 W 36-20 12/8 W 41-10 12/15 W 19-16 TEAM STATISTICS TOTAL FIRST DOWNS Rushing Passing	GREEN BAY CHICAGO DETROIT @ Minnesota @ Los Angeles Rams @ Washington MINNESOTA LOS ANGELES RAMS COLTS 257 95 149	OPP 228 89 118	RUSHING Matte Hill Lockett Unitas Moore Cuozzo Mackey Craddock Hawkins COLTS OPPONENTS	NO. 133 100 81 47 27 3 1 1 3 396 434	YDS. 541 440 273 224 136 26 3 1 -2 1642 1794	4.1 4.4 3.4 4.8 5.0 8.7 3.0 1.0 -0.7 4.1	LG 31t 20t 18 26 25t 26 3 1 0 31t 70t	TD 4 5 0 0 2 0 0 0 0 11 16	RETU Mattr Mack Harris Logar Locke Gilbu Hill Richa Parke Bielsl COLT OPPI	e ey s i itt rg rdson r	NO. 16 9 8 8 3 2 1 1 52 66	YDS. 331 271 198 170 52 29 32 16 15 0 1114 1520	20.7 30.1 24.8 21.3 17.3 9.7 16.0 16.0 15.0 0.0 21.4 23.0	LG TD 34 0 41 0 41 0 28 0 26 0 17 0 15 0 0 41 0 58 0
Penalty TOTAL NET YARDS Avg. Per Game Total Plays Avg. Per Game Total Plays Avg. Per Game Total Rushs NET YARDS RUSHING Avg. Per Game Total Rushs NET YARDS PASSING Avg. Per Game Tackled/Yards Lost Gross Yards Att./Completions Completion Pct. Had Intercepted PUNTS/AVERAGE PENALTIES/YARDS FUMBLES/BALL LOST TOUCHDOWNS Rushing Passing Defense/Kicking SCORE BY PERIODS	57.3 12 56/41.0 77/823 35/25 35 11 20 4/0	4036 287.9 827. 4.9 1794 128.1 434 2242 160.1 45/347 2589 348/181 52.0 15 72/43.5 58/685 32/17	RECEIVING Matte Berry Orr Mackey Hill Moore Richardson Lockett Hawkins Owens COLTS OPPONENTS INTERCEPTIONS Welch Nelson Boyd Lyles Shinnick Logan COLTS OPPONENTS	NO. 48 44 41 35 22 21 17 16 3 1 248 181 8 NO. 4 3 3 2 2 1 15 12	466 703 708 726 304 288 204 158 41 7 3605 2589	AVG. 9.7 16.0 17.3 20.7 13.8 20.7 13.7 12.0 9.9 13.7 7.0 14.5 14.3 12.3 5.7 18.0 10.0 11.6 13.4	LG 49 64t 60t 55 34 22 27 19 7 64t 77t LG 15 26t 9 36t 39	TD 1 3 5 5 7 7 1 2 0 0 1 0 0 2 20 1 9 0 1 0 0 0 2 2 1 1	WR LT LG C RG RT TE WR OB RB RB		Berry er anski usky eas ekey as	RS IN	LDE Gin LDT Jim RDT Frec RDE Ord LLB Jacc MLB Bill RLB Don LCB Bob RCB Leni LS And	CEEFENSE O Marchetti Colvin I Miller III Braase k Burkett Pellington Shinnick Boyd ny Lyles y Nelson Welch
COLTS OPPONENTS PASSING Unitas Cuozzo	82 82 66 86 27 110 76 72 ATT. COM 410 237		PCT . 57.8	AVG./A1	П.	TD 20	TD% 4.9		INT. 12	INT% 2.9	<u> </u>	LG 64t	SACKE 42/298	D RATING



1964

RECORD: 12-2 COACH: DON SHULA

FIRST – WESTERN CONFERENCE

HOME: 7-1 CONF: 10-2 AWAY: 5-1 NCONF: 2-0

									•				•	_	•					
	I	PRES	SEASO	l (3-1	-1)					TDRT	PAT	FG	S	TP	PUN	TING	NO.			LG BLK.
DATE	RESUL	TS	OPPOI	NENT	ATTE	NDANCE	Moore	16	3	1				120	Loone		32	1358	42.4	64 0
8/8	W 28-	17	@ Phila	adelph	nia	18,500	Michaels			į	53-54	17-35		104	Gilbu		27	1106	41.0	58 0
8/14	T 28-2	28	@ Detr	oit		46,852	Orr		6					36	COLT		59	2464	41.8	64 0
8/21	L 21-3	30	@ St. L	ouis		32.069	Berry	_	6					36	OPP	ONENTS	73	3212	44.0	68 0
8/27	W 41-	14	@ Was	shinata	on	45,016	Hill	5	1					36	DUAD	r DETUDAC	NO	F0 VF		IO TO
9/6	W 48-		@ Pitts			10,000	Lorick	4						24		returns		FC YE		
0/0	** 10	17	911110	ibuigii		10,000	Looney	1	1					12	Harris		17 16		14 12.6 22 7.6	
	RFO	GIII <i>I</i>	AR SEA	SON	(12-2)		Unitas	2						12	Hawk					
DATE	RESUL		OPPOI			NDANCE	Mackey		2					12	Logai		13 1	0 1	11 8.5 6 6.0	
9/13	L 24-	34	@ Min			35,563	Wilson Matte	1	- 1					6 6	Haym Davis		1	0	0.0	
9/20	W 21-2		@ Gree			42.327	Logan	- 1		1				6	COLI		48		53 9.4	
9/27	W 52	2-0	CHICAG			56,537	Stonebreake	r		1				6		ONENTS	25		75 7.0	
10/4	W 35-2	20	LOS AN	VGELE	S RAMS	56,537	Hawkins		1					6	"	DIELIEIO	20		7.0	001 1
10/12	W 47-2		ST. LOU	JIS		60,213	Petties		i					6	KICK	OFF				
10/18	W 24-2		GREEN			60,213	COLTS	29	22	3 5	3-54	17-35	0	428	RETU	JRNS	NO.	YDS.	AVG.	LG TD
10/25	W 34	1-0	@ Detr	oit		57,814	OPPONENTS		14			10-24	0	225	Loone		14	345	24.6	42 0
1/1	W 37		SAN FF	RANCI	SCO	60,213	OI I OILLIEI	,			., 20	10 24	۰	LLU	Loric		13	385	29.6	71 0
11/8	W 40-2		@ Chic			47,891	RUSHING		NO.	YDS.	AVG	i. L	G	TD	Hill		4	85	21.3	26 0
11/15	W 17-		MINNE			60,213	Moore		157	584	3.		2t	16	Matt	е	3	71	23.7	34 0
11/22	W 24				es Rams	72,137	Lorick		100	513	5.			4	Gilbu	rg	1	19	19.0	19 0
11/29	W 14		@ San		isco	33,642	Hill		88	384	4.		0	5	Davis		1	12	12.0	12 0
12/6	L 14-3		DETRO			60,213	Matte		42	215	5.	1 80)t	1	Pettie	es	1	9	9.0	9 0
12/13	W 45-		WASH			60,213	Unitas		37	162	4.	4 2	0	2	Haym	nond	1	0	0.0	0 0
12/27	L 0-2	27	@ Cle	<i>r</i> elan	d	79,544	Looney		23	127	5.	5 58	3t	1	Boyd		1	0	0.0	0 0
							Boyd		1	25	25.	0 2	5	0	COLT	S	39	926	23.7	71 0
	STATISTI				COLTS	OPP	Mackey		1	-1	-1.	0 -	-1	0	OPP	ONENTS	70	1490	21.3	56 0
	FIRST DOV	WNS			245	242	Cuozzo		7	-2	-0.	3 1	0	0						
Rushir					100	93	COLTS		456	2007	4.	4 80)t	29			SILAL	CTAD	TERC	
Passin					129	121	OPPONENT	S	422	1798	4.	3 51	lt	13					RTERS	
Penalt		10			16 4779	28										PRO B	OWLE	RS IN	BOLDFA	CE
	NET YARD	19			341.4	3930 280.7	RECEIVING	- 1	NO.	YDS.				TD		OFFENSE			DEFEN	SE
	er Game				341.4	280.7 864	Berry		43	663	15.			6	WR	Raymond	Berry	LDE		larchetti
Total F	er Play				5.7	4.6	Orr		40	867	21.		9	6	LT	Bob Voge		LDT	Fred Mi	
	RDS RUSI	LIINIC			2007	1798	Mackey		22	406	18.		2	2	LG	Jim Park		RDT	Billy Ra	v Smith
	nus nusi Per Game	пич			143.4	128.4	Moore		21	472				3	C	Dick Szyr	nanski	RDE	Ordell B	Braase
	Rushes				456	422	Hill		14	113	8.			1	RG	Alex Sand	usky	LLB	Steve St	tonebreaker
	RDS PASS	SINIC			2772	2132	Lorick		11	164	14.			0	RT	George Pre	eas	MLB	Bill Pell	ington
	er Game	JIIVU			198.0	152.3	Matte		10	169	16.		0	0	TE	John Mack	(ey	RLB	Don Shi	innick
	d/Yards L	net			39/273	57/489	Wilson		7	86	12.		0	1	WR	Jimmy Orr		LCB	Bob Bo	oyd
Gross		.001			3045	2621	Richardson		3	42	14.		6	0	QB	John Unit	as	RCB	Lenny L	yles
	ompletion	10			345/176		Hawkins		2	42	21.			1	RB	Lenny Mo	ore	LS	Jerry Lo	ngan
	letion Pct.				51.0	56.4	Petties		2	20	10.			1	RB	Jerry Hill,		RS	Jim We	
	ntercepted				9	23	Looney		170	1 3045	0.		lt •	1		Tony Lorick	(
	AVERAGE				59/41.8	73/44.0	COLTS		176		17.			22						
	IES/YARD				74/785	59/641	OPPONENT	ა	217	2621	12.	1 63	ΣĹ	14						
	ES/BALL L				31/10	28/18	INTERCEPTION	ONG !	NΩ	YDS.	AVG	i. L	r	TD						
	DOWNS	-501			54	28		ON9	NU. 9	185	20.			υ 0						
Rushir					29	13	Boyd		6	91	20. 15.		0	1						
Passin					22	14	Logan Shinnick		3	10			9	0						
	se/Kickind	α			2/1	0/1	Lyles		2	40			3	0						
	,				-/ -	-, .	Pellington		2	20			3	0						
SCORE	BY PERI	IODS	1	2	3 4	TOTAL	Harris		1	20	20.		3	0						
COLTS			88	96 1		428	COLTS		23	366			7	1						
OPPON	IENTS		38		48 80	225	OPPONENT	S	9	119			6	Ó						
PASSI	NG			TT.	COM	P. YDS.	. PCT.	P	VG./	ATT.	TD	-	ΓD%)	INT.	INT%	6	LG	SACKED	RATING
Unitas			31	05	158	2824	51.8		9.26	i	19		6.2		6	2.0		74t	37/254	96.4
Cuozzo				36	15	163	3 41.7		4.53	}	2		5.6		3	8.3		22t	2/19	39.5
Matte				4	3	58			14.50		1	5	25.0		0	0.0		22t	0/0	156.3
COLTS			2	45	176	3045			8.83		22	•	6.4		9	2.6		74t	39/273	91.8
OPPON	IFNTS		-	45 85	217	2621			6.81		14		3.6		23	5.9		63t	57/489	64.6



1965

RECORD: 10-3-1 COACH: DON SHULA TIED FIRST – WESTERN CONFERENCE

HOME: 5-2 CONF: 8-3-1 AWAY: 5-1-1 NCONF: 2-0

		AWAI.	3-1-1	INCOINT.	2-0		
8/14 W 22-10 @ St. Louis 8/20 W 23-3 @ Detroit 8/28 W 38-10 @ Pittsburgh 9/4 W 33-23 @ Washington 9/11 W 33-14 @ Philadelphia REGULAR SEASON (10-3-	TENDANCE 56,562	SCORING Michaels Orr Moore Berry Mackey Hill E Lorick 1 Logan Boyd Haymond Matte 1	10 5 3 7 7 7 5 2 2 1 1	PAT FG S 48-48 17-28 1		INTERCEPTIONS NO.	YDS. AVG. LG TD 78 8.7 2.4 1 77 25.7 36 0 47 115.7 30t 1 74 37.0 38t 2 28 28.0 28 0 5 5.0 5 0 4 4.0 4 0 0 0 0 0 318 14.5 38t 4 341 20.1 87 1
10/3 W 27-24 SAN FRAŃCISCO 10/10 W 31-7 DETROIT 10/17 W 38-7 @ Washington 10/24 W 35-20 LOS ANGELES RAI 10/31 W 34-28 @ San Francisco 11/7 W 26-21 @ Chicago	58,609 60,238 50,405 AS 60,238 45,827 45,656	Unitas 1 Richardson Hawkins COLTS 13 OPPONENTS 11	1 1 3 31 4 22 2	35-35 13-23 (6 6 6 1 389 284	PUNTING NO. Gilburg 54 Brown 2 COLTS 56 OPPONENTS 71	YDS. AVG. LG BLK. 2139 39.6 66 0 80 40.0 49 0 2219 39.6 66 0 3119 43.9 65 0
11/14 W 41-21 @ Minnesota 11/21 W 34-24 PHILADELPHIA 11/25 T 24-24 @ Detroit 12/5 L 0-13 CHICAGO 12/12 L 27-42 GREEN BAY 12/18 W 20-17 @ Los Angeles Ra 12/26 L 10-13 0T @ Green Bay	47,426 60,238 55,036 60,238 60,238 ms 46,636 50,484	RUSHING Hill Moore Lorick Matte Unitas Cuozzo	NO. YDS 147 518 133 464 63 296 69 235 17 68 6 8	3.5 20 3.5 28t 4.7 38 3.4 20 4.0 18t	TD 5 5 1 1 0	PUNT RETURNS NO. Haymond 41 Hawkins 4 COLTS 45 OPPONENTS 26	FC YDS. AVG. LG TD 9 403 9.8 55 0 2 18 4.5 11 0 11 421 9.4 55 0 - 198 7.6 44 0
Rushing Passing Penalty TOTAL NET YARDS 4 Avg. Per Game 32		Mackey Curtis Felts Brown COLTS OPPONENTS RECEIVING Berry Orr Mackey	1 7 6 1 2 0 1 1 -2 445 1593 410 1483 NO. YDS. 58 739 45 847 40 814	0.2 4 0.0 2 -2.0 -2 3.6 38 3.6 62t AVG. LG 12.7 40 18.8 57	0 0 0 13 11 TD 7 10	KICKOFF RETURNS NO. Haymond 20 Felts 10 Lorick 9 Matte 8 Curtis 2 Hawkins 2 Hill 1 COLTS 52 OPPONENTS 63	VDS. AVG. LG TD 614 30.7 53 0 193 19.3 36 0 211 22.4 30 0 211 26.4 46 0 10 5.0 10 0 0 0.0 0 0 3 3.0 3 0 1242 23.9 53 0 1346 21.4 101t 1
Avg. Per Play Avg. Per Game 11 Avg. Per Game 11 Total Rushes 11 NET YARDS PASSING 3 Avg. Per Game 21 Tackled/Yards Lost 43/ Gross Yards 3 Att./Completions 399/ Completion Pct. 5 Had Intercepted PUNTS/AVERAGE 56/ PENALTIES/YARDS 69/ FUMBLES/BALL LOST 31 TOUCHDOWNS Rushing Passing 1	5.2 4.8 993 1483 1483 105.9 145 410 105 2562 4.6 183.0 125 39/341 130 2903 122 400/213 17 22 9.6 71/43.9	Moore Hill Lorick Matte Hawkins Wilson Richardson Curtis OPPONENTS	27 414 20 112 15 184 12 131 2 33 1 38 1 1 14 1 5 222 3330 213 2903	15.3 52t 5.6 20 12.3 49t 10.9 15 16.0 27 38.0 38 14.0 14t 5.0 5	3 0 2 0 1 0 1 0 31 22	USUAI	L STARTERS ERS IN BOLDFACE DEFENSE LDE Lou Michaels LDT Fred Miller RDT Billy Ray Smith RDE Ordell Brasse LLB Steve Stonebreaker MLB Dennis Gaubatz RLB Don Shinnick LCB Bob Boyd RCB Lenny Lyles LS Jerry Logan RS Wendell Harris
SCORE BY PERIODS 1 2 3 COLTS 64 140 69 1 OPPONENTS 55 93 78	4 TOTAL 16 389 58 284						
Unitas 282 Cuozzo 105 Matte 7 Brown 5 COLTS 399	DMP. YDS 164 2530 54 700 1 15 3 81 222 3330 213 2903	58.2 51.4 14.3 60.0 55.6	8.97 6.67 2.71 16.20 8.35 7.27	TD TD: 23 8.2 7 6.3 0 0.0 1 20.0 31 7.8 22 5.9	2 7 0 0	INT. INT% 12 4.3 4 3.8 1 14.3 0 0.0 17 4.3 22 5.5	LG SACKED RATING 61t 29/221 97.4 44t 10/73 79.1 19t 1/7 0.0 68t 3/24 143.8 68t 43/325 91.4 65t 39/341 72.1



1966

RECORD: 9-5 COACH: DON SHULA SECOND – WESTERN CONFERENCE

HOME: 5-2 CONF: 7-5 AWAY: 4-3 NCONF: 2-0

						AVVAY:	4-3		NC	UNF:	2-0							
DATE	RESU	ILTS	SEASON (5- OPPONENT		NDANCE	SCORING TOR Michaels		TDRT	PAT 35-36	FG 21-39	S TP 98	Lee	TING	NO . 49	YDS. 2233	AVG. 45.6	64	BLK.
8/3		35-0 1-17	@ Washingt		45,805 41,352	Mackey Berry	9 7				54 42	COL	TS Onents	49 71	2233 2882	45.6 40.6	64 62	0
8/13 8/19		1-17 33-7	@ Philadelpl @ St. Louis	lid	28.304	Moore 3					18	UPP	UNEN 13	/1	2002	40.0	02	U
3/26		4-17	@ Cleveland		83,418	Matte	3				18		T RETURNS		FC YE			TD
9/1	W 2	20-0	@ Detroit		39,766	Lorick 3					18	Hayn		40		47 8.7		0
		ECIII	AR SEASON	(Q.E)		Orr Wilson	3				18 12	Davi: Loga		2	1	7 3.5 3 3.0		0
DATE	RESU		OPPONENT		NDANCE	Richardson	2				12	Matt		1	1	0 0.0		0
9/10		3-24	Green Bay @		48,650	Curtis		1			6	Aller		1	0	0.0		0
9/18		B-23 6-14	@ Minnesot		47,426 56.715	Boyd United		1			6 6	COL	IS Onents	45 30		57 7.9 30 4.3		0
9/25 10/9		D-14 7-27	SAN FRANC @ Chicago	1200	47,452	Unitas 1 Haymond		1			6	UPP	UNEN 13	30	0 1	30 4.	5 24	U
10/16		5-14	DETROIT		60,238	COLTS 7	26	3	35-36	21-39 0		KICK						
10/23		0-17	MINNESOTA		60,238	OPPONENTS 7	14	4	25-25	17-33 0	226		JRNS	NO.	YDS.	AVG.	LG	TD
0/30		17-3 7-10	@ Los Angel WASHINGTO		57,898 60.238	RUSHING	NO.	YDS.	AVG.	LG	TD	Moo Havn		18 10	453 223	25.2 22.3	54 29	0
1/13		7-10 19-7	@ Atlanta	JIN	58.850	Lorick	143	524		41	3	Loric		10	214	21.4	37	0
1/20		4-20	@ Detroit		52,383	Hill	104	395	3.8		0	Curti		3	64	21.3	34	0
1/27		7-23	LOS ANGELE	S RAMS		Matte	86	381	4.4	30	0	Matt		3	55	18.3	31	0
12/4 12/10		1-16 D-14	CHICAGO GREEN BAY		60,238 60.238	Moore Unitas	63 20	209 44		18 16	3 1	Aller Bald		3	53 18	17.7 9.0	20 18	0
12/18		D-14 D-14	@ San Franc	isco	40.005	Cuozzo	1	9			Ó	Brow		2	14	7.0	11	0
1/8)-14	Philadelphi		58,088	Mackey	. 1	-6		-6	0	COL		51	1094	21.5	54	0
			(at Miami)			COLTS OPPONENTS	418 460	1556 1733		41 52t	7	OPP	ONENTS	63	1320	21.0	40	0
			(Playoff Bo	WI)		OFFUNLNIS	400	1733	3.0	321	,							
	STATIS			COLTS	OPP	RECEIVING	NO.	YDS.		LG	TD				STAF		0.5	
Rushin	IRST DO	JWNS		237 82	245 94	Berry Mackey	56 50	786 829		40 89	7 9				EK9 III	BOLDFA		
Passin				142	134	Orr	37	618		61	3	WR	OFFENSE Raymond		LDE	DEFENS Lou Mich		
Penalt	У			13	17	Matte	23	307	13.4	35	3	IT	Bob Voael		IDT	Billy Ray		
TOTAL				4486	4091	Moore Richardson	21 14	260 246		36 69	0 2	LG	Dan Sulliv	an	RDT	Fred Mil	er	
Avg. P	er Gami Plavs	е		320.4 849	292.2 932	Lorick	12	240 81	6.8	19	0	C	Dick Szym			Ordell E		
	er Play			5.3	4.4	Hill	5	18	3.6	7	0	RG RT	Alex Sand Jim Parke		LLB	Jack Bur Steve St		akar
NET YAI				1556	1733	Wilson	3	27		11	2	TE	John Ma		MLB			
Avg. P Total F	er Gami	е		111.1 418	123.8 460	COLTS OPPONENTS	221 240	3172 2759		89 99t	26 14	WR	Jimmy Orr		RLB	Don Shir		
	RDS PA	SSING		2930	2358	OI I OILLIII O					•	QB RB	John Uni Lenny Mo		LCB RCB	Bob Boy		
Avg. P	er Gam	е		209.3	168.4	INTERCEPTIONS		YDS.		LG	TD	RB	Tony Loric		LS	Jerry Lo		
Tackle Gross	d/Yards	Lost		30/242 3172	47/401 2759	Boyd Haymond	6 4	114 88		37 52t	1		Jerry Hill		RS	Alvin Ha		
	rarus ompletio	ons		401/221		Logan	3	13		13	Ö							
Compl	etion Po	ct.		55.1	56.5	Shinnick	3	4		4	0							
	tercept			27	22	Gaubatz Davis	2	12 15		10 15	0							
	'AVERA(IES/YAF			49/45.6 64/617	71/40.6 69/704	Stonebreaker	1	15		8	0							
	ES/BALL			19/12	25/18	Brown	1	7	7.0	7	0							
LONCHE				36	25	Lyles	1	6		6	0							
Rushin				7 26	7 14	COLTS OPPONENTS	22 27	267 438		52t 55	2							
Passin Defens	ıy se/Kicki	ing		3/0	4/0	OI I ONLINIO	LI	130	10.2	33	3							
	DV DE																	
SCORE COLTS	BY PE	KIUDS	1 2 36 113	3 4 61 104	TOTAL 314													
OPPON	IENTS			60 58	226													
PASSIN	IG.		ATT.	СОМІ	P. YDS.	PCT.	AVG.	ATT.	TD	TD	%	INT.	INT	%	LG	SACKEI) RATI	NG.
Unitas	-		348	195	2748		7.9		22	6.3		24	6.9		89t	21/146		4.0
Cuozzo			50	26	424		8.4		4	8.0		2	4.0		69t	8/82		0.8
Matte			3	0	0		0.0		0	0.0		1	33.3		0	0/0		0.0
Moore			0	0	0		0.0		0	0.0		0	0.0		0	1/14		0.0
COLTS OPPON	ENTS		401 425	221 240	3172 2759		7.9 6.4		26 14	6.5 3.3		27 22	6.7 5.2		89t 99t	30/242 47/401		4.5 5.5
UPPUN	EN19		423	240	2/59	30.3	0.4	ij	14	3.3	•	22	5.2		991	47/401	D:	J.J



RECORD: 11-1-2 COACH: DON SHULA TIED FIRST – COASTAL DIVISION HOME: 6-0-1 AWAY: 5-1-1

Name	@ Boston @ St. Louis @ Detroit @ Washington @ Dallas 8 SEASON (11-1-2) OPPONENT ATTE ATLANTA @ Philadelphia SAN FRANCISCO	29,313 34,054 38,367 47,008 58,492 ENDANCE 56,715 60,755 60,238	SCORING Michaels Matte Richardson Lorick Hawkins Moore Mackey Perkins Hill Boyd Orr Berry	TDR TDP 9 3 8 6 4 4 3 2 2			FG S	7P 106 72 48 36 24 24 18 12 12 6 6	INTERCEPTION Volk Boyd Lyles Logan Shinnick Haymond Stukes Gaubatz Curtis Porter COLTS OPPONENTS	S NO. 6 6 5 4 3 2 2 1 1 32	YDS. 145 145 59 22 20 33 13 10 6 0 453 272	AVG. 24.2 24.2 11.8 5.5 6.7 16.5 5.0 6.0 0.0 14.2	41t 36t 11t 17t 33t 13t 5t 6t 0t 94t	TD 1 1 1 0 0 0 0 0 0 0 3 2
10/15 T 24-24 10/22 T 20-20 10/29 W 17-13 11/5 W 13-10 11/12 W 49-7 11/26 W 26-9 12/3 W 23-17	@ Chicago LOS ANGELES RAMS @ Minnesota @ Washington GREEN BAY @ Atlanta DETROIT @ San Francisco DALLAS NEW ORLEANS	47,190 60,238 47,693 50,574 60,238 58,850 60,238 44,815 60,238 60,238	Volk Logan Lyles Braase COLTS OPPONENTS FGS Michaels	1-19 20-2 6-7 5-1	3 2 2 30-3 7 3-10	0 4-9	-28 0 50+ 1 2-4 2	6 6 6 6 394 198 FOT . 0-37	PUNTING Lee COLTS OPPONENTS PUNT RETURNS Haymond Volk Logan	NO. 49 49 69 S NO. 26 11 5	YDS. 2075 2075 2718 FC YI 4 1 5	AVG. 42.3 42.3 39.4 DS. /	68 62 AVG. L 6.0 3 8.0 2	BLK. 0 0 1 .G TD 31 0 24 0 43 1
TEAM STATISTICS TOTAL FIRST DOWNS Rushing Passing Penalty TOTAL NET YARDS Avg. Per Game Total Plays Avg. Per Play	@ Los Angeles Rams COLTS 289 105 159 25 5008 357.7 925 5.4	OPP 208 78 116 14 3843 274.5 818 4.7	OPP. Michaels: (6-7 5-1 3-3 3-1 16,42) (37,4 45,33,44) (3 33) (54,29,3 35,21,17) (3 47,48) (9,33 47,28,11) (4 26,43,33,33 NO.	3 6-9 52) (30,20 25,41,10) 33) (10,12 37,14) 5) (42) (39 12,35) (49	9 5-11 0,42,40) (48,12,3 2,47,26) 5) (47,50 9,42) () (3	0-2 17 (47,X) (0) (32,57) (29,53,27) (33,47) (30,37,50)		COLTS OPPONENTS KICKOFF RETURNS Moore Haymond Lorick Logan Stukes Matte Davis	NO. 16 13 8 2 1 1 1	10 3	AVG. 24.5 25.1 26.5 8.5 19.0 14.0	7.7 4 6.9 4 LGT 37t 48t 37t 10t 19t 14t	TD 0 0 0 0 0
NET YARDS RUSHING Avg. Per Game Total Rushes NET YARDS PASSING Avg. Per Game Tackled/Yards Lost Gross Yards Att./Completions CL/Completion Pct. Had Intercepted PUNTS/AVERAGE PENALTIES/YARDS FUMBLES/BALL LOST	58.0 17	2432 173.7 36/246 2678 395/221 55.9 32 69/39.4 82/927	Lorick Hill Moore Unitas Ward Hawkins Welch COLTS OPPONENT RECEIVING Richardson	133 90 42 22 5 2 2 443 S 387 NO .	436 311 132 89 23 12 6 1645 1411 YDS. 860	3.3 3.5 3.1 4.1 4.6 6.0 3.0 3.7 3.6 AVG.	22 18 21 12 8 7 4 30 27	6 2 4 0 0 0 0 21 5 TD 8	COLTS OPPONENTS U PRO E OFFENSI WR Raymond Ray Perki LT Bob Vog LG Glenn Re: C Dick Szyn	42 65 SUAL BOWLE E Berry, ns el ssiler nanski	988 1483 . STAI	23.5 22.8 RTER BOLI LDE LDE LDT RDT RDE	48 99t SS DFACE DEFENS Roy Hilto Lou Mich Fred Mil Billy Ray Ordell B	0 1
TOUCHDOWNS Rushing Passing Defense/Kicking SCORE BY PERIODS COLTS OPPONENTS	48 21 22 4/1 1 2 3 4 78 122 69 135 26 50 57 65	21 5 13 2/1 TOTAL 394 198	Mackey Matte Hawkins Lorick Hill Perkins Moore Berry Orr Alley COLTS OPPONENT	55 35 27 22 19 16 13 11 3 1 265 \$	686 496 469 189 156 302 153 167 72 11 3561 2678	12.5 14.2 17.4 8.6 8.2 18.9 11.8 15.2 24.0 11.0 13.4 12.1	34 88 54 34 33 57 37 40 55 11 88 80 t	3 3 4 0 0 2 0 1 1 0 22 2 2 2 2 3	RG Dan Sulir RT Sam Ball TE John Ma WR Willie R QB John Un RB Tom Matt RB Tony Lorid	ickey ichards itas	on	MLB RLB LCB RCB LS	Ron Porte Mike Cur Dennis G Don Shin Bob Boyc Lenny Lyl Jerry Log Rick Vo l	tis aubatz nick d les gan
PASSING Unitas Ward Matte COLTS OPPONENTS	ATT. COM 436 255 16 9 5 1 457 265 395 221	3428 115 18 3561	56.3	AVG.// 7.81 7.11 3.60 7.75 6.76	6 9 0 9	TD 20 2 0 22 13	TD% 4.6 12.5 0.0 4.8 3.3		INT. INT 16 3.7 1 6.3 0 0.0 17 3.7 32 8.1	T%	LG 88t 21t 18t 88t 80t	25/ 25/	198 0/0 0/0 1 198 246	83.6 92.4 42.1 83.4 54.1



NFL CHAMPIONS

RECORD: 13-1 COACH: DON SHULA FIRST - COASTAL DIVISION

HOME: 6-1 AWAY: 7-0

DIA: 0-0 COME: 10-0 MCOME: 2	DIV:	6-0	CONF:	10-0	NCONF:	3-1
------------------------------	------	-----	-------	------	--------	-----

		DIV	': 6-0	CONF:	10-0	NCONF:	3-1				
BATE RESULTS 8/3 W 14-12 8/10 W 10-13 8/16 W 15-13 8/23 L 7-14 8/31 W 22-13 9/7 W 16-10	@ Oakland @ Chicago @ Washington @ Detroit @ Miami @ Dallas	51,154 31,917 45,810 34,082 63,202 69,520	Michaels Matte Richardson Orr Mackey Mitchell Pearson Cole Brown	9 1 8 6 5 4 2 3 2	TDRT PAT 48-50		D2 Boyd 50 Volk 18 Lyles 18 Logar 18 Gauba 24 Curtis 24 Stuke 18 Hiltor 12 Shinn	atz 2 s 2 ss 1 n 1 iick 1	160 154 32 9 15 38 60 13 2	20.0 25.7 6.4 3.0 7.5 19.0 60.0 13.0 2.0	LG TD 49 1 90 0 11 0 9 0 13 0 38 1 60 1 13 1 2 0
9/15 W 27-10 9/23 W 28-20 9/29 W 41-7 10/6 W 24-14 10/20 L 20-30 10/27 W 27-10	OPPONENT ATTE SAN FRANCISCO @ Atlanta @ Pittsburgh CHICAGO @ San Francisco CLEVELAND LOS ANGELES RAMS	56,864 50,428 44,480 60,238 32,822 60,238 60,238	Hill Perkins Boyd Hilton Stukes Curtis Morrall COLTS	1 1 1 1 16 28	1 1 1 1 6 48-50	18-28 0 4	6 PUNT 6 Lee 6 COLT 6 OPPO	TING NO.	483 192 YDS. 1935 1935 3183	8.7 S AVG. L 39.5 S 39.5 S	90 4 36 1 LG BLK. 59 1 59 1 58 0
11/2 W 26-0 11/10 W 27-10 11/17 W 27-0 11/24 W 21-9 12/1 W 44-0 12/7 W 16-3 12/15 W 28-24 12/22 W 24-14	@ New York Giants @ Detroit ST. LOUIS MINNESOTA ATLANTA @ Green Bay @ Los Angeles Rams MINNESOTA	62,973 55,170 60,238 60,238 60,238 50,861 69,397 60,238	OPPONENTS FGS 1 Michaels COLTS 0 OPP. :	6 9 1-19 20-2 8-9 4-6 8-9 4-6 3-3 3-5 43,27,43,32	1 15-16 9 30-39 40 6-6 (6-6 (3-4 2) () (22,19,49	11-19 0 14 1-49 50+ T0 1-5 0-2 18-7 1-5 0-2 18-7 1-4 0-3 11-1 1 (55) () (17,33)	14 PUNT Volk T. Brown 28 Logar 28 COLT	1 S 42 DNENTS 19	8 1: 1 : 16 3 :	98 7.9 25 7.8 27 27.0 50 8.3 62 3.3	LG TD 24 0 25 0 27 0 27 0 14 0
12/29 W 34-0 1/12 L 7-16 TEAM STATISTICS TOTAL FIRST DOWNS	@ Cleveland NEW YORK JETS (at Miami) COLTS	80,628 75,389 OPP	OPP.: (3	48, 16,35,22 38) (14,24 ,5	YDS. AV	7) (53) 7, 11) (19) () () (45) (24,30, 25	RETU Pears Brown	DRNS NO. on 15 n 15 5 5 1	YDS. 527 298 123 22 19	35.1 10 19.9 2 24.6 2 22.0	LG TD 12t 2 29 0 34 0 22 0 19 0
Rushing Passing Penalty TOTAL NET YARDS Avg. Per Game Total Plays	110 131 17 4681 334.4 851	71 119 17 3377 241.2 852	Cole Hill Brown Mackey Pearson Morrall	104 91 39 10 19	418 4 360 4 159 4 103 10 78 4	.0 21 .0 21 .1 10 .3 33	3 COLT	S 38 DNENTS 71 USUAL		26.4 10 19.6 :	14 0 12t 2 35 0
Avg. Per Play NET YARDS RUSHING Avg. Per Game Total Rushes NET YARDS PASSING Avg. Per Game	5.5 1809 129.2 463 2872 205.1	4.0 1339 95.6 375 2038 145.5	Lee Unitas COLTS OPPONENTS	3 3 463	12 4 -1 -0 1809 3	.0 21 .3 5 .9 33 .6 59t	0 WR LT LG C	PRO BOWLE OFFENSE Jimmy Orr Bob Vogel Glenn Ressler Bill Curry	l l	DEFE LDE Bubba LDT Billy F RDT Fred I	NSE a Smith Ray Smith
Tackled/Yards Lost Gross Yards Att./Completions Completion Pct. Had Intercepted PUNTS/AVERAGE PENALTIES/YARDS FUMBLES/BALL LOST TOUCHDOWNS Rushing Passing Defense/Kicking	29/222 3094 359/196 54.6 22 49/39.5 75/655 23/12 50 16 28 4/2	45/367 2405 432/224 51.9 29 78/40.8 72/799 29/12 16 6 9 1/0	Mackey Richardson Orr Matte Hill Perkins Cole Mitchell Brown Pearson Hawkins COLTS	45 37 29 25 18 15 13 6 4 2 2	644 14 698 18 743 25 275 11 161 8 227 15 75 5 117 19 53 13 70 35 31 15 3094 15	.3 45 .9 79 .6 84 .0 50 .9 19 .1 29 .8 18 .5 41 .3 18 .0 61 .5 18	5 RG RT TE WR 1 OB RB 0 RB 4 0 0 2 2 0 0 28	John Sullivan Sam Ball John Mackey Willie Richards Earl Morrall Tom Matte Jerry Hill	on !	LLB Mike MLB Denni	Curtis s Gaubatz Shinnick Boyd Lyles Logan
SCORE BY PERIODS COLTS OPPONENTS	1 2 3 4 103 137 62 100 37 37 20 50	TOTAL 402 144	OPPONENTS	S 224	2405 10	.7 71t	9				
PASSING Morrall Unitas Ward Matte COLTS OPPONENTS	ATT. COM 317 182 32 11 9 3 1 0 359 196 432 224	2909 139 46 0 3094	PCT. 57.4 34.4 33.3 0.0 54.6 51.9	AVG./A 9.18 4.34 5.11 0.00 8.62 5.57	26 2 0 0	TD% 8.2 6.3 0.0 0.0 7.8 2.1	1NT. 17 4 1 0 22 29	5.4 12.5 11.1 0.0 6.1 6.7	LG 84t 37t 22t 0 84t 71t	24/180 2/15 3/27 0/0 29/222 45/367	93.2 30.1 11.6 39.6 84.0 47.5



1969

RECORD: 8-5-1 COACH: DON SHULA SECOND – COASTAL DIVISION HOME: 4-2-1 AWAY: 4-3

DIV: 3-3 CONF: 5-4-1 NCONF: 3-1

											•										
		PRE	SEASO	N (6-	0)		1	SCORING	TDR	TDP	TDRT	PAT	FG S	S TP	INTE	RCEPTIONS	NO.	YDS.	AVG.	L	G TD
DATE	RESU		OPPOI			ATTE	NDANCE	Matte	11	2				78	Volk		4	36	9.0	2	3 0
8/2		26-6	@ San)		52,171	Michaels				33-34	14-31	75	Max	well	3	37	12.3	2	2 0
8/9		4-30	@ 0ak				51,246	Mitchell		3				18	Gran	nt	3	0	0.0		0 0
8/15 8/22		3-29 20-7	@ Hou @ Buff				47,015 45,750	Perkins		3				18	Aust	tin	2	10	5.0	1	0 0
8/30		3-10	@ Mia				52,680	Richardson		3				18	Gaul	batz	1	11	11.0	1	1 0
9/14		23-7	@ Dall				58.975	Cole	2	1				18	Stuk	es	1	6	6.0		6 0
0, 11			O Duii	40			00,070	Orr		2				12	Loga		1	6	6.0		6 0
	RE	EGULA	R SEA	SON (8-5-	1)		Hill	2					12	COL		15	106	7.1		
DATE	RESU	JLTS	OPPOI	NENT		ATTE	NDANCE	Mackey		2				12	OPF	ONENTS	27	394	14.6	57	t 3
9/21	L 20	0-27	LOS Af	NGELE	S RA	AMS	56,864	Duncan			1			6							
9/28	L 14	4-52	@ Min	nesota	а		47,644	Havrilak	1					6		ITING	NO.	YDS.	AVG.	L	
10/5	W 21	1-14	@ Atla	nta			57,806	Hinton		1				6	Lee		57	2580	45.3		
		4-20	PHILAD				56,864	COLTS	16	17	1	33-34	14-31 (COL		57	2580	45.3		
.,		0-10	@ Nev				80,636	OPPONENT	5 8	20	4	31-32	15-34 (J 268	UPF	ONENTS	69	2647	38.4	6	3 1
10/26		1-24	SAN F				60,238	FGS	1-19	20-29	30-3	9 40-4	9 50+	TOT.	DIIN	IT RETURNS	NO	FC Y	ne i	AVG.	LG TD
11/2		1-17	WASH)N		60,238	Michaels	5-5	3-3	3-9			14-31	Havi		13	7	56	4.3	13 0
11/9		14-6	GREEN				60,238	COLTS	5-5	3-3	3-9			14-31	Volk		10	6	58	5.8	14 0
11/16		7-20	@ San		ISCO		38,472	OPP.	6-6	5-5	3-9			15-34	Loga		8	2	41	5.1	11 0
		4-21	@ Chic				45,455	JII.	0-0	3,3	3-	, 1-13	0-1	13-37	Pear		6	0	37	6.2	11 0
11/30		13-6	ATLAN				60,238	Michaels:							COL		37		192	5.2	14 0
12/7 12/13		7-17 0-27	@ Dall				60,238 63.191					11) (49,4				ONENTS	35		182	5.2	22 0
		U-27 13-7			D		,		(38,32	,13 ,40)	(12 ,53)	(24 ,42)	22 ,36, 3	9 ,31)	٠	OHLHIO	00		.02	J.L	0
12/21	W 1	13-/	@ Los	Angei	es n	ams	73,326	OPP.:				3,44) (24			KIC	KOFF					
TEAM S	STATIS	TICS			cc	LTS	OPP) (14,38			RET	URNS	NO.	YDS.	AVG.	L	G TD
TOTAL F					•	255	256				11, 22 ,32	2, 22) (30	43,34,41	,12)	Pear	son	31	706	22.8		1 0
Rushin		011110				99	70		(15,27	,46) ()					Dun	can	19	560	29.5	92	t 1
Passin						140	164	RUSHING		NO.	YDS.	AVC	LG	TD	Hint		1	24	24.0	_	
Penalty						16	22	Matte		NU. 235	909	3.9	26	11	COL		51	1290	25.3		
TOTAL N	, NET YAF	RDS				4477	4649	Cole		73	204	2.8	20 27	2	OPF	ONENTS	55	1135	20.6	4	20
	er Game				3	19.8	332.1	Hill		49	143	2.0	14	2							
Total P	Plays					865	891	Pearson		24	81	3.4	11	0		U	SUAL	STAI	RTER	S	
Avg. Pe	er Play					5.2	5.2	Havrilak		5	49	9.8	29	1		PRO B	OWLE	RS IN	BOLD	DFACE	E
NET YAF	RDS RU	ISHING				1490	1400	Havillan													
						1 100	1400	Dunn		13	45	35	11	- 11		UEEENIGE				DEEEN	ICE
Avg. Pe	er Game					06.4	100.0	Dunn Perkins		13	45 36	3.5 12.0	11 18	0	WR	OFFENSE				DEFEN Rubba	
Total R	er Game Rushes	ie			1	06.4 417	100.0 399	Dunn Perkins Unitas		13 3 11	45 36 23	3.5 12.0 2.1	11 18 13	0	WR	Jimmy Or			LDE	Bubba	Smith
Total R NET YAF	er Game Rushes RDS PAS	ie ISSING			1	06.4 417 2987	100.0 399 3249	Perkins Unitas		3	36 23	12.0	18	0	LT	Jimmy Ori Bob Vogel			LDE LDT	Bubba Billy Ra	Smith ay Smith
Total R NET YAF Avg. Pe	er Game Rushes RDS PAS er Game	ie ISSING ie			1 2	06.4 417 2987 13.4	100.0 399 3249 232.1	Perkins Unitas Mackey		3	36	12.0	18 13	0	LT LG	Jimmy On Bob Vogel Glenn Res			LDE LDT RDT	Bubba Billy Ra Fred N	Smith ay Smith Miller
Total R NET YAF Avg. Pe Tackled	er Gami Rushes RDS PA: er Gami d/Yards	ie ISSING ie			1 2 19	06.4 417 2987 13.4 /156	100.0 399 3249 232.1 33/250	Perkins Unitas		3 11 2	36 23 3	12.0 2.1 1.5	18 13 7	0 0	LT	Jimmy Orn Bob Vogel Glenn Res Bill Curry	sler		LDE LDT RDT RDE	Bubba Billy Ra Fred N Roy Hil	Smith ay Smith Miller Iton
Total R NET YAF Avg. Pe Tackled Gross Y	er Game Rushes RDS PAS er Game d/Yards Yards	ie ISSING ie s Lost			1 2 19	06.4 417 2987 13.4 /156 3143	100.0 399 3249 232.1 33/250 3499	Perkins Unitas Mackey Conjar		3 11 2 1	36 23 3 0	12.0 2.1 1.5 0.0	18 13 7 0	0 0 0 0	LT LG C	Jimmy Orn Bob Vogel Glenn Res Bill Curry Dan Sulliv	sler		LDE LDT RDT RDE LLB	Bubba Billy Ra Fred N Roy Hil Bob Gr	Smith ay Smith Miller Iton ant
Total R NET YAF Avg. Pe Tackled Gross \ Att./Co	er Game Rushes RDS PAS er Game d/Yards Yards ompletio	ie SSING ie s Lost ions			1 2 19 3 429	06.4 417 2987 113.4 /156 3143 /225	100.0 399 3249 232.1 33/250 3499 459/271	Perkins Unitas Mackey Conjar Hinton		3 11 2 1	36 23 3 0 -3	12.0 2.1 1.5 0.0 -3.0	18 13 7 0 -3	0 0 0 0	LT LG C RG	Jimmy Orn Bob Vogel Glenn Res Bill Curry Dan Sulliv Sam Ball	r sler ran		LDE LDT RDT RDE LLB MLB	Bubba Billy Ra Fred N Roy Hil	Smith ay Smith Miller Iton ant Jurtis
Total R NET YAF Avg. Pe Tackled Gross ' Att./Co Comple	er Gami Rushes RDS PA: er Gami d/Yards Yards ompletion Pc	ie SSING ie s Lost ions ict.			1 2 19 3 429	06.4 417 2987 113.4 /156 3143 /225 52.4	100.0 399 3249 232.1 33/250 3499 459/271 59.0	Perkins Unitas Mackey Conjar Hinton COLTS OPPONEN	TS	3 11 2 1 1 417 399	36 23 3 0 -3 1490 1400	12.0 2.1 1.5 0.0 -3.0 3.6 3.5	18 13 7 0 -3 29 46	0 0 0 0 0 16 8	LT LG C RG RT	Jimmy Orn Bob Vogel Glenn Res Bill Curry Dan Sulliv	sler an key		LDE LDT RDT RDE LLB MLB RLB	Bubba Billy Ra Fred N Roy Hil Bob Gr Mike C Ted He	Smith ay Smith Miller Iton ant Jurtis
Total R NET YAF Avg. Pe Tackled Gross ' Att./Co Comple Had Int	er Game Rushes RDS PAS er Game d/Yards Yards ompletion etion Po tercepte	ie ASSING ie is Lost ions ict. ted			1 2 19 3 429	06.4 417 2987 113.4 /156 3143 /225 52.4 27	100.0 399 3249 232.1 33/250 3499 459/271 59.0 15	Perkins Unitas Mackey Conjar Hinton COLTS OPPONEN RECEIVING	TS	3 11 2 1 417 399	36 23 3 0 -3 1490 1400 YDS.	12.0 2.1 1.5 0.0 -3.0 3.6 3.5	18 13 7 0 -3 29 46	0 0 0 0 0 16 8	LT LG C RG RT TE	Jimmy Orn Bob Vogel Glenn Res Bill Curry Dan Sulliv Sam Ball John Mac	r ssler ran key hardson		LDE LDT RDT RDE LLB MLB RLB LCB	Bubba Billy Ra Fred N Roy Hil Bob Gr Mike C Ted He	Smith ay Smith Miller Iton ant Jurtis Indricks
Total R NET YAF Avg. Pe Tackled Gross ' Att./Co Comple Had Int	er Game Rushes RDS PA: er Game d/Yards Yards ompletion Po tercepte (AVERAC	ie SSING ie s Lost ions ict. ted GE			1 2 19 3 429	06.4 417 2987 113.4 /156 3143 /225 52.4 27 '45.3	100.0 399 3249 232.1 33/250 3499 459/271 59.0 15 69/38.4	Perkins Unitas Mackey Conjar Hinton COLTS OPPONEN RECEIVING	TS	3 11 2 1 417 399 NO.	36 23 3 0 -3 1490 1400 YDS. 646	12.0 2.1 1.5 0.0 -3.0 3.6 3.5 AVG. 15.0	18 13 7 0 -3 29 46 LG 39	0 0 0 0 0 16 8	LT LG C RG RT TE WR	Jimmy Orn Bob Vogel Glenn Res Bill Curry Dan Sulliv Sam Ball John Mac Willie Ricl	sler ran key hardson as		LDE LDT RDT RDE LLB MLB RLB LCB RCB	Bubba Billy Ra Fred N Roy Hil Bob Gra Mike C Ted He Charlie	Smith ay Smith filler Iton ant Jurtis Indricks Stukes axwell,
Total R NET YAF Avg. Pe Tackler Gross \(^1\) Att./Co Comple Had Int PUNTS/I PENALTI	er Game Rushes RDS PA: er Game d/Yards Yards ompletio etion Po tercepte AVERAC IES/YAF	ie SSING ie s Lost ions ict. ted GE RDS			1 2 19 3 429	06.4 417 2987 13.4 /156 3143 /225 52.4 27 '45.3 /561	100.0 399 3249 232.1 33/250 3499 459/271 59.0 15 69/38.4 74/848	Perkins Unitas Mackey Conjar Hinton COLTS OPPONEN RECEIVING Richardson Matte	TS	3 11 2 1 1 417 399 NO.	36 23 3 0 -3 1490 1400 YDS. 646 513	12.0 2.1 1.5 0.0 -3.0 3.6 3.5 AVG. 15.0 11.9	18 13 7 0 -3 29 46 LG 39 49	0 0 0 0 0 16 8 TD	LT LG C RG RT TE WR QB	Jimmy Orn Bob Vogel Glenn Res Bill Curry Dan Sulliv Sam Ball John Mac Willie Ric John Unit	sler ran key hardson as		LDE LDT RDT RDE LLB MLB RLB LCB RCB	Bubba Billy Ra Fred N Roy Hil Bob Gra Mike C Ted He Charlie Tom M	Smith ay Smith Ailler Iton ant Jurtis Indricks Stukes axwell, Lyles
Total R NET YAF Avg. Pe Tacklee Gross \(^1\) Att./Co Comple Had Int PUNTS/P PENALTI FUMBLE	er Game Rushes RDS PAS er Game d/Yards Yards ompletio etion Po tercepte AVERAC IES/YAF ES/BALL	ie SSING ie s Lost ions ict. ted GE RDS L LOST			1 2 19 3 429	06.4 417 2987 13.4 /156 3143 /225 52.4 27 '45.3 /561 3/12	100.0 399 3249 232.1 33/250 3499 459/271 59.0 15 69/38.4 74/848 18/10	Perkins Unitas Mackey Conjar Hinton COLTS OPPONEN RECEIVING Richardson Matte Mackey	TS	3 11 2 1 417 399 NO. 43 43 34	36 23 3 0 -3 1490 1400 YDS. 646 513 443	12.0 2.1 1.5 0.0 -3.0 3.6 3.5 AVG. 15.0 11.9 13.3	18 13 7 0 -3 29 46 LG 39 49 52	0 0 0 0 0 16 8 TD	LT LG C RG RT TE WR QB RB	Jimmy Orn Bob Vogel Glenn Res Bill Curry Dan Sulliv Sam Ball John Mac Willie Ric John Unit Tom Mat	rsler ran key hardson as te		LDE LDT RDT RDE LLB MLB RLB LCB RCB	Bubba Billy Ra Fred N Roy Hil Bob Gr Mike C Ted He Charlie Tom M Lenny I	Smith ay Smith Ailler Iton ant durtis ndricks Stukes axwell, Lyles ogan
Total R NET YAF Avg. Pe Tacklet Gross Att./Co Comple Had Int PUNTS/P PENALTI FUMBLE TOUCHD	er Game Rushes RDS PA: er Game d/Yards Yards ompletion etion Po tercepte AVERAC IES/YAF ES/BALL DOWNS	ie SSING ie s Lost ions ict. ted GE RDS L LOST			1 2 19 3 429	06.4 417 2987 113.4 /156 3143 /225 52.4 27 '45.3 /561 3/12 34	100.0 399 3249 232.1 33/250 3499 459/271 59.0 15 69/38.4 74/848 18/10 32	Perkins Unitas Mackey Conjar Hinton COLTS OPPONEN RECEIVING Richardson Matte Mackey Perkins	TS	3 11 2 1 417 399 NO. 43 43 34 28	36 23 3 0 -3 1490 1400 YDS. 646 513 443 391	12.0 2.1 1.5 0.0 -3.0 3.6 3.5 AVG. 15.0 11.9 13.3 14.0	18 13 7 0 -3 29 46 LG 39 49 52 47	0 0 0 0 0 16 8 TD 3 2 2 3	LT LG C RG RT TE WR QB RB	Jimmy Ord Bob Vogel Glenn Res Bill Curry Dan Sulliv Sam Ball John Mac Willie Ric John Unit Tom Mat Jerry Hill,	rsler ran key hardson as te		LDE LDT RDT RDE LLB MLB RLB LCB RCB	Bubba Billy Ra Fred N Roy Hil Bob Gra Mike C Ted He Charlie Tom M Lenny L Jerry L	Smith ay Smith Ailler Iton ant durtis ndricks Stukes axwell, Lyles ogan
Total R NET YAF Avg. Pe Tacklee Gross \(^1\) Att./Co Comple Had Int PUNTS// PENALTI FUMBLE TOUCHD Rushin	er Game Rushes RDS PA: er Game d/Yards Yards ompletio etion Po itercepte AVERAC IES/YAF ES/BALL DOWNS	ie SSING ie s Lost ions ict. ted GE RDS L LOST			1 2 19 3 429	06.4 417 2987 113.4 /156 3143 /225 52.4 27 /45.3 /561 3/12 34	100.0 399 3249 232.1 33/250 3499 459/271 59.0 15 69/38.4 74/848 18/10 32 8	Perkins Unitas Mackey Conjar Hinton COLTS OPPONEN RECEIVING Richardson Matte Mackey Perkins Orr	TS	3 11 2 1 1 417 399 NO. 43 43 34 28 25	36 23 3 0 -3 1490 1400 YDS. 646 513 443 391 474	12.0 2.1 1.5 0.0 -3.0 3.6 3.5 AVG. 15.0 11.9 13.3 14.0 19.0	18 13 7 0 -3 29 46 LG 39 49 52 47 47	0 0 0 0 0 16 8 TD 3 2 2 3 2	LT LG C RG RT TE WR QB RB	Jimmy Ord Bob Vogel Glenn Res Bill Curry Dan Sulliv Sam Ball John Mac Willie Ric John Unit Tom Mat Jerry Hill,	rsler ran key hardson as te		LDE LDT RDT RDE LLB MLB RLB LCB RCB	Bubba Billy Ra Fred N Roy Hil Bob Gra Mike C Ted He Charlie Tom M Lenny L Jerry L	Smith ay Smith Ailler Iton ant durtis ndricks Stukes axwell, Lyles ogan
Total R NET YAF Avg. Pe Tacklet Gross \(^1\) Att./Co Comple Had Int PUNTS// PENALTI FUMBLE TOUCHD Rushin Passine	er Game Rushes RDS PA er Game d/Yards Yards ompletio etion Po tercepte AVERAC IES/YAF ES/BALL DOWNS	ie SSING ie s Lost ions ict. ted GE RDS L LOST			1 2 19 3 429	06.4 417 2987 13.4 /156 3143 /225 52.4 27 /45.3 3/12 34 16 17	100.0 399 3249 232.1 33/250 3499 459/271 59.0 159.0 459/38.4 74/848 18/10 32 8	Perkins Unitas Mackey Conjar Hinton COLTS OPPONEN RECEIVING Richardson Matte Mackey Perkins Orr Hinton	TS	3 11 2 1 417 399 NO. 43 43 34 28 25 13	36 23 3 0 -3 1490 1400 YDS. 646 513 443 391 474 269	12.0 2.1 1.5 0.0 -3.0 3.6 3.5 AVG. 15.0 11.9 13.3 14.0 19.0 20.7	18 13 7 0 -3 29 46 LG 39 49 52 47 47 46	0 0 0 0 0 16 8 TD 3 2 2 2 3 2	LT LG C RG RT TE WR QB RB	Jimmy Ord Bob Vogel Glenn Res Bill Curry Dan Sulliv Sam Ball John Mac Willie Ric John Unit Tom Mat Jerry Hill,	rsler ran key hardson as te		LDE LDT RDT RDE LLB MLB RLB LCB RCB	Bubba Billy Ra Fred N Roy Hil Bob Gra Mike C Ted He Charlie Tom M Lenny L Jerry L	Smith ay Smith Ailler Iton ant durtis ndricks Stukes axwell, Lyles ogan
Total R NET YAF Avg. Pe Tacklet Gross \(^1\) Att./Co Comple Had Int PUNTS// PENALTI FUMBLE TOUCHD Rushin Passine	er Game Rushes RDS PA: er Game d/Yards Yards ompletio etion Po itercepte AVERAC IES/YAF ES/BALL DOWNS	ie SSING ie s Lost ions ict. ted GE RDS L LOST			1 2 19 3 429	06.4 417 2987 113.4 /156 3143 /225 52.4 27 /45.3 /561 3/12 34	100.0 399 3249 232.1 33/250 3499 459/271 59.0 15 69/38.4 74/848 18/10 32 8	Perkins Unitas Mackey Conjar Hinton COLTS OPPONEN RECEIVING Richardson Matte Mackey Perkins Orr Hinton Hill	TS	3 11 2 1 1 417 399 NO. 43 43 34 28 25 13 11	36 23 3 0 -3 1490 1400 YDS. 646 513 443 391 474 269 44	12.0 2.1 1.5 0.0 -3.0 3.6 3.5 AVG. 15.0 11.9 13.3 14.0 19.0 20.7 4.0	18 13 7 0 -3 29 46 LG 39 49 52 47 47 46 12	0 0 0 0 0 16 8 TD 3 2 2 3 2 1 0	LT LG C RG RT TE WR QB RB	Jimmy Ord Bob Vogel Glenn Res Bill Curry Dan Sulliv Sam Ball John Mac Willie Ric John Unit Tom Mat Jerry Hill,	rsler ran key hardson as te		LDE LDT RDT RDE LLB MLB RLB LCB RCB	Bubba Billy Ra Fred N Roy Hil Bob Gra Mike C Ted He Charlie Tom M Lenny L Jerry L	Smith ay Smith Ailler Iton ant durtis ndricks Stukes axwell, Lyles ogan
Total R NET YAF Avg. Pe Tacklee Gross \(^1\) Att./Co Comple Had Int PUNTS// PENALTI FUMBLE TOUCHD Rushin Passing Defens	er Game Rushes RDS PA: er Game d/Yards Yards ompletion etion Po tercepte AVERAC IES/YAF ES/BALL DOWNS Ig g se/Kicki	ISSING INCOME IN		2	1 2 19 3 429 57/ 62 2	06.4 417 2987 13.4 /156 3143 /225 52.4 27 /45.3 3/12 34 16 17	100.0 399 3249 232.1 33/250 3499 459/271 59.0 159.0 459/38.4 74/848 18/10 32 8	Perkins Unitas Mackey Conjar Colts OPPONEN RECEIVING Richardson Matte Mackey Perkins Orr Hinton Hill Mitchell	TS	3 11 2 1 1 417 3399 NO. 43 43 43 25 13 11 9	36 23 3 0 -3 1490 1400 YDS. 646 513 443 391 474 269 44 199	12.0 2.1 1.5 0.0 -3.0 3.6 3.5 AVG. 15.0 11.9 13.3 14.0 19.0 20.7 4.0 22.1	18 13 7 0 -3 29 46 LG 39 49 52 47 47 46 12 51	0 0 0 0 0 16 8 TD 3 2 2 2 3 2 1 0 3	LT LG C RG RT TE WR QB RB	Jimmy Ord Bob Vogel Glenn Res Bill Curry Dan Sulliv Sam Ball John Mac Willie Ric John Unit Tom Mat Jerry Hill,	rsler ran key hardson as te		LDE LDT RDT RDE LLB MLB RLB LCB RCB	Bubba Billy Ra Fred N Roy Hil Bob Gra Mike C Ted He Charlie Tom M Lenny L Jerry L	Smith ay Smith Ailler Iton ant durtis ndricks Stukes axwell, Lyles ogan
Total R NET YAF Avg. Pe Tacklet Gross \(^1\) Att./Co Comple Had Int PUNTS// PENALTI FUMBLE TOUCHD Rushin Passine	er Game Rushes RDS PA: er Game d/Yards Yards ompletion etion Po tercepte AVERAC IES/YAF ES/BALL DOWNS Ig g se/Kicki	ISSING INCOME IN		2 80	1 2 19 3 429	06.4 417 2987 13.4 /156 3143 /225 52.4 27 /45.3 /561 3/12 34 16 17 0/1	100.0 399 3249 232.1 33/250 3499 459/271 59.0 15 69/38.4 74/848 18/10 32 8 20 4/0	Perkins Unitas Mackey Conjar Hinton COLTS OPPONEN RECEIVINI Richardson Matte Mackey Perkins Orr Hinton Hill Mitchell Cole	TS	3 11 2 1 1 417 3399 NO. 43 43 43 34 25 13 11 9	36 23 3 0 -3 1490 1400 YDS. 646 513 443 391 474 269 44 199 65	12.0 2.1 1.5 0.0 -3.0 3.6 3.5 AVG. 15.0 11.9 13.3 14.0 19.0 20.7 4.0 22.1 7.2	18 13 7 0 -3 29 46 LG 39 49 52 47 47 46 12 51 18	0 0 0 0 16 8 TD 3 2 2 3 2 1 0 3	LT LG C RG RT TE WR QB RB	Jimmy Ord Bob Vogel Glenn Res Bill Curry Dan Sulliv Sam Ball John Mac Willie Ric John Unit Tom Mat Jerry Hill,	rsler ran key hardson as te		LDE LDT RDT RDE LLB MLB RLB LCB RCB	Bubba Billy Ra Fred N Roy Hil Bob Gra Mike C Ted He Charlie Tom M Lenny L Jerry L	Smith ay Smith Ailler Iton ant durtis ndricks Stukes axwell, Lyles ogan
Total R NET YAF Avg. Pe Tacklee Gross \(^1\) Att./Co Comple Had Int PUNTS// PENALTI FUMBLE TOUCHD Rushin Passing Defens	er Gami Rushes RDS PA: er Gami d/Yards pmpletic etion Pc tercepti AVERA(IES/YAF ES/BALL gg g se/Kicki BY PEI	ISSING INCOME IN	: 1	80	1 2 19 3 429 57/62 2	06.4 417 2987 13.4 /156 3143 /225 52.4 27 /45.3 /561 3/12 34 16 17 0/1	100.0 399 3249 232.1 33/250 3499 459/271 59.0 15 69/38.4 74/848 18/10 32 8 20 4/0	Perkins Unitas Mackey Conjar Hinton COLTS OPPONEN RECEIVIN Richardson Matte Mackey Perkins Orr Hinton Hill Mitchell Cole Dunn	TS	3 11 2 1 1 1 417 3399 NO. 43 43 34 28 25 13 11 9 9 5	36 23 3 0 -3 1490 1400 YDS. 646 513 443 391 474 269 44 199 65 30	12.0 2.1 1.5 0.0 -3.0 3.6 3.5 AVG. 15.0 11.9 13.3 14.0 19.0 20.7 4.0 22.1 7.2 6.0	18 13 7 0 -3 29 46 LG 39 49 52 47 46 12 51 18 10	0 0 0 0 0 16 8 TD 3 2 2 3 2 1 0 3 1	LT LG C RG RT TE WR QB RB	Jimmy Ord Bob Vogel Glenn Res Bill Curry Dan Sulliv Sam Ball John Mac Willie Ric John Unit Tom Mat Jerry Hill,	rsler ran key hardson as te		LDE LDT RDT RDE LLB MLB RLB LCB RCB	Bubba Billy Ra Fred N Roy Hil Bob Gra Mike C Ted He Charlie Tom M Lenny L Jerry L	Smith ay Smith Ailler Iton ant durtis ndricks Stukes axwell, Lyles ogan
Total R NET YAF Avg. Pe Tacklec Gross \(^1\) Att./Cc Comple Had Int PUNTS// PENALTI FUMBLE TOUCHD Rushin Passing Defens SCORE COLTS	er Gami Rushes RDS PA: er Gami d/Yards pmpletic etion Pc tercepti AVERA(IES/YAF ES/BALL gg g se/Kicki BY PEI	ISSING INCOME IN	1 43	80	1 2 19 3 429 57/ 62 2	06.4 417 2987 13.4 /156 3143 /225 52.4 27 /45.3 /561 3/12 34 16 17 0/1	100.0 399 3249 232.1 33/250 3499 459/271 59.0 15 69/38.4 74/848 18/10 32 8 20 4/0	Perkins Unitas Mackey Conjar Hinton COLTS OPPONEN RECEIVINI Richardson Matte Mackey Perkins Orr Hinton Hill Mitchell Cole Dunn Pearson	TS	3 11 2 1 1 1 417 3399 NO. 43 43 34 28 25 13 11 9 9 9 5 4	36 23 3 0 -3 1490 1400 YDS. 646 513 443 391 474 269 44 199 65 30 64	12.0 2.1 1.5 0.0 -3.0 3.6 3.5 AVG. 15.0 11.9 13.3 14.0 20.7 4.0 22.1 7.2 6.0 16.0	18 13 7 0 -3 29 46 LG 39 49 52 47 47 46 12 51 18 10 37	0 0 0 0 0 0 166 8 8 TD 3 2 2 3 3 2 2 1 0 0 3 3 1 0 0 0	LT LG C RG RT TE WR QB RB	Jimmy Ord Bob Vogel Glenn Res Bill Curry Dan Sulliv Sam Ball John Mac Willie Ric John Unit Tom Mat Jerry Hill,	rsler ran key hardson as te		LDE LDT RDT RDE LLB MLB RLB LCB RCB	Bubba Billy Ra Fred N Roy Hil Bob Gra Mike C Ted He Charlie Tom M Lenny L Jerry L	Smith ay Smith Ailler Iton ant durtis ndricks Stukes axwell, Lyles ogan
Total R NET YAF Avg. Pe Tacklec Gross \(^1\) Att./Cc Comple Had Int PUNTS// PENALTI FUMBLE TOUCHD Rushin Passing Defens SCORE COLTS	er Gami Rushes RDS PA: er Gami d/Yards pmpletic etion Pc tercepti AVERA(IES/YAF ES/BALL gg g se/Kicki BY PEI	ISSING INCOME IN	1 43	80	1 2 19 3 429 57/ 62 2	06.4 417 2987 13.4 /156 3143 /225 52.4 27 /45.3 /561 3/12 34 16 17 0/1	100.0 399 3249 232.1 33/250 3499 459/271 59.0 15 69/38.4 74/848 18/10 32 8 20 4/0	Perkins Unitas Mackey Conjar Hinton COLTS OPPONEN RECEIVIN Mackey Perkins Orr Hinton Hill Cole Dunn Pearson Havrilak	TS	3 111 2 1 1 1 417 399 NO. 43 43 43 28 25 13 11 9 9 9 5 4	36 23 3 0 -3 1490 1400 YDS. 646 513 443 391 474 269 44 199 65 30 64 5	12.0 2.1 1.5 0.0 -3.0 3.6 3.5 AVG. 15.0 11.9 13.3 14.0 19.0 20.7 4.0 22.1 7.2 6.0 5.0 5.0	18 13 7 0 0 -3 29 46 LG 39 49 52 47 47 46 12 51 18 10 37 5	0 0 0 0 0 0 16 8 TD 3 2 2 2 3 2 1 0 0 0 0 0	LT LG C RG RT TE WR QB RB	Jimmy Ord Bob Vogel Glenn Res Bill Curry Dan Sulliv Sam Ball John Mac Willie Ric John Unit Tom Mat Jerry Hill,	rsler ran key hardson as te		LDE LDT RDT RDE LLB MLB RLB LCB RCB	Bubba Billy Ra Fred N Roy Hil Bob Gra Mike C Ted He Charlie Tom M Lenny L Jerry L	Smith ay Smith Ailler Iton ant curtis ndricks Stukes axwell, Lyles ogan
Total R NET YAF Avg. Pe Tacklec Gross \(^1\) Att./Cc Comple Had Int PUNTS// PENALTI FUMBLE TOUCHD Rushin Passing Defens SCORE COLTS	er Gami Rushes RDS PA: er Gami d/Yards pmpletic etion Pc tercepti AVERA(IES/YAF ES/BALL gg g se/Kicki BY PEI	ISSING INCOME IN	1 43	80	1 2 19 3 429 57/ 62 2	06.4 417 2987 13.4 /156 3143 /225 52.4 27 /45.3 /561 3/12 34 16 17 0/1	100.0 399 3249 232.1 33/250 3499 459/271 59.0 15 69/38.4 74/848 18/10 32 8 20 4/0	Perkins Unitas Mackey Conjar Hinton COLTS OPPONEN RECEIVINI Richardson Matte Mackey Perkins Orr Hinton Hill Mitchell Cole Dunn Pearson	TS G	3 11 2 1 1 1 417 3399 NO. 43 43 34 28 25 13 11 9 9 9 5 4	36 23 3 0 -3 1490 1400 YDS. 646 513 443 391 474 269 44 199 65 30 64	12.0 2.1 1.5 0.0 -3.0 3.6 3.5 AVG. 15.0 11.9 13.3 14.0 20.7 4.0 22.1 7.2 6.0 16.0	18 13 7 0 -3 29 46 LG 39 49 52 47 47 46 12 51 18 10 37	0 0 0 0 0 0 166 8 8 TD 3 2 2 3 3 2 2 1 0 0 3 3 1 0 0 0	LT LG C RG RT TE WR QB RB	Jimmy Ord Bob Vogel Glenn Res Bill Curry Dan Sulliv Sam Ball John Mac Willie Ric John Unit Tom Mat Jerry Hill,	rsler ran key hardson as te		LDE LDT RDT RDE LLB MLB RLB LCB RCB	Bubba Billy Ra Fred N Roy Hil Bob Gra Mike C Ted He Charlie Tom M Lenny L Jerry L	Smith ay Smith Ailler Iton ant curtis ndricks Stukes axwell, Lyles ogan
Total R NET YAFA Avg. Pt Tacklete Gross 's Att./Cc Comple Had Ini PUNTS// PENALTI TOUCHD Rushin Passing Defens SCORE COLTS OPPON	er Gaminer Gam	ISSING INCOME IN	1 43 48	80 90	1 2 19 3 429 57/ 62 2	06.4 417 2987 13.4 7/156 3143 7/225 52.4 27 7/45.3 3/12 34 16 17 0/1 4 76 54	100.0 399 3249 232.1 33/250 33/250 35/271 59.0 15 69/38.4 74/848 18/10 32 8 20 4/0 TOTAL 279 268	Perkins Unitas Mackey Conjar Hinton COLTS OPPONEN RECEIVIN Richardson Matte Mackey Perkins Orr Hinton Hill Cole Dunn Pearson Pearson COLTS OPPONEN	TS TS	3 11 2 1 1 417 399 NO. 43 43 34 28 25 13 11 9 9 5 4 1 1 225 271	36 23 3 0 -3 1490 1400 YDS. 646 513 443 391 474 269 65 30 64 53143 3499	12.0 2.1 1.5 0.0 -3.0 3.6 3.5 AVG. 15.0 11.9 13.3 14.0 19.0 20.7 4.0 22.1 7.2 6.0 16.0 5.0 12.9	18 13 7 0 3 29 46 LG 39 49 52 47 47 46 12 51 18 10 37 5 52 83t	0 0 0 0 0 0 0 16 8 8 TD 3 2 2 3 3 2 2 1 0 0 0 0 17 20	LT LG C RG RT TE WR QB RB	Jimmy On Bob Vogel Glenn Res Bill Curry Dan Sulliv Sam Ball John Mac Willie Ric John Unit Tom Mat Jerry Hill, Terry Cole	ran key hardson ass		LDE LDT RDT RDE LLB MLB RLB RCB RCB	Bubba Billy Ra Fred N Roy Hill Bob Gr. Ted He Charlie Tom M Lenny L Jerry L Rick V	Smith ay Smith filler tton ton ant rurtis ndricks Stukes axwell, suyles ogan
Total R NET YAF Avg. Pt Tacklete Gross 's Att./Cc Comple Had Int PUNTS// PENALTI TOUCHD Rushin Passing Defens SCORE COLTS OPPON	er Gaminer Gam	ISSING INCOME IN	1 1 43 48	80 90 TT.	1 2 19 3 429 57/ 62 2	06.4 417 2987 13.4 /156 3143 /225 52.4 27 /45.3 /561 3/12 34 16 17 0/1 4 76 54	100.0 399 3249 232.1 33/250 3499 459/271 59.0 15 69/38.4 74/848 18/10 32 8 20 4/0 TOTAL 279 268	Perkins Unitas Mackey Conjar Hinton COLTS OPPONEN RECEIVINI Richardson Matte Mackey Perkins Orr Hinton Hill Mitchell Cole Dunn Pearson Havrilas OPPONEN PCT.	TS TS	3 11 2 1 1 417 3399 NO. 43 43 43 34 28 25 13 11 9 9 5 4 1 1 225 271	36 23 3 0 -3 1490 1400 YDS. 646 513 443 391 474 269 65 30 64 53143 3499	12.0 2.1 1.5 0.0 -3.0 3.6 3.5 15.0 11.9 20.7 4.0 22.1 7.2 6.0 16.0 5.0 14.0 12.9	18 13 7 0 0 -3 29 46 LG 39 49 52 47 47 46 12 51 18 10 37 5 52 83t TD	0 0 0 0 0 0 0 16 8 8 TD 3 2 2 2 3 3 2 2 1 1 0 0 0 0 177 20	LT LG C RG RT TE WR OB RB RB	Jimmy On Bob Vogel Glenn Res Bill Curry Dan Sulliv Sam Ball John Mac Willie Rici John Unit Tom Mat Jerry Hill, Terry Cole	ran key hardson ass	LG	LDE LDT RDT RDE LLB MLB RLB LCB RCB	Bubba Billy Ra Fred N Roy Hill Bob Gr. Mike C Ted He Charlie Tom M Lenny L Jerry L Rick V	Smith ay Smith filler ton ant urtis ndricks Stukes aaxwell, sylgen folials with the saxwell stukes axwell should be saxwell should be saxw
Total R NET YAF Avg. Pt Tacklet Gross \(^1\) Att./Cc Complet Had Int PUNTS/ PENALTI FUMBLE TOUCHD Rushin Passin Defens SCORE COLTS OPPON	er Gaminer Gam	ISSING INCOME IN	1 43 48 A8	80 90 TT. 27	1 2 19 3 429 57/ 62 2	06.4 417 2987 13.4 /156 3143 /225 52.4 27 /45.3 3/12 34 16 17 0/1 4 76 54	100.0 399 3249 232.1 33/250 33/250 59.0 159/271 59.0 159/38.4 74/848 18/10 32 8 20 4/0 TOTAL 279 268	Perkins Unitas Mackey Conjar Hinton COLTS OPPONEN RECEIVINI Richardson Matte Mackey Perkins Orr Hinton Hill Dunn Pearson Havrilak COLTS OPPONEN PCT. 54.4	TS TS	3 11 2 1 1 1 417 3399 NO. 43 43 34 28 25 13 11 9 9 5 4 1 2225 271	36 23 3 0 -3 1490 1400 YDS. 646 513 443 391 474 269 65 30 64 53143 3499	12.0 2.1 1.5 0.0 -3.0 3.6 3.5 AVG. 15.0 11.9 13.3 20.7 4.0 22.1 7.2 6.0 16.0 12.9 TD 12	18 13 7 0 -3 29 46 LG 39 49 52 2 47 47 46 12 51 18 10 37 5 52 83t TD 3	0 0 0 0 0 0 0 166 8 TD 3 2 2 2 3 3 2 2 1 1 0 0 3 3 1 1 0 0 0 17 20 7%	LT LG C RG RT TE WR OB RB RB	Jimmy On Bob Vogel Glenn Ress Bill Curry Dan Sulliv Sam Ball John Mac Willie Rici John Unit Tom Mat Jerry Hill, Terry Cole	ran key hardson ass	LG 52t	LDE LDT RDT RDE LLB MLB RLB LCB RCB LS RS	Bubba Billy Ra Fred N Roy Hil Bob Gri Mike C Ted He C Ted He Tom M Lenny I Jerry L R R C KED I	Smith ay Smith filler f
Total R NET YAF Avg. Pt Tacklet Gross 's Att./Cc Comple Had Int PENNTI/ PENALTI FUMBLE TOUCHD Rushin Defens SCORE COLTS OPPON PASSIN Unitas Morrall	er Gaminer Gam	ISSING INCOME IN	1 43 48 A8	80 90 TT. 27 99	1 2 19 3 429 57/ 62 2	06.4 417 2987 13.4 /156 3143 /225 52.4 27 /45.3 3/12 34 16 17 0/1 4 76 54	100.0 399 3249 232.1 33/250 33/250 59.0 15 69/38.4 74/848 18/10 32 8 20 4/0 TOTAL 279 268	Perkins Unitas Mackey Conjar Hinton COLTS OPPONEN RECEIVIN Matke Mackey Perkins Orr Hinton Hill Cole Dunn Pearson Havrilak COLTS OPPONEN PCT. 54.4 46.5	TS TS	3 11 2 1 1 1 1 417 3399 NO. 43 43 34 28 25 13 11 9 9 5 4 1 1 225 271 VVG,/A	36 23 3 0 -3 1490 1400 YDS. 646 513 443 391 474 269 65 30 64 53143 3499	12.0 2.1 1.5 0.0 -3.0 3.6 3.5 15.0 11.9 13.3 14.0 19.0 20.7 7.2 6.0 16.0 5.0 14.0 12.9	18 13 7 7 0 3 29 46 LG 39 9 52 47 47 46 12 2 83t TDU 3.5 5.	0 0 0 0 0 0 166 8 8 TD 3 2 2 2 3 3 2 2 1 1 0 0 3 3 1 0 0 0 17 20 77 77	LT LG C RG RT TE WR QB RB RB	Jimmy On Bob Vogel Glenn Ress Bill Curry Dan Sulliv Sam Ball John Mace Willie Rici John Unit Tom Mat Tom Yoll Terry Cole	ran key hardson ass	LG 52t 42t	LDE LDT RDT RDE LLB MLB RCB RCB RCB SAC 12 7	Bubba Billy Ra Fred N Roy Hil Bob Gr. McCarlie Tom M Lenny L Jerry L Rick V	Smith ay Smith filler f
Total R NET YAE Avg. Pt Tacklet Gross's Att./Cc Comple Had Ini PUNTS/ PENALTI FUMBLE TOUCHD Defens SCORE COLTS OPPON	er Gaminer Gam	ISSING INCOME IN	1 43 48 AA 3	80 90 TT. 27 99 3	1 2 19 3 429 57/ 62 2	06.4 417 2987 13.4 /156 3143 /225 52.4 27 /45.3 3/561 17 0/1 4 76 54	100.0 399 3249 232.1 33/250 3499 459/271 59.0 15 69/38.4 74/848 18/10 32 8 20 4/0 TOTAL 279 268	Perkins Unitas Mackey Conjar Hinton COLTS OPPONEN RECEIVIN Richardson Matte Mackey Perkins Orr Hinton Hill Cole Dunn Pearson Havrilak COLTS OPPONEN PCT. 54.4 46.5 33.3	TS TS	3 11 2 1 1 1 417 4399 NO. 43 43 43 28 225 13 11 9 9 5 4 1 1 2225 271	36 23 3 0 -3 1490 1400 YDS. 646 513 443 391 474 269 65 30 64 53143 3499	12.0 2.1 1.5 0.0 -3.0 3.6 3.5 15.0 19.0 20.7 4.0 20.7 4.0 16.0 5.0 14.0 12.9 TD 12.9	18 13 7 7 0 3 29 46 LG 39 49 52 47 47 46 12 51 18 10 37 5 52 83t TDD 3 3 . 5 . 0 . 0 .	0 0 0 0 0 0 16 8 8 TD 3 2 2 2 3 3 2 2 1 1 0 0 3 1 1 0 0 0 0 17 20 20	LT LG C RG RT TE WR OB RB RB RB	Jimmy On Bob Vogel Glenn Res Bill Curry Dan Sulliv Sam Ball John Mac Willie Rici John Mat Jerry Hill, Terry Cole	ran key hardson ass	LG 52t 42t 46t	LDE LDT RDT RDE LLB MLB RCB RCB RCB SACC 7	Bubba Billy Ra Fred N Roy Hil Bob Gr Tied He Charlie Lenny L Jerry L Rick V	Smith ay Smith filler f
Total R NET YAF Avg. Pt Tacklet Gross 's Att./Cc Comple Had Int PENNTI/ PENALTI FUMBLE TOUCHD Rushin Defens SCORE COLTS OPPON PASSIN Unitas Morrall	er Gami Nushes RDS PA: Er Gami d/Yards ompletic tetroe Ptc AVERAL JES/YAF 19 9 9 9 9 9 9 1 1 1 1 1 1 1 1 1 1 1	ISSING INCOME IN	1 43 48 A3 3	80 90 TT. 27 99	1 2 19 3 429 57/ 62 2	06.4 417 2987 13.4 /156 3143 /225 52.4 27 /45.3 3/12 34 16 17 0/1 4 76 54	100.0 399 3249 232.1 33/250 33/250 59.0 15 69/38.4 74/848 18/10 32 8 20 4/0 TOTAL 279 268	Perkins Unitas Mackey Conjar Hinton COLTS OPPONEN RECEIVIN Matke Mackey Perkins Orr Hinton Hill Cole Dunn Pearson Havrilak COLTS OPPONEN PCT. 54.4 46.5	TS TS	3 11 2 1 1 1 1 417 3399 NO. 43 43 34 28 25 13 11 9 9 5 4 1 1 225 271 VVG,/A	36 23 3 0 -3 1490 1400 YDS. 646 513 443 391 474 269 65 30 64 53143 3499	12.0 2.1 1.5 0.0 -3.0 3.6 3.5 15.0 11.9 13.3 14.0 19.0 20.7 7.2 6.0 16.0 5.0 14.0 12.9	18 13 7 7 0 3 29 46 LG 39 9 52 47 47 46 12 2 83t TDU 3.5 5.	0 0 0 0 0 0 0 166 88 TD 3 2 2 2 3 3 2 2 1 1 0 0 0 0 17 20 77 1 1 1 1 1 1 1 1 1 1 1 1 1 1 1 1 1 1	LT LG C RG RT TE WR QB RB RB	Jimmy On Bob Vogel Glenn Ress Bill Curry Dan Sulliv Sam Ball John Mac Willie Ric John Unit Tom Mat Terry Cole	ran key hardson ass	LG 52t 42t	LDE LDT RDT RDE RDE LLB MLB RCB RCB LS RS	Bubba Billy Ra Fred N Roy Hil Bob Gr. McCarlie Tom M Lenny L Jerry L Rick V	Smith ay Smith filler f



WORLD CHAMPIONS

RECORD: 11-2-1 COACH: DON MCCAFFERTY FIRST – AFC EASTERN DIVISION

HOME: 5-1-1 AWAY: 6-1

DIV: 6-1-1 CONF: 8-2-1 NCONF: 3-0

PRESEASON (4-2) ATTENDANCE	Logan 2 Hill 2	12 12 12 6 6 6 6	Logan 6 92 15.3 33 Curtis, M. 5 50 10.0 18 Volk 4 61 15.3 31 Stukes 3 52 17.3 47 Duncan 2 56 28.0 30 30 Grant 2 39 19.5 27 Hendricks 1 31 31.0 31 May 1 18 18.0 18 18 18.0 18
REGULAR SEASON (11-2-1)	COLTS 9 23 6 3 OPPONENTS 6 16 3 2	6-38 19-34 0 321 5-25 19-35 1 234	Maxwell 0 9 0.0 9 0 0 0 0 0 0 0 0 0 0 0 0 0 0 0
10/4 W 14-6 @ Boston 38,235 10/11 W 24-20 @ Houston 48,050 10/18 W 29-22 @ New York Jets 63,301 10/25 W 27-3 BOSTON 60,240	O'Brien 3-4 6-9 4- COLTS 3-4 6-9 4- OPP. 4-4 8-9 2-	9 6-10 0-2 19-34 9 6-10 0-2 19-34 5 5-17 0-2 19-37	Lee 63 2819 44.7 62 COLTS 63 2819 44.7 62
11/1 W 35-0 MIAMI 60,240 11/9 W 13-10 Green Bay @ Milw. 48,063 11/15 T 17-17 BUFFALO 60,240 11/22 L 17-34 @ Miami 67,699 11/29 W 21-20 CHICAGO 60,240 12/13 W 20-14 @ Buffalo 34,346 12/19 W 35-20 NEW YORK JETS 60,240 12/12 W 17-0 CINCINNATI 51,127	(28,18,28,34) (12,48) (28,37,18) (38,23,42) (32,38) (25) OPP: (46) (28,17,48) (44,13 (48,42,40,27,9) (41,46) (49) (20,39,31) (36,52) (28,45,50,27,43) (38)	44) (30,42,29) 44) (45,53,44,47,51) 23,47,25) (38,42) (15,46,47) (43,46)) (25,29)	PUNT RETURNS NO. FC YDS. AVG. LG TI Gardin 28 20 330 11.8 80t Volk 3 4 15 5.0 6 t Curtis, T. 3 1 2 0.7 2 Logan 2 0 4 2.0 4 Havrilak 0 1 0 0.0 0 Havrilak 0 1 0 0.0 0 COLTS 36 26 351 9.8 80t
1/3 W 27-17 OAKLAND 56,368 1/17 W 16-13 Dallas (at Miami) 79,204	Bulaich 139 426 Nowatzke 73 248	3.1 15 3 3.4 14 1	KICKOFF RETURNS NO. YDS. AVG. LG TI
TOTAL FIRST DOWNS 242 214 Rushing 70 79 Passing 148 120 Penalty 24 15 TOTAL NET YARDS 4134 3845 Avg. Per Game 295.3 274.6 Total Plays 860 883 Avg. Per Play 4.8 4.4 NET VARDS RUSHING 1336 1439 Avg. Per Game 95.4 102.8 Total Rushes 411 330	Havilak	2.9 26 0 3.2 15 2 11.6 21 2 3.6 16 0 3.6 16 0 3.0 5 0 3.0 4 0 3.0 3 0 3.0 3 9 3.7 45 6	Gardin 11 265 24.1 33 Nowatzke 7 93 13.3 21 Havrilak 2 36 18.0 20 Maitland 1 28 28.0 28 Grant 1 21 21.0 21 Jefferson 1 11 11.0 11 Newsome 1 0 0.0 0 Stukes 1 0 0.0 0 Stukes 1 1 0 0.0 0 Stukes 1 1 0 5 25.8 99t
The Property of Property The Property of Property			
COLTS 60 110 63 88 321	COLTS 219 3087	14.1 55 23	RB Jerry Hill, RS Rick Volk
O'Brien 36-38 19-34 33 Jefferson 7 42 Hinton 2 5 42 Mitchell 4 24 Mackey 3 18 Bulaich 3 18			
Unitas 321 166 2213 Morrall 93 51 792 Havrilak 2 2 8 COLTS 416 219 3087	51.7 6.89 54.8 8.52 100.0 41.00 52.6 7.28	14 4.4 9 9.7 0 0.0	18 5.6 55 19/158 65.1 4 4.3 44 14/131 97.6 0 0.0 54 0/0 118.0



1971

RECORD: 10-4 COACH: DON MCCAFFERTY SECOND – AFC EASTERN DIVISION

HOME: 5-2 AWAY: 5-2 DIV: 6-2 CONF: 8-3 NCONF: 2-1

			ESEASO				SCORING	TDR TDP	TDRT	PAT	FG S	TP	INTERCEPTION	IS NO.	YDS.	AVG.	LG	TD
DATE		SULTS	OPPOI			NDANCE	O'Brien			35-36	20-29	95	Stukes	8	95	11.9	40	0
7/30		24-17	vs. Col			52,289	Bulaich	8 2				60	Hendricks	5	70	14.0	40	0
8/7	L	3-10	KANSA		(16,771	Matte	8				48	Volk	4	36	9.0	21	0
8/14	W	21-13	CHICAG			17,593	Nottingham	n 5	1			36	Logan	4	28	7.0	23	0
8/22	L W	20-23 20-14	@ Detr		_	91,745	Perkins	4				24	Curtis	3	44	14.7	31	0
8/28 9/3	VV I	14-27	@ Was		III	46,045 22,291	Hinton	2				12	Newsome	2	19	9.5	19t	1
9/11	Ĺ	3-24	@ Oak			50,212	McCauley	2				12	May	1	46	46.0	46	0
3/11	L	J-24	⊚ Ouk	unu		30,212	Richardson	2				12	Nowatzke	1	29	29.0	29	0
		RECIII	AR SEA	SUN (10_4\		Hendricks		1			6	COLTS	28	367	13.1	46	1
DATE	RF	SULTS	OPPO			NDANCE	Newsome		1			6	OPPONENTS	21	220	10.5	60t	1
9/19	W	22-0	NEW Y			56.458	TEAM				1							-
9/26	ï	13-14	CLEVEL		LIO	56.837	COLTS	23 10	3	35-36	20-29 1		PUNTING	NO.	YDS.	AVG.	LG	BLK.
10/3	W	23-3	@ Nev		ind	61.232	OPPONENT		1	17-18	5-18 (Lee	62	2542	41.0	76	0
10/3	W	43-0	@ Buff		IIIu	46.206	011011211		•				COLTS	62	2542	41.0	76	0
10/10	W	31-7	@ Nev		Ciante	62,860	FGS	1-19 20-	29 30-3	9 40-4	9 50+	TOT.	OPPONENTS	88	3422	38.9	61	0
10/17	L	3-10	@ Min			49.784	O'Brien	4-4 7-	8 3-	4 5-11	1-2	20-29						
10/23	W	34-21	PITTSB			60,238	COLTS	4-4 7-	8 3-	4 5-11	1-2	20-29	PUNT RETURN	S NO.	FC YD	S. AV	G. LG	TD
11/8	W	24-17			S RAMS	57.722	OPP.	1-1 2-				5-18	Volk	22	20 1	18 5	.4 18	0
11/14	W	14-13	@ Nev			63,947							Dunlap	8	2 1	12 14	.0 57	0
11/21	L	14-13	@ Mia		Jerz	75.312		38,21,21) (2					Curtis	7	10	15 2	.1 10	0
11/28	W	37-14	@ Oak			54.689		27) (45, 40) (Kern	3	1 '	19 6	.3 7	0
	W	24-0	BUFFAI			58.476		11,28,45) (4					Gardin	2	0 7	75 37	.5 65	0
12/5 12/11	W	14-3	MIAMI	.0) (44,35) (34				,45)	Logan	1	0	2 12	.0 12	
				NICI AN	up.	60,238	(22) (54, 20) ((22,58)	(31, 17) (4	47)		Duncan	0	1		.0 0	
12/19	L	17-21	NEW E			57,942							COLTS	43	34 3		.2 65	
12/26	W	20-3	@ Cle		1	74,082	RUSHING	NO.		AVG.	LG	TD	OPPONENTS	40	14 2		.7 16	
1/2	L	0-21	@ Mia	mı		78,629	Bulaich	152	741	4.9	67t	8						٠
TEAM	CTAT	TICTICC			COLTS	OPP	Matte	173	607	3.5	26	8	KICKOFF					
			,		242		Nottingham		388	4.1	36	5	RETURNS	NO.	YDS.	AVG	LG	TD
		DOWNS)			166	McCauley	58	246	4.2	19	2	Pittman	14	330	23.6	37	0
Rushii					123	60	Hinton	4	56	14.0	30	0	McCaulev	8	194	24.5	29	0
Passir					104	95	Perkins	5	35	7.0	18	0	Duncan	3	102	34.0	54	0
Penalt	,				15	11	Richardson	2	27	13.5	24	0	Dunlap	1	28	28.0	28	0
TOTAL I					4071	2852	Mackey	3	18	6.0	9	0	Logan	1	16	16.0	16	0
Avg. F					290.8	203.7	Morrall	6	13	6.5	16	0	Stukes	1	8	8.0	8	0
Total I					883	746	Mitchell	2	9	4.5	13	0	Nowatzke	1	1	1.0	1	0
Avg. F					4.6	3.8	Unitas	9	5	0.6	3	0	Curtis	1	0	0.0	0	0
		RUSHIN	ì		2149	1113	Pittman	2	3	1.5	3	0						
Avg. F	Per G	ame			153.5	79.5	Nowatzke	1	1	1.5	1	0	Matte	1	0	0.0	0	0
Total I					512	352	COLTS	512	2149	4.2	67t	23	Mitchell, T.	1	0	0.0	0	0
NET YA	RDS	PASSING	i		1922	1739	OPPONEN		1113	3.2	27	8	COLTS	32	679	21.2	54	0
Avg. F	Per G	ame			137.3	124.2							OPPONENTS	62	1345	21.7	57	0
Tackle	ed/Ya	rds Lost			27/230	33/288	RECEIVING	G NO.	YDS.	AVG.	LG	TD						
Gross	Yard	S			2152	2027	Mitchell	33	402	12.2	35	0	(JSUAI	L STAR	TERS		
Att./C	Compl	letions			344/176	361/185	Matte	29	239	8.3	34	0	PRO	BOWL	ERS IN	BOLDE	ACE	
Comp	letior	ı Pct.			51.2	51.2	Hinton	25	436	17.4	33	2	OFFENS			DEFE		
Had Ir	nterce	epted			21	28	Bulaich	25	229	9.2	30	2			LDE			
PUNTS/					62/41.0	88/38.9	Perkins	24	424	17.7	64	4	WR Eddie Hi		LDE		a Smith	
					57/529	67/687	Nottingham		88	5.9	35	0	LT Bob Vo		LDT		lewsom	е
PENALI					26/11	22/13	Mackey	11	143	13.0	28	0	LG Glenn R		RDT	Fred N		
PENALT	FC/R				36	18	Richardson	10	173	17.3	49	2	C Bill Cu		RDE	Roy H		
FUMBL		/N/C			23	8		3	6	2.0	49	0	RG John W		LLB	Ray N		
FUMBLI TOUCH	DOW	'NS				U	McCauley	3 1	12	12.0	12	0	RT Dan Sul		MLB		Curtis	
FUMBLI TOUCHI Rushii	DOW ng	'NS				a			- 17	12.0	١Z		TE Tom Mit	chell	RLB	Ted H	endricl	25
FUMBLI TOUCHI Rushii Passir	DOW ng ng				10	9	Havrilak			400								10
FUMBLI TOUCHI Rushii	DOW ng ng					9 1/0	COLTS	176	2152	12.2	64	10	WR Ray Perl		LCB		e Stukes	
FUMBLI TOUCHI Rushii Passir Defen	DOW ng ng nse/K	icking	2 1	2	10 2/1	1/0		176		12.2 11.0	64 88t	10 9	QB Earl Mo	ins	RCB			
FUMBLI TOUCHI Rushin Passir Defen	DOW ng ng nse/K			2	10 2/1 3 4	1/0 TOTAL	COLTS	176	2152					ins rall		Charli Jim D		
FUMBLI TOUCHI Rushii Passir Defen	DOW ng ng nse/K	icking PERIOD	S 1 62 17	17	10 2/1	1/0	COLTS	176	2152				QB Earl Mo	ins rall tte	RCB	Charli Jim D	uncan Logan	
FUMBLI TOUCHI Rushin Passir Defen SCORE COLTS	DOW ng ng nse/K BY	icking PERIOD	62 17	17	10 2/1 3 4 78 78	1/0 TOTAL 313 140	COLTS OPPONEN	176	2152 2027			9	QB Earl Mo RB Tom Ma	ins rall tte ulaich	RCB LS	Charli Jim D Jerry Rick	uncan Logan	
FUMBLI TOUCHI Rushin Passir Defen SCORE COLTS OPPON	DOW ng ng nse/K BY	icking PERIOD	62 17 A	17 1 45 2	10 2/1 3 4 78 78 27 51	1/0 TOTAL 313 140 P. YDS.	COLTS OPPONEN PCT.	176 TS 185	2152 2027 ATT.	11.0	88t	9 %	QB Earl Mo RB Tom Ma RB Norm E	rins rall tte ulaich	RCB LS RS	Charli Jim D Jerry Rick	uncan Logan Volk ED RAT	
FUMBLI TOUCHI Rushin Passir Defen SCORE COLTS OPPOM	DOW ng ng nse/K BY NENT	icking PERIOD	62 17 A	17 1 45 2	10 2/1 3 4 78 78 27 51	1/0 TOTAL 313 140 P. YDS. 942	PCT. 52.3	176 TS 185	2152 2027 ATT.	11.0 TD	88t	9	QB Earl Mo RB Tom Ma RB Norm E	rins rall tte ulaich %	RCB LS RS	Charli Jim D Jerry Rick	uncan Logan Volk ED RAT	ING
FUMBLI TOUCHI Rushin Passir Defen SCORE COLTS OPPON PASSII Unitas	DOW ng ng nse/K BY NENT	icking PERIOD	62 17 A	17 1 45 2 TT.	10 2/1 3 4 78 78 78 27 51 COM 92	1/0 TOTAL 313 140 P. YDS. 942 1210	COLTS OPPONEN PCT. 52.3 50.3	176 TS 185 AVG./4	2152 2027 ATT. 5	11.0 TD 3	88t TD ⁹	9	QB Earl Mo RB Tom Ma RB Norm E	rall tte ulaich %	RCB LS RS	Charli Jim D Jerry Rick SACKI 15/12	Logan Volk ED RAT	ING 2.3
FUMBLI TOUCHI Rushin Passir Defen SCORE COLTS OPPOM PASSII Unitas Morrall	DOW ng ng nse/K BY NENT	icking PERIOD	62 17 Ai	17 : 45 : TT. 76	10 2/1 3 4 78 78 27 51 COM 92 84	1/0 TOTAL 313 140 P. YDS. 942 1210	PCT. 52.3 50.3 0.0	176 TS 185 AVG./i 5.3 7.1	2152 2027 ATT. 5 9	11.0 TD 3 7	TD ⁴ 1.7 4.2	9	QB Earl Mo RB Tom Ma RB Norm E	rrall tte ulaich % 1 2	RCB LS RS LG 35t 64t	Charli Jim D Jerry Rick 1 SACKI 15/12 11/8	Logan Volk ED RAT 9 5 9 5 2 3	ING 2.3 8.2
FUMBLI TOUCHI Rushin Passir Defen SCORE COLTS OPPON PASSII Unitas Morrall Matte	DOW ng ng nse/K BY NENT	icking PERIOD: I'S	62 17 A' 1	17 : 45 : 2 17. : 76 : 37 : 1	10 2/1 3 4 78 78 78 78 27 51 COM 92 84 0	1/0 TOTAL 313 140 P. YDS. 942 1210 0 2152	PCT. 52.3 50.3 0.0 51.2	176 185 AVG./A 5.3 7.1 0.0	2152 2027 ATT. 5 9 0	11.0 TD 3 7 0	TD ⁴ 1.7 4.2 0.0	9	OB Earl Mo RB Tom Ma RB Norm E INT. INT 9 5. 12 7. 0 0.	rall tte ulaich % 1 2	RCB LS RS LG 35t 64t 0	Charli Jim D Jerry Rick ' SACKI 15/12 11/8 1/1:	uncan Logan Volk ED RAT 9 5 9 5 2 3 0 5	ING 2.3 8.2 9.6



1972

RECORD: 5-9 COACH: DON MCCAFFERTY (5), JOHN SANDUSKY (9)

THIRD - AFC EASTERN DIVISION

HOME: 2-5 AWAY: 3-4 DIV: 4-4 CONF: 5-6 NCONF: 0-3

	PF	RESEASO	N (3-3)	
DATE	RESULTS	OPPON	VENT	ATTE	NDANCE
8/4	L 3-33	@ Was		n	42,864
8/14	L 0-16	@ Oakl			53,627
8/21	W 23-17	@ Kans		/	76,882
8/26	W 16-13	@ Pitts	burgh		37,221
9/1	L 17-24	@ Detr	oit		40,238
9/10	W 20-13	@ Den	ver .		49,605
	REGU	LAR SEA	SON (
DATE	RESULTS	OPPON		ATTE	NDANCE
9/17	L 3-10	ST. LOL			53,652
9/24	L 34-44	NEW Y		FIS	56,626
10/1	W 17-0	@ Buff			46,206
10/8	L 20-23	SAN DI			55,459
10/15	L 0-21	DALLAS			58,992
10/22	L 20-24	@ New		Jets	62,948
10/29	L 0-23	MIAMI			60,000
11/6	W 24-17	@ Nev			60,999
11/12	L 21-24	@ San		CO	61,214
11/19	W 20-19	@ Cinc			49,512
11/26	W 31-0	NEW E	NGLAN	ID .	54,907
12/3	W 35-7	BUFFAL	.0		55,390
12/10	L 10-24	@ Kans	sas City	/	44,175
12/16	L 0-16	@ Mia	mi .		80,010
	STATISTICS			COLTS	0PP
TOTAL	FIRST DOWN	IS		251	233
Rushi				97	111
Passii				124	109
Penal				30	13
	NET YARDS			4187	4312
	Per Game			299.1	308.0
Total				868	853
	Per Play			4.8	5.1
	RDS RUSHIN	IG		1894	1989
	Per Game			135.3	142.1
	Rushes			462	515
	RDS PASSIN	G		2293	2323
	Per Game			163.8	165.9
	ed/Yards Lost			25/210	25/232
	Yards			2503	2555
	Completions		3	381/203	313/178
	letion Pct.			53.3	56.9
	ntercepted			12	23
	/AVERAGE			57/42.1	71/39.0
	TES/YARDS	_		58/605	84/826
	ES/BALL LOS	T		37/22	22/13
	DOWNS			28	30
Rushi				10	15
Passii				15	15
Defer	ise/Kicking			2/1	0/0
SCORE	BY PERIOD	S 1 48		3 4 58 59	TOTAL 235
OPPO	NENTS	57	70 4	78	252

SCORING O'Brien Havrilak McCauley Mitchell, T. Nottingham Mitchell, L.	TDR 2 2 3 1	TDP - 2 4 2 4 1	TDRT 1	PAT 24-24	FG 13-31	S TP 75 36 30 24 18 12	Stuk Volk Curti Loga May	s n	NO. 5 4 4 4 2 2	YDS 23 86 74 47 43	21.5 18.5 11.6 21.5	5	LG 11 23 33 20 37	TD 0 0 1 0 0 0 0
Matte Bulaich Munsey Curtis Hinton	1	1	1			6 6 6	Hept COL OPP	ourn	1 23 12	31 14 331 169	14.0 14. 4) 4 :	31 14 37 38	0 0 1 0
Domres Schlapak COLTS OPPONENTS		15 15	3	27-30	0-8 13-39 15-24	6 4 0 235 0 252	Lee COL	ITING TS ONENTS	NO. 57 57 71	2400 2400 2766	42. 42.	1	LG E 60 60 61	BLK. 1 1 1
FGS 1 O'Brien Shlapak COLTS OPP.	2-3 0-0 2-3 1-1	6-8 0-0 6-8 4-4	-39 3-6 0-0 3-6 3-4	0-5 2-17	0-3 0-3	13-31 0-8 13-39 15-24	PUN Laird Volk Loga COL	n	NO. 34 5 4	FC 1 11 7 1	/DS. 303 25 20 348	8.9 5.0 5.0 8.1	LG 42 8 7	TD 0 0 0 0 0
	2,20) ((31 ,33	48,48) , 26) (4)	(22 ,41, 0 ,44) ()	33, 28 ,4 (22) (20	4) (41) ()		OPP	ONENTS (OFF URNS	29 NO.	12 YDS	204	7.0	27 _G	0 TD
OPP.: (4 (2	5,48,4 1) (48,	6) () 43, 14) (36) (4	(42) (51	,40,27	(57,39, (51) (31		Laird McC Nott Bula	auley ingham ich	29 13 2 1	843 377 38 62	29.1 29.1 19.1 62.1	1 0 9 0	73 13t 19 62	0 1 0 0
RUSHING		NO.	YDS.	AVG.	LG	TD		dricks	1	1	0.0)	0	0
McCauley Nottingham		178 123	675 466	3.8	36 25	2	COL	ONENTS	47 50	1321 1091			13t 49	1 0
Mitchell, L. Matte		45 33	215 137	4.8 4.2	14 18	1								
Domres		30	137	4.6	15	1		-			RTE		_	
Bulaich Havrilak		27 12	109 72	4.0 6.0	18 32	1 2		PRO BO	UWLE	:KS II	I ROL	DFAC	_	
Doughty		2	33	16.5	17	0	WR	Jim O'Brie	n		LDE	Billy N		ome
Unitas Nowatzke		3	15 11	5.0 3.7	8	0	LT	Bob Vogel			LDT	Fred N		
O'Brien		3	9	3.0	7	0	LG C	Glenn Ress Bill Curry	sler		RDT RDF	Jim B Rov H		
Mildren		3	8 7	2.7	5 7	0	RG	Dan Sulliva			LLB	Ted H	lendr	
Mitchell, T. COLTS		4 62	1894	4.1	36	10	RT TF	Dennis Ne Tom Mitch			MLB RLB	Mike Ray N		;
OPPONENT	S	515	1989	3.9	32	15	WR	Sam Havril	ak		LCB	Charli	e Stul	
RECEIVING Mitchell, T. Havrilak McCauley Nottingham Mitchell, L. Matte O'Brien Hinton Bulaich Speyrer Doughty Mosier COLTS OPPONENT	,	NO. 40 33 30 25 18 14 11 11 9 8 3 1 203	YDS. 494 571 256 191 147 182 263 146 55 114 31 53 2503 2555	3.9 AVG. 12.4 17.3 8.5 7.6 8.2 13.0 23.9 13.3 6.1 14.3 10.3 53.0 12.3 14.3	32 34 62 34 27 26 43 43 63 10 21 19 53 63 83	TD 4 4 2 0 1 1 1 2 1 0 0 0 0 15 15 15	WR QB RB RB	Sam Havril Marty Dorn Don McCa Don Nottin	res uley		LCB RCB LS RS KR	Charli Lonnie Jerry Rick V Bruc e	e Hepl Logan Olk	burn

Volk Curtis Logan May Hendricks Laird Hepburn COLTS OPPONENTS	4 4 4 2 2 1 1 23 12	86 74 47 43 13 31 14 331 169	21.5 18.5 11.8 21.5 6.5 31.0 14.0 14.4 14.1	23 33 20 37 13 31 14 37 38	0 1 0 0 0 0 0 0
PUNTING Lee COLTS OPPONENTS	NO. 57 57 71	YDS. 2400 2400 2766	AVG. 42.1 42.1 39.0	LG 60 60 61	BLK. 1 1
PUNT RETURNS Laird Volk Logan COLTS OPPONENTS	NO. 34 5 4 43 29	7 1 19 3	DS. A 103 25 20 148		2 0 8 0 7 0 2 0
KICKOFF RETURNS Laird McCauley Nottingham Bulaich Mildren Hendricks COLTS OPPONENTS	NO. 29 13 2 1 1 1 47 50	YDS. 843 377 38 62 1 0 1321 1091	29.1 29.0 19.0 62.0 1.0 0.0 28.1 21.8	LG 73 93t 19 62 1 0 93t 49	TD 0 1 0 0 0 0 0

USUAL STARTERS PRO BOWLERS IN BOLDFACE

	OFFENSE		DEFENSE
WR	Jim O'Brien	LDE	Billy Newsome
LT	Bob Vogel	LDT	Fred Miller
LG	Glenn Ressler	RDT	Jim Bailey
C	Bill Curry	RDE	Roy Hilton
RG	Dan Sullivan	LLB	Ted Hendricks
RT	Dennis Nelson	MLB	Mike Curtis
TE	Tom Mitchell	RLB	Ray May
WR	Sam Havrilak	LCB	Charlie Stukes
QB	Marty Domres	RCB	Lonnie Hepburn
RB	Don McCauley	LS	Jerry Logan
RB	Don Nottingham	RS	Rick Volk
	-	KR	Bruce Laird

PASSING	ATT.	COMP.	YDS.	PCT.	AVG./ATT.	TD	TD%	INT.	INT%	LG	SACKED	RATING
Domres	222	115	1392	51.8	6.27	11	5.0	6	2.7	62	11/96	76.6
Unitas	157	88	1111	56.1	7.08	4	2.5	6	3.8	63	14/114	70.8
Havrilak	1	0	0	0.0	0.00	0	0.0	0	0.0	0	0/0	39.6
Mildren	1	0	0	0.0	0.00	0	0.0	0	0.0	0	0/0	39.6
COLTS	381	203	2503	53.3	6.57	15	3.9	12	3.2	63	25/210	73.9
OPPONENTS	313	178	2555	56.9	8.16	15	4.8	23	7.4	83	25/232	68.8



1973

RECORD: 4-10 COACH: HOWARD SCHNELLENBERGER FIFTH – AFC EASTERN DIVISION

HOME: 3-4 AWAY: 1-6

DIV: 2-6 CONF: 2-9 NCONF: 2-1

PRESEASON (2-4)	Speyrer	22-24 16-28 70 30 24 24 12 12 12 12 12 6 6 6 6 6 6 22-24 16-28 0 190 8-39 23-33 0 341	INTERCEPTIONS NO. White	YDS. AVG. LG TD 40 10.0 22 1 33 11.0 22 0 22 11.0 22 0 10 5.0 7 0 9 4.5 9 0 2 2.0 2 0 0 0.0 0 0 336 13.4 45t 4 4VDS. AVG. LG BLK. 2402 38.7 60 2 2402 38.7 60 2 1758 37.4 57 1 FC YDS. AVB. LG TD
10/28 L 21-34 OAKLAND 59,008 11/4 L 27-31 HOUSTON 52,707 11/11 L 0-44 @ Miami 60,332	Hunt 6-6 6-8 4- COLTS 6-6 6-8 4-	6 0-5 0-3 16-28	Volk 7 Kern 2 COLTS 24	7 45 6.4 13 0 0 12 6.0 9 0 13 129 5.4 13 0
11/18 L 14-22 @Washington 52,675 11/25 L 17-24 BUFFALO 52,250 12/2 L 17-20 @New York Jets 61,009 12/9 W 16-3 MIAMI 58,446 12/16 W 18-13 NEW ENGLAND 52,065 TEAM STATISTICS COLTS OPP	OPP. 9-10 3-4 8-1 Hunt: (46,33) (17) (27) (38.2	7,38) (19,22) 0,36) () (52) 16) (19,43) (16,32) 0,18) (52) (13,36,35) ,14,38)	OPPONENTS 28 KICKOFF RETURNS NO. Laird 24 Speyrer 17 Ginn 9 Olds 3	21 280 10.0 54 0 YDS. AVG. LG TD 547 22.8 51 0 496 29.1 1011 1 198 22.0 29 0 14 4.7 10 0
TOTAL FIRST DOWNS 218 243 Rushing 121 104 Passing 79 123	(35,18,37,42,29) (36, 2 (52,36)		Volk 2 White 1	16 8.0 16 0 17 17.0 17 0
Penalty 18 15 15 3rd Down M/A/Pct 82/203/40 67/175/38.3 17 TOTAL NET YARDS 3506 4488 Avg. Per Game 250.4 320.6 Total Plays 668 847 Avg. Per Play 4.0 5.3 NET YARDS RUSHING 2031 2089	RUSHING NO. YDS. Mitchell, L. 253 963 McCauley 144 514 Domres 32 126 Nottingham 28 118 Olds 26 100 Doughty 10 96	AVG. LG TD 3.8 36 2 3.6 24 2 3.9 14 2 4.2 20 1 3.9 17 2 9.6 30 0	Nottingham	17 17.0 17 0 13 13.0 13 0 13 13.0 13 0 12 12.0 12 0 1343 22.4 101t 1 950 22.6 60 0
Avg. Per Game 145.1 149.2 Total Rushes 536 491	Jones 18 58 Ginn 16 47	3.2 17 0 2.9 8 0		STARTERS
NET YARDS PASSING 1475 2399 Avg, Per Game 105.4 171.4 Tackled/Yards Lost 32/271 25/200 Gross Yards 1746 2599 Att./Completions 300/137 331/199 Completion Pct. 45.7 60.1 Had Intercepted 25 15 PUNTIS/AVERAGE 62/38.7 47/37.4 PENALTIES/YARDS 57/483 69/684	Mildren 2 14 Hawrilak 2 9 Nelson 0 3 Chester 1 1 1 Speyrer 1 1 -3 Lee 2 -16 2031 COLTS 536 2031 OPPONENTS 491 2089	7.0 10 0 4.5 8 0 0.0 3 0 1.0 1 0 1.0 1 0 -3.0 -3 0 -8.0 0 0 3.8 36 9 4.2 78 15	OFFENSE WR Cotton Speyrer LT Tom Drougas LG Glenn Ressler C Ken Mendenhall RG Elmer Collett RT Dennis Nelson TE Raymond Chester	RS IN BOLDFACE DEFENSE LDE Mike Barnes LDT Jim Bailey RDT Joe Ehrmann RDE Joe Schmiesing LLB Ted Hendricks MLB Mike Curtis RLB Stan White
FUMBLES/BALL LOST 18/13 35/22 TOUCHDOWNS 26 39 15 Passing 9 15 Passing 14 16 Defense/Kicking 1/2 6/2	RECEIVING NO. YDS. Doughty 25 587 Mitchell, T. 25 313 McCauley 25 186 Chester 18 181	AVG. LG TD 23.5 66 4 12.5 33 4 7.4 34 0 10.1 40 1	WR Glenn Doughty OB Marty Domres RB Lydell Mitchell RB Don McCauley	LCB Rex Kern RCB Nelson Munsey LS Jack Mildren RS Rick Volk
SCORE BY PERIODS 1 2 3 4 TOTAL COLTS 45 34 50 97 226 OPPONENTS 53 108 64 116 341	Speyrer 17 311 Mitchell L 17 113 Ginn 3 2 Nottingham 2 10 Olds 2 4 Smith 1 37 Havrilak 1 9 Andrews 1 1 1 COLTS 137 1746 OPPONENTS 199 2599	88.3 47 4 67 144 0 0.7 6 0 5.0 5 0 -2.0 1 0 37.0 37 0 9.0 9 0 1.0 1t 1 12.7 66 14 13.1 66 16		
PASSING ATT. COMP. VDS. Domres 191 93 1153 Jones 108 43 539 Speyrer 1 1 54 COLTS 300 137 1746 OPPONENTS 331 199 259	PCT. AVG./ATT. 48.7 6.04 39.8 4.99 100.0 54.00 45.7 5.82 60.1 7.85	TD TD% 9 4.7 4 3.7 1 100.0 14 4.7 16 4.8	INT. INT% 13 6.8 12 11.1 0 0.0 25 8.3 15 4.5	LG SACKED RATING 66t 18/145 55.2 51t 14/126 28.8 54t 0/0 158.3 66t 32/271 45.2 66t 25/200 82.1



1974

RECORD: 2-12 COACH: HOWARD SCHNELLENBERGER (3), JOE THOMAS (11)

FIFTH – AFC EASTERN DIVISION HOME: 0-7 AWAY: 2-5

DIV: 1-7 CONF: 1-10 NCONF: 1-2

									-				
DATE RESULTS		TENDANCE	SCORING TO		TDRT	PAT 22-22	FG S 12-20	TP 58	PUNTING Lee	NO .	2634	VG. Li	8 1
	DETROIT @ Cleveland	6,792 25.116	Mitchell 5 Jones 4					42 24	COLTS OPPONENTS	71 67		37.1 5 38.4 5	8 1 9 0
	CHICAGO	29,987	Olds 1					18	DULLE DETUD		50 VD		
	@ Atlanta @ Washington	39,668 29,704	Domres 2 Doughty	2				12 12	PUNT RETURN Berra	S NO .	FC YDS		LG TD 14 0
3/0 L 0-7	⊚ vvasiiiigtuii	23,704	Chester	1				6	Laird	11	0 3		10 0
	R SEASON (2-12)		McCauley	1				6	Speyrer	8	2 5		18 0
	OPPONENT AT @ Pittsburgh	TENDANCE 48,890	Orduna 1 Speyrer	1				6 6	Scott Rudnick	3	1 3		14 0 12 0
	GREEN BAY	48,890	COLTS 13		0	22-22	12-20 0		Volk	1	0 2		1 0
9/29 L 10-30	@ Philadelphia	64,205	OPPONENTS 20		4		17-27 0		Bertuca	1		0.0	0 0
	@ New England	59,502	FGS 1-1	9 20-2	ກ່າວກ່າ	9 40-49	9 50+ 1	ГОТ.	COLTS OPPONENTS	42 46	5 25 6 41		18 0 66 0
	BUFFALO @ New York Jets	42,089 51.745	Linhart 0-		2-1 -2			2-20	OFFUNENTS	40	0 41	3.0	00 U
10/27 L 7-17	@ Miami	65,868	COLTS 0-						KICKOFF				
	CINCINNATI	40,037	OPP. 1-	1 7-8	7-12	2 1-5	1-1 1	7-27	RETURNS	NO. 22		VG. L i 24.5 4	
	DENVER @ Atlanta	37,959 41.278	Linhart: () (37	, 23 ,47) (4	5) (31. 2	7) (42) (37) (37)		Speyrer Laird	19		24.5 4 26.3 5	
	NEW ENGLAND	38,971	() (21	26) (37 ,49	9) (48, 2 !	5) (52) (2	6,40,20)(26	5)	Berra	13	259	19.9 5	4 0
	@ Buffalo	75,325					9, 33 ,35) ()		Orduna	3		22.7 2	
	MIAMI NEW YORK JETS	43,553 38.168		2,33) (33, 1) (27) (30			(33,28)		Scott Mayo	3	61 23	20.3 2 11.5 1	6 0 4 0
12/10 L 30-40	INEW TURK JETS	30,100							Andrews	1	18		8 0
TEAM STATISTICS	COLTS	OPP	RUSHING	NO.	YDS.	AVG.	LG	TD	McCauley	1	17	17.0 1	
TOTAL FIRST DOWNS Rushing	244 110	237 120	Mitchell Olds	214 129	757 475	3.5	31 34	5 1	Rudnick Oldham	1	5 0		5 0 0 0
Passing	109	101	Jones	39	279	7.2	39	4	COLTS	66	1489		5 0
Penalty	25	16	Domres	22	145	6.6	21	2	OPPONENTS	45	903	20.1 3	8 0
3rd Down M/A/Pct		17/198/43.9	McCauley Doughty	30 7	90 51	3.0 7.3	15 17	0					
TOTAL NET YARDS Avg. Per Game	3843 274.5	4126 294.7	Scott	2	12	6.0	9	0	ι	ISUAI	STAR	TERS	
Total Plays	924	849	Andrews	5	6	1.2	4	0	PRO	BOWL	ERS IN B	OLDFACI	E
Avg. Per Play	4.2	4.9	Orduna COLTS	2 450	3 1818	1.5 4.0	2 39	1 13	OFFENS	Ε		DEFEN	ISE
NET YARDS RUSHING Avg. Per Game	1818 129.9	1961 140.1	OPPONENTS	516	1961	3.8	69	20	WR Roger Ca		LI		
Total Rushes	450	516							LT David Ta		L[Ri		
NET YARDS PASSING	2025	2165	RECEIVING Mitchell	NO. 72	YDS. 544	AVG. 7.6	LG 24	TD 2	C Ken Mei			DE John D	
Avg. Per Game Tackled/Yards Lost	144.6 49/399	154.6 21/183	Chester	37	461	12.5	45	1	RG Elmer Co		LI		
Gross Yards	2424	2348	Doughty	24	300	12.5	27	2	RT Dennis N TE Raymon			LB Mike I B Stan W	
Att./Completions	425/221	312/180	Carr Olds	21 21	405 153	19.3 7.3	57 18	0	WR Glenn D		L(
Completion Pct. Had Intercepted	52.0 24	57.7 10	Scott	18	317	17.6	45	0	QB Bert Jon		RI		Munsey
PUNTS/AVERAGE	71/37.1	67/38.4	McCauley	17	112	6.6	14	1	RB Lydell M RB Bill Olds	itchell	LS R:		
PENALTIES/YARDS	66/587	75/737	Speyrer	9	110	12.2	27	1	IID DIII Olus		110) IIIUN VU	ЛК
FUMBLES/BALL LOST	28/13 22	25/14 40	Smith Orduna	1	14 8	14.0 8.0	14 8	0					
TOUCHDOWNS Rushing	13	20	COLTS	221	2424	11.0	57	9					
Passing	9	16	OPPONENTS	180	2348	13.0	77	16					
Defense/Kicking	0/0	4/0	INTERCEPTION	S NO.	YDS.	AVG.	LG	TD					
SCORE BY PERIODS	1 2 3	4 TOTAL	Curtis	3	24	8.0	11	0					
COLTS	13 56 48 7	3 190	Volk	2	0	0.0	0	0					
OPPONENTS	51 142 62 7	4 329	White Laird	1	40 15	40.0 15.0	40 15	0					
			Dickel	1	5	5.0	5	0					
			Oldham	1	3	3.0	3	0					
			Nettles COLTS	1 10	0 87	0.0 8.7	0 40	0					
			OPPONENTS	24	384	16.0	40 55	3					
DACCINC	ATT. CO	MD VDO	DCT	AVC /A	TT	TD	TD0/		INT. INT	n/	10	CACVER	DATING
PASSING Jones		MP. YDS 43 1610		AVG./A 5.96	11.	TD 8	TD% 3.0		INT. INT 12 4.4		LG 57	36/328	62.4
Domres	153	77 803	3 50.3	5.25		0	0.0		12 7.5	}	44	13/71	33.2
McCauley COLTS	2 425 2 :	1 11 21 242 4		5.50 5.70		1 9	50.0 2.1		0 0.1 24 5. 1		11 57	0/0 49/399	106.3 52.7
OPPONENTS		80 2348		7.53		16	5.1		10 3.		77	21/183	85.3



1975

RECORD: 10-4 COACH: TED MARCHIBRODA

FIRST – AFC EASTERN DIVISION HOME: 5-2 AWAY: 5-2

DIV: 6-2 CONF: 8-3 NCONF: 2-1

					ע	IV: b-Z	L	UNF	∵ 8	5 I	NCU	INF:	: Z-	4					
			ON (2-4)		1	SCORING		TDP	TDRT	PAT	FG		TP	INTERCEPTIONS			AVG.	LG	TD
	SULTS		NENT	ATTE	NDANCE	Mitchell	11	4		F1 F0	10.10		90	White	8	135	16.9	32	1
3/9 W	23-20	@ De			35,269	Linhart	10			51-52	10-18		81 66	Wallace	4	126	31.5	42t 28	2
3/16 L 3/22 L	3-10 10-31	@ Atl	anta BURGH		43,097 32.081	McCauley Doughty	10	1					24	Mumphord Laird	4	58 46	14.5 15.3	28	0
3/30 L	3-27		w Orlean	ie.	60,643	Olds	2	2					24	Munsey	3	36	12.0	20 30t	1
3/8 W	26-21	@ Ho		15	30,505	Chester	4	3					18	Oldham	2	23	11.5	13	0
/12 L	10-24		HINGTON		30,110	Jones	3	J					18	Cheyunski	2	8	4.0	6	0
/12 _	10 24	**/ 101			00,110	Carr		2					12	McLeod	1	50	50.0	50	Ö
	REGUL	AR SE	ASON (1	0-4)		Johnson		2					12	Cook	1	8	8.0	8	0
ATE RE	SULTS		NENT		NDANCE	Wallace		_	2				12	Curtis	1	3	3.0	3	Ō
/21 W	35-7	@ Chi	icago		51,678	Cook			1				6	COLTS	29	493	17.0	50	4
/28 L	20-31	0AKL			41,023	Domres	1						6	OPPONENTS	8	111	13.9	38	0
0/5 L	13-24		s Angeles	Rams		Leaks	1						6						
0/12 L	31-38	BUFF/			45,791	Munsey			1				6	PUNTING	NO.	YDS.	AVG.	LG	BLK.
0/19 L	10-21		w Englan		51,417	White			1				6	Lee	86	3402	39.6	62	1
0/26 W 1/2 W	45-28		w York J	Jets	55,137	Kennedy		1					6	COLTS OPPONENTS	86 83	3402 3204	39.6 38.6	62 63	1
.,	21-7 42-35		LAND		37,285	Laird	20	10		E4 E2	10-18	1	2	UPPUNENTS	83	3204	38.0	03	3
1/9 W 1/16 W	42-35 52-19	@ But	YORK JE	те	77,320 54,006	COLTS OPPONENT	28	19 17	5 2	35-36	6-10		269	PUNT RETURNS	NΩ	FC Y	DS. AVG	i. L(G TD
1/23 W	33-17	@ Mi		10	61,986	OFFUNEIN	13 17	17	2	33-30	0-10	U 2	נטי	Stevens	36		396 11.		
/30 W	28-14		AS CITY		44.151	FGS	1-19	20-2	9 30-3	9 40-4	9 50+	. т	от.	Wallace	6	0	43 7.		
/7 W	21-0		w York G	Riants	49.863	Linhart	2-2	0-3						Johnson	Ō	4	0 0.		0 0
	10-7 OT	MIAN		2101110	60.548	COLTS	2-2	0-3						Oldham	0	3	0 0.	0 1	0 0
2/21 W		NEW	ENGLAN	D	50.801	OPP.	0-0	3-3	1-7	2 2-3	0-2	6-	-10	COLTS	42		139 10.		
/27 L	10-28	@ Pit	tsburgh		59,053									OPPONENTS	51	5 5	513 10.	1 4	6 0
			_			Linhart:) (39, 19										
EAM STAT			COL		OPP				() (29, 3 1					KICKOFF		VDO	****		
TAL FIRST	L DOMNS	S		66	242	OPP.:			4) (52) ()	() () (45	,36) (52	2,28)		RETURNS	NO . 31	YDS. 799	AVG. 25.8	LG	TD
lushing				31	101		() () (4	5,35) ()						Laird Stevens	31	799	23.7	65 31	0
assing				14	124	RUSHING		NO.	YDS.	AVG.	LG		TD	McCauley	4	86	21.5	29	0
Penalty Brd Down I	M/A/Dot	10	05/217/48	21	17 /199/42.2	Mitchell		289	1193	4.1	70		11	Johnson	7	134	19.1	30	0
TAL NET		10	75/217/46 44		4173	Jones		47	321	6.8	36		3	Kennedy	2	36	18.0	19	0
Avg. Per G			321		298.1	Olds		94	281	3.0	14		2	Pratt	4	64	16.0	22	Ö
Total Plays				128	905	McCauley		60	196	3.3	18	3	10	Wallace	1	0	0.0	0	Ō
Avg. Per Pl				4.8	4.6	Leaks		41	175	4.3	17	7	1	COLTS	52	1190	22.9	65	0
T YARDS		G	22		1821	Domres		4	46	11.5	20		1	OPPONENTS	70	1655	23.6	99t	1
Avg. Per G	ame		158	3.4	130.1	Doughty		1	5	5.0	5		0						
Total Rush				36	453	COLTS		536	2217	4.1	70		28	110	SHAI	CTAI	RTERS		
ET YARDS		3	22		2352	OPPONEN	ITS	453	1821	4.0	66	i	17						
Avg. Per G			162		168.0	DECEMBE	c	NO	VDC	AVC				PRO B	OWLE	RS IN	BOLDF/	(CE	
ackled/Ya			38/3		59/496	RECEIVIN	u	NO .	YDS.	AVG. 9.1	LG		TD	OFFENSE			DEF	ENSE	
Gross Yard			26		2848	Mitchell Doughty		39	544 666	9.1 17.1	35t 63		4	WR Roger Carr		LD		Cook	
Att./Compl			354/2		393/193	Chester		38	457	12.0	32		3	LT David Tayl		LD		e Barn	
Completion			55	9.6	49.1	Olds		30	194	6.5	281		2	LG Robert Pra		RE		Ehrma	
ład Interci INTS/AVEI			86/39	8	29 83/38.6	Carr		23	517	22.5	901		2	C Ken Mend		RE		n Dut	
NALTIES/			80/7		79/700	McCauley		14	93	6.6	32		1	RG Elmer Colle		LLI		MacL	
MBLES/B.		г	18/		29/12	Johnson		4	115	28.8	681		2	RT George K		MI		Cheyu	
)UCHDOW				52	36	Kennedy		2	15	7.5	12		1	TE Raymond (WR Glenn Dou				White	
Rushing	140			28	17	Leaks		1	5	5.0	5		0	WR Glenn Dou QB Bert Jones		LC RC		d Mun son Mu	
Passing				19	17	COLTS		211	2606	12.4	901		19	RB Lydell Mi		LS		son ivil se Lair	
Defense/K	icking			5/0	1/1	OPPONEN	ITS	193	2848	14.8	91		17	RB Bill Olds	CHELL	RS		ie Lain kie Wa	
	-				·									מוויט ווויט טווי		rid	Jack	.10 AAG	нисс
CORE BY	PERIOD	S 1	2 3 130 72		OT TOTAL 3 395														
PPONENT	rs	34	97 52		0 269														
ASSING			ATT.	COM		PCT.	I	AVG./A		TD		D%		INT. INT%		LG	SACKE		
ones		,	344	203		59.0		7.22		18		5.2		8 2.3		90t	38/325		89.1
omres			10 354	8		80.0 59.6		12.30 7.36		1 19		0.0		0 0.0 8 2.3		32t 90t	0/0		51.3 90.9
OLTS Opponent	re		354 393	211 193	2606 2848	59.6 49.1		7.36		19 17		5.4 1.3		8 2.3 29 7.4		90t 91t	38/325		90.9 56.9
FPUNENI	10)33	193	2648	49.1		1.25		17	-	+.3		29 1.4		HIL	59/496		30.9



1976

RECORD: 11-3 COACH: TED MARCHIBRODA FIRST – AFC EASTERN DIVISION

HOME: 6-1 AWAY: 5-2

DIV: 7-1 CONF: 11-1 NCONF: 0-2

		ווט	, ,-ı	OINI. I		ACCIAI.	0-2		
DATE RESULTS 7/31 W 21-0 8/6 W 20-3 8/14 L 14-25 8/20 L 20-26 8/28 L 7-21 9/2 L 9-24	@ Cleveland WASHINGTON @ Chicago NEW ORLEANS @ Atlanta @ Detroit AR SEASON (11-3	20,304 35,575 54,338 38,879 24,986 54,217 3) 3) 3TENDANCE 43,512 50,621	Linhart Carr McCauley Mitchell Leaks Doughty Chester Jones			FG S TP 109 66 66 48 42 30 18 12 6 6		5 105 3 26 2 40 2 7 1 22 1 10 1 1 15 211 10 146	AVG. LG TD 21.0 41 0 8.7 15 0 20.0 33 7 0 22.0 22 0 10.0 10 1 1.0 1 0 14.1 41 0 14.6 31t 1 TB IN20 LG BLK 3 21 56 0
9/26 L 27-30 10/3 W 42-17 10/10 W 28-14 10/17 W 31-13 10/24 W 20-0 11/1 W 38-14 11/7 W 37-21	@ Dallas TAMPA BAY MIAMI @ Buffalo @ New York Jets HOUSTON @ San Diego	60,020 42,827	Fernandes COLTS 2 OPPONENTS 1 FGS 1- Linhart 0- COLTS 0- OPP. 1-	1 16 2 19 20-29 3 -0 9-9 10 -0 9-9 10	49-51 20 27-29 19 0-39 40-49 1-11 1-7 1-11 1-7 5-6 2-6	i-20 0 246			3 21 56 0 7 7 60 0 DS. AVG. LG TE 315 7.9 44 0 0 0.0 0 0 0 0.0 0 0
1/14 L 14-21 1/22 W 17-16 1/28 W 33-16 2/4 L 17-24 2/12 W 58-20 2/19 L 14-40	NEW ENGLAND @ Miami NEW YORK JETS @ St. Louis BUFFALO PITTSBURGH	60,020 62,104 46,938 48,282 53,729 60,020	Linhart: (28,3 (24,3 (34,3 OPP.: (31,4	32) (45) (44,30, 35) (45,25) (41, 34,44,41,31,38 27,39) (26,51) (4) (41) (48,44)	24) (32,38) 39) (40) (27 (22) (24,22 37,18,32) (4	() (21)) 2,36) 10) () (32,44)	COLTS OPPONENTS KICKOFF RETURNS Stevens Laird	40 13 3	315 7.9 44 231 7.0 49 AVG. LG TI 23.7 83 20.4 25
TEAM STATISTICS TOTAL FIRST DOWNS Rushing Passing Penalty 3rd Down M/A/Pct OTAL NET YARDS Avg. Per Game Total Plays Avg. Per Play VET YARDS RUSHING Avg. Per Game	133 144 24 109/200/54.5 5236 374.0 956 5.5 G 2303 164.5	229 83 126 20 70/184/38.0 4187 299.1 866 4.8 1844 131.7	RUSHING Mitchell Leaks McCauley Lee Jones Troup Doughty Stevens Lee COLTS OPPONENTS	69 2: 41 2: 38 2 5 3 1	100 4.2 15 3.8 17 3.3 100 5.4 14 5.6 1-1 -0.2 17 2.3 18 3.0 19 -12.0 10 4.1	LG TD 43 5 42 7 16 9 69t 1 1 3 0 3 1 1 -12 0 69t 26	Kennedy Wallace Lee Pratt Scott McCauley Novak Huff COLTS OPPONENTS	4 64 3 61 3 24 1 21 1 20 1 17 1 12 1 0 52 1072 77 1716	20.4 25 16.0 23 20.3 23 8.0 14 21.0 21 20.0 20 17.0 17 12.0 12 0.0 0 20.6 83 22.3 47
Total Rushes LET YARDS PASSING Avg. Per Game Tackled/Yards Lost Gross Yards Att./Completions Completion Pct. Had Intercepted UNTS/AVERAGE LET PUNTING AVG. EVALUTIES/BALL LOST OUCHDOWNS Rushing Passing Defense/Kicking	209.5 30/288 3221 361/215 59.6 10 59/39.7 34.8 92/786	438 2343 167-4 56/461 2804 372/192 51.6 15 79/36.9 31.1 89/770 32/21 29 11 16 2/0	RECEIVING Mitchell Carr Doughty McCauley Chester Leaks Scott Kennedy Thompson Lee COLTS OPPONENTS	NO. YD 60 5 43 11 40 6 34 3 24 4 8 3	S. AVG. 55 9.3 12 25.9 28 15.7 17 10.2 67 19.5 13 5.4 135 11.7 142 32.0 141 11.0 15.0 15.0	LG TD 40t 3 79t 11 41 5 44 2 40 3 10 0 18 0 32 0 11 0 -9 0 79t 24 67t 16		rr LD or LD tt RD enhall RD enhall LLE tunz ML Chester RLI ghty LC s RC	BOLDFACE DEFENSE Fred Cook Mike Barnes John Dutton Derrel Luce Both Jim Cheyunski Both Stan White Lloyd Mumphor
SCORE BY PERIODS COLTS OPPONENTS PASSING Jones Troup COLTS OPPONENTS	72 175 77 46 84 31	4 TOTAL 93 417 85 246 COMP. YDS. 207 3104 8 117 215 3221 192 2804	PCT. 60.4 44.4 59.6 51.6	AVG./ATT. 9.05 6.50 8.92 7.54	TD 24 0 24 16	TD% 7.0 0.0 6.6 4.3	INT. INT% 9 2.6 1 5.6 10 2.8 15 4.0	LG 79t 32t 79t 67t	SACKED RATING 29/284 102.5 1/4 43.1 30/288 99.5 56/461 74.0



1977

RECORD: 10-4 COACH: TED MARCHIBRODA

FIRST – AFC EASTERN DIVISION HOME: 6-1 AWAY: 4-3

DIV: 6-2 CONF: 9-3 NCONF: 1-1

PRESEASON (3-	ATTENDANCE 40.059 37.189 45.529 54.835 40.695 47.032 (10-4) ATTENDANCE 58.991 Jets 43.439 49.247 57.829 63.076 and 60.958 1 60.763 101 60.763 301,444	Linhart McCauley Mitchell Doughty Leaks Chester Lee Jones Scott Carr Pratt Nettles COLTS 1: OPPONENTS 1: Linhart 0- COLTS 0- OPP. Linhart: (45,3 (25,2	1 10 6 19 20-29 30-3 0 5-8 5- 0 5-8 5- 2 6-8 2- 88,42) () (45,44) (4	32-35 17-26 1 32-35 17-26 1 24-27 11-21 1 39 40-49 50+ 1 7 7-10 0-1 1;		NITERCEPTIONS NO	163 16 84 12 56 18 39 13 25 8 37 30 30 0 0 0 434 14 298 24 AVG. TB	76. LG TD 6.3 37 0 19 0 20 19 0 8.5 33 14 0 8.5 33 0 0.0 30 0 0.0 0 0 4.5 37 0 4.8 37 0 4.8 19 59 2 19 59 2 7 73 0 AVG. LG TD 6.0 0 0 0.0 0 0 0.0 0 0 0.0 0 0 0.0 0 0 0.0 0 0 0.0 0 0 0.0 0 0 0.0 0 0 0.0 0 0 0.0 0 0 0.0 0 0 0.0 0
12/18 W 30-24 NEW ENGLA 12/24 L 31-37 20T OAKLAND TEAM STATISTICS COLTS Rushing 111 Passing 132 Penalty 23 3rd Down M/A/Pct 104/221/47. TOTAL NET YARDS 4588 Avg. Per Game 237. Total Plays 983 Avg. Per Play 4,4. NET YARDS RUSHING 2123	ND 60,763	OPP.: (19) (45,4 (25,2 RUSHING Mitchell Lee Leaks McCauley Jones Doughty Lee Troup COLTS	(25) () (44,35) (41) (226,45) (24,52,29,37) (30) NO. YDS. 301 1159 84 346 59 237 83 234 28 146 2 11 2 2 7 8 566 2123	AVG. LG 3.9 64t 4.1 30 4.0 39 2.8 16 5.2 22 5.5 16 1.0 0 1.1 7 3.8 64t	TD 3 3 3 6 2 0 0 0 17 11	KICKOFF RETURNS NO.	216 19 67 13 24 24 15 15 15 15 12 12 9 9 7 7 6 6 0 0	2.5 35 0 9.6 37 0 4.0 20 0 4.0 24 0 5.0 15 0 5.0 15 0 9.0 9 0 7.0 7 0 6.0 6 0 0.0 0 0
	6 423 1 156.4 1 156.4 1 7,359 4 382/181 7 47.4 2 30 4 81,36.2 3 1.5 3 1.5 7 78/618 4 27/17 7 11 7 10 0 3/3	RECEIVING Mitchell McCauley Chester Doughty Scott Carr Lee Leaks Thompson, R. COLTS OPPONENTS	NO. YDS. 71 620 51 495 11 495 11 495 11 15 14 19 11 15 224 266 181 2549	4.3 77t AVG. LG 8.7 38 9.7 34t 17.9 78t 15.5 57 14.8 33 18.1 45 6.0 15 13.0 26t 15.0 15 12.0 78t 14.1 68	11 TD 4 2 2 3 4 4 2 1 0 1 7 10 17 10	OPPONENTS 60 USUA PRO BOWL OFFENSE WR Freddie Scott LT David Talylor LG Robert Pratt C Ken Mendenhall RK Ken Huff RT George Kunz TE Raymond Cheste WR Glenn Doughty OB Bert Jones BR Lydell Mitchel RB Roosevelt Leaks	L STARTE LERS IN BO LDE LDT RDT I RDE LLB MLE RTB LCB RCB RCB	DEFENSE Fred Cook Mike Barnes Joe Ehrmann John Dutton Tom MacLeod Stan White Norm Thompson
PASSING ATT. Jones 393 Troup 2 COLTS 395 OPPONENTS 382	COMP. YDS 224 2680 0 (224 2681 181 2549	5 57.0 0 0.0 5 56.7	AVG./ATT. 6.83 0.00 6.80 6.67	TD TD% 17 4.3 0 0.0 17 4.3 10 2.6		INT. INT% 11 2.8 1 50.0 12 3.0 30 7.9	78t 2 0 78t 2	ACKED RATING 26/221 80.8 0/0 0.0 26/221 79.4 47/359 45.4



RECORD: 5-11 COACH: TED MARCHIBRODA FIFTH – AFC EASTERN DIVISION

HOME: 2-6 AWAY: 3-5

DIV: 1-7 CONF: 3-9 NCONF: 2-2

DATE RESULTS	"ITTSBURGH @ "TTSBURGH @ "D STANDR BB W "A SHINIGTON @ Detroit R SEASON (5-11) PPONENT ATTE! @ Dallas WIAM! @ Dew England @ Detfoit ### Common with a standard ### SEASON (5-11) ### Common with a standard #### Common with a standard #### Common with a standard #### Common with a standard ###################################	\textbf{VDANCE} \text{Linhar}	ty 5 2 2 2 2 2 3 1 1 1 1 1 1 1 1 1 1 1 1 1 1	27-31 8- 1 1 2 1 5 27-31 8- 4 53-54 14-	17 51 30 24 18 12 12 12 12 12 12 12 12 12 12	INTERCEPTIONS NOT	66 52 8.7 31 0 4 146 36.5 79t 2 2 4 2.0 3 0 2 20 10.0 19 0 1 15 15.0 15 0 1 12 12.0 12 0 1 12 12.0 12 0 1 249 14.6 79t 2 0 529 17.6 53t 3 3. AVG. TB IN20 LG BLK. 3 38.2 9 17 67 2 3 37.4 9 17 67 2 9 35.7 7 16 79 2
12/17 L 14-21 E TEAM STATISTICS TOTAL FIRST DOWNS Rushing Passing Penalty 3rd Down M/A/Pct TOTAL NET YARDS Avg. Per Game Total Plays Avg. Per Play NET YARDS RUSHING Avg. Per Game	COLTS 249 95 124 30 74/203/36.5 119/2 4107 256.7 964 4.3 2044 127.8	40,420 OPP.: OPP 291 153 119 19 421/49,4 5911 Leaks 369,4 Harde 1049 McCai 5,6 Jones 3010 Kirklan 188,1	(18,45,48) () () (23,52,19,30,2) (53) (45) (31) (53) (45) (31) (53) (45) (31) (53) (45) (31) (53) (45) (31) (45) (31) (45) (31) (31) (31) (31) (31) (31) (31) (31	41,21 (46,26 (21 21 (46,26 (21 21 (46,26 (21 (EG TD 29 0 24 1 11 2 46 0 10 5 14 0 18 0 10 1	KICKOFF RETURNS NO. Johnson 41 Washington 15 McCauley Hardeman 3 Hardeman 16 Morrison 1 Burke 17 Wan Duyne 17 O'Dell COLTS 74 OPPONENTS 52	1 927 22.6 57 0 999 26.3 90t 1 7 150 21.4 31 0 3 36 12.0 15 0 1 18 18.0 18 0 1 6 6.0 6 0 1 2 2.0 2 0 1 0 0.0 0 0 0 10 0.0 10 0 4 1648 22.3 90t 1
Total Rushes Total Rushes Avg. Per Game Tackled/Yards Lost Gross Yard Att./Completions Completion Pct. Had Intercepted PUNTS/AVERAGE NET PUNTING AVG. PENALTIES/YARDS FUMBLES/BALL LOST TOUCHDOWNS Rushing Passing Defense/Kicking TIME OF POSSESSION SCORE BY PERIODS	52.7 30 94/37.4 30.6	30/224 3125 357/191 Washi 53.5 McCa 17 Carr 80/35.7 Dough 14/1006 Lee 36/20 McCal 14/1006 Lee 36/20 McCal 21 Leaks 29 Siani 3/1 Johns 31.28 COLTS	Sac Sac	-1 -1.0 2044 3.8 3010 4.5 YDS. AVG. 377 8.4 296 8.7 629 21.0 390 15.6 210 11.7 1109 8.4 160 14.5 88 8.8 111 12.3 151 25.2 22 22.0 2543 12.6 3125 16.4	-1 0 46 9 9 63 21 LG TD 33 1 21 0 0 78t 6 3 23t 2 24 1 1 19 0 0 27 2 2 4 49 1 1 22 0 78t 17 91t 29	USUA OFFENSE WR Roger Car LT Wade Griffin Robert Pratt C Ken Mendenha RG Ken Huff RT Bob Van Duyne TE Mack Alston WR Glenn Dought OB Bill Trough RB Joe Washingto RB Roosevelt Leaks	LLB Tom MacLeod MLB Ed Simonini RLB Stan White LCB Norm Thompson RCB Doug Nettles on SS Bruce Laird
PASSING Troup Kirkland Jones Washington COLTS OPPONENTS	31 96 42 70 90 155 70 106 ATT. COMI 296 154 41 19 42 27 4 2 383 202 357 191	239 421 2. YDS. PI 1882 52 211 46 370 64 80 56 2543 52	CT. AVG./AT 0.0 6.36 0.3 5.15 0.3 8.81 0.0 20.00 0.7 6.64 0.5 8.75	TT. TD 10 1 4 2 17 29	TD% 3.4 2.4 9.5 50.0 4.4 8.1	INT. INT% 21 7.1 8 19.5 1 2.4 0 0.0 30 7.8 17 4.8	LG SACKED RATING 67t 32/340 53.6 34t 11/78 30.7 78t 6/62 114.2 54t 0/0 135.4 78t 49/480 55.9 91t 30/224 90.4



RECORD: 5-11 COACH: TED MARCHIBRODA

FIFTH – AFC EASTERN DIVISION HOME: 3-5 AWAY: 2-6

DIV: 3-5 CONF: 4-10 NCONF: 1-1

		DI	V. 3-3	COIVI		10	NUUI	WI .	1-1
DATE RESULTS	SEASON (1-3) OPPONENT AT PHILADELPHIA	TENDANCE 36,733	SCORING T Mike-Mayer Washington	DR TDP	TDR	PAT 28-29	FG S 11-20	TP 61 42	INTERCEPTIONS NO. YDS. AVG. LG T Shiver
8/17 L 17-31	@ Cleveland @ Philadelphia	43,056 44,251	McCauley	3 3 1				36 24	Braziel 4 49 12.3 31t Laird 3 101 33.7 68
8/24 W 17-7	DETROIT	36,434	McCall	4	0			24	Thompson 2 38 19.0 26 Nettles 2 30 15.0 30
	R SEASON (5-11)		Braziel Doughty	2	2			12 12	Nettles 2 30 15.0 30 Harrison 2 6 3.0 6
DATE RESULTS 9/2 L 0-14	OPPONENT AT @ Kansas City	TENDANCE 50.943	Linhart			3-4	3-8	12	White 1 11 11.0 11
-,	TAMPA BAY	39,756	Siani	2				12	Glasgow 1 -1 -1.0 -1
9/16 L 10-13	@ Cleveland	73,889	Alston DeRoo	1				6 6	COLTS 23 382 16.6 68 OPPONENTS 19 321 16.9 57
	@ Pittsburgh BUFFALO	49,483	Carr	1				6	
.,	NEW YORK JETS	37,927 37,789		1				6	PUNTING NO. YDS. AVG. TB IN20 LG BLI Dilts 99 3657 36.9 5 21 53
10/14 L 16-28	HOUSTON	50,990	Leaks Glasgow	1	1			6 6	COLTS 101 3657 36.2 5 21 53
.,	@ Buffalo	51,599	COLTS 1	2 18	3	31-33	14-28 0		OPPONENTS 95 3798 40.0 11 11 62
	NEW ENGLAND CINCINNATI	47,042 41,299	OPPONENTS 1	5 23	4	37-42	20-28 1	351	PUNT RETURNS NO. FC YDS. AVG. LG T
	@ Miami	58,226	FGS 1-	19 20-2	9 30-3	9 40-4	9 50+	TOT.	Glasgow 44 11 352 8.0 75t
	@ New England	61,297	Mike-Mayer 0	-0 5-7	4-	5 2-8	0-0	11-20	Blackwood 4 –1 –1 –0.3 2
,	MIAMI @ New York Jets	45,862 60,372	Linhart 0		1-3			3-8	Thompson 1 0 40 40.0 40 COLTS 49 12 391 8.0 75t
	KANSAS CITY	37.226	COLTS 0					14-28 20-28	OPPONENTS 43 24 296 6.9 80t
	@ New York Giants	76,671	Urr. I	-1 /-0	0-1	0 0-10	0-1	20-20	
TEAM STATISTICS	COLTS	OPP		(37) (24,49		6 ,32,18,	28) () () ()	() ()	KICKOFF RETURNS NO. YDS. AVG. LG T
TOTAL FIRST DOWNS	291	265	Mike-Mayer:	() () () () () () () () () ()		17 22\//	1 /5) /35 1	34)	Glasgow 50 1126 22.5 58
Rushing	97	106		() (37,44) (,	Garry 8 135 16.9 24
Passing	158	130		(48, 29) (29					Laird 3 34 11.3 16
Penalty 3rd Down M/A/Pct	36 106/257/41 2 8	29 14/217/38.7		() (31) (37, (44,40,37)					Blackwood 3 41 13.7 19 McCauley 2 29 14.5 17
TOTAL NET YARDS	4846	5074		() (34, 28,2				,4Z)	Hart 1 16 16.0 16
Avg. Per Game	302.9	317.1							Van Duyne 1 12 12.0 12
Total Plays Avg. Per Play	1117 4.3	1009 5.0	RUSHING Washington	NO. 242	YDS. 884	AVG. 3.7	LG 26	TD 4	Griffin 1 8 8.0 8 Washington 1 1 1.0 1
NET YARDS RUSHING	1674	2306	Hardeman	109	292	2.7	16	3	COLTS 70 1402 20.0 58
Avg. Per Game	104.6	144.1	McCauley	59	168	2.8	13	3	OPPONENTS 57 1067 18.7 43
Total Rushes NET YARDS PASSING	515 3172	559 2768	Leaks Landry	49 31	145 115	3.0	17 17	1	
Avg. Per Game	198.3	173.0	Garry	13	41	3.2	14	0	USUAL STARTERS
Tackled/Yards Lost	52/403	39/312	Jones	10	40	4.0	25	1	PRO BOWLERS IN BOLDFACE
Gross Yards Att./Completions	3575 550/313	3080 411/203	White	1	-14	3.0 -14.0	3	0	OFFENSE DEFENSE
Completion Pct.	56.9	49.4	Dilts COLTS	515	1674	-14.0 3.3	-14 26	12	WR Roger Carr LDE Fred Cook LT Wade Griffin LDT Mike Barnes
Had Intercepted	19	23	OPPONENTS	559	2306	4.1	75	15	LG Robert Pratt RDT Herb Orvis
PUNTS/AVERAGE NET PUNTING AVG.	101/36.2 32.3	95/40.0 33.5	RECEIVING	NO.	YDS.	AVG.	LG	TD	C Ken Mendenhall RDE Ron Fernande
PENALTIES/YARDS	32.3 137/1239	33.5 112/1014	Washington	82	750	9.2	43	3	RG Ken Huff LLB Sanders Shive RT Jeff Hart MLB Ed Simonini
FUMBLES/BALL LOST	36/21	25/16	McCauley	55	575	10.5	35	3	TE Reese McCall RLB Stan White
TOUCHDOWNS	33	42	McCall	37 35	536 510	14.5 14.6	36 54	4	WR Glenn Doughty LCB Doug Nettles
Rushing Passing	12 18	15 23	Doughty Carr	35 27	400	14.8	37	1	QB Greg Landry RCB Larry Braziel
Defense/Kicking	1/2	1/3	Hardeman	25	115	4.6	14	1	RB Joe Washington SS Bruce Laird RB Don Hardeman FS Lyle Blackwood
TIME OF POSSESSION	30:38	29:22	Siani Leaks	15 14	214 119	14.3 8.5	31 15	2	TO Eyle Diackwood
SCORE BY PERIODS		4 TOTAL	Alston	10	114	11.4	26	1	
COLTS OPPONENTS	111 30 55 7 57 128 88 7		Burke DeRoo	6 4	151 82	25.2 20.5	59 67	0	
O. I UNLINIO	31 120 00 I	. 331	Garry	3	9	3.0	12	0	
			COLTS OPPONENTS	313 203	3575 3080	11.4 15.2	67 74	18 23	
PASSING		MP. YDS.	PCT.	AVG./		TD	TD9		INT. INT% LG SACKED RATIN
Landry Jones		70 2932 43 643		6.42 6.99		15 3	3.3		15 3.3 67t 42/326 75.3 3 3.3 24t 10/77 67.4
Washington	1	0 0	0.0	0.00		0	0.0	1	1 100.0 0 0/0 0.0
COLTS OPPONENTS		13 3575 03 3080		6.50 7.49		18 23	3.3 5.6		19 3.5 67t 52/403 73.1 23 5.6 74t 39/312 69.8
011 01121110				,,,,			0.0		20 010 711 00/012 0010



RECORD: 7-9 COACH: MIKE MCCORMACK FOURTH – AFC EASTERN DIVISION

HOME: 2-6 AWAY: 5-3

DIV: 5-3 CONF: 6-8 NCONF: 1-1

DATE RESULTS 01	/ASHINGTON () Green Bay (Y GIANTS () Atlanta () SEASON (7-9)	31,636 31,636 53,314 27,163 51,103	Mike-Mayer Dickey 11 Carr McCall McCauley 1 Washington 1 Burke Butler Franklin 2 Jones 2 Sims 2 Landry 1 Siani Shiver COLTS 20 OPPONENTS 20	5 5 5 1 4 1 3 3 2 2 2 2 2 1 1 1 2 5 1 1 1 2 2 2 1 1 1 1	1 1 6	43-46 45-47	FG S 12-23 S 12-23 O 20-30 O	387	INTERCEPTION Laird Glasgow Braziel Anderson Shiver Woods Ehrmann Blackwood COLTS OPPONENTS PUNTING NO. Bragg 82 COLTS 84 OPPONENTS 72 PUNT RETURNS	5 4 2 2 1 1 1 1 1 1 1 1 1 7 2 4 YDS. 3203 3203 2860 S NO.	39.1 38.1 39.7 FC YE	14.2 16.3 43.5 17.5 34.0 13.0 5.0 0.0 18.2 15.8 IB IN20 5 22 5 22 11 12	59 2 59 2 66 0
	LEVELAND Detroit	48,304 80.638	FGS 1-1 Mike-Mayer 0-		30-3 9	9 40-49 3 4-7		TOT . 2-23	Glasgow Anderson	23 3	15 1	87 8.1 1 0.3	
11/23 L 21-47 @ 11/30 W 28-24 BU	New England UFFALO	61,297 39,880	COLTS 0- OPP. 0-	0 5-6	3-8 6-10	4-7	0-2 1	2-23 0-30	COLTS OPPONENTS	26 49		88 7.2 57 7.3	
12/14 L 14-24 M	Cincinnati IIAMI ANSAS CITY	43,991 30,564 29,936		(50, 46) (23, (21 ,35,49) ((39) () (41,3	35) (50	D, 35) (21)	KICKOFF RETURNS Glasgow	NO .	YDS . 743	AVG. 22.5	LG TD 44 0
TEAM STATISTICS TOTAL FIRST DOWNS Rushing Passing	327 128 174 25	OPP 338 140 164	OPP.:	(32) (25,29) (27,29,37) ((38,47,24,4 (32,21) (34)	() () (5 47, 30) 6 ,44) (55, 24 ,48) (27 ,47) (22,35) (3	()		Anderson Dickey Garry Blackwood McCauley	20 4 3 2	386 86 55 41 18	19.3 21.5 18.3 20.5 18.0	35 0 28 0 24 0 25 0 18 0
Penalty 3rd Down M/A/Pct 10		34 100/213/46.9	RUSHING		YDS.		LG	TD	LaPointe	1	18	18.0	18 0
TOTAL NET YARDS Avg. Per Game	5206 325.4	5546 346.6	Dickey Washington	176 144	800 502	4.5 3.5	51t 17	11 1	Hart Sims	1	17 10	17.0 10.0	17 0 10 0
Total Plays	1056	1080	Franklin	83	264	3.2	21	2	Foote	1	9	9.0	9 0
Avg. Per Play	4.9	5.1	Sims Jones	54 27	186 175	3.4 6.5	13 19	2	COLTS OPPONENTS	67 54	1383 1062	20.6 19.7	44 0 98t 1
NET YARDS RUSHING Avg. Per Game	2078 129.9	2210 138.1	McCauley	35	133	3.8	12	1	OFFUNENTS	34	1002	13.7	301 1
Total Rushes	527	574	Landry	7	26	3.7	14	1		SUAL	CTAD	TEDC	
NET YARDS PASSING	3128	3336	Carr COLTS	1 527	-8 2078	-8.0 3.9	−8 51t	0 20	OFFENSI		SIAN		FENSE
Avg. Per Game Tackled/Yards Lost	195.5 36/281	208.5 30/240	OPPONENTS		2210	3.9	27	20	WR Roger Car		Į		d Cook
Gross Yards	3409	3576	DECEMBE	NO 1	/D0	41/0		TD	LT Wade Gri				e Barnes
Att./Completions	493/272	476/260	RECEIVING Carr	NO. 1	YDS. 924	AVG. 15.1	LG 43	TD 5	LG Robert Pro C Ken Meni				b Orvis ce Ozdowski
Completion Pct. Had Intercepted	55.2 24	54.6 17	Washington	51	494	9.7	33	3	RG Ken Huff	JUDITED			iders Shiver
PUNTS/AVERAGE	84/38.1	72/39.7	Butler	34	574	16.9	42	2	RT Jeff Hart		1	MLB Ed	Simonini
NET PUNTING AVG.	32.7	34.1	McCauley	34 25	313 204	9.2	19 32	4	TE Reese Mo				e Woods
PENALTIES/YARDS	104/914	98/775	Dickey McCall	25 18	322	8.2 17.9	32 47	5	WR Ray Butle QB Bert Jone				rick Hatchett
FUMBLES/BALL LOST	23/13	32/17	Burke	14	185	13.2	19t	3	QB Bert Jone RB Joe Wash				ry Braziel ce Laird
TOUCHDOWNS Rushing	46 20	47 20	Franklin	14	112	8.0	16	0	RB Cleveland				sby Glasgow
Passing	25	20	Siani	9	174	19.3	38t	1					
Defense/Kicking	1/0	4/2	Sims	9	64	7.1	13	0					
TIME OF POSSESSION	28:29	31:31	DeRoo Garry	2	34 9	17.0 9.0	18 9	0					
SCORE BY PERIODS COLTS Opponents	1 2 3 55 115 80 93 112 85	4 TOTAL 105 355 97 387	COLTS OPPONENTS	272	3409 3576	12.5 13.8	47 77	25 21					
PASSING Jones	446	OMP. YDS. 248 3134	PCT. 55.6	AVG./AT 7.03	T.	TD 23	TD% 5.2)	INT. INT 21 4.7		LG 47	34/262	
Landry	47	24 275	51.1	5.85		2	4.3		3 6.4		32	2/19	
COLTS Opponents	493 476	272 3409 260 3576	55.2 54.6	6.91 7.51		25 21	5.1 4.4		24 4.9 17 3.6		47 77	36/281 30/240	



1981

RECORD: 2-14 COACH: MIKE MCCORMACK FOURTH – AFC EASTERN DIVISION

HOME: 1-7 AWAY: 1-7

DIV: 2-6 CONF: 2-10 NCONF: 0-4

		וט	V. 2-0	COIVI.	2-10	NUC	JINI . U		
DATE RESULTS 8/8 L 23-24 8/15 L 17-20 8/22 L 7-13 8/28 L 17-31 DATE RESULTS 9/16 L 3-35 9/20 L 10-28 9/17 L 28-31 10/41 L 17-23 10/11 L 19-41 10/18 L 14-43 10/25 L 28-42 11/18 L 14-41	@ New Orleans @ NY Giants WASHINGTON @ Seattle IR SEASON (2-14) OPPONENT AT @ New England BUFFALO @ Denver MIAMI @ Buffalo CINCINNATI SAN DIEGO @ Cleveland @ Miami NEW YORK JETS	TTENDANCE 46,792 40,716 44,977 55,794 TTENDANCE 49,977 45,772 74,804 42,452 77,811 48,679 78,986 46,061 36,373	Wood COLTS OPP.	TDR TDP 1 7 3 9 3 1 1 2 2 2 1 1 1 21 30 37 1-19 20-29 2-2 2-3 2-2 2-3 0-0 6-7	29-3 1 1 29-3 1 65-6	3 10-18 3 10-18 8 20-31 10-49 50+ 3-7 0-1 3-7 0-1	10-18 10-18	Laird Glasgow Smith Hatchett Anderson Krauss Green Pickney COLTS 1 OPPONENTS 2 PUNTING NO. YE Garrett 78 83 COLTS 88 18 PUNT RETURNS NO Shula 10	33 35 11.7 27 0 35 91 9.7 24 0 2 35 17.5 31 0 2 111 5.5 8 0 2 11 5.5 8 0 1 49 49.0 49 0 1 10 10.0 10 0 1 3 3.0 3 0 0 1 0 0.0 0 0 0 0 0 0 1 0 0.0 0
11/22 L 24-35 11/29 L 0-25 12/6 L 13-37 12/13 L 14-38	@ Philadelphia ST. LOUIS @ New York Jets DALLAS @ Washington NEW ENGLAND	72,200 32,782 53,593 60,586 55,045 34,127	OPP.:	(48,19,35) (22 (46,28,30) (44 (30,46) (50,39) (49) (3 (38,24) (30) () (40,42) (37,22	(44) () (43 (6) (27) (43 (41,32) (2)	3, 40) () () (39 , 34,44,45) 5,41) (40,44	,32)	Anderson 2 COLTS 12 OPPONENTS 44 KICKOFF RETURNS NO	7 56 4.7 11 0 10 402 9.1 46 0 0. YDS. AVG. LG TD
TEAM STATISTICS TOTAL FIRST DOWNS Rushing Passing Penalty 3rd Down M/A/Pct TOTAL NET YARDS Avg. Per Game Total Plays	95 158 21	0PP 406 162 214 30 07/208/51.4 6793 424.6 1111	RUSHING Dickey McMillan Dixon Jones Franklin McCauley	164 149 73 20 21 10	597 285 85 52 37	4.8 67t 4.0 42 3.9 41 4.3 17 2.5 8 3.7 8	7 3 0 0 1 1 1	Glasgow Sims	0 399 20.0 35 0 0 393 19.7 30 0 5 65 13.0 16 0 1 35 35.0 35 0 1 22 22.0 22 0 1 0 0.0 0 0 4 1651 19.7 46 0
Avg. Per Play	5.1	6.1	Landry Garrett	1 2		1.0 11 2.0 3	0		AL OTARTERO
NET YARDS RUSHING Avg. Per Game Total Rushes NET YARDS PASSING	115.6 441 3058	2665 166.6 607 4128	Anderson COLTS OPPONENT	441 TS 607	1850	0.0 0 4.2 67t 4.4 59t	11	OFFENSE WR Roger Carr LT Wade Griffin	AL STARTERS DEFENSE LDE Donnell Thompson LDT Herb Orvis
Avg. Per Game Tackled/Yards Lost Gross Yards Att./Completions Completion Pet. Had Intercepted PUNTS/AVERAGE NET PUNTING AVG. PENALTIES/YARDS FUMBLES/BALL LOST TOUCHDOWNS Rushing Passing Defenses/kicking TIME OF POSSESSION SCORE BY PERIODS		258.0 13/100 4228 491/301 61.3 16 48/37.9 32.1 101/776 28/14 68 30 37 1/0 33:32	RECEIVING McMillan Butler Carr Dickey McCauley McCall Dixon Burke Franklin Sherwin DeRoo Huff COLTS OPPONENT	50 46 38 37 36 21 17 10 6 2 1	466 832 1 584 1 419 1 347 314 1 169 153 1 39 19 38 3 -1 - 3379 1	/G. LG 9.3 31 8.1 67t 5.4 43 1.3 50 99.6 31 55.0 65t 99.9 41 55.3 24 6.5 10 9.9 41 1.0 -1 2.8 67t 4.0 75	1 9 3 3 2 2 2 1 1 0 0 0 0 0 0 0 0 0 0 0 0 0 0 0	LG Robert Pratt C Ray Donaldsor RG Ken Huff RT Jeff Hart TE Reese McCall WR Ray Butler OB Bert Jones RB Curtis Dickey RB Randy McMilla	RDT Anthony Green Mike Ozdowski LLB Sanders Shiver MIB Joe Federspiel RLB Barry Krauss LCB Derrick Hatchett RCB Larry Braziel SS Bruce Laird
COLTS OPPONENTS		69 259							
PASSING Jones Landry Humm COLTS OPPONENTS	426 29 24 479	DMP. YDS. 244 3094 14 195 7 90 265 3379 301 4228	48.3 29.2 55.3	AVG./A 7.26 6.72 3.75 7.05 8.61	2	1 4 D 0 D 0	D% 1.9 1.0 1.0 1.4	INT. INT% 20 4.7 1 3.4 2 8.3 23 4.8 16 3.3	LG SACKED RATING 67t 31/263 76.8 24t 5/50 56.7 20t 1/8 25.4 67t 37/321 72.2 75t 13/100 100.2



1982

RECORD: 0-8-1 COACH: FRANK KUSH 14TH – AMERICAN FOOTBALL CONFERENCE

HOME: 0-3-1 AWAY: 0-5

DIV: 0-5 CONF: 0-7 NCONF: 0-1-1

DATE RESULTS OPI 8/7 L 14-30 @ ! 8/14 W 19-14 NY 8/21 W 34-3 @ ! 8/28 L 15-37 @ ! 9/4 W 26-17 @ !	ASON (3-2) PONENT ATTENDAN Minnesota 23,37 GIANTS 31,98 Atlanta 56,74 Pittsburgh 52,47 Chicago 58,97 EASON (0-8-1)	CE Wood Miller Butler Bouza Krauss Pagel	2 2 1 1 1 1 1 1 1 1 1	PAT FG 6-6 6-10 5-5 4-8	S TP 24 17 12 12 6 6 6 6 6 6 6	INTERCEPTIONS NO.	YDS. AVG. LG TD 25 12.5 25 0 94 94.0 94t 1 31 31.0 31 0 0 0.0 0 0 159 30.0 94t 1 129 12.9 26 0 AVG. TB IN20 LG BLK. 444 12 8 60 0
9/12 L 13-24 NEI 9/19 L 20-24 @1 9/26 10/3	PONENT ATTENDAM W ENGLAND 39,05 Misiami 51,99 M YORK JETS Cancele Jetroit Cancele Jeveland Cancele Jeweland Cancele Wew England Cancele Lew England Cancele Lew York Jets 46,97	Dickey Sherwin Dixon COLTS OPPONENTS S Miller Miller COLTS OUTS OPPONENTS S Miller COLTS OPPONENTS S Miller COLTS OPPONENTS	1 1 1 4 6 2 1	5 2-3 1-1 3 2-3 1-1 8 4-6 2-2	6 6 0 113 0 236 + TOT. 6-10 4-8 2 10-18	2015 46 2044	44.4 12 8 60 0 39.9 5 13 67 0 FC YDS. AVG. LG TD 3 54 68 28 0 5 24 60 8 0 5 0 0.0 0 0 13 78 5.6 28 0 4 226 8.7 29 0
12/5 L 17-20 CIN 12/12 L 10-13 @ N 12/19 T 20-20 GRE	Buffalo 33,98 CINNATI 23,59 Minnesota 53,98 EEN BAY 25,92 San Diego 49,71 AMI 19,07	Miller: ()() OPP.: (24) (40)	() () () () (23,40,44 (29) (43,37,19) (4 40,23,40) (40,25,) (46,58) (37,36 17 ,34, 41) () 47) (45 ,53) (34,	,34) 25)	Anderson, L. 27 Dixon 11 Bouza 3 Franklin 1 COLTS 42 OPPONENTS 25	517 19.7 33 0 197 17.9 27 0 31 10.3 12 0 8 8.0 8 0 753 17.9 33 0 538 21.5 30 0
TOTAL NET YARDS Avg. Per Game Total Plays Avg. Per Play NET YARDS RUSHING Avg. Per Game Total Rushes NET YARDS PASSING Avg. Per Game Tackled/Yards Lost Gross Yards Att./Completions Completion Pct Had Intercepted PUNTS/AVERAGE NET PUNTING AVG. PENALTIES/YARDS FUMBLES/BALL LOST TOUCHDOWNS Rushing Passing Defense/Kicking TIME OF POSSESSION	152 62 10 10 10 10 10 10 10 10 10 10 10 10 10	Stark Wright Stark Wright Schichter COLTS OPPONENTS COLTS CO	NO. YDS. 22 287 21 280 21 228 20 185 17 268 15 90 9 61 7 110 4 45 2 36 1 12 1 15 142 1613	3.0 1.1 3.3 3.3 3.5 2.2 3.5 11 4.3 3.3 3.0 1.3 3.0 1.3 3.0 1.3 3.0 1.3 3.0 1.3 3.0 1.3 3.0 1.3 3.0 1.3 3.0 1.3 3.0 1.3 3.0 1.3 3.0 1.3 3.0 1.3 3.0 1.3 3.0 1.3 3.0 1.3 3.0 1.3 3.0 1.5 5.0 1.3 1.5 5.0 5.0 1.1 3.0 1.1 3.0 1.1 3.0 1.1 3.0 1.1 3.0 1.1 3.0 1.1 3.0 1.1 3.0 1.1 3.0 1.1 3.0 1.1 4.1 5.0 5.0 5.1 11.4 5.0 5.0 5.1 11.4 5.0 5.0 5.1 11.4 5.0 5.0 5.1 11.4 5.0 5.0 5.1 11.4 5.0 5.0 5.1 5.1 5.0 5.0 5.1 5.0 5.0 5.0 5.0 5.0 5.0 5.0 5.0 5.0 5.0	33 1 1 2 5 1 1 5 5 1 1 1 5 5 1 1 1 1 5 5 1	Krauss 2-28; Bracelin 2- Delaney 1-9; Hunter 1-9	onents 20 0; Wisniewski 25-18; 13; Thompson 1.5-11; Cooks 1-9; L STARTERS DEFENSE LDE Donnell Thompson NT Leo Wisniewski RDE Fletcher Jenkins LOIB Sanders Shiver LILB Johnie Cooks RILB Barry Krauss ROLB Gey Bracelin LCB James Burroughs RCB Derrick Hatchett SS Larry Anderson FS Nesby Glasgow
		YDS. PCT. 1281 50.2 197 45.9 130 56.5 5 100.0 0 0.0 1613 50.2 1920 56.1	AVG./ATT. 5.80 5.32 5.65 5.00 0.00 5.70 7.80	5 2 0 0 0 0 1 100 0 0 6 2	0% 1.3 1.0 1.0 1.0 1.0 1.1	INT. INT% 7 3.2 2 5.4 1 4.3 0 0.0 0 0.0 10 3.5 5 2.0	LG SACKED RATING 53t 16/129 62.4 24t 3/35 40.0 18t 1/10 55.0 5t 0/0 127.1 0 0/0 39.6 53t 20/174 60.0 55t 11/97 97.3



1 9 8 3 RECORD: 7-9 COACH: FRANK KUSH **FOURTH - AFC EASTERN DIVISION**

HOME: 3-5 AWAY: 4-4

DIV: 3-5 CONF: 5-9 NCONF: 2-0

19/25 W 27-19 CHICAGO S3,708 COLTS 10 12 32,224 39-35 1, 264 100 S1 S1	DATE RESULTS 8/4 W 15-0 8/13 W 10-7 8/20 L 14-27 8/26 L 7-10	SEASON (2-2) OPPONENT ATT @ Houston @ Minnesota @ NY Giants @ Atlanta AR SEASON (7-9) OPPONENT ATT @ New England DENVER @ Buffalo	42,359 56,061 32,205 37,420 **ENDANCE** 45,526 52,613 40,937	SCORING TE Allegre Dickey A McMillan S Henry Butler Anderson, L. Cooks Moore A Anderson, K. Beach Thompson	4 3 5 1 4 3		PAT i 2-24 30	FG S -35	TP 112 42 36 24 18 6 6 6 6 2	INTERCEPTION Hatchett Glasgow Anderson, K. Bracelin Delaney Burroughs Randle Williams, K. Maxwell Cooks Anderson, L.	4 3 2 2 2 2 1 1 1 1 1 1 1 1 1 1 1 1 1 1 1	YDS. 36 35 81 19 16 8 41 32 31 15 0	9.0 11.7	25 0 18 0 71t 1 19 0 11 0 8 0 41 0 32 0 31 0 15 0
10/9 W 12-7	9/25 W 22-19 OT	CHICAGO	35,708	COLTS 10				-35 1	264	COLTS	20	314	15.7	71t 1
10/16 1.73				OPPONENTS 13	3 31	1 4	2-45 14						5.3	
10/10 W 22-21 @ Phinishelphia 59,159 @ New York Jets 53,223 9 PP. 1 4-5 4-6 5-8 0-3 1-23 OPPONENTS 80 3329 41,6 3 27 64 11/70 1 12/71 2 3-7 4 11/70 1 2 4 4 4 4 4 4 4 4 4	10/16 L 7-30	BUFFALO	39,765											LG BLK.
11/6 W 17-14 @ New York Jets 53.222 11/13 13-24 FTTSUBRICH 61,479 11/12 13-24 61 61-24														
11/13	.,													
11/20 1.0-37														
17/4 L	11/20 L 0-37								••					
17/11 L 19-21 @Denver 74,854 12/18 W 20-10 HOUSTON 27,934 12/18 W 20-10 HOUSTON 27,934 27,934														
T2/18 W						1) (20,4	1 / (42,33	,41,20,0	+1					
TEAM STATISTICS				OPP.: (36,3	3, 39) (42)					Glasgow	1	1	9 9.0	9 0
TOTAL FIRST DOWNS	,		,				9) (42 ,28)	(42)						
Rushing				(26,2	:7) (31) () (34)				OPPONENTS	55	7 6	12 11.7	60t 1
Passing				RUSHING	NO.	YDS.	AVG.	LG	TD	KICKOFF				
Penalty				Dickey	254	1122	4.4	56		RETURNS	NO.	YDS.	AVG.	LG TD
## Ath Dwn. M/A/Pet. ## Aft 5/10/50 Moore 57 205 3.6 13 1 Anderson, L. 18 309 17.2 2.6 2.5 2.5 3.6 3.1 1 Anderson, L. 18 309 17.2 2.6 2.5 2.5 3.6 3.1 3.5 3.														
Williams 28 77 2.8 13 0 Dixon 2 23 11.5 14														
Avg. Per Game										,				
Dixon 5 14 2.8 7 0 Bouza 1 4 4.0 4 4.0 4														
Avg. Per Play														
Herrmann														
Total Rushes		2695	2118											
NET YARDS PASSING 2323 3522 Avg. Per Game 145.2 220.1 Tackled/Yards Lost 47/340 41/310 Gross Yards 2663 3832 Att./Completion Pt. 49.9 57.6 Henry 30 416 13.9 401. 42.0 Att./Completion Pt. 49.9 57.6 Henry 30 416 3.9 401. 42.0 Att./Completion Pt. 49.9 57.6 Henry 24 483 20.1 72t 3 Att./Completion Pt. 49.9 57.6 Henry 25 358 15.4 26 0 Dickey 24 483 20.1 72t 3 Att./Completion Pt. 49.9 57.6 Henry 25 358 15.4 26 0 Dickey 24 483 20.1 72t 3 Att./Completion Pt. 49.9 57.6 Memilian Pt. 44 195 81.1 25 1 Butler 10 207 20.7 60 3 Beach 5 56 11.2 16 1 Each Tackled/Kicking 2/1 0/1 Defense/Kicking 2/1 0/1 Defense/Ki														
Aug Per Game														
Tackled/Vards Lost														
Henry 30 416 13.9 401 4 4 4 4 4 4 4 4 4														
Att/Completion Completion														gow 1 o, ic.
Completion Com									-					
Page Page														CE
McMillan												no IIV I		
PENALTIES/YARDS 120/986 79/687 Close PENALTIES/YARDS 120/986 79/687 Close PENALTIES/YARDS 120/986 79/687 Close PENALTIES/YARDS 120/986 79/687 Close PENALTIES/YARDS 120/986 79/687 Close PENALTIES/YARDS 120/986 79/687 Close PENALTIES/YARDS 120/986 ToUCHDOWNS 25				McMillan	24	195	8.1	25	1			IDE		
FUMBLES/BALL LOST 32/11 29/16 Moore 6 93 15.5 25 U UT Karl Baldischwiler LOB Greg Brazelin LOB Greg Br														
TOUCHDOWNS 25	FUMBLES/BALL LOST	32/11	29/16											
Number Name									-	LG Chris Hi	nton	LOLI	B Greg Br	racelin
Passing 12 31 Dixon 1 2 2.0 2 0 To Dixon 1 2 2.0 2 0 To Dixon 1 Defense/likeling 2/1 0/1 Dixon 1 2 2.0 2 0 To Defense/likeling 2/1 0/1 Dixon 1 2 3.0 23 Defense/likeling 2/2 3.0 23 Defense/likeling 2/2 3 30:23 Defense/likeling 3/2														
TIME OF POSSESSION 29:37 30:23 OPPONENTS 188 2663 14.2 72t 12 TE Tim Sherwin RCB Derrick Hatchet RCB R				Dixon	1	2	2.0	2	0					
COLTS														
SCORE BY PERIODS 1 2 3 4 0T TOTAL COLTS 44 86 57 68 9 264 SS Larry Anderson OB Mike Pagel OB Mike Pagel SS Larry Anderson OB Mike Pagel OB Mik				OPPONENTS	281	3832	13.6	85t	31					
PASSING ATT. COMP. YDS. PCT. AVG./ATT. TD TD% INT. INT% LG SACKED RATIN Pagel 328 163 2253 49.7 7.17 12 3.7 17 5.2 72t 40/278 64. Hermann 36 18 256 50.0 7.11 0 0.0 13 8.3 35t 7/62 38. Reed 10 6 34 60.0 3.40 0 0.0 1 10.0 16t 0/0 25. Taylor 2 1 2 1 20 50.0 10.00 0 0.0 1 10.0 20t 0/0 45. Stark 1 0 0 0.0 0.0 0 0.0 0 0.0 0 0.0 0 0.0 0 0.0 0 0.0 0 0.0 0 0.0 0 0.0 0 0.0 0 0.0 0 0.0 0.0 0 0.0 0 0.0 0 0.0 0 0.0 0 0.0 0.0 0 0.0 0 0.0 0 0.0 0 0.0										Bernard				
PASSING ATT. COMP. YDS. PCT. AVG./ATT. TD TD% INT. INT% LG SACKED RATIN Pagel 328 163 2253 49.7 7.17 12 3.7 17 5.2 72t 40/278 64. Hermann 36 18 256 50.0 7.11 0 0.0 3 8.3 35t 7/62 38. Reed 10 6 34 60.0 3.40 0 0.0 1 10.0 16t 0/0 26. Taylor 2 1 20 50.0 10.00 0 0.0 0 1 0.0 20t 0/0 45. Stark 1 0 0 0.0 0.0 0 0.0 0 0.0 0.0 0.0 0.0 39. COLTS 377 188 2663 49.9 7.06 12 3.2 22 5.8 72t 47/340 59.9 37.06 12 3.2 22 5.8 72t 47/340 59.9 37.06 12 3.2 32. 32. 32. 33. 33. 33. 34. 35														
Pagel 328 163 2353 49.7 7.17 12 3.7 17 5.2 72t 40/278 64. Hermann 36 18 256 50.0 7.11 0 0.0 3 8.3 35t 7/62 38. Reed 10 6 34 60.0 3.40 0 0.0 1 10.0 16t 0/0 26. Taylor 2 1 20 50.0 10.00 0 0.0 1 0.0 20t 0/0 45. Stark 1 0 0 0.0 0	UPPONENTS	62 136 52 102	U 354									FS	Nesby	Glasgow
Hermann 36 18 256 50.0 7.11 0 0.0 3 8.3 35t 7/62 38. Reed 10 6 34 60.0 3.40 0 0.0 1 10.0 16t 0/0 26. Taylor 2 1 20 50.0 10.00 0 0 1 0.0 20t 0/0 45. Stark 1 0 0 0.0 0									0					
Reed 10 6 34 60.0 3.40 0 0.0 1 10.0 16t 0/0 26. Taylor 2 1 20 50.0 10.00 0 0.0 1 0.0 20t 0/0 45. Stark 1 0 0 0.0 0														64.0 38.8
Taylor 2 1 20 50.0 10.00 0 0.0 1 0.0 20t 0/0 45. Stark 1 0 0 0.0 0.0 <	Reed	10	6 34	60.0	3.40		0	0.0		1 10	.0	16t	0/0	26.7
COLTS 377 188 2663 49.9 7.06 12 3.2 22 5.8 72t 47/340 59.	Taylor						0							45.8
														39.6 59.4
														87.4



RECORD: 4-12 COACH: FRANK KUSH (15), HAL HUNTER (1)

FOURTH – AFC EASTERN DIVISION HOME: 2-6 AWAY: 2-6

DIV: 2-6 CONF: 4-8 NCONF: 0-4

			71V. Z-U		•	1100		•		
	SEASON (1-3) Opponent a	TTENDANCE	SCORING Allegre	TDR TDP		T FG 4 11-18	S TP 47	INTERCEPTIONS Daniel	NO. YDS. 6 25	AVG. LG TD 4.2 18 0
	@ Miami	37,559	Butler	6	14-1	4 11-10	36	Randle	3 66	22.0 54 0
	NY GIANTS	60,236	McMillan	5			30	Krauss	3 20	6.7 18 0
8/18 L 0-31	@ Denver	68,951	Biasucci	Ü	13-1	4 3-5	22	Burroughs	3 9	3.0 6 0
8/25 L 17-34	@ Green Bay	54,479	Dickey	3			18	Kafentzis	1 59	59.0 59t 1
PEOU!	D 05 1 00 11 / 1 10		Henry	2			12	Glasgow	1 8	8.0 8 0
	R SEASON (4-12))	Middleton	1 1			12	Davis	1 3	3.0 3 0
*Sellout DATE RESULTS	ODDONENT A	TTENDANCE	Moore	2			12	COLTS	18 190	10.6 59t 1
	NEW YORK JETS	*60.398	Porter	2			12	OPPONENTS	22 423	19.2 50 2
	@ Houston	43.820	Young	2			12			
9/16 L 33-34	ST. LOUIS	*60,274	Kafentzis		1		6			TB IN20 LG BLK.
	@ Miami	55,413	Pagel	1			6	Stark 98	4383 44.7	7 21 72 0
	BUFFALO	*60,032	Schlichter	1			6	COLTS 98 OPPONENTS 80	4383 44.7 3363 42.0	7 21 72 0 8 29 66 0
	WASHINGTON	*60,012	Smith		1		6	OPPONENTS 80	33b3 4Z.U	8 29 66 0
	@ Philadelphia PITTSBURGH	50,277 *60.026	Humiston	40 40	0 07 0	0 44 00	1 2	PUNT RETURNS	NO. FC Y	DS. AVG. LG TD
	@ Dallas	58,724	COLTS OPPONENT	13 13 'S 16 31		8 14-23	1 239 0 414	Anderson		182 6.7 19 0
	SAN DIEGO	*60.143	UPPUNENI	5 16 31	3 4/-5	0 21-23	0 414	Glasgow	7 2	79 11.3 35 0
	@ New York Jets	51,066	FGS	1-19 20-29	30-39 4	0-49 50+	TOT.	Bouza	3 3	17 5.7 11 0
	NEW ENGLAND	*60,009	Allegre	0-0 4-4	1-2	3-6 3-6	11-18	Padjen	1 0	0 0.0 0 0
	@ Los Angeles Raio		Biasucci	0-0 1-1	0-0	1-1 1-3	3-5	COLTS	38 12 2	278 7.3 35 0
	@ Buffalo	20,693	COLTS	0-0 5-5	1-2		14-23	OPPONENTS	62 15 6	600 9.7 38 0
	MIAMI	*60,411	OPP.	2-2 9-9	5-5		21-23			
12/16 L 10-16	@ New England	22,383						KICKOFF		
TEAM STATISTICS	COLTS	OPP	Allegre:	0000000				RETURNS		AVG. LG TD
TOTAL FIRST DOWNS	254	343		(44 ,47, 46 , 25	i,45) (35 ,61)	() (28,21) (5	2 ,54)	Anderson	22 525	23.9 69 0
Rushing	114	124		(25 ,42)				Smith	32 651	20.3 96t 1
Passing	117	194		() () (21,50) (Kafentzis	5 69	13.8 22 0
Penalty	23	25	OPP.:	(43,29) () (47				Wonsley Moore	4 52 2 19	13.0 20 0 9.5 10 0
3rd Dwn. M/A/Pct. 4th Dwn. M/A/Pct.	65/214/29.9 15/24/62.5	97/229/42.4 8/17/47.0		(53,25,43) (1	9,19,24) (23	(27) (28,4)	J) () () ()	Middleton	1 11	11.0 11 0
TOTAL NET YARDS	4132	5577		(21,34,36)				Hathaway	1 2	2.0 2 0
Avg. Per Game	258.3	348.6	RUSHING	NO.	YDS. A	VG. LG	TD	Sherwin	1 2	2.0 2 0
Total Plays	979	1116	McMillan	163	705	4.3 311		Radachowsky	1 0	0.0 0 0
Avg. Per Play	4.2	5.0	Dickey	131	523	4.0 30	-	COLTS	69 1331	19.3 96t 1
NET YARDS RUSHING		2007	Middleton	92	275	3.0 20		OPPONENTS	42 849	20.2 45 0
Avg. Per Game	126.6	125.4	Pagel	26	149	5.7 23	1			
Total Rushes	510 2107	559 3570	Schlichter	19	4.45	7.6 22	1			58.0; Cooks 11.5-103;
NET YARDS PASSING		30/0			145					
	121.7		Moore	38	127	3.3 18	2			7-45; Thompson 4-29;
Avg. Per Game Tackled/Yards Lost	131.7 58/436	223.1	Moore Wonsley	37			0	Odom 3-31; Wh	ite 2-16; Brace	7-45; Thompson 4-29; lin 2-14; Winter 2-11;
Tackled/Yards Lost Gross Yards	131.7 58/436 2543		Wonsley Stark	37 2	127 111 0	3.3 18 3.0 13 0.0 0	0		ite 2-16; Brace	
Tackled/Yards Lost	58/436 2543 411/206	223.1 42/320 3890 515/298	Wonsley Stark Smith	37 2 2	127 111 0 –10 –	3.3 18 3.0 13 0.0 0 5.0 –3	0 0 0	Odom 3-31; Wh Krauss 1-8; Parke	ite 2-16; Brace er 1-6	elin 2-14; Winter 2-11;
Tackled/Yards Lost Gross Yards Att./Completions Completion Pct.	58/436 2543 411/206 50.1	223.1 42/320 3890 515/298 57.9	Wonsley Stark Smith COLTS	37 2 2 510	127 111 0 -10 -	3.3 18 3.0 13 0.0 0 5.0 -3 4.0 31 1	0 0 0 13	Odom 3-31; Wh Krauss 1-8; Parke	ite 2-16; Brace	elin 2-14; Winter 2-11;
Tackled/Yards Lost Gross Yards Att./Completions Completion Pct. Had Intercepted	58/436 2543 411/206 50.1 22	223.1 42/320 3890 515/298 57.9 18	Wonsley Stark Smith	37 2 2 510	127 111 0 -10 -	3.3 18 3.0 13 0.0 0 5.0 –3	0 0 0 13	Odom 3-31; Wh Krauss 1-8; Parke US OFFENSE	ite 2-16; Brace er 1-6 SUAL STAI	elin 2-14; Winter 2-11; RTERS DEFENSE
Tackled/Yards Lost Gross Yards Att./Completions Completion Pct. Had Intercepted PUNTS/AVERAGE	58/436 2543 411/206 50.1 22 98/44.7	223.1 42/320 3890 515/298 57.9 18 80/42.0	Wonsley Stark Smith COLTS OPPONEN	37 2 2 510 ITS 559	127 111 0 -10 - 2025 2007	3.3 18 3.0 13 0.0 0 5.0 -3 4.0 311 3.6 30	0 0 0 13 16	Odom 3-31; Wh Krauss 1-8; Parke US OFFENSE WR Tracy Ports	ite 2-16; Brace er 1-6 SUAL STAI er LDE	RTERS DEFENSE Donnell Thompson
Tackled/Yards Lost Gross Yards Att./Completions Completion Pct. Had Intercepted PUNTS/AVERAGE NET PUNTING AVG.	58/436 2543 411/206 50.1 22 98/44.7 37.2	223.1 42/320 3890 515/298 57.9 18 80/42.0 36.6	Wonsley Stark Smith COLTS OPPONEN RECEIVING	37 2 2 510 ITS 559 G NO.	127 1111 0 -10 = 2025 2007 YDS. A	3.3 18 3.0 13 0.0 0 5.0 -3 4.0 311 3.6 30	0 0 0 13 16	Odom 3-31; Wh Krauss 1-8; Parke US OFFENSE WR Tracy Port LT Chris Hinto	ite 2-16; Brace er 1-6 SUAL STAI er LDE on, NT	lin 2-14; Winter 2-11; RTERS DEFENSE Donnell Thompson Leo Wisniewski
Tackled/Yards Lost Gross Yards Att./Completions Completion Pct. Had Intercepted PUNTS/AVERAGE NET PUNTING AVG. PENALTIES/YARDS	58/436 2543 411/206 50.1 22 98/44.7 37.2 95/798	223.1 42/320 3890 515/298 57.9 18 80/42.0 36.6 98/813	Wonsley Stark Smith COLTS OPPONEN RECEIVING Butler	37 2 2 510 559 G NO. 43	127 1111 0 -10 - 2025 2007 YDS. A'	3.3 18 3.0 13 0.0 0 5.0 -3 4.0 31 3.6 30 /G. LG	0 0 0 13 16 TD	Odom 3-31; Wh Krauss 1-8; Parke US OFFENSE WR Tracy Port LT Chris Hintr Steve Wrig	ite 2-16; Brace er 1-6 SUAL STAI er LDE on, NT ght RDE	Ilin 2-14; Winter 2-11; RTERS DEFENSE Donnell Thompson Leo Wisniewski Blaise Winter
Tackled/Yards Lost Gross Yards Att./Completions Completion Pct. Had Intercepted PUNTS/AVERAGE NET PUNTING AVG.	58/436 2543 411/206 50.1 22 98/44.7 37.2	223.1 42/320 3890 515/298 57.9 18 80/42.0 36.6	Wonsley Stark Smith COLTS OPPONEN RECEIVING Butler Porter	37 2 2 510 559 G NO . 43 39	127 111 0 -10 = 2025 2007 YDS. A' 664 1 590 1	3.3 18 3.0 13 0.0 0 5.0 -3 4.0 311 3.6 30 VG. LG 5.4 74 5.1 63	0 0 0 13 16 TD 6	Odom 3-31; Wh Krauss 1-8; Parke US OFFENSE WR Tracy Port LT Chris Hintr Steve Wrig LG Ben Utt	ite 2-16; Brace er 1-6 SUAL STAI er LDE on, NT ght RDE LOLI	RTERS DEFENSE Donnell Thompson Leo Wisniewski Blaise Winter B Johnie Cooks
Tackled/Yards Lost Gross Yards Att./Completions Completion Pct. Had Intercepted PUNTS/AVERAGE NET PUNTING AVG. PENALTIES/YARDS FUMBLES/BALL LOST	58/436 2543 411/206 50.1 22 98/44.7 37.2 95/798 35/17	223.1 42/320 3890 515/298 57.9 18 80/42.0 36.6 98/813 29/13 50	Wonsley Stark Smith COLTS OPPONEN RECEIVING Butler Porter Bouza	37 2 2 510 559 G NO . 43 39 22	127 111 0 -10 - 2025 2007 YDS. A 664 1 590 1 270 1	3.3 18 3.0 13 0.0 0 5.0 -3 4.0 311 3.6 30 /G. LG 5.4 74 5.1 63 2.3 22	0 0 0 13 16 TD 6 2	Odom 3-31; Wh Krauss 1-8; Parke US OFFENSE WR Tracy Port LT Chris Hint Steve Wrij LG Ben Utt C Ray Donal	ite 2-16; Brace er 1-6 SUAL STAI er LDE en, NT ght RDE LOUI	RTERS DEFENSE Donnell Thompson Leo Wisniewski Blaise Winter Johnie Cooks Cliff Odom
Tackled/Yards Lost Gross Yards Att./Completions Completion Pct. Had Intercepted PUNTS/AVERAGE NET PUNTING AVG. PENALTIES/YARDS FUMBLES/BALL LOST TOUCHDOWNS Rushing Passing	58/436 2543 411/206 50.1 22 98/44.7 37.2 95/738 35/17 28 13	223.1 42/320 3890 515/298 57.9 18 80/42.0 36.6 98/813 29/13 50 16 31	Wonsley Stark Smith COLTS OPPONEN RECEIVING Butler Porter Bouza McMillan	37 2 2 510 559 G NO . 43 39	127 111 0 -10 - 2025 2007 YDS. A' 664 1 590 1 270 1	3.3 18 3.0 0.0 0 5.0 -3 4.0 311 3.6 30 VG. LG 5.4 74 5.1 63 2.3 22 0.6 44	0 0 0 13 16 TD 6 2 0	Odom 3-31; Wh Krauss 1-8; Parke US OFFENSE WR Tracy Port LT Chris Hintr Steve Wrig LG Ben Utt	ite 2-16; Brace er 1-6 SUAL STAI er LDE on, NT ght RDE LOLI	RTERS DEFENSE Donnell Thompson Leo Wisniewski Blaise Winter B Johnie Cooks Cliff Odom Barry Krauss
Tackled/Yards Lost Gross Yards Att./Completions Completion Pct. Had Intercepted PUNTS/AVERAGE NET PUNTING AVG. PENALTIES/YARDS FUNDLES/BALL LOST TOUCHDOWNS Rushing Passing Defense/Kicking	58/436 2543 411/206 50.1 22 98/44.7 37.2 95/798 35/17 28 13 13	223.1 42/320 3890 515/298 57.9 18 80/42.0 36.6 98/813 29/13 50 16 31 3/0	Wonsley Stark Smith COLTS OPPONEN RECEIVING Butler Porter Bouza	37 2 2 510 559 G NO. 43 39 22 19	127 1111 0 -10 - 2025 2007 YDS. A' 664 1 590 1 270 1 201 1	3.3 18 3.0 13 0.0 0 5.0 -3 4.0 311 3.6 30 /G. LG 5.4 74 5.1 63 2.3 22	0 0 0 13 16 TD 6 2 0 0	Odom 3-31; Wh Krauss 1-8; Parke US OFFENSE WR Tracy Port LT Chris Hinte Steve Writ LG Ben Utt C Ray Donal RG Ron Solt	ite 2-16; Brace er 1-6 SUAL STAI er LDE on, NT ght RDE LOLI dson LILB RILE ROL LCB	RTERS DEFENSE Donnell Thompson Leo Wisniewski Blaise Winter Johnie Cooks Cliff Odom Barry Krauss Vernon Maxwell Preston Davis
Tackled/Yards Lost Gross Yards Att./Completions Completion Pct. Had Intercepted PUNTS/AVERAGE NET PUNTING AVG. PENALTIES/YARDS FUMBLES/BALL LOST TOUCHDOWNS Rushing Passing	58/436 2543 411/206 50.1 22 98/44.7 37.2 95/798 35/17 28 13 13	223.1 42/320 3890 515/298 57.9 18 80/42.0 36.6 98/813 29/13 50 16 31	Wonsley Stark Smith COLTS OPPONEN RECEIVING Butler Porter Bouza McMillan Middleton	37 2 2 510 559 G NO. 43 39 22 19 15	127 1111 0 -10 - 2025 2007 YDS. A' 590 1 201 1 112 164 1	3.3 188 3.0 13 0.0 0 0 5.0 -3 4.0 311 3.6 30 VG. LG 5.4 74 5.1 63 2.3 22 0.6 44 7.5 16	0 0 0 13 16 TD 6 2 0 0	Odom 3-31; Wh Krauss 1-8; Parke US OFFENSE WR Tracy Port Chris Hinti Steve Wrii LG Ben Utt C Ray Donal RG Ron Solt RT Jim Mills TE Dave Your WR Ray Butler	ite 2-16; Brace er 1-6 SUAL STAI er LDE on, NT ght RDE LOLI dson LILB RILE	RTERS DEFENSE Donnell Thompson Leo Wisniewski Blaise Winter Johnie Cooks Cliff Odom Barry Krauss Vernon Maxwell Preston Davis
Tackled/Yards Lost Gross Yards Att./Completions Completion Pct. Had Intercepted PUNTS/AVERAGE NET PUNTING AVG. PENALTIES/YARDS FUMBLES/BALL LOST TOUCHOWNS Rushing Passing Defense/Kicking TIME OF POSSESSION	58/436 2543 411/206 50.1 22 98/44.7 37.2 95/798 35/17 28 13 13 1/1 27:24	223.1 42/320 3890 515/298 57.9 18 80/42.0 36.6 98/813 29/13 50 16 31 3/0 32:36	Wonsley Stark Smith COLTS OPPONEN RECEIVING Butler Porter Bouza McMillan Middleton Young	37 2 510 559 G NO. 43 39 22 19 15 14	127 1111 0 -10 - 2025 2007 YDS. A' 664 1 590 1 270 1 112 164 1 135 169 1	3.3 188 3.0 0.0 0 5.0 -3 4.0 311 3.6 30 4G. LG 5.4 74 5.1 63 2.2 22 0.6 44 7.7 5 16 1.7 28 9.6 33 5.4 26	0 0 0 13 16 TD 6 2 0 0 1 1 2	Odom 3-31; Wh Krauss 1-8; Parke US OFFENSE WR Tracy Port LT Chris Hint Steve Wri LG Ben Utt C Ray Donal RG Ron Solt RT Jim Mills TE Dave Your WR Ray Butler QB Mike Page	ite 2-16; Brace er 1-6 SUAL STAI er LDE on, NT ght RDE LOU LULB RILE ROL ug LCB RCB RCB	RTERS DEFENSE Donnell Thompson Leo Wisniewski Blaise Winter B Johnie Cooks Cliff Odom B Barry Krauss Vernon Maxwell Preston Davis Eugene Daniel Mark Kafentzis
Tackled/Yards Lost Gross Yards Att./Completions Completion Pct. Had Intercepted PUNTS/AVERAGE NET PUNTING AVG. PENALTIES/YARDS FUNDLES/BALL LOST TOUCHDOWNS Rushing Passing Defense/Kicking	58/436 2543 411/206 50.1 22 98/44.7 37.2 95/798 35/17 28 13 13 1/1 27:24	223.1 42/320 515/298 57.9 18 80/42.0 36.6 98/813 29/13 50 16 31 3/0 32:36	Wonsley Stark Smith COLTS OPPONEN Butler Porter Bouza McMillan Middleton Young Dickey Sherwin Henry	37 2 2 510 559 G NO. 43 39 22 19 15 14 14 11	127 1111 0 -10 - 2025 2007 YDS. A 664 1 590 1 270 1 112 164 1 135 169 1 139 1	3.3 188 3.0 0.0 0 5.0 -3 4.0 311 3.6 30 4.6 2.6 2.6 2.6 19	0 0 0 13 16 TD 6 2 0 0 1 1 2 0	Odom 3-31; Wh Krauss 1-8; Parke US OFFENSE WR Tracy Port LT Chris Hint Steve Wri LG Ben Utt C Ray Donal RG Ron Solt RT Jim Mills TE Dave Your WR Ray Butler QB Mike Page RB Curtis Dick	tite 2-16; Brace er 1-6 SUAL STAI er LDE er LDE on, NT HDE LOLL discon LILBE ROLL ROLL	RTERS DEFENSE Donnell Thompson Leo Wisniewski Blaise Winter Blaise Winter Blaise Winter Bohnie Cooks Cliff Odom Barry Krauss Wernon Maxwell Preston Davis Eugene Daniel
Tackled/Yards Lost Gross Yards Att/Completions Completion Pct. Had Intercepted PUNTS/AVERAGE NET PUNTING AVG. PENALTIES/YARDS FUMBLES/BALL LOST TOUCHDOWNS Rushing Passing Defense/Kicking TIME OF POSSESSION SCORE BY PERIODS	58/436 2543 411/206 50.1 22 98/44.7 37.2 95/798 35/17 28 13 13 1,1 27:24	223.1 42/320 3890 515/298 57.9 18 80/42.0 36.6 98/813 29/13 50 16 31 3/0 32:36	Wonsley Stark Smith COLTS OPPONEN Butler Porter Bouza McMillan Middleton Young Dickey Sherwin Henry Moore	37 2 2 510 559 G NO. 43 39 22 19 15 14 14 11 11	127 1111 0 -10 -2025 2007 YDS. A 664 1 590 1 201 1 112 164 1 135 169 1 139 1 52	3.3 188 3.0 0.0 0 5.5 0 -3 4.0 311 3.6 30 VG. LG 5.4 74 5.5 1 63 2.3 22 0.6 444 7.5 16 1.7 28 9.6 33 9.6 33 9.6 36 9.6 44 9.6 44 9.6 46 9.6 46	0 0 0 13 16 TD 6 2 0 0 1 1 2 0 0	Odom 3-31; Wh Krauss 1-8; Parke US OFFENSE WR Tracy Port LT Chris Hint Steve Wri LG Ben Utt C Ray Donal RG Ron Solt RT Jim Mills TE Dave Your WR Ray Butler QB Mike Page	tite 2-16; Brace er 1-6 SUAL STAI er LDE er LDE on, NT HDE LOLL discon LILBE ROLL ROLL	RTERS DEFENSE Donnell Thompson Leo Wisniewski Blaise Winter B Johnie Cooks Cliff Odom B Barry Krauss Vernon Maxwell Preston Davis Eugene Daniel Mark Kafentzis
Tackled/Yards Lost Gross Yards Att./Completions Completion Pct. Had Intercepted PUNTS/AVERAGE NET PUNTING AVG. PENALTIES/YARDS FUMBLES/BALL LOST TOUCHDOWNS Rushing Passing Defense/Kicking TIME OF POSSESSION SCORE BY PERIODS COLTS	58/436 2543 411/206 50.1 22 98/44.7 37.2 95/798 35/17 28 13 13 1,1 27:24	223.1 42/320 3890 515/298 57.9 18 80/42.0 36.6 98/813 29/13 50 16 31 3/0 32:36 4 TOTAL 75	Wonsley Stark Smith COLTS OPPONEN RECEIVIN Butler Porter Bouza McMidleton Young Dickey Sherwin Henry Moore Wonsley	37 2 2 510 515 559 G NO. 439 22 19 15 14 14 11 11 11 9	127 1111 0 -10 2025 2007 YDS. A' 590 1 270 1 201 1 112 164 1 135 169 1 139 1 52 47	3.3 188 3.0 0.0 0 0.0 0 -3 4.0 311 3.6 30 VG. LG 5.4 74 5.5 1 63 2.2 2 0.6 44 7.5 166 1.7 28 9.6 33 5.4 26 5.4 26 5.5 1 95 5.8 12 5.2 17	0 0 0 13 16 TD 6 2 0 0 1 2 0 0 2	Odom 3-31; Wh Krauss 1-8; Parke US OFFENSE WR Tracy Port LT Chris Hint Steve Wri LG Ben Utt C Ray Donal RG Ron Solt RT Jim Mills TE Dave Your WR Ray Butler QB Mike Page RB Curtis Dick	tite 2-16; Brace er 1-6 SUAL STAI er LDE er LDE er LOLC in, NT RDE LOLC in RDE ROLC R	RTERS DEFENSE Donnell Thompson Leo Wisniewski Blaise Winter B Johnie Cooks Cliff Odom B Barry Krauss Vernon Maxwell Preston Davis Eugene Daniel Mark Kafentzis
Tackled/Yards Lost Gross Yards Att./Completions Completion Pct. Had Intercepted PUNTS/AVERAGE NET PUNTING AVG. PENALTIES/YARDS FUMBLES/BALL LOST TOUCHDOWNS Rushing Passing Defense/Kicking TIME OF POSSESSION SCORE BY PERIODS COLTS	58/436 2543 411/206 50.1 22 98/44.7 37.2 95/798 35/17 28 13 13 1,1 27:24	223.1 42/320 3890 515/298 57.9 18 80/42.0 36.6 98/813 29/13 50 16 31 3/0 32:36 4 TOTAL 75	Wonsley Stark Smith COLTS OPPONEN Butler Porter Bouza McMillan Middleton Young Dickey Sherwin Henry Moore Wonsley COLTS	37 2 2 510 ITS 559 G NO. 43 39 22 19 15 14 14 11 11 9 9	127 1111 0 -10 - 2025 2007 YDS. A' 590 1 270 1 201 1 112 164 1 135 169 1 139 1 52 47	3.3 188 3.0 0 0.0 0 0.55.0 -3 4.0 311 3.6 30 4/G. LG 5.1 63 2.3 22 0.6 44 7.7.5 16 1.7 28 9.6 33 5.4 26 1.9 5.8 12 5.2 17 74 2.3 74	0 0 0 13 16 TD 6 2 0 0 1 2 0 0 0 2	Odom 3-31; Wh Krauss 1-8; Parke US OFFENSE WR Tracy Port LT Chris Hint Steve Wri LG Ben Utt C Ray Donal RG Ron Solt RT Jim Mills TE Dave Your WR Ray Butler QB Mike Page RB Curtis Dick	tite 2-16; Brace er 1-6 SUAL STAI er LDE er LDE er LOLC in, NT RDE LOLC in RDE ROLC R	RTERS DEFENSE Donnell Thompson Leo Wisniewski Blaise Winter B Johnie Cooks Cliff Odom B Barry Krauss Vernon Maxwell Preston Davis Eugene Daniel Mark Kafentzis
Tackled/Yards Lost Gross Yards Att./Completions Completion Pct. Had Intercepted PUNTS/AVERAGE NET PUNTING AVG. PENALTIES/YARDS FUMBLES/BALL LOST TOUCHDOWNS Rushing Passing Defense/Kicking TIME OF POSSESSION SCORE BY PERIODS COLTS	58/436 2543 411/206 50.1 22 98/44.7 37.2 95/798 35/17 28 13 13 1,1 27:24	223.1 42/320 3890 515/298 57.9 18 80/42.0 36.6 98/813 29/13 50 16 31 3/0 32:36 4 TOTAL 75	Wonsley Stark Smith COLTS OPPONEN RECEIVIN Butler Porter Bouza McMidleton Young Dickey Sherwin Henry Moore Wonsley	37 2 2 510 ITS 559 G NO. 43 39 22 19 15 14 14 11 11 9 9	127 1111 0 -10 - 2025 2007 YDS. A' 590 1 270 1 201 1 112 164 1 135 169 1 139 1 52 47	3.3 188 3.0 0.0 0 0.0 0 -3 4.0 311 3.6 30 VG. LG 5.4 74 5.5 1 63 2.2 2 0.6 44 7.5 166 1.7 28 9.6 33 5.4 26 5.4 26 5.5 1 95 5.8 12 5.2 17	0 0 0 13 16 TD 6 2 0 0 1 2 0 0 0 2	Odom 3-31; Wh Krauss 1-8; Parke US OFFENSE WR Tracy Port LT Chris Hint Steve Wri LG Ben Utt C Ray Donal RG Ron Solt RT Jim Mills TE Dave Your WR Ray Butler QB Mike Page RB Curtis Dick	tite 2-16; Brace er 1-6 SUAL STAI er LDE er LDE er LOLC in, NT RDE LOLC in RDE ROLC R	RTERS DEFENSE Donnell Thompson Leo Wisniewski Blaise Winter B Johnie Cooks Cliff Odom B Barry Krauss Vernon Maxwell Preston Davis Eugene Daniel Mark Kafentzis
Tackled/Yards Lost Gross Yards Att./Completions Completion Pct. Had Intercepted PUNTS/AVERAGE NET PUNTING AVG. PENALTIES/YARDS FUMBLES/BALL LOST TOUCHDOWNS Rushing Passing Defense/Kicking TIME OF POSSESSION SCORE BY PERIODS COLTS	58/436 2543 411/206 50.1 22 98/44.7 37.2 95/798 13 13 1/1 27:24 1 2 3 31 87 46 92 143 74 1	223.1 42/320 3889 515/298 57,98 80/42.0 36.6 98/813 29/13 29/13 310 32.36 4 TOTAL 75 239 005 414	Wonsley Stark Smith COLTS OPPONEN RECEIVIN Butler Porter Bouza McMillan Middleton Young Dickey Sherwin Henry Woorsley COLTS OPPONEN PCT.	37 2 510 1TS 559 G NO. 43 39 22 19 15 14 14 11 11 9 9 9 90 1TS 298	127 111 0 -10 -10 -2025 2007 YDS. A 664 590 1 270 1 112 164 1 135 169 1 139 1 47 2543 3890 1 ATT. Ti	3.3 188 3.0 0 0.0 0 5.0 3 4.0 311 3.6 30 4.0 311 3.6 30 4.0 311 3.6 30 5.4 74 5.1 63 5.2 22 3.0 6 44 7.5 16 7.7 28 9.6 33 5.4 26 19 5.8 12 5.8 12 5.2 17 6.3 33 6.3 1880 6.3 1880	0 0 0 13 16 TD 6 2 0 0 1 2 0 0 0 2 0 0 1 2 0 0 1 1 1 1 1	Odom 3-31; Wh Krauss 1-8; Parks US OFFENSE WR Tracy Port LT Chris Hints Steve Wri LG Ben Utt C Ray Donal RG Ron Solt RT Jim Mills TE Dave Your WR Ray Butler QB Mike Page RB Curtis Offense RB Curtis Offense RB R Curtis Offense RB R Curtis Offense RB R Curtis Offense RB R Curtis Offense RB R Curtis Offense RB R Curtis Offense RB R Curtis Offense RB R Curtis Offense RB R Curtis Offense RB R Curtis Offense RB R Curtis Offense RB R Curtis Offense RB R Curtis Offense RB R Curtis Offense RB R R R R R R R R R R R R R R R R R R	tte 2-16; Brace et 1-6 SUAL STAI et I.DE et I	RTERS Defense Donnell Thompson Leo Wisniewski Blaise Winter Blaise Winter BJohnie Cooks Cliff Odom Barry Krauss Vernon Maxwell Preston Davis Eugene Daniel Mark Kafentzis Nesby Glasgow SACKED RATING
Tackled/Vards Lost Gross Yards Att/Completions Completion Pct. Had Intercepted PUNTS/AVERAGE NET PUNTING AVG. PENALTIES/YARDS FUMBLES/BALL LOST TOUCHDOWN'S Rushing Passing Defense/Kicking TIME OF POSSESSION SCORE BY PERIODS COLTS OPPONENTS PASSING Pagel	58/436 2543 411/206 50.1 22 98/44.7 37.2 95/798 35/17 28 13 13 1,1 17:27:24 1 2 3 31 87 46 92 143 74 1	223.1 42/230 3880 515/288 57,9 18 80/42.0 98/813 29/13 50 16 31 3/0 32:36 4 TOTAL 75 239 414 OMP. YDS.	Wonsley Stark Smith COLTS OPPONEN RECEIVIN Butler Porter Bouza McMillan Middleton Young Dickey Sherwin Henry Moore Wonsley COLTS OPPONEN PCT. 53.8	37 2 510 510 6 8 8 9 22 22 19 15 14 14 11 11 9 9 206 17 298 AVG.J	127 111 0 -10 -10 -2025 2007 YDS. A' 664 1 590 1 201 1 112 164 1 135 169 1 139 1 52 47 2543 1 3890 1 AT. Ti	3.3 183 3.0 133 0.0 0 0.5 0 0 0.5 0 0 3.6 30 4.0 311 3.6 30 4.7 74 5.1 63 2.3 22 2.3 22 2.3 22 2.3 22 2.3 22 2.3 22 2.3 22 2.4 26 2.5 2 17 2.5 80 5.8 12 5.5 2 17 5.8 10 5	0 0 0 13 16 TD 6 2 0 0 1 2 0 0 2 0 0 1 2 0 0 0 1 2 0 0 0 0	Odom 3-31; Wh Krauss 1-8; Parke OFFENSE WR Tracy Port LT Chris Hint Steve Wri Ben Utt C Ray Donal RG RON Solt RT Jim Mills TE Dave Your WR Ray Butler OB Mike Page RB Curtis Dick RB Randy McI	tte 2-16; Brace et r 1-6 SUAL STAI et a. LDE et a. NT NT NT NT NT NT NT NT NT NT NT NT NT	RTERS Defense Donnell Thompson Leo Wisniewski Blaise Winter B Johnie Cooks Cliff Odom Barry Krauss Wernon Maxwell Preston Davis Eugene Daniel Mark Kafentzis Nesby Glasgow SACKED RATING 28/201 71.8
Tackled/Vards Lost Gross Yards Att/Completions Completion Pct. Had Intercepted PUNTS/AVERAGE NET PUNTING AVG. PENALTIES/YARDS FUMBLES/BALL LOST TOUCHDOWNS Rushing Passing Defense/Kicking TIME OF POSSESSION SCORE BY PERIODS COLTS OPPONENTS PASSING Pagel Pagel Schlichter	58/436 2543 411/206 50.1 22 98/44.7 37.2 95/798 35/17 28 13 13 1/1 27:24 1 2 3 31 87 46 92 143 74 1	223.1 42/320 3889 515/298 57,9 18 80/42.0 36.6 99/813 29/13 3/0 32:36 4 TOTAL 31 31 4 TOTAL 4 TOTAL 4 TOTAL 142 66 67 70 60 67	Wonsley Stark Smith COLTS OPPONEN RECEIVIN Butler Porter Bouza McMillan Middleton Young Dickey Sherwin Henry Moore Wonsley COLTS OPPONEN PCT. 53.8 44.3	37 2 2 510 1TS 559 G NO. 43 39 22 19 154 14 11 11 11 11 11 11 19 9 2006 ITS 298 AVG_J 6.7. 5.0	127 1111 0 -10 - 2025 2007 YDS. A' 664 1 270 1 270 1 1112 164 1 135 169 1 139 1 52 47 2543 1 3890 1 ATT. Ti	3.3 183 3.0 0 0.0 0 0.0 0 5.0 3 4.0 311 3.6 30 4.6 5.4 74 5.1 63 5.2 24 7.5 16	0 0 0 0 0 13 16 TD 6 2 0 0 0 0 0 0 0 0 0 0 0 0 0 0 0 0 0 0	Odom 3-31; Wh Krauss 1-8; Parke US OFFENSE WR Tracy Port LT Chris Hints Steve Wri LG Ben Utt C Ray Donal RG Ron Solt RT Jim Mills TE Dave Your WR Ray Butler QB Mike Page RB Curtis Dick RB Randy Mc INT. 8 3.8 7 5.50	tite 2-16; Brace or 1-6 SUAL STAI or LDE or LDE or LDE or LOL cluster ROL ROL ROL ROL ROL ROL ROL ROL	RTERS DEFENSE Donnell Thompson Leo Wisniewski Blaise Winter Blaise Winter Johnie Cooks Cliff Odom Barry Krauss Vernon Maxwell Preston Davis Eugene Daniel Mark Kafentzis Nesby Glasgow SACKED RATING 28/201 71.8 28/201 71.8 23/170 46.2
Tackled/Yards Lost Gross Yards Att/Completions Completion Pet. Had Intercepted PUNTS/AVERAGE NET PUNTING AVG. PENALTIES/YARDS FUMBLES/BALL LOST TOUCHDOWNS Rushing Passing Defense/Kicking TIME OF POSSESSION SCORE BY PERIODS COLTS OPPONENTS PASSING Pagel Schlichter Herrmann	58/436 2543 411/206 50.1 22 98/44.7 37.2 95/798 35/17 28 13 13 1,1 17:27:24 1 2 3 31 87 46 92 143 74 1	223.1 42/320 3880 515/298 57.9 18 80/42.0 36.6 98/813 29/13 50 16 31 3/0 32.36 4 TOTAL 75 239 414	Wonsley Stark Smith COLTS OPPONEN RECEIVIN Butler Porter Bouza McMillan Middleton Young Dickey Sherwin Henry Wonsley COLTS OPPONEN PCT. 53.8 44.3 51.8	37 2 510 510 559 G NO. 43 39 22 19 15 14 14 11 11 11 19 9 9 206 6.7 5.0 6.2	127 111 0 -10 -10 -2025 2007 YDS. A' 664 1 590 1 201 112 164 135 169 1 139 1 52 47 2543 1 3890 1 ATT. Ti 13 1 9	3.3 183 3.0 0.0 0.0 0.0 0.5.0 -3.4 0.0 311 3.6 30 0/G. LG 5.4 74 5.5.1 63 2.3 2.2 0.6 44 7.7.5 166 1.7.7 28 9.6 33 5.4 26 2.5 2.7 74 3.1 80 0 1 T1 88 83 1 1 1 1 1	0 0 0 0 13 13 16 TD 6 2 0 0 1 2 0 0 0 2 0 0 0 13 31 31 D9%	Odom 3-31; Wh Krauss 1-8; Parks OFFENSE WR Tracy Port LT Chris Hint Steve Wri LG Ben Utt C Ray Donal RG Ron Solt RT Jim Mills TE Dave Your WR Ray Butler OB Mike Page RB Curtis Dick RB Randy Mci	tte 2-16; Brace et 1-6 SUAL STAI et	RTERS Defense Donnell Thompson Leo Wisniewski Blaise Winter Blaise Winte
Tackled/Yards Lost Gross Yards Att/Completions Completion Pct. Had Intercepted PUNTS/AVERAGE NET PUNTING AVG. PENALTIES/YARDS FUMBLES/BALL LOST TOUCHDOWNS Rushing Passing Defense/Kicking TIME OF POSSESSION SCORE BY PERIODS COLTS OPPONENTS PASSING Pagel PASSING Pagel Pagel Schlichter Herrmann Dickey Moore	58/436 2543 411/206 50.1 92.2 98/44.7 37.2 95/798 35/17 28 13 13 1/1 27:24 1 2 3 31 87 46 92 143 74 1	223.1 42/320 3880 515/288 57,9 18 80/42.0 38.6 98/813 29/13 30 32.36 4 TOTAL 75 239 005 414	Wonsley Stark Smith COLTS OPPONEN RECEIVIN Butler Porter Bouza McMillan Middleton Young Dickey Sherwin Henry Moore Wonsley COLTS OPPONEN PCT. 53.8 44.3 51.8 100.0	37 2 2 510 559 G NO. 43 39 22 21 19 15 14 11 11 11 11 11 11 19 9 9 206 6.7. 5.0. 6.2. 6.3. 0.0. 0.0.	127 111 0 -10 - 2025 2007 YDS. A 664 1 590 1 1112 1164 1 139 1 139 1 270 2543 1 39 1 477 2543 1 318 47 2543 1 318 47 2547 2543 1 318 47 2547 380 1	33.3 18 33.3	0 0 0 0 13 16 TD 6 2 0 0 0 1 1 2 2 0 0 0 0 13 3 1 3 1 1 1 1 1 1 1 1 1 1 1	Odom 3-31; Wh Krauss 1-8; Parks OFFENSE WI Tracpy Port LT Chris Hints Steve Wri LG Ben Utt GRA Ron Solt TE Dave Your WR Ray Butler OB Mike Page RB Curtis Diol RB Randy McI	te 2-16; Brace et 1-6 SUAL STAI et a. LDE et a. LDE et a. NT NT RDE RULE RTERS Defense Donnell Thompson Leo Wisniewski Blaise Winter Blaise Winter BJohnie Cooks Cliff Odom BBarry Krauss Vernon Maxwell Preston Davis Eugene Daniel Mark Kafentzis Nesby Glasgow SACKED RATING 28/201 71.8 23/170 46.2 7/65 37.8 0/0 158.3 0/0 39.6	
Tackled/Vards Lost Gross Yards Att/Completions Completion Pct. Had Intercepted PUNTS/AVERAGE NET PUNTING AVG. PENAITIES/YARDS FUMBLES/BALL LOST TOUCHDOWNS Rushing Passing Defense/Kicking TIME OF POSSESSION SCORE BY PERIODS COLTS OPPONENTS PASSING Pagel Schlichter Herrmann Dickey Moore	58/436 2543 411/206 50.1 22 98/44.7 37.2 95/798 35/17 28 13 13 1/1 27:24 1 2 3 31 87 46 92 143 74 1	2/23.1 42/23.2 38890 515/288 57.9 18 80/42.0 98/813 29/13 50 16 31 3/0 32:36 4 TOTAL 75 239 414 OMP. YDS. 114 142 29 3553 0 C C	Wonsley Stark Smith COLTS OPPONEN RECEIVIN Butler Porter Bouza McMillat Middleton Young Dickey Sherwin Henry Moore Wonsley COLTS OPPONEN PCT. \$53.8 \$100.0 0.0	37 2 2 510 1TS 559 6 NO. 43 39 22 19 19 14 14 11 11 19 9 206 298 AVGJ 65.0 6.2 63.0 0.0 0.0 0.0	127 111 0 -10 -2025 2007 YDS. A 664 67 67 684 1112 1164 1139 1169 1139 117 2543 1189 117 117 1187 1188 1189 1189 1189 1	33.3 3.3 18.8 3.3 3.3 3.3 3.3 3.3 3.3 3.3 3.3 3.3	0 0 0 0 13 13 16 TD 6 2 0 0 0 1 1 2 0 0 0 0 1 1 3 13 13 13 13 13 15 11 1 1 1 1 1 1	Odom 3-31; Wh Krauss 1-8; Parke US OFFENSE WR Tracy Port LT Chris Hints Steve Wri LG Ben Utt C Ray Donal RG Ron Solt RT Jim Mills TE Dave Your WR Ray Butler OB Mike Page RB Curtis Dick RB Randy Mci	tite 2-16; Brace or 1-6 SUAL STAI er LDE on, NT holdson LILB RILL ROLL ROLL ROLL SEY HILL ROLL ROLL ROLL FS HILL ROLL ROLL ROLL ROLL ROLL ROLL ROLL R	RTERS DEFENSE Donnell Thompson Leo Wisniewski El Blaise Winter B Johnie Cooks Cliff Odom B Barry Krauss Vernon Maxwell Preston Davis Eugene Daniel Mark Kafentzis Nesby Glasgow SACKED RATING 28/201 71.8 23/170 46.2 7/65 37.8 0/0 158.3 0/0 39.6 0/0 0.0
Tackled/Yards Lost Gross Yards Att/Completions Completion Pct. Had Intercepted PUNTS/AVERAGE NET PUNTING AVG. PENALTIES/YARDS FUMBLES/BALL LOST TOUCHDOWNS Rushing Passing Defense/Kicking TIME OF POSSESSION SCORE BY PERIODS COLTS OPPONENTS PASSING Pagel PASSING Pagel Pagel Schlichter Herrmann Dickey Moore	58/436 2543 411/206 50.1 22 98/44.7 37.2 95/798 35/17 28 13 1/1 27:24 1 2 3 31 87 46 92 143 74 1	223.1 42/320 3880 515/288 57,9 18 80/42.0 38.6 98/813 29/13 30 32.36 4 TOTAL 75 239 005 414	Wonsley Stark Smith COLTS OPPONEN RECEIVIN Butler Porter Bouza McMillan Middleton Young Dickey Sherwin Henry Moore Wonsley COLTS OPPONEN PCT. 53.8 44.3 51.8 100.0 0.0 0.0	37 2 2 510 559 G NO. 43 39 22 21 19 15 14 11 11 11 11 11 11 19 9 9 206 6.7. 5.0. 6.2. 6.3. 0.0. 0.0.	127 111 0 -10 -10 -2025 2007 YDS. A' 664 1 270 1 201 1112 164 1 135 169 1 3890 1 ATT. Ti 3 1 9 0 0 0 9 1	33.3 18.8 3.	0 0 0 0 13 16 TD 6 2 0 0 0 1 1 2 2 0 0 0 0 13 3 1 3 1 1 1 1 1 1 1 1 1 1 1	Odom 3-31; Wh Krauss 1-8; Parks OFFENSE WI Tracpy Port LT Chris Hints Steve Wri LG Ben Utt GRA Ron Solt TE Dave Your WR Ray Butler OB Mike Page RB Curtis Diol RB Randy McI	te 2-16; Brace et 1-6 SUAL STAI et a. LDE et a. LDE et a. NT NT RDE RULE RTERS Defense Donnell Thompson Leo Wisniewski Blaise Winter Blaise Winter BJohnie Cooks Cliff Odom BBarry Krauss Vernon Maxwell Preston Davis Eugene Daniel Mark Kafentzis Nesby Glasgow SACKED RATING 28/201 71.8 23/170 46.2 7/65 37.8 0/0 158.3 0/0 39.6	



RECORD: 5-11 COACH: ROD DOWHOWER FOURTH – AFC EASTERN DIVISION

HOME: 4-4 AWAY: 1-7

DIV: 1-7 CONF: 2-10 NCONF: 3-1

		DI	V: 1-7	CONF: 2		NCONF:	3-1			
	SEASON (2-2)			DR TDP TDR		FG S TP	INTERCEPTI			
		TENDANCE	Allegre McMillan	7	36-39 1	16-26 84 42	Daniel Davis	8 2	53 14	6.6 29 0 7.0 7 0
., .	SEATTLE	60,014 46.252	Beach	6		36	Cooks	1	7	7.0 7 0
	@ Chicago @ Denver	71.406	Wonsley	6		36	Anderson	i	1	1.0 1 0
	MINNESOTA	60,006	Capers	1 4		30	Bickett	1	Ó	0.0 0 0
0/30 L Z1-31 I	MIININESUTA	00,000	Bentley	2		12	Krauss	1	0	0.0 0 0
REGIJI AJ	R SEASON (5-11)		Bouza	2		12	Randle	1	0	0.0 0 0
*Sellout	02.10011 (0 11)		Butler Gill	2		12 12	Young COLTS	1 16	0 75	0.0 0 0 4.7 29 0
DATE RESULTS (OPPONENT AT	TENDANCE	Pagel	2		12	OPPONENT		232	4.7 29 U 11.6 41 O
	@ Pittsburgh	57,249	Kofler	1		6	OTT OREST	0 20	202	11.0 41 0
	@ Miami	53,693	Martin	1			PUNTING N			
	DETROIT New York Jets	*60,042 61.987	6Middleton	1		6		78 3584		4 12 68 2
	BUFFALO	*60,003	Young	. 1		6	COLTS OPPONENTS	80 3584 72 2982		4 12 68 2 8 19 64 1
	DENVER	*60.128	Williams Randle	1		6 1 2	UPPUNEN15	12 2982	41.4	8 19 64 1
	@ Buffalo	28,430		22 15 2	36-39 1	16-26 1 320	PUNT RETUR	RNS NO.	FC YD	S. AVG. LG TD
	GREEN BAY	*59,708	OPPONENTS 2			25-31 0 386	Martin	40	7 44	3 11.1 70t 1
11/3 L 17-35 M	NEW YORK JETS	*59,683					Daniel	1		6 6.0 6 0
	@ New England MIAMI	54,176 *59.666	FGS 1-1		-39 40-4		Lowry	1		0 0.0 0 0
	@ Kansas City	21,762	Allegre 0-		5-6 2-6 i-6 2- 6		Young COLTS	0 42	1 9 44	0 0.0 0 0 19 10.7 70t 1
	NEW ENGLAND	*56,740	OPP. 1-		i-6 2-0 I-8 10-12		OPPONENT		8 57	
12/8 L 10-17 @	@ Chicago	59,997	Urr. I-	1 0-0 0	-0 10-12	2 0-2 23-31	OTT OREINT	0 40	0 3/	2 15.5 770 1
	@ Tampa Bay	25,577	Allegre: (39)	(35) (48,51) (40,	29) () (53, 2	28) (41,27,38)	KICKOFF			
12/22 W 34-16 H	HOUSTON	*55,818		26 ,47, 22 ,44) (23) (46) (25)	RETURNS	NO.	YDS.	
TEAM STATISTICS	COLTS	OPP		30 ,55) (33 ,21) ()			Bentley	27	674	25.0 48 0
TOTAL FIRST DOWNS	282	330		51) (22,25 ,52, 40			Martin Williams	32 3	638 44	19.9 36 0 14.7 21 0
Rushing	131	124		(43, 32,30,18 ,28 44 ,26) (29,42) (3			Middleton	1	20	20.0 20 0
Passing	130	192	(43,	44,20) (23,42) (33/ (20) (40	5 ,40/ (43)	Young	2	15	7.5 17 0
Penalty	21	14	RUSHING	NO. YD	S. AVG.	LG TD	Gill	1	6	6.0 6 0
3rd Dwn. M/A/Pct.	81/215/37.7 11 12/17/70.6	03/229/45.0 10/14/71.4	McMillan	190 85			Lee	_1	6	6.0 6 0
4th Dwn. M/A/Pct. TOTAL NET YARDS	5006	5599	Wonsley		16 5.2 38 5.3		COLTS OPPONENT	67	1403	20.9 48 0 20.2 47 0
Avg. Per Game	312.9	349.9	Bentley Gill		38 5.3 32 5.8				1189	
Total Plays	988	1079	Pagel		32 3.6 30 6.4		SACKS: Co	Its 36.0;	Opponents	35.0; Bickett 6-44;
Avg. Per Play	5.1	5.2	Middleton		35 2.7	13 1				5-32; Thompson 4-24;
NET YARDS RUSHING	2439	2145	Dickey	9 3	34 3.8	11 0	1-13; Krauss			2-14; White 1-14; Lee
Avg. Per Game	152.4 485	134.1 539	Kofler		33 8.3	23 1	1-13, Kiduss		-	TERC
Total Rushes NET YARDS PASSING	485 2567	3454	Martin		23 23.0				L STAR	
Avg. Per Game	160.4	215.9	Capers Schlichter		18 6.0 13 6.5		1		ERS IN E	BOLDFACE
Tackled/Yards Lost	35/244	36/267	Butler		-1 -1.0		OFFEI			DEFENSE
Gross Yards	2811	3721	COLTS	485 243				ne Capers	LDE	Donnell Thompson
Att./Completions	468/235	504/275	OPPONENTS	539 214	15 4.0	28 20	LT Chri	s Hinton	NT RDE	Brad White Chris Scott
Completion Pct.	50.2	54.6	DEGENUALO	110 VD				Donaldson	LOLB	Johnie Cooks
Had Intercepted PUNTS/AVERAGE	20 80/44.8	16 72/41.4	RECEIVING Beach	NO. YD 36 37	S. AVG. 76 10.4	LG TD 30 6	RG Ron		LILB	Cliff Odom
NET PUNTING AVG.	34.2	33.0	Wonslev		57 8.6			Baldischw		Barry Krauss
PENALTIES/YARDS	87/678	90/699	Bouza	27 38		40 2		Beach	ROLB	
FUMBLES/BALL LOST	27/14	32/17	Capers		38 17.5		WR/TE Ray	Butler, c Boyer	LCB RCB	Preston Davis Eugene Daniel
TOUCHDOWNS	39	45	Boyer		74 11.0			Pagel	SS	Nesby Glasgow
Rushing Passing	22 15	20 24	McMillan		15 5.2			ly McMilla		Anthony Young
Defense/Kicking	1/1	0/1	Butler Bentlev	19 34 11 8	45 18.2 35 7.7	72t 2 16 0		ge Wonsle		Rohn Stark
TIME OF POSSESSION	28:49	31:11	Martin		28 12.8					
			Williams		75 19.4	30 1				
SCORE BY PERIODS	1 2 3	4 TOTAL	Sherwin	5 6	64 12.8	29 0				
COLTS OPPONENTS	65 98 52 10 81 145 64 9	15 320 16 386	Middleton		54 10.8	34 0				
OFFUNEIN19	01 143 04 5	o 380	Gill Dickev		52 10.4 30 10.0	20 0 11 0				
			Henry		30 10.0 31 15.5					
			Pagel	1 .	6 6.0					
			COLTS	235 281		80t 15				
			OPPONENTS	275 372	21 13.5	59 24				
PASSING		MP. YDS.	PCT.	AVG./ATT.	TD	TD%		NT%	LG	SACKED RATING
Pagel		99 2414	50.5 47.9	6.13	14 1	3.6	15	3.8	80t	25/180 66.0
Kofler Schlichter	48 25	23 284 12 107	47.9 48.0	5.92 4.28	0	2.1 0.0	3 2	6.3 8.0	33t 16t	8/58 47.5 2/6 26.7
Bentley	1	1 6	100.0	6.00	Ö	0.0	Ó	0.0	6t	0/0 158.3
Stark	1	0 0	0.0	0.00	0	0.0	0	0.0	0	0/0 0.0
COLTS OPPONENTS		35 2811 75 3721	50.2 54.6	6.00 7.38	15 24	3.2 4.8	20 16	4.3 3.2	80t 59t	35/244 61.6 36/267 81.1
OLLOMEM19	304 2	.10 3/21	04.0	1.30	24	4.0	10	J.Z	วฮเ	36/267 81.1



RECORD: 3-13 COACH: ROD DOWHOWER (13), RON MEYER (3)

FIFTH – AFC EASTERN DIVISION

HOME: 1-7 AWAY: 2-6

DIV: 1-7 CONF: 2-10 NCONF: 1-3

				DI	V: 1-7	(CONF	: 2 -1	10	NCC	NF:	1	-3						
	PRI	SEASON (1-3)		ı	SCORING	TD	R TDP	TDRT	PAT	FG	S TP	1	INTERCEPTIONS	NO.	YDS.	AVG.	LG	3 1	TD
	RESULTS	OPPONENT	ATTE	NDANCE	Biasucci			2	6-27	13-25	65		Coleman	4	36	9.0	3	1	0
8/8 I	L 14-21	@ Seattle		55,443	Brooks		8				48		Hicks	2	16	8.0	16	6	0
8/16 I	L 21-38	@ Chicago		66,030	Bouza		5				30		Bickett	2	10	5.0	10	0	0
	N 20-13	DETROIT		57,921	Bentley	3					18		Daniel, E.	2	6	3.0		3	0
8/30 I	L 20-23	MINNESOTA		57,969	McMillan	3					18		Daniel, K.	2	5	2.5		5	0
					Hogeboom						6		Holt	1	80	80.0	80	0	0
	REGUL	AR SEASON (3	-13)		Trudeau Wonslev	1					6 6		Hand	1	8	8.0		В	0
*Sellout					Gill	1					6		Armstrong	1	4	4.0	ž.	4	0
	RESULTS	OPPONENT		NDANCE	Daniel			1			6		Cooks	1	1	1.0		1	0
9/7 L	- 000	@ New Englan	nd	55,208	Boyer		1	'			6		COLTS	16	166	10.4			0
9/14 L 9/21 I		@ Miami	DAMO :	51,848	Beach		1				6		OPPONENTS	24	310	12.9	40	0	2
-,		LOS ANGELES		*59,012	Sherwin		1				6								
9/28 L 10/5 L		NEW YORK JE @ San Francis		56,075 57.252	Leiding						1 2							.G BL	
10/3 L		NEW ORLEANS		53,512	COLTS	10			6-27 1		1 229		Stark 76	3432	45.2	5		33	0
10/12 L		@ Buffalo	J	50.050	OPPONEN	TS 14	28	5 4	6-47 2	24-35	0 400		Kiel 5	190	38.0	0		43	0
10/13 L		MIAMI		*58,350									COLTS 81	3622	44.7	5		53	0
11/2 L		CLEVELAND		*57,962	FGS	1-19		30-3					OPPONENTS 67	2725	40.7	4	21 6	60	1
11/9 L		NEW ENGLAN		*56,890	Biasucci	0-0	4-4	2-5			13-25		PUNT RETURNS	NO.	FC '	YDS.	AVG.	10.1	TD
11/16 L		@ New York J		65,149	COLTS OPP.	0-0 2-2	4-4 7-8	2-5 9-13					Brooks	18	7	141	7.8	18	0
11/23 L		@ Houston	,010	31.792	UPP.	2-2	7-8	9-13	6-11	U U-Z	24-35		Martin	17	5	109	6.4	25	0
11/30 L	3-17	SAN DIEGO		47,950	Biasucci	(25	56) (23)	(6N) (4R)	/\ / <u>4</u> 9 F	54) (37 4	6 44)		Jackson	0	1	0	0.4	0	0
12/7 W		@ Atlanta		30,397	Diadaooi		45) (40)						COLTS	35	13	250	7.1	25	0
12/14 W	V 24-14	BUFFALO		52,783			30, 52) (5			.0,==, (0	-1		OPPONENTS	52	5			71t	1
12/21 W	V 30-24	@ Los Angeles	Raiders	41,349	OPP.:		39,49,25			34,48,47	,24)		OFFUNENTS	JZ	J	333	10.3	/ IL	'
		-				() (3	0,46) (37	,50,46)	(29,37)	(51,38)			KICKOFF						
	TATISTICS	COLTS		OPP			31,24) (3			13,26)			RETURNS	NO.	YDS	AVG.	LG	1	TD
	RST DOWNS			334		(19	45,26) (4	16) (20 ,3	2)				Bentley	32	687	21.5			0
Rushin		.77		123	BUGUING			VD0	****				Martin	21	385	18.3			Ō
Passing		173		185	RUSHING McMillan	i	NO.		AVG.				Brooks	8	143	17.9	2	4	Ō
Penalty		28		26	Bentley		189 73	609 351	3.2 4.8				Daniel, K.	5	109	21.8			Ō
		. 78/225/34.7		206/41.7	Gill		73 53	228	4.8				Gill	5	73	14.6	28	В	0
	n. M/A/Pct	. 10/29/34.5 4700		1/5/20.0	Wonsley		60	214	3.6				Wonsley	2	31	15.5	20	0	0
TOTAL NE	er Game	293.8		5701 356.3	Trudeau		13	21	1.6				Williams	1	15	15.0	15	5	0
Total Pl		1046		1051	Kiel		3	20	6.7				COLTS	74	1443	19.5	3	7	0
Avg. Pe		4.5		5.4	Hogeboom	1	10	20	2.0				OPPONENTS	43	827	19.2	41	1	0
	OS RUSHINO			1962	Bouza		1	12	12.0	12	0		SACKS: Colts 24	n. Opr	ononto [20 n. Di	akatt G	E0. U.	and
	er Game	93.2		122.6	Capers		1	11	11.0	11	0		5-32; Thompson						
Total R		407		517	Brooks		4	5	1.3				Cooks 1-13; Odor						
	OS PASSING			3739	COLTS		407	1491	3.7				000KS 1-13, 000I	11 1-10	, brougir	.011 1-3,	Kellal	1-0.3	
	er Game	200.6		233.7	OPPONE	NTS	517	1962	3.8	40	14		US	IAU	. STA	RTER	S		
	d/Yards Lost			24/194	RECEIVIN	ıc	NO.	YDS.	AVG.	LG	TD		PRO B	OWL	ERS IN	BOLD	JFACE		
Gross \	Yards	3615		3933	Bouza	ıu	71	830	11.7	33			OFFENSE			nr	EFENSI	F	
Att./Co	mpletions	586/300		510/306	Brooks		65	1131	17.4				WR Bill Brooks		LDF		onnell T		con
Comple	etion Pct.	51.2		60.0	McMillan		34	289	8.5				LT Chris Hin		NT		illie Bro		
Had Int	tercepted	24		16	Beach		25	265	10.6				LG Ben Utt	ion			ott Kell		JII,
PUNTS/A		81/44.7		67/40.7	Bentley		25	230	9.2				C Ray Dona	ldson	RDI		n Hand		
NET PUNT		36.9		35.5	Boyer		22	237	10.8	38	1		RG Ron Solt		LOL		hnie Co		
PENALTIE		99/880		100/728	Wonsley		16	175	10.9	60	0		RT Kevin Call		1111		iff Odor		
	/BALL LOST			41/19	Gill		16	137	8.6				TE Pat Beach		RIL		eve Ahr		
TOUCHDO		27		47	Capers		9	118	13.1	27			WR Matt Bouz	а	ROI		Jane Bio		
Rushin		10		14	LaFleur		7	56	8.0				QB Jack Trude		LCE		onard (an
Passing		16		28	Harbour		4	46	11.5				RB Randy McI		RCI		igene D		
	e/Kicking	0/1		4/1	Sherwin		3	26	8.7	15			TE/RB Mark Boye		SS		esby Gla		v
TIME OF P	POSSESSION	V 29:12		30:48	Murray		2	34	17.0				George W		FS		wight H		
CCODE D	V DEDIGE		2 4	TOTAL	Martin COLTS		1 300	41 2615	41.0	41 84 t	_		30 ***		. 0		te Ranc		
COLTS	Y PERIODS	S 1 2 3 51 41 5	3 4 5 82	TOTAL 229	OPPONE	UTC	300 306	3615 3933	12.1 12.9						Р		ohn Sta		
OPPONE	NTS	123 101 10		400	SEFUNE	113	300	3333	12.3	121	. 20								
					DOT		AV/2 /-		TC		D0/		INIT 11-						_
PASSING Trudeau	1	ATT. 417	204	P. YDS. 2225	PCT. 48.9		AVG./A		TD 8		0% .9		INT. INT% 18 4.3	0	LG 84t		CKED F 213	53.6	l u 6
Hogeboom	n	144	85	1154	40.9 59.0		8.01		6		.9 I.2		6 4.2		60t		144	81.2	
Kiel		25	11	236	44.0		9.44	1	2	8	3.0		0.0		50t		/42	104.8	8
Bentley		0	200	0	0.0		0.0		0		1.0		0 0.0		0.44		1/7	0.0	
COLTS OPPONEI	NTS	586 510	300 306	3615 3933	51.2 60.0		6.17 7.71		16 28		2.7 5.5		24 4.1 16 3.1		84t 72t		406 194	62.! 89.0	
OI I UNEI		310	300	3333	00.0		1.1		20	-			10 3.1		121	24/	.54	03.0	-



RECORD: 9-6 COACH: RON MEYER FIRST – AFC EASTERN DIVISION

HOME: 4-4 AWAY: 5-2

DIV: 5-3 CONF: 8-6 NCONF: 1-0

PRESEASON (3-1)	יט	SCORING TO	OR TOP TORT	PAT FG S	TP	INTERCEPTIONS NO. YD	S. AVG. LG TD
	45,753 49,304 51,975 50,111	Biasucci Bentley Dickerson S Bouza Brooks Murray	2	24-24 24-27	96 54 30 24 18	Prior 6 5 Tullis 3 Robinson 2 8 Daniel 2 3 Jones 2 2	7 9.5 38 0 0 0.0 0 0 6 43.0 68 0 4 17.0 34 0
REGULAR SEASON (9-6 *Sellout	i)	Jordan Noble	2	7-7 3-5	16 12	Cooks 1	2 2.0 2 0 0 0.0 0 0
	*59,387 57,524 Canceled 9,860 S 34,927	Brown Jones Sherwin Thompson Wonsley Leiding COLTS 14	1 1 1 1 1 4 16 1 3	1 11-31 27-32 1	6 6 6 6 2 300	Glasgow 1	0 0.0 0 0 0 0.0 0 0 2 10.6 68 0 1 11.3 45t 1
10/18 L 7-21 @ Pittsburgh 10/25 W 30-16 NEW ENGLAND 11/1 W 19-14 @ New York Jet	34,627 48,850 s 60,863	FGS 1-19 Biasucci 0-0			238 TOT . 24-27	Stark 61 2440 40.0 Kiel 12 440 36.7 Colquitt 2 61 30.5 COLTS 78 2941 37.7	7 12 63 2 1 1 3 50 0 1 0 0 33 1
11/15 W 40-21 @ Miami 11/22 L 0-24 @ New England 11/29 W 51-27 HOUSTON	60,459 65,433 59,906 54,999	Jordan 0-0 COLTS 0-0 OPP. 0-0	1-1 2-2 6-7 14-14 4-5 8-13	0-2 0-0 6-9 1-2 2	3-5 7-32 5-27	OPPONENTS 82 3048 37.2 PUNT RETURNS NO. FC	15 15 57 3 YDS. AVG. LG TD
12/6 W 9-7 @ Cleveland 12/13 L 3-27 BUFFALO 12/20 W 20-7 @ San Diego 12/27 W 24-6 TAMPA BAY	70,661 60,253 46,211 *60,468	(37	,27,53) (22,32,25 ,37,41) (30) (36,4)	Brooks 22 9 Johnson 9 2 Tullis 4 1 Simmons 2 0	136 6.2 17 0 42 4.7 12 0 27 6.8 10 0 5 2.5 5 0
1/9 L 21-38 @ Cleveland TEAM STATISTICS COLTS TOTAL FIRST DOWNS 285	79,838 OPP 276	OPP.: (42 (42	,20) (27) () (46,33	?) () () () () () () () () () 8) (29) (38,31,49) () 37) (52,37 ,28 ,48, 4 ,47 ,37)		Ahrens 1 0 COLTS 38 12 OPPONENTS 39 9	0 0.0 0 0 210 5.5 17 0 376 9.6 28 0
Rushing 122	97	RUSHING	NO. YDS.		TD	KICKOFF	S. AVG. LG TD
Passing 138 Penalty 25 3rd Dwn. M/A/Pct. 70/201/34.8 4th Dwn. M/A/Pct. 7/16/43.8 10TAL NET YARDS Avg. Per Game 333.0 10tal Plays 968 Avg. Per Play 52 NET YARDS RUSHING 2143 Avg. Per Game 142.9	161 18 85/218/39.0 5/13/38.5 4550 303.3 1003 4.5 1790 119.3	Dickerson Bentley Banks Brown Wonsley McLemore Kiel Trudeau Hogeboom	223 1011 142 631 50 245 19 85 18 71 17 58 4 30 15 7 3 3	4.5 53 4.4 17t 4.9 35 4.5 18 3.9 12 3.4 9 7.5 16 0.5 9 1.0 2	5 7 0 1 1 0 0	Perryman 1 COLTS 55 111	0 22.7 45 0 5 22.5 29 0 7 18.7 27 0 8 16.3 28 0 7 15.7 22 0 5 17.5 18 0 9 19.0 19 0 4 4.0 4 0 5 20.3 45 0
Total Rushes 497 NET YARDS PASSING 2852 Avg. Per Game 190.1 Tackled/Yards Lost 24/190	463 2760 184.0 39/313	Carver Nugent Brooks COLTS	2 3 2 1 2 -2 497 2143	1.5 3 0.5 3 -1.0 1 4.3 53	0 0 0 14	OPPONENTS 60 106 SACKS: Colts 39.0; Oppone Thompson 5-42; Cooks 5-40;	ents 24.0; Bickett 8-62,
Gross Yards 3042 Att./Completions 447/255 Completion Pct. 57.0 Had Intercepted 16	3073 501/250 49.9 20	OPPONENTS RECEIVING Brooks	NO. YDS. 51 722	3.9 51 AVG. LG 14.2 52t	6 TD 3	Krauss 2-18; Wright 1-16; Ha Prior 1-11; Elko 1-10; Benja Glasgow 1-8; Chatman 1-7; Grimsley 1-3; Sally 1-0	and 1-14; Mattiace 1-13; min 1-9; Perryman 1-9;
PUNTS/AVERÁGE 78/37.7 NET PUNTING AVG. 30.8 PENALTIES/YARDS 90/742 FUMBLES/BALL LOST 36/18 TOUCHDOWNS 31 Rushing 14 Passing 16 Defense/Kicking 1/0 TIME OF POSSESSION 30:10	82/37.2 31.0 85/689 43/25 28 6 19 2/1 29:50	Bouza Bentley Beach Murray Dickerson Noble Boyer Sherwin Banks Bellini	42 569 34 447 28 239 20 339 13 133 10 78 10 73 9 86 9 50 5 69	13.5 44t 13.1 72t 8.5 16 17.0 43 10.2 28 7.8 18 7.3 15 9.6 32 5.6 18 13.8 19	4 2 0 3 0 2 0 1 0	USUAL STA PRO BOWLERS I OFFENSE WR Bill Brooks LD LT Chris Hinton NT LG Ben Utt C Ray Donaldson LO	N BOLDFACE DEFENSE E Donnell Thompson Jerome Sally DE Jon Hand LB Johnie Cooks
SCORE BY PERIODS 1 2 3 COLTS 48 120 61 OPPONENTS 61 52 48	4 TOTAL 71 300 77 238	Wonsley Brandes Kearse Hawthorne Jones McLemore Johnson Bryant Utt COLTS OPPONENTS	5 48 5 35 3 56 3 41 3 25 2 9 1 15 1 12 1 -4 255 3042 250 3073	9.6 16 7.0 13 18.7 21 13.7 21 8.3 13 2.5 5 15.0 15 12.0 12 -4.0 -4 11.9 72t 12.3 61t	0 0 0 0 1 0 0 0 0 1 6	RG Ron Solt RT Kevin Call RII TE Pat Beach WR WR Matt Bouza LC OB Jack Trudeau, Gary Hogeboom SS RB Eric Dickerson FS TE/RB Tim Shrewin, Albert Bentley K	B Barry Krauss DLB Duane Bickett B Willie Tullis B Eugene Daniel Nesby Glasgow
PASSING ATT. Trudeau 229 Hogeboom 168 Kiel 33 Salisbury 12 Nugent 5 COLTS 447 OPPONENTS 501	COMP. YDS. 128 1587 99 1145 17 195 8 68 3 47 255 3042 250 3073	PCT. 55.9 58.9 51.5 66.7 60.0 57.0 49.9	AVG./ATT. 6.93 6.82 5.91 5.67 9.40 6.81 6.13	TD TD% 6 2.6 9 5.4 1 3.0 0 0.0 0 0.0 16 3.6 19 3.8		INT. INT% LG 6 2.6 55t 5 3.0 72t 3 9.1 21t 2 16.7 11t 0 0.0 21t 16 3.6 72t 20 4.0 61t	SACKED RATING 13/100 75.4 8/63 85.0 0/0 41.7 1/9 91.3 24/190 75.0 39/313 65.2



RECORD: 9-7 COACH: RON MEYER SECOND – AFC EASTERN DIVISION

HOME: 6-2 AWAY: 3-5

DIV: 5-3 CONF: 7-5 NCONF: 2-2

PRESULTS PRESIDE PRE	Biasucci 39-40 25-32 114 Dickerson 14 1 90 Verdin 4 1 30 Bouza 4 24 Bentley 2 1 18 Brooks 3 18 18 Chandler 3 18 18 Boyer 2 12 12 Damiel 1 6 6	NTERCEPTIONS NO. VDS. AVG. LG TD
9/11 L 13-17 CHICAGO *60,503 9/19 L 17-23 @ Cleveland 75,148 9/25 W 15-13 MIAMI *59,638 10/2 L 17-21 @ New England 58,050	COLTS 23 15 2 39-40 25-32 0 354	PUNTING NO. VDS. AVG. TB IN20 LG BLK. Stark 64 2784 43.5 8 15 65 0 COLTS 64 2784 43.5 8 15 65 0
10/9 L 23-34 @ Buffalo 76,018 10/16 W 35-31 TAMPA BAY 53,335 10/23 W 16-0 @ San Diego 37,322 10/31 W 55-23 DENVER 60,544 11/16 W 38-14 NEW YORK JETS 59,233 11/13 W 20-13 @ Green Bay 53,492 11/20 L 3-12 @ Minnesota 58,342 11/27 W 24-21 NEW ENGLAND *58,157 12/4 W 31-28 @ Miami 45,236 12/10 L 16-34 @ New York Jets 46,284	F6S 1-19 20-29 30-39 40-49 50+ TOT. Biasucci 0-0 8-8 5-6 6-10 6-8 25-32 COLTS 0-0 8-8 5-6 6-10 6-8 25-32 OPP. 1-1 7-9 4-6 5-7 0-2 17-25 Biasucci: (57) (38.53) (30) (50.34.41.51.51.25) (20) (31.49.40.22) (120.44.51) (31.39.27)	OPPONENTS 68 2677 39.4 7 25 74 0 PUNT RETURNS NO. FC YDS. AVG. LG TD Verdin 22 7 239 10.9 73t 1 Brooks 3 0 15 5.0 8 0 Prior 1 5 0 0.0 0 0 COLTS 26 12 254 9.8 73t 1 OPPONENTS 37 3 418 11.3 75t 1
12/18 W 17-14 BUFFALO *59,908 TEAM STATISTICS COLTS OPP	OPP.: (47,26,35) (40,37) (21,29,40) () (31) (52,45,19) (39) () (27) (51) (22,20)	KICKOFF RETURNS NO. YDS. AVG. LG TD
TOTAL FIRST DOWNS	NUSHING	Bentley
PUNTS/AVERAGE 64/43.5 68/39.4	Bellini 5 64 12.8 25 0 Baldinger 1 37 37.0 37 0 Hinton 1 1 1.0 1 0 Donaldson 1 -3 -3.0 -3 0 COLTS 222 2865 12.9 58 15 OPPONENTS 321 3803 11.8 58 21	WR Bill Brooks LDE Donnell Thompson LTC Cris Hinton LG Randy Dixon RDE Jon Hand CC Ray Donaldson RT Joel Patten RILB Ben Utt LILB Freed Young RT Joel Patten RILB Barry Krauss TE Pat Beach ROLB Duane Bickett LCB WRIGHT Clarence Verdin GB Chris Chandler RB Eric Dickerson H-B Mark Boyer SS Freddie Robinson FS Mike Prior
PASSING ATT. COMP. VDS. Chandler 233 129 1619 Hogeboom 131 76 996 Trudeau 34 14 158 Turner 4 3 32 Bentley 1 0 0 COLTS 403 222 2865 OPPONENTS 539 321 3803	55.4 6.95 8 3.4 58.0 7.60 7 5.3 41.2 4.65 0 0.0 75.0 23.00 0 0.0 0.0 0.00 0 0.0 55.1 7.11 15 3.7	NT. NT% LG SACKED RATING 12 5.2 54 18/128 67.2 7 5.3 58 12/88 77.7 3 8.8 48 2/13 19.0 0 0.0 37 2/15 116.7 0 0.0 0 0 0 0 39.6 22 5.5 58 34/244 67.3 15 2.8 58 30/201 82.5



RECORD: 8-8 COACH: RON MEYER SECOND – AFC EASTERN DIVISION

HOME: 6-2 AWAY: 2-6

DIV: 4-4 CONF: 7-5 NCONF: 1-3

		U	IV: 4-4	C	UNF:	: 7-:	j l	NCO	NF: 1	-3					
PRE	SEASON (4-0)		SCORING	TDR	TDP T				S TP	INTERCEPTIONS		YDS.		LG	TD
DATE RESULTS 8/12 W 31-7		TTENDANCE	Biasucci	_		31	1-32 2	1-27	94	Taylor	7	225	32.1	80t	1
8/12 W 31-7 8/19 W 24-23	@ New Orleans @ Green Bay	57,771 30.218	Dickerson	7	1				48	Prior	6	88	14.7	58t	1
8/29 W 30-0	TAMPA BAY	54,750	Bentley	1	3	1			30	Banks	2	13	6.5	11	0
	DENVER	55.128	Brooks		4				24	Young	2	2	1.0	6	0
0,2 11 00 21	DEITTEIT	00,120	Rison		4				24	Daniel	1	34	34.0	34	0
REGULA	AR SEASON (8-8)		Beach		2				12	Plummer	1	18	18.0	18	0
*Sellout			Boyer		2				12	Bickett	1	6	6.0	6	0
DATE RESULTS		TTENDANCE	Trudeau	2					12	Ball	1	5	5.0	5	0
9/10 L 24-30	SAN FRANCISCO		Verdin		1	1			12	COLTS	21	391	18.6	80t	2
9/17 L 17-31	@ Los Angeles Ra		Chandler	1					6	OPPONENTS	17	345	20.3	92t	2
9/24 W 13-9 10/1 W 17-10	ATLANTA	57,816	Dixon			1			6	DURITING NO	vno		- INIO		B
10/1 W 17-10 10/8 W 37-14	@ New York Jet BUFFALO	s 65,542 *58.890	Prior			1			6	PUNTING NO.					BLK.
10/15 L 3-14	@ Denver	74,680	Pruitt		1				6	Stark 79	3392		10 14		1
10/13 L 3-14 10/22 W 23-12	@ Cincinnati	57,642	Taylor			1			6	COLTS 80	3392		10 14		1
10/29 L 20-23 OT	NEW ENGLAND	*59,356	COLTS	11	18		-33 2		0 298	OPPONENTS 65	2702	41.6	7 19	58	2
11/5 L 13-19	@ Miami	52,680	OPPONENT	S 10	15	4 29	3-29 3	2-43	1 301	DUNT DETUDAG	NO.	FO VD			TD
11/12 L 7-30	@ Buffalo	79,256								PUNT RETURNS		FC YD		LG	
11/19 W 27-10	NEW YORK JET:	S *58,236			20-29	30-39			TOT.	Verdin	23	5 29			
11/26 W 10-6	SAN DIEGO	*58,822	Biasucci	2-2	6-6	9-10	3-5		21-27	Rison	2		0 10.0		
12/3 L 16-22	@ New England	32,234	COLTS	2-2	6-6	9-10	3-5			Washington	1		6 6.0		
12/10 W 23-17 OT	CLEVELAND	*58,550	OPP.	2-2 1	0-10	8-12	10-17	2-2	32-43	Prior	0	-	0.0	-	-
12/17 W 42-13	MIAMI	*55,665								COLTS		10 32			
12/24 L 6-41	@ New Orleans	49,009	Biasucci:						D)	OPPONENTS	51	7 55	8 10.9	70t	1
TEAM STATISTICS	COLTS	OPP			(27) (32					KICKOFF					
TOTAL FIRST DOWNS		336			31) (22)						NO	VDC	AVC	10	TD
Rushing	118	126	OPP.:		,31) (40)					RETURNS		YDS.	AVG.	LG	
Passing	140	192			, 23 , 21) (Verdin	19	371	19.5	29	0
Penalty	15	18			42,32) (Bentley	17	328	19.3	29	0
3rd Dwn. M/A/Pct.		95/220/43.2			37 ,34, 2		(48 ,39	9,35)		Pruitt	12	257	21.4	49	0
4th Dwn. M/A/Pct.		4/10/40.0		(43,47,	,44) (21 ,	29)				Rison	8	150	18.8	30	0
TOTAL NET YARDS	4813	5611								Hunter	4	58	14.5	19	0
Avg. Per Game	300.8	350.7	RUSHING				AVG.	LG		COLTS	60	1164	19.4	49	0
Total Plays	979	1109	Dickerson			1311	4.2	21t		OPPONENTS	63	1208	19.2	48	0
Avg. Per Play NET YARDS RUSHING	4.9 i 1853	5.1 2077	Bentley		75	299	4.0	22		SACKS: Colts	16.0: (Opponent	s 28.0:	Hand '	10-85:
Avg. Per Game	115.8	129.8	Trudeau		35	91	2.6	17	_	Johnson 8.5-72.5					
Total Rushes	458	507	Chandler		7	57	8.1	23		2-18; Herrod 2-14					
NET YARDS PASSING	2960	3534	Hunter		13	47	3.6	11		1-14; Armstrong					
Avg. Per Game	185.0	220.9	Verdin		4	39	9.8	26		1-1; Clancy .5-1.5			,	, .	
Tackled/Yards Lost	28/174	46/384	Rison		3	18	6.0	18	-	' '					
Gross Yards	3134	3918	Ramsey		4	5	1.3	3		US	SUAL	. STAF	RTERS		
Att./Completions	493/253	556/322	Brooks		2	-3	-1.5	0	0	PRO B	OWLE	ERS IN	BOLDF	ACE	
Completion Pct.	51.3	57.9	Stark		1	-11	-11.0	-11	0	OFFENSE			DEFE	NSF	
Had Intercepted	17	21	COLTS		458	1853	4.0	26	11	WR Bill Brooks		LDE		II Thom	nnenn
PUNTS/AVERAGE	80/42.4	65/41.6	OPPONEN	ITS !	507	2077	4.1	27	10	LT Chris Hin	lon	NT		/ Armst	
NET PUNTING AVG. PENALTIES/YARDS	32.9 89/704	34.5 103/772								LG Randy Dix		RDF	Jon H		uong
FUMBLES/BALL LOST	33/10	34/15	RECEIVIN	G I		YDS.	AVG.	LG		C Ray Dona		LOLB			
TOUCHDOWNS	33/10	34/15	Brooks		63	919	14.6	55t		RG Ben Utt	iaoUil	LULB	Jeff H		
Rushing	11	10	Rison		52	820	15.8	61	4	RT Kevin Call		RILB	Fredd		
Passing	18	15	Bentley		52	525	10.1	61	3	TE Pat Beach		ROLE		Bicket	+
Defense/Kicking	2/3	2/2	Dickerson		30	211	7.0	22		WR Andre Risc	n	LCB	Chris		LL
TIME OF POSSESSION		32:45	Verdin		20	381	19.1	82t		OB Jack Trude		LUB	John I		
			Beach		14	87	6.2	17		RB Eric Dick		RCB			al
SCORE BY PERIODS		4 OT TOTAL	Boyer		11	58	5.3	15	2					e Danie	#I
COLTS	53 66 53 12		Weathers		6	62	10.3	19t	0	RB Albert Ben	пеу	SS FS	Micha Mike		
	67 82 58 9	1 3 301	Pruitt		5	71	14.2	40	1			1.9	IVIIKE	1101	
OPPONENTS			COLTS		253	3134	12.4	82t	18						
UPPUNEN15								58t		1					
UPPUNENTS			OPPONEN	110	322	3918	12.2	186	10						
	ATT C	OMD VDC								INT INT	,	ıc	CVCh	n DAT	TINC
PASSING		OMP. YDS 190 2317	PCT.		VG./AT		TD	TI	0%	INT. INT%	, 0	LG 71†		D RA	
PASSING Trudeau	ATT. C	OMP. YDS 190 2317 39 537	PCT. 52.5					TI 4	D%	INT. INT% 13 3.6 3 3.8	0	LG 71t 82t	20/12	5	TING 71.3 63.4
PASSING	362	190 2317 39 537 24 280	PCT. 52.5 48.8 48.0		NG./AT 6.40 6.71 5.60		TD 15 2 1	TI 4 2 2 2	D% I.1 I.5	13 3.6 3 3.8 1 2.0	ő	71t 82t 47t	20/12 3/1 4/2	5 : 7 ! 6 !	71.3 63.4 63.8
PASSING Trudeau Chandler Ramsey Bentley	362 80 50 1	190 2317 39 537 24 280 0 0	PCT. 52.5 48.8 48.0 0.0		VG./AT 6.40 6.71 5.60 0.00		TD 15 2 1 0	TI 4 2 2 2 0	D% !.1 !.5 !.0	13 3.6 3 3.8 1 2.0 0 0.0	ő	71t 82t 47t 0	20/12 3/1 4/2 0/	5 : 7 : 6 : 0 :	71.3 63.4 63.8 39.6
PASSING Trudeau Chandler Ramsey Bentley Dickerson	362 80 50 1	190 2317 39 537 24 280 0 0	PCT. 52.5 48.8 48.0 0.0 0.0		VG./AT 6.40 6.71 5.60 0.00 0.00		TD 15 2 1 0 0	TI 4 2 2 2 0 0 0	D% I.1 I.5 I.0 I.0	13 3.6 3 3.8 1 2.0 0 0.0 0 0.0	0	71t 82t 47t 0 0	20/12 3/1 4/2 0/ 1/	5 ; 7 ; 6 ; 0 ;	71.3 63.4 63.8 39.6 0.0
PASSING Trudeau Chandler Ramsey Bentley	362 80 50 1	190 2317 39 537 24 280 0 0	PCT. 52.5 48.8 48.0 0.0 0.0 51.3		VG./AT 6.40 6.71 5.60 0.00		TD 15 2 1 0	TI 4 2 2 2 0 0 0 3	D% !.1 !.5 !.0	13 3.6 3 3.8 1 2.0 0 0.0	ó	71t 82t 47t 0	20/12 3/1 4/2 0/	5 : 7 : 1 : 6 : 1 : 6 : 1 : 6 : 6 : 6 : 4 : 1	71.3 63.4 63.8 39.6



RECORD: 7-9 COACH: RON MEYER THIRD – AFC EASTERN DIVISION

HOME: 3-5 AWAY: 4-4

DIV: 3-5 CONF: 5-7 NCONF: 2-2

				U	IV: 3-5		CONI	-: 5 -7	/ I	ICON	IF: Z	-2						
		SEASON (0-4)			SCORING	TD	R TDP	TDRT	PAT	FG S	S TP	INTE	RCEPTIONS	NO.	YDS	. AVG.	. L(G TE
	SULTS			IDANCE	Biasucci			3	2-33 1	7-24	83	Prior		3	66	22.0	. 3	36 (
8/11 L	7-16	DENVER		51,044	Bentley	4	2				36	Taylo	r	2	51	25.5	4	10 (
	10-13 16-17	@ Seattle PHII ADFI PHIA		52,475 47.999	Hester		6				36	Gran	t	1	25	25.0	25	5t '
	14-17	@ New Orleans		54.796	Brooks		5				30	Herro		1	12			2 (
0/31 L	14-17	@ INEW UITERIS		34,730	Morgan		5				30	Good		1	10			0 (
	REGUI	AR SEASON (7-9	a)		Dickerson	4					24	Bicke		1	9			9 (
*Sellout		02/100/17 (/	-1		Johnson		2				12	COL		9	173			iO 1
	SULTS	OPPONENT	ATTEN	IDANCE	Beach		1				6		ONENTS			10.5		
9/9 L	10-26	@ Buffalo		78.899	George	1					6	UPP	OMEN 12	21	221	10.5	- 35)t
9/16 L	14-16	NEW ENGLAND		49,256	Goode			1			6	DUAL	TING NO	VDC	AVC	TD II	V20 L	LG BLK
9/23 L	10-24	@ Houston		50,093	Grant			1			6		TING NO.	YDS.				
9/30 W	24-23	@ Philadelphia		62,067	Verdin		1				6	Stark		3084	43.4	3		61
10/7 W	23-19	KANSAS CITY		54,950	COLTS			2 2	2 22 4	201 1	-	COL		3084	43.4	3		61 1
10/21 L	17-27	DENVER	*	59,850	OPPONENT	C 45			2-33 17 5-36 37		281 3 353	OPPO	NENTS 58	2435	42.0	2	13	68 (
10/28 L	7-27	MIAMI		59,213	UPPUNEN	15 12	. 20	4 3	5-36 34	2-43	3 353							
11/5 L	7-24	NEW YORK GIAN	VTS *	58,688	FGS	1-19	20-29	30-39	9 40-49	50+	TOT.		T RETURNS					LG TE
11/11 W	13-10	@ New England		28,924			5-6					Verdi		31	3			36 (
11/18 W	17-14	NEW YORK JET		47,283	Biasucci	1-1		7-8			17-24	Gran	t	2	0	6	3.0	6 (
11/25 W	34-20	@ Cincinnati		60,051	COLTS	1-1	5-6	7-8	2-4		17-24	Prior		2	6	0	0.0	0 (
12/2 L	17-20	@ Phoenix		31,885	OPP.	0-0	11-11	13-17	5-10	3-5	32-43	Danie	el	1	0	0	0.0	0 0
12/9 L	7-31	BUFFALO		53,268	D'	10.5	001 /1 /04) /44\ /0	0.04.40	40\ /00 /	10)	COL	rs	36	9	402	11.2	36 (
12/16 W	29-21	@ New York Jet		41,423	Biasucci:							OPP	ONENTS	42	15	334	8.0	32 (
12/22 W	35-28	WASHINGTON		58,173				52, 38) (5	1, 22,26) (49 ,52)	()	•		-			0.0	-
12/30 L	17-23	@ Miami		59,547			,20,37) (KICK	OFF					
TE OT . T		00170		000	OPP.:			,43, 47) (JRNS	NO.	YDS.	AVG	i. LG	G TE
TEAM STATI		COLTS		OPP				(37,39)			42)	Simn		19	348	18.3		
TOTAL FIRST	DOMNS			320		(34,	53) (23,5	io) (29) (3	32,21,29,	40) ()		Verdi		18	350	19.4	-	
Rushing		81		130		(32,	39) (25)	(40) (50,	53,56,29	, 27) (36)					280			
Passing		142		176 14								Gran		15		18.7		-
Penalty 2rd Dun 1	M/A/Dot	22 56/185/30.3	07/5	204/42.6	RUSHING	i	NO.	YDS.		LG	TD	Bentl	ey	11	211	19.2		
4th Dwn. 1				/14/50.0	Dickerson		166	677	4.1	43	4	Ball		1	0	0.0		
TOTAL NET Y		4155	1)	5614	Bentley		137	556	4.1	26t	4	Jarvi		1	0	0.0		
Avg. Per G		259.7		350.9	Trudeau		10	28	2.8	9	0	COL		65	1189	18.3		
Total Plays		874		1034	Clark		7	10	1.4	11	0	OPP	ONENTS	49	961	19.0	38	8 (
Avg. Per P		4.8		5.4	Hester		4	9	2.3	10	0							
NET YARDS F				2212	George		11	2	0.2	6	1	SAC	KS: Colts 2	9.0; Op	onents	51.0; C	lancy 7	.5-57;
Avg. Per G		80.1		138.3	COLTS		335	1282	3.8	43	9	Herro	d 4.5-35.5;	Banks	4.5-25.5	: Hand	3.5-27.	5: Bicket
Total Rush		335		513	OPPONEN	2TI	513	2212	4.3	32	12		5; Faulkner					
NET YARDS F				3402	011011	•••	0.0		4.0	OL.		1.5-1		,, 0	nagaoa	, .	iompoc	
Avg. Per G		179.6		212.6	RECEIVIN	G	NO.	YDS.	AVG.	LG	TD	1.0-1						
Tackled/Ya		51/424		29/203	Bentley	_	71	664	9.4	73	2		U	SUAI	. STA	RTEF	S	
Gross Yard		3297		3605	Brooks		62	823	13.3	75	5		PRO B	OWL	ERS IN	BOL	DFACE	Ε
Att./Comp		488/269		492/301	Hester		54	924	17.1	64t	6							
Completion		55.1		61.2	Morgan		23	364	15.8	42t	5	LA/ID	OFFENSE		105		ENSE	
Had Interc		21		9	Dickerson		18	92	5.1	17	0	WR	Bill Brook	-	LDE			ompson
PUNTS/AVER	RÁGE	72/42.8		58/42.0	Verdin		14	178	12.7	45	1	LT	Zefross M		NT		ey Arm	strong
NET PUNTING	G AVG.	37.4		34.4			12		10.3		1	LG	Randy Dix		RDE	Jon		
		79/590		104/781	Beach			124		21	1	C	Ray Dona		LOLB		Banks	
PENALTIES/Y	ULL LOCT	00/10		25/15	Johnson		5	32	6.4	15t		RG	Brian Balo		LILB		Herrod	
FUMBLES/BA		23/10		00	Clark		5	23	4.6	11	0		Pat Tombe	erlin	RILB	Fred	d Young	J
FUMBLES/BA TOUCHDOWN		33		36	0:			00	0.0	40						-	ne Bicke	αtt
FUMBLES/BA TOUCHDOWN Rushing		33 9		12	Simmons		4	33	8.3	12	0	RT	Kevin Call	,	ROLB	Duar		GLL
FUMBLES/BA TOUCHDOWN Rushing Passing	NS	33 9 22		12 20	Prior		1	40	40.0	40	0	RT			ROLB I CB			
FUMBLES/BA TOUCHDOWN Rushing Passing Defense/K	NS (icking	33 9 22 2/0		12 20 4/0	Prior COLTS		1 269	40 3297	40.0 12.3	40 75	0 22		Brian Balo	linger	LCB	Chris	Goode	е
FUMBLES/BA TOUCHDOWN Rushing Passing	NS (icking	33 9 22 2/0		12 20	Prior	NTS	1	40	40.0	40	0	TE	Brian Balo Pat Beach	linger	LCB RCB	Chris Euge	Goode ne Dan	e niel
FUMBLES/BA TOUCHDOWN Rushing Passing Defense/K TIME OF POS	NS (icking SSESSION	33 9 22 2/0 1 26:27		12 20 4/0 33:33	Prior COLTS	NTS	1 269	40 3297	40.0 12.3	40 75	0 22	TE WR	Brian Balo Pat Beach Jessie He	linger ster	LCB RCB SS	Chris Euge Keith	Goode ne Dan Taylor	e niel
FUMBLES/BA TOUCHDOWN Rushing Passing Defense/K TIME OF POS SCORE BY P	NS (icking SSESSION	33 9 22 2/0 26:27	4	12 20 4/0 33:33	Prior COLTS	VTS	1 269	40 3297	40.0 12.3	40 75	0 22	TE WR QB	Brian Balo Pat Beach Jessie He Jeff Georg	linger ster je	LCB RCB SS FS	Chris Euge Keith Mike	Goode ne Dan Taylor Prior	e niel r
FUMBLES/BA TOUCHDOWN Rushing Passing Defense/K TIME OF POS SCORE BY P COLTS	NS (icking SSESSION PERIODS	33 9 22 2/0 26:27 1 2 3 47 68 85	81	12 20 4/0 33:33 TOTAL 281	Prior COLTS	VTS	1 269	40 3297	40.0 12.3	40 75	0 22	TE WR QB RB	Brian Balo Pat Beach Jessie He Jeff Georg Eric Dicke	linger ster ge rson	LCB RCB SS FS P	Chris Euge Keith Mike Roh	Goode ne Dan Taylor Prior Nark	e niel r
FUMBLES/BA TOUCHDOWN Rushing Passing Defense/K TIME OF POS SCORE BY P	NS (icking SSESSION PERIODS	33 9 22 2/0 26:27		12 20 4/0 33:33	Prior COLTS	NTS	1 269	40 3297	40.0 12.3	40 75	0 22	TE WR QB	Brian Balo Pat Beach Jessie He Jeff Georg	linger ster ge rson	LCB RCB SS FS	Chris Euge Keith Mike Roh	Goode ne Dan Taylor Prior	e niel r
FUMBLES/BA TOUCHDOWN Rushing Passing Defense/K TIME OF POS SCORE BY P COLTS	NS (icking SSESSION PERIODS	33 9 22 2/0 26:27 1 2 3 47 68 85	81	12 20 4/0 33:33 TOTAL 281	Prior COLTS	NTS	1 269	40 3297	40.0 12.3	40 75	0 22	TE WR QB RB	Brian Balo Pat Beach Jessie He Jeff Georg Eric Dicke	linger ster ge rson	LCB RCB SS FS P	Chris Euge Keith Mike Roh	Goode ne Dan Taylor Prior Nark	e niel r
FUMBLES/BA TOUCHDOWN Rushing Passing Defense/K TIME OF POS SCORE BY P COLTS	NS (icking SSESSION PERIODS	33 9 22 2/0 26:27 1 2 3 47 68 85 87 128 43	81	12 20 4/0 33:33 TOTAL 281 353	Prior COLTS OPPONEM	NTS	1 269	40 3297 3605	40.0 12.3	40 75	0 22 20	TE WR QB RB	Brian Balo Pat Beach Jessie He Jeff Georg Eric Dicke	ster ge rson ntley	LCB RCB SS FS P	Chris Euge Keith Mike Roh	s Goode ene Dan n Taylor e Prior n Stark ence V	e niel r
FUMBLES/BA TOUCHDOWN Rushing Passing Defense/K TIME OF POS SCORE BY P COLTS OPPONENTS	NS (icking SSESSION PERIODS	33 9 22 2/0 V 26:27 1 2 3 47 68 85 87 128 43	81 95 COMP	12 20 4/0 33:33 TOTAL 281 353 YDS. 2152	Prior COLTS OPPONEM	NTS	1 269 301 AVG./A	3297 3605	40.0 12.3 12.0 TD 16	40 75 66	0 22 20	TE WR QB RB RB	Brian Balc Pat Beach Jessie He Jeff Georg Eric Dicke Albert Ber	ster ge rson ntley	LCB RCB SS FS P KR	Chris Euge Keith Mike Roh Clar	s Goode ene Dan n Taylor e Prior n Stark ence V	e niel r k Verdin RATING 73.8
FUMBLES/BA TOUCHDOWN Rushing Passing Defense/K TIME OF POS SCORE BY P COLTS OPPONENTS PASSING	NS (icking SSESSION PERIODS	33 9 22 2/0 26:27 1 2 3 47 68 85 87 128 43 ATT. 334 144	81 95 COMP 181 84	12 20 4/0 33:33 TOTAL 281 353 YDS. 2152 1078	Prior COLTS OPPONEN PCT. 54.2 58.3	NTS	1 269 301 AVG./A 6.4 7.4	3297 3605 ATT.	40.0 12.3 12.0 TD 16 6	40 75 66 TD:	0 22 20 20	TE WR QB RB RB INT.	Brian Balc Pat Beach Jessie He Jeff Georg Eric Dicke Albert Ber 1NTS 3.9 4.2	ster ge rson ntley	LCB RCB SS FS P KR	Chris Euge Keith Mike Rohi Clar	Goode ene Dan Taylor Prior n Stark ence V	e niel r k Verdin RATING 73.8 78.4
FUMBLES/BA TOUCHDOWN Rushing Passing Defense/K TIME OF POS SCORE BY P COLTS OPPONENTS PASSING George Trudeau Ferguson	NS (icking SSESSION PERIODS	33 9 22 2/0 26:27 1 2 3 47 68 85 87 128 43 ATT. 334 144 8	81 95 COMP 181 84 2	12 20 4/0 33:33 TOTAL 281 353 2 YDS. 2152 1078 21	Prior COLTS OPPONEN PCT. 54.2 58.3 25.0	NTS	1 269 301 AVG./A 6.4 7.4 2.6	3297 3605 ATT. 4	40.0 12.3 12.0 TD 16 6 0	40 75 66 TD 4.8 4.2	0 22 20 20	TE WR QB RB RB INT.	Brian Balc Pat Beach Jessie He Jeff Georg Eric Dicke Albert Bei	ster ge rson ntley	LCB RCB SS FS P KR	Chris Euge Keith Mike Rohi Clar	Goode ene Dan n Taylor e Prior n Stark ence V CKED I '320 '104 0/0	e niel r k Verdin RATING 73.8 78.4 0.0
FUMBLES/BA TOUCHOOWI Rushing Passing Defense/K TIME OF POS SCORE BY P COLTS OPPONENTS PASSING George Trudeau Ferguson Herrmann	NS (icking SSESSION PERIODS	33 9 22 2/0 26:27 1 2 3 47 68 85 87 128 43 ATT. 334 144 8	81 95 COMP 181 84 2	12 20 4/0 33:33 TOTAL 281 353 YDS. 2152 10788 21 21 6	Prior COLTS OPPONEN PCT. 54.2 58.3 25.0 100.0	NTS	1 269 301 AVG./A 6.4 7.4 2.6 6.0	40 3297 3605 ATT. 4	40.0 12.3 12.0 TD 16 6 0 0	40 75 66 TD' 4.3 4.2 0.0	0 22 20 20	TE WR QB RB RB INT.	Brian Balc Pat Beach Jessie He Jeff Georg Eric Dicke Albert Ber INT' 3.9 4.2 25.0 0.0	ster ge rson ntley	LCB RCB SS FS P KR	Chris Euge Keith Mike Rohi Clar	s Goode ene Dan n Taylor e Prior n Stark ence V CKED I '320 '104 0/0 0/0	e niel r k Verdin RATING 73.8 78.4 0.0 91.7
FUMBLES/BA TOUCHDOWN Rushing Passing Defense/K TIME OF POS SCORE BY P COLTS OPPONENTS PASSING George Trudeau Ferguson Herrmann Stark	NS (icking SSESSION PERIODS	33 9 22 2/0 26:27 1 2 3 47 68 85 87 128 43 ATT. 334 144 8 1	81 95 COMP 181 84 2 1	12 20 4/0 33:33 TOTAL 281 353 2 YDS. 2152 1078 21 6 40	Prior COLTS OPPONEN PCT. 54.2 58.3 25.0 100.0 100.0 100.0	NTS	AVG./. 6.4 7.4 2.6 6.0 40.0	40 3297 3605 ATT. 4	TD 16 6 0 0	40 75 66 TD' 4.8 4.2 0.0 0.0	0 22 20 20 % 3 2 0	TE WR QB RB RB RB	Brian Bald Pat Beach Jessie He Jeff Georg Eric Dicke Albert Ber INT 3.9 4.2 25.0 0.0	ster ge rson ntley	LCB RCB SS FS P KR LG 75 73 13 6 40	Chris Euge Keith Mike Rohi Clar SA(37)	s Goode ene Dan n Taylor e Prior n Stark ence V (320 (104 0/0 0/0 0/0	e niel r k Verdin RATING 73.8 78.4 0.0 91.7 118.8
FUMBLES/BA TOUCHOOWI Rushing Passing Defense/K TIME OF POS SCORE BY P COLTS OPPONENTS PASSING George Trudeau Ferguson Herrmann	NS (icking SSESSION PERIODS S	33 9 22 2/0 26:27 1 2 3 47 68 85 87 128 43 ATT. 334 144 8	81 95 COMP 181 84 2	12 20 4/0 33:33 TOTAL 281 353 YDS. 2152 10788 21 21 6	PCT. 54.2 58.3 25.0 100.0 100.0 55.1	NTS	1 269 301 AVG./A 6.4 7.4 2.6 6.0	40 3297 3605 ATT. 4	40.0 12.3 12.0 TD 16 6 0 0	40 75 66 TD' 4.3 4.2 0.0	0 22 20 % 3 2 0 0 0	TE WR QB RB RB INT.	Brian Balc Pat Beach Jessie He Jeff Georg Eric Dicke Albert Ber INT' 3.9 4.2 25.0 0.0	ster ge rson ntley % 1	LCB RCB SS FS P KR	Chris Euge Keith Mike Rohi Clar SAI 37/ 14/	s Goode ene Dan n Taylor e Prior n Stark ence V CKED I '320 '104 0/0 0/0	e niel r k Verdin RATING 73.8 78.4 0.0 91.7



1991

RECORD: 1-15 COACH: RON MEYER (5), RICK VENTURI (11)

FIFTH-AFC~EASTERN~DIVISION

HOME: 0-8 AWAY: 1-7

DIV: 1-7 CONF: 1-11 NCONF: 0-4

		Di	V. 1-7	COIVI	. 1-1		100	IVI . ()- 4					
PRES	SEASON (1-3)	1		DR TDP				S TP	INTERCEPTION	NS NO.	YDS.	AVG.	LG	TD
		ATTENDANCE	Biasucci		1	4-14 15	5-26	59	Baylor	4	50	12.5	32	0
	@ Denver SEATTLE	75,375 47,943	Hester	5				30	Prior	3	50	16.7	37	0
	NEW ORLEANS	47,943	Brooks	4				24	Daniel	3	22	7.3	12	0
	@ Philadelphia	52,687	Dickerson	2 1				18	Goode	2	27	13.5	27	0
0/20 2 2120	⊕ i illiddolpilld	02,007	Manoa	1				6	Radecic	1	26	26.0	26	0
REGULA	R SEASON (1-15	5)	Verdin		1			6	Herrod	1	25	25.0	25	Ō
*Sellout			COLTS	3 10		4-14 15		0 143	Holloway	1	4	4.0	4	0
DATE RESULTS	OPPONENT /	ATTENDANCE	OPPONENTS 2	22	2 4	6-46 17	-23	1 381	Taylor	0	-2	0.0	-2	0
	NEW ENGLAND	49,961	FGS 1-1	9 20-29	30-39	9 40-49	50+	TOT.	COLTS	15	202	13.5	37	0
	@ Miami	51,155	Biasucci 1-1		3-4	5-13	1-3	15-26	OPPONENTS	16	184	11.5	58	1
	@ Los Angeles Ra		COLTS 1-1		3-4	5-13		15-26	UPPUNENTS	16	184	11.5	58	1
	DETROIT	53,396	OPP. 2-2		6-7	4-7		17-23	PUNTING NO	vne	AVG.	TB IN20	10	BLK.
	@ Seattle	56,656	011. 21	,	0,	• • •	0 0	., 20	Stark 82		42.6	6 14	65	OLN.
	PITTSBURGH	55,383	Biasucci: (44	.52.42.48	(48.21)	(37.47)	20) (54))						
	@ Buffalo	79,015	(19	,54) (26,2	9) (42,34	,49) (45	47,25) (()	COLTS 82			6 14	65	0
	NEW YORK JETS			(35,40)					OPPONENTS 59	2444	41.4	7 15	63	0
	MIAMI	55,899	OPP.: (35	,39,36) (4	8) (33,41	(48, 33)	19) (41)	()()	DUINT DETUN		F0 1/			
	@ New York Jet:		(19) (35 ,45,37	7) (22,44	,22,25) (2	21) () (41	1,25)	PUNT RETURN					
	CHICAGO	*60,519	(24	() (28)					Verdin	25		165 6.5		
	Green Bay @ Mil								Grant	2	2	6 3.0		
	CLEVELAND	*57,539	RUSHING	NO.	YDS.		LG	TD	Prior	0	2	0.0		0
	@ New England	20,131 48,286	Dickerson	167	536	3.2	28	2	COLTS	27	14	171 6.3	22	. 0
	BUFFALO @ Tampa Bay	28,043	Clark	114	366	3.2	25	0	OPPONENTS	47	14	516 11.0	59t	1
12/22 L 3-17	· таптра рау	20,043	Manoa	27	144	5.3	44	1						
TEAM STATISTICS	COLTS	OPP	Johnson	22	94	4.3	15	0	KICKOFF					
TOTAL FIRST DOWNS	236	305	George	16	36	2.3	13	0	RETURNS	NO	. YDS.	AVG.	LG	TD
Rushing	55	140	Perkins	4	11	2.8	4	0	Verdin	36	689	19.1	88t	1
Passing	163	152	Verdin	1	4 -1	4.0 -1.0	4 -1	0	Martin	12	305	25.4	38	0
Penalty	18	13	Herrmann	1	-1 -8		-1 -8	0	Grant	3		6.7	10	0
3rd Dwn. M/A/Pct.		98/199/49.2	Huffman Stark	1	-13	-8.0 -13.0	-8 -13	0	McCloughan	2		17.5	19	0
4th Dwn. M/A/Pct.	10/25/40.0	7/11/63.6	COLTS	354	1169	-13.0 3.3	-13 44	3	McDonald	1		3.0	3	0
TOTAL NET YARDS	3748	5127	OPPONENTS	544	2327	4.3	78t	23	Mrosko	1	-	9.0	9	0
Avg. Per Game	234.3	320.4	OFFUNENTS	344	2321	4.3	701	23	COLTS	55		19.3	88t	1
Total Plays	923	961	RECEIVING	NO.	YDS.	AVG.	LG	TD	OPPONENTS	33			50	0
Avg. Per Play	4.1	5.3	Brooks	72	888	12.3	46	4	UPPUNENTS	33	573	17.4	50	U
NET YARDS RUSHING	1169	2327	Hester	60	753	12.6	49t	5	SACKS: Colts	29.0; 0;	pponents	57.0; Tho	mpsor	n 5-40;
Avg. Per Game	73.1	145.4	Johnson	42	344	8.2	24	0	Hand 5-38; Bi					
Total Rushes	354	544	Dickerson	41	269	6.6	26	1	17.5; Goode 2					
NET YARDS PASSING	2579	2800	Clark	33	245	7.4	23	0	Holloway 1-7;				., ou	.,,
Avg. Per Game	161.2	175.0	Verdin	21	214	10.2	28	0						
Tackled/Yards Lost	57/487	29/202	Mrosko	8	90	11.3	20	0	(JSUAI	L STA	RTERS		
Gross Yards	3066	3002	Bentley	7	42	6.0	11	0	OFFEN:	EF		DEFE	NSF	
Att./Completions	512/305	388/240	Martin	5	79	15.8	25	0	WR Bill Broo	-	LDE			mpson
Completion Pct.	59.6	61.9	Beach	5	56	11.2	27	0	LT Zefross		NT		Davis	1
Had Intercepted PUNTS/AVERAGE	16 82/42.6	15 59/41.4	Huffman	3	14	4.7	7	0			141			
NET PUNTING AVG.	34.8	36.2	Perkins	3	-2	-0.7	3	0	,		RDI		Siragu	Sd
PENALTIES/YARDS	85/689	88/645	Manoa	2	5	2.5	5	0						
FUMBLES/BALL LOST	32/15	21/13	Thornton	1	38	38.0	38	0	RG William		LOL			
TOUCHDOWNS	14	47	Cash	1	18	18.0	18	0	RT Kevin C		LILE		Radeo	IC
Rushing	3	23	Coley	1	13	13.0	13	0	TE Pat Bea		RIL		lerrod	
Passing	10	22	COLTS	305	3066	10.1	49t	10	WR Jessie H		ROI		e Bicke	
Defense/Kicking	0/1	1/1	OPPONENTS	240	3002	12.5	84t	22	QB Jeff Geo		LCE		Goode	
TIME OF POSSESSION		31:55							RB Eric Dic	erson	RCE	B Euger	ne Dan	iiel
									RB Ken Cla	k,	SS	Mich	ael Bal	I
SCORE BY PERIODS	1 2 3	4 OT TOTAL							Anthony	Johnson	n FS	Keith	Taylor	
COLTS	24 54 27	38 0 143							1				,	
OPPONENTS	96 106 88	85 6 381							1					
PASSING		COMP. YDS.	PCT.	AVG./		TD	TD		INT. IN		LG	SACKE		
George	485	292 2910		6.00		10	2.			.5	49t	56/481		73.8
Herrmann	19	11 137	57.9	7.21		0	0.			.8	26t	0/0		40.8
Trudeau	7	2 19		2.71		0	0.0			.3	11t	1/6		0.0
Hilger	1	0 0	0.0	0.00		0	0.1			.0	0	0/0		39.6
COLTS	512	305 3066		5.99		10	2.			.1	49t	57/487		70.2
OPPONENTS	388	240 3002	61.9	7.74	•	22	5.		15 3	.9	84t	29/202		88.7



RECORD: 9-7 COACH: TED MARCHIBRODA THIRD – AFC EASTERN DIVISION

HOME: 4-4 AWAY: 5-3

DIV: 5-3 CONF: 7-7 NCONF: 2-0

PRES	SEASON (2-2)		SCORING	TDR TDP	TDRT	PAT F	G S	TP	INTERCEPTIONS	NO.	YDS.	AVG.	LG TI
		TENDANCE	Biasucci		2	4-24 16	-29	72	Prior	6	44	7.3	19
	NEW ENGLAND	42,786	Culver	7 2				54	Belser	3	27	9.0	21
	SEATTLE	43,727	Cash	3				18	Goode	2	93	46.5	47
	@ Cincinnati	55,362	Johnson	3				18	Stargell	2	26	13.0	15
8/28 W 21-10	@ Kansas City	65,557	Verdin		2			12					
			Arbuckle	1	-			6	Emtman	1	90	90.0	90t
	AR SEASON (9-7)		Brooks	1				6	Bickett	1	14	14.0	14
*Sellout			Emtman	'	1			6	Herrod	1	4	4.0	4
DATE RESULTS	OPPONENT ATT			1	,			6	Banks	1	3	3.0	3
9/6 W 14-3	CLEVELAND	50,766	George						Baylor	1	1	1.0	1 1
9/13 L 10-20	HOUSTON	44,851	Hester	1				6	Daniel	1	0	0.0	0
9/20 L 0-38	@ Buffalo	77,781	Langhorne	1				6					-
10/4 W 24-14	@ Tampa Bay	56,585	Schultz	1				6	Radecic	1	0	0.0	0
10/11 W 6-3 OT	NEW YORK JETS	48,393	COLTS	8 13	3 2	4-24 16	-29 0 2	216	COLTS	20	302	15.1	90t
10/18 L 14-34	SAN DIEGO	48,552	OPPONENT	S 16 14	4 3	3-34 21	-28 1 3	302	OPPONENTS	26	461	17.7	82t
	@ Miami	61,117	FGS	1-19 20-29	30-39	40-49	50+ T0	DT.	PUNTING NO.	YDS.	AVG. 1	TB IN20	LG BLK
11/1 L 0-26	@ San Diego	40,324	Biasucci	0-0 3-3	6-11	6-12	1-3 16-	-29	Stark 83	3716	44.8	7 22	64
11/8 L 0-28	MIAMI	*59,892	COLTS	0-0 3-3	6-11	6-12	1-3 16-		COLTS 83	3716	44.8	7 22	
11/15 L 34-37 OT	NEW ENGLAND	42,631	OPP.	2-2 8-9	6-10	3-4	2-3 21-						
11/22 L 14-30	@ Pittsburgh	51,101	011.	2-2 0-3	0-10	3-4	2-5 21-	20	OPPONENTS 71	3021	42.5	5 24	61
11/29 W 16-13 OT	BUFFALO	50,221	Diagnasia	/\ /27\ /40\ /	4E) (4E 2	0 21 47 4	7\ (44\						
12/6 W 6-0	@ New England	19,429	DIASUCCI:	() (37) (48) (PUNT RETURNS	NO.	FC YE	OS. AVG	i. LG TI
12/13 W 10-6	@ New York Jets	33,684		(31,45,32) (Verdin	24	12 2	268 11.2	2 84t :
12/20 W 16-13	PHOENIX	46,763		(52 ,37,52, 2		30,48) (3	(1)		Prior	1	12	7 7.0	
				(26,59,28,4	2) ()				COLTS	25		75 11.0	
12/27 W 21-17	@ Cincinnati	47,837	OPP.:	(38,20) (27,	29,20) (3	9,52) (49)	(35)						
				(23,27) () (3	3) (54) (3	6.44.18)	31.22.36		OPPONENTS	45	18 3	313 7.0	24
TEAM STATISTICS	COLTS	OPP		(52,44) (37)									
TOTAL FIRST DOWNS	267	314		(,, (,	(,,-	-, (,,	()		KICKOFF				
Rushing	70	129	RUSHING	NO.	YDS.	AVG	LG '	TD	RETURNS	NO.	YDS.	AVG.	LG TI
Passing	174	164	Johnson	178	592	3.3	19	0	Verdin	39	815	20.9	42
Penalty	23	21	Culver	121	321	2.7	36t	7	Ambrose	8	126	15.8	26
3rd Dwn. M/A/Pct.	75/210/35.7 7	0/197/35.5											
4th Dwn. M/A/Pct.	5/8/62.5	6/15/40.0	Clark	40	134	3.4	13	0	Clark	3	54	18.0	20
TOTAL NET YARDS	4368	5074	George	14	26	1.9	13	1	Vanderbeek	1	6	6.0	6
	273.0	317.1	Brooks	2	14	7.0	8	0	COLTS	51	1001	19.6	42
Avg. Per Game			Carthon	4	9	2.3	5	0	OPPONENTS	36	630	17.5	34
Total Plays	969	1004	Trudeau	13	6	0.5	5	0	OI I ONLINIS	30	050	17.5	37
Avg. Per Play	4.5	5.1	Tupa	3	9	3.0	10	0	CACVC. Cales Of	0.0		4 O. Dani	. n F2.
NET YARDS RUSHING	1102	2174	Herrmann	3	-2	-0.7	0	ŏ	SACKS: Colts 39				
Avg. Per Game	68.9	135.9		U									
	00.5		Langharna	1		7.0			Bickett 6.5-47.5;				
			Langhorne	1	-7	-7.0	-7	0	Bickett 6.5-47.5; Emtman 3-29; Si				
Total Rushes	379	495	COLTS	379	−7 1102	2.9	−7 36t	0	Emtman 3-29; Si	agusa 3	3-24; Cor	yatt 2-21	; Herrod
Total Rushes NET YARDS PASSING	379 3266	495 2900		379	-7		−7 36t	0	Emtman 3-29; Si 2-21; Daniel 2-6;	agusa 3	3-24; Cor	yatt 2-21	; Herrod
Total Rushes NET YARDS PASSING Avg. Per Game	379 3266 204.1	495 2900 181.3	COLTS Opponen	379 ITS 495	-7 1102 2174	2.9 4.4	-7 36t 35t	0 8 16	Emtman 3-29; Si 2-21; Daniel 2-6; McClendon 1-2	agusa 3 McCoy	3-24; Cor 1-10; W	yatt 2-21 alker 1-9;	; Herrod
Total Rushes NET YARDS PASSING Avg. Per Game Tackled/Yards Lost	379 3266 204.1 44/318	495 2900 181.3 39/336	COLTS OPPONEN RECEIVING	379 ITS 495 G NO.	-7 1102 2174 YDS.	2.9 4.4 AVG.	-7 36t 35t LG	0 8 16 TD	Emtman 3-29; Si 2-21; Daniel 2-6; McClendon 1-2	agusa 3 McCoy	3-24; Cor 1-10; W	yatt 2-21	; Herrod
Total Rushes NET YARDS PASSING Avg. Per Game Tackled/Yards Lost Gross Yards	379 3266 204.1 44/318 3584	495 2900 181.3 39/336 3236	COLTS OPPONEN RECEIVING Langhorne	379 ITS 495 G NO.	-7 1102 2174 YDS. 811	2.9 4.4 AVG. 12.5	-7 36t 35t LG 34	0 8 16 TD	Emtman 3-29; Si 2-21; Daniel 2-6; McClendon 1-2	ragusa 3 McCoy SUAL	3-24; Cor 1-10; W STAF	yatt 2-21 alker 1-9;	; Herrod ; Hand 1-5;
Total Rushes NET YARDS PASSING Avg. Per Game Tackled/Yards Lost Gross Yards Att./Completions	379 3266 204.1 44/318 3584 546/305	495 2900 181.3 39/336 3236 470/260	COLTS OPPONEN RECEIVING	379 495 G NO. 65 52	-7 1102 2174 YDS.	2.9 4.4 AVG.	-7 36t 35t LG	0 8 16 TD	Emtman 3-29; Si 2-21; Daniel 2-6; McClendon 1-2 U: PRO B	ragusa 3 McCoy SUAL	3-24; Cor 1-10; W STAF	yatt 2-21 alker 1-9; RTERS BOLDF/	; Herrod ; Hand 1-5; ACE
Total Rushes NET YARDS PASSING Avg. Per Game Tackled/Yards Lost Gross Yards Att./Completions Completion Pct.	379 3266 204.1 44/318 3584 546/305 55.9	495 2900 181.3 39/336 3236 470/260 55.3	COLTS OPPONEN RECEIVING Langhorne	379 ITS 495 G NO.	-7 1102 2174 YDS. 811	2.9 4.4 AVG. 12.5	-7 36t 35t LG 34	0 8 16 TD	Emtman 3-29; Si 2-21; Daniel 2-6; McClendon 1-2	ragusa 3 McCoy SUAL	3-24; Cor 1-10; W STAF	yatt 2-21 alker 1-9; RTERS BOLDF/	; Herrod ; Hand 1-5;
Total Rushes NET YARDS PASSING Avg. Per Game Tackled/Yards Lost Gross Yards Att./Completions Completion Pct. Had Intercepted	379 3266 204.1 44/318 3584 546/305 55.9 26	495 2900 181.3 39/336 3236 470/260 55.3 20	COLTS OPPONEN RECEIVING Langhorne Hester	379 495 G NO. 65 52	-7 1102 2174 YDS. 811 792	2.9 4.4 AVG. 12.5 15.2	-7 36t 35t LG 34 81	0 8 16 TD	Emtman 3-29; Si 2-21; Daniel 2-6; McClendon 1-2 US PRO B OFFENSE	agusa 3 McCoy SUAL OWLE	3-24; Cor 1-10; W STAF RS IN	yatt 2-21 alker 1-9; RTERS BOLDF/ DEF	; Herrod ; Hand 1-5; ACE ENSE
Total Rushes NET YARDS PASSING Avg. Per Game Tackled/Yards Lost Gross Yards Att./Completions Completion Pct. Had Intercepted PUNTS/AVERAGE	379 3266 204.1 44/318 3584 546/305 55.9 26 83/44.8	495 2900 181.3 39/336 3236 470/260 55.3 20 71/42.5	COLTS OPPONEN RECEIVIN Langhorne Hester Johnson	379 495 G NO. 65 52 49	-7 1102 2174 YDS. 811 792 517	2.9 4.4 AVG. 12.5 15.2 10.6	-7 36t 35t LG 34 81 57t	0 8 16 TD 1 1 3	Emtman 3-29; Si 2-21; Daniel 2-6; McClendon 1-2 US PRO B OFFENSE WR Reggie La	ragusa 3 McCoy SUAL OWLE	3-24; Cor 1-10; W STAF RS IN	ryatt 2-21 alker 1-9; RTERS BOLDF/ DEF Stev	; Herrod ; Hand 1-5; ACE ENSE re Emtman
Total Rushes NET YARDS PASSING Avg. Per Game Tackled/Yards Lost Gross Yards Att./Completions Completion Pct. Had Intercepted PUNTS/AVERAGE NET PUNTING AVG.	379 3266 204.1 44/318 3584 546/305 55.9 26 83/44.8 39.3	495 2900 181.3 39/336 3236 470/260 55.3 20 71/42.5 37.3	COLTS OPPONEN RECEIVIN Langhorne Hester Johnson Brooks Cash	379 495 G NO. 65 52 49 44 43	-7 1102 2174 YDS. 811 792 517 468 521	2.9 4.4 AVG. 12.5 15.2 10.6 10.6 12.1	-7 36t 35t LG 34 81 57t 26 41	0 8 16 TD 1 1 3 1 3	Emtman 3-29; Si 2-21; Daniel 2-6; McClendon 1-2 US PRO B OFFENSE WR Reggie La LT Zefross M	agusa 3 McCoy SUAL OWLE	3-24; Cor 1-10; W STAF RS IN LDE NT	ryatt 2-21, alker 1-9; RTERS BOLDF/ DEF Stev Tony	; Herrod ; Hand 1-5; ACE ENSE re Emtman ; Siragusa
Total Rushes NET YARDS PASSING Avg. Per Game Tackled/Yards Lost Gross Yards Att./Completions Completion Pct. Had Intercepted PUNTS/AVERAGE	379 3266 204.1 44/318 3584 546/305 55.9 26 83/44.8	495 2900 181.3 39/336 3236 470/260 55.3 20 71/42.5	COLTS OPPONEN RECEIVIN Langhorne Hester Johnson Brooks Cash Culver	379 495 G NO. 65 52 49 44 43 26	-7 1102 2174 YDS. 811 792 517 468 521 210	2.9 4.4 AVG. 12.5 15.2 10.6 10.6 12.1 8.1	-7 36t 35t LG 34 81 57t 26 41 27	0 8 16 TD 1 1 3 1 3 2	Emtman 3-29; Si 2-21; Daniel 2-6; McClendon 1-2 U: PRO B OFFENSE WR Reggie La LT Zefross M LG Randy Dix	agusa 3 McCoy SUAL OWLE nghorne	3-24; Cor 1-10; W STAF RS IN LDE NT RDE	ryatt 2-21, alker 1-9; RTERS BOLDF/ DEF Stev Tony Jon	; Herrod ; Hand 1-5; ACE EENSE re Emtman r Siragusa Hand
Total Rushes NET YARDS PASSING Avg. Per Game Tackled/Yards Lost Gross Yards Att./Completions Completion Pct. Had Intercepted PUNTS/AVERAGE NET PUNTING AVG.	379 3266 204.1 44/318 3584 546/305 55.9 26 83/44.8 39.3	495 2900 181.3 39/336 3236 470/260 55.3 20 71/42.5 37.3	COLTS OPPONEN RECEIVIN Langhorne Hester Johnson Brooks Cash Culver Arbuckle	379 495 G NO. 65 52 49 44 43 26 13	-7 1102 2174 YDS. 811 792 517 468 521 210 152	2.9 4.4 AVG. 12.5 15.2 10.6 10.6 12.1 8.1 11.7	-7 36t 35t LG 34 81 57t 26 41 27 23t	0 8 16 TD 1 1 3 1 3 2	Emtman 3-29; Si 2-21; Daniel 2-6; McClendon 1-2 US: PRO B OFFENSE WR Reggie La LT Zefross M LG Randy Dix C Ray Donal	agusa 3 McCoy SUAL OWLE nghorne	3-24; Cor 1-10; W STAF RS IN LDE NT RDE LOLI	yatt 2-21, alker 1-9; RTERS BOLDF/ DEF Stev Tony Jon B Chip	; Herrod ; Hand 1-5; ACE ENSE re Emtman y Siragusa Hand b Banks
Total Rushes NET YARDS PASSING Avg. Per Game Tackled/Yards Lost Gross Yards Att./Completions Completion Pct. Had Intercepted PUNTS/AVERAGE NET PUNTING AVG. PENALTIES/YARDS FUMBLES/BALL LOST	379 3266 204.1 44/318 3584 546/305 55.9 26 83/44.8 39.3 122/958 24/11	495 2900 181.3 39/336 3236 470/260 55.3 20 71/42.5 37.3 101/836	COLTS OPPONEN RECEIVIN Langhorne Hester Johnson Brooks Cash Culver Arbuckle Clark	379 495 G NO. 65 52 49 44 43 26 13 5	-7 1102 2174 YDS. 811 792 517 468 521 210 152 46	2.9 4.4 AVG. 12.5 15.2 10.6 10.6 12.1 8.1 11.7 9.2	-7 36t 35t LG 34 81 57t 26 41 27 23t 17	0 8 16 TD 1 1 3 1 3 2 1 0	Emtman 3-29; Si 2-21; Daniel 2-6; McClendon 1-2 US PRO B OFFENSE WR Reggie La LT Zefross M C Randy Dix C Ray Donal RG Ron Solt	agusa 3 McCoy SUAL OWLE nghorne	3-24; Cor 1-10; W STAF RS IN LDE NT RDE	yatt 2-21, alker 1-9; RTERS BOLDF/ DEF Stev Tony Jon B Chip	; Herrod ; Hand 1-5; ACE EENSE re Emtman r Siragusa Hand
Total Rushes NET YARDS PASSING Avg. Per Game Tackled/Yards Lost Gross Yards Att./Completions Completion Pct. Had Intercepted PUNTS/AVERAGE NET PUNTING AVG. PENALITES/YARDS TOUCHDOWNS TOUCHDOWNS	379 3266 204.1 44/318 3584 546/305 55.9 26 83/44.8 39.3 122/958 24/11	495 2900 181.3 39/336 3236 470/260 55.3 20 71/42.5 37.3 101/836 28/15 34	COLTS OPPONEN RECEIVIN: Langhorne Hester Johnson Brooks Cash Culver Arbuckle Clark Verdin	379 495 G NO. 65 52 49 44 43 26 13 5 3	-7 1102 2174 YDS. 811 792 517 468 521 210 152 46 37	2.9 4.4 AVG. 12.5 15.2 10.6 10.6 12.1 8.1 11.7 9.2 12.3	-7 36t 35t LG 34 81 57t 26 41 27 23t 17 21	0 8 16 TD 1 1 3 1 3 2 1 0 0	Emtman 3-29; Si 2-21; Daniel 2-6; McClendon 1-2 US: PRO B OFFENSE WR Reggie La LT Zefross M LG Randy Dix C Ray Donal	agusa 3 McCoy SUAL OWLE nghorne	3-24; Cor 1-10; W STAF RS IN LDE NT RDE LOLI	yatt 2-21, alker 1-9; RTERS BOLDF/ DEF Stev Tony Jon B Chip Scot	; Herrod ; Hand 1-5; ACE ENSE re Emtman y Siragusa Hand b Banks
Total Rushes NET YARDS PASSING Avg. Per Game Tackled/Yards Lost Gross Yards Att./Completion Pct. Had Intercepted PUNTS/AVERAGE NET PUNTING AVG. PENALTIES/YARDS FUMBLES/BALL LOST TOUCHDOWNS Rushing	379 3266 204.1 44/318 3584 546/305 55.9 26 83/44.8 39.3 122/958 24/11 24	495 2900 181.3 39/336 3236 470/260 55.3 20 71/42.5 37.3 101/836 28/15 34 16	COLTS OPPONEN RECEIVIN Langhorne Hester Johnson Brooks Cash Culver Arbuckle Clark Verdin Carthon	379 495 G NO. 65 52 49 44 43 266 13 5 3	-7 1102 2174 YDS. 811 792 517 468 521 210 152 46 37 10	2.9 4.4 AVG. 12.5 15.2 10.6 10.6 12.1 8.1 11.7 9.2 12.3 3.3	-7 36t 35t LG 34 81 57t 26 41 27 23t 17 21 6	0 8 16 TD 1 1 3 1 3 2 1 0 0 0 0	Emtman 3-29; Si 2-21; Daniel 2-6; McClendon 1-2 US PRO B OFFENSE WR Reggie La LT Zefross M LG Randy Dix C Ray Donal RT Kevin Call	agusa 3 McCoy BUAL OWLE nghorne oss on dson	3-24; Cor 1-10; W STAF RS IN LDE NT RDE LOLI LILB	yatt 2-21 alker 1-9; RTERS BOLDF/ DEF Stev Tony Jon B Chip Scot Quei	; Herrod ; Hand 1-5; ACE ENSE re Emtman r Siragusa Hand b Banks tt Radecic, ntin Coryatt
Total Rushes NET YARDS PASSING Avg. Per Game Tackled/Yards Lost Gross Yards Att./Completions Completion Pct. Had Intercepted PUNTS/AVERAGE NET PUNTING AVG. PENALTIES/YARDS FUMBLES/BALL LOST TOUCHOOWNS Rushing Passing	379 3266 204.1 44/318 3584 546/305 55.9 26 83/44.8 39.3 122/958 24/11 24 8	495 2900 181.3 39/336 3236 470/260 55.3 20 71/42.5 37.3 101/836 28/15 34 16	COLTS OPPONEN RECEIVIN: Langhorne Hester Johnson Brooks Cash Culver Arbuckle Clark Verdin Carthon Prior	379 495 G NO. 65 52 49 44 43 26 13 5 3 3	-7 1102 2174 YDS. 811 792 517 468 521 210 152 46 37 10	2.9 4.4 AVG. 12.5 15.2 10.6 10.6 12.1 8.1 11.7 9.2 12.3 3.3 17.0	-7 36t 35t LG 34 81 57t 26 41 27 23t 17 21 6 17	0 8 16 TD 1 1 3 1 3 2 1 0 0	Emtman 3-29; Si 2-21; Daniel 2-6; McClendon 1-2 WR PRO B OFFENSE WR Reggie La LT Zefross M LG Randy Dix C Ray Donal RG ROn Solt TE Kerry Casl	SUAL OWLE nghorne oss on dson	3-24; Cor 1-10; W STAF RS IN LDE NT RDE LOLI LILB	yatt 2-21 alker 1-9; RTERS BOLDF/ DEF Stev Tony Jon 3 Chip Scot Quei	; Herrod ; Hand 1-5; ACE ENSE ve Emtman / Siragusa Hand ø Banks tt Radecic, ntin Coryatt Herrod
Total Rushes NET YARDS PASSING Avg. Per Game Tackled/Yards Lost Gross Yards Att./Completions Completion Pct. Had Intercepted PUNTS/AVERAGE NET PUNTING AVG. PENALTIES/YARDS FUMBLES/BALL LOST TOUCHODWNS Rushing Passing Defense/Kicking	379 3266 204.1 44/318 3584 546/305 55.9 26 83/44.8 39.3 122/958 24/11 24 8 13	495 2900 181.3 39/336 3236 470/260 55.3 20 71/42.5 37.3 101/836 28/15 34 16 14	COLTS OPPONEN RECEIVIN Langhome Hester Johnson Brooks Cash Culver Arbuckle Clark Verdin Carthon Frior Schultz	379 495 G NO. 65 52 49 44 43 266 13 5 3 3 1	-7 1102 2174 YDS. 811 792 517 468 521 210 152 46 37 10 17 3	2.9 4.4 AVG. 12.5 15.2 10.6 10.6 12.1 8.1 11.7 9.2 12.3 3.3 17.0 3.0	-7 36t 35t LG 34 81 57t 26 41 27 23t 17 21 6 17 3t	0	Emtman 3-29; Si 2-21; Daniel 2-6; McClendon 1-2 PRO BOFFENSE WR Reggie La LT Zefross M LG Randy Dix C Ray Donal RG Ron Solt RT Kevin Call TE Kerry Casl WR Jessie He	agusa 3 McCoy SUAL OWLE nghorne oss on dson	3-24; Cor 1-10; W STAF RS IN LDE NT RDE LOLI LILB RILE ROL	RTERS BOLDF/ DEF Stev Tony Jon B Chip Scot Quel Jeff B Dual	; Herrod ; Hand 1-5; ACE ENSE re Emtman r Siragusa Hand b Banks tt Radecic, ntin Coryatt Herrod ne Bickett
Total Rushes NET YARDS PASSING Avg. Per Game Tackled/Yards Lost Gross Yards Att./Completions Completion Pct. Had Intercepted PUNTS/AVERAGE NET PUNTING AVG. PENALTIES/YARDS FUMBLES/BALL LOST TOUCHDOWNS Rushing Passing	379 3266 204.1 44/318 3584 546/305 55.9 26 83/44.8 39.3 122/958 24/11 24 8	495 2900 181.3 39/336 3236 470/260 55.3 20 71/42.5 37.3 101/836 28/15 34 16	COLTS OPPONEN RECEIVIN Langhorne Hester Johnson Brooks Cash Culver Arbuckle Clark Verdin Carthon Prior Schultz COLTS	379 495 G NO. 665 52 49 44 43 266 13 3 3 1 1 1 305	-7 1102 2174 YDS. 811 792 517 468 521 210 152 46 37 10 17 3 3584	2.9 4.4 AVG. 12.5 15.2 10.6 10.6 12.1 8.1 11.7 9.2 12.3 3.3 17.0 3.0 11.8	-7 36t 35t LG 34 81 57t 26 41 27 23t 17 21 6 17 3t 81	0	Emtman 3-29; Si 2-21; Daniel 2-6; McClendon 1-2 US PRO B OFFENSE WR Reggie La LT Zefross M LG Randy Dix C Ray Donal RG Ron Solt RT Kerry Casl WR Jessie He UB Jeff Georg	agusa 3 McCoy SUAL OWLE nghorne oss on dson	3-24; Cor 1-10; W STAF RS IN LDE NT RDE LOLI LILB RILE ROL LCB	RTERS BOLDF/ DEF Stev Tony Jon B Chip Scot Quel Jeff B Dual	; Herrod ; Hand 1-5; ACE EENSE re Emtman r Siragusa Hand r Banks tt Radecic, ntin Coryatt Herrod ne Bickett s Goode
Total Rushes NET YARDS PASSING Avg. Per Game Tackled/Yards Lost Gross Yards Att./Completions Completion Pct. Had Intercepted PUNTS/AVERAGE NET PUNTING AVG. PENALTIES/YARDS FUMBLES/BALL LOST TOUCHDOWNS Rushing Passing Defense/Kicking TIME OF POSSESSION	379 3266 204.1 44/318 3584 546/305 55.9 26 83/44.8 39.3 122/958 24/11 24 8 13 1/2 28:17	495 2900 181.3 39/336 3236 470/260 553 20 71/42.5 37.3 101/836 28/15 34 4/0 31:43	COLTS OPPONEN RECEIVIN Langhome Hester Johnson Brooks Cash Culver Arbuckle Clark Verdin Carthon Frior Schultz	379 495 G NO. 665 52 49 44 43 266 13 3 3 1 1 1 305	-7 1102 2174 YDS. 811 792 517 468 521 210 152 46 37 10 17 3	2.9 4.4 AVG. 12.5 15.2 10.6 10.6 12.1 8.1 11.7 9.2 12.3 3.3 17.0 3.0	-7 36t 35t LG 34 81 57t 26 41 27 23t 17 21 6 17 3t 81	0	Emtman 3-29; Si 2-21; Daniel 2-6; McClendon 1-2 US PRO B OFFENSE WR Reggie La LT Zefross M LG Randy Dix C Ray Donal RG RO Solt TE Kerry Casl WR Jessie He OB Jeff Georg RB Anthony J	ragusa 3 McCoy SUAL OWLE nghorne oss on dson	3-24; Cor 1-10; W STAF RS IN LDE NT RDE LOLI LILB RILE ROL LCB RCB	yatt 2-21, alker 1-9; alker 1-9; BOLDF/ DEF Stev Tony Jon B Chip Scoto Que B Jeff B Duar Chris Euge	; Herrod ; Hand 1-5; ACE EENSE re Emtman r Siragusa Hand r Banks tt Radecic, rntin Coryatt Herrod ne Bickett s Goode ene Daniel
Total Rushes NET YARDS PASSING Avg. Per Game Tackled/Yards Lost Gross Yard Att./Completions Completion Pct. Had Intercepted PUNTS/AVERAGE NET PUNTING AVG. PENALTIES/YARDS FUMBLES/BALL LOST TOUCHODWNS Rushing Passing Defense/Kicking TIME OF POSSESSION SCORE BY PERIODS	379 3266 204.1 44/318 3584 546/305 55.9 26 83/44.8 39.3 122/958 24/11 24 8 13 1/2 28:17	495 2990 181.3 39/336 3236 470/260 55.3 20 71/42.5 37.3 101/836 28/15 34 16 14 4/0 31:43	COLTS OPPONEN RECEIVIN Langhorne Hester Johnson Brooks Cash Culver Arbuckle Clark Verdin Carthon Prior Schultz COLTS	379 495 G NO. 665 52 49 44 43 266 13 3 3 1 1 1 305	-7 1102 2174 YDS. 811 792 517 468 521 210 152 46 37 10 17 3 3584	2.9 4.4 AVG. 12.5 15.2 10.6 10.6 12.1 8.1 11.7 9.2 12.3 3.3 17.0 3.0 11.8	-7 36t 35t LG 34 81 57t 26 41 27 23t 17 21 6 17 3t 81	0	Emtman 3-29; Si 2-21; Daniel 2-6; McClendon 1-2 US PRO B OFFENSE WR Reggie La LT Zefross M LG Randy Dix C Ray Donal RG Ron Solt RT Kerry Casl WR Jessie He UB Jeff Georg	ragusa 3 McCoy SUAL OWLE nghorne oss on dson	3-24; Cor 1-10; W STAF RS IN LDE NT RDE LOLI LILB RILE ROL LCB	yatt 2-21, alker 1-9; alker 1-9; BOLDF/ DEF Stev Tony Jon B Chip Scoto Que B Jeff B Duar Chris Euge	; Herrod ; Hand 1-5; ACE EENSE re Emtman r Siragusa Hand r Banks tt Radecic, ntin Coryatt Herrod ne Bickett s Goode
Total Rushes NET YARDS PASSING Avg. Per Game Tackled/Yards Lost Gross Yards Att./Completions Completion Pct. Had Intercepted PUNTS/AVERAGE NET PUNTING AVG. PENALTIES/YARDS FUMBLES/BALL LOST TOUCHDOWNS Rushing Passing Defense/Kicking TIME OF POSSESSION SCORE BY PERIODS COLTS	379 3266 204.1 44/318 3584 546/305 55.9 26 83/44.8 39.3 122/958 24/11 24 8 13 1/2 22 17 2 38 29 38 29 38 39 38 30 30 30 30 30 30 30 30 30 30 30 30 30	495 2990 181.3 39/336 3236 470/260 55.3 20 71/42.5 37.3 101/836 28/15 34 16 14 4/0 31:43	COLTS OPPONEN RECEIVIN Langhorne Hester Johnson Brooks Cash Culver Arbuckle Clark Verdin Carthon Prior Schultz COLTS	379 495 G NO. 665 52 49 44 43 266 13 3 3 1 1 1 305	-7 1102 2174 YDS. 811 792 517 468 521 210 152 46 37 10 17 3 3584	2.9 4.4 AVG. 12.5 15.2 10.6 10.6 12.1 8.1 11.7 9.2 12.3 3.3 17.0 3.0 11.8	-7 36t 35t LG 34 81 57t 26 41 27 23t 17 21 6 17 3t 81	0	Emtman 3-29; Si 2-21; Daniel 2-6; McClendon 1-2 US PRO B OFFENSE WR Reggie La LT Zefross M LG Randy Dix C Ray Donal RG RO Solt TE Kerry Casl WR Jessie He OB Jeff Georg RB Anthony J	ragusa 3 McCoy SUAL OWLE nghorne oss on dson	3-24; Cor 1-10; W STAF RS IN LDE NT RDE LOLI LILB RILE ROL LCB RCB	yatt 2-21, alker 1-9; alker 1-9; BOLDF/ DEF Stev Tony Jon B Chip Scot Que B Dual Chris Euge Johr	; Herrod ; Hand 1-5; ACE EENSE re Emtman r Siragusa Hand r Banks tt Radecic, rntin Coryatt Herrod ne Bickett s Goode ene Daniel
Total Rushes NET YARDS PASSING Avg. Per Game Tackled/Yards Lost Gross Yard Att./Completions Completion Pct. Had Intercepted PUNTS/AVERAGE NET PUNTING AVG. PENALTIES/YARDS FUMBLES/BALL LOST TOUCHODWS Rushing Passing Defense/Kicking TIME OF POSSESSION SCORE BY PERIODS	379 3266 204.1 44/318 3584 546/305 55.9 26 83/44.8 39.3 122/958 24/11 24 8 13 1/2 28:17	495 2990 181.3 39/336 3236 470/260 55.3 20 71/42.5 37.3 101/836 28/15 34 16 14 4/0 31:43	COLTS OPPONEN RECEIVIN Langhorne Hester Johnson Brooks Cash Culver Arbuckle Clark Verdin Carthon Prior Schultz COLTS	379 495 G NO. 665 52 49 44 43 266 13 3 3 1 1 1 305	-7 1102 2174 YDS. 811 792 517 468 521 210 152 46 37 10 17 3 3584	2.9 4.4 AVG. 12.5 15.2 10.6 10.6 12.1 8.1 11.7 9.2 12.3 3.3 17.0 3.0 11.8	-7 36t 35t LG 34 81 57t 26 41 27 23t 17 21 6 17 3t 81	0	Emtman 3-29; Si 2-21; Daniel 2-6; McClendon 1-2 US PRO B OFFENSE WR Reggie La LT Zefross M LG Randy Dix C Ray Donal RG RO Solt TE Kerry Casl WR Jessie He OB Jeff Georg RB Anthony J	ragusa 3 McCoy SUAL OWLE nghorne oss on dson	3-24; Cor 1-10; W STAF RS IN LDE NT RDE LOLI LILB RILE ROL LCB RCB SS	ryatt 2-21, alker 1-9; alker 1-9; BOLDF/ DEF Stev Tony Jon B Chip Scot Quei B Duar Chris Euge Johr Mike	; Herrod ; Hand 1-5; ACE EENSE ve Emtman v Siragusa Hand v Banks tt Radeciva, tt Herrod ne Bickett s Goode ene Daniel n Baylor e Prior
Total Rushes NET YARDS PASSING Avg. Per Game Tackled/Yards Lost Gross Yards Att./Completions Completion Pct. Had Intercepted PUNTS/AVERAGE NET PUNTING AVG. PENALTIES/YARDS FUMBLES/BALL LOST TOUCHDOWNS Rushing Passing Defense/Kicking TIME OF POSSESSION SCORE BY PERIODS COLTS	379 3266 204.1 44/318 3584 546/305 55.9 26 83/44.8 39.3 122/958 24/11 24 8 13 1/2 22 17 2 38 29 38 29 38 39 38 30 30 30 30 30 30 30 30 30 30 30 30 30	495 2990 181.3 39/336 3236 470/260 55.3 20 71/42.5 37.3 101/836 28/15 34 16 14 4/0 31:43	COLTS OPPONEN RECEIVIN Langhorne Hester Johnson Brooks Cash Culver Arbuckle Clark Verdin Carthon Prior Schultz COLTS	379 495 G NO. 665 52 49 44 43 266 13 3 3 1 1 1 305	-7 1102 2174 YDS. 811 792 517 468 521 210 152 46 37 10 17 3 3584	2.9 4.4 AVG. 12.5 15.2 10.6 10.6 12.1 8.1 11.7 9.2 12.3 3.3 17.0 3.0 11.8	-7 36t 35t LG 34 81 57t 26 41 27 23t 17 21 6 17 3t 81	0	Emtman 3-29; Si 2-21; Daniel 2-6; McClendon 1-2 US PRO B OFFENSE WR Reggie La LT Zefross M LG Randy Dix C Ray Donal RG RO Solt TE Kerry Casl WR Jessie He OB Jeff Georg RB Anthony J	ragusa 3 McCoy SUAL OWLE nghorne oss on dson	STARRS IN LDE NT RDE LOLL LILB RILLE RCL LCB RCS FS P	yatt 2-21, alker 1-9; alker 1-9; BOLDF/ DEF Stev Tony Jon B Chip Scot Quel B Duar Chris Euge Johr Mikk	; Herrod ; Hand 1-5; ACE ENSE ve Emtman v Siragusa Hand o Banks tt Radecic, ntin Coryatt Herrod ne Bickett s Goode ene Daniel n n Baylor e Prior n Stark
Total Rushes NET YARDS PASSING Avg. Per Game Tackled/Yards Lost Gross Yards Att./Completions Completion Pct. Had Intercepted PUNTS/AVERAGE NET PUNTING AVG. PENALTIES/YARDS FUMBLES/BALL LOST TOUCHDOWNS Rushing Defense/Kicking TIME OF POSSESSION SCORE BY PERIODS COLTS OPPONENTS	379 3266 204.1 44/318 3584 546/305 55.9 26 83/44.8 39.3 122/958 24/11 24 8 13 1/2 28:17 1 2 3 4 38 29 58 85 80 71 69 79	495 2990 181.3 39/336 3236 470/260 55.3 20 71/42.5 37.3 101/836 28/15 34 16 14 4/0 31:43 OT TOTAL 6 216 3 302	COLTS OPPONEN RECEIVIN Langhorne Hester Johnson Brooks Cash Culver Arbuckle Clark Verdin Carthon Prior Schultz COLTS OPPONEN	379 495 G NO. 65 529 44 43 266 13 5 3 3 3 1 1 1 305 5 1TS 260	-7 1102 2174 YDS. 811 792 517 468 521 210 152 46 37 10 17 3 3584 3236	2.9 4.4 AVG. 12.5 10.6 10.6 12.1 8.1 11.7 9.2 12.3 3.3 17.0 3.0 11.8 11.4	-7 36t 35t LG 81 57t 26 41 27 23t 17 21 6 17 7 3t 81 69t	0	Emtman 3-29; Si 2-21; Daniel 2-6; McClendon 1-2 US PRO B OFFENSE WR Reggie La LT Zefross M LG Randy Dix C Ray Donal RG RO Solt RT Kerry Casl WR Jessie He US Jessie He Anthony J WR Bill Brooks	ragusa 3 McCoy McCoy SUAL OWLE Inghorne dson ster e e obnsss	STAR RS IN LDE NT RDE LOLI LILB RILE ROLL LCB SS FS P KR	RTERS BOLDF/ DEF Stev Tony Jon B Chip Scot Quei B Duan Chris Euge Johr Mike Roh Clar	; Herrod ; Hand 1-5; ACE EENSE the Emtman / Siragusa Hand b Banks tt Radecic, ntin Coryatt Herrod ne Bickett s Goode ene Daniel n Baylor e Prior n Stark rence Verdi
Total Rushes NET YARDS PASSING Avg. Per Game Tackled/Yards Lost Gross Yards Att./Completions Completion Pct. Had Intercepted PUNTS/AVERAGE NET PUNTING AVG. PENALTIES/YARDS FUMBLES/BALL LOST TOUCHDOWNS Rushing Passing Defense/Kicking TIME OF POSSESSION SCORE BY PERIODS COLTS	379 3266 204.1 44/318 3584 546/305 55.9 26 83/44.8 39.3 122/958 24/11 24 8 13 1/2 22 17 2 38 29 38 29 38 39 38 30 30 30 30 30 30 30 30 30 30 30 30 30	495 2990 181.3 39/336 3236 470/260 55.3 20 71/42.5 37.3 101/836 28/15 34 16 14 4/0 31:43 OT TOTAL 6 216 3 302	COLTS OPPONEN RECEIVIN Langhorne Hester Johnson Brooks Cash Culver Arbuckle Clark Verdin Carthon Prior Schultz COLTS OPPONEN	379 495 G NO. 665 52 49 44 43 266 13 3 3 1 1 1 305	-7 1102 2174 YDS. 811 792 517 468 521 210 152 46 37 10 17 3 3584 3236	2.9 4.4 AVG. 12.5 15.2 10.6 10.6 12.1 8.1 11.7 9.2 12.3 3.3 17.0 3.0 11.8	-7 36t 35t LG 34 81 57t 26 41 27 23t 17 21 6 17 3t 81	0	Emtman 3-29; Si 2-21; Daniel 2-6; McClendon 1-2 US PRO B OFFENSE WR Reggie La LT Zefross M LG Randy Dix C Ray Donal RG RO Solt TE Kerry Casl WR Jessie He OB Jeff Georg RB Anthony J	ragusa 3 McCoy McCoy SUAL OWLE Inghorne dson ster e e obnsss	STARRS IN LDE NT RDE LOLL LILB RILLE RCL LCB RCS FS P	RTERS BOLDF/ DEF Stev Tony Jon B Chip Scot Quei B Duan Chris Euge Johr Mike Roh Clar	; Herrod ; Hand 1-5; ACE ENSE ve Emtman v Siragusa Hand o Banks tt Radecic, ntin Coryatt Herrod ne Bickett s Goode ene Daniel n n Baylor e Prior n Stark
Total Rushes NET YARDS PASSING Avg. Per Game Tackled/Yards Lost Gross Yards Att./Completions Completion Pct. Had Intercepted PUNTS/AVERAGE NET PUNTING AVG. PENALTIES/YARDS FUMBLES/BALL LOST TOUCHDOWNS Rushing Defense/Kicking TIME OF POSSESSION SCORE BY PERIODS COLTS OPPONENTS	379 3266 204.1 44/318 3584 546/305 55.9 26 83/44.8 39.3 122/958 24/11 24 8 13 1/2 28:17 1 2 3 4 38 29 58 85 80 71 69 79	495 2900 181.3 39/336 3236 470/260 55.3 20 71/42.5 31 101/836 28/15 34 16 14 4/0 31:43 OT TOTAL 6 216 3 3002	COLTS OPPONEN RECEIVINI Langhome Hester Johnson Brooks Cash Culver Arbuckle Clark Verdin Carthon Prior Schultz COLTS OPPONEN	379 495 G NO. 65 529 44 43 266 13 5 3 3 3 1 1 1 305 5 1TS 260	-7 1102 2174 YDS. 811 792 517 468 521 210 152 46 37 10 17 3 3584 3236	2.9 4.4 AVG. 12.5 10.6 10.6 12.1 8.1 11.7 9.2 12.3 3.3 17.0 3.0 11.8 11.4	-7 36t 35t LG 81 57t 26 41 27 23t 17 21 6 17 7 3t 81 69t	0	Emtman 3-29; Si 2-21; Daniel 2-6; McClendon 1-2 US PRO B OFFENSE WR Reggie La LT Zefross M LG Randy Dix C Ray Donal RG RO Solt RT Kerry Casl WR Jessie He US Jessie He Anthony J WR Bill Brooks	ragusa 3 McCoy McCoy SUAL OWLE Inghorne dson ster e e bhnson	STAR RS IN LDE NT RDE LOLI LILB RILE ROLL LCB SS FS P KR	RTERS BOLDF/ DEF Stev Tony Jon B Chip Scot Quei B Duan Chris Euge Johr Mike Roh Clar	; Herrod ; Hand 1-5; ACE EENSE re Emtman r Siragusa Hand b Banks tt Radecic, ntin Coryatt Herrod ne Bickett s Goode ene Daniel n Baylor e Prior n Stark rence Verdi ED RATING
Total Rushes NET YARDS PASSING Avg. Per Game Tackled/Yards Lost Gross Yards Att./Completions Completion Pct. Had Intercepted PUNTS/AVERAGE NET PUNTING AVG. PENALTIES/YARDS FUMBLES/BALL LOST TOUCHDOWNS Rushing Passing Defense/Kicking TIME OF POSSESSION SCORE BY PERIODS COLTS OPPONENTS PASSING George	379 3266 204.1 44/318 3584 5549/305 55.9 26 83/44.8 39.3 122/958 24/11 24 8 13 1/2 28:17 1 2 3 4 38 29 58 85 80 71 69 79	495 2990 181.3 39/336 470/260 470/260 71/42.5 37.3 101/836 28/15 34 16 14 4/0 31:43 0T TOTAL 6 216 3 302 WP. YDS 57	COLTS OPPONEN RECEIVINI Langhorne Hester Johnson Brooks Cash Culver Arbuckle Clark Verdin Carthon Prior Schultz COLTS OPPONEN	379 495 6 NO. 6 552 49 44 43 26 13 3 3 3 3 1 1 1 305 1TS 260	-7 1102 2174 YDS. 811 792 517 468 521 210 152 46 37 10 17 3 3 3584 3236	2.9 4.4 AVG. 12.5 15.2 10.6 10.6 12.1 11.7 9.2 12.3 3.3 17.0 3.0 11.8 12.4	-7 36t 35t LG 34 81 57t 26 41 27 23t 17 21 6 17 3t 81 69t TD% 2.3	0	Emtman 3-29; Si 2-21; Daniel 2-6; McClendon 1-2 US PRO B OFFENSE WR Reggie La LT Zefross M LG Randy Dix C Ray Donal RG Ron Solt RT Kerry Casl WR Jeff Georg RB Anthony J WR Bill Brooks	ragusa 3 McCoy McCoy SUAL OWLE Inghorne dson ster e e bhnson	3-24; Cord 1-10; W STAF RS IN LDE NT RDE LOLI LILB RILE ROL LCB RCB SS FS P KR LG 57t	yatt 2-21 alker 1-9; RTERS BOLDF-F Steven Steven Steven Outline Scott Outline Scott Ou	; Herrod ; Hand 1-5; ACE EENSE ve Emtman , Siragusa Hand , Banks tt Radecic, ntin Coryatt Herrod ne Bickett s Goode ene Daniel n Baylor e Prior n Stark reence Verdit EB B AG1.56 3 61.55
Total Rushes NET YARDS PASSING Avg. Per Game Tackled/Yards Lost Gross Yards Att./Completions Completion Pct. Had Intercepted PUNTS/AVERAGE NET PUNTING AVG. PENALTIES/YARDS FUMBLES/BALL LOST TOUCHDOWNS Rushing Defense/Kicking TIME OF POSSESSION SCORE BY PERIODS COLTS OPPONENTS	379 3266 204.1 44/318 3584 546/305 55.9 26 83/44.8 39.3 122/958 24/11 24 8 13 1/2 28:17 1 2 3 4 38 29 58 85 80 71 69 79 ATT. Coll 306 16 181 11	495 2990 181.3 39/336 3236 470/260 55.3 20 71/42.5 37.3 101/836 28/15 34 16 14 4/0 31:43 0T TOTAL 6 216 3 302	COLTS OPPONEN RECEIVINI Langhome Hester Johnson Brooks Cash Culver Arbuckle Clark Verdin Carthon Prior COLTS OPPONEN PCT. 54.6 58.0	379 495 6 NO. 6 552 49 444 433 266 13 3 3 1 1 305 1TS 260	-7 1102 2174 YDS. 811 792 517 468 521 2100 152 46 37 10 17 3 3584 3236	2.9 4.4 AVG. 12.5 15.2 10.6 10.6 12.1 8.1 11.7 9.2 12.3 3.3 17.0 3.0 11.8 11.8 12.4	-7 36t 35t LG 34 81 57t 26 41 27 23t 17 21 6 17 3t 81 69t	0	Emtman 3-29; Si 2-21; Daniel 2-6; McClendon 1-2 US PRO B OFFENSE WR Reggie La LT Zefross M LG Randy Dix C Ray Donal RG RG RO Solt TE Kerry Casl WR Jessie He OB Jeff Georg RB Anthony J WR Bill Brooks	ragusa 3 McCoy McCoy SUAL OWLE Inghorne dson ster e e bhnson	3-24; Cord 1-10; W STAFRS IN LDE NT RDE LOLL LILB RILL ROLL LCB SS FS FS P KR LG 57t 81t	yait 2-21 alker 1-9; RTERS BOLDFF Stev Tony Jon 3 Chipi Scoto Queue Chris Euge Johr Mikk Roho E27/188	; Herrod ; Hand 1-5; ACE EENSE RE EERTMan y Siragusa Hand) Banks It Radecic, ntin Coryatt Herrod ne Bickett se Goode ene Daniel n Baylor e Prior n Stark rence Verdi D RATING 5 61.5 6 68.6
Total Rushes NET YARDS PASSING Avg. Per Game Tackled/Yards Lost Gross Yard Att./Completions Completion Pct. Had Intercepted PUNTS/AVERAGE NET PUNTING AVG. PENALTIES/YARDS FUMBLES/BALL LOST TOUCHODWNS Rushing Passing Defense/Kicking TIME OF POSSESSION SCORE BY PERIODS COLTS OPPONENTS PASSING George Trudeau Tupa	379 3266 204.1 44/318 3894 546/305 55.9 26 83/44.8 39.3 122/958 24/11 24 8 13 1/2 28:17 1 2 3 4 38 29 58 85 80 71 69 79 ATT. COI 306 181 1 12 33 1	495 2900 181.3 39/336 3236 470/280 55.3 20 71/42.5 37.3 37.3 101/836 14 4/0 31:43 40 TOTAL 6 216 3 302 40 FT 107.5 1271 17 1556	COLTS OPPONEN RECEIVINI Langhome Hester Johnson Brooks Cash Culver Arbuckle Clark Verdin Carthon Prior Schultz COLTS OPPONEN	379 495 495 495 552 49 494 443 266 13 33 11 1 305 ITS 260	-7 1102 2174 YDS. 811 792 517 468 521 2100 152 46 37 10 17 3 33584 3236	2.9 4.4 AVG. 12.5 15.2 10.6 12.1 8.1 11.7 9.2 12.3 3.3 17.0 3.0 11.8 12.4 TD 7	-7 36t 35t LG 34 81 57t 23t 17 21 6 6 17 3t 81 69t TD% 2.3 2.2 3.0 30	0	Emtman 3-29; Si 2-21; Daniel 2-6; McClendon 1-2 US PRO B OFFENSE WR Reggie La LT Zefross M LG Randy Dix C Ray Donal TE Kevin Call TE Kerry Casl WR Jessie Manthony J WR Bill Brooks	ragusa 3 McCoy McCoy SUAL OWLE Inghorne dson ster e e bhnson	3-24; Cord 1-10; W STAFRS IN LDE NT RDE LOULULB ROLL LCB RCB SS FS P KR LG S7th LG S1th 19th 19th 19th 19th 19th 19th 19th 1	yait 2-21 alker 1-9; RTERS BOLDF/F Stev Tony, Jon 3 Chip Scot Queff Ueff Ueff Ueff Ueff Ueff Ueff Ueff	; Herrod ; Hand 1-5; ACE ENSE re Emtman r Siragusa Hand b Banks tt Radecic, ntin Coryatt Herrod ne Bickett se Goode ene Daniel n Baylor e Prior n Stark rence Verdi D RATING 3 61.5 6.66.6 0 49.6
Total Rushes NET YARDS PASSING Avg. Per Game Tackled/Yards Lost Gross Yards Att./Completions Completion Pct. Had Intercepted PUNTS/AVERAGE NET PUNTING AVG. PENALTIES/YARDS FUMBLES/BALL LOST TOUCHDOWNS Rushing Passing Defense/Kicking TIME OF POSSESSION SCORE BY PERIODS COLTS OPPONENTS PASSING George Trudeau Tupa Herrmann	379 3266 204.1 44/318 3584 5549/305 55.9 26 83/44.8 39.3 122/958 24/11 24 8 13 1/2 28:17 1 2 3 4 38 29 58 85 80 71 69 79	495 2990 1813 39/336 319/336 470/260 470/260 71/42.5 37.3 101/836 16 14 4/0 31:43 OT TOTAL 6 216 3 302 WP. YDS 57 1966 155 11271 156	COLTS OPPONEN RECEIVINI Langhorne Hester Johnson Brooks Cash Culver Arbuckle Clark Verdin Carthon Prior Schultz COLTS OPPONEN PCT. 54.6 58.0 58.0 55.5 55.5 62.5	379 495 495 495 495 494 444 43 266 13 3 3 3 1 1 1 305 1TS 260 AVG_/. 7.0 4.7 7.3 3	77 1102 2174 YDS. 8111 792 5177 4688 521 1210 2152 466 377 10 177 3384 3236 ATT. 2 2 2 2 3 3 8 8	2.9 4.4 AVG. 12.5 15.2 10.6 12.1 8.1 11.7 9.2 12.3 3.3 17.0 11.8 12.4 TD 7 4 1	-7 36t 35t LG 34 81 157t 21 23t 17 21 6 6 17 3t 81 69t 41 22 3.0 0 4.2 4.2 4.2	0	Emtman 3-29; Si 2-21; Daniel 2-6; McClendon 1-2 US PRO B OFFENSE WR Reggie La LT Zefross M LG Randy Dix C Ray Donal RG Ron Solt Kerry Casl WR Jeff Georg RB Anthony J WR Bill Brooks	ragusa 3 McCoy McCoy SUAL OWLE Inghorne dson ster e e bhnson	3-24; Coro 1-10; W STAFRS IN LDE NT RDE LOLL LILB RILE ROL LCB SS FS P KR LG 57t 81t 19t 27t	yatt 2-21 alker 1-9; RTERS BOLDF// DEF Steves Tony, Jon Oueue Que Q	; Herrod ; Hand 1-5; ACE ENSE we Entman of Siragusa Hand of Banks therrod ne Bickett s Goode ene Daniel n Baylor e Prior n Stark ence Verdi D RATING 3 61.5 6 68.6 6 81.4 9.6
Total Rushes NET YARDS PASSING Avg. Per Game Tackled/Yards Lost Gross Yards Att./Completions Completion Pct. Had Intercepted PUNTS/AVERAGE NET PUNTING AVG. PENALTIES/YARDS FUMBLES/BALL LOST TOUCHDOWNS Rushing Defense/Kicking TIME OF POSSESSION SCORE BY PERIODS COLTS OPPONENTS PASSING George Trudeau Tupa Herrmann Stark	379 3266 204.1 44/318 3584 546/305 55.9 26 83/44.8 39.3 12/2/958 24/11 24 8 13 1/2 28:17 1 2 3 4 38 29 58 85 80 71 69 79 ATT. Col 306 181 181 181 33 24 1	495 2990 181.3 39/336 3236 470/260 55.3 271/42.5 37.3 101/836 28/15 34 16 14 4/0 31:43 0T TOTAL 6 216 3 302 MP. YDS 37 1963 55 1277 15 177 1	COLTS OPPONEN RECEIVINI Langhome Hester Johnson Brooks Cash Culver Arbuckle Clark Verdin Carthon Prior Schultz COLTS OPPONEN PCT. 54.6 58.0 51.5 62.5 100.0	379 495 495 495 49 494 433 26 133 3 1 1 305 260 AVG./ 6.4 7.0.7 7.3 17.0.0 17.0 17.0 17.0 17.0 17.0 17.0 17	77 1102 2174 YDS. 8111 792 517 4688 521 2100 152 46 377 3 35844 3236	2.9 4.4 AVG. 12.5 15.2 10.6 10.6 10.6 12.1 8.1 11.7 9.2 12.3 3.3 3.0 11.8 12.4 TD 7 4 1 1	-7 36t 35t LG 34 81 17 27 23t 17 17 16 69t -7 10% 2.3 2.3 2.3 2.3 2.3 2.0 0.0 0.0 17 16 17 17 18 18 18 18 18 18 18 18 18 18 18 18 18	0	Emtman 3-29; Si 2-21; Daniel 2-6; McClendon 1-2 US PRO B OFFENSE WR Reggie La LT Zefross M LG Randy Dix C Ray Donal RG RG RO Solft TE Kerry Casl WR Jessie He OB Jeff Georg RB Anthony J WR Bill Brooks	ragusa 3 McCoy McCoy SUAL OWLE Inghorne dson ster e e bhnson	3-24; Cord 1-10; W STAFRS IN LDE NT RDE LOLL LILB RILE RCB SS FS P KR LG 57t 81t 19t 17t	yatt 2-21 alker 1-9; RTERS BOLDF/ DEF Steve Tony Oueue Oueue Chris Euggg Roh Roh Clar 1/8 5/44 1/7 0/00/0000	; Herrod ; Hand 1-5; ACE EENSE re Emtman y Siragusa Hand b Banks tt Radecic, ntin Coryatt Herrod ne Bickett s Goode ene Daniel n Baylor e Prior n Stark rence Verdi 5 61.5 68.6 0 49.6 0 118.8
Total Rushes NET YARDS PASSING Avg. Per Game Tackled/Yards Lost Gross Yards Att./Completions Completion Pct. Had Intercepted PUNTS/AVERAGE NET PUNTING AVG. PENALTIES/YARDS FUMBLES/BALL LOST TOURDLOWNS Rushing Passing Defense/Kicking TIME OF POSSESSION SCORE BY PERIODS COLTS OPPONENTS PASSING George Trudeau Tupa Herrmann Stark	379 3266 204.1 44/318 3584 546/305 55.9 26 83/44.8 39.3 122/958 24/11 24 8 13 1/2 28:17 1 2 3 4 38 29 58 85 80 71 69 79 ATT. Coll 306 181 11 24 1 1 1	495 2900 1811.3 39/336 3236 470/280 75.5 3 20 71/42.5 37.3 101/836 16 14 4/0 31:43 16 6 216 3 302 17 17 15 15 177 15 17 10 0 0 0 7 10 1813 17 1 17 1 10 1 1 17 1 10 1 1 1 1	COLTS OPPONEN RECEIVINI Langhome Hester Johnson Brooks Cash Culver Carthon Prior Scholts OPPONEN PCT. 54.6 58.0 58.0 58.1 51.5 62.5 100.0	379 495 495 495 6 NO. 655 552 49 49 443 266 13 3 3 1 1 1 305 1TS 260 AVG./ 6.4 7.0 4.7 7.3 17.0 0.0 0.0	-7 1102 2174 YDS. 8111 792 517 468 521 210 152 46 37 10 17 3 3584 3236	2.9 4.4 AVG. 12.5 15.2 10.6 10.6 12.1 11.7 9.2 12.3 3.3 17.0 3.0 11.8 12.4 11.8 12.4	-7 36t 35t LG 34 81 57t 226 41 27 23t 17 3t 81 69t	0	Emtman 3-29; Si 2-21; Daniel 2-6; McClendon 1-2 U:	ragusa 3 McCoy McCoy SUAL OWLE Inghorne dson ster e e bhnson	3-24; Cord 1-10; W STAF RS IN LDE NT RDE LOLI LILB RILE ROL LCB RCS SS P KR LG 19th 19th 19th 17th 17th 0	yatt 2-21 alker 1-9; RTERS BOLDF/ DEF Stev Tony Jon On	; Herrod ; Hand 1-5; ACE ENSE te Entman Siragusa Hand Banks Banks Herrod ne Bickett s Goode ane Daniel n Baylor e Prior n Stark reence Verdie D RATING 3 61.5 6 68.6 0 49.6 6 81.4 1 118.8 0 39.6
Total Rushes NET YARDS PASSING Avg. Per Game Tackled/Yards Lost Gross Yards Att./Completions Completion Pct. Had Intercepted PUNTS/AVERAGE NET PUNTING AVG. PENALTIES/YARDS FUMBLES/BALL LOST TOUCHDOWNS Rushing Passing Defense/Kicking TIME OF POSSESSION SCORE BY PERIODS COLTS OPPONENTS PASSING George Trudeau Tupa Herrmann Stark Johnson COLTS	379 3266 204.1 44/318 3584 546/305 55.9 26 83/44.8 39.3 122/958 24/11 24 8 13 1/2 28:17 ATT. C01 306 181 11 33 1 12 4 1 1 1 1 1 33 1 1 1 33 1 1 1 34 35 36 36 36 37 36 38 37 37 38 38 38 38 38 38 38 38 38 38 38 38 38	495 2990 181.3 39/336 339/336 470/260 271/42.5 37.3 101/836 28/15 34 16 14 4/0 31:43 302 28/15 15 1577 15 155 1777 1 1 170 0 15 3588	COLTS OPPONEN RECEIVINI Langhorne Hester Johnson Brooks Cash Culver Arbuckle Clark Verdin Carthon Prior Schultz COLTS OPPONEN PCT. 54.6 58.0 51.5 62.5 100.0 0.0 0.0	379 495 495 495 496 444 433 266 133 1 1 1 305 260 47.0 4.7.0 4.7.7.3 17.0 0.0 6.5.5	-7 1102 2174 YDS. 8111 792 517 468 521 210 152 463 37 10 33584 3236	2.9 4.4 AVG. 12.5 15.2 15.2 10.6 10.6 12.1 11.7 9.2 12.3 3.3 3.3 17.0 3.0 11.8 12.4 1 1 1 1 0 0 1 1 1 1 1 1 1 1 1 1 1 1 1	-7 36t 35t LG 44 81 17 27 23t 17 27 17 3t 81 69t 42 2 3 3 0 0 0 0 0 2 4	0	Emtman 3-29; Si 2-21; Daniel 2-6; McClendon 1-2 US PRO B OFFENSE WR Reggie La LT Zefross M LG Randy Dix C Ray Donal RG Ron Solt TE Kerry Casl WR Jessie He OB Jeff Georg RB Anthony J WR Bill Brooks	ragusa 3 McCoy McCoy SUAL OWLE Inghorne dson ster e e bhnson	3-24; Cord 1-10; W STAF RS IN LDE NT RDE LOLI LILB RILE ROLL LCB RCB SS FS P KR LG 57t 19t 27t 17t 17t 0 81t 0 81t	yatt 2-21 alker 1-9; RTERS BOLDF/ Stev Tonyn Jon Jon Gue Chrir Euge John Miki Roh Clar SACKE 27/188 5/44 4/318	; Herrod ; Hand 1-5; ACE ENSE we Emtman y Siragusa Hand y Banks the Radecic, ntin Coryat Herrod ne Bickett s Goode ene Daniel ne Bylor e Prior n Stark vence Verdi D RATING 3 61.5 5 68.6 5 81.4 0 118.8 0 39.6 6 48.0
Total Rushes NET YARDS PASSING Avg. Per Game Tackled/Yards Lost Gross Yards Att./Completions Completion Pct. Had Intercepted PUNTS/AVERAGE NET PUNTING AVG. PENALTIES/YARDS FUMBLES/BALL LOST TOURDLOWNS Rushing Passing Defense/Kicking TIME OF POSSESSION SCORE BY PERIODS COLTS OPPONENTS PASSING George Trudeau Tupa Herrmann Stark	379 3266 204.1 44/318 3584 546/305 55.9 26 83/44.8 39.3 122/958 24/11 24 8 13 1/2 28:17 1 2 3 4 38 29 58 85 80 71 69 79 ATT. Coll 306 181 11 24 1 1 1	495 2990 181.3 39,336 329.6 470/260 55.3 20 28/15 37.3 101/836 16 14 4/0 31:43 302 WP. YDS. 67 1965 15 1777 1 5 170 6 6 15 5 3588	COLTS OPPONEN RECEIVINI Langhorne Hester Johnson Brooks Cash Culver Arbuckle Clark Verdin Carthon Prior Schultz COLTS OPPONEN PCT. 54.6 58.0 51.5 62.5 100.0 0.0 0.0	379 495 495 495 6 NO. 655 552 49 49 443 266 13 3 3 1 1 1 305 1TS 260 AVG./ 6.4 7.0 4.7 7.3 17.0 0.0 0.0	-7 1102 2174 YDS. 8111 792 517 468 521 210 152 463 37 10 33584 3236	2.9 4.4 AVG. 12.5 15.2 10.6 10.6 12.1 11.7 9.2 12.3 3.3 17.0 3.0 11.8 12.4 11.8 12.4	-7 36t 35t LG 34 81 57t 226 41 27 23t 17 3t 81 69t	0	Emtman 3-29; Si 2-21; Daniel 2-6; McClendon 1-2 U:	ragusa 3 McCoy McCoy SUAL OWLE Inghorne dson ster e e bhnson	3-24; Cord 1-10; W STAF RS IN LDE NT RDE LOLI LILB RILE ROL LCB RCS SS P KR LG 19th 19th 19th 17th 17th 0	yatt 2-21 alker 1-9; RTERS BOLDF/ DEF Stev Tony Jon On	; Herrod ; Hand 1-5; ACE ENSE we Emtman y Siragusa Hand y Banks the Radecic, ntin Coryat Herrod ne Bickett s Goode ene Daniel ne Bylor e Prior n Stark vence Verdi D RATING 3 61.5 5 68.6 5 81.4 0 118.8 0 39.6 6 48.0



1993

RECORD: 4-12 COACH: TED MARCHIBRODA

FIFTH – AFC EASTERN DIVISION HOME: 2-6 AWAY: 2-6

DIV: 2-6 CONF: 4-8 NCONF: 0-4

		וע	IV: 2-6	CONF: 4-	8 NCC	JNF: U-	4			
DATE RESULTS 0 8/7 W 16-13	EASON (2-2) DPPONENT ATTE Seattle CINCINNATI OS ANGELES Green Bay R SEASON (4-12)	45,055 42,792 43,642 56,811	Biasucci Culver Cash Langhorne Dawkins Herrod Hester	3 1 1 3 3 1 1 1 1	PAT FG 15-16 26-31	\$ TP 93 30 18 18 6 6 6	INTERCEPTIONS Buchanan Baylor Herrod Daniel Belser COLTS	4 3 1 1 1 10 1	DS. AVG. 45 11.3 11 3.7 29 29.0 17 17.0 14 14.0 116 11.6	LG TD 28 0 7 0 29 0 17 0 11 0 29 0
9/5 L 20-24 N 9/12 W 9-6 © 9/26 W 23-10 C	MIAMI ② Cincinnati CLEVELAND	ENDANCE 51,858 50,299 *59,654	Verdin		5-16 26-31 13-45 21-30	6 6 0 189 1 378	PUNTING NO. Stark 83 COLTS 83	15 2 YDS. AVG 3595 43. 3595 43.	3 13 18	65 0
10/10 L 3-27 D 10/24 L 27-41 @ 10/31 W 9-6 N	© Denver DALLAS © Miami NEW ENGLAND © Washington	74,958 *60,453 57,301 46,522 50,523	FGS 1-1: Biasucci 1-1 COLTS 1-1 OPP. 2-2	14-14 7-8 14-14 7-8	3-6 1- 3-6 1-	2 26-31	OPPONENTS 71 PUNT RETURNS Verdin	2855 40.	2 6 30	59 0 i. LG TD
11/14 L 17-31 N 11/21 L 9-23 @ 11/29 L 0-31 S 12/5 W 9-6 @	NEW YORK JETS Buffalo SAN DIEGO New York Jets	47,351 79,101 54,110 45,799	(28	,26,33) (53,31,39 ,28) (27) (42) (27, ,22,37) (53) (42,2 22,49)	38,37) (22) (41	i)	COLTS OPPONENTS KICKOFF	30 17 41 12	173 5.8 352 8.0	5 71t 1
12/19 L 10-20 P 12/26 L 0-38 ©	© New York Giants PHILADELPHIA © New England BUFFALO	70,411 44,952 26,571 43,028	OPP.: (20 (23 (52) (35,23 ,35) (32 ,5 , 39 ,37) (40 ,45, 26 , 28 ,19,48) () (21 ,2	(24) (22) (55) (5) (19) (39,49	, 40 ,40)	RETURNS Verdin Culver Butcher	2		10 38 0 20 0 2 0
TEAM STATISTICS TOTAL FIRST DOWNS Rushing Passing Penalty	269 71 180	OPP 334 151 166 17	Potts Johnson Culver George	NO. YDS. 179 711 95 331 65 150 13 39	4.0 3 3.5 1 2.3	.G TD 34 0 14 1 9 3 14 0	Cash Radecic COLTS OPPONENTS	1 57 11 :	11 11.0 10 10.0 24 19.7 51 14.9	11 0 10 0 38 0 37 0
3rd Dwn. M/A/Pct. 4th Dwn. M/A/Pct. TOTAL NET YARDS Avg. Per Game Total Plays	61/209/29.2 85	/206/41.3 8/12/66.7 5638 352.4 1050	Verdin Stark Toner Majkowski Trudeau	3 33 1 11 2 6 2 4 5 3	11.0	29 0 11 0 6 0 4 0 2 0	SACKS: Colts 2 Bickett 3.5-22; H 1.5-5.5; McClend Sims 1-7; Clancy	lerrod 2-19 on 1.5-4.5;	; Peguese 2- Emtman 1-8;	12; Siragusa
Avg. Per Play NET YARDS RUSHING	4.8 1288	5.4 2521	COLTS OPPONENTS	365 1288 575 2521	3.5	34 4 7t 20	US	UAL ST	TARTERS	
Avg. Per Game Total Rushes NET YABDS PASSING Avg. Per Game Tackled/Yards Lost Gross Yards Att./Completions Completion Pct. Had Intercepted PUNTS/AVERAGE RET PUNTING AVG. PENALTIES/YARDS FUMBLES/BALL LOST TOUCHODWNS Rushing Passing Defenses/kicking TIME OF POSSESSION	80.5 365 3417 213.6 29/206 3623 594/332 55.9 15 83/43.3 35.9 94/685 34/20 16 4 10 1/1 27:55	157.6 575 3117 194.8 21/121 383 454/270 59.5 10 71/40.2 36.1 87/610 25/11 45 20 22 2/1 32.05	RECEIVING Langhorne Hester Johnson Cash Dawkins Potts Arbuckle Culver Cox Verdin Toner COLTS OPPONENTS	NO. YDS. 85 1038 64 835 55 443 43 402 26 430 26 189 15 90 11 112 4 59 2 20 1 5 332 3623 270 3238	AVG. L 12.2 7, 13.0 8, 8.1 3, 9.3 3, 16.5 6, 7.3 2, 6.0 2, 10.2 2, 14.8 2, 10.0 1, 5.0 10.9 7,	G TD 2t 3 186 0 877 3 888 1 224 0 223 0 226 1 15 0 225 10 777 22	OFFENSE WR Reggie Lan LT Will Wolft LG Randy Dixx C Kirk Lowde RG William SC RT Zefross M TE Kerry Cash WR Jessie Hes OB Jeff Georg RB Anthony Jr RB Roosevelt	ord on ermilk chultz oss eter e ohnson	LDE Ski LDT Sai RDT Tor RDE Jor SLB Du: MLB Qu: WLB Jet LCB Chi RCB Eug SS Jol	FENSE p McClendon n Clancy y Siragusa Hand ane Bickett therrod is Goode gene Daniel in Baylor on Belser
SCORE BY PERIODS COLTS OPPONENTS	1 2 3 4 19 60 29 81 96 96 98 88	TOTAL 189 378								
PASSING George Trudeau Majkowski Johnson COLTS OPPONENTS	ATT. COM 407 234 162 85 24 13 1 (594 332 454 270	2526 5 992 3 105 0 0 2 3623	PCT. 57.5 52.5 54.2 0.0 55.9 59.5	AVG./ATT. 6.21 6.12 4.38 0.00 6.10 7.13	TD 8 2 0 0 10 22	TD% 2.0 1.2 0.0 0.0 1.7 4.8	INT. INT% 6 1.5 7 4.3 1 4.2 1 100.0 15 2.5 10 2.2	72 68 17 0	2t 26/190 3t 2/1 7t 1/9 0 0/0 2t 29/20 0	57.4 5 48.1 0 0.0 6 69.2



RECORD: 8-8 COACH: TED MARCHIBRODA THIRD – AFC EASTERN DIVISION

HOME: 5-3 AWAY: 3-5

DIV: 4-4 CONF: 8-6 NCONF: 0-2

8/5 W 13-9 SEATTLE 8/13 W 26-21 @ Cincinnati 8/20 W 17-14 @ Pittsburgh 8/25 W 24-7 CLEVELAND	40,469 49,089 45,650 39,052	Biasucci Faulk Turner Dawkins Buchanan Majkowski	TDR TDP 1 11		PAT F 7-37 16-	7 3 3 1	35 72 36 30 8	INTERCEPTIONS Buchanan Tate Ambrose Daniel Belser Humphrey	NO. 8 3 2 2 1	YDS. 221 51 50 6 31	27.6 17.0 25.0 3.0 31.0 1.0	LG 90t 30 42 6 31	TD 3 0 0 0 0 0 0
REGULAR SEASON (8-8) *Sellout		Potts Bennett	1 1	1			6	Watts	1	Ó	0.0	Ó	0
	47,372 36,631 54,040	Brewer Cash Coryatt Humphrey	1	1 1 1			6 6 6 6	COLTS OPPONENTS PUNTING NO.	18 14 YDS.	360 174 AVG.	20.0 12.4 TB IN20	90t 39 LG	3 2 BLK.
9/25 L 14-21 CLEVELAND 10/2 W 17-15 SEATTLE 10/9 L 6-16 @ New York Jets 10/16 W 27-17 @ Buffalo	55,821 49,876 64,934 79,404	Jackson COLTS OPPONENTS 2-POINT: Co		2 29	- 37 16 - - 29 27 -	24 0 30	6)7	Stark 73 COLTS 74 OPPONENTS 72	3092 3092 3039	42.4 41.8 42.2	10 22 10 22 7 16	60 71	1 1 0
10/23 L 27-41 WASHINGTON 10/30 W 28-25 NEW YORK JETS 11/6 L 21-22 @ Miami 11/20 W 17-13 @ Cincinnati 11/27 L 10-12 NEW ENGLAND	*57,879 44,350 71,158 55,566 43,839	Biasucci 1 COLTS 1	19 20-29 -1 5-5 -1 5-5 -1 12-12	30-39 3-7 3-7 7-10	40-49 5-9 5-9 7-10	50+ T0 ² 2-2 16-2 2-2 16-2 0-1 27-3	24 2 4	PUNT RETURNS Brewer COLTS OPPONENTS	NO. 42 42 40	8	DS. AVG 339 8.3 339 8.3 366 9.3	75t 75t	TD 1 1 0
12/4 W 31-19 @ Seattle 12/11 L 13-28 @ New England 12/18 W 10-6 MIAMI 12/24 W 10-9 BUFFALO	39,574 57,656 *58,867 38,458	Biasucci:	(42) (26) () (4 (50,28) () (32 (40b,42, 19) ((55) (47) (46)	6) (45) (3 b) (35) (4 38b,31, 2	37,44 ,35 42, 50) (2 22)) (43,33) 1) (27,47)		KICKOFF RETURNS Humphrey Brewer	NO . 35 18	YDS. 783 358	AVG . 22.4 19.9	LG 95t 34	TD 1 0
TEAM STATISTICS COLTS TOTAL FIRST DOWNS 252 Rushing 108	OPP 311 98		(21,27) (26) ((22,37,25,42) (49,20,21,24)	33 ,31, 20) (37,31)),34) (29	,46 ,34)		Warren Etheredge Radecic Toner	2 2 1 1	56 23 17 8	28.0 11.5 17.0 8.0	38 14 17 8	0 0 0 0
Passing 126 Penalty 18 3rd Dwn. M/A/Pct. 70/198/35.4 1 4th Dwn. M/A/Pct. 12/17/70.6	192 21 15/251/45.8 13/23/56.5	RUSHING Faulk Potts	NO. 314 77	1282 336	AVG. 4.1 4.4	52	1	Jackson Gray COLTS	1 0 60	5 4 1254	5.0 0.0 20.9	5 4 95t	0 0 1
TOTAL NET YARDS 4413 Avg. Per Game 275.8 Total Plays 899 Avg. Per Play 4.9 NET YARDS RUSHING 2060	5325 332.8 1090 4.9 1646	Harbaugh Humphrey Warren Majkowski Nagle	39 18 18 24 1	223 85 80 34 12	5.7 4.7 4.4 1.4 12.0	27 34 10 12	0 0 0 3 0	OPPONENTS SACKS: Colts 2 McCoy 6-52; Sira Nunn 1-10; McD	igusa 5	30; Alb	erts 2-13;	Herrod	1-10;
Avg. Per Game 128.8 Total Rushes 495 NET YARDS PASSING 2353	102.9 463 3679	Toner Turner COLTS	1 3 495	11 -3 2060	11.0 -1.0 4.2	5 52 1	0 0 1 5		SUAL		RTERS BOLDE	ACE.	
Avg. Per Game 147.1 Tackled/Yards Lost 28/166	229.9 29/218	OPPONENT	S 463	1646	3.6	40	8	OFFENSE	UVVLE	no IIV	DEFEN		
Gross Yards 2519 Att./Completions 376/217 Completion Pct. 57.7 Had Intercepted 14	3897 598/354 59.2 18	RECEIVING Turner Faulk Dawkins	NO . 52 52 51	YDS. 593 522 742	AVG. 11.4 10.0 14.5	85t	D 6 1 5	WR Sean Daw LT Will Wolfd LG Randy Dix	ord on	LDE LDT RDT	Bernard Tony M Tony Si	l Whitti cCoy ragusa	ngton
PUNTS/AVERAGE 74/41.8 NET PUNTING AVG. 34.1 PENALTIES/YARDS 82/658 FUMBLES/BALL LOST 30/17	72/42.2 35.6 110/824 21/10	Potts Cash Jackson Warren	26 16 8 3	251 190 97 47	9.7 11.9 12.1 15.7	24 22	1 1 1 0	C Kirk Lowdo RG Joe Staysi RT Zefross M TE Kerry Cash	niak oss	RDE LLB MLB RLB	Tony Be Stephe Jeff He Quentir	n Grant rrod	t
TOUCHDOWNS 37 Rushing 15 Passing 15 Defense/Kicking 5/2	34 8 24 2/0	Humphrey Bailey Baker Arbuckle	3 2 2 1	19 30 15 7	6.3 15.0 7.5 7.0	23 10 7	0 0 0	WR Floyd Turn QB Jim Harba RB Marshall RB Roosevelt	ugh Faulk	LCB RCB SS FS	Ray Bu Eugene David T Jason E	Daniel ate	
TIME OF POSSESSION 28:31	31:29	Etheredge COLTS	1 217	6 2519	6.0 11.6		0 5						
SCORE BY PERIODS 1 2 3 COLTS 82 86 73 OPPONENTS 48 81 59 1	4 TOTAL 66 307 32 320	OPPONENT	S 354	3897	11.0	65t 2	24						
Harbaugh 202	OMP. YDS. 125 1440	PCT. 61.9	AVG./A 7.13	ITT.	TD 9	TD% 4.5		INT. INT% 6 3.0	6	LG 85t	SACKE 17/72	2 8	35.8
	84 1010 8 69 0 0 217 2519 354 3897	55.3 38.1 0.0 57.7 59.2	6.64 3.29 0.00 6.70 6.52		6 0 0 15 24	3.9 0.0 0.0 4.0 4.0		7 4.6 1 4.8 0 0.0 14 3.7 18 3.0		29t 23t 0 85t 65t	9/70 2/10 0/0 28/16 0 29/21 0	3 2 3 3	69.8 27.7 39.6 75.9 79.4



RECORD: 9-7 COACH: TED MARCHIBRODA SECOND – AFC EASTERN DIVISION

HOME: 5-3 AWAY: 4-4
DIV: 6-2 CONF: 7-5 NCONF: 2-2

		D	IV: 6-2	CONF	: 7-5	N	CON	F: 2-	2
	SEASON (3-1)		SCORING TDR		DRT PA	T FG	2P S		INTERCEPTIONS NO. YDS. AVG. LG TD
		ATTENDANCE	Faulk 11	3				84	Daniel 3 142 47.3 97t 1
	CINCINNATI	39,946	Blanchard		25-	25 19-24		82	Ambrose 3 12 4.0 7 0
	@ Seattle	38,006	Turner	4	1		2	28	Buchanan 2 60 30.0 60 0
	@ Green Bay CHICAGO	55,624	Bailey	3	ı			24 24	Gray 1 10 10.0 10 0 Grant 1 9 9.0 9 0
8/24 W 29-7	CHICAGU	45,625	Dilger Cofer	4	9-	9 4-9		24	Grant
REGIII A	AR SEASON (9-7	7)	Dawkins	3	3"	3 4-3		18	Coryatt 1 6 6.0 6 0
*Sellout	AII OLNOOIE (O)	''	Anderson	2				12	Belser 1 0 0.0 0 0
DATE RESULTS	OPPONENT	ATTENDANCE	Harbaugh 2	-				12	COLTS 13 248 19.1 97t 1
9/3 L 21-24 OT	CINCINNATI	42,445	Bennett		1		1	8	OPPONENTS 11 156 14.2 49t 1
9/10 W 27-24 OT	@ New York Jet		Daniel		1			6	
9/17 L 14-20	@ Buffalo	62,499	Potts	1				6	PUNTING NO. YDS. AVG. TB IN20 LG BLK.
10/1 W 21-18	ST. LOUIS	58,616	Warren 1					6	Gardocki 63 2681 42.6 7 16 69 0
10/8 W 27-24 OT	@ Miami	68,471	COLTS 14		3 34-	34 23-3	3 2 1	331	COLTS 63 2681 42.6 7 16 69 0 OPPONENTS 63 2580 41.0 4 19 57 0
10/15 W 18-17 10/22 L 17-30	SAN FRANCISCO		OPPONENTS 8			29 25-3	8 3 1	316	OPPONENTS 63 2580 41.0 4 19 57 0
10/22 L 17-30 10/29 W 17-10	@ Oakland NEW YORK JETS	53,543 S 49.250	2-POINT: Colf	.s z-3, up	ponent a	5-0			PUNT RETURNS NO. FC YDS. AVG. LG TD
11/5 L 10-16	BUFFALO	59,612	FGS 1-1	9 20-29	30-39	40-49	50+	TOT.	Buchanan 16 4 113 7.1 17 0
11/12 L 14-17	@ New Orleans	44,122	Blanchard 0-0		6-12	8-12		23-33	Bronson 13 6 79 6.1 32 0
11/19 W 24-10	@ New England	59.544	Cofer 0-0		0-4	1-2	1-1	4-9	Stablein 0 2 0 0.0 0 0
11/26 W 36-28	MIAMI	*60,414	COLTS 0-0		6-12	8-12	2-2 2	3-33	COLTS 29 12 192 6.6 32 0
12/3 L 10-13	@ Carolina	49,841	OPP. 0-0		11-13	5-9		5-38	OPPONENTS 37 5 436 11.8 62 0
12/10 W 41-31	@ Jacksonville	66,099							
12/17 L 24-27	SAN DIEGO	55,318	Cofer:	(27,40 ,42)			9) (39) ()	()	KICKOFF
12/23 W 10-7	NEW ENGLAND	54,685		()()()()(RETURNS NO. YDS. AVG. LG TD
12/31 W 35-20	@ San Diego	61,182	Blanchard:	(21,27) (32				•\	Bailey 21 495 23.6 95t 1 Humphrey 21 453 21.6 64 0
1/7 W 10-7	@ Kansas City	77,594		(37) (45b,4			(ZZ,44	1)	Humphrey 21 453 21.6 64 0 Warren 15 315 21.0 34 0
1/14 L 16-20	@ Pittsburgh	61,062	OPP.:	(36,39, 42 (25,44,32)			0\/20\		Morrison 2 6 3.0 6 0
TEAM STATISTICS	COLTS	OPP	UFF	(51 ,27,49)				١	Bronson 1 31 31.0 31 0
TOTAL FIRST DOWNS	281	304		(39,23,33,					Buchanan 1 22 22.0 22 0
Rushing	110	92		(27b, 37) (5				00/	Belser 1 15 15.0 15 0
Passing	147	182		(210,01) (0	1,00,00	,10) (01,0	30,001		Radecic 1 -5 -5.0 -5 0
Penalty	24	30	RUSHING	NO.	YDS.	AVG.	LG	TD	COLTS 63 1332 21.1 95t 1
3rd Dwn. M/A/Pct.	80/205/39.0	85/212/40.1	Faulk	289	1078	3.7	40	11	OPPONENTS 68 1546 22.7 84t 1
4th Dwn. M/A/Pct.	12/19/63.2	7/14/50.0	Potts	65	309	4.8	37	0	
TOTAL NET YARDS	4919	5027	Harbaugh	52	235	4.5	21	2	SACKS: Colts 29.0; Opponents 49.0; Bennett 10.5-
Avg. Per Game	307.4	314.2	Warren	47	152	3.2	42	1	67.5; Johnson 4.5-26; McCoy 2.5-15.5; Coryatt 2.5-5;
Total Plays	961	1016	Bailey	1	34	34.0	34	0	Siragusa 2-14; Grant 2-13; Whittington 2-11; Alberts
Avg. Per Play	5.1	4.9	Workman	9	26	2.9	13	0	2-9; Buchanan 1-8
NET YARDS RUSHING	1855	1457	Erickson	9	14	1.6	15	0	USUAL STARTERS
Avg. Per Game	115.9	91.1	Humphrey	2	6	3.0	5	0	PRO BOWLERS IN BOLDFACE
Total Rushes	478	418	Justin	3	1	0.3	2	0	
NET YARDS PASSING	3064	3570	Crockett COLTS	1 478	0 1855	0.0 3.9	0 42	0 14	OFFENSE DEFENSE WR Sean Dawkins LDE Bernard Whittington
Avg. Per Game	191.5	223.1	OPPONENTS	478 418	1457	3.5	30	8	LT Will Wolford LDT Tony McCoy
Tackled/Yards Lost	49/309 3373	29/169 3739	OFFORENTS	410	1437	3.3	30	0	LG Randy Dixon RDT Tony Siragusa
Gross Yards Att./Completions	434/270	569/336	RECEIVING	NO.	YDS.	AVG.	LG	TD	C Kirk Lowdermilk RDE Tony Bennett
Completion Pct.	62.2	59.1	Faulk	56	475	8.5	34	3	RG Joe Staysniak LLB Stephen Grant
Had Intercepted	11	13	Dawkins	52	784	15.1	52	3	RT Jason Mathews MLB Jeff Herrod
PUNTS/AVERAGE	63/42.6	63/41.0	Dilger	42	635	15.1	42	4	TE Ken Dilger RLB Quentin Coryatt
NET PUNTING AVG.	33.4	36.6	Turner	35	431	12.3	47t	4	WR Floyd Turner LCB Ray Buchanan
PENALTIES/YARDS	97/943	111/935	Bailey	21	379	18.0	45	3	QB Jim Harbaugh RCB Eugene Daniel
FUMBLES/BALL LOST	21/11	24/13	Potts	21	228	10.9	52	1	RB Marshall Faulk SS David Tate
TOUCHDOWNS	37	34	Warren	17	159	9.4	18	0	RB Roosevelt Potts FS Jason Belser
Rushing	14	8	Anderson	8	111	13.9	28	2	
Passing	20	23	Stablein	8	95	11.9	16	0	
Defense/Kicking	2/1	1/2	Arbuckle Crockett	4	33 35	8.3 17.5	12 19	0	
TIME OF POSSESSION	31:37	28:23	Humphrey	2	35 11	5.5	6	0	
COODE DV DEDICES	1 2 2	A OT TOTAL	Banta	1	6	5.5 6.0	6	0	
SCORE BY PERIODS COLTS	1 2 3 78 98 52	4 OT TOTAL 97 6 331	Harbaugh	i	-9	-9.0	-9	0	
OPPONENTS		78 3 316	COLTS	270	3373	12.5	52	20	
OI FUNEMIS	13 00 14	70 3 310	OPPONENTS	336	3739	11.1	73t	23	
		0011D :::-			-				INTERNAL DESCRIPTION OF THE PROPERTY OF THE PR
	ATT.	COMP. YDS.	PCT.	AVG./A	ATT.	TD	TD%	•	INT. INT% LG SACKED RATING 5 1.6 52t 36/219 100.7
PASSING		200 2575							
Harbaugh	314	200 2575		8.20		17	5.4		
Harbaugh Erickson	314 83	50 586	60.2	7.06		3	3.6		4 4.8 39t 10/68 73.7
Harbaugh Erickson Justin	314	50 586 20 212	60.2 55.6	7.06 5.89		3 0	3.6 0.0		4 4.8 39t 10/68 73.7 2 5.6 20t 3/22 49.8
Harbaugh Erickson	314 83 36	50 586	60.2 55.6 0.0	7.06		3	3.6		4 4.8 39t 10/68 73.7



1996 RECORD: 9-7 COACH: LINDY INFANTE THIRD – AFC EASTERN DIVISION

HOME: 6-2 AWAY: 3-5
DIV: 4-4 CONF: 6-6 NCONF: 3-1

DATE RESULTS 7/27 W 10-7 8/3 L 25-28 8/10 L 12-16 8/17 W 15-13 8/24 W 30-6	SEASON (3-2) OPPONENT AT @ New Orleans @ Cincinnati @ Houston SEATTLE GREEN BAY AR SEASON (9-7) OPPONENT AT	23,376 45,024 12,851 39,930 49,081	SCORING TDR Blanchard Harrison Faulk 7 Dilger Belser Bailey Crockett Daniel Dawkins	8 4 1 1 1		AT FG -27 36-40	2P S	135 48 42 24 12 6 6 6	INTERCEPTION Belser Daniel Buchanan Herrod Watts Morrison Alberts COLTS OPPONENTS	NS NO. 4 3 2 1 1 1 1 13 11	YDS. 81 35 32 68 21 20 19 276 133	20.3 11.7 16.0 68.0 21.0 20.0 19.0 21.2	LG TD 44t 2 35t 1 32 0 68t 1 21 0 20 0 19 0 68t 4 36 0
9/1 W 20-13 9/8 W 21-7 9/15 W 25-24 9/23 W 10-6	ARIZONA @ New York Jet @ Dallas MIAMI	48,133 ts 63,534 63,021 *60,891	Harbaugh 1 Herrod Pollard Stablein Warren 1	1	1			6 6 6 6	PUNTING NO Gardocki 61 COLTS 61 OPPONENTS 8	3105 3105	45.7 4 5.7 45.7 43.5	TB IN20 2 23 2 23 7 22	LG BLK. 61 0 61 0 65 0
10/6 L 13-16 OT 10/13 W 26-21 10/20 L 9-27 10/27 L 16-31 11/3 L 19-26 11/10 L 13-37 11/17 W 34-29 11/24 L 13-27 12/1 W 13-10 OT	BALTIMORE NEW ENGLAND @ Washington SAN DIEGO @ Miami NEW YORK JET: @ New England BUFFALO	54,254 *58,484 66,623 S 48,322 I 58,226 *53,804	Dent COLTS 9 OPPONENT 12 2-Point: Colts FGS 1-19 Blanchard 1-1 COLTS 1-1 OPP. 0-0	9 20-29 11-11 11-11	1 33-	40-49 11-14 11-14	50+ 5-5 3 5-5 3	2 317 334 TOT. 66-40	PUNT RETURN Harrison Buchanan Stablein Stock COLTS OPPONENTS	18 12 6 5 41 38	9 3 2 1 15	DS. AVG. 1777 9.8 201 16.8 56 9.3 13 2.6 447 10.9	LG TD 31 0 82 0 30 0 9 0 82 0 71 0
12/5 W 37-10 12/15 W 24-19 12/22 L 24-31 12/29 L 14-42 TEAM STATISTICS	@ Kansas City @ Cincinnati	52,689 71,136 49,389 58,078	Blanchard: (i		23,25,52 ,35,38) (20) (48,2	21,49 ,42, 2) (25,49 ,	46, 44,41 51) 37,50)		KICKOFF RETURNS Bailey Stock Warren	NO . 43 12 3	YDS. 1041 254 54	24.2 S 21.2	LG TD 15t 1 28 0 18 0
TOTAL FIRST DOWNS Rushing Passing Penalty	288 89 172 27	305 108 189 8	OPP.: (;	24,29 ,46) 42,37,39) 44) (23) (2	() (52 ,40 () (44,36 6,22) (2 4	,57) (24,2) (20) (28 , 4) (31) (30	9,53) 30,47,22 1, 30) (25)	2)	Buchanan Groce Hetherington COLTS	1 1 1 61	20 18 16 1403	18.0 16.0 23.0 9	20 0 18 0 16 0 15t 1
3rd Dwn M/A/Pct 4th Dwn M/A/Pct TOTAL NET YARDS Avg. Per Game Total Plays Avg. Per Play	81/215 37.7 5/12 41.7 4744 296.5 1000 4.7	88/221 39.8 11/15 73.3 5403 337.7 1022 5.3	Faulk Warren Harbaugh Groce	NO. 198 67 48 46	YDS. 587 230 192 184	3.0 3.4 4.0 4.0	43 53 21 24	7 1 1 0 0	OPPONENTS SACKS: Colts Bennett 6-26; 2-21; Belser 1- Tate 1-3; Team	McCoy 5-3 7; Alexand	6; Whit Ier 1-6;	13.0; Dent 6 tington 3-23 Grant 1-5; N	; Siragusa
NET YARDS RUSHING Avg. Per Game Total Rushes NET YARDS PASSING	1448 90.5 420 3296	1760 110.0 459 3643	Crockett Workman Harrison Justin Bell	31 24 3 2	164 70 15 7 -1	5.3 2.9 5.0 3.5 -1.0	25 11 15 6 -1	0 0 0 0 0	ı	JSUAL BOWLE	STAI		Œ
Avg. Per Game Tackled/Yds Lost Gross Yards Att./Completions	206.0 43/248 3544 537/311	227.7 29/182 3825 534/318	COLTS OPPONENTS RECEIVING	420 459 NO.	1448 1760 YDS.	3.4 3.8 AVG.	53 32t LG	9 12 TD	WR Sean Da LT Kipp Vio Troy Au LG Doug W	kers, enne	LDE LDT RDT	Bernard W Tony McCo Tony Sirag	у
Completion Pct. Had Intercepted PUNTS/AVERAGE NET PUNTING AVG. PENALTIES/YARDS FUMBLES/BALL LOST	57.9 11 68/45.7 39.0 76/615 24/13	59.6 13 81/43.5 36.3 121/970 20/10	Harrison Faulk Dawkins Dilger Warren	64 56 54 42 22	836 428 751 503 174	13.1 7.6 13.9 12.0 7.9	41 30t 42 51	8 0 1 4	C Kirk Lov RG Eric Ma	dermilk nlum lathews	RDE LLB MLB RLB	Tony Benne Stephen G Jeff Herror Quentin Co Steve Mor	ett rant d oryatt,
TOUCHDOWNS Rushing Passing Defense/Kicking TIME OF POSSESSION	30 9 16 4/1 30:44	20/10 38 12 25 0/1 29:16	Bailey Stablein Groce Crockett Pollard	18 18 13 11 6	302 192 106 96 86	16.8 10.7 8.2 8.7 14.3	40 30t 24 32 48t	0 1 0 1	WR Marvin OB Jim Har RB Marsha RB Clif Gro K Cary Bl	baugh I Faulk	LCB RCB SS FS P	Ray Bucha Eugene Da David Tate Jason Bels Chris Gar	nan niel er
SCORE BY PERIODS COLTS OPPONENTS		4 OT TOTAL 8 3 317	Workman Stock Doering COLTS OPPONENTS	4 2 1 311 318	36 24 10 3544 3825	9.0 12.0 10.0 11.4 12.0	18 13 10 51 95t	0 0 0 16 25			-	,	. ,
PASSING Harbaugh Justin Bell COLTS OPPONENTS	405 127 5 537	DMP. YDS. 232 2630 74 839 5 75 311 3544 318 3825	PCT. 57.3 58.3 100.0 57.9	AVG./A 6.49 6.61 15.00 6.60 7.16	ATT.	TD 13 2 1 16 25	TD% 3.2 1.6 20.0 3.0 4.7	1	11 2	0 0 0	LG 51t 38t 30t 51t 95t	36/190 7/158 0/110 43/248 29/182	76.3 83.4 158.3 79.2 87.0



RECORD: 3-13 COACH: LINDY INFANTE FIFTH – AFC EASTERN DIVISION

HOME: 2-6 AWAY: 1-7

DIV: 2-6 CONF: 2-10 NCONF: 1-3

PRESEASON (2-2)	3	21-2 1 6 3 3 2 1 1 1 1 1 1 1 1 1 1 1 2 26 2 42-4	21 32-41 2 2 1 1 21 32-41 4 1 14 27-31 0 1	1177 Belser Coryat 48 Coryat 49 Coryat 49 Coryat 49 Coryat 41 Cory	y 2 dder 1 s 1 s 1 non 1 non 1 non 1 s 12 NENTS 17	3 0 43 31 18 14 2 2	60.5 50t 1 1.5 3 0 0.0 0 430 431 1 31.0 31 0 144.0 14 0 2.0 2 0 2.0 2 0 2.0 2 0 2.0 2 0 2.0 2 0 3.1 1020 LG BLK. 5 18 72 0 1 14 65 0
11/16 W 41.38 GREEN BAY *60.92 11/23 L 10.32 @ Detroit £2.62 11/30 L 17.20 @ New England 58.50 12/7 W 22-14 @ New York Jets 61.16 12/14 W 41-0 MIAMI *61.22 12/21 L 28-39 @ Minnesota 54.10	93 FGS 1-19 2 81 Blanchard 0-0 68 COLTS 0-0 92 OPP. 2-2 1	9-9 12-14 9-9 12-14 10-10 8-9	10-15 1-3 32 10-15 1-3 32 4-6 3-4 27	OT. Stable -41 Jacque -41 Bailey Harrisc	in 17 et 13 on 0	9 13 0 9 0 1	3 7.8 20 0 6 7.4 17 0 9 19.0 19 0 0 0.0 0 0
TOTAL FIRST DOWNS 301 2 Rushing 109 Passing 171 1 Penalty 21 3th Dwn M/A/Pct 83/219 37.9 83/199 4 4th Dwn M/A/Pct 10/20 50.0 4/14 2/	PP (39,3 80 (51,3 95 (42,4 63 (38,2 22 OPP.: (23,3 1.7 (22,4	6,49,22,25) (48) 9,32)()(43,36,30 2,41,35,20)(35)(0,42)(21,50)(27, 4,19)(21)(27)(27)	(37,27,35,42) () (30,42,45) 24,42) 21) ()(53,37,23)(23) 34,31,45,40b)(36)()	KICKO RETUI Bailey Jacque Hether	RNS NO. 55 et 8 rington 2	1206 156 23	AVG. LG TD 21.9 61 0 19.5 27 0 11.5 23 0
Avg. Per Game 304.3 30. Total Plays 1035 9 Avg. Per Play 4.7 4.7 NET YARDS RUSHING 1727 20 Avg. Per Game 107.9 12	3.4 RUSHING 1 128 Faulk 5.2 Crockett 134 Harbaugh	NO. YDS. 264 1054 95 300 36 206 28 80 10 66	AVG. LG 4.0 45 3.2 20 5.7 18 2.9 11 6.6 29	TD Neal Warrer Groce COLTS OPPO O	1	23 19 15 1442 1544	23.0 23 0 19.0 19 0 15.0 15 0 21.2 61 0 24.1 53 1
NET YARDS PASSING 3142 28 Avg. Per Game 196.4 177 Tackled/Yds Lost 62/418 37/2 Gross Yards 3560 30 Att/Completions 523/317 453/2 Completion Pet. 60.6 5	Bailey	3 20 5 5 6 2 1 1 2 -7 450 1727 438 2034	6.7 18 1.0 3 0.3 3 1.0 1 -3.5 0 3.8 45 4.6 80t	0 10.5-6 0 3-13; E 0 Montg	urroughs 1-5; Mori	88; Fontend Coy 2.5-2 ander 1-12; rison 1-4; 1	ot 4.5-28; Bennett 1.5; Coryatt 2-7; Shello 1-8; Belser Feam 1-0
PUNTS/AVERÁGE 67/45.3 64/4 NET PUNTING AVG. 36.2 3. PENALTIES/YARDS 106/880 102/E FUMBLES/BALL LOST 23/11 23/ TOUCHDOWNS 31 Rushing 10 Passing 16	6.1 9.1			TD 6 WR 2 LT LG 3 C RG	USUAL OFFENSE Sean Dawkins Adam Meadows Doug Widell Jay Leeuwenburg Tarik Glenn Tony Mandarich	LDE LDT RDT	DEFENSE Al Fontenot Tony McCoy Ellis Johnson Dan Footman Elijah Alexander, Steve Morrison
	313 Slutzker 401 Doering Glenn COLTS	10 116 3 22 2 12 1 3 317 3560 261 3067	7.5 19 11.6 28 7.3 11 6.0 8 3.0 3 11.2 58 11.8 74	0 TE 0 WR 0 QB 0	Ken Dilger Marvin Harrison Jim Harbaugh Marshall Faulk Zack Crockett	RLB LCB RCB SS FS	Quentin Coryatt Carlton Gray Damon Watts, Dedric Mathis Robert Blackmon Jason Belser
PASSING ATT. COMP. Harbaugh 309 189 Justin 140 83 Holcomb 73 45 Warren 1 0 COLTS 523 317 OPPONENTS 453 261	YDS. PCT. A 2060 61.2 1046 59.3 454 61.6 0 0.0 3560 60.6 3067 57.6	6.67 7.47 6.22 0.00 6.81 6.77	TD TD% 10 3.2 5 3.6 1 1.4 0 0.0 16 3.1 26 5.7	INT. 4 5 8 0 17 12	1.3 3.6 11.0 0.0 3.3 2.6	LG 58 44 41 0 58 74	SACKED RATING 41/256 86.2 10/186 79.6 11/176 44.3 0/110 39.6 62/418 77.6 37/247 86.4



1998

RECORD: 3-13 COACH: JIM MORA FIFTH – AFC EASTERN DIVISION

HOME: 3-5 AWAY: 0-8
DIV: 1-7 CONF: 3-9 NCONF: 0-4

DATE RESULTS 8/8 L 21-24 8/17 W 30-27 8/22 L 3-33 8/27 W 20-17	@ Seatt @ Cincil SAN DIE DETROIT	tle nnati EGO	36 47 42 3)	2,645 6,598 7,820 2,852	SCORING 1 Vanderjagt Faulk Harrison Small Pollard Warren Dilger Green	6 4 7 7 4 1 1		PAT F 33-23 27	FG 2P 3-31	104 60 44 42 28 12 8 6	INTERCEPTION Clark Montgomery Belser Blackmon Alexander Barber Burris Poole	1 1 1 1 1 1 1	YDS. 30 22 19 14 12 0 0 0 0	30.0 22.0 19.0 14.0 12.0 0.0 0.0	19 14 12 0 0 0	TD 0 0 0 0 0 0 0 0 0 0 0 0 0 0 0 0 0 0 0
9/6 L 15-).587	Pathon COLTS	1	0 23		00 4	6	COLTS OPPONENTS	8 28	97	12.1	30 59t	0
9/13 L 6-		w Englan		0,068	OPPONENTS	7 26 20 27			·32 1 ·37 0		UPPUNENTS	28	353	12.6	391	2
9/20 L 6-		w York Je		3,469	2-Point: Col				37 0	0 757	PUNTING NO.	YDS.	AVG. T	B IN20	LG	BLK.
9/27 L 13-19 (ORLEANS		3,480							Gardocki 79	3583	45.4 1	0 23		0
10/4 W 17-				,988		19 20-29				TOT.	COLTS 79	3583		0 23		0
10/11 L 24- 10/18 L 31-		ALU n Francisc		2,938 3,486	Vanderjagt 1		4-4			27-31	OPPONENTS 68	3032	44.6 1	0 21	73	0
11/1 L 16-		ENGLANI		3,056		-1 8-8	4-4			27-31	PUNT RETURNS	e No	FC YD	S. AVO	. LG	TD
11/8 L 14-				3,400	OPP. 1	-1 12-13	5-5	8-12	2-6	28-37	Bailey	3 NU. 19		3. AV 0		0
11/15 W 24-		YORK JET		5,520	Vanderjagt:	/E1 27 20	// //2 2/ //	E2 10\/40	40 E1 40		Poole	12		70 9.4 07 8.9		0
11/22 L 11-	34 @ But	ffalo	49	3,032	vanuerjayı.	(22.33.43					Belser	1		53 53.0		0
11/29 L 31-		ltimore		3,898					,03) 22,28,47 ,4	12)	McGuire	2	1	4 2.0		0
12/6 L 21-				,141	OPP.:	(22,51)(1					COLTS	34		40 10.0		Ö
12/13 W 39- 12/20 L 23-		NNATI		5,179		(50,47,25					OPPONENTS	42	16 4	51 10.	40	0
12/20 L 23- 12/27 L 19-				3,703 3,182		(21,23)(3				17)						
12/2/ L 13:	. GAITO	LINA	JU	,,102		(47)(41,2	6)(42, 53,	,52, 30)(4	4,27)		KICKOFF	NO	YDS.	AVG.	LG	TD
TEAM STATISTIC	S C	OLTS		OPP	BUGUING		VDO	****			RETURNS Bailey	NU. 34	759	22.3	44	TD
TOTAL FIRST DOW!	IS.	298		341	RUSHING Faulk	NO. 324	YDS. 1319	AVG . 4.1	LG 68t	TD	Elias	14	317	22.6	29	0
Rushing		77		131	Manning	324 15	62	4.1	15	0	Warren	8	152	19.0	26	0
Passing		190		181	Warren	25	61	2.4	14	1	Hetherington	5	71	14.2	20	0
Penalty 3rd Down: M/A/F	-+ 71/20°	31	89/208	29	Elias	8	24	3.0	8	Ö	McGuire	4	75	18.8	28	0
4th Down: M/A/F		2 35.1		9 33.3	Heyward	6	15	2.5	8	0	Clark	3	38	12.7	15	0
TOTAL NET YARDS		5116	3/3	5832	Crockett	2	5	2.5	5	Ō	Dilger	1	14	14.0	14	0
Avg. Per Game		319.8		364.5	Small	1	2	2.0	2	0	Pollard	1	4	4.0	4	0
Total Plays		982		1043	Pathon	3	-2	-0.7	4	0	Morrison	1	2	2.0	2	0
Avg. Per Play		5.2		5.6	COLTS	384	1486	3.9	68t	7	COLTS	71	1432	20.2	44	0
NET YARDS RUSHII	١G	1486		2566	OPPONENT	S 544	2566	4.7	51	20	OPPONENTS	65	1687	26.0	99t	1
Avg. Per Game		92.9		160.4	DECEMBRO	NO.	VDC	41/0		TD	CAOKO O II	200		00.0.1.1		04
Total Rushes	10	384		544	RECEIVING Faulk	NU. 86	YDS. 908	AVG. 10.6	LG 78t	TD 4	SACKS: Colts McCoy 6-27; Be					
NET YARDS PASSIN Avg. Per Game		3630 226.9		3266 204.1	Harrison	59	776	13.2	701 61t	7	3-19; Barber 2-2					
Tackled/Yards Los		2/109		8/231	Pathon	50	511	10.2	45	1	Belser 1-13; Cho					
Gross Yards	. 2	3739	J	3497	Small	45	681	15.1	53	7	Blackmon 1-1; F			, .,	,	
Att./Completions	570	6/326	46	1/275	Dilger	31	303	9.8	27	1	1		STAR	TFRC		
Completion Pct.		56.6		59.7	Pollard	24	309	12.9	44t	4					A C E	
Had Intercepted		28		8	Green	15	177	11.8	25	1			RS IN E			
PUNTS/AVERAGE	79	9/45.4	68	3/44.6	Warren	11	44	4.0	12	1	OFFENS			DEFE		
NET PUNTING AVG PENALTIES/YARDS	10	37.1 6/853	10	36.6 8/917	Elias	1	11	11.0	11	0	WR Jerome P		LDE		d Whitti	ngton
FUMBLES/BALL LOS		10/5		29/11	Heyward Banta	1	9 7	9.0 7.0	9 7	0	LT Tarik Glei LG Steve Mo		LDT RDT	Tony N	AcCoy ohnson	
TOUCHDOWNS	,,	33		52	Greene	1	2	2.0	2	0	LG Steve Mo C Jay Leeu				onnson nd Berry	,
Rushing		7		20	Crockett	1	1	1.0	1	0	RG Tony Mar		IIB		Morriso	
Passing		26		27	COLTS	326	3739	11.5	78t	26	RT Adam Me		MLB			
Defense/Kicking		0/0		3/2	OPPONENT	S 275	3497	12.7	82t	27	TE Ken Dilge				el Barbe	er
POSSESSION AVG.		27:47		32:13							WR Marvin H		RLB	Elijah	Alexand	
COORE DV DEDIO	OS 1	2 3	4 OT 1	TOTAL							QB Peyton M		LCB	Jeff B		
SCORE BY PERIO			4 UI	310							RB Marshal		RCB			
OPPONENTS		03 47 70 61 1		444							H-B Marcus P	ollard	SS FS	Robert Jason	Blackm Relser	ion
PASSING	AT	т (OMP.	YDS.	PCT.	AVG./	ΔΤΤ	TD	TDº	/6	INT. INT	0/0	LG		Deisei	INC
Manning	57		326	3739		6.5		26	4.5		28 4.9		78t	22/10		1.2
Small		1	0	0	0.0	0.0	0	0	0.0		0 0.0)	0	0/0	3	39.6
TEAM OPPONENTS	57 46		326	3739		6.4		26	4.5		28 4.9		78t	22/10		11.1
			275	3497	59.7	7.5	4	27	5.9		8 1.7	,	82t	38/23	. 9	95.7



1999 RECORD: 13-3 COACH: JIM MORA FIRST – AFC EASTERN DIVISION HOME: 7-1 AWAY: 6-2

DIV: 5-3 CONF: 9-3 NCONF: 4-0

PRESEASON (3-1) ATTENDANCE	Vanderjagt James 1 Harrison Wilkins Pollard Dilger Manning Blevins Cota	13 4 12 4 3 4 2 2	1-43 34-38 1	145 102 74 42 24 12 12 6 6	NOTERCEPTIONS NO.	115 83 4 0 0	AVG. LG TD 28.3 38 0 57.5 74t 1 41.5 55 0 4.0 4 0 0.0 0 0 0.0 0 0 28.7 74t 1 11.1 37 2
9/26 W 27-19 @ San Diego 56,942 10/10 L 31-34 MIAMI *56,810 10/17 W 16-13 @ New York Jets 78,112 10/24 W 31-10 CINCINNATI *55,996 10/31 W 34-24 DALLAS *56,860 11/17 W 27-19 @ New York Giants 78,081 11/21 W 44-17 @ Philadelphia 65,521 11/28 W 31-6 NEW YORK JETS *56,889	OPPONENTS 1 2-Point: Colts	2 21 3 31 1-3, Opponents 3 20-29 30-39 1 10-10 11-13 1 10-10 11-13	-31 26-29 2 0 2-5 9 40-49 50+ 10-11 1-2 3	TOT. 34-38 34-38 34-38	PUNTING NO. YDS Smith 58 246 COLTS 60 246 OPPONENTS 33 343 PUNT RETURNS NO. Wilkins 41	7 42.5 7 41.1 7 41.4	8 16 61 2 8 16 61 2 6 24 59 0 S. AVG. LG TD
17/5 W 37-34 @ Miami 74,996 12/12 W 20-15 NEW ENGLAND 56,975 12/19 W 24-21 WASHINGTON 75,013 12/26 W 29-28 @ Cleveland 72,618 1/2 L 6-31 @ Buffalo 61,959 1/16 L 16-19 TENNESSEE *57,097 TEAM STATISTICS COLTS OPP	OPP:	(45,35)()(36,35,55) (22,37b)(43,30,33,2) (45,29,34)(22,37)(44) (41,19,21)(27,24) (36,29)(26)(50)(37) (32)(24)(38,47)(33) (31,32)(28,28,26)((7)(47,34,29,37)(40, 4,48,53)(28,31)(43) ,27,21,43) (43,45, ,42)(48) (33,30)	35)	Pathon 0 COLTS 41 OPPONENTS 29 KICKOFF RETURNS NO Wilkins 51	1 18 38 7 46 . YDS.	0 0.0 0 0 88 9.5 39t 1
TOTAL FIRST DOWNS 327 304 Rushing 89 92 Passing 200 192 Penalty 38 20 3rd Down: M/A/Pct. 73/186 89.2 73/208 35.1 4th Down: M/A/Pct. 2/6 33.3 7/16 43.8 1OTAL NET YARDS 5726 5221 Avg. Per Game 357.9 326.3 Total Plays 979 1008 Avg. Per Play 5.8 5.2 NET YARDS RUSHING 1660 1715	RUSHING James Manning Elias Harrison Wilkins COLTS OPPONENTS RECEIVING	NO. YDS. 369 1553 35 73 13 28 1 4 1 2 419 1660 406 1715	AVG. LG 4.2 72 2.1 13 2.2 8 4.0 4 2.0 2 4.0 72 4.2 28 AVG. LG	TD 13 2 0 0 15 12 TD	Pathon 6 Elias 5 Muhammad 2 Austin 1 Greene 1 Shields 1 Shelser 0 COLTS 67 OPPONENTS 83	123 82 41 0 14 3 0	20.5 31 0 16.4 21 0 20.5 22 0 0.0 0 0 14.0 14 0 3.0 3 0 0.0 0 0 20.9 97t 1 22.0 50 0
Avg. Per Game 103.8 107.2 Total Rushes 41.9 40.6 NET YARDS PASSING 4066 350.6 Avg. Per Game 254.1 219.1 Tackled/Yards Lost 14/116 41/269 Gross Yards 4182 377.5 Att./Completions 546/238 561/328 Completion Pct. 61.9 58.5	Harrison James Wilkins Dilger Pollard Green Pathon	115 1663 62 586 42 565 40 479 34 374 21 287 14 163	14.5 57t 9.5 54 13.5 80t 12.0 30 11.0 33 13.7 50 11.6 38	12 4 4 2 4 0	SACKS: Colts 41.0; Op E. Johnson 7.5-46.5; Be Thomas 3-23; Burris 2-1 Royal 1-13; Belser 1-7; Poole 1-5; Blevins 1-4	nnett 5-31; 12; King 1.5 Whittingto	; Peterson 3-23; M. 5-3.5; Chester 1-18; in 1-7; Berry 1-6;
Had Intercepted 17 10 PUNTS/AVERAGE 60/41.1 83/41.4 NET PUNTING AVG. 60/30.6 83/35.3 PENALTIES/YARDS 81/683 130/1093 FUMBLES/BALL LOST 25/11 22/13 TOUCHDOWNS 46 36 Rushing 15 12	Shields Elias Jones Greene COLTS OPPONENTS	4 37 4 16 1 8 1 4 338 4182 328 3775	9.3 21 4.0 7 8.0 8 4.0 4 12.4 80t 11.5 62t	0 0 0 0 26 21	PRO BOWL OFFENSE WR Terrence Wilkins LT Tarik Glenn LG Steve McKinney		
Passing 26 21 Deletense/Kicking 2/3 3/0 POSSESSION AVG 30:45 29:15 SCORE BY PERIODS 1 2 3 4 OT TOTAL COLTS 112 114 88 109 0 423 OPPONENTS 51 109 63 110 0 333					C Larry Moore RG Waverly Jackson RT Adam Meadows TE Ken Dilger WR Marvin Harriso OB Peyton Mannin RB Edgerrin James TE Marcus Pollard	RDE LLB MLB RLB RLB RCB	Chad Bratzke Cornelius Bennett Michael Barber Mike Peterson Jeff Burris Tyrone Poole Chad Cota Jason Belser
PASSING ATT. COMP. YDS. Manning 533 331 4135 Walsh 13 7 47 COLTS 546 338 4182 OPPONENTS 561 328 3775	53.8 61.9	AVG./ATT. 7.76 3.62 7.66 6.73	TD TD% 26 4.9 0 0.0 26 4.8 21 3.7		INT. INT% 15 2.8 2 15.4 17 3.1 10 1.8	LG 80t 11 80t 62t	SACKED RATING 14/116 90.7 0/0 22.4 14/116 88.5 41/269 83.9



2000 RECORD: 10-6 COACH: JIM MORA SECOND – AFC EASTERN DIVISION HOME: 6-2 AWAY: 4-4

DIV: 5-3 CONF: 8-4 NCONF: 2-2

DATE RESULTS OPPONENT ATTENDANCE Vanderjagt V	4.7 9 20 65 0 4.7 9 20 65 0
Sellout DATE RESULTS OPPONENT ATTENDANCE Finin	-1 -1.0 -1 0 125 8.9 40t 2 212 14.1 43 1 VG. TB IN20 LG BLK. 4.7 9 20 65 0 4.7 9 20 65 0
DATE RESULTS OPPONENT ATTENDANCE Green Bay Sp.895 Warderjaget 1-1 Sc. 12-14 Ward	125 8.9 40t 2 212 14.1 43 1 VG. TB IN20 LG BLK. 4.7 9 20 65 0 4.7 9 20 65 0
9/3 W 27-14 @ Kansas City 78,357 Holsey 1 6 6 9/70 PONENTS 15 2 9/70 W 32-14 JACKSONVILLE *56,816 Manning 1	/G. TB IN20 LG BLK. 4.7 9 20 65 0 4.7 9 20 65 0
9/25 W 43-14 JACKSONVILLE *56,816 72,617 10/11 W 18-16 @ Buffalo 72,617 10/16/8 L 67-24 @ New England 60/292 J 10/15 W 37-24 @ Seattle 63,533 10/22 W 30-23 NEW ENGLAND *56,828 10/29 W 30-18 DETROIT *56,828 11/19/29 W 30-18 DETROIT *56,829 11/19/29 W 30-18 DETROIT *56,829 11/19/29 W 30-18 DETROIT *56,829 11/19/29 W 30-18 DETROIT *56,829 11/19/29 W 30-18 DETROIT *56,829 11/19/29 W 30-18 DETROIT *56,829 11/19/29 W 30-18 DETROIT *56,829 11/19/29 30-39 40-49 50+ TOT. Wilkins 29 13 11/19 L 24-26 @ Green Bay 59,869 Vanderjagt 1-1 6-6 13-13 5-6 0-1 25-27 P. Williams 7 1	4.7 9 20 65 0 4.7 9 20 65 0
10/1 W 18-16 @ Buffalo 72,617 Bratzke 1 2 2 Smith 65 2906 44,	4.7 9 20 65 0 4.7 9 20 65 0
10/15 W 37-24 @ Seattle 63,593 COITS 14 33 3 46-46 25-27 2 2 429 OPPONENTS 13 22 23 33-33 21-28 1 1 326 342 OPPONENTS 18 25 25 25 25 25 25 25 2	
10/22 W 30-23 NEW ENGLAND *56,828 OPPONENTS 13 22 2 33-33 21-28 1 1 326 10/29 W 30-18 DETROIT *56,821 66,971 11/15 L 24-27 @ Chicago 66,971 11/12 W 23-15 NEW YORK JETS *56,657 FGS 1-19 20-29 30-39 40-49 50+ TOT. Wilkins 29 13 11/19 L 24-26 @ Green Bay 59,869 Vanderjagt 1-1 6-6 13-13 5-6 0-1 25-27 P. Williams 7 1	2.7 9 20 70 1
11/5 L 24-27 @ Chicago 66,944 11/12 W 23-15 NEW YORK JETS '56,657 FGS 1-19 20-29 30-39 40-49 50+ TOT. Wilkins 29 13 11/19 L 24-26 @ Green Bay 59,869 Vanderjagt 1-1 6-6 13-13 5-6 0-1 25-27 P. Williams 7 1	
11/12 W 23-15 NEW YORK JETS *56,657	
11/19 L 24-20 @ Green Bay 39,009 Valuer jags 1-1 0-0 13-13 3-0 0-1 23-27 11-1-1-1-1-1	
12/3 L 17-27 @ New York Jets 78,138 OPP. 1-1 11-14 4-4 4-6 1-3 21-28 COLTS 38 14	
12/11 W 44-20 BUFFALO *56,671 OPPONENTS 28 21	1 357 12.8 80 0
12/17 W 20-13 @ Miami 73,884 Vanderjagt: (23,40) 47,31 (41,22) 45 VICKOFF (23,40) 47,31 (41,22) 45 VICKOFF (23,33,34) 23,34 (23,38,40) 36 (19) VICKOFF (23,40) 47,31 47,22 (45) VICKOFF (23,40) 47,31 47,22 (DS. AVG. LG TD
(48,31)(28) Pathon 26 5	583 22.4 48 0
TOTAL EIRCT DOWNIC 257 210 127 26 20 / 20 21 / A1 27 / A7 51 1 · · · · · · · ·	279 18.6 30 0
Rushing 111 109 (42,28)(28) (49,45,21)(29,46) P. Williams 12 2	238 19.8 29 0 45 22.5 26 0
Passilio /13 1// [23.31131]	45 22.5 26 U 10 10.0 10 0
3rd Down: M/A/Pct. 94/201 46.8 84/217 38.7 RUSHING NO. YDS. AVG. LG TD Dilger 1	0 0.0 0 0
4th Down: M/A/Pct. 9/10 90.0 10/14 71.4 James 387 1709 4.4 30 13 Macklin 1 TOTAL NET YARDS 6141 5357 Manning 37 116 3.1 14 1 COLTS 58 11	0 0.0 0 0
40 00 00 00	155 19.9 48 0 1736 23.8 92t 1
Total Plays 1026 1018 Smith 1 11 11.0 11 0	700 20.0 021 1
NET VARDS RUSHING 1850 1935 Pathon 1 3 3 0 3 0 SACKS: Colts 42.0; Upponel	
Avg. Per Game 116.2 120.9 Finn 1 1 1.0 1 0 NV. 11001148 5.0-32, Detset 0.	
Total Rushes 435 446 al-Jabbar 1 -2 -2.0 -2 0 Burris 3.0-18; J. Williams 3.1 NET YARDS PASSING 4282 3422 COLTS 435 1859 4.3 30 14 Chester 2.5-7.5; Washington	
Avg. Per Game 267.6 213.9 OPPONENTS 446 1935 4.3 55 13 Holsey 2.0-6; Hollier 1.0-7; V	
Tackled/Yards Lost 20/131 42/252 Gross Yards 4413 3674 RECEIVING NO. YDS. AVG. LG TD USUAL ST	TARTERS
Att./Completions 571/357 530/317 Harrison 102 1413 13.9 78t 14 PRO BOWLERS	S IN BOLDFACE
Completion Pct. 62.5 59.8 James 63 594 9.4 60 5 OFFENSE Had Intercepted 15 14 Pathon 50 646 12.9 38 3 MPD Leaves Dates	DEFENSE
PUNTS/AVERAGE 65/44.7 82/42.7 Dilger 47 538 11.4 32 3 LT Torik Clara	LDE Bernard Holsey LDT Bernard Whittington
NEL PUNTING AVG. 65/36.4 82/36.2 WIIKIIIS 43 309 13.2 431 3 LC Stave Mel/inner	RDT Ellis Johnson
	RDE Chad Bratzke
TOUCHDOWNS 50 37 Finn 4 13 3.3 6 1 RG Larry Moore	LLB Cornelius Bennett
	MLB Dwight Hollier RLB Mike Peterson
Defense/Kicking 3/0 1/1 WR Marvin Harrison	LCB Jeff Burris
	RCB Tyrone Poole
SCORE BY PERIODS 1 2 3 4 OT TOTAL TE Marcus Pollard	SS Chad Cota FS Jason Belser
COLTS 73 117 84 155 0 429 OPPONENTS 52 106 86 82 0 326	13 Jasuii Deisei
	LG SACKED RATING
	78t 20/131 94.7 78t 20/131 94.7
	50 42/252 83.6



2001 RECORD: 6-10 COACH: JIM MORA FOURTH – AFC EASTERN DIVISION HOME: 3-5 AWAY: 3-5

DIV: 3-5 CONF: 5-7 NCONF: 1-3

DATE RESULTS 8/11 W 28-21 8/18 L 26-27 8/24 L 21-28	SEASON (2-2) OPPONENT A' SEATTLE DETROIT @ Minnesota @ Cincinnati	45,089 48,165 63,804 42,032	Pollard Manning	15 9 8		AT FG -42 28-3		\$ TP 125 90 60 48 24	Burris Macklin Cota Peterson Harper	3 3 2 2 2	YDS. 69 15 21 18 17	23.0 5.0 10.5 9.0 8.5	11 12 13 14	TD 1 0 0 0 0 0
	R SEASON (6-10)			3 2			1	20 12	Phillips Bashir	1	18 0	18.0	18 0	0
*Sellout DATE RESULTS	OPPONENT A	TTENDANCE	Pathon Dilger	1			1	8	Walls	1	0	0.0	0	0
9/9 W 45-24	@ New York Jets	78,606	Burris		1			6	COLTS	15	158	10.5	30t	1
9/23 W 42-26 9/30 L 13-44	BUFFALO @ New England	*56,135 60.292	Insley	1				6	OPPONENTS	23	545	23.7	78t	6
10/14 L 18-23	OAKLAND	*56,972	Nwokorie Wilkins		1			6 6	PUNTING NO.	YDS.	AVG. 1	B IN20	LG E	3LK.
10/21 L 17-38	NEW ENGLAND	*56,022	McDougal		1		1	2	Smith 68	3023		12 12	65	0
10/25 W 35-28 11/4 W 30-14	@ Kansas City @ Buffalo	74,212 63.786		6 27	4 41-	-42 28-3	4 3	0 413	COLTS 68 OPPONENTS 67	3023 2861	44.5 42.7	12 12 6 26	65 59	0
11/11 L 24-27	MIAMI	*57,127	OPPONENTS 2			53 30-3	6 1	0 486	OFFORENIS 07	2001	42.1	0 20	33	U
11/18 L 20-34 11/25 L 21-40	@ New Orleans SAN FRANCISCO	70,020 *56.393	2-Point: Colt	s 3-5, Opp	onents	1-4			PUNT RETURNS		FC YD			TD
12/2 L 27-39	@ Baltimore	69,382	FGS 1-1	9 20-29	30-39	40-49	50+	TOT.	Wilkins	21 7		19 10.4 71 10.1		1 0
12/10 L 6-41 12/16 W 41-27	@ Miami ATLANTA	73,858 *55,603	Vanderjagt 0-		6-6	12-16	3-4	28-34	Insley Harper	1	0	0 0.0		0
12/10 W 41-27 12/23 L 28-29	NEW YORK JETS	*56,302	COLTS 0-		6-6	12-16	3-4	28-34	COLTS	29		90 10.0		1
12/30 L 17-42	@ St. Louis	66,084	OPP. 0-	0 8-8	9-10	13-15	0-3	30-36	OPPONENTS	35	13 4	86 13.9	67	1
1/6 W 29-10	DENVER	*56,192	Vanderjagt:	(37)(45)()(47,34)(4	6b, 42 ,25l	b, 42,2 4	1)	KICKOFF					
TEAM STATISTICS	COLTS	0PP		(49, 50,42)	34,41,47	(25)(52,4	1)(54)		RETURNS	NO.	YDS.	AVG.	LG	TD
TOTAL FIRST DOWNS	343 110	323 108		(33,25)(35,		1)(45, 50,4 3	3)(48)		Wilkins	44	1007	22.9	50	0
Rushing Passing	206	195	OPP:	(22,40,45,2 (22)(48,37		V8 3E/ \3	9 //2 50	37)	McDougal Rhodes	16 14	362 356	22.6 25.4	40 88t	0
Penalty	27	20	011.	(43)(48,22					Finn	3	29	9.7	13	0
3rd Down: M/A/Pct. 4th Down: M/A/Pct.	85/205 41.5 5/8 62.5	90/207 43.5 7/15 46.7		(26,30,29					Simmons	2	27	13.5	15	0
TOTAL NET YARDS	5955	5715		(47,22,48	, 46,24, 5	0)()(54, 25	i)		Nwokorie	2	15	7.5	9	0
Avg. Per Game Total Plays	372.2 1025	357.2 1004	RUSHING	NO.	YDS.	AVG.	LG	TD	Insley Pathon	1	23 13	23.0 13.0	23 13	0
Avg. Per Play	5.8	5.7	Rhodes	233	1104	4.7	77t	9	Cota	1	0	0.0	0	0
NET YARDS RÚSHING	1966	2115	James	151	662	4.4	29t	3	COLTS	84	1832	21.8	88t	1
Avg. Per Game Total Rushes	122.9 438	132.2 455	Manning	35 17	157 48	4.5 2.8	33t 12	4	OPPONENTS	87	2006	23.1	64	0
NET YARDS PASSING	3989	3600	McDougal Harrison	1/	3	3.0	3	0	SACKS: Colts 40	n. Onni	onents 3	∩ ∩· Bratz	ke 8 5-4	8 5·
Avg. Per Game Tackled/Yards Lost	249.3 30/238	225.0 40/257	Pathon	1	-8	-8.0	-8	0	Washington 8.0-					
Gross Yards	4227	3857	COLTS	438	1966	4.5	77t	16	39.0; Johnson 3.					n
Att./Completions	557/349	509/311	OPPONENTS	455	2115	4.6	56t	20	1.5-8.5; Thomas 1.0-8.0; Phillips 1					Ę.
Completion Pct. Had Intercepted	62.7 23	61.1 15	RECEIVING	NO.	YDS.	AVG.	LG	TD	Macklin 0.5-1.5	.0-7.0, 1	IVIUITIS I.	U-4.U, DII	u u.J-1.c	J,
PUNTS/AVERAGE	68/44.5	67/42.7	Harrison	109	1524	14.0	68	15	110	LAILS	STAR	TEDC		
NET PUNTING AVG. PENALTIES/YARDS	68/33.8 76/730	67/36.6 96/759	Pollard	47	739	15.7	86t	8				BOLDF/	ACE	
FUMBLES/BALL LOST	20/15	16/10	Wilkins Rhodes	34 34	332 224	9.8 6.6	28 19	0	OFFENSE	OTTL		DEFEN		
TOUCHDOWNS	47	57	Dilger	32	343	10.7	44	1	WR Reggie W	ayne	LDE	Brad S		
Rushing Passing	16 27	20 30	Wayne	27	345	12.8	43	0	LT Tarik Glen	n	LDT		Villiams	
Defense/Kicking	2/2	6/1	Pathon	24 24	330 193	13.8	60t	2	LG Steve McI		RDT	Ellis Jo		
POSSESSION AVG.	30:32	29:28	James Insley	24 14	193	8.0 11.8	27 26	U 1	C Jeff Satur RG Larry Moo		RDE LLB	Chad E	Iratzke s Washin	nator
SCORE BY PERIODS		4 OT TOTAL	Simmons	2	17	8.5	12	0	RT Adam Me		MLB			Amı
COLTS	70 160 109 7		McDougal	1	10	10.0	10	0	TE Ken Dilge		RLB		eterson	
OPPONENTS	61 200 66 15	9 0 486	McKinney COLTS	1 349	5 4227	5.0 12.1	5 86t	0 27	WR Marvin H OB Peyton Ma		LCB RCB	Jeff Bu		
			OPPONENTS		3857	12.1	91t	30	QB Peyton Ma RB Dominic R		SS	Chad C	Macklin Inta	
			J JILINIO	J.,	5501		311	50	TE Marcus Po		FS	Idrees		
PASSING		OMP. YDS.	PCT.	AVG./A	TT	TD	TD	10/2	INT. INTS	6	LG	CVCKE	D RATI	
										•				
Manning Rypien	547	343 4131	62.7	7.55)	26	4.	.8	23 4.2	•	86t	29/232	. 84	4.1 4.8
Rypien Dilger	547 9 1	343 4131 5 57 1 39	62.7 55.6 100.0	7.55 6.33 39.00	; }	26 0 1	4. 0. 100.	.8 .0 .0	23 4.2 0 0.0 0 0.0	•	86t 21t 39t	29/232 1/6 0/0	2 84 6 74 0 158	4.8 8.3
Rypien	547 9 1 557	343 4131 5 57	62.7 55.6	7.55 6.33	; ; ;	26 0	4. 0.	.8 .0 .0	23 4.2 0 0.0	•	86t 21t	29/232 1/8	2 84 5 74 1 158 84	4.8



RECORD: 10-6 COACH: TONY DUNGY SECOND – AFC SOUTH DIVISION HOME: 5-3 AWAY: 5-3

DIV: 4-2 CONF: 8-4 NCONF: 2-2

SCORE BY COLTS OPPONEN		55 75	3 4 59 157 64 72	0T T 3 0	0TAL 349 313	D. Smith Haddad COLTS OPPONE		1 392 288	14 11 4200 3160	14.0 11.0 10.7 11.0	14 11 69 82t	0 0 27 19	WR Reggie Wa					
TIME OF PC	OSSESŠION				9:08	Wiggins R. William	18	2	17 20	8.5 20.0	9 20t	0	RB Edgerrin J TE Joe Dean		SS oort FS		d Gibsor es Bashi	
Defense/		1,	0		1/0	Roberg		2	17	8.5	15	1	QB Peyton M		g RCI	B Davi	d Mackl	
Rushing Passing			2 7		16 19	Davenport Finn		6	70 31	8.8 5.2	12	0	WR Marvin H				cus Wasl Harris	
OUCHDOV		4	0		36	Mungro		13 8	81 70	6.2 8.8	11 22	0	RT Adam Mea		ML RLE		Morris	hin-
	BALL LOST				7/17	Walters		18	207	11.5	27	0	RG Ryan Diem		LLE		Peterso	on
iet puntii Enalties/		67/34 91/73			/36.0 /746	Pollard		43	478	11.1	41t	6	C Jeff Satur	day	RD	E Dwig	ght Free	eney
UNTS/AVE	ERAGE	67/39	9		41.7	Ismail		44	462	10.5	42t	3	LG Rick DeMu		RD		Tripple	ett
Had Inter		1	9		10	James Wayne		49	354 716	5.8 14.6	23 49	4	LT Tarik Glen		LD.		Scioli	ď
Att./Comp Completion		591/39 66			/288 61.5	Harrison James		143 61	1722 354	12.0 5.8	69 23	11 1	OFFENSE WR Qadry Isma		I DI		ENSE I Bratzke	ф
Gross Yar		420 501/20			3160 /288	RECEIVIN	IG	NO.	YDS.	AVG.	LG	TD			LIIO IIV		ENSE	
Tackled/Y	ards Lost	23/14	5	36	/243											BOLD		
IET YARDS Avg. Per I		253			82.3	OPPONE	NTS	459	1992	4.3	67t	16				RTERS	2	
Total Rus		43 405			459 2917	COLTS		434	1561	3.6	د 49	12	1.0-11; Mallard 1				. 1.0-0,	uli
Avg. Per l	Game	97			24.5	Finn Denson		5 2	8	1.6 1.0	5 3	0	92; Scioli 7.0-41; Washington 2.0-					Gil
	Piay S RUSHING				1992	Harrison		2	10	5.0	8	0	SACKS: Colts 36					3.0-
Total Play Avg. Per I		104 5			963 5.1	Walters		2	33	16.5	17	0	0.000			00.0 =		
Avg. Per		351		3	8.60	R. William	18	11	35	3.2	10	0	OPPONENTS	74	1515	20.5	67	
OTAL NET	YARDS	561	6		4909	Manning		38	148	3.9	13	2	COLTS	64	1310	20.5	44	
	1: IVI/A/PCT 1: M/A/Pct	. 102/227 44 . 13/17 76		4/198 10/21		James Mungro		97	336	3.5	49	8	D. Smith	1	16	16.0	16	
Penalty	. M/A /D-4		8	// /100	17	RUSHING	1	NO. 277	YDS. 989	AVG . 3.6	LG 20	TD 2	Doering	1	30	2.0	21	
Passing		21			148	DIICHIE		NO	VDC	AVO	10	TD	R. Williams	2	19 35	9.5 17.5	14 21	
Rushing	DOWN	9	3		114		(3	34)(35,29	(29)(20	(32,23)			Denson Haddad	2	38 19	19.0 9.5	20 14	
EAM STA DTAL FIRS	ATISTICS T DOWNS	COLT 32			OPP 279					4,39)(34,		52)()	Walker	3	50	16.7	28	
EAM OTA	TICTICC	0017	c		npp	OPP.:				(41,51)(4	48)		Walters	53	1150	21.7	44	
4 L	0-41	@ New Y						23, 48 ,42, 20,27)(19		4,51)(31,	46)(44,	44)()	RETURNS	NO.	YDS.	AVG.	LG	
2/22 L 2/29 W	20-13	JACKSON		5 "56, *56.						8, 41)()(46		44)()	KICKOFF					
2/15 W 2/22 L	28-23 27-44	@ Clevela NEW YOR			098	Vanderja					01/401		OPPONENTS	27	17	156 5	5.8 53	3
2/8 L	17-27	@ Tenness		68,	804								COLTS	37			7.6 34	
1/24 W 2/1 W	19-3	@ Denver HOUSTON		/5, *56,	075 820	OPP.			6-6	3-4		21-26	Haddad	0	1			0
1/17 W 1/24 W	20-3 23-20 OT	DALLAS @ Denver		*57,		COLTS	1-1	7-8 7-8	6-7	6-12			Crosby	0	0			6
1/10 W	35-13	@ Philade		65,	660	FGS Vanderjag	1-19	20-29 7-8	30-3 6-7	9 40-49 6-12	50+ 3-3	TOT . 23-31	Walker	35 2	15 0		7.7 34 3.0 5	
0/27 L 1/3 L	21-26 15-23	@ Washin TENNESSI		80, *56,									PUNT RETURNS Walters	NO. 35			/G. LG 7.7 34	
0/21 L	10-28	@ Pittsbur		62,	800	2-Point:					'	0 010						
0/13 W	22-20	BALTIMOF		*56,	174	COLTS	12 16 2T			-34 23-3 -34 21-3		0 349	OPPONENTS 74	3083	41.7		23 64	
/22 W 0/6 W	23-3 28-21	@ Houston		69, *56,		R. William		1				6	Smith 66 COLTS 67	2672 2672	40.5 39.9		26 69 26 69	
/15 L	13-21	MIAMI		*56,		Washingt			1			6		YDS.		TB IN		B
/8 W	28-25	@ Jacksor			595	Roberg	_	1				6						
Sellout ATE R	ESULTS	OPPONEI	NT ATT	FND/	ANCE	Manning	2					12	OPPONENTS	19	225	11.8	46	
	REGUL	AR SEASON	(10-6)			James Ismail	2	1			1	20 18	Gibson COLTS	1 10	0 170	0.0 17.0	0 53	
/50 L	21-20	S NOW ON	ulio	07,	247	Wayne		4				24	Macklin	1	30	30.0	30	
1/24 W 1/30 L		@ New Orle	ans		406 247	Pollard		6			1	38	Washington	1	40	40.0	40t	
		CINCINNAT			860	Mungro	8					48	Harris	2	0	0.0	0	
/17		@ Seattle		52,	902	Harrison	L	11	54	J4 20 0	1	68	Bashir	2	4	2.0	4	
8/10 W 8/17 L					ANCE	Vanderjag	t		34	-34 23-3	31	103	Peterson	3	96	32.0	53	



RECORD: 12-4 COACH: TONY DUNGY FIRST – AFC SOUTH DIVISION

HOME: 5-3 ROAD: 7-1

DIV: 5-1 CONF: 9-3 NCONF: 3-1

	DIV: 5-1	CONF: 9-	3 NC	ONF: 3-	1	
DATE RESULTS OPPONENT ATTENDANCE	SCORING TDR Vanderjagt James 11 Harrison Wayne Pollard Stokley Walters		AT FG : -46 37-37	2P S TP 157 66 60 42 18 18 18	Strickland Nelson Bashir	4 121 30.3 75t 1 2 43 21.5 24 0 2 22 11.0 12 0 2 9 4.5 9 0 2 3 1.5 2 0 1 31 31.0 31t 1
*Sellout	R. Williams 2	1		18	Macklin	
DATE RESULTS OPPONENT ATTENDANCE 9/7 W 9-6 @ Cleveland 73.358	Mungro 2			1 14	COLTS 1	
9/14 W 33-7 TENNESSEE *56,999	Brackett	1		6	OPPONENTS 1	0 125 12.5 41 1
9/21 W 23-13 JACKSONVILLE 55,770	Clark Freeney	1		6 6	PUNTING NO. YDS	S. AVG. TB IN20 LG BLK.
9/28 W 55-21 @ New Orleans 70,020	Harper	1		6	Smith 62 261	
10/6 W 38-35 OT @ Tampa Bay 65,647	Rhodes	1		6		9 29.0 0 1 29 0
10/12 L 20-23 OT CAROLINA *57,082 10/26 W 30-21 HOUSTON *56,132	H. Smith 1			6	COLTS 63 264	
11/2 W 23-17 @ Miami 73,258	COLTS 16			1 0 447	OPPONENTS 74 311	5 42.1 4 32 64 0
11/9 L 23-28 @ Jacksonville 45,037	OPPONENTS 19 2-Point: Colts 1		- 38 16-21	0 0 336	PUNT RETURNS NO). FC YDS. AVG. LG TD
11/16 W 38-31 NEW YORK JETS *56,801 11/23 W 17-14 @ Buffalo 73.004	Z i dilli. ooita i	z, opponente a	_ 0		Pyatt 1	
11/23 W 17-14 @ Buffalo 73,004 11/30 L 34-38 NEW ENGLAND *57,102				i0+ TOT.	Walters 1	
12/7 W 29-27 @ Tennessee 68,809	Vanderjagt 0-0	17-17 7-7		-1 37-37		7 0 25 3.6 16 0 1 1 0 0.0 0 0
12/14 W 38-7 ATLANTA *57,103	OPP. 1-1	17-17 7-7 5-5 3-3		-1 37-37 1-2 16-21		0 1 0 0.0 0 0
12/21 L 17-31 DENVER *57,149	UPP. 1-1	3-3 3-3	/-10 U	1-2 10-21	COLTS 3	0 1 0 0.0 0 0
12/28 W 20-17 @ Houston 70,680 1/4 W 41-10 DENVER *56.586	Vanderjagt:	(22,46,45) (29,41	,23,48)(46,3	6,29)		2 15 319 10.0 36 0
1/11 W 38-31 @ Kansas City 79,159		(41,42)(29)(39,22		60,44,25)	MONORE	
1/18 L 14-24 @ New England 68,436		(27,26,27)(31)(24		a 1	KICKOFF Returns N	O. YDS. AVG. LG TD
TF. 1.1. OT 1.1. OT 1.1. O. O. O. O. O. O. O. O. O. O. O. O. O.		(21,35,36,23,26)(19 544 28.6 90 0
TEAM STATISTICS COLTS OPP TOTAL FIRST DOWNS 348 279		(19,20)()(46, 49 ,4 [.] (29,23,47)()(23)()				16 411 25.7 49 0
Rushing 104 117		(24)(36)	10/(10/(10/(1	10,10)()	***************************************	14 325 23.2 42 0
Passing 212 138					Walters	6 126 21.0 34 0
Penalty 32 24	RUSHING	NO. YDS.		LG TD	R. Williams Munaro	4 67 16.8 23 0 2 7 3.5 5 0
3rd Down: M/A/Pct. 91/217 41.9 72/188 38.3 4th Down: M/A/Pct. 11/17 64.7 6/11 54.5	James Rhodes	310 1259 37 157	4.1 4.2	43 11 25 0	D. Smith	1 15 15.0 15 0
4th Down: M/A/PCt. 11/1/ 64./ 6/11 54.5 TOTAL NET YARDS 5874 4789	R. Williams	48 155	3.2	19 2	Pollard	1 9 9.0 9 0
Avg. Per Game 367.1 299.3	Mungro	24 60	2.5	9 2	Allen	1 6 6.0 6 0
Total Plays 1041 913	Manning	28 26	0.9	10 0		64 1510 23.6 90 0
Avg. Per Play 5.6 5.2	H. Smith	1 21		21t 1	OPPONENTS 9	93 1999 21.5 92t 2
NET YARDS RUSHING 1695 1980 Avg. Per Game 105.9 123.8	Huard	3 8	2.7	9 0 6 0	CACVC, Colto 21.0.0	Opponents 19.0; Freeney 11.0-89;
Total Rushes 453 437	Walters Harrison	1 6 1 3	6.0 3.0	6 0 3 0		Mathis 3.5-30; Bratzke 3.0-14;
NET YARDS PASSING 4179 2809	COLTS	453 1695	3.7	43 16		0-12; J. Williams 1.0-11; Brackett
Avg. Per Game 261.2 175.6	OPPONENTS	437 1980	4.5	42 19	1.0-9; Tripplett 1.0-6.	5; Thornton 1.0-2; Reagor 0.5-2.5
Tackled/Yards Lost 19/110 31/225 Gross Yards 4289 3034	DEGENUNG	NO VDO	41/0	10 TD	USUA	AL STARTERS
Att./Completions 569/381 445/277	RECEIVING Harrison	NO. YDS. 94 1272		LG TD 79t 10	PRO BOW	LERS IN BOLDFACE
Completion Pct. 67.0 62.2	Wayne	68 838		57t 7	OFFENSE	DEFENSE
Had Intercepted 10 15	James	51 292	5.7	17 0	WR Reggie Wayne	LDE Raheem Brock
PUNTS/AVERAGE 64/41.3 74/42.1 NET PUNTING AVG. 64/35.4 74/37.8	Pollard	40 541	13.5	70 3	LT Tarik Glenn	LDT Larry Tripplett
PENALTIES/YARDS 92/662 123/1005	Walters	36 456 29 340	12.7 11.7	46t 3 42 1	LG Rick DeMulling	
FUMBLES/BALL LOST 25/10 30/15	Clark Stoklev	29 340		42 1 37t 3	C Jeff Saturday RG Steve Sciullo	RDE Dwight Freeney LLB Marcus Washington
TOUCHDOWNS 48 41	R. Williams	22 157		17t 1	RT Ryan Diem	MLB Rob Morris
Rushing 16 19 Passing 29 18	Moorehead	7 101	14.4	35 0	TE Marcus Pollard	
Defense/Kicking 3/0 2/2	Rhodes	6 62	10.3	27 1	WR Marvin Harris	
TIME OF POSSESSION 30:54 29:06	Davenport	3 23	7.7	9 0	QB Peyton Mann	
	Pyatt Manning	1 2 1 -2	2.0 -2.0	2 0 -2 0	RB Edgerrin James TE Dallas Clark	s SS Mike Doss FS Idrees Bashir
SCORE BY PERIODS 1 2 3 4 OT TOTAL	Mungro	1 -4	-4.0	-4 0	K Mike Vander	
COLTS 61 135 130 118 3 447 OPPONENTS 75 89 83 86 3 336	COLTS	381 4289	11.3	79t 29		. •
	OPPONENTS	277 3034	11.0	74t 18		
PASSING ATT. COMP. YD		AVG./ATT.	TD	TD%	INT. INT%	LG SACKED RATING
Manning 566 379 42		7.54	29	5.1	10 1.8	79t 18/107 99.0
Huard 3 2 COLTS 569 381 42	22 66.7 89 67.0	7.33 7.54	0 29	0.0 5.1	0 0.0 10 1.8	13 1/3 88.2 79t 19/110 99.0
OPPONENTS 445 277 30		6.82	18	4.0	15 3.4	74t 31/225 81.8



RECORD: 12-4 COACH: TONY DUNGY FIRST – AFC SOUTH DIVISION

HOME: 7-1 ROAD: 5-3

DIV: 5-1 CONF: 8-4 NCONF: 4-0

DATE 8/14 8/21 8/28 9/3	RESULTS W 21-17 L 7-31 W 30-17 L 13-16	SEASON (2-2) OPPONENT @ San Diego NY JETS BUFFALO @ Cincinnati	56 53	ANCE 3,281 1,834 3,356 3,567	SCORING Vanderjagi Harrison Wayne Stokley James Pollard		15 12 10		AT FG -60 20-2		S TP 119 90 72 60 56 36	David Harpe June Doss Brack Hutch	ett ins	4 3 2 2 2 1	36 12 71 32 2 77	4.0 35.1 16.0 1.1 77.0) 3 ²) 1 5 7) 3) 77	14t 1 2 0 11 0 12 0 12 0 12 0 14 1
*Sellou		(- "		Clark		5				30	Morri		1	17			, ,
9/9 9/19 9/26 10/3	RESULTS L 24-27 W 31-17 W 45-31 W 24-17	OPPONENT @ New Engl @ Tennesser GREEN BAY @ Jacksonvi	land 68 e 68 *57	3,756 3,932 7,280 3,114	Mungro Rhodes David Hutchins Morris	1	3	1 1 1			18 12 6 6	Thorn Bacon Jeffer Nelso COLT	son n	1 1 1 1 19	5 0 0 2 52	0.I 0.I 0.I)))	5 0 0 0 0 0 0 0 7t 2
10/10	W 35-14	OAKLAND		7.230	Sanders			1			6		NENTS	10	191			5 0
10/24	L 24-27	JACKSONVII		3,615	Bryant				5-5 0-	1	5							
10/31	L 35-45	@ Kansas Ci		3,312	COLTS	10	51	5 64-	-65 20-2	6 1	0 522		ING NO.					LG BLK.
11/8	W 31-28	MINNESOTA	*57	,307	OPPONENT	S 12	26	1 36-	-36 25-3	1 3	0 351	Smith			45.2	3		62 0
11/14	W 49-14	HOUSTON		5,511	2-Point:	Colts 1	1-1, Op	ponents :	3-3			COLT			45.2	3		62 0
11/21 11/25	W 41-10 W 41- 9	@ Chicago @ Detroit		,908 3.107								OPPOI	VENTS 52	2220	42.7	4	16	64 0
12/5	W 51-24	TENNESSEE		7,278	FGS	1-19	20-29			50+	TOT.	DUALT	RETURN	IC NO	FC \	DS.	AVG.	LG TD
12/12	W 23-14	@ Houston		0.762	Vanderjag		6-6	9-11	5-7	0-1	20-25	David	KETUKIN	1 3 NU. 8	4	סטי. 50		13 0
12/19	W 20-10	BALTIMORE		,240	Bryant	0-0 0-0	0-0 6-6	0-0	0-1	0-0 0-1	0-1	Pyatt		8	5	47	5.9	13 0
12/26	W 34-31 OT	SAN DIEGO		,330	COLTS OPP.	0-0	6-6	9-11 7-9	5-8 9-11		20-26 25-31	Walte	rs	7	6	40		14 0
1/2	L 14-33	@ Denver		,149	UFF.	0-0	0-0	1-3	3-11	3-3	23-31	Moore		1	0			34 0
1/9 1/16	W 49-24 L 3-20	DENVER		5,609 3.756	Vanderja	nt-	(32	18)(28)(45	5//46///3/	1//54//3	5)(39)	COLT		24	15	171		34 0
1/10	L 3-20	@ New Eng	giano oc	5,730	• unuon ju	g.		20)()(47,2			•/(00)		NENTS	29	13			91t 1
TEAM S	STATISTICS	COLTS		OPP				33,33)(36										
	IRST DOWNS			331	Bryant:		()()()()(44)()()()(XXXXXXXXX)		KICK						
Rushir		94		103	OPP.:		(32,4	13)(39)(38	3 ,52)(35,4	18,42,2	2)()	RETU			YDS.	AV		
Passin		238 47		209				32,26,53)				Rhode	S.	48	1188	24.		
Penalt	ıy own: M/A/Pct.		91/21	19 7 //1 Q				34 ,48, 32))(42 ,31	b)(50)	Pyatt Mung		10 7	230 111	23. 15.		
	own: M/A/Pct.			B 32.1			(45,2	23,40,40)				Walte		1	16	16.		
	NET YARDS	6475	0, 2.	5929	RUSHING		NO.	YDS.	AVG.	LG	TD	Peko	13	Ó	0	0.		0 0
	Per Game	404.7		370.6	James		334	1548	4.6	40	9	COLT	s	66	1545	23.		
Total F		968		1042	Rhodes		53	254	4.8	55	1		NENTS	92	1960	21.		
	Per Play	6.7 1852		5.7	Manning		25	38	1.5	19	0							
	RDS RUSHING Per Game	115.8		2037 127.3	Mungro		5	19	3.8	8	0	SACK	S: Colts	45.0, Opp	onents	14.0; F	reeney	16.0-120;
	Rushes	427		440	Smith		1	2	2.0	2	0	Mathi	s 10.5-90	; Brock 6	.5-48; F	Reagor	5.0-24;	Morris
	RDS PASSING	4623		3892	Wayne		1	-4	-4.0	-4	0	3.0-18	; Scioli 2.	.0-32; Th	omas 1	.0-6; Do	oss 1.0-	2
Avg. P	Per Game	288.9		243.3	Sorgi		8	-5	-0.6	2	0		U	ISUAL	STA	RTE	RS	
	ed/Yards Lost	14/109	4	5/340	COLTS		427	1852	4.3	55	10			BOWLE				F
Gross		4732		4232	OPPONE	VTS	440	2037	4.6	47	12						DIAG	
	ompletions letion Pct.	527/353 67.0	55	7/364 65.4	RECEIVIN	c	NO.	YDS.	AVG.	LG	TD	WR	OFFENS Reggie V				iaheem	-
	ntercepted	10		19	Harrison	u	NU. 86	1113	12.9	59	15	LT	Tarik GI				Aontae	
	AVERAGE	54/45.2		2/42.7	Wavne		77	1210	15.7	71t	12	LG	Rick Del				losh Wi	
	NTING AVG.	54/36.8		2/37.9	Stokley		68	1077	15.8	69t	10	C	Jeff Satu					Freeney
	IES/YARDS	106/801		6/877	James		51	483	9.5	56	0	RG	Jake Sco				avid Th	
TOUCHE	S/BALL LOST	19/7 66		36/17 39	Pollard		29	309	10.7	31	6	RT	Ryan Die	m	- 1	MLB F	ob Mor	ris
Rushir		10		12	Clark		25	423	16.9	80t	5	TE	Marcus F				ato Jur	
Passin		51		26	Mungro		7	36	5.1	16	3	WR	Marvin				lick Har	
Defen	se/Kicking	3/2		0/1	Hartsock		4	33	8.3	17	0	QB	Peyton I				ason Da	
	POSSESSION	28:40		31:20	Rhodes		2	24	12.0	20	0	RB	Edgerrin				∕like Do	
0000	DV DEDICES		4.07		Pyatt	_	2	12	6.0	7	0	TE	Dallas Cl	ark		FS I	drees B	ashir
COLTS	BY PERIODS	1 2 3 120 157 118		TOTAL 522	Moorehea Walters	Ш	1	7 5	7.0 5.0	7 5	0							
OPPON	IFNTS	78 102 73	98 0	351	COLTS		353	4732	13.4	90t	51							
J. 7 OI		TOL 10	55 5	551	OPPONE	NTS	364	4232	11.6	79t	26							
PASSIN	ıc	ATT.	COMP.	YDS.	PCT.		AVG./		TD	TD		INT.	INT	T0/ ₀	LG	SA	CKED	RATING
Manning		497	336	4557	67.6		9.1		49	9.		10	2.0		80t		/101	121.1
Sorgi	-	29	17	175	58.6		6.0	3	2	6.	.9	0	0.0	0	71t		1/8	99.1
Saturday	у	_1	0	0			0.0		0	0.		0	0.0		0		0/0	39.6
COLTS OPPON	ITNITO	527	353 364	4732 4232			8.9	-	51 26	9.		10 19	1.9		80t 79t		/109	119.7 89.5
UPPUN	IEM 19	557	304	4232	65.4		7.6	U	20	4.	.1	13	3.4	4	19(45	/340	69.5



RECORD: 14-2 COACH: TONY DUNGY FIRST – AFC SOUTH DIVISION

HOME: 7-1 ROAD: 7-1

DIV: 6-0 CONF: 11-1 NCONF: 3-1

Sorgi 61 42 444 68.9 7.28 3 4.9 1 1.6 45 3/14 5 Smith 1 0 0 0.0 0					וע	V: 6-0	U	UNI	: 11	1-1	N	CUI	NF:	3-1						
186								TDP				2P								TD
Bill 10-17 BUFFALO 5.605 Harrison 12 72 73 Harrison 12 73 Harrison 13 13.7 71 74.152 72 73 74.152 74.152 75.205 74.152 75.205									t	52-52	23-25			1 -		-				2
17-24 CHICAGO S.704 Wignes S. 705 Wignes Wignes Wignes S. 705 Wignes Wi							13							- 1						0
24.27 2.4.37																				0
REGULAR SEASON (14-2) Bhodes 4 24 Gardner 1 16 16.0 16 16 16 16 16 16 16 1														- 1						0
REGULAR SEASON (14-2)	9/2	L 0-38	@ Cincinnati		59,780		4	7												0
Section Part		DEOLU	AD OF ACON /A	4.0\				3						1 "						0
DATE RESULTS OPPONENT TENDANCE Under 2 12 12 12 12 12 13 13	*Callau		AK SEASUN (I	4-2)		Walters		3					18	S	anders	1	0	0.0	0	0
99.11 W 24-7 @			OPPONENT	ATTEN	IDANCE	June			2				12	0	OLTS	18	259	14.4	36	2
PART 10 PART								2						0	PPONENTS	11	136	12.4	36	0
100.02 W 31-10 0							1							١.		VDO		TD 1810		
10.79									1					1 -						
10,772 W 45-28 ST LOUIS *57-307		** 0110						1												
10/22 W 38-20									-		0.1									-
11/7 W 40-21 @ New England 68-76 For 200 F							18	21	4 5	52_52		n	-	"	11011111007	2,01	41.7		, 0.	
11/13 W 31-17 HOUSTON *57.209 65.995 77.28 79.095	11/7	W 40-21	@ New Engl	and	68,756									P	UNT RETURNS	NO.	FC Y	DS. AV	G. L	G TD
												-	0 247	V	Valters					
12/14 W 35-3 TENNESSEE *57.228 Vanderjagt 1-1 9-9 6-7 7-8 0-1 23-26 Jackson 1 0 0 0 0 0 0 0 0 0								, -,												
12/11 W 26-18 @)		** 20 /				FGS	1-19			-39 4										
12/18 1.72.8 SAN DIEGO \$7.389 COLTS 1-1 9-9 6-7 7-8 0-1 23-26 COLTS 1-1 1-1 1-9 6-7 7-8 0-1 23-26 COLTS 1-1 1-1 1-9 6-7 7-8 0-1 23-26 COLTS 1-1																				
12/24 L 13-28 @ Seattle 67,855 1/10 W 17-13 ARIZONA *57,211 1/15 L 18-21 PITTSBURGH *57,449 TEAM STATISTICS COLTS OPP O-0 S-8 3-5 8-12 0-2 19-27 TIOTAC HRIST DOWNS SG3 Z69 Rushing 116 91 Passing 217 163 OPP O-0 S-8 3-5 S-8 210 O-2 19-27 TIOTAC HRIST DOWNS SG3 Z69 Rushing 116 91 Passing 217 163 OPP O-0 S-8 3-5 S-8 20-2 19-27 TIOTAC HRIST DOWNS SG3 Z69 Rushing 116 91 Passing 217 163 OPP C-10 Say 47-51/42 Z49 W 17-14 Z49 W Z49 W Z49 Z49 Z49 W Z49 Z49 Z49 W Z49 Z4														1 -					-	
Tifs									-	-				"	IPPUNENTS	25	15	2/2 10	.9 2	9 0
TEAM STATISTICS COLTS OPP						OPP.	0-0	8-8	3-	-5	8-12	0-2	19-27	l k	ICKOFF					
TEAM STATISTICS COLTS OPP COUNTS GRAPH County	1/15	L 18-21	PITTSBURG	iH *	57,449	Vandaria	at.	(20)	//1//20	22//2	n V\/0 2	3//36/				NO.	YDS.	AVG.	LG	TD
TOTAL FIRST DOWNS 363 269 Rushing 116 91 Rayner:	TFAM S	POITPITATE	COLTS		NPP	valluelja	yı.							R	hodes	41	855	20.9	39	0
Rushing														C	arthon	5	92	18.4	25	0
Passing					91	Ravner:						, ,,, ,	••,	N	Aungro .	2	39	19.5	22	0
Penalty 30 15 37 15 37 16 16 17 37 16 17 37 16 17 37 16 17 37 16 17 37 17 37 17 37 17 37 17 37 17 38 38 36 36 36 38 38 38												(34 ,38	(30)							0
### Add Down: M/A/Pct 8/13 61.5 14/24 58.3 1071 14/24 58.3 14/24 14/24 58.3				70 (0				(29,	49)()()(2	4)(43,	41,44)	41)(51	,24)	- 1						0
TOTAL NET YARDS								(27)	(36,20,4	48,49)	(57)(28	,42)								0
Avg. Per Game				14/.		BUGUIN			VDO											0
Manning Modes 40 118 3.0 24 4 4 4 4 4 4 4 4							i							۱,	IFFUNENTS	03	13/0	22.2	031	'
Avg. Per Play NET YARDS PASINIG Avg. Per Game 100.4 110.1 Corthon 13 18 1.4 7 1 Tripplett 4.0-26; Thomas 3.0-23 Thormton 2.0-7; Tripplett 4.0-26; Thomas 3.0-25 Thormton 2.0-7; Tripplett 4.0-26; Thomas 3.0-25 Thormton 2.0-7; Tripplett 4.0-26; Thomas 3.0-23 Thormton 2.0-7; Tripplett 4.0-26; Thomas 3.0-23 Thormton 2.0-7; Tripplett 4.0-26; Thomas 3.0-25 Thormton 2.0-7; Tripplett 4.0-26; Thomas 3.0-25 Thormton 2.0-7; Tripplett 4.0-26; Thormton 2.0-7; Tripplett 4.0-26; Thormton 2.0-7; Tripplett 4.0-26; Thormton 2.0-7; Tripplett 4.0-26; Thormton 2.0-7; Tripplett 4.0-26; Thormton 2.0-7; Tripplett 4.0-26; Thormton 2.0-7; Tripplett 4.0-26; Thormton 2.0-7; Tripplett 4.0-26; Thormton 2.0-7; Tripplett 4.0-26; Thormton 2.0-7; Tripplett 4.0-26; Thormton 2.0-7; Tripplett 4.0-26; Thormton 2.0-7; Tripplett 4.0-26; Thormton 2.0-7; Tripplett 4.0-26; T										-				5	ACKS: Colts 46	n Onr	onents 1	nn Ma	his 11	5-110-
NEL YARIUS HISHING										-										
Mungro														T	ripplett 4.0-26;	Thomas	s 3.0-23	Thornton	2.0-7;	
NET VARDS PASSING											2.1	7	0	В	rackett 1.0-0; G	ardner	1.0-5; La	binjo 0.5	-2	
Avg. Ref Game 256.0 196.9 COUTS 465 1703 3.7 33 18 PRO BOWLERS IN BOLDFACE						Sorgi		12		1	0.1	6	0		US	IAUS	STAI	RTFRS		
			256.0		196.9															
Att./Completions 515/347 509/343 RECEIVING NO. YDS. AVG. LG TD WR Reggie Wayne LDE Raheem Br. Completion Pct. 67.4 67.4 67.4 67.4 Wayne 83 1055 12.7 66t 5 LT Tarik Glenn LDT Corey Simo Had Intercepted 11 18 Harrison 82 1146 14.0 80t 12 LG Ryan Lilia RDT Montae Res PUNTS/AVERAGE 52/44.3 67/41.7 James 44 337 7.7 20 1 1 C Jeff Saturday RDE PUNTS/AVERAGE 52/37.1 67/36.9 Stokley 41 543 13.2 45 1 R6 Jake Scott LLB David Thorn FUNDLES/BALL LOST 14/8 32/13 Fletcher 18 202 11.2 23 3 TE Dallas Clark RT Ryan Diem MLB Gary Brassing 18 9 Walters 14 152 10.9 39 39 3 WR Marvin Harrison LCB Nick Harper Passing 31 1 77 Rhodes 12 88 7.3 15 0 RB Edgerin James SS Mike Doss TIME OF POSSESSION 3022 29:38 Mungro 3 28 9.3 17 0 SCORE BY PERIODS 1 2 3 4 OT TOTAL COLTS 90 122119 108 0 439 Carthon 1 10 10 0 10 0 0 POPONENTS 61 63 47 76 0 247 COLTS 347 4191 12.1 80t 31 0 POPONENTS 61 63 47 76 0 247 67.3 827.2 8 4.0 0 7.0 COLTS 347 4191 12.1 80t 31 0 OPONENTS 50rgi 61 42 444 68.9 7.28 3 4.9 1 1 1.6 45 3/14 15 12.0 COLTS 515 347 4191 67.4 8.14 31 6.0 11 1 2.1 80t 20/95 11						OPPONE	NTS	398	176	2	4.4	83t	9			OVVLL	.no iiv			
Completion Pct. 67.4 67.4 67.4 Wayne 83 1055 12.7 66t 5 LT Tarik Glenn LDT Corey Simo Had Intercepted 11 18 Harrison 82 1146 14.0 80t 12 LG Ryan Lija RDT Montae Rise RDT						DEALIVII		NO	VDC				TD	Ι.,			I D			
Had Intercepted							16													
PUNTS/AVERAGE 52/34.3 67/36.9 James 44 337 7.7 20 1 1 C Jeff Saturday RDE Dwight Fre PUNTING AVG. 52/37.1 67/36.9 Stokley 41 543 13.2 45 1 RG Jake Scott LLIB David Thorn FUNDING SPECIAL TIES/FARDS 94/690 119/957 Clark 37 488 13.2 45 1 RG Jake Scott LLIB David Thorn FUNDING SPECIAL TIES PROMED SPECIAL TIES													-			nn				
NET PUNTING AVG. 52/37.1 67/36.9 Stokley 41 543 13.2 45 1 RG Jake Scott LLB David Thorr PerhALTIES/MARDS 94/690 119/857 Clark 37 488 13.2 56 4 RT Ryan Diem MIB Gary Brack RT Ryan Diem RT Ryan Diem RT RT Ryan Diem RT RT Ryan Diem RT RT Ryan Diem RT RT RT RT RYan Diem RT RT RT RT RT RT RT R														- 1		rdav				
FENALITIES/YARDS														1 7						
Telectrical Color Tolor Color Co																				
Walters 14 152 10.9 39 33 3 WR Marvin Harrison LOB Nick Harper Nick Hosen Marvin Harrison LOB Nick Harper Nick Hosen Nick Harper Nick Hosen Nick Harper Nick Harrison LOB Ni						Fletcher		18	20:	2 1	1.2	23	3	T			RL			
Passing															VR Marvin H	arrisoı				
Defense/Kicking																				
Mungro 3 28 9.3 17 0							ıd													
SCORE BY PERIODS 1 2 3 4 OT TOTAL COLTS Hartsock Carthon 2 8 4.0 7 0 ColTS 90 122 119 108 0 439 Carthon 1 10 10.0 10 0 0 1 0	TIME OF	POSSESSION	30:22		29:38										E Bryan Flet	cher	FS	Bo	b San	ders
COLTS 90 122 119 108 0 439 Carthon 1 10 10.0 10 0 0	0000-	DV DEDICES																		
OPPONENTS 61 63 47 76 0 247 COLTS 347 4191 12.1 80t 31 31 PASSING ATT. COMP. YDS. PCT. AVG_/ATT. TD TD% INT. INT. INT% LG SACKED RAT Manning 453 305 3747 673 8.27 28 6.2 10 2.2 80t 17/81 11 Sorgi 61 42 444 68.9 7.28 3 4.9 1 1.6 45 3/14 5 Smith 1 0 0 0.0 0.0 0 0.0 0 0.0 0 <t< td=""><td></td><td>DT PEKIUDS</td><td></td><td></td><td></td><td></td><td></td><td></td><td></td><td></td><td></td><td></td><td></td><td></td><td></td><td></td><td></td><td></td><td></td><td></td></t<>		DT PEKIUDS																		
OPPONENTS 343 3469 10.1 68t 17		ENTS																		
PASSING ATT. COMP. YDS. PCT. AVG/ATT. TD TD% INT. INT% LG SACKED RAT Manning 453 305 3747 67.3 8.27 28 6.2 10 2.2 80t 17/81 16 Sorgi 61 42 444 68.9 7.28 3 4.9 1 1.6 45 3/14 8.2 Smith 1 0 0 0.0 <	J. 1 OI	0	J1 00 1/	,,,			NTS													
Manning 453 305 3747 67.3 8.27 28 6.2 10 2.2 80t 17/81 10 Sorgi 61 42 444 68.9 7.28 3 4.9 1 1.6 45 3/14 \$8.5 Smith 1 0 0 0.0 0 </td <td>DAGGE</td> <td>10</td> <td>ATT</td> <td>00155</td> <td>VPO</td> <td></td> <td></td> <td></td> <td></td> <td>_</td> <td></td> <td></td> <td></td> <td>Т.</td> <td>AIT INTO</td> <td>,</td> <td></td> <td>040</td> <td></td> <td>ATING</td>	DAGGE	10	ATT	00155	VPO					_				Т.	AIT INTO	,		040		ATING
Sorgi 61 42 444 68.9 7.28 3 4.9 1 1.6 45 3/14 5 Smith 1 0 0 0.0 0																0				ATING 104.1
Smith 1 0 0 0.0 0.00 0 0.0 0 0.0 0 0.0 0 0/0 3 COLTS 515 347 4191 67.4 8.14 31 6.0 11 2.1 80t 20/95 10		J																		99.4
COLTS 515 347 4191 67.4 8.14 31 6.0 11 2.1 80t 20/95 10																				39.6
OPPONENTS 509 343 3469 67.4 6.82 17 3.3 18 3.5 68t 46/318 8																		20/	15	103.3
	OPPON	ENTS	509	343	3469	67.4		6.8	32	1	7	3.3	3		18 3.5		68t	46/3	8	83.0



WORLD CHAMPIONS

RECORD: 12-4 COACH: TONY DUNGY

FIRST – AFC SOUTH DIVISION

HOME: 8-0 ROAD: 4-4

DIV: 3-3 CONF: 9-3 NCONF: 3-1

		DIV: 3-3	CONF: 9-	3 NCON	IF: 3-	1	
DATE RESULTS 8/10 L 17-19 8/20 L 17-30 8/26 W 27-14 9/1 L 3-20	SEASON (1-3)	Vinatieri	12 9 1 1 4 2	AT FG 2P 3-38 25-28 1	\$ TP 113 72 56 48 30 24 24 12 12 6 6 6 6	INTERCEPTIONS NO. Harper	YDS. AVG. LG TD 18 6.0 19 0 14 4.7 8 0 47 23.5 31 0 16 8.0 16 0 38 38.0 38 0 24 24.0 24 0 0 0.0 0 0 0 0.0 0 0 0 0.0 0 0 157 10.5 38 0 136 15.1 39t 1
10/1 W 31-28 10/8 W 14-13 10/22 W 36-22 10/29 W 34-31	@ New York Jets 77,19 TENNESSEE *57,02 WASHINGTON *57,27 @ Denver 76,76	Moorehead Stokley Wilkins Smith	1 1 1)-1 '-48 26-29 1	6 6 6 0	PUNTING NO. YDS. Smith 47 2085 COLTS 48 2085 OPPONENTS 47 2036	AVG. TB IN20 LG BLK. 44.4 5 14 61 1 43.4 5 14 61 1 43.3 5 17 63 0
11/5 W 27-20 11/12 W 17-16 11/19 L 14-21 11/26 W 45-21 12/3 L 17-20 12/10 L 17-44 12/18 W 34-16	@ New England 68,75 BUFFALO *57,30 @ Daillas FILLA *57,29 FILLA *57,29 @ Tennessee 69,14 @ Jacksonville 67,16 CINCINNATI *57,29	OPPONENTS 20 2-Point: Colts FGS 1-1 Vinatieri 1-1 Gramatica 0-0	16 5 40 1-2, Opponents 9 20-29 30-3 1 3-3 12-13 0 1-1 0-0	9 40-49 50+ 1 9-10 0-1 1 0-0 0-0	0 427 0 360 TOT. 25-28 1-1 26-29	PUNT RETURNS NO. Wilkins 21 Rushing 2 COLTS 23 OPPONENTS 25	FC YDS. AVG. LG TD 13 193 9.2 82t 1 2 14 7.0 8t 0 15 207 9.0 82t 1 9 327 13.1 87t 1
12/24 L 24-27 12/31 W 27-22 1/6 W 23-8 1/13 W 15-6 1/21 W 38-34 2/4 W 29-17	@ Houston 70,13 MIAMI *57,31 KANSAS CITY *57,21 @ Baltimore 71,16 NEW ENGLAND *57,43 Chicago (at Miami) 74,51	OPP. 0-0 Vinatieri: (Gramatica: (0 8-9 5-8 (26,32,48,32)(39,4 (42,30,48,37)(23,3 (53,20)(41)(30,44) ()()(()(20)()()()()()()()()()()	3,38)()()()(30,19,4 17,31,46)(31)()(44) 33)(46,34)	24-35 7)	RETURNS NO Wilkins 52 Rushing 2 Carthon 22 Da.Reid 1 Hayden 1	67 33.5 47 0 21 10.5 21 0 3 3.0 3 0 1 1.0 1 0
TEAM STATISTICS TOTAL FIRST DOWNS Rushing Passing Penalty	241 1	25 60 60 65 65	40 (43)(24,49)()(2 49,36,26)(22,30,4 25,60)(48,48,34,4 28,38,42,27,34)	(3,41)(43,46)(36) (6)(27,30,28)(42,4			1368 23.6 70 0 2029 26.0 103t 2 ponents 15.0; Mathis 9.5-68.5;
3rd Down: M/A/Pct. 4th Down: M/A/Pct. TOTAL NET YARDS Avg. Per Game Total Plays Avg. Per Play	105/187 56.1 90/191 47 0/4 0.0 11/14 78 6070 53 379.4 332 1011 9	.1 RUSHING .6 Addai Rhodes Manning	NO. YDS. 226 1081 187 641 23 36 3 4 439 1762	4.8 41 3.4 17 1.6 12 1.3 3t	TD 7 5 4 1 17	June 1.0-3.0; Reagor 1. 1.0-7.0; Schobel 0.5-5.0 USUA I	: 3.0-13.5; McFarland 2.5-11.5; 0-5.0; Thomas 1.0-8.0; Team) L STARTERS ERS IN BOLDFACE
Avg. Per Flay NET YARDS RUSHING Avg. Per Game Total Rushes NET YARDS PASSING Avg. Per Game Tackled/Yards Lost Gross Yards	1762 27 110.1 173 439 5 4308 25 269.3 158 15/89 25/1 4397 27	OPPONENTS OPPONENTS RECEIVING Harrison Wayne Addai Utecht	NO. YDS. 95 1366 86 1310 40 325 37 377	AVG. LG 14.4 68t 15.2 51t 8.1 21t 10.2 26	TD 12 9 1	WR Reggie Wayne LT Tarik Glenn LG Dylan Gandy C Jeff Saturday RG Jake Scott RT Ryan Diem	DEFENSE LDE Robert Mathis LDT Anthony McFarland RDT Rahem Brock RDE Dwight Freeney LLB Gilbert Gardner MLB Gary Brackett
Att./Completions Completion Pct. Had Intercepted PUNTS/AVERAGE NET PUNTING AVG. PENALTIES/YARDS FUMBLES/BALL LOST	557/362 415/2 65.0 64 9 48/43.4 47/43 48/34.5 47/36 86/718 86/6 13/10 28/	66 Hhodes Clark Fletcher Stokley Moorehead Froehl Klecko	36 251 30 367 18 202 8 85 8 82 3 30 1 2	7.0 27 12.2 40 11.2 26 10.6 23 10.3 36 10.0 13 2.0 2t	0 4 2 1 1 0 1	TE Dallas Clark WR Marvin Harriso OB Peyton Mannin RB Dominic Rhodes H-B Ben Utecht	
TOUCHDOWNS Rushing Passing Defense/Kicking TIME OF POSSESSION	17 31 1/1 2	COLTS OPPONENTS	362 4397 266 2705	12.1 68t 10.2 46	16		
SCORE BY PERIODS COLTS OPPONENTS	68 138 106 115 0	AL 127 160					
PASSING Manning Addai COLTS OPPONENTS	ATT. COMP. 557 362 0 0 557 362 415 266	YDS. PCT. 4397 65.0 0 0.0 4397 65.0 2705 64.1	AVG./ATT. 7.89 0.00 7.89 6.52	TD TD' 31 5.0 0 0.1 31 5.0 16 3.9	6 0 6	INT. INT% 9 1.6 0 0.0 9 1.6 15 3.6	LG SACKED RATING 68t 14/86 101.0 0 1/3 0.0 68t 15/89 101.0 46t 25/157 80.4



RECORD: 13-3 COACH: TONY DUNGY FIRST – AFC SOUTH DIVISION

HOME: 6-2 ROAD: 7-1

DIV: 5-1 CONF: 9-3 NCONF: 4-0

					30.			0.	•	•			
		SEASON (1-3)		SCORING T	DR TDP				S TP	INTERCEPTIONS NO			LG TD
DATE	RESULTS		ATTENDANCE	Vinatieri		4	9-51 23-		118	Brackett 4	128		49 0
8/9	L 10-23	@ Dallas	60,175		12 3			1	92	Bethea 4	47		30 0
8/20 8/25	L 24-27 W 37-10	CHICAGO DETROIT	56,769 57,101	Clark	11				66	Hayden 3	17		20 0
9/1	L 6-14	@ Cincinnati	65,243	Wayne	10				60	Giordano 2			B3t 1
J/ I	L 0-14	@ CITICITITALI	00,243	Keith	3 1				24	Sanders 2	32		29 0
	REGIII	AR SEASON (13-	-3)	Gonzalez	3				18	Boiman 2	28		26 0
*Sello		AII OLHOOIT (IO	0,	Manning	3				18	Session 2	3	1.5	3 0
DATE	RESULTS	OPPONENT	ATTENDANCE	Brackett		1			6	Keiaho 1	11		11 0
9/6	W 41-10	NEW ORLEANS		C.Dawson	1				6	Bullitt 1	0	0.0	0 0
9/16	W 22-20	@ Tennessee	69.143	Giordano		1			6	Jackson 1	0	0.0	0 0
9/23	W 30-24	@ Houston	70,765	Harrison	1				6	COLTS 22	355		B3t 1
9/30	W 38-20	DENVER	*57,274	Lawton	1				6	OPPONENTS 14	136	9.7	37 0
10/7	W 33-14	TAMPA BAY	*57,202	Rushing		1			6				
10/22	W 29-7	@ Jacksonville	67,164	Thorpe	1				6		AVG. T		LG BLK.
10/28	W 31-7	@ Carolina	74,005	Utecht	1				6	Smith 52 2181		5 18	63 0
11/4	L 20-24	NEW ENGLAND		Fletcher				1	2	COLTS 52 2181		5 18	63 0
11/11	L 21-23	@ San Diego	67,726	Freeney					1 2	OPPONENTS 56 2474	44.2	2 24	65 1
11/18	W 13-10	KANSAS CITY	*57,294	COLTS	19 32	3 4	9-51 23-	29 2	2 450				
11/22	W 31-13	@ Atlanta	69,845	OPPONENTS	10 16	5 2	7-27 15-	20 2	0 262	PUNT RETURNS NO			LG TD
12/2	W 28-25	JACKSONVILLE	*57,302	2-Point: Co	olts 2-3, ()pponent:	s 2-4			Rushing 19		49 13.1	90t 1
12/9	W 44-20	@ Baltimore	70,513							Thorpe 6		31 5.2	29t 0
12/16	W 21-14	@ Oakland	62,000	FGS 1	1-19 20-2				TOT.	COLTS 25			90t 1
12/23	W 38-15	HOUSTON	*57,262		1-1 14-1				23-29	OPPONENTS 22	13 3	05 13.9	74t 1
12/30	L 10-16	TENNESSEE	*57,202		1-1 14-1	5 8-1	0 0-2		23-29	WOVER			
1/13	L 24-28	SAN DIEGO	*56,950	OPP.	0-0 1-	1 10-1	0 3-7	1-2	15-20	KICKOFF	. VDC	AVO 1	0 TD
). YDS.		LG TD
	STATISTICS	COLTS	OPP	Vinatieri:	(33,33)(2	2,39,20 ,3	6)(36,28 ,	35)(22)		Rushing 3			47 0
	FIRST DOWNS		288		(27,35)(3	6,20)(20)	50, 21,25)	(42,29)		Thorpe 1			40 0
Rushi		119	111		(49,38,2	7,24)(24)()	()(22,19)(2	9)(37)			5 95		22 0
Passi		212	162	OPP.:	(52,34)(3	(33)(38,00	(35,22)()()	()(34)(33)		1 15		15 0
Penal		26	15		(43,47,4	5)(34,30)(4	46, 47)()()(4	49)(40,5 4	1,33)		1 15		15 0
	own: M/A/Pct									COLTS 5			47 0
	own: M/A/Pct		14/25 56.0	RUSHING	NO			LG	TD	OPPONENTS 8	1 2029	25.0 9	14t 3
	NET YARDS	5739	4475	Addai	261			23	12			0.0.14.41	70500
	Per Game	358.7	279.7	Keith	121			22	3	SACKS : Colts 28.0, 0 ₁			
	Plays	1020	980	C.Dawson	30			12	1	Freeney 3.5-15.5; Sand			
	Per Play	5.6	4.6	Clark	2			15	0	Pitcock 1.5-6.5; Charle			
	RDS RUSHING		1711	Lawton				4	0	Hagler 1.0-2.0; Johnson			
	Per Game	106.6	106.9	Wayne	1			4	0	1.0-8.0; Thomas 1.0-5.			
	Rushes	446	454	Sorgi	6			1	0	0.0; Jackso 0.5-5.5; Ke	iaho 0.5-5.	5; Reid 0.5-	-4.5
	RDS PASSING		2764	Manning	20			4	3	USUA	L STAR	TERS	
	Per Game	252.1 23/139	172.8 28/162	COLTS	446			23	19	PRO BOWI	EDC IN I	DUI DEAC	20
	ed/Yards Lost s Yards	4172	2926	OPPONEN	TS 454	1711	3.8	32	10		LINO IIV L		
	Completions	551/355	498/325							OFFENSE		DEFEN	
	oletion Pct.	64.4	65.3	RECEIVING				LG	TD	WR Reggie Wayne			Mathis
	Intercepted	14	22	Wayne	104			64	10	LT Tony Ugoh	LDT		m Brock
	/AVERAGE	52/41.9	56/44.2	Clark	58			39	11	LG Ryan Lilja	RDT		
	INTING AVG.	52/34.2	56/38.5	Addai	41			73t	3	C Jeff Saturday	RDE	J	t Freeney
	TIES/YARDS	67/515	85/722	Gonzalez	37			57t	3	RG Jake Scott	LLB		Boiman
	ES/BALL LOST		27/15	Utecht	31			30	1	RT Ryan Diem	MLE	/	Irackett
	DOWNS	54	31	Harrison	20			42	1	TE Dallas Clark	RLB		Keiaho
Rushi		19	10	Fletcher	18			21	0	WR Anthony Gonzal			Hayden
· ·uolli	J	32	16	Keith	13			14	1	QB Peyton Manni			Jackson
Passi	nse/Kicking	2/1	1/4	Thorpe	12			12	1	RB Joseph Addai	SS		ne Bethea
Passi Defer			30:11	Moorehead	8			16	0	H-B Ben Utecht	FS	Bob S	anders
Defer	IF PUSSESSITIN	. 20.40	00.11	Aromashodi	и 7			28	0				
Defer	F POSSESSION			Lawton	4			11	1				
Defer TIME 0		1 2 3	4 UI IUIAI		2	2 15	7.5	9	0				
Defer TIME 0 SCORE	BY PERIODS		4 OT TOTAL 96 0 450	C.Dawson									
Defer TIME 0	BY PERIODS	6 1 2 3 90 146 118 67 67 41		COLTS	355	4172	11.8	73t	32				
Defer TIME 0 SCORE COLTS OPPON	E BY PERIODS NENTS	90 146 118 67 67 41 ATT.	96 0 450 87 0 262 COMP. YDS	COLTS OPPONEN PCT.	355 TS 325 AV(5 4172 5 2926 G./ATT.	2 11.8 6 9.0 TD	73t 55	32 16	INT. INT%	LG	SACKED	
Defer TIME 0 SCORE COLTS OPPON PASSII Mannin	E BY PERIODS NENTS	90 146 118 67 67 41 ATT. 515	96 0 450 87 0 262 COMP. YDS 337 404	COLTS OPPONEN' 6. PCT. 0 65.4	355 TS 325 AVI	5 4172 5 2926 G./ATT. .84	2 11.8 5 9.0 TD 31	73t 55 TD	32 16 % 0	14 2.7	73t	21/124	98.0
Defer TIME 0 SCORE COLTS OPPON PASSII Mannin Sorgi	E BY PERIODS NENTS	90 146 118 67 67 41 ATT. 515 36	96 0 450 87 0 262 COMP. YDS 337 404 18 13	COLTS OPPONEN 6. PCT. 0 65.4 2 50.0	355 TS 325 AV0 7	5 4172 5 2926 G./ATT. .84 .67	2 11.8 5 9.0 TD 31 1	73t 55 TD 6.	32 16 % 0 8	14 2.7 0 0.0	73t 12t	21/124 2/15	98.0 68.3
Defer TIME 0 SCORE COLTS OPPON PASSII Mannin	E BY PERIODS NENTS NG	90 146 118 67 67 41 ATT. 515	96 0 450 87 0 262 COMP. YDS 337 404	COLTS OPPONEN 6. PCT. 0 65.4 2 50.0 2 64.4	355 TS 325 AV0 7 3	5 4172 5 2926 G./ATT. .84	2 11.8 5 9.0 TD 31	73t 55 TD	32 16 % 0 8	14 2.7	73t	21/124	98.0



RECORD: 12-4 COACH: TONY DUNGY SECOND – AFC SOUTH DIVISION HOME: 6-2 ROAD: 6-2

DIV: 4-2 CONF: 10-2 NCONF: 2-2

DATE RESULTS OPPONENT ATTENDANCE Management A A 3 A 2 A 5 B	DDI	TOTACON (4.4)		CCODING	יחם דחר	TODT "	AT F0	2D	c TD	LINTE	OCCUTION O	NO	VDC	AVC	10	TD
Big 1.630 @ Weshington 22.216			ATTENDANCE		DK IDP											لاا 0
29 L 20-23 @ Carolina 70.492 Adda 5 2 4 4 Belliff 2 37 185 354 367 37 37 37 38 38 38 38 3					6 3		10 20 2				-		135		-	1
March Marc																1
REGULAR SEASON 12-00 0 0 0 0 0 0 0 0 0								1								0
REGULAR SEASON 12-00 0 0 0 0 0 0 0 0 0													Ō	0.0		0
REGULAR SEASON (12-4)																Ö
Brackett 1	,			Gonzalez								1	0			Ō
Sealout New North Window Open	REGUL	AR SEASON (12	2-4)			1						15				2
Marning 1						1										3
DATE RESULTS OPPOINT ATTENDANCE Methis 1 6 6 7 7 1 129 7 6 7 7 7 7 7 7 7 7	@Roof Closed/Window	Onen		Manning	1				6							
13-29 CHICAGO **668.02 Relatiff 1			ATTENDANCE			1			6	PUNT	ING NO.	YDS.	AVG.	TB IN20) LG	BLK.
12 12 12 13 13 15 15 15 15 15 15		CHICAGO	*^66.822	Ratliff		1			6	Smith	53	2345	44.2	2 23	64	0
	3/14 W 18-15	@ Minnesota	63,585	Richard		1			6							0
100.72 M. 31-3 BALTIMORIE **-66,153 COLTS 13 27 5 63-43 20-25 2 0 377 170 170 10 12-44 60 Green Bay **-66,508 171,00 M. 10-5 60 Cleveland 68,043 171,00 M. 10-5 M.	9/21 L 21-23	JACKSONVILLE	*65,938	Santi	1				6	OPP0	NENTS 53	2381	44.9	9 17	75	0
1079 1 14-34 20 Green Bay 71,010 1077 2 21-31 20 Green Bay 71,010 1077 2 21-31 20 Green Bay 71,010 1077 2 21-31 20 Green Bay 71,010 21,017 21,017 21,000 2	10/5 W 31-27	@ Houston	70,118	Simpson	1				6							
10/27 1 21-31 ② Temessee 591,42 2-Point Colts 2-2, Opponents 2-3 2-Point Colts 2-2, Opponents 2-2 2-Point Colts 2-2, Opponents 2-2 2-Point Colts 2-2, Opponents 2-Point 2-Poi	10/12 W 31-3	BALTIMORE	*^66,153	COLTS	13 27											
17.27 W 18-13 NEW FINGLAND *P695.086 FGS 1-19 20-22 30-39 40-99 50-4 TOT. Harrison 1 0 5 5 5 5 5 5 5 1 17/10 W 32-72 MOLTSTON 660.021 660.022 67/10 67/10 W 10-6 67/10 67/10 W 10-6 67/10 67/10 W 10-6 67/10 67/10 W 10-6	10/19 L 14-34	@ Green Bay	71,010	OPPONENTS	18 6	4 25	-25 33-3	8 2	1 298							
11/19 W 24-20 © Perthabragh 66,042 11/16 W 31-27 0 Perthabragh 66,042 11/16 W 31-27 0 Perthabragh 66,042 11/16 W 10-6 © Clovelend 72,411 66,042 11/16 W 31-21 DEFROIT 66,242 11/16 W 31-21 DEFROIT 65,241 65,544 11/16 W 31-21 DEFROIT 65,242 11/16 W 31-21 DEFROIT 65,243 11/16 W 31-21 DEFROIT 65,243 11/16 W 31-21 DEFROIT 65,243 11/16 W 31-21 DEFROIT 65,244 W 31-21 DEFROIT 65,244 W 31-21 DEFROIT 65,245 W 31-21 W 3	10/27 L 21-31	@ Tennessee	69,143	2-Point: Co	lts 2-2, Oppi	onents 2	-3									
11/16 W 3237 HOUSTON 168 201 Vinatieris 0-0 3-3 11-13 4-7 2-2 20-25 Cours 0-0 3-3 11-13 4-7 2-2 20-25 Cours 0-0 3-3 11-13 4-7 2-2 20-25 Cours 0-0 3-3 11-13 3-7 2-2 20-25 Cours 0-0 2-3 3-3 ST 20-25 Cours 0-0 2-3 2-3 ST 20-25 Cours	11/2 W 18-15	NEW ENGLAN														
17/23 W 23-20 @ San Diego 88,428 OPP. 1-1 1-11 9-11 9-12 3-3 33-38 San Signature 17/24 W 17-27 OFF 1-1 1-11 9-11 9-12 3-3 33-38 San Signature 17/24 W 31-21 DETROIT 66,221 OFF 1-1 1-11 9-11 9-12 3-3 33-38 San Signature 17/24 Galacksonville 65,648 OFF 1-1 1-11 9-11 9-12 3-3 33-38 San Signature 17/24 Calcada	11/9 W 24-20	@ Pittsburgh	64,043			30-3	9 40-49									
117.00 W 10.6 © Cleveland 72,411 0 0 0 0 0 0 0 0 0	11/16 W 33-27	HOUSTON	*66,201													
12/27 W 35-3 CINCINNATI *66,402 *66,281 *Cincinnation *66,402 *Cincinnation *66,281 *Cincinnation *66,281 *Cincinnation *66,281 *Cincinnation *66,281 *Cincinnation *Cinci	11/23 W 23-20	@ San Diego	68,428							OPP	ONENTS	27	11	249 9.:	2 39	0
Vinatieri	11/30 W 10-6	@ Cleveland	72,411	OPP.	1-1 11-11	9-11	9-12	3-3	33-38	l						
	12/7 W 35-3	CINCINNATI	*66,402													
12/10 W	12/14 W 31-21	DETROIT	*66,281	Vinatieri:					i)							TD
Transport Tran	12/18 W 31-24		65,648				51)(30 ,46)	()(31)								0
The Course Cours	12/28 W 23-0	TENNESSEE	*66,721													0
TEAM STATISTICS COLTS OPP 23 35 25 (42 24 28) 34 35 34 71 34 25 3.4	1/3 L 17-23 OT	@ San Diego	68,082	OPP.:												0
TOTAL FIRST DOWNS 321 305 30											nport					0
Rushing Rush							34)(35,47	(34,25,	34)							0
Penalty					(19)(51,30)(4	44)(48)										0
Penalty				BUGUING		VDO	****									0
3rd Down: M/A/Pct 101/201 50.2 100/211 47.4 Ath Down: M/A/Pct 101/201 50.2 100/211 47.4 Ath Down: M/A/Pct 11/16 68.8 3/7 42.9 42.																0
Ath Down: MA/Pet. 11/16 68.8 37 / 42.9 Ball 13 83 6.4 23 0																
TOTAL NET YARDS																0
Name Name																0
Total Plays 969 983 Avg. Per Play 55 51 Hart 2 9 4.5 7 0 New Pre Play 10.5 1.5 New Pre Play 1.5 1.5 New Pre New Pr										UFF	JINEIN I 9	70	1700	24.3	30	U
Avg. Per Game 79.6 122.4 1966 Avg. Per Game 79.6 122.9 COLTS 370 1274 3.4 38 13 38 13 370 3274 3.4 38 13 38 370 370 377 378 371 373 370 377 378 370 377 378 370 377 378 370										CACI	/C. Calta 20	0 Opp	ononto	14 O: Mot	hio 11 E	E CC E
NeT YARDS RÜSHING																J-00.J,
Avg. Per Game															0-12.0,	
OPPONENTS 472 1966 42 71t 18 180 181 181 182 182 183 184 182 184										TIUWG						
NET YARDS PASSING A094 3009 Avg. Per Game 255.9 188.1 Tackled/Yards Lost 14/86 30/200 Wayne 82 1145 14.0 65t 6 Green 67.2 68.4 67.2 68.4 67.2 68.4 67.2 68.4 67.2 68.4 67.2 68.4 67.2 68.4 67.2 68.4 67.2 68.4 67.2 68.4 67.2 68.4 67.2 68.4 67.2 68.4 67.2 68.4 67.2 68.4 67.2 68.4											US	SUAL	STAI	RTERS		
Avg. Rer Game				UFFUNEIN	13 4/2	1300	4.2	/11	10		PRO B	OWLE	RS IN	BOLDF	ACE	
Mayne 82 1145 14.0 65t 6 WR Reggie Wayne 117 Reggie Wayne 118 Reggi		1 4034		RECEIVING	NO.	vns	AVG	1G	TD		UEEENGE			DEE	ENICE	
Gross Yards										WP		auno	1.0			nek
Attl./Completions 5887/393 481/329 Harrison 60 636 10.6 67t 5 LG Charlie Johnson RDT Keyunta Daws Att./Completion Pct. 67.2 68.4 Harrison 60 636 10.6 67t 5 LG Charlie Johnson RDT Keyunta Daws Att./Completion Pct. 67.2 68.4 Harrison 60 636 10.6 67t 5 LG Charlie Johnson RDT Keyunta Daws Att./Completion Pct. 67.2 68.4 Harrison 60 636 10.6 67t 5 LG Charlie Johnson RDT Keyunta Daws Att./Completion Pct. 67.2 68.4 Harrison 60 636 10.6 67t 5 LG Charlie Johnson RDT Keyunta Daws Att./Completion Pct. 67.2 68.4 Harrison 60 636 10.6 67t 5 LG Charlie Johnson RDT Keyunta Daws Att./Completion Pct. 67.2 68.4 Harrison 60 636 10.6 67t 5 LG Charlie Johnson RDT Keyunta Daws Att./Completion Pct. 67.2 68.4 Harrison 60 636 10.6 67t 5 LG Charlie Johnson RDT Keyunta Daws Att./Completion Pct. 67.2 68.4 Harrison 60 636 10.6 67t 5 LG Charlie Johnson RDT Keyunta Daws Att./Completion Pct. 67.2 68.4 Harrison 60 636 10.6 67t 5 LG Charlie Johnson RDT Keyunta Daws Att./Completion Pct. 67.2 68.4 Harrison 60 636 10.6 67t 5 LG Charlie Johnson RDT Keyunta Daws Att./Completion Pct. 67.2 68.4 Harrison 60 636 10.6 67t 5 LG Charlie Johnson RDT Keyunta Daws Att./Completion Pct. 67.2 Hading Language Addia																UUN
Completion Pct. 67.2 68.4 Had Intercepted 12 15 Rhodes 45 302 6.7 29 3 RG Mike Pollak Prevention Pct. 434 2 53/44.9 4.9 4.0 Robust Passing 13 18 Simpson 3 30 10.0 15 0 Robusting 41/0 41/0 Hart 1 18 18.0 18 0 Robust Pollak Prevention Prevention Prevent																าเกรเพย
Rhodes																
PUNTS/AVERAGE 53/44.2 53/44.9 Addai 25 206 8.2 55f 2 RT Ryan Diem MLB Gary Brackett RLB Fredry Keiaho PEPUNTINO AVC 53/38.8 53/39.0 Robinson 19 166 8.7 23 0 TE DIAIR CARRELL COST 13/5 24/11 Davenport 4 54 13.5 33 0 RB Pepton Manning 13 18 Simpson 3 10.0 15 0 RB Joseph Addai SS Antoine Betheir Passing 27 6 RB Simpson 3 10.0 15 0 RB Joseph Addai SS Antoine Betheir Passing 27 6 RB Simpson 3 12 4.0 6 0 RB Pepton Manning 11.2 1 8 RB Simpson 3 12 4.0 6 0 RB Pepton Manning 11.2 1 8 RB Simpson 3 12 4.0 6 0 RB Pepton Manning 11.2 1 8 RB Simpson 3 12 4.0 6 0 RB Pepton Manning 11.2 1 8 RB Simpson 3 12 4.0 6 0 RB Pepton Manning 11.2 1 8 RB Simpson 3 12 4.0 6 0 RB Pepton Manning 11.2 1 8 RB Simpson 3 12 4.0 6 0 RB Pepton Manning 11.2 1 8 RB Simpson 3 12 4.0 6 0 RB Pepton Manning 11.2 1 8 RB Simpson 3 12 4.0 6 0 RB Pepton Manning 11.2 1 8 RB Simpson 3 12 4.0 6 0 RB Pepton Manning 11.2 1 8 RB Simpson 3 12 4.0 6 0 RB Pepton Manning 11.2 1 8 RB Simpson 3 12 4.0 6 0 RB Pepton Manning 11.2 1 8 RB Simpson 3 12 4.0 6 0 RB Pepton Manning 11.2 1 8 RB Simpson 3 12 4.0 6 0 RB Pepton Manning 11.2 1 8 RB Simpson 3 12 4.0 6 0 RB Pepton Manning 11.2 1 8 RB Simpson 3 12 4.0 6 0 RB Pepton Manning 11.2 1 8 RB Simpson 3 12 1 RB RB Simpson 3 12 1 RB RB Simpson 3 12 1 RB RB Simpson 3 12 1 RB RB Simpson 3 12 1 RB RB Simpson 3 12 1 RB RB Simpson 3 12 1 RB RB Simpson 3 12 1 RB RB Simpson 3 12 1 RB RB Simpson 3 12 1 RB RB Simpson 3 12 1 RB RB Simpson 3 12 1 RB RB Simpson 3 12 1 RB RB Simpson 3 12 1 RB RB Simpson 3 12 1 RB RB Simpson 3 12 1 RB RB Simpson 3 12 1 RB RB Simpson 3 12 1 RB RB Simpson 3 12 1 RB Simpson 3 12 1 RB RB Simpson 3 12 1 RB RB Simpson 3 12 1 RB Simpson 3 12 1 RB RB Simpson 3 12 1 RB Simpson 3 12 1 RB RB Simpson 3 12 1 RB Simpson 3 12 1 RB Simpson 3 12 1 RB RB Simpson 3 12 1 RB Simpson 3 12 1 RB Simpson 3 12 1 RB Simpson 3 12 1 RB Simpson 3 12 1 RB Simpson 3 12 1 RB RB Simpson 3 12 1 RB Simpson 3 12 1 RB RB Simpson 3 12 1 RB Simpson 3 12 1 RB Simpson 3 12 1 RB RB Simpson 3 12 1 RB Simpson 3 12 1 RB Simpson 3 12 1 RB RB Simpson 3 12																
NET PUNTING AVG. \$3/38.8 \$53/39.0 Robinson 19 166 8.7 23 0 TE Dallas Clark RLB Freddy Keiaho FeNALTIES/YARDS 86/619 68/543 10 64 6.4 13 1 10 10 10 10 10 10																
Sample S																
Davenport 4 54 13.5 33 0 0 0 0 0 0 0 0																
Column C																
Rushing																
Passing 27 6 Tamime 3 12 4.0 6 0 DE Robert Mathi																
Defense/Return/Kicking 4/1/0 4/0/0 Hart 1 18 18.0 18 0										1 ""	Gijon Hobii	10011				
Hall 1 9 9.0 9 0													_			
Score by Periods 1 2 3 4 0T TOTAL					1											
SCORE BY PERIODS 1 2 3 4 0 T TOTAL COLTS 98 71 81 127 0 377 COLTS 98 71 81 127 0 377 COLTS 98 71 81 127 0 377 COLTS 393 4180 10.6 75 27 27 27 27 27 27 27	111112 01 1 000200101	v 20.00	01.21		1	5										
COLTS 98 71 81 127 0 377 COLTS 393 4180 10.6 75 27 OPPONENTS 45 111 67 75 0 298 OPPONENTS 329 3209 9.8 61 6 PASSING ATT. COMP. YDS. PCT. AVG/ATT. TD TD% INT. INT% LG SACKED RATIN Manning 555 371 4002 66.8 7.21 27 4.9 12 2.2 75 14/86 95. Sorgi 30 22 1779 73.3 5.93 0 0.0 0 0.0 0.0 33 0/0 87. COLTS 585 393 4180 67.2 7.15 27 4.6 12 2.1 75 14/86 94.	SCORE BY PERIOD	S 1 2 2	4 OT TOTAL		1											
OPPONENTS 45 111 67 75 0 298 OPPONENTS 329 3209 9.8 61 6 PASSING ATT. COMP. YDS PCT. AVG/ATT. TD TD% INT. INT LG SACKED RATIN Manning 555 371 4002 66.8 7.21 27 4.9 12 2.2 75 14/56 95. Sorgi 30 22 178 73.3 5.93 0 0.0 0 0 0.0 33 0/0 87. COLTS 585 393 4180 67.2 7.15 27 4.6 12 2.1 75 14/66 94.						_										
PASSING ATT. COMP. VDS. PCT. AVG/ATT. TD TD% INT. INT% LG SACKED RATIN Manning 555 371 4002 66.8 7.21 27 4.9 12 2.2 75 14/86 95. Sorgi 30 22 178 73.3 5.93 0 0.0 0																
Manning 555 371 4001 66.8 7.21 27 4.9 12 2.2 75 14/96 95. Sorgig 30 22 178 73.3 5.93 0 0.0 0 0.0 33 0/0 87. COLTS 585 393 4180 67.2 7.15 27 4.6 12 2.1 75 14/66 94.								_	1/	INT	INTO		10	0.4.07	-D D	TING
Sorgi 30 22 178 73.3 5.93 0 0.0 0 0.0 33 0/0 87. COLTS 585 393 4180 67.2 7.15 27 4.6 12 2.1 75 14/86 94:												0				
COŬTS 585 393 4180 67.2 7.15 27 4.6 12 2.1 75 14/86 94.	ividiiiIIIII															
OFF CHILINES 401 322 3203 00.4 0.07 0 1.2 13 3.1 01 30/200 /6.	Sorgi															
	Sorgi COLTS	585	393 4180	67.2	7.1	5	27	4.6	i	12	2.1		75	14/8	6	94.7



AFC CHAMPIONS

RECORD: 14-2 COACH: JIM CALDWELL FIRST – AFC SOUTH DIVISION

HOME: 7-1 ROAD: 7-1

DIV: 6-0 CONF: 10-2 NCONF: 4-0

	SEASON (1-3) OPPONENT	ATTENDANCE	SCORING TDR Addai 10	TDP 1	TDRT P	AT FG	2P	S TP 78		EPTIONS NO.	YDS.		LG TD
	MINNESOTA	65.484	Clark	10				60	Bethea Lacey	4	19 53	4.8 17.7	19 0 35t 1
8/20 W 23-15	PHILADELPHIA	64,516	Stover		33	/33 9/11	1	60	Session	2	35	17.5	27t 1
	@ Detroit	37,011	Wayne	10				60	Jenning		13	6.5	13 0
9/3 L 7-38	@ Cincinnati	56,527	Collie	7	47	40 70		42	Sanders		29	29.0	29 0
REGULA	R SEASON (14	4-2)	Vinatieri Garcon	Δ	17	/18 7/9		38 24	Bracket	1	8	8.0	8 0
*Sellout ^Roof/Window		n/Window Closed	Brown 3	4				18	Hayden	1	6	6.0	6 0
@Roof Closed/Window C		ATTENDANCE	Simpson 2		1			18	Jackson		3	3.0	3 0
	ACKSONVILLE	*^65.757	Hart 1					6	Powers COLTS	1 16	1 167	1.0 10.4	1 0 35t 2
9/21 W 27-23 @	Miami	66,227	Lacey		1			6	OPPON		229	12.1	42 0
	Arizona	62,692	Session COLTS 16	34		-51 16-2	0 0	6 0 416	UFFUN	IEINIO IO	223	12.1	42 0
	ATTLE Tennessee	*#66,112 69,143	OPPONENTS 10	19		-27 30-3		0 307	PUNTIN	IG NO. YDS.	AVG. 1	B IN20	LG BLK.
	St. Louis	60,108	2-Point: Colts 0)-2, Opp	onents 2	2-4			McAfee		44.3	6 21	60 0
11/1 W 18-14 SA	AN FRANCISCO	*#66,229	F00 440	00.00			F0.	тот	COLTS	64 2837	44.3	6 21	60 0
	OUSTON FW FNGI AND	*#66,033	FGS 1-19 Stover 0-0	20-29 2-2			50+ 0-1	TOT . 9-11	OPPONE	NTS 65 2883	44.4	5 25	59 0
	Baltimore	*67,476 71.320	Vinatieri 1-1	3-3	1-2		0-1	7-9	DUNT	ETURNS NO.	FC YD	S. AVG.	LG TD
	Houston	70,990	COLTS 1-1	5-5			0-2	16-20	Rushing			19 5.7	22 0
	NNESSEE	*66,321	OPP. 0-0	4-4	13-14	11-14	2-4	30-36	Silva	7		32 4.6	7 0
	NVER	*67,248							Jenning		Ö	0 0.0	0 0
	Jacksonville EW YORK JETS	63,753 *67,222	Stover: ()()()()	()()(38,33	3,31,40)(2	2,37)()(25	i)(32)		COLTS	29		51 5.2	22 0
	Buffalo	69,848	Vinatieri: (52)(2,36)()()(() 2 26 37 1	10/33/VV	vvvvv	\(22 \()	OPPON	IENTS 36	15 3	01 8.4	69 0
	ALTIMORE	*67,535				5)(38)(38)(4							
	EW YORK JET					46,44,38,			KICKOF				
2/7 L 17-31 No	ew Orleans (at	Miami) 74,059				7)(35,43)			RETUR		YDS.		LG TD
TEAM STATISTICS	COLTS	OPP							Simpsor		898		93t 1
TOTAL FIRST DOWNS	339	320	RUSHING Addai	NO . 219	YDS. 828	AVG. 3.8	LG 21t	TD 10	Rushing	7	127 122	18.1 24.4	22 0 36 0
Rushing	69	106	Brown	78	281	3.6	45	3	Giguere Brown	5 1	21	21.0	21 0
Passing	241	203	Simpson	15	102	6.8	31t	2	Collie	1	8	8.0	8 0
Penalty 3rd Down: M/A/Pct.	95/193 49.2	11 104/231 45.0	Hart	26	70	2.7	15	1	Dawson		14	14.0	14 0
4th Down: M/A/Pct.	5/11 45.5	6/19 31.6	Clark	2	11	5.5	7	0	Robinso		10	10.0	10 0
TOTAL NET YARDS	5809	5427	Garcon	2	10	5.0	17	0	Silva	1	19	19.0	19 0
Avg. Per Game	363.1	339.2	Painter Collie	3	4	1.3 0.5	10 2	0	COLTS	55	1219	22.2	93t 1
Total Plays Avg. Per Play	980 5.9	1084 5.0	Manning	19	-13	-0.7	3	0	OPPON	IENTS 60	1519	25.3 1	06t 1
NET YARDS RUSHING	1294	2024	COLTS	366	1294	3.5	45	16					
Avg. Per Game	80.9	126.5	OPPONENTS	467	2024	4.3	64t	10		: Colts 34.0, Opp			
Total Rushes	366	467								athis 9.5-57.0; B			
NET YARDS PASSING Avg. Per Game	4515 282.2	3403 212.7	RECEIVING	NO . 100	YDS. 1264	AVG. 12.6	LG 65t	TD 10		t 1.0-7.0; A. Johr			
Tackled/Yards Lost	13/90	34/228	Wayne Clark	100	1106	11.1	100 108	10	vvneeie	r 1.0-0.0; Muir 0			1
Gross Yards	4605	3631	Collie	60	676	11.3	39t	7		USUAL	STAR	TERS	
Att./Completions	601/402	583/372	Addai	51	336	6.6	25	3		PRO BOWLE	RS IN	BOLDFA	CE
Completion Pct.	66.9	63.8	Garcon	47	765	16.3	66	4	0	FFENSE		DEFE	NSE
Had Intercepted PUNTS/AVERAGE	19 64/44.3	16 65/44.4	Brown	11	169	15.4	72	0		eggie Wayne	LDE	Robe	t Mathis
NET PUNTING AVG.	64/37.8	65/40.5	Robinson	9	62	6.9	19	0	LT C	harlie Johnson	LDT	Dan N	luir
PENALTIES/YARDS	74/546	92/889	Santi Hart	8 5	107 54	13.4 10.8	31 14	0	LG R	yan Lilja	RDT	7 4112011	io Johnson
FUMBLES/BALL LOST	11/5	20/10	Baskett	4	28	7.0	9	Ö		eff Saturday	RDI		ht Freeney
TOUCHDOWNS Rushing	53 16	31 10	Tamme	3	35	11.7	21	0		yle DeVan	LLB		ession
Passing	34	19	Simpson	3	1	0.3	5	0		yan Diem	MLE		Irackett
Defense/Kicking	2/1	1/1	Cloherty	1	2	2.0	2	0		allas Clark	RLB		Wheeler
TIME OF POSSESSION	27:40	32:20	COLTS OPPONENTS	402 372	4605 3631	11.5 9.8	80t 63t	34 19		ierre Garcon 'eyton Mannin g	LCB RCB		Hayden d Powers
SCORE BY PERIODS	1 2 3	4 OT TOTAL	OI I OMENIO	312	JUJ I	J.0	บบเ	13		eyton Manninç oseph Addai	SS SS		ne Bethea
COLTS										ijon Robinson	FS		n Bullitt
OPPONENTS	66 105 52								11-0 0	ijon Huuliioull	10	IVIOIVII	i Dallitt
PASSING	ATT.	COMP. YDS.	PCT.	AVG./		TD	TD		INT.	INT%	LG		RATING
Manning	571	393 4500	8.80	7.8		33		.8	16	2.8	80t	10/74	99.9
Painter	28	8 83		2.9		0	100		2	7.1	22t	3/16	9.8
Addai Wavne	1	1 22 0 0	100.0 0.0	22.0		1 0	100	.U .O	0 1	0.0 100.0	22t 0	0/0 0/0	158.3 0.0
COLTS	601	402 4605		7.6		34	5		19	3.2	80t	13/90	95.4
OPPONENTS	583	372 3631	63.8	6.2		19	3		16	2.7	63t	34/228	80.6



RECORD: 10-6 COACH: JIM CALDWELL FIRST – AFC SOUTH DIVISION

HOME: 6-2 ROAD: 4-4

DIV: 4-2 CONF: 8-4 NCONF: 2-2

DATE RESULTS 8/15 L 3-13 8/19 L 23-15 8/26 L 17-18 9/2 L 7-38	SAN FRANCISCO @ Buffalo @ Green Bay CINCINNATI R SEASON (10-6) Open #Roof Open/W Open	65,664 39,583 68,987 65,622 Sindow Closed	SCORING T Vinatieri Collie Garcon James Wayne White Addai Tamme Clark	8 6 6 6 5 4 4 3		PAT FG 1-51 26-20		\$ TP 129 48 36 36 36 30 24 24 18	INTERCEPTIONS Hayden Powers Francisco Lacey Hagler Bethea Bullitt COLTS OPPONENTS	2 2 2 1 1 1 1 1 10	11 10 44 35 31 31 19 1 206 2	28.0 3 5.5 5.0 14.0 35.0 31.0 19.0 20.6	LG TD 31t 2 11 0 11 0 44 0 35 0 31 0 19 0 44 2 47 4
9/12 L 24-34 9/19 W 38-14	@ Houston NEW YORK GIANT	70,974 S*#67,275	Brown Hayden	2	2			12 12 6	PUNTING NO. Y	DS. AVO	G. TB		LG BLK . 66 0
	@ Denver @ Jacksonville	76,401 63.111	Hagler Hart	1	1			6		178 44		2	55 0
	KANSAS CITY	*66,869	Moala		1			6		909 42			66 0 65 1
10/17 W 27-24 11/1 W 30-17	@ Washington HOUSTON	87,883 *66,363	Robinson Smith	1	1			6 6	OPPONENTS 67 2	978 44	.4 1	23	65 1
	@ Philadelphia	69,144	COLTS	13 33		1-51 26-2	8 0	0 435		NO. FC			LG TD
	CINCINNATI	*67,404	OPPONENTS	14 22	6 4	1-41 31-3		0 388	White	10 14			18 0
	@ New England	68,756	2-Point: Co	lts 0-0, Op	ponents	1-1			Powers James	8 4 7 3			13 0 14 0
	SAN DIEGO DALLAS	*66,085 *67.471	FGS 1	I-19 20-2	29 30-3	39 40-49	50+	TOT.	Moore	6 3	36	6.0	16 0
	@ Tennessee	69,143		0-0 8-			0-0	26-28	COLTS	31 24			18 0
	JACKSONVILLE	*67,147		0-0 8-			0-0	26-28	OPPONENTS	28 22	299	10.7	78t 1
	@ Oakland TENNESSEE	52,567 *67.188	OPP.	0-0 9-	9 10-10	7-9	5-8	31-36	KICKOFF				
.,	NEW YORK JETS	. ,	Vinatieri:	(20)(38)(38	33)()(20,2	24,47,42)			RETURNS	NO. YE			LG TD
•						3,36)(37)(28		3)	Tryon				39 0 26 0
TEAM STATISTICS	COLTS	OPP	OPP.:			')(30)(48,44 15,35,43 ,51		1 \	James Moore				20 U 33 O
TOTAL FIRST DOWNS Rushing	366 87	314 111	UPP.:			1 35,33,43 ,31 1 25)(28,33 ,			Rhodes				27 0
Passing	253	190				9, 38 ,54, 51 ,		20)	Brown				23 0
Penalty	26	13		(26,42 ,61)					Moore				27 0
3rd Down: M/A/Pct.		78/200 39.0	RUSHING	NO.	YDS.	AVG.	LG	TD	James Hagler		16 41		16 0 11t 1
4th Down: M/A/Pct. TOTAL NET YARDS	5/8 62.5 6092	8/18 44.4 5465	Brown	129			49	2	Foster				12 0
Avg. Per Game	380.8	341.6	Addai	116			46	4	COLTS				l1t 1
Total Plays	1088	1010	Hart	43			35	1	OPPONENTS	73 18	880 2	25.8 9	99t 1
Avg. Per Play	5.6	5.4	Rhodes James	37 46			15 11	0 6	SACKS: Colts 30.0	I Onnone	nts 16 f	1. Mathis	11 N-59 5
NET YARDS RUSHING Avg. Per Game	1483 92.7	2032 127.0	Manning	18			27	0	Freeney 10.0-74.0;				
Total Rushes	393	445	Garcon	2	6	3.0	11	0	Team 1.0-8.0; Sess	ion 1.0-7	.0; Hagl	ler 1.0-1.0	
NET YARDS PASSING	4609	3433	Moore	2			11	0	0.5-4.0; Bethea 0.5				
Avg. Per Game	288.1	214.6	COLTS OPPONEN	393 TS 445			49 62	13 14	USU	JAL S	TART	ERS	
Tackled/Yards Lost Gross Yards	16/91 4700	30/194 3627	UFFUNEIN	10 440	2032	4.0	02	14	PRO BO	WLERS	IN BO	OLDFAC	Œ
Att./Completions	679/450	535/356	RECEIVING				LG	TD	OFFENSE			DEFEN	
Completion Pct.	66.3	66.5	Wayne Garcon	111	1355 784		50 57t	6	WR Reggie Wa		LDE IDT		Mathis
Had Intercepted PUNTS/AVERAGE	17 69/42.2	10 67/44.4	Tamme	67 67			30	6 4	LT Charlie John LG Kyle DeVan	ISUII	RDT	Fili Moa Dan Mu	
NET PUNTING AVG.	69/35.5	67/41.0	Collie	58	649		73t	8	C Jeff Saturda	ay	RDE		t Freeney
PENALTIES/YARDS	79/709	95/812	Clark	37			50t	3	RG Mike Pollak		LLB	Pat Ang	
FUMBLES/BALL LOST	14/8	24/11	White Brown	36 20			33 25	5 0	RT Ryan Diem TE Jacob Tamm	ne .	MLB RLB	Gary Br Kavell (
TOUCHDOWNS Rushing	51 13	42 14	Addai	19			15	0	WR Pierre Garcon		LCB	Kelvin H	
Passing	33	22	James	9	63	7.0	11	0	QB Peyton Mar	nning	RCB	Jerraud	l Powers
Defense/Kicking	4/1	4/2	James	6			17 10	0	RB Donald Brow		SS		Bethea
TIME OF POSSESSION	29:41	30:19	Hart Gonzalez	5 5			34	0	H-B Brody Eldrido	ye	FS	Aaron F	rancisco
SCORE BY PERIODS	1 2 3	4 OT TOTAL	Eldridge	5			10	0					
COLTS	78 160 68 129	9 0 435	Robinson	3			16	1					
OPPONENTS	70 89 115 11	1 3 388	Rhodes COLTS OPPONEN	1 450 TS 356	4700	10.4	14 73t 61	0 33 22					
PASSING Manning COLTS OPPONENTS	679 4	OMP. YDS. 450 4700 450 4700 356 3627	PCT. 66.3 66.3 66.5	AVG 6	6./ATT. 92 .92 .78	TD 33 33 22	TD 4. 4.	.9 . 9	INT. INT% 17 2.5 17 2.5 10 1.9	7:	3t 3t	16/91 16/91 16/91 30/194	91.9 91.9 91.7



2011

RECORD: 2-14 COACH: JIM CALDWELL FOURTH – AFC SOUTH DIVISION

HOME: 2-6 ROAD: 0-8
DIV: 2-4 CONF: 2-10 NCONF: 0-4

PRESEASON (1-3) DATE RESULTS OPPONENT ATTENDAN 8/13	Garcon Garcon Some Sown 5 Wayne Clark Carter 2	6 4 2		AT FG /24 23/2		\$ TP 93 36 30 24 12 12 6	INTERCEPTIO Lefeged Powers Lacey Brackett Bullitt Angerer COLTS	2 2 1 1 1 1 8	YDS. 25 19 32 27 15 0	AVG. 12.5 9.5 32.0 27.0 15.0 0.0 14.8	LG TD 25 0 13 1 32t 1 27 0 15 0 0 32t 2
®Roof Closed/Window Open DATE RESULTS OPPONENT ATTENDAN	CE Anderson		1			6	OPPONENTS	14	119	8.5	42t 1
9/11 L 7-34 @ Houston 71,44	4 Iamme	1	1			6 6	PUNTING NO). YDS.	AVG.	TB IN20	LG BLK.
9/18 L 19-27 CLEVELAND *@65,03 9/25 L 20-23 PITTSBURGH *66,30	9	1				6		8 4098	46.6	3 21	64 1
10/3 L 17-24 @ Tampa Bay 63,97 10/9 L 24-28 KANSAS CITY *^65,08			1	10.4 00.10		6	OPPONENTS 7	8 4098 4 3230	46.0 43.6	3 21 7 26	
10/9 L 24-28 KANSAS CITY *^65,08 10/16 L 17-27 @ Cincinnati 52,06		8 14 9 25		/24 23/2 [°] /49 29/3	-	0 243 0 430	OFFUNENTS /	4 3230	40.0	1 20	00 0
10/23 L 7-62 @ New Orleans 73,01 10/30 I 10-27 @ Tennessee 69.14	2 2-Point: Colt					0 450	PUNT RETUR			DS. AVG	
10/30 L 10-27 @ Tennessee 69,14 11/6 L 7-31 ATLANTA *^65,21	0	19 20-29	30-39	9 40-49	50+	тот.	Garcon Lefeged	16 9	8	44 2.8 42 4.7	
11/13 L 3-17 JACKSONVILLE *@64,61	9 Fus I-		30-3 3	8-10	2-3	23-27	White	7	10	22 3.1	
11/27 L 19-27 CAROLINA *63,92 12/4 L 24-31 @ New England 68,75	COLTS 0-	0 7-7	6-7	8-10	2-3	23-27	Powers	0	1	0 0	
12/11 L 10-24 @ Baltimore 71,18	7 OPPONENTS 0-	-0 9-9	7-8	10-14	3-3	29-34	COLTS	32		108 3.4	
12/18 W 27-13 TENNESSEE *64,27 12/22 W 19-16 HOUSTON *64,15 1/1 L 13-19 @ Jacksonville 62,48	9 Vinatieri: (37)(39,27,5 46, 52B)()(2 23,32 ,42, 4	2)()(42)(43	3,31)(31)(2		40)	OPPONENTS			550 11.5	
TEAM STATISTICS COLTS OF		25,32,42,4 25,29 20,2			,46)()		RETURNS		. YDS.	AVG.	LG TD
		20,43,43)(2					Lefeged COLTS	31 31		18.6 18.6	51 0 51 0
		40,45B,41 25,32,47,3		53,21)(44	,35,31)	OPPONENTS			30.7	76 0
Penalty 19	14										
3rd Down: M/A/Pct. 74/214 34.6 98/216 45 4th Down: M/A/Pct. 4/11 36.4 3/6 50		NO.	YDS.		LG	TD	SACKS: Colts				
TOTAL NET YARDS 4589 59		134 118	645 433	4.8 3.7	80t 16	5 1	Freeney 8.5-8 Moala 2.0-2.0				
Avg. Per Game 286.8 370	.9 Cartor	101	377	3.7	42	2	Wheeler 1.0-6				1.0-3.0,
Total Plays 951 10 Avg. Per Play 4.8	.6 Painter	17	107	6.3	24	0					
NET YARDS RUSHING 1594 23		4	28	7.0	18	0	1	USUAI		BOLDF/	A C E
Avg. Per Game 99.6 143		6	5	0.8	7	0	1		ENS IIV		
Total Rushes 382 5 NET YARDS PASSING 2995 36	Collins CoLTS	2 382	-1 1594	-0.5 4.2	0 80 t	0 8	OFFEN WR Reggie	SE Wayne	LE	DEFE OF Robe	nse rt Mathis
Avg. Per Game 187.2 22	.0 ODDONENTS		2303	4.2	8Ut 56	8 19	LT Anthon	y Castonz	o LD	T Fili M	
Tackled/Yards Lost 35/228 29/1 Gross Yards 3223 38	32	3 340	2303	7.0	30	13	LG Joe Re		RE		nio Johnson
Att./Completions 534/302 493/3	51 RECEIVING	NO.	YDS.	AVG.	LG	TD	C Jeff Sa RG Ryan D		RI SI		Jht Freeney Wheeler
Completion Pct. 56.6 7	.2 Wayne	75	960	12.8	56t	4		kenbach	M		ngerer
Had Intercepted 14 PUNTS/AVERAGE 89/46.0 74/43	8 Garcon .6 Collie	70 54	947 514	13.5 9.5	87t 27	6 1	TE Dallas		W	LB Kavel	l Conner
NET PUNTING AVG. 89/38.8 74/40		34	352	10.4	21	2	WR Pierre (QB Curtis F		LC RC		Lacey ud Powers
PENALTIES/YARDS 76/549 84/8)4 Tamma	19	177	9.3	29	1	RB Joseph		SS		Caldwell
FUMBLES/BALL LOST 24/15 15 TOUCHDOWNS 25	19 Brown	16	86	5.4	17	0	H-B Brody E		FS		ne Bethea
Rushing 8	19 Addai	15	93	6.2	12	0					
	25 Eldridge /1 Carter	9 5	45 18	5.0 3.6	8 7	0					
Defense/Kicking 3/0 4 TIME OF POSSESSION 26:13 33:		2	16	3.b 8.0	9	0					
	Hill	2	10	5.0	5	0					
SCORE BY PERIODS 1 2 3 4 OT TOT COLTS 19 89 36 99 0	AL Mahaffey	1	5	5.0	5	0					
	130 COLTS	302	3223	10.7	87t	14 25					
	OPPONENTS	S 351	3824	10.9	81t	23					
PASSING ATT. COMP.	YDS. PCT.	AVG.		TD		D %		NT.%	LG		D RATING
Painter 243 132 Orlovsky 193 122	1541 54.3 1201 63.2	6. 6.		6		2.5 3.1	9 4	3.7 2.1	87t 40	16/104 14/84	
Collins 98 48	481 49.0	4.		2		2.0	1	1.0	36	5/40	65.9
COLTS 534 302	3223 56.6	6.	0	14		2.6	14	2.6	87t	35/228	72.2
OPPONENTS 493 351	3824 71.2	7.	8	25		5.1	8	1.6	81t	29/192	2 103.9



RECORD: 11-5 COACH: CHUCK PAGANO SECOND – AFC SOUTH DIVISION

HOME: 7-1 ROAD: 4-4
DIV: 4-2 CONF: 8-4 NCONF: 3-1

DATE RESULTS OPE	LOUIS Tittsburgh Washington CINNATI FASON (11-5) FROOT Open/Win PPONENT CINNEST CINNESSE COLTS	ENDANCE 62,341 **63,912 **63,536 **67,020 **764,560 69,143 **66,479 68,756 63,272 68,756 63,272 68,756 63,277 71,379 OPP	Carter 3 Butler Fleener Brown 1 Brazill Freeman Karim Moore Vaughn 1 OPPONENTS 14 COLTS 1-19 Vinatieri 1-1 COLTS 1-19 Vinatieri 1-1 COLTS 2-Point: (37) (48) (95) OPP.: (35) 39, 48, 48, 48,	23 5 39 1-2, Opponents 0	137 26/33 1 139 32/41 0 3 3 40-49 50+4 9-10 4-7 9-10 4-7 8-11 3-8 (24,54) (4,41)(47,58)(25,11)(1) 40)(36,31)(3.31)(25)	18 12 12 8 6 6 6 6 6 6 6 7 0 357 0 387	Vaughn 10	YDS. AVG. LG TD 101 25.3 51 2 26 8.7 26 0 20 20.0 20 0 1 3 3.0 31 1 1 1.0 1 0 0 0 155 12.9 51 4 406 22.6 87, 3 AVG. TB IN20 LG BLK. 47.9 7 26 64 1 40.0 0 0 0 0 0 0 0 0 0 0 0 0 0 0 0 0 0 0
TOTAL FIRST DOWNS Rushing Passing Aug. Per Game Total Plays Aug. Per Game Total Plays Aug. Per Game Total Plays Aug. Per Game Total Rushes NET YARDS RUSHING Aug. Per Game Total Rushes NET YARDS PASSING Aug. Per Game Total Rushes Aug. Per Game Total Rushes Aug. Per Game Total Rushes Aug. Per Game Total Rushes Aug. Per Game Total Rushes Aug. Per Game Touchedown Touchedown Touchedown Sussing Passing Defense/Kicking TIME OF POSSESSION SCORE BY PERIODS 1 COLTS 93 OPPONENTS 95 SCORING TDR TDP TDI	7/8 87.5 5799 362.4 1109 15.2 1671 104.4 440 4128 258.0 41/246 4374 628/339 54.0 18 74/47.3 74/40.3 94/801 21/9 40 11 23 4/2 30:36 2 3 4 96 81 81 144 78 96	325 102 303 303 303 302 329 34 42 42 42 42 42 42 42 42 42 42 43 37 42 95 42 80 50 387 2P S TP	RUSHING Ballard Brown Luck Carter Hilton Moore Avery Allen Hughes Wayne COITS OPPONENTS RECEIVING Wayne Avery Hilton Allen Fleener Ballard Brazill Brazill Brown Moore Adams Saunders Carter Jones Collie Hughes Palmer COITS	NO. YDS. 211 814 108 417 108 22 255 32 122 55 299 13 20 44 93 55 1 55 1 55 1 65 80 167 1 67 1 7 152 11 188 6 77 1 152 2 26 2 11 1 188 6 77 1 52 1 1 188 6 77 1 152 1 1 188 6 77 1 152 1 1 188 1 1 6 2 2 2 15 1 1 33 4 44 339 4374 339 4374	AVG. 139 263 39 411 133 815 15 16 62 15 17 17 17 17 17 17 17 17 17 17 17 17 17	2 2 3 3 3 3 3 3 3 4 4 2 1 1 4 4 5 5 5 5 5 1 1 1 1 4 5 5 5 5 1 1 1 1	Freeney 5-24.0; J. Hugh Freeman 2-17.0; Reddin 1-3.0; Fokou 1-6.0; Geat 1-8.0; Nevis 1-8.0; Wes	g 2-12.0; Conner 1-0.0; Davis hers 1-9.0; Gordy 1-14.0; Guy terman 1-2.0; Zbikowski 1-6.0 .STARTERS RS IN BOLDFACE DEFENSE DE Cory Redding
Vinatieri 7 1 Hilton 7 1 Luck 5 Wayne 3 Allien 3 Avery 3 Ballard 2 1 PASSING Luck Hilton COLTS OPPONENTS	37/37 26/33 ATT. CON 627 33	115 48 30 30 18 18 18 18 9 4374 0 0 4374	PCT. 54.1 0.0 54.0 62.4	AVG./ATT. 6.9 0.0 6.9 7.4	11.9 80d		INT. INT% 18 2.9 0 0.0 18 2.9 12 2.2	LG SACKED RATING 70t 41/246 76.5 0 0/0 39.6 70t 41/246 76.4 80t 32/189 90.1



RECORD: 11-5 COACH: CHUCK PAGANO FIRST – AFC SOUTH DIVISION HOME: 6-2 ROAD: 5-3

DIV: 6-0 CONF: 9-3 NCONF: 2-2

PRESEASON (2.2) ATTENDANCE	(30,50,5) (27)(47,4) (34,46,4) OPP.: (48,38)(5) (31,33,3)	1 1 3 2 34/31 1 3 37/31 1 3 37/31 1 3 37/31 1 3 37/31 1 3 37/31 1 3 3 3 3 3 3 3 3 3 3 3 3 3 3 3 3 3	1 1 334 35/40 4 37 23/30 0 1 15/17 15/17 9/9 7/12 (22.46.28)/41,89 9 9 9 9 7/12 (22.46.36.41.46) 9 9 9 9 43,43.55(32)	8 6 6 6 1 2 1 2 2 391 1 336 50+ 4/6 4/5 50)	INTERCEPTIONS NO.
12/15 W 25-3 HOUSTON *65,470 12/22 W 23-7 @ Kansas City 75,396 12/29 W 30-10 JACKSONVILLE *66,008	RUSHING NO	D. YDS.	25)()()(49)(47)(37) AVG. LG	TD	Butler 1 0 9 9.0 9 0 COLTS 33 25 326 9.9 51 0
1/4 W 45-44 KANSAS CITY *63,551 1/11 L 22-43 @ New England 68,756	Brown 10 Richardson 15	7 458	5.3 51t 2.9 22	6	OPPONENTS 29 17 396 13.7 98t 1
TEAM STATISTICS COLTS TOPP	Choice Herron Heyward-Bey Havili Hilton Wayne Lynch Rogers Hasselbeck COLTS 40 OPPONENTS 44 RECEIVING Hilton Fleener 55 Wayne 14 Heyward-Bey Richardson 22 Whalen Havili Havili Havili Rogers 1 Rogers 1 Rogers 1 Rogers 1 Rogers 1 Rogers 1 Rogers 1 Rogers 1 Rogers 1 Rogers 1 Rogers 1 Rogers 1 Rogers 1 Rogers 1 Rogers 1 Rogers 1 Rogers 1 Rogers 1 Rogers 1 Rogers 2 Saunders Jones	11	6.0 29 4.5 27 4.8 12 4.0 8 6.6 222 8.7 30 1.0 4 3.3 51 4.5 56 AVG. LG 13.2 35 10.8 25 7.1 29.5 24 7.7 9.5 24 7.7 9.5 24 7.7 9.5 12 13.7 69t 13.4 29t 6.0 18 18.5 18 11.5 18 11.7 17.0 21	4 2 0 0 0 0 0 0 0 0 0 0 0 0 0 0 0 0 0 0	RETURNS NO, YDS. AVG. LG TD
SCORIR BY PERIODS 1 2 3 4 0T TOTAL	RECEIVING Allen Hughes Choice Cunningham Reed Satele Ballard COLTS OPPONENTS 32	1 20 1 6 1 5 1 4 1 2 1 0 1 -5 60 3952	57.0 57 AVG. LG 20.0 20t 6.0 6.0 5.0 5 4.0 4 2.0 2 0.0 0 5.0 -5.0 -5 11.3 73t 12.2 81t	0 TD 1 0 0 0 0 0 23 21	RT Gosder Cherilus WILL Jerrell Freeman TE Coby Fleener RUSH Robert Mathis WR Darnius Heyward-Bey QB Andrew Luck ROB Vontae Davis FB Stanley Havili SS Antoine Bethea RB Trent Richardson FS LaRon Landry LS Matt Overton WILL Jerrell Freeman LOB Vontae Davis Artoine Bethea FS LaRon Landry LS Matt Overton
PASSING ATT. COMP. TDS. Luck 570 343 3822 Hasselbeck 12 7 130 COLTS 582 350 3952 OPPONENTS 536 324 3959	60.2 58.3 60.1	6.7 10.8 6.8 7.4	23 4 0 0 23 4 21 3.	.0 .0 .0	9 1.6 73t 32/227 87.0 1 8.3 57 0/0 61.1 10 1.7 73t 32/227 86.5 15 2.8 81t 42/248 84.6



RECORD: 11-5 COACH: CHUCK PAGANO FIRST – AFC SOUTH DIVISION HOME: 6-2 ROAD: 5-3

DIV: 6-0 CONF: 9-3 NCONF: 2-2

PRESEASON (0-4) DATE RESULTS OPPONENT ATTENDAR 8/7 L 10-13 ② NY Jets 78,1 8/16 L 26-27 NY GAINTS 65,5 8/23 L 17-23 NEW ORLEANS 65,5 8/28 L 7-35 ② Cincinnati 42,0	Allen Bradshaw 2 Fleener		AT FG 2P S TP 50 30/31 140 48 48 48 42 24 18	INTERCEPTIONS NO.	YDS. AVG. LG TD 24 4,8 10 0 72 18.0 42 0 47 23.5 47t 1 0 0.0 0 0 143 11.9 47t 1 250 15.6 46 3
REGULAR SEASON (11-5)	Moncrief Richardson 3 Doyle CE Wayne Castonzo	3 2 2 1	18 18 12 12 6 6 6	McAfee 69 3221 COLTS 69 3221 OPPONENTS 90 4271	AVG. TB IN20 LG BLK. 46.7 3 30 61 0 46.7 3 30 61 0 47.5 7 30 79 1
9/21 W 44-17 @ Jacksonville 60.60 9/28 W 41-17 TENNESSEE **64,75 10/5 W 20-13 BALTIMORE *#65,25 10/9 W 33-28 @ Houston 71,76 10/19 W 27-0 CINCINNATI *#66,55 10/26 L 34-51 @ Pittsburgh 62,47 11/3 W 40-24 @ New York Giants 77,97	Tipton Toler COLTS 9 OPPONENTS 14 2-Point: Colts 0-	1 1 42 2 50/5 27 5 46/ 3, Opponents 0-0	6 6 50 30/31 0 0 458 46 15/19 0 1 369	Whalen 26 Cribbs 19 COLTS 45	FC YDS. AVG. LG TD 17 187 7.2 22 0 8 125 6.6 18 0 25 312 6.9 22 0 19 205 5.9 37 0
11/16 L 20-42 NEW ENGLAND 66,7E 11/23 W 23-3 JACKSONVILLE *64,3Z 11/30 W 49-27 WASHINGTON *65,3E 12/7 W 25-24 @ Cleveland 67,4Z 12/14 W 17-10 HOUSTON *65,14 12/21 L 7-42 @ Dallas 91,8E	Vinatieri 0-0 COLTS 0-0 OPPONENTS 0-0 Vinatieri: (25)(27.3) 10-10 10-10) 10-10 10-10	7-8 3-3 30-31 7-8 3-3 30-31 1-2 2-3 15-19 31,30)(38,34) 48,31,48,43)	KICKOFF RETURNS NO. Cribbs 19 Whalen 15 Herron 3 Hilton 1	YDS. AVG. LG TD 608 32.0 76 0 379 25.3 32 0 78 26.0 32 0 0 0.0 0 0
1/2/28 W 27-10 @ Tennessee 69.14 1/4 W 26-10 CINCINNATI *63.38 1/11 W 24-13 @ Denver 76.86 1/18 L 7-45 @ New England 68.75	OPP.: (23,4 (21)((38)(46, 26) 31 ,38, 23,36)(41)(;)(28)(25,29)(40, 39	36)(52,27) (37)(())(53)(52)(31)	COLTS 38 OPPONENTS 26 SACKS: Colts 41.0, Oppor	1065 28.0 76 0 587 22.6 52 0
TOTAL FIRST DOWNS 371 Rushing 80 Passing 251 Penalty 40 3rd Down: M/A/Pct. 89/217 41.0 67/201 3 4th Down: M/A/Pct. 6/15 40.0 4/17 2 TOTAL NET YARDS 6506 5	.5 Moncrief Hasselbeck	159 519 90 425 78 351 64 273 2 20 10 18 4 17 8 -11	AVG. LG TD 3.3 27 3 4.7 29 2 4.5 49t 1 4.3 20 3 10.0 15 0 1.8 9 0 4.3 7 0 -1.4 0 0	4.0-20.0; Redding 3.5-33. Kerr 3.0-6.0; Landry 2.5-1 1.5-15.5; S. Brown 1.0-11 Quarles 1.0-6.0; Toler 1.0 Team 1.0-6.0	-16.0; McNary 0.5-4.0;
Avg. Per Game 406.6 34 Total Plays 1105 10 Avg. Per Play 5.9	OPPONENTS	415 1612 423 1814	3.9 49t 9 4.3 52 14		STARTERS RS IN BOLDFACE
NET YARDS RÚSHING	Section	NO. YDS. 1345 64 779 51 774 38 405 38 300 32 4444 29 395 27 229 21 173 18 118 6 68 2 23 1 1 1 410 5062 320 3932	AVG. LG TD 16.4 73t1 7 12.2 80 2 15.2 73t 8 13.9 79t 3 13.6 41t 8 8.5 24 0 8.5 24 0 11.3 32 1 11.5 18 0 11.0 1t 1 8.0 8 12.3 80 42 12.3 63t 27	OFFENSE WR Reggie Wayne LT Anthony Castonzo LG Jack Mewhort C Jonotthan Harrison RG Hugh Thornton RT Gosder Cherilus TE Dwayne Allen WR T.Y. Hilton DB Andrew Luck TE Coby Fleener RB Trent Richardson P Pat McAfee K Adam Vinatieri	DEFENSE Covy Redding NT Josh Chapman DT Ricky Jean Francois SLB Erik Walden MIKE D'Qwell Jackson WILL Jerrell Freeman RUSH Bjoern Werner LCB Greg Toler SS Mike Adams FS LaRon Landry
SCORE BY PERIODS 1 2 3 4 OT TO COLTS 87 141 122 108 0 OPPONENTS 54 124 90 101 0					
PASSING ATT. COMP. Luck 616 380 Hasselbeck 44 30 McAfee 1 0 COLTS 661 410 OPPONENTS 543 320	YDS. PCT. 4761 61.7 301 68.2 0 0.0 5062 62.0 3932 58.9	AVG./ATT. 7.73 6.84 0.00 7.66 7.24	TD TD% 40 6.5 2 4.5 0 0.0 42 6.4 27 5.0	INT. INT.% 16 2.6 0 0.0 0 0.0 16 2.4 12 2.2	LG SACKED RATING 80 27/161 96.5 32 2/7 102.6 0 0/0 39.6 80 29/168 96.8 63t 41/263 88.7



2015

RECORD: 8-8 COACH: CHUCK PAGANO SECOND – AFC SOUTH DIVISION HOME: 4-4 ROAD: 4-4 DIV: 4-2 CONF: 6-6 NCONF: 2-2

DATE RESULTS 8/16 L 10-36 6 8/22 L 11-23 8/29 W 24-14 9/3 L 6-9 1 1 1 1 1 1 1 1 1	@ Philadelphia CHICAGO @ St. Louis CINCINNATI IR SEASON (8-8) Open #Roof Open/M OPPONENT A @ Buffalo	TTENDANCE 70,319	SCORING TDI Whalen Mathis Adams Doyle Allen Jackson Dorsett McGill COLTS 6 OPPONENTS 14	1 1 1 26	DR P/ 1 1 1 5 32, 4 40,	/35 25/		TP 6 6 6 6 6 6 2 333 408	INTERCEPTIO Adams Lowery Davis Freeman Jackson Fleener Butler COLTS OPPONENTS	5 4 4 1 1 1 1 1 1	YDS. 63 96 6 23 6 2 0 196 285	AVG. 12.6 24.0 1.5 23.0 6.0 2.0 0.0 11.5 15.0	LG TD 38 1 69t 1 6 0 23t 1 6t 1 2 0 0 0 69t 4 48 0
9/21 L 7-20 9/27 W 35-33 10/4 W 16-13 0T 10/8 W 27-20 10/18 L 27-34 10/25 L 21-27	NEW YORK JETS @ Tennessee JACKSONVILLE @ Houston NEW ENGLAND NEW ORLEANS	65,920 *^65,609 71,732 *66,726 *^66,420	2-Point: Convergence Convergen		am 1/2 30-39	2, Oppone 40-49 8 8/8	ents: 1/3 1 50+ 1 4/5 25	Tot. /27	PUNTING N McAfee 8 COLTS 8 OPPONENTS 8	5 4052 5 4052	AVG. 47.7 47.7 45.2	TB IN20 6 28 6 28 2 30	LG BLK. 63 0 63 0 63 0
11/2 L 26-29 0T 11/8 W 27-24 11/22 W 24-21 11/29 W 25-12 12/6 L 10-45 12/13 L 16-51 12/20 L 10-16 12/27 W 18-12 1/3 W 30-24	@ Carolina DENVER @ Atlanta TAMPA BAY @ Pittsburgh @ Jacksonville HOUSTON @ Miami TENNESSEE	74,136 *#66,894 70,433 *65,696 58,701 62,372 *66,083 65,482 *65,733	OPPONENTS 0 Vinatieri: (OPP.:	52)(29)()(54) (47,34,24,5) (35)(25,21,3) (41,45)(35,36,49)(40,338,30,54)(36,49)	1,32,27] 0)(43,5 32)(29) 48,46)(3 35)()(39 29,51,4) 10/14 ((48,42)() 5)(43)(49 (38)(49,5 38,21)(20 ,42,52)(2	2/ 5 28 () (,27,26,44) 2,35) (,32,53,48) 9)(46)	35	PUNT RETUI Bray Whalen Hilton Dorsett COLTS OPPONENTS	21 12 4 2 39	7 18 2 1 28	NS. AVG. 166 7.9 85 7.1 16 4.0 1 0.5 268 6.9 386 10.7	22 0 10 0 1 0 33 0 83 3
TEAM STATISTICS TOTAL FIRST DOWNS	COLTS 311	OPP 331	RUSHING	(33,20)(49) NO.		AVG.	LG	TD	RETURNS		YDS.		LG TD
Rushing Passing Penalty 3rd Down: M/A/Pct.	77 195 39 94/235 40.0 7/13 53.8	89 210 32 89/227 39.2	Gore Luck Bradshaw	260 33 31	967 196 85	3.7 5.9 2.7	37t 25 23	6 0 0	Bray Whalen Varga Doyle	21 9 6 2	570 244 151 22	27.1 27.1 25.2 11.0	60 0 50 0 30 0 12 0
4th Down: M/A/Pct. TOTAL NET YARDS Avg. Per Game	5142 321.4	10/14 71.4 6066 379.1	Herron Robinson Freeman	14 17 8	42 39 24	3.0 2.3 3.0	6 8 9	0 0 0	Tipton McGill Dorsett	1 1 1	23 15 12	23.0 15.0 12.0	23 0 15 0 12 0
Total Plays Avg. Per Play NET RUSHING YARDS	1052 4.9 1438	1072 5.7 1952	Tipton McAfee	5	20 18	4.0 18.0	7 18	0	Moncrief Anderson	1	5	5.0 5.0	5 0
Avg. Per Game Total Rushes	89.9 396	122.0 452	Dorsett Hasselbeck	3 16	17 15	5.7 0.9	11 10	0	COLTS	43	1047 156	24.3 19.5	60 0 41 0
NET YARDS PASSING Avg. Per Game Sacked/Yards Lost	3704 231.5 37/224	4114 257.1 35/251	Williams Varga	2 1	12 2	6.0 2.0	12 2	0					
Gross Yards Att./Completions	3928 619/355	4365 585/354	Whitehurst Allen	2 1	1	0.5 1.0	2	0		USUAL OWLE		RTERS BOLDI	ACE
Completion Pct. Had Intercepted	57.4 19	60.5 17	Reitz Anderson	1 1	0 -1	0.0 -1.0	0 -1	0	OFFEN WR Andre Jo		DE	DEFE I Kendall I	
PUNTS/AVERÄGE NET PUNTING AVG. PENALTIES/YARDS	85/47.7 41.7 108/931	80/45.2 41.4 133/1168	COLTS Opponents	396 452	1438 1952	3.6 4.3	37t 56	6 14		Castonzo	NT DT	David Pa Henry Ar	irry
FUMBLES/BALL LOST TOUCHDOWNS	19/11 37	20/8 47	RECEIVING Hilton	NO . 69	YDS . 1124	AVG. 16.3	LG 87t	TD 5		ın Harrisor	1 SLB	Erik Wal	den
Rushing Passing Returns	6 26 5	14 29 4	Moncrief Fleener	64 54	733	11.5 9.1	33 57t	6	RT Joe Reit TE Dwayne	Z	WILL	Jerrell Fr	reeman
TIME OF POSSESSION	29:32	30:28	Johnson Gore	41 34	503 267	12.3 7.9	35 34	4	WR T.Y. Hill QB Matt Ha	on	LCB RCB	Greg Tol Vontae	er
SCORE BY PERIODS COLTS	61 101 59 10	0TTOTAL 6 6 333	Whalen Dorsett	19 18	205 225	10.8 12.5	38 35t	1	TE Coby Fle RB Frank Go		SS FS	Mike A	
OPPONENTS SCORING TDR TDP	67 129 106 10 TDR PAT FG		Allen Doyle	16 12	109 72	6.8	21 19	1				-	•
Vinatieri Gore 6 1	32/35 25/2	7 107 42	Bradshaw Robinson	10 6	64 33	6.4 5.5	10 9	3 0					
Moncrief 6 Hilton 5 Johnson 4		36 30	Herron Tipton	6 5	27 57	4.5 11.4	7 27	0					
Johnson 4 Fleener 3 Bradshaw 3		1 24 1 20 18	Varga Reitz	1 0	18 0	18.0 0	18 0	0					
Freeman Lowery	1	6	COLTS Opponents	355 354	3928 4365	11.1 12.3	87t 80t	26 29					
PASSING Luck		OMP. YDS. 162 1881	PCT. 55.3	AVG./A 6.4	ATT.	TD 15	TD % 5.1	0		NT.% 4.1	LG 87t	SACKED 15/88	74.9
Hasselbeck Whitehurst	256 32	156 1690 16 150	60.9 50.0	6.6 4.7		9	3.5		5 1	2.0	57 33	16/101 5/28	84.0 50.3
Freeman Lindley COLTS	28 10 619	15 149 6 58 355 3928	53.6 60.0 57.4	5.3 5.8 6.3		1 1 26	3.6 10.0 4.2		0	3.6 0.0 3.1	57t 18t 87t	1/7 0/0 37/224	65.9 109.6 77.5
OPPONENTS		355 3928 354 4365	60.5	7.5		20 29	5.0			2.9	80t	35/251	88.0



2016

RECORD: 8-8 COACH: CHUCK PAGANO THIRD – AFC SOUTH DIVISION HOME: 4-4 ROAD: 4-4 DIV: 3-3 CONF: 5-7 NCONF: 3-1

PRESEASON (2-2)											
DATE	RE	SULTS	OPPONENT	ATTENDANCE							
8/7	Ca	ncelled	@ Green Bay								
8/13	W	19-18	@ Buffalo	65,159							
8/20	L	18-19	BALTIMORE	65,327							
8/27	L	23-33	PHILADELPHIA	65,487							
9/1	W	13-10	@ Cincinnati	55,184							

REGULAR SEASON (8-8) *Sellout ^Roof/Window Open #Roof Open/Window Closed

@Roof Closed/Window Ope DATE RESULTS OPPONENT ATTENDANCE 9/11 35-39 DETROIT *^65.566 9/18 20-34 @ Denver 76 379 9/25 W 26-22 SAN DIEGO *64 747 @ Jacksonville (London) 83,764 10/227-30 *^66,622 10/9 W 29-23 CHICAGO 10/16 23-26 OT @ Houston 71.891 10/23 W 34-26 @ Tennessee 65 470

14-30 KANSAS CITY *@65,417 10/30 11/6 W 31-26 @ Green Bay 79 /137 11/20 W *65,048 24-17 TENNESSEE 11/24 7-28 PITTSBURGH *66 583 12/5 W 41-10 78 160 @ N Y .lets 12/11 HOUSTON *65 250 12/18 W 34-R @ Minnesota 66 820 25-33 @ Nakland 54 896 24-20 JACKSONVILI F W *65.160

TEAM STATISTICS COLTS OPP TOTAL FIRST DOWNS 351 353 93 93 Rushing Passing 220 225 Penalty 38 35 3rd Down: M/A/Pct. 87/202 43.1 80/193 41.5 4th Down: M/A/Pct. 8/18 44.4 3/8 37.5 TOTAL NET YARDS 5830 6126 Avg. Per Game Total Plays 364 4 382 9 1037 1024 Avg. Per Play 5.6 6.0 NET BUSHING YARDS 1628 1926 Avg. Per Game 101.8 120.4 Total Rushes 409 409 NET YARDS PASSING 4202 4200 Avg. Per Game 262.6 262.5 Sacked/Yards Lost 44/289 33/211 4491 4411 Gross Yards 584/370 582/378 Att./Completions Completion Pct. 64.9 63.4 15 8 Had Intercepted PUNTS/AVERAGE 56/48.4 63/47.5 NET PUNTING AVG. 42.7 42.1 PENALTIES/YARDS 102/883 125/1159 FUMBLES/BALL LOST 16/7 18/9 TOUCHDOWNS 42 Rushing 13 12 Passing 32 3 Returns

SCORE BY PERIODS 1 2 3 4 OT TOTAL 84 120 73 134 0 OPPONENTS 66 134 65 124 3

30:39

29:21

COLTS

OPPONENTS

TIME OF POSSESSION

SCORING Vinatieri Gore Turbin Moncrief Allen Hilton Doyle Dorsett Luck Mathis Swoope Todman COLTS OPPONENTS 2-Point: C	4 7 2	4 1 7 6 6 5 2 1	1 1 2 3 Team	44/4· 34/3·	4 27/31 9 34/4	1 1 2 0 1	0 1	TP 125 48 48 42 40 30 12 12 6 6 6 6 411 392
FGS Vinatieri COLTS	1-19 0/ 0	20 -	29 3	0-39 7/7	40-49 10/ 12	50+ 7/ 9	27/	
COLIS	0/0	3	/3		10/ 12	1/9	21)	31

OPPONENTS 0/ 0 9/ 10 10/ 11 13/ 15 2/ 4 34/ 40 (50.40)(48.52)(38.33)(53.49) (54,53,26,41,46)(41,37,36)(28,33)()(28) (42,49)(52)(53,36)(32,55)(48,50)(42)

(43)[54,23,43,33,35](42,34,27)(22,46,49) (35,49,49,24)(27,33)(48,44)(33,28,22,44) Ubb. (34,48,27)(47)()(38)(21,52,24,41,34) (32,51)()(47,30,54,41)

RUSHING Gore Luck Turbin Todman Ferguson Dorsett Bray Tolzien McAfee Moncrief COLTS OPPONENTS	NO. 263 64 47 9 15 2 1 6 1 1 409 409	YDS. 1025 341 164 59 20 10 7 3 0 -1 1628 1926	AVG. 3.9 5.3 3.5 6.6 1.3 5.0 7.0 0.5 0.0 -1.0 4.0 4.7	22 33 18 19 11 7 7 5 0 -1 33 57t	7D 4 2 7 0 0 0 0 0 0 13 12
RECEIVING Hilton Doyle Gore Allen Dorsett Moncrief Turbin Ferguson Rogers Swoope Bray Street COLTS OPPONENTS	NO. 91 59 38 35 33 30 26 20 19 15 3 1 370 378	YDS. 1448 584 277 406 528 307 179 136 273 297 36 20 4491 4411	AVG. 15.9 9.9 7.3 11.6 16.0 10.2 6.9 6.8 14.4 19.8 12.0 20.0 12.1 11.7	24 49 23t 64t 39 19 14 36 45 22 20 64t 49	TD 6 5 4 6 6 2 7 1 0 0 0 1 0 0 32 27
INTERCEPTIONS Butler Adams Ayers Davis	S NO. 3 2 1	YDS. 19 56 25 0	AVG. 6.3 28.0 25.0 0.0	LG 19 56 25 0	TD 0 0 0 0

PUNTING	NU.	tus.	AVG	. ID	IIVZU	LU	DLN.
McAfee	55	2711	49.3	9	19	74	1
COLTS	56	2711	48.4	9	19	74	1
OPPONENTS	63	2994	47.5	8	26	78	0
PUNT RET	URN	S NO.	FC	YDS.	AVG.	LG	TD
Rogers		13	12	119	9.2	30	0
Bray		7	8	58	8.3	20	0
Ferguson		1	0	0	0.0	0	0
Hilton		1	1	5	5.0	5	0
Dorsett		0	1	0	0.0	0	0
COLTS		22	22	182	8.3	30	0
OPPONEN	TS	17	17	139	8.2	28	0
KICKOFF							
RETURNS		NΩ	YDS	: Δ	/G. I	LG	TD
ILI UNIVO		110.				Lu	10

					-
KICKOFF RETURNS	NO.	YDS.	AVG.	LG	TD
Todman	16	478	29.9	99t	- 1
Bray	9	231	25.7	39	0
Ferguson	4	80	20.0	24	0
Hilton	2	5	2.5	5	0
Blythe	1	10	10.0	10	0
COLTS	32	804	25.1	99t	1
OPPONENTS	39	825	21.2	40	0

USUAL STARTERS PRO BOWLERS IN BOLDFACE

	OFFENSE		DEFENSE
WR	Donte Moncrief	DE	Kendall Langford
LT	Anthony Castonzo	NT	David Parry
LG	Jack Mewhort	DT	Arthur Jones
C	Ryan Kelly	SLB	Erik Walden
RG	Denzelle Good	MIKE	D'Qwell Jackson
RT	Joe Haeg	WILL	Edwin Jackson
TE	Dwayne Allen	RUSH	Robert Mathis
WR	T.Y. Hilton	LCB	Rashaan Melvin
QB	Andrew Luck	RCB	Vontae Davis
TE	Jack Doyle	SS	Mike Adams
RB	Frank Gore	FS	Clayton Geathers
P	Pat McAfee		

PASSING Luck	ATT. 545	COMP. 346	YDS. 4240	PCT. 63.5	AVG./ATT.	TD 31	TD% 5.7	INT. 13	INT.% 2.4	LG 64t	SACKED 41/268	RATING 96.4
Tolzien	37	23	216	62.2	5.8	1	2.7	2	5.4	32	3/21	64.7
McAfee	1	1	35	100.0	35.0	0	0.0	0	0.0	35	0/0	118.8
Morrison	1	0	0	0.0	0.0	0	0.0	0	0.0	0	0/0	39.6
COLTS OPPONENTS	584 582	370 378	4491 4411	63.4 64.9	7.6 7.5	32	5.5 4.6	15	2.6 1.4	64t 49	44/289 33/211	94.5 97.5
OFFUNENTS	302	3/0	4411	04.3	1.3	21	4.0	0	1.4	43	33/211	37.3

8 100 12.5 56 0

15 165 11.0 46t 1

Ō 0.0 Ö

0



2017

RECORD: 4-12 COACH: CHUCK PAGANO THIRD – AFC SOUTH DIVISION HOME: 3-5 ROAD: 1-7

DIV: 2-4 CONF: 3-9 NCONF: 1-3

DATE RESULTS 8/13 L 10-24 8/19 L 19-24	SEASON (2-2) OPPONENT A DETROIT @ Dallas @ Pittsburgh	63,245 88,851 50,039	SCORING TOR Vinatieri Gore 3 Hilton Doyle	1	PAT FG 22/24 29/3		PUNTING NO Sanchez 84 COLTS 85 OPPONENTS 64		3 3 28 61 1 3 3 28 61 1
	CINCINNATI	64,779	Brissett 4 Mack 3	1		24 24	PUNT RETURNS Bray	S NO. FC	YDS. AVG. LG TD 90 5.3 20 0
REGIII A	AR SEASON (4-12	,	Moncrief	2		12	Rogers	10 5	80 8.0 30 0
*Sellout ^Roof/Window	Open #Roof Open/V		Rogers Simon	1 1		6	Hogan COLTS	0 0 27 13	-8 0.0 -8 0 162 6.0 30 0
@Roof Closed/Window		TTENDANCE	Turbin 1	'		6	OPPONENTS	19 27	80 4.2 29 0
DATE RESULTS 9/10 L 9-46	OPPONENT A @ Los Angeles		Ridgeway Hairston			1 2 1 2	KICKOFF		
9/17 L 13-16 OT	ARIZONA	*63,137	COLTS 11	13 1		/34 0 2 263	RETURNS	NO. YDS	
9/24 W 31-28	CLEVELAND	*63,351	OPPONENTS 15 2-Point: Conve	23 6		/37 4 1 404	Bray Ferguson	18 430 5 86	
10/1 L 18-46 10/8 W 26-23 OT	@ Seattle SAN FRANCISC	68,872 0 *@65,612				9 50+ Tot.	Mack	3 69	3 23.0 34 0
10/16 L 22-36	@ Tennessee	63.888	Vinatieri 0/	0 11/11	7/10 6/7	5/6 29/34	Rogers	1 5	5.0 5 0 0.0 0 0
10/22 L 0-27	JACKSONVILLE	*@63,104	COLTS 0/ OPPONENTS 0		7/10 6/7		Basham COLTS	28 590	
10/29 L 23-24	@ Cincinnati	57,901			10/14 13/15		OPPONENTS	23 441	1 19.2 40 0
11/5 W 20-14 11/12 L 17-20	@ Houston PITTSBURGH	71,709 *66,146	Vinatieri: (2	20,38)(46,29) 36.25.52)()(2	(33)(40)(52,; 9,33,29)(22,5	23,38,51) 53)			
11/26 L 16-20	TENNESSEE	*^62,207	(4	18)(26,28,42)	(27)(33,43)(4	45,39)		UAL STA	
12/3 L 10-30	@ Jacksonville	61,207	OPP.: (!	38,60, 48,38,3 50 35 44)(27	(0)(5 4,22) 40, 42 ,30)()(4	14 37)	PRO BO	WLERS I	N BOLDFACE
12/10 L 7-13 OT 12/14 L 13-25	@ Buffalo DENVER	60,222 *63,411	(2	28.43.40)(48.	32.40.48.23)	(42.33)(29. 34)	OFFENSE		DEFENSE
12/14 L 15-23 12/23 L 16-23	@ Baltimore	70,590	(39)(41, 37 ,33] 30,39,36)(52 ,	(29,45)(30,2 46)	3,39)()(40,40)	WR Donte Mon		. ,
12/31 W 22-13	HOUSTON	60,557	RUSHING		DS. AVG.	LG TD	LT Anthony Ca LG Jeremy Vuji		
TEAM STATISTICS	COLTS	OPP	Gore	261	961 3.7	21 3	C Ryan Kelly	SLI	
TOTAL FIRST DOWNS	267	324	Mack		358 3.8	35 3 25 4	RG Jack Mewh	ort MI	KE Antonio Morrison
Rushing	94	99	Brissett Turbin	63 23	260 4.1 53 2.3	25 4 7 1	RT Joe Haeg	WI	
Passing	148	192	Jones	5	14 2.8	5 0	TE Jack Doyle		ISH Jabaal Sheard
Penalty 3rd Down: M/A/Pct.	25	33 97/217 44.7	Rogers Ferguson	3	8 2.7 5 5.0	7 0 5 0	QB Jacoby Bris		
4th Down: M/A/Pct.		7/14 50.0	Tolzien	2	2 1.0	3 0	TE Brandon Wi		
TOTAL NET YARDS	4553	5873	COLTS OPPONENTS	451 1 488 1	661 3.7 927 3.9	35 11 72t 15	RB Frank Gore	FS	
Avg. Per Game	284.6	367.1			DS. AVG.	LG TD			
Total Plays Avg. Per Play	994 4.6	1026 5.7	RECEIVING Doyle		690 8.6	26 4			
NET RUSHING YARDS		1927	Hilton	57	966 16.9	80t 4			
Avg. Per Game	103.8	120.4	Gore Moncrief		245 8.4 391 15.0	26 1 60t 2			
Total Rushes NET YARDS PASSING	451 2892	488 3946	Rogers	23	284 12.3	61t 1			
Avg. Per Game	180.8	246.6	Mack Aiken		225 10.7 133 8.9	34 1 21 0			
Sacked/Yards Lost	56/334	25/177	Williams	13	121 9.3	32 0			
Gross Yards	3226	4123	Turbin Bray	9	56 6.2 39 13.0	16 0 22 0			
Att./Completions Completion Pct.	487/285 58.5	513/320 62.4	Daniels	3	26 8.7	13 0			
Had Intercepted	9	13	Ferguson Travis	3 2	16 5.3 33 16.5	8 0 20 0			
PUNTS/AVERAGE	85/44.3	64/45.5	Hazel	1	1 1.0	1 0			
NET PUNTING AVG. PENALTIES/YARDS	42.6 92/779	42.0 102/822	COLTS OPPONENTS		226 11.3 123 12.9	80t 13 67 23			
FUMBLES/BALL LOST	20/6	23/7							
TOUCHDOWNS	25	44	INTERCEPTION Hooker	IS NO. Y	DS. AVG. 73 24.3	LG TD 32 0			
Rushing	11 13	15 23	Melvin	3	28 9.3	21 0			
Passing Returns	13	6	Farley Wilson	2	9 4.5 33 33.0	9 0 33 0			
TIME OF POSSESSION	29:07	30:53	Simon	1	26 26.0	26t 1			
000DF DV DF5:05			Moore Hairston	1	25 25.0 21 21.0	25 0 11 0			
SCORE BY PERIOD COLTS	S 1 2 3 4 42 106 66 4	4 OTTOTAL 6 3 263	Hairston Desir	1	0.0	0 0			
OPPONENTS	58 113 9413		COLTS OPPONENTS		215 16.5 181 20.1	33 1 39t 4			
PASSING Prisontt		OMP. YDS.	PCT.	AVG./ATT		TD%	INT. INT.		SACKED RATING
Brissett Tolzien	469 18	276 3098 9 128		6.6 7.1	13 0	2.8 0.0	7 1.5 2 11.1	32	52/305 81.7 4/29 33.8
COLTS	487	285 3226		6.6	13	2.7	9 1.8		56/334 79.7
OPPONENTS	513	320 4123	62.4	8.0	23	4.5	13 2.5	67	25/177 91.9



2018

RECORD: 10-6 COACH: FRANK REICH SECOND – AFC SOUTH DIVISION

HOME: 6-2 ROAD: 4-4 DIV: 4-2 CONF: 7-5 NCONF: 3-1

PRESEASON (3-1)	\text{Vinatier} Vinatier	TOP TOR PAT 44/47 13 16 6 2 3 3 2 2 2 2 1	FG 2P S TP	INTERCEPTIONS NO. K. Moore 3 2 4 4 4 4 4 4 4 4 4	YDS. AVG. LG. TD 52 17.3 32 0 38 19.0 28 0 34 17.0 27 0 47 47.0 47 0 16 16.0 16 0 11 11.0 1 0 7 7.0 0 0 1 1.0 1 0 0 0.0 0 0 0 0.0 0 0 220 14.7 47 0 148 9.9 36 2
9/30 L 34-37 HOUSTON 57, 10/4 L 24-38 @ New England 65, 10/14 L 34-42 @ N.Y. Jets 77, 10/21 W 37-5 BUFFALO 56, 10/28 W 42-28 @ Oakland 54, 11/11 W 29-26 JACKSONVILLE 57,	716 Grant 878 COLTS 13 982 OPPONENTS 12 2-Point: Conversi 8772 FGS 1-19		23/27 4 0 433 28/33 0 0 344 pponents: 0/0 40-49 50+ Tot.	PUNTING NO. YDS. Sanchez 57 2629 COLTS 57 2629 OPPONENTS 67 3022	AVG. TB IN20 LG BLK. 46.1 5 24 63 0 45.1 0 33 62 0
11/18 W 38-10 TENNESSEE 57, 11/25 W 27-24 MIAMI 57, 12/2 L 0-6 © Jacksonville 67, 12/9 W 24-21 © Houston 71, 12/16 W 23-0 DALLAS *66, 12/23 W 28-27 N.Y. GIANTS 61, 12/30 W 33-17 © Tennessee 68,	401 Vinatieri V Vinatier	8/8 6/7 6/6 11/11 1,38,51,55) (35,31, 1,54) (21,31) (36) (3 1,46, 32) (54) (43, 1,39) (49, 49, 27, 4	28) (42,44) 26, 25) (52) (22) 44, 23) (53, 25) 19) (55, 33, 24) (40,	PUNT RETURNS NO. Rogers 23 Hilton 1 COLTS 24 OPPONENTS 21	FC VDS. AVG. LG TD 28 215 9.3 51 0 0 2 2.0 2 0 28 217 9.0 51 0 18 93 4.4 15 0
1/5 W 21-7 @ Houston 71, 1/12 L 13-31 @ Kansas City 76,	766 45)	, 29, 37) (45) (30, 4) (34) (28, 52, 55) (3) (40, 27) (38)	18, 32, 37, 45, 37, 42) (29) (30, 37)		YDS. AVG. LG TD 297 21.2 29 0
TOTAL FIRST DOWNS 371 Rushing 96 Passing 237 Penalty 38 3rd Down: M/A/Pct. 104/214 48.6 82/200 4		195 908 60 336 85 314 46 148 4 10	VG. LG TD 4.7 49 9 5.6 53 1 3.7 18 2 3.2 33 0 2.5 5 0 5.0 8 0	Johnson 1 Rogers 1 Wilkins 1 COLTS 17 OPPONENTS 27	23 23.0 23 0 10 10.0 10 0 7 7.0 7 0 337 19.8 29 0 595 22.0 47 0
	6.7 Pascal 431 Michael 9.4 McNichols	2 10 2 9 2 4	4.5 8 0 2.0 7 0		STARTERS RS IN BOLDFACE
Total Plays 1070	Johnson	1 -2	-2.0 -2 0 -4.0 -4 0	OFFENSE	
NET ŘUSHING YARDS 1718 1 Avg. Per Game 107.4 10 Total Rushes 408	Brissett Ebron COLTS	7 -7	-1.0 -1 0 -2.7 2t 1 4.2 53 13 3.9 34t 12	WR Chester Rogers LT Anthony Castonzo LG Quenton Nelson	DEFENSE DE Jabaal Sheard NT Margus Hunt UT Denico Autry
NET RÜSHING 'YARDS	Brissett Brissett COLTS COLTS OPPONENTS OPPONENTS Brissett COLTS OPPONENTS Brissett Ethon COLTS OPPONENTS Brissett Ethon COLTS OPPONENTS Brissett Ethon Colts Ethon Ethon Colts Ethon Colts Ethon Etho	7 -7 -7 -7 -8 408 1718 415 1626 NO. YDS. A 66 750 66 750 63 425 35 334 28 28 304 227 268 245 7 133 17 103 6 102 8 87 16 85 1 4	-1.0 -1 0 0 1 4.2 53 13 3.9 34t 12 15 15 16 16.7 68t 6 11.4 53t 13 2 6.7 28 2 2 9.5 23 1 10.9 29 8.2 3 9.9 29 34 20 2 19.0 34t 20 2 19.0 34t 20 2 19.0 34t 20 2 19.0 34t 20 2 19.0 34t 20 2 19.0 34t 20 2 19.0 34t 20 2 19.0 34t 20 34t 20 35 3 17.0 9 26 3 15.3 17 0 0 34t 40 4 0	WR Chester Rogers LT Anthony Castonzo	DE Jabaal Sheard NT Margus Hunt
NET RÜSHING 'YARDS	Brissett	7 -7 -7 -8 408 1718 415 1626 NO. YDS. A 1,270 66 7,50 53 485 63 425 35 334 28 304 27 268 26 245 7 133 17 103 6 102 8 8 7 16 85 1 1 4 4 1 3 4 4 432 4595	-1.0 -1 0 -2-7 2t 1 -4.2 53 13 -3.9 34t 12 VG. LG TD	WR Chester Rogers LT Anthony Castonzo LG Quenton Nelson C Ryan Kelly RG Mark Glowinski RT Braden Smith TE Eric Ebron WR T.Y. Hilton OB Andrew Luck WR Ryan Grant	DE Jabaal Sheard NT Margus Hunt UT Denico Autry DE Tyquan Lewis MIKE Anthony Walker WIB Darius Leonard SAM Marthew Adams CB Kenny Moore II CB Pierre Desir SS Clayton Geathers



2019

RECORD: 7-9 COACH: FRANK REICH THIRD – AFC SOUTH DIVISION

HOME: 5-3 ROAD: 2-6 DIV: 3-3 CONF: 5-7 NCONF: 2-2

PRESEASON (1-3)		0 0 22 0 0 0 11 5 0 11 0 2 1 4 0 0 0 2 0 0 0 1 1 0 0 2 0 0 0 1 1 1 1 0 0 0 2 2 3 33 2 9 4 38 2 9 4 38 2 9 1 3 1 3 1 3 1 3 1 3 1 3 1 3 1 3 1 3 1	6 3/7 2/5 17/25 1 0/1 2/2 5/6	INTERCEPTIONS	9 44.4 1 22 60 0 9 44.4 1 22 60 0 6 46.3 2 27 65 0
12/1	OPPONENTS 0/ Vinatieri: (4 29 (3 McLaughlin:(5 OPP.: (4	0 10/10 8/ 6, 44, 29) () (49, 3) (45, 55, 45, 51 6) (55, 53, 28, 46 0, 19, 47) () (35) (0) (49, 45) (34) (2 1, 29) (21, 51, 33 5, 36) (31) (44) (3	8 7/9 4/4 29/31 21) (26, 57) (32, 32, 31,) (25, 43) (25, 39) (34)	Pascal 10 Campbell 7 Hines 6 Dulin 3 Rogers 3 Wilkins 1 Johnson 1 COLTS 31 OPPONENTS 19	263 26.3 47 0 175 25.0 36 0 123 20.5 25 0 90 30.0 46 0 27 9.0 13 0 15 15.0 15 0 14 14.0 14 0 707 22.8 47 0 470 24.7 59 0
PENALTY 44 23 3RD DOWN: M/A/PCT.86/207/41.5 85/199/42.7 4TH DOWN: M/A/PCT.14/24/58.3 87/19/42.1 TOTAL NET YARDS 5238 37/9/42.1 TOTAL NET YARDS 237 4 346.8 TOTAL PLAYS 207.4 346.8 TOTAL PLAYS 1016 986 AVG. PER GAME 133.1 97.9 TOTAL RUSHES 471 383 NET YARDS PASSING 3108 3982 AVG. PER GAME 194.3 248.9 NET YARDS PASSING 3108 3982 AVG. PER GAME 194.3 248.9 SACKED/YARDS LOST 32/206 41/249 GROSS YARDS 314 4231 ATTEMPTS/COMPLETIONS 513/307 562/394 COMPLETION PCT. 59.8 70.1 HAD INTERCEPTED 10 15 PUNTS/AVERAGE 55/44.4 55/46.3	RUSHING Mack Wilkins Williams Brissett Hines Campbell Rogers Pascal Hoyer Nelson COLTS OPPONENTS RECEIVING Hilton Hines Doyle	NO. YDS. 247 1,091 51 307 49 235 56 228 52 199 4 34 1 18 2 16 8 2 1 0 471 2130 NO. YDS. 45 501 44 320 43 448	AVG. LG TD 4.4 63t 8 6.0 55 2 4.8 48 1 4.1 24 4 3.8 18 2 2.2 0 18.0 12 0 0.3 6 0 0.0 0 0 4.5 63t 17 4.1 60t 8 11.1 35 5 7.3 21 0 10.4 23 4		STARTERS IN BOLDFACE DEFENSE DE Jalbaal Sheard NT Grover Stewart UT Denico Autry DE Justin Houston MIKE Anthony Walker WLB Darius Leonard SAM Bobby Okereke CB Kenny Moore II CB Rock Ya-Sin SS Clayton Geathers FS Malik Hooker
NOTION N	Passal Ebron Campbell Johnson Rogers Mack Alie-Cox Wilkins Williams Cain Travis Inman Funchess Dulin Brissett Williams COLTS OPPONENTS	41 607 31 375 18 127 17 277 16 179 14 82 8 93 7 43 5 59 4 52 4 51 4 49 3 32 2 117 1 2 0 0 307 3314 394 4231	14.8 37 5 12.1 48t 5 12.1 48t 5 11.2 27 1 16.3 50 2 2 7 5.9 14 0 11.6 21 0 11.6 21 0 11.8 31 0 11.8 31 0 11.8 25 0 12.8 25 0 12.8 25 0 12.8 25 0 12.8 25 0 12.8 25 0 12.8 25 0 10.7 16 0 8.5 13 0 0 0 0 0 0 0 0 0 0 0 0 0 0 0 0 0 0 0		
PASSING ATT. COMP. YDS. Brissett 447 2772 2.94½ Hoyer 65 35 37 Pascal 1 0 0 COLTS 513 307 3.31 OPPONENTS 562 394 4,231	0.0	AVG./ATT. 6.6 5.7 0.0 6.5 7.5	TD TD% 18 4.0 4 6.2 0 0.0 22 4.3 29 5.2	INT. INT.% 6 1.3 4 6.2 0 0.0 10 1.9 15 2.7	LG SACKED RATING 50 27/159 88.0 23 5/47 65.7 0 0/0 39.6 50 32/206 85.0 61t 41/249 97.9



2020

RECORD: 11-5 COACH: FRANK REICH SECOND – AFC SOUTH DIVISION

HOME: 6-2 ROAD: 5-3 DIV: 4-2 CONF: 7-5 NCONF: 4-0

9/20 W 28 - 11 MINNESOTIA A 9/27 W 36 - 7 NY JETS A 10/4 W 19 - 11 @ Chicago 10/11 L 23 - 32 @ Cleveland 11/11 W 41 - 21 @ Detroit 11/8 L 10 - 24 BALTIMORE A 11/1/2 W 34 - 13 GREEN BAY 11/29 L 26 - 45 TENNESSEE 11/29 L 26 - 45 TENNESSEE 11/2/3 W 44 - 27 @ Las Vegas 12/2/3 W 44 - 27 @ Las Vegas 12/2/3 W 27 - 20 HOUSTON 12/27 L 24 - 28 @ Pittsburgh 1/3 W 28 - 14 JACKSONVILLE 1/9 L 24-27 @ Buffalo UTEAM STATISTICS COLTS	A 100 Blankenship 0	TOP TDR PAT F6 0 0 0 43/45 32/37 1 4 0 0/0 0/0 5 0 0/0 0/0 0/0 5 0 0/0 0/0 0/0 5 0 0/0 0/0 0/0 5 0 0/0 0/0 0/0 3 0 0 0/0 0/0 3 0 0 0/0 0/0 0 1 0/0 0/0	0 0 139 0 72 1 0 44 1 0 32 0 0 30 0 0 30 0 0 18 0 0 12 1 0 8 0 0 6 0 0 6 0 0 6 0 0 6 0 0 6 0 2 4 2 1 362 2 1 362	NUTERCEPTIONS	46.2 4 18 60 1 46.0 1 2 51 0 45.2 5 20 60 1 44.3 2 17 62 1 FC YDS. AVG. LG TD 14 300 10.0 26 0
TOTAL FIRST DOWNS 364 Rushing 129 Passing 201	94 FGS 1-19 94 Blankenship 0/0 203 COLTS 0/0	20-29 30-39 40-49 10/10 12/13 9/11 10/10 12/13 9/11	50+ Tot. 1/3 32/37 1/3 32/37	Rodgers 1 COLTS 31 OPPONENTS 23	1 12 12.0 12 0 15 312 10.1 26 0 10 177 7.7 17 0
Penalty 34 3rd Down: M/A/Pct. 78/197/39.6 4th Down: M/A/Pct. 16/26/61.5 10TAL NET YARDS 6049 Avg. Per Game 378.1 Total Plays 1032 Avg. Per Play 5.9 NET YARDS RUSHING 1996 Avg. Per Game 124.8 Total Rushes 459	32 OPPONENTS Ø/0 /42.4 /42.6 5314 332.1 992 5.4 1448 90.5 390	7/7 3/3 5/8 (38, 30, 25) (28, 38, 38, 41, 41) (21, 30, 44, 30) 25) (40) () (43) (24, 43) 37, 32, 43, 39) () (42) (2 (35, 53) (28) (22, 24, 56) (50, 46) (21) () (27) (24, 47, 55, 48) (48) (48) (5 (26) (49) (52, 53, 34)(25, 31) () ()	4/5 19/23 44) (42, (32, 37, (50, 5, 20, 35) ; 49)	KICKOFF RETURNS NO. Rodgers 24 T. Smith 8 Dulin 6 Hines 3 Pascal 1 Wilkins 1 COLTS 43	YDS. AVG. LG TD 692 28.8 101t 1 180 22.5 33 0 143 23.8 41 0 70 23.3 27 0 23 23 0 3 3.0 3 0 1111 28.8 101t 1
Avg. Per Game 253.3		NO. YDS. AVG. 232 1169 5.0	LG TD 62t 11	OPPONENTS 51	1087 21.3 42t 1
Gross Yards 4186 Attempts/Completions 552/371 562 Completion Pct. 67.2 Had Intercepted 11 PUNTS/AVERAGE 49/45.2 64 NET PUNTING AVG. 39.6 PENALTIES/AVARDS 94/899 FUMBLES/BALL LOST 8/4 TOUCHDOWNS 50 Rushing 20	4127 Hines (7369 Wilkins Harri	89 380 4.3 84 380 3.7 6 46 7.7 4 26 6.5 3 26 8.7 17 19 1.1 2 16 8.0 2 11 5.5 2 3 1.5 18 -8 -4 459 1996 4.3 390 1448 3.7	31 3 22 3 19 0 18 0 21 5 3 9 0 8 0 2t 20 31 16	PRO BOWLEI OFFENSE WR T.Y. Hilton LT Anthony Castonzo LG Quenton Nelson C Ryan Kelly RG Mark Glowinski RT Braden Smith TE Jack Doyle E Mo Alie-Cox	STARTERS RS IN BOLDFACE DEFENSE DE Justin Houston DT DeForest Buckner NT Grover Stewart DE Denico Autry WIB Darius Leonard MLB Anthony Walker SAM Bobby Okereke CB Kenny Moore II
Passing 24 Returns 6 TIME OF POSSESSION 31:01 SCORE BY PERIODS 1 2 3 4 OT T COLTS 107 156 68117 3 OPPONENTS 86 137 53 86 0	28-59 Hilton OTAL Hilton Pascal Pittman Taylor Alie-Cox Burton Doyle Johnson Wilkins Harris P. Campbell Dulin Mack Fountain COLTS	NO. YDS. AVG. 63 482 7.7 65 76c 2 13.6 444 629 14.3 40 553 12.6 36 8299 8.3 31 394 12.7 28 251 10.9 28 251 10.9 14 255 18.2 12 105 8.8 10 79 7.9 6 71 11.8 3 53 17.7 3 3 00 10.0 2 2 31 11.5 371 4186 11.3 369 4127 11.2	LG TD 29t 4 5 5 4 5 1 1 4 5 2 2 2 2 2 2 2 2 2 2 2 2 3 3 5 5 5 0 0 2 1 1 0 0 3 4 0 0 1 1 2 0 0 5 5 2 4 7 3 2 4 5 1 2 2 4 2 4 7 3 2 4 5 1 2 2 4 2 4 7 3 2 4 5 1 2 2 4 5	TWN Zach Pascal OB Philip Rivers RB Jonathan Taylor	SS Khari Willis CB Xavier Rhodes
PASSING ATT. COMP. Rivers 543 369 Brissett 8 2 Pascal 1 0 COLTS 552 371 OPPONENTS 562 369	YDS. PCT. 4169 68.0 17 25.0 0 0.0 4,186 67.2 4,127 65.7	AVG./ATT. TD 7.7 24 2.1 0 0.0 0 7.6 24 7.3 24	TD% 4.4 0.0 0.0 4.3 4.3	INT. INT.% 11 2.0 0 0.0 0 0.0 11 2.0 15 2.7	55 19/118 97.0 13 2/15 39.6 0/0 39.6 55 21/133 95.9 73 40/261 90.5



COLTS PRESEASON RESULTS

(All Games on Saturday Night unless otherwise indicated; * denotes OT)

1947 8/22 8/29	RECORD: 0-2 20-29 L 7,018 0-28 L 33,106	OPPONENT Buffalo Bills (Hershey, Pa.) Cleveland Browns (Akron, Ohio-Rubber Bowl)	1958 8/16 8/23	RECOF 28-30 31-31		1 7,000 1,000	OPPONENT Philadelphia Eagles (Hershey, Pa.) Chicago Cardinals (Austin, TxMemorial Stadium)
1948 8/8	RECORD: 1-2 21-27 L 15,000	OPPONENT Los Angeles Dons (Portland, Ore	8/29 9/6	7-27 10-13		3,131 0,000	Washington (Memorial Stadium) Fri Pittsburgh Steelers (Buffalo, NY-Civic Stadium)
8/22 8/27	14-42 L 35,139 21-17 W 13,417	Multnomah/Civic Stadium) San Francisco 49ers (Kezar Stadium) Sun Cleveland Browns (Toledo, Ohio-Glass Bowl)	9/14 9/21	27-21 42-21	W 11 W 18	,111 3,747	NY Giants (Memorial Stadium) Sun NY Giants (Louisville, KyFairgrounds Stadium) Sun
1949 8/10	RECORD: 3-1 28-12 W 2,953	OPPONENT Buffalo Bills (Wilmington, DelBlue	1959 8/14	RECOF 29-0	RD: 4-2 W 70	0,000	OPPONENT College All-Stars (Chicago, IIISoldier
8/16 8/19	14-28 L 35,000 5-0 W 9,000	Rock Stadium) Brooklyn-NY Yankees (Babe Ruth Stadium) Brooklyn-NY Yankees (Allentown, Pa Taylor Stadium)	8/21 8/28 9/4	28-3 23-10 30-21	W 55 W 22 W 39	5,000 2,409 9,555	Field) Fri NY Giants (Dallas, Texas-Cotton Bowl) Fri Washington (Memorial Stadium) Fri Pittsburgh Steelers (Miami, FlaOrange
EXHI 10/9	BITION GAME 31-10 W 4,000	Charlotte Clippers (Charlotte, NC- Charlotte Memorial Stadium)	9/13 9/20	13-35 17-31	L 15	5,928 5,671	Bowl) Fri Philadelphia Eagles (Franklin Field) Sun Chicago Cardinals (Louisville, Ky
1950	RECORD: 0-7	OPPONENT					Fairgrounds Stadium) Sun
8/13 8/19	27-30 L 15,000 7-34 L 21,000	Pittsburgh Steelers (Memorial Stadium) Sun Cleveland Browns (Cincinnati, Ohio- Nippert Stadium)	1960 8/12	RECOF 32-7	RD: 3-3 W 70	0,000	OPPONENT College All-Stars (Chicago, IIISoldier Field) Fri
8/24 8/30	17-21 L 17,000 14-27 L 6,000	Chicago Bears (Memorial Stadium) Thu San Francisco 49ers (Memorial Stadium) Wed	8/19 8/26	14-10 21-31	W 40 L 14	0,000 1,000	Dallas Cowboys (Cotton Bowl) Fri St. Louis Cardinals (Charleston, SC- Johnson Hagood Stadium) Fri
9/2	21-70 L 16,380	Los Angeles Rams (San Antonio, Texas-	9/2	28-34	L 33	3,265	Pittsburgh Steelers (Miami, FlaOrange
9/4	17-42 L 22,500	Alamo Stadium) NY Yanks (Shreveport, LaFairgrounds Stadium) Mon	9/12 9/17	30-7 21-35	W 6, L 20	,218),125	Bowl) Fri Washington (Memorial Stadium) Tue Philadelphia Eagles (Hershey, Pa.)
	14-16 L 17,191	Green Bay Packers (Fairgrounds Stadium) Sun	1961 8/12	RECOF 20-24	RD: 3-2 L 15	5,000	OPPONENT Pittsburgh Steelers (Roanoke, VaVictory
1953 8/15	RECORD: 3-3 7-10 L 14,000	OPPONENT Philadelphia Eagles (Norfolk, Va Foreman Field) Fri	8/18 8/26	13-3 41-7	W 10 W 20	,302	Stadium) Minnesota Vikings (Memorial Stadium) Fri Washington (Norfolk, Va Foreman Field) Dallas Cowboys (Norman, OklaOwen
8/22	10-7 W 7,000	Foreman Field) Fri Chicago Cardinals (Lubbock, Texas-Jones Stadium) Fri	9/1	24-35	L 19	9,000	Dallas Cowboys (Norman, OklaOwen Field) Fri
8/26	13-6 W 15,000	Pittsburgh Steelers (Rochester, NY-St. Thomas Aguinas HS) Wed	9/10	49-20	W 50),787	NY Giants (New Haven, CtYale Bowl) Sun
9/7	21-23 L 20,000	Cleveland Browns (Akron, Uhio-Rubber	1962 8/11	RECOF 56-28	RD: 3-2 W 18	5 230	OPPONENT Philadelphia Faulos (Horsboy, Pa.)
9/12 9/20	6-10 L 12,000 9-3 W 22,800	Bowl) Mon NY Giants (St. Louis, MoBusch Stadium) Washington (Memorial Stadium) Sun	8/16 8/25	34-14 24-10	W 25 W 14	5,632 1,000	Philadelphia Eagles (Hershey, Pa.) Washington (D.C. Stadium) Thu Dallas Cowboys (Roanoke, VaVictory Stadium)
1954	RECORD: 4-1	OPPONENT	9/2	13-24	L 29	,544	Minnesota Vikings (Metropolitan
8/14 8/22 9/10	10-0 W 10,031 27-21 W 11,750 16-21 L 10,000	Philadelphia Eagles (Hershey, Pa.) Pittsburgh Steelers (Forbes Field) Sun Pittsburgh Steelers (Tulsa, OklaSkelly	9/9	9-20		,962	Stadium) Sun Pittsburgh Steelers (Forbes Field) Sun
9/15 9/18	20-2 W 18,581 49-14 W 19,380	Stadium) Fri Chicago Cardinals (Comiskey Park) Wed Washington (Memorial Stadium)	1963 8/10 8/17	26-21 21-7	RD: 4-1 W 18 W 83	3,597 3,218	OPPONENT Philadelphia Eagles (Hershey, Pa.) Cleveland Browns (Cleveland Municipal
	RECORD: 3-2-1	OPPONENT_	8/24	17-14	W 18	3,000	Stadium) Pittsburgh Steelers (Atlanta, GaPonce de Leon Stadium)
8/13	6-21 L 8,006 61-0 W —	Philadelphia Eagles (Hershey, Pa.) Fort Belvoir (Westminster, Md Westminster HS) Washington (Memorial Stadium) Tue	8/31 9/7	27-21 7-14	W 22 L 51		Washington (Norfolk, Va Foreman Field) Chicago Bears (New Orleans, LaTulane
8/30 9/6	28-28 T 23,280 14-17 L 20,000	NY Giants (Minneapolis, MinnParade					Stadium)
9/10 9/18	24-14 W 11,872 44-17 W 20,754	Stadium) Tue Chicago Cardinals (Comiskey Park) Pittsburgh Steelers (Buffalo, NY-Civic Stadium) Sun	8/8 8/14 8/21 8/27	28-17 28-28 21-30	T 41 L 3:	8,500 6,852 2,069	OPPONENT Philadelphia Eagles (Hershey, Pa.) Detroit Lions (Tiger Stadium) Fri St. Louis Cardinals (Busch Stadium) Fri
1956	RECORD: 3-2	OPPONENT	9/6	41-14 48-17	W 4	5,016 0,000	Washington (D.C. Stadium) Thu Pittsburgh Steelers (Canton, Ohio-
8/11 8/20 8/25	24-13 W 17,575 10-28 L 21,000 37-16 W 12,500	Philadelphia Eagles (Hershey, Pa.) NY Giants (Boston, MassBraves Field) Mon Pittsburgh Steelers (Cincinnati, Ohio- Nippert Stadium)	1965		RD: 5-0		OPPONENT
9/9	14-19 L 21,876	Nippert Stadium) Philadelphia Eagles (Louisville, Ky	8/14	22-10		5,229	St. Louis Cardinals (New Orleans, La Tulane Stadium)
	21-13 W 28,471	Fairgrounds Stadium) Sun Washington (Memorial Stadium) Sun	8/20 8/28	23-3 38-10	W 4	8,035 7,186	Detroit Lions (Tiger Stadium) Fri Pittsburgh Steelers (Atlanta, GaPonce
1957	RECORD: 2-2-1	OPPONENT	9/4	33-23	W 2	2,117	de Leon Stadium)
8/17 8/24	17-10 W 17,026 24-24 T 12,000	Philadelphia Eagles (Hershey, Pa.) Chicago Bears (Cincinnati, Ohio-Nippert Stadium)	9/11	33-14	W 1	1,540	Washington (Norfolk, Va Foreman Field) Philadelphia Eagles (Hershey, Pa.)
9/8 9/15	14-24 L 34,352 27-9 W 17,216	Washington (Memorial Stadium) Sun Chicago Cardinals (Louisville, Ky					
9/21	21-27 L 21,182	Fairgrounds Stadium) Sun Chicago Cardinals (St. Louis, MoBusch Stadium)					



1976 RECORD4 1977 W 3,455 Marchington (D. Stadium) Wed 1978 RECORD4 1979 RECORD4 1970 RECORD.						
8/19 33-7 W 41,362 Statismic Blasch Memorial Statismic From Statismic F		RECORD: 5-0		1974	RECORD: 1-4	OPPONENT
	8/3 8/13	35-0 W 45,805	Washington (D.C. Stadium) Wed Philadelphia Fagles (New Orleans La		3-6 L 6,/92	Detroit Lions (Memorial Stadium) Fri
Shadium Fri Shadium Fri Shadium Fri Shadium Fri Shadium Fri Shadium Fri Shadium Fri Shadium Fri Shadium Fri Shadium Fri Shadium Fri Shadium Fri Shadium Fri Shadium Fri Shadium	-,		Iulane Stadium)	.,		Stadium)_
26/26 24-17 W 83.418 Clevelend Browns (Cleveland Municipal 9/17 20-0 W 33,765 Detroit Lors (Figer Stadium) Fri Section 1-2-2 1973 Section 2-2 1975 S	8/19	33-7 W 28,304				Chicago Bears (Memorial Stadium) Mon
1970 1970	8/26	24-17 W 83,418	Cleveland Browns (Cleveland Municipal	9/6	6-7 L 29,704	Washington (RFK Stadium) Fri
	9/1	20-0 W 39 766	Stadium) Fri Detroit Lions (Tiger Stadium) Fri	1975	RECORD: 2-4	OPPONENT
33-3 W 29.313 Boston Patrios (Harvard Stadium) Stadium S				8/9	23-20 W 35.269	Denver Broncos (Mile High Stadium)
8/72 1-3 1 3-10		RECURD: 4-1 33-3 W 29.313		8/16	3-10 L 43,097	Atlanta Falcons (Lincoln, NebMemorial Stadium)
8/76 24-5 W 33,87 Detroit Lons (filger Stadium)	8/21	5-9 L 34,054	St. Louis Cardinals (Busch Memorial	8/22	10-31 L 32,081	Pittsburgh Steelers (Memorial Stadium)
1968 RECORD: 5-1 A 14-12 W 51,154 Decision 14-12 W 51,154 Decision 14-12 W 51,154 Decision 14-12 W 51,154 Decision 14-12 De	8/26	14-5 W 38.367	Detroit Lions (Tiger Stadium)	8/30	3-27 L 60.643	
1968 RECORD: 5-1 A 14-12 W 51,154 Decision 14-12 W 51,154 Decision 14-12 W 51,154 Decision 14-12 W 51,154 Decision 14-12 De	8/31	23-17 W 47,008	Washington (D.C. Stadium) Fri			Superdome)
8/71 10-10 W 51,154 Claim Paiders (Dakland-Alameda County Coliseum) Chicago Bears (Briminpham, Ala-Legion (Bright Statium) Fri Chicago Bears (Briminpham, Ala-Legion (Bright Statium) Fri Chicago Bears (Briminpham, Ala-Legion (Bright Statium) Fri Chicago Bears (Briminpham, Ala-Legion (Bright Statium) Fri Chicago Bears (Briminpham, Ala-Legion (Bright Statium) Fri Chicago Bears (Briminpham, Ala-Legion (Bright Statium) Fri Chicago Bears (Briminpham, Ala-Legion (Bright Statium) Fri Chicago Bears (Briminpham) Fri Chicago Bears (Memorial Stadium) Fri Chicago Bears (Memorial Stadium) Fri Chicago B						
27.1 10-0 W 31,917 County Coliseum Field Principles Charage Bears (Birmingham, Ala-Legion Field Principles Charage Bears (Borth Field) Statistical Principles Charage Bears (Borth Field)			OPPONENT Oakland Raidore (Oakland Alamoda	1076	RECORD: 2-A	OPPONENT
8/16 15-13 W 45,810 Washington (D.C. Stadium) Fri 8/21 22-13 W 62,002 Washington (D.C. Stadium) Fri 8/21 22-13 W 62,002 Washington (D.C. Stadium) Fri 8/21 22-13 W 62,002 Washington (D.C. Stadium) Fri 8/22 26-5 W 52,171 Stadium 8/22 20-7 W 45,750 Washington (Fast Ordone) Fri Washington (Fire Stadium) Fri 8/22 20-7 W 45,750 Washington (Fire Stadium) Fri 8/22 W 53,519 Washington (Fire Stadium) Fri 8/22 W 42,499 Washington (Fire Stadium) Fri 8/22 Washington (Fir			County Coliseum)			Cleveland Browns (Lincoln, Neb
8/16 15-13 W 45,810 Washington (D.C. Stadium) Fri 8/21 22-13 W 62,002 Washington (D.C. Stadium) Fri 8/21 22-13 W 62,002 Washington (D.C. Stadium) Fri 8/21 22-13 W 62,002 Washington (D.C. Stadium) Fri 8/22 26-5 W 52,171 Stadium 8/22 20-7 W 45,750 Washington (Fast Ordone) Fri Washington (Fire Stadium) Fri 8/22 20-7 W 45,750 Washington (Fire Stadium) Fri 8/22 W 53,519 Washington (Fire Stadium) Fri 8/22 W 42,499 Washington (Fire Stadium) Fri 8/22 Washington (Fir	8/10	10-0 W 31,917	Chicago Bears (Birmingham, AlaLegion Field) Fri	8/6	20-3 W 35 575	Memorial Stad.) Washington (Memorial Stadium) Fri
	8/16	15-13 W 45,810	Washington (D.C. Stadium) Fri	8/14	14-25 L 54,338	Chicago Bears (Soldier Field)
18-10 W 69.52 Dallas Cowboys (Lotton Bowl) 18-26 W 52.171 San Diego Chargers (Jack Murphy Stadium) 18-26 W 52.171 San Diego Chargers (Jack Murphy Stadium) 18-26 W 52.171 San Diego Chargers (Jack Murphy Stadium) 18-27 W 52.181 San Diego Chargers (Jack Murphy Stadium) 18-28 W 52.191 San Diego Chargers (Jack Murphy Stadium) 18-28 W 52.191 San Diego Chargers (Jack Murphy Stadium) 18-28 W 52.191 San Diego Chargers (Jack Murphy Stadium) 18-28 W 52.191 San Diego Chargers (Jack Murphy Stadium) 18-28 W 52.191 San Diego Chargers (Jack Murphy Stadium) 18-28 W 52.191 San Diego Chargers (Jack Murphy Stadium) 18-28 W 52.191 San Diego Chargers (Jack Murphy Stadium) 18-28 W 52.191 San Diego Chargers (Jack Murphy Stadium) 18-28 W 52.191 San Diego Chargers (Jack Murphy Stadium) 18-28 W 52.191 San Diego Chargers (Jack Murphy Stadium) 18-28 W 52.191 San Diego Chargers (Jack Murphy Stadium) 18-28 W 52.191 San Diego Chargers (Jack Murphy Stadium) 18-28 W 52.191 San Diego Chargers (Jack Murphy Stadium) 18-28 W 52.191 San Diego Chargers (Jack Murphy Stadium) 18-28 W 52.191 San Diego Chargers (Jack Murphy Stadium) 18-28 W 52.191 San Diego Chargers (Jack Murphy Stadium) 18-28 W 52.191 San Diego Chargers (Jack Stadium) 18-28 W 52.191 San Diego Chargers (Jack Stadium) 18-28 W 52.191 San Diego Chargers (Jack Stadium) 18-28 W 52.191 San Diego Chargers (Jack Stadium) 18-28 W 52.191 San Diego Chargers (Jack Stadium) 18-28 W 52.191 San Diego Chargers (Jack Stadium) 18-28 W 52.191 San Diego Chargers (Jack Stadium) 18-28 W 52.191 San Diego Chargers (Jack Stadium) 18-28 W 52.191 San Diego Chargers (Jack Stadium) 18-28 W 52.191 San Diego Chargers (Jack Stadium) 18-28 W 52.191 San Diego Chargers (Jack Stadium) 18-28 W 52.191 San Diego Chargers (Jack Stadium) 18-28 W 52.191 San Dieg	8/23 8/31	7-14 L 34,082 22-13 W 63.202	Detroit Lions (Tiger Stadium) Fri Miami Dolphins (Orange Bowl)	8/20	20-26 L *38,879	
1968 RECORD: 6-0 OPPONENT Stadium Stadium Final Stadiu	9/7	16-10 W 69,520	Dallas Cowboys (Cotton Bowl)		7-21 L 24,986	Atlanta Falcons (Fulton County Stadium)
Stadium Stad	1969	RECORD: 6-0	OPPONENT	9/2	9-24 L 54,217	Detroit Lions (Pontiac Silverdome) Inu
Statium Stat	8/2	26-6 W 52,171	San Diego Chargers (Jack Murphy		RECORD: 3-3	OPPONENT Denver Propose (Mile High Stadium)
Statium Stat	8/9	34-30 W 51,246	Oakland Baiders (Oakland-Δlameda	8/14	14-7 W 37,189	Houston Oilers (Astrodome) Sun
1970 RECORD: 4-2 OPPONENT Oakland Raiders (Oakland-Alameda County Coliseum) Saladium) First Oakland Raiders (Oakland-Alameda County Coliseum) Oakland Raiders (Oakland Raiders (Oakland-Alameda County Coliseum) Oakland Raiders (Oakland Raiders (Oak			County Coliceum)	8/19	29-7 W 45,529	Minnesota Vikings (Memorial Stadium)
1970 RECORD: 4-2 OPPONENT Oakland Raiders (Oakland-Alameda County Coliseum) Saladium) First Oakland Raiders (Oakland-Alameda County Coliseum) Oakland Raiders (Oakland Raiders (Oakland-Alameda County Coliseum) Oakland Raiders (Oakland Raiders (Oak	8/22	20-7 W 45,750	Buffalo Bills (War Memorial) Fri			Dallas Cowboys (Texas Stadium)
1970 RECORD: 4-2 OPPONENT Oakland Raiders (Oakland-Alameda County Coliseum) Saladium) First Oakland Raiders (Oakland-Alameda County Coliseum) Oakland Raiders (Oakland Raiders (Oakland-Alameda County Coliseum) Oakland Raiders (Oakland Raiders (Oak		23-10 W 52,680	Miami Dolphins (Orange Bowl)			Detroit Lions (Memorial Stadium) Fri
1978 33-21 W 53-519 Oakland Raiders (Oakland-Alameda County Coliseum) Size County Coliseum) Size County Coliseum) Size County Coliseum) Size County Coliseum) Size County Coliseum) Size Size County Coliseum) Size Si				3/10	0-14 L 47,032	Stadium)
Route 17-3			Oakland Baiders (Oakland-Alameda	1978	RECORD: 1-3	OPPONENT
8/29 24-7 w 42,499 Miami Dolphins (Orange Bowl)			County Coliseum)	8/5	10-22 L 41,819	Pittsburgh Steelers (Memorial Stadium)
1971 RECORD: 3-4 7/30 24-17 W 52,289 7/30 24-17 W 46,045 7/30 Washington (RFK Stadium) Detroit Lions (Amn Arbor, MichMichigan Stadium) Sun Washington (RFK Stadium) Washington (RFK Stadium) Washington (RFK Stadium) Fri Detroit Lions (Memorial Stadium) Fri Stadium) Sun Washington (Tampa, Fla. Tampa Stadium) Fri Washington (Tampa, Fla. Tampa Stadium) Fri Detroit Lions (Tampa, Fla. Tampa Stadium) Fri Detroit Lions (Memphis, TennLiberty Bowl)		17-3 VV 38,341 24-7 W 42,499	Denver Broncos (Mile High Stadium)	8/12	12-23 L 64,139	
1971 RECORD: 3-4 7/30 24-17 W 52,289 7/30 24-17 W 46,045 7/30 Washington (RFK Stadium) Detroit Lions (Amn Arbor, MichMichigan Stadium) Sun Washington (RFK Stadium) Washington (RFK Stadium) Washington (RFK Stadium) Fri Detroit Lions (Memorial Stadium) Fri Stadium) Sun Washington (Tampa, Fla. Tampa Stadium) Fri Washington (Tampa, Fla. Tampa Stadium) Fri Detroit Lions (Tampa, Fla. Tampa Stadium) Fri Detroit Lions (Memphis, TennLiberty Bowl)	8/29	13-20 L 73,533	Miami Dolphins (Orange Bowl)		16-17 L 42,731	Washington (Memorial Stadium) Fri
1971 RECORD: 3-4 7/30 24-17 W 52,289 7/30 24-17 W 46,045 7/30 Washington (RFK Stadium) Detroit Lions (Amn Arbor, MichMichigan Stadium) Sun Washington (RFK Stadium) Washington (RFK Stadium) Washington (RFK Stadium) Fri Detroit Lions (Memorial Stadium) Fri Stadium) Sun Washington (Tampa, Fla. Tampa Stadium) Fri Washington (Tampa, Fla. Tampa Stadium) Fri Detroit Lions (Tampa, Fla. Tampa Stadium) Fri Detroit Lions (Memphis, TennLiberty Bowl)	9/5	14-17 L 46,045	Washington (RFK Stadium)	8/20		Detroit Lions (Pontiac Silverdome)
7/30 24-17 W 52,289 College All-Stars (Chicago, Ill-Soldier Field) Fir Fir Fir Fir Fir Fir Fir Field) Fir Fi	1071	BECUBD: 3-4				
8/7 3-10 L 16,771 Kansas City Chiefs (Memorial Stadium)			College All-Stars (Chicago, IIISoldier			Fri.
8/14 21-13 W 17,593 Chicago Béars (Memorial Stadium) Fri	8/7	3-10 16.771		8/11	3-24 L 43,056	Cleveland Browns (Cleveland Municipal Stadium)
Stadium Sun Stadium Sun Stadium Sun Stadium Sun Stadium Sun Stadium Sun Stadium Sun Stadium Sun Stadium Sun Stadium Sun Stadium Sun Stadium Sun Stadium Sun Stadium Fri Sun Stadium Sun Stadium Fri Stadium Sun Stadium Sun Stadium Sun Stadium Fri Stadium Sun Stadium Sun Stadium Sun Stadium Fri Stadium Sun Stadium Stadium Sun Stadium St	8/14		Chicago Bears (Memorial Stadium)	8/17	17-31 L 44,251	Philadelphia Eagles (Veterans Stadium) Fri
180 RECORD: 2-2 27-21 Dallas Cowboys (Memorial Stadium) Fri Shadium Fri Shadiu	8/22		Stadium) Sun	8/24	17-7 VV 30,434	Detroit Lions (iviemoriai Stadium) Fri
1972 RECORD: 3-3 Record	20-14 W 46,045	Washington (RFK Stadium)		RECORD: 2-2		
1972 RECORD: 3-3 Record 9/11	3-24 L 50,212	Oakland Raiders (Jacksonville, FlaGator	8/16	17-3 W 53,314	Green Bay Packers (Milwaukee County	
1972 RECORD: 3-38/4 OPPONENT B/29 35-51 L 51,103 Atlanta Faicons (Fulton County Stadium) Fri County Stadium) 8/14 0-16 L 53,627 Okaland Raiders (Oakland-Alameda County Coliseum) Sun 8/29 23-17 W 76,882 Mansas City Chiefs (Arrowhead Stadium) Sun 8/28 23-24 L 46,792 NW Giants (Giants Stadium) NV Giants (Giants			Bowl)	8/22	37-20 W/ 27 163	Stadium) NV Giants (Memorial Stadium) Fri
1981 RECORD: 0-4 1980 19	1972		OPPONENT_	8/29		Atlanta Falcons (Fulton County Stadium)
8/21 23-17 W 76,882 County Coliseum) Sun S	8/4	3-33 L 42,864	Washington (Tampa, Fla Tampa Stadium) Fri			Fri
8/26 16-13 W 37,221 Pittsburgh Steelers (Tampa, FlaTampa Stadium) Fri Steelers (Tampa, FlaTampa Stadium) Fri Steelers (Tampa, FlaTampa Stadium) Fri Stadium) Fri Stadium) Fri Stadium) Fri Stadium F	8/14	0-16 L 53,627	Oakland Raiders (Oakland-Alameda		RECORD: 0-4	OPPONENT
8/26 16-13 W 37,221 Pittsburgh Steelers (Tampa, FlaTampa Stadium) Fri Steelers (Tampa, FlaTampa Stadium) Fri Steelers (Tampa, FlaTampa Stadium) Fri Stadium) Fri Stadium) Fri Stadium) Fri Stadium F	8/21	23-17 W 76,882	Kansas City Chiefs (Arrowhead Stadium)			Superdome)
Stadium Fri	8/26	16_12 \N/ 27.221	Sun		17-20 L 40,716	NY Giants (Giants Stadium)
1982 RECORD: 2-2			Stadium) Fri	8/28	17-31 L 55,794	Seattle Seahawks (Kingdome) Fri
9/10 20-13 W 49,605 Denver Broncos (Mile High Stadium) Sun 1973 RECORD: 2-4 8/4 7-34 L 50,350 8/11 20-34 L 57,122 Atlanta Falcons (Fulton County Stadium) 8/12 3-28 W 33,174 Detroit Lions (Memphis, TennLiberty Bowl) 8/25 3-20 L 54,947 Washington (RFK Stadium) 8/37 3-20 L 54,947 Washington (RFK Stadium) 8/4 15-0 W 42,359 17-10 W 41,860 Denver Broncos (Mile High Stadium) Sun 8/7 14-30 L 23,379 Minnesota Vikings (Canton, Ohio-Fawcett Stadium) 8/14 19-14 W 31,985 NY Giants (Memorial Stadium) 8/28 15-37 L 52,471 Pittsburgh Steelers (Three Rivers Stadium) 8/28 15-37 L 52,471 Pittsburgh Steelers (Soldier Field) 8/29 17-10 W 41,860 Denver Broncos (Mile High Stadium) Sun 8/8 15-37 L 52,471 Pittsburgh Steelers (Soldier Field) 8/4 15-0 W 42,359 Houston Oilers (Astrodome) Thu 8/13 10-7 W 56,061 Minnesota Vikings (HHH Metrodome) 8/14 17-10 W 41,860 Denver Broncos (Mile High Stadium) Sun 8/5 14-30 L 23,379 Minnesota Vikings (Canton, Ohio-Fawcett Stadium) 8/7 14-30 L 23,379 Minnesota Vikings (Canton, Ohio-Fawcett Stadium) 8/7 14-30 L 23,379 Minnesota Vikings (Canton, Ohio-Fawcett Stadium) 8/7 14-30 L 23,379 Minnesota Vikings (Canton, Ohio-Fawcett Stadium) 8/7 14-30 L 23,379 Minnesota Vikings (Canton, Ohio-Fawcett Stadium) 8/7 15-37 L 52,471 Pittsburgh Steelers (Three Rivers Stadium) 8/7 15-37 L 52,471 Pittsburgh Steelers (Three Rivers Stadium) 8/7 15-37 L 52,471 Pittsburgh Steelers (Three Rivers Stadium) 8/7 15-37 L 52,471 Pittsburgh Steelers (Three Rivers Stadium) 8/7 15-37 L 52,471 Pittsburgh Steelers (Three Rivers Stadium) 8/7 15-37 L 52,471 Pittsburgh Steelers (Three Rivers Stadium) 8/7 15-37 L 52,471 Pittsburgh Steelers (Three Rivers Stadium) 8/7 15-37 L 52,471 Pittsburgh Steelers (Three Rivers Stadium) 8/7 15-37 L 52,471 Pittsburgh Steelers (Three Rivers Stadium) 8/7 15-37 L 52,471 Pittsburgh Steelers (Three Rivers Stadium) 8/7 15-37 L 52,471 Pittsburgh Steelers (Three Rivers Stadium) 8/7 15-37 L 52,471 Pittsburgh Steelers (Three Rivers Stadium) 8/7 15-37 L 52,471 Pittsburgh Steelers	9/1	17-24 L 40,238	Detroit Lions (Tampa, FlaTampa Stadium) Fri	1982	RECORD: 3-2	OPPONENT
1973 RECORD: 2-4 OPPONENT 8/14 19.14 W 31,985 NY Giants (Memorial Stadium) 8/1 7-34 L 50,350 Pittsburgh Steelers (Three Rivers Stadium) 8/21 34-3 W 56,748 Atlanta Falcons (Tempe, Ariz-Sun Devil Stadium) 8/18 32-28 W 33,174 Detroit Lions (Memphis, Tenn-Liberty Bowl) 9/4 26-17 W 58,972 Chicago Bears (Soldier Field) 8/25 3-20 L 54,947 Washington (RFK Stadium) 8/4 15-0 W 42,359 Chicago Bears (Soldier Field) 9/9 17-10 W 41,860 Denver Broncos (Mile High Stadium) Sun 8/13 10-7 W 56,061 Minnesota Vikings (HHH Metrodome) 8/20 14-27 L 32,205 NY Giants (Siants (Memorial Stadium) NY Giants (Siants (Memorial Stadium)	9/10	20-13 W 49,605				Minnesota Vikings (Canton, Ohio-Fawcett
8/4	1973	RECORD: 2-4	OPPONENT	8/14	19-14 W 31.985	
8/25 3-20			Pittsburgh Steelers (Three Rivers		34-3 W 56,748	Atlanta Falcons (Tempe, Ariz,-Sun Devil
8/25 3-20	8/11	20-34 L 57,122	Atlanta Falcons (Fulton County Stadium)	8/28	15-37 L 52,471	Pittsburgh Steelers (Three Rivers Stadium)
8/25 3-20 L 54,947 Washington (RFK Stadium) 1983 RECORD: 2-2 OPPOMENT 9/1 9-20 L 41,571 Houston Oilers (Astrodome) 8/4 15-0 W 42,359 Houston Oilers (Astrodome) Thu 8/13 10-7 W 56,061 Minnesota Vikings (HHH Metrodome) 8/20 14-27 L 32,205 NY Giants (Siants Stadium) 8/20 7-10 L 37,420 Atlanta Falcons (Futton County Stadium)			Detroit Lions (Memphis, TennLiberty		26-17 W 58,972	Chicago Bears (Soldier Field)
9/9 17-10 W 41,860 Denver Broncos (Mile High Stadium) Sun 8/13 10-7 W 56,061 Minnesota Vikings (HHH Metrodome) 8/20 14-27 L 32,205 NY Giants (Giants Stadium) 8/26 7-10 L 37,420 Atlanta Falcons (Fulton County Stadium)	8/25	3-20 L 54,947	Washington (RFK Stadium)		RECORD: 2-2	OPPONENT
8/20 14-27 L 32,205 NY Giants (Giants Stadium) 8/26 7-10 L 37,420 Atlanta Falcons (Fulton County Stadium)	9/1		Houston Oilers (Astrodome)		15-0 W 42,359	Houston Oilers (Astrodome) Thu
8/26 7-10 L 37,420 Atlanta Falcons (Fulton County Stadium)	ם / כ	17-10 VV 41,00U	penser proficos fixine tilgit stadium) sun	8/20	14-27 L 32.205	NY Giants (Giants Stadium)
				8/26	/-10 L 37,420	Atlanta Falcons (Fulton County Stadium) Fri



1984 8/4 8/11 8/18 8/25	RECORD: 1-3 3-24 L 37,559 26-20 W 60,236 0-31 L 68,951 17-34 L 54,479	OPPONENT Miami Dolphins (Orange Bowl) NY Giants (Hoosier Dome) Denver Broncos (Mile High Stadium) Green Bay Packers (Lambeau Field)	1998 8/8 8/17 8/22 8/27	RECORD: 2-2 21-24 L 52,645 30-27 W 36,598 3-33 L 47,820 20-17 W 42,852	OPPONENT Seattle Seahawks (Kingdome) Cincinnati Bengals (Cinergy Field) Mon San Diego Chargers (RCA Dome) Detroit Lions (RCA Dome) Thu
1985 8/10 8/17 8/24 8/30	RECORD: 2-2 19-7 W 60,014 24-13 W 46,252 3-20 L 71,406 21-31 L 60,006	OPPONENT Seattle Seahawks (Hoosier Dome) Chicago Bears (Soddier Field) Denver Broncos (Mile High Stadium) Cincinnati Bengals (Hoosier Dome) Fri	1999 8/7 8/14 8/21 9/2	RECORD: 3-1 6-9 L 37,721 20-17 W 41,998 37-7 W 41,788 31-28 W 41,074	OPPONENT Chicago Bears (Soldier Field) Cincinnati Bengals (RCA Dome) New Orleans Saints (Louisiana Superdome) Seattle Seahawks (RCA Dome) Thu
1986 8/8 8/16 8/23 8/30	RECORD: 1-3 14-21 L 55,443 21-38 L 66,030 20-13 W 57,921 20-23 L* 57,969	OPPONENT Seattle Seahawks (Kingdome) Fri Chicago Bears (Soldier Field) Detroit Lions (Hoosier Dome) Minnesota Vikings (Hoosier Dome)	2000 7/29 8/5 8/12 8/19	RECORD: 3-2 13-20 L 47,985 16-28 L 68,578 17-0 W 20,105 24-23 W 87,145	OPPONENT Atlanta Falcons (RCA Dome) Seattle Seahawks (Husky Stadium) New Orleans Saints (West Lafayette, Ind-Ross-Ade Stadium) Pittsburgh Steelers (Mexico City, Mex
1987 8/15 8/22 8/29 9/5	RECORD: 3-1 22-19 W 45,753 13-37 L 49,304 17-6 W 51,975 23-16 W 50,111	OPPONENT Detroit Lions (Pontiac Silverdome) Minnesota Vikings (HHH Metrodome) Houston Oilers (Hoosier Dome) Tampa Bay Buccaneers (Hoosier Dome)	8/24 2001 8/11 8/18	32-30 W 51,337 RECORD: 2-2 28-21 W 45,089 26-27 L 48,165	Azteca Stadium) Minnesota Vikings (RCA Dome) Thu OPPONENT Seattle Seahawks (RCA Dome)
1988 8/6 8/13 8/20 8/25	RECORD: 3-1 20-7 W 44,258 25-21 W 53,720 18-6 W 54,117 20-21 L 73,957	OPPONENT Tampa Bay Buccaneers (Tampa Stadium) Green Bay Packers (Hoosier Dome) New Orleans Saints (Hoosier Dome) Denver Broncos (Mile High Stadium) Thu	8/24 8/30 2002	21-28 L 63,804 23-17 W 42,032 RECORD: 2-2	Detroit Lions (RCA Dome) Minnesota Vikings (HHH Metrodome) Fri Cincinnati Bengals (Paul Brown Stadium) Thu OPPONENT
1989 8/12 8/19 8/26 9/2	RECORD: 4-0 31-7 W 57,771 24-23 W 30,218 30-0 W 54,750 38-34 W 55,128	OPPONENT New Orleans Saints (Louisiana Superdome) Green Bay Packers (Lambeau Field) Tampa Bay Buccaneers (Hoosier Dome) Denver Broncos (Hoosier Dome)	8/10 8/17 8/24 8/30	28-10 W 52,902 10-22 L 40,860 19-7 W 41,406 21-25 L 67,247	Seattle Seahawks (Seahawks Stadium) Cincinnati Bengals (RCA Dome) Buffalo Bills (RCA Dome) New Orleans Saints (Louisiana Superdome) Fri
1990 8/11 8/17 8/27 8/31	RECORD: 0-4 7-16 L 51,044 10-13 L 52,475 16-17 L 47,999 14-17 L 54,796	OPPONENT Denver Broncos (Hoosier Dome) Seattle Seahawks (Kingdome) Fri Philadelphia Eagles (Hoosier Dome) Mon New Orleans Saints (Louisiana Superdome) Fri	2003 8/9 8/15 8/25 8/29	RECORD: 3-1 18-20 L 52,634 21-7 W 37,469 28-23 W 72,510 21-20 W 38,534	OPPONENT Chicago Bears (Champaign, Illinois- Memorial Stadium) Seattle Seahawks (RCA Dome) Fri Denver Broncos (Invesco Field at Mile High Stadium) Mon Cincinnati Bengals (RCA Dome) Fri
1991 8/2 8/10 8/17 8/23	RECORD: 1-3 3-10 L 75,375 7-17 L 47,943 34-28 W 45,963 21-23 L 52,687	OPPONENT Denver Broncos (Mile High Stadium) Fri Seattle Seahawks (Hoosier Dome) New Orleans Saints (Hoosier Dome) Philadelphia Eagles (Veterans Stadium) Fri	2004 8/14 8/21 8/28 9/3	RECORD: 2-2 21-17 W 33,281 7-31 L 44,834 30-17 W 56,356 13-16 L 53,567	OPPONENT San Diego Chargers (Qualcomm Stadium) NY Jets (RCA Dome) Buffalo Bills (RCA Dome) Cincinnati Bengals (Paul Brown Stadium) Fri
1992 8/8 8/15 8/22 8/28	RECORD: 2-2 34-14 W 42,786 10-27 L 43,727 0-20 L 55,362 21-10 W 65,557	OPPONENT New England Patriots (Hoosier Dome) Seattle Seahawks (Hoosier Dome) Cincinnati Bengals (Riverfront Stadium) Kansas City Chiefs (Arrowhead Stadium) Fri	2005 8/6 8/13 8/20 8/27	RECORD: 0-5 21-27 L 45,203 10-17 L 56,045 17-24 L 52,704 24-37 L 74,152	OPPONENT Atlanta Falcons (Tokyo, Japan, Tokyo Dome) Buffalo Bills (RCA Dome) Chicago Bears (RCA Dome) Denver Broncos (Invesco Field at Mile
1993 8/7 8/14 8/20 8/27	RECORD: 2-2 16-13 W* 45,055 7-24 L 42,792 18-7 W 43,642 10-41 L 56,811	OPPONENT Seattle Seahawks (Kingdome) Cincinnati Bengals (Hoosier Dome) Los Angeles Raiders (Hoosier Dome) Fri Green Bay Packers (Lambeau Field) Fri	9/2 2006 8/10	0-38 L 59,781 RECORD: 1-3 17-19 L 60,620	High Stadium) Cincinnati Bengals (Paul Brown Stadium) Fri OPPONENT St. Louis Rams (Edward Jones Dome) Thu
1994 8/5 8/13 8/20 8/25	RECORD: 4-0 13-9 W 40,469 26-21 W 49,089 17-14 W 45,650 24-7 W 39,052	OPPONENT Seattle Seahawks (RCA Dome) Fri Cincinnati Bengals (Riverfront Stadium) Pittsburgh Steelers (Three Rivers Stadium) Cleveland Browns (RCA Dome) Thu	8/20 8/26 9/1 2007	17-30 L 56,596 27-14 W 58,228 3-20 L 56,512 RECORD: 1-3	Seattle Seahawks (RCA Dome) Sun New Orleans Saints (Jackson, Miss., Mississippi Veterans Memorial Stadium) Cincinnati Bengals (RCA Dome) Fri
1995 8/4 8/12 8/19 8/24	RECORD: 3-1 21-34 L 39,946 20-17 W 38,006 20-17 W* 55,624 29-7 W 45,626	OPPONENT Cincinnati Bengals (RCA Dome) Fri Seattle Seahawks (Kingdome) Green Bay Packers (Lambeau Field) Chicago Bears (RCA Dome) Thu	8/9 8/20 8/25 9/1	10-23 L 60,175 24-27 L 56,769 37-10 W 57,101 6-14 L 65,243	Dallas Cowboys (Texas Stadium) Thu Chicago Bears (RCA Dome) Mon Detroit Lions (RCA Dome) Cincinnati Bengals (Paul Brown Stadium) Fri
1996 7/27 8/3 8/10 8/17	RECORD: 3-2 10-7 W 23,376 25-28 L 45,024 12-16 L 12,851 15-13 W 39,930	OPPONENT New Orleans Saints (Canton, Ohio- Fawcett Stadium-HDF) Cincinnati Bengals (Riverfront Stadium) Houston Oilers (Astrodome) Seattle Seahawks (RCA Dome)	8/9 8/16 8/24 8/28	RECORD: 1-4 16-30 L 22,216 20-23 L* 70,492 16-9 W 59,693 7-20 L 65,333 7-27 L 64,931	OPPONENT Washington (Canton, Ohio, Fawcett Stadium) Sun Carolina Panthers (Bank of America Stadium) Atlanta Falcons (Georgia Dome) Buffalo Bills (Lucas Oil Stadium) Sun Cincinnati Bengals (Lucas Oil Stadium) Thu
8/24 1997	30-6 W 49,081 RECORD: 2-2	Green Bay Packers (RCA Dome) OPPONENT	2009 8/14	RECORD: 1-3 3-13 L 65,484	OPPONENT Minnesota Vikings (Lucas Oil Stadium)
8/1 8/9 8/16 8/21	20-16 W 47,913 17-23 L 56,447 3-45 L 52,844 16-3 W 47,417	Cincinnati Bengals (RCA Dome) Fri San Diego Chargers (Qualcomm Stadium) Seattle Seahawks (Kingdome) Detroit Lions (RCA Dome) Thu	8/20 8/29 9/3	23-15 W 64,516 17-18 L 37,011 7-38 L 56,527	Fri Philadelphia Eagles (Lucas Oil Stadium) Thu Detroit Lions (Ford Field) Cincinnati Bengals (Paul Brown Stadium) Thu



_					
	2010 8/15	RECOF 17-37	RD: ()-4 65,664	OPPONENT San Francisco 49ers (Lucas Oil Stadium) Sun
	8/19	21-34	L	39,583	Buffalo Bills (Toronto, Canada, Rogers Centre) Thu
	8/26 9/2	24-59 28-30	Ĺ	68,987 65,622	Green Bay Packers (Lambeau Field) Thu Cincinnati Bengals (Lucas Oil Stadium) Thu
	2011 8/13 8/19 8/26	RECOF 10-33 3-16 21-24	RD : 1	55,461 64,753 65,285	OPPONENT St. Louis Rams (Edward Jones Dome) Washington (Lucas Oil Stadium) Fri Green Bay Packers (Lucas Oil Stadium) Fri
	9/1	17-13	W	39,797	Cincinnati Bengals (Paul Brown Stadium) Thu
	2012 8/12 8/19 8/25 8/30	RECOF 38-3 24-26 17-30 20-16	RD: 2 W L L W	64,133 54,559 60,047 65.035	OPPONENT St. Louis Rams (Lucas Oil Stadium) Sun Pittsburgh Steelers (Heinz Field) Sun Washington (FedExField) Cincinnati Bengals (Lucas Oil Stadium) Thu
	.,			,	,
	2013 8/11 8/18 8/24 8/29	20-44 20-12 27-6 10-27	ED: 2 L W W L	66,181 75,491 65,626 49,229	OPPONENT Buffalo Bills (Lucas Oil Stadium) Sun New York Giants (MetLife Stadium) Sun Cleveland Browns (Lucas Oil Stadium) Cincinnati Bengals (Paul Brown Stadium) Thu
	2014 8/7 8/16 8/23 8/28	RECOF 10-13 26-27 17-23 7-35	RD: (78,160 65,350 65,565 42,020	OPPONENT New York Jets (MetLife Stadium) Thu New York Giants (Lucas Oil Stadium) New Orleans Saints (Lucas Oil Stadium) Cincinnati Bengals (Paul Brown Stadium) Thu
	2015 8/16	RECOF 10-36	RD : 1	1 -3 69,296	OPPONENT Philadelphia Eagles (Lincoln
	8/22 8/29 9/3	11-23 24-14 6-9	W L	65,933 37,460 65,188	Financial Field) Sun Chicago Bears (Lucas Oil Stadium) St Louis Rams (Edward Jones Dome) Cincinnati Bengals (Lucas Oil Stadium) Thu
	2016 8/7	RECOF Cancel		2-2	OPPONENT Green Bay Packers (Canton, Ohio, Tom
	8/13 8/20 8/27 9/1	19-18 18-19 23-33 13-10	W L L W	65,159 65,327 65,487 55,184	Benson Hall of Fame Stadium) Sun Buffalo Bills (Ralph Wilson Stadium) Baltimore Ravens (Lucas Oil Stadium) Philadelphia Eagles (Lucas Oil Stadium) Cincinnati Bengals (Paul Brown Stadium) Thu
	2017	RECOF			OPPONENT (COLOR FOR A COLOR FOR FOR A COLOR FOR A COLOR FOR A COLOR FOR A COLOR FOR FOR FOR FOR FOR FOR FOR FOR FO
	8/13 8/19 8/26 8/31	10-24 19-24 19-15 7-6	L W W	63,245 88,851 50,039 64,779	Detroit Lions (Lucas Oil Stadium) Sun Dallas Cowboys (AT&T Stadium) Pittsburgh Steelers (Heinz Field) Cincinnati Bengals (Lucas Oil Stadium) Thu

2018 8/9 8/20 8/25 8/30	RECOI 19-17 19-20 23-17 27-26	RD: 3 W L W W	68,418 60,576 64,921 39,520	OPPONENT Seattle Seahawks (CenturyLink Field) Thu Baltimore Ravens (Lucas Oil Stadium) Mon San Francisco 49ers (Lucas Oil Stadium) Cincinnati Bengals (Paul Brown Stadium) Thu
2019 8/8 8/17 8/24 8/29	RECOI 16-24 18-21 17-27 13-6	RD: 1	58,124 63,237 65,030 35,247	OPPONENT Buffalo Bills (New Era Field) Thu Cleveland Borowns (Lucas Oil Stadium) Chicago Bears (Lucas Oil Stadium) Cincinnati Bengals (Paul Brown Stadium) Thu

13-6 2020 NONE

PRESEASON SERIES RECORDS Won 157, Lost 151, Tied 4

			First				First
Won	Lost	Tied	Meeting	Won	Lost	Tied	Meeting
Arizona Cardinals 6	5	1	1953	Minnesota Vikings 4	6	0	1961
Atlanta Falcons 2	8	0	1973	New England Patriots 2	0	0	1967
Baltimore Ravens 0	2	0	2016	New Orleans Saints 7	6	0	1975
Buffalo Bills 4	5	0	1969	New York Giants 8	6	0	1953
Carolina Panthers0	1	0	2008	New York Jets0	2	0	2004
Chicago Bears 5	10	1	1957	Oakland Raiders 4	2	0	1968
Cincinnati Bengals 12	16	0	1985	Philadelphia Eagles10	11	0	1953
Cleveland Browns 6	3	0	1953	Pittsburgh Steelers12	10	0	1953
College All-Stars	0	0	1959	St. Louis Rams2	2	0	2006
Dallas Cowboys 5	5	0	1960	San Diego Chargers 2	2	0	1969
Denver Broncos 6	7	0	1970	San Francisco 49ers1	1	0	2010
Detroit Lions13	8	1	1964	Seattle Seahawks 10	9	0	1981
Green Bay Packers 5	4	0	1980	Tampa Bay Buccaneers 3	2	0	1977
Kansas City Chiefs	1	0	1970	Tennessee Titans 5	2	0	1969
Miami Dolphins 2	2	0	1968	Washington15	13	1	1953



ALL-TIME SERIES RECORDS

RECORDS DENOTE THE RESPECTIVE WON-LOSS MARKS OF EACH TEAM ENTERING THE GAME)

COLTS vs Points-Allo			Regular S Home: 226	eason: 8-8 i-178					ray: 2-3 ts Longest Series Streaks: Won 4, Lost 4			
DATE			RESULTS	DATE		RECORDS		RESULTS DATE		RECORDS		
	COLTS	0P			COLTS	OP			COLTS	0P		
11/19/61	4-5	4-5	16-0 W	10/26/80	4-3	2-5	10-17 L	1/1/06	13-2	5-10	17-13 W	
10/12/64	3-1	3-0-1	47-27 W	11/22/81	1-10	4-7	24-35 L	9/27/09	2-0	1-1	31-10 W	
11/17/68	8-1	5-3-1	27-0 W	9/16/84	1-1	1-1	33-34 L	11/24/13	7-3	6-4	11-40 L	
9/17/72	0-0	0-0	3-10 L	12/2/90	5-6	3-8	17-20 L	9/17/17	0-1	0-1	13-16 L*	
12/4/76	10-2	8-4	17-24 L	12/20/92	7-7	4-10	16-13 W					
10/8/78	1-4	0-5	30-17 W	9/1/96	0-0	0-0	20-13 W					

STADIUMS: Memorial 3-3 Hoosier/RCA 3-1 Lucas Oil 0-1 Busch Memorial 1-1 Sun Devil 0-1 University of Phoenix Stadium 1-1 CARDINALS: Chicago 1953-59 St. Louis 1960-87 Phoenix/Arizona 1988-present

COLTS vs. ATLANTA Points-Allowed: 459-275 Regular Season: 15-2 Home: 221-135						e: 7-1 /: 238-140		ay: 8-1 s Longest S	eries Strea	ks: Wo	n 10, Lost 1
		RESULTS	DATE		RECORDS R		DATE	RECORDS		RESULTS	
	COLTS	0P			COLTS	OP			COLTS	0P	
11/13/66	6-2	0-8	19-7 W	11/30/69	6-4	3-7	13-6 W	12/14/03	10-3	3-10	38-7 W
9/17/67	0-0	0-0	38-31 W	11/17/74	1-8	2-7	17-7 W	11/22/07	8-2	3-7	31-13 W
11/12/67	6-0-2	1-6-1	49-7 W	12/7/86	0-13	6-6-1	28-23 W	11/6/11	0-9	4-3	7-31 L
9/23/68	1-0	0-1	28-20 W	9/24/89	0-2	1-1	13-9 W	11/22/15	4-5	6-3	24-21 W
12/1/68	10-1	2-9	44-0 W	12/6/98	2-10	10-2	21-28 L	9/22/19	1-1	1-1	27-24 W
10/5/69	0-2	1-1	21-14 W	12/16/01	4-8	6-6	41-27 W				

Sweeps:Colts (3): 1967,68,69STADIUMS:Memorial 3-0Hoosier/RCA 3-0Lucas 0il 1-1Grant Field 1-0Fulton County 5-0Georgia Dome 2-1

COLTS vs. BALTIMORE Points-Allowed: 342-290			Regulai Home:	Season: 149-94	8-5 Home Away		Away: -196 Colts I		Playoffs: ries Streaks:		6, Lost 2
DATE	RECOR COLTS	RDS OP	RESULTS	DATE	RECORDS COLTS	OP	RESULTS	DATE	RECOI COLTS	RDS Op	RESULTS
10/13/96	4-1	2-3	26-21 W	1/13/07	13-4	13-3	15-6 W	1/6/13	11-5	10-6	9-24 L
11/29/98	2-9	4-7	31-38 L	12/9/07	10-2	4-8	44-20 W	10/5/14	2-2	3-1	20-13 W
12/2/01	4-6	7-4	27-39 L	10/12/08	2-2	2-2	31-3 W	12/23/17	3-12	8-6	16-23 L
10/13/02	3-1	2-2	22-20 W	11/22/09	9-0	5-4	17-15 W	11/8/20	5-2	5-2	10-24 L
12/19/04	10-3	8-5	20-10 W	1/16/10	14-2	10-7	20-3 W				
9/11/05	0-0	0-0	24- 7 W	12/11/11	0-13	9-3	10-24 L				

STADIUMS: Hoosier/RCA 3-0 Lucas Oil 3-1 Raven's Stadium at Camden Yard/PSINet/M&T Bank 4-5

COLTS vs. BUFFALO Points-Allowed: 1380-1462			Regular Home:		32-37-1 Ho	ome: 19-1 way: 647-			Playoffs: ries Streaks		6, Lost 6
DATE	RECO COLTS	RDS OP	RESULTS	DATE	REC	ORDS OP	RESULTS	DATE	RECO! COLTS	RDS OP	RESULTS
11/15/70	7-1	3-5	17-17 T	11/28/82	0-3	2-1	0-20 L	12/24/94	7-8	7-8	10-9 W
12/13/70	9-2-1	3-8-1	20-14 W	9/18/83	1-1	1-1	23-28 L	9/17/95	1-1	1-1	14-20 L
10/10/71	2-1	0-3	43-0 W	10/16/83	4-2	4-2	7-30 L	11/5/95	5-3	5-3	10-16 L
12/5/71	8-3	1-10	24-0 W	9/30/84	1-3	0-4	31-17 W	10/6/96	4-0	3-1	13-16 L*
10/1/72	0-2	1-1	17-0 W	12/2/84	4-9	1-12	15-21 L	12/1/96	6-6	9-3	13-10 W*
12/3/72	4-7	3-8	35-7 W	10/6/85	1-3	0-4	49-17 W	9/21/97	0-3	1-2	35-37 L
10/14/73	1-3	3-1	13-31 L	10/20/85	2-4	0-6	9-21 L	10/20/97	0-6	3-3	16-9 L
11/25/73	2-8	5-5	17-24 L	10/19/86	0-6	1-5	13-24 L	10/11/98	1-4	1-3	24-31 L
10/13/74	0-4	3-1 8-3	14-27 L 0-6 L	12/14/86	1-13	4-10 1-1	24-14 W 47-6 W	11/22/98	2-8 0-0	6-4 0-0	11-34 L 31-14 W
12/1/74 10/12/75	2-9 1-2	o-s 3-0	31-38 L	10/4/87 12/13/87	0-2 7-5	6-6	3-27 L	9/12/99	13-2	10-5	6-31 L
11/9/75	3-4	5-0 5-2	42-35 W	10/9/88	1-4	4-1	23-34 L	10/1/00	2-1	2-1	18-16 W
10/17/76	3-4 4-1	2-3	31-13 W	12/18/88	8-7	12-3	17-14 W	12/11/00	7-6	7-6	44-20 W
12/12/76	10-3	2-3	58-20 W	10/8/89	2-2	3-1	37-14 W	9/23/01	1-0	0-1	44-20 W
10/2/77	2-0	0-2	17-14 W	11/12/89	4-5	6-3	17-30 L	11/4/01	3-3	1-5	30-14 W
11/13/77	7-1	2-6	31-13 W	9/9/90	0-0	0-0	10-26 L	11/23/03	8-2	4-6	17-14 W
9/24/78	1-2	0-3	17-24 L	12/9/90	5-7	10-2	17-31 L	11/12/06	8-0	3-5	17-16 W
12/17/78	5-10	4-11	14-21 L	10/13/91	0-6	5-1	16-42 L	1/3/10	14-1	5-10	7-30 L
9/30/79	0-4	2-2	13-31 L	12/15/91	1-13	12-2	17-35 L	11/25/12	6-4	4-6	20-13 W
10/21/79	1-6	3-4	14-13 W	9/20/92	1-1	2-0	10-38 L	9/13/15	0-0	0-0	14-27 L
10/12/80	3-2	5-0	17-12 W	11/29/92	4-7	9-2	16-13 W*	12/10/17	3-9	6-6	7-13 L*
11/30/80	6-6	9-3	28-24 W	11/21/93	3-6	7-2	19-23 L	10/21/18	1-5	2-4	37-5 W
9/13/81	1-0	11-10	13-35 L	1/2/94	4-11	11-4	10-30 L	1/9/21	11-5	13-3	24-27 L
10/4/81	1-3	12-12	17-23 L	10/16/94	2-4	4-2	27-17 W				

Sweeps: Splits (11):	Colts (8): 1971,72, 1975,79,84-89,92,		Bills (11): 1973,	74,78,81,83,90,91,93,95,	97,98
	Memorial 5-7-1	Hoosier/RCA 12-7	Lucas Oil 2-0	War Memorial 3-0	Rich/Ralph Wilson/New Era
	Field/Bills stadium	10-24			



COLTS vs Points-Allo			Regular Home:	Season: 2-5 96-83	Home: Away:		Away: 1-2 Colts Longes	t Series Stre	aks: \	Won 1, Lost 3
DATE	RECO	RDS	RESULTS	DATE	RECORDS	RESULT	S DATE	RECOR	RDS	RESULTS
	COLTS	OP.			COLTS O	9//		COLTS	OP	
12/3/95	7-5	5-7	10-13 L	10/28/07	6-0 4-2		N 12/22/19	6-8	5-9	38-6 L
12/27/98	3-12	3-12	19-27 L	11/27/11	0-10 2-8	3 19-27 I				
10/12/03	5-0	4-0	20-23 L*	11/2/15	3-4 6-0	26-29 l	*			

STADIUMS	: Hoosier/RC	A 0-2 Luca	s Oil 1-1	Clemsor	Memorial (D-1	Bank of Americ	ca Stadium 1	l-1	
COLTS vs. Points-Allow	CHICAGO red: 946-900		Season: 455-426		Home: 12-9 way: 491-4		Away: 12-10 Colts Longest			leutral Site) Von 7, Lost 6
DATE	RECORDS COLTS 0	RESULTS	DATE	REC COLTS	ORDS OP	RESULTS	DATE	RECO COLTS	RDS OP	RESULTS
9/27/53	0-0 0-	13-9 W	11/13/60	5-2	3-2-1	24-20 W	/ 11/23/69	5-4	1-8	24-21 W
10/11/53	1-1 1-		10/15/6		2-2	10-24 L		7-2-1	4-6	21-20 W
10/10/54	1-1 1-		10/29/6		4-2	20-21 L		0-0	0-0	35-7 W
11/21/54	1-7 4-		10/21/62		3-2	15-35 L		1-2	1-2	22-19 W*
9/25/55	0-0 0-		11/25/62		6-4	0-57 L		3-10	12-1	10-17 L
10/16/55	3-0 0-		10/6/63	1-2	3-0	3-10 L	9/11/88	0-1	1-0	13-17 L
9/30/56	0-0 0-		11/3/63	3-4	6-1	7-17 L		1-9	8-2	17-31 L
10/21/56	1-2 2-		9/27/64	1-1	1-1/	7 52-0 W		6-2	1-7	24-27 L
10/5/57	1-0 0-		11/8/64	7-1	2-6	40-24 W		6-3	4-5	41-10 W
11/17/57	4-3 3-		11/7/65	6-1	4-3	26-21 W		15-4	15-3	29-17 W
10/4/58	1-0 1-		12/5/65	9-1-1	7-4	0-13 L		0-0	0-0	13-29 L
11/16/58	6-1 5-		10/9/66	2-1	1-2	17-27 L		0-0	0-0	21-41 L
10/3/59	1-0 0-		12/4/66	7-4	4-5-2	21-16 W		1-3	1-3	29-23 W
10/18/59	2-1 1-		10/8/67	3-0	1-2	24-3 W		2-1	3-0	19-11 W
10/2/60	1-0 1-) 42-7 W	10/6/68	3-0	1-2	28-7 W	/			

Sweeps: Colts (5): 1953,57,58,60,64 Bears (4): 1954,61,62,63 **Splits (5):** 1955,56,59,65,66 STADIUMS: Memorial 11-6 Hoosier/RCA 0-2 Lucas Oil 1-1 Wrigley Field 9-7 Soldier Field 3-3 Dolphin Stadium 1-0

			,									
COLTS vs Points-Allo			Regular Home: 4		18-12		me: 10 vay: 32		way: 8-5 olts Longest	Series Str		ayoffs: 2-0 on 7, Lost 3
DATE	RECOI COLTS	RDS OP	RESULTS	DATE		RECOF COLTS	RDS OP	RESULTS	DATE	RECO COLTS	RDS OP	RESULTS
12/26/70 11/19/72 11/3/74 9/19/76 11/4/79	11-2-1 2-7 1-6 1-0 3-6	8-6 5-4 4-3 1-0 2-7	17-0 W 20-19 W 14-24 L 28-27 W 38-28 W	11/25/90 12/27/92 9/12/93 11/20/94 9/3/95	4	4-6 8-7 0-1 4-6 0-0	6-4 5-10 0-1 2-8 0-0	34-20 W 21-17 W 9-6 W 17-13 W 21-24 L*	12/18/06 12/7/08 11/14/10 10/16/11 12/8/13	10-3 8-4 5-3 0-5 8-4	8-5 1-10-1 2-6 3-2 8-4	34-16 W 35- 3 W 23-17 W 17-27 L 28-42 L
12/7/80 10/11/81 12/5/82 10/2/83 9/13/87 10/22/89	7-6 1-4 0-4 2-2 0-0 3-3	4-9 3-2 3-1 1-3 0-0 4-2	33-34 L 19-41 L 17-20 L 34-31 W 21-23 L 23-12 W	12/22/96 11/9/97 12/13/98 10/24/99 10/6/02 11/20/05	4	9-6 0-9 2-11 3-2 2-1 9-0	7-8 2-7 2-11 1-5 0-4 7-2	24-31 L 13-28 L 39-26 W 31-10 W 28-21 W 45-37 W	10/19/14 1/4/15 10/29/17 9/9/18 10/18/20	4-2 11-5 2-5 0-0 3-2	3-1-1 10-5-1 2-4 0-0 1-3-1	27-0 W 26-10 W 23-24 L 23-34 L 31-27 W

STADIUMS: Memorial 3-3 Hoosier/RCA 4-3 Lucas Oil 5-1 Riverfront/Cinergy 7-2 Paul Brown Stadium 1-3

	COLTS vs. CLEVELAND Points-Allowed: 656-700		Regular Season: Home: 299-342		Home: 7-9 Away: 357		Away: 8-6 Colts Longest Series Str		Playoffs: 2-2 reaks: Won 5, Lost (
DATE	RECORDS COLTS O	RESULTS	DATE		ORDS	RESULTS	DATE	RECOI COLTS		RESULTS
11/11/56 11/1/59 10/14/62 12/27/64 10/20/68 12/29/68 9/26/71 12/26/71 9/16/73 11/2/75 11/19/78 9/16/79	2-3 2-4 4-1 3-7 2-2 10-3 5-0 2-7 14-1 11- 1-0 9-4 0-0 0-0 2-4 0-4 5-6 0-7 2-6	31-38 L 36-14 W 0-27 L 20-30 L 34-0 W 13-14 L 20-3 W 14-24 L 21-7 W	9/16/79 11/9/80 10/25/81 11/27/83 11/2/86 12/6/87 1/9/88 9/19/88 12/10/89 *12/1/91 9/6/92 9/26/93	0-8 6-5 9-6 0-2	2-0 6-3 3-4 7-5 5-3 7-4 10-5 1-1 7-5-1 5-7 0-0 3-0	10-13 L 27-28 L 28-42 L 23-41 L 9-24 L 9-7 W 21-38 L 17-23 L 23-17 W 0-31 L 14-3 W 23-10 W	9/25/94 12/26/99 12/15/02 9/7/03 9/25/05 11/30/08 9/18/11 10/21/12 12/7/14 9/24/17 10/11/20	1-2 12-2 8-5 0-0 3-0 7-4 0-1 2-3 8-4 0-2 3-1	2-1 2-13 7-6 0-0 1-1 4-7 0-1 1-5 7-5 0-2 3-1	14-21 L 29-28 W 28-23 W 9-6 W 13-6 W 10-6 W 19-27 L 17-13 W 25-24 W 31-28 W 23-32 L

STADIUMS: Memorial 1-5 Hoosier/RCA 4-3 Lucas Oil 2-1 Municipal/Cleveland 5-7 Cleveland Browns Stadium 5-1 **BROWNS:** Cleveland 1953-95, 1999-present

COLTS vs	s. Dalla	S	Regular Sea	ason: 6-10	Home: 4-4	Away: 2	2-6	Playoffs:	1-0 (No	eutral Site)
Points-Allo	wed: 291-3	884	Home: 144-	160	Away: 147-224	Co	lts Longest	Series Strea	ıks: Wo	on 3, Lost 6
DATE	RECO	RDS	RESULTS	DATE	RECORDS	RESULTS	DATE	RECOR	RDS	RESULTS
	COLTS	0P			COLTS OP			COLTS	0P	
10/30/60	3-2	0-5	45-7 W	9/4/78	0-0 / 0-0	0-38 L	11/17/02	5-4	3-6	20-3 W
12/3/67	9-0-2	8-3	23-17 W	12/6/81	1-12 10-3	13-37 L	11/19/06	9-0	5-4	14-21 L
12/13/69	7-4-1	9-2-1	10-27 L	10/28/84	3-5 5-3 2-2 2-2	3-22 L	12/5/10	6-5	3-8	28-31 L*
1/17/71	13-2-1	12-4	16-13 W	10/10/93	2-2 2-2	3-27 L	1/18/14	10-4	10-4	7-42 L
10/15/72	1-3	3-1	0-21 L	9/15/96	2-0 1-1	25-24 W	12/16/18	7-6	8-5	23-0 W
9/26/76	2-0	2-0	27-30 L	10/31/99	4-2 4-2	34-24 W				

Orange Bowl 1-0 STADIUMS: Memorial 1-2 Hoosier/RCA 2-1 Lucas Oil 1-1 Cotton Bowl 1-1 Texas 1-4 AT&T 0-1



COLTS v Points-Allo			Regular Home: 4		Away: 224-300 Colts Longest			Playoffs: 3-0 t Series Streaks: Won 5, Lost 4			
DATE	RECO		RESULTS	DATE	RECOF		RESULTS	DATE	RECORDS	0.0	RESULTS
	COLTS	OP.			COLTS	0P			COLTS	0P	
11/10/74	1-7	3-4-1	6-17 I	10/3/93	2-1	2-1	13-35 L	9/26/10	1-1	1-1	27-13 W
11/27/77	9-1	9-1	13-27 I	1/6/02	5-10	8-7	29-10 W	10/20/13	4-2	6-0	39-33 W
10/22/78	2-5	5-2	7-6 W	11/24/02	6-4	7-3	23-20 W*	9/7/14	0-0	0-0	24-31 I
9/20/81	1-1	1-1	10-28 L	12/21/03	11-3	9-5	17-31 L	1/11/15	12-5	12-4	24-13 W
9/11/83	1-0	1-0	10-17 L	1/4/04	12-4	10-6	41-10 W	11/8/15	3-5	7-0	27-24 W
12/11/83	6-8	8-6	19-21 I	1/2/05	12-3	9-6	14-33 L	9/18/16	0-1	1-0	20-34 L
10/13/85	2-3	3-2	10-15 I	1/9/05	12-4	10-6	49-24 W	12/14/17	3-10	4-9	13-25 I
10/31/88	3-5	4-4	55-23 W	10/29/06	6-0 V	5-1	34-31 W	10/27/19	4-7	2-5	15-13 W
10/15/89	3-2	4-1	3-14 I	9/30/07	3-0	2-1	38-20 W	10,27,10			10 10 11
10/21/90	2-3	2-4	17-27 L	12/13/09	12-0	8-4	28-16 W				
10/21/00	20	2 7	17 L1 L	12/10/00	12.0	0 7	20 10 VV	l			

Sweeps: Broncos (1): 1983

STADIUMS: Memorial 1-2 Hoosier/RCA 5-3 Lucas Oil 4-1 Mile High 0-5 INVESCO Field/Sports Authority Field 4-3

COLTS vs Points-Allo			Regular Home: 5	Season: 11-428	22-19-2	Home: Away:		Away: 11-9- Colts Longes		aks: W	on 4, Lost 4
DATE	RECO COLTS	RDS OP	RESULTS	DATE	RI COL	CORDS	RESULT	S DATE	RECO COLTS	RDS OP	RESULTS
10/3/53 11/7/53 10/16/54 11/6/54 10/1/55 11/5/55 10/6/56	1-0 3-3 1-2 1-5 1-0 4-2 1-0	1-0 4-2 2-0 4-1 0-1 0-6 1-0	17-27 L 7-17 L 0-35 L 3-27 L 28-13 W 14-24 L 14-31 L	10/23/60 12/4/60 9/24/61 10/22/61 9/30/62 12/2/62 10/20/63	3-1 6-3 1-0 2-3 2-0 5-6 2-3	1-0 3-2 2-0 9-2	14-21	L 12/7/69 L 10/21/73 W 12/11/77 L 11/16/80 L 9/22/85	7-1 7-4 1-4 9-3 5-5 0-2 0-3	3-4-1 7-4 1-3-1 5-7 6-4 2-0 2-1	27-10 W 17-17 T 29-27 W 10-13 L 10-9 W 14-6 W 24-33 L
11/18/56 9/29/57 10/20/57 9/28/58 10/19/58 9/27/59 10/11/59 10/23/60	3-3 0-0 3-0 0-0 3-0 0-0 1-1 3-1	6-1 0-0 2-1 0-0 0-2-1 0-0 0-2 0-3	3-27 L 34-14 W 27-31 L 28-15 W 40-14 W 21-9 W 31-24 W 17-30 L	11/10/63 10/25/64 12/6/64 10/10/65 11/25/65 10/16/66 11/20/66 11/19/67	3-5 5-1 11-7 2-1 9-1 2-2 7-2 7-0-	4-1- 5-5-: 3-0 5-5 2-3 3-6-	34-0 \\ 14-31 \\ 31-7 \\ 24-24 \\ 45-14 \\ 1 \\ 14-20	W 10/29/00 L 11/25/04 W 12/14/08 T 12/2/12 W 9/11/16 L 11/1/20	1-10 5-2 7-3 9-4 7-4 0-0 4-2	5-6 5-2 4-6 0-13 4-7 0-0 3-3	10-32 L 30-18 W 41-9 W 31-21 W 35-33 W 35-39 L 41-21 W

 Sweeps:
 Colts (3): 1958,59,63
 Lions (5): 1953,54,56,60,62
 Splits (5): 1955,57,61,64,66

 STADIUMS:
 Memorial 8-8-1
 Hoosier/RCA 2-1
 Lucas Oil 1-1
 Briggs/Tiger 7-8-1
 Silverdome 1-1
 Ford Field 3-0

COLTS va			Regular Home: 6	Season: 04-484	23-20-1	Home: Away:	14-8-1 421-508	Away: 9-12 Colts Longes	t Series Stre		Playoffs: 0-1 Won 4, Lost 4
DATE	RECO		RESULTS	DATE		ECORDS	RESUL	TS DATE	RECO		RESULTS
	COLTS	OP			COL	TS 0	P		COLTS	0P	
10/18/53	2-1	0-3	14-37 L	11/6/60	4-2	4-	1 38-24	W 12/7/68	11-1	5-6-1	16-3 W
10/31/53	3-2	1-4	24-35 L	10/8/61	2-1	2-	1 7-45	L 11/9/69	4-3	5-2	14-6 W
10/24/54	1-3	1-3	6-7 L	11/5/61	3-4	6-	1 45-21	W 11/9/70	6-1	4-3	13-10 W
11/13/54	1-6	3-4	13-24 L	10/28/62	3-3	6-	6-17	L 9/22/74	0-1	0-1	13-20 L
10/8/55	2-0	2-0	24-20 W	11/18/62	5-4	9-1	13-17	L 12/19/82	0-6	4-2	20-20 T
10/29/55	3-2	3-2	14-10 W	9/29/63	1-1	1-	1 20-31	L 10/27/85	2-5	3-4	37-10 W
10/14/56	1-1	0-2	33-38 L	10/27/63	3-3	5-	1 20-34	L 11/13/88	5-5	2-8	20-13 W
10/28/56	1-3	2-2	28-21 W	9/20/64	0-1	1-1	0 21-20	W 11/24/91	1-10	2-9	10-14 L
10/13/57	2-0	1-1	45-17 W	10/18/64	4-1	3-:	24-21	W 11/16/97	0-10	8-2	41-38 W
10/27/57	3-1	1-3	21-24 L	9/26/65	1-0	1-1	17-20	L 11/19/00	7-3	4-6	24-26 L
10/12/58	2-0	0-1-1	24-17 W	12/12/65	9-2-	1 9-:	3 27-42	L 9/26/04	1-1	1-1	45-31 W
11/2/58	5-0	1-3-1	56-0 W	12/26/65	10-3	-1 10-3	3-1 10-13	L* 10/19/08	3-2	3-3	14-34 L
10/25/59	3-1	3-1	38-21 W	9/10/66	0-0	0-1	3-24	L 10/7/12	1-2	2-2	30-27 W
11/15/59	4-3	3-4	28-24 W	12/10/66	8-4	10-	2 10-14	L 11/6/16	3-5	4-3	31-26 W
10/9/60	2-0	1-1	21-35 L	11/5/67	5-0-	2 5-1	-1 13-10	W 11/22/20	6-3	7-2	34-31 W*

 10/9/60
 2-0
 1-1
 21-35 L
 11/15/67
 5-0-2
 5-1-1
 13-10 W
 11/22/20
 6-3
 7-2
 34-31 W

 Sweeps:
 Colts (4): 1955,58,59,64
 Packers (6): 1953,54,62,63,65,66
 Splits (4): 1956,57,60,61

 STADIUMS:
 Memorial 9-8-1
 Hoosier/RCA 3-0
 Lucas Oil 2-0
 Green Bay City Field 0-1
 Lambeau 4-7
 County 5-5

	COLTS vs. HOUSTON Points-Allowed: 1012-767		Regular Home: 5		Away: 490-436 C			Away: 13-6 Colts Longest Series Streaks:			
DATE	RECOI		RESULTS	DATE	RECOR		RESULTS	DATE	RECO		RESULTS
	COLTS	0P			COLTS	0P			COLTS	0P	
9/22/02	1-1	1-1	23-3 W	11/16/08	5-4	3-6	33-27 W	10/8/15	2-2	1-3	27-20 W
12/1/02	7-4	3-8	19-3 W	11/8/09	7-0	5-3	20-17 W	12/20/15	6-7	6-7	16-10 L
10/26/03	5-1	2-4	30-21 W	11/29/09	10-0	5-5	35-27 W	10/16/16	2-3	3-2	23-26 L*
12/28/03	11-4	5-10	20-17 W	9/12/10	0-0	0-0	24-34 L	12/11/16	6-6	6-6	17-22 L
11/14/04	5-3	4-4	49-14 W	11/1/10	4-2	4-2	30-17 W	11/5/17	2-6	3-4	20-14 W
12/12/04	9-3	5-7	23-14 W	9/11/11	0-0	0-0	7-34 L	12/31/17	3-12	4-11	22-13 W
10/23/05	6-0	0-5	38-20 W	12/22/11	1-13	10-4	19-16 W	9/30/18	1-2	0-3	34-37 *
11/13/05	8-0	1-7	31-17 W	12/16/12	9-4	11-2	17-29 L	12/9/18	6-6	9-3	24-21 W
9/17/06	1-0	0-1	43-24 W	12/30/12	10-5	12-3	28-16 W	1/5/19	10-6	11-5	21-7 W
12/24/06	11-3	4-10	24-27 L	11/3/13	5-2	2-5	27-24 W	10/20/19	3-2	4-2	30-23 W
9/23/07	2-0	2-0	30-24 W	12/15/13	8-5	2-11	25-3 W	11/21/19	6-4	6-4	17-20 L
12/23/07	12-2	7-7	38-15 W	10/9/14	3-2	3-2	33-28 W	12/6/20	7-4	4-7	26-20 W
10/5/08	1-2	0-3	31-27 W	12/14/14	9-4	7-6	17-10 W		9-4	4-9	27-20 W

 Sweeps:
 Colts (11): 2002-05,07-09,13-14,17,20
 Texans (1): 2016
 Splits (7): 2006,10-12,15,18,19

 STADIUMS:
 Hoosier/RCA 6-0
 Lucas 0il 10-3
 Reliant/NRG Stadium 14-6



COLTS vs Points-Allo				ular Seas 1e: 441-33	on: 25-15 Home: 1 33 Away: 4		Away: 10-10 Colts Longes	t Series Stre	aks: W	on 6, Lost 3
DATE	RECOI COLTS	RDS OP	RESULTS	DATE	RECORDS COLTS OF	RESULTS	DATE	RECOI COLTS	RDS OP	RESULTS
12/10/95 9/25/00 9/8/02 12/29/02 9/21/03 11/9/03 10/3/04 10/24/04 9/18/05 12/11/05 9/24/06 12/10/06 10/22/07	7-6 1-1 0-0 9-6 2-0 7-1 2-1 4-1 1-0 12-0 10-2 5-0 9-2	3-10 2-1 0-0 6-9 0-2 1-0 4-2 1-0 9-3 2-0 7-5 4-1 8-3	41-31 W 43-14 W 28-25 W 20-13 W 23-13 W 23-28 L 24-17 W 24-27 L 10-3 W 26-18 W 21-14 W 17-44 L 29-7 W 28-25 W	9/21/08 12/18/08 9/13/09 12/17/09 10/3/10 11/13/11 1/1/12 9/23/12 11/8/12 9/29/13 12/29/13 9/21/14 11/23/14	1-1 67 10-4 54 10-4 54 13-0 7 1-1 15 1-1	2 21-23 L 31-24 W 0 14-12 W 0 35-31 W 28-31 L 34-24 W 36 3-17 L 13-19 L 7 27-10 W 3 37-3 W 30-10 W 2 44-17 W	/ 10/4/15 / 12/13/15 10/2/16 / 1/1/17 10/22/17 12/3/17 11/11/18 / 12/2/18 / 12/2/18 / 12/2/19 / 12/29/19	0-2 6-4 1-6-6 1-2 6-5 2-8 3-5-5 6-5 7-9 10-5	0-2 1-9 1-2 4-8 0-3 3-12 3-3 3-4 3-5 3-8 4-5 0-0 1-14	44-17 W 23-3 W 16-13W** 16-51 L 27-30 L 24-20 W 0-27 L 10-30 L 29-26 W 0-6 L 33-13 W 20-38 L 20-27 L 28-14 W

 Sweeps:
 Colts (6): 2002,05,07,09,13-14
 Jaguars (2): 2011,17
 Splits (11): 2003,04,06,08,10,12,15,16,18,19,20

 STADIUMS:
 Hoosier/RCA 6-1
 Lucas 0il 9-4
 Jacksonville Municipal/Alltel/EverBank/TIAA Bank 10-9
 Wembley Stadium 0-1

COLTS vs. KANSAS CITY
Points-Allowed: 558-539
Regular Season: 13-9 Home: 5-5
Home: 249-243
Away: 309-296
Colts Longest Series Streaks: Won 5, Lost 2

DATE	RECOI		RESULTS	DATE	RECO		RESULTS	DATE	RECO		RESULTS
	COLTS	0P			COLTS	0P			COLTS	0P	
9/28/70	1-0	0-1	24-44 L	1/7/96	10-7	13-3	10-7 W	11/18/07	7-2	4-5	13-10 W
12/10/72	5-7	6-6	10-24 L	12/15/96	8-6	9-5	24-19 W	10/10/10	2-2	3-0	19-9 W
11/30/75	6-4	5-5	28-14 W	11/7/99	5-2	5-2	25-17 W	10/9/11	0-4	1-3	24-28 L
10/16/77	4-0	0-4	17-6 W	9/3/00	0-0	0-0	27-14 W	12/23/12	9-5	2-12	20-13 W
9/2/79	0-0	0-0	0-14 L	10/25/01	2-3	1-5	35-28 W	12/22/13	9-5	11-3	23-7 W
12/9/79	4-10	6-8	7-10 L	1/11/04	13-4	13-3	38-31 W	1/4/14	11-5	11-5	45-44 W
11/2/80	4-4	4-4	31-24 W	10/31/04	4-2	2-4	35-45 L	10/30/16	3-4	4-2	14-30 L
12/21/80	7-8	7-8	28-38 L	1/6/07	12-4	9-7	23-8 W	1/12/19	11-6	12-4	31-13 L
11/24/85	3-8	3-8	7-20 L	11/18/07	7-2	4-5	13-10 W	10/6/19	2-2	4-0	19-13 W
10/7/90	1-3	3-1	23-19 W	10/10/10	2-2	3-0	19-9 W	.,.,			

 Sweeps:
 Chiefs (1): 1979
 Splits (1): 1980

 STADIUMS:
 Memorial 1-3
 Hoosier/RCA 4-0
 Lucas Oil 2-2
 Arrowhead 10-5

COLTS vs Points-Allov				r Season: 8- 228-242	-9 Home: 2-5 Away: 254		vay: 6-4 Its Longest	Series Strea		ayoffs: 1-1 on 4, Lost 4
DATE	RECO COLTS	RDS OP	RESULTS	DATE	RECORDS COLTS OP	RESULTS	DATE	RECO COLTS	RDS OP	RESULTS
1/3/71 11/28/71 10/28/73 9/28/75 12/24/77 11/25/84 12/21/86	12-2-1 7-3 2-4 1-0 10-4 4-8 2-13	9-4-2 7-1-2 3-2-1 1-0 11-3 8-4	27-17 W 37-14 W 21-34 L 20-31 L 31-37 L* 7-21 L 30-24 W	9/15/91 10/22/95 9/10/00 10/14/01 10/10/04 12/16/07 12/26/10	0-2 1-1 4-2 5-2 1-0 1-0 2-1 3-1 3-1 2-2 11-2 4-9 8-6 7-7	0-16 L 17-30 L 31-38 L 18-23 L 35-14 W 21-14 W 31-26 W	9/8/13 12/24/16 10/28/18 9/29/19 12/13/20	0-0 7-7 2-5 2-1 8-4	0-0 11-3 1-5 1-2 7-5	21-17 W 25-33 L 42-28 W 24-31 L 44-27 W

STADIUMS: Memorial 1-3 Hoosier/RCA 1-2 Lucas Oil 1-1 Oakland/Alameda County/McAfee Coliseum 4-2 LA Memorial Coliseum 1-2 Allegiant Stadium 1-0 RAIDERS: Los Angeles 1982-94 Oakland 1995-2019 Las Vegas 2020

COLTS vs Points-Allo			S CHARGI Home: 25		Regular Seas Awa		Home: 4-11 Colts Longest		Away: 6-6 Pl Series Streaks: Wo		
DATE	RECO COLTS	RDS OP	RESULTS	DATE	RECO COLTS	RDS OP	RESULTS	DATE	RECO! COLTS	RDS OP	RESULTS
9/20/70	0-0	0-0	16-14 W	11/26/89	5-6	4-7	10-6 W	12/26/04	11-3	11-3	34-31W*
10/8/72	1-2	1-1-1	20-23 L	10/18/92	3-2	1-4	14-34 L	12/18/05	13-0	8-5	17-26 L
11/7/76	7-1	4-4	37-21 W	11/1/92	4-3	3-4	0-26 L	11/11/07	7-1	4-4	21-23 L
10/18/81	1-5	4-2	14-43 L	11/29/93	3-7	4-6	0-31 L	1/13/08	13-3	12-5	24-28 L
12/26/82	0-6-1	5-2	26-44 L	12/17/95	8-6	7-7	24-27 L	11/23/08	6-4	4-6	23-20 W
11/4/84	3-6	4-5	10-38 L	12/31/95	9-7	9-7	35-20 W	1/3/09	12-4	8-8	17-23 L*
11/30/86	0-12	2-10	3-17 L	11/3/96	5-3	4-4	19-26 L	11/28/10	6-4	5-5	14-36 L
11/8/87	4-3	6-1	13-16 L	10/26/97	0-7	3-4	19-35 L	10/14/13	4-1	2-3	9-19 L
12/20/87	7-6	8- 5	20-7 W	10/4/98	0-4	2-2	17-12 W	9/25/16	0-2	1-1	26-22 W
10/23/88	2-5	2-5	16-0 W	9/26/99	1-1	1-0	27-19 W	9/8/19	0-0	0-0	24-30 L*

Sweeps: Chargers (1): 1992 Splits (1): 1987 STADIUMS: Memorial 0-2 Hoosier/RCA 3-9 Lucas Oil 1-1 Jack Mur

STADIUMS: Memorial 0-2 Hoosier/RCA 3-9 Lucas 0il 1-1 Jack Murphy/Qualcomm 7-6 Dignity Health Sports Park 0-1 RAMS: Los Angeles 1960, 2017-present, San Diego 1961-2016



	COLTS vs. LOS ANGELES RAMS Points-Allowed: 945-996 Hom DATE RECORDS RESULTS				lar Season:			Home: 14-6-2 Colts Longest		ay: 9-13 eaks: W	on 6, Lost 3
DATE	RECO COLTS	RDS OP	RESULTS	DATE	RECO COLTS	RDS OP	RESULTS	S DATE	RECO	ORDS OP	RESULTS
11/22/53 12/5/53 9/26/54 12/4/54 11/20/55 12/4/55 11/25/56 12/9/56 12/1/5/7 12/15/57 11/23/58 12/6/58	3-5 3-7 0-0 2-8 4-4 5-4-1 3-4 4-5 6-3 7-4 7-1 9-1	5-2-1 6-3-1 0-0 5-4-1 5-3 6-3-1 2-6 2-8 4-5 5-6 5-3 6-4	13-21 L 2-45 L 0-48 L 22-21 W 17-17 T 14-20 L 56-21 W 7-31 L 31-14 W 21-37 L 34-7 W 28-30 L	12/11/60 9/17/61 12/9/61 9/16/62 11/11/62 11/24/63 12/15/63 10/4/64 11/22/64 10/24/65 12/18/65 10/30/66	6-4 0-0 7-5 0-0 4-4 5-5 7-6 2-1 9-1 4-1 9-3-1	3-6-1 0-0 3-9 0-0 1-7 3-7 5-8 2-0-1 5-4-1 1-4 4-9 4-3	3-10 L 27-24 V 17-34 L 30-27 V 14-2 V 16-17 L 19-16 V 35-20 V 24-7 V 20-17 V 17-3 V	V 12/15/68 9/21/69 V 12/21/69 V 11/8/71 10/5/75 V 9/21/86 V 9/17/89 V 10/1/95 V 10/17/05 V 10/17/05 V 10/25/09	5-1 12-1 0-0 7-5-1 5-2 1-1 0-2 0-1 1-2 5-9 5-0 5-0	6-0 10-2-1 0-0 11-2 4-2-1 1-1 2-0 1-0 4-0 12-2 2-3 0-6	27-10 W 28-24 W 20-27 L 13-7 W 24-17 W 13-24 L 7-24 L 17-31 L 21-18 W 17-42 L 45-28 W 42-6 W
11/29/59 12/12/59 10/16/60	6-3 8-3 2-1	2-7 2-9 0-3	35-21 W 45-26 W 31-17 W	11/27/66 10/15/67 12/17/67	7-3 4-0 11-0-2	6-5 3-1 10-1-2	7-23 L 24-24 T 10-34 L	9/10/17	6-2 0-0	3-6 0-0	8-38 L 9-46 L

Sweeps: Colts (5): 1959,62,64,65,68	Rams (1): 1953	Splits (9): 1954,56-58,60,61,63,66,69		
STADIUMS: Memorial 12-4-2	Hoosier/RCA 2-1	Lucas Oil 0-1	LA Memorial Coliseum 8-11	Anaheim 0-1
Dome at America's Center/Edward Jones 1-1	Los Angeles 1953-94, 2016-present, St. Louis 1995-2015			
RAMS: Los Angeles 1953-94, 2016-present, St. Louis 1995-2015				

COLTS vs. MIAMI Playoffs: 0-2 Regular Season: 27-46 Home: 15-23 Away: 12-23 Points-Allowed: 1287-1679 Home: 697-768 Away: 590-911 Colts Longest Series Streaks: Won 5, Lost 14 DATE RECORDS RESULTS | DATE RECORDS RESULTS DATE RECORDS RESULTS 0P **OP** 1-0 COLTS COLTS COLTS ÕΡ 35-0 W 10-6 W 27-24 W* 36-28 W 10-6 W 5-1 7-1-1 7-2 9-3 0-1 0-7-1 4-3 6-5 1-2 12/18/9/ 9-5 4-0 11/1/70 4-2 9/19/82 20-24 6-8 11/22/70 11/21/71 12/11/71 17-34 L 14-17 I 7-34 7-21 5-4 1/2/83 10/23/83 L 10/8/95 7-1-1 9-2-1 11/26/95 9/23/96 6-5 3-0 11/20/83 0-37 **0-21 L** 0-23 L 0-16 L 0-44 L 1/2/72 11-4 11-3-1 9/23/84 3-0 7-44 17-35 11/10/96 5-4 0-0 4-5 0-0 13-37 10-16 10/29/72 6-0 13-0 7-1 8/31/97 12/9/84 4-10 5-8 2-6 9/15/85 0-1 13-30 20-34 12/14/97 9/6/98 2-12 0-0 9-5 0-0 41-0 15-24 W 0-1 11/11/73 12/9/73 10/27/74 11/17/85 6-4 14-27 31-34 37-34 2-10 1-5 11-1 4-2 9-3 7-2 16-3 W 7-17 L 0-1 0-7 0-1 2-5 10-30 13-17 11/8/98 10/10/99 5-3 2-0 9/14/86 L 2-1 9-2 7-4 10/26/86 12/8/74 11/23/75 2-10 5-4 9/20/87 11/15/87 0-1 10-23 L 40-21 W 12/5/99 11/26/00 8-3 8-3 Ŵ 33-17 W 4-4 14-17 12/14/75 10/10/76 11/22/76 10/9/77 12/5/77 9/10/78 9-3 2-2 5-5 3-0 10-7W* 28-14 W 17-16 W 45-28 W 9/25/88 12/4/88 11/5/89 12/17/89 0-3 7-6 4-4 7-7 15-13 W 31-28 W 13-19 L 42-13 W 8-4 3-1 1-2 5-8 W L* 12/17/00 8-6 10-4 20-13 12/30/00 10-6 11-5 17-23 8-2 3-0 4-3 4-7 4-4 5-2 8-3 24-27 6-41 8-6 12/10/01 9-2 0-1 3-5 6-17 L 0-42 L 8-26 L 2-4 7-8 0-1 7-27 17-23 6-17 9/15/02 11/2/03 12/31/06 13-21 23-17 27-22 27-23 23-20 20-24 18-12 10/28/90 12/30/90 1-0 4-2 6-9 8-3 5-1 1-0 6-1 11-4 Ŵ 10/29/78 5-3 9/8/91 0-1 Ŵ 11/11/79 11/25/79 10/5/80 12/14/80 4-6 4-8 2-2 7-7 6-4 7-5 3-1 7-7 0-19 L 24-28 L 30-17 W 11/3/91 10/25/92 11/8/92 9/5/93 0-8 3-3 4-4 3-5 6-0 6-2 6-10 31-20 0-28 20-24 1-0 4-3 W 9/21/09 0-1 4-3 Ŵ 11/4/12 14-24 L Ó-Ó Ŏ-Ō 12/27/15 5-9 Ŵ 6-8 9/27/81 3-0 28-31 10-27 10/24/93 2-3 4-1 27-41 21-22 5-5 5-3 5-5 1-7 27-24 12-16 Ŵ 11/1/81 11/6/94 4-5 6-2 11/10/19

 Sweeps:
 Colts (4): 1975,76,88,95
 Dolphins (15): 1972,74,78,79,81-86,90,91,93,98,01

 Splits (13):
 1970,71,73,77,80,87,89,92,94,96,97,99,00

 STADIUMS:
 Memorial 6-8
 Hoosier/RCA 7-13
 Lucas Oil 2-2
 Orange Bowl 3-15
 Joe Robbie/Pro Player/LandShark/Sun Life 9-10

	COLTS vs. MINNESOTA Points-Allowed: 671-513 DATE RECORDS		Home: 347-199		17-7-1	-7-1 Home: 11-0 Away: 324-314		Away: 6-7-1 4 Colts Longest Se		Pla Series Streaks: Wo	
DATE	RECOLTS	ORDS OP	RESULTS	DATE	C	RECORDS DLTS OP	RESULTS	DATE	RECO COLTS	RDS OP	RESULTS
10/1/61 11/12/61 9/23/62 12/16/62 11/17/63 12/8/63 9/13/64 11/15/64 9/19/65	1-1 4-4 1-0 6-7 4-5 6-6 0-0 8-1 0-0	1-1 1-7 0-1 2-10-1 3-6 4-7-1 0-0 5-4 0-0	34-33 W 20-28 L 34-7 W 42-17 W 37-34 W 41-10 W 24-34 L 17-14 W 35-16 W	11/14/65 9/18/66 10/23/66 10/22/67 11/24/68 12/22/68 9/28/69 10/25/71 12/12/82	1	7-1 5-3 0-1 0-0-1 3-2 1-3-1 4-1 1-4 9-1 6-4 13-1 0-1 4-1 4-1 0-5 2-3	41-21 W 38-23 W 20-17 W 20-20 T 21-9 W 24-14 W 14-52 L 3-10 L 10-13 L	11/20/88 12/21/97 12/24/00 11/8/04 9/14/08 9/16/12 12/18/16 9/20/20	6-5 3-12 9-6 4-3 0-1 0-1 6-7 0-1	7-4 8-7 11-4 5-2 0-1 1-0 7-6 0-1	3-12 L 28-39 L 31-10 W 31-28 W 18-15 W 23-20 W 34-6 W 28-11 W

 Sweeps:
 Colts (4): 1962,63,65,66
 Splits (2): 1961,64

 STADIUMS:
 Memorial 8-0
 Hoosier/RCA 2-0
 Lucas Oil 2-0
 Metropolitan 4-4-1
 HHH Metrodome 1-3
 U.S. Bank Stadium 1-0



	s. NEW EN wed: 1537-20			ar Season: : 819-928		Home: 1 Away: 7		Away: 12-26 Colts Longest	Series Stre		nyoffs: 1-4 on 3, Lost 7
DATE	RECORD		RESULTS	DATE		ORDS	RESULTS	S DATE	RECO		RESULTS
10/4/70 10/25/70 10/25/70 10/3/71 12/19/71 11/6/72 11/26/72 10/7/73 10/6/74 11/24/74 10/19/75 12/21/75 11/14/76 11/14/76 11/14/76 11/28/79 10/28/79 11/28/79 10/19/80 11/28/89 9/6/81 12/20/81 9/12/82 9/4/83	0-0 8-1 5-0 9-4 0-2 5-7 2-6 4-7 4-2 6-5 0-0	OP 1-1-4 1-5-8 5-8 0-8 3-9 1-1-9 1-1-4 1-1-8 5-8 5-8 0-1-9 1-1-9	14-6 W 27-3 W 27-3 W 17-21 L 24-17 W 16-24 L 18-13 W 16-24 L 18-13 W 14-21 W 27-13 W 14-21 L 30-24 W 34-27 W 14-21 L 29-28 W 23-21 W 23-21 W 23-21 W 29-23 W* 12-7 W	11/18/84 12/16/84 12/16/84 12/185 9/7/86 10/25/87 11/9/86 10/25/87 11/22/87 10/2/88 10/29/89 12/3/89 9/16/90 11/11/90 9/16/90 11/11/90 9/16/90 11/11/90 11/27/84 12/6/92 10/31/93 11/27/94 12/26/93 11/23/95 11/23/95 11/24/96	COLTS 4-11 3-6 4-11 3-9 0-9 2-3-4 1-3-6 0-1 2-6 0-1 4-5 2-4 4-6 6-5 5-5 6-1 6-6 6-6 6-6 6-6 6-6 6-6 6-6 6-6 6-6	\$ OP 7-8-7 6-3 8-7 6-3 4-5 3-17-5 2-5 4-9 2-10 1-6 7-6 6-9 3-11 5-6 7-1 1-1 5-6 7-1 1-1 5-6 7-1 1-1 1-1 1-1 1-1 1-1 1-1 1	17-50 L 10-16 L 15-34 S 31-38 L 30-16 W 0-24 L 17-21 L 24-21 M 20-23 M 16-22 L 14-16 L 17-23 L 14-16 L 17-23 L 18-10 W 9-6 W 9-6 W 9-6 W 9-6 W 13-28 L 10-7 W 9-77 L 13-28 L 10-7 W 9-77 L 13-78 L 10-7 W 9-77 L 13-77 L	9/13/98 11/1/98 9/19/99 12/12/99 10/8/00 V 10/22/00 9/30/01 10/21/01 10/21/01 11/30/03 * 1/18/04 9/9/04 11/5/06 * 1/2/07 * 11/4/07 V 11/2/08 V 11/15/06 * 1/2/07 11/15/06 * 1/2/07 * 11/14/07 V 11/2/08 V 11/15/06 * 1/2/07 * 11/14/07 V 11/2/08 V 11/15/06 * 1/2/07 * 11/14/07 V 11/2/08 V 11/16/14 V 11/16/14 V 11/16/14 V 11/16/14	COLTS 1-11 1-6 1-0-1 1-0-2 3-1 4-2 2-2 9-2 14-4 0-0 13-4 7-0 7-0 14-4 7-0 6-3 12-5 6-3 13-5 13-5	OP 7-5-1 4-3-0 7-5-5 1-4-5 2-2-3 9-2 9-2 4-6-1 14-0 5-2-2 8-3 12-4 7-2 4-2 4-2	17-20 L 6-29 L 16-21 L 28-31 L 20-15 W 16-24 L 30-23 W 13-44 L 17-38 L 34-38 L 34-38 L 24-27 L 40-21 W 27-20 W 38-34 W 20-24 S 18-15 W 35-34 W 20-24 S 28-31 L 24-31 L 24-59 L 22-43 L 20-42 L 27-34 L 27-34 L 27-34 L 27-34 L 27-34 L 27-34 L
_											

 Sweeps:
 Colts (5): 1970,72,81,83,95
 Patriots (12): 1974,80,84-86,89,91,94,96,97,98,01

 Splits (14):
 1971,73,75-79,87,88,90,92,93,99,00
 Patriots (12): 1974,80,84-86,89,91,94,96,97,98,01

 STADIUMS:
 Memorial 8-6
 Hoosier/RCA 7-14
 Lucas Oil 2-2
 Harvard 1-0
 Schaefer/Sullivan/Foxboro 9-21
 Gillette 2-9

COLTS vs Points-Allo				ular Season: ne: 133-93	5-8	Home: Away:			way: 2-5 olts Longest	Play Series Stre		eutral): 0-1 on 3, Lost 5
DATE	RECO! COLTS	RDS OP	RESULTS	DATE	COL	ECORDS		RESULTS	DATE	RECOI COLTS	RDS OP	RESULTS
12/10/67 10/19/69 9/30/73 10/12/86 12/24/89	10-0-2 2-2 0-2 0-5 8-7	2-10 0-4 0-2 1-4 8-7	30-10 W 30-10 W 14-10 W 14-17 L 6-41 L	11/12/95 9/27/98 11/18/01 9/28/03 9/6/07	5- 0- 4- 3- 0-	3 3 4 0 1	-6 -0 -4 -2	14-17 L 13-19 L* 20-34 L 55-21 W 41-10 W	2/7/10 10/23/11 10/25/15 12/16/19	16-2 0-6 3-3 6-7	15-3 4-2 2-4 10-3	17-31 L 7-62 L 21-27 L 7-34 L

STADIUMS: Memorial 2-0 Hoosier/RCA 1-2 Lucas Oil 0-1 Tulane 1-0 Louisiana/Mercedes-Benz Superdome 1-5 Sun Life 0-1

	COLTS vs. NEW YORK GIANT Points-Allowed: 438-332 DATE RECORDS RESUL				ason: 10-6 -176			way: 7-3 olts Longest	Series Stre		ayoffs: 2-0 /on 4, Lost 2
DATE	RECO	RDS	RESULTS	DATE	RECO	ORDS	RESULTS	DATE	RECO	RDS	RESULTS
	COLTS	0P			COLTS	OP.			COLTS	0P	
10/2/54	0-1	1-0	20-14 W	11/2/68	6-1	5-2	26-0 W	11/14/99	6-2	5-3	27-19 W
11/13/55	4-3	2-5	7-17 L	10/17/71	3-1	2-2	31-7 W	12/22/02	9-5	8-6	27-44 L
11/9/58	6-0	4-2	21-24 L	12/7/75	7-4	3-8	21-0 W	9/10/06	0-0	0-0	26-21 W
12/28/58	9-3	10-3	23-17 W*	12/16/79	4-11	6-9	31-7 W	9/19/10	0-1	1-0	38-14 W
12/27/59	9-3	10-2	31-16 W	11/5/90	2-5	7-0	7-24 L	11/3/14	5-3	3-4	40-24 W
9/15/63	0-0	0-0	28-37 L	12/12/93	4-8	9-3	6-20 L	12/23/18	8-6	5-9	28-27 W

STADIUMS: Memorial 2-1 Hoosier/RCA 0-2 Lucas Oil 2-0 Polo Grounds 0-1 Yankee 3-1 Shea 1-0 Giants 3-1 MetLife 1-0



COLTS v				ular Season ie: 808-750	: 42-29	Home:		vay: 22-14	Spring Stra		ayoffs: 1-3 on 6, Lost 4
DATE	RECO		RESULTS	DATE		ORDS	RESULTS	its Lungest ⊢ DATE	RECO		RESULTS
DAIL	COLTS	OP	IILOULIO	DAIL	COLTS	OP	ILJULIJ	DAIL	COLTS	OP	ILJULIJ
1/12/69	15-1	12-3	7-16 L	11/21/82	0-2	1-1	0-37 L	9/10/95	0-1	0-1	27-24 W*
10/18/70	3-1	1-3	29-22 W	11/6/83	5-4	4-5	17-14 W	10/29/95	4-3	2-6	17-10 W
12/19/70	10-2-1	4-9	35-20 W	12/4/83	6-7	6-7	6-10 L	9/8/96	1-0	0-1	21-7 W
9/19/71	0-0	0-0	22-0 W	9/2/84	0-0	0-0	14-23 I	11/17/96	5-5	1-9	34-29 W
11/14/71	6-2	3-5	14-13 W	11/11/84	3-7	6-4	9-5 W	10/5/97	0-4	3-2	12-16 L
9/24/72	0-1	1-0	34-44 L	9/29/85	1-2	2-1	20-25 L	12/7/97	1-12	8-5	22-14 W
10/22/72	1-4	3-2	20-24 L	11/3/85	3-5	6-2	17-35 L	9/20/98	0-2	0-2	6-44 L
9/23/73	0-1	0-1	10-34 L	9/28/86	0-3	2-1	7-26 L	11/15/98	1-8	6-3	24-23 W
12/2/73	2-9	3-8	17-20 L	11/16/86	0-10	9-1	16-31 L	10/17/99	2-2	1-3	16-13 W
10/20/74	0-5	1-4	35-20 W	10/11/87	1-2	2-1	6-0 W	11/28/99	8-2	4-6	13-6 W
12/15/74	2-11	6-7	38-45 L	11/1/87	3-3	3-3	19-14 W	11/12/00	6-3	6-3	23-15 W
10/26/75	1-4	2-3	45-28 W	11/6/88	4-5	5-3-1		12/3/00	7-5	8-4	17-27 L
11/16/75	4-4	2-6	52-19 W	12/10/88	8-6	6-7-1	16-34 L	9/9/01	0-0	0-0	45-24 W
10/24/76	5-1	1-5	20-0 W	10/1/89	1-2	1-2	17-10 W	12/23/01	5-8	8-5	28-29 L
11/28/76	9-2	3-8	33-16 W	11/19/89	4-6	2-8	27-10 W	1/4/03	10-6	9-7	0-41 L
9/25/77	1-0	0-1	20-12 W	11/18/90	3-6	4-6	17-14 W	11/16/03	7-2	3-6	38-31 W
11/20/77	8-1	2-7	33-12 W	12/16/90	5-8	4-9	29-21 W	10/1/06	3-0	2-1	31-28 W
10/15/78	2-4	3-3	10-33 L	10/20/91	0-7	3-4	6-17 L	12/27/09	14-0	7-7	15-29 L
12/3/78	5-8	7-6	16-24 L	11/10/91	0-9	5-4	28-27 W	1/24/10	15-2	11-7	30-17 W
10/7/79	0-5	2-3	10-8 W	10/11/92	2-2	1-4	6-3 W*	1/8/11	10-6	11-5	16-17 L
12/2/79	4-9	5-8	17-30 L	12/13/92	6-7	4-9	10-6 W	10/14/12	2-2	2-3	9-35 L
9/7/80	0-0	0-0	17-14 W	11/14/93	3-5	4-4	17-31 L	9/21/15	0-1	1-0	7-20 L
9/28/80	1-2	0-3	35-21 W	12/5/93	3-8	7-4	9-6 W	12/5/16	5-6	3-8	41-10 W
11/8/81	1-8	4-4-1	14-41 L	10/9/94	2-3	2-3	6-16 L	10/14/18	1-4	2-3	34-42 L
11/29/81	1-11	7-4-1	0-25 L	10/30/94	3-5	4-3	28-25 W	9/27/20	1-1	0-2	36-7 W

 Sweeps:
 Colts (13): 1970,71,75-77,80,87,89,90,92,95,96,99
 Jets (6): 1972,73,78,81,85,86

 Splits (12):
 1974,79,83,84,88,91,93,94,97,98,00,01

 STADIUMS:
 Memorial 7-6
 Hoosier/RCA 12-7
 Lucas Oil 2-3
 Shea 8-6
 Giants 13-7
 MetLife 1-2
 Orange Bowl 0-1

COLTS vs Points-Allo				ar Season: 220-152	10-9 Home: 5- Away: 24		way: 5-6 olts Longes	Series Stre	aks: W	on 4, Lost 3
DATE	RECO		RESULTS	DATE	RECORDS	RESULTS	DATE	RECO		RESULTS
	COLTS	OP.			COLTS OP			COLTS	0P	
11/15/53	3-4	4-2-1	14-45 L	11/15/81	1-9 8-2	13-38 L	11/10/02	4-4	6-2	35-13 W
11/21/65	8-1	3-6	34-24 W	10/30/83	4-4 4-4	22-21 W	11/26/06	9-1	5-5	45-21 W
9/24/67	1-0	1-0	38-6 W	10/14/84	2-4 2-4	7-16 L	11/7/10	5-2	4-3	24-26 L
10/13/69	1-2	1-2	24-20 W	9/30/90	0-3 1-2	24-23 W	9/15/14	0-1	1-0	27-30 L
12/6/70	8-2-1	2-8-1	29-10 W	12/19/93	4-9 5-8	10-20 L	9/23/18	1-1	1-1	16-20 L
9/29/74	0-2	1-1	10-30 L	12/5/96	7-6 8-5	37-10 W	1			
10/1/78	1-3	2-2	14-17 L	11/21/99	7-2 3-7	44-17 W				

STADIUMS: Memorial 3-1 Hoosier/RCA 2-1 Lucas Oil 0-1 Connie Mack 0-1 Franklin Field 1-0 Veterans 4-3 Lincoln Financial 0-2

COLTS vs. Points-Allow	PITTSBUR red: 530-809	GH Regular S Home: 23		lome: 4-7 Away: 300-528	Away: 2-13 Colts Longest	Series Streaks	Playoffs: 0-5 :: Won 2, Lost 7
DATE	RECORDS OP	RESULTS [DATE REC	ORDS RE	SULTS DATE	RECORE COLTS	OP RESULTS
11/3/57 9/29/68 10/31/71 9/15/74 12/21/75 12/19/76 10/30/77 12/9/78 9/23/79 9/11/80 11/13/83	3-2 3-2 2-0 0-2 4-2 3-3 0-0 0-0 10-4 12-1 11-3 10-4 5-1 4-2 5-9 12-2 0-3 3-0 1-0 6-4 8-2	41-7 W 9/ 34-21 W 10 0-30 L 10 10-28 L 11 14-40 L 9/ 31-21 W 1/ 13-35 L 12 13-17 L 10 17-20 L 10	/21/84 2-5 8/85 0-0 1/8/87 2-2 /6/91 0-5 /22/92 4-6 11-1 /29/96 1-1 /12/97 0-5 /21/02 4-1 /28/05 10-0	4-3 0-0 2-2 2-2 7-3 1-1 12-5 10-6 3-2 2-3	17-16 W	4-1 10-0 14-2 4-4 0-2 5-2 6-5 5-5 5-5 5-6	2-3 10-28 L 7-3 26-7 W 12-5 18-21 L 6-2 24-20 W 1-1 20-23 L 4-3 34-51 L 5-5 7-28 L 6-2 17-20 L 6-2 17-20 L 11-3 24-28 L
STADIUMS:	: Memorial 2-4	Hoosier/RCA	2-2 Lucas Oil ()-3 Pitt 1-	0 Three River	s 0-11 F	leinz 1-5

STADIUMS: Memorial 1-1



COLTS vi Points-Allo			ISCO Regu Hom	lar Season e: 559-428	: 26-18 H A	ome: 15 way: 48		ay: 11-11 s Longest S	Series Strea	ks: Wo	n 13, Lost 5
DATE	RECO		RESULTS	DATE	RECO		RESULTS	DATE	RECO		RESULTS
	COLTS	0P			COLTS	0P			COLTS	0P	
11/29/53	3-6	6-3	21-38 L	12/18/60	6-5	6-5	10-34 L	9/15/68	0-0	0-0	27-10 W
12/13/53	3-8	8-3	14-45 L	12/3/61	6-5	6-4-1	20-17 W	10/13/68	4-0	2-2	42-14 W
11/28/54	1-8	5-3-1	17-13 W	12/16/61	7-6	7-5-1	27-24 W	10/26/69	3-2	0-4-1	21-24 L
12/11/54	3-8	6-4-1	7-10 L	10/7/62	2-1	1-2	13-21 L	11/16/69	5-3	1-6-1	17-20 L
11/27/55	4-4-1	3-6	26-14 W	11/4/62	3-4	3-4	22-3 W	11/12/72	2-6	3-4-1	21-24 L
12/11/55	5-5-1	3-8	24-35 L	9/22/63	0-1	0-1	20-14 W	10/5/86	0-4	3-1	14-35 L
12/2/56	4-4	2-6-1	17-20 L	10/13/63	1-3	0-4	20-3 W	9/10/89	0-0	0-0	24-30 L
12/16/56	4-6	4-6-1	17-30 L	11/1/64	6-1	2-5	37-7 W	10/15/95	3-2	4-1	18-17 W
11/24/57	5-3	5-3	27-21 W	11/29/64	10-1	3-8	14-3 W	10/18/98	1-5	4-1	31-34 L
12/8/57	7-3	6-4	13-17 L	10/3/65	1-1	2-0	27-24 W	11/25/01	4-5	7-2	21-40 L
11/30/58	8-1	4-5	35-27 W	10/31/65	5-1	3-3	34-28 W	10/9/05	4-0	1-3	28-3 W
12/14/58	9-2	5-6	12-21 L	9/25/66	1-1	0-0-1	36-14 W	11/1/09	6-0	3-3	18-14 W
11/22/59	5-3	6-2	45-14 W	12/18/66	8-5	6-5-2	30-14 W	9/22/13	1-1	1-1	27-7 W
12/5/59	7-3	7-3	34-14 W	10/1/67	2-0	2-0	41-7 W	10/8/17	2-3	0-5	26-23 W*
11/27/60	6-2	4-4	22-30 L	11/26/67	8-0-2	5-5	26-9 W				

 Sweeps:
 Colts (8): 1959,61,63-68
 49ers (4): 1953,56,60,69
 Splits (5): 1954,55,57,58,62

 STADIUMS:
 Memorial 12-5
 Hoosier/RCA 1-2
 Lucas 0il 2-0
 Kezar 9-8
 Candlestick/3COM/Monster Park 2-3

COLTS vs. SEATTLE Points-Allowed: 259-294 PAGE PECARDS Regular Season: 7-5 Home: 88-91						Away: 171-203 Colts			ay: 4-4 ts Longest Series Streaks: Won 2, Lost 2			
DATE	RECOF		RESULTS	DATE	RECORD	-	RESULTS	DATE	RECOI		RESULTS	
	COLTS	0P			COLTS	0P			COLTS	0P		
9/18/77	0-0	0-0	29-14 W	10/2/94	1-3	3-1	17-15 W	12/24/05	13-1	12-2	13-28 L	
11/27/78	4-6	5-5	17-14 W	9/14/97	0-2	0-2	3-31 L	10/4/09	3-0	1-2	34-17 W	
9/29/91	0-4	1-3	3-31 L	12/20/98	3-11	7-7	23-27 L	10/6/13	3-1	4-0	34-28 W	
12/4/94	5-7	5-7	31-19 W	10/15/00	3-2	2-4	37-24 W	10/1/17	1-2	1-2	18-46 L	

 Sweeps:
 Colts (1): 1994

 STADIUMS:
 Hoosier/RCA 2-1
 Lucas Oil 2-0
 Kingdome 3-2
 Husky Stadium 1-0
 Qwest/CenturyLink Field 0-2

Points-Allowed: 371-315			Home: 213-140				vay: 3-4 olts Longest Series Streaks		s: Won 3, Lost 2	
DATE	RECOI COLTS	RDS OP	RESULTS	DATE	RECORDS COLTS OP	RESULTS	DATE	RECOR COLTS	RDS OP	RESULTS
10/3/76 9/9/79 12/15/85 12/27/87 10/16/88	2-1 0-1 3-11 8-6 1-5	0-3 1-0 2-12 4-10 2-4	42-17 W 26-29 L* 31-23 W 24-6 W 35-31 W	12/22/91 10/4/92 9/11/94 11/2/97 10/6/03	1-14 2-13 1-2 3-1 1-0 0-1 0-8 5-3 4-0 2-1	3-17 L 24-14 W 10-24 L 28-31 L 38-35 W*	10/7/07 10/3/11 11/29/15 12/8/19	4-0 0-3 5-5 6-6	3-1 2-1 5-5 5-7	33-14 W 17-24 L 25-12 W 35-38 L

Lucas Oil 1-0

Tampa 2-2

Raymond James 1-2

Hoosier/RCA 3-1

COLTS vs Points-Allov			Record: 39 Home: 770		Home: Away:	19-9 594-529	Aw Col	ay: 16-8 ts Longest	Series Strea		nyoffs: 0-1 n 11, Lost 3
DATE	RECOI COLTS	RDS OP	RESULTS	DATE	RECO! COLTS	RDS Op	RESULTS	DATE	RECOI COLTS	DS OP	RESULTS
10/11/70 11/4/73 11/1/76 10/14/79 9/21/80 12/18/83 9/9/84 11/23/86 11/29/87 9/4/88 9/23/90 9/13/92	2-1 2-5 6-1 1-5 1-1 6-9 0-1 4-11 0-11 5-5 0-0 0-2 1-0	2-1 0-7 4-3 4-2 1-1 2-13 0-1 5-10 2-9 6-4 0-0 0-2 0-1	24-20 W 27-31 L 38-14 W 16-28 L 16-21 L 20-10 W 35-21 W 34-16 W 17-31 L 51-27 W 14-17 L* 10-24 L	9/19/04 12/5/04 10/2/05 12/4/05 10/8/06 12/3/06 9/16/07 12/30/07 10/27/08 12/28/08 10/11/09 12/6/09 12/9/10	0-1 8-3 3-0 11-0 4-0 10-1 1-0 13-2 3-3 11-4 4-0 11-0 6-6	1-0 4-7 1-2 3-8 0-4 4-7 1-0 9-6 6-0 13-2 0-4 5-6 5-7	31-17 W 51-24 W 31-10 W 35-3 W 14-13 W 17-20 L 22-20 W 10-16 L 21-31 L 23-0 W 27-17 W 30-28 W	12/1/13 9/28/14 12/28/14 9/27/15 1/3/16 10/23/16 11/20/16 10/16/17 11/26/17 11/18/18 12/30/18 9/15/19	7-4 1-2 10-5 0-2 7-8 2-4 4-5 2-3 3-7 4-5 9-6 0-1 6-5	5-6 1-2 2-13 1-1 3-12 3-3 5-3 6-4 9-6 1-0 6-5	22-14 W 41-17 W 27-10 W 35-33 W 30-24 W 34-26 W 24-17 W 22-36 L 16-20 L 38-10 W 33-17 W 19-17 W 17-31 L
9/4/94 1/16/00 11/3/02 12/8/02 9/14/03 12/7/03	0-0 13-3 4-3 8-4 1-0 9-3	0-0 14-3 3-4 7-5 1-0 9-3	45-21 W 16-19 L 15-23 L 17-27 L 33-7 W 29-27 W	1/2/11 10/30/11 12/18/11 10/28/12 12/9/12 11/14/13	9-6 0-7 0-13 3-3 8-4 6-3	6-9 3-3 7-6 3-4 4-8 4-5	23-20 W 10-27 L 27-13 W 19-13 W* 27-23 W 30-27 W	11/12/20 11/29/20	5-3 7-3	6-2 7-3	34-17 W 26-45 L

 Sweeps:
 Colts (11): 2003,04,05,09,10,12,13-16,18
 Titans (2): 2002,17
 Splits (6): 2006,07,08,11,19,20

 STADIUMS:
 Memorial 2-2
 Hoosier/RCA 7-5
 Lucas 0il 10-3
 Astrodome 2-3
 Coliseum/LP/Nissan 14-5

 OILERS:
 Houston 1960-96
 1999-present
 1999-present
 1999-present



COLTS vs. Points-Allow				ar Season: : 480-317	21-10	Home: 'Away: 3		Away: 7-7 Colts Long	est Series Stre	aks: V	Von 9, Lost 3
DATE	RECO COLTS	RDS OP	RESULTS	DATE	RE COLT	CORDS S OP	RESULTS	DATE	RECOI COLTS	RDS Op	RESULTS
10/25/53 10/31/54 10/23/55 12/23/56 11/10/57 10/26/58 11/8/59 9/25/60 11/26/61 12/8/62	2-2 1-4 3-1 4-7 3-3 4-0 4-2 0-0 5-5 5-7	2-1-1 0-5 2-2 6-5 2-4 2-2 2-4 0-0 0-9-1 5-5-2	27-17 W 21-24 L 13-14 L 19-17 W 21-17 W 35-10 W 24-27 L 20-0 W 27-6 W 34-21 W	12/13/64 10/17/65 11/6/66 10/29/67 11/2/69 11/18/73 11/7/77 11/6/78 12/13/81 10/7/84	11-2 3-1 5-2 4-0-2 3-3 2-7 6-1 3-6 1-13 2-13	6-7 0-4 5-3 2-2-2 4-1-1 6-3 4-3 7-2 6-8 3-2	41-17 W 14-22 L 10-3 W 21-17 W 14-38 L 7-35 L	10/23/94 10/27/96 12/19/99 10/27/02 10/22/06 10/17/10 11/30/14 9/16/18	3-4 3-4 5-2 11-2 4-2 5-0 3-2 7-4 0-1	1-6 1-6 6-1 8-5 2-4 2-4 3-2 3-8 1-0	24-30 L 27-41 L 16-31 L 24-21 W 21-26 L 36-22 W 27-24 W 49-27 W 21-9 W
12/1/63 STADIUMS :	5-6 Memor	3-8 ial 10-1	36-20 W Hoosie	12/22/90 r/RCA 3-2	6-8 Luca	9-5 as Oil 1-0	35-28 W Griffith		D.C./RFK 4-4	Fe	edEx 2-1

TOTAL:	RECORDS	POINTS (COLTS-OPPONENTS)
Memorial Stadium	118-89-5	4,927-4,223
Hoosier/RCA Dome	107-85-0	4,236-3,913
Lucas Oil Stadium	68-36-0	2,490-2,139
HOME WON-LOSS-TIED	293-208-5	11,629-10,228
Opposing Sites	239-263-2	10,430-11,442
Neutral Fields	2-2-0	69-77
WON-LOSS-TIED	532-471-7	22,059-21,670
*Noutral Fields (Four Super Rowle in I	Orango Rowl/Dolphin/Su	n Life Stadium)

^{*}Neutral Fields (Four Super Bowls in Orange Bowl/Dolphin/Sun Life Stadium)





COLTS COMMUNITY PHILOSOPHY

The Indianapolis Colts' mission is to entertain, inspire and unite by winning the right way. Our team is committed to improving the lives of our fellow Hoosiers by building a healthy, inclusive and compassionate community through meaningful outreach, projects and partnerships.

The Colts also support current and former Colts players by engaging with them in charitable, off-field efforts, helping them leave a legacy of service to the community.

The Colts Community key focus areas consist of Health and Wellness, Family and Youth Empowerment, Neighborhood and Community Improvement and NFL Initiatives.



















2020 SEASON

In 2020, the communities across Indiana faced many challenges. At the outset of the COVID-19 pandemic, the Colts shifted our community efforts to providing emergency assistance to Hoosiers in need, including emergency meals, masks and other PPE, distance learning resources and much more.

The Colts distributed 75,000 masks throughout the year, held drive-thru rallies, and gave away more than 10,000 items over 20 hours at various fan events. The organization also utilized Ohmni Robots, which helped the team bring joy and encouragement to patients, families and frontline workers during the season. The robots traveled the state for surprise deliveries to our Crucial Catch Warriors and gave patients the full sideline pre-game experience from the safety of their own home. The team also hosted eight meal distributions that served more than 41,000 Hoosiers in need.

Ohmni Robot Visits



Colts Caravan



Horseshoe Helpings



Drive-Thru Flu Shots



Crucial Catch



Community Monday







The Jim Irsay Family and the Indianapolis Colts launched Kicking the Stigma, a comprehensive initiative to raise awareness about mental health disorders and to remove the shame and stigma too often associated with these illnesses.

Kicking The Stigma's focus is two-fold: raising awareness about the prevalence of mental health disorders in our communities through our anti-stigma PSA campaign, and raising and distributing funding to nonprofits and other organizations for direct treatment services.

The Colts kicked off the month of May, also national Mental Health Awareness Month, with a four-day virtual fundraiser that included:

- A roundtable hosted by Carson Daly of NBC's The Today Show and The Voice, with NFL players Darius Leonard (Colts), Hayden Hurst (Atlanta Falcons), Solomon Thomas (Las Vegas Raiders) and Darren Waller (Raiders) sharing their personal experiences with mental health.
- An online auction with unique experiences with or signed memorabilia from actor and comedian Jim Gaffigan; former Colts Peyton Manning, Tony Dungy, Edgerrin James, Reggie Wayne and Jeff Saturday; Colts general manager Chris Ballard and head coach Frank Reich; and current Colts Carson Wentz and Leonard.
- Unique digital and social content and story sharing, featuring testimonials and messages from Oscar-winning writer
 and director Cameron Crowe; actor Rob Lowe; actor and comedian Mike Epps; as well as Frank & Linda Reich,
 Manning, Dungy, Daly and others.

The virtual fundraiser raised more than \$4.5 million to fund the cause. Money raised will support the **Kicking The Stigma Action Fund**, which will support expanded programming by **Mental Health America Indiana**, the **National Alliance on Mental Illness of Greater Indianapolis**, **Bring Change to Mind** and **Project Healthy Minds**, as well as grants to other Indiana-based nonprofits working in education, support and advocacy of mental health.













#BreakingBarriers is the Colts' effort launched in 2018 to support efforts that battle racism, reduce barriers to opportunity, and promote educational and economic mobility for all.

In 2020, these issues came to the forefront of the nation and world and resulted in numerous initiatives to eradicate racism and the social ills that result from it. Colts players, coaches and staff spent much of 2020 making their voices heard, sharing their own personal stories, and rallying together to take action.

This year the players focused their #BreakingBarriers efforts on voter registration and education, community-police relations, food access and education and took part in numerous community events addressing all four areas.

The club also took several significant steps to advance the cause, including hiring a Director of Diversity, Equity & Inclusion, creating the Irsay Family Impact Scholarship, formally recognizing "Juneteenth" as a company holiday and others.















COLTS YOUTH AND HIGH SCHOOL FOOTBALL

Each season, the Indianapolis Colts hold several programs and initiatives to support and highlight Indiana youth and high school football. Centered around the four pillars of Colts Youth Football – health and safety, participation and inclusion, education and development, and outreach – these programs aim to give all youth and high school football participants an opportunity to maximize their experience.

As Indiana youth and high school football programs look toward the 2021 season, Colts Youth Football aims to support these programs through several key initiatives. The Colts have committed more than \$50,000 to youth and high school football grants to ensure leagues can return safely to play.

Sunday Night 7-on-7



Colts Skills Camp



Colts Virtual Coaching Clinic



Colts Coach of the Week



Big Blue Football Camp



Horseshoe Classic





BLUE: THE OFFICIAL MASCOT OF THE INDIANAPOLIS COLTS

Blue, the official mascot of the Indianapolis Colts, is now in his 16th season providing game day entertainment, skits and sideline antics for Colts fans. When he's not at Lucas Oil Stadium, Blue is busy traveling the entire state of Indiana bringing joy to all fans. With more than 250 appearances last year, it's hard to miss him in your community. Blue created an online show, 'House of Blue,' that debuted in March, 2020. The show aimed to educate and entertain familes through a digital platform during the pandemic. On June 14, 2020, Blue was inducted into the Mascot Hall of Fame along with three other mascots. Inspired by the NFL's My Cause My Cleats campaign, he wears a new pair of custom shoes each

month, designed to tell the stories of Colts fans while raising awareness for the causes important to them. You can request Blue for your next event and find information about school shows, his book and more by calling 317-808-5264 or by visiting: **Colts.com/blue**.











Colts In Motion, presented by Belle Tire, is the official mobile experience of the Indianapolis Colts, offering fans exclusive opportunities to interact with the team like never before. To request Colts in Motion for your next event, visit: Colts.com/CIM.

Colts In Motion features:

- Which Colts player do you have the most in common with?
- Experience the thrill of hitting the game day anvil.
- Take your photo with the Peyton Manning replica
- Witness the past and present Colts greats.
- · Giveaways, photo opportunities and more!







2021 INDIANAPOLIS COLTS CHEERLEADERS

After celebrating 35 seasons in Indianapolis, the Colts Cheerleaders launched The Next Chapter initiative. Through a renewed focus on highlighting the athleticism, talent and character of our athlete-performers, The Next Chapter includes a professional development program, expanded community service experiences, a new uniform and an expanded Junior Cheer program. This approach is designed to elevate the Colts Cheerleaders as one of the top cheer and dance squads in the NFL by redefining what it means to be a cheerleader and an athlete-performer.



Besides performing for more than 63,000 fans in Lucas Oil Stadium at every home game, these athlete performers serve the community in numerous ways. In 2019, the Colts Cheerleaders logged more than 100,000 hours at appearances, and in 2018 they launched the NFL's first Community Impact Challenge led by a professional cheerleading team. The squad also has traveled to military bases around the world. Squad members have traveled to Alaska, Australia, Cuba, Diego Garcia, El Salvador, Honduras, Greenland, Japan and Korea entertaining our service men and women.





The Colts Cheerleaders also commit themselves to being positive role models. The Junior and Preschool Colts Cheer programs currently consist of more than 420 children ages 3-14. The Junior Cheerleaders are instructed on basic fundamentals of dance and discuss confidence, responsibility, positive self-esteem and teamwork. They also have the opportunity to perform at various charitable events and on select game days at Lucas Oil Stadium. In addition to the Junior Cheer Program, the Colts Cheerleaders have had the amazing opportunity to work with Down Syndrome Indiana, serving the down syndrome and special needs community through dance.

The Colts Cheerleading program offers cheerleaders the opportunity to network with friends while continuing their passion for dance and performing. In addition, the program offers the chance to serve in numerous capacities across the state, travel outside of the country and grow in their personal lives. The Colts Cheerleaders aim to entertain, inspire and unite our fans, our community and the next generation of cheerleaders.





INDIANAPOLIS COLTS RADIO NETWORK

04.45





97.1 HANK FM

Colts fans will have the chance to listen to games from play-by-play voice Matt Taylor, color analyst Rick Venturi and sideline correspondent Larra Overton in 2021. The Colts radio broadcast team will be featured on flagship stations WFNI (1070 The Fan, 93.5 FM), WLHK (97.1 HANK FM) and Ira Radio Network, which blandra Radio Network, which Page Netw

41 stations on the Belle Tire Radio Network, which blankets the state of Indiana and reaches into eastern Illinois, southern Michigan, northern Kentucky and western Ohio.

The nine-hour game day broadcast includes a pregame show that features a segment with Colts Head Coach Frank Reich, player interviews and a preview of the upcoming contest. A postgame show follows the conclusion of the game with sound from Reich and key players and a call-in show with fans.

For more information on the Colts Radio Network, visit: colts.com.



MATT TAYLOR Voice of the Colts



RICK VENTURI Color Analyst



LARRA OVERTON Sideline Correspondent

INDIANAPOLIS COLTS RADIO AFFILIATES

Station	Frequency	City
WAWK	94.3 FM	AUBURN
WBRT	1320 AM	BARDSTOWN, KY
WBIW	1340 AM	BEDFORD
WZBD	92.7 FM	BERNE
WGCL	1370 AM	BLOOMINGTON
WRZQ	107.3 FM	COLUMBUS
WIMC	103.9 FM	CRAWFORDSVILLE
WDAN	1490 AM	DANVILLE, IL
WZUS	100.9 FM	DECATUR, IL
WIBN	98.1 FM	EARL PARK
WCRA	1090 AM,	EFFINGHAM, IL
******	100.5/99.5 FM	ETT IT GOT IV IVI, TE
WABX	107.5 FM	EVANSVILLE
WKJG	1380 AM	FT. WAYNE
WKJG	101.9 FM	FT. WAYNE
WTRE	1330 AM	GREENSBURG
WREB	94.3 FM	GREENCASTLE
WMXQ	93.5 FM	HARTFORD CITY
WFNI	1070 AM	INDIANAPOLIS
WFNI	107.5 FM	INDIANAPOLIS
WLHK	97.1 FM	INDIANAPOLIS
WFNI	93.5 FM	INDIANAPOLIS
WXVW	1450 AM	JEFFERSONVILLE
WAWK	1140 AM/	KENDALLVILLE
VVAVVN	95.5 FM	KLINDALLVILLL
WASK	1450 AM/	LAFAYETTE
WASK	101.7 FM	LAIAILIIL
WRZR	94.5 FM	LOOGOOTEE
WHBE	680 AM 105.7 FM	LOUISVILLE LOUISVILLE
WORX	96.7 FM	MADISON
WMRI WEFM	860 AM	MARION MICHICAN CITY
	95.9 FM	MICHIGAN CITY
WYFX	106.7 FM	MT. VERNON
WXFN	102.9 FM/	MUNCIE
\A/\ A\/\/	1340 AM	DEDITINONOMO
WMYK	98.5 FM	PERU/KOKOMO
WPGW	1440 AM	PORTLAND
WQLK	96.1 FM	RICHMOND
WROI	92.1 FM	ROCHESTER
WSLM	97.9 FM	SALEM
WAXL	103.3 FM	SANTA CLAUSE
WSBT	96.1 FM/	SOUTH BEND
MC IZ	960 AM	TELL CITY OWENEDODO KY
WCJZ	105.7 FM	TELL CITY, OWENSBORO, KY
WWVR	98.5 FM	TERRE HAUTE
WZDM	92.1 FM	VINCENNES
WJOT	105.9 FM/	WABASH
VA/DOVA/	1510 AM	MANDO ANA
WRSW	1480 AM/	WARSAW
\A/\A/DI	99.7 FM	MACHINICTONI
WWBL	106.5 FM	WASHINGTON