

OBBIE GOULD

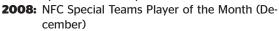
6-0 | 190 | PENN STATE

PRO BOW

JERSEY SHORE, PA | 15TH YEAR | ACQUIRED FA IN 17

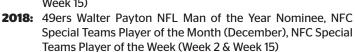
AWARDS & HONORS

2005: NFC Special Teams Player of the Week (Week 9) **2006:** NFC Pro Bowl, First-Team All-Pro, NFC Special Teams Player of the Month (October), NFC Special Teams Player of the Week (Week 16)



2015: Chicago Bears Ed Block Courage Award Recipient

2017: Perry/Yonamine Unity Award, NFC Special Teams Player of the Month (December), NFC Special Teams Player of the Week (Week 13 &



2019: NFC Special Teams Player of the Month (December). NFC Special Teams Player of the Week (Week 16)

2019 HIGHLIGHTS

- Converted on 23 of 31 FGAs and 41 of 42 PATs for 110 points. Also converted on all 9 FGAs and all 7 PATs during the postseason.
- Connected on all 6 PATs and 2 FG atts, at NO (12/8), including the game-winning 30-yd. FG as time expired.
- Connected on both FGAs and all 4 PATs vs. LAR (12/21), including the game-winning 33-yd. FG as time expired.
- Connected on FGs from 54, 27 and 42 yds. and all 4 PATs vs. GB (1/19/20 - NFC-C). His 54-yd. FG was the longest FG in franchise history and a career postseason long.

LONGEST FGM IN A POSTSEASON GAME, FRANCHISE HISTORY											
	<u>Player</u>	<u>Орр.</u>	Round	<u>Yds.</u>							
1.	Robbie Gould	vs. GB	NFC-C	54							
2.	Phil Dawson	at Car.	NFC-D	49							
3.	Wade Richey	vs. GB	NFC-WC	48							
4.	Mike Cofer	vs. NYG	NFC-C	47							

CAREER HIGHLIGHTS

- Became the 23rd kicker in NFL history to register at least 1,500 points in their career after scoring 14 points vs. Sea. (12/16/18).
- Made 15 FGs in a three-game span [5 for 5 at Chi. (12/3/17); 4 for 4 at Houston (12/10/17); 6 for 6 vs. Ten. (12/17/17)]. According to the Elias Sports Bureau, Gould is the 1st player in NFL history to make 15 FGs in the three-game span.
- In 2017, made 5-or-more FGs in three games [5 for 5 at Arz. (10/1); 5 for 5 at Chi. (12/3): 6 for 6 vs. Ten. (12/17)]. According to the Elias Sports Bureau, he is 1 of 3 players in NFL history to make 5-ormore FGs in three different games in a single season, joining Min. K Rich Karlis [7 for 7 vs. LAN (11/5/89); 5 for 5 vs. Atl. (12/10/89); 5 for 6 vs. Cin. (12/25/89)] and KC K Harrison Butker [5 for 5 at Hou. (10/8/17); 5 for 5 vs. Den. (10/30/17); 5 for 6 vs. Mia. (12/24/17)].
- Ranks 5th in NFL history in FG pct (70.7) on FGAs of 50-or-more yds. (min. 20 FGM).

GOULD'S GOLDEN NUGGETS

- His last name is pronounced GOLD.
- Named the 49ers representative for the Walter Payton Man of the Year Award in 2018, which recognizes an NFL player for his excellence on and off the field.
- Ranks as the Chicago Bears franchise leader in total scoring (1,207 points), made FGs (276), made FGs of 50-or-more yds. (23) and FG pct. (85.4).
- In ten career postseason games, has converted 15 of 15 FGs and 29 of 29 PATs.
- Started The Goulden Touch Foundation in 2011 to help those in need. An avid golfer, he has hosted charity golf events through his foundation. In June of 2017, the Goulden Touch Foundation held two golfing events that benefiting the Ann & Robert H. Lurie Children's Hospital of Chicago in addition to the raising of funds in Gould's hometown of Lock Haven, PA.

GOULD'S GAME-BY-GAME

2019						
Date	Орр	W/L	Pts	XP-XPA	FG-FGA	Kick-By-Kick
Sep 8	at TB	W	11	2-2	3-4	29, 36, 57N, 47
Sep 15	at Cin	W	11	5–5	2-3	33, 38, 39N
Sep 22	Pit	W	6	3-3	1–1	24
Oct 7	Cle	W	7	4-4	1-4	47N, 52N, 32B, 44
Oct 13	at LAR	W	8	2-2	2-3	55N, 25, 34
Oct 20	at Was	W	9	0-0	3-4	45N, 28, 22, 29
Oct 27	Car	W	9	6-6	1–1	20
Oct 31	at Arz	W	4	4-4	0-0	
Nov 11	Sea	L	_	INACTIV	E (Quad)	
Nov 17	Arz	W	_	INACTIV	E (Quad)	
Nov 24	GB	W	_	INACTIV	E (Quad)	
Dec 1	at Bal	L	5	2-2	1–2	51B, 32
Dec 8	at NO	W	12	6-6	2-2	41, 30
Dec 15	Atl	L	10	1–2	3-3	22, 46, 43
Dec 21	LAR	W	10	4-4	2-2	26, 33
Dec 29	at Sea	W	8	2-2	2-2	47, 30
TOTALS			110	41-42	23-31	Long: 47

2019 Postseason Date 0pp W/L Pts XP-XPA FG-FGA Kick-By-Kick Jan 11 Min W 9 3 - 32-2 35, 21 Jan 19 GB W 13 4-4 3 - 354, 27, 42 at KC 2 - 22-2 Feb 2 8 38, 42 **TOTALS** Long: 54

HIGHEST FG PCT. ON FGAs OF 50-OR-MORE YDS., NFL HISTORY (MIN. 20 FGM)											
	<u>Player</u>	<u>FGs</u>	<u>FGAs</u>	Pct.							
1.	Matt Prater	53	69	76.8							
2.	Jeff Wilkins	26	36	72.2							
3.	Stephen Gostkowski	25	35	71.4							
4.	Justin Tucker	39	55	70.9							
5.	Robbie Gould	29	41	70.7							



CAREER HIGHLIGHTS (CONTINUED)

 Holds the 49ers franchise record for most consecutive FGM with 33 from 10/29/17 to 10/7/18. Started a new streak on 10/15/18 through 9/8/19 of 25 consecutive FGM.

MOST CONSECUTIVE FGM, 49ERS HISTORY Name Range FGM Robbie Gould 10/29/17-10/7/18 33 Phil Dawson 10/6/13-12/29/13 27 Robbie Gould 10/15/18-9/8/19 25

 Finished the 2017 season with a career-high 145 points. His 145 points ranks 2nd in franchise history for most points in a season.

MO	ST POINTS SCORED IN	A SINGLE SEA	SONIN									
	SAN FRANCISCO 49ERS HISTORY											
	<u>Name</u>	<u>Year</u>	<u>Points</u>									
1.	David Akers	2011	166									
2.	Robbie Gould	2017	145									
3.	Phil Dawson	2013	140									
4.	Jerry Rice	1987	138									
5.	Mike Cofer	1989	136									


 His 39 made FGs in 2017 ranks t-3rd in NFL history for the most made FGs in a single season.

	MOST MADE FIELD GOALS IN A SINGLE SEASON IN NFL HISTORY											
	<u>Player</u>	Team	Year	<u>FGs</u>	<u>FGAs</u>	Pct.						
1.	David Akers	SF	2011	44	52	84.6						
2.	Neil Rackers	Arz.	2005	40	42	95.2						
3t.	Robbie Gould	SF	2017	39	41	95.1						
	Olindo Mare	Mia.	1999	39	46	84.8						
	Jeff Wilkins	StL	2003	39	42	92.9						

- Connected on a career-high 6 FGs (38, 48, 28, 50, 48 & 45) vs. Ten. (12/17/17), including the game-winning 45-yd. FG as time expired. His 6 made FGs tied the 49ers franchise record for most made field goals in a single game [K Ray Wersching 10/16/83 at NO (6 for 6); K Jeff Wilkins 9/29/96 vs. Atl. (6 for 6)].
- Made at least 1 FG in 24 consecutive games, dating from 12/11/16 to 10/7/18, marking the longest stretch of his career. He previously made a FG in 22 consecutive games from 10/23/05 through 11/26/06.
- Ranks as the Bears franchise leader in scoring (1,207 points), made FGs (276), 50-or-more yd. made FGs (23), consecutive made FGs (26) and FG pct. (85.4 pct.).
- Between 12/18/05 vs. Atl. and 9/22/13 at Pit., Gould converted 275 consecutive PATs, the longest streak in Bears franchise history.
- Set the Bears franchise record with 26 consecutive made FGs across the 2005 and 2006 seasons [12/25/05 11/19/06].
- In 2015, set a Bears single-season franchise record with 33 made
 FGs. He broke the record of 32 made FGs, which he set in 2006.
- Converted a 58-yd. FG vs. Cin. (9/8/13), the longest made FG in Bears franchise history.
- In 2015, established a Chicago single-season franchise record with 7 made FGs of 50-or-more yds. He previously set the record in 2011 with 6 made FGs of 50-or-more yds.
- From 12/20/15 to 10/15/17, Gould made 32 consecutive FGs, the longest streak of consecutive made FGs of his career. His previous longest streak was 26 consecutive made FGs from 11/25/05 to 11/19/06, as a member of the Chicago Bears.
- In 2017, made each of his first 15 FGAs on the season, setting the 49ers franchise record for most made FGs to start a season. The previous record was held by K Wade Richey (13 FGs in 1999).
- Connected on a 40-yd. FG at Ind. (10/8/17), becoming the 31st player in NFL history to make 300 FGs in his career.

GOLDMINE

The 49ers partnered with CASSY (Counseling and Support Services for Youth) for a mental health awareness event at Monroe Middle School (Campbell, CA) on December 18, 2018. Gould and his teammates joined the 6th, 7th and 8th grade students who were pre-identified as having mental health struggles, and held group discussions centered on managing stress and destigmatizing mental health matters.



NFL players had the opportunity to participate in the NFL's annual My Cause, My Cleats campaign during Week 14 of the 2019 season. Gould and his teammates represented their respective causes with custom-designed cleats in an effort to raise awareness and funding. Gould represented 49ers Foundation (& 49ers PREP & 49ers EDU), saying, "I play for Bay Area youth to tackle what's possible in the classroom and on the football field."



 The 49ers worked alongside the humanitarian-relief organization Convoy of Hope on December 4, 2018, and hosted 1,500 guests in-need from Bay Area nonprofits and schools at Levi's® Stadium for a free holiday resource fair. Gould and his 49ers teammates distributed groceries, toys, books, shoes and other holiday offerings to the guests. The attendees also received haircuts, utilized health resources and



took family portraits or professional headshots. Convoy of Hope is a nonprofit organization that directs children's feeding initiatives, hosts community outreach programs and provides disaster response resources to those in need in the Bay Area and throughout the world."



GOLDMINE (CONTINUED)

 The 49ers hosted a flag football clinic for local first responders and their children at the team facility on October 23, 2018. Gould and his teammates taught the children the fundamentals of the game before hitting the field for drills and games. The 100-plus guests also had the opportunity to try on equipment and participate in a photoshoot.



In partnership with the One Love Foundation, Gould, his 49ers teammates and their significant others participated in a film-based workshop with local high school students about healthy and unhealthy relationships. The group watched a film together, and thereafter, held group discussions about the implications of the relationship behaviors depicted in the film. The One Love Foundation believes that love is a skill we can work on, and focuses on three main elements to convey their message: content, conversation and community action.



NFL players had the opportunity to participate in the NFL's annual My Cause, My Cleats campaign during a designated home game between Weeks 13-15 of 2018. Gould and his teammates represented their respective causes with custom-designed cleats in an effort to raise awareness and funding. Ann & Robert H. Lurie Children's Hospital of Chicago provides superior pediatric care in a setting that offers the latest benefits and innovations in medical technology, research and family-friendly design.



 During all Week 13 games in 2017, NFL players had the chance to share the causes that are important to them as part of the NFL's My Cause, My Cleats campaign. "Supporting the Lurie Children's Hospital allows me to help children and families going through difficult times," said Gould. "My message to those battling illness: Tackles your fears and fulfill your dreams!"



 Started The Goulden Touch Foundation in 2011, which has partnered with several key organizations in education, social services, health and wellness, and medical research to help those in need. Annually, The Golden Touch hosts the Windy City Kicker Golf Classic in Gould's hometown area of Clin-



ton County, PA and has raised over \$285,000 for Clinton County area programs. In 2016, Gould hosted a Celebrity Golf Invitational, which raised over \$940,000 for The Ann & Robert H. Lurie Children's Hospital of Chicago.

 Following 11 seasons with the Chicago Bears, Gould formed a special bond with the city of Chicago.
 Despite being removed from the city for more than a year, the Chicago Cubs invited him to throw out the ceremonial first pitch and sing the seventh inning stretch in July of 2017.



 In 2012, The Goulden Touch launched its annual event, "Kicking Hunger," which provides meals and raises funds for the Northern Illinois Food Bank. To date, The Goulden Touch has raised over 36,000 meals for their backpack program.



	GOULD'S CAREER STATISTICS											
YEAR	TEAM	<u>G</u>	ХР	XPA	PCT	FG	FGA	PCT	BLK	LG	PTS	
2005	CHI	13	19	20	95.0	21	27	77.8	0	45	82	
2006	CHI	16	47	47	100.0	32	36	88.9	1	49	143	
2007	CHI	16	33	33	100.0	31	36	86.1	2	49	126	
2008	CHI	16	41	41	100.0	26	29	89.7	2	48	119	
2009	CHI	16	33	33	100.0	24	28	85.7	2	52	105	
2010	CHI	16	35	35	100.0	25	30	83.3	1	54	110	
2011	CHI	16	37	37	100.0	28	32	87.5	0	57	121	
2012	CHI	13	33	33	100.0	21	25	84.0	2	54	96	
2013	CHI	16	45	46	97.8	26	29	89.7	0	58	123	
2014	CHI	12	28	29	96.6	9	12	75.0	0	45	55	
2015	CHI	16	28	29	96.6	33	39	84.6	0	55	127	
2016	NYG	10	20	23	87.0	10	10	100.0	0	47	50	
2017	SF	16	28	30	93.3	39	41	95.1	1	52	145	
2018	SF	16	27	29	93.1	33	34	97.1	0	53	126	
2019	SF	13	41	42	97.6	23	31	74.2	2	47	110	
TOTALS		221	495	507	97.6	381	439	86.8	13	58	1,638	
PLAYOF	FS											
YEAR	TEAM	<u>G</u>	<u>XP</u>	<u>XPA</u>	<u>PCT</u>	FG	FGA	<u>PCT</u>	BLK	<u>LG</u>	PTS	
2005	CHI	1	3	3	100.0	0	0	-	0	-	3	
2006	CHI	3	9	9	100.0	6	6	100.0	0	49	27	
2010	CHI	2	7	7	100.0	0	0	-	0	-	7	
2016	NYG	1	1	1	100.0	2	2	100.0	0	40	7	
2019	SF	3	9	9	100.0	7	7	100.0	0	54	30	
TOTALS		10	29	29	100.0	15	15	100.0	0	54	74	

Additional Statistics:

Punting – 3–81: 2005 (1–28 yds.; 28.0 avg; 9.0 net avg.); 2007 (2–53 yds.; 26.5 avg.; 26.5 net avg.)

Passing - 1-0-0-0 TDs: 2007 (1-0-0-0-0 TDs)

Special Teams Tackles: Regular Season - 15: 2005 (2); 2006 (2); 2007 (1); 2008 (2); 2009 (3); 2010 (3); 2013 (1); 2015 (1); Postseason - 1: 2010 (1)

Milestones:

NFL Debut: at Cle. (10/9/05); First FG: at Cle. (10/9/05); 100th FG Made: vs. Jax. (12/7/08); 200th FG Made: vs. Car. (10/28/12); 300th FG Made: at Ind. (10/8/17); First PAT: at Bal. (9/26/99); 100th PAT Made: at Ind. (9/7/08); 200th PAT Made: at Min. (12/20/10); 300th PAT Made: at Was. (10/20/13); 400th PAT Made: vs. LAR (9/21/17); 500th Career Point: at Atl. (10/18/09); 1,000th Career Point: vs. Dal. (12/9/13); 1,500th Career Point: vs. Sea. (12/16/18); 100—Point Seasons: 11, Last in 2019 (110); Highest Single—Game Points Total: 19 vs. Ten. (12/17/17)



			COLL									
			000	LD'S CAI	REER F	TELD GO	DAL ST	ATISTICS				
YEAR	TEAM	1-19	PCT	<u>20–29</u>	PCT	<u>30–39</u>	PCT	<u>40–49</u>	PCT	<u>50+</u>	PCT	<u>T0T</u>
2005	CHI	0/0	_	9/9	100.0	9/10	90.0	3/8	37.5	0/0	-	21/27
2006	CHI	0/0	_	6/6	100.0	14/16	87.5	12/14	85.7	0/0	_	32/36
2007	CHI	0/0	-	7/7	100.0	12/13	92.3	12/14	85.7	0/2	0.0	31/36
2008	CHI	0/0	_	6/6	100.0	12/12	100.0	8/11	72.7	0/0	_	26/29
2009	CHI	0/0	-	9/9	100.0	6/6	100.0	7/10	70.0	2/3	66.7	24/28
2010	CHI	1/1	100.0	9/9	100.0	8/9	88.9	4/7	57.1	3/4	75.0	25/30
2011	CHI	0/0	_	10/10	100.0	6/6	100.0	6/10	60.0	6/6	100.0	28/32
2012	CHI	0/0	_	7/7	100.0	5/7	71.4	7/9	77.8	2/2	100.0	21/25
2013	CHI	0/0	_	11/11	100.0	6/7	85.7	6/7	85.7	3/4	75	26/29
2014	CHI	0/0	_	4/4	100.0	2/3	66.7	3/4	75.0	0/1	0.0	9/12
2015	CHI	1/1	100.0	8/8	100.0	10/12	83.3	7/9	77.8	7/9	77.8	33/39
2016	NYG	0/0	_	3/3	100.0	3/3	100.0	4/4	100.0	0/0	_	10/10
2017	SF	0/0	_	7/8	87.5	11/11	100.0	17/18	94.4	4/4	100.0	39/41
2018	SF	0/0	_	9/9	100.0	13/13	100.0	9/10	90.0	2/2	100.0	33/34
2019	SF	0/0	_	9/9	100.0	8/10	80.0	6/8	75.0	0/4	0.0	23/31
TOTALS		2/2	100.0	114/115	99.1	125/138	90.6	111/143	77.6	29/41	70.7	381/439
PLAYOFFS	3											
YEAR	TEAM	<u>1–19</u>	PCT	<u>20–29</u>	PCT	<u>30–39</u>	PCT	<u>40–49</u>	PCT	<u>50+</u>	<u>PCT</u>	<u> TOT</u>
2005	CHI	0/0	-	0/0	_	0/0	_	0/0	_	0/0	_	0/0
2006	CHI	1/1	100.0	1/1	100.0	0/0	_	4/4	100.0	0/0	_	6/6
2010	CHI	0/0	-	0/0	-	0/0	-	0/0	-	0/0	-	0/0
2016	NYG	0/0	_	1/1	100.0	0/0	_	1/1	100.0	0/0	_	2/2
2019	SF	0/0	-	2/2	100.0	2/2	100.0	2/2	100.0	1/1	100.0	7/7
TOTALS		1/1	100.0	4/4	100.0	2/2	100.0	7/7	100.0	1/1	100.0	15/15

GOULD'S TRANSACTIONS

Originally signed as an undrafted free agent with NE on 4/29/05...Waived by NE on 8/30/05...Signed to Bal. practice squad on 9/7/05...Waived by Bal. on 9/27/05...Signed with Chi. on 10/8/05...Signed a five—year extension with Chi. on 5/12/08...Placed on the Injured Reserve List on 12/11/12...Re—signed with Chi. on a four—year deal on 12/27/13...Released by Chi. on 9/4/16...Signed with NYG on 10/20/16...Signed a two—year deal with SF on 3/10/17...Designated Non—Exclusive Franchise Tag by SF on 2/26/19...Signed a four—year deal with SF on 7/15/19.



2018 (SAN FRANCISCO)

- Kicked in all 16 games and converted 33 of 34 FGAs and 27 of 29 XPAs, while leading the league and setting a franchise record with a 97.1 FG pct.
- Expanding on his streak from the 2017 season, set the franchise record for most consecutive FGM (33) after converting 2 FGs at LAC (9/30). Started a new streak of consecutive FGM after connecting on 3 FGs at GB (10/15), which ended at TB (9/8/19), and is 3rd-most in franchise history

MOST CONSECUTIVE FGM, 49ERS HISTORY Name Range FGM Robbie Gould 10/29/17-10/7/18 33

Phil Dawson 10/6/13-12/29/13 27 **Robbie Gould 10/15/18-9/8/19 25**

- With 126 points on the season, has scored 100-or-more points in consecutive seasons (145 points in 2017) for the first time since he accomplished the feat in six straight seasons (2006-11) with the Chicago Bears. He is also the first member of the 49ers to score 100-or-more points in consecutive seasons since 2013-14 [K Phil Dawson - 140 points (2013) and 108 points (2014)].
- Connected on FGs from 36, 42 and 45 yds. vs. Det. (9/16) and earned NFC Special Teams Player of the Week honors.
- Connected all 4 FGAs and 2 PATs vs. Sea. (12/16), including the game-winning, 36-yd. FG in OT. This marked Gould's 6th career game-winning FG in OT and his first since 11/17/13 as a member of the Chicago Bears vs. Bal. Also, was selected as the NFC Special Teams Player of the Week.
- Became the 23rd kicker in NFL history to register at least 1,500 points in their career after recording 14 points vs. Sea. (12/16).

2017 (SAN FRANCISCO)

- Played in all 16 games and connected on 39 of 41 FGAs and 28 of 30 PATs. He set career highs in points (145) and made FGs (39).
 Also set a then-career-high in FG pct. (95.1 - min. 16 atts.).
- His 39 made FGs ranks 2nd in franchise history for most made FGs in a season (K David Akers - 44 made FGs in 2011).
- Made each of his first 15 FGAs on the season, setting the franchise record for most made FGs to start a season. The previous record was held by K Wade Richey (13 FGs in 1999).
- Connected on FGs from 49, 39, 47, 48 and 23 yds. at Arz. (10/1).
 It marked his 1st career game with 5 made FGs and he is the 1st 49ers kicker to make 5-or-more FGs in a single game since K Phil Dawson (5-5) vs. KC (10/5/14).
- Made all three FGAs (28, 43 and 40) at Ind. (10/8). His 40-yd. FG marked his 300th made FG in his career.
- In his first game back in Chicago, tied his career high at the time with 5 made FGs [5-5 at Arz. (10/1/17)], including the 24-yd. gamewinning FG with 0:04 left in the game at Chi. (12/3). He became the 1st player to make 5 FGs at Soldier Field since 12/28/12 (Car. K Justin Medlock 5 for 5).
- Made a career-high 6 FGs on the day (38, 48, 28, 50, 48 & 45) vs. Ten. (12/17), including the game-winning 45-yd. FG as time expired. His 6 made FGs tied the franchise record for most made field goals in a single game [K Ray Wersching 10/16/83 at NO (6 for 6); K Jeff Wilkins 9/29/96 vs. Atl. (6 for 6)].

2016 (NEW YORK GIANTS)

- Signed with the Giants on 10/20, where he finished the season converting each of his 10 FGAs along with 20 of 23 PATs.
- Connected on all 4 FGAs (35, 35, 29 & 41 yds.) at Phi. (12/22), as well as 1 PAT.

2015 (CHICAGO)

- Made 33 of 39 FGAs (84.6 pct.), including 7 of 9 from 50-or-more yds. in addition to 28 of 29 PATs for a total of 127 pts.
- Broke the Bears franchise single-season recrod for FGM (33) and FGM of 50-or-more yds. (7).
- Extended his franchise record with his 10th season with 20-ormore FGM.
- With 2 FGM (44 & 30) at KC (10/11), set the record for most pts. in franchise history.

2014 (CHICAGO)

- Appeared in 12 games, making 9 of 12 FGAs (75.0 pct.) and 28 of 29 PATs for 55 pts.
- Converted a 38-yd. FG with 8:41 remaining in OT to give his team a 23-20 win vs. Bal. (11/17).

2013 (CHICAGO)

- Tied his franchise single-season record, making 89.7 pct. of his FGAs (26 of 29) in 16 games played. Added 45 of 46 PATs for a total of 123 pts. scored.
- Connected on 3 of 4 FGAs of 50-or-more yds. vs. Cin. (9/18), including a franchise-record for longest FGM (58 yds.).

2012 (CHICAGO)

- Converted 21 of 25 FGAs (84.0 pct.) and 33 of 33 PATs for a teamleading 96 points in 13 games played.
- Made a game-winning 41-yd. FG as time expired to give his team a 23-22 win vs. Car. (10/28). The FG also marked the 200th FGM of his career.
- Connected on 3 of 3 FGs and 6 of 6 PATs for a season-high 15 points at Ten. (11/4).

2011 (CHICAGO)

- Led Bears in scoring with 121 points for the 7th consecutive season after connecting on 28 of 32 FGAs (87.5 pct.) and 37 of 37 PATs in 16 games played.
- Set a then-franchise record with a 57-yd. FG at Den. (12/11), his longest FG of the season.

2010 (CHICAGO)

- Appeared in all 16 games and connected on 25 of 30 FGAs (83.3 pct.) and 35 of 35 PATs to lead the team in scoring with with 110 points.
- Converted a game-winning 19-yd. FG with 3:59 remaining in the 4th Qtr. to give his team a 20-17 win vs. GB (9/27).

2009 (CHICAGO)

- Made 24 of 28 FGAs (85.7 pct.) and all 33 PATs to lead the Bears in scoring with 105 points, his 4th consecutive 100-or-more point season
- Converted a 44-yd. FG with :15 remaining to give his team a 17-14 win vs. Pit. (9/20).



2008 (CHICAGO)

- Connected on 26 of 29 FGs for a franchise-best 89.7 pct., breaking the record he previously set in 2006.
- Led the Bears in scoring with 119 points, his 3rd consecutive 100-or-more point season.
- Kicked a 35-yd. FG in OT vs. NO (12/11), his 4th career game-winning kick in OT.
- The following week, he became the 4th player in NFL history to make game-winning field goals in OT in consecutive weeks, knocking through a 38-yd. FG in OT vs. GB (12/22).

2007 (CHICAGO)

- Led the Bears and ranked 4th in the NFC in scoring with 126 points, his 2nd consecutive 100-or-more point season. Converted 31 of 36 FGAs (86.1 pct.) and 33 of 33 PATs in 16 games played.
- His 31 FGs tied for the most in the NFC (GB K Mason Crosby 31 FGs) and ranked tied for 2nd in the NFL (Ten. K Rob Bironas 35 FGs)
- Connected on 3 of 3 FGAs and 4 of 4 PATs for a season-high 13 points vs. Den. (11/25). including a 39-yd. FG in OT to give his team a 37-34 win.

2006 (CHICAGO)

- Earned his 1st Pro Bowl selection and was First-Team All-Pro after finishing 2nd overall in the NFL in scoring with 143 points. He converted 32 of 36 FGAs (88.9 pct.) and 47 of 47 PATs.
- Tied for NFL lead with 32 FGs (StL K Jeff Wilkins 32 FGs) and connected on franchise record 24-consecutive field goals to start the season.
- Connected of 4 of 4 FGAs [42, 43, 32 and 41 yds.] and 4 of 4 PATs for a career-high 16 points vs. Buf. (10/8).
- Made a 25-yd. FG with 3:37 remaining in OT to give his team a 34-31 win vs. TB (12/17).
- Converted a 49-yd. FG in OT vs. Sea. (1/14/07 NFC D) to give his team a 27-24 win.

2005 (CHICAGO)

- Signed with the Bears on 10/8 and converted 21 of 27 FGAs (71.8 pct.) and 19 of 20 PATs for a total of 82 points, becoming the 1st Bears rookie to lead the team in scoring since Paul Edinger in 2000.
- Appeared in his 1st NFL game at Cle. (10/9) and converted his 1st att. from 44-yds. in the 2nd Qtr.
- Made a 28-yd. FG with :06 remaining in the 4th Qtr. to give his team a 20-17 win at NO (11/6).

COLLEGE

Appeared in 47 games for the Nittany Lions and scored 232 points, connecting on 39 of 61 FGAs and 115 of 121 PATs. Finished his collegiate career ranked 5th on Penn State's all-time scoring list. As a senior, played in 11 games, hitting 7 of 13 FGAs and 22 of 23 PATs for 43 points. In 2003, was named one of two recipients of the Frank Patrick Memorial Total Commitment Award, which is presented annually to a junior who dutifully complete responsibilities in all facets of the football program and do so in an exemplary manner. Appeared in 12 games and scored 49 points, connecting on 9 of 16 FGAs and 22 of 24 PATs. As a sophomore, played in 13 games and hit 17 of 22 FGAs and 42 of 45 PATs for 93 points. In 2001, played in 11 games and scored 47 points, connecting on 6 of 10 FGAs and all 29 PATs.

PERSONAL

- Majored in management at Penn State.
- Attended Central Mountain (Lock Haven, PA) HS, where he won 3 letters each in soccer, football and basketball and another in track.
- Son of Robert and Cheryl Gould, and has one brother, Christopher, who was a punter/placekicker at the University of Virginia and is currently the assistant special teams coach for the Denver Broncos.
- His father, Robert, was a three-time All-American soccer player who led Lock Haven University to a Division II national championship in 1980 and played professionally for the St. Louis Steamers (1980-83).
- Born Robert Paul Gould III (12/6/82) in Jersey Shore, PA.
- He and his wife, Lauren, have three children: Griffin, Gavin and Grayson.

INJURY REPORT

2012: Placed on the Injured Reserve List on 12/11 with a calf injury.

2014: Inactive 4 games [vs. Dal. (12/4), vs. NO (12/15), vs. Det. (12/21) and at Min. (12/28)] with a quad injury.

2019: Inactive 3 games [vs. Sea. (11/11), vs. Arz. (11/17) and vs. GB (11/24)] with a quad injury.



GOULD'S GAME-BY-GAME

						GOULD'S GA	ME-BY-	GAME	,				
2005 (Chi	icago)						2008 (Ch	icago)					
Date `	Opp	W/L	Pts	XP-XPA	FG-FGA	Kick-By-Kick	Date `	Opp	W/L	Pts	XP-XPA	FG-FGA	Kick-By-Kick
Oct 9	at Cle	L	4	1–1	1–2	44, 48N	Sep 7	at Ind	W	9	3-3	2-2	41, 25
Oct 16	Min	W	4	4-4	0-0	,	Sep 14	at Car	L	5	2-2	1–1	27
Oct 23	Bal	W	4	1–1	1–2	23, 47N	Sep 21	TB	L	10	1–1	3-4	40, 43, 28, 49N
oct 30	at Det	W	7	1–1	2–2	38, 20	Sep 28	Phi	W	6	3–3	1–1	41
lov 6	at NO	W	8	2–2	2–3	35, 47N, 28	Oct 5	at Det	W	10	4–4	2–2	37, 45
lov 0	SF	W	5	2–2	1–2		Oct 12	at Atl	L	8	2–2	2–2	36, 32
						39N, 37							
lov 20	Car	W	7	1–1	2–2	33, 39	Oct 19	Min	W	12	6–6	2–3	26, 42N, 48
Nov 27	at TB	W	7	1–1	2–2	25, 36	Nov 2	Det	W	9	3–3	2–2	36, 41
Dec 4	GB	W	13	1–1	4–5	21, 40, 25, 35,	Nov 9	Ten	L	2	2–2	0–1	48N
						43N	Nov 16	at GB	L	3	0-0	1–1	35
ec 11	at Pit	L	3	0-1	1–1	29	Nov 23	at StL	W	9	3–3	2-2	43, 38
ec 18	Atl	W	10	1–1	3-4	35, 29, 39, 44N	Nov 30	at Min	L	2	2-2	0-0	
ec 25	at GB	W	6	3-3	1–1	45	Dec 7	Jax	W	11	2-2	3-3	22, 36, 35
an 1	at Min	ï	4	1–1	1–1	22	Dec 11	NO	W	9	3–3	2–2	28, 35
OTALS	at min		82	19–20	21–27	Long: 45	Dec 22	GB	W	8	2–2	2–2	31, 38
UIALO			UZ	13-20	21-21	Long. 45	Dec 28	at Hou	ı v	6	3–3	1–1	37
OOE Doo	toooon /	Chicago					TOTALS	at Hou					
	tseason (VD VDA	FO FO.	Idiala Baraldala	IUIAL5			119	41-41	26–29	Long: 48
ate	Орр	W/L	Pts	XP-XPA	FG-FGA	Kick-By-Kick	/						
an 15	Car	L	3	3–3	0-0		2009 (Ch		10.0	ь.	VP V	F0 F0:	W. L. B. 101 1
OTALS			3	3–3	0–0		Date	Орр	W/L	Pts	XP-XPA	FG-FGA	Kick-By-Kick
							Sep 13	at GB	L	7	1–1	2–2	47, 21
006 (Chi	icago)						Sep 20	Pit	W	5	2-2	1–1	44
ate `	Opp	W/L	Pts	XP-XPA	FG-FGA	Kick-By-Kick	Sep 27	at Sea	W	5	2-2	1–2	53N, 37
ep 10	at GB	W	14	2–2	4–4	40, 39, 28, 30	Oct 4	Det	W	12	6–6	2–2	52, 22
ep 17	Det	W	10	4-4	2–2	32, 45	Oct 18	at Atl	Ĺ	2	2–2	0-0	02, 22
ep 24	at Min	W	13	1–1	4–4	41, 24, 31, 49	Oct 25	at Cin	Ĺ	4	1–1	1–1	22
				4–4					W		3–3		
ct 1	Sea	W	13		3–3	36, 20, 41	Nov 1	Cle		12		3–3	37, 29, 32
ct 8	Buf	W	16	4–4	4–4	42, 43, 32, 41	Nov 8	Arz	Ļ	3	3–3	0–1	48N
ct 16	at Arz	W	6	3–3	1–1	23	Nov 12	at SF	L	6	0-0	2–2	50, 38
ct 29	SF	W	11	5-5	2-2	43, 36	Nov 22	Phi	L	12	0-0	4–5	45, 28, 28, 49,
ov 5	Mia	L	7	1–1	2-2	38, 38							48N
ov 12	at NYG	W	8	5–5	1–1	49	Nov 29	at Min	L	4	1–1	1–1	38
ov 19	at NYJ	W	4	1–1	1–1	20	Dec 6	StL	W	5	2-2	1–1	27
ov 26	at NE	Ĺ	7	1–1	2–3	45N, 46, 32	Dec 13	GB	Ĺ	2	2–2	0-0	
ec 3	Min	W	3	3–3	0-0	1014, 10, 02	Dec 20	at Bal	Ĺ	1	1–1	0-0	
ec 11	at StL	W	6	6–6	0-2	36N, 49N	Dec 28	Min	W	12	3–3	3–4	22, 42, 41, 45N
	TB	W	10						W	13	3–3 4–4		
ec 17				4–4	2–3	38, 37N, 25	Jan 3	at Det	VV			3–3	44, 28, 34
ec 24	at Det	W	14	2–2	4–4	36, 36, 39, 44	TOTALS			105	33–33	24–28	Long: 52
ec 31	GB	L	1	1-1	0-0								
OTALS			143	47-47	32-36	Long: 49	2010 (Ch						
							<u>Date</u>	Орр	W/L	Pts	XP-XPA	FG-FGA	Kick-By-Kick
006 Pos	tseason ((Chicago)				Sep 12	Det	W	7	1–1	2–2	20, 31
ate	Орр	W/L	Pts	XP-XPA	FG-FGA	Kick-By-Kick	Sep 19	at Dal	W	9	3-3	2-2	38, 40
an 14	Sea	W	9	3–3	2–2	41, 49	Sep 27	GB	W	8	2-2	2-3	49N, 25, 19
an 21	NO	W	13	4–4	3–3	19, 43, 24	Oct 3	at NYG	Ë	3	0-0	1–1	40
eb 4	Ind	ï	5	2–2	1–1	44	Oct 10	at Car	W	11	2–2	3–3	28, 53, 43
OTALS	IIIG		27	9–9	6–6	Long: 49	Oct 17	Sea	Ľ	8	2–2	2–3	34, 24, 54N
UIALO			21	3-3	0-0	Luliy. 40							54, 24, J4N
	laacie)						Oct 24	Was	L	2	2–2	0-0	40N
007 (Chi		14.7	ъ.	VD VD	FO FO:	Male Ber 10 1	Nov 7	at Buf	W	2	2–2	0–1	42N
ate	Орр	W/L	<u>Pts</u>	XP-XPA	FG-FGA	Kick-By-Kick	Nov 14	Min	W	9	3–3	2–3	43N, 34, 37
ep 9	at SD	L	3	0-0	1–1	27	Nov 18	at Mia	W	10	1–1	3–3	47, 24, 50
ep 16	KC	W	8	2-2	2-2	47, 38	Nov 28	Phi	W	7	4-4	1–1	23
ep 23	Dal	L	4	1–1	1–1	20	Dec 5	at Det	W	6	3-3	1–1	54
ep 30	at Det	Ĺ	9	3–3	2–3	52N, 49, 41	Dec 12	NE	Ĺ	1	1–1	0-0	
ct 7	at GB	W	9	3–3	2–2	44, 36	Dec 20	at Min	W	16	4–4	4–4	29, 23, 34, 20
ct 14	Min		7	3-3 4-4		32	Dec 26	NYJ	W		4–4 5–5	4–4 1–2	
		L			1–1				VV	8			37, 35N
ct 21	at Phi	W	13	1–1	4–5	39N, 31, 22, 41, 45	Jan 2	at GB	L	3	0-0	1–1	30
ct 28	Det	L	1	1–1	0-1	40N	TOTALS			110	35–35	25-30	Long: 54
lov 11	at 0ak	W	5	2-2	1–2	32, 53N							
lov 18	at Sea	L	11	2-2	3-3	31, 47, 48	2010 Pos	tseason ((Chicago))			
ov 25	Den	W	13	4-4	3-3	24, 44, 39	Date	Opp `	W/L	Pts	XP-XPA	FG-FGA	Kick-By-Kick
ec 2	NYG	Ë	10	1–1	3–3	35, 46, 41	Jan 16	Sea	W	5	5–5	0-0	_,
ec 6	at Was	Ĺ	10	1–1	3–4	48N, 30, 22, 21	<u>Jan 23</u>	GB	i	2	2–2	0-0	
ec 17	at Was	Ĺ	7	1–1	3–4 2–2		TOTALS	uυ		7	7–7	0-0	
						29, 47	IUIALO			,	1-1	0-0	
ec 23	GB	W	9	3–3	2–2	31, 35							
ec 30	NO	W	7	4–4	1–1	39							
OTALS			126	33-33	31-36	Long: 49							



GOULD'S GAME-BY-GAME

2011 (Chi	icago)						2014 (Ch	icago)					
Date	Орр	W/L	Pts	XP-XPA	FG-FGA	Kick-By-Kick	Date	Орр	W/L	Pts	XP-XPA	FG-FGA	Kick-By-Kick
Sep 11	Atl	W	12	3-3	3-3	41, 23, 26	Sep 7	Buf	L	8	2-2	2-2	41, 37
Sep 18	at NO	L	7	1–1	2-2	42, 38	Sep 14	at SF	W	4	4-4	0-0	
Sep 25	GB	L	5	2-2	1–1	25	Sep 22	at NYJ	W	9	3–3	2-2	24, 45
Oct 2	Car	W	10	4–4	2-2	20, 24	Sep 28	GB	L	5	2–2	1–1	23
Oct 10	at Det	L	7	1–1	2-2	44, 49	Oct 5	at Car	L	6	3–3	1–2	35N, 45
Oct 16	Min	W	13	4–4	3-3	51, 26, 22	Oct 12	at Atl	W	7	1–2	2–2	25, 28
Oct 23	at TB	W	6	3–3	1–2	41N, 25	Oct 19	Mia	L	2	2–2	0-0	
Nov 7	at Phi	W	12	3–3	3-3	51, 38, 22	Oct 26	at NE	L	1	1–1	0-0	
Nov 13	Det	W	13	4–4	3–4	43, 35, 43N, 50	Nov 9	at GB	L	2	2–2	0-0	
Nov 20	SD	W	7	4–4	1–1	42	Nov 16	Min	W	3	3–3	0–1	47N
Nov 27	at Oak	L	8	2–2	2–2	50, 53	Nov 23	TB	W	3	3–3	0–1	54N
Dec 4	KC	L	3	0-0	1–2	32, 41N	Nov 27	at Det	L	5	2–2	1–1	35
Dec 11	at Den	L	4	1–1	1–1	57	Dec 4	Dal	L		ACTIVE (Qua		_
Dec 18	Sea	L	2	2–2	0-0		Dec 15	NO	L		ACTIVE (Qua		_
Dec 25	at GB	L	7	1–1	2–3	49N, 35, 30	Dec 21	Det	L		ACTIVE (Qua		_
Jan 1	at Min	W	5	2-2	1–1	27	Dec 28	at Min	L		ACTIVE (Qua		
TOTALS			121	37–37	28–32	Long: 57	TOTALS			55	28–29	9–12	Long: 45
2012 (Chi	icago)						2015 (Ch	icago)					
Date	Орр	W/L	Pts	XP-XPA	FG-FGA	Kick-By-Kick	Date	Орр	W/L	Pts	XP-XPA	FG-FGA	Kick-By-Kick
Sep 9	Ind	W	11	5–5	2–2	35, 26	Sep 13	GB	L	11	2–2	3-3	28, 50, 44
Sep 13	at GB	L	4	1–1	1–1	45	Sep 20	Arz	L	11	2–2	3-3	40, 23, 51
Sep 23	StL	W	11	2-2	3-3	54, 22, 37	Sep 27	at Sea	L	0	0-0	0-0	
Oct 1	at Dal	W	10	4-4	2-2	43, 21	Oct 4	0ak	W	10	1–2	3-3	19, 54, 49
Oct 7	at Jax	W	11	5–5	2-2	32, 31	Oct 11	at KC	W	6	0-0	2–2	44, 30
Oct 22	Det	W	7	1–1	2-3	39, 47N, 21	Oct 18	at Det	L	14	2–2	4-4	27, 23, 38, 29
Oct 28	Car	W	5	2-2	1–2	33N, 41	Nov 1	Min	L	8	2-2	2-3	55, 33, 51N
Nov 4	at Ten	W	15	6-6	3-3	40, 25, 22	Nov 9	at SD	W	2	2-2	0-2	47N, 34N
Nov 11	Hou	L	6	0-0	2-3	51, 24, 48N	Nov 15	at StL	W	13	4-4	3–3	35, 37, 36
Nov 19	at SF	L	1	1–1	0-0		Nov 22	Den	L	9	0-0	3-3	46, 37, 37
Nov 25	Min	W	8	2-2	2-3	47, 39N, 46	Nov 26	at GB	W	5	2-2	1–1	21
Dec 2	Sea	L	5	2-2	1–1	46	Dec 6	SF	L	8	2-2	2-4	40, 51, 40N, 36N
Dec 9	at Min	L	2	2-2	0-0		Dec 13	Was	L	3	3–3	0-1	50N
	PLACED	ON INJ	URED R	ESERVE (Ca	If) ON 12/1	1	Dec 20	at Min	L	5	2-2	1–1	51
TOTALS			96	33-33	21-25	Long: 54	Dec 27	at TB	W	14	2-2	4-4	26, 27, 50, 39
						•	Jan 3	Det	L	8	2-2	2-2	49, 34
2013 (Chi	• ,						TOTALS			127	28-29	33-39	Long: 55
Date	Opp Cip	W/L	Pts 6	XP-XPA	FG-FGA	Kick-By-Kick	2016 (N-	w Vorle C:	onto)				
Sep 8	Cin	W	6	3–3	1–1	58		w York Gi		Dło	VD VDA	EC ECA	Viole Du Viole
Sep 15	Min of Dit	W W	7 10	4–4	1–1	20	Date	Opp ot LAD	<u>W/L</u>	<u>Pts</u> 5	XP-XPA	FG-FGA 1-1	Kick-By-Kick 29
Sep 22	at Pit			4–5	2–2	47, 32	Oct 23	at LAR	W		2–2		29
Dep 29	at Det	L	10	1–1	3–3	34, 28, 25	Nov 6	Phi	W	4	4–4	0-0	
Oct 6	NO NVC	L	4	1–1	1–1	2/ 40 52	Nov 14	Cin	W	3	3–3	0-0	16
Oct 10	NYG	W	9	3–3	2–2	40, 52	Nov 20	Chi et Cle	W	4	1–3	1–1	46
Oct 20	at Was	L	11	5–5	2–3	37, 34N, 49	Nov 27	at Cle	W	3	3–4	0-0	
Nov 4	at GB	W	9	3–3	2–2	24, 27	Dec 4	at Pit	L	2	2–2	0-0	20
Nov 10	Det	L	7	1–1	2–2	25, 32	Dec 11	Dal	W	4	1–1	1–1	39
Nov 17	Bal	W	11	2–2	3–3	20, 46, 38	Dec 18	Det et Dhi	W	5	2–2	1–1	47
Nov 24	at StL	L	3	3–3	0-0	00 40 001 474	Dec 22	at Phi	L	13	1–1	4–4	35, 35, 29, 41
Dec 1	at Min	L	8	2–2	2–4	30, 40, 66N, 47N	Jan 1	at Was	W	7	1–1	2-2	22, 40
Dec 9	Dal	W	13	4–4	3–3	27, 34, 23	TOTALS			50	20–23	10–10	Long: 47
Dec 15	at Cle	W	8	5–5	1–1	23	0040.5		Name V	l- 07	->		
Dec 22	at Phi	L	3	0-0	1–1	50		tseason (FO FO?	Minte Dec Mint
Dec 29	GB	L	4	4–4	0-0	I FC	<u>Date</u>	Орр	W/L	Pts	XP-XPA	FG-FGA	Kick-By-Kick
TOTALS			123	45-46	26-29	Long: 58	Jan 8	at GB	L	<u>7</u>	1-1	2-2	26, 40
							TOTALS			7	1–1	2–2	Long: 40



GOULD'S GAME-BY-GAME

2017 (San Francisco)											
Date	Орр	W/L	Pts	XP-XPA	FG-FGA	Kick-By-Kick					
Sep 10	Car	L	3	0-0	1–1	44					
Sep 17	at Sea	L	9	0-0	3-3	40, 37, 34					
Sep 21	LAR	L	9	3-4	2-2	36, 48					
Oct 1	at Arz	L	15	0-0	5–5	49, 39, 47, 48, 23					
Oct 8	at Ind	L	11	2-2	3-3	28, 43, 40					
Oct 15	at Was	L	6	3-3	1–2	52, 47N					
Oct 22	Dal	L	4	1–1	1–1	42					
Oct 29	at Phi	L	4	1–1	1–2	27B, 50					
Nov 5	Arz	L	4	1–1	1–1	42					
Nov 12	NYG	W	7	4-4	1–1	43					
Nov 26	Sea	L	8	1–1	2-2	38, 42					
Dec 3	at Chi	W	15	0-0	5-5	33, 28, 35, 34, 24					
Dec 10	at Hou.	W	14	2-2	4-4	52, 35, 25, 41					
Dec 17	Ten.	W	19	1–1	6-6	38, 48, 28, 50, 48,					
						45					
Dec 24	Jax	W	8	5–6	1–1	27					
Dec 31	at LAR	W	10	4–4	2–2	33, 48					
TOTALS			145	28-30	39-41	Long: 52					

2018 (Sa	n Francis	co)				
Date	Opp	W/L	Pts	XP-XPA	FG-FGA	Kick-By-Kick
Sep 9	at Min	L	10	1–1	3-3	22, 33, 42
Sep 16	Det	W	12	3-3	3-3	36, 42, 45
Sep 23	at KC	L	7	1–2	2-2	35, 39
Sep 30	at LAC	L	9	3-3	2-2	21, 33
0ct 7	Arz	L	0	0-0	0-1	45N
Oct 15	at GB	L	12	3-3	3-3	46, 44, 43
Oct 21	LAR	L	4	1–1	1–1	51
Oct 28	at Arz	L	7	1–1	2-2	20, 27
Nov 1	0ak	W	10	4-4	2-2	25, 39
Nov 12	NYG	L	11	2-2	3-3	30, 36, 53
Nov 25	at TB	L	3	0-1	1–1	23
Dec 2	at Sea	L	4	1–1	1–1	45
Dec 9	Den	W	8	2-2	2-2	29, 40
Dec 16	Sea	W	14	2-2	4-4	28, 33, 36, 45
Dec 23	Chi	L	9	0-0	3-3	23, 30, 33
Dec 30	at LAR	L	6	3-3	1–1	30
TOTALS			126	27-29	33-34	Long: 53