



### PRESS RELEASE

GILLETTE STADIUM ★ ONE PATRIOT PLACE ★ FOXBORDUGH, MA 02035 ★ 508.384.4203
FAX: 508.543.9053 ★ www.patriots.com ★ http://media.patriots.com

### PATRIOTS CLOSE REGULAR SEASON AGAINST TEXANS

#### MEDIA SCHEDULE

#### WEDNESDAY, DECEMBER 30

10:50 -11:10 a.m. Bill Belichick Press Conference

11:10 -11:55 a.m. Open Locker Room 11:10-11:20 p.m. Tom Brady Availability 1:05 p.m. Practice Availability TBA Houston Conf. Calls

#### **THURSDAY, DECEMBER 31**

11:10 -11:55 p.m. Open Locker Room Approx. 1:00 p.m. Practice Availability

#### FRIDAY, JANUARY 1

11:30 a.m. Practice Availability 1:15 -2:00 p.m. Open Locker Room

2:00-2:15 p.m. Bill Belichick Press Conference

#### 2009 PATRIOTS SCHEDULE

REGULAR SEASON (10-5)								
Mon., Sept. 14	Buffalo	W	25-24					
Sun., Sept. 20 at	N.Y. Jets	L	9-16					
Sun., Sept. 27	Atlanta	W	26-10					
Sun., Oct. 4	Baltimore	W	27-21					
Sun., Oct. 11 at	Denver	L ot	17-20					
Sun., Oct. 18	Tennessee	W	59-0					
Sun., Oct. 25 #	Tampa Bay	W	35-7					
Sun., Nov. 1	BYE WEEK							
Sun., Nov. 8	Miami	W	27-17					
Sun., Nov. 15 at	Indianapolis	L	34-35					
Sun., Nov. 22	N.Y. Jets	W	31-14					
Mon., Nov. 30 at	<b>New Orleans</b>	L	17-38					
Sun., Dec. 6 at	Miami	L	21-22					
Sun., Dec. 13	Carolina	W	20-10					
Sun., Dec. 20 at	Buffalo	W	17-10					
Sun., Dec. 27	Jacksonville	W	35-7					
Sun., Jan. 3 at	Houston	1:00	CBS*					
#Wembley Stadium, Londo	#Wembley Stadium, London, England *Eligible to be flexed							

# Wembley Stadium, Lon	uon, t	ngia	ınu	Eligibi	e to be i	iexeu
AF	C ST	Α	NE	DING	S	
AFC East	W	L	Т	Pct.	PF	PA
@PATRIOTS	10	5	0	.667	400	251
New York Jets	8	7	0	.533	311	236
Miami Dolphins	7	8	0	.467	336	360
Buffalo Bills	5	10	0	.333	228	319
AFC North	w	L	т	Pct.	PF	PA
@Cincinnati Bengals	10	5	0	.667	305	254
Baltimore Ravens	8	7	0	.533	370	248
Pittsburgh Steelers	8	7	0	.533	338	300
Cleveland Browns	4	11	0	.267	222	358
AFC South	w	L	т	Pct.	PF	PA
*Indianapolis Colts	14	1	0	.933	409	277
Houston Texans	8	7	0	.533	354	306
Jacksonville Jaguars	7	8	0	.467	273	357
Tennessee Titans	7	8	0	.467	337	389
AFC West	w	L	т	Pct.	PF	PA
@San Diego Chargers	12	3	0	.800	431	300
Denver Broncos	8	7	0	.533	302	280
Oakland Raiders	5	10	0	.333	184	358
Kansas City Chiefs	3	12	0	.200	250	400
*Clinched Division and @Clinched Division Titl		efiel	d A	dvanta	ge	
CIIIICIICU DIVISIUIT TILI	C					

#### **NEW ENGLAND PATRIOTS (10-5) at HOUSTON TEXANS (8-7)**

Sunday, Jan. 3, 2010 ★ Reliant Stadium (71,054) ★ 1:00 p.m. EDT

The 2009 AFC East Champion New England Patriots will close out their regular-season schedule when they travel to Houston to face the Texans. New England clinched its ninth AFC East Divisional Championship since 1994 and its 12<sup>th</sup> overall division championship with a 35-7 win over Jacksonville last week. It is also the Patriots' seventh division title this decade.

#### NEW ENGLAND PATRIOTS ★ 2009 AFC EAST CHAMPIONS

The Patriots won the AFC East Championship with the victory over Jacksonville last Sunday. New England has now qualified for the playoffs 17 times in its 50-year history. The Patriots have earned 11 playoff berths in the 16 seasons since Robert Kraft purchased the team in 1994, a dramatic contrast to the six total playoff berths that the team earned in its first 34 years of existence. New England has won 12 division crowns and has qualified as a Wild Card team on four occasions (1998, 1994, 1985 and 1976). The Patriots also qualified for the playoffs in 1982 as part of a 16-team tournament following a players' strike.

#### **PLAYOFF POSSIBILITIES**

New England will host a playoff game during the weekend of Jan. 9-10. While Indianapolis has clinched home-field advantage throughout the playoffs and San Diego has clinched a first-round bye, Cincinnati and the Patriots will face one of the seven teams that are still alive in the AFC wild card race (Denver, NY Jets, Baltimore, Houston, Pittsburgh, Miami or Jacksonville). If the Patriots defeat the Texans on Sunday <u>and</u> the Cincinnati Bengals lose on the road to the New York Jets, New England will claim the third seed in the AFC playoffs and will host the AFC's sixth seed in the first round. If the Patriots and Bengals are tied, then the tie breaker will come down to strength of victory to determine the third seed.

#### **ANNUAL ACHIEVEMENTS**

The Patriots are the only team in the NFL to have recorded nine or more wins in each of the last nine seasons. The Patriots won their 10th game of the season last Sunday against Jacksonville and have now won 10 or more games eight times in the last nine seasons.

#### MOST SEASONS OF 9+ WINS SINCE 2001

New England	. 9
Indianapolis	8
Dhiladalphia	7

#### **BROADCAST INFORMATION**

<u>TELEVISION:</u> This week's game will be broadcast to a regional audience by **CBS** and can be seen in Boston on **WBZ-TV Channel 4**. **Kevin Harlan** will handle playby-play duties with **Solomon Wilcots** providing color.

RADIO: 98.5 FM, The Sports Hub, is the flagship station for the **Patriots Radio Network**. A complete listing of the network's 36 stations can be found in this press release. Play-by-play broadcaster **Gil Santos** is in his 33rd season as the voice of the Patriots and will call the action along with Patriots Hall of Famer **Gino Cappelletti**. Santos and Cappelletti are celebrating their 26th season as a tandem.

#### PATRIOTS MEDIA WEBSITE

The Patriots' media-only website, located at <a href="http://media.patriots.com">http://media.patriots.com</a>, will be updated for registered users throughout the postseason with all the latest media information. The media site also serves as the team's primary credentialing system. Media planning on attending the first-round playoff game are encouraged to request playoff credentials online on or before 6 p.m. on Monday Jan. 4, 2010

#### MEDIA CONTACTS

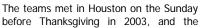
PATRIOTS WEDTA RELATIONS OFFICE. 500-364-4203
Stacey JamesVice President of Media Relations <a href="mailto:staceyi@patriots.com">staceyi@patriots.com</a> 508-384-9105
<b>Aaron Salkin</b> Asst. Director of Media Relations <u>aarons@patriots.com</u> 508-326-6870
Scott BarbozaMedia Relations Assistantscottb@patriots.com 508-384-9195
Christy BerkeryMedia Relations Assistant <a href="mailto:christyb@patriots.com">christyb@patriots.com</a> 508-549-0518
Tara Bertrand    Administrative Assistant    tarab@patriots.com    508-384-4311
<b>Jeff Cournover</b> Dir. of Corporate Communications ieffco@patriots.com508-549-0492



### PATRIOTS VS. TEXANS

#### **SERIES HISTORY**

The Patriots and Texans will meet for the third time since Houston entered the NFL in 2002. The Patriots are 2-0 against the Texans. This week's game will mark New England's second trip to Houston to face the Texans.







Patriots claimed a 23-20 overtime victory in their first of two trips to Reliant Stadium that season (the other was for Super Bowl XXXVIII). Before the Texans joined the league, the Patriots and the Houston Oilers were old foes dating back to the days of the American Football League, playing twice a year from 1960-69 and 33 times

overall before the Oilers moved to Tennessee following the 1996 season.

Regular Season – Patriots 2, Texans 0						
Date	Result	Score	H/A	<u>Stadium</u>		
11/23/03	W ot	23-20	Α	Reliant Stadium		
12/17/06	W	40-7	Н	Gillette Stadium		
	ΤΥ					

The Patriots have an all-time record of 76-46-1 (.622) against the teams that make up the AFC South. It is the only division in the NFL where the Patriots own a winning record against each team. New England owns winning marks against Tennessee (22-16-1), Indianapolis (44-29), Jacksonville (8-1) and Houston (2-0).

#### PATRIOTS VS. AFC SOUTH IN 2009

Date	Opponent	Score
09/18/09	Tennessee	W 59-0
11/15/09	at Indianapolis	L 34-35
12/27/09	Jacksonville	W 35-7

TALE OF THE TAPE						
2009 Regular Season	New England	Houston				
Record	9-5	8-7				
Divisional Standings	1st	2nd				
Total Yards Gained	6,040	5,690				
Total Offense (Rank)	402.7 (2)	379.3 (5)				
Rush Offense	123.1 (11)	88.7 (30)				
Pass Offense	279.5 (4)	290.6 (2)				
Points Per Game	26.7 (7)	23.6 (11)				
Touchdowns Scored	47	41				
Third Down Conversion Po	t. 43.9	40.1				
Total Yards Allowed	4,684	4,881				
Total Defense (Rank)	312.3 (9)	325.4 (14)				
Rush Defense	108.3 (11)	109.1 (13)				
Pass Defense	204.0 (8)	216.3 (17)				
Points Allowed/Game	16.7 (4)	20.4 (15)				
Touchdowns Allowed	30	36				
Third Down Defense (Pct.)		39.3				
Field Goals Made/Attempted	24/29	21/30				
Possession Avg.	33:13	28:05				
Sacks Allowed/Yards Lost	16/90	24/141				
Sacks Made/Yards	30/221	28/173				
Interceptions For/Against	17/12	13/16				
Penalties Against/Yards	77/688	90/798				
Punts/Avg.	53/34.5	65/42.9				
Turnover Differential	+7	-2				

#### TOM BRADY VS. HOUSTON

Tom Brady will make his third career start against Houston. He compiled one of the highest yardage totals of his career in his first start against the Texans.

#### Tom Brady vs. Houston Texans (2-0)

Date	H/A	Α	С	Yd	%	TD		Rating	W/L	Score
11/23/03	Α	47	29	368	.617	2	2	82.6	W ot	23-20
12/17/200	)6 H	23	16	109	.696	2	0	108.8	W	40-7
Totals		70	45	477	.643	4	2	91.2	2-0	
		_								

#### RANDY MOSS VS. HOUSTON

Date	REC	YDS	AVG.	LG	TD
10/10/2004	5	90	18.0	50t	2
12/03/2006	4	44	11.0	21	0
Totals	9	134	14.9	50t	2

#### WES WELKER VS. HOUSTON

Date	REC	YDS	AVG.	LG	TD
09/12/2004	0	0	0.0	0	0
10/01/2006	4	55	13.8	29	0
Totals	4	55	13.8	29	0

#### LAST TIME: PATRIOTS 40, TEXANS 7

	2701 11111211 111111010 10 10 12 12 12 13 13 13						
December 17, 2006	★ Gill	ette Sta	dium (A	tt: 68,7	756)		
	1	2	3	4	Final		
Houston Texans	0	0	7	0	_ 7		
New England Patriots	17	10	7	6	_ 40		

Tom Brady threw touchdown passes to Kevin Faulk and former Texan Jabar Gaffney, while Faulk added a rushing score to tie his career high of two touchdowns in a 40-7 win over Houston. Ellis Hobbs added his first career kickoff return for a touchdown and Stephen Gostkowski booted four field goals. On defense, the Patriots recorded four interceptions against Houston's David Carr and New England scored following each interception, totaling 17 points off turnovers. The Patriots enjoyed a significant advantage in the field position game, with their average drive staring at Houston's 49-yard line, while Houston's best field position was on a drive that began at its own 33-yard line.

#### CONNECTIONS

- Texans injured safety **Eugene Wilson** played for the Patriots from 2003-07.
- Houston WR Andre Davis played for the Patriots in 2005. In 2006, Davis played for the Buffalo Bills with Patriots WR/special teamer Sam Aiken.
- Patriots CB Leigh Bodden (2003-07), Texans WR Andre Davis (2002-04), LB Kevin Bentley (2002-04) injured LB Chaun Thompson (2003-07) and S Brian Russell (2005-06) all played for the Cleveland Browns.
- Russell and Patriots WR Randy Moss played for the Minnesota Vikings from 2002-04.
- Bodden was also teammates with Texans DT Shaun Cody on the Detroit Lions in 2008.
- Patriots RB Laurence Maroney and Texans S Dominique Barber were teammates at Minnesota from 2004 05
- Patriots TE Chris Baker shared tight end duties on the New York Jets with Texan Joel Dreesen in 2005.
- Baker was also teammates on the Jets in 2002 with Texans S Nick Ferguson.
- Patriots WR/QB Isaiah Stanback and Texans CB Jacques Reeves were Dallas Cowboys in 2007.
- Patriots WR/special teamer Sam Aiken played on the Buffalo Bills with Texans G Tutan Reyes in 2006. Reyes was then on the Jacksonville Jaguars from 2007-08 with Patriots RB Fred Taylor.
- Texans P Matt Turk and DT Jeff Zgonina played on the Miami Dlophins with Patriots P Chris Hanson (2000) and TE Chris Baker on the New York Jets (2002).



### PATRIOTS VS. TEXANS

#### CONNECTIONS

- ➤ Texans **DE Tim Bulman** is a Milton, Mass. native and was teammates at Boston College with Patriots **C Dan Koppen** from 2001-02 and **DL Ron Brace** in 2004.
- ➤ Patriots safety Brandon McGowan and Texans backup QB Rex Grossman played for the Chicago Bears from 2005-08.
- > Texans injured **LB Khary Campbell** played on the New York Jets with Pats **TE Chris Baker** from 2002-03 and on the Washington Redskins with **CB Shawn Springs** from 2004-08.
- > Texans backup **QB Dan Orlovsky** grew up in Shelton, Conn., attended the University of Connecticut and was teammates with Patriots **CB Leigh Bodden** on the Detroit Lions in 2008.
- > New England LB Rob Ninkovich and Houston S Bernard Pollard played together for Purdue from 2004-05.
- > Patriots **LB Pierre Woods** and Texans **DE Tim Jamison** were teammates at Michigan from 2004-05.
- > Woods and injured Texan CB Antwaun Molden both claim Cleveland, Ohio as their hometown.
- > Texans T Rashad Butler, WR Andre Johnson, C Chris Myers and TE Eric Winston played college football at Miami (Fla.) with Patriots NT Vince Wilfork and S Brandon Meriweather from 2002-05. Texans WR Andre Johnson was also on the team in 2001 & 2002.
- ➤ Patriots **LB Jerod Mayo** and Texans **RB Arian Foster** played for the University of Tennessee from 2005-07. **Foster** and Patriots **G Stephen Neal** are both from San Diego, Calif.
- > Mayo and Texans Xavier Adibi both hail from Hampton, Va.
- > Patriots **RB BenJarvus Green-Ellis** and Houston **WR Jacoby Jones** claim New Orleans, La. as their hometown.
- > New England **WR Wes Welker** and Houston **DE Antonio Smith** are from Oklahoma City, Okla.
- > Texans Special Teams Coordinator **Joe Marciano** coached tight ends at the University of Rhode Island from 1978-79.

#### STRONG IN THE SECOND HALF

Since 2001, New England has done a remarkable job of finishing the season strong, compiling a 75-20 (.789) record after Nov. 1, including playoff games.

#### PATRIOTS BEFORE AND AFTER NOV. 1, SINCE 2001

<u>Season</u>	Pre-11/1	Post-11/1	<b>Totals</b>	December
2001	3-4	11-1	14-5	4-0
2002	3-4	6-3	9-7	2-2
2003	6-2	11-0	17-2	4-0
2004	6-1	11-1	17-2	3-1
2005	4-3	7-4	11-7	4-0
2006	6-1	8-4	14-5	4-1
2007	8-0	10-1	18-1	5-0
2008	5-2	6-3	11-5	4-0
2009	5-2	5-3	10-5	3-1
Totalc	44 10 ( 700)	75 20 ( 700)	121 20/7	E4122 E/ 0401

#### Totals ........ 46-19 (.708) 75-20 (.789) 121-39(.756)33-5(.868) NOTE: Includes Regular Season and Playoffs

### NFL'S TOP DECEMBER RECORD SINCE 2003 NFL'S TOP DECEMBER RECORDS SINCE 2003

	INI E 3 TOF DECLIVIDE	K KLCOKI
Rk	Team	Record
1	New England Patriots	27-3
2	San Diego Chargers	25-6
3t	Indianapolis Colts	22-8
3t	Philadelphia Eagles	22-8
4t	Pittsburgh Steelers	20-10
4t	Carolina Panthers	20-10

#### TOM BRADY IN DECEMBER

Tom Brady is 29-5 all-time in the month of December. He is 17-1 at home in the month of December. He is 29-3, including the postseason, when the temperature is below 40 degrees.

#### **PATRIOTS WIN GAME NUMBER 10**

Sunday's victory was the Patriots' 10<sup>th</sup> win in 2009. New England has now won 10 or more games eight times in the last nine seasons.

#### 2009 HONORS AND AWARDS

#### **QB Tom Brady**

- AFC Offensive Player of the Week (Wk. 1 vs. Buffalo)
- AFC Offensive Player of the Week (Wk. 6 vs. Tennessee)
- AFC Offensive Player of the Month (October)

#### S Brandon Meriweather

- AFC Defensive Player of the Week (Wk. 7 at Tampa Bay)
- ESPN, Sports Illustrated and Pro Football Weekly midseason All-Pro

#### K Stephen Gostkowski

- AFC Special Teams Player of the Week (Wk. 9 vs. Miami)
- Sports Illustrated midseason All-Pro

#### CB Leigh Bodden

AFC Defensive Player of the Week (Wk. 11 vs. New York Jets)

#### **SOLID PLAY IN JANUARY**

The Patriots will play a regular-season game in the month of January for the seventh time in team history and have won five of their previous six regular-season games in the month. Under head coach Bill Belichick, the Patriots are 3-1 in regular-season games in January, with the only loss coming in the 2005 regular-season finale, a 28-26 loss against Miami at Gillette Stadium.

#### **REGULAR-SEASON GAMES IN JANUARY (5-1)**

Date	Opponent	W/L	Score	<u>Stadium</u>
01/01/06`	Miami	L	26-28	Gillette Stadium
01/02/05	San Francis	co W	21-7	Gillette Stadium
01/06/02	at Carolina	W	38-6	Ericsson Stadium
01/02/00	Baltimore	W	20-3	Foxboro Stadium
01/02/94	Miami	W (ot)	33-27	Foxboro Stadium
01/02/83	Buffalo	W	30-19	Schaefer Stadium

#### **DIVISION CHAMPIONSHIP AND PLAYOFF NOTES**

The Patriots won the AFC East Championship with the victory over Jacksonville last Sunday. New England has now qualified for the playoffs 17 times in its 50-year history. The Patriots have earned 11 playoff berths in the 16 seasons since Robert Kraft purchased the team in 1994, a dramatic contrast to the six total playoff berths that the team earned in its first 34 years of existence. New England has won 12 division crowns and has qualified as a Wild Card team on four occasions (1998, 1994, 1985 and 1976). The Patriots also qualified for the playoffs in 1982 as part of a 16-team tournament following a players' strike.

#### PATRIOTS PLAYOFF SEASONS (17)

Piayott					
Year Ho	ow Qualified	Seed	Record	Result	
2009	<b>Division Champions</b>	?	?-?	?????	
2007	<b>Division Champions</b>	1	2-1	AFC Champions	
2006	<b>Division Champions</b>	4	2-1	AFC Finalist	
2005	<b>Division Champions</b>	4	1-1	AFC Divisional Round	
2004	<b>Division Champions</b>	2	3-0	Super Bowl Champions	
2003	<b>Division Champions</b>	1	3-0	Super Bowl Champions	
2001	<b>Division Champions</b>	2	3-0	Super Bowl Champions	
1998	Wild Card	6	0-1	Wild Card Round	
1997	<b>Division Champions</b>	3	1-1	AFC Divisional Round	
1996	<b>Division Champions</b>	2	2-1	AFC Champions	
1994	Wild Card	5	0-1	Wild Card Round	
1986	<b>Division Champions</b>	3	0-1	AFC Divisional Round	
1985	Wild Card	5	3-1	AFC Champions	
1982*	16-Team Format	7	0-1	First Round	
1978	<b>Division Champions</b>	2	0-1	AFC Divisional Round	
1976	Wild Card	4	0-1	Wild Card Round	
1963	<b>Division Champions</b>		1-1	AFL Finalists	
*-Strike Year					

#### PATRIOTS FINISH PERFECT AT HOME

The Patriots closed the regular-season home schedule with a perfect 8-0 record at Gillette Stadium, earning their fourth overall undefeated record at home. The first three times the Patriots went undefeated at home in the regular season (2003, 2004 and 2007) they advanced to the Super Bowl. Since 2003, the Patriots possess a 54-9 (.857) overall record at home, including a 7-0 record at home in the playoffs. The Patriots own an overall record of 60-12 (.833) at Gillette Stadium. The Patriots are the only AFC team to go undefeated at home in 2009.



### LAST WEEK: PATRIOTS-JAGUARS

#### **PATRIOTS 35, JAGUARS 7**

December 27, 2009 \* Gillette Stadium

 Jacksonville Jaguars
 1
 2
 3
 4
 Final

 Vew England Patriots
 7
 21
 0
 7
 7

The Patriots clinched the AFC East Division title with a dominating 35-7 victory over the Jacksonville Jaguars to improve to a perfect 8-0 record at Gillette Stadium this year.

QB Tom Brady completed 23 of 26 pass attempts for 267 yards, including four touchdown passes. WR Randy Moss caught three of the touchdown passes, including two in the first half. WR Wes Welker finished with 13 receptions for 138 yards and RB Sammy Morris added 95 yards on 12 carries, including a 55-yard run in the second quarter that helped position the Patriots for his 1-yard touchdown run.

Defensively, S Brandon Meriweather and CB Shawn Springs came up with two big interceptions to stop Jacksonville drives deep into New England territory.

Jacksonville ended New England's first drive of the game at the 1-yard line on a RB Laurence Maroney fumble. The Jaguars failed to capitalize on the turnover when they were stopped on a fourth-down attempt in their own territory. New England responded by moving to the two-yard line where Brady connected with Moss on a touchdown pass for a 7-0 first quarter lead.

The Patriots scored 21 points in the second quarter to take a commanding 28-0 halftime lead.

Late in the first quarter, Jacksonville had an impressive drive to the New England 42-yard line before Meriweather intercepted QB David Garrard and returned it 56 yards to the 27-yard line to help set up the Patriots' second score. Two plays later Brady put the Patriots up 14-0 with a 26-yard touchdown pass to TE Chris Baker on the first play of the second quarter. Morris' 55-yard run helped set up the Patriots' next score for a 21-0 lead, and then Brady led a seven-play, 67-yard drive that ended in a 6-yard touchdown pass to Moss for a 28-0 lead.

Jacksonville opened the second half with a 16-play, 69-yard drive that took 8:34 off the clock before Springs registered his first interception as a Patriot at the New England two-yard line to end the scoring threat. New England responded with a 10-play, 90-yard drive that culminated with a 17-yard touchdown pass to Moss for a 35-0 lead.

The Jaguars finally got on the scoreboard on the next series, but the Patriots took 12 minutes off the clock on their next possession to preserve the victory.

#### PATRIOTS ARE PERFECT AT HOME

The Patriots closed the regular-season home schedule with a perfect 8-0 record at Gillette Stadium, earning their fourth overall undefeated record at home. The first three times the Patriots went undefeated at home in the regular-season (2003, 2004 and 2007) they advanced to the Super Bowl. Since 2003, the Patriots possess a 54-9 (.857) overall record at home, including a 7-0 record in the playoffs. The Patriots own an overall record of 60-12 (.833) at Gillette Stadium.

#### WES WELKER BREAKS HIS OWN RECORD FOR MOST RECEPTIONS BY A PATRIOTS PLAYER IN A SINGLE SEASON

Wes Welker broke his own record for most receptions in a season on a three-yard completion in the second quarter to surpass the 112 receptions he had in 2007. He finished the game with 13 to give him 122 receptions for the season. Welker owns the Patriots three highest single-season reception totals with 122 in 2009, 112 in 2007 and 111 in 2008.

#### WELKER TIES NFL RECORD FOR MOST 10-PLUS RECEPTIONS IN A SINGLE SEASON

Welker had his seventh 10-plus reception game of the 2009 season to tie the NFL record for most 10-plus reception games in a single season. Andre Johnson of the Houston Texans had seven 10-plus reception games in 2008. The 10-plus receptions today marked the 11<sup>th</sup> time in his career that Welker has reached 10 or more receptions in a game.

#### MOSS HAS 35<sup>TH</sup> GAME WITH 2-PLUS TDS

WR Randy Moss had his 35<sup>th</sup> NFL game with two or more touchdowns, including his third this year, after finishing with three against Jacksonville. The 35 games with two or more touchdowns are second in NFL history to Jerry Rice's 44. Moss has 14 games with two or more touchdowns as a member of the Patriots.

#### MOSS HAS NINTH CAREER THREE-PLUS TO GAME

Moss' three-touchdown game was the second time in 2009 that he has had three touchdowns in a game. He also had three vs. Tennessee (10-18). He now has nine games in his career with three or more touchdowns, including four games with three or more as a member of the Patriots.

#### **BRADY REACHES 25 TOUCHDOWNS**

QB Tom Brady threw his 25<sup>th</sup> touchdown of the season on a twoyard pass to WR Randy Moss in the first quarter. It is the fifth time in his career that he has thrown 25 or more touchdowns in a season. Brady's five seasons with at least 25 touchdowns are tied with Drew Brees for fifth-most in NFL history.

#### MOST SEASONS WITH 25-PLUS TOUCHDOWN PASSES

12 Peyton Manning

11 Brett Favre

7 Dan Marino

Joe Montana

5 Tom Brady

5 Drew Brees

#### **BRADY REACHES 4,000 PASSING YARDS**

Brady posted his team-record third season with over 4,000 passing yards. Brady was tied with Drew Bledsoe with two 4,000-yard seasons. Brady had 4,110 yards passing in 2005 and a team-record 4,806 passing yards in 2007. He is the ninth NFL player to have three 4,000-yard seasons. He entered the Jacksonville game needing 55 yards to reach the milestone and reached 4,000 yards on a 26-yard touchdown pass to TE Chris Baker in the second quarter. He now has 4,212 yards passing for the season.

### BRADY HAS 12<sup>TH</sup> FOUR-PLUS TD GAME OF HIS CAREER

Brady threw for four touchdowns in the game. It is the 12th time in his career he has thrown for four or more touchdowns in a single game and his second game with four or more touchdowns in 2009 after a six-touchdown game against Tennessee (10-18). It was Brady's seventh game in 2009 with two or more touchdowns and his fourth game with three or more.

### MERIWEATHER SETS CAREER-HIGH WITH FIFTH INTERCEPTION OF THE SEASON

Brandon Meriweather set a career-high with his fifth interception of the season in the first quarter. His previous best was four interceptions in 2008.

#### SAMMY MORRIS TIES CAREER HIGH WITH 55-YARD RUN

RB Sammy Morris tied a career-high with a 55-yard run in the second quarter. He also had a 55-yard run in 2006 with Miami in a game at Detroit (11-23-06). It is the longest run of the season for the Patriots, besting a 45-yard touchdown run by RB Laurence Maroney vs. Tennessee (10-18). It is the longest run by a Patriots player since Maroney scored on a 59-yard touchdown run vs. Miami on Dec. 23, 2007.



### Inside The Numbers

#### WHAT TO LOOK FOR THIS WEEK

#### **WES WELKER**

1

The number of 10-plus reception games Wes Welker needs in 2009 to break the single-season NFL record. Welker has seven 10-plus reception games in 2009 and is tied with Houston's Andre Johnson, who had seven in 2008.

Ί

The number of receptions Wes Welker (122) needs to match Herman Moore (Detroit in 1995) for the second most receptions in a single season in NFL history. Marvin Harrison set the record with 143 in 2002.

157

The number of receiving yards Wes Welker (1,336) needs to match New England's single-season record of 1,493 set by Randy Moss in 2007.

#### TOM BRADY 1

The number of 300-yard passing games Tom Brady (7) needs to match his single-season high. He had eight 300-yard games in 2007

2

The number of touchdown passes Tom Brady (28) needs to register his second season with 30 or more touchdowns. He had a team-record 50 in 2007.

#### **STREAKING**

2

The number of consecutive seasons Randy Moss has recorded 10 or more touchdown catches to become the first Patriots player with three seasons of 10-plus TD catches. He had 23 in 2007, 11 in 2008 and has an NFL-leading 13 in 2009. His nine seasons of 10 or more touchdowns tie Jerry Rice for the NFL record.

9

The number of consecutive seasons in which the Patriots have won nine or more regular-season games. They are the only team in the NFL to have won at least nine games in each of the last eight seasons entering 2009.

23

The number of consecutive home games the Patriots have won when Tom Brady starts, including the postseason.

#### 169

The number of consecutive home games the Patriots have sold out. The streak includes every preseason, regular-season and playoff game since the 1994 regular-season opener.

#### **ACCOMPLISHMENTS**

3

Wes Welker and Randy Moss became the first Patriots to have back-to-back 1,000-yard seasons last season and have now stretched that to three straight 1,000 yard seasons after both went over 1,000 yards at Miami three weeks ago.

3

The number of seasons that Wes Welker has reached 100 receptions (122 in 2009) to join Marvin Harrison (4), Jerry Rice (3) and Herman Moore (3) as the only players to catch 100 passes in three consecutive seasons.

7

The number of NFL receivers who have reached 14,000 receiving yards. Randy Moss became the seventh player to reach the milestone and now has 14,126 receiving yards.

7

The number of seasons that Tom Brady has passed for more than 3,000 yards to tie the team record with Drew Bledsoe.

9.4

The number of receptions per game that WR Wes Welker is averaging in 2009. He currently has 122 receptions despite

#### **ACCOMPLISHMENTS (continued)**

missing two games due to injury. He is on pace to finish with 131 receptions which would rank second in NFL history to Marvin Harrison's record of 143.

10

The number of seasons that Randy Moss has reached 1,000-yards receiving. He joins Jerry Rice (14 seasons) as the only players in NFL history to record 10 seasons with 1,000 receiving yards.

11

The number of NFL receivers who have reached 900 career receptions. Moss became the 11<sup>th</sup> player to reach the milestone and now has 917 career receptions.

14

The number of times Tom Brady has earned AFC Offensive Player of the Week honors, after earning the award for his 378-yard passing effort in the Patriots' come-from-behind 25-24 win on opening week vs. Buffalo and for a six-TD effort vs. Tennessee.

30

The number of regular season 300-yard passing games by Tom Brady, a new team record. Brady's seven 300-yard games in 2009 moved him past Drew Bledsoe (26) for the team record.

31

The number of NFL players who have reached 30,000-yards passing yards after Tom Brady reached the milestone at Miami. Brady now has 30,391 passing yards.

64

The number of 100-yard receiving games by WR Randy Moss, which ranks second in NFL history to WR Jerry Rice's 76 100-yard receiving games.

#### THE KRAFT ERA

3

The number of Super Bowl championships the Patriots have won since Robert Kraft purchased the team in 1994. That mark is the highest total in the NFL over that span. Only Denver (2; 1997 and 1998) and Pittsburgh (2; 2005 and 2008) have won multiple Super Bowl titles since 1994.

5

The number of conference championships the Patriots have won since Robert Kraft purchased the team in 1994. That mark is the highest total in the NFL over that span. Pittsburgh has won three conference titles since 1994.

17

The number of playoff games the Patriots have won since Robert Kraft purchased the team in 1994. That mark is the highest total in the NFL over that span. Pittsburgh ranks second with 15 playoff wins over that span.

24

The number of playoff games the Patriots have appeared in since 1994. The mark is the highest in the NFL, ahead of the 23 games played by Pittsburgh.

#### THE BELICHICK ERA

4

Bill Belichick is one of just 4 coaches to win three championships since the Super Bowl era began. Belichick joins three members of the Pro Football Hall of Fame in the exclusive club (Chuck Knoll 4, Joe Gibbs 3, and Bill Walsh 3). Belichick is the only coach to win three Super Bowls in the post-1993 salary cap era.

#### 107-36

The Patriots' regular-season record since 2001 under Head Coach Bill Belichick. Under Belichick, the Patriots have won 74.8 percent of their regular-season games, recording the highest winning percentage of any major American professional sports team over that span.



### ROBERT KRAFT NEWS & NOTES

Since Robert Kraft purchased the team in 1994, the Patriots have experienced one of the most dramatic turnarounds in the history of sports. In 15 seasons of ownership, Kraft has transformed one of the league's least successful clubs into what many observers view as a model NFL franchise. In the five



seasons immediately preceding his purchase (1989-93), the Patriots were a moribund team, winning just 19 of 80 games (.311 pct.) and recording the worst record in the NFL over that span. When he bought the franchise on Jan. 21, 1994, Kraft announced his intention to bring a championship to New England, a tall order considering the team's previous success rate. But under Kraft's leadership, the Patriots have won nine division titles, five conference crowns and three Super Bowl championships. The Patriots have made five Super Bowl appearances since Kraft purchased the team, a period during which no other NFL franchise has earned more than three berths.

	Pre-Kraft		Kraft Era
	<u> 1960-93</u>	<u> 1989-93</u>	<u> 1994-09</u>
Overall Record	225-276-9	19-61	183-96
Winning Pct.	.450	.311	.656
Super Bowl Titles	0	0	3
Conference Titles	1	0	5
Division Titles	3	0	9
Playoff Seasons	5	0	10
Playoff Record	4-6		17-7
Home Playoff Games	1	0	11
Home Playoff Record	0-1		11-0

#### A CHAMPIONSHIP TRADITION

The Patriots, the Los Angeles Lakers and the San Antonio Spurs are the only teams from the four major professional sports leagues to have won three titles since 2001.

#### **MULTIPLE LEAGUE CHAMPIONSHIPS SINCE 2001**

Team	League	Titles
New England Patriots	NFL	3
Los Angeles Lakers	NBA	3
San Antonio Spurs	NBA	3
Boston Red Sox		

#### CHAMPIONSHIP GAME/SERIES APPEARANCES SINCE 1994

<u>Team</u>	League	<u>Appearances</u>
New York Yankees		
Los Angeles Lakers	NBA	6
Detroit Red Wings	NHL	6
New England Patriots		
San Antonio Spurs	NBA	4
New Jersey Devils	NHL	4

#### SELLOUT STREAK

In the early 1990s, the Patriots seemed destined for relocation until Robert Kraft's purchase of the team rejuvenated local interest. In 1991, the season ticket base was just 17,635, barely enough to support the club. Now, the season-ticket base stands at a capped total of 61,759 and more than 50,000 fans are on a waiting list. The Patriots have sold out 169 consecutive home games (dating back to the 1994 regular-season opener).

#### **SUCCESS STORY**

Since Robert Kraft purchased the team in 1994, the Patriots have been one of the NFL's elite franchises. Over the first 16 seasons of Kraft's ownership, the Patriots own the NFL's highest winning percentage and have won more Super Bowl titles, more conference championships and more playoff games than any other NFL team. The Patriots have now won 9 or more games in 13 of the 16 seasons that Robert Kraft has owned the team.

#### SINCE ROBERT KRAFT PURCHASED THE TEAM IN 1994...

TOTAL VICTORIES SINC	E 1994	(Incl.	Postse	ason)
New England Patriots				183
Pittsburgh Steelers				174
Green Bay Packers				170
Indianapolis Colts				169
Denver Broncos				161
Philadelphia Eagles				155
WINNING PERCENTAGE S	NCE 19	94 (In	cl. Pos	tseas
<u>Team</u>	W	L	T	F
New England Patriots	183	96	0	
Pittshurah Steelers	174	103	1	

ream	VV	L		PCI.
New England Patriots	183	96	0	.656
Pittsburgh Steelers	174	103	1	.628
Green Bay Packers	170	104	0	.620
Indianapolis Colts	169	105	0	.617
Denver Broncos	161	107	0	.601
Philadelphia Eagles	155	118	2	.567
Minnesota Vikings	149	118	0	.558

on)

#### SUPER BOWL CHAMPIONSHIPS SINCE 1994

New England Patriots	3
Pittsburgh Steelers	2
Denver Broncos	2
9 Teams	1

#### CONFERENCE CHAMPIONSHIPS SINCE 1994

New England Patriots	5
Pittsburgh Steelers	3
Denver Broncos	2
Green Bay Packers	2
St. Louis Rams	2
16 Teams	1

#### PLAYOFF VICTORIES SINCE 1994

New England Patriots	17
Pittsburgh Steelers	15
Green Bay Packers	11
Philadelphia Eagles	.11
Indianapolis Colts	. 9

#### PLAYOFF GAMES PLAYED SINCE 1994

New England Patriots	24
Pittsburgh Steelers	23
Green Bay Packers	
Philadelphia Eagles	
Indianapolis Colts	
Denver Broncos	
San Francisco 49ers	13

#### PLAYOFF SEASONS SINCE 1994

Indianapolis Colts	12
New England Patriots	11
Green Bay Packers	11
Philadelphia Eagles	10
Pittsburgh Steelers	
Dallas Cowboys	9

#### **PLAYOFF WINNING PERCENTAGE SINCE 1994**

Team	W	L	Pct.
New England Patriots	17	7	
Arizona Cardinals	4	2	666
Pittsburgh Steelers	15	8	652
Baltimore Ravens	7	4	636
Denver Broncos	8	5	615
Carolina Panthers	6	4	600

#### **ANNUAL ACHIEVEMENTS**

The Patriots have won more than half of their games for the ninth straight year with a 10-5 record heading into the final week of the season. They are the first team to win more than half of their games in nine straight seasons since free agency began in 1993. The Patriots are the fifth team to win more than half of their games in nine straight seasons since the 1970 AFL-NFL merger, joining the 49ers (16 straight from 1983-1998), the Cowboys (16 straight from 1970-85), the Raiders (11 straight from 1970-80) and the Steelers (9 straight from 1972-80).



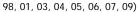
### **BILL BELICHICK NEWS & NOTES**

#### THE HEAD COACH

Overall Record: 163-95 (.632) Regular Season: 148-91 (.619)

Postseason: 15-4 (.789)

With Patriots overall: 126-50 (.716) Overall since 2001: 121-39 (.756) Super Bowl Titles: 5 (86, 90, 01, 03, 04) Conf. Titles: 7 (86, 90, 96, 01, 03, 04, 07) Division Titles: 14 (75, 78, 86, 89, 90, 96,





Bill Belichick is the only head coach in NFL history to win three Super Bowl titles in a four-year span. He spent 20 years as an assistant coach in the NFL and this is his 15th season as a head coach. According to the Elias Sports Bureau, he is the only man in NFL history to serve 20 or more seasons as an assistant coach and at least 15 seasons as a head coach. Over a 100-game span from 2003-08, Belichick directed the team to an 82-18 record, marking the best 100-game span for any team in NFL history. In the 2007 season, Belichick led the Patriots to the fourth undefeated and untied regular season in the NFL's 88-year history and the first since the NFL established a 16-game schedule in 1978. He has led the Patriots to the Super Bowl four times in the last eight seasons and has produced seven division championships in the last nine seasons, including five straight from 2003-07. Belichick's Patriots teams own the all-time NFL records for consecutive total victories (21 from 2003-04), consecutive regular-season victories (21 from 2006-08) and consecutive playoff victories (10 from 2001-05). Belichick owns the second-best postseason record in NFL history (15-4) and is the winningest NFL head coach since 2001 (121-39). From 2003-04, he directed the Patriots to back-to-back Super Bowl titles while posting consecutive 17-win campaigns. Belichick has spent more seasons in the league than any other current NFL head coach, and in that time has been a part of five Super Bowl championship teams. His overall record of 126-50 with the Patriots gives him the most victories and the best winning percentage of any head coach in franchise history.

#### **ELITE COMPANY**

Bill Belichick is one of nine NFL head coaches to win three or more championships since the league began postseason play in 1933. With the Patriots' victory in Super Bowl XXXIX, Belichick joined an exclusive club in which each of the eight other members has been enshrined in the Pro Football Hall of Fame.

#### HEAD COACHES WITH THREE OR MORE NFL TITLES (Listed alphabetically)

Head Coach	Championship Team(s)
Bill Belichick	<b>New England Patriots</b>
Paul Brown	Cleveland Browns
Weeb Ewbank	Baltimore Colts, New York Jets
Joe Gibbs	Washington Redskins
George Halas	Chicago Bears
Curly Lambeau	Green Bay Packers
Vince Lombardi	Green Bay Packers
Chuck Noll	Pittsburgh Steelers
Bill Walsh	San Francisco 49ers

#### **BELICHICK'S PATRIOTS RENAISSANCE**

Any successful project requires a sound plan and once head coach Bill Belichick implemented his design on the Patriots, his approach has given him the best record of any NFL head coach who has coached at least 40 games since 2001.

#### NFL COACHES' RECORDS SINCE 2001

Coach	Team	W	L	Т	Pct.
Bill Belichick	NE	121	39	0	.756
Tony Dungy	TB/IND	101	41	0	.711
Wade Phillips	ATL/DAL	34	17	0	.667
Bill Cowher	PIT	70	35	1	.665
Mike Tomlin	PIT	33	18	0	.647
Andy Reid	PHI	100	56	1	.640
Mike Martz	STL	46	29	0	.613

#### BELICHICK WINS 100<sup>th</sup> REGULAR-SEASON GAME **WITH PATRIOTS**

The Patriots' victory over Oakland on Dec. 14, 2008 was Bill Belichick's 100th regular-season victory as Patriots head coach. His 100th victory came in his 142nd regular-season game as head coach only three NFL coaches have won their 100th game with a team in fewer tries - Oakland's John Madden (136 games), Miami's Don Shula (137) and Cleveland's Paul Brown (138).

#### AMONG THE GREATS

Coach Belichick has recorded 163 career wins and is one of 15 coaches in NFL history to win 160 or more games. Belichick owns a career winning percentage of .632, which is third alltime, behind George Halas (.682), and Don Shula (.666).

#### TOP WINNING PERCENTAGE AMONG HEAD COACHES WITH AT LEAST 150 WINS (INCL. POSTSEASON)

Head Coach	Team(s)	Years	W	L	T	Pct.
George Halas	CHI	1920-29,33-41,46-55,58-67	324	151	31	.682
Don Shula	BAL/MIA	1963-95	347	173	6	.666
Bill Belichick	CLV/NE	1991-95,00-09	163	95	0	.632
Curly Lambeau	GB/CHC/WAS	1921-53	229	134	22	.630
Joe Gibbs	WAS	1981-92,04-07	171	101	0	.629
NOTE WEST	terms and a design to	A CONTRACTOR OF STREET		P	L - 16 - 1 -	Late Land

#### **SUPER SUCCESS**

Bill Belichick is one of just four head coaches to win three Super Bowl championships. Belichick is the only coach to win three Super Bowls in the post-1993 salary cap era.

#### MOST SUPER BOWL VICTORIES

Head Coach	Team	Titles	Seasons
Chuck Noll	PIT	4	1974, 1975, 1978, 1979
Bill Belichick	NE	3	2001, 2003, 2004
Joe Gibbs	WAS	3	1982, 1987, 1991
Bill Walsh	SF	3	1981, 1984, 1988
NOTE: Sorted by most re-	cent championship	Super Rowls have	determined NEL champion since 1966

#### **PLAYOFF SUCCESS**

Coach Belichick has won 15 career playoff games, a total that is the fifth-highest by a head coach in NFL history.

#### MOST PLAYOFF WINS BY AN NFL HEAD COACH

Coach	Team(s)	Wins
Tom Landry	Dallas Cowboys	20
	Baltimore Colts, Miami Dolphins	
Joe Gibbs	Washington Redskins	17
Chuck Noll	Pittsburgh Steelers	16
Bill Belichick .	Cleveland Browns, New Engla	nd Patriots15

#### POSTSEASON PROWESS

Bill Belichick is the second winningest head coach in NFL playoff history, trailing only the legendary Vince Lombardi, whose name is emblazoned on the Super Bowl trophy.

#### BEST POSTSEASON RECORDS IN NEL HISTORY

Head Coach	Team(s)	W	L	Pct.	
Vince Lombardi	GB/WAS	9	1	.900	
Bill Belichick	CLE/NE	15	4	.789	
TOPS IN TEAM HISTORY					

Bill Belichick is the most successful head coach in Patriots history. He has recorded more wins (126) and a higher winning percentage (.716) than any of the 13 previous head coaches.

#### WINNINGEST HEAD COACHES IN PATRIOTS HISTORY

		Career	Overall	Playoff
Coach	Years	Winning Pct.	W-L-T	W-L
Bill Belichick	2000-09	.716	126-50-0	14-3
Raymond Berry	1984-89	.554	51-41-0	3-2
Pete Carroll	1997-99	.549	28-23-0	1-2
Ron Meyer	1982-84	.529	18-16-0	0-1



### **QB** Tom Brady News & Notes

#### RECORDING SUCCESS

Tom Brady has quarterbacked the Patriots to victories in 97 of his 126 career regularseason starts, compiling a .770 winning percentage and giving him the best record of any quarterback in the Super Bowl Era (since 1966). Including his 14-3 record in the playoffs, he is 111-32 (.776) as a starter.



#### TOP WINNING PERCENTAGES IN SUPER BOWL ERA

(Since 1966, Minimum 50 Starts, Regular Season Only)

<u>Player</u>	Team(s)	Years	W	L	T	Pct.
Tom Brady	NE	2000-09	97	29	0	.770
Roger Staubach	DAL	1969-79	85	29	0	.746
Joe Montana	SF/KC	1979-94	117	47	0	.713

#### **ACTIVE QUARTERBACKS WINNING PERCENTAGE**

Minimum 32 Starts (two full seasons), Regular Season Only

Quarterback	Team(s)	W	L	T	Pct.
Tom Brady	NE	97	29	0	.770
Philip Rivers	SD	45	18	0	.714
Peyton Manning	IND	120	56	0	.682
Ben Roethlisberger	PIT	47	22	0	.681

#### **BRADY:OVER 4,000 YARDS AND 25 TDS**

Tom Brady posted his team-record third season with 4,000 yards with his 267 yards vs. Jacksonville last Sunday. Brady was tied with Drew Bledsoe with two 4,000-yard seasons. Brady had 4,110 yards passing in 2005 and a team-record 4,806 yards in 2007. He became the ninth NFL player to have three 4,000-yard seasons.

Brady currently has 28 touchdown passes for his fifth season with 25 or more touchdowns. He is tied with Drew Brees for the fifth most seasons with 25 or more touchdowns.

#### MOST SEASONS WITH 25-PLUS TOUCHDOWN PASSES

12 Peyton Manning 6 Joe Monata 11 Brett Favre 5 Tom Brady 7 Dan Marino 5 Drew Brees

TOM BRADY'S RECORD AS A STARTER						
101112		Playoffs				
Overall:		14-3				
Home:	54-10	8-0 .	62-10			
Road:	43-19	6-3* .	49-22*			
By Yardage Tot	al					
Less than 200:	23-11	3-0 .	26-11			
200-299:	48-14	9-2 .	57-16			
300 or more:	26-4	2-1 .	28-5			
Other Records						
On Artificial Turf:	46-4	4-1 .	50-5			
Temp. Below 40:.	21-3	8-0 .	29-3			
Thanksgiving or la	ater:37-8	14-3 .	51-11			
		10-2 .				
		9-2 .				
Overtime:	6-1	1-0 .	7-1			
		6-2 .				
Final margin <4 p	ots:16-7	6-1 .	22-8			
		6-0 .				
*-Includes three Supe	er Bowls at neutral site	es				

#### WINNINGEST COACH/QB TANDEM

Bill Belichick and Tom Brady are 97-29 (.770) as a head coachstarting quarterback tandem, marking the best winning percentage of any coach-quarterback tandem since the 1970 AFL-NFL Merger. In the playoffs, the tandem is 14-3 (.824), for an overall record of 111-32 (.776)

#### WINNINGEST COACH/QB TANDEMS SINCE 1970 (Regular Season Only)

Quarterback/Head Coach	Team	W	L	T_	Pct.
Tom Brady/Bill Belichick	NE	97	29	0	.770
Ken Stabler/John Madden	OAK	60	19	1	.756
Jim McMahon/Mike Ditka	CHI	46	15	0	.754
Peyton Manning/Tony Dungy	IND	73	24	0	.753

#### **BRADY HAS SEVEN 300-YARD GAMES**

Brady has seven 300-yard games in 2009. He had a streak of five consecutive 300-yard games snapped at New Orleans. Brady set a team record with eight 300-yard games in 2007. The NFL record for most 300-yard games in a single-season is 10 by Rich Gannon (2002) and Drew Brees (2008).

#### BRADY IS PATRIOTS ALL-TIME LEADING PASSER

Tom Brady passed Drew Bledsoe on an 11-yard completion to Sam Aiken in the third quarter of the New Orleans (11/30) game to become the Patriots all-time passing leader.

#### PATRIOTS ALL-TIME LEADING PASSERS

	FAIRIOISALL	- I I IVIL	LLADING	FASSEN	
Player	YEARS	ATT	COMP	YARDS	
Tom Brady	2000-09	4,192	2,655	30,658	
Drew Bledsoe	1993-01	4,518	2,544	29,657	
Steve Grogan	1975-90	3.593	1.879	26.886	

#### **BRADY REACHES 30,000 YARD MILESTONE**

Brady became the 31st player in NFL history to reach 30,000 passing yards with his performance at Miami (12/6)

#### BRADY HAS 3 TD PASSES OF 80 OR MORE YARDS

Brady's 81-yard TD pass to WR Sam Aiken at Miami. (11/8) was his third pass of 80 or more yards and the third longest of his career, behind his 91-yard TD pass to WR David Patten at Indianapolis (10/21/01) and an 82-yard TD pass to WR Troy Brown at Miami (10/19/03)

#### **200 TOUCHDOWNS**

Brady became the 27th player in NFL history to reach 200 touchdowns with his 36-yard touchdown pass to TE Chris Baker in the fourth quarter of the Atlanta game (9/27). Brady reached the milestone in a short period of time. His 225 career NFL touchdowns are 20<sup>th</sup> on the NFL list.

#### NFL RECORD BOOK / FASTEST TO 200 TOUCHDOWN PASSES

Games	Player	Team(s)	NFL Debut	200th TD
89	Dan Marino	Miami	09/19/83	09/17/89
106	Peyton Manning	Indianapolis	09/06/98	11/21/04
107	Brett Favre	Atlanta/Green Bay	10/27/91	11/15/98
116	Tom Brady	New England	11/23/00	09/27/09
121	Johnny Unitas	Baltimore Colts	1956	1963

#### **BRADY'S COMEBACKS**

Brady has engineered 29 career game-winning performances to lead his team to a victory from a fourth-quarter deficit or tie. He has accomplished the feat 23 times in the regular season and six times in the playoffs. 

TOM BRADY'S GAME-WINNING PERFORMANCES (29)									
Time Remaining Passing Statistics^				^					
Date	Opp.	Score	in Reg.	Att	Cmp	Yds	TD	Int	Final
09/14/09	BUF	13-24	5:32	11	13	112	2	0	25-24
12/29/07	at NYG	23-28	15:00	12	8	130	1	0	38-35
12/03/07	at BAL	17-24	14:25	17	7	113	1	0	27-24
11/25/07	PHI	24-28	15:00	16	11	109	0	0	31-28
11/04/07	at IND	10-20	9:42	10	8	144	2	0	24-20
01/14/07	at SD*	13-21	8:35	14	9	122	1	1	24-21
12/03/06	DET	13-21	13:07	15	14	101	0	0	28-21
11/26/06	CHI	10-10	14:46	7	6	98	1	0	17-13
11/13/05	at MIA	15-16	2:53	2	2	76	1	0	23-16
10/30/05	BUF	7-16	10:07	4	4	69	0	0	21-16
10/09/05	at ATL	28-28	3:52	2	2	17	0	0	31-28
09/25/05	at PIT	10-13	14:19	12	12	167	0	0	23-20
02/06/05	PHI**	14-14	15:00	4	2	33	0	0	24-21
10/03/04	at BUF	17-17	15:00	4	2	8	1	0	31-17
02/01/04	CAR**	29-29	1:08	5	4	47	0	0	32-29
01/10/04	TEN*	14-14	15:00	11	6	27	0	0	17-14
11/30/03	at IND	31-31	10:21	6	3	31	1	0	38-34
11/23/03	at HST	13-20	3:11	14	10	133	1	0	23-20 ot
11/03/03	at DEN	23-26	2:51	4	5	58	1	0	30-26
10/19/03	at MIA	13-13	15:00	10	7	147	1	0	19-13 ot
10/05/03	TEN	24-27	4:40	1	1	15	0	0	38-30
12/29/02	MIA	13-24	4:59	13	8	69	1	0	27-24 ot
11/10/02	at CHI	19-30	5:16	14	9	116	2	0	33-30
09/22/02	KC	38-38	0:00	5	4	46	0	0	41-38 ot
02/03/02	STL**	17-17	1:21	8	5	53	0	0	20-17
01/19/02	OAK*	3-13	15:00	27	20	138	0	0	16-13 ot
12/16/01	at BUF	6-9	5:57	13	9	116	0	0	12-9 ot
12/02/01	at NYJ	14-16	15:00	7	6	56	0	0	17-16
10/14/01	SD	16-26	8:48	18	13	130	1	0	29-26 ot
^-Statistics are from the time noted until the end of the game * Divisional Playoffs ** Super Bowl									



### WR RANDY MOSS NEWS & NOTES

#### **MOSS: ALL-TIME LEADER IN RECEPTIONS PER TD**

Over his 11-year NFL career, Randy Moss has averaged one touchdown for every 6.22 receptions, a total that is the best in NFL history among any receiver with at least 500 receptions. Moss has caught 148 touchdowns out of 921 career receptions.

#### ALL-TIME NFL LEADERS / RECEPTIONS PER TOUCHDOWN

(Minimum 500 career receptions)



Player	Team(s)	•	Rec	TD	Rec/TD
Randy Moss		1998-2009		148	6.22
Lance Alworth	SD/DAL	1962-1972	542	85	6.38
Nat Moore	MIA	1974-1986	510	74	6.89
Mark Clayton	MIA/GB	1983-1993	582	84	6.93
Terrell Owens	SF/PHI/DAL/BUF	1996-2009	1002	143	7.01

#### MOSS IS NFL'S PREMIER TD RECEIVER

Since entering the NFL in 1998, Randy Moss has caught 148 touchdown passes, more than any other player over that span. Since joining the Patriots via trade prior to the 2007 season, Moss has caught 47 touchdowns – also the best in the league over that span. In terms of overall touchdowns (rushing, receiving and returning), Moss has totaled 149 scores since entering the league in 1998 (148 via reception and one via punt return), a tally that ranks second only to LaDainian Tomlinson (153 touchdowns) over that span. Moss is leading the NFL with 13 receiving touchdowns so far in 2009.

### NFL TOUCHDOWN RECEPTION LEADERS SINCE MOSS JOINED THE PATRIOTS IN 2007

<u>Player</u>	Team(s)	Rec	Yds	TD
Randy Moss	NE	245	3,690	47
Larry Fitzgerald	ARZ	290	3,915	34
Terrell Owens	DAL/BUF	201	3,171	29
Dallas Clark	IND	228	2,518	27
Reggie Wayne	IND	281	3,898	26
Marques Colston	NO	214	3,033	25
Greg Jennings	GB	198	3,296	25
Andre Johnson	HOU	270	3,930	25

### NFL TOUCHDOWN RECEPTION LEADERS SINCE MOSS ENTERED THE NFL IN 1998

<u>Player</u>	Team(s)	Rec	Yds	TD
Randy Moss	MIN/OAK/NE	921	14,390	148
Terrell Owens	SF/PHI/DAL/BUF	907	13,430	131
Marvin Harrison	IND	965	12,878	114
Tony Gonzalez	KC/ATL	963	11,409	80
Hines Ward	PIT	887	10,886	78

#### MOSS 4<sup>TH</sup> ON NFL'S ALL-TIME TD LIST

Moss is fourth all-time in career touchdowns with 149, behind active leader RB LaDainian Tomlinson.

#### NFL'S ALL-TIME TOUCHDOWN LEADERS

Rk	Player	Season	<u>TD</u>
1	Jerry Rice	1985-2004(20)	208
2	Emmitt Smith	1990-2004(15)	175
3	LaDainian Tomlinson	*2001-2009(9)	153
4	Randy Moss*	1998-2009(12)	149
5	Terrell Owens*	1996-2009(14)	146
6	Marcus Allen	1982-1997(16)	145
7	Marshall Faulk	1994-2005(12)	136 (*Active Players)

#### MOSS HAS 10<sup>TH</sup> CAREER 10-CATCH GAME

Moss had 10 catches in the win vs. Atlanta (9/27), making it his 10<sup>th</sup> game with 10 or more catches. The 10-catch performance was Moss's second of 2009 – he tied a career high with 12 catches in the season-opener vs. Buffalo (9/14). Moss now has three 10-catch games with New England.

#### MOSS TIES RICE FOR MOST 10-PLUS TD SEASONS

Randy Moss scored on a 13-yard touchdown pass in the second quarter at Buffalo to record his 10<sup>th</sup> touchdown of the season. Moss now has nine 10-plus touchdown seasons to tie Jerry Rice for the most NFL seasons with 10-plus receiving touchdowns.

#### MOSS AMONG ALL-TIME LEADERS

Randy Moss is among the NFL's all-time leaders in two major receiving categories – career touchdown receptions and receiving yards per game. In his 10-plus seasons, Moss has caught 148 touchdown passes and is one of just three receivers in NFL history to break the 140-touchdown mark. Additionally, Moss has averaged 77.8 receiving yards per game during his career, a mark that ranks second in NFL history

#### NFL ALL-TIME LEADERS / RECEIVING TOUCHDOWNS

<u>Player</u>	Years	Team(s)	TDs
Jerry Rice	1985-2004	SF/OAK/SEA	197
Randy Moss	1998-2009	MIN/OAK/NE	148
Terrell Owens	1996-2009	SF/PHI/DAL/BUF	143
Cris Carter	1987-2002	PHI/MIN/MIA	130
Marvin Harrison	1996-2008	IND	128

### NFL ALL-TIME LEADERS / RECEIVING YARDS PER GAME (Minimum 100 Games Played)

	(17111111111111111111111111111111111111	ioo cairios i lay	cu,		
Player	Years	Team(s)	Gms	Yds	Yd/G
Andre Johnson	2003-2009	HOU	101	7,883	78.0
Randy Moss	1998-200	9MIN/OAK/NE	185	14,390	77.8
Torry Holt	1999-2009	STL/JAX	173	13,382	77.4
Marvin Harrison	1996-2008	IND	190	14,580	76.7
Jerry Rice	1985-2004	SE/OAK/SEA	303	22 895	75.6

#### NFL ALL-TIME LEADERS / 100-YARD RECEIVING GAMES

Player	Team(s)	Years	Gms
Jerry Rice	SF/OAK/SEA	1985-2004	76
Randy Moss	MIN/OAK/NE	1998-2009	64
Marvin Harrison	IND	1996-2008	59

#### NFL ALL-TIME LEADERS / GAMES WITH 2+ TD REC.

<u>Player</u>	Team(s)	Years	Gms
Jerry Rice	SF/OAK/SEA	1985-2004	44
Randy Moss	MIN/OAK/NE	1998-2009	35
Terrell Owens	SF/PHI/DAL/BUF	1996-2009	30
Marvin Harrison	IND	1996-2008	29

### MOSS REACHES 1,000 YARDS FOR TENTH TIME

Randy Moss reached 1,000 receiving yards for the third straight season and the 10<sup>th</sup> time in his career and now has 1,189 receiving yards for the year. He joined Jerry Rice (14 seasons) as the only players in NFL history with 10 1,000-yard receiving seasons.

#### MOSS MOVING UP ALL-TIME LISTS

Moss has 78 receptions in 2009 and became just the  $11^{th}$  NFL player to reach 900 receptions. He is  $10^{th}$  on the NFL's all-time reception list with 921 career receptions. He is one of 23 players to have at least 800 receptions.

#### MOSS MOVING UP ALL-TIME LISTS

Randy Moss currently ranks sixth on the NFL's all-time receiving yards list with 14,390 receiving yards. He one of just seven to reach 14,000 yards. Moss moved into the top 10 on the NFL's receiving yardage list on Dec. 14, 2008 at Oakland.

#### NFL ALL-TIME LEADERS / RECEIVING YARDS

Rk	Player	Team(s)	Years	<u>Yards</u>
1	Jerry Rice	SF/OAK/SEA	1985-2004	22,895
2	Isaac Bruce	STL/SF	1994-2009	15,208
3	Tim Brown	OAK/TB	1988-2004	14,934
4	Terrell Owens	SF/PHI/DAL/BUF	1996-2009	14,886
5	Marvin Harrison	IND	1996-2008	14,580
6	Randy Moss	MIN/OAK/NE	1998-2009	14,390
7	James Lofton	GB/OAK/BUF/STL/PHI	1978-1993	14,004
8	Cris Carter	PHI/MIN/MIA	1987-2002	13,899
9	Henry Ellard	LA(N)/WAS/NE	1983-1998	13,777
10	Torry Holt	STL/JAX	1999-2009	13,382

#### MOSS GOES LONG

Moss had a 55-yard reception and a 63-yd TD reception at Indianapolis (11/5). It was the fourth time in his career that he has had two or more 50-yard receptions in the same game. He once scored three 50-yd touchdowns (51, 56 and 56) (11-26-98 at Dallas).



### WR WES WELKER NEWS & NOTES

#### WELKER LEADS NFL IN RECEPTIONS SINCE 2007

Wes Welker leads the NFL with 345 receptions since the start of 2007. He is the first player to reach 300 receptions in his first 40 games with a new team. Welker leads the NFL in receptions in 2009 with 122, despite missing two games due to injury.



#### 2007-PRESENT NFL REC. LEADERS

Player	Team	Rec.	Yds	TD
Wes Welker	NE	345	3,676	15
Brandon Marshall	DEN	307	3,710	23

#### 2009 RECEPTION LEADERS

<u>Player</u>	leam	Rec.
Wes Welker	NE	122
Brandon Marshall	DEN	101
Steve Smith	NYG	97

#### **WELKER: 7.7 CATCHES A GAME SINCE 2007**

Wes Welker is averaging 7.7 receptions per game since joining New England in 2007. His 7.7 average is the highest in the NFL during that time.

### MOST RECEPTIONS PER GAME SINCE 2007 (Minimum -20 games)

	_ `	, <u>.</u>
<u>Player</u>	<u>Team</u>	<u>Average</u>
Wes Welker	<b>New England Patriots</b>	7.7
Andre Johnson	Houston Texans	6.8
Brandon Marshall	Denver Broncos	6.7
Larry Fitzgerald	Arizona Cardinals	6.3
Anquan Boldin	Arizona Cardinals	6.3
T.J. Houshmandzadeh	Seattle/Cincinnati	6.1

### WELKER ON PACE FOR 131 CATCHES IN 2009; HIS 9.4 CATCHES PER GAME WILL SET NFL RECORD

Welker leads the NFL with 122 receptions, despite missing two games due to injury. He is averaging 9.4 receptions in the 13 games he has played. If he keeps that pace, he will finish the season with a Patriots record of 131 catches, which would rank second in NFL history to the Marvin Harrison's NFL record of 143 receptions in 2002. The 9.4 catches per game will be an NFL record, breaking the 8.9 average set by Harrison in 2002.

Welker has had six or more receptions in 26 of his last 29 regular-season games. He has 18 games with nine or more catches since joining the Patriots. His 18 games with nine or more catches are the most in Patriots history, topping Ben Coates' mark of 10.

#### MOST RECEPTIONS IN A SEASON

<u>Player</u>	Team	Year	Receptions
Marvin Harrison	Indianapolis	2002	143
Herman Moore	Detroit	1995	123
Cris Carter	MIN	1994	122
Cris Carter	MIN	1995	122
Jerry Rice	SF	1995	122

#### WELKER LEADS NFL IN YARDS AFTER CATCH

Welker leads the NFL in yards after the catch since joining the Patriots in 2007. His 645 YAC yards in 2009 are second to Baltimore's Ray Rice, who has 739.

#### MOST YARDS AFTER THE CATCH SINCE 2007

<u>Player</u>	Team	Yards After the Catch
Wes Welker	<b>New England Patriots</b>	2,043
Brandon Marshall	Denver Broncos	1,483

#### WELKER SETS CAREER HIGHS AGAINST JETS

Welker had 15 receptions for 192 yards against the Jets (11/22), setting the Patriots record for most catches in a non-overtime game.

#### MOST RECEPTIONS IN A GAME IN PATRIOTS HISTORY

Rec. P	layer	Date	Opp	W/L	Score
16	Troy Brown	09/22/02	vs. KC	W	41-38 (ot)
15	Wes Welker	11/22/09	vs. NYJ	W	31-14

### WELKER HAS 3rd BEST RECEIVING TOTAL IN PATRIOTS HISTORY

Welker totaled 192 receiving yards against the Jets (11/22), the third-best single game receiving yard total in the 50-year history of the Patriots.

#### MOST RECEVING YARDS IN A GAME IN PATS HISTORY

Yds.	Player	Date	Opp	W/L	Score
214	Terry Glenn	10/03/99	at CLE	W	19-7
193	Terry Glenn	12/06/98	at PIT	W	23-9

# WELKER TIES NFL RECORD FOR MOST 10-PLUS CATCH GAMES IN A SEASON WITH 11<sup>TH</sup> CAREER 10-PLUS CATCH GAME

Welker had his seventh 10-plus reception game of the 2009 season with 13. Jacksonville (12-27) to tie the NFL record for most 10-plus reception games in a single season. Andre Johnson of Houston had seven 10-plus reception games in 2008. The 10-plus receptions against the Jaguars marked the 11<sup>th</sup> time in his career that Welker had reached 10 or more receptions in a game.

### PATRIOTS MOST GAMES WITH 10-PLUS CATCHES Player No. of 10-plus receptions games for the Patriots

Wes Welker	11
Ben Coates	5
Troy Brown	5

#### WELKER GOES OVER 100 RECEPTIONS IN 2009

Wes Welker's 10-catch game vs. Carolina pushed him over 100 receptions for the third straight season. He joins Marvin Harrison (4), Jerry Rice (3), Herman Moore (3) and Brandon Marshall (3) as the only players to catch 100 passes in three consecutive seasons. Welker owns the Patriots three highest single-season reception totals with 122 in 20009, 112 in 2007 and 111 in 2008.

#### **WELKER PILES UP YARDS**

Wes Welker (1,175 in 2007 and 1,165 in 2008) joined Randy Moss to become the first Patriots players with back-to-back 1,000-yard receiving seasons and stretched that to three straight seasons after breaking the 1,000-yard mark at Miami.

Welker has a career-high in receiving yards with 1,336 so far in 2009. It is the third highest in team history. Welker has three of the top eight receiving seasons in team history.

#### PATRIOTS SINGLE-SEASON RECEIVING YARD LEADERS

THE TO STRUCE SENDON RESERVING THE EERBERG					
Player	Season	Yds	Rec.	TD	
Randy Moss	2007	1493	98	23	
Stanley Morgan	1986	1491	84	10	
Wes Welker	2009	1336	122	4	
Troy Brown	2001	1199	101	5	
Randy Moss	2009	1189	78	13	
Wes Welker	2007	1175	112	8	
Ben Coates	1994	1174	96	7	
Wes Welker	2008	1165	111	3	

#### WELKER'S ROUTE TO THE NFL

Despite being named the Oklahoma football player of the year by both *USA Today* and the *Daily Oklahoman*, Wes Welker's only scholarship offer came from Texas Tech, and only after a player that committed to Texas Tech backed out.

"I was thinking I'd get a scholarship somewhere," Welker said. "When it didn't happen when it was supposed to I was pretty hurt by it."

Welker had an impressive collegiate career, accumulating 259 receptions and eight punts returned for touchdowns. He even won a national award as the best special teams player in the country. Despite those accolades, he was passed over in the 2004 NFL draft and signed with San Diego as a free agent. He made the team, then was cut after the first game. He signed with Miami soon after and was used just on special teams. He caught New England's eye with a 71-yard punt return on Monday Night Football in a game against the Patriots. He was acquired by the Patriots in a trade with Miami in 2007.



### Patriots News & Notes

#### KEVIN FAULK IS HIGH ON THE CHARTS

Kevin Faulk has filled various roles since joining the team in 1999. He is the Patriots all-time leader in all-purpose yards with 12,140. He ranks fifth in rushing (3,505), fourth in receptions (418), eighth in pass receiving yards (3,605), 21st in scoring (200), sixth in total punt return yards (932) and first in kickoff return yards (4,098). Faulk owns the longest



non-touchdown kickoff return in team history when he covered 95 yards on a return against the New York Jets (11/15/99).

#### PATRIOTS LEADERS / ALL-PURPOSE YARDS ALL-TIME

<u>Player</u>	Years	ALL-PURPOSE Y
Kevin Faulk	2001-09	12,140
Stanley Morgan	1977-89	11,468
Troy Brown	2001-07	11,053
Irving Fryar	1984-92	8,184
- · · · · · ·		

He is one of just six NFL players this decade to total 3,000 rushing yards and 3,000 receiving yards. (Tiki Barber, Brian Westbrook, Marshall Faulk, Michael Pittman and LaDanian Tomlinson.

### FAULK IS THIRD ON ALL-TIME YARDS FROM SCRIMMAGE

Faulk is third on the Patriots all-time list with 7,110 yards from scrimmage.

#### PATRIOTS LEADERS / YDS FROM SCRIMMAGE ALL-TIME

<u>Player</u>	Years	Rush-Yd	RecYd	Yd/Scrim.
Stanley Morgan	1977-1989	21-127	534-10352	10479
Sam Cunningham	1973-1982	1385-5453	210-1905	7359
Kevin Faulk	2001-09	839-3505	418-3605	7110
Tony Collins	1981-1987	1191-4647	261-2356	7003

Faulk has more total yards from scrimmage than any other Patriots player since 2001. Faulk has totaled 5,750 yards from scrimmage (2,708 rushing and 3,042 receiving).

#### **FAULK: FRANCHISE RB RECEPTIONS LEADER**

Faulk is the Patriots' all-time leader in receptions by a running back, totaling 418 career receptions. His receiving total ranks fourth on the Patriots' overall receptions list. He is the 26<sup>th</sup> running back in NFL history to reach 400 receptions.

#### RECEPTIONS BY PATRIOTS RUNNING BACKS

Player	Years	Rec.
Kevin Faulk	1999-2009	418
Tony Collins	1981-87	261
Sam Cunningham	1973-79,1981-82	210
Larry Garron	1960-68	185

#### ACTIVE NFL RB RECEIVING LEADERS

Rk	Player	Years	Rec.Yards.
1	LaDanian Tomlinson (San Diego)	2001-09	3,938
2	Brian Westbrook (Philadelphia)	2002-09	3,770
3	Kevin Faulk (New England)	1999-2009	3,605

#### **ELITE COMPANY**

The Patriots are the fourth team in NFL history to start a season with 25,000-yard passer (Tom Brady – 30,658), a 10,000-yard receiver (Randy Moss – 14,390) and a 10,000-yard rusher (Fred Taylor – 11,507).

Team	<u>PLAYERS</u>
Dallas (1998)	Aikman (26,016), E.Smith (11,234), Irvin (10,680)
Dallas (1999)	Aikman (28,346), E.Smith (12,566), Irvin (11,737)
StL (2004)	Chandler (28,021), Faulk (11,213), Bruce (10,461)

#### **DECADE OF DOMINANCE**

New England is near the top regular-season victory total for any team in any NFL decade. San Francisco won 113 regular-season games during the 1990s.The Indianapolis Colts (115) broke that mark earlier this season. The New England Patriots (113) are tied with San Francisco for second.

#### PATRIOTS ELECT FIVE SEASON CAPTAINS

The New England Patriots announced their 2009 captains prior to the start of the regular-season. Quarterback Tom Brady and WR Randy Moss serve as offensive captains. Nose tackle Vince Wilfork and LB Jerod Mayo serve as defensive captains. Wide receiver Sam Aiken serves as special teams captain. The Patriots' 2009 captains were elected by their teammates.

### MOSS AND WELKER GO THREE STRAIGHT YEARS WITH 1,000 YARDS

Wes Welker (1,336) and Randy Moss (1,189) became the first Patriots players to have three straight 1,000-yard seasons. It is the sixth time in NFL history a team has had two players go three straight seasons with 1,000 yards.

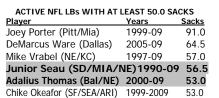
### TEAMS WITH TWO RECEIVERS WITH 1,000 OR MORE YARDS IN THREE STRAIGHT SEASONS

(same two players)

New England	2007-09	Randy Moss/Wes Welker
Indianapolis	2004-06	Reggie Wayne/Marvin Harrison
St. Louis	2000-02	Isaac Bruce/Torry Holt
Denver	1998-00	Rod Smith/Ed McCaffrey
Minnesota	1998-00	Cris Carter/Randy Moss
*Minnesota	1994-97	Cris Carter/Jake Reed
*Four Straight		

### SEAU AND THOMAS AMONG ACTIVE SACK LEADERS

Junior Seau (56.5) and Adalius Thomas (53.0) are among six active linebackers with 50 or more sacks. (Joining Joey Porter, DeMarcus Ware, Mike Vrabel and Chike Okeafor).





#### PIERRE WOODS STAYS ON THE RIGHT PATH

On the field, linebacker Pierre Woods is respected for being one of the grittlest players on the Patriots. Woods emerged from an impoverished area of Cleveland and was steered away from a life of crime by the father of one his closest friends, Ted Ginn, Jr., now a Miami Dolphins wideout. Ted Ginn, Sr. explained to the *Boston Herald* that "it took a lot of conversations he didn't want to have to get him to understand. I had to be that protector for him. I had to be that flashlight so he could see that what I was telling him was true."

Woods credited Ginn, Sr. with having such a powerful impact on his life that when he won the Big Ten Championship at Michigan, he gave the ring to his father figure, Ginn, Sr. "As I grew as a young man, I learned to respect and love the man like a father," Woods said to the *Boston Herald*. As Woods celebrates his fourth season in Foxborough, he takes the opportunity to reflect, especially now as a father of three. "[My son] should never have to go through the things that I went through," he said. "But, I wouldn't want my kids to be blind to the fact that this is what happens in the inner cities in America."

#### LEADING IN BOTH SACKS AND INTERCEPTIONS

Shawn Springs (2004 with Washington) Adalius Thomas (2005 with Baltimore) and Junior Seau (1997 with San Diego) are three of just six players in NFL history to lead their team in both sacks and interceptions in a season.

#### 1997 Junior Seau (San Diego)

2002 Joey Porter (Pittsburgh)

2004 Shawn Springs (Washington) 2005 Adalius Thomas (Baltimore)

2006 Jason Taylor (Miami)

2008 Dewayne White (Detroit)



#### **OFFENSE RANKS HIGH**

The Patriots offense is currently ranked second in the NFL and is averaging 402.7 yards in total offense. If that pace continues, it will be the second highest offensive output in team history.

#### MOST TOTAL NET YARDS PER GAME IN TEAM HISTORY

Year	Gm	Yds/Gm	Y <u>ear</u>	Gm	Yds/Gm
1. 2007	16	411.3	4. 1994	16	361.0
2. 1978	16	372.8	5. 2004	16	357.6
3. 2008	16	365.4	6. 1981	16	351.4

#### PATRIOTS ON THE POINT

The Patriots have scored 400 points so far in 2009 and rank seventh in the NFL with 26.7 points per game. They are on pace to finish with 427 points, which would be the fourth most in team history.

#### **MOST POINTS SCORED IN A SEASON BY THE PATRIOTS**

589 in 2007 441 in 1980 437 in 2004 418 in 1996

#### **DOMINANT DEFENSE**

The Patriots defense enters the final week of the season ranked 9th in the NFL. If the Patriots defense stays in the top 10, then it will be the 14<sup>th</sup> time since 1970 and the sixth time under Head Coach Bill Belichick that the Patriots have had a top ten defense.

#### TOP OFFENSE AND DEFENSE

The Patriots offense enters the final week of the season ranked 2nd in the NFL, while the defense is ranked 9th. If both units stay in the top 10 it will mark the third straight season that both units are ranked in the top 10. It will be the second time since the 1970 merger that the Patriots have had three straight seasons with a top 10 offense and defense. The Patriots first accomplished the feat from 1978 through 1980.

<u>OF</u>	FENSE RK	<u>DEFENSE RK</u>
2008	5	10
2007	1	4

Overall since 1970, the Patriots have finished in the top 10 in offense and defense in the same season seven times.

#### BANTA-CAIN SETS CAREER-HIGHS IN SACKS

LB Tully Banta-Cain set a single-game career-high with three sacks in the win at Buffalo (12/20) and now has a career-high of 9.5 sacks for the season. His previous best for a season was 5.5 in 2006 with the Patriots. He has three games in 2009 with at least two sacks and now has five games in his career with at least two sacks. The Patriots have had a player reach double digit sack totals nine times with the most recent being Mike Vrabel's 12.5 sacks in 2007.

### MOSS AND WELKER: FIRST TIME IN PATS HISTORY TWO PLAYERS HAVE 12 CATCHES

Randy Moss and Wes Welker each hauled in 12 catches for the Patriots in the first meeting in 2009 against Buffalo (9/14), with each player tying the team's fifth-highest single-game reception total. It is the first time in team history that two players have had at least 12 catches in the same game. The last time the Patriots had two or more players with at least 10 catches in the same game was on Nov. 13, 1994, when Leroy Thompson had 11 catches, Ben Coates had 10 and Michael Timpson had 10 catches in a 26-20 overtime win over Minnesota.

#### WELKER TIES NFL RECORD FOR FEWEST INDIVIDUAL GAMES PLAYED TO REACH 100 RECEPTIONS

Welker reached 100 receptions in his 11<sup>th</sup> game of the season to tie Marvin Harrison for the fewest individual games played to reach 100 receptions in a season in NFL history. Harrison caught 100 passes in his first 11 games of the 2002 season en route to an NFL-record 143 catches. (Welker missed two games in 2009 due to injury).

### PATRIOTS CLOSE OUT THE AFC EAST REGULAR SEASON SCHEDULE

The Patriots closed out the 2009 AFC East schedule with a 4-2 record. It is the Patriots' ninth consecutive winning record in AFC East play.

#### **DIVISIONAL DOMINANCE**

The New England Patriots own a 43-13 (.768) record in regular season AFC East games since the beginning of the 2001 season, compiling the best intra-division record of any team in the NFL over the last eight seasons. The Patriots finished 4-2 in the division in 2009.

#### NFL'S TOP DIVISIONAL RECORDS SINCE 2001

<u>Team</u>	W	L	T	Pct.
New England Patriots	43	13	0	.768
Indianapolis Colts	41	15	0	.732
Pittsburgh Steelers	41	17	0	.707
Green Bay Packers	38	18	0	.679

#### **AFC EAST DIVISIONAL RECORDS SINCE 2001**

Team	W	L	T	Pct.	Div. Title	es Years
New England	43	13	0	.768	5	2001, 2003-07
New York Jets	27	29	0	.482	1	2002
Miami	24	32	0	.429	1	2008
Buffalo	19	37	0	.339	0	

NOTES: The Indianapolis Colts were members of the AFC East in 2001 and compiled a 3-5 divisional record that season. In 2002, the Patriots and Jets both finished with a 9-7 overall record and a 4-2 divisional record, but the Jets claimed the division title by virtue of having a better record against common opponents. In 2008, the Patriots and Dolphins both finished with an 11-5 overall record and a 4-2 divisional record.

### PATRIOTS EXTEND WINNING STREAK OVER BUFFALO

The Patriots extended their winning streak to 13 games over Buffalo (12-20). The 13-game winning streak is for the fourth longest winning streak in NFL history.

#### LONGEST NFL SERIES WINNING STREAKS

<u>Team</u>	Opponen	t Win	StreakLast Loss
Miami	Buffalo	20	(1970-79)
San Francisco	Rams	17	(1990-98)
Miami	Colts	14	(1980-87)
New England	Buffalo	13	(2003-current)
Dallas	Cardinals	13	(1990-96)
San Diego	Oakland	13	(2003-current)

#### PATRIOTS ARE GOOD AT GOING LONG

The Patriots added three 10-play drives against Jacksonville and enter the Houston game with an NFL-best 36 drives of 10 play or more. The Patriots had three 10-play drives against Jacksonville. One that resulted in a touchdown and another at the end of the game when the team was trying to run off the clock to preserve the 35-7 lead. New England also leads the NFL with 352 first downs.

#### **NO SACKS IN FOUR GAMES**

The Patriots offensive line has not allowed a sacks in four games and has a streak of 110 pass attempts without allowing a sack. It is the first time since 1966 that the Patriots have gone four games without allowing a sack.

#### 13 PLAYERS IN TOP 5 IN PRO BOWL BALLOTTING

The New England Patriots had 13 players finish in the top five in fan balloting for the Pro Bowl in their respective positions. Wes Welker finished in the top five in voting as a wide receiver and as a returner.

QB Tom Brady	(2 <sup>nd</sup> in AFC Voting – 801,461)
WR Randy Moss	(3 <sup>rd</sup> in AFC Voting – 644,113)
WR Wes Welker	(5 <sup>th</sup> in AFC Voting – 461,311)
C Dan Koppen	(5 <sup>th</sup> in AFC Voting – 156,413)
T Matt Light	(4th in AFC Voting – 188,259)
G Logan Mankins	(5 <sup>th</sup> in AFC Voting – 134,015)
FB Sammy Morris	(4th in AFC Voting – 92,530)
SS Brandon Meriweather	(3 <sup>rd</sup> in AFC Voting – 92,066)
DT Vince Wilfork	(1st in AFC Voting – 294,798)
ILB Jerod Mayo	(3rd in AFC Voting – 117,780)
KR Wes Welker	(4 <sup>th</sup> in AFC Voting – 92,290)
K Stephen Gostkowski	(3rd in AFC Voting – 110,414)
P Chris Hanson	(5 <sup>th</sup> in AFC Voting – 64 624)



#### A JUNIOR ACHIEVEMENT

LB Junior Seau ended a streak of 24 consecutive regular-season victories in games in which he appeared with the loss at Miami (12/6). Seau's 24 wins are tied with DT Maulty Moore of the Miami Dolphins (1972-73) for the longest personal winning streak since the merger. Seau's record stretched from two wins in November of 2006 (he finished the 2006 season on IR),



16 regular-season wins in 2007, the final four games of 2008 and the wins over Tennessee and Tampa Bay in 2009. Seau was active but did not play vs. Miami (11/8), at Indianapolis (11/15) and vs. Jets (11/22) and was inactive at New Orleans (11/30).

#### FRED TAYLOR AMONG NFL'S BEST

Fred Taylor ranks 15<sup>th</sup> in NFL history for most rushing yards with career totals of 2,484 carries for 11,507 yards and 64 rushing touchdowns in 145 games. He trails only San Diego's LaDainian Tomlinson (12,489) among active running backs in rushing yards. Taylor ranks among the NFL's all-time best in several categories.



Rushing yards per game (79.4) 13<sup>th</sup>
Yards from scrimmage per game (95.8) 15<sup>th</sup>
Rushes of 10-plus yards (330) 5<sup>th</sup>
Rushes of 50-plus yards (13) 4<sup>th</sup>
Yards from scrimmage (13,885) 26<sup>th</sup>
Rushing touchdowns (64) 32<sup>nd</sup>(t)

#### **TAYLOR REGISTERS 49th CAREER 100-YD GAME**

Fred Taylor finished with 105 yards rushing on 21 carries in the win vs. Atlanta (9/27), recording his 49<sup>th</sup> 100-yard rushing game and his first as a Patriot. Taylor's 49 100-yard rushing games rank ninth in NFL history and second among active players.

#### MOST 100-YARD RUSHING GAMES/CAREER

1. Emmitt Smith 78	6. Jim Brown	58
2. Walter Payton 77	7. Edgerrin James	57
3. Barry Sanders 76	8. Curtis Martin	57
4. Eric Dickerson 64	9. Fred Taylor	49
5. Jerome Bettis 61	10. Franco Harris	47

#### TAYLOR'S AVERAGE IS HIGH

Fred Taylor ranks fifth in NFL history with a 4.6 yards per rush average among running backs with at least 10,000 yards. Below is the all-time list:

RK	PLAYER	AVG	RK	Player	AVG
1.	Jim Brown	5.2	4.	Tiki Barber	4.7
2.	Barry Sanders	5.0	5.	Fred Taylor	4.6
2	O I Simpson	17			

Among active NFL running backs, Taylor's 4.6-yard average trails only Carolina's DeAngelo Williams (5.1), Minnesota's Adrian Peterson (4.9), Atlanta's Michael Turner (4.9), San Francisco's Frank Gore (4.8) and Jacksonville's Maurice Jones-Drew (4.7).

#### **EVEN STEPHEN**

Since joining the Patriots as a fourthround draft choice in 2006, Stephen Gostkowski has connected on 84.9 percent of his regular-season field goal (101-for-119), achieving the best field goal percentage in Patriots history.



### PATRIOTS ALL-TIME LEADERS / FIELD GOAL PCT.

(Minimum 50 Attempts)

Player	Years	FGM	FGA	Pct.		
Stephen Gostkowski	2006-09	101	119	.849		
Adam Vinatieri	1996-05	263	321	.819		

#### **GOSTKOWSKI ON GOOD PACE**

Gostkowski is tied for fifth in the NFL with 116 points. He has scored over 100 points in each of his four NFL seasons (103 in 2006, 137 in 2007 and 148 in 2008). Last season, he had an NFL-best 148 points.

#### WELKER AND MOSS AMONG RECEPTION LEADERS

Welker leads the NFL with 122 receptions, while Moss is tied for  $13^{\rm th}$  with 78 receptions.

NF	L/LEADERS II	N RECEPTIONS
1. Wes Welker	122	8. Jason Witten 88
2. Brandon Marshall	101	9. Hines Ward 87
<ol><li>Steve Smith</li></ol>	97	10. Anquan Boldin 81
4. Andre Johnson	95	11. Tony Gonzalez 80
4t Reggie Wayne	95	12 Roddy White 79
6 Larry Fitzgerald	94	13t. Randy Moss 78
7. Dallas Clark	93	13t H. Ward and A. Gates 78

#### **WELKER AVERAGING 100 YDS PER GAME**

Welker is averaging 102.8 receiving yards per game, the fourth highest this decade and the ninth most since the 1970 merger. HIGHEST NFL RECEIVING AVERAGE IN A SINGLE SEASON

Wes Welker (New England)	102.8 in 2009
Terrell Owens (San Francisco)	103.6 in 2000
Marvin Harrison (Indianapolis)	103.9 in 1999
Herman Moore (Detroit)	105.4 in 1995
Torry Holt (St. Louis)	106.0 in 2003
Marvin Harrison (Indianapolis)	107.6 in 2002
Isaac Bruce (St. Louis)	111.3 in 1995
Jerry Rice (San Francisco)	115.5 in 1995
Wes Chandler (San Diego)	129.0 in 1982

### PATRIOTS FIRST TO PLAY 7 TEAMS WITH UNDEFEATED RECORDS

New England became the first team in NFL history to face seven teams with an undefeated record in a single season. The Patriots faced Buffalo, New York Jets, Atlanta, Baltimore, Denver, Indianapolis and New Orleans when they were undefeated.

#### PATRIOTS FORCE TURNOVERS

The Patriots did not force a turnover against Miami (11/8), breaking a streak of 15 straight games with a turnover. That streak had been the longest streak in the NFL. The Patriots are +7 in 2009, which is eighth in the NFL. The Patriots are +77 since 1997. Below is a turnover table since the 1997 season.

#### **NFL TURNOVER MARGIN SINCE 1997**

Rank Park	<u>Team</u>	Turnover Margin
1.	New England	+77
2.	Kansas City	+69
3.	Jacksonville	+58
4.	Tampa Bay	+47

#### WILFORK WEARS HEART ON SLEEVE AND NECK

Defensive tackle Vince Wilfork wears No. 75 over his bulky shoulder pads. Underneath hangs a gold chain locket for those who were number one in his heart: his parents. In 2002, parents Vince and Barbara Wilfork both passed away within five months of each other, leaving the then University of Miami star without his greatest support system. His perseverance in the face of despair led him to the NFL, while off the field he became closer with his now strongest supporter, his wife Bianca, who helped him through his losses. While he has many accomplishments on the football field and will always cherish his National Championship and Super Bowl rings, his constant reminder lies closest to his heart, a picture of his late parents at their high school prom.

"I carry them with me wherever I go," Wilfork said of his parents' keepsake. "They're with me. The only regret that I have in life is that my parents are not with me today to see where I am today. But I wouldn't be anywhere today without my wife."



#### MATT LIGHT AND HIS FOUNDATION

The Light Foundation, a nonprofit founded in 2001 by Matt Light, held its signature fundraising event on, September 29 at Addieville East Farm in Mapleville, RI.

The Matt Light Celebrity Shoot-Out, now in its fifth year, offers participants the opportunity to match their shooting skills against Light, his teammates, and a host of local and national celebrities. Proceeds from the



one-of-a-kind event benefit the Light Foundation, a youth-based organization that strives to install honesty, accountability and responsibility in young people through unique outdoor learning experiences that include a character development football camp, a financial literacy program offered at area schools and academic scholarships. In the eight years since the organization was founded, it has raised over \$1.2 million to support these programs.

Light wanted a unique, high-profile charity event that would raise funds and exposure for his foundation, and his love of the outdoors naturally came into play.

#### PATRIOTS WIN GAME NUMBER 400

The Patriots recorded the franchise's 400<sup>th</sup> all-time victory, including postseason games, with the 26-10 win over Atlanta (9/27). The 400 victories rank third among the eight original AFL teams, behind Denver and Oakland. The eight original AFL teams, including the Patriots, began play in 1960. The Patriots recorded their milestone 400<sup>th</sup> victory in their 50<sup>th</sup> season and in their 777<sup>th</sup> overall game. Since Robert Kraft purchased the team in 1994, the Patriots have 183 victories, more than any other NFL team during that span.

#### OVERALL VICTORY TOTAL OF ORIGINAL AFL TEAMS

Team	W	L	Т	Pct.
Oakland Raiders	435	352	11	.552
Denver Broncos	411	366	10	.529
New England Patriots	408	372	9	.523
Kansas City Chiefs	392	372	12	.513
San Diego Chargers	384	385	11	.499
Tennessee Titans	384	398	6	.491
Buffalo Bills	367	409	8	.473
New York Jets	347	419	8	.453

NOW TOTA JOLS	347	717 0	. 400
2009 INDIVII	DUAL RA	ANKINGS	
PLAYER	NFL RK	AFC RK	
QB TOM BRADY			
Passing Yards (4212)	4	3	
Touchdown Passes (28)	4	2	
QB Rating (97.4)	8	5	
WR RANDY MOSS			
Receiving Yards (1,189)	6	5	
Receptions (78)	13t	7t	
Touchdown Receptions (13)	1	1	
WR WES WELKER			
Receiving Yards (1,336)	2	2	
Receptions (122)	1	1	
Punt Return Yards (12.5 avg.)	3	1	
K STEPHEN GOSTKOWSKI			
Field Goals Made (24)	9t	6t	
Total Points (116)	5t	2t	
Touchbacks (20)	8	3	
DDADV	OOEO D		

#### **BRADY GOES DEEP**

Brady completed two 58-yard passes and an 81-yard pass at Miami (12/6). It is the first time in his career that he has completed three passes of 50 or more yards in the same game. He has five games with two 50-yard completions, including one in 2009. He completed a 63-yard touchdown and a 55-yard pass to WR Randy Moss at Indianapolis (11/15/09).

#### **BRADY WAS THERE FOR "THE CATCH"**

In the 2003 AFC Divisional Playoff Game against Tennessee on January 10, 2004, QB Tom Brady threw for 201 yards and one touchdown, leading the Patriots to a narrow 17-14 victory en route to their second Super Bowl. That wasn't the first time Brady had seen a major playoff game come down to the wire on a game played on January 10. A native of the Bay area, Brady was at Candlestick Park for the 1981 NFC Championship game between the 49ers and Cowboys, as a 4-year-old fan, witnessing Dwight Clark's "The Catch" from Joe Montana. According to Gary Myers' book *The Catch*, Brady wept after the play. Said Brady, "Not because I was happy or excited, but because everybody stood up and I couldn't see!" While Brady has been recognized for his stellar credentials, he said Montana, "was and will always be the greatest quarterback ever to play."

#### LIKE FATHER LIKE SON

WR Matthew Slater spent his college days in Los Angeles at UCLA. The second-year promising young talent was born in 1985, when another Slater in The City of Angels was named to his second of seven Pro Bowls. Matthew's father, Jackie Slater, a Hall of Fame offensive tackle, spent his entire career with the Rams organization in LA. He was voted the NFC Offensive Lineman of the year four times—1983, 1986, 1987, and 1989. Matthew Slater, drafted in 2008, is one of six sons of Hall of Fame members to be drafted in NFL history.

#### HALL OF FAME FATHERS WITH SONS DRAFTED IN THE NFL

Jackie Slater (class of 2001) – son, Matthew Slater (NE)
Howie Long (class of 2000) – son, Chris Long (STL)
Bobby Bell (class of 1983) – son, Bobby Bell (NYJ)
Tony Dorsett (class of 1994) – son, Anthony Dorsett (HOU)
Bob Griese (class of 1990) – son, Brian Griese (DEN)
Kellen Winslow (class of 1995) – son, Kellen Winslow (CLE)

#### LIKE FATHER LIKE SON, PART 2

CB Shawn Springs has always been a speedster. No doubt, the gift of fast feet was a hereditary gift from his father, Ron Springs, an 8-year NFL running back for the Dallas Cowboys and Tampa Bay Buccaneers. Ron, who tallied over 2,500 rushing and 2,200 receiving yards in his career, became ill in 1990 with Type 2 Diabetes. By 2004, Shawn was a respected NFL veteran, but he was willing to give up his career and offered to donate his kidney to his father, who needed a transplant. Ron declined, saying in a 2005 Washington Post article, "I think that was a tremendous gesture, and it just justifies the fact that he's a loving son. But I couldn't have let him do that, because I always prayed and wanted him to be a professional athlete, so I would not have shortened his career by no means necessary."

#### **GUYTON HAS THE WORK ETHIC**

Gary Guyton was not drafted into the NFL, but through a solid work ethic was able to make the 53-man roster and earn a starting job in his second year. Taking a peek into his work history shows his work ethic goes beyond the football field. At the end of the season last year, Guyton went back to Georgia Tech and worked as



an office assistant at the school's research institute.

"I was an office assistant, right there at the desk," said Guyton, who worked for a small wage at Georgia Tech Research Institute. "Just a regular office assistant. Tech is my school and I enjoyed it."

"He's smart, well prepared," Bill Belichick said. "He understands. He's got a real good understanding of football. Not just his role but where other people have to be. That's what you really want in a defensive signal-caller, someone that understands how it all works."

It's been a long road," Guyton said. "I have come far. I've achieved some things. But I don't look back, just forward."



#### **MAYO IS A YOUNG LEADER**

Jerod Mayo learned knowledge and discipline are the keys to success while spending afternoons with his three brothers under the supervision of their grandfather, Walter Johnson, a retired Air Force veteran of 30 years. While Mayo's mother worked two jobs, Johnson taught the boys discipline, responsibility and the value of life. Those lessons helped Mayo develop a work ethic and demeanor that has earned him the nickname of "Old Soul" from his teammates. His leadership skills and talent helped him become only the second Patriot to be named Rookie of the Year, earning that title in 2008 to join Michael Haynes (1976).

#### FREE AGENTS MAKE AN IMPACT

Sixteen players on the New England 53-man roster entered the NFL as rookie free agents. Two that came to the Patriots as rookie free agents are making an impact on the defense. Mike Wright came to New England as a rookie free agent in 2005. He registered his first career two-sack game, dropping Joe Flacco twice for total losses of 17 yards vs. Baltimore (10-4). He currently has a single-season career high with 5.0 sacks. Gary Guyton came to New England as a rookie free agent in 2007. He is second on the team with 88 total tackles and is on pace to finish the season with 94 tackles. Said Bill Belichick about players coming to the Patriots as a free agents, "I think Mike's similar to some of the other players that would fall into that category. Players like Gary Guyton and guys like that who weren't high picks that came in at a pretty early point — Pierre Woods, [Brian] Hoyer — came in and showed that they belonged, both physically and athletically from a football standpoint, recognizing things, reacting, kind of knowing what to do."

#### **TOUGH AT HOME**

The Patriots own an overall record of 59-12 (.831) at Gillette Stadium. Since their state-of-the-art facility opened at the beginning of the 2002 season, the Patriots own the NFL's best record at home. In the franchise's first 43 seasons, the Patriots never enjoyed an undefeated season at home. In the past seven seasons at Gillette stadium, the Patriots have celebrated four undefeated seasons (2003, 2004, 2007 and 2009).

#### **BEST HOME RECORDS SINCE 2002**

Team	W	L	T	Pct.							
New England	59	12	0	.831							
Pittsburgh	50	19	1	.793							
Indianapolis	55	15	0	.786							
Baltimore	47	20	0	.701							
Seattle	46	22	0	.676							
Philadelphia	48	23	0	.676							
San Diego	45	22	0	.672							
Denver	43	22	0	.662							

TOP QB HOME RECORDS SINCE 1970 MERGER           Player         Team(s)         W         L         T         Pct.           Tom Brady         NE         62         10         0         .861           Terry Bradshaw         PIT         75         14         0         .843							
Player	Team(s)	W	L	T	Pct.		
Tom Brady	NE	62	10	0	.861		
Terry Bradshaw	PIT	75	14	0	.843		
John Elway	DEN	104	25	0	.806		
Steve Young	TB/SF	63	19	0	.768		

### PATRIOTS CLOSE TO HAVING TWO WITH 10-PLUS TOUCHDOWNS

Randy Moss has 13 receiving touchdowns and Laurence Maroney has 9 rushing touchdowns. If Maroney gets a rushing touchdown in the final game at Houston it will mark the first time in Patriots history that the team has finished the season with a player with 10 or more rushing touchdowns and 10 or more receiving touchdowns in the same season. It will be the third time in team history that the Patriots finish with two players with 10 or more touchdowns overall. In 1974, Mack Herron had 12 tds (7 rushing, 5 receiving) and Sam Cunningham had 11 (9 rushing, 2 receiving). In 1976 Steve Grogan had 12 tds (12 rushing) Andy Johnson had 10 tds (6 rushing, 4 receiving).

#### **TOP TELEVESION RATINGS**

The Patriots game against the Saints earned a 15.0 rating, representing an average of 14,872,000 households, making it the second most-watched cable telecast of all time, as well as ESPN's second-highest rating in the network's 30-year history. The Patriots-Saints game finished just shy of ESPN's October 5 (GB at MIN), which set the all-time cable records with a 15.3 rating.

PATRIOTS	2009 R	RATINGS	IN BOSTON	TV MARKET	
Date	Opp.	Net.	Boston TV	HH Rat.	HH Share
09/14	BUF	ESPN	WCVB	35.1*	54*
09/20	NYJ	CBS	WBZ	24.6	59
09/27	ATL	FOX	WFXT	26.82	55
10/04	BAL	CBS	WBZ	28.15	62
10/11	DEN	CBS	WBZ	29.73	57
10/18	TEN	CBS	WBZ	34.4	58
10/25	TB	CBS	WBZ	25.3	59
11/08	MIA	CBS	WBZ	28.8	68
11/15	INDY	NBC	WHDH	34.4	55
11/22	NYJ	CBS	WBZ	34.73	59
11/30	NO	ESPN	WCVB	35.0	52
12/6	MIA	CBS	WBZ	28.2	57
12/13	CAR	FOX	WFXT	27.83	57
12/20	BUF	CBS	WBZ	33.3	57
			Avg.:	30.05	57.8

#### NFL'S BEST ROAD WARRIORS THIS DECADE

Since the start of the 2000 season, the Patriots have the third best road record with a 51-28 record, behind Ind. (55-24) and Phil. (51-27-1), despite a 2-5 road record in 2009.

TEAM	RECORD
Indianapolis	55-24
Philadelphia	51-27-1
New England	51-28

#### STEPHEN NEAL TAKES A DIFFERENT ROUTE

Guard Stephen Neal knows how to use his 6-4, 305-pound frame. He has used it to gain leverage and overpower defensive linemen since 2001. The three-time Super Bowl Champion arrived in Foxborough with two NCAA titles of his own, except the only padding he saw was on the matted floors.

A championship wrestler at Cal-State Bakersfield, he compiled a 151-10 record, winning titles his junior and senior year, including a title win over NCAA wrestling and UFC heavyweight champion Brock Lesnar. In 1999, Neal won the Dan Hodge Award, known as the Heisman Trophy of wrestling.

Neal is one of only two active NFL players that did not play football in college before turning pro. The other is San Diego Chargers tight end Antonio Gates, a basketball star at Kent State. Gates led the Golden Flashes to the Elite Eight in 2002, averaging 21 points in his senior season.

#### MERIWEATHER MAKES BIG PLAYS ON BIG STAGE

S Brandon Meriweather prides himself on preparing for every game and every situation – in any location. At Wembley Stadium in London against Tampa Bay, Meriweather showed that not even a different time zone could throw off his timing, picking off the Buccaneers twice in the first six minutes of the game and returning one for a 39-yard touchdown. His two picks were enough to earn him AFC Defensive Player of the Week honors.

To Head Coach Bill Belichick though, Meriweather has been contributing weekly, whether or not the statistics reflect his performance. Said Belichick, "From the beginning of training camp he's really been a leader for us back in the secondary, making calls, making adjustments, sometimes taking harder responsibilities with the safeties. He makes plays that don't show up on the stat sheet."

As for Meriweather, living up to an expectation of a repeat performance is a challenge he welcomes. "My level of expectation is already through the roof," Meriweather said. "I expect myself to be great every day. Not good here, good there, great here, great there - I expect to be great every day."



### PATRIOTS 50<sup>TH</sup> ANNIVERSARY

#### **50TH ANNIVERSARY**

The Patriots are celebrating their  $50^{th}$  anniversary season in 2009 through a series of acknowledgements and dedications. The  $50^{th}$  season logo will appear throughout the 2009 season in

Gillette Stadium, on Patriots.com, on items in the ProShop and in Patriots publications. For the Patriots and their fans, this season is one to celebrate a franchise that has grown from humble beginnings to become the winningest franchise in the NFL over the last 15 seasons.



#### **ALL-TIME LISTS**

Over the course of the year, the Patriots are unveiling a series of 20 "Top 10 All-Time" lists for fans to discuss and debate on Patriots All-Access and Patriots.com. Fans have the opportunity to vote for Top 10s in each of the 20 categories at Patriots.com. Fans can also rank the Top 50 Moments in Franchise History, and the Top 10 Moments, as chosen by the fans, will be unveiled over the course of the season.

#### ALL-TIME TEAM

In recognition of the 50<sup>th</sup> anniversary, the Patriots' Hall of Fame nominating committee has selected an All-Time Team recognizing the greatest players at each position to play for the Patriots over 50 years. The Patriots' All-Time Team was recognized in the Patriots' home-opener against Buffalo on Sept. 14.



### ALL-TIME HEAD COACH AND HONORARY CAPTS.

Bill Belichick - Head Coach

**Gino Cappelletti** - Honorary Offensive Captain **Tedy Bruschi** — Honorary Defensive Captain

#### **ALL-TIME OFFENSE**

Bruce Armstrong – T
Matt Light – T
John Hannah- G
Logan Mankins – G
Jon Morris –C
Ben Coates – TE

Stanley Morgan - WR
Troy Brown – WR
Irving Fryar – WR
Tom Brady – QB
Jim Nance – RB
Sam Cunningham – RB

#### ALL-TIME DEFENSE

Julius Adams – DE
Richard Seymour – DE
Houston Antwine – DT
Vince Wilfork – DT
Andre Tippett – OLB
Mike Vrabel – OLB
Steve Nelson - ILB
Nick Buoniconti - ILB
Mike Haynes - CB
Ty Law - CB
Fred Marion - S
Rodney Harrison - S

#### **ALL-TIME SPECIALISTS**

Adam Vinatieri – PK Rich Camarillo – P Kevin Faulk – Returner Mosi Tatupu – SpT

#### **AFL LEGACY GAMES**

This season marks the 50<sup>th</sup> anniversary for the American Football League (AFL), of which the Patriots were an original member. The Boston Patriots, who hosted the AFL's first regular season

game on Sept. 9, 1960 at Boston University Field, were featured in the NFL's first "AFL Legacy Game" on the opening weekend of the 2009 season on Sept. 14, 2009, when the Patriots hosted the Buffalo Bills at Gillette Stadium on Monday Night Football. It





was the first of four


"AFL Legacy Games" in which the Patriots appeared this season (at Den, vs. Ten and at Mia). The Patriots wore red and white "throwback" uniforms in those games, replicating the uniforms worn by the 1963 team that claimed

the franchise's first division title and competed in the franchise's first league championship game. Patriots coaches will also wear apparel featuring the Pat Patriot logo.

#### **GAMEDAY PROGRAM DESIGN**

The original "Pat Patriot" was born in 1960 when newspaper cartoonist Phil Bissell was assigned to sketch a reaction upon the

announcement that American Boston's Football League team would be called the Patriots. From his original "Pat" cartoon, Bissell became forever linked with the franchise that wore a copy based off of his original figure on its helmets from 1961 to 1992. Bissell, a resident of Rockport, Mass., also contributed stylized "Pat Patriot" cartoons to the covers of over 50 Patriots game programs throughout the team's AFL seasons from 1960-69. In recognition of the Patriots 50th anniversary,



Bissell has been commissioned to create the covers of this season's *Patriots GameDay* magazines in the same style of those early covers.

#### **50TH ANNIVERSARY AFL EXHIBIT**

The Hall at Patriot Place presented by Raytheon is a monument to 50 years of Patriots history. In recognition of both the Patriots' 50<sup>th</sup> anniversary and the 50<sup>th</sup> anniversary of the AFL, The Hall is featuring a special exhibit throughout the 2009 season of game-worn jerseys, helmets and other memorabilia from the AFL era. "The AFL Turns 50" is the most extensive collection of AFL memorabilia viewable anywhere. For more information visit the thehallatpatriotplace.com or call 508-698-4800.



# 2009 OFFENSIVE STATISTICS

***** 10 TOOM F			+ DIIGIITIG	17. 17.1. 1 1 T mp
WON 10, LOST 5			* RUSHING	No. Yds Avg Long TD
09/14 W 25-24	Buffalo	68,756	Maroney	194 757 3.9 45t 9
09/20 L 9-16	at New York Jets	-	Faulk	62 335 5.4 29 2
09/27 W 26-10	Atlanta	68,756	Morris	66 310 4.7 55 2
10/04 W 27-21	Baltimore	68,756	F. Taylor	56 236 4.2 19 2
10/11 L 17-20 OT		76,011	Green-Ellis	22 92 4.2 29 0
10/18 W 59- 0	Tennessee	68,756	Brady	29 44 1.5 9 1
10/25 W 35- 7	at Tampa Bay	84,254	Welker	5 36 7.2 11 0
11/08 W 27-17	Miami	68,756	Hoyer	9 15 1.7 20 1
11/15 L 34-35	at Indianapolis	67,476	Tate	1 11 11.0 11 0
11/22 W 31-14	New York Jets	68,756	Slater	1 6 6.0 6 0
11/30 L 17-38	at New Orleans	70,768	Edelman	2 5 2.5 5 0
12/06 L 21-22	at Miami	70,102	TEAM	447 1847 4.1 55 17
12/13 W 20-10	Carolina	68,756	OPPONENTS	371 1624 4.4 50 4
12/20 W 17-10	at Buffalo	70,000	* RECEIVING	No. Yds Avg Long TD
12/27 W 35- 7	Jacksonville	68,756	Welker	122 1336 11.0 58 4
01/03	at Houston		Moss	78 1189 15.2 71t 13
	N.E.	Opp.	Faulk	37 301 8.1 38t 1
TOTAL FIRST DOWN	s 352	260	Edelman	27 256 9.5 29 1
Rushing	110	71	Watson	26 372 14.3 36 5
Passing	208	175	Aiken	18 317 17.6 81t 2
Penalty	34	14	Morris	16 167 10.4 35 0
-				14 99 7.1 17 0
3rd Down: Made		69/187	Maroney	
3rd Down Pct.	43.9	36.9	Baker	13 129 9.9 36t 2
4th Down: Made		10/20	Galloway TM	7 67 9.6 19 0
4th Down Pct.	52.4	50.0	Stanback	3 22 7.3 9 0
POSSESSION AVG.	33:13	26:47	F. Taylor	2 17 8.5 13 0
TOTAL NET YARDS	6040	4684	Green-Ellis	2 11 5.5 6 0
Avg. Per Game	402.7	312.3	TEAM	365 4283 11.7 81t 28
Total Plays	1017	874	OPPONENTS	276 3281 11.9 75t 23
Avg. Per Play	5.9	5.4	* INTERCEPTIONS	No. Yds Avg Long TD
-		1624		
NET YARDS RUSHIN			Meriweather	
Avg. Per Game	123.1	108.3	Bodden	5 60 12.0 53t 1
Total Rushes	447	371	Wilhite	2 17 8.5 17 0
NET YARDS PASSIN	G 4193	3060	Butler	2 0 0.0 0 0
Avg. Per Game	279.5	204.0	Springs	1 8 8.0 8 0
Sacked/Yards L	ost 16/90	30/221	Chung	1 2 2.0 2 0
Gross Yards	4283	3281	Moss	1 0 0.0 0 0
Att./Completio	ns 554/365	473/276	TEAM	17 236 13.9 56 2
Completion Pct		58.4	OPPONENTS	12 131 10.9 38 1
Had Intercepte		17	* PUNTING	No. Yds Avg Net TB In Lg B
_				
PUNTS/AVERAGE	54/39.1	77/41.4	Hanson	53 2112 39.8 34.5 5 16 56 1
NET PUNTING AVG.	54/34.5	77/35.3	TEAM	54 2112 39.1 34.5 5 16 56 1
NET PUNTING AVG. PENALTIES/YARDS	54/34.5 77/688	86/745	OPPONENTS	54 2112 39.1 34.5 5 16 56 1 77 3187 41.4 35.3 2 21 64 0
	77/688			
PENALTIES/YARDS	77/688	86/745	OPPONENTS	77 3187 41.4 35.3 2 21 64 0
PENALTIES/YARDS FUMBLES/BALL LOS	77/688 T 16/8	86/745 26/10	OPPONENTS * PUNT RETURNS	77 3187 41.4 35.3 2 21 64 0 Ret FC Yds Avg Long TD
PENALTIES/YARDS FUMBLES/BALL LOS TOUCHDOWNS Rushing	77/688 T 16/8 47	86/745 26/10 30	OPPONENTS  * PUNT RETURNS Welker	77 3187 41.4 35.3 2 21 64 0  Ret FC Yds Avg Long TD  27 16 338 12.5 69 0
PENALTIES/YARDS FUMBLES/BALL LOS TOUCHDOWNS Rushing Passing	77/688 T 16/8 47 17 28	86/745 26/10 30 4 23	OPPONENTS  * PUNT RETURNS  Welker Edelman Faulk	77 3187 41.4 35.3 2 21 64 0  Ret FC Yds Avg Long TD  27 16 338 12.5 69 0  6 0 63 10.5 35 0  5 2 31 6.2 15 0
PENALTIES/YARDS FUMBLES/BALL LOS TOUCHDOWNS Rushing Passing Returns	77/688 T 16/8 47 17 28	86/745 26/10 30 4 23 3	OPPONENTS  * PUNT RETURNS Welker Edelman Faulk TEAM	77 3187 41.4 35.3 2 21 64 0  Ret FC Yds Avg Long TD  27 16 338 12.5 69 0  6 0 63 10.5 35 0  5 2 31 6.2 15 0  38 18 432 11.4 69 0
PENALTIES/YARDS FUMBLES/BALL LOS TOUCHDOWNS Rushing Passing Returns * SCORE BY PERIO	77/688 T 16/8 47 17 28 28 2 DS Q1 Q2 Q3	86/745 26/10 30 4 23 3 Q4 OT PTS	OPPONENTS  * PUNT RETURNS Welker Edelman Faulk TEAM OPPONENTS	77 3187 41.4 35.3 2 21 64 0  Ret FC Yds Avg Long TD  27 16 338 12.5 69 0  6 0 63 10.5 35 0  5 2 31 6.2 15 0  38 18 432 11.4 69 0  19 16 149 7.8 20 0
PENALTIES/YARDS FUMBLES/BALL LOS TOUCHDOWNS Rushing Passing Returns * SCORE BY PERIO TEAM	77/688 T 16/8 47 17 28 28 2 DS Q1 Q2 Q3 92 177 63	86/745 26/10 30 4 23 3 Q4 OT PTS 68 0 400	PPONENTS  * PUNT RETURNS  Welker Edelman Faulk TEAM OPPONENTS  * KICKOFF RETURNS	77 3187 41.4 35.3 2 21 64 0  Ret FC Yds Avg Long TD  27 16 338 12.5 69 0  6 0 63 10.5 35 0  5 2 31 6.2 15 0  38 18 432 11.4 69 0  19 16 149 7.8 20 0  No. Yds Avg Long TD
PENALTIES/YARDS FUMBLES/BALL LOS TOUCHDOWNS Rushing Passing Returns * SCORE BY PERIO TEAM OPPONENTS	77/688 T 16/8 47 17 28 2 DS Q1 Q2 Q3 92 177 63 40 83 53	86/745 26/10 30 4 23 3 Q4 OT PTS 68 0 400 72 3 251	PPONENTS  * PUNT RETURNS  Welker Edelman Faulk TEAM OPPONENTS  * KICKOFF RETURNS  Maroney	77 3187 41.4 35.3 2 21 64 0  Ret FC Yds Avg Long TD  27 16 338 12.5 69 0  6 0 63 10.5 35 0  5 2 31 6.2 15 0  38 18 432 11.4 69 0  19 16 149 7.8 20 0  No. Yds Avg Long TD  13 279 21.5 52 0
PENALTIES/YARDS FUMBLES/BALL LOS TOUCHDOWNS Rushing Passing Returns * SCORE BY PERIO TEAM OPPONENTS	77/688 T 16/8 47 17 28 28 2 DS Q1 Q2 Q3 92 177 63	86/745 26/10 30 4 23 3 Q4 OT PTS 68 0 400	PPONENTS  * PUNT RETURNS  Welker Edelman Faulk TEAM OPPONENTS  * KICKOFF RETURNS	77 3187 41.4 35.3 2 21 64 0  Ret FC Yds Avg Long TD  27 16 338 12.5 69 0  6 0 63 10.5 35 0  5 2 31 6.2 15 0  38 18 432 11.4 69 0  19 16 149 7.8 20 0  No. Yds Avg Long TD
PENALTIES/YARDS FUMBLES/BALL LOS TOUCHDOWNS Rushing Passing Returns * SCORE BY PERIO TEAM OPPONENTS * SCORING T	77/688 T 16/8 47 17 28 2 DS Q1 Q2 Q3 92 177 63 40 83 53	86/745 26/10 30 4 23 3 <b>Q4 OT PTS</b> 68 0 400 72 3 251 <b>FG S PTS</b>	PPONENTS  * PUNT RETURNS  Welker Edelman Faulk TEAM OPPONENTS  * KICKOFF RETURNS  Maroney	77 3187 41.4 35.3 2 21 64 0  Ret FC Yds Avg Long TD  27 16 338 12.5 69 0  6 0 63 10.5 35 0  5 2 31 6.2 15 0  38 18 432 11.4 69 0  19 16 149 7.8 20 0  No. Yds Avg Long TD  13 279 21.5 52 0
PENALTIES/YARDS FUMBLES/BALL LOS TOUCHDOWNS Rushing Passing Returns * SCORE BY PERIO TEAM OPPONENTS * SCORING T	77/688 T 16/8 47 17 28 28 2 DS Q1 Q2 Q3 92 177 63 40 83 53 D-Ru-Pa-Rt K-PAT 0 0 0 0 0 44/44	86/745 26/10 30 4 23 3 <b>Q4 OT PTS</b> 68 0 400 72 3 251 <b>FG S PTS</b>	PPONENTS  * PUNT RETURNS  Welker Edelman Faulk TEAM OPPONENTS  * KICKOFF RETURNS  Maroney Edelman	77 3187 41.4 35.3 2 21 64 0  Ret FC Yds Avg Long TD  27 16 338 12.5 69 0 6 0 63 10.5 35 0 5 2 31 6.2 15 0 38 18 432 11.4 69 0 19 16 149 7.8 20 0  No. Yds Avg Long TD  13 279 21.5 52 0 11 241 21.9 32 0
PENALTIES/YARDS FUMBLES/BALL LOS TOUCHDOWNS Rushing Passing Returns * SCORE BY PERIO TEAM OPPONENTS * SCORING T Gostkowski Moss 1	77/688 T 16/8 47 17 28 28 2 DS Q1 Q2 Q3 92 177 63 40 83 53 D-Ru-Pa-Rt K-PAT 0 0 0 0 0 44/44	86/745 26/10 30 4 23 3 24 OT PTS 68 0 400 72 3 251 FG 8 PTS 24/29 0 116	OPPONENTS  * PUNT RETURNS  Welker  Edelman  Faulk  TEAM  OPPONENTS  * KICKOFF RETURNS  Maroney  Edelman  Slater	77 3187 41.4 35.3 2 21 64 0  Ret FC Yds Avg Long TD  27 16 338 12.5 69 0 6 0 63 10.5 35 0 5 2 31 6.2 15 0 38 18 432 11.4 69 0 19 16 149 7.8 20 0  No. Yds Avg Long TD  13 279 21.5 52 0 11 241 21.9 32 0 9 207 23.0 31 0
PENALTIES/YARDS FUMBLES/BALL LOS TOUCHDOWNS Rushing Passing Returns * SCORE BY PERIO TEAM OPPONENTS * SCORING T Gostkowski Moss 1 Maroney	77/688 T 16/8 47 17 28 28 2 DS Q1 Q2 Q3 92 177 63 40 83 53 D-Ru-Pa-Rt K-PAT 0 0 0 0 44/44 3 0 13 0	86/745 26/10 30 4 23 3  Q4 OT PTS 68 0 400 72 3 251 FG S PTS 24/29 0 116 0 80	OPPONENTS  * PUNT RETURNS  Welker Edelman Faulk TEAM OPPONENTS  * KICKOFF RETURNS  Maroney Edelman Slater Faulk	77 3187 41.4 35.3 2 21 64 0  Ret FC Yds Avg Long TD  27 16 338 12.5 69 0  6 0 63 10.5 35 0  5 2 31 6.2 15 0  38 18 432 11.4 69 0  19 16 149 7.8 20 0  No. Yds Avg Long TD  13 279 21.5 52 0  11 241 21.9 32 0  9 207 23.0 31 0  6 144 24.0 32 0
PENALTIES/YARDS FUMBLES/BALL LOS TOUCHDOWNS Rushing Passing Returns * SCORE BY PERIO TEAM OPPONENTS * SCORING T Gostkowski Moss 1 Maroney Watson	77/688 T 16/8 47 17 28 28 2 DS Q1 Q2 Q3 92 177 63 40 83 53 D-Ru-Pa-Rt K-PAT 0 0 0 0 44/44 3 0 13 0 9 9 0 0	86/745 26/10 30 4 23 3  Q4 OT PTS 68 0 400 72 3 251 FG S PTS 24/29 0 116 0 80 0 54	OPPONENTS  * PUNT RETURNS  Welker Edelman Faulk TEAM OPPONENTS  * KICKOFF RETURNS  Maroney Edelman Slater Faulk Tate Butler	77 3187 41.4 35.3 2 21 64 0  Ret FC Yds Avg Long TD  27 16 338 12.5 69 0 6 0 63 10.5 35 0 5 2 31 6.2 15 0 38 18 432 11.4 69 0 19 16 149 7.8 20 0  NO. Yds Avg Long TD  13 279 21.5 52 0 11 241 21.9 32 0 9 207 23.0 31 0 6 144 24.0 32 0 4 106 26.5 34 0
PENALTIES/YARDS FUMBLES/BALL LOS TOUCHDOWNS Rushing Passing Returns * SCORE BY PERIO TEAM OPPONENTS * SCORING T Gostkowski Moss 1 Maroney Watson Welker	77/688 T 16/8 47 17 28 2 00S Q1 Q2 Q3 92 177 63 40 83 53  00-Ru-Pa-Rt K-PAT 0 0 0 0 44/44 3 0 13 0 9 9 0 0 5 0 5 0 4 0 4 0	86/745 26/10 30 4 23 3  Q4 OT PTS 68 0 400 72 3 251 FG 8 PTS 24/29 0 116 0 80 0 54 0 30 0 24	OPPONENTS  * PUNT RETURNS  Welker  Edelman  Faulk  TEAM  OPPONENTS  * KICKOFF RETURNS  Maroney  Edelman  Slater  Faulk  Tate  Butler  Welker	77 3187 41.4 35.3 2 21 64 0  Ret FC Yds Avg Long TD  27 16 338 12.5 69 0 6 0 63 10.5 35 0 5 2 31 6.2 15 0 38 18 432 11.4 69 0 19 16 149 7.8 20 0  No. Yds Avg Long TD  13 279 21.5 52 0 11 241 21.9 32 0 9 207 23.0 31 0 6 144 24.0 32 0 4 106 26.5 34 0 2 34 17.0 20 0 2 45 22.5 27 0
PENALTIES/YARDS FUMBLES/BALL LOS TOUCHDOWNS Rushing Passing Returns * SCORE BY PERIO TEAM OPPONENTS * SCORING T Gostkowski Moss 1 Maroney Watson Welker Faulk	77/688 T 16/8 47 17 28 2 DS Q1 Q2 Q3 92 177 63 40 83 53  D-Ru-Pa-Rt K-PAT 0 0 0 0 44/44 3 0 13 0 9 9 0 0 5 0 5 0 4 0 4 0 3 2 1 0	86/745 26/10 30 4 23 3  Q4 OT PTS 68 0 400 72 3 251 FG S PTS 24/29 0 116 0 80 0 54 0 30 0 24 0 18	OPPONENTS  * PUNT RETURNS Welker Edelman Faulk TEAM OPPONENTS  * KICKOFF RETURNS Maroney Edelman Slater Faulk Tate Butler Welker Connolly	77 3187 41.4 35.3 2 21 64 0  Ret FC Yds Avg Long TD  27 16 338 12.5 69 0 6 0 63 10.5 35 0 5 2 31 6.2 15 0 38 18 432 11.4 69 0 19 16 149 7.8 20 0  No. Yds Avg Long TD  13 279 21.5 52 0 11 241 21.9 32 0 9 207 23.0 31 0 6 144 24.0 32 0 4 106 26.5 34 0 2 34 17.0 20 0 2 45 22.5 27 0 1 16 16.0 16 0
PENALTIES/YARDS FUMBLES/BALL LOS TOUCHDOWNS Rushing Passing Returns * SCORE BY PERIO TEAM OPPONENTS * SCORING T Gostkowski Moss 1 Maroney Watson Welker Faulk Aiken	77/688 T 16/8 47 17 28 28 2 DS Q1 Q2 Q3 92 177 63 40 83 53 D-RU-Pa-Rt K-PAT 0 0 0 0 0 44/44 3 0 13 0 9 9 0 0 5 0 5 0 4 0 4 0 3 2 1 0 2 0 2 0	86/745 26/10 30 4 23 3  Q4 OT PTS 68 0 400 72 3 251 FG S PTS 24/29 0 116 0 80 0 54 0 30 0 24 0 18 0 18	PPONENTS  * PUNT RETURNS  Welker Edelman Faulk TEAM OPPONENTS  * KICKOFF RETURNS  Maroney Edelman Slater Faulk Tate Butler Welker Connolly TEAM	77 3187 41.4 35.3 2 21 64 0  Ret FC Yds Avg Long TD  27 16 338 12.5 69 0 6 0 63 10.5 35 0 5 2 31 6.2 15 0 38 18 432 11.4 69 0 19 16 149 7.8 20 0  NO. Yds Avg Long TD  13 279 21.5 52 0 11 241 21.9 32 0 9 207 23.0 31 0 6 144 24.0 32 0 4 106 26.5 34 0 2 34 17.0 20 0 2 45 22.5 27 0 1 16 16.0 16 0 48 1072 22.3 52 0
PENALTIES/YARDS FUMBLES/BALL LOS TOUCHDOWNS Rushing Passing Returns * SCORE BY PERIO TEAM OPPONENTS * SCORING T Gostkowski Moss 1 Maroney Watson Welker Faulk Aiken Baker	77/688 T 16/8 47 17 28 28 2 DS Q1 Q2 Q3 92 177 63 40 83 53 D-Ru-Pa-Rt K-PAT 0 0 0 0 44/44 3 0 13 0 9 9 0 0 5 0 5 0 4 0 4 0 3 0 2 0 2 0 2 0 2 0 2 0	86/745 26/10 30 4 23 3  Q4 OT PTS 68 0 400 72 3 251 FG S PTS 24/29 0 116 0 80 0 54 0 30 0 24 0 12 0 12	PPONENTS  * PUNT RETURNS  Welker Edelman Faulk TEAM OPPONENTS  * KICKOFF RETURNS  Maroney Edelman Slater Faulk Tate Butler Welker Connolly TEAM OPPONENTS	77 3187 41.4 35.3 2 21 64 0  Ret FC Yds Avg Long TD  27 16 338 12.5 69 0 6 0 63 10.5 35 0 5 2 31 6.2 15 0 38 18 432 11.4 69 0 19 16 149 7.8 20 0  NO. Yds Avg Long TD  13 279 21.5 52 0 11 241 21.9 32 0 9 207 23.0 31 0 6 144 24.0 32 0 4 106 26.5 34 0 2 34 17.0 20 0 2 45 22.5 27 0 1 16 16.0 16 0 48 1072 22.3 52 0 65 1564 24.1 51 0
PENALTIES/YARDS FUMBLES/BALL LOS TOUCHDOWNS Rushing Passing Returns * SCORE BY PERIO TEAM OPPONENTS * SCORING T Gostkowski Moss 1 Maroney Watson Welker Faulk Aiken Baker Morris	77/688 T 16/8 47 17 28 28 2 DS Q1 Q2 Q3 92 177 63 40 83 53  D-Ru-Pa-Rt K-PAT 0 0 0 0 44/44 3 0 13 0 9 9 0 0 5 0 5 0 4 0 4 0 3 0 12 0 2 0 2 0 2 0 2 0 2 0 0	86/745 26/10 30 4 23 3  Q4 OT PTS 68 0 400 72 3 251 FG S PTS 24/29 0 116 0 80 0 54 0 30 0 24 0 12 0 12	PPONENTS  * PUNT RETURNS  Welker Edelman Faulk TEAM OPPONENTS  * KICKOFF RETURNS  Maroney Edelman Slater Faulk Tate Butler Welker Connolly TEAM OPPONENTS  * FIELD GOALS	77 3187 41.4 35.3 2 21 64 0  Ret FC Yds Avg Long TD  27 16 338 12.5 69 0 6 0 63 10.5 35 0 5 2 31 6.2 15 0 38 18 432 11.4 69 0 19 16 149 7.8 20 0  No. Yds Avg Long TD  13 279 21.5 52 0 11 241 21.9 32 0 9 207 23.0 31 0 6 144 24.0 32 0 4 106 26.5 34 0 2 34 17.0 20 0 2 45 22.5 27 0 1 16 16.0 16 0 48 1072 22.3 52 0 65 1564 24.1 51 0
PENALTIES/YARDS FUMBLES/BALL LOS TOUCHDOWNS Rushing Passing Returns * SCORE BY PERIO TEAM OPPONENTS * SCORING T Gostkowski Moss 1 Maroney Watson Welker Faulk Aiken Baker Morris F. Taylor	77/688 T 16/8 47 17 28 2 2 DS Q1 Q2 Q3 92 177 63 40 83 53  D-Ru-Pa-Rt K-PAT 0 0 0 0 44/44 3 0 13 0 9 9 0 0 5 0 5 0 4 0 4 0 3 2 1 0 2 0 2 0 2 0 2 0 2 2 0 0 2 2 0 0	86/745 26/10 30 4 23 3  Q4 OT PTS 68 0 400 72 3 251 FG S PTS 24/29 0 116 0 80 0 54 0 30 0 24 0 18 0 12 0 12 0 12	PPONENTS  * PUNT RETURNS  Welker Edelman Faulk TEAM OPPONENTS  * KICKOFF RETURNS  Maroney Edelman Slater Faulk Tate Butler Welker Connolly TEAM OPPONENTS  * FIELD GOALS Gostkowski	77 3187 41.4 35.3 2 21 64 0  Ret FC Yds Avg Long TD  27 16 338 12.5 69 0 6 0 63 10.5 35 0 5 2 31 6.2 15 0 38 18 432 11.4 69 0 19 16 149 7.8 20 0  No. Yds Avg Long TD  13 279 21.5 52 0 11 241 21.9 32 0 9 207 23.0 31 0 6 144 24.0 32 0 9 207 23.0 31 0 6 144 24.0 32 0 4 106 26.5 34 0 2 34 17.0 20 0 2 45 22.5 27 0 1 16 16.0 16 0 48 1072 22.3 52 0 65 1564 24.1 51 0 1-19 20-29 30-39 40-49 50+
PENALTIES/YARDS FUMBLES/BALL LOS TOUCHDOWNS Rushing Passing Returns * SCORE BY PERIO TEAM OPPONENTS * SCORING T Gostkowski Moss 1 Maroney Watson Welker Faulk Aiken Baker Morris F. Taylor Bodden	77/688 T 16/8 47 17 28 28 2 DS Q1 Q2 Q3 92 177 63 40 83 53  D-Ru-Pa-Rt K-PAT 0 0 0 0 44/44 3 0 13 0 9 9 0 0 9 9 0 0 4 0 4 0 3 2 1 0 2 0 2 0 2 0 2 0 2 0 2 0 2 2 0 0 1 0 0 1	86/745 26/10 30 4 23 3  Q4 OT PTS 68 0 400 72 3 251 FG S PTS 24/29 0 116 0 80 0 54 0 30 0 24 0 18 0 12 0 12 0 12 0 6	OPPONENTS  * PUNT RETURNS Welker Edelman Faulk TEAM OPPONENTS  * KICKOFF RETURNS Maroney Edelman Slater Faulk Tate Butler Welker Connolly TEAM OPPONENTS  * FIELD GOALS Gostkowski TEAM	77 3187 41.4 35.3 2 21 64 0  Ret FC Yds Avg Long TD  27 16 338 12.5 69 0 6 0 63 10.5 35 0 5 2 31 6.2 15 0 38 18 432 11.4 69 0 19 16 149 7.8 20 0  No. Yds Avg Long TD  13 279 21.5 52 0 11 241 21.9 32 0 9 207 23.0 31 0 6 144 24.0 32 0 4 106 26.5 34 0 2 34 17.0 20 0 2 45 22.5 27 0 1 16 16.0 16 0 48 1072 22.3 52 0 65 1564 24.1 51 0 0 7/ 7 12/13 4/ 7 1/2 0/ 0 7/ 7 12/13 4/ 7 1/2
PENALTIES/YARDS FUMBLES/BALL LOS TOUCHDOWNS Rushing Passing Returns * SCORE BY PERIO TEAM OPPONENTS * SCORING T Gostkowski Moss 1 Maroney Watson Welker Faulk Aiken Baker Morris F. Taylor Bodden	77/688 T 16/8 47 17 28 2 2 DS Q1 Q2 Q3 92 177 63 40 83 53  D-Ru-Pa-Rt K-PAT 0 0 0 0 44/44 3 0 13 0 9 9 0 0 5 0 5 0 4 0 4 0 3 2 1 0 2 0 2 0 2 0 2 0 2 2 0 0 2 2 0 0	86/745 26/10 30 4 23 3  Q4 OT PTS 68 0 400 72 3 251 FG S PTS 24/29 0 116 0 80 0 54 0 30 0 24 0 18 0 12 0 12 0 12 0 12 0 12 0 6	PPONENTS  * PUNT RETURNS  Welker Edelman Faulk TEAM OPPONENTS  * KICKOFF RETURNS  Maroney Edelman Slater Faulk Tate Butler Welker Connolly TEAM OPPONENTS  * FIELD GOALS Gostkowski	77 3187 41.4 35.3 2 21 64 0  Ret FC Yds Avg Long TD  27 16 338 12.5 69 0 6 0 63 10.5 35 0 5 2 31 6.2 15 0 38 18 432 11.4 69 0 19 16 149 7.8 20 0  No. Yds Avg Long TD  13 279 21.5 52 0 11 241 21.9 32 0 9 207 23.0 31 0 6 144 24.0 32 0 9 207 23.0 31 0 6 144 24.0 32 0 4 106 26.5 34 0 2 34 17.0 20 0 2 45 22.5 27 0 1 16 16.0 16 0 48 1072 22.3 52 0 65 1564 24.1 51 0 1-19 20-29 30-39 40-49 50+
PENALTIES/YARDS FUMBLES/BALL LOS TOUCHDOWNS Rushing Passing Returns * SCORE BY PERIO TEAM OPPONENTS * SCORING T Gostkowski Moss 1 Maroney Watson Welker Faulk Aiken Baker Morris F. Taylor Bodden Brady	77/688 T 16/8 47 17 28 28 2 DS Q1 Q2 Q3 92 177 63 40 83 53  D-Ru-Pa-Rt K-PAT 0 0 0 0 44/44 3 0 13 0 9 9 0 0 9 9 0 0 4 0 4 0 3 2 1 0 2 0 2 0 2 0 2 0 2 0 2 0 2 2 0 0 1 0 0 1	86/745 26/10 30 4 23 3  Q4 OT PTS 68 0 400 72 3 251 FG S PTS 24/29 0 116 0 80 0 54 0 30 0 24 0 18 0 12 0 12 0 12 0 6	PPONENTS  * PUNT RETURNS  Welker Edelman Faulk TEAM OPPONENTS  * KICKOFF RETURNS  Maroney Edelman Slater Faulk Tate Butler Welker Connolly TEAM OPPONENTS  * FIELD GOALS Gostkowski TEAM OPPONENTS	77 3187 41.4 35.3 2 21 64 0  Ret FC Yds Avg Long TD  27 16 338 12.5 69 0 6 0 63 10.5 35 0 5 2 31 6.2 15 0 38 18 432 11.4 69 0 19 16 149 7.8 20 0  No. Yds Avg Long TD  13 279 21.5 52 0 11 241 21.9 32 0 9 207 23.0 31 0 6 144 24.0 32 0 4 106 26.5 34 0 2 34 17.0 20 0 2 45 22.5 27 0 1 16 16.0 16 0 48 1072 22.3 52 0 65 1564 24.1 51 0 0 7/ 7 12/13 4/ 7 1/2 0/ 0 7/ 7 12/13 4/ 7 1/2
PENALTIES/YARDS FUMBLES/BALL LOS TOUCHDOWNS Rushing Passing Returns * SCORE BY PERIO TEAM OPPONENTS * SCORING T Gostkowski Moss 1 Maroney Watson Welker Faulk Aiken Baker Morris F. Taylor Bodden Brady Edelman	77/688 T 16/8 47 17 28 28 2 DS Q1 Q2 Q3 92 177 63 40 83 53  D-RU-Pa-Rt K-PAT 0 0 0 0 44/44 3 0 13 0 9 9 0 0 5 0 5 0 4 0 4 0 3 2 1 0 2 0 2 0 2 0 2 0 2 0 2 0 2 2 0 0 1 0 0 1 1 0 0 0	86/745 26/10 30 4 23 3  Q4 OT PTS 68 0 400 72 3 251 FG S PTS 24/29 0 116 0 80 0 54 0 30 0 24 0 18 0 12 0 12 0 12 0 12 0 12 0 6	OPPONENTS  * PUNT RETURNS Welker Edelman Faulk TEAM OPPONENTS  * KICKOFF RETURNS Maroney Edelman Slater Faulk Tate Butler Welker Connolly TEAM OPPONENTS  * FIELD GOALS Gostkowski TEAM OPPONENTS Gostkowski: (41N,	77 3187 41.4 35.3 2 21 64 0  Ret FC Yds Avg Long TD  27 16 338 12.5 69 0 6 0 63 10.5 35 0 5 2 31 6.2 15 0 38 18 432 11.4 69 0 19 16 149 7.8 20 0  NO. Yds Avg Long TD  13 279 21.5 52 0 11 241 21.9 32 0 9 207 23.0 31 0 6 144 24.0 32 0 4 106 26.5 34 0 2 34 17.0 20 0 2 45 22.5 27 0 1 16 16.0 16 0 48 1072 22.3 52 0 65 1564 24.1 51 0  1-19 20-29 30-39 40-49 50+ 0/ 0 7/ 7 12/13 4/ 7 1/2 0/ 0 6/ 6 4/ 5 3/ 4 1/3
PENALTIES/YARDS FUMBLES/BALL LOS TOUCHDOWNS Rushing Passing Returns * SCORE BY PERIO TEAM OPPONENTS * SCORING T Gostkowski Moss 1 Maroney Watson Welker Faulk Aiken Baker Morris F. Taylor Bodden Brady Edelman Hoyer	77/688 T 16/8 47 17 28 28 2 DS Q1 Q2 Q3 92 177 63 40 83 53 D-RU-PA-RE K-PAT 0 0 0 0 44/44 3 0 13 0 9 9 0 0 5 0 5 0 4 0 4 0 3 0 2 1 0 2 0 2 0 2 0 2 0 2 0 2 2 0 0 2 2 0 0 1 1 0 0 1 0 1 0	86/745 26/10 30 4 23 3  Q4 OT PTS 68 0 400 72 3 251 FG S PTS 24/29 0 116 0 80 0 54 0 30 0 12 0 12 0 12 0 12 0 12 0 66 0 6	OPPONENTS  * PUNT RETURNS Welker Edelman Faulk TEAM OPPONENTS  * KICKOFF RETURNS Maroney Edelman Slater Faulk Tate Butler Welker Connolly TEAM OPPONENTS  * FIELD GOALS Gostkowski TEAM OPPONENTS Gostkowski: (41N, 33G, 22G, 33G) (32G,	77 3187 41.4 35.3 2 21 64 0  Ret FC Yds Avg Long TD  27 16 338 12.5 69 0 6 0 63 10.5 35 0 5 2 31 6.2 15 0 38 18 432 11.4 69 0 19 16 149 7.8 20 0  No. Yds Avg Long TD  13 279 21.5 52 0 11 241 21.9 32 0 9 207 23.0 31 0 6 144 24.0 32 0 9 207 23.0 31 0 6 144 24.0 32 0 4 106 26.5 34 0 2 34 17.0 20 0 2 45 22.5 27 0 1 16 16.0 16 0 48 1072 22.3 52 0 65 1564 24.1 51 0 1-19 20-29 30-39 40-49 50+ 0/ 0 7/ 7 12/13 4/ 7 1/2 0/ 0 6/ 6 4/ 5 3/ 4 1/3 20G,28G)(45G,25G,29G)(21G,33G)(53G,40N)(39N,33G)()(30G,
PENALTIES/YARDS FUMBLES/BALL LOS TOUCHDOWNS Rushing Passing Returns * SCORE BY PERIO TEAM OPPONENTS * SCORING T Gostkowski Moss 1 Maroney Watson Welker Faulk Aiken Baker Morris F. Taylor Bodden Brady Edelman Hoyer Meriweather	77/688 T 16/8 47 17 28 28 2 DS Q1 Q2 Q3 92 177 63 40 83 53  D-RU-PA-Rt K-PAT 0 0 0 0 0 44/44 3 0 13 0 9 9 0 0 5 0 5 0 4 0 4 0 3 2 1 0 2 0 2 0 2 0 2 0 2 0 2 0 2 0 2 0 2 0 0 1 0 0 1 1 1 0 0 1 1 0 0 1 0 0 1	86/745 26/10 30 4 23 3  Q4 OT PTS 68 0 400 72 3 251 FG 8 PTS 24/29 0 116 0 80 0 54 0 0 30 0 24 0 18 0 12 0 12 0 12 0 12 0 6 0 6 0 6	OPPONENTS  * PUNT RETURNS Welker Edelman Faulk TEAM OPPONENTS  * KICKOFF RETURNS Maroney Edelman Slater Faulk Tate Butler Welker Connolly TEAM OPPONENTS  * FIELD GOALS Gostkowski TEAM OPPONENTS Gostkowski: (41N, 33G,22G,33G)(32G, 38G,34G,40G)(31G,	77 3187 41.4 35.3 2 21 64 0  Ret FC Yds Avg Long TD  27 16 338 12.5 69 0 6 0 63 10.5 35 0 5 2 31 6.2 15 0 38 18 432 11.4 69 0 19 16 149 7.8 20 0  NO. Yds Avg Long TD  13 279 21.5 52 0 11 241 21.9 32 0 9 207 23.0 31 0 6 144 24.0 32 0 4 106 26.5 34 0 2 34 17.0 20 0 2 45 22.5 27 0 1 16 16.0 16 0 48 1072 22.3 52 0 65 1564 24.1 51 0 1-19 20-29 30-39 40-49 50+ 0/ 0 7/ 7 12/13 4/ 7 1/2 0/ 0 6/ 6 4/ 5 3/ 4 1/3 20G,28G)(45G,25G,29G)(21G,
PENALTIES/YARDS FUMBLES/BALL LOS TOUCHDOWNS Rushing Passing Returns * SCORE BY PERIO TEAM OPPONENTS * SCORING T Gostkowski Moss 1 Maroney Watson Welker Faulk Aiken Baker Morris F. Taylor Bodden Brady Edelman Hoyer Meriweather TEAM 4	77/688 T 16/8 47 17 28 28 2 DS Q1 Q2 Q3 92 177 63 40 83 53 D-RU-Pa-Rt K-PAT 0 0 0 0 44/44 3 0 13 0 9 9 0 0 5 0 5 0 4 0 4 0 3 2 1 0 2 0 2 0 2 0 2 0 2 0 2 0 2 0 2 0 2 2 0 0 1 0 0 1 1 1 0 0 1 0 1 0 1 0 0 1 7 17 28 2 44/44	86/745 26/10 30 4 23 3  Q4 OT PTS 68 0 400 72 3 251 FG S PTS 24/29 0 116 0 80 0 54 0 30 0 24 0 12 0 12 0 12 0 12 0 12 0 12 0 12 0 12	OPPONENTS  * PUNT RETURNS Welker Edelman Faulk TEAM OPPONENTS  * KICKOFF RETURNS Maroney Edelman Slater Faulk Tate Butler Welker Connolly TEAM OPPONENTS  * FIELD GOALS Gostkowski TEAM OPPONENTS Gostkowski: (41N, 33G,22G,33G)(32G, 33G,24G,40G)(31G, 47G)(30G)()	77 3187 41.4 35.3 2 21 64 0  Ret FC Yds Avg Long TD  27 16 338 12.5 69 0 6 0 63 10.5 35 0 5 2 31 6.2 15 0 38 18 432 11.4 69 0 19 16 149 7.8 20 0  NO. Yds Avg Long TD  13 279 21.5 52 0 11 241 21.9 32 0 9 207 23.0 31 0 6 144 24.0 32 0 4 106 26.5 34 0 2 34 17.0 20 0 2 45 22.5 27 0 1 16 16.0 16 0 48 1072 22.3 52 0 65 1564 24.1 51 0  1-19 20-29 30-39 40-49 50+ 0/ 0 7/ 7 12/13 4/ 7 1/2 0/ 0 6/ 6 4/ 5 3/ 4 1/3 20G,28G)(45G,25G,29G)(21G, 33G)(53G,40N)(39N,33G)()(30G, 33G)(26G,40N)(36G,50N)()(48G,
PENALTIES/YARDS FUMBLES/BALL LOS TOUCHDOWNS Rushing Passing Returns * SCORE BY PERIO TEAM OPPONENTS * SCORING T Gostkowski Moss 1 Maroney Watson Welker Faulk Aiken Baker Morris F. Taylor Bodden Brady Edelman Hoyer Meriweather TEAM 4 OPPONENTS 3	77/688 T 16/8 47 17 28 28 2 DS Q1 Q2 Q3 92 177 63 40 83 53 D-RU-Pa-Rt K-PAT 0 0 0 0 0 44/44 3 0 13 0 9 9 0 0 5 0 5 0 4 0 4 0 3 2 1 0 2 0 2 0 2 0 2 0 2 0 2 0 2 0 2 0 2 0 2 0 1 0 0 1 1 1 0 0 0 1 1 0 0 1 0 0 0 0	86/745 26/10 30 4 23 3  Q4 OT PTS 68 0 400 72 3 251 FG S PTS 24/29 0 116 0 80 0 54 0 30 0 24 0 18 0 12 0 12 0 12 0 12 0 12 0 6 0 6 0 6 0 6	OPPONENTS  * PUNT RETURNS Welker Edelman Faulk TEAM OPPONENTS  * KICKOFF RETURNS Maroney Edelman Slater Faulk Tate Butler Welker Connolly TEAM OPPONENTS  * FIELD GOALS Gostkowski TEAM OPPONENTS Gostkowski: (41N, 33G, 22G, 33G, 24G, 34G, 40G) (31G, 47G) (30G) () OPP: (40G) (33G, 24	77 3187 41.4 35.3 2 21 64 0  Ret FC Yds Avg Long TD  27 16 338 12.5 69 0 6 0 63 10.5 35 0 5 2 31 6.2 15 0 38 18 432 11.4 69 0 19 16 149 7.8 20 0  NO. Yds Avg Long TD  13 279 21.5 52 0 11 241 21.9 32 0 9 207 23.0 31 0 6 144 24.0 32 0 4 106 26.5 34 0 2 34 17.0 20 0 2 45 22.5 27 0 1 16 16.0 16 0 48 1072 22.3 52 0 65 1564 24.1 51 0 1-19 20-29 30-39 40-49 50+ 0/ 0 7/ 7 12/13 4/ 7 1/2 0/ 0 6/ 6 4/ 5 3/ 4 1/3 20G,28G)(45G,25G,29G)(21G,33G)(53G,40N)(39N,33G)()(30G,36G)(26G,40N)(36G,50N)()(48G,
PENALTIES/YARDS FUMBLES/BALL LOS TOUCHDOWNS Rushing Passing Returns * SCORE BY PERIO TEAM OPPONENTS * SCORING T Gostkowski Moss 1 Maroney Watson Welker Faulk Aiken Baker Morris F. Taylor Bodden Brady Edelman Hoyer Meriweather TEAM 4 OPPONENTS 3 2-Pt Conv: Moss,	77/688 T 16/8 47 17 28 28 2 DS Q1 Q2 Q3 92 177 63 40 83 53  D-Ru-Pa-Rt K-PAT 0 0 0 0 44/44 3 0 13 0 9 9 0 0 5 0 5 0 4 0 4 0 3 2 1 0 2 0 2 0 2 0 2 0 2 0 2 0 2 2 0 0 1 0 0 1 1 0 0 1 1 0 0 1 1 0 0 1 1 0 0 1 1 0 0 1 1 0 0 1 7 17 28 2 44/44 0 4 23 3 29/29 TM 1-3, OPP 0-1	86/745 26/10 30 4 23 3  Q4 OT PTS 68 0 400 72 3 251 FG S PTS 24/29 0 116 0 80 0 54 0 30 0 24 0 12 0 12 0 12 0 12 0 12 0 12 0 12 0 12	OPPONENTS  * PUNT RETURNS Welker Edelman Faulk TEAM OPPONENTS  * KICKOFF RETURNS Maroney Edelman Slater Faulk Tate Butler Welker Connolly TEAM OPPONENTS  * FIELD GOALS Gostkowski TEAM OPPONENTS Gostkowski TEAM OPPONENTS Gostkowski (41N, 33G,22G,33G)(32G, 38G,34G,40G)(31G, 47G)(30G)() OPP: (40G)(33G,24()(52G)()()(30G,3)	77 3187 41.4 35.3 2 21 64 0  Ret FC Yds Avg Long TD  27 16 338 12.5 69 0 6 0 63 10.5 35 0 5 2 31 6.2 15 0 38 18 432 11.4 69 0 19 16 149 7.8 20 0  NO. Yds Avg Long TD  13 279 21.5 52 0 11 241 21.9 32 0 9 207 23.0 31 0 6 144 24.0 32 0 4 106 26.5 34 0 2 34 17.0 20 0 2 45 22.5 27 0 1 16 16.0 16 0 48 1072 22.3 52 0 65 1564 24.1 51 0  1-19 20-29 30-39 40-49 50+ 0/ 0 7/ 7 12/13 4/ 7 1/2 0/ 0 6/ 6 4/ 5 3/ 4 1/3 20G,28G)(45G,25G,29G)(21G, 33G)(53G,40N)(39N,33G)()(30G, 33G)(26G,40N)(36G,50N)()(48G,
PENALTIES/YARDS FUMBLES/BALL LOS TOUCHDOWNS Rushing Passing Returns * SCORE BY PERIO TEAM OPPONENTS * SCORING T Gostkowski Moss 1 Maroney Watson Welker Faulk Aiken Baker Morris F. Taylor Bodden Brady Edelman Hoyer Meriweather TEAM 4 OPPONENTS 3 2-Pt Conv: Moss, SACKS: Banta-Cai	77/688 T 16/8 47 17 28 28 2 DS Q1 Q2 Q3 92 177 63 40 83 53  D-Ru-Pa-Rt K-PAT 0 0 0 0 44/44 3 0 13 0 9 9 0 0 5 0 5 0 4 0 4 0 3 2 1 0 2 0 2 0 2 0 2 0 2 0 2 0 2 0 2 0 2 0 2 0 2 0 2 0 1 0 0 1 1 1 0 0 1 0 0 1 7 17 28 2 44/44 0 4 23 3 29/29 TM 1-3, OPP 0-1 n 9.5, Wright 5,	86/745 26/10 30 4 23 3 3 Q4 OT PTS 68 0 400 72 3 251 FG S PTS 24/29 0 116 0 80 0 54 0 30 0 24 0 18 0 12 0 12 0 12 0 12 0 12 0 12 0 12 0 6 0 6 0 6 0 6 24/29 0 400 14/18 0 251	OPPONENTS  * PUNT RETURNS Welker Edelman Faulk TEAM OPPONENTS  * KICKOFF RETURNS Maroney Edelman Slater Faulk Tate Butler Welker Connolly TEAM OPPONENTS  * FIELD GOALS Gostkowski TEAM OPPONENTS Gostkowski (41N, 33G,22G,33G)(32G, 38G,34G,40G)(31G, 47G)(30G)() OPP: (40G)(33G,24()(52G)()()(30G,3) (25G,56N)()	77 3187 41.4 35.3 2 21 64 0  Ret FC Yds Avg Long TD  27 16 338 12.5 69 0 6 0 63 10.5 35 0 5 2 31 6.2 15 0 38 18 432 11.4 69 0 19 16 149 7.8 20 0  No. Yds Avg Long TD  13 279 21.5 52 0 11 241 21.9 32 0 9 207 23.0 31 0 6 144 24.0 32 0 4 106 26.5 34 0 2 34 17.0 20 0 2 45 22.5 27 0 1 16 16.0 16 0 48 1072 22.3 52 0 65 1564 24.1 51 0 0 7/ 7 12/13 4/ 7 1/2 0/ 0 7/ 7 12/13 4/ 7 1/2 0/ 0 7/ 7 12/13 4/ 7 1/2 0/ 0 6/ 6 4/ 5 3/ 4 1/3 20G,28G)(45G,25G,29G)(21G,33G)(53G,40N)(39K,33G)()(30G,36G)(26G,40N)(36G,50N)()(48G,G,39G)(26G)()(48N,24G,41G)() 7N)(29G,24G,41G)(53N,36G)
PENALTIES/YARDS FUMBLES/BALL LOS TOUCHDOWNS Rushing Passing Returns * SCORE BY PERIO TEAM OPPONENTS * SCORING T Gostkowski Moss 1 Maroney Watson Welker Faulk Aiken Baker Morris F. Taylor Bodden Brady Edelman Hoyer Meriweather TEAM 4 OPPONENTS 3 2-Pt Conv: Moss, SACKS: Banta-Cai D. Burgess 4, A.	77/688 T 16/8 47 17 28 28 2 DS Q1 Q2 Q3 92 177 63 40 83 53  D-Ru-Pa-Rt K-PAT 0 0 0 0 44/44 3 0 13 0 9 9 0 0 5 0 5 0 4 0 4 0 3 2 1 0 2 0 2 0 2 0 2 0 2 0 2 0 2 0 2 0 2 0 2 0 2 0 2 0 1 0 0 1 1 1 0 0 1 0 0 1 7 17 28 2 44/44 0 4 23 3 29/29 TM 1-3, OPP 0-1 n 9.5, Wright 5,	86/745 26/10 30 4 23 3 3 Q4 OT PTS 68 0 400 72 3 251 FG S PTS 24/29 0 116 0 80 0 54 0 30 0 24 0 18 0 12 0 12 0 12 0 12 0 12 0 12 0 12 0 6 0 6 0 6 0 6 24/29 0 400 14/18 0 251	OPPONENTS  * PUNT RETURNS Welker Edelman Faulk TEAM OPPONENTS  * KICKOFF RETURNS Maroney Edelman Slater Faulk Tate Butler Welker Connolly TEAM OPPONENTS  * FIELD GOALS Gostkowski TEAM OPPONENTS Gostkowski (41N, 33G,22G,33G)(32G, 38G,34G,40G)(31G, 47G)(30G)() OPP: (40G)(33G,24()(52G)()()(30G,3) (25G,56N)()	77 3187 41.4 35.3 2 21 64 0  Ret FC Yds Avg Long TD  27 16 338 12.5 69 0 6 0 63 10.5 35 0 5 2 31 6.2 15 0 38 18 432 11.4 69 0 19 16 149 7.8 20 0  NO. Yds Avg Long TD  13 279 21.5 52 0 11 241 21.9 32 0 9 207 23.0 31 0 6 144 24.0 32 0 4 106 26.5 34 0 2 34 17.0 20 0 2 45 22.5 27 0 1 16 16.0 16 0 48 1072 22.3 52 0 65 1564 24.1 51 0 1-19 20-29 30-39 40-49 50+ 0/ 0 7/ 7 12/13 4/ 7 1/2 0/ 0 6/ 6 4/ 5 3/ 4 1/3 20G,28G)(45G,25G,29G)(21G,33G)(53G,40N)(39N,33G)()(30G,36G)(26G,40N)(36G,50N)()(48G,
PENALTIES/YARDS FUMBLES/BALL LOS TOUCHDOWNS Rushing Passing Returns * SCORE BY PERIO TEAM OPPONENTS * SCORING T Gostkowski Moss 1 Maroney Watson Welker Faulk Aiken Baker Morris F. Taylor Bodden Brady Edelman Hoyer Meriweather TEAM 4 OPPONENTS 3 2-Pt Conv: Moss, SACKS: Banta-Cai D. Burgess 4, A. TM 30, OPP 16	77/688 T 16/8 47 17 28 28 2 DS Q1 Q2 Q3 92 177 63 40 83 53 D-RU-PA-Rt K-PAT 0 0 0 0 44/44 3 0 13 0 9 9 0 0 5 0 5 0 4 0 4 0 3 2 1 0 2 0 2 0 2 0 2 0 2 0 2 0 2 0 2 0 2 0 0 1 0 0 1 1 1 0 0 1 0 1 0 1 1 0 0 1 0 0 1 0 0 1 0 0 0 0	86/745 26/10 30 4 23 3  Q4 OT PTS 68 0 400 72 3 251 FG S PTS 24/29 0 116 0 80 0 54 0 30 0 24 0 18 0 12 0 12 0 12 0 12 0 12 0 12 0 6 0 6 0 6 0 6 24/29 0 400 14/18 0 251	PPONENTS  * PUNT RETURNS Welker Edelman Faulk TEAM OPPONENTS  * KICKOFF RETURNS Maroney Edelman Slater Faulk Tate Butler Welker Connolly TEAM OPPONENTS  * FIELD GOALS Gostkowski TEAM OPPONENTS Gostkowski: (41N, 33G,22G,33G)(32G, 33G,24G,40G)(31G, 47G)(30G)() OPP: (40G)(33G,24G,40G)(30G,3(25G,56N)() Mayo 1.5, Green 1	77 3187 41.4 35.3 2 21 64 0  Ret FC Yds Avg Long TD  27 16 338 12.5 69 0 6 0 63 10.5 35 0 5 2 31 6.2 15 0 38 18 432 11.4 69 0 19 16 149 7.8 20 0  NO. Yds Avg Long TD  13 279 21.5 52 0 11 241 21.9 32 0 9 207 23.0 31 0 6 144 24.0 32 0 4 106 26.5 34 0 2 34 17.0 20 0 2 45 22.5 27 0 1 16 16.0 16 0 48 1072 22.3 52 0 65 1564 24.1 51 0  1-19 20-29 30-39 40-49 50+ 0/0 7/7 12/13 4/7 1/2 0/0 6/6 4/5 3/4 1/3 20G,28G)(45G,25G,29G)(21G,33G)(53G,40N)(39N,33G)()(30G,36G)(26G,40N)(36G,50N)()(48G,G,39G)(26G)()(48N,24G,41G)() 7N)(29G,24G,41G)(53N,36G)  , Ninkovich 1, Warren 1,
PENALTIES/YARDS FUMBLES/BALL LOS TOUCHDOWNS Rushing Passing Returns * SCORE BY PERIO TEAM OPPONENTS * SCORING T Gostkowski Moss 1 Maroney Watson Welker Faulk Aiken Baker Morris F. Taylor Bodden Brady Edelman Hoyer Meriweather TEAM 4 OPPONENTS 3 2-Pt Conv: Moss, SACKS: Banta-Cai D. Burgess 4, A. TM 30, OPP 16	77/688 T 16/8 47 17 28 28 2 DS Q1 Q2 Q3 92 177 63 40 83 53 D-RU-PA-Rt K-PAT 0 0 0 0 44/44 3 0 13 0 9 9 0 0 5 0 5 0 4 0 4 0 3 2 1 0 2 0 2 0 2 0 2 0 2 0 2 0 2 0 2 0 2 0 0 1 0 0 1 1 1 0 0 1 0 1 0 1 1 0 0 1 0 0 1 0 0 1 0 0 0 0	86/745 26/10 30 4 23 3  Q4 OT PTS 68 0 400 72 3 251 FG S PTS 24/29 0 116 0 80 0 54 0 30 0 24 0 18 0 12 0 12 0 12 0 12 0 12 0 12 0 6 0 6 0 6 0 6 24/29 0 400 14/18 0 251	PPONENTS  * PUNT RETURNS Welker Edelman Faulk TEAM OPPONENTS  * KICKOFF RETURNS Maroney Edelman Slater Faulk Tate Butler Welker Connolly TEAM OPPONENTS  * FIELD GOALS Gostkowski TEAM OPPONENTS Gostkowski: (41N, 33G,22G,33G)(32G, 33G,24G,40G)(31G, 47G)(30G)() OPP: (40G)(33G,24G,40G)(30G,3(25G,56N)() Mayo 1.5, Green 1	77 3187 41.4 35.3 2 21 64 0  Ret FC Yds Avg Long TD  27 16 338 12.5 69 0 6 0 63 10.5 35 0 5 2 31 6.2 15 0 38 18 432 11.4 69 0 19 16 149 7.8 20 0  No. Yds Avg Long TD  13 279 21.5 52 0 11 241 21.9 32 0 9 207 23.0 31 0 6 144 24.0 32 0 4 106 26.5 34 0 2 34 17.0 20 0 2 45 22.5 27 0 1 16 16.0 16 0 48 1072 22.3 52 0 65 1564 24.1 51 0 0 7/ 7 12/13 4/ 7 1/2 0/ 0 7/ 7 12/13 4/ 7 1/2 0/ 0 7/ 7 12/13 4/ 7 1/2 0/ 0 6/ 6 4/ 5 3/ 4 1/3 20G,28G)(45G,25G,29G)(21G,33G)(53G,40N)(39K,33G)()(30G,36G)(26G,40N)(36G,50N)()(48G,G,39G)(26G)()(48N,24G,41G)() 7N)(29G,24G,41G)(53N,36G)
PENALTIES/YARDS FUMBLES/BALL LOS TOUCHDOWNS Rushing Passing Returns * SCORE BY PERIO TEAM OPPONENTS * SCORING T Gostkowski Moss 1 Maroney Watson Welker Faulk Aiken Baker Morris F. Taylor Bodden Brady Edelman Hoyer Meriweather TEAM 4 OPPONENTS 3 2-Pt Conv: Moss, SACKS: Banta-Cai D. Burgess 4, A. TM 30, OPP 16	77/688 T 16/8 47 17 28 28 2 DS Q1 Q2 Q3 92 177 63 40 83 53 D-RU-PA-Rt K-PAT 0 0 0 0 44/44 3 0 13 0 9 9 0 0 5 0 5 0 4 0 4 0 3 2 1 0 2 0 2 0 2 0 2 0 2 0 2 0 2 2 0 0 1 0 0 1 1 1 0 0 1 0 0 1 1 1 0 0 1 0 1 0 1 1 0 0 1 7 17 28 2 44/44 0 4 23 3 29/29 TM 1-3, OPP 0-1 n 9.5, Wright 5, Thomas 3, Chung	86/745 26/10 30 4 23 3  Q4 OT PTS 68 0 400 72 3 251 FG S PTS 24/29 0 116 0 80 0 54 0 30 0 24 0 18 0 12 0 12 0 12 0 12 0 6 0 6 0 6 0 6 24/29 0 400 14/18 0 251 2, Guyton 2,	OPPONENTS  * PUNT RETURNS Welker Edelman Faulk TEAM OPPONENTS  * KICKOFF RETURNS Maroney Edelman Slater Faulk Tate Butler Welker Connolly TEAM OPPONENTS  * FIELD GOALS Gostkowski TEAM OPPONENTS Gostkowski TEAM OPPONENTS Gostkowski (41N, 33G,22G,33G)(32G, 38G,34G,40G)(31G, 47G)(30G)() OPP: (40G)(33G,24( ()(52G)()()(30G,3( (25G,56N)() Mayo 1.5, Green 1	77 3187 41.4 35.3 2 21 64 0  Ret FC Yds Avg Long TD  27 16 338 12.5 69 0 6 0 63 10.5 35 0 5 2 31 6.2 15 0 38 18 432 11.4 69 0 19 16 149 7.8 20 0  NO. Yds Avg Long TD  13 279 21.5 52 0 11 241 21.9 32 0 9 207 23.0 31 0 6 144 24.0 32 0 4 106 26.5 34 0 2 34 17.0 20 0 2 45 22.5 27 0 1 16 16.0 16 0 48 1072 22.3 52 0 65 1564 24.1 51 0  1-19 20-29 30-39 40-49 50+ 0/0 7/7 12/13 4/7 1/2 0/0 6/6 4/5 3/4 1/3 20G,28G)(45G,25G,29G)(21G,33G)(53G,40N)(39N,33G)()(30G,36G)(26G,40N)(36G,50N)()(48G,G,39G)(26G)()(48N,24G,41G)() 7N)(29G,24G,41G)(53N,36G)  , Ninkovich 1, Warren 1,
PENALTIES/YARDS FUMBLES/BALL LOS TOUCHDOWNS Rushing Passing Returns * SCORE BY PERIO TEAM OPPONENTS * SCORING T Gostkowski Moss 1 Maroney Watson Welker Faulk Aiken Baker Morris F. Taylor Bodden Brady Edelman Hoyer Meriweather TEAM 4 OPPONENTS 3 2-Pt Conv: Moss, SACKS: Banta-Cai D. Burgess 4, A. TM 30, OPP 16 FUM/LOST: Brady	77/688 T 16/8 47 17 28 28 2 DS Q1 Q2 Q3 92 177 63 40 83 53 D-RU-Pa-Rt K-PAT 0 0 0 0 44/44 3 0 13 0 9 9 0 0 5 0 5 0 4 0 4 0 3 2 1 0 2 0 2 0 2 0 0 2 0 2 2 0 0 1 0 0 1 1 0 0 1 1 0 0 1 1 1 0 0 1 1 0 0 1 1 1 0 0 1 1 0 0 1 7 17 28 2 44/44 0 4 23 3 29/29 TM 1-3, OPP 0-1 n 9.5, Wright 5, Thomas 3, Chung 4/2, Maroney 4/4, Att Cmg	86/745 26/10 30 4 23 3  Q4 OT PTS 68 0 400 72 3 251 FG S PTS 24/29 0 116 0 80 0 54 0 30 0 24 0 18 0 12 0 12 0 12 0 12 0 6 0 6 0 6 0 6 24/29 0 400 14/18 0 251 2, Guyton 2,	OPPONENTS  * PUNT RETURNS Welker Edelman Faulk TEAM OPPONENTS  * KICKOFF RETURNS Maroney Edelman Slater Faulk Tate Butler Welker Connolly TEAM OPPONENTS  * FIELD GOALS Gostkowski TEAM OPPONENTS Gostkowski: (41N, 33G,22G,33G)(32G, 38G,34G,40G)(31G, 47G)(30G)() OPP: (40G)(33G,24G)()(52G)()()(30G,3G)() OPP: (40G)(33G,24G)()(52G)()()(30G,3G)() OPP: (52G)()()(30G,3G)() OPP: (52G)()()(30G,3G)() OPP: (40G)(33G,24G)()() Mayo 1.5, Green 1 Moss 2/1, Welker Yds/Att TD TD% I	77 3187 41.4 35.3 2 21 64 0  Ret FC Yds Avg Long TD  27 16 338 12.5 69 0 6 0 63 10.5 35 0 5 2 31 6.2 15 0 38 18 432 11.4 69 0 19 16 149 7.8 20 0  No. Yds Avg Long TD  13 279 21.5 52 0 11 241 21.9 32 0 9 207 23.0 31 0 6 144 24.0 32 0 9 207 23.0 31 0 6 144 24.0 32 0 4 106 26.5 34 0 2 34 17.0 20 0 2 45 22.5 27 0 1 16 16.0 16 0 48 1072 22.3 52 0 65 1564 24.1 51 0 0 1-19 20-29 30-39 40-49 50+ 0 0 7 7 12/13 4/ 7 1/2 0 0 0 7/ 7 12/13 4/ 7 1/2 0 0 0 7/ 7 12/13 4/ 7 1/2 0 0 0 6 6 4/ 5 3/ 4 1/3 20G,28G)(45G,25G,29G)(21G,33G)(53G,40N)(39N,33G)()(30G,36G)(26G,40N)(36G,50N)()(48G,40N)(29G,24G,41G)() 7N)(29G,24G,41G)(53N,36G)  , Ninkovich 1, Warren 1, 2/0, Edelman 1/0, Faulk 1/0 nt Int% Long Sack/Lost Rating
PENALTIES/YARDS FUMBLES/BALL LOS TOUCHDOWNS Rushing Passing Returns * SCORE BY PERIO TEAM OPPONENTS * SCORING T Gostkowski Moss 1 Maroney Watson Welker Faulk Aiken Baker Morris F. Taylor Bodden Brady Edelman Hoyer Meriweather TEAM 4 OPPONENTS 3 2-Pt Conv: Moss, SACKS: Banta-Cai D. Burgess 4, A. TM 30, OPP 16 FUM/LOST: Brady * PASSING Brady Brady Brady Brady	77/688 T 16/8 47 17 28 28 2 DS Q1 Q2 Q3 92 177 63 40 83 53  D-Ru-Pa-Rt K-PAT 0 0 0 0 44/44 3 0 13 0 9 9 0 0 5 0 5 0 4 0 4 0 3 2 1 0 2 0 2 0 2 0 2 0 2 0 2 0 2 0 2 0 2 0 2 0 2 0 2 0 1 0 0 1 1 0 0 1 1 1 0 0 1 0 0 1 7 17 28 2 44/44 0 4 23 3 29/29 TM 1-3, OPP 0-1 n 9.5, Wright 5, Thomas 3, Chung 4/2, Maroney 4/4,  Att Cmg 539 35	86/745 26/10 30 4 23 3  Q4 OT PTS 68 0 400 72 3 251 FG S PTS 24/29 0 116 0 80 0 54 0 12 0 12 0 12 0 12 0 12 0 6 0 6 0 6 0 6 24/29 0 400 14/18 0 251  2, Guyton 2, Morris 2/1, VYds Cmp% 4 4212 65.7	OPPONENTS  * PUNT RETURNS Welker Edelman Faulk TEAM OPPONENTS  * KICKOFF RETURNS Maroney Edelman Slater Faulk Tate Butler Welker Connolly TEAM OPPONENTS  * FIELD GOALS Gostkowski TEAM OPPONENTS Gostkowski: (41N, 33G, 22G, 33G) (32G, 33G, 34G, 40G) (31G, 47G) (30G) () OPP: (40G) (33G, 24() (52G) () () (30G, 3(25G, 56N) ()) Mayo 1.5, Green 1 Moss 2/1, Welker Yds/Att TD TD% I 7.81 28 5.2 1	77 3187 41.4 35.3 2 21 64 0  Ret FC Yds Avg Long TD  27 16 338 12.5 69 0 6 0 63 10.5 35 0 5 2 31 6.2 15 0 38 18 432 11.4 69 0 19 16 149 7.8 20 0  No. Yds Avg Long TD  13 279 21.5 52 0 11 241 21.9 32 0 9 207 23.0 31 0 6 144 24.0 32 0 4 106 26.5 34 0 2 34 17.0 20 0 2 45 22.5 27 0 1 16 16.0 16 0 48 1072 22.3 52 0 1 16 16.0 16 0 48 1072 22.3 52 0 0 7/ 7 12/13 4/ 7 1/2 0/ 0 7/ 7 12/13 4/ 7 1/2 0/ 0 7/ 7 12/13 4/ 7 1/2 0/ 0 6/ 6 4/ 5 3/ 4 1/3 20G,28G)(45G,25G,29G)(21G,33G)(53G,40N)(39M,33G)()(30G,36G)(26G,40N)(36G,50N)()(48G,G,39G)(26G,40N)(36G,50N)()(48G,G,39G)(26G,41G)(53N,36G)  Ninkovich 1, Warren 1, 2/0, Edelman 1/0, Faulk 1/0 nt Int% Long Sack/Lost Rating 2 2.2 81t 15/ 82 97.4
PENALTIES/YARDS FUMBLES/BALL LOS TOUCHDOWNS Rushing Passing Returns * SCORE BY PERIO TEAM OPPONENTS * SCORING T Gostkowski Moss 1 Maroney Watson Welker Faulk Aiken Baker Morris F. Taylor Bodden Brady Edelman Hoyer Meriweather TEAM 4 OPPONENTS 3 2-Pt Conv: Moss, SACKS: Banta-Cai D. Burgess 4, A. TM 30, OPP 16 FUM/LOST: Brady * PASSING Brady Hoyer	77/688 T 16/8 47 17 28 2 DS Q1 Q2 Q3 92 177 63 40 83 53 D-RU-Pa-Rt K-PAT 0 0 0 0 44/44 3 0 13 0 9 9 0 0 5 0 5 0 4 0 4 0 3 2 1 0 2 0 2 0 2 0 2 0 2 0 2 0 2 0 2 0 2 0 2 0 1 0 0 1 1 1 0 0 1 1 1 0 0 1 0 1 0 1 1 0 0 1 7 17 28 2 44/44 0 4 23 3 29/29 TM 1-3, OPP 0-1	86/745 26/10 30 4 23 3  Q4 OT PTS 68 0 400 72 3 251 FG S PTS 24/29 0 116 0 80 0 54 0 30 0 24 0 18 0 12 0 12 0 12 0 12 0 12 0 12 0 6 0 6 0 6 0 6 24/29 0 400 14/18 0 251  2, Guyton 2, Morris 2/1, O Yds Cmp% 4 4212 65.7 1 71 73.3	OPPONENTS  * PUNT RETURNS Welker Edelman Faulk TEAM OPPONENTS  * KICKOFF RETURNS Maroney Edelman Slater Faulk Tate Butler Welker Connolly TEAM OPPONENTS  * FIELD GOALS Gostkowski TEAM OPPONENTS Gostkowski TEAM OPPONENTS Gostkowski (41N, 33G,22G,33G)(32G, 38G,34G,40G)(31G, 47G)(30G)() OPP: (40G)(33G,24()(52G)()()(30G,3(25G,56N)()) Mayo 1.5, Green 1  Moss 2/1, Welker Yds/Att TD TD* I 7.81 28 5.2 1 4.73 0 0.0	77 3187 41.4 35.3 2 21 64 0  Ret FC Yds Avg Long TD  27 16 338 12.5 69 0 6 0 63 10.5 35 0 5 2 31 6.2 15 0 38 18 432 11.4 69 0 19 16 149 7.8 20 0  No. Yds Avg Long TD  13 279 21.5 52 0 11 241 21.9 32 0 9 207 23.0 31 0 6 144 24.0 32 0 4 106 26.5 34 0 2 34 17.0 20 0 2 45 22.5 27 0 1 16 16.0 16 0 48 1072 22.3 52 0 65 1564 24.1 51 0 0 7 7 7 12/13 4/ 7 1/2 0/ 0 7/ 7 12/13 4/ 7 1/2 0/ 0 6/ 6 4/ 5 3/ 4 1/3 20G,28G)(45G,25G,29G)(21G,33G)(53G,40N)(39N,33G)()(30G,36G)(26G,40N)(39N,33G)()(30G,36G)(26G,40N)(39N,34G)()(48G,41G)() 7N)(29G,24G,41G)(53N,36G)  , Ninkovich 1, Warren 1, 2/0, Edelman 1/0, Faulk 1/0 nt Int% Long Sack/Lost Rating 2 2.2 81t 15/ 82 97.4 0 0.0 16 1/ 8 82.9
PENALTIES/YARDS FUMBLES/BALL LOS TOUCHDOWNS Rushing Passing Returns * SCORE BY PERIO TEAM OPPONENTS * SCORING T Gostkowski Moss 1 Maroney Watson Welker Faulk Aiken Baker Morris F. Taylor Bodden Brady Edelman Hoyer Meriweather TEAM 4 OPPONENTS 3 2-Pt Conv: Moss, SACKS: Banta-Cai D. Burgess 4, A. TM 30, OPP 16 FUM/LOST: Brady * PASSING Brady Brady Brady Brady	77/688 T 16/8 47 17 28 2 DS Q1 Q2 Q3 92 177 63 40 83 53 D-RU-PA-Rt K-PAT 0 0 0 0 44/44 3 0 13 0 9 9 0 0 5 0 5 0 4 0 4 0 3 2 1 0 2 0 2 0 2 0 2 0 2 0 2 0 2 2 0 0 1 0 0 1 1 1 0 0 1 0 1 0 1 1 0 0 1 1 1 0 0 1 1 0 0 1 1 0 0 1 1 1 0 0 1 1 0 0 0 1 1 1 0 0 1 1 0 0 0 1 1 1 0 0 1 1 0 0 1 0 1 1 0 0 0 1 1 0 0 0 1 1 1 0 0 0 1 1 1 0 0 0 1 1 1 0 0 0 1 1 1 0 0 0 1 1 1 0 0 0 1 1 1 0 0 0 1 1 1 0 0 0 1 1 1 0 0 0 1 1 1 0 0 0 0	86/745 26/10 30 4 23 3  Q4 OT PTS 68 0 400 72 3 251 FG S PTS 24/29 0 116 0 80 0 54 0 12 0 12 0 12 0 12 0 12 0 6 0 6 0 6 0 6 24/29 0 400 14/18 0 251  2, Guyton 2, Morris 2/1, VYds Cmp% 4 4212 65.7	PPONENTS  * PUNT RETURNS Welker Edelman Faulk TEAM OPPONENTS  * KICKOFF RETURNS Maroney Edelman Slater Faulk Tate Butler Welker Connolly TEAM OPPONENTS  * FIELD GOALS Gostkowski TEAM OPPONENTS Gostkowski: (41N, 33G,22G,33G)(32G, 33G,24G,40G)(31G, 47G)(30G)() OPP: (40G)(33G,24G,40G)(30G,3G,24G,40G,40G)(30G,3G,24G,40G,40G,40G,40G,40G,40G,40G,40G,40G,4	77 3187 41.4 35.3 2 21 64 0  Ret FC Yds Avg Long TD  27 16 338 12.5 69 0 6 0 63 10.5 35 0 5 2 31 6.2 15 0 38 18 432 11.4 69 0 19 16 149 7.8 20 0  No. Yds Avg Long TD  13 279 21.5 52 0 11 241 21.9 32 0 9 207 23.0 31 0 6 144 24.0 32 0 4 106 26.5 34 0 2 34 17.0 20 0 2 45 22.5 27 0 1 16 16.0 16 0 48 1072 22.3 52 0 65 1564 24.1 51 0  1-19 20-29 30-39 40-49 50+ 0/ 0 7/ 7 12/13 4/ 7 1/2 0/ 0 7/ 7 12/13 4/ 7 1/2 0/ 0 7/ 7 12/13 4/ 7 1/2 0/ 0 6/ 6 4/ 5 3/ 4 1/3 20G,28G)(45G,25G,29G)(21G,33G)(53G,40N)(39N,33G)()(30G,36G)(26G,40N)(36G,50N)()(48G,G,39G)(26G)()(48N,24G,41G)() 7N)(29G,24G,41G)(53N,36G)  Ninkovich 1, Warren 1, 2/0, Edelman 1/0, Faulk 1/0 nt Int% Long Sack/Lost Rating 2 2.2 81t 15/ 82 97.4 0 0 0 16 1/ 8 82.9 2 2.2 81t 16/ 90 97.0



# **2009 DEFENSIVE STATISTICS**

Tackle Statistics based on Coaches Film Review

PLAYER	T.	ACKLE	S		SACKS		IN	TERCE	PTIO	NS		FUM	BLES			SP	. TEAI	VIS	
Name	TT	UT	Α	S/	Yds	QH	Int/	Yds	TD	PD	FF	FR/	Yds	TD	TT	UT	Α	FF	FR
Jerod Mayo	105	69	36	1.5	14.5	4	0	0	0	0	1	0	0	0	0	0	0	0	0
Gary Guyton	88	48	40	2.0	10.0	8	0	0	0	4	0	0	0	0	0	0	0	0	0
Brandon Meriweather	73	43	30	0.0	0.0	0	5	149	1	9	1	0	0	0	5	3	2	0	0
Vince Wilfork	65	39	26	0.0	0.0	0	0	0	0	2	1	0	0	0	0	0	0	0	1
Brandon McGowan	64	42	22	0.0	0.0	3	0	0	0	5	3	1	0	0	12	9	3	0	0
Ty Warren	57	37	20	1.0	9.0	4	0	0	0	1	0	0	0	0	0	0	0	0	0
Tully Banta-Cain	57	41	16	9.5	69.5	15	0	0	0	1	2	0	0	0	0	0	0	0	0
Leigh Bodden	54	43	11	0.0	0.0	0	5	60	1	17	1	1	0	0	0	0	0	0	0
Mike Wright	47	26	21	5.0	45.0	7	0	0	0	2	1	1	0	0	0	0	0	0	0
Jarvis Green	46	25	21	1.0	8.0	3	0	0	0	0	0	0	0	0	0	0	0	0	0
Jonathan Wilhite	38	30	8	0.0	0.0	0	2	17	0	5	0	1	0	0	4	2	2	0	0
Shawn Springs	36	32	4	0.0	0.0	0	1	8	0	4	0	0	0	0	0	0	0	0	0
Adalius Thomas	31	21	10	3.0	25.0	6	0	0	0	2	0	0	0	0	0	0	0	0	0
Darius Butler	29	26	3	0.0	0.0	0	2	0	0	7	0	0	0	0	0	0	0	0	0
James Sanders	29	23	6	0.0	0.0	0	0	0	0	3	1	1	0	0	5	3	2	0	0
Derrick Burgess	28	15	13	4.0	24.0	7	0	0	0	0	2	1	0	0	0	0	0	0	0
Pat Chung	26	19	7	2.0	13.0	2	1	2	0	1	0	0	0	0	11	5	6	0	0
Myron Pryor	22	12	10	0.0	0.0	2	0	0	0	0	1	0	0	0	0	0	0	0	0
Pierre Woods	17	10	7	0.0	0.0	0	0	0	0	0	0	0	0	0	17	11	6	0	0
Junior Seau	13	6	7	0.0	0.0	1	0	0	0	0	0	1	0	0	0	0	0	0	0
Rob Ninkovich	9	4	5	1.0	3.0	2	0	0	0	1	0	0	0	0	10	10	0	0	0
Ron Brace	9	6	3	0.0	0.0	0	0	0	0	0	0	0	0	0	0	0	0	0	0
Titus Adams	3	0	3	0.0	0.0	0	0	0	0	0	0	0	0	0	0	0	0	0	0
Terrence Wheatley	2	2	0	0.0	0.0	0	0	0	0	0	0	0	0	0	3	1	2	0	0
Bret Lockett	2	1	1	0.0	0.0	0	0	0	0	0	0	0	0	0	5	3	2	0	0
Eric Alexander	0	0	0	0.0	0.0	0	0	0	0	0	0	0	0	0	12	4	8	1	0
Sam Aiken	0	0	0	0.0	0.0	0	0	0	0	0	0	0	0	0	11	8	3	1	0
Stephen Gostkowski	0	0	0	0.0	0.0	0	0	0	0	0	0	0	0	0	5	4	1	0	1
Jake Ingram	0	0	0	0.0	0.0	0	0	0	0	0	0	0	0	0	2	1	1	0	0
BenJarvus Green-Ellis	0	0	0	0.0	0.0	0	0	0	0	0	0	0	0	0	5	2	3	0	0
Matthew Slater	0	0	0	0.0	0.0	0	0	0	0	0	0	0	0	0	7	6	1	0	0
Kyle Arrington	0	0	0	0.0	0.0	0	0	0	0	0	0	0	0	0	17	12	5	0	0
Randy Moss	0	0	0	0.0	0.0	0	1	0	0	1	0	0	0	0	0	0	0	0	0
	950	620	330	30.0	221.0	64	17	236	2	65	14	7	0	0	131	84	47	1	1

FUMBLES	FUMBLES - LOST (16-8)								
		Own							
	No.	Lost	Rec	O.B.					
Tom Brady	4	2	0	0					
Kevin Faulk	1	0	0	0					
Leigh Bodden	0	0	1	0					
Sammy Morris	2	1	0	0					
Nick Kaczur	0	0	1	0					
Wes Welker	2	0	1	0					
Larence Maroney	4	4	0	0					
Julian Edelman	1	0	1	0					
Mark LeVoir	0	0	1	0					
Benjamin Watson	0	0	1	0					
Dan Koppen	0	0	1	0					
Randy Moss	2	1	1	0					
	16	8	8	0					

MISC. OFFENSIVE STATS									
	Tkl	Ast	FF	FR					
Randy Moss	3	0	0	1					
Logan Mankins	1	0	0	0					
Ben Watson	1	0	0	0					
Dan Koppen	2	0	0	1					
Kevin Faulk	1	0	0	0					
Wes Welker	3	0	0	1					
Laurence Maroney	1	0	1	0					
	12	0	1	3					

	KEY
TT-Total Tackles	Int/Yds-Interceptions/Yards Returned
UT-Unassisted Tackles	PD-Passes Defensed
A-Assisted Tackles	FF-Forced Fumbles
S/YL-Sacks/Yards Lost	FR/Yds-Fumble Recoveries/Yards Returned
QH-Quarterback Hits	

BLOCKED KICKS							
	XP FG						
Totals							



### PATRIOTS FOOTBALL NETWORK

The **Patriots Football Network** (PFN) is the full portfolio of media offerings from the three-time Super Bowl Champion New England Patriots. PFN provides Patriots content produced both in-house and with media partners spanning print, television, radio and the Internet.

#### PATRIOTS ALL ACCESS

Emmy-Award winning Patriots All Access airs weekly throughout the season on WBZ, Channel 4 in Boston and regional affiliates. Patriots All Access features exclusive, behind-the-scenes access and in-depth weekly features on Patriots players and personnel. Hosted by WBZ's Steve Burton, the show features weekly sit-downs with Coach Bill Belichick, including the popular "Belestrator" segment where the coach breaks down upcoming opponents.

Saturdays at 7:00 p.m and Sundays at 10:00 a.m. on  $\boldsymbol{WBZ\text{-}TV}$   $\boldsymbol{Channel~4}$  in  $\boldsymbol{Boston}$ 

Sundays at 10:00 a.m. on WNAC-TV in Providence; Saturdays at 12:05 a.m. on WMUR-TV in Manchester, N.H. Saturdays at 5:00 a.m. on WMTW-TV in Portland, Maine; Saturdays at 5:00 p.m. on WCTX-TV in Hartford, Conn. Saturdays at 7:00 p.m. on WFXQ-TV in Springfield, Mass.; Sundays at 11:00 a.m. on WVII-TV in Bangor, Maine



#### **TOTALLY PATRIOTS**



Totally Patriots, a youth-oriented football show, airs each Sunday morning at 10 a.m. on WSBK, Channel 38 in Boston. Each week, Totally Patriots allows the next generation of Patriots fans unprecedented access to their favorite players, enabling them to ask questions in a relaxed, informal setting. The program also includes the opportunity to win college scholarships by writing weekly essays on the Patriots.

CONNECTICUT

Hartford

Putnam

New London

Greenwhich

WCCC

**WXLM** 

WINY

WGCH

#### PATRIOTS TODAY AND PATRIOTS THIS WEEK

**PATRIOTS TODAY:** Available daily at Patriots.com and on Verizon Fios on Demand

PATRIOTS THIS WEEK: Saturdays at 10:00 p.m. on WSBK Channel 38 Patriots Today gives fans a daily, in-depth look at the club that is unmatched by any other outlet. The show is hosted by Kristina Akra with daily reports from Brian Lowe and twice-weekly analysis from PFW's Paul Perillo. This daily Webcast is dedicated exclusively to the Patriots and provides daily features, reports and commentary that will satisfy every fan's daily Patriots fix. Every Saturday night during the season on Channel 38, Kristina Akra will bring you Patriots This Week, providing a thorough recap of each week's developments.

#### PATRIOTS.COM NEWS

Patriots.com features daily updates and exclusive content from the writers of *Patriots Football Weekly*, offering everything from breaking news to player features and the popular "Ask PFW" postings.

#### VIDEO

The first professional sports team website to offer streaming video provides Patriots fans with a variety of exclusive video content. Visitors can choose their channel and watch exclusive video from news to cheerleaders. Patriots.com also features video of every Patriots press conference, including postgame press conferences and Coach Belichick's weekday media updates.

#### **AUDIO**

Patriots Web Radio programming is available exclusively on Patriots.com 24 hours a day, seven-days a week Monday. Kicking off the programming lineup is PFW In Progress, a dailly online program that features candid commentary from the writers of *Patriots Football Weekly*. Following PFW In Progress is Patriots Playbook, hosted by John Rooke, featuring items from around the NFL. Stay tuned for the debut of new shows during the 2009 season. Patriots.com also offers streaming audio of every Patriots press conference, as well as archives of Patriots.com Radio shows. Patriots.com provides podcasts of Patriots.com radio offerings as well as exclusive content.

#### **PATRIOTS MONDAY ON WEEI**

WEEI Sports Radio broadcasts Patriots Monday each week, offering fans unique insight and analysis from Coach Belichick and Tom Brady in addition to other Patriots players. WEEI will broadcast Patriots Monday live from Gillette Stadium each Monday, kicking off with Dennis & Callahan at 6:00 a.m.

#### PATRIOTS FRIDAY ON WEEL

WEEI Sports Radio broadcasts Patriots Friday each week, offering fans a look ahead at the weekend's game, match ups and rivalries. Various Patriots players will be featured on air. WEEI will broadcast Patriots Fridays each week throughout the season, kicking off with Dennis & Callahan at 6:00 a.m., followed by Dale & Holley at 10:00 a.m. and The Big Show with Glenn Ordway from 2:00 to 6:00 p.m.

### 98.5 THE SPORTS HUB PATRIOTS RADIO NETWORK

A new era in Patriots Radio history begins this season, with the move of the game broadcasts to 98.5 FM, Boston's Sports Hub. The transition to Boston's new all-sports radio station insures that Patriots fans will continue to hear every kick, block and tackle in stereo, and without static, in



Brattleboro 92.7 FM

Burlington 960 AM

Newport 1490 AM

St Johnsbury1340 AM Woodstock 93.9 FM

101 5 FM

Rutland

WKVT

WEAV

WIKE

WFXP

WSTJ

crystal-clear FM quality. Fans all over New England will be able to listen in to any of 36 stations on the Safety Insurance 98.5 The Sports Hub Patriots Radio Network, starting with Patriots Preview three hours before kickoff, and capped off with Patriots Postgame for three hours after the final gun.

#### FLAGSHIP STATION 98.5 FM Boston's Sports Hub

	98.5	FM Boston	's Sports	Hub	
MASSACH	IUSETTS	1	NEW H	IAMPSHIRE	<u>:</u>
WAQY	Springfield	102.1 FM	WTPL	Concord	107.7 FM
WBEC	Pittsfield	1420 AM	WSAK	Hampton	102.1 FM
WPKZ	Fitchburg	1280 AM	WLKZ	Laconia	104.9 FM
WNAW	N. Adams	1230 AM	WKNE	Keene	99.1 FM
WBSM	New Bedford	1420 AM	WSHK	Portsmouth	105.3 FM
WPVQ	Greenfield	95.3 FM	WSMN	Nashua	1590 AM
WSAR	Fall River	1480 AM	WPKQ	N. Conway	103.7 FM
WSBS	Gt. Barrington	860 AM	WGAM	Manchester	1250 AM
WWFX	Worcester	100.1 FM			
WXTK	Hyannis	95.1 FM			
			RHOD	E ISLAND	
			WPRO	Providence	630 AM
MAINE			WEAN	Providence	99.7 FM
WEBB	Augusta	98.5 FM			
WWMJ	Bangor	95.7 FM			
WBLM	Portland	102.9 FM	VERM	TNC	
WEGP	Presque Isle	1390 AM	WBTN	Bennington	1370 AM
			WORK	Barre	107.1 FM

106 9 FM

104.7 FM

1350 AM

1490 AM



### PATRIOTS GAME NOTES

#### **OFFENSE**

#### WR Wes Welker (TR-MIA, '07)

Sixth-year veteran set career high with 192 yards receiving and 15 receptions vs. the Jets (11/22)... In 2004, Welker became the first player in NFL history to return a punt, return a kick, kick a field goal, kick an extra point and kickoff in the same game- against the Patriots.

#### Welker vs. Houston

<u>G</u>	Rec	<u>Yds</u>	<u>Avg</u>	<u>LG</u>	TD
2	4	55	13.8	29	0

#### **Kick Returns**

No	<u>Yds</u>	<u>Avg</u>	LG	<u>TD</u>
6	155	25.8	33	0

#### **Punt Returns**

No	FC	<u>Yds</u>	Avg	<u>Lg</u>	TD
1	2	11	11.0	11	0

#### LT Matt Light (D2, '01)

One of four remaining players from the Patriots first Super Bowl win (Tom Brady, Kevin Faulk and Stephen Neal)...In 2007, Light started every game as part of a Patriots offensive line that allowed just 21 sacks, the fewest for the franchise in 30 years.

This is Light's 3<sup>rd</sup> game vs. Houston

#### LG Logan Mankins (D2, '05)

Fifth-year mainstay at guard earned Pro Bowl honors in 2007, becoming the only Patriots guard along with John Hannah to make the Pro Bowl since the 1970 AFL-NFL Merger.

This is Mankins' 2nd game vs. Houston



#### C Dan Koppen (D5, '03)

Koppen has started 102 of 103 games for the Patriots over seven seasons with the club...Earned first career Pro-Bowl selection in 2007, becoming the third center in Patriots history to garner All-Star status.

This is Koppen's 3<sup>rd</sup> game vs. Houston

#### RG Stephen Neal (FA, '01)

One of the longest tenured Patriots, Neal was signed as a rookie free agent in 2001 and wears three Super Bowl rings for his efforts.

This is Neal's 2nd game vs. Houston

#### RT Nick Kaczur (D3, '05)

Kaczur, a native of Brantford, Ontario, has started 62 of 67 regular season contests and seven playoff games in his four-year career... Became first four-time All-Mid America Conference player in Toledo history.

This is Kaczur's 2<sup>nd</sup>game vs. Houston

#### TE Benjamin Watson (D1, '04)

Holds the club record for longest touchdown reception (63 yards) in Patriots playoff history (1/7/06 vs. Jacksonville)...Recorded the third multi-touchdown game of his career when he snagged two touchdowns in the final 2:10 of a come-from-behind win vs. Buffalo (9/15/09)...Third on the team with five trips to the end zone in 2009.

This is Watson's 1<sup>st</sup> game vs. Houston

#### WR Randy Moss (TR-OAK, '07)

12-year veteran is second all-time in NFL history with 64 career 100-yard receiving games...Ranks second all-time with 148 touchdown grabs...Tied a career single-game best with 12 receptions vs. Buffalo (9/14)...Recorded his ninth game of three or more touchdown receptions vs. Jacksonville (12/27).

#### Moss vs. Houston

<u>G</u>	Rec	<u>Yds</u>	<u>Avg</u> 14.9	<u>LG</u>	<u>TD</u>	
2	9	134	14.9	50t	2	

#### QB Tom Brady (D6, '00)

Brady enters this week's game a career winning percentage of .770, the best record of any NFL quarterback in the Super Bowl Era with at least 100 starts...Has been named AFC Offensive Player of the Week twice already in 2009, including Week 6, when threw a record five touchdown passes in one AFC. guarter...Also named Offensive Player of the Month for October.



#### Brady vs. Houston

<u>G</u>	<u>Att</u>	<u>Com</u> 45	<u>Yds</u>	Pct.	<u>TD</u>	<u>INT</u>	<u>LG</u>
2	70	45	477	.643	4	2	3t

#### RB Laurence Maroney (D1, '06)

Rushed for a career high 156 yards against the Dolphins in 2007...Fourth-year veteran leads the team in rushing attempts (166), yards (654) and rushing touchdowns (8)...Scampered to his fifth career 100-yard rushing performance in a 59-0 victory over Tennessee in Week 6...Also took off for a 2009 team best 45-yard touchdown run against the Titans.

This is Maroney's 1st game vs. Houston

#### TE Chris Baker (FA, '09)

Eight-year veteran joined the Patriots in 2009 after seven seasons with the New York Jets...Played in his 100<sup>th</sup> career game in the season opener vs. Buffalo (9/14)...Hauled in his first touchdown as a Patriot vs. Atlanta (9/27).

#### Baker vs. Houston

<u>G</u>	Rec	<u>Yds</u>	<u>Avg</u>	<u>LG</u>	<u>TD</u>	
3	1	28	28.0	28	0	



### PATRIOTS GAME NOTES

#### **DEFENSE**

LE Ty Warren (D1, '03)

Seventh -year veteran is seventh on the team with 57 tackles...Racked up a season-high eight tackles and a sack Week 2 vs. the Jets (9/20).



#### Warren vs. Houston

Ī	<u>G</u>	<u>Tot</u>	<u>Sol</u>	<u>Ast</u>	Sk/Yds	Int/Yds	<u>PD</u>	<u>FF</u>	<u>FR</u>
	2	7	5	2	0	Int/Yds 0	0	0	0

#### RE Jarvis Green (D4, '02)

Eighth-year veteran's 120 games played for the Patriots rank first among active New England defensive players ...Tallied a season-high seven tackles vs. the New York Jets (9/20).

#### Green vs. Houston

<u>G</u>	Tot	Sol	<u>Ast</u>	Sk/Yds	Int/Yds	PD		
2	3	2	1	0	0	0	0	0

#### OLB Tully Banta-Cain (FA, '09)

Seventh-year veteran returned to the Patriots for a fifth season after a two-year hiatus spent with the San Francisco 49ers...Leads the team with nine-and-a-half sacks... First on the defense with ten quarterback hurries.



#### Banta-Cain vs. Houston

ĺ	<u>G</u>	Tot	Sol	<u>Ast</u>	Sk/Yds	Int/Yds	PD	FF	FR	
	1	7	3	4	2.0/12.0	0	0	0	0	

#### ILB Jerod Mayo (D1, '08)

Registered a 2009 team best 16 tackles vs. Miami (11/8) and Jacksonville (12/27)...In 2008, Mayo became the second Patriots player to win the Associated Press Defensive Rookie of the Year Award...Made a career-high 23 tackles against the Jets last season (11/13/08)...Led the 2008 Patriots with 139 tackles, 54 more than the next best on the team.

This is Mayo's first game vs. Houston

#### ILB Gary Guyton (FA, '08)

Was the only 2008 undrafted rookie to make the Patriots' opening day roster...Currently second on the team with 88 total tackles...Tallied a career-high 13 stops vs. the New York Jets (9/20).

This is Guyton's first game vs. Houston

#### OLB Adalius Thomas (FA, '07)

Tenth-year veteran is one of six active linebackers with 50 or more sacks...Thomas' 13.5 sacks since 2007 leads the team.

#### Thomas vs. Houston

<u>G</u>	<u>Tot</u>	Sol	<u>Ast</u>	Sk/Yds	Int/Yds	PD	FF	FR
2	15	11	4	2.0/11.0	1/20	3	1	0

#### NT Vince Wilfork (D1, '04)

Sixth-year veteran is fourth on the team with 65 tackles...Registered season high ten tackles Week 11 vs. NY Jets (11/22).

This is Wilfork's first game vs. Houston

#### RCB Leigh Bodden (FA, '09)

Seventh-year veteran leads the team with 17 passes defensed...Intercepted the first pass of the season for the Patriots vs. Baltimore (10/4)...Picked off a careerhigh three passes against the Jets (11/22) and returned one 53 yards for a TD.

#### Bodden vs. Houston

<u>G</u>	<u>Tot</u>	Sol	<u>Ast</u>	Sk/Yds	Int/Yds	PD	FF	<u>FR</u>
3	19	14	5	0	Int/Yds 1/0	5	0	1

#### LCB Shawn Springs (FA, '09)

Thirteen-year veteran is one of seventeen active players with 30 or more interceptions...Intercepted first pass of season vs. Jacksonville (12/27).

This is Springs' first game vs. Houston

#### SS Brandon Meriweather (D1, '07)

Third-year veteran ranks third on the Patriots with 73 tackles...Earned the AFC's Defensive Player of the Week Award after intercepting two passes and returning one for his first career touchdown vs. Tampa Bay (10/25)...Tallied a career-high 12 tackles at Denver (10/11).

This is Meriweather's first game vs. Houston

#### FS James Sanders (D4, '05)

Fifth-year veteran leads the team with four passes defensed over the past three games.



#### Sanders vs. Houston

Γ	G	Tot	Sol	Ast	Sk/Yds	Int/Yds	PD	FF	FR
	1	7	7	5	0	1/21	1	0	0



### ONE HISTORIC GAME: 10/18/2009

The New England Patriots set team records for points in a game (59) and total net yards (619) in a 59-0 victory against the Tennessee Titans in snowy conditions at Gillette Stadium. The Patriots 59-point victory ties the largest margin of victory by

### Patriots 59 Titans 0

any team since the 1970 AFL-NFL merger, equaling the L.A. Rams' 59-point win over Atlanta on Dec. 4, 1976 (59-0).

QB Tom Brady completed 29-of-34 pass attempts for 380 yards with six touchdown passes, wide receivers Wes Welker (10-150-2

TDs) and Randy Moss (8-129-3 TDs) both went over 100 yards receiving, and RB Laurence Maroney added 123 yards rushing on the ground.

Brady had 345 yards passing in the first half alone, and set an NFL record with five touchdown passes in the second quarter. For his contributions, Brady earned AFC Offensive Player of the Week honors for the second time on the young 2009 season. New England built a 45-0 halftime lead, the largest halftime lead in NFL history.

#### What They Said:

#### QB Tom Brady

(On the Patriots' historic output)

"You know, some days out there when it's snowy like that, it's actually an advantage for the offense. Today was one of those days because we had good footing and it's

just fun to be a part of it. I was saying, when you see the weather forecast on Thursday, you're kind of [angry] and then once the day of the game comes around, everyone is excited because you're out there and you're like, 'This is

football. This is how it should be."



#### WR Wes Welker

(On why the Patriots seem to play so well in the snow)

"I know Coach [Belichick] does a really good job of coaching us up: what's good, what's bad, making sure we have good footing, the right cleats, things like that. And understanding that we need to be in the right type of plays and being able to come off breaks and things like that are going to be a little bit different under the conditions. We need to make sure that in the kicking game we're taking care of our responsibilities and things like that."

#### **Head Coach Bill Belichick**

(On the Patriots' level of execution)

"[It's] good players. The players were the ones out there playing today and they did a good job. They kept their feet. They handled the ball well. They handled it cleanly. We missed some tackles on defense, but we made some. We made some plays defensively, turning the ball over. Some of those were tough catches, good plays, but we got them. The credit goes to the players; they did a great job."

#### **NFL RECORDS SET AGAINST TITANS**

- Most touchdown passes in a quarter, 5 (Tom Brady in the second quarter)
- Largest halftime lead, 45 points (45-0)

#### **TEAM RECORDS SET AGAINST TITANS**

- Most points in a game (59)
- Most points in a half (45 in first half)
- Most total net yards in a game (619)
- · Most passing net yards in a game (426, tie)
- Most touchdowns in a game (8, tie)
- Most passing yards in a half (Tom Brady, 345)
- Most passing touchdowns in a half (Tom Brady, 5 in first half)
- Most passing touchdowns in a game (Tom Brady, 6, tie)

#### 45-0 HALFTIME LEAD IS LARGEST EVER

New England's 45-0 halftime lead against the Titans was the largest halftime lead in NFL history. The previous largest halftime lead was 42 points, when Green Bay held a 42-7 halftime lead at Miami on Oct. 21, 2007.

#### PATRIOTS SET TEAM RECORD WITH 619 YARDS

The Patriots set a franchise record with 619 total net yards against Tennessee (10/18). The 619-yard performance was the fifth highest single-game total by an NFL team since the 1970 merger and was the ninth 600-yard game by an NFL team since 1970. The Patriots are the 6th team since 1990 to register 600 or more yards of total offense.

#### PATRIOTS RECORDS / TOTAL NET YARDS IN GAME

Date	Opp.	<u>lotai Net Yards</u>	Passing I	Rusning
10/18/09	Tennessee	619	426	193
09/09/79	N.Y. Jets	597	365	232
11/23/08	at Miami	530	408	122
10/29/78	N.Y. Jets	529	289	240
12/18/65	Houston Oiler	rs 526	336	190

#### **BRADY THROWS 6 TDs FOR 2ND TIME**

Tom Brady threw six touchdown passes in a single game for the second time in his career in the 59-0 win over Tennessee (10/18). Brady joins a list of just four other QBS who have thrown 6 tds in a game twice.

QB	TIMES	LAST	QB	TIMES	LAST
T.Brady	2	2009	Y.Tittle	2	1962
P.Manning	2	2004	G.Blanda	2	1962
C.Johnson	1 2	1969			



The Hall at Patriot Place presented by Raytheon is the crown jewel of Patriot Place and the only sports and education experience of its kind. Through a dazzling array of interactive multimedia exhibits and artifacts never before viewable by the public, The Hall at Patriot Place presented by Raytheon showcases the tradition of the New England Patriots, explores the history of football in New England, and promotes math and science education for thousands of schoolchildren each year through its partnership with Raytheon.

The experience begins as visitors enter an elevator on the ground floor and hear a voice from Patriots history welcoming them to The Hall. The journey continues through 36,000



square feet and two stories until visitors reach one of The Hall's signature exhibits and its premier photo opportunity: the Patriots' three Lombardi trophies.

The Hall features interactive exhibits designed to educate and entertain. Visitors receive instruction from Patriots Head Coach Bill Belichick on how plays in the Patriots' playbook are designed. They also step inside a game-used replay booth and make the call on an instant

replay review with instruction from NFL Vice President of Officiating Mike Pereira. Fans of all ages test their vertical leap, reaction time and weight against NFL players.

The Hall's 19 high-definition touch screen kiosks allow visitors to interact with the exhibits in unique ways. Four and a half hours of exclusive video content is also displayed on 11 60-inch high-definition TV monitors, seven projection screens and the 48-foot-wide panoramic movie screen in the Raytheon Theater, where a 15-minute signature film plays every 20 minutes.

Each of the members of the Patriots Hall of Fame is immortalized on 30-foot high, six-foot wide video pylons utilizing the first Magink digital ink display in the United States. Fans can choose which Hall of Famer to highlight on one of

four touch screen kiosks, causing the pylons **to** come alive with video and images of each player while additional information is displayed on the screen below.

To complement the audiovisual experiences, there are thousands of football artifacts on display at The Hall, ranging from the priceless (a football from the 1876 Harvard-Yale game) to the quirky (the infamous snow plow that cleared the way for a Patriots win over the Dolphins in 1982) to the sublime (Doug Flutie's 1984 Heisman Trophy).

In partnership with Raytheon Company, The Hall at Patriot Place presents an integrated math and science education program with lesson plans designed to combine elements of The Hall's exhibits in an engaging educational platform for visiting school groups. Additionally, all visitors can experience the "In the Numbers" exhibit, presented by Raytheon, which uses football to teach math and science in a fun and interactive way.

In 2009, The Hall received a Gold MUSE Award from the American Association of Museums and The Hall's signature film, "Patriots Way," won a CINE Golden Eagle Award. The Hall was also named to *Boston Globe* Magazine's Best of the New and was a *Yankee* Magazine Editor's Choice recommendation. For more information, please visit <a href="https://www.thehallatpatriotplace.com">www.thehallatpatriotplace.com</a>

#### **TERRIFIC TUESDAYS**

Each week, The Hall at Patriot Place presented by Raytheon presents a "Terrific Tuesday" game-related incentive, whereby if the Patriots achieve a certain goal in that week's game, ALL tickets to The Hall will be \$5 on the following Tuesday. This week's incentive: If the Patriots defense holds Houston quarterback Matt Schaub to fewer than 300 passing yards, all tickets to The Hall on Tuesday, Jan. 5 will be \$5.

#### **WEEKLY PROGRAMS**

**GUIDED TOURS** 

Tuesdays and Wednesdays at 2 p.m.

KIDS ACTIVITIES

Wednesdays at 11 a.m.

INSIDE THE HALL WITH CURATOR BRENT HENSEL

Thursdays at 2 p.m.



## 2009 NEW ENGLAND PATRIOTS ROSTER

AS OF DECEMBER 29, 2009

	A.			ΔID	HABETICAL	PΩ		CLIVIDER 27, 2007		NUMERICAL ROSTE	-D
#	NAME	POS	НТ	WT	BORN	YR		H.S. HOMETOWN	#	NAME	POS
62	Adams, Titus	DL	6-4	305	1/28/1983	1	Nebraska	Omaha, Neb.	3	Stephen Gostkowski	K
88	Aiken, Sam	WR	6-2	215	12/14/1980	7	North Carolina	Kenansville, N.C.	6	Chris Hanson	P
52	Alexander, Eric	LB	6-2	240	2/8/1982	5	Louisiana State	Port Arthur, Texas	8	Brian Hoyer	QB
27	Arrington, Kyle	CB	5-10	196	8/12/1986	1	Hofstra	Accokeek, Md.	11	Julian Edelman	WR
86	Baker, Chris	TE	6-3	258	11/18/1979	8	Michigan State	St. Albans, N.Y.	12	Tom Brady	QB
95	Banta-Cain, Tully	LB	6-2	250	8/28/1980	7	California	Sunnyvale, Calif.	15	Isaiah Stanback	
23	Bodden, Leigh	CB	6-1	193	9/24/1981	7	Duquesne	Hyattsville, Md.	18	Matthew Slater	QB/WR WR
92	Brace, Ron	DL	6-3	330	12/18/1986	R	Boston College	Worcester, Mass.	21	Fred Taylor	RB
12	Brady, Tom	QB	6-4	225	8/3/1977	10		San Mateo, Calif.	21	,	CB
53	Burgess, Derrick	LB	6-2	260	8/12/1978	9	Michigan Mississippi	Greenbelt, Md.	22	Terrence Wheatley Leigh Bodden	СВ
28	Butler, Darius	CB	5-10	185	3/18/1986	R	Connecticut	Ft. Lauderdale, Fla.	23	Jonathan Wilhite	СВ
	•	S						· ·			S
25	Chung, Pat		5-11	212	8/19/1987	R	Oregon	Rancho Cucamonga, Calif.	25	Pat Chung	
63	Connolly, Dan	OL	6-4	313	9/2/1982	4	Southeast Missouri St.	St. Louis, Mo.	27	Kyle Arrington	CB
11	Edelman, Julian	WR	6-0	198	5/22/1986	R	Kent State	Redwood City, Calif.	28	Darius Butler	CB
33	Faulk, Kevin	RB	5-8	202	6/5/1976	11	Louisiana State	Carencro, La.	29	Shawn Springs	СВ
3	Gostkowski, Stephen	K	6-1	215	1/28/1984	4	Memphis	Madison, Miss.	30	Brandon McGowan	S
97	Green, Jarvis	DL	6-3	285	1/12/1979	8	Louisiana State	Donaldsonville, La.	31	Brandon Meriweather	S
42	Green-Ellis, BenJarvus	RB	5-11	215	7/2/1985	2	Mississippi	New Orleans, La.	33	Kevin Faulk	RB
59	Guyton, Gary	LB	6-3	245	11/14/1985	2	Georgia Tech	Hinesville, Ga.	34	Sammy Morris	RB
6	Hanson, Chris	Р	6-2	202	10/25/1976	11	Marshall	Sharpsburg, Ga.	36	James Sanders	S
8	Hoyer, Brian	QB	6-2	215	10/13/1985	R	Michigan State	North Olmstead, Ohio	39	Laurence Maroney	RB
47	Ingram, Jake	LS	6-3	235	10/23/1985	R	Hawaii	Mililani, Hawaii	42	BenJarvus Green-Ellis	RB
77	Kaczur, Nick	T	6-4	315	7/28/1979	5	Toledo	Brantford, Ontario	47	Jake Ingram	LS
67	Koppen, Dan	С	6-2	296	9/12/1979	7	Boston College	Whitehall, Pa.	50	Rob Ninkovich	LB
64	LeVoir, Mark	T	6-7	310	7/29/1982	3	Notre Dame	Eden Prairie, Minn.	51	Jerod Mayo	LB
72	Light, Matt	T	6-4	305	6/23/1978	9	Purdue	Greenville, Ohio	52	Eric Alexander	LB
70	Mankins, Logan	G	6-4	310	3/10/1982	5	Fresno State	Catheys Valley, Calif.	53	Derrick Burgess	LB
39	Maroney, Laurence	RB	5-11	220	2/5/1985	4	Minnesota	St. Louis, Mo.	55	Junior Seau	LB
51	Mayo, Jerod	LB	6-1	245	2/23/1986	2	Tennessee	Hampton, Va.	58	Pierre Woods	LB
30	McGowan, Brandon	S	5-11	210	9/26/1983	5	Maine	Jersey City, N.J.	59	Gary Guyton	LB
31	Meriweather, Brandon	S	5-11	200	1/14/1984	3	Miami (Fla.)	Apopka, Fla.	60	Rich Ohrnberger	OL
34	Morris, Sammy	RB	6-0	220	3/23/1977	10	Texas Tech	San Antonio, Texas	61	Stephen Neal	G
81	Moss, Randy	WR	6-4	210	2/13/1977	12	Marshall	Rand, W. Va.	62	Titus Adams	DL
61	Neal, Stephen	G	6-4	305	10/9/1976	8	Cal State-Bakersfield	San Diego, Calif.	63	Dan Connolly	OL
50	Ninkovich, Rob	LB	6-2	255	2/1/1984	4	Purdue	Blue Island, III.	64	Mark LeVoir	Т
60	Ohrnberger, Rich	OL	6-2	300	2/14/1986	R	Penn State	East Meadow, N.Y.	67	Dan Koppen	С
91	Pryor, Myron	DL	6-1	310	6/13/1986	R	Kentucky	Louisville, Ky.	70	Logan Mankins	G
36	Sanders, James	S	5-10	210	11/11/1983	5	Fresno State	Porterville, Calif.	72	Matt Light	Т
55	Seau, Junior	LB	6-3	248	1/19/1969	20	USC	San Diego, Calif.	75	Vince Wilfork	NT
18	Slater, Matthew	WR	6-0	200	9/9/1985	2	UCLA	Anaheim, Calif.	76	Sebastian Vollmer	OL
29	Springs, Shawn	СВ	6-0	204	3/11/1975	13	Ohio State	Silver Spring, Md.	77	Nick Kaczur	T
15	Stanback, Isaiah	QB/WR	6-2	208	8/16/1984	3	Washington	Seattle, Wash.	81	Randy Moss	WR
21	Taylor, Fred	RB	6-1	228	1/27/1976	12	Florida	Belle Glade, Fla.	83	Wes Welker	WR
96	Thomas, Adalius	LB	6-2	270	8/18/1977	10	Southern Mississippi	Equality, Ala.	84	Benjamin Watson	TE
76	Vollmer, Sebastian	OL	6-8	315	7/10/1984	R	Houston	Kaarst, Germany	86	Chris Baker	TE
94	Warren, Ty	DL	6-5	300	2/6/1981	7	Texas A&M	Bryan, Texas	88	Sam Aiken	WR
84	Watson, Benjamin	TE	6-3	255	12/18/1980	6	Georgia	Rock Hill, S.C.	91	Myron Pryor	DL
83	Welker, Wes	WR	5-9	185	5/1/1981	6	Texas Tech	Oklahoma City, Okla.	91	Ron Brace	DL
22	Wheatley, Terrence	CB	5-9	185	5/5/1985	2	Colorado	Plano, Texas	94	Ty Warren	DL
75	Wilfork, Vince	NT	6-2	325	11/4/1981	6	Miami (Fla.)	Boynton Beach, Fla.	94	Tully Banta-Cain	LB
24		CB	5-11	185	2/23/1984	2	Auburn		95	Adalius Thomas	LB
58	Wilhite, Jonathan	LB		255				Monroe, La.	96		
58 99	Woods, Pierre		6-5		1/6/1982	4 5	Michigan	Cleveland, Ohio	97	Jarvis Green	DL
99	Wright, Mike	DL	6-4	295	3/1/1982	5	Cincinnati	Cincinnati, Ohio	99	Mike Wright	DL

PRA	СТІ	CE	SQL	JAD
		~-		

#	NAME	POS	HT	WT	BORN	YR	COLLEGE	H.S. HOMETOWN
49	Davis, Bruce	LB	6-3	252	9/2/1985	2	UCLA	Houston, Texas
65	Grady, Adrian	DL	6-1	290	11/21/1985	R	Louisville	Nicholls, Ga.
10	Jenkins, Darnell	WR	5-10	191	12/31/1982	1	Miami (Fla.)	Miami, Fla.
80	Myers, Rob	TE	6-4	240	4/9/1986	R	Utah State	Houston, Texas
90	Richard, Darryl	DL	6-4	295	6/17/1986	R	Georgia Tech	Destrehan, La.
9	Rowe, Jeff	QB	6-5	221	3/21/1984	3	Nevada	Reno, Nev.
69	Wendell, Ryan	С	6-2	285	3/4/1986	1	Fresno State	Diamond Bar, Calif.
48	Williams, Thomas	LB	6-1	237	12/25/1984	2	USC	Vacaville, Calif.

#### RESERVE/INJURED LIST

#	NAME	POS	HT	WT	BORN	YR	COLLEGE	H.S. HOMETOWN
66	Bussey, George	OL	6-3	305	10/24/1984	R	Louisville	Louisville, Ky.
98	Crable, Shawn	LB	6-5	243	12/26/1984	2	Michigan	Massillon, Ohio
38	Lockett, Brett	DB	6-1	224	10/7/1986	R	UCLA	Diamond Bar, Calif.
44	McKenzie, Tyrone	LB	6-2	240	12/11/1985	R	South Florida	Riverview, Fla.
19	Tate, Brandon	WR	6-1	195	10/5/1987	R	North Carolina	Burlington, N.C.
35	Taylor, Chris	RB	6-0	224	11/7/1983	4	Indiana	Memphis, Tenn.

#### PRACTICE SQUAD/INJURED

#	NAME	POS	HT	WT	BORN	YR	COLLEGE	H.S. HOMETOWN
85	Agnone, Robbie	TE	6-6	260	10/21985	R	Delaware	Etters, Pa.

#### RESERVE/MILITARY LIST

#	NAME	POS	HT	WT	BORN	YR	COLLEGE	H.S. HOMETOWN
15	Barnes, Tyree	WR	6-0	196	4/15/1986	R	Navy	Hampton, Va.
44	Kettani, Eric	RB	5-11	235	3/26/1987	R	Navy	Kirtland, Ohio
15	White, Shun	WR	5-8	195	12/9/1985	R	Navy	Memphis, Tenn.

### RESERVE/INJURED LIST # NAME PO

PRACTICE SQUAD

QB

WR

LB

LB

DL

С

TE

NAME Jeff Rowe

10

49

65

69

Darnell Jenkins

Thomas Williams

Bruce Davis

Adrian Grady

Ryan Wendell

Darryl Richard

Rob Myers

#	NAME	POS
19	Brandon Tate	WR
35	Chris Taylor	RB
38	Brett Lockett	DB
44	Tyrone McKenzie	LB
66	George Bussey	OL
98	Shawn Crable	LB

#### PRACTICE SQUAD/INJURED

#	NAME	POS
85	Robbie Agnone	TE

### RESERVE/MILITARY LIST

#	NAME	POS
15	Tyree Barnes	WR
15	Shun White	WR
44	Eric Kettani	RB

HEAD COACH: BILL BELICHICK

ASSISTANTS: Josh Boyer, Defensive Backs; Ivan Fears, Running Backs; Pepper Johnson, Defensive Line; Harold Nash, Assistant Strength and Conditioning; Bill O'Brien, Quarterbacks; Scott O'Brien, Special Teams; Chad O'Shea, Receivers; Matt Patricia, Linebackers; Dean Pees, Defensive Coordinator; Dante Scarnecchia, Assistant Head Coach/Offensive Line; Shane Waldron, Tight Ends; Mike Woicik, Strength and Conditioning



# 2009 NUMERICAL ROSTER

	December 29, 2009									
#	NAME	POS	HT	WT	AGE	YR	COLLEGE	HOW ACQ.		
3	Stephen Gostkowski	K	6-1	215	25	4	Memphis	D4b-06		
6	Chris Hanson	Р	6-2	202	33	11	Marshall	FA(NO)-07		
8	Brian Hoyer	QB	6-2	215	24	R	Michigan State	FA-09		
11	Julian Edelman	WR	6-0	198	23	R	Kent State	D7a-09		
12	Tom Brady	QB	6-4	225	32	10	Michigan	D6b-00		
15	Isaiah Stanback	QB/WR	6-2	208	25	3	Washington	FA-09		
18	Matthew Slater	WR	6-0	200	24	2	UCLA	D5-08		
21	Fred Taylor	RB	6-1	228	33	12	Florida	FA(JAX)-09		
22	Terrence Wheatley	CB	5-9	185	24	2	Colorado	D2-08		
23	Leigh Bodden	CB	6-1	193	28	7	Duquesne	FA(DET)-09		
24	Jonathan Wilhite	СВ	5-11	185	25	2	Auburn	D4-08		
25	Pat Chung	S	5-11	212	22	R	Oregon	D2a-09		
27	Kyle Arrington	CB	5-10	196	23	1	Hofstra	FA-08		
28	Darius Butler	CB	5-10	185	23	R	Connecticut	D2c-09		
29	Shawn Springs	CB	6-0	204	34	13	Ohio State	FA(WAS)-09		
30	Brandon McGowan	S	5-11	210	26	5	Maine	UFA(CHI)-09		
31	Brandon Meriweather	S	5-11	200	25	3	Miami (Fla.)	D1-07		
33	Kevin Faulk	RB	5-8	202	33	11	Louisiana State	D2-99		
34	Sammy Morris	RB	6-0	220	32	10	Texas Tech	UFA (MIA)-07		
36	James Sanders	S	5-10	210	26	5	Fresno State	D4-05		
39	Laurence Maroney	RB	5-11	220	24	4	Minnesota	D1-06		
42	BenJarvus Green-Ellis	RB	5-11	215	24	2	Mississippi	FA-08		
47	Jake Ingram	LS	6-3	235	24	R	Hawaii	D6a-09		
50	Rob Ninkovich	LB	6-2	255	25	4	Purdue	FA-09		
51	Jerod Mayo	LB	6-1	245	23	2	Tennessee	D1-08		
52	Eric Alexander	LB	6-2	240	27	5	Louisiana State	FA-04		
53	Derrick Burgess	LB	6-2	260	31	9	Mississippi	TR(OAK)-09		
55	Junior Seau	LB	6-3	248	40	20	USC	FA-09		
58	Pierre Woods	LB	6-5	255	27	4	Michigan	FA-06		
59	Gary Guyton	LB	6-3	245	24	2	Georgia Tech	FA-08		
60	Rich Ohrnberger	OL	6-2	300	23	R	Penn State	D4-09		
61	Stephen Neal	G	6-4	305	33	8	Cal State-Bakersfield	FA-01		
62	Titus Adams	DL	6-4	305	26	1	Nebraska	FA-09		
63	Dan Connolly	OL	6-4	313	27	4	Southeast Missouri St.	FA(JAX)-08		
64	Mark LeVoir	T	6-7	310	27	3	Notre Dame	CW (STL)-08		
67	Dan Koppen	С	6-2	296	30	7	Boston College	D5-03		
70	Logan Mankins	G	6-4	310	27	5	Fresno State	D1-05		
72	Matt Light	T	6-4	305	31	9	Purdue	D2-01		
75	Vince Wilfork	NT	6-2	325	28	6	Miami (Fla.)	D1a-04		
76	Sebastian Vollmer	OL	6-8	315	25	R	Houston	D2d-09		
77	Nick Kaczur	T	6-4	315	30	5	Toledo	D3b-05		
81	Randy Moss	WR	6-4	210	32	12	Marshall	TR (OAK)-07		
83	Wes Welker	WR	5-9	185	28	6	Texas Tech	TR (MIA)-07		
84	Benjamin Watson	TE	6-3	255	29	6	Georgia	D1b-04		
86	Chris Baker	TE	6-3	258	30	8	Michigan State	FA(NYJ)-09		
88	Sam Aiken	WR	6-2	215	29	7	North Carolina	UFA (BUF)-08		
91	Myron Pryor	DL	6-1	310	23	R	Kentucky	D6b-09		
92	Ron Brace	DL	6-3	330	23	R	Boston College	D2b-09		
94	Ty Warren	DL	6-5	300	28	7	Texas A&M	D1-03		
95	Tully Banta-Cain	LB	6-2	250	29	7	California	FA(SF)-09		
96	Adalius Thomas	LB	6-2	270	32	10	Southern Mississippi	UFA(BAL)-07		
97	Jarvis Green	DL	6-3	285	30	8	Louisiana State	D4b-02		
99	Mike Wright	DL	6-4	295	27	5	Cincinnati	FA-05		

#### PRACTICE SQUAD

-11	NIABAT	DOC	117	VACT	ACE	VD	COLLECE	LIOW ACO
#	NAME	POS	HT	WT	AGE	YR	COLLEGE	HOW ACQ.
9	Jeff Rowe	QB	6-5	221	25	3	Nevada	FA-09
10	Darnell Jenkins	WR	5-10	191	26	1	Miami, Fla.	FA-09
48	Thomas Williams	LB	6-1	237	24	2	USC	FA-09
49	Bruce Davis	LB	6-3	252	24	2	UCLA	D3-08
65	Adrian Grady	DL	6-1	290	23	R	Louisville	FA-09
69	Ryan Wendell	С	6-2	285	23	1	Fresno State	FA-08
80	Rob Myers	TE	6-4	240	23	R	Utah State	FA-09
90	Darryl Richard	DL	6-4	295	23	R	Georgia Tech	D7b-09

#### RESERVE/INJURED LIST

#	NAME	POS	HT	WT	AGE	YR	COLLEGE	INJURY (IR date)
19	Brandon Tate	WR	6-1	195	22	R	North Carolina	knee (11/14/09)
35	Chris Taylor	RB	5-8	224	25	4	Indiana	shoulder (9/5/09)
38	Bret Lockett	DB	6-1	211	22	R	UCLA	groin (12/9/09)
44	Tyrone McKenzie	LB	6-2	240	23	R	South Florida	knee (8/31/09)
66	George Bussey	OL	6-3	305	24	R	Louisville	knee (9/5/09)
98	Shawn Crable	LB	6-5	243	25	2	Michigan	groin (9/5/09)

#### PRACTICE SQUAD/INJURED

#	NAME	POS	HT	WT	AGE	YR	COLLEGE	INJURY (IR date)
85	Robbie Agnone	TE	6-6	260	23	R	Delaware	Shoulder (11/3/09)

#### RESERVE/MILITARY LIST

#	NAME	POS	HT	WT	AGE	YR	COLLEGE	DATE
15	Tyree Barnes	WR	6-0	196	23	R	Navy	July, 23
15	Shun White	WR	5-8	195	24	R	Navy	August, 17
44	Eric Kettani	RB	5-11	235	22	R	Navy	July, 23



# 2009 Positional Roster

158	V				December 29			
					DEFENSE (			
#	NAME	POS	HT	WT	BORN	YR	COLLEGE	H.S. HOMETOWN
	ISIVE LINE (7)	5.			4 /00 /4 000	_		
62	Adams, Titus	DL	6-4	305	1/28/1983	1	Nebraska	Omaham Neb.
92	Brace, Ron	DL	6-3	330	12/18/1986	R	Boston College	Worcester, Mass.
97	Green, Jarvis	DL	6-3	285	1/12/1979	8	Louisiana State	Donaldsonville, La.
91	Pryor, Myron	DL	6-1	310	6/13/1986	R	Kentucky	Louisville, Ky.
94	Warren, Ty	DL	6-5	300	2/6/1981	7	Texas A&M	Bryan, Texas
75	Wilfork, Vince	NT	6-2	325	11/4/1981	6	Miami (Fla.)	Boynton Beach, Fla.
99	Wright, Mike	DL	6-4	295	3/1/1982	5	Cincinnati	Cincinnati, Ohio
LINEB	ACKER (9)							
52	Alexander, Eric	LB	6-2	240	2/8/1982	5	Louisiana State	Port Arthur, Texas
95	Banta-Cain, Tully	LB	6-2	250	8/28/1980	7	California	Sunnyvale, Calif.
53	Burgess, Derrick	LB	6-2	260	8/12/1978	9	Mississippi	Greenbelt, Md.
59	Guyton, Gary	LB	6-3	245	11/14/1985	2	Georgia Tech	Hinesville, Ga.
51	Mayo, Jerod	LB	6-1	245	2/23/1986	2	Tennessee	Hampton, Va.
50	-		6-2	255	2/1/1984	4	Purdue	•
55	Ninkovich, Rob	LB					USC	Blue Island, III.
	Seau, Junior	LB	6-3	248	1/19/1969	20		San Diego, Calif.
96	Thomas, Adalius	LB	6-2	270	8/18/1977	10	Southern Mississippi	Equality, Ala.
58	Woods, Pierre	LB	6-5	255	1/6/1982	4	Michigan	Cleveland, Ohio
DEFEN	ISIVE BACK (10)							
27	Arrington, Kyle	CB	5-10	196	8/12/1986	1	Hofstra	Accokeek, Md.
23	Bodden, Leigh	CB	6-1	193	9/24/1981	7	Duquesne	Hyattsville, Md.
28	Butler, Darius	CB	5-10	185	3/18/1986	R	Connecticut	Ft. Lauderdale, Fla.
25	Chung, Pat	S	5-11	212	8/19/1987	R	Oregon	Rancho Cucamonga, Calif.
30	McGowan, Brandon	S	5-11	210	9/26/1983	5	Maine	Jersey City, N.J.
31	Meriweather, Brandon	S	5-11	200	1/14/1984	3	Miami (Fla.)	Apopka, Fla.
36	Sanders, James	S	5-10	210	11/11/1983	5	Fresno State	Porterville, Calif.
29	Springs, Shawn	CB	6-0	204	3/11/1975	13	Ohio State	Silver Spring, Md.
22	Wheatley, Terrence	СВ	5-9	185	5/5/1985	2	Colorado	Plano, Texas
24	Wilhite, Jonathan	СВ	5-11	185	2/23/1984	2	Auburn	Monroe, La.
					OFFENSE (			
#	NAME	POS	HT	WT	BORN	YR	COLLEGE	H.S. HOMETOWN
OFFEN	ISIVE LINE (9)							
63	Connolly, Dan	OL	6-4	313	9/2/1982	4	Southeast Missouri St.	St. Louis, Mo.
77	Kaczur, Nick	Т	6-4	315	7/28/1979	5	Toledo	Brantford, Ontario
67	Koppen, Dan	С	6-2	296	9/12/1979	7	Boston College	Whitehall, Pa.
64	LeVoir, Mark	T	6-7	310	7/29/1982	3	Notre Dame	Eden Prairie, Minn.
72	Light, Matt	T	6-4	305	6/23/1978	9	Purdue	Greenville, Ohio
	•						Fresno State	·
70	Mankins, Logan	G	6-4	310	3/10/1982	5		Catheys Valley, Calif.
61	Neal, Stephen	G	6-4	305	10/9/1976	8	Cal State-Bakersfield	San Diego, Calif.
60	Ohrnberger, Rich	OL	6-2	300	2/14/1986	R	Penn State	East Meadow, N.Y.
76	Vollmer, Sebastian	OL	6-8	315	7/10/1984	R	Houston	Kaarst, Germany
QUART	TERBACK (2)							
12	Brady, Tom	QB	6-4	225	8/3/1977	10	Michigan	San Mateo, Calif.
8	Hoyer, Brian	QB	6-2	215	10/13/1985	R	Michigan State	North Olmstead, Ohio
WIDE	RECEIVER (6)							
88	Aiken, Sam	WR	6-2	215	12/14/1980	7	North Carolina	Kenansville, N.C.
11	Edelman, Julian	WR	6-0	198	5/22/1986	R	Kent State	Redwood City, Calif.
81	Moss, Randy	WR	6-4	210	2/13/1977	12	Marshall	Rand, W. Va.
18	Slater, Matthew	WR	6-0	200	9/9/1985	2	UCLA	Anaheim, Calif.
15	Stanback, Isaiah	QB/WR	6-2	208	8/16/1984	3	Washington	Seattle, Wash.
							•	
83 DUNN	Welker, Wes	WR	5-9	185	5/1/1981	6	Texas Tech	Oklahoma City, Okla.
	ING BACK (5)			, a = 0	, ,	_		
33	Faulk, Kevin	RB	5-8	202	6/5/1976	11	Louisiana State	Carencro, La.
42	Green-Ellis, BenJarvus	RB	5-11	215	7/2/1985	2	Mississippi	New Orleans, La.
39	Maroney, Laurence	RB	5-11	220	2/5/1985	4	Minnesota	St. Louis, Mo.
34	Morris, Sammy	RB	6-0	220	3/23/1977	10	Texas Tech	San Antonio, Texas
21	Taylor, Fred	RB	6-1	228	1/27/1976	12	Florida	Belle Glade, Fla.
TIGHT	END (2)							
86	Baker, Chris	TE	6-3	258	11/18/1979	8	Michigan State	St. Albans, N.Y.
84	Watson, Benjamin	TE	6-3	255	12/18/1980	6	Georgia	Rock Hill, S.C.
U4	watoon, bonjamili	()_	0-0	233	SPECIALIST			Nook Tim, 5.0.
	NAME	DOG	117	WE			COLLECT	LI S. LIGHTOWN
#	NAME	POS	HT	WT	BORN	YR	COLLEGE	H.S. HOMETOWN
	ALISTS (3)				410-1-1			
3	Gostkowski, Stephen	K	6-1	215	1/28/1984	4	Memphis	Madison, Miss.
6	Hanson, Chris	Р	6-2	202	10/25/1976	11	Marshall	Sharpsburg, Ga.
47	Ingram, Jake	LS	6-3	235	10/23/1985	R	Hawaii	Mililani, Hawaii
					RESERVE/INJU	JRY (6	)	
#	NAME	POS	HT	WT	BORN	YR	COLLEGE	H.S. HOMETOWN
	VE/INJURY (4)							
RESER	VE/INJUNI (4)			305	10/24/1984	R	Louisville	Louisville, Ky.
		ΩI	6-3		. 5/2 // 1 / 04			200.000, 11.
66	Bussey, George	OL I R	6-3 6-5		12/26/1004	2	Michigan	Massillon Obio
66 98	Bussey, George Crable, Shawn	LB	6-5	243	12/26/1984	2 P	Michigan	Massillon, Ohio
66 98 38	Bussey, George Crable, Shawn Lockett, Bret	LB DB	6-5 6-1	243 211	10/7/1986	R	UCLA	Diamond Bar, Calif.
66 98 38 53	Bussey, George Crable, Shawn Lockett, Bret McKenzie, Tyrone	LB DB LB	6-5 6-1 6-2	243 211 240	10/7/1986 12/11/1985	R R	UCLA South Florida	Diamond Bar, Calif. Riverview, Fla.
66 98 38 53 19	Bussey, George Crable, Shawn Lockett, Bret McKenzie, Tyrone Tate, Brandon	LB DB LB WR	6-5 6-1 6-2 6-1	243 211 240 195	10/7/1986 12/11/1985 10/5/1987	R R R	UCLA South Florida North Carolina	Diamond Bar, Calif. Riverview, Fla. Burlington, N.C.
66 98 38 53	Bussey, George Crable, Shawn Lockett, Bret McKenzie, Tyrone	LB DB LB	6-5 6-1 6-2	243 211 240 195 224	10/7/1986 12/11/1985 10/5/1987 11/7/1983	R R R 4	UCLA South Florida North Carolina Indiana	Diamond Bar, Calif. Riverview, Fla.
66 98 38 53 19	Bussey, George Crable, Shawn Lockett, Bret McKenzie, Tyrone Tate, Brandon	LB DB LB WR	6-5 6-1 6-2 6-1	243 211 240 195 224	10/7/1986 12/11/1985 10/5/1987	R R R 4	UCLA South Florida North Carolina Indiana	Diamond Bar, Calif. Riverview, Fla. Burlington, N.C.
66 98 38 53 19	Bussey, George Crable, Shawn Lockett, Bret McKenzie, Tyrone Tate, Brandon	LB DB LB WR	6-5 6-1 6-2 6-1	243 211 240 195 224	10/7/1986 12/11/1985 10/5/1987 11/7/1983	R R R 4	UCLA South Florida North Carolina Indiana	Diamond Bar, Calif. Riverview, Fla. Burlington, N.C.
66 98 38 53 19 35	Bussey, George Crable, Shawn Lockett, Bret McKenzie, Tyrone Tate, Brandon Taylor, Chris	LB DB LB WR RB	6-5 6-1 6-2 6-1 6-0	243 211 240 195 224	10/7/1986 12/11/1985 10/5/1987 11/7/1983 RESERVE/MILI	R R R 4	UCLA South Florida North Carolina Indiana	Diamond Bar, Calif. Riverview, Fla. Burlington, N.C. Memphis, Tenn.
66 98 38 53 19 35	Bussey, George Crable, Shawn Lockett, Bret McKenzie, Tyrone Tate, Brandon Taylor, Chris  NAME EVE/MILITARY (2)	LB DB LB WR RB	6-5 6-1 6-2 6-1 6-0	243 211 240 195 224	10/7/1986 12/11/1985 10/5/1987 11/7/1983 RESERVE/MILI	R R R 4	UCLA South Florida North Carolina Indiana 3) COLLEGE	Diamond Bar, Calif. Riverview, Fla. Burlington, N.C. Memphis, Tenn.
66 98 38 53 19 35 # RESER 15	Bussey, George Crable, Shawn Lockett, Bret McKenzie, Tyrone Tate, Brandon Taylor, Chris  NAME EVE/MILITARY (2) Barnes, Tyree	LB DB LB WR RB WR	6-5 6-1 6-2 6-1 6-0	243 211 240 195 224	10/7/1986 12/11/1985 10/5/1987 11/7/1983 RESERVE/MILITEORN 4/15/1986	R R R 4 <b>FARY (</b> <b>YR</b> R	UCLA South Florida North Carolina Indiana 3) COLLEGE	Diamond Bar, Calif. Riverview, Fla. Burlington, N.C. Memphis, Tenn.  H.S. HOMETOWN  Hampton, Va.
66 98 38 53 19 35	Bussey, George Crable, Shawn Lockett, Bret McKenzie, Tyrone Tate, Brandon Taylor, Chris  NAME EVE/MILITARY (2)	LB DB LB WR RB	6-5 6-1 6-2 6-1 6-0	243 211 240 195 224 WT	10/7/1986 12/11/1985 10/5/1987 11/7/1983 RESERVE/MILITED	R R R 4 TARY (	UCLA South Florida North Carolina Indiana 3) COLLEGE	Diamond Bar, Calif. Riverview, Fla. Burlington, N.C. Memphis, Tenn.  H.S. HOMETOWN



# How The Patriots Were Built

UPDATED: December 29, 2009

<u>YEAR</u> 1999	DRAFTEES (26) Kevin Faulk (2)	VETERAN FREE AGENTS (14)	WAIVERS (1) / TRADES (3)	ROOKIE AND FIRST-YEAR FREE AGENTS (9)
2000	Tom Brady (6b)			
2001	Matt Light (2)			Stephen Neal (fa)
2002	Jarvis Green (4b)			
2003	Ty Warren (1) Dan Koppen (5)			
2004	Vince Wilfork (1a) Benjamin Watson (1b)			Eric Alexander (fa)
2005	Logan Mankins (1) Nick Kaczur (3b) James Sanders (4)			Mike Wright (fa)
2006	Laurence Maroney (1) Stephen Gostkowski (4b)			Pierre Woods (fa)
2007	Brandon Meriweather (1)	Chris Hanson (fa)(NO) Sammy Morris (5)(MIA) Adalius Thomas (6)(BAL)	Randy Moss (1)(tr-OAK) Wes Welker (fa)(tr-MIA)	
2008	Jerod Mayo (1) Terrence Wheatley (2) Jonathan Wilhite (4) Matthew Slater (5)	Sam Aiken (4)(BUF) Dan Connolly (fa)(JAX)	Mark LeVoir (fa) (W-STL)	BenJarvus Green-Ellis (fa) Gary Guyton (fa)
2009	Pat Chung (2a) Ron Brace (2b) Darius Butler (2c) Sebastian Vollmer (2d) Rich Ohrnberger (4) Jake Ingram (6a) Myron Pryor (6b) Julian Edelman (7a)	Chris Baker (3)(NYJ) Tully Banta-Cain (7)(SF) Leigh Bodden (fa)(DET) Brandon McGowan (fa)(CHI) Rob Ninkovich (fa) Junior Seau (1)( SD) Shawn Springs (1)(WAS) Isaiah Stanback (4) (DAL) Fred Taylor (1)(JAX)	Derrick Burgess (3) (tr-OAK)  RESERVE/INJURED (6) George Bussey Shawn Crable Bret Lockett Tyrone McKenzie Brandon Tate Chris Taylor RESERVE/MILITARY (3) Tyree Barnes (fa)	Titus Adams (fa) Kyle Arrington (fa) Brian Hoyer (fa)
	(#) – indicates round draf (fa) – indicates non-drafte		Tyree Barnes (fa) Eric Kettani (fa) Shun White (fa)	



## **2009 TRANSACTIONS**

UPDATED: December 29, 2009

JANUARY, 200			MAY, 2009		
1/27/2009	Reese, Floyd	Hired as Senior Football Advisor		Lenon, Paris Perez, Aaron	Signed as Unrestricted Free Agent (DET)
FEBRUARY, 20	000		5/29/2009	Perez, Aaron	Released
2/3/2009		Named Defensive Backs Coach	JUNE, 2009	)	
2/3/2009	O'Brien, Bill	Named Quarterbacks Coach		Malone, Tom	Re-signed
2/3/2009	O'Brien, Scott	Hired as Special Teams Coach	6/4/2009	Pass, Patrick	Signed as a Veteran Free Agent (NYG)
2/5/2009	Cassel, Matt	Designated Franchise Player		Smith, Kenny	Released
2/12/2009	Ossenfort, Monti	Named National Scout		Craig, Angelo	Released
2/12/2009	Robinson, Jon	Named Director of College Scouting		Cuff, Omar	Released
2/12/2009 2/17/2009	Waldron, Shane Washington, Kelley	Named Tight Ends Coach Released		McClinton, Marcus Pass, Patrick	Released Released
2/17/2009	Yates, Billy	Released		Ohrnberger, Rich	Signed/Draft Choice
2/18/2009	Banta-Cain, Tully	Signed as Veteran Free Agent (SF)		Appleby, Antonio	Released
2/18/2009	Listorti, Brad	Signed as First-Year Free Agent (NYJ)		"	
2/20/2009	Yates, Billy	Re-Signed	JULY, 2009		
2/25/2009	Licht, Jason	Hired as Director of Pro Personnel		Butler, Darius	Signed/Draft Choice
2/25/2009	O'Shea, Chad	Hired as Receivers Coach		Richard, Darryl	Signed/Draft Choice
2/27/2009 2/27/2009	Taylor, Fred Robertson, Darrell	Signed as Veteran Free Agent (JAX) Released		Brace, Ron Vollmer, Sebastian	Signed/Draft Choice Signed/Draft Choice
2/28/2009	Cassel, Matt	Traded to Kansas City		Tate, Brandon	Signed/Draft Choice
2/28/2009	Vrabel, Mike	Traded to Kansas City		Bussey, George	Signed/Draft Choice
_,,				Pryor, Myron	Signed/Draft Choice
MARCH, 2009			7/23/2009	Edelman, Julian	Signed/Draft Choice
3/2/2009	Baker, Chris	Signed as Veteran Free Agent (NYJ)		Ortiz, Robert	Released
3/2/2009	Hochstein, Russ	Re-Signed		Barnes, Tyree	Placed on Reserve/Military
3/5/2009	Alexander, Eric	Re-Signed		Kettani, Eric	Placed on Reserve/Military
3/5/2009	Hanson, Chris Lewis, Greg	Re-Signed		Chung, Pat	Signed/Draft Choice Released
3/5/2009 3/5/2009	Sanders, James	Acquired Via Trade (PHI) Re-Signed		Spann, Antwain Jones, Herana-Daze	Signed
3/10/2009	Hodel, Nathan	Signed as Veteran Free Agent (ARZ)		Porter, Jermail	Released
3/11/2009	Bodden, Leigh	Signed as Veteran Free Agent (DET)		Ingram, Jake	Signed/Draft Choice
3/11/2009	Springs, Shawn	Signed as Veteran Free Agent (WAS)		Love, Jamar	Released
3/16/2009	Johnson, Al	Signed as Veteran Free Agent (MIA)			
3/16/2009	Britt, Wesley	Re-Signed	AUGUST, 2009		
3/16/2009	Ventrone, Ray	Re-Signed		Malone, Tom	Released
3/16/2009	Williams, Tank	Re-Signed		Love, Jamar	Signed
3/16/2009 3/19/2009	Wright, Mike Galloway, Joey	Re-Signed Signed as Veteran Free Agent (TB)		Ninkovich, Rob Redd, Vince	Signed Released
3/23/2009	Duckett, Damane	Signed as Veteran Free Agent (TB)		Walter, Andrew	Signed
3/23/2003	Ducketty Dumane	Signed as veteran free rigene (Sr)		Gutierrez, Matt	Released
APRIL, 2009				Burgess, Derrick	Acquired Via Trade (OAK)
4/21/2009	Woods, Pierre	Re-Signed	8/6/2009	Johnson, Al	Released
4/23/2009	Smith, Kenny	Re-Signed		Taylor, Chris	Signed
4/25/2009	Chung, Patrick	Drafted		Smith, Le Kevin	Traded to Denver for undisclosed draft pick
4/25/2009	Brace, Ron	Drafted		White, Shun	Placed on Reserve/Military
4/25/2009	Butler, Darius	Drafted		Rogers, Roderick	Signed Released
4/25/2009 4/26/2009	Vollmer, Sebastian Tate, Brandon	Drafted Drafted		Richardson, Mike DeVree, Tyson	Released
4/26/2009	McKenzie, Tyrone	Drafted		Hochstein, Russ	Traded to Denver for undisclosed draft pick
4/26/2009	Ohrnberger, Rich	Drafted		McKenzie, Tyrone	Signed/Draft Choice
4/26/2009	Bussey, George	Drafted		Williams, Tank	Released
4/26/2009	Ingram, Jake	Drafted	8/26/2009	Ortiz, Robert	Signed
4/26/2009	Pryor, Myron	Drafted		Bruschi, Tedy	Announced his Retirement
4/26/2009	Edelman, Julian	Drafted		Hodel, Nathan	Released
4/26/2009	Richard, Darryl	Drafted		O'Connell, Kevin	Released
4/26/2009	Hobbs, Ellis	Traded to Philadelphia Released		LeVoir, Mark McKenzie, Tyrone	Placed on Reserve/P.U.P.
4/29/2009 4/30/2009	Ruud, Bo Smith, Alex	Acquired Via Trade (TB)	1. 1.	Tate, Brandon	Placed on Reserve/Injured (knee) Placed on Reserve/N.F.I.
4/30/2009	Appleby, Antonio	Signed as Rookie Free Agent	0/31/2003	rate, brandon	rideed on reserve/wir.i.
4/30/2009	Hoyer, Brian	Signed as Rookie Free Agent	SEPTEMBER, 2	2009	
4/30/2009	Love, Jamar	Signed as Rookie Free Agent		Ciurciu, Vinny	Released
4/30/2009	McClinton, Marcus	Signed as Rookie Free Agent	9/4/2009	Ortiz, Robert	Released
4/30/2009	Porter, Jermail	Signed as Rookie Free Agent		Rogers, Roderick	Released
				Walter, Andrew	Released
MAY, 2009	Ciurciu Vinnu	Signed as Votoran Free Agent (MINI)		Williams, Stephen Yates, Billy	Released Released
5/4/2009 5/4/2009	Ciurciu, Vinny Williams, Stephen	Signed as Veteran Free Agent (MIN) Signed as Veteran Free Agent (CAR)		Adams, Titus	Released
5/4/2009	Cuff, Omar	Signed as First-Year Free Agent (CAR)	9/5/2009		Released
5/4/2009	Ortiz, Robert	Re-Signed as First-Year Free Agent	9/5/2009		Placed on Reserve/Injured (knee)
5/4/2009	Barnes, Tyree	Signed as Rookie Free Agent		Crable, Shawn	Placed on Reserve/Injured (groin)
5/4/2009	Kettani, Eric	Signed as Rookie Free Agent	9/5/2009	Jones, Herana-Daze	Released
5/4/2009	Perez, Aaron	Signed as Rookie Free Agent		Lenon, Paris	Released
5/4/2009	White, Shun	Signed as Rookie Free Agent		Love, Jamar	Released
5/5/2009	McGowan, Brandon	Signed as Unrestricted Free Agent (CHI)		Nunn, Terrence	Released
5/5/2009 5/11/2009	Malone, Tom Nunn, Terrence	Released Signed as Rookie Free Agent		O'Callaghan, Ryan Richard, Darryl	Released Released
5/11/2009	Duckett, Damane	Released		Smith, Alex	Released
5/26/2009	Listorti, Brad	Released		Taylor, Chris	Placed on Reserve/Injured (shoulder)
	•		. ,		, , , , , , , , , , , , , , , , , , , ,



# **2009 TRANSACTIONS**

#### SEI

PTEMBER, 2009				
9/5/2009	Ventrone, Ray	Released		
9/5/2009	Thomas, David	Traded to N.O. for an undisclosed draft pick		
9/5/2009	Matthews, Michael	Acquired via trade (NY Giants)		
9/6/2009	Seymour, Richard	Traded to Oak. for an undisclosed draft pick		
9/6/2009	Simmons, Kendall	Signed		
9/7/2009	Adams, Titus	Signed to the Practice Sqaud		
9/7/2009	Brown, Patrick	Signed to the Practice Sqaud		
9/7/2009	Grady, Adrian	Signed to the Practice Sqaud		
9/7/2009	Terrence Nunn	Signed to the Practice Sqaud		
9/7/2009	Darryl Richard	Signed to the Practice Sqaud		
9/7/2009	Stanback, Isaiah	Signed to the Practice Sqaud		
9/7/2009	Willingham, DeAngelo Signed to the Practice Sqaud			
9/7/2009	Lockett, Bret	Claimed off waivers from Cleveland		
9/7/2009	Lewis, Greg	Released		
9/8/2009	Agnone, Robbie	Signed to the Practice Sqaud		
9/21/2009	Willingham, DeAngelo Released from the Practice Squad			
9/21/2009	Arrington, Kyle Signed to the Practice Sqaud			
9/22/2009	Burgess, Prescott	Acquired via trade (Baltimore)		
9/22/2009	Wendell Ryan	Released		

9/22/2009 Wendell, Ryan 9/24/2009 Wendell, Ryan

Signed to the Practice Sqaud Released from the Practice Squad 9/24/2009 Brown, Patrick

9/28/2009 Sands, Terdell Signed

9/28/2009 Burgess, Prescott Released

9/30/2009 Burgess, Prescott Signed to the Practice Sqaud 9/30/2009 Grady, Adrian Released from the Practice Squad

#### OCTOBER, 2009

10/7/2009	Davis, Bruce	Signed to the Practice Squad	
10/14/2009	Seau, Junior	Signed	
10/14/2009	Sands, Terdell	Released	
10/20/2009	Galloway Joey	Released	
10/20/2009	Matthews, Michael	Released	

Activated to 53-man roster 10/25/2009 LeVoir, Mark 10/25/2009 Tate, Brandon Actiavted to 53-man roster

#### NOVEMBER, 2009

11/3/2009 Myers, Rob

11/3/2009	Agnone, Robbie	Placed on practice squad/injured (shoulder)
11/6/2009	Simmons, Kendall	Released
11/8/2009	Arrington, Kyle	Signed from the practice squad
11/10/2009	Williams, Thomas	Signed to the practice squad
11/14/2009	Tate, Brandon	Placed on Reserve/Injured (knee)
11/14/2009	Stanback, Isaiah	Signed from the practice squad
11/17/2009	Grady, Adrian	Signed to the practice squad

Signed to the practice squad

#### DECEMBER, 2009

12/9/2009	Lockett, Bret	Placed on Reserve/Injured (groin)
12/9/2009	Adams, Titus	Signed from the practice squad
12/9/2009	Jenkins, Darnell	Signed to the practice squad
12/9/2009	Rowe, Jeff	Signed to the practice squad



Unofficial depth chart compiled by Patriots media relations, December 29, 2009

	OFFENSE			
WR:	83 Wes Welker	88 Sam Aiken	18 Matthew Slater	
LT:	72 Matt Light	76 Sebastian Vollmer		
LG:	70 Logan Mankins	63 Dan Connolly		
C:	67 Dan Koppen	63 Dan Connolly		
RG:	61 Stephen Neal	60 Rich Ohrnberger		
RT:	77 Nick Kaczur	64 Mark LeVoir	76 Sebastian Vollmer	
TE	84 Benjamin Watson	86 Chris Baker		
WR:	81 Randy Moss	11 Julian Edelman	15 Isaiah Stanback	
QB:	12 Tom Brady	8 Brian Hoyer	15 Isaiah Stanback	
RB:	39 Laurence Maroney	34 Sammy Morris	21 Fred Taylor	
RB:	33 Kevin Faulk	42 BenJarvus Green-Ell		
LE:	94 Ty Warren	DEFE 91 Myron Pryor	62 Titus Adams	
NT:	75 Vince Wilfork	99 Mike Wright		
		-	92 Ron Brace	
RE:	97 Jarvis Green	91 Myron Pryor	FO Dale Ministration	
	95 Tully Banta-Cain	58 Pierre Woods	50 Rob Ninkovich	
	51 Jerod Mayo	52 Eric Alexander		
ILB:	59 Gary Guyton	55 Junior Seau		
OLB	96 Adalius Thomas	53 Derrick Burgess		
LCB:	29 Shawn Springs	22 Terrence Wheatley	28 Darius Butler	
RCB	23 Leigh Bodden	24 Jonathan Wilhite	27 Kyle Arrington	
SS:	31 Brandon Meriweather	25 Pat Chung		
FS:	36 James Sanders	30 Brandon McGowan	TEANIC	
K:	3 Stephen Gostkowski	SPECIAL 6 Chris Hanson	. IEAWS	
P:	6 Chris Hanson	3 Stephen Gostkowski	i	
H:	6 Chris Hanson	8 Brian Hoyer	'	
PR:	83 Wes Welker	33 Kevin Faulk	22 Terrence Wheatley	
KR:	18 Matthew Slater	39 Laurence Maroney	•	
LS:	47 Jake Ingram	,		
		PRONUNCIA <sup>-</sup>	TION GUIDE	
Loigh	Roddon	ROD in	Mark LoVoir la-VODE	

PRONUNCIATION GUIDE			
Leigh Bodden	BOD-in	Mark LeVoir	la-VORE
Stephen Gostkowski	gust-OW-ski	Jerod Mayo	je-ROD
Nick Kaczur	KĂ-zur	Adalius Thomas	ah-DAY-lus
Dan Koppen	COPE-en		