BUFFALO BILLS WEEKLY GAME INFORMATION GAME THREE | BUFFALO BILLS AT NEW ENGLAND PATRIOTS | SEPTEMBER 26, 2010 | 1:00 p.m. | GILLETTE STADIUM

WHAT'S INSIDE

OFFENSIVE NOTES

DEFENSIVE NOTES

SPECIAL TEAMS NOTES

UPDATED PLAYER BIOS ONLINE ONLT

HERD OF STATS



BUFFALO BILLS at NEW ENGLAND PATRIOTS



Regular Season Week 3 | September 26, 2010 | 1:00 PM | Gillette Stadium | CBS-TV

BILLS FACE PATRIOTS IN AFC EAST MATCH-UP

(0-2)

The Buffalo Bills travel to New England this week in their second straight road game to face the Patriots on Sunday, September 26th at 1:00 PM ET at Gillette Stadium.

This week's game will mark the 100th meeting between the Bills and Patriots in regular season action.

With a win on Sunday, the Bills will:

• Win their first game against the Patriots since 2003 (Week One, 31-0 at Ralph Wilson Stadium)

BILLS-PATRIOTS SEASON SERIES

- Overall Regular Season Series: 40-58-1
- Bills on road at Patriots: 19-31
- Last meeting on road: 9/14/2009, L 24-25
- First regular season meeting: 9/23/60, W 13-0 at Boston
- Last regular season meeting: 12/20/09, L 10-17, Ralph Wilson Stadium

Buffalo will host the New York Jets next week on Sunday, October 3rd at 1:00 PM ET.

BILLS ON SEPTEMBER 26th

This week's game will be the eighth time the Bills have played a contest on September 26th. The last time Buffalo played on this date was in 1999 against Philadelphia, where the Bills shut out the birds 26-0. This week's match up will mark the first time the Bills and Patriots have met

on the 26th of September. The Bills are 5-2 in their games on September 26th. Below is a list

of team results on September 26th:

SEPTEMBER 26th OVERALL RECORD – 5-2

Conference Call: 4:30 PM

- 1964, San Diego Win 30-3
- 1965, NY Jets Win 33-21
- 1971, Miami Loss 14-29
- 1976, @ Tampa Bay Win 14-9
- 1993, Miami Loss 13-22
- 1994, Denver Win 27-20
- 1999, Philadelphia Win 26-0

BROADCAST INFO

TELEVISION: CBS PLAY-BY-PLAY: Kevin Harlan COLOR ANALYST: Solomon Wilcots PRODUCER: Jim Rikhoff DIRECTOR: Bryan Lilley



BILLS RADIO NETWORK

FLAGSHIP: Buffalo – 97 Rock (96.9 FM) and The Edge (103.3 FM); Rochester – WHAM (1180 AM); Toronto - FAN (590 AM)

PLAY-BY-PLAY: John Murphy (24th year, 7th as play-by-play)

COLOR ANALYST: Mark Kelso (5th year) SIDELINE REPORTER: Rich Gaenzler (10th year; 2nd year as sideline)

CONTACT INFO

Scott Berchtold - Vice President/Communications scott.berchtold@bills.nfl.net :: 716-312-8701

Chris Jenkins - Director of Media Relations chris.jenkins@bills.nfl.net :: 716-312-8702

Matt Heidt - Manager of Media Services matt.heidt@bills.nfl.net :: 716-312-8704

Dom Rinelli - Media Relations Asst./ Research Analyst dominick.rinelli@bills.nfl.net :: 716-312-8707

Stephanie Ohol - Media Relations Office Manager stephanie.ohol@bills.nfl.net :: 716-312-8700



UPCOMING WEEK'S SCHEDULE Friday, Sept. 24 Monday, Sept. 27 Tuesday, Sept. 21 Wednesday, Sept. 22 Thursday, Sept. 23 Saturday, Sept. 25 Sunday, Sept. 26 **Players Day Off** Open Locker Bills at Patriots Coach Belichick Confer-Practice: Walk-Thru Open Locker 1:00 PM ence Call: 11:30 AM 11:00 AM CLOSED TO Room: Room Open to media 2:30-3:15 PM 12:10-12:40/3:40-Coach Gailey: MEDIA 11:00-11:15 AM Coach Gailey: 12:00 PM 4:10 Practice: 1:25-**Open Locker** 4:00 PM Open Locker Room 11:30-12:40/3:40-4:10 3:40 PM Room Practice: 1:25-3:40 PM Open to media: 12:30-1:30 pm Open to media: 1:25-1:40 PM 1:25-1:40 PM Fieldhouse: Evans, Fitzpatrick, TBD Patriots QB Tom Brady

ALL DATES AND TIMES SUBJECT TO CHANGE

Regular Season Week 3 | September 26, 2010 | 1:00 PM | Gillette Stadium | CBS-TV

BILLS 2010 REGULAR SEASON STATISTICS - THROUGH WEEK 2

BUFFALO BILLS / WEEK 2 / THROUGH SUNDAY, SEPTEMBER 19, 2010

09/26 at 10/03 New 10/10 Jac 10/24 at 10/31 at 11/07 Chi 11/14 Det 11/21 at 11/28 Pit 12/12 Cle 12/12 Cle 12/19 at 12/26 New	Green Bay New England V York Jets Eksonville Baltimore Kansas City icago croit Cincinnati Cincinnati tsburgh Minnesota eveland Miami V England New York Jets	70,741	<pre>* RUSHING Lynch F. Jackson T. Edwards Spiller Parrish McIntyre Moorman Sanborn TEAM OPPONENTS * RECEIVING Spiller St. Johnson Parrish Evans D. Nelson St. Jonson</pre>	No. YdsAvg Long TD2077 3.9 15 01358 4.5 11 1524 4.8 8089 1.1 6014 4.0 4012 2.0 2010 0.0 0000 $$ $$ 049174 3.6 15163223 3.5 173No. YdsAvg Long TD831 3.9 9671 11.8 190469 17.3 $31t$ 1434 8.5 160322 7.3 90214 7.0 90
F. Jackson 1 Parrish 1 Lindell 0 TEAM 2 OPPONENTS 5 2-Pt Conv: TM SACKS: Ellis OPP 7	26.9 1/5 20.0 26:06 352 176.0 108 3.3 174 87.0 49 178 89.0 7/63 241 52/29 6 55.8 2 12/44.2 1 12/38.3 9/70 1/0 2 1 1 0 0 0 0 1 0 0 0 0 1 0 0 0 1 0 0 0 0 0 1 0 0 0 0 0 0 0 0 0 0 0 0 0	37 14 23 0 5/30 50.0 0/0 0.0 3:54 642 321.0 129 5.0 223 111.5 63 419 209.5 3/18 437 3/40 63.5 0 0/40.9 0/33.9 9/64 2/0 5 3 2 0 0T PTS 0 49 FG S PTS 0 6 2 0 5 1 49 5 1 49 5 1 49 5 1 4 5 5 1 4 5 5 1 4 5 5 1 4 5 5 1 4 5 5 1 4 5 5 5 1 4 5 5 5 5 5 5 5 5 5 5 5 5 5		2 0 0.0 1 0 29 241 8.3 31t 1 40 437 10.9 34 2 No. Yds Avg Long TD 0 0 0 2 9 4.5 9 0 No. Yds Avg Net TB In Lg B 12 530 44.2 38.3 2 2 53 0 12 530 44.2 38.3 2 2 53 0 10 409 40.9 33.9 2 2 51 0 Ret FC Yds Avg Long TD 4 1 30 7.5 19 0 4 1 30 7.5 19 0 5 3 31 6.2 9 0 No. Yds Avg Long TD 7 185 26.4 41 0 1 18 18.0 18 0 8 203 25.4 41 0 4 88 22.0 34 0 1-19 20-29 30-39 40-49 50+ 0/ 0 0/ 0 0/ 0 0/ 0 1/2 0/ 0 1/ 1 1/ 1 2/ 3 0/0
FUM/LOST: Sanborn 1, * PASSING T. Edwards TEAM OPPONENTS	Att Cmp 52 29 52 29	Yds Cmp 241 55. 241 55. 437 63.	8 4.63 1 1.9 8 4.63 1 1.9	Int Int% Long Sack/Lost Rating 2 3.8 31t 7/ 63 58.3 2 3.8 31t 7/ 63 58.3 0 0.0 34 3/ 18 94.5

C. Ellis

TOTAL

P. Posluszny

Regular Season Week 3 | September 26, 2010 | 1:00 PM | Gillette Stadium | CBS-TV

DEFENSIVE STATS - 2010

DEFENSIVE TACKLES							
PLAYER	Solo	Assist	TFL	TOTAL			
A. Davis	7	8	0	15			
C. Kelsay	10	5	0	15			
D. Florence	11	1	0	12			
D. Whitner	5	7	0	12			
M. Stroud	4	6	1	11			
K. Williams	6	4	1	11			
K. Ellison	10	0	0	10			
D. Edwards	7	2	1	10			
P. Posluszny	6	2	1	9			
B. Scott	3	2	2	7			
C. Ellis	3	2	1	6			
T. McGee	3	2	1	6			
Sp. Johnson	3	3	0	6			
L. McKelvin	4	1	1	6			
G. Wilson	4	1	0	5			
J. Byrd	3	1	0	4			
R. Corner	1	1	0	2			
T. Troup	1	1	0	2			
A. Maybin	1	1	0	2			
F. Jackson	0	1	0	1			
L. Evans	1	0	0	1			
R. Parrish	1	0	0	1			
A. Ayodele	0	1	0	1			
R. Torbor	0	1	0	1			
TOTAL	94	53	9	156			

0

0

DEFENSIVE TOUCHDOWNS

TOTAL

INTERCEPTIONS TOTAL

DEFENSIVE FUMBLE RECOVERIES TOTAL 0

DEFENSIVE FORCED FUMBLESA. Davis1L. McKelvin1TOTAL2

BILLS 50-YEAR RECORD TOTALS

	W	L	т	PCT.
Home Games	203	173	4	.534
Road Games	151	223	4	.399
Playoff Games - Home	10	3	0	.769
Playoff Games - Road	4	8	0	.333
Neutral Site Playoff Games	0	4	0	.000
TOTALS	368	411	8	.468

FOUR UNDRAFTED ROOKIES MAKE ROSTER

Four undrafted free agents from this year's rookie class earned a spot on the Bills' 53-man roster: LB Antonio Coleman, OL Cordaro Howard and WRs Donald Jones and David Nelson.

This marks the seventh out of the last nine seasons, at least one undrafted rookie free agent has made the Buffalo Bills opening day roster.

Since 2002, the following players have made the opening day roster as undrafted rookie free agents: Joe Burns, Grant Irons and Mike Houghton (2002); Jon Dorenbos and Antonio Brown (2003); Rashad Baker, Jabari Greer, Constantin Ritzmann and Shaud Williams (2004); Jim Leonhard (2005); John DiGiorgio (2006) and Ashlee Palmer and Garrison Sanborn (2009).

SPECIAL TEAMS/DEFENSIVE STATS - 2010

SPECIAL TEAMS TACKLES							
PLAYER	Solo	Assist	TOTAL				
A. Moats	2	0	2				
K. Ellison	2	0	2				
R. Corner	2	0	2				
C. McIntyre	1	0	1				
G. Sanborn	1	0	1				
G. Wilson	1	0	1				
TOTAL	9	0	9				
PASSES	S DEFEN	SED					
L. McKelvin		2					
D. Florence		1					
Sp. Johnson		1					
T. Troup		1					
K. Ellison		1					
T. McGee		1					
TOTAL		7					
QUART	ERBACK	SACKS					
B. Scott		1					

BILLS-MILITARY CONNECTIONS

1

1

3

- Owner/President Ralph C. Wilson Jr. is a veteran of the Navy and served in World War II.
- Head Coach *Chan Gailey's father*, Thomas Chandler Gailey Sr. served as a Marine in the Philippines during World War II.
- Head Certified Athletic Trainer *Bud Carpenter* served four years in the Air Force and attended the Defense Language Institute in Monterey, Ca. He served as a Russian linguist while on active duty.
- QB *Trent Edwards'* father, Andy, served in the military during the Vietnam War. During the Vietnam War, Andy flew reconnaissance missions while looking for threats to the United States soldiers both in the water as submarines and on-land infantry units. His maternal grandfather was awarded the Navy Cross for Valor. He shot down several Japanese plans during the bombing of Pearl Harbor on December 7, 1941.
- LB *Paul Posluszny* visited United States troops overseas during a 10-day trip in February 2008. Posluszny toured several US military bases in Iraq where he watched the Super Bowl with soldiers.
- DE Chris Ellis was born into a military family and spent the first three months of his life in Hawaii before moving to Hampton, Va.
- CB *Drayton Florence*'s father, Drayton Sr., served in the Army for more than 20 years. His sister, Lakisha, is serving in the Army and carries the rank of E4.

Regular Season Week 3 | September 26, 2010 | 1:00 PM | Gillette Stadium | CBS-TV

BY THE NUMBERS

- **1st** RB Fred Jackson became the first player in NFL history to have 1,000 rushing yards and 1,000 kickoff return yards in the same season. Jackson set career-highs with 1,062 rushing yards and 1,014 kickoff return yards in 2009.
- 1st Buffalo finished first in the NFL in 2009 with 48.8 percent of rushes gaining four-plus yards.
- 2 Number of Bills rookies (FS Jairus Byrd & DB Cary Harris) to record multi-interception games in 2009. Byrd and Harris became the first rookie duo in team history since 2001 (LB Nate Clements & LB Brandon Spoon) to have two or more interceptions in the same season.
- 3 The number of consecutive multi-interception games Pro Bowl rookie FS Jairus Byrd recorded in 2009. Byrd became the sixth rookie since 1960 to have at least three multi-INT games and the first since 1960 (Dave Baker, SF).
- 3 The number of NFL punters with two touchdown passes since 1960. With his touchdown throw in week three vs. New Orleans, Moorman joins former Cincinnati P Lee Johnson and Chicago P Brad Maynard as the only punters to achieve the feat.
- 3 The number of catches undrafted free agent WR David Nelson caught in his NFL debut on Sunday. Nelson was
 one of six rookie wide receivers to post a catch in Week One and his three receptions ranked fourth among rookie
 wideouts.
- 3/4th Buffalo was the only team in 2009 to have recorded three interceptions in the fourth quarter of a game. The Bills did so twice (Week 12 vs. MIA and Week 14 at KC).
- 4 The number of undrafted rookie free agents from this year's rookie class to earn a spot on the Bills' 53man roster: LB Antonio Coleman, OL Cordaro Howard and WRs Donald Jones and David Nelson. This marks the seventh out of the last nine seasons, at least one undrafted rookie free agent has made the Buffalo Bills opening day roster.
- **5** Consecutive games rookie FS Jairus Byrd hauled in at least one interception. The streak marked the second such in NFL history for a first-year player since 1970 (Eric Harris, 1980) and set a franchise record.
- 9 Rookie FS Jairus Byrd set a new rookie/first-year player record in Bills history with nine interceptions in 2009.
- 11th Buddy Nix became the 11th General Manager in franchise history on December 31, 2009.
- 27 Number of 1,000 yard rushers Buffalo has recorded in its 50 years of professional football which ranks first in NFL history.
- 28 Interceptions posted by the Bills' defense in 2009, tying as the sixth-most in club history and the second-most in the NFL.
- 33 The Bills defense forced 33 takeaways in 2009, leading the AFC and tying for fifth in the NFL.
- 45.68 P Brian Moorman's 2009 punting average, setting a Buffalo Bills record for a single-season.
- 184.3 Opponents averaged 184.3 yards passing against Buffalo's defense in 2009, ranking as the second-fewest yards allowed in the NFL.
- **306** Number of consecutive PATs kicked by Rian Lindell in his career. Holds the NFL record with the most consecutive PATs to start a career
- 1995 LG Andy Levitre became the first rookie offensive lineman in team history since 1995 (Ruben Brown) to start all 16 games.
- 2,516 The total combined net yards RB Fred Jackson posted in 2009. One of six players in NFL history to record 2,500-plus yards in one year.

BACK TO FOOTB // LL

Regular Season Week 3 | September 26, 2010 | 1:00 PM | Gillette Stadium | CBS-TV

LAST GAME - BILLS-PACKERS

September 19, 2010 – Lambeau Field – 70,741

The Buffalo Bills traveled to Green Bay, WI on Sunday afternoon to face the Packers at Lambeau Field in their first road battle of the 2010 season. The Bills could not match the Packers' offensive surge in the second half and lost to Green Bay 34-7 in front of a sold out crowd of nearly 71,000.

The match-up was the 11th meeting between the Bills and Packers, with Green Bay leading the regular season series 8-3. Green Bay put together an eight-play drive and the Bills' defense held them to a 44-yard field goal by K Mason Crosby. The Packers put up the next 10 points, with another field goal, followed by a RB Brandon Jackson touchdown run late in the first quarter to give Green Bay a 13-0 lead.

Buffalo QB Trent Edwards got the offense in a rhythm at the start of the second quarter, guiding an eight-play, 80-yard drive that culminated in a RB Fred Jackson three-yard touchdown run, his first of the season. Following the score, Buffalo's defense forced QB Aaron Rodgers and the Packers offense to punt in back-to-back series to close out the half trailing by six.

The Bills came out of half time and Edwards threw his first two interceptions of the season, both passes were deflected. The turnovers led to Green Bay scores. The Bills defense fought hard all day and held the Packers rushing attack to under 100 total yards, but defending Rodgers' and the passing game turned out to be a much tougher task.

Buffalo RB Marshawn Lynch got the starting nod at running back, leading the Bills' running game with a game-high 64 yards on 17 carries. RB Fred Jackson contributed 39 yards on the ground, as the Bills out-rushed the Packers 124 to 91. Rookie RB C.J. Spiller hauled in 4 passes for 23 yards, while WRs Steve Johnson and Roscoe Parrish totaled 31 and 34 receiving yards, respectively. Spiller excelled on special teams, returning six kickoffs for 174 yards, with a long of 41. P Brian Moorman also totaled five punts for 232 yards, with a long of 51.

Leading the defense in tackles was LB Chris Kelsay with eight stops, seven of them being solo. Fellow LB Andra Davis also produced seven tackles on the day. Davis and CB Leodis McKelvin each forced fumbles, while McKelvin, NT Kyle Williams and S Bryan Scott had tackles for a loss.

TEAN BILLS			1 0	2 7	3 0	4 0	Final	
PACK			13	0	14	7	34	
тм	QTR.	TIME	SCORING	PLAY			DRIVE	SCR
GB	1	11:49	M. Crosby	44 yd. Fie	ld Goal		8-40, 3:11	0-3
GB	1	7:35	M. Crosby	24 yd. Fie	ld Goal		6-43, 1:58	0-6
GB	1	0:11	B. Jackson	n 1 yd. run	(M. Crosb	y kick)11-72, 5:51	0-13
BUF	2	10:49	F. Jacksor	n 3 yd. run	(R. Lindell	kick)	8-80, 4:22	7-13
GB	3	8:32	D. Driver 7	yd. pass	from A. Ro	dgers	(M. Crosby	kick)
							7-39, 4:17	7-20
GB	3	1:56	A. Rodger	s 9 yd. run	(M. Crosb	y kick	3)7-64, 4:24	7-27
GB	4	11:41	J. Jones 3	0 yd. pass	from A. R	odger	s (M. Crosby	')
							5-52, 2:32	7-34
TEAN	I STAT	S						
				<u>BUF</u>		<u>GB</u>		
First [Downs			14		18		
Rushe	es-Yard	s		32-124		27-9	91	
Net P	assing '	Yards		62		255		
Total	Net Yar	ds		186		346		
Passi	ng (A-C	;-I)		18-11-2		29-1	19-0	
Sacke	ed by O	pp.		4-40		0-0		
Punts	-Avera	je		5-46.4		3-40	0.3	
	`			~ ~		~ ~		

RUSHING

Penalties

Fumbles-Lost

Time of Poss.

BILLS: M. Lynch 17-64; F. Jackson 9-39. 1 TD; T. Edwards 3-12; R. Parrish 1-4; C. Spiller 1-3; C. McIntyre 1-2

2-0

6-49

30:56

0-0

4-35

29:04

PACKERS: J. Kuhn 9-36; B. Jackson 11-29. 1 TD; A. Rodgers 5-20, 1 TD; D. Nance 2-6

PASSING

BILLS: T. Edwards 11-18, 102 yards, 2 INT PACKERS: A. Rodgers 19-29, 255 yards, 2 TDs

RECEIVING

BILLS: C. Spiller 4-23; S. Johnson 3-31; R. Parrish 2-34; J. Stupar 2-14 PACKERS: J. Finley 4-103; D. Driver 4-38. 1 TD; G. Jennings 3-36; J. Jones 3-32, 1 TD; J. Nelson 2-26; B. Jackson 1-10; Q. Johnson 1-11; D. Lee 1-(-1)

LAST REGULAR SEASON MEETING BILLS-PATRIOTS

December 20, 2009 – Ralph Wilson Stadium – 70,000 The Buffalo Bills succumbed to penalties and offensive woes as they lost to the New England Patriots, 17-10.

The Bills came out strong on their first drive marching 69 yards in 14 plays but were held to a 25-yard field goal by K Rian Lindell. Buffalo held their 3-0 lead for the entire first quarter, but the Patriots came back to score two unanswered touchdowns in the second quarter. QB Tom Brady connected with WR Randy Moss on a 13-yard touchdown pass after the Bills were unable to convert on a LB Paul Posluszny interception the drive before. With 3:37 remaining in the first half, QB Ryan Fitzpatrick was picked off by CB Jonathan Wilhite to give the Patriots the ball back. New England converted seven points on the turnover as RB Laurence Maroney rushed for a one-yard touchdown to give the Pats a 14-3 lead heading into halftime.

Both teams went three-and-out on their first possessions of the second half, but New England was able to score three points on a 30-yard field goal by K Stephen Gostkowski halfway through the third quarter. Buffalo tried to put a spark in its offense late in the fourth when Fitzpatrick connected with WR Lee Evans for an 11-yard touchdown to move them within seven, 10-17.

Fitzpatrick went on to complete 17-of-25 pass attempts for 178 yards, an interception, and a touchdown. Jackson rushed for 80 yards on 15 carries while Lynch rushed for 25 yards on 8 attempts for a combination of 105 rushing yards.

Defensively, Posluszny led the team with nine tackles and also had a tackle for a loss, a pass defensed, and the only interception of the game. This was his third interception of the season making him the first Bills LB with three interceptions in a season since London Fletcher in 2006. LB Chris Draft followed Posluszny with eight tackles and S George Wilson had seven.

tean Patr Bills	IOTS		1 0 3	2 14 0	3 3 0	4 0 7	Final 17 10	
ТМ	QTR.	TIME	SCORING	G PLAY			DRIVE	SCR
BUF	1	5:36	R. Lindell	25 yd. Fie	eld Goal		14-69, 9:24	0-3
NE	2	12:34	R. Moss ?	13 yd. pas	s from T. E	Brad	у	
			(S. Gostk	owski kick	.)		5-75, 3:12	7-3
NE	2	0:24	L. Marone	ey 1 yd. ru	n (S. Gost	kow	/ski kick)	
			8-64, 3:06	5			14-3	
NE	3	4:43					14-64, 7:04	17-3
BUF	4	3:02	L. Evans	L. Evans 11 yd. pass from R. Fitzpatrick				
			(R. Lindel	ll kick)			2-28, 0:35	17-10

TEAM STATS

	<u>NE</u>	BUF
First Downs	19	16
Rushes-Yards	34-109	23-105
Net Passing Yards	115	136
Total Net Yards	224	241
Passing (A-C-I)	23-11-1	27-18-1
Sacked by Opp.	0-0	6-41
Punts-Average	5-33.8	5-38.0
Fumbles-Lost	0-0	3-0
Penalties	6-52	11-124
Time of Poss.	26:28	33:52

RUSHING

PATRIOTS: L. Maroney 23-81, TD; S. Morris 4-13; K. Faulk 1-7; M. Slater 1-6; W. Welker 1-5; T. Brady 4-(-3) BILLS: : F. Jackson 15-80; M. Lynch 8-25 PASSING PATRIOTS: T. Brady 11-23, 115 yards, 1 TD, 1 INT

BILLS: R. Fitzpatrick 17-25, 178 yards, 1 TD, 1 INT; T. Edwards 1-2, -1 yards

RECEIVING

PATRIOTS: R. Moss 5-70, TD; W. Welker 4-40; K. Faulk 1-3; S. Morris 1-2 BILLS: J. Reed 4-63; F. Jackson 4-32; S. Nelson 4-17; L. Evans 3-35, TD; T. Owens 2-20; R. Parrish 1-10

Regular Season Week 3 | September 26, 2010 | 1:00 PM | Gillette Stadium | CBS-TV

BILLS-PATRIOTS SERIES

This week's game will mark the 100th regular season meeting between the Bills and the Patriots, with New England holding a 58-40-1 advantage.

With a win this week, Buffalo will have captured their first win against the Patriots in seven seasons (9/7/2003, W 31-0 in Buffalo) and their first road win against New England since the 2000 season (11/5/2000 W 16-13).

BILLS-PATRIOTS SERIES HIGHS

Rushing Yards

Bills: 250, O.J. Simpson 9/16/73 @ NE Patriots: 185, Jim Nance 9/24/67 @ BUF **Receiving Yards** Bills: 177, Eric Moulds 11/28/98 @ NE Patriots: 158, Stanley Morgan 11/4/79 @ BUF **Passing Yards**

Bills: 356, Jim Kelly 11/19/89 @ NE Patriots: 380, Drew Bledsoe 9/11/94 @ NE

TALE OF THE TAPE - 2010 STATS

Bills	Category	Patriots
0-2	Record	1-1
17	Points Scored	52
49	Points Allowed	52
2	Touchdowns Scored	7
5	Touchdowns Allowed	6
1	Rushing TDs	0
1	Passing TDs	5
0	Return TDs	2
3	Rushing TDs Allowed	1
2	Passing TDs Allowed	5
0	Return TDs Allowed	0
7/63	Sacked/Yards Lost	1/9
1/0	Fumbles/Lost	1/1
2	Had Intercepted	2
1/2	Field Goals Made/Attempted	1/4
176.0	Average Yards Per Game	333.5
321.0	Opp. Average Yards Per Game	382.0
87.0	Average Rushing Yards Per Game	85.0
111.5	Opp. Avg. Rushing Yards Per Game	111.5
89.0	Average Passing Yards Per Game	248.5
209.5	Opp. Avg. Passing Yards Per Game	270.5
-2	Turnover Ratio	-1
26:06	Average Time of Possession	27:49
32/23/32	NFL Rank-Total Offense/Run/Pass	13/24/9
20/T15/16	NFL Rank-Total Defense/Run/Pass	26/T15/28
vs. NY Jets	Next Game	at Miami

CONNECTIONS - BILLS-PATRIOTS

Bills = *bold italic*; Patriots = bold <u>FORMER PATRIOTS/BILLS</u>

• Pats RB **Sammy Morris** was drafted by the Bills in 2000 and played in Buffalo through 2003. Morris scored seven touchdowns during his tenure with the Bills.

AREA CONNECTIONS

• Bills TE Coach **Bob Bicknell** is a native of Holliston, MA, about 30 minutes from the Patriots' Gillette Stadium in Foxboro, MA. Bicknell was a three-year letterman at Boston College in Newton, MA, a half hour away from the stadium. He also coached at Boston University, about 40 minutes from Foxboro, from 1993-1997.

• Patriots rookie TE **Rob Gronkowski** is from Amherst, NY, a town just northeast of Buffalo.

• Bills QB *Ryan Fitzpatrick* attended Harvard University in Cambridge, MA, about 20 miles from Gillette Stadium.

NFL CONNECTIONS

• Bills Defensive Quality Control Coach *Adrian White* played DB for New England in 1993. He also played for the New York Giants with Pats DL Coach **Pepper Johnson** when Patriots Head Coach **Bill Belichick** was their Defensive Coordinator.

• Bills DB Coach *George Catavolos* and Patriots Assistant Head Coach/OL Coach **Dante Scarnecchia** coached together for the Indianapolis Colts from 1989-1990.

• Bills LB *Andra Davis* and Pats DB **Josh Barrett** played together on the Denver Broncos in 2009.

• **Davis** and FB **Corey McIntyre** (2005) were Cleveland Browns teammates of Patriots CB **Leigh Bodden** from 2003-2007.

• Bills SS *Bryan Scott* and Patriots TE Alge Crumpler were Atlanta Falcons teammates from 2003-2005.

• Bills DE *Marcus Stroud* and Patriots G Dan Connolly played together for the Jacksonville Jaguars from 2005-2006.

COLLEGE CONNECTIONS

• Bills FS *Jairus Byrd* and Patriots SS **Pat Chung** were teammates at Oregon.

Bills LBs Aaron Maybin and Paul Posluszny played

together at Penn State with Patriots OL **Rich Ohrnberger**. • Buffalo LB **Andra Davis** and New England DT **Gerard**

Warren played together at the University of Florida.

• Bills WR *Roscoe Parrish* played at the University of Miami with Patriots SS **Brandon Meriweather** and DL **Vince Wilfork** from 2001-2003.

• Bills WR *Steve Johnson* was a Kentucky teammate of Patriots DT **Myron Pryor**.

• Bills WR *David Nelson* and Patriots DE Jermaine Cunningham, TE Aaron Hernandez and LB Brandon Spikes all played together at the University of Florida.

Regular Season Week 3 | September 26, 2010 | 1:00 PM | Gillette Stadium | CBS-TV

GAILEY ENTERS YEAR ONE IN BUFFALO

Chan Gailey was named the 15th head coach of the Buffalo Bills on January 19th. The 2010 season will mark Gailey's second tenure as an NFL head coach, previously serving at the helm of the Dallas Cowboys from 1998-99, when



he led the team to back-to-back playoff appearances.

Gailey is entering his 16th season in the NFL – including nine as a coordinator or head coach after beginning his coaching career in the league as a special teams/defensive assistant with the Denver Broncos in 1985.

As an NFL assistant, his teams posted a combined record of 124-82-1. Gailey's teams have advanced to the postseason in 11 of his 15 seasons.

He established a reputation as an innovative offensive coach as a coordinator with Denver (1989-90), Pittsburgh (1996-97), Miami (2000-01) and as a head coach in Dallas (1998-99). Gailey coached in three Super Bowls with Denver (one as a coordinator). In Pittsburgh, Gailey's rushing offense led the NFL in 1997 and ranked second in 1996. In his two seasons as the Cowboys head coach, Dallas scored 37 rushing touchdowns, the fourth-highest total in the NFL over the two-year timeframe. In Miami, Gailey helped Miami post back-to-back 11-5 seasons while bolstering the team's running game.

Gailey served as the head coach at Georgia Tech from 2002-07, becoming the first coach in school history to lead the Yellow Jackets to bowl appearances in his first six seasons. He compiled a 44-33 overall record and his squad averaged 199.3 rushing ypg, which led the Atlantic Coast Conference in 2007 and finished third in the conference in total offense with 384.9 ypg that season.

A total of 46 Yellow Jackets coached by Gailey in his six seasons at Georgia Tech were either selected in the NFL's annual Draft Selection or were signed to a free-agent contract with an NFL team.

In 2008, Gailey returned to the NFL as the offensive coordinator with the Kansas City Chiefs. The Chiefs posted a duo of 1,000-yard receivers - TE Tony Gonzalez and WR Dwayne Bowe - for just the third time in team history.

GAILEY'S RECORD AS A COACH

College assistant coach (nine seasons) 55-44-2
College Head Coach (nine seasons)
World League Head Coach (two seasons) 12-7-1
NFL assistant record - regular season (13 seasons) 124-82-1
NFL assistant record - postseason 12-9
NFL Head Coach record - reg. season (three seasons)18-16
NFL Head Coach record - postseason0-2
Career Total (35 seasons)

BILLS COACHES IN FIRST SEASON

Gailey is in his first season with the Bills in 2010. Below is a chart of Bills head coaches and their records in their first season with the franchise.

Coach	Year	<u>1st Season</u>
Buster Ramsey	1960	5-8-1 (3rd AFL East)
Lou Saban	1962	7-6-1 (3rd AFL East)
Joel Collier	1966	9-4-1 (1st AFL East)
John Rauch	1969	4-10-0 (T-3rd AFL East)
Harvey Johnson	1971	1-13-0 (5th AFC East)
Jim Ringo	1977	3-11-0 (T-4th AFC East)
Chuck Knox	1978	5-11-0 (T-4th AFC East)
Kay Stephenson	1983	8-8-0 (T-2nd AFC East)
Hank Bullough	1986	2-7*
Marv Levy	1987	7-8-0 (4th AFC East)
Wade Phillips	1998	10-6-0 (T-2nd AFC East)
Gregg Williams	2001	3-13-0 (5th AFC East)
Mike Mularkey	2004	9-7-0 (3rd AFC East)
Dick Jauron	2006	7-9-0 (3rd AFC East)
Chan Gailey	2010	0-2-0

** Bullough was the head coach for Games 1-9 in 1986

GAILEY IN THE NFL RANKS

During Gailey's two-year head coaching stint in Dallas from 1998-99, the Cowboys ranked in the Top 10 in several notable statistical categories on offense and defense.

Below is a look at Gailey's Top 10 NFL offensive and defensive rankings in his previous head coaching stint:

OFFENSIVE RANKINGS						
YEAR	CATEGORY	NFL RANK				
1998	Yards Per Game	8th (340.6)				
	Rushing Yards PG	8th (125.9)				
	Passing Yards P/G	9th (214.8)				
	Scoring	9th (381)				
1999	Time of Possession	6th (31:42)				
	Rushing Yards P/G	T-6th (128.2)				
	Touchdowns	T-9th (42)				
	DEFENSIVE RANKIN	GS				
YEAR	CATEGORY	NFL RANK				
1998	Scoring	3rd (17.2 p/g)				
	Touchdowns Allowed	T-6th (34)				
1999	Touchdowns Allowed	5th (28)				
1999	Touchdowns Allowed Rushing Yards P/G	5th (28) 6th (90.1)				
1999		· · /				
1999	Rushing Yards P/G	6th (90.1)				
1999	Rushing Yards P/G 3rd down Percent	6th (90.1) 6th (32.0%)				

Regular Season Week 3 | September 26, 2010 | 1:00 PM | Gillette Stadium | CBS-TV

EDWARDS EYES 3-4 OVERHAUL

George Edwards was named defensive coordinator on February 4.

Edwards is entering his 20th year of coaching and is in his first season as the Bills' defensive coordinator. He spent the last 12 years in the NFL



ranks, including the last five as a linebackers coach for the Miami Dolphins. In 2009, the Miami defense rated second in the AFC (fourth in the NFL) in third-down conversion rate, holding opponents to a 34.8 percent success rate (69-of-198). In addition, the Dolphins paced the NFL by recording a sack every 7.4 opponent pass plays, on average (44 sacks on 325 pass plays). Following the 2009 season, Edwards was named the defensive coordinator at the University of Florida on January 8, 2010.

In 2003, Edwards was named the defensive coordinator for the Washington Redskins after serving as the assistant defensive coordinator/ linebackers coach the previous year. As Washington's defensive coordinator, Edwards helped LB LaVar Arrington and CB Champ Bailey earn Pro Bowl honors. In 2002, Arrington produced the most productive season of his NFL career with 107 tackles and 11 sacks and earned his second-straight Pro Bowl berth. In addition that year, each of the team's starting linebackers, which also included Jesse Armstead and Jeremiah Trotter, surpassed the 100-tackle plateau.

Edwards began his NFL coaching career as a member of Gailey's staff with the Dallas Cowboys in 1998, where he tutored the team's linebackers for four seasons (1998-2001). Under Edwards' guidance, LB Dexter Coakley, a third-round draft choice in 1997, was selected to the Pro Bowl twice over this four-year span (1999, 2001), as he was Dallas' second-leading tackler all four years.

MODKINS RUNNING THE 'O'

Curtis Modkins joined the Bills as offensive coordinator/running backs coach on January 27. Modkins brings 15 years of coaching experience to Buffalo.



He spent the 2009 season

leading the Arizona Cardinals rushing attack to one of their most productive seasons in recent memory. Modkins broke into the NFL as a running backs coach in 2008 with the Kansas City Chiefs.

From 2002-07, he worked at Georgia Tech coaching defensive backs in 2002 and running backs from 2003-07. RBs P.J. Daniels (2003) and Tashard Choice (2006-07) led the ACC in rushing under Modkins' tutelage. Both players developed into fourth-round NFL draft picks – Daniels (132nd overall) to Baltimore in 2006 and Choice (122nd overall in 2008 to Dallas).

DeHAVEN RETURNS TO BUFFALO

Bruce DeHaven re-joined the Bills as its special teams coordinator on February 1. The 2010 season will mark his 24th year in the NFL and 13th with the Bills after previously holding the same position with the team from 1987-99.



Prior to re-joining the Bills, DeHaven served as special teams coach in the NFL with Seattle (2007-09), Dallas (2003-06) and San Francisco (2000-02). In Seattle, his squad averaged 25.3 yards per kickoff return in 2008, ranking second-best in the league. KR Josh Wilson set the single-season Seattle records in kickoff returns (69) and kickoff return yards (1,753) while ranking second in the NFL with eight 40-plus yard kickoff returns. During his tenure in Buffalo, the team made four consecutive Super Bowl appearances, won six AFC East championships and appeared in 20 playoff games. In his 13 years with the Bills, DeHaven helped develop two of the greatest special teams players in NFL history: Mark Pike and Steve Tasker. Tasker was invited to the Pro Bowl seven times as the AFC's Special Teams Player and was voted the 1993 Pro Bowl MVP. In 1998, K Steve Christie set the Bills' single-season club records for points (140) and field goals (33) and became the franchise's all-time leading scorer. In 1996, The Dallas Morning News, in a ranking of the 19 most important statistical categories, named Bills special teams unit the best in the NFL.

BILLS RETURN TDs SINCE 1960

Since the Bills began playing professional football in 1960, the team has totaled 42 return touchdowns combined - tying Buffalo with Detroit and San Francisco as the thrird most in professional football since 1960 according to statspass.com.

4.0

NFL TEAM RETURN TDS - 1960-PRESENT								
. TEAM-YEARS	TOTAL TD	KR TD	PR TD					
Chicago	59	25	34					
Green Bay	52	27	25					
Buffalo	42	22	20					
Detroit	42	21	21					
San Francisco	42	18	24					
Kansas City	41	19	22					
San Diego	41	17	24					
St. Louis	40	20	20					
Dallas	39	15	24					
).Cleveland	38	19	19					
NY Jets	38	22	16					
Oakland	38	14	24					
	TEAM-YEARS Chicago Green Bay Buffalo Detroit San Francisco Kansas City San Diego St. Louis Dallas D.Cleveland NY Jets	TEAM-YEARSTOTAL TDChicago59Green Bay52Buffalo42Detroit42San Francisco42Kansas City41San Diego41St. Louis40Dallas39O.Cleveland38NY Jets38	TEAM-YEARS TOTAL TD KR TD Chicago 59 25 Green Bay 52 27 Buffalo 42 22 Detroit 42 18 Kansas City 41 19 San Diego 41 17 St. Louis 40 20 Dallas 39 15 NY Jets 38 22					

Regular Season Week 3 | September 26, 2010 | 1:00 PM | Gillette Stadium | CBS-TV

BILLS TORONTO SERIES

The Buffalo Bills defeated the Indianapolis Colts 34-21 on Thursday, August 19th at Rogers Centre. The game marked the fourth contest as part of the Bills Toronto Series which began in 2008.



Buffalo will host the Chicago Bears on Sunday, November 7th at 1:00 PM

for the second Bills Toronto contest of 2010.

On December 7th, 2008, the Bills hosted the Miami Dolphins at Rogers Centre in the first regular season NFL game played in Canada. Buffalo lost the game, 16-3.

On August 14th, 2008, Buffalo opened the Bills Toronto Series with a 24-21 victory over Pittsburgh.

The Bills Toronto Series will feature five more games - a regular season game each year (2010-2012) and preseason games in 2010 and 2012.

"We are very pleased to be the first franchise in NFL history to split our schedule between our domestic home city of Buffalo, New York and our neighboring international city, Toronto, Ontario," Bills owner Ralph Wilson commented. "The population growth in Toronto, the passion the Canadian fans have shown for the Buffalo Bills and the vision of Ted Rogers and Larry Tanenbaum have made this possible."

Phil Lind, Vice Chairman of Rogers Communications Inc. added, "This is like a dream come true. Playing a season's worth of games in the Rogers Centre will make for incredibly exciting football. Canadians love NFL football and this series will let Canadians see the games live in Toronto."

The Bills have set the standard around the league for the regionalization of their franchise, dating back to the relocation of training camp to Rochester, New York and continuing through this series.

Below is a look at the seven Bills games played in Toronto:

- Aug. 19, 2010 Buffalo 34, Indianaplis 21 BTS
- Dec. 3, 2009 NY Jets 19, Buffalo 13 BTS
- Dec. 7, 2008 Miami 16, Buffalo 13 BTS
- Aug. 14, 2008 Buffalo 24, Pittsburgh 21 BTS
- Aug. 16, 1997 Green Bay 35, Buffalo 3 American Bowl
- Aug. 12, 1995 Buffalo 9, Dallas 7 American Bowl
- Aug. 8, 1961 Hamilton (CFL) 38, Buffalo 21

NOT-SO FREQUENT FLYER MILES

Based on the 2010 preseason and regular season schedule, the Buffalo Bills will rack up the fifth-fewest miles among all 32 teams when traveling on the road.

Buffalo will rack up a combined total of 9,715 air miles in 2010.

WHAT TO LOOK FOR

..... OFFENSE

QB Trent Edwards

- Two touchdown passes to tie Rob Johnson for the eighth most in team history (27)
- 24 completions to move into sixth on the team's all-time list (J.P. Losman 558)

QB Ryan Fitzpatrick

- One game played to mark his 30th career game
- Needs 26 completions for 450 in his career

WR Lee Evans

- One 100+ receiving yard game to mark the 14th in his career to tie Frank Lewis for the fourth-most in team history
- One TD reception needed to hit the 40-TD mark of his career
- One multi-TD game will mark his eighth career multi-TD game
- One touchdown to take sole possession of fifth place on the
- team's overall touchdown chart10 receptions from the 350-plateau for his career
- One TD to move in to 10th place on the Bills all-time scoring list, passing K Nick Mike-Mayer (239 pts.)
- With 101 yards from scrimmage, Evans will take move into sixth place on the Bills' yardage list, passing Elbert Dubenion (5,365)

RB Fred Jackson

- 9 rushing yards to reach 2,000 in his career
- 112 receiving yards away from 1,000 in his career
- One 100-yard rushing game to reach the fifth of his career

RB Marshawn Lynch

- Seven receptions from 100 in his career
- 37 receiving yards from 700 in his career
- 2 TDs away from reaching 20 (17 rushing/1 catch) on his career
 One 100-yard rushing game away from reaching the seventh of
- One 100-yard rushing game away from reaching this career

FS Jairus Byrd

.... DEFENSE

- One interception to mark the 10th of his career
- 82 interception return yards to reach 200 for his career
- 4 tackles needed to mark 50 for his career

LB Chris Kelsay

- 3.5 sacks to tie Fred Smerlas for 10th on the team's all-time sack chart
- 2 sack yards to reach 150 for his career

LB Paul Posluszny

- Three solo tackles to tally 200 career solo tackles
- One interception to reach 5 for his career
- One 10+ tackle game to mark the 10th of his career

DT Spencer Johnson

- With 2.0 sacks will tally 10 in his career
- 2 fumble recoveries to total 5 in his career

S Donte Whitner

- One interception for five in his career
- One 10+ tackle game to mark seventh of his career
- 7 interception return yards to tally 150 for his career

S Bryan Scott

Two tackles from 400 in his career

.... SPECIAL TEAMS

WR/PR Roscoe Parrish

- One punt return for a touchdown for fourth of career and sole possession of first place in franchise history
- 25 punt return yards to reach 1,500 for his career

Regular Season Week 3 | September 26, 2010 | 1:00 PM | Gillette Stadium | CBS-TV

CAREER OFFENSIVE NUMBERS AGAINST THE NEW ENGLAND PATRIOTS

QB RYAN FITZPATRICK

DATE	RESULT	ATT	CMP.	PCT.	YDS.	TD.	INT.	LG.	RT.
12/20/09	L, 10-17 (H)	25	17	68.0	178	1	1	29	85.1
TOTALS	0-1	25	17	68.0	178	1	1	29	85.1

QB TRENT EDWARDS

DATE	RESULT	ATT	CMP.	PCT.	YDS.	TD.	INT.	LG.	RT.
9/23/07	L, 7-38 (A)	20	10	50.0	97	0	1	21	43.1
11/9/08	L, 10-20 (Å)	23	13	56.5	120	1	2	15	49.2
12/28/08	L, 0-13 (H)	25	14	56.0	128	0	0	18	70.1
9/14/09,	L, 24-25 (A)	25	15	60.0	212	2	0	30	114.1
12/20/09	L, 10-17 (H)	2	1	50.0	-1	0	0	-1	56.3
TOTALS	0-5	95	53	55.8	556	3	3	30	70.3

RB MARSHAWN LYNCH

DATE	RESULT	ATT	YDS.	AVG.	LG.	TD	REC	. YDS.
9/23/07	L, 7-38 (A)	20	74	3.7	12	1	2	6
11/9/08	L, 10-20 (A)	14	46	3.3	8	0	0	0
12/20/09	L. 10-17 (H)	8	25	3.1	10	0	0	0
TOTALS	0-3	42	145	3.5	12	1	2	6

RB FRED JACKSON

DATE	RESULT	ATT	YDS.	AVG.	LG.	TD	REC	.YDS.
11/18/07	L, 10-56 (H)	3	15	5.0	8	0	2	9
11/9/08	L, 10-20 (A)	4	14	3,5	5	0	2	11
12/28/08	L, 0-13 (H)	27	136	5.0	32	0	1	0
9/14/09,	L, 24-25 (A)	15	57	3.8	16	0	5	83
12/20/09	L, 10-17 (H)	15	80	5.3	14	0	4	32
TOTALS	0-4	64	302	4.7	32	0	14	135

PRONUNCIATION GUIDE

Catavolos, George D'Alessandris, Joe

Ayodele, Akin

Byrd, Jairus Davis, Andra Hangartner, Geoff Kelsay, Chris Levitre, Andy Mereidth, Jamon Posluszny, Paul Stupar, Jonathan Urbik, Kraig Whitner, Donte Youboty, Ashton

COACHES

KA-tahv-o-lus dal-uh-SAN-dris

PLAYERS

AY-kin AY-dell Jair-iss Andre Jeff **KELL-see** Luh-vee-tree juh-MAHN Poz-LUS-nee stew-PAR ER-bick Don-tay You-boat-ee

DATE	RESULT	REC.	YDS.	AVG.	LG.	TD.1	ST.
10/3/04	L, 17-31 (H)	4	93	23.3	55	0	3
11/14/04	L, 6-29 (A)	1	15	15.0	15	0	1
10/30/05	L, 16-21 (A)	1	14	14.0	14	0	0
12/11/05	L, 7-35 (H)	4	83	20.8	58	0	2
9/10/06	L, 17-19 (A)	2	25	12.5	18	0	1
10/22/06	L, 6-28 (H)	1	10	10.0	10	0	0
9/23/07	L, 7-38 (A)	1	7	7.0	7	0	0
11/18/07	L, 10-56 (H)	4	40	10.0	16	0	3
11/9/08	L, 10-20 (A)	2	22	11.0	15	0	1
12/28/08	L, 0-13 (H)	5	63	12.6	15	0	3
9/14/09	L, 24-25 (A)	3	25	8.3	12	0	1
12/20/09	L, 10-17 (H)	3	35	11.7	16	1	2
TOTALS	0-12	31	432	13.9	58	1	17

WR LEE EVANS

WR/PR ROSCOE PARRISH

DATE	RESULT	REC.	YDS.	AVG.	LG.	TD.	1ST.	YAC
10/30/05	L, 16-21 (A)	1	17	17.0	17	0	1	1
12/11/05	L, 7-35 (H)	1	5	5.0	5	0	0	1
9/10/06	L, 17-19 (A)	2	20	10.0	15	0	1	13
10/22/06	L, 6-28 (H)	0	0			0	0	0
9/23/07	L, 7-38 (A)	2	27	13.5	14	0	2	2
11/18/07	L, 10-56 (H)	1	47	47.0	47t	1	1	3
11/9/08	L, 10-20 (A)	4	31	7.8	14	0	3	6
9/14/09	L, 24-25 (A)	0	4	-	4	0	0	4
12/20/09	L, 10-17 (H)	1	10	10.0	10	0	0	13
TOTALS	0-9	12	161	13.4	47T	1	8	43

PUNT RETURNING YDS AVG LG DATE RESULT PR FC TD 10/30/05 L, 16-21 (A) 3 0 33 11.0 16 0 12/11/05 L, 7-35 (H) 2 1 45 22.5 43 0 0.0 0 9/10/06 L, 17-19 (Å) 0 0 1 0 10/22/06 L, 6-28 (H) 4 0 40 10.0 21 0 9/23/07 L, 7-38 (A) 0 0 0 0.0 0 0 11/18/07 L, 10-56 (H) 0 0 0 0.0 0.0 0 11/9/08 L, 10-20 (A) 9/14/09 L, 24-25 (A) 0 2 0 0 5.0 0 5 1 5 0 12/20/09 L, 10-17 (H) 0 20 20.0 20 0 TOTALS 0-9 12 3 143 11.9 43 0







Regular Season Week 3 | September 26, 2010 | 1:00 PM | Gillette Stadium | CBS-TV

CAREER OFFENSIVE NUMBERS AGAINST THE NEW ENGLAND PATRIOTS

NT KYLE WILLIAMS

DATE	RESULT	тот	TACK	ASST	SACK-YDS	FF/FR
9/10/06	L, 17-19 (A)	6	3	3	0-0	0/0
10/22/06	L, 6-28 (H)	3	2	1	0-0	0/0
9/23/07	L, 7-38 (A)	3	2	1	0-0	0/0
11/18/07	L, 10-56 (H)	3	2	1	0-0	0/0
11/9/08	L, 10-20 (A)	5	2	3	0-0	0/0
12/28/08	L, 0-13 (H)	6	6	0	1-5	0/0
9/14/09	L, 24-25 (A)	5	0	5	0-0	0/0
12/20/09	L, 10-17 (H)	3	3	0	0-0	0/0
TOTALS	0-8	34	20	14	1-5	0/0

DE MARCUS STROUD

DATE F	RESULT	тот	TACK	ASST	SACK-YDS	FF/FR
12/14/03 L	_, 13-27 (A)	5	3	2	0-0	0/0
12/24/06 L	_, 21-24 (H)	3	3	0	0-0	0/0
11/9/08 L	_, 10-20 (A)	4	2	2	0.5-4	1/0
12/28/08 L	_, 0-13 (H)	4	2	2	0-0	0/0
9/14/09 L	_, 24-25 (A)	4	4	0	0-0	0/0
<u>12/20/09 L</u>	<u>, 10-17 (H)</u>	3	0	3	0-0	0/0
TOTALS 0	-6	23	14	9	0.5-4	1/0

LB CHRIS KELSAY

DATE	RESULT	тот	ТАСК	ASST	SACK-YDS	FF/FR
9/7/03	W, 31-0 (H)	3	3	0	0-0	0/0
12/27/03	L, 0-31 (À)	4	3	1	0-0	0/0
10/3/04	L, 17-31 (H)	2	1	1	0-0	1/1
11/14/04	L, 6-29 (Å)	3	2	1	1-4	0/0
10/30/05	L, 16-21 (Á)	3	1	2	0.5-3.5	0/0
12/11/05	L, 7-35 (H)	3	2	1	0-0	0/0
9/10/06	L, 17-19 (Á)	4	4	0	1-3	1/0
10/22/06	L, 6-28 (H)	5	4	1	1-9	0/0
9/23/07	L, 7-38 (A)	8	5	3	0-0	0/0
11/18/07	L, 10-56 (H)	2	2	0	0-0	0/0
11/9/08	L, 10-20 (A)	7	4	3	0-0	0/0
12/28/08	L, 0-13 (H)	7	5	2	0-0	0/0
9/14/09	L, 24-25 (Á)	1	1	0	0-0	0/0
<u>12/20/09</u>	<u>L, 10-17 (H)</u>	6	3	3	0-0	0/0
TOTALS	1-13	58	40	18	3.5-19.5	2/1

LB PAUL POSLUSZNY

DATE RES	ULT TOT	TAC	K ASST	SACK-YDS	FF/FR
9/23/07 L, 7-3	38 (A) 4	3	1	0-0	0/0
11/9/08 L, 10	-20 (A) 10	6	4	0-0	0/0
12/28/08 L, 0-1	13 (H) 6	4	2	0-0	0/0
9/14/09 L, 24	-25 (A) 6	6	0	0-0	0/0
12/20/09 L, 10	-17 (H) 9	7	2	0-0	0/0
TOTALS 0-5	35	26	9	0-0	0/0

S DONTE WHITNER

DATE	RESULT	тот	TAC	K ASST	INT	PD	FF/FR
9/10/06	L, 17-19 (A)	8	4	4	1	1	0/0
10/22/06	L, 6-28 (H)	5	1	4	0	0	0/0
9/23/07	L, 7-38 (A)	11	5	6	0	0	0/0
11/18/07	L, 10-56 (H)	3	3	0	0	0	1/0
12/28/08	L, 0-13 (H)	2	2	0	0	0	0/0
<u>9/14/09</u>	L, 24-25 (A)	10	6	4	0	0	0/0
TOTALS	0-5	39	21	18	1	1	1/0

CB TERRENCE McGEE

TOT	TAC	K ASST	INT	PD
6	5	1	0	0
6	6	0	0	2
3	3	0	0	1
7	6	1	0	0
7	6	1	0	1
10	9	1	0	1
6	4	2	0	0
4	4	0	0	0
6	6	0	0	2
3	3	0	0	0
6	5	1	0	0
5	3	2	0	2
69	60	9	0	9
	6 6 3 7 7 10 6 4 6 3 6 5	$\begin{array}{cccccccccccccccccccccccccccccccccccc$	$\begin{array}{cccccccccccccccccccccccccccccccccccc$	$\begin{array}{cccccccccccccccccccccccccccccccccccc$

KICK RETURNING						
DATE	RESULT	KR	YDS	AVG	LG	TD
10/3/04	L,17-31 (H)	4	176	44.0	98t	1
11/14/04	L, 6-29 (A)	6	132	22.0	23	0
10/30/05	L, 16-21 (A)	2	22	11.0	22	0
12/11/05	L, 7-35 (H)	5	126	25.2	33	0
9/10/06	L, 17-19 (A)	4	110	27.5	44	0
10/22/06	L, 6-28 (H)	4	122	30.5	47	0
<u>11/18/08</u>	L, 10-56 (H)	8	147	18.4	29	0
TOTALS	0-7	33	835	25.3	98t	1

BILLS vs. BRADY

The Bills have posted 32.0 sacks on Patriots QB Tom Brady - the most by an NFL team. Below is a look at the teams with the most sacks on Brady in his career.

TEAM	GAMES	SACKS
Buffalo	16	32.0
Miami	16	31.0
NY Jets	17	28.0
Indianapolis	8	10.0
Pittsburgh	4	9.0
Tennessee	4	9.0

The Bills have posted 12 interceptions thrown by Brady. Below is a look at the teams with the most interceptions thrown by Brady in his career:

TEAM	GAMES	INT
Miami	16	16
Buffalo	16	12
Indianapolis	8	10
NY Jets	17	9
Denver	6	5
Kansas City	4	5

Regular Season Week 3 | September 26, 2010 | 1:00 PM | Gillette Stadium | CBS-TV

FITZPATRICK NAMED STARTER

Sixth-year QB Ryan Fitzpatrick was named the starting quarterback for Sunday's game by Head Coach Chan Gailey on Monday. Fitzpatrick replaced an injured QB Trent Edwards last season in Week Six. In his Buffalo debut at The Meadowlands, Fitzpatrick led Buffalo to an overtime victory, completing 10-of-25 passes for 116 yards with a touchdown and an interception.



Fitzpatrick appeared in 10 games, making eight starts in 2009, throwing for

1,422 yards on 127-of-227 passes with nine touchdowns and 10 interceptions.

FITZPATRICK ENDS SEASON WITH CAREER-DAY

In the team's final game of the 2009 season against Indianapolis, Fitzpatrick posted a career-best 120.8 passer rating. Against the Colts, he completed 16-of-25 passes for 155 yards with three touchdowns. Fitzpatrick's three scoring tosses matched his career-high.

FITZPATRICK IN BILLS RECORD BOOKS

Fitzpatrick connected with WR Terrell Owens on a 98yard scoring strike in the third quarter of Week 11's game at Jacksonville in 2009. The play marked a personal-best and set a new franchise record as the longest play from scrimmage.

Fitzpatrick finished the game throwing for 297 yards on 18-of-31 passing with one touchdown and two interceptions.

FITZPATRICK IN FIRST HOME START

Fitzpatrick became the 31st QB in team history to start a home game for the Bills in Week Nine vs. Houston in 2009. Fitzpatrick completed 15-of-23 passes for 117 yards with two interceptions against the Texans in the Bills' 31-10 loss.

FITZPATRICK MAKES BILLS STARTING DEBUT

Fitzpatrick made his Bills starting debut in Week Seven at Carolina. He became the 34th starting quarterback in team history and completed 11-of-22 passes for 123 yards with one touchdown, notching a 82.2 passer rating in the team's 20-9 win over the Panthers.

The Harvard product became the 12th quarterback in the club record books to have led Buffalo to a win in their first start with the team.

FITZPATRICK IN LAST 11 STARTS

Fitzpatrick has posted a 7-4 record in his last 11 starts dating back to December 14, 2008 while with Cincinnati.

In his previous 11 starts, Fitzpatrick completed 154 of 266 passes for 1,693 yards with 10 touchdowns and eight interceptions for a QB rating of 76.8.

Below is a look at Fitzpatrick's stats in his last 11 starts:

GAME	CMP-AT-YDS	TD/INT	RTG
12/14/08 vs. WAS, W	/ 16-29-209	1/0	89.6
12/21/08 at CLE, W	5-9-55	1/0	110.9
12/28/08 vs. KC, W	18-30-129	0/0	70.0
10/25/09 at CAR, W	11-25-123	1/0	82.2
11/1/09 vs. HOU, L	15-23-117	0/2	41.4
11/22/09 at JAC, L	18-31-297	1/2	74.3
11/29/09 vs. MIA, W	17-26-246	1/1	92.8
12/3/09 vs. NYJ, L	9-23-98	0/1	34.3
12/13/09 at KC, W	12-20-86	1/1	65.8
12/20/09 vs. NE, L	17-25-178	1/1	85.1
<u>1/3/10 vs. IND, W</u>	16-25-155	3/0	120.8
Totals, 7-4	154-266-1,693	10/8	76.8

FITZPATRICK NOTES

FITZPATRICK LEADS BILLS TO COMEBACK WIN

Fitzpatrick entered Week Six's game in place of QB Trent Edwards in the second quarter at the Jets. The fifthyear signal caller led Buffalo back from a 10 point deficit to defeat the Jets 16-13 at The Meadowlands.

The fifth-year signal caller completed 10-of-25 passes for 116 yards with one touchdown and an interception for a QB rating of 51.4 in his first action of the 2009 season.

FITZPATRICK REACHES 4,000 PASSING YARDS

In his NFL career, Fitzpatrick has thrown for 4,104 passing yards on 424-of-734 passes along with 21 touchdowns and 27 interceptions.

Fitzpatrick eclipsed the 4,000 passing yard plateau in Week 17 against Indianapolis in 2009.

FITZPATRICK SIGNS WITH BUFFALO

Fitzpatrick joined Buffalo as an unrestricted free agent on February 27, 2009.

FITZPATRICK CAREER-HIGHS

Yards: 310, 11/27/05 at HOU Touchdowns: 3, twice, most recent 1/3/10 vs. IND Completions: 29, 11/16/08 vs. PHI Attempts: 45, 12/11/05 at MIN Long: 98T, 11/22/09 at JAC QB Rating: 120.8, 1/3/10 vs. IND

Regular Season Week 3 | September 26, 2010 | 1:00 PM | Gillette Stadium | CBS-TV

EDWARDS IN YEAR FOUR

The 2010 season marks the fourth year for Bills QB Trent Edwards.

Edwards has thrown for 241 yards on 29-of-52 passing with a touchdown and two interceptions for a QB rating of 58.3 this season.



Edwards' Career Completion % Tops in Team History

Trent Edwards' career completion percentage sits at 60.93%. His career completion percentage is the best in team history (min. 250 attempts).

Below is a look at the Bills quarterbacks with the best career completion percentages in team history.

RK. QB, SEASONS	% (COMP-ATT)

- 1. Trent Edwards, 2007 60.93 (535-878)
- 2. Rob Johnson, 1998-01 60.48 (401-663)
- 3. Jim Kelly, 1986-9660.13 (2,874-4,780)
- 4. JP Losman, 2004-08 59.30 (558-941)
- 5. Drew Bledsoe, 2002-04 59.11 (905-1,531)

Edwards Reaches 5,000 Passing Yards

Edwards became the eighth quarterback in team history to throw for 5,000 passing yards with a 39-yard completion to WR Terrell Owens in Week Four in 2009.

Edwards has thrown for 5,739 passing yards on 535of-878 attempts in his four-year career.

<u>RK.</u>	BILLS	YARDS
5.	Doug Flutie	7,582
6.	Dennis Shaw	6,286
7.	J.P. Losman	6,211
8.	Trent Edwards	5,739

EDWARDS AMONG BILLS QBS IN FOURTH YEAR

Edwards becomes the sixth quarterback in team history to reach their fourth season as the team's offensive signal caller.

Below is a look at the performances of Bills QBs in their fourth season with the team:

BILLS QBs IN THEIR FOURTH SEASON				
QB-YEAR	GS/GP	CMP/ATT	CMP %	TDS-INTs
Trent Edwards - 2010	2/2	29-52	55.8	1-2
J.P. Losman - 2007	8/7	111-175	63.4	4-6
Jim Kelly - 1989	13/13	228-391	58.3	25-18
Joe Ferguson - 1976	7/7	74-151	49.0	9-1
Dennis Shaw - 1973	4/0	22-46	47.8	0-4
Daryle Lamonica - 1966	5 14/0	33-84	39.3	4-5

EDWARDS WITH AN 80.0 PASSER RATING

Edwards posted a passer rating of 97.5 in Week Two's 33-20 win over Tampa Bay in 2009.

He completed 21-of-31 passes for 230 yards and two touchdowns with one interception.

When Edwards posts a passer rating above 80.0 (min. 20 pass att.) the Bills are 11-2. Below is a list of Edwards' games with a passer rating above 80.0.

GAME	CMP-AT-YDS	TD/INT	RTG
9/30/07 vs. NYJ, W	22-28-234	1/1	98.5
12/2/07 at WAS, W	22-36-257	0/0	82.8
12/9/07 vs. MIA, W	11-23-165	4/0	111.4
9/7/08 vs. SEA, W	19-30-215	1/0	95.8
9/14/08 at JAX, W	20-25-239	1/0	119.8
9/21/08 vs. OAK, W	24-39-279	1/1	81.0
9/28/08 at. STL, W	15-25-197	1/1	81.6
10/19/08 vs. SD, W	25-30-261	1/0	114.0
11/23/08 at KC, W	24-32-273	2/0	121.0
12/21/08 at DEN, W	17-25-193	1/0	104.2
9/14/09 at NE, L	15-25-212	2/0	114.1
9/20/09 vs. TB, W	21-31-230	2/1	97.5
11/15/09 at TEN, L	18-28-185	1/1	80.2

INTERCEPTION % AMONG LOWEST IN BILLS HISTORY

Edwards has thrown 27 interceptions in 878 career pass attempts for a 3.08 interception percentage. Edwards' percentage ranks fourth all-time in team history. Below is a list of the Bills quarterbacks with the lowest int. percentages.

INT % QUARTERBACK (Attempts - INTs)

2.56	Rob Johnson (663 - 17)
2.81	Drew Beldsoe (1,531 - 43)
2.82	Doug Flutie (1,063 - 30)
3.08	Trent Edwards (878 - 27)
3.18	Frank Reich (377 - 12)

BROHM IN NFL DEBUT

QB Brian Brohm made his NFL debut in Week 15 of 2009 at Atlanta with his first career start.

Brohm became the 35th different QB in team history to start a contest. He finished Sunday's game completing 17-of-29 passing for 146 yards with two interceptions.

BROHM SIGNS WITH BUFFALO

Brohm signed with Buffalo on November 19, 2009 after spending the beginning of the season on Green Bay's Practice Squad.

The 6-3, 223-pound Louisville product originally entered the NFL as a second-round (56th overall) draft choice of the Packers in 2008. Brohm was inactive as the third quarterback for each of Green Bay's 16 games in 2008.

Regular Season Week 3 | September 26, 2010 | 1:00 PM | Gillette Stadium | CBS-TV

EVANS ON THE CHARTS

EVANS ALL-TIME RECEPTIONS - BILLS

WR Lee Evans posted four receptions for 34 yards in Week One vs. Miami and did not record any statistics on Sunday at Green Bay. The seventh-year wideout ranks fourth-place on the team's all-time receptions list with 344.

MOST RECEPTIONS - BILLS HISTORY

<u>RK. BILLS</u>	RECEPTIONS
1. Andre Reed	941
2. Eric Moulds	675
3. Thurman Thom	as 456
4. Lee Evans	344
5. Josh Reed	311

EVANS ALL-TIME RECEIVING YARDS - BILLS

Evans became the fourth player in team history to eclipse 5,000 receiving yards with a 75-yard performance at Carolina in Week Seven in 2009. His career receiving yardage total ranks third in team history with 5,390.

MOST RECEIVING YARDS - BILLS HISTORY RK. BILLS **RECEIVING YARDS**

1.	Andre Reed	13,095
2.	Eric Moulds	9,096
3.	Lee Evans	5,390
4.	Elbert Dubenion	5,294
5.	Frank Lewis	4,638
6.	Thurman Thomas	4,341
7.	Jerry Butler	4,301
8.	Bob Chandler	3,999
9.	Peerless Price	3,772
10.	Josh Reed	3,575

EVANS ECLIPSES 5,000 YARDS

Evans crossed the 5,000 receiving yard plateau in Week Seven at Carolina in 2009 with a 75-yard performance on five catches. Evans eclipsed the 5,000 receiving yard mark in his 87th career game - tying him with Elbert Dubenion as the second fastest receivers in team history to reach 5,000 receiving yards.

<u>RK.</u>	PLAYER	REC YDS.	GMs to reach 5,000+
1.	Andre Reed	13,095	81, 12/26/90 at HOU
2.	Eric Moulds	9,096	91, 12/16/01 vs. NE
3.	Elbert Dubenion	5,294	87, 9/24/67 at BOS
4.	Lee Evans	5,046	87, 10/25/09 at CAR

Evans also became the 28th active player in the NFL with 5,000 or more receiving yards.

EVANS ON THE CHARTS

EVANS MOVES UP BILLS TOUCHDOWN CHART

Evans hauled in his 39th career touchdown reception in Week 17 vs. Indianapolis on a 21-yard toss from QB Ryan Fitzpatrick.

Evans ranks third on the Bills' alltime touchdown catches chart:

<u>PL</u>	AYER (Yrs)	TDS
1.	Andre Reed 1985-99	86

- 2.
- Eric Moulds 1996-2005
- 3. Lee Evans 2004 -
- 4. Elbert Dubenion 1960-68 35
- Bob Chandler 1971-79 5. 34

STREAKING EVANS - LONGEST ACTIVE START STREAK FOR WRS

Evans is also one of the most durable wide receivers in the game. He has started 60 consecutive regular season games for the second-longest active streak in the NFL.

48

39

Below is a list of the longest active consecutive start streaks among NFL wide receivers.

Reggie Wayne, IND	115
Lee Evans, BUF	60
Derrick Mason, BAL	57
Randy Moss, NE	50
Andre Johnson, HOU	41
Santana Moss, WAS	41

Evans has also played in all 98 games through his first five seasons in the NFL. He is one of four wide receivers in the league to appear in 80 or more consecutive games among active players.

Below is a list of the longest active consecutive games played streaks among NFL wide receivers.

Reggie Wayne, IND	136
Derrick Mason, BAL	124
Lee Evans, BUF	98

EVANS OVERALL TDs

Evans has recorded 39 career touchdowns with Buffalo which ranks tied with Elbert Dubenion as the fifth-most overall touchdowns in team history.

Below is a look at the touchdown leaders in team record books:

MOST TOUCHDOWNS - BILLS HISTORY

		Owns.	- DILLO I	113106	I
<u>RK.</u>	BILLS	TDs	RUSH	REC	RET
T1.	Thurman Thomas	87	65	22	0
	Andre Reed	87	1	86	0
3.	O.J. Simpson	70	57	12	1
4.	Eric Moulds	49	0	48	1
T5.	Lee Evans	39	0	39	0
	Elbert Dubenion	39	3	35	1



Regular Season Week 3 | September 26, 2010 | 1:00 PM | Gillette Stadium | CBS-TV

EVANS THROUGH SIX SEASONS

Evans has posted 5,356 receiving yards, 340 receptions and 39 touchdowns through his first six seasons with the Buffalo Bills (2004-2009).

Evans' receiving yardage total is the most of any Bills receiver through his first six seasons with the team.

His touchdown total is tied for the most in the first six seasons and his 340 receptions rank third.

Below is a look at where Evans ranks through the first six seasons with the Bills:

MOST REC. YARDS, FIRST 6 SEASONS W/ BILLS:

- 1. Lee Evans 5,356
- 2. Andre Reed 5,353
- 3. Eric Moulds 5,165

MOST RECEIVING TDs, FIRST 6 SEASONS W/ BILLS:

T1 .	Lee Evans	39
	Andre Reed	39

3. Elbert Dubenion 33

MOST RECEPTIONS, FIRST 6 SEASONS W/ BILLS:

- 1. Andre Reed 388
- 2. Eric Moulds 342
- 3. Lee Evans 340

EVANS OFF AND RUNNING

EVANS RANKS 5TH IN 100-YARD RECEIVING GAMES

Evans has recorded 13 100-yard receiving games in his career and ranks fifth all-time in team history.

PLAYER	100 Yd GMs	GMs to 10 100-yd
1. Andre Reed 1985-99	36	64 (10/16/1989)
2. Eric Moulds 1996-05	26	68 (10/15/2000)
3. Elbert Dubenion 1960	-68 16	61 (10/11/1964)
4. Frank Lewis 1978-83	14	51 (10/12/1981)
5. Lee Evans 2004 –	13	69 (10/5/08)

LONG DISTANCE LEE - MOST 70-YD TDS IN NFL SINCE 2000

WR Lee Evans' six touchdown receptions longer than 70 yards are tied for tops in the NFL since 2000.

PLAYER, TM	TDs of 70-plus yards
Lee Evans, BUF	6
Randy Moss, MIN-OAK-NE	6
Terrell Owens, SF-PHI-DAL-BUF-	CIN 6
Donald Driver, GB	5
Chad Johnson, CIN	5

EVANS AMONG NFL BEST SINCE 2004

Among active wide receivers in the NFL since 2004, Evans is tied for ninth with 39 touchdown catches.

Below is a list of the top-10 NFL wide receiver touchdown leaders since the 2004 season:

NFL WR TOUCHDOWN LEADERS (since 2004)

<u>RK.</u>	PLAYER, Team	TDs
1.	Randy Moss, MIN-OAK-NE	72
2.	Terrell Owens, PHI-DAL-BUF-CIN	63
3.	Larry Fitzgerald, ARI	60
4.	Reggie Wayne, IND	54
5.	Chad Ochocinco, CIN	47
6.	Steve Smith, CAR	42
7.	Hines Ward, PIT	41
T8 .	Lee Evans, BUF	39
	T.J. Houshmandzadeh, CIN-SEA	39
	Andre Johnson, HOU	39

BET YOU DIDN'T KNOW ...

Bills WR Lee Evans ranks tied for first in the NFL with a 15.7 yards per catch average among active receivers with at least 300 catches.

<u>RK.</u>	PLAYER, Team	REC.	YDS	AVG.
T1.	Lee Evans, BUF	344	5,390	15.7
	Joey Galloway, SEA-DAL-TB-NE	692	10,865	15.7
3.	Randy Moss, MIN-OAK-NE	933	14,562	15.6
4.	Antonio Bryant, DAL-CLE-SF-TB	372	5,685	15.3
5.	Terrell Owens, SF-PHI-DAL-BUF-CIN	1,016	15,061	14.8

EVANS' YARDS FROM SCRIMMAGE

Evans eclipsed the 5,000 scrimmage yards plateau with a 60-yard performance in Week 4 against Miami. He became the seventh Bill in team history to reach the 5,000 yard milestone.

RK.	BILLS	RUSH.	REC.	TOTAL
1.	Thurman Thomas	11,938	4,341	16,279
2.	Andre Reed	500	13,095	13,595
3.	OJ Simpson	10,183	1,924	12,107
4.	Eric Moulds	157	9,096	9,253
5.	Joe Cribbs	4,445	1,783	6,228
6.	Elbert Dubenion	326	5,309	5,635
7.	Lee Evans	145	5,390	5,535
8.	Wray Carlton	3,368	1,329	4,697
9.	Frank Lewis	-6	4,638	4,632
10.	Travis Henry	3,849	691	4,540

Regular Season Week 3 | September 26, 2010 | 1:00 PM | Gillette Stadium | CBS-TV

EVANS ON THE ROAD

Since entering the NFL as a rookie in 2004, Evans ranks first among receivers with at least 100 catches in road games with a 17.0 yards per catch average.

In 49 road contests since the 2004 season, Evans has posted 171 catches for 2,908 yards and 24 touch-downs.

NFL AWAY GAME RECEPTION AVG. LEADERS Minimum 100 catches (since 2004)

<u>RK.</u>	PLAYER, Team	REC.	YDS	AVG.
1.	Lee Evans, BUF	171	2,908	17.0
2.	Vincent Jackson, SD	106	1,741	16.4
3.	Greg Jennings, GB	132	2,154	16.3
4.	Santonio Holmes, PIT	125	2,023	16.2
5.	Joey Galloway, TB-NE-WAS	128	2,023	15.8

Evans also ranks tied for fourth in receiving touchdowns on the road among wide receivers with 24 touchdown catches since the 2004 season.

NFL AWAY GAME TOUCHDOWN LEADERS (since 2004)

	(31100 2004)			
<u>RK.</u>	PLAYER, Team	REC.	YDS	TD
1.	Randy Moss, MIN-OAK-NE	208	3,182	34
2.	Larry Fitzgerald, ARI	274	3,757	29
3.	Reggie Wayne, IND	253	3,889	28
T4 .	Lee Evans, BUF	171	2,908	24
T4.	Terrell Owens, PHI-DAL-BUF-CIN	222	3,302	24

BET YOU DIDN'T KNOW LEE ON THE ROAD ...

• Since 2004, the Bills are 11-6 in 17 road games when Evans hauls in a touchdown reception and 6-4 when the seventh-year wideout totals at least 100 receiving yards on the road

• Evans has scored a touchdown in 11 road games in his career, including five games with two or more touchdowns

• In Buffalo's 18 road wins since Evans joined the team as a first-round selection in 2004, the Wisconsin product has tallied 79 catches for 1,557 yards with 14 touchdowns



SPILLER IN RETURN GAME

Rookie RB C.J. Spiller returned six kickoffs for 174 yards - the fourth most KOR yards by a rookie/first-year player in team history - on Sunday at Green Bay.

Spiller added four receptions for 23 yards. Combined with his four catches in Week One, Spiller is the first rookie in team history with four or more catches in each of his first two games of a season.

Spiller became the first rookie tailback in team history to start on Kickoff Weekend against Miami since Marshawn Lynch in 2007.

The Clemson product finished tied with a team-best four catches for eight yards and seven rushing attempts for six yards. He also returned one kickoff for a gain of 11 yards.

Spiller also became the ninth rookie tailback in Bills history to earn a start on Kickoff Weekend.

PARRISH REACHES END ZONE

WR Roscoe Parrish posted two catches for a teamhigh 34 yards at Green Bay.

Parrish hauled in Buffalo's lone touchdown in Week One from QB Trent Edwards from 31 yards out on a 4thand-11 play. The scoring strike marked Parrish's sixth career touchdown catch and the 10th of his career (six receiving, three punt return and one rushing).

His season-opener touchdown grab was the first touchdown catch of his career since September 21, 2008 vs. Oakland.

With 10 overall touchdowns in his Bills career, Parrish became the 45th player in team history to score 10-plus touchdowns.

PLAYER TICKET PROGRAM ENTERS FIFTH YEAR

For the fifth year, the Bills have launched a ticket donation program where players purchase season tickets and donate them to a charity or organization of their choice. Each guest receives tickets to the game as well as a food and beverage voucher. Players participating in the program include: FS Jairus Byrd, LB Andra Davis, CB Drayton Florence, RB Fred Jackson, P Brian Moorman, SS Bryan Scott, DE Marcus Stroud, LB Reggie Torbor and SS Donte Whitner, and coaches George Catavolos and Bob Sanders.

Players who purchased 20 season tickets also received a banner, which will hang in the stadium in recognition of their donation. The players will donate 166 tickets for each game to a variety of local charities and organizations. Today's guests represent Buffalo Public Schools, Carly's Club, Child and Adolescent Treatment Services, Hillside Children's Center, March of Dimes, Northwest Buffalo Community Center, Starlight Children's Foundation, United Way and Wounded Warriors.

Look for these groups on Game Days at Ralph Wilson Stadium: "B-Scott's Buddies," "Freddie's Fanatics," "George's Jungle," "Reggie Torbor's First & Five Foundation," "Moorman's Miracles," "Stroud's Crowd," "The Byrd's Nest" and "Whitner's Winners."

Regular Season Week 3 | September 26, 2010 | 1:00 PM | Gillette Stadium | CBS-TV

JACKSON RISES TO OCCASION

RB Fred Jackson rushed for 39 yards and a touchdown on nine carries on Sunday at Green Bay. Jackson transitioned into the Bills' full-time starter at running back in 2009, earning the nod in 11 games. Jackson crossed the 1,000 yard rushing barrier in Week 17 against Indianapolis with a career-best 212 yard rushing performance – the seventh-most productive day in team history - and the first 200+ yard day in team history since Thurman Thomas (9/24/1990).

Jackson produced his first career 1,000+ yard season in 2009 with 1,062 yards on 237 carries for a 4.5 average. Below is a look at he finished the 2009 season in AFC rankings:

AFC RANKINGS

- Scrimmage Yards: 6th, 1,433 yards
- Rushing Yards: 9th, 1,062
- First Downs: T10th, 63

Jackson's 1,433 scrimmage yards ranked as the sixth-most in the AFC in 2009:

AFC SCRIMMAGE YARDS LEADERS - 2009

<u>RK.</u>	PLAYER	RUSH.	REC.	TOTAL
5.	Thomas Jones, NYJ	1,402	58	1,460
6.	Fred Jackson, BUF	1,062	371	1,433
7.	Jamaal Charles, KC	1,120	297	1,417

Jackson's 1,062 rushing yards in 2009 placed him ninth in the AFC:

AFC RUSHING LEADERS - 2009

<u>RK</u> .	PLAYER	RUSH YDS.	ATT.	AVG.
8.	Rashard Mendenhall, PIT	1,108	242	4.6
9.	Fred Jackson, BUF	1,062	237	4.5
10.	Knowshon Moreno, DEN	947	247	3.8

JACKSON NOTES

- First player in NFL history to have 1,000-plus rushing yards and 1,000-plus kickoff return yards in the same season
- His 4.55 career rushing average ranks second in team history among rushers with 200-plus attempts
- Set career-highs in carries (237), rushing yards (1,062), receptions (46), receiving yards (371)
- Jackson led the team in rushing in 11 games in 2009
- 11th player in team history (27th occasion) rushing for 1,000 or more yards in a single-season
- Seventh player in team history (10th occasion) gaining 1,000 or more kickoff return yards in a year
- Combined to produce 2,516 net yards (1,062 rushing, 371 receiving, 69 punt returns, 1,014 kickoff return yards) marking the fourth-most in NFL history
- Was one of two players in 2009 (Joseph Addai, IND) to have scored at least one touchdown on the ground, as a receiver and throwing one

ACTION JACKSON

Jackson was a threat to opponents in all phases of the game in 2009: as a running back, receiver kick and punt returner.

Jackson led the NFL in combined net yards with 2,516 in 2009. His total ranks as the fourthmost combined yards in a singleseason in NFL history. The Division III product is one of six players in



NFL history to produce 2,500 or more yards in one year. COMBINED NET YARDS GAINED, SINGLE SEASON

NI	ш	CT	`	RY
			•	<u> </u>

<u>RK.</u>	PLAYER, TM, YEAR	TOTAL	RUSH	REC.	PR	KR
1.	Derrick Mason, TEN, 2000	2,690	1	895	662	1,132
2.	Michael Lewis, NO, 2002	2,647	15	200	625	1,807
3.	Lionel James, SD, 1985	2,535	516	1,027	213	779
4.	Fred Jackson, BUF, 2009	2,516	1,062	371	69	1,014
5.	Josh Cribbs, CLE, 2009	2,510	381	135	452	1,542
6.	Chris Johnson, TEN, 2009	2,509	2,006	503	0	0

JACKSON IN RETURN GAME

On the season, Jackson totaled 41 kickoff returns for 1,014 yards with a 24.7 average. Jackson's 1,014 kick return yards total ranked fifth in the AFC in 2009 - and 10th in team history for a single-season.

AFC KICKOFF RETURN LEADERS - 2009

<u>RK.</u>	PLAYER	NO	YDS	AVG
1.	Joshua Cribbs, CLE	56	1,542	27.5
2.	Stefan Logan, PIT	55	1,466	26.7
3.	Darren Sproles, SD	54	1,300	24.1
4.	Ted Ginn Jr., MIA	52	1,296	24.9
5.	Fred Jackson, BUF	41	1,014	24.7

Jackson returned five kickoffs for a career-high 178 yards in Week Nine against Houston. His return total of 178 yards marked the highest for a Bill since Leodis McKelvin's 185 yards (11/17/08 vs. CLE).

JACKSON'S JERSEY IN HALL OF FAME

Fred Jackson presented his jersey that he wore in the 2009 season finale to the Pro Football Hall of Fame in a pregame ceremony prior to Week One's game. Jackson presented his jersey to Steve Perry, President and Executive Director of the Pro Football Hall of Fame and Joe Horrigan, Vice President of Communications and Exhibits for becoming the first player in NFL history to compile 1,000 yards rushing and 1,000 kick return yards in a single season.

Jackson's number 22 will hang in the Hall of Fame in Canton, Ohio for the 2010 season.

Regular Season Week 3 | September 26, 2010 | 1:00 PM | Gillette Stadium | CBS-TV

JACKSON ON THE ROAD

Since entering the NFL with the Bills in 2007, Jackson ranks third among running backs in road games in receiving yards with 614 on 66 receptions.

NFL AWAY GAME RECEPTION YARDS LEADERS Running Backs (since 2007)

<u>RK.</u>	PLAYER, Team	REC	YARDS
1.	Brian Westbrook, PHI	87	697
2.	Reggie Bush, NO	89	628
3.	Fred Jackson, BUF	66	614
4.	Maurice Jones-Drew, JAC	70	592
5.	LaDanian Tomlinson, SD-NYJ	71	585

Jackson's 9.3 yards per reception average ranks third and his 66 catches are tied for ninth (Matt Forte, CHI) among running backs since the 2007 season.

NFL AWAY GAME RECEPTION AVG. LEADERS Running Backs (since 2007)

	rtanning Baene	,0		
<u>RK.</u>	PLAYER, Team	REC.	YDS	AVG.
1.	Adrian Peterson, MIN	48	525	10.9
2.	Darren Sproles, SD	44	443	10.1
3.	Fred Jackson, BUF	66	614	9.3
4.	Leonard Weaver, SEA-PHI	42	369	8.8
5.	Correll Buckhalter, PHI-DEN	41	355	8.7

FRED ON THE ROAD

- Since entering the NFL in 2007, Jackson has registered 1,424 scrimmage yards (810 rushing/614 receiving) in 22 away games for a yards per touch average of 5.5
- Jackson's 5.5 yards per touch average in road games since 2007 ranks seventh in the NFL

O-LINE GELLING TOGETHER

The Bills are entering the 2010 season returning four starters along the offensive line: LT Demetrius Bell, LG Andy Levitre, C Geoff Hangartner and RG Eric Wood. RT Cornell Green joined Buffalo as a free agent this offseason and brings seven years of experience including 86 games played with 46 starts.

Hangartner and Levitre each started all 16 games in 2009. Levitre was one of four rookie offensive linemen to have started each game in 2009 and became the first rookie offensive lineman in team history since Ruben Brown (1995) to start all 16 games.

Bell appeared and started eight games last year at left tackle before being placed on Injured Reserve (12/11). Wood played and started 10 games in 2009 at right guard before being placed on Injured Reserve (11/24).

BEAST MODE RETURNS FOR LYNCH

RB Marshawn Lynch led the team with 17 carries for 74 yards at Green Bay on Sunday.

Lynch has carried the ball 20 times for 77 yards on the season.

In 2009, Lynch finished second on the team with 450 rushing yards on 120 carries for a 3.8 average. Lynch added 28 receptions for 179 yards.



Lynch Lynch ranks 10th on the team's all-time rushing list with 2,678 rushing yards:

<u>RK.</u>	BILLS	RUSH YARDS
5.	Wray Carlton	3,368
6.	Willis McGahee	3,365
7.	Cookie Gilchrist	3,056
8.	Antowain Smith	2,932
9.	Jim Braxton	2,842
10.	Marshawn Lynch	2,678

BILLS LEAD NFL IN 1,000-YARD RUSHERS

RB Fred Jackson produced the 27th 1,000-yard rushing season in franchise history in 2009. The Buffalo Bills are tied with the Rams franchise to produce the most 1,000-yard rushers in the history of the NFL.

Below is a list of the teams with the most 1,000-yard rushers in NFL history:

<u>RK.</u>	TEAM	1,000-YARD SEASONS
T1 .	Buffalo Bills	27
	LA-St. Louis Rams	27
3.	Chicago Bears	25
4.	Dallas Cowboys	23
T5.	Cleveland Browns	22
	Pittsburgh Steelers	22
	Houston/Tennessee	22
	Washington Redskins	22

OFFENSIVE NOTES

- WR *Steve Johnson* matched his career-high with three catches at Green Bay for 31 yards.
- TE Jonathan Stupar posted his second career multireception game on Sunday with two catches for 14 yards.
- RB *C.J. Spiller* led Buffalo with four receptions for 23 yards

Regular Season Week 3 | September 26, 2010 | 1:00 PM | Gillette Stadium | CBS-TV

STROUD VS. THE PASS

Marcus Stroud has made the transition to defensive end in the team's 3-4 installment. In 2009, Stroud tied for second among defensive linemen in the NFL with eight passes defensed.

<u>RK.</u>	PLAYER/TEAM	POS	PD	
1.	Johnny Jolly, GB	DE	11	
T2 .	Marcus Stroud, BUF	DT	8	
	Justin Tuck, NYG	DE	8	

STROUD MAKING AN IMPACT

Stroud is entering his third season with the Bills in 2010 and will continue to make an impact on the defensive line as in his previous two years with Buffalo.

Below are Stroud's highlights from the first weeks of the 2010 season and last year:

2010

- 7 tackles, 1 TFL Week 1 vs. MIA
- 3 tackles Week 2 at GB
- 2009
- Team-high 2 TFL, posted four TT Week 1 at NE
- Led defensive line with 5 TT, had 1.0 sack and 2 QH -Week 2 vs. TB
- 5 tackles and a team-high 2 PD Week 3 vs. NO
- 4 tackles and one sack Week 4 at MIA
- 9 tackles, 1 TFL, 2 PD Week 5. vs CLE
- 2 tackles, 1 PD Week 7 at CAR
- 4 tackles, 2 QH Week 8 vs. HOU
- 4 tackles Week 13 vs. NYJ

STROUD DEFENDING THE PASS

Since the 2008 season, DE Marcus Stroud has combined for 15 passes defensed.

Stroud ranks first in the NFL among defensive linemen since 2008 in passes defensed according stats compiled on to statspass.com.

15

RK. PLAYER, Team PASSES DEFENSED

- Marcus Stroud, BUF 1.
- 2. Kevin Williams, MIN 13 12
- 3. Johnny Jolly, GB

STROUD'S NOTES

STROUD MAKES A LASTING IMPACT AGAINST THE RUN

Stroud has been part of a defense that has held opponents to 100 yards rushing or less in 56 games. In those 56 games, his team's record is 40-16 including Week 17's defensive performance of holding the Colts to 25 rushing vards.

STROUD'S TEAMS WHEN POSTING A SACK

Stroud has recorded sacks in 24 games during his career and his teams are 15-9 when he participates in a sack.

WILLIAMS IN THE MIDDLE

Fifth-year NT Kyle Williams has made the switch from defensive tackle to nose tackle this season. Since entering the NFL in 2006, Williams ranks tied for eighth with 224 total tackles among defensive lineman according to statspass.com.

Below is a look at the top defensive linemen tacklers according to statspass.com since 2006:

RK.PLAYER/TEAM TA	ACKLES	SOLO	ASST
1. Justin Smith, CIN-SF	296	198	98
2. Trent Cole, PHI	274	208	66
3. Aaron Kampman, GB-JA	C263	188	75
4. Jared Allen, KC-MIN	252	210	42
5. Will Smith, NO	234	164	70
6. Marques Douglas, SF-BAL-NY.	J 233	163	70
7. Shaun Ellis, NYJ	228	152	76
T8. Kyle Williams, BUF	224	145	79
Ty Warren, NE	224	154	70
T10.Mike Patterson, PHI	221	162	59
Kyle Vanden Bosch, TEN-DE	T 211	160	61

D-LINEMAN MAKING TACKLES

DE Marcus Stroud and NT Kyle Williams have transitioned along the defensive line for the 2010 season and have left off where they ended their 2009 campaign. Stroud and Williams rank tied for seventh among defensive linemen through Week Two with 10 total tackles according to stats compiled on NFL.com.

In 2009, DE Chris Kelsay joined Stroud and Williams as three defensive linemen to finish in the top 11 among defensive linemen in tackles in 2009 according to stats compiled on NFL.com.

<u>RK.</u>	PLAYER/TEAM	POS	TOTAL TACKLES
1.	Kyle Williams, BUF	DT	66
2.	Marques Douglas, NYJ	DE	64
3.	Kelly Gregg, BAL	NT	63
T4.	Chris Kelsay, BUF	DE	62
	Andre Carter, WAS	DE	62
	Robaire Smith, CLE	DE	62
7.	Mathias Kiwanuka, NYG	6 DE	61
8.	Justin Tuck, NYG	DE	59
Т9.	Trent Cole, PHI	DE	57
	Derrick Harvey, JAC	DE	57
T11.	Aaron Schobel, BUF	DE	56
	Marcus Stroud, BUF	DT	56
	Randy Starks, MIA	DE	56

Regular Season Week 3 | September 26, 2010 | 1:00 PM | Gillette Stadium | CBS-TV

KELSAY ON THE MOVE TO OLB

Chris Kelsay finished Sunday's game at Green Bay with a team-best eight tackles (seven solo) with a QB hit. Kelsay spent the previous seven seasons at defensive end, before making the transition to outside linebacker this off-season.



Below are Kelsay's 2010 and 2009 highlights:

<u>2010</u>

- 7 tackles (3 solo) Week 1 vs. MIA
- Team-high 8 tackles (7 solo), QB hit Week 2 at GB 2009
- 1 tackle, tied for team-high 2 QB hurries Week 1 at NE
- 1 QB hurry Week 2 vs. TB
- 1.0 sack, team-high 6 tackles, tied for team-best 8 TT -Week 3 vs. NO
- 1.0 sack, two tackles Week 4 at MIA
- 4 total tackles Week 5 vs. CLE
- Tied for team-best 12 total tackles Week 6 at NYJ
- 4 tackles, 1.0 sack, 1 TFL, 1 QH Week 7 at CAR
- 7 tackles, 1 QH Week 8 vs. HOU
- 3 tackles, 1.0 sack, 1 TFL, 1 FF Week 14 at KC
- 6 tackles Week 15 vs. NE

HARD HITTIN' WHITNER

Sixth-year strong safety Donte Whitner totaled two tackles Sunday. In 2009, Whitner posted 57 tackles.

Since the 2006 season, Whitner ranks tied for eighth in the NFL with 313 total tackles among defensive backs. He has recorded 228 solo stops in his career.

Below is a look at the top defensive back tacklers according to statspass.com since 2006:

RK.PLAYER/TEAM TA	CKLES	SOLO	ASST
1. Gibril Wilson, NYG-OAK-MIA	410	315	95
2. Antoine Bethea, IND	368	268	100
3. Erik Coleman, NYJ-ATL	353	251	102
4. Charles Tillman, CHI	340	293	47
T5. Chris Hope, TEN	339	265	74
Michael Lewis, PHI-SF	339	266	73
7. Brian Dawkins, PHI-DEN	337	272	65
T8. Donte Whitner, BUF	324	232	92
Yeremiah Bell,	324	252	72
T10.Sean Jones, CLE-PHI-TE	3321	230	91
Lawyer Milloy, ATL-SEA	321	258	63

POZ IN THE MIDDLE

Fourth-year LB Paul Posluszny recorded eight tackles (six solo) along with one sack and two QB hits against Miami before leaving the game with a knee injury in Week One.

In 2009, Posluszny led Buffalo's defense, notching 115 total tackles (87 solo) per gamebook statistics in 12 games played, with 12 starts.



With his 115 tackles, 2009 marked

the second consecutive year he broke the century mark in tackles. Posluszny missed four games (Games 2-5) due to an injury he suffered in Week One.

Posluszny hauled in three interceptions in '09, tying him for third among NFL linebackers:

NFL LB INTERCEPTION LEADERS - 2009

RK.	PLAYER/TEAM	INT
1.	Brian Cushing, HOU	4
T2 .	Paul Posluszny, BUF	3
	Seven other linebackers	

POZ POSTS FIRST CAREER INT STREAK

Posluszny posted his first career interception streak in Weeks 13-14 in 2009. He became the first linebacker in team history with an INT streak since Bryce Paup, who accomplished the feat in games 12-13 in 1995.

NOTES FROM THE DEFENSE

- OLB Chris Kelsay led the Bills' defense with eight tackles (seven solo) on Sunday along with a QB hit
- LB *Andra Davis* and CB *Leodis McKelvin* each posted a forced fumble at Green Bay... Davis' was the fifth of his career and first since 12/23/07 while with Cleveland, as McKelvin's was the second of his career
- LBs Akin Ayodele and Reggie Torbor both made their Bills' debut at Green Bay, each recording one tackle



Regular Season Week 3 | September 26, 2010 | 1:00 PM | Gillette Stadium | CBS-TV

BALL-HAWKING BYRD

Second-year FS Jairus Byrd started 11 of 14 games for Buffalo in his 2009 rookie campaign before being placed on Injured Reserve (12/23).

In Week 14 at Kansas City, Byrd hauled in his ninth interception of the season. He set the rookie/first-year player team record with nine picks.

At Tennessee in Week 10, Byrd recorded an interception. He became the first Bill to post an INT in five consecutive games.

Against Houston in Week Eight, Byrd recorded two interceptions, his third multi-interception game in a row and increased his season total to seven picks.

At Carolina in Week Seven, Byrd led all defenders with a two interception performance.

In Week Five vs. Cleveland, Byrd recorded his first career interception and led the Bills' secondary with seven total tackles.

Byrd's nine interceptions in 2009 tied for the leaguelead:

NFL INTERCEPTION LEADERS - 2009 <u>RK. PLAYER, Team</u> POS. INT'S T1. Jairus Byrd, BUF FS 9

Sanas Dyra, Dor	10	5
Asante Samuel, PHI	CB	9
Darren Sharper, NO	FS	9
Charles Woodson, GB	CB	9

Byrd led all rookies with 20 passes defensed which ranked tied for eighth in the AFC (T-15th in the NFL):

AFC PASS DEFENSE LEADERS - 2009			
<u>RK.</u>	PLAYER, Team	POS.	PD
1.	Darrelle Revis, NYJ	CB	37
2.	Leon Hall, CIN	CB	30
3.	Brandon Flowers, KC	CB	28
4.	Jonathan Joseph, CIN	CB	26
5.	Leigh Bodden, NE	CB	23
6.	Andre' Goodman, DEN	CB	22
7.	Chris Johnson, OAK	CB	21
T8 .	Jairus Byrd, BUF	FS	20
	Brandon Carr, KC	CB	20
	Domonique Foxworth, BAL	CB	20

BET YOU DIDN'T KNOW

Buffalo was the only NFL team in 2009 to have recorded three interceptions in the fourth quarter of a game. The Bills reached the mark two times in 2009: in Week 12 vs. MIA and Week 14 at KC.



BYRD SELECTED TO 2010 PRO BOWL

Byrd's 2009 rookie season led to his selection to represent the Conference in the 2010 Pro Bowl as a reserve at free safety.

The team's first of two secondround (46th overall) draft choices out



of Oregon in the 2009 draft became the Bills' first rookie defensive back and third overall rookie since 1970 to earn Pro Bowl honors (Joe Cribbs, 1980; Greg Bell, 1984).

Byrd also became the first rookie safety selected to the Pro Bowl since Chicago's Mark Carrier in 1990.

BYRD NOTES

- Byrd's nine interceptions in 2009 tied him for the NFL lead and tied as the third-most in Bills history
- Set a team record for rookies/first-year players in team history with nine INTs

MOST INTS, SEASON, ROOKIE/FIRST-YEAR PLAYER RK. PLAYER, YEAR INTS

<u> </u>	PLAYER, YEAR	
1.	Jairus Byrd, 2009	9
2.	Archie Matsos, 1960 (1st year)	8
ТЗ.	Carl Charon, 1962	7
	George 'Butch'Byrd, 1964	7

- Is the second player in his first season in the NFL to intercept a pass in five consecutive games (Week 5 -Week 10) since 1970 (Eric Harris, 1980).
- Byrd was tabbed the NFL's Defensive Rookie of the Month in October. Byrd led the NFL with five interceptions in the month of October and became the first NFL rookie to post five INTs in a calendar month since Mark Carrier (1990).
- Byrd is the fourth player in team history with three multi-INT games in one season, joining Archie Matsos (4, '60), Billy Atkins (4, '61) and Tom Janik (3, '66).
- Became the sixth rookie since 1960 to have at least three multi-INT games.
- Byrd is the first player since Dave Baker (1960) to have three consecutive multi-INT games.
- Byrd is the first rookie with two-plus INTs in back-toback games since Everson Walls (Dallas) in 1981.
- Byrd became the fifth player in team history with consecutive multi-INT games.
- Five game interception streak (Week 5 Week 10) set a franchise record.
- Byrd registered 45 total tackles in 2009 which ranked him 11th among rookie DBs (T21st among all defensive rookies) according to stats compiled on NFL.com.

Regular Season Week 3 | September 26, 2010 | 1:00 PM | Gillette Stadium | CBS-TV

LINDELL AMONG MOST CONSISTENT

Kicker Rian Lindell opened the season with a 51-yard field goal against the Miami Dolphins. Lindell missed on a 63-yard try as time expired in the first half. He finished the 2009 season 28-of-33 on field goal attempts with 108 points. It was his



sixth 100-point season of his career. He kicked a careerlong 56-yard field goal against the Dolphins in Week 12. He hit the game-winning field goal with 2:44 left in OT to beat the Jets in Week Six.

Lindell has 176 field goals made with the Bills, which ranks second in team history.

LINDELL BEST IN NFL INSIDE 40 YARDS SINCE 2006

Since 2006, Lindell's field goal percentage inside 40 yards is tops in the League among active kickers. He is one of two active kickers with just one miss inside 40 yards since 2006.

Below is a list of the best percentages on all field goals inside the 40 since the 2006 season (minimum 50 FGM).

<u>RK.</u>	PLAYER, TEAM	FG'S	%
1.	Rian Lindell, BUF	71-72	98.6%
2.	Matt Bryant, ATL	70-71	98.6%
3.	Nate Kaeding, SD	80-82	97.6%
4.	Robbie Gould, CHI	75-78	96.2%
5.	Joe Nedney, SF	65-69	94.2%

LINDELL WITH THE BILLS

In his seven-year career with the Bills, Lindell has set the following records.

- Career Field Goal % 83.02 (176-212)
- Most consecutive PATs 212
- Single season Field Goal % 92.00 (23-25) in 2006
- Most Consecutive Field Goals 18 (10/21/07 12/9/07)

AMONG BEST FG % ON KICKS BEYOND 50 YARDS SINCE 2005

Lindell has hit 10-of-16 field goals of 50 yards or more since 2005, including a 51 yarder in Week One for 62.5%, which ranks tied for fifth among active NFL kickers. Lindell also missed 63 yarder in the opener at the end of the first half.

Below is a list of the top active NFL kickers on attempts of at least 50 yards since 2005 (min. nine FGM).

<u>RK.</u>	PLAYER, TEAM	FGS	PERCENTAGE
1.	Josh Brown, StL.	23-33	69.7%
T2.	Rob Bironas, Ten.	13-19	68.4%
T2.	Ryan Longwell, Min.	13-19	68.4%
4.	Jason Hanson, Det.	17-26	65.4%
Τ 5 .	Rian Lindell, BUF	10-16	62.5%
T5.	Kris Brown, Hou.	10-16	62.5%

LINDELL SITS IN SECOND PLACE

BILLS SCORING LIST - LINDELL RANKS SECOND

Lindell moved into second place on the Bills all-time scoring list on October 25, 2009. He now has 740 points. He passed Scott Norwood and now trails only Steve Christie (1,011) on the Bills All-Time list.

Below is a look at the franchise's scoring leaders:

<u>RK</u>	. PLAYER	POINTS
1.	Steve Christie K 1992-2000	1,011
2.	Rian Lindell K 2003 -	740
0	Oneth Namura al 14 4005 04	070

3. Scott Norwood K 1985-91 670

LINDELL SURPASSES 1000 POINTS

Lindell now has 1,010 career points, which ranks 43rd on the NFL all-time scoring list.

LINDELL SETS BILLS PAT RECORD

Lindell holds the longest PATs made streak in Bills history.

RK.	PLAYER	PATs (Years)
1.	Rian Lindell	212 (2003-2009)
2.	Steve Christie	172 (1995-2000)

LINDELL'S PAT STREAK LONGEST IN NFL HISTORY

Since the start of his NFL career, Lindell has made all 308 PATs. It's the longest streak to start an NFL career.

The streak is the fourth longest in NFL history and is only one of three active streaks of 200+ (J. Feely, Ari. -231). Below is a look at the longest PAT streaks in NFL history.

<u>RK.</u>	PLAYER, TEAM	PATs (Years)
1.	Matt Stover	422 (1996-2009)
T2.	Jeff Wilkins	371 (1999-2007)
	Jason Elam	371 (1993-2002)
4.	Rian Lindell	308 (2001-current)

MOORMAN AND LINDELL - SEASONED VETS

Moorman is beginning his 10th year with the Buffalo Bills and is the longest-tenured members of the Bills.

Among active punters, Moorman and Brad Maynard (Chicago) hold the second-longest tenure with with their current team. Kicker Rian Lindell just wrapped up his seventh season with the Buffalo Bills and 10th in the NFL.

Lindell joined the Bills after signing an offer sheet with the franchise as a restricted free agent in March of 2002 and officially became a Bill a week later when Seattle opted not to match it.

Among active kickers, Lindell is tied as the seventhlongest tenured kicker with his current ball club.

Regular Season Week 3 | September 26, 2010 | 1:00 PM | Gillette Stadium | CBS-TV

MOORMAN BACK TO FORM IN 2010

Bills punter Brian Moorman was named to the NFL's All-Decade Team for the 2000's at the end of last season and he is picking up in 2010 right where he left off.



Moorman registered five punts for 232 yards with a long of 51 yards and one inside the 20 on Sunday. He has at least one punt inside the 20 in 13

straight games, his career-long and club record streak is 25 consecutive games (from game 12, 2006 to game 4, 2008). On the season, Moorman has 12 punts for 530 yards, a 44.2-yard average, a long of 53 yards and two inside the 20.

MOORMAN HAS CAREER SEASON IN '09

MOORMAN TOPS HIS CLUB-RECORD PUNTING AVERAGE

Moorman recorded a 46.58 punting average last year to record the best single season in club history, topping his old mark set in 2005 (45.66). He owns the Bills top three and seven of the top 10 single-season averages in club history.

BILLS HIGHEST PUNTING AVG., SEASON (min. 40 punts) 46.58 Brian Moorman '09 (90-4.192) 45.66 Brian Moorman '05 (71-3,242) 44.56 Brian Moorman '03 (85-3,788) 44.50 Paul Maguire '69 (78-3,471) 44.38 Billy Atkins '61 (84-3,783) 44.09 Brian Moorman '08 (58-2,557) 43.61 Brian Moorman '06 (92-4,012) 43.18 Brian Moorman '04 (77-3,325) 43.12 Paul Maguire '67 (77-3,320) 43.09 Brian Moorman '02 (66-2,844)

Moorman punted 90 times last season for 4,192 yards with 25 inside the 20. He also set the Bills record for net punting average with a 40.2-yard net average. Previous record was 39.4 set last year by Moorman. He become only the ninth player in league history to net over 40 yards per kick in a single season.

Moorman threw his second career touchdown pass on a fake field goal against the Saints in week three. He hit DE Ryan Denney for a 25-yard touchdown, his second TD hookup with Denney. The pair connected on opening weekend in 2008 for a 19-yard touchdown (W, 34-10 vs. Sea.).

MOORMAN'S TOP RANKINGS IN THE AFC (2009)

- Gross Punting Avg. 2nd in AFC, 46.6 (min. 30 punts)
- Net Punting Avg. 5th in AFC, 40.2 (min. 30 punts)
- Inside the 20 T5th in AFC, 25

MOORMAN IN BILLS RECORD BOOK

MOORMAN IN THE BOOKS

Moorman ranks as the Buffalo Bills' most prolific punter in franchise history as well as one of the most productive active punters in the NFL.

Following his ninth season with the Bills, Moorman has set the following records:

- Highest punting average (career) 43.62
- Longest punt 84 yards (12/22/02 at GB)
- Highest punting average (season) 46.58 in 2009
- Highest punting average (game) 57.83 (10/8/06)
- Punts inside 20 (career) 206
- Punts inside 20 (season) 33 in 2006 (shared w/ J. Kidd (85)
- Punts inside 20 (game) 5 (last 9/28/08); tied for lead

MOORMAN AMONG NFL'S BEST

MOORMAN INSIDE THE 20 NFL RANKINGS SINCE 2006

Moorman is among the best in the league at pinning teams inside their 20-yard line. Since 2006, Moorman has 112 punts inside the 20, which is tied for fourth in the NFL over that time span.

<u>RK.</u>	PLAYER	In 20
1.	Dustin Colquitt, KC	123
2.	Brad Maynard, Chi	122
3.	Sam Koch, Bal	116
T4.	Mike Scifres, SD	113
T4 .	Brian Moorman, BUF	113
6.	Chris Kluwe, Min	111
T7.	Andy Lee, SF	110
T7.	Shane Lechler, Oak	110

MOORMAN NET PUNTING AVERAGE SINCE 2005

Moorman's net punting average since the 2005 season is 39.0, which ranks third in the NFL over that time span. Below is a look at the punters with the best net punting average since 2005 (min. 200 punts).

i ing u	Volugo on 00 2000 (mm. 2	
RK.	PLAYER	NET AVG
1.	Shane Lechler, OAK	40.3
2.	Donnie Jones, StL	39.5
3.	Brian Moorman, BUF	39.0

BILLS SPECIALISTS ARE SPECIAL

Kicker Rian Lindell and punter Brian Moorman are among the league's most durable at their respective positions.

Lindell has played in 158 consecutive games, which is the second longest streak among active kickers. Moorman has played in 146 consecutive games, which ranks first in the NFL among punters.

99

<u>RK.</u>	KICKERS, TEAM	GAMES
1.	R. Longwell, MIN	210
2.	R. Lindell, BUF	158
3.	S. Janikowski, OAK	130
4.	J. Reed, PIT	120
<u>RK.</u>	PUNTERS, TEAM	GAMES
1.	B. Moorman, BUF	146
2.	S. Lechler, OAK	128
3.	N. Harris, DET	117

M. Scifres, SD

4.

23

Regular Season Week 3 | September 26, 2010 | 1:00 PM | Gillette Stadium | CBS-TV

ELECTRIC McGEE

Terrence McGee is one of the most electrifying players in the NFL. As a cornerback, he has started 84 games throughout his career. McGee tallied four tackles, one tackle for a loss and a pass break-up in Week One against the Dolphins. He was credited with one tackle in Week Two at Green Bay.

MCGEE PUTS UP SOLID NUMBERS IN 2009

He finished the year with 49 total tackles, seven passes defensed and an interception. He tallied five tackles and two key pass break ups against the Patriots in Week 15.

McGee has led the team in interceptions three times, in 2008 (3) and 2007 (4) and tied for the team-lead in 2005 (4). He recorded at least 80 tackles in four straight seasons (2004-07).

MCGEE IN THE RECORD BOOKS

As a kick returner, he ranks as the best in Buffalo Bills franchise history and among the best in the NFL. McGee holds Bills records in the following categories:

- Most career kick return yards 5,450
- Most career kick returns 207
- Most career kickoff return touchdowns 5
- Most kickoff return touchdowns in a season 3 (2004)
- Most kickoff yards in a season 1,391 (2005)
- Longest kickoff return 104 yards (@ Mia, 12/5/04)
- Longest non-scoring KOR 88 yards (@ Ind, 11/12/06)

McGee has seven career return touchdowns, which ranks tied for the most in franchise history.

MOST RETURN TDs - Bills Record Book

7 Terrence McGee, CB (5 KOR, 1 INT, 1 FR) Nate Clements, CB (5 INT, 2 PR)

McGee is one of 13 players to post five kickoff return touchdowns in the history of the NFL.

NFL PLAYERS WITH 5-PLUS KICKOFF RETURN TDs

- 8 Joshua Cribbs
- 6 Mel Gray, Dante Hall, Ollie Matson, Gale Sayers, Travis Williams
- 5 Michael Bates, Timmy Brown, *Terrence McGee*, Justin Miller, Bobby Mitchell, Allen Rossum, Abe Woodson

SPILLER GETS IN ON THE RETURN

Rookie RB C.J. Spiller has been the primary kickoff return man so far in 2010. In Week Two, Spiller had six kickoff returns for 174 yards, which is the fourth most by a Bills' rookie or first-year player. He had a long return of 41 yards, but also had 36-yard and 31-yard efforts in the game. He has seven returns for 185 yards on the year.

BILLS RECORD BOOK MOST KOR YDS, ROOKIE OR FIRST-YEAR PLAYER, GAME

185 Leodis McKelvin, 11/17/08 vs. Cle. 179 Leodis McKelvin, 11/2/08 vs. N.Y.J.

- 176 Roscoe Parrish, 11/20/05 at S.D.
- 170 Roscoe Parisin, 11/20/05 at 5.

174 C.J. Spiller, 9/19/10 at G.B.

157 Max Anderson, 9/22/68 at Cin.

IMMEDIATE THREAT - ROSCOE PARRISH

WR/PR Roscoe Parrish has been one of the most prolific punt returners in NFL history throughout his career, which has led him to become sixth on the NFL's all-time punt return average list with a career average of 12.09.

RANK	PLAYER	YEARS PLAYED	AVG
1.	George McAfee	1940-50	12.78
2.	Jack Christiansen	1951-58	12.75
3.	Claude Gibson	1961-65	12.55
4.	Bill Dudley	1942,45-51, 53	12.22
5.	Rick Upchurch	1975-83	12.13
6.	Roscoe Parrish	2005-present	12.09

PARRISH IN 2010

Parrish opened the 2010 season with two catches for 35 yards, including the team's lone touchdown. He also managed 30 yards on three punt returns in Week One vs. Miami. Parrish added two grabs for 34 yards at Green Bay in Week Two. He has four receptions on the year for 69 yards.

PARRISH IN THE RECORD BOOKS

The speed demon ranks first on the Bills all-time punt return yards list with 1,475.

RANK	PLAYER	YEARS	PR. YDS
1.	Roscoe Parrish	2005-present	1,475
2.	Jeff Burris	1994-97	1,045
3.	Keith Moody	1976-79	920

Parrish ranks as the most accomplished punt returner in team history and ranks first in franchise history in the following categories:

- Career punt return average 12.09
- Most punt return yards career 1,475
- Most punt return yards season 440 (2007)
- Punt return average season 16.30 (2007)
- Most punt return yards game 120 (vs. Sea, 9/7/08)

PARRISH IN THE NFL

Parrish led the NFL in punt return average in consecutive seasons (2007-2008) - a feat which has never been accomplished before in league history.

Since 2007, Parrish is tops the league in punt return average with a 12.3 yard average. He currently leads the AFC and ranks tied for third in the NFL in 2010 with a 10yard average.

NFL PUNT RETURN LEADERS (since 2007) min. 40 PR

PLAYER, leam	AVG
Roscoe Parrish, Buf (76-925)	12.2
Clifton Smith, Mia (48-565)	11.8
Quan Cosby, Cin (42-480)	11.4
	Roscoe Parrish, Buf (76-925) Clifton Smith, Mia (48-565)

Regular Season Week 3 | September 26, 2010 | 1:00 PM | Gillette Stadium | CBS-TV

WELCOME TO BUFFALO - FREE AGENT SIGNINGS

LB Andra Davis: Started 13-of-16 games in 2009 with Denver, tallying 90 tackles (67 solo), 3.5 sacks and three passes defensed... Has played in all 16 games six out of his eight NFL seasons, making 83 starts in 105 games... Entered the NFL as a fifth-round (141st overall) draft choice of Cleveland in 2002 before signing with the Broncos in 2009.

DE Dwan Edwards: Edwards appeared in 16 games, making nine starts during the 2009 season with Baltimore where he set a career-high in tackles with 47 (35 solo)... Edwards has played in 56 career games with 23 starts, totaling 119 tackles (89 solo) and 2.0 sacks... Was a second-round (51st overall) draft selection of the Ravens in 2004.

RT Cornell Green: Spent the last three seasons (2007-09) with Oakland where he started all 38 games he played... He spent two years with the New York Jets (2000-01), before stints with Tampa Bay (2002-03; 2006), Denver (2004-05)... Entered the NFL as an undrafted free agent with Atlanta in 1999 and has played in 89 games with 46 starts.

LB Reggie Torbor: Joins Buffalo after playing in Miami (2008-2009)... Entering his seventh-year in the NFL, Torbor has started 21-of-94 games and recorded 199 tackles (145 solo) and 6.5 sacks. The Auburn product entered the NFL as a fourth-round (97th overall) draft selection of the New York Giants in 2004.

TE David Martin: An eight-year NFL veteran, joined the Bills as a free agent on September 5th... spent the 2007-08 seasons with the Miami Dolphins after a six-year stint with Green Bay (2001-06)... the 6-4, 265-pound Tennessee product has recorded 152 catches for 1,519 yards and 14 touchdowns in 101 games with 43 starts... originally a sixth-round (189th overall) Packers draft choice in 2001.

G Kraig Urbik (pronounced ER-bick): Spent the 2009 season with the Steelers and was inactive for each game. The 6-5, 323-pound Wisconsin product entered the NFL as a third-round (79th overall) draft choice of Pittsburgh in 2009. At Wisconsin, Urbik started 50 games, earning All-Big Ten Conference honors in 2007 and 2008.

LB Akin Ayodele (pronounced AY-kin AY-dell): An nine-year NFL veteran, started 15-of-16 games played with Miami in 2009, finishing third on the team with 70 tackles (60 solo)... in his eight-year career with stints with Jacksonville (2002-05), Dallas (2006-07) and Miami (2008-09), Ayodele has started 104-of-128 games played and posted 630 tackles (493 solo) with 9.5 sacks, nine fumble recoveries and 10 forced fumbles (NFL.com statistics).

DRAFT PICK NOTES

RB C.J. Spiller: (1st round-9th overall)-Led the Atlantic Coast Conference with 7,588 career all-purpose yards, finishing second in NCAA Division I history. Became the first player in ACC history with at least 1,000 yards rushing (1,212) and 500 receiving (503) in the same season in 2009. Spiller and Saints RB Reggie Bush are the only two players in college football history with 3,000 yards rushing (3,547), 1,500 kickoff return yards (2,052), 1,000 receiving yards (1,420) and 500 punt return yards (569).

NT Torell Troup: (2nd round-41st overall)-Two-time All Conference USA selection as a nose tackle, starting 39-of-50 games at Central Florida. Totaled 108 tackles (63 solo) in his Knights career.

DE Alex Carrington: (3rd round-72nd overall)-Started 42-of-44 games at Arkansas State where he totaled 146 tackles (95 solo) and 21.5 sacks. Tied for the Sun Belt Conference lead with 9.0 sacks in 2009, en route to All-SBC first-team accolades and being named male athlete of the year.

T Ed Wang: (5th round-140th overall)-The first Chinese-American player drafted into the NFL, started 36-of-47 games at Virginia Tech. Earned All-Atlantic Coast Conference second-team honors in 2009.

DRAFT PICK NOTES (Cont'd)

LB Arthur Moats: (6th round-178th overall)-Tallied 29.0 career sacks at James Madison. Received the Buck Buchanan Award as the top defensive player in the Football Championship Subdivision in 2009.

UNDRAFTED FREE AGENT BITS

LB Antonio Coleman: Totaled 24.5 career sacks ranking third in school history at Auburn and started 24 of his last 25 games played. Earned AP First-Team All-Southeastern Conference honors in 2008 and 2009.

OL Cordaro Howard: Two-time All-Atlantic Coast Conference selection at Georgia Tech, started 33-of-37 games. Played under Head Coach Chan Gailey at Georgia Tech from 2005-07.

WR Donald Jones: A first-team All-Missouri Valley Conference selection in 2009, set a Youngstown State record for a single-season with 77 catches for a team-best 790 yards and six touch-downs. Totaled 108 catches for 1,300 yards with 13 scores in his two years at Youngstown State after transferring from Lackawa-nna (PA) Community College.

WR David Nelson: Started 14-of-44 games at Florida and recorded 46 catches for 630 yards with seven touchdowns. Finished third on the team in receptions (25) and fourth in receiving yards (291) in 2009.

Regular Season Week 3 | September 26, 2010 | 1:00 PM | Gillette Stadium | CBS-TV

ROSTER FACTS

Oldest Bills Player: P Brian Moorman, 34, Born 2/5/1976

Youngest Bills Player: NT Torell Troup, 22, Born 6/23/1988

Heaviest Bills Player: G Kraig Urbik, 323 lbs

Lightest Bills Player: P Brian Moorman, 172 lbs

Tallest Bills Player: T Cornell Green and DE MarcusStroud, 6-6

Shortest Bills Player: CB Reggie Corner, CB Terrence McGee, WR Roscoe Parrish, 5-9

Coaches who played in the NFL: 1, Adrian White

Most Seasons with the Bills: P Brian Moorman, 10 seasons

Most NFL seasons: K Rian Lindell, 11 seasons

Closest to Home: WR Lee Evans (Bedford, OH) and SS Donte Whitner (Cleveland, OH) - 184 miles

Furthest from Home: QB Trent Edwards and LG Andy Levitre - Los Gatos, CA - 2,685 miles

State producing the most Bills: Florida, 6: Andra Davis, Drayton Florence, Cornell Green, Corey McIntyre, Roscoe Parrish, Garrison Sanborn

College with the most Bills: 3- Auburn: LB Antonio Coleman, DE Spencer Johnson and LB Reggie Torbor; Oregon State: DE Dwan Edwards, LB Keith Ellison and LG Andy Levitre; Penn State: DE Aaron Maybin, LB Paul Posluszny, SS Bryan Scott

Bills from NCAA Division II or III colleges: 3- P Brian Moorman (Pittsburgh State, II), RB Fred Jackson (Coe College, II), CB Drayton Florence (Tuskegee)

Former Bills 1st round picks: 8- SS Donte Whitner, RB Marshawn Lynch, CB Leodis McKelvin, LB Aaron Maybin, RG Eric Wood, WR Lee Evans, DE John McCargo, RB C.J. Spiller

Pro Bowlers: 5- FS Jairus Byrd, RB Marshawn Lynch, CB Terrence McGee, P Brian Moorman, DT Marcus Stroud

Bills with playoff experience: TE David Martin, DT Spencer Johnson, S Bryan Scott, DT Marcus Stroud, CB Drayton Florence, DE Dwan Edwards, LB Reggie Torbor, LB Akin Ayodele

BET YOU DIDN'T KNOW...

• S *Jairus Byrd*, WR *Lee Evans* and NT *Kyle Williams* participated in a home run derby before the Toronto Blue Jays' game against the San Francisco Giants on June 18th. The trio managed to knock 8 out of the park.

• **Byrd** presented the Call to Courage award to a WNY high school football player at the 9th Annual Athletes In Action Call to Courage Award Breakfast on April 17th.

• NT *Torell Troup* closely followed this year's World Cup soccer action in June. Troup's favorite player is France's Thierry Henry.

• LB *Antonio Coleman* hosted the 'Second Chance Camp' at the Strickland Youth Center for juveniles at the Mobile County Juvenile System.

• QB *Trent Edwards* tied for 40th at the American Century Golf Championship in Lake Tahoe, NV.

• WR *Lee Evans* hosted a flag football tournament in Cleveland, OH on July 24th. His team, the Love Ohio All-Stars, faced off against MMA fighter Gerald Harris and his team, the Support Ohio All-Stars.

• *Evans* threw out the first pitch at the Cleveland Indians' July 25th game against the Tampa Bay Rays.

• CB *Drayton Florence* was named the Chick-fil-A Hero of the Month in his hometown by the Paddock Mall Chick-fil-A. The award recognizes people in the community who do extraordinary or heroic acts in the Ocala area.

• *Florence* partnered with Best Buy to give away 450 bags of school supplies to local youth to help kids get back into the school spirit on September 7th. Teammates LB *LB Andra Davis* and DEs *Spencer Johnson* and *Marcus Stroud* joined Florence for a meet and greet.

• OT **Cornell Green** teamed up with Saints DL Anthony Hargrove and traveled to Swaziland, Africa to help raise awareness for the HIV epidemic currently ravaging the country.

• WR **Steve Johnson** likes to freestyle rap in his spare time. His song about teammate Jairus Byrd, "Byrd Flyin' High," can be seen on YouTube.

• LBs *Chris Kelsay* and *Paul Posluszny* visited kids in the Childrens' Hospital and Medical Center in Kelsay's native Nebraska on July 6th.

• CB *Terrence McGee* donated \$25,000 to his alma mater's athletic program to help upgrade the athletic facilities. The money helped buy new furniture for Northwestern State's football offices and meeting rooms.

• CB *Leodis McKelvin* held a football camp for the clients of Kids Escaping Drugs Renaissance Campus and local athletes at the West Seneca school district in June.

• LB *Kawika Mitchell* teamed up with NY Giants DE Mathias Kiwanuka in a charity effort to help villages in Kiwanuka's native Uganda and blogged throughout his weeklong visit on buffalobills. com

• LB *Arthur Moats* hosted a free football camp in his hometown of Portsmouth, VA in July. Youths 8-15 years old participated in 7-on-7 games and technique drills and were treated to lunch.

• RB *C.J. Spiller* was the grand marshal at Nascar's Daytona Nationwide race on July 2nd.

• DE *Marcus Stroud* hosted a back to school event in conjunction with the P.A.L. of Buffalo and donated school supplies and book bags. Teammates LB *Chris Ellis*, CB *Drayton Florence*, DE *Spencer Johnson*, LBs *Aaron Maybin* and *Kawika Mitchell* participated in the event.

• S *George Wilson* appears in singer Mary J. Blige's music video for the song "We Got Hood Love". Wilson play's Mary J's love interest in the video.

• *Wilson* also spearheaded the efforts of the 'That's Life' program; a six-week series of different seminars aimed at mentoring 13 young men from the Northwest Buffalo Community Center.

BUFFALO BILLS ROSTERS



Alphabetical Numerical How the Bills Were Built Depth Chart Transactions By Experience By Position

www.buffalobills.com/media

	BUFFALO BILLS 2010 ALPHABETICAL ROSTER								
NO	NAME	POS	HT	WT	DOB	EXP	COLLEGE	HOMETOWN	HOW ACQ.
50	Ayodele, Akin	LB	6-2	255	9/17/1979	9	Purdue	Irving, TX	FA-10
77	Bell, Demetrius	Т	6-5	307	5/3/1984	2	Northwestern State	Summerfield, LA	D7a-08
4	Brohm, Brian	QB	6-3	223	9/23/1985	3	Louisville	Louisville, KY	FA-09
31	Byrd, Jairus	FS	5-10	200	10/7/1986	2	Oregon	Clayton, MO	D2a-09
92	Carrington, Alex	DE	6-5	284	6/19/1987	R	Arkansas State	Tupelo, MS	D3-10
59	Coleman, Antonio	LB	6-1	248	9/1/1986	R	Auburn	Mobile, AL	UFA-10
27	Corner, Reggie	CB	5-9	175	11/17/1983	3	Akron	Canton, OH	D4a-08
54	Davis, Andra	LB	6-1	251	12/23/1978	9	Florida	Live Oak, FL	FA-10
98	Edwards, Dwan	DE	6-3	290	5/16/1981	6	Oregon State	Columbus, MT	FA-10
5	Edwards, Trent	QB	6-4	231	10/30/1983	4	Stanford	Los Gatos, CA	D3-07
93	Ellis, Chris	LB	6-4	261	2/11/1985	3	Virginia Tech	Hampton, VA	D3-08
56	Ellison, Keith	LB	6-0	229	2/6/1984	5	Oregon State	Redondo Beach, CA	D6-06
83	Evans, Lee	WR	5-10	197	3/11/1981	7	Wisconsin	Bedford, OH	D1a-04
14	Fitzpatrick, Ryan	QB	6-2	225	11/24/1982	6	Harvard	Gilbert, AZ	FA-09
29	Florence, Drayton	CB	6-0	195	12/19/1980	8	Tuskegee	Ocala, FL	FA-09
74	Green, Cornell	Т	6-6	315	8/25/1976	9	Central Florida	St. Petersburg, FL	FA-10
63	Hangartner, Geoff	С	6-5	301	4/22/1982	6	Texas A&M	New Braunfels, TX	FA-09
47	Harris, Cary	FS	5-11	187	3/22/1987	2	USC	Pacoima, CA	D6-09
68	Howard, Cordaro	G	6-4	314	7/2/1987	R	Georgia Tech	Phoenix City, AL	UFA-10
22	Jackson, Fred	RB	6-1	215	2/20/1981	4	Coe College	Fort Worth, TX	FA-06
91	Johnson, Spencer	DE	6-3	286	12/12/1981	7	Auburn	Silas, AL	FA-08
13	Johnson, Steve	WR	6-2	202	7/22/1986	3	Kentucky	San Francisco, CA	D7b-08
19	Jones, Donald	WR	6-0	214	12/17/1987	R	Youngstown State	Plainfield, NJ	UFA-10
90	Kelsay, Chris	LB	6-4	261	10/31/1979	8	Nebraska	Auburn, NE	D2-03
67	Levitre, Andy	LG	6-2	305	5/15/1986	2	Oregon State	Los Gatos, CA	D2b-09
9	Lindell, Rian	K	6-3	233	1/20/1977	11	Washington St.	Vancouver, WA	FA-03
23	Lynch, Marshawn	RB	5-11	215	4/22/1986	4	California	Oakland, CA	D1-07
80	Martin, David	TE	6-4	265	3/13/1979	9	Tennessee	Norfolk, VA	FA-10
58	Maybin, Aaron	LB	6-4	250	4/6/1988	2	Penn State	Ellicott City, MD	D1a-09
97	McCargo, John	DE	6-2	307	8/19/1983	5	North Carolina State	Drakes Branch, VA	D1b-06
24	McGee, Terrence	CB	5-9	198	10/14/1980	8	Northwestern State	Athens, TX	D4a-03
	McIntyre, Corey	FB	6-0	258	1/25/1979	6	West Virginia	Indiantown, FL	FA-08
28	McKelvin, Leodis	CB	5-10	184	9/1/1985	3	Troy	Waycross, GA	D1-08
69	Meredith, Jamon	Т	6-5	304	5/11/1986	2	South Carolina	Simpsonville, SC	FA-09
	Moats, Arthur	LB	6-2	250	3/14/1988	R	James Madison	Portsmouth, VA	D6a-10
8	Moorman, Brian	P	6-0	172	2/5/1976	10	Pittsburg State	Sedgwick,KS	FA-01
86	Nelson, David	WR	6-5	217	11/7/1986	R	Florida	Wichita Falls, TX	UFA-10
11	Parrish, Roscoe	WR	5-9	178	7/16/1982	6	Miami	Miami, FL	D2-05
51	Posluszny, Paul	LB	6-1	238	10/10/1984	4	Penn State	Aliquippa, PA	D2-07
65	Sanborn, Garrison	LS	6-1	253	7/31/1985	2	Florida State	Tampa, FL	FA-09
	Scott, Bryan	SS	6-1	219	4/13/1981	8	Penn State	Doylestown, PA	FA-07
21	Spiller, C.J.	RB DE	5-11	196	8/5/1987	R 10	Clemson	Lake Butler, FL	D1-10
	Stroud, Marcus	TE	6-6	310	6/25/1978		Georgia	Thomasville, GA	TR-08 UFA-09
	Stupar, Jonathan		6-3	254	7/24/1984 1/25/1981	2	Virginia	State College, PA Baton Rouge, LA	
53	Torbor, Reggie	LB NT	6-2	250		7	Auburn	5	FA-10
96	Troup, Torell	G	6-3	315 323	6/23/1988	R	Central Florida	Conyers, GA Hudson, WI	D2-10 FA-10
60	Urbik, Kraig	T	6-5		9/23/1985	1	Wisconsin	•	
71 20	Wang, Ed Whitner, Donte	SS	6-5 5-10	301 208	3/12/1987 7/24/1985	R 5	Virginia Tech Ohio State	Ashburn, VA Cleveland, OH	D5-10 D1a-06
20 95	Williams, Kyle	NT	6-1	306	6/10/1983	5 5	LSU	Ruston, LA	D1a-06 D5a-06
95 37	Wilson, George	FS	6-0	212	3/14/1983	5 5	Arkansas	Paducah, KY	FA-04
70	Wilson, George Wood, Eric	RG	6-0	315	3/14/1981 3/18/1986	5 2	Louisville	Cincinnati, OH	D1b-09
26	Youboty, Ashton	CB	5-11	189	7/7/1984	5	Ohio State	Klein, TX	D10-09 D3-06
20	RESERVE/SUSPENDED		5-11	109	11111904	<u></u> ບ	Unio State		00-00
89	Nelson, Shawn	TE	6-5	240	10/5/1985	2	Southern Mississippi	Gonzales, LA	D4-09
09	RESERVE/PHYSICALLY U					2	Sourient Mississippi	GUIIZAIES, LA	04-09
33	Corto, Jon	SS	6-1	220	9/3/1984	3	Sacred Heart	Orchard Park, NY	FA-08
55	INJURED RESERVE	- 55	0-1	220	5/5/1304	5	Gaorea ricalt	Gronard Fark, NT	
57	Batten, Danny	LB	6-4	250	12/8/1987	R	South Dakota State	Gilbert, AZ	D6b-10
	Easley, Marcus	WR	6-2	207	11/2/1987	R	Connecticut	Stratford, CT	D00-10 D4-10
	Huggins, Felton	WR	6-2	186	2/15/1983	1	Southeastern Louisiana	Zachary, LA	FA-10
87	Klopfenstein, Joe	TE	6-5	262	11/9/1983	4	Colorado	Aurora, CO	FA-10 FA-09
	Mitchell, Kawika	LB	6-1	253	10/10/1979	8	South Florida	Winter Springs, FL	FA-09
	PRACTICE SQUAD		51	200	10/10/10/10	0	Courrinnua		17.00
87	Myers, Rob	TE	6-4	240	4/9/1986	1	Utah State	Houston, TX	FA-10
44	Ferguson, Rodney	RB	6-0	234	8/25/1986	1	New Mexico	Flint, MI	FA-10
36	Harris, Dominique	DB	6-2	234	4/14/1987	R	Temple	Washington, D.C.	UFA-10
17	Hubbard, Paul	WR	6-2	213	6/12/1985	1	Wisconsin	Colorado Springs, CO	FA-10
18	Roosevelt, Naaman	WR	6-0	189	12/24/1987	R	Buffalo	Buffalo, NY	UFA-10
45	Russell, John	LB	6-4	280	7/11/1987	R	Wake Forest	Jacksonville, FL	FA-10
66	Watkins, Jason	Т	6-6	325	6/10/1985	1	Florida	New Orleans, LA	FA-09
00			50	520	5, 10, 1000		riolida		

			BU	FFAL	0 BILLS 2010) NUI	IERICAL ROSTER		
NO	NAME	POS	HT	WT	AGE	EXP	COLLEGE	HOMETOWN	HOW ACQ.
4	Brian Brohm	QB	6-3	223	25	3	Louisville	Louisville, KY	FA-09
5	Trent Edwards	QB	6-4	231	26	4	Stanford	Los Gatos, CA	D3-07
8	Brian Moorman	Р	6-0	172	34	10	Pittsburg State	Sedgwick,KS	FA-01
9	Rian Lindell	K	6-3	233	33	11	Washington St.	Vancouver, WA	FA-03
11	Roscoe Parrish	WR	5-9	178	28	6	Miami	Miami, FL	D2-05
13	Steve Johnson	WR	6-2	202	24	3	Kentucky	San Francisco, CA	D7b-08
14	Ryan Fitzpatrick	QB	6-2	225	27	6	Harvard	Gilbert, AZ	FA-09
19	Donald Jones	WR	6-0	214	22	R	Youngstown State	Plainfield, NJ	UFA-10
20	Donte Whitner	SS	5-10	208	25	5	Ohio State	Cleveland, OH	D1a-06
21	C.J. Spiller	RB	5-11	196	23	R	Clemson	Lake Butler, FL	D1-10
22	Fred Jackson	RB	6-1	215 215	29 24	4	Coe College	Fort Worth, TX	FA-06 D1-07
23	Marshawn Lynch Terrence McGee	RB CB	5-11 5-9		24	4 8	California Northwestern State	Oakland, CA	
24 26	Ashton Youboty	CB	5-9 5-11	198 189	29	8 5	Ohio State	Athens, TX Klein, TX	D4a-03 D3-06
20	Reggie Corner	CB	5-9	175	26	3	Akron	Canton, OH	D3-00 D4a-08
28	Leodis McKelvin	CB	5-10	184	25	3	Troy	Waycross, GA	D4a-00
29	Drayton Florence	CB	6-0	195	29	8	Tuskegee	Ocala, FL	FA-09
31	Jairus Byrd	FS	5-10	200	23	2	Oregon	Clayton, MO	D2a-09
37	George Wilson	FS	6-0	212	29	5	Arkansas	Paducah, KY	FA-04
38	Corey McIntyre	FB	6-0	258	31	6	West Virginia	Indiantown, FL	FA-08
43	Bryan Scott	SS	6-1	219	29	8	Penn State	Doylestown, PA	FA-07
47	Cary Harris	FS	5-11	187	23	2	USC	Pacoima, CA	D6-09
	Akin Ayodele	LB	6-2	255	31	9	Purdue	Irving, TX	FA-10
51	Paul Posluszny	LB	6-1	238	25	4	Penn State	Aliquippa, PA	D2-07
52	Arthur Moats	LB	6-2	250	22	R	James Madison	Portsmouth, VA	D6a-10
53	Reggie Torbor	LB	6-2	250	29	7	Auburn	Baton Rouge, LA	FA-10
54	Andra Davis	LB	6-1	251	31	9	Florida	Live Oak, FL	FA-10
56	Keith Ellison	LB	6-0	229	26	5	Oregon State	Redondo Beach, CA	D6-06
58	Aaron Maybin	LB	6-4	250	22	2	Penn State	Ellicott City, MD	D1a-09
	Antonio Coleman	LB	6-1	248	24	R	Auburn	Mobile, AL	UFA-10
	Kraig Urbik	G	6-5	323	25	1	Wisconsin	Hudson, WI	FA-10
63	Geoff Hangartner	С	6-5	301	28	6	Texas A&M	New Braunfels, TX	FA-09
65	Garrison Sanborn	LS	6-1	253	25	2	Florida State	Tampa, FL	FA-09
67	Andy Levitre	LG	6-2	305	24	2	Oregon State	Los Gatos, CA	D2b-09
68	Cordaro Howard	G	6-4	314	23	R	Georgia Tech	Phoenix City, AL	UFA-10
69	Jamon Meredith	T	6-5	304	24	2	South Carolina	Simpsonville, SC	FA-09
70	Eric Wood	RG	6-4	315	24	2	Louisville	Cincinnati, OH	D1b-09
71	Ed Wang	T	6-5	301	23	R	Virginia Tech	Ashburn, VA	D5-10
74	Cornell Green	<u>Т</u> Т	6-6 6-5	315 307	34 26	9 2	Central Florida	St. Petersburg, FL Summerfield, LA	FA-10
77	Demetrius Bell David Martin	TE	6-4	265	31	9	Northwestern State Tennessee	Norfolk, VA	D7a-08 FA-10
80 83	Lee Evans	WR		197	29	9 7	Wisconsin	Bedford, OH	D1a-04
86	David Nelson	WR	6-5	217	23	R	Florida	Wichita Falls, TX	UFA-10
88	Jonathan Stupar	TE	6-3	254	26	2	Virginia	State College, PA	UFA-08
	Chris Kelsay	LB	6-4	261	30	8	Nebraska	Auburn, NE	D2-03
91	Spencer Johnson	DE	6-3	286	28	7	Auburn	Silas, AL	FA-08
	Alex Carrington	DE	6-5	284	23	R	Arkansas State	Tupelo, MS	D3-10
93	Chris Ellis	LB	6-4	261	25	3	Virginia Tech	Hampton, VA	D3-08
	Kyle Williams	NT	6-1	306	27	5	LSU	Ruston, LA	D5a-06
96	Torell Troup	NT	6-3	315	22	R	Central Florida	Conyers, GA	D2-10
97	John McCargo	DE	6-2	307	27	5	North Carolina State	Drakes Branch, VA	D1b-06
98	Dwan Edwards	DE	6-3	290	29	6	Oregon State	Columbus, MT	FA-10
99	Marcus Stroud	DE	6-6	310	32	10	Georgia	Thomasville, GA	TR-08
	RESERVE/SUSPENDED								
89	Shawn Nelson	TE	6-5	240	24	2	Southern Mississippi	Gonzales, LA	D4-09
	RESERVE/PHYSICALLY U								
33	Jon Corto	SS	6-1	220	26	3	Sacred Heart	Orchard Park, NY	FA-08
	INJURED RESERVE					1	· - · · · ·		· ·
	Felton Huggins	WR	6-2	186	27	1	Southeastern Louisiana	Zachary, LA	FA-10
	Kawika Mitchell	LB	6-1	253	30	8	South Florida	Winter Springs, FL	FA-08
	Danny Batten	LB	6-4	250	22	R	South Dakota State	Gilbert, AZ	D6b-10
81	Marcus Easley	WR	6-2	207	22	R	Connecticut	Stratford, CT	D4-10
87	Joe Klopfenstein	TE	6-5	262	26	4	Colorado	Aurora, CO	FA-09
4-7	PRACTICE SQUAD		0.0	00-	05	4	\A/! '		
17	Paul Hubbard	WR	6-2	225	25	1	Wisconsin	Colorado Springs, CO	FA-10
18	Naaman Roosevelt	WR	6-0	189	22	R	Buffalo	Buffalo, NY	UFA-10
	Dominique Harris	DB	6-2	213	23	R	Temple	Washington, D.C.	UFA-10
	Rodney Ferguson	RB	6-0	234	24 23	1 R	New Mexico	Flint, MI Jacksonville, FL	FA-10
45 66	John Russell Jason Watkins	LB G	6-4 6-6	280 325	23		Wake Forest Florida	New Orleans, LA	FA-10 FA-09
		TE	6-6 6-4	325 240	24	1	Utah State	Houston, TX	
0/	Rob Myers	10	0-4	∠40	24		Utan State		FA-10

HOW THE BILLS WERE BUILT

EAR	DRAFTEES	VETERAN FREE AGENTS	TRADES	FREE AGENTS
2001		Brian Moorman (fa) 1999 (SEA)		
2003	Chris Kelsay (2)	Rian Lindell (fa) 2000 (DAL)		
	Terrence McGee (4a)			
2004	Lee Evans (1a)	George Wilson (fa) 2004 (DET)		
2005	Roscoe Parrish (2)			
2006	Donte Whitner (1a)			Fred Jackson (fa)
	John McCargo (1b)			
	Ashton Youboty (3)			
	Kyle Williams (5a)			
	Keith Ellison (6)			
2007	Marshawn Lynch (1)	Bryan Scott (2) 2003 (ATL)		
	Paul Posluszny (2)			
	Trent Edwards (3)			
2008	Leodis McKelvin (1)	Spencer Johnson (fa) 2004 (MIN)	Marcus Stroud (1)	2001 (JAC)
	Chris Ellis (3)	Corey McIntyre (fa) 2002 (PHI)		
	Reggie Corner (4a)			
	Demetrius Bell (7a)			
	Steve Johnson (7b)			
2009	Aaron Maybin (1a)	Brian Brohm (2) GB (2008)		Garrison Sanborn (2009) fa
	Eric Wood (1b)	Ryan Fitzpatrick (7) 2005 (STL)		
	Jairus Byrd (2a)	Drayton Florence (2) 2003 (SD)		
	Andy Levitre (2b)	Geoff Hangartner (5) 2005 (CAR)		
	Carry Harris (6)	Jamon Meredith (5) 2009 (GB)		
		Jonathan Stupar (ufa) 2008 (NE)		
2010	C.J. Spiller (1)	Akin Ayodele (3) JAC (2002)		Antonio Coleman (2010) ufa
	Torell Troup (2)	Andra Davis (5) CLE (2002)		Cordaro Howard (2010) ufa
	Alex Carrington (3)	Dwan Edwards (2) BAL (2004)		Donald Jones (2010) ufa
	Ed Wang (5)	Cornell Green (ufa) ATL (1999)		David Nelson (2010) ufa
	Arthur Moats (6a)	David Martin (6) GB (2001)		
		Reggie Torbor (4) NYG (2004)		
		Kraig Urbik (3) PIT (2009)		

(fa) indicates undrafted rookie free agent

(team) denotes team originally entered the NFL with

2010 UNOFFICIAL BUFFALO BILLS DEPTH CHART

		OFF	ENSE
WR LT	83 Lee Evans 77 Demetrius Bell	11 Roscoe Parrish 71 Ed Wang	19 Donald Jones
LG C	67 Andy Levitre 63 Geoff Hangartner	68 Cordaro Howard	
RG RT	70 Eric Wood 74 Cornell Green	60 Kraig Urbik 69 Jamon Meredith	
TE QB	88 Jonathan Stupar 14 Ryan Fitzpatrick	80 David Martin 5 Trent Edwards	4 Brian Brohm
RB FB	21 C.J. Spiller 38 Corey McIntyre	22 Fred Jackson/23 Ma	rshawn Lynch
WR	13 Steve Johnson	<u>86 David Nelson</u>	
		DEF	ENSE
LDE NT RDE SLB MLB	99 Marcus Stroud 95 Kyle Williams 98 Dwan Edwards 90 Chris Kelsay 54 Andra Davis	<u>92 Alex Carrington</u> <u>96 Torell Troup</u> 91 Spencer Johnson 93 Chris Ellis 50 Akin Ayodele	97 John McCargo
WLB JLB LCB SS	(51 Paul Posluszny) 53 Reggie Torbor 24 Terrence McGee 20 Donte Whitner	56 Keith Ellison 58 Aaron Maybin 27 Reggie Corner 43 Bryan Scott	<u>52 Arthur Moats</u> <u>59 Antonio Coleman</u> 26 Ashton Youboty
FS RCB	31 Jairus Byrd 29 Drayton Florence	37 George Wilson 28 Leodis McKelvin	47 Cary Harris
		SPECI	ALISTS
K P KO	9 Rian Lindell 8 Brian Moorman 9 Rian Lindell		
KOR	21 C.J. Spiller 23 Marshawn Lynch 22 Fred Jackson	<u>19 Donald Jones</u> 28 Leodis McKelvin	
PR LS H	11 Roscoe Parrish 65 Garrison Sanborn 8 Brian Moorman	21 C.J. Spiller	28 Leodis McKelvin
		COACHI	NG STAFF

Head Coach: Chan Gailey

Assistants: Bob Bicknell (Tight Ends); George Catavolos (Defensive Backs); Eric Ciano (Co-Head Strength and Conditioning); George Cortez (Quarterbacks); DeMontie Cross (Inside Linebackers); Joe D'Alessandris (Offensive Daryl Daye (Assistant to the Head Coach); Bruce DeHaven (Special Teams Coordinator); George Edwards (Defer Coordinator); John Gamble (Co-Head Strength and Conditioning); Stan Hixon (Wide Receivers); Bobby Johnson (Assistant Offensive Line); Stan Kwan (Assistant Special Teams) Curtis Modkins (Offensive Coordinator/Running Kevin Patullo (Offensive Quality Control); Bob Sanders (Outside Linebackers); Giff Smith (Defensive Line); Adrian (Defensive Quality Control)

PRONUNCIATION GUIDE

COACHES Catavolos, George D'Alessandris, Joe PLAYERS Ayodele, Akin Byrd, Jairus Davis, Andra Hangartner, Geoff Kelsay, Chris

KA-tahv-o-lus dal-uh-SAN-dris AY-kin AY-dell Jair-iss Andre Jeff

KELL-see

PLAYERS CONT'D Levitre, Andy Mereidth, Jamon Posluszny, Paul Stupar, Jonathan Urbik, Kraig Whitner, Donte Youboty, Ashton

Luh-vee-tree juh-MAHN Poz-LUS-nee stew-PAR ER-bick Don-tay You-boat-ee

2010 TRANSACTIONS

Jan. 15	Announced the following Reserve/Future signings: DT Rashaad Duncan , DT Lonnie Harvey and T Jason Watkins .
Jan 1.	Hired Chan Gailey as Head Coach
Jan 20	Relieved Vice President of Pro Personnel John Guy of his duties
Jan. 27	Hired Curtis Modkins (Offensive Coordinator/Runnings Backs), Bob Bicknell (Tight Ends), Joe D'Alessandris (Offensive Line), Giff Smith (Defensive Line), Kevin Patullo (Offensive Quality Control); Retained
	George Catavolos (Defensive Backs), Bob Sanders (Outside Linebackers)
Feb. 1	Hired Bruce Dehaven (Special Teams Coordinator), George Cortez (Quarterbacks), Stanley Hixon (Wide Receivers) Retained Adrian White (Defensive Quality Control)
Feb. 4	Hired George Edwards (Defensive Coordinator)
Feb. 9	
reb. 9	Hired Eric Ciano (Co-Strength and Conditioning) and John Gamble (Co-
Tab 10	Strength and Conditioning)
Feb. 10	Hired Doug Whaley (Assistant General Manager/Director of Pro Personnel)
Feb. 11	Retained DeMontie Cross (Inside Linebackers)
Feb. 16	Released TE Derek Fine, WR Justin Jenkins, DE Jermaine McGhee, LB
	Ashlee Palmer, C Marvin Philip, DE Marcus Smith and DB John Wendling
Feb. 18	T Brad Butler placed on Reserve/Retired
March 2	Signed free agent DT Marlon Favorite
March 5	S Bryan Scott agreed to terms on a new contract
March 8	Signed free agent OL Cornell Green
March 11	Re-signed free agent TE Joe Klopfenstein
March 16	Signed free agent LB Andra Davis
March 17	Signed unrestricted free agent DL Dwan Edwards
March 29	Re-signed restricted free agents DB George Wilson and LB Keith Ellison;
	exclusive rights free agents LB Jon Corto, DB Cary Harris and TE Jonathan Stupar; free agent WR Felton Huggins
March 31	Signed free agent WR Chad Jackson and re-signed restricted free agent DB Ashton Youboty
April 7	Signed free agent RB Walter Mendenhall
April 8	Re-signed free agent TE Derek Schouman
April 12	Signed free agent RB Rodney Ferguson
April 21	Claimed and awarded TE Michael Matthews off of waivers from the Detroit Lions
April 28	Signed undrafted college free agents LB Antonio Coleman and DB Dominique Harris
April 29	Signed undrafted college free agents RB Joique Bell, DE Will Croner, DB John Destin, G Jorge Guerra, WR Naaman Roosevelt and DB Stephan Virgil
April 30	Signed undrafted college free agents WR David Nelson and LB Mike Wright
May 3	Signed undrafted college free agents C Sean Allen, WR Donald Jones and C Kyle Mutcher
May 4	Signed undrafted college free agent OL Cordaro Howard
May 5	Signed undrafted college free agent DB Brett Johnson
May 11	Signed free agent RB Chad Simpson; released DT Marlon Favorite
May 12	Released RB Walter Mendenhall and C Kyle Mutcher
May 27	Signed fifth-round (140th overall) draft selection T Ed Wang
June 3	Signed sixth-round (192nd overall) draft selection LB Danny Batten
June 7	Signed free agent LB Reggie Torbor
June 8	Signed seventh-round (216th overall) draft selection OL Kyle Calloway; released DB Stephan Virgil

	2010 TRANSACTIONS (Cont'd)
June 10	Signed sixth-round (178th overall) draft selection LB Arthur Moats and seventh- round (209th overall) draft selection QB Levi Brown ; released DE Will Croner and OL Jorge Guerra
June 16	Signed fourth-round (107th overall) draft selection WR Marcus Easley; released LB Mike Wright
June 25	Released DB Brett Johnson
July 19	Signed third-round (72nd overall) draft selection DE Alex Carrington
July 22	Placed TE Joe Klopfenstein on Injured Reserve
July 29	Signed second-round (41st overall) draft selection NT Torell Troup
-	Placed LB Aaron Schobel on Reserve/Did Not Report; Placed LBs Jon Corto
	and Nic Harris on Active/Physically Unable to Perform
July 30	Signed free agent LB Donovan Woods; LB Nic Harris Waived/Failed Physical
August 4	Released LB Aaron Schobel
August 6	Signed first-round (9th overall) draft selection RB C.J. Spiller
August 11	WR Felton Huggins placed on Injured Reserve.
August 16	Signed undrafted free agents RB Andre Anderson and WR Aaron Rhea. LB
	Ryan Manalac Waived/Injured.
August 22	Placed LB Danny Batten and WR Marcus Easley on Injured Reserve.
August 23	Signed free agent TE J.P. Foschi and Waived DB John Destin . TE Michael Matthews Waived/Injured.
August 24	Signed undrafted free agent TE Andrew George.
August 27	Waived TE Michael Matthews from Injured Reserve.
August 30	Released T Kyle Calloway, NT Lonnie Harvey and WR Aaron Rhea.
September 4	Released C Sean Allen, RB Andre Anderson, RB Joique Bell, QB Levi
	Brown, G Kirk Chambers, DE Rashaad Duncan, FB Rodney Ferguson, C Christian Gaddis, TE Andrew George, WR James Hardy, T Nick Hennessey, WR Chad Jackson, CB Ellis Lankster, G Andre Ramsey, WR Naaman Roosevelt, CB Lydell Sargeant, RB Chad Simpson, G Jason Watkins and LB Donovan Woods. SS Jon Corto placed on Reserve/Physically Unable to Perform and TE Derek Schouman has been Waived/Injured.
September 5	Signed free agent TE David Martin and claimed and awarded G Kraig Urbik off of waivers from the Pittsburgh Steelers. Released TE J.P. Foschi and DB Dominique Harris . Placed RB Joique Bell , FB Rodney Ferguson , WR Naaman Roosevelt and T Jason Watkins on the practice squad.
September 6	Signed DB Dominique Harris , WR Paul Hubbard and LB John Russell to practice squad.
September 8	Signed TE DajLeon Farr to the practice squad and Waived TE Derek Schouman from Injured Reserve.
September 10	Signed free agent LB Aykin Ayodele and placed LB Kawika Mitchell on Injured Reserve.
September 13	Signed TE Rob Myers to the practice squad and placed TE DajLeon Farr on Practice Squad, Injured.

BY EXPERIENCE

ROSTER SIZE: 53 as of 9/10/10

11 YEARS (1) Rian Lindell

10 YEARS (2) Brian Moorman Marcus Stroud

<u>9 YEARS (4)</u>

Akin Ayodele Andra Davis Cornell Green David Martin

8 YEARS (4)

Drayton Florence Chris Kelsay Terrence McGee Bryan Scott

7 YEARS (3)

Lee Evans Spencer Johnson Reggie Torbor

6 YEARS (5)

Dwan Edwards Ryan Fitzpatrick Geoff Hangartner Corey McIntyre Roscoe Parrish

5 YEARS (6) Keith Ellison

John McCargo Donte Whitner Kyle Williams George Wilson Ashton Youboty

<u>4 YEARS (4)</u>

Trent Edwards Fred Jackson Marshawn Lynch Paul Posluszny

3 YEARS (5)

Brian Brohm Reggie Corner Chris Ellis Steve Johnson Leodis McKelvin

2 YEARS (9) Demetrius Bell

Jairus Byrd Cary Harris Andy Levitre Aaron Maybin Jamon Meredith Garris Sanborn Jonathan Stupar Eric Wood

1 YEAR (1) Kraig Urbik

ROOKIE (9)

Alex Carrington Antonio Coleman Cordaro Howard Donald Jones Arthur Moats David Nelson C.J. Spiller Torell Troup Ed Wang



71 Wang, Ed 74 Green, Cornell

77 Bell, Demetrius

2010 BUFFALO BILLS ROSTER BY POSITION **HEAD COACH CHAN GAILEY**

Defense: 27

Coordinator: George Edwards Quality Control Coach: Adrian White




Offense: 23 **Coordinator: Curtis Modkins Quality Control Coach: Kevin Patullo** QUARTERBACKS (3) Coach: George Cortez No Name Pos HT WT Exp College 4 Brohm, Brian QB 6'3 223 3 Louisville QB 6'4 231 4 Stanford 5 Edwards, Trent 14 Fitzpatrick, Ryan QB 6'4 225 6 Harvard RUNNING BACKS (4) **Coach: Curtis Modkins** No Name Pos HT WT Exp College 21 Spiller, C.J. RB5'11196 R Clemson 22 Jackson, Fred RB 6'1 215 4 Coe College 23 Lynch, Marshawn RB5'11215 4 California 38 McIntyre, Corey FB 6'0 258 6 West Virginia WIDE RECEIVERS (5) **Coach: Stanley Hixon** No Name Pos HT WT Exp College 11 Parrish, Roscoe WR 5'9 178 6 Miami 13 Johnson. Steve WR 6'2 202 3 Kentucky 19 Jones, Donald WR 6'0 214 R Youngstown State 83 Evans, Lee WR5'10 197 7 Wisconsin 86 Nelson, David WR 6'5 217 R Florida TIGHT ENDS (2) Coach: Bob Bicknell Pos HT WT Exp College No Name 80 Martin, David TE 6'4 265 9 Tennessee TE 6'3 254 2 Virginia 88 Stupar, Jonathan **OFFENSIVE LINE (9) Coach: Joe D'Alessandris** Assistant: Bobby Johnson No Name Pos HT WT Exp College 60 Urbik, Kraig G 6'3 323 1 Wisconsin 63 Hangartner, Geoff C 6'5 301 6 Texas A&M 67 Levitre, Andy LG 6'2 305 2 Oregon State 68 Howard, Cordaro G 6'4 314 R Georgia Tech 69 Meredith, Jamon T 6'5 304 2 South Carolina 70 Wood, Eric RG 6'4 315 2 Louisville

T 6'5 301 R Virginia Tech

T 6'6 315 9 Central Florida

T 6'5 307 2 Northwestern State

DEFENSIVE LINE (7)					
Coach: Giff Smith					
No Name	Pos	ΗT	WT	Exp	College
91 Johnson, Spencer	DE		286		Auburn
92 Carrington, Alex	DE	6'5	284	R	Arkansas State
95 Williams, Kyle	NT	6'1	306	5	LSU
96 Troup, Torell	NT		315		Central Florida
97 McCargo, John	DE	6'2	307	5	North Carolina State
98 Edwards, Dwan	DE	6'3	290	6	Oregon State
99 Stroud, Marcus	DE	6'6	310	10	Georgia
LINEBACKERS (10)					
Inside Linebackers Co					
Outside Linebackers C					
No Name	Pos				College
50 Ayodele, Akin	LB		255		
51 Posluszny, Paul	LB		238		Penn State
52 Moats, Arthur	LB		250		James Madison
53 Torbor, Reggie	LB		250		Auburn
54 Davis, Andra	LB		251		Florida
56 Ellison, Keith	LB		229		Oregon State
58 Maybin, Aaron	LB		250		Penn State
59 Coleman, Antonio	LB		248		Auburn
90 Kelsay, Chris	LB		261	-	Nebraska
93 Ellis, Chris	LB	6'4	261	3	Virginia Tech
DEFENSIVE BACKS (1					
Coach: George Catavo			\./T	-	Quilla and
No Name					College
20 Whitner, Donte			208		
24 McGee, Terrence			198		Northwestern State
26 Youboty, Ashton			189		Ohio State
27 Corner, Reggie	CB		175		Akron
28 McKelvin, Leodis			184		Troy
29 Florence, Drayton			195 200		Tuskegee
31 Byrd, Jairus	FS				Oregon
37 Wilson, George			212 219		Arkansas Penn State
43 Scott, Bryan 47 Harris, Cary			187		USC
SPECIAL TEAMS (3)	гэ	511	107	2	030
Coach: Bruce DeHave	n				
Assistant: Stan Kwan					
No Name	Pos	нт	wт	Fxn	College
8 Moorman, Brian	P				Pittsburg State
9 Lindell, Rian	ĸ		233		Washington St.
65 Sanborn, Garrison	LS		253		0
•					



HERD OF STATS

REGULAR SEASON GAME #3 Buffalo Bills @ New England Patriots Sunday, September 26, 2010

2010 HERD OF STATS

Game-by-Game Starters Offensive Highs & Lows Defensive Highs & Lows Bills Superlatives Opponent Superlatives Defensive Summaries Defensive Statistics Scoring Drives Game-by-Game Team Game-by-Game Rushing Game-by-Game Passing **Game-by-Game Receiving** Game-by-Game Punting/Kicking **Game-by-Game Punt Returns** Game-by-Game Kickoff Returns **Game-by-Game Defensive Stats Big Plays** Goal-to-Go Inside the 20 The Last Time **Turnover Analysis ETCs Game Summaries Player Participation** NFL Stats

LDE Evans Evans Stroud Stroud	LT Bell Bell MT Williams	Levitre Levitre Levitre B R D Edwards D. Edwards D. Edwards	Hangartner Hangartner SLB Kelsay Kelsay	RG Wood Wood MLB Davis Davis	OFFENSE RT Green Green Green Green Brens Posluszny Ellison	TE-WR Parrish JLB Ellis Ellis	K. Parrish R. Parrish R. Parrish R. Parrish R. Parrish R. Parrish R. Parrish	AB T. Edwards T. Edwards Florence Florence	RB G. Spiller M. Lynch SS Whitner Whitner	TE-FB-WR F. Jackson C. McIntyre G. McIntyre Mison Byrd
at CIN PIT at MIN CLE at MIA ME										

2010 BUFFALO BILLS GAME-BY-GAME STARTERS

at MIA NE at NYJ

2010 OFFENSIVE HIGHS & LOWS

WORST

POINTS	7 at GB 9/19
FIRST DOWNS	9 vs. MIA 9/12
RUSHING FIRST DOWNS	3 vs. MIA 9/12
PASSING FIRST DOWNS	4 at GB 9/19
THIRD DOWN EFFICIENCY	21% vs. MIA 9/12
TOTAL NET YARDS	166 vs. MIA 9/12
AVERAGE PER PLAY	3.1 vs. MIA 9/12
NET YARDS RUSHING	50 vs. MIA 9/12
NET YARDS PASSING	62 at GB 9/19
QB SACKS	4 at GB 9/19
GROSS YARDS PASSING	102 at GB 9/19
PASS ATTEMPTS	18 at GB 9/19
PASS COMPLETIONS	11 at GB 9/19
INTERCEPTED	2 at GB 9/19
YARDS PER PASS	2.8 at GB 9/19
PUNTING AVERAGE	38.0 at GB 9/19
PUNT RETURNS	1 at GB 9/19
PUNT RETURN YARDS	0 at GB 9/19
KICKOFF RETURNS	1 vs. MIA 9/12
KICKOFF RETURN YARDS	11 vs. MIA 9/12
TOUCHDOWNS	1 vs. MIA 9/12; at GB 9/19
RUSHING TOUCHDOWNS	0 vs. MIA 9/12
PASSING TOUCHDOWNS	0 at GB 9/19
TIME OF POSSESSION	23:07 vs. MIA 9/12
	FIRST DOWNSRUSHING FIRST DOWNSPASSING FIRST DOWNSPASSING FIRST DOWNSTHIRD DOWN EFFICIENCCTOTAL NET YARDSAVERAGE PER PLAYAVERAGE PER PLAYNET YARDS RUSHINGDE SACKSGROSS YARDS PASSINGPASS ATTEMPTSPASS COMPLETIONSNTERCEPTEDYARDS PER PASSPUNT NETURNSPUNT RETURNSKICKOFF RETURNSKICKOFF RETURNSRUSHING TOUCHDOWNSPASSING TOUCHDOWNS

2010 DEFENSIVE HIGHS & LOWS

BEST

WORST

15 vs. MIA 9/12	POINTS	34 at GB 9/19
18 at GB 9/19	FIRST DOWNS	19 vs. MIA 9/12
4 at GB 9/19	RUSHING FIRST DOWNS	10 vs. MIA 9/12
9 vs. MIA 9/12	PASSING FIRST DOWNS	14 at GB 9/19
44% vs. MIA 9/12	THIRD DOWN EFFICIENCY	58% at GB 9/19
296 vs. MIA 9/12	TOTAL NET YARDS	346 at GB 9/19
4.1 vs. MIA 9/12	AVERAGE PER PLAY	6.2 at GB 9/19
91 at GB 9/19	NET YARDS RUSHING	132 vs. MIA 9/12
164 vs. MIA 9/12	NET YARDS PASSING	255 at GB 9/19
3 vs. MIA 9/12	QB SACKS	0 at GB 9/19
182 vs. MIA 9/12	GROSS YARDS PASSING	255 at GB 9/19
29 at GB 9/19	PASS ATTEMPTS	34 vs. MIA 9/12
19 at GB 9/19	PASS COMPLETIONS	21 vs. MIA 9/12
0 vs. MIA 9/12; at GB 9/19	INTERCEPTED	0 vs. MIA 9/12; at GB 9/19
4.4 vs. MIA 9/12	YARDS PER PASS	8.8 at GB 9/19
41.1 vs. MIA 9/12	PUNTING AVERAGE	33% at GB 9/19
2 vs. MIA 9/12	PUNT RETURNS	3 at GB 9/19
9 vs. MIA 9/12	PUNT RETURN YARDS	22 at GB 9/19
2 vs. MIA 9/12; at GB 9/19	KICKOFF RETURNS	2 vs. MIA 9/12; at GB 9/19
27 vs. MIA 9/12	KICKOFF RETURN YARDS	61 at GB 9/19
1 vs. MIA 9/12	TOUCHDOWNS	4 at GB 9/19
1 vs. MIA 9/12	RUSHING TOUCHDOWNS	2 at GB 9/19
0 vs. MIA 9/12	PASSING TOUCHDOWNS	2 at GB 9/19
30:56 at GB 9/19	TIME OF POSSESSION	36:53 vs. MIA 9/12

2010 BILLS SUPERLATIVES

		RUSHING
Yards	64	M. Lynch at GB 9/19
Average		F. Jackson vs. MIA 9/12
Long		M. Lynch vs. MIA 9/12
Touchdowns		F. Jackson at GB 9/19
		PASSING
Attempts	34	T. Edwards vs. MIA 9/12
Completions	18	T. Edwards vs. MIA 9/12
Percentage (min. 20 attempts)	61.1	T. Edwards at GB 9/19
Yards	139	T. Edwards vs. MIA 9/12
Long	31T	T. Edwards vs. MIA 9/12
Touchdowns	1	T. Edwards vs. MIA 9/12
		RECEIVING
Receptions		L. Evans vs. MIA 9/12, C. Spiller vs. MIA 9/12; at GB 9/19
Yards		S. Johnson vs. MIA 9/12
Average (min. 3 rec.)		S. Johnson vs. MIA 9/12
Long Touchdowns	31T	R. Parrish vs. MIA 9/12
Touchdowns	1	R. Parrish vs. MIA 9/12
	-	SPECIAL TEAMS
Punts		B. Moorman vs. MIA 9/12
In 20	1	B. Moorman vs. MIA 9/12 B. Moorman vs. MIA 9/12; at GB 9/19
In 20 Longest Punt	1 53	B. Moorman vs. MIA 9/12 B. Moorman vs. MIA 9/12; at GB 9/19 B. Moorman vs. MIA 9/12
In 20. Longest Punt Punt Return Attempts	1 53 3	B. Moorman vs. MIA 9/12 B. Moorman vs. MIA 9/12; at GB 9/19 B. Moorman vs. MIA 9/12 R. Parrish vs. MIA 9/12
In 20 Longest Punt Punt Return Attempts Punt Return Yards	1 53 3 30	B. Moorman vs. MIA 9/12 B. Moorman vs. MIA 9/12; at GB 9/19 B. Moorman vs. MIA 9/12 R. Parrish vs. MIA 9/12 R. Parrish vs. MIA 9/12
In 20. Longest Punt Punt Return Attempts Punt Return Yards Punt Return Average (min. 3 ret.)	1 53 3 30 10.0	B. Moorman vs. MIA 9/12 B. Moorman vs. MIA 9/12; at GB 9/19 B. Moorman vs. MIA 9/12 R. Parrish vs. MIA 9/12 R. Parrish vs. MIA 9/12 R. Parrish vs. MIA 9/12
In 20. Longest Punt Punt Return Attempts Punt Return Yards Punt Return Average (min. 3 ret.) Long Punt Return	1 53 3 30 10.0 19	B. Moorman vs. MIA 9/12 B. Moorman vs. MIA 9/12; at GB 9/19 B. Moorman vs. MIA 9/12 R. Parrish vs. MIA 9/12 R. Parrish vs. MIA 9/12 R. Parrish vs. MIA 9/12 R. Parrish vs. MIA 9/12
In 20. Longest Punt Punt Return Attempts Punt Return Yards Punt Return Average (min. 3 ret.) Long Punt Return Kickoff Return Attempts	1 53 3 30 10.0 19 6	B. Moorman vs. MIA 9/12 B. Moorman vs. MIA 9/12; at GB 9/19 B. Moorman vs. MIA 9/12 R. Parrish vs. MIA 9/12 R. Parrish vs. MIA 9/12 R. Parrish vs. MIA 9/12 R. Parrish vs. MIA 9/12 C. Spiller at GB 9/19
In 20. Longest Punt Punt Return Attempts Punt Return Yards Punt Return Average (min. 3 ret.) Long Punt Return Kickoff Return Attempts Kickoff Return Yards	1 53 3 30 10.0 19 6 174	 B. Moorman vs. MIA 9/12 B. Moorman vs. MIA 9/12; at GB 9/19 B. Moorman vs. MIA 9/12 R. Parrish vs. MIA 9/12 R. Parrish vs. MIA 9/12 R. Parrish vs. MIA 9/12 C. Spiller at GB 9/19 C. Spiller at GB 9/19
In 20. Longest Punt Punt Return Attempts Punt Return Yards Punt Return Average (min. 3 ret.) Long Punt Return Kickoff Return Attempts Kickoff Return Yards Kickoff Return Average	1 53 3 30 10.0 19 6 174 29.0	 B. Moorman vs. MIA 9/12 B. Moorman vs. MIA 9/12; at GB 9/19 B. Moorman vs. MIA 9/12; at GB 9/19 R. Parrish vs. MIA 9/12 R. Parrish vs. MIA 9/12 R. Parrish vs. MIA 9/12 C. Spiller at GB 9/19 C. Spiller at GB 9/19 C. Spiller at GB 9/19
In 20. Longest Punt Punt Return Attempts Punt Return Yards Punt Return Average (min. 3 ret.) Long Punt Return Kickoff Return Attempts Kickoff Return Yards Kickoff Return Average Long Kickoff Return	1 53 3 30 10.0 19 6 174 29.0 41	 B. Moorman vs. MIA 9/12 B. Moorman vs. MIA 9/12; at GB 9/19 B. Moorman vs. MIA 9/12; at GB 9/19 R. Parrish vs. MIA 9/12 R. Parrish vs. MIA 9/12 R. Parrish vs. MIA 9/12 C. Spiller at GB 9/19
In 20. Longest Punt Punt Return Attempts Punt Return Yards Punt Return Average (min. 3 ret.) Long Punt Return Kickoff Return Attempts Kickoff Return Yards Kickoff Return Average Long Kickoff Return PATs Made	1 53 3 30 10.0 19 6 174 29.0 41 1	B. Moorman vs. MIA 9/12 B. Moorman vs. MIA 9/12; at GB 9/19 B. Moorman vs. MIA 9/12 R. Parrish vs. MIA 9/12 R. Parrish vs. MIA 9/12 R. Parrish vs. MIA 9/12 R. Parrish vs. MIA 9/12 C. Spiller at GB 9/19 C. Spiller at GB 9/19 C. Spiller at GB 9/19 R. Lindell vs. MIA 9/12; at GB 9/19
In 20. Longest Punt Punt Return Attempts Punt Return Yards Punt Return Average (min. 3 ret.) Long Punt Return Kickoff Return Attempts Kickoff Return Yards Kickoff Return Average Long Kickoff Return PATs Made PATs Attempted	1 53 3 30 10.0 19 6 174 29.0 41 1 1	 B. Moorman vs. MIA 9/12 B. Moorman vs. MIA 9/12; at GB 9/19 B. Moorman vs. MIA 9/12; at GB 9/19 R. Parrish vs. MIA 9/12 R. Parrish vs. MIA 9/12 R. Parrish vs. MIA 9/12 C. Spiller at GB 9/19 C. Spiller at GB 9/19 C. Spiller at GB 9/19 R. Lindell vs. MIA 9/12; at GB 9/19 R. Lindell vs. MIA 9/12; at GB 9/19
In 20. Longest Punt Punt Return Attempts Punt Return Yards Punt Return Average (min. 3 ret.) Long Punt Return Kickoff Return Attempts Kickoff Return Yards Kickoff Return Average Long Kickoff Return PATs Made PATs Attempted Field Goals Made	1 53 3 30 10.0 19 6 174 29.0 41 1 1 1	B. Moorman vs. MIA 9/12 B. Moorman vs. MIA 9/12; at GB 9/19 B. Moorman vs. MIA 9/12 R. Parrish vs. MIA 9/12 R. Parrish vs. MIA 9/12 R. Parrish vs. MIA 9/12 R. Parrish vs. MIA 9/12 C. Spiller at GB 9/19 C. Spiller at GB 9/19 C. Spiller at GB 9/19 R. Lindell vs. MIA 9/12; at GB 9/19 R. Lindell vs. MIA 9/12; at GB 9/19 R. Lindell vs. MIA 9/12; at GB 9/19 R. Lindell vs. MIA 9/12
In 20. Longest Punt Punt Return Attempts Punt Return Yards Punt Return Average (min. 3 ret.). Long Punt Return Kickoff Return Attempts Kickoff Return Yards Kickoff Return Average Long Kickoff Return PATs Made PATs Attempted Field Goals Made Field Goals Attempted	1 53 30 10.0 19 6 174 29.0 41 1 1 1 1	B. Moorman vs. MIA 9/12 B. Moorman vs. MIA 9/12; at GB 9/19 B. Moorman vs. MIA 9/12 R. Parrish vs. MIA 9/12 R. Parrish vs. MIA 9/12 R. Parrish vs. MIA 9/12 R. Parrish vs. MIA 9/12 C. Spiller at GB 9/19 C. Spiller at GB 9/19 C. Spiller at GB 9/19 R. Lindell vs. MIA 9/12; at GB 9/19 R. Lindell vs. MIA 9/12; at GB 9/19 R. Lindell vs. MIA 9/12 R. Lindell vs. MIA 9/12
In 20. Longest Punt Punt Return Attempts Punt Return Yards Punt Return Average (min. 3 ret.) Long Punt Return Kickoff Return Attempts Kickoff Return Yards Kickoff Return Average Long Kickoff Return PATs Made PATs Attempted Field Goals Made	1 53 30 10.0 19 6 174 29.0 41 1 1 1 1	B. Moorman vs. MIA 9/12 B. Moorman vs. MIA 9/12; at GB 9/19 B. Moorman vs. MIA 9/12 R. Parrish vs. MIA 9/12 R. Parrish vs. MIA 9/12 R. Parrish vs. MIA 9/12 R. Parrish vs. MIA 9/12 C. Spiller at GB 9/19 C. Spiller at GB 9/19 C. Spiller at GB 9/19 R. Lindell vs. MIA 9/12; at GB 9/19 R. Lindell vs. MIA 9/12; at GB 9/19 R. Lindell vs. MIA 9/12; at GB 9/19 R. Lindell vs. MIA 9/12
In 20. Longest Punt Punt Return Attempts Punt Return Yards Punt Return Average (min. 3 ret.). Long Punt Return Kickoff Return Attempts Kickoff Return Yards Kickoff Return Average Long Kickoff Return PATs Made PATs Attempted Field Goals Made Field Goals Attempted	1 53 30 10.0 19 6 174 29.0 41 1 1 1 1	B. Moorman vs. MIA 9/12 B. Moorman vs. MIA 9/12; at GB 9/19 B. Moorman vs. MIA 9/12 R. Parrish vs. MIA 9/12 R. Parrish vs. MIA 9/12 R. Parrish vs. MIA 9/12 C. Spiller at GB 9/19 C. Spiller at GB 9/19 C. Spiller at GB 9/19 R. Lindell vs. MIA 9/12; at GB 9/19 R. Lindell vs. MIA 9/12; at GB 9/19 R. Lindell vs. MIA 9/12 R. Lindell vs. MIA 9/12 R. Lindell vs. MIA 9/12 R. Lindell vs. MIA 9/12
In 20. Longest Punt Punt Return Attempts Punt Return Yards Punt Return Average (min. 3 ret.). Long Punt Return Kickoff Return Attempts Kickoff Return Yards Kickoff Return Average Long Kickoff Return PATs Made PATs Attempted Field Goals Made Field Goals Attempted Longest Field Goal	1 53 3 30 10.0 19 6 174 29.0 41 1 1 1 1 1 2 51	B. Moorman vs. MIA 9/12 B. Moorman vs. MIA 9/12; at GB 9/19 B. Moorman vs. MIA 9/12 R. Parrish vs. MIA 9/12 R. Parrish vs. MIA 9/12 R. Parrish vs. MIA 9/12 C. Spiller at GB 9/19 C. Spiller at GB 9/19 C. Spiller at GB 9/19 R. Lindell vs. MIA 9/12; at GB 9/19 R. Lindell vs. MIA 9/12; at GB 9/19 R. Lindell vs. MIA 9/12 R. Lindell vs. MIA 9/12 R. Lindell vs. MIA 9/12 R. Lindell vs. MIA 9/12 R. Lindell vs. MIA 9/12
In 20. Longest Punt Punt Return Attempts Punt Return Average (min. 3 ret.). Long Punt Return Kickoff Return Attempts Kickoff Return Yards Kickoff Return Average Long Kickoff Return Average Long Kickoff Return PATs Made PATs Attempted Field Goals Made. Field Goals Attempted Longest Field Goal	1 53 30 10.0 19 6 174 29.0 41 1 1 1 1 1 1 51	B. Moorman vs. MIA 9/12 B. Moorman vs. MIA 9/12; at GB 9/19 B. Moorman vs. MIA 9/12 R. Parrish vs. MIA 9/12 R. Parrish vs. MIA 9/12 R. Parrish vs. MIA 9/12 R. Parrish vs. MIA 9/12 C. Spiller at GB 9/19 C. Spiller at GB 9/19 C. Spiller at GB 9/19 R. Lindell vs. MIA 9/12; at GB 9/19 R. Lindell vs. MIA 9/12; at GB 9/19 R. Lindell vs. MIA 9/12 R. Lindell vs. MIA 9/12 R. Lindell vs. MIA 9/12 R. Lindell vs. MIA 9/12 DEFENSE D. Florence vs. MIA 9/12
In 20. Longest Punt Punt Return Attempts Punt Return Yards Punt Return Average (min. 3 ret.). Long Punt Return Kickoff Return Attempts Kickoff Return Yards Kickoff Return Average Long Kickoff Return PATs Made PATs Attempted Field Goals Made Field Goals Attempted Longest Field Goal	1 53 3 30 10.0 19 6 174 29.0 41 1 1 1 1 1 2 51	B. Moorman vs. MIA 9/12 B. Moorman vs. MIA 9/12; at GB 9/19 B. Moorman vs. MIA 9/12 R. Parrish vs. MIA 9/12 R. Parrish vs. MIA 9/12 R. Parrish vs. MIA 9/12 C. Spiller at GB 9/19 C. Spiller at GB 9/19 C. Spiller at GB 9/19 C. Spiller at GB 9/19 R. Lindell vs. MIA 9/12; at GB 9/19 R. Lindell vs. MIA 9/12; at GB 9/19 R. Lindell vs. MIA 9/12 R. Lindell vs. MIA 9/12 R. Lindell vs. MIA 9/12 R. Lindell vs. MIA 9/12

Most Interceptions0

2010 OPPONENT SUPERLATIVES

		RUSHING
Yards6	65	R. Brown vs. MIA 9/12
Average (min. 10 carries)		R. Brown vs. MIA 9/12
Long1		R. Brown vs. MIA 9/12
Touchdowns		R. Brown vs. MIA 9/12; B. Jackson at GB 9/19; A. Rodgers at GB 9/19
		PASSING
Attempts	34	C. Henne vs. MIA 9/12
Completions2		C. Henne vs. MIA 9/12
Percentage (min. 20 attempts)6		A. Rodgers at GB 9/19
Yards2		A. Rodgers at GB 9/19
Long	34	A. Rodgers at GB 9/19
Touchdowns2	2	A. Rodgers at GB 9/19
		RECEIVING
Receptions	3	B. Marshall vs. MIA 9/12
Yards1	103	J. Finley at GB 9/19
Average (min. 3 rec.)2		J. Finley at GB 9/19
Long		J. Finley at GB 9/19
Touchdowns1		D. Driver at GB 9/19; J. Jones at GB 9/19
		SPECIAL TEAMS
Punts7	7	B. Fields vs. MIA 9/12
In 20		B. Fields vs. MIA 9/12 B. Fields vs. MIA 9/12
		B. Fields vs. MIA 9/12
Longest Punt	3	T. Williams at GB 9/19
Punt Return Yards		T. Williams at GB 9/19
Long Punt Return		T. Williams at GB 9/19
Kickoff Return Attempts2		J. Nelson at GB 9/19
Kickoff Return Yards6		J. Nelson at GB 9/19
Kickoff Return Average		J. Nelson at GB 9/19
Long Kickoff Return		J. Nelson at GB 9/19
PATs Made		M. Crosby at GB 9/19
PATs Attempted		M. Crosby at GB 9/19
Field Goals Made2	2	D. Carpenter vs. MIA 9/12; M. Crosby at GB 9/19
Field Goals Attempted		D. Carpenter vs. MIA 9/12
Longest Field Goal		M. Crosby at GB 9/19

2010 DEFENSIVE SUMMARIES

September 12, 2010 Bills vs. Dolphins Score: 10-15 (L)

Top Tacklers	Sacks	INTs	Forced Fumbles	Recovered Fumbles	Touchdowns
D. Florence (10)	P. Posluszny (1.0)				
D. Whitner (9)	C. Ellis (1.0)				
P. Posluszny (8)	B. Scott (1.0)				
A. Davis (8)	× ,				
K. Williams (7)					
C. Kelsay (7)					
M. Stroud (7)					
K. Ellison (6)					
			er 19, 2010 Packers		

Score: 34-7 (L)

Тор			Forced	Recovered	
Tacklers	Sacks	INTs	Fumbles	Fumbles	Touchdowns
C. Kelsay (8)			A. Davis (1)		
A. Davis (7)			L. McKelvin (1)		
D. Edwards (5)					
K. Ellison (4)					
L. McKelvin (4)					

J. Byrd (4)

Buffalo Bills 2010 Defensive and Special Teams Statistics (Per Gamebook Stats)

DEFENSIVE "	TACKLES			
PLAYER	Solo	Assist	TFL	TOTAL
A. Davis	7	8	0	15
C. Kelsay	10	5	0	15
D. Florence	11	1	0	12
D. Whitner	5	7	0	12
M. Stroud	4	6	1	11
K. Williams	6	4	1	11
K. Ellison	10	0	0	10
D. Edwards	7	2	1	10
P. Posluszny	6	2	1	9
B. Scott	3	2	2	7
C. Ellis	3	2	1	6
T. McGee	3	2	1	6
Sp. Johnson	3	3	0	6
L. McKelvin	4	1	1	6
G. Wilson	4	1	0	5
J. Byrd	3	1	0	4
R. Corner	1	1	0	2
T. Troup	1	1	0	2
A. Maybin	1	1	0	2
F. Jackson	0	1	0	1
L. Evans	1	0	0	1
R. Parrish	1	0	0	1
A. Ayodele	0	1	0	1
R. Torbor	0	1	0	1
TOTAL	94	53	9	156
DEFENSIVE TOUCH	DOWNS			
TOTAL				
SAFETY				
TOTAL				
INTERCEPTIONS				
TOTAL				
DEFENSIVE FUMBL	E RECOVE	ERIES		
TOTAL				
DEFENSIVE FORCE		S		
A. Davis	1			
L. McKelvin	1			
TOTAL	2			

SPECIAL T	EAMS TA	CKLES	
PLAYER	Solo	Assist	TOTAL
A. Moats	2	0	2
K. Ellison	2	0	2
R. Corner	2	0	2
C. McIntyre	1	0	1
G. Sanborn	1	0	1
G. Wilson	1	0	1
TOTAL	9	0	9
PASSES DEFENS	ED		
L. McKelvin	2		
D. Florence	1		
Sp. Johnson	1		
T. Troup	1		
K. Ellison	1		
T. McGee	1		
TOTAL	7		
QUARTERBACK S	SACKS		
B. Scott	1		
C. Ellis	1		
P. Posluszny	1		
TOTAL	3		

2010 SCORING DRIVES

9/12/10 vs. Miami Dolphins

Drive	Time/Quarter	Result
8 plays – 27 yards, 4:04	7:08/2	R. Lindell 51 yd. Field Goal
10 plays – 80 yards, 4:19	5:13/4	R. Parrish 31 yd. pass from T. Edwards (R. Lindell kick)

Result

9/19/10 at Green Bay Packers

Time/Quarter

Drive 8 plays – 80 yards, 4:22


8:32/2

F. Jackson 3 yd. run (R. Lindell kick)

2010 GAME-BY-GAME TEAM OFFENSE

			IST DC			2 # d		VNS		L OFFE		DI	SHING				в	ASSING						-TDs		PA		ΡΑΤ	
	_															-				-									
Date	Game	тот	R	P	Pn	Att	Cnv	РСТ	Yds	Ply	Avg	Yds	Ply	Avg	Net	Sk	Lst	Grs	Att	Com	In	PTS	R	P	S/D	KIC	.к	RUSH	<u> </u>
S 12	v MIA	9	3	6	0	14	3	21.4%	166	54	3.1	50	17	2.9	116	3 -	23	139	34	18	0	10	0	I	0	Ι-	I	0 -	0 (
S 19	@ GB	14	9	4	- 1	12	4	33.3%	186	54	3.4	124	32	3.9	62	4 -	40	102	18	11	2	7	I.	0	0	Ι-	I	0 -	0 (
S 26	@ NE																												
O 3	v NYJ																												
O 10	v JAX																												
O 24	@ BAL																												
O 31	@ KC																												
N 7	v CHI																												
N 14	v DET																												
N 21	@ CIN																												
N 28	v PIT																												
	@ MIN																												
	v CLE																												
D 19	@ MIA																												
D 26	v NE																												
12	@ NYJ																												
2010) TOTALS	23	12	10	I	26	7	26.9 %	352	108	3.3	174	49	3.6	178	7 -	63	241	52	29	2	17	I	1	0	2 -	2	0 -	0 0
AVG.	PER GAME	11.5	6.0	5.0	0.5	I			176.0	54.0	,	87.0	24.5		89.0	3.5	31.5	120.5	26.0	14.5	1.0	8.5							

			PUNT F	RET.	Γ	KO R	ET.
Date	Game		No -	Yds		No -	Yds
S 12	v MIA		3 -	30		Ι-	11
S 19	@ GB		Ι-	0		7 -	192
S 26	@ NE						
O 3	v NYJ						
O 10	v JAX						
O 24	@ BAL						
O 31	@ KC						
N 7	v CHI						
N 14	v DET						
N 21	@ CIN						
N 28	v PIT						
D 5	@ MIN						
D 12	v CLE						
D 19	@ MIA						
D 26	v NE						
J 2	@ NYJ						
2010) TOTALS		4 -	30		8 -	203
AVG.	PER GAME	-		15.0	_		101.5



9 - 70 4.5 35.0

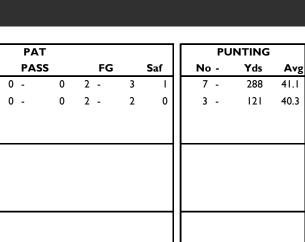
26:06

I- 0

2010 GAME-BY-GAME TEAM DEFENSE

		I	ST DO	WNS		3rd	DOV	VNS	ΤΟΤΑ	_ DEFE	NSE	RU	SHING				P	ASSING						TDs		PA	Т	PAT	г
Date	Game	тот	R	Р	Pn	Att	Cnv	РСТ	Yds	Ply	Avg	Yds	Ply	Avg	Net	Sk	Lst	Grs	Att	Com	In	PTS	R	Р	S/D	KI	СК	RUSI	н
S 12	v MIA	19	10	9	0	18	8	44.4%	296	73	4.1	132	36	3.7	164	3 -	18	182	34	21	0	15	Ι	0	0	۱ -	I	0 -	0 (
S 19	@ GB	18	4	14	0	12	7	58.3%	346	56	6.2	91	27	3.4	255	0 -	0	255	29	19	0	34	2	2	0	4 -	4	0 -	0 (
S 26	@ NE																												
O 3	v NYJ																												
O 10	v JAX																												
O 24	@ BAL																												
O 3 I	@ KC																												
N 7	v CHI																												
N 14	v DET																												
N 21	@ CIN																												
N 28	v PIT																												
D 5	@ MIN																												
D 12	v CLE																												
D 19	@ MIA																												
D 26	v NE																												
J 2	@ NYJ																												
2010) TOTALS	37	14	23	0	30	15	50.0%	642	129	5.0	223	63	3.5	419	3 -	18	437	63	40	0	49	3	2	0	5 -	5	0 -	0 (
AVG.	PER GAME	18.5	7.0	11.5	-				321.0	64.5		111.5	31.5		209.5	1.5	9.0	218.5	31.5	20.0	-	24.5							

			PUNT F	RET.	KO R	ET.
Date	Game		No -	Yds	No -	Yds
S I 2	v MIA		2 -	9	2 -	27
S 19	@ GB		3 -	22	2 -	61
S 26	@ NE					
O 3	v NYJ					
O 10	v JAX					
O 24	@ BAL					
O 31	@ KC					
N 7	v CHI					
N 14	v DET					
N 21	@ CIN					
N 28	v PIT					
D 5	@ MIN					
D 12	v CLE					
D 19	@ MIA					
D 26	v NE					
J 2	@ NYJ					
2010) TOTALS		5 -	31	4 -	88
AVG.	PER GAME	-		15.5		44.0



0 - 0 4 - 5 1 5.0 204.5

PEN			Poss.
No -	Yds		Time
3 -	15		37:08
6 -	49		30:56
9 -	64		
	32.0		33:54
1.5	52.0		55.54

2010 GAME-BY-GAME RUSHING

	23	MARSH					22 EB	ED JACI				F 1	TRENT				Г		21 C I	. SPILL	ED	1
Date Game						٨+				тр						тр		Bec				тр
Date Game S I 2 v MIA	Att 3	Yds	Avg 4.3	15	TD 0	At 4			2 LG 9	TD	_	2	Yds 12	Avg 6.0	8	TD		Rec 7	Yds 6	Avg 0.9	6	TD 0
S 19 @ GB	17	64	3.8	14	0	9	39	4.3	11	I		3	12	4.0	7	0		Ι	3	3.0	3	0
S 26 @ NE																						
																	- H					
O 24 @ BAL																						
O 31 @ KC																						
N 7 v CHI																	⊢					
N I4 V DET																						
N 21 @ CIN																						
N 28 v PIT																						
D 5 @ MIN																						
D I2 v CLE																						
D 19 @ MIA																						
D 26 v NE																						
J 2 @ NYJ																	L					
2010 TOTALS	20	77	3.9	15	0	13	58	8 4.5	11	I		5	24	4.8	8	0	L	8	9	1.1	6	0
	(70	2470	4.0	F.4 .	17	(20	1001	4.5	42	(20/	4.2	20	2	Г					
NFL CAREER	670	2678	4.0	56 t	17	438	1991	4.5	43	6		9	296	4.3	20	3		8	9	1.1	6	0
w/BUFFALO																						
		I ROSC		RRISH			38 COI	REY McI	NTYRE			8	BRIAN	MOOF	RMAN							
Date Game	Rec	I ROSC Yds			тр	At		REY McI s Avg		тр	R	8 ec	BRIAN Yds			TD						
Date Game S I 2 v MIA			OE PA Avg		TD	At		REY McI s Avg 			R		BRIAN Yds	MOOF Avg		TD 0						
S I 2 v MIA			Avg 		тD 0	At	t Yd	s Avg	LG		R	ec	Yds	Avg	LG							
S I 2 v MIA S I 9 @ GB	Rec	Yds	Avg	LG			t Yd	s Avg 	LG	TD	R	ec	Yds	Avg 0.0	LG							
S 12 v MIA S 19 @ GB S 26 @ NE	Rec	Yds	Avg 	LG			t Yd	s Avg 	LG	TD	R	ec	Yds	Avg 0.0	LG							
S I 2 v MIA S I 9 @ GB S 26 @ NE O 3 v NYJ	Rec	Yds	Avg 	LG			t Yd	s Avg 	LG	TD	R	ec	Yds	Avg 0.0	LG							
S 12 v MIA S 19 @ GB S 26 @ NE O 3 v NYJ O 10 v JAX	Rec	Yds	Avg 	LG			t Yd	s Avg 	LG	TD	R	ec	Yds	Avg 0.0	LG							
S 12 v MIA S 19 @ GB S 26 @ NE O 3 v NYJ O 10 v JAX O 24 @ BAL	Rec	Yds	Avg 	LG			t Yd	s Avg 	LG	TD	R	ec	Yds	Avg 0.0	LG							
S 12 v MIA S 19 @ GB S 26 @ NE O 3 v NYJ O 10 v JAX O 24 @ BAL O 31 @ KC	Rec	Yds	Avg 	LG			t Yd	s Avg 	LG	TD	R	ec	Yds	Avg 0.0	LG							
S 12 v MIA S 19 @ GB S 26 @ NE O 3 v NYJ O 10 v JAX O 24 @ BAL O 31 @ KC N 7 v CHI	Rec	Yds	Avg 	LG			t Yd	s Avg 	LG	TD	R	ec	Yds	Avg 0.0	LG							
S I 2 v MIA S I 9 @ GB S 26 @ NE O 3 v NYJ O 10 v JAX O 24 @ BAL O 31 @ KC N 7 v CHI N 14 v DET	Rec	Yds	Avg 	LG			t Yd	s Avg 	LG	TD	R	ec	Yds	Avg 0.0	LG							
S 12 v MIA S 19 @ GB S 26 @ NE O 3 v NYJ O 10 v JAX O 24 @ BAL O 31 @ KC N 7 v CHI N 14 v DET N 21 @ CIN	Rec	Yds	Avg 	LG			t Yd	s Avg 	LG	TD	R	ec	Yds	Avg 0.0	LG							
S 12 v MIA S 19 @ GB S 26 @ NE O 3 v NYJ O 10 v JAX O 24 @ BAL O 31 @ KC N 7 v CHI N 14 v DET N 21 @ CIN N 28 v PIT	Rec	Yds	Avg 	LG			t Yd	s Avg 	LG	TD	R	ec	Yds	Avg 0.0	LG							
S I 2 v MIA S I 9 @ GB S 26 @ NE O 3 v NYJ O 10 v JAX O 24 @ BAL O 31 @ KC N 7 v CHI N 14 v DET N 21 @ CIN N 28 v PIT D 5 @ MIN	Rec	Yds	Avg 	LG			t Yd	s Avg 	LG	TD	R	ec	Yds	Avg 0.0	LG							
S 12 v MIA S 19 @ GB S 26 @ NE O 3 v NYJ O 10 v JAX O 24 @ BAL O 31 @ KC N 7 v CHI N 14 v DET N 21 @ CIN N 28 v PIT D 5 @ MIN D 12 v CLE	Rec	Yds	Avg 	LG			t Yd	s Avg 	LG	TD	R	ec	Yds	Avg 0.0	LG							
S 12 v MIA S 19 @ GB S 26 @ NE O 3 v NYJ O 10 v JAX O 24 @ BAL O 31 @ KC N 7 v CHI N 14 v DET N 21 @ CIN N 28 v PIT D 5 @ MIN D 12 v CLE D 19 @ MIA	Rec	Yds	Avg 	LG			t Yd	s Avg 	LG	TD	R	ec	Yds	Avg 0.0	LG							
S 12 v MIA S 19 @ GB S 26 @ NE O 3 v NYJ O 10 v JAX O 24 @ BAL O 31 @ KC N 7 v CHI N 14 v DET N 21 @ CIN N 28 v PIT D 5 @ MIN D 12 v CLE D 19 @ MIA D 26 v NE	Rec	Yds	Avg 	LG			t Yd	s Avg 	LG	TD		ec	Yds	Avg 0.0	LG							
S 12 v MIA S 19 @ GB S 26 @ NE O 3 v NYJ O 10 v JAX O 24 @ BAL O 31 @ KC N 7 v CHI N 14 v DET N 21 @ CIN N 28 v PIT D 5 @ MIN D 12 v CLE D 19 @ MIA	Rec	Yds	Avg 	LG			t Y d	s Avg	2 2	TD		ec	Yds	Avg 0.0	LG							
S 12 v MIA S 19 @ GB S 26 @ NE O 3 v NYJ O 10 v JAX O 24 @ BAL O 31 @ KC N 7 v CHI N 14 v DET N 21 @ CIN N 28 v PIT D 5 @ MIN D 12 v CLE D 19 @ MIA D 26 v NE J 2 @ NYJ 2010 TOTALS	Rec	Yds 4	Avg 4.0 4.0	LG 4 4	0		t Y d	s Avg	2 2	0		ec	Yds 0	Avg 0.0 	LG 0	0						
S 12 v MIA S 19 @ GB S 26 @ NE O 3 v NYJ O 10 v JAX O 24 @ BAL O 31 @ KC N 7 v CHI N 14 v DET N 21 @ CIN N 28 v PIT D 5 @ MIN D 12 v CLE D 19 @ MIA D 26 v NE J 2 @ NYJ 2010 TOTALS		Yds 4	Avg 4.0	LG 4 4	0		t Yd 2 2 2 36	2 2.0 2 2.0	2 2 2 2 2 25	TD 0		ec	Yds 0	Avg 0.0 	LG 0	0						
S 12 v MIA S 19 @ GB S 26 @ NE O 3 v NYJ O 10 v JAX O 24 @ BAL O 31 @ KC N 7 v CHI N 14 v DET N 21 @ CIN N 28 v PIT D 5 @ MIN D 12 v CLE D 19 @ MIA D 26 v NE J 2 @ NYJ 2010 TOTALS	Rec	Yds 4	Avg 4.0 4.0	LG 4 4	0		t Yd 2 2 2 36	2 2.0 2 2.0	2 2 2 2 2 25	0		ec	Yds 0	Avg 0.0 0.0	LG 0	0						

Shaded rows indicates games started

2010 GAME-BY-GAME PASSING

Rate 73.0 37.0

58.3 76.8

							5 T F	RENT ED	WARD:	5			
Date	Game		GP	GS	Att	Com	Pct.	Yds	LG	TD	INT	Sck /	Yds
S 12	v MIA		*	*	34	18	52.9	139	31 t	I	0	3 -	23
S 19	@ GB		*	*	18	11	61.1	102	21	0	2	4 -	40
S 26	@ NE												
O 3	v NYJ												
O 10	v JAX												
O 24	@ BAL												
O 31	@ KC												
N 7	v CHI												
N 14	v DET												
N 21	@ CIN												
N 28	v PIT												
D 5	@ MIN												
D 12	v CLE												
D 19	@ MIA												
D 26	v NE												
J 2	@ NYJ												
201	0 TOTALS]	2	2	52	29	55.8	241	31	I	2	7 -	63
NF	L CAREER	1 1	34	32	878	535	60.9	5739	70 t	25	27	65 -	450
w/	BUFFALO] '		<u> </u>									

					(OPPONE	INTS					
Date	Game	Passer	Att	Comp	Pct.	Yds	LG	TD	INT	Sck /	Yds	Rate
S 2	v MIA	Henne	34	21	61.8	182	21	0	0	3 -	18	75.9
S 19	@ GB	Rodgers	29	19	65.5	255	34	2	0	0 -	0	116.3
S 26	@ NE											
O 3	v NYJ											
O 10	v JAX											
O 24	@ BAL											
O 31	@ KC											
N 7	v CHI											
N 14	v DET											
N 21	@ CIN											
N 28	v PIT											
D 5	@ MIN											
D 12	v CLE											
D 19	@ MIA											
D 26	v NE											
J 2	@ NYJ											
201	0 TOTALS		63	40	63.5	437	34	2	0	3 -	18	94.5

2010 GAME-BY-GAME RECEIVING

		21 C.J.	SPILL	.ER			13 STEV	/E JOH	NSON			ROSC	OE P/	ARRISH	1	Γ		83 LE	E EVA	NS	
Date Game	Rec		Avg		TD	Rec		Avg		TD	Rec	Yds	Avg	LG	TD		Rec	Yds	Avg	LG	TD
S I 2 v MIA	4	8	2.0	9	0	3	40	13.3	19	0	2	35	17.5	3l t	I		4	34	8.5	16	0
S I 9 @ GB	4	23	5.8	7	0	3	31	10.3	15	0	2	34	17.0	21	0						
S 26 @ NE																					
O 3 v NYJ																					
O I 0 v JAX																					
O 24 @ BAL																					
O 31 @ KC																					
N 7 v CHI																L					
N I4 v DET																					
N 21 @ CIN																					
N 28 v PIT																					
D 5 @ MIN																					
D I 2 v CLE																					
D 19 @ MIA																					
D 26 v NE																					
J 2 @ NYJ																					
2010 TOTALS	8	31	3.9	9	0	6	71	11.8	19	0	4	69	17.3	3l t	Ι	l L	4	34	8.5	16	0
NFL CAREER	8	31	3.9	9	0	18	183	10.2	21	2	104	1155	11.1	5l t	6	Г	344	5390	15.7	85 t	39
w/BUFFALO		51	5.7				105	10.2				1155		51 2			511	3370	10.7	05 1	
WIDOITALO																					
W/DOTTALO	8	36 DAVI	D NEL	SON		8	8 JONA	THAN S	STUPA	۲		22 FRE	D JAC	KSON		I					
Date Game	ہ Rec	Yds	Avg	LG	TD	8 Rec		THAN S		۲ TD	Rec	Yds	Avg	LG	TD						
Date Game S 12 v MIA					TD 0		Yds	Avg	LG				Avg	LG	TD 0						
Date Game S 12 v MIA S 19 @ GB	Rec	Yds	Avg	LG			Yds	s Avg	LG		Rec	Yds	Avg	LG							
Date Game S 12 v MIA S 19 @ GB S 26 @ NE	Rec	Yds	Avg 7.3	LG		Rec	Yds	Avg	LG	TD	Rec	Yds	Avg	LG							
Date Game S 12 v MIA S 19 @ GB S 26 @ NE O 3 v NYJ	Rec	Yds	Avg 7.3	LG		Rec	Yds	Avg	LG	TD	Rec	Yds	Avg	LG							
Date Game S I 2 v MIA S I 9 @ GB S 26 @ NE O 3 v NYJ O I 0 v JAX	Rec	Yds	Avg 7.3	LG		Rec	Yds	Avg	LG	TD	Rec	Yds	Avg	LG							
Date Game S I2 v MIA S I9 @ GB S 26 @ NE O 3 v NYJ O 10 v JAX O 24 @ BAL	Rec	Yds	Avg 7.3	LG		Rec	Yds	Avg	LG	TD	Rec	Yds	Avg	LG							
Date Game S 12 v MIA S 19 @ GB S 26 @ NE O 3 v NYJ O 10 v JAX O 24 @ BAL O 31 @ KC	Rec	Yds	Avg 7.3	LG		Rec	Yds	Avg	LG	TD	Rec	Yds	Avg	LG							
Date Game S I2 v MIA S I9 @ GB S 26 @ NE O 3 v NYJ O 10 v JAX O 24 @ BAL O 31 @ KC N 7 v CHI	Rec	Yds	Avg 7.3	LG		Rec	Yds	Avg	LG	TD	Rec	Yds	Avg	LG							
Date Game S I2 v MIA S I9 @ GB S 26 @ NE O 3 v NYJ O 10 v JAX O 24 @ BAL O 31 @ KC N 7 v CHI N 14 v DET	Rec	Yds	Avg 7.3	LG		Rec	Yds	Avg	LG	TD	Rec	Yds	Avg	LG							
Date Game S 12 v MIA S 19 @ GB S 26 @ NE O 3 v NYJ O 10 v JAX O 24 @ BAL O 31 @ KC N 7 v CHI N 14 v DET N 21 @ CIN	Rec	Yds	Avg 7.3	LG		Rec	Yds	Avg	LG	TD	Rec	Yds	Avg	LG							
Date Game S 12 v MIA S 19 @ GB S 26 @ NE O 3 v NYJ O 10 v JAX O 24 @ BAL O 31 @ KC N 7 v CHI N 14 v DET N 21 @ CIN N 28 v PIT	Rec	Yds	Avg 7.3	LG		Rec	Yds	Avg	LG	TD	Rec	Yds	Avg	LG							
Date Game S 12 v MIA S 19 @ GB S 26 @ NE O 3 v NYJ O 10 v JAX O 24 @ BAL O 31 @ KC N 7 v CHI N 14 v DET N 21 @ CIN N 28 v PIT D 5 @ MIN	Rec	Yds	Avg 7.3	LG		Rec	Yds	Avg	LG	TD	Rec	Yds	Avg	LG							
Date Game S I2 v MIA S I9 @ GB S 26 @ NE O 3 v NYJ O 10 v JAX O 24 @ BAL O 31 @ KC N 7 v CHI N 14 v DET N 21 @ CIN N 28 v PIT D 5 @ MIN D 12 v CLE	Rec	Yds	Avg 7.3	LG		Rec	Yds	Avg	LG	TD	Rec	Yds	Avg	LG							
Date Game S I2 v MIA S I9 @ GB S 26 @ NE O 3 v NYJ O 10 v JAX O 24 @ BAL O 31 @ KC N 7 v CHI N 14 v DET N 21 @ CIN N 28 v PIT D 5 @ MIN D 12 v CLE D 19 @ MIA	Rec	Yds	Avg 7.3	LG		Rec	Yds	Avg	LG	TD	Rec	Yds	Avg	LG							
Date Game S 12 v MIA S 19 @ GB S 26 @ NE O 3 v NYJ O 10 v JAX O 24 @ BAL O 31 @ KC N 7 v CHI N 14 v DET N 21 @ CIN N 28 v PIT D 5 @ MIN D 12 v CLE D 19 @ MIA D 26 v NE	Rec	Yds	Avg 7.3	LG		Rec	Yds	Avg	LG	TD	Rec	Yds	Avg	LG							
Date Game S 12 v MIA S 19 @ GB S 26 @ NE O 3 v NYJ O 10 v JAX O 24 @ BAL O 31 @ KC N 7 v CHI N 14 v DET N 21 @ CIN N 28 v PIT D 5 @ MIN D 12 v CLE D 19 @ MIA D 26 v NE J 2 @ NYJ	8ec	Yds 22	Avg 7.3 	<u>LG</u> 9	0	2	<u>Yds</u> 14	5 Avg 7.0	LG	TD	2	Y ds 0	Avg 0.0 	LG	0						
Date Game S 12 v MIA S 19 @ GB S 26 @ NE O 3 v NYJ O 10 v JAX O 24 @ BAL O 31 @ KC N 7 v CHI N 14 v DET N 21 @ CIN N 28 v PIT D 5 @ MIN D 12 v CLE D 19 @ MIA D 26 v NE	Rec	Yds	Avg 7.3	LG		Rec	Yds	5 Avg 7.0	LG	TD	Rec	Yds	Avg	LG							
Date Game S 12 v MIA S 19 @ GB S 26 @ NE O 3 v NYJ O 10 v JAX O 24 @ BAL O 31 @ KC N 7 v CHI N 14 v DET N 21 @ CIN N 28 v PIT D 5 @ MIN D 12 v CLE D 19 @ MIA D 26 v NE J 2 @ NYJ	8ec	Yds 22	Avg 7.3 	<u>LG</u> 9	0	2	<u>Yds</u> 14	5 Avg 7.0 7.0	LG	TD	2	Y ds 0	Avg 0.0 	LG	0						

Shaded rows indicates games started

2010 GAME-BY-GAME PUNTING

		Г				8 E		100RM	AN											
					Gross	Net		Ret	In			Punt	Seque	ence						
Date	Game		No	Yds	Avg	Avg.	тв	Yds	20	LG	Blk			Return	1					
S I 2	v MIA		7	298	42.6	38.4	I	9	I	53	0	35	36	42	35	49	53	48		
												d	3	fc	fc	tb	6	d		
S 19	@ GB		5	232	46.4	38.0	I	22	Ι	51	0	51	49	36	48	48				
		⊢										9	6	fc	tb	7				
S 26	@ NE																			
O 3	v NYJ	╞																		
03	VINIJ																			
0 10	v JAX	╘┣																		
	· ,																			
O 24	@ BAL																			
O 31	@ KC																			
		⊢																		
N 7	v CHI																			
NI 14	v DET	╞																		
11 14	V DLI																			
N 21	@ CIN	• -																		
	J																			
N 28	v PIT																			
D 5	@ MIN																			
.	015	⊦⊦																		
D 12	v CLE																			
D 19	@ MIA	·⊦																		
	W THA																			
D 26	v NE																			
J 2	@ NYJ																			
201	0 TOTALS		12	530	44.2	38.3	2	31	2	53	0									
N/			712	21057	42.4		(2)	20.45	201	0.1	, 1	1								
NF	L CAREER	L	712	31054	43.6	37.7	62	2945	206	84	I									

2010 GAME-BY-GAME KICKING

						9 RIA		DELL				Г	8 B.M	OOR	MAN
			PA	т	FG	-									
Date Game		Pts.	Made	Att	Made	Att	LG	FG Sequence	КО	ΕZ	ТВ		ко	EZ	тв
S I 2 v MIA		4	I	I	I	2	51	51G, 63sh	3	I	I		I	0	0
S 19 @ GB		'	I	I	0	0			2	I	0				
S 26 @ NE															
O 3 v NYJ O 10 v JAX												 -			
O 24 @ BAI															
031 @KC															
N 7 v CHI															
N I4 v DET															
N 21 @ CIN	1														
N 28 v PIT															
D 5 @ MIN	1											 -			
D I2 V CLE															
D 19 @ MIA D 26 v NE	`														
J2 @NY															
2010 TOTA		5	2	2		2	51		5	2	1	-	1	0	0
				100.0%		50.0%		l				L			
NFL CAREE	R	1010	308	308	234	290	56								
				100.0%		80.7%									
W/BUFFAL	o T	740	212	212	176	212	56								
				100.0%		83.0%		I							
						OPF	PONE	NTS							
			PA	т	FG										
Date Game		Pts.	Made	Att	Made	Att	LG		Kicke			ко	ΕZ	ТВ	
S I 2 v MIA		7	I	I	2	3	43	32G, 46wr, 43G	Carpe			4	2	2	
S 19 @ GB		10	4	4	2	2	44	44G, 24G	Crosb	у		7	I	0	
S 26 @ NE															
O 3 v NYJ O 10 v JAX															
O 24 @ BAI															
031 @KC															
N 7 v CHI															
N I4 v DET															
N 21 @ CIN	1														
N 28 v PIT															
D 5 @ MIN	1	L													
D I2 V CLE															
D 19 @ MIA D 26 v NE	`														
J 2 @ NY															
2010 TOTA		17	5	5	4	5	44					11	3	2	
			-	100.0%	-	80.0%		l					-	-	

100.0% 80.0%


2010 GAME-BY-GAME PUNT RETURNS

		Γ		II ROS	COE P	ARRIS	SH	
Date	Game		No	Yds	Avg	LG	FC	TD
S 12	v MIA	1 [3	30	10.0	19	0	0
S 19	@ GB		I	0	0.0	0	I	0
S 26	@ NE							
O 3	v NYJ							
O 10	v JAX	1 [
O 24	@ BAL							
O 31	@ KC							
N 7	v CHI							
N 14	v DET	1 [
N 21	@ CIN							
N 28	v PIT							
D 5	@ MIN							
D 12	v CLE	1 [
D 19	@ MIA							
D 26	v NE							
J 2	@ NYJ							
2010	0 TOTALS		4	30	7.5	19	I	0
NFL	CAREER	וו	122	1475	12.1	82 t	44	3
w/l	BUFFALO	וי						

2010 GAME-BY-GAME KICKOFF RETURNS

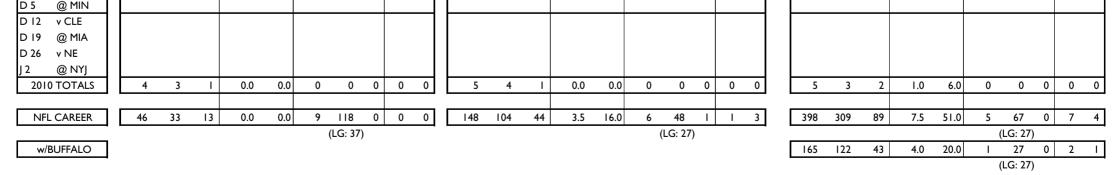
			21 C.J	SPILL	ER			I	9 DON	ALD JC	NES	
Date	Game	No	Yds	Avg	LG	TD		No	Yds	Avg	LG	TD
S 12	v MIA	I	11	11.0	П	0						
S 19	@ GB	6	174	29.0	41	0		I	18	18.0	18	0
S 26	@ NE											
O 3	v NYJ											
O 10	v JAX											
O 24	@ BAL											
O 31	@ KC											
N 7	v CHI											
N 14	v DET											
N 21	@ CIN											
N 28	v PIT											
D 5	@ MIN											
D 12	v CLE											
D 19	@ MIA											
D 26	v NE											
J 2	@ NYJ											
2010) TOTALS	7	185	26.4	41	0	[I	18	18.0	18	0
NFL	CAREER	7	185	26.4	41	0		I	18	18.0	18	0
w/E	BUFFALO						-					

2010 GAME-BY-GAME DEFENSIVE STATS (DEFENSIVE BACKS)



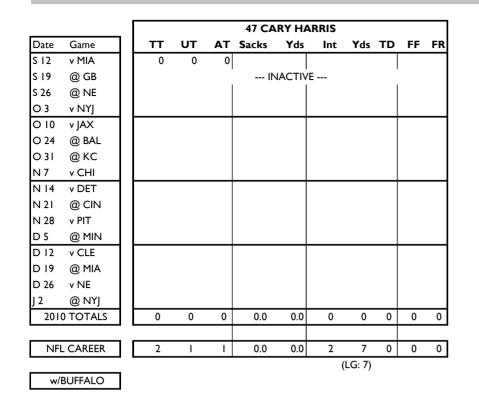
Shaded rows indicates games started

					31 JA	IRUS E	BYRD								37 GEOF	RGEW	/ILSON								43 BR	YAN SO	сотт			
Date	Game	тт	UΤ	AT	Sacks	Yds	Int	Yds	TD	FF	FR	тт	UT	AT	Sacks	Yds	Int	Yds	TD	FF	FR	тт	UT	AT	Sacks	Yds	Int	Yds	TD	FF
S 12	v MIA	0	0	0								5	4	I								2	Ι	I	1.0	6.0				
S 19	@ GB	4	3	1								0	0	0								3	2	1						
S 26	@ NE																													
O 3	v NYJ																													
O 10	v JAX																													
O 24	@ BAL																													
O 31	@ KC																													
N 7	v CHI																													
N 14	v DET																													
N 21	@ CIN																													
N 28	v PIT																													
															1															



2010 GAME-BY-GAME DEFENSIVE STATS (DEF. BACKS cont.)

Shaded rows indicates games started



O 31 @ KC

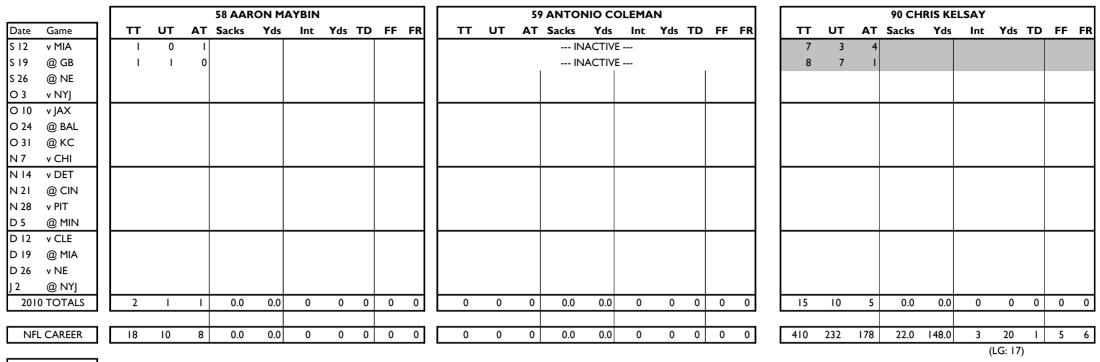
2010 GAME-BY-GAME DEFENSIVE STATS (LINEBACKERS)

Shaded rows indicates games starte	Shaded	rows	indicates	games	starte
------------------------------------	--------	------	-----------	-------	--------

				50 A		ODELE				ר ר				51 PAUL	POSL	USZN	Y							52 AR	THUR	MOATS				
Date Game	тт	U		Sacks	Yds	Int	Yds	TD	FF FF	R	тт	UT	АТ	Sacks	Yds	Int	Yds	TD	FF F	R	тт	UΤ	АТ	Sacks	Yds	Int	Yds	TD	FF	FR
S I 2 v MIA					INACTI	√E				ור	8	6	2	1.0	6.0						0	0	0							
S I 9 @ GB		()	1										IN	IACTIVE						0	0	0							
S 26 @ NE																														
O 3 v NYJ																														
O 10 v JAX										1 [
O 24 @ BAL																														
O 31 @ KC																														
N 7 v CHI																														
N I4 v DET										ן ר																				
N 21 @ CIN																														
N 28 v PIT																														
D 5 @ MIN																														
D I 2 v CLE										ן ר																				
D 19 @ MIA																														
D 26 v NE																														
J 2 @ NYJ																														
2010 TOTALS	- 1	0	I	0.0	0.0	0	0	0	0 0		8	6	2	1.0	6.0	0	0	0	0	0	0	0	0	0.0	0.0	0	0	0	0	0
																				_										
NFL CAREER	614	479	135	9.5	60.5		68	0	9 10		273	203	70	2.0	16.0	4		0	4	L	0	0	0	0.0	0.0	0	0	0	0	0
				_			(LG: 22)			-							(LG: 17)													
w/BUFFALO	I	0		0.0	0.0	0	0	0	0 0																					
				53 RE	GGIE T	ORBOI	2			ר ו				54 AN	DRA D	AVIS								56 KE	TH EL	LISON				_
Date Game	ТТ	U	- A1	Sacks	Yds	Int	Yds	TD	FF FF	R	тт	UT	АТ	Sacks	Yds	Int	Yds [·]	TD	FF F	R	тт	UΤ	АТ	Sacks	Yds	Int	Yds	TD	FF	FR
S I 2 v MIA					INACTI	√E				1 1	8	2	6								6	6	0							_
S 19 @ GB	1	()	ı							7	5	2						1		4	4	0							
S 26 @ NE																														
O 3 v NYJ																														
O 10 v JAX										11																				
O 24 @ BAL																														

N 7 v CHI																														
N I4 v DET																														
N 21 @ CIN																														
N 28 v PIT																														
D 5 @ MIN																														
D I 2 v CLE																				1										
D 19 @ MIA																														
D 26 v NE																														
J 2 @ NYJ																														
2010 TOTALS	1	0	I	0.0	0.0	0	0	0	0	0	15	7	8	0.0	0.0	0	0	0	I 0		10	10	0	0.0	0.0	0	0	0	0	0
																														_
NFL CAREER	201	146	55	6.5	48.0	2	37	0	4	2	747	523	224	12.0	87.0	8	72	0	52		261	168	93	2.0	8.0	2	11	0	0	2
							(LG: 37))									(LG: 30)			_						(LG: 7)			_
w/BUFFALO	1	0	I	0.0	0.0	0	0	0	0	0	15	7	8	0.0	0.0	0	0	0	I 0											

2010 GAME-BY-GAME DEFENSIVE STATS (LINEBACKERS cont.)



Shaded rows indicates games started

w/BUFFALO

		ſ				93 CI	HRIS E	LLIS				
Date	Game		тт	UT	AT	Sacks	Yds	Int	Yds	TD	FF	FR
S 12	v MIA		5	3	2	1.0	6.0					
S 19	@ GB		0	0	0							
S 26	@ NE											
O 3	v NYJ											
O 10	v JAX	ſ										
O 24	@ BAL											
O 31	@ KC											
N 7	v CHI											
N 14	v DET	ſ										
N 21	@ CIN											
N 28	v PIT											
D 5	@ MIN											
D 12	v CLE	ſ										
D 19	@ MIA											
D 26	v NE											
J 2	@ NYJ											
2010) TOTALS		5	3	2	1.0	6.0	0	0	0	0	0
NFL	CAREER		13	6	7	1.0	6.0	0	0	0	0	0

w/BUFFALO

2010 GAME-BY-GAME DEFENSIVE STATS (DEFENSIVE LINE)

Shaded rows indicates games started


					91 SPEN	CER JO	OHNSC	N						9	2 ALEX	CARRI	NGTO	N							95 KY		LIAMS				
Date	Game	тт	UT	АТ	Sacks	Yds	Int	Yds	TD	FF	FR	тт	UT	AT	Sacks	Yds	Int	Yds	TD	FF	-R	тт	UT	A	Sacks	Yds	Int	Yds	TD	FF	FR
S 12	v MIA	3	2	I											IN	IACTIVE						7	3		1						
S 19	@ GB	3	1	2											IN	IACTIVE						3	3	(b l						
S 26	@ NE																														
O 3	v NYJ																														
O 10	v JAX																														
O 24	@ BAL																														
O 3 I	@ KC																														
N 7	v CHI																														

N7 VCHI								_											1										
N I4 v DET																													
N 21 @ CIN																													
N 28 v PIT																													
D 5 @ MIN																													
D I 2 v CLE																													
D 19 @ MIA																													
D 26 v NE																													
J 2 @ NYJ																													
2010 TOTALS	6	3	3	0.0	0.0	0	0 () 0	0	0	0	0	0.0	0.0	0	0	0	0 0		10	6	4	0.0	0.0	0	0	0	0	0
																			_										
NFL CAREER	251	135	116	8.0	47.0	0	0 ()	3	0	0	0	0.0	0.0	0	0	0	0 0]	315	183	132	8.0	45.5	0	0	0	2	Τ
																			-										

w/BUFFALO 107 58 49 4.0 24.0 0 0 0 1

2010 GAME-BY-GAME DEFENSIVE STATS (DEFENSIVE LINE cont.)

Shaded rows indicates games started



-						99 MAR	CUS S	TROUE)			
Date	Game		тт	UT	AT	Sacks	Yds	Int	Yds	TD	FF	FR
S 12	v MIA		7	2	5							
S 19	@ GB		3	2	1							
S 26	@ NE											
O 3	v NYJ											
O 10	v JAX											
O 24	@ BAL											
O 31	@ KC											
N 7	v CHI											
N 14	v DET											
N 21	@ CIN											
N 28	v PIT											
D 5	@ MIN											
D 12	v CLE											
D 19	@ MIA											
D 26	v NE											
J 2	@ NYJ											
2010) TOTALS		10	4	6	0.0	0.0	0	0	0	0	0
		_										
NFL	CAREER		608	391	217	26.5	174.0	0	0	0	8	6
		_										
w/E	BUFFALO		151	85	66	4.5	20.0	0	0	0	I	3

2010 BIG PLAYS

BILLS BIG PLAYS

		BILL	S 10+ YARD	RUSHI	ES	BILLS 2	0+ YARD PASSES	
Date	Game	Gain, Player	Qtr.		Drive Result	Gain, Player	Qtr.	Drive Result
512	v MIA	15, Lynch	2		FG	31t, Edwards-Parrish	4	TD-P
5 1 9	@ GB	14, Lynch	I	•	TD-R	21, Edwards-Parrish	4	Downs
		II, Lynch	2	•	TD-R			
		10, Jackson	2	•	TD-R			
		II, Jackson	4		Downs			
			5 10+ yard	rushes	5		2 20+ yard pa	sses

OPPONENTS BIG PLAYS

		OPPON	ENTS 10+ YA	RD RU	SHES	OPPONEN	TS 20+ YARD PA	SSES	
Date C	Game	Gain, Player	Qtr.		Drive Result	Gain, Player	Qtr.		Drive Result
512 v	v MIA	10, R.Brown	2	•	TD-R	21, Henne-Fasano	2	•	TD-R
		II, R.Brown	2	•	TD-R				
		17, R.Brown	4		FG				
519 @	@ GB	12, Rodgers	l	•	TD-R	34, Rodgers-Finley	l		FG
		12, Kuhn	4	• •	TD-P	32, Rodgers-Finley	I	•	TD-R
						22, Rodgers-Finley	3		TD-R
						30t, Rodgers-J.Jones	4	• •	TD-P
						21, Rodgers-Jennings	4		Punt
	I		5 10+ yard	l rushes	3		6 20+ yard	passes	

2010 GOAL TO GO

OFFEN	ISE	DE	FENSE		
Date Opponent #	Qtr. Result (pts)	Date Opponent	# Qtr.	Result	(pts)
9/19 GB 1	2 TD (7)	9/12 MIA	1 2	TD	(7)
		9/19 GB	1 1	FG	(3)
		9/19 GB	2 1	TD	(7)
		9/19 GB	3 3	TD	(7)
		9/19 GB	4 3	TD	(7)
2010 Breakdown:	1 time inside 1 touchdowns 0 Field Goals	2010 Breakdown:	4 tou	es inside chdowns Id Goal	
Scoring Percentage:	100.0% (1 of 1)	Scoring Percentage:	100.0	0% (5 of 5	5)
Failed to Score:	0.0% (0 of 1)	Failed to Score:		(0 of 5)	
TD Percentage:	100.0% (1 of 1)	TD Percentage:		% (4 of 5)	
FG Percentage:	0.0% (0 of 1)	FG Percentage:	20.09	% (1 of 5)	

2010 INSIDE THE 20

OFFEN	ISE		DE	FE	NSE		
Date Opponent #	Qtr. Result (pts)	Date	Opponent	#	Qtr.	Result	(pts)
9/19 GB 1	2 TD (7)	9/12	MIA	1	1	FG	(3)
		9/12	MIA	2	2	TD	(7)
		9/19	GB	1	1	FG	(3)
		9/19	GB	2	1	TD	(7)
		9/19	GB	3	3	TD	(7)
		9/19	GB	4	3	TD	(7)
2010 Breakdown: Scoring Percentage: Failed to Score:	1 times inside 1 touchdown 0 Field Goal 100.0% (1 of 1) 0.0% (0 of 1)	Scorin	Breakdown: g Percentage: to Score:		4 t 2 l 10 0.0	imes insi ouchdow Field Goa 0.0% (6 d	ns Ils of 6) 6)
TD Percentage: FG Percentage:	100.0% (1 of 1) 0.0% (0 of 1)		rcentage: rcentage:			.6% (4 of .3% (2 of	

THE LAST TIME...

PUNT RETURNED FOR A TD

By Bills: Roscoe Parrish vs. Seattle Seahawks, 9/7/08 (63 yards) By Opponent: Karl Williams at Tampa Bay Buccaneers, 11/26/01 (73 yards)

KICKOFF RETURNED FOR A TD

By Bills: Leodis McKelvin vs. Cleveland Browns, 11/17/08 (98 yards) By Opponent: Glenn Holt vs. Cincinnati Bengals, 11/4/07 (100 yards)

INTERCEPTION RETURNED FOR A TD

By Bills: Donte Whitner (76 yards) vs. Tampa Bay Buccaneers, 9/20/09 By Opponent: Rod Hood (26 yards) at Tennessee Titans, 11/15/09

AT LEAST TWO INTERCEPTIONS IN A GAME

By Bills: Cary Harris vs. Indianapolis Colts, 1/3/10 (2 INT) By Opponent: Will Allen at Miami Dolphins, 10/4/09 (2 INT)

FUMBLE RETURNED FOR A TD

By Bills: George Wilson vs. Miami Dolphins, 12/9/07 (20 yards) By Opponent: Shaun Ellis at New York Jets, 12/14/08 (11 yards)

PUNT BLOCKED

By Bills: Coy Wire at Miami Dolphins, 9/17/06 By Opponent: Jason Glenn vs. New York Jets, 9/8/02

PUNT BLOCK RETURNED FOR A TD

By Bills: Jason Peters at Cincinnati Bengals, 12/19/04 (in end zone – Recovered own block of P Kyle Larson) By Opponent: Cris Dishman, at Houston Oilers, 9/24/89 (7 yards - Bubba McDowell blocked John Kidd's punt)

FIELD GOAL BLOCKED

By Bills: Spencer Johnson at Atlanta Falcons, 12/27/09 By Opponent: Craig Terrill vs. Seattle Seahawks, 9/7/08

FIELD GOAL BLOCK RETURNED FOR TD

By Bills: Cornelius Bennett vs. Denver Broncos, 9/30/90 (80 yards after Nate Odomes blocked David Treadwell's att.) By Opponent: Lemar Parrish, Cincinnati Bengals, 11/8/70 (83 yards after Ken Riley blocked Grant Guthrie's att.)

EXTRA POINT BLOCKED

By Bills: Phil Hansen, at Kansas City Chiefs, 9/14/97 By Opponent: Troy Barnett, vs. New England Patriots, 11/26/95

EXTRA POINT MISSED/FAILED

By Bills: Missed – Jake Arians vs. Miami Dolphins, 11/25/02 (wide right) Failed- Steve Christie at Indianapolis Colts, 12/11/00 (thru holder's hands)

By Opponent: Missed- Doug Brien at Minnesota Vikings, 9/15/02 (2 times, both wide left)

Failed- Pete Stoyanovich vs. Miami Dolphins, 9/26/93 (bobbled snap)

TWO POINT CONVERSION ATTEMPTED and SUCCESSFUL

By Bills: Trent Edwards pass to Lee Evans at St. Louis Rams, 9/28/08 By Opponent: David Garrard quarterback sneak at Jacksonville Jaguars, 11/22/09

TWO POINT CONVERSION FAILED

By Bills: Brian Moorman pass to Ryan Denney at Jacksonville Jaguars, 11/22/09 By Opponent: Byron Leftwich pass to M. Stovall incomplete vs. Tampa Bay Buccaneers, 9/20/09

SAFETY RECORDED

By Bills: Angelo Crowell sacked Jason Campbell in End Zone at Washington, 12/2/07 By Opponent: Garrison Sanborn fumbles out of bounds in End Zone, 9/12/10

THE LAST TIME (cont'd)...

100 YARD INDIVIDUAL RUSHING GAME

By Bills: Fred Jackson (163 yards) vs. Tampa Bay Buccaneers, 9/20/09 By Opponent: Jamaal Charles (143 yards) vs. Kansas City Chiefs, 12/13/09

200 YARD INDIVIDUAL RUSHING GAME

By Bills: Fred Jackson (212 yards) vs. Indianapolis Colts, 1/3/10 By Opponent: Thomas Jones (210 yards) at New York Jets, 10/18/09

TWO 100 YARD RUSHERS IN THE SAME GAME

By Bills: Fred Jackson (115) and Marshawn Lynch (107) vs. Miami Dolphins, 12/9/07 By Opponent: Ahmad Bradshaw (151 yards) and Brandon Jacobs (145 yards) vs. New York Giants, 12/23/07

100 YARD INDIVIDUAL RECEIVING GAME

By Bills: Terrell Owens (9-197) at Jacksonville Jaguars, 11/22/09 By Opponent: Roddy White (8-139) at Atlanta Falcons, 12/27/09

200 YARD INDIVIDUAL RECEIVING GAME

By Bills: Lee Evans (11-265) at Houston Texans, 11/19/06 By Opponent: Chris Chambers (15-238) at Miami Dolphins, 12/4/05

TWO 100 YARD RECEIVERS IN THE SAME GAME

By Bills: Lee Evans (107 yards) and Roscoe Parrish (104 yards) vs. NY Jets, 9/24/06 By Opponent: Oronde Gadsden (118 yards) and Chris Chambers (101 yards) vs. Miami Dolphins, 11/25/01

300+ YARD INDIVIDUAL PASSING GAME

By Bills: JP Losman (340) at Houston Texans, 11/19/06 By Opponent: Tom Brady (378) at New England Patriots, 9/14/09

FIVE TOUCHDOWNS RUSHING

By Bills: Cookie Gilchrist vs. New York Titans, 12/8/63 By Opponent: Never accomplished

AT LEAST FOUR TOUCHDOWNS RUSHING

By Bills: Willis McGahee at Seattle Seahawks, 11/28/04 By Opponent: Clarence Williams at San Diego Chargers, 9/16/79

AT LEAST THREE TOUCHDOWNS RUSHING

By Bills: Willis McGahee at Seattle Seahawks, 11/28/04 By Opponent: Ryan Moats vs. Houston Texans, 11/01/09

AT LEAST TWO TOUCHDOWNS RUSHING

By Bills: Fred Jackson vs. Miami Dolphins, 11/29/09 By Opponents: Chris Johnson at Tennessee Titans, 11/15/09

FOUR TD RECEPTIONS

By Bills: Don Beebe vs. Pittsburgh Steelers, 9/8/91 By Opponents: Randy Moss vs. New England Patriots, 11/18/07

AT LEAST THREE TD RECEPTIONS

By Bills: Lee Evans at Miami Dolphins, 12/4/05 By Opponents: Marvin Harrison at Indianapolis Colts, 9/23/01

AT LEAST TWO TD RECEPTIONS

By Bills: Lee Evans (2) at Tennessee Titans, 11/15/09 By Opponents: Roddy White (2) at Atlanta Falcons, 12/27/09

SIX TD PASSES

By Bills: Jim Kelly vs. Pittsburgh Steelers, 9/8/91 By Opponents: Daryle Lamonica, at Oakland Raiders, 10/19/69

THE LAST TIME (cont'd)...

AT LEAST FIVE TD PASSES

By Bills: Jim Kelly vs. Cincinnati Bengals, 10/21/91 By Opponent: Tom Brady vs. New England Patriots, 11/18/07

AT LEAST FOUR TD PASSES

By Bills: Trent Edwards (4) vs. Miami Dolphins, 12/9/07 By Opponent: Tom Brady (5) vs. New England Patriots, 11/18/07

AT LEAST THREE TD PASSES

By Bills: Ryan Fitzpatrick vs. Indianapolis Colts, 1/3/10 By Opponents: Matt Ryan at Atlanta Falcons, 12/27/09

LAST OVERTIME GAME

By Bills: 10/18/09 at New York Jets (16-13) W

WON IN OVERTIME

By Bills: 10/18/09 at New York Jets (16-13) By Opponent: 9/8/02 vs. New York Jets (37-31)

SHUTOUT RECORDED

By Bills: 12/17/06 vs. Miami Dolphins (21-0) By Opponent: 12/28/08 vs. New England (13-0)

AT LEAST 200-YARDS RUSHING

By Bills: 248 vs. Indianapolis Colts, 1/3/10 By Opponent: 249 vs. New York Jets, 12/3/09

AT LEAST 300-YARDS RUSHING

By Bills: 315 vs. Atlanta Falcons, 11/22/92 By Opponent: 318 at New York Jets, 10/18/09

AT LEAST 400 NET YARDS PASSING

By Bills: 437 at Minnesota Vikings, 9/15/02 By Opponent: 422 at Atlanta Falcons, 12/23/01

AT LEAST 300 NET YARDS PASSING

By Bills: 303 vs. Cincinnati Bengals, 11/4/07 By Opponent: 309 at Carolina Panthers, 10/25/09

AT LEAST 500 TOTAL YARDS

By Bills: 579 at Seattle Seahawks, 12/23/00 By Opponent: 532 at Denver Broncos, 12/21/08

AT LEAST 400 TOTAL YARDS

By Bills: 403 vs. Indianapolis Colts, 1/3/10 By Opponent: 439 vs. Houston Texans, 11/01/09

50 OR MORE POINTS

By Bills: 54 at Kansas City Chiefs, 11/23/08 By Opponent: 56 vs. New England Patriots, 11/18/07

40 OR MORE POINTS

By Bills: 54 at Kansas City Chiefs, 11/23/08 By Opponent: 41 at Tennessee Titans, 11/15/09

2010 TURNOVER ANALYSIS

OFFENSIVE TURNOVERS											
Date	Opponent	Turnover	Yardline	Qtr.	Result (Pts.)						
9/19	GB	T. Edwards – INT	BUF 48	3	TD (7)						
9/19	GB	T. Edwards – INT	GB 48	4	TD (7)						
DEFENSIVE TURNOVERS											
Date	Opponent	Turnover	Yardline	Qtr.	Result (Pts.)						
Date	SPECIAL TEAMS TURNOVERS										
9/12	Miami	G. Sanborn – Fumb	le BUF 1	4	Punt						

2010 ETCs

0-2 Season Record 0-0 Postseason Games 0-1 In AFC East Games 0-0 In AFC North Games 0-0 In AFC South Games 0-0 In AFC West Games 0-1 In NFC Games

0-1 When Yielding 20 Points or Less

0-1 At Home 0-1 On the Road 0-2 Outdoors 0-0 In Domed Stadiums 0-1 On Grass 0-0 In 3-point or less Games 0-1 When Won Coin Toss 0-1 When Lost Coin Toss 0-0 When Scored First 0-2 When Opp. Scored First 0-0 In overtime games

0-0 When Scoring 21 Points or More

0-0 When Led at Halftime 0-2 When Trailing at Halftime 0-0 When Tied at Halftime 0-0 When Led at the End of 3rd Quarter 0-2 When Trailing at the End of 3rd Quarter 0-0 When Tied at the End of 3rd Quarter

- 0-0 When Buffalo has 100-Yard Rusher
- 0-0 When Opp. has 100-Yard Rusher
- 0-0 When Buffalo has 100-Yard Receiver
- 0-1 When Opp. has 100-Yard Receiver
- 0-0 When Buffalo has 300-Yard Passer
- 0-0 When Opp. has 300-Yard Passer

2010 INSTANT REPLAY

Buffalo has challenged <u>1</u> play this season under the NFL's replay system.

Date	Орр.	Explanation	Result
9/12	MIA	Buffalo challenged Dolphins INT in 3 rd quarter	Reversed

WEEK 1 – BILLS 10 vs. DOLPHINS 15 September 12, 2010 – Ralph Wilson Stadium – 69,295

The Buffalo Bills kicked off their 2010 season on Sunday afternoon with a 15-10 loss over the Miami Dolphins at a sold out Ralph Wilson Stadium in Orchard Park, New York.

This game marked the start of the Chan Gailey era as Bills head coach and was also the 89th meeting between the two AFC-East rivals, and the first time Miami has been victorious at Ralph Wilson Stadium since 2003.

After the Bills went three and out on their first series, Miami put together a 9-play drive that culminated with a K Dan Carpenter 32-yard field goal to give the Dolphins the early lead. After closing out the first quarter with a 3-0 advantage, the Dolphins found their way to the end zone with a RB Ronnie Brown one yard TD run. Following Miami's scoring drive Bills K Rian Lindell got his team on the board after a 51-yard boot that went through the uprights.

Coming out of the locker room at halftime trailing 10-3, the Bills defense forced back-to-back punting situations for the Dolphins, but unfortunately could not take advantage on the offensive end. After a scoreless third quarter, Miami put together a 9-play drive that ended up with Carpenter giving the Dolphins a 13-3 lead with a little under 10 minutes to play. Immediately following that drive, the Bills offense got in to a rhythm. QB Trent Edwards went a perfect seven for seven on a 10-play drive that was finished off by an Edwards to WR Roscoe Parrish 31-yard touchdown pass to bring the Bills within a field goal. With a little over five minutes remaining in the game, the Bills gave themselves a shot to get back in the game, especially with their crowd of 69,000 screaming fans.

The comeback came to an end when the Bills were pinned back within their 10-yard line and couldn't get a first down to keep the game winning drive alive. Buffalo's offense struggled on the day and found it hard to find a rhythm. QB Trent Edwards led the team in passing, going 18 for 34 and 139 yards with one score, while producing a 73.0 passer rating. Buffalo had six players tally two or more catches, having WR Roscoe Parrish lead the group with a touchdown grab.

The Bills defense fought hard all afternoon, making the Dolphins punt a total of seven times. Leading the defense in tackles was CB Drayton Florence with 10. Fellow defensive back S Donte Whitner wasn't far behind, producing 9 stops on the day. LBs Paul Posluszny and Chris Ellis each tallied a sack, as did S Bryan Scott, to give the Bills three on the day for a loss of 18 yards.

TEAM	1	2	3	4	Final
DOLPHINS	3	7	0	5	15
BILLS	0	3	0	7	10

TEAM	QTR.	тіме	SCORING PLAY	DRIVE	SCORE
MIA	1	8:54	D. Carpenter 32 yd. Field Goal	9-37, 5:08	3-0
MIA	2	11:12	R. Brown 1 yd. run (D. Carpenter kick)	11-65, 5:09	10-0
BUF	2	7:08	R. Lindell 51 yd. Field Goal	8-27, 4:04	10-3
MIA	4	9:32	D. Carpenter 43 yd. Field Goal	9-48, 4:27	13-3
BUF	4	5:13	R. Parrish 31 yd. pass from Trent Edwards (R. Lindell kick)	10-80, 4:19	13-10
MIA	4	1:32	G. Sanborn fumble out of bounds in end zone for a Safety		15-10

WEEK 2 – BILLS 7 @ PACKERS 34 September 19, 2010 – Lambeau Field – 70,741

The Buffalo Bills traveled to Green Bay, WI on Sunday afternoon to face the Packers at Lambeau Field in their first road battle of the 2010 season. The Bills could not match the Packers' offensive surge in the second half and lost to Green Bay 34-7 in front of a sold out crowd of nearly 71,000.

The match-up was the 11th meeting between the Bills and Packers, with Green Bay leading the regular season series 8-3. Green Bay put together an eight-play drive and the Bills' defense held them to a 44-yard field goal by K Mason Crosby. The Packers put up the next 10 points, with another field goal, followed by a RB Brandon Jackson touchdown run late in the first quarter to give Green Bay a 13-0 lead.

Buffalo QB Trent Edwards got the offense in a rhythm at the start of the second quarter, guiding an eightplay, 80-yard drive that culminated in a RB Fred Jackson three-yard touchdown run, his first of the season. Following the score, Buffalo's defense forced QB Aaron Rodgers and the Packers offense to punt in back-to-back series to close out the half trailing by six.

The Bills came out of half time and Edwards threw his first two interceptions of the season, both passes were deflected. The turnovers led to Green Bay scores. The Bills defense fought hard all day and held the Packers rushing attack to under 100 total yards, but defending Rodgers' and the passing game turned out to be a much tougher task.

Buffalo RB Marshawn Lynch got the starting nod at running back, leading the Bills' running game with a game-high 64 yards on 17 carries. RB Fred Jackson contributed 39 yards on the ground, as the Bills out-rushed the Packers 124 to 91. Rookie RB C.J. Spiller hauled in 4 passes for 23 yards, while WRs Steve Johnson and Roscoe Parrish totaled 31 and 34 receiving yards, respectively. Spiller excelled on special teams, returning six kickoffs for 174 yards, with a long of 41. P Brian Moorman also totaled five punts for 232 yards, with a long of 51.

Leading the defense in tackles was LB Chris Kelsay with eight stops, seven of them being solo. Fellow LB Andra Davis also produced seven tackles on the day. Davis and CB Leodis McKelvin each forced fumbles, while McKelvin, NT Kyle Williams and S Bryan Scott had tackles for a loss.

TEAM	1	2	3	4	Final
BILLS	0	7	0	0	7
PACKERS	13	0	14	7	34

TEAM	QTR.	TIME	SCORING PLAY	DRIVE	SCORE
GB	1	11:49	M. Crosby 44 yd. Field Goal	8-40, 3:11	0-3
GB	1	7:35	M. Crosby 24 yd. Field Goal	6-43, 1:58	0-6
GB	1	0:11	B. Jackson 1 yd. run (M. Crosby kick)	11-72, 5:51	0-13
BUF	2	10:49	F. Jackson 3 yd. run (R. Lindell kick)	8-80, 4:22	7-13
GB	3	8:32	D. Driver 7 yd. pass from A. Rodgers (M. Crosby kick)	7-39, 4:17	7-20
GB	3	1:56	A. Rodgers 9 yd. run (M. Crosby kick)	7-64, 4:24	7-27
GB	4	11:41	J. Jones 30 yd. pass from A. Rodgers (M. Crosby)	5-52, 2:32	7-34

BUF MIA

First Downs	9	19
Rushes-Yards	17-50	36-132
Net Passing Yards	116	164
Total Net Yards	166	296
Passing (A-C-I)	34-18-0	34-21-0
Sacked by Opp.	3-23	3-18
Punts-Average	7-42.6	7-41.1
Fumbles-Lost	1-0	0-0
Penalties	5-35	3-15
Time of Poss.	23:53	36:53

RUSHING

BILLS: F. Jackson 4-19; M. Lynch 3-13; T. Edwards 2-12; C. Spiller 7-6 **DOLPHINS**: R. Brown 13-65, 1 TD; R. Williams 18-62; L. Polite 2-6; D. Bess 1-0; C. Henne 1-(-2)

PASSING

BILLS: T. Edwards 18-34, 139 yards, 1 TD DOLPHINS: C. Henne 21-34, 182 vards

RECEIVING

BILLS: L. Evans 4-34; C. Spiller 4-8; S. Johnson 3-40; D. Nelson 3-22; R. Parrish 2-35, 1 TD; F. Jackson 2-0 DOLPHINS: B. Marshall 8-53; D. Bess 6-51; A. Fasano 3-46; R. Brown 2-20; L. Polite 2-12

BUF GB

First Downs	14	18
Rushes-Yards	32-124	27-91
Net Passing Yards	62	255
Total Net Yards	186	346
Passing (A-C-I)	18-11-2	29-19-0
Sacked by Opp.	4-40	0-0
Punts-Average	5-46.4	3-40.3
Fumbles-Lost	0-0	2-0
Penalties	4-35	6-49
Time of Poss.	29:04	30:56

RUSHING

BILLS: M. Lynch 17-64; F. Jackson 9-39. 1 TD; T. Edwards 3-12; R. Parrish 1-4; C. Spiller 1-3; C. McIntyre 1-2 PACKERS: J. Kuhn 9-36; B. Jackson 11-29. 1 TD; A. Rodgers 5-20, 1 TD; D. Nance 2-6

PASSING

BILLS: T. Edwards 11-18, 102 yards, 2 INT

PACKERS: A. Rodgers 19-29, 255 yards, 2 TDs

RECEIVING

BILLS: C. Spiller 4-23; S. Johnson 3-31; R. Parrish 2-34; J. Stupar 2-14 PACKERS: J. Finley 4-103; D. Driver 4-38. 1 TD; G. Jennings 3-36; J. Jones 3-32, 1 TD; J. Nelson 2-26; B. Jackson 1-10; Q. Johnson 1-11; D. Lee 1-(-1)

2010 PLAYER PARTICIPATION

	GP/GS	MIA	@GB	@NE	NYJ	JAC	@BAL	@KC	СНІ	DET	@CIN	PIT	@MIN	CLE	@MIA	NE	@NYJ
Akin Ayodele	1/0	IL	Р														
Danny Batten	0/0	IR	IR														
Demetrius Bell	2/2	LT	LT														
Joique Bell Brian Brohm	0/0 0/0	PS IL	PS IL														
Jairus Byrd	2/1	P	FS														
Alex Carrington	0/0	IL	IL														
Antonio Coleman	0/0	IL.	IL.														
Reggie Corner	2/0	Р	Ρ														
Jon Corto	0/0	PUP	PUP														
Andra Davis	2/2	MLB	MLB														
Marcus Easley Trent Edwards	0/0 2/2	IR QB	IR QB														
Dwan Edwards	2/2		RDE														
Chris Ellis	2/2	JLB	JLB														
Keith Ellison	2/1	P	WLB														
Lee Evans	2/2	WR	WR														
DajLeon Farr	0/0	PSI	PSI														
Rodney Ferguson	0/0	PS	PS														
Ryan Fitzpatrick	0/0	DNP RCB	DNP														
Drayton Florence Cornell Green	2/2 2/2	RT	RCB RT														
Geoff Hangartner	2/2	C	C														
Cary Harris	1/0	P	IL														
Dominique Harris	0/0	PS	PS														
Cordaro Howard	2/0	Ρ	Р														
Paul Hubbard	0/0	PS	PS														
Felton Huggins	0/0	IR	IR														
Fred Jackson Spencer Johnson	2/1 2/0	RB P	P P														
Steve Johnson	2/0	WR	P														
Donald Jones	2/0	P	P														
Chris Kelsay	2/2	SLB	SLB														
Joe Klopfenstein	0/0	IR	IR														
Andy Levitre	2/2	LG	LG														
Rian Lindell	2/0	P P	P RB														
Marshawn Lynch David Martin	2/1 1/0	P	DNP														
Aaron Maybin	1/0	P	P														
John McCargo	0/0	İL	IL .														
Terrence McGee	2/2	LCB	LCB														
Corey McIntyre	2/1	Р	FB														
Leodis McKelvin	2/0	P	Р														
Jamon Meredith Kawika Mitchell	2/0 0/0	P IR	P IR														
Arthur Moats	2/0	P	P														
Brian Moorman	2/0	P	P														
David Nelson	2/0	Р	Р														
Shawn Nelson	0/0	R	R														
Roscoe Parrish	2/2	WR	WR														
Naaman Roosevelt John Russell	0/0 0/0	PS PS	PS PS														
Paul Posluszny	1/1		IL														
Garrison Sanborn	2/0	P	P														
Bryan Scott	2/0	Ρ	Р														
C.J. Spiller	2/1	RB	P				_				_				_		
Marcus Stroud	2/2	LDE	LDE														
Jonathan Stupar Reggie Torbor	2/1 1/0	P IL	TE P														
Torell Troup	1/0	ı∟ P	P														
Kraig Urbik	0/0	IL I	IL														
Ed Wang	0/0	IL	iL														
Jason Watkins	0/0	PS	PS														
Donte Whitner	2/2	SS	SS														
Kyle Williams	2/2	NT	NT														
George Wilson Eric Wood	2/1 2/2	FS RG	P RG														
Ashton Youboty	2/2 2/0	P	P														
, tonton rouboty	2/0																

LEGEND:

P - Played DNP - Did Not Play IR - Injured Reserve DNR – Did Not Report PS - Practice Squad IL - Inactive List R – Reserve PSI – Practice Squad Injured

WEEK 2 / THROUGH MONDAY, SEPTEMBER 20, 2010

ream/Offense Rank (Within League)

)pponent/Defense Rank (Within League)

WAS: 3228 288 288 281 110 227 227 281 110 3 6 118 3 8 116 1 8 1 8 1 **535 54 55 55 55 55 55 55 55 55 55 55 55 55 55 55 55 55 55 55 55 55 55 55 55 55 55 55 55 55 55 55 55 55 55 55 55 55 55 55 55 55 55 55 55 55 55 55 55 55 55 55 55 55 55 55 55 55 55 55 55 55 55 55 55 55 55 55 55 55 55 55 55 55 55 55 55 55 55 55 55 55 55 55 55 55 55 55 55 55 55 55 55 55 55 55 55 55 55 55 55 55 55 55 55 55 55 55 55 55 55 55 55 55 55 55 55 55 55 55 55 55 55 55 55 55 55 55 55 55 55 55 55 55 55 55 55 55 55 55 55 55 55 55 55 55 55 55 55 55 55 55 55 55 55 55 55 55 55 55 55 55 55 55 55 55 55 55 55 55 55 55 55 55 55 55 55 55 55 55 55 55 55 55 55 55 55 55 55 55 55 55 55 55 55 55 55 55 55 55 55 55 55 55 55 55 55 55 55 55 55 55 55 55 55 55 55 55 55 55 55 55 55 55 55 55 55 55 55 55 55 55 55 55 55 55 55 55 55 55 55 55 55 55 55 55 55 55 55 55 55 55 55 55 55 55 55 55 55 55 55 55 55 55 55 55 55 55 55 55 55 55 55 55 55 55 55 55 55 55 55 55 55 55 55 55 55 55 55 55 55 55 55 55 55 55 55 55 55 55 55 55 55 55 55 55 55 55 55 55 55 55 55 55 55 55 55 55 55 55 55 55 55 55 55 55 55 55 55 5 DAL** 110 21 21 22 22 21 22 28 28 28 28 28 19 11 11 11 17 7 17 7 TYds/G TYds/G Ryds/G Psyd/G Psyd/G %HdInt Sac/PP 1D/Gm 3D Eff PR Avg KR Avg GPntAv NPntAv Pts/Gm FG% **OAX** 94 118 259 250 411 122 250 44 4 14 NYU 11 5 5 3 3 3 2 2 4 11 1 1 1 1 1 4 t t t MIA MIA 4 4 111t 6 6 8 7 8 117 17 117 117 117 115 110 110 110 HOU 331 332 332 332 332 332 332 15 9 15 9 15 8 1 8 1 8 1 8 1 **D D E D E D E D E D E D E D E D E D E D E D E D E D E D E D E D E D E D E D E D E D E D E D E D E D E D E D E D E D E D E D E D E D E D E D E D E D E D E D E D E D E D E D E D E D E D E D E D E D E D E D E D E D E D E D E D E D E D E D E D E D E D E D E D E D E D E D E D E D E D E D E D E D E D E D E D E D E D E D E D E D E D E D E D E D E D E D E D E D E D E D E D E D E D E D E D E D E D E D E D E D E D E D E D E D E D E D E D E D E D E D E D E D E D E D E D E D E D E D E D E D E D E D E D E D E D E D E D E D E D E D E D E D E D E D E D E D E D E D E D E D E D E D E D E D E D E D E D E D E D E D E D E D E D E D E D E D E D E D E D E D E D E D E D E D E D E D E D E D E D E D E D E D E D E D E D E D E D E D E D E D E D E D E D E D E D E D E D E D E D E D E D E D E D E D E D E D E D E D E D E D E D E D E D E D E D E D E D E D E D E D E D E D E D E D E D E D E D E D E D E D E D E D E D E D E D E D E D E D E D E D E D E D E D E D E D E D E D E D E D E D E D E D E D E D E D E D E D E D E D E D E D E D E D E D E D E D E D E D E D E D E D E D E D E D E D E D E D E D E D E D E D E D E D E D E D E D E D E D E D E D E D E D E D E D E D E D E D E D E D E BBL** 2 113 117 11 11 11 11 117 17 17 17 17 17 17

OFFENSE	Buff.
GAMES (Won-Lost)	0-2
FIRST DOWNS	23
Rushing	12
Passing	10
Penalty	1
YDS GAINED (tot)	352
Avg per Game	176.0
RUSHING (net)	174
Avg per Game	87.0
Rushes	49
Yards per Rush	3.0
PASSING (net)	178
Avg per Game	89.0
Passes Att.	52
Completed	29
	29 55.8
Pct Completed Yards Gained	55.8 241
	241 7
Sacked	-
Yards Lost	63
Had intercepted	2
Yards Opp Ret	9
Opp TDs on Int	0
PUNTS	12
Avg Yards PUNT RETURNS	44.2
PUNT RETURNS	4
Avg Return	2.5
Returned for TD	0
KICKOFF RETURNS	8
Avg Return	23.4
Returned for TD	0
PENALTIES	14
Yards Penalized	105
FUMBLES BY	1
Fumbles Lost	0
Opp Fumbles	2
Opp Fum Lost	0
POSS. TIME (avg)	
TOUCHDOWNS	2
Rushing	1
Passing	1
Returns	0
EXTRA-PT KICKS	2/2
2-PT CONVERSIONS	0/0
FIELD GOALS/FGA	1/2
POINTS SCORED	17

DEFENSE	Buff.
POINTS ALLOWED	49
OPP FIRST DOWNS	37
Rushing	14
Passing	23
Penalty	0
OPP YARDS GAINED	642
Avg per Game	321.0
OPP RUSHING(net)	223
Avg per Game	111.5
Rushes	63
Yards per Rush	3.5
OPP PASSING(net)	419
Avg per Game	209.5
Passes Att.	63
Completed	40
Pct Completed	63.5
Sacked	3
Yards Lost	18
INTERCEPTED BY	0
Yards Returned	0
Returned for TD	0
OPP PUNT RETURNS	5
Avg return	14.2
OPP KICKOFF RET	4
Avg return	12.3
OPP TOUCHDOWNS	5
Rushing	3
Passing	2
Returns	0

National Football League		2 / 2	THROUG	H MON	DAY, S	SEPTEMBER	20, 2010	
TEAM RANKIN American Football Co		1 0						
Offense	Defens	-						
Total Rush Pass To	tal Rus	sh Pasa	5					
Buff. 16 13 16 1	.2 8	BT 10						
National Football	-							
Offense Total Rush Pass To	Defens	-	-					
	20 15		5					
AFC / TEAM/OFFENSE RANK								
BUF 16 16 13 12 16	16 10	15 3	15 14	11	10	4 8 6	16 14	
AFC / OPPONENT/DEFENSE F	ANK							
BUF 12 8 8t 5 10	11 14t	: 11 :	12 14	lt 1t	: 7 1	10 4 4	12 7t	16 16
NFL / TEAM/OFFENSE RANK BUF 32 32 23 22 32	32 19	30 3	31 27	20	17t	7 14 13	32 27t	
	50 17			20	4,0	, 11 10	51 1/0	
NFL / OPPONENT/DEFENSE F	RANK							
BUF 20 16 15t 11 16	22 28t	: 21 :	21t 29)t lt	14 1	18 7 8	22 12t	32 32
AFC / TOTAL OFFENSE								
Rank Team	Total	Rushii	ng Pas	sina	Tota	al Rushing	Passing	
16) Buffalo	352		74	178	176.			
AFC / TOTAL DEFENSE			_					
Rank Team 12) Buffalo	Total 642		ng Pas 23	419	321.	al Rushing .0 111.5		
12) Durraro	012		2.5	112	J21,	.0	202.5	
NFL / TOTAL OFFENSE								
Rank Team	Total		-			al Rushing		
32) Buffalo	352	1'	74	178	176.	.0 87.0	89.0	
NFL / TOTAL DEFENSE								
Rank Team	Total	Rushi	ng Pas	sing	Tota	al Rushing	Passing	
20) Buffalo	642		23	419		.0 111.5		
AFC / TAKE-AWAYS, GIVE-A		13.37.0	atu			Nat		
Rank Team	TAKE-AW Int Fun		-	E-AWAY Fum T		Net Diff		
13t) Buffalo	0	0 0	2	0		= -2		
NFL / TAKE-AWAYS, GIVE-A								
Rank Team	TAKE-AW Int Fum			E-AWAY		Net Diff		
23t) Buffalo	0	0 0	2	0		= -2		
AFC / TEAM/OFFENSE INSI				c				
Rank Team	Poss	Pts	TD 1 1 (ore Score%		
1) Buffalo	1	7	1 10	0.0	0	1 100.0		
AFC / OPPONENTS/DEFENSE	INSIDE	THE 2	0					
Rank Team	Poss	Pts	TD	-		ore Score%		
9t) Buffalo	6	34	4 6	56.7	2	6 100.0		


NFL / TEAM/OFFENSE INSIDE THE 20
Rank Team Poss Pts TD TD% FG Score Score%
1t) Buffalo 1 7 1 100.0 0 1 100.0
NFL / OPPONENTS/DEFENSE INSIDE THE 20
Rank Team Poss Pts TD TD% FG Score Score%
20t) Buffalo 6 34 4 66.7 2 6 100.0
AFC / OFFENSE/TEAMS: FIRST DOWNS, THIRD DOWNS, FOURTH DOWNS FIRST DOWNS THIRD DOWNS FOURTH DOWNS
Rank Team Total Rush Pass Pen Made Att Pct Made Att Pct
15) Buffalo 23 12 10 1 7 26 26.9 1 5 20.0
AFC / DEFENSE/OPPONENTS: FIRST DOWNS, THIRD DOWNS, FOURTH DOWNS FIRST DOWNS THIRD DOWNS FOURTH DOWNS
Rank Team Total Rush Pass Pen Made Att Pct Made Att Pct
12) Buffalo 37 14 23 0 15 30 50.0 0 0
NFL / OFFENSE/TEAMS: FIRST DOWNS, THIRD DOWNS, FOURTH DOWNS
FIRST DOWNS THIRD DOWNS FOURTH DOWNS Rank Team Total Rush Pass Pen Made Att Pct Made Att Pct
Stark ream Iotal Rush Pass Fein Made Att Fet Made Att Fet 31) Buffalo 23 12 10 1 7 26 26.9 1 5 20.0
NFL / DEFENSE/OPPONENTS: FIRST DOWNS, THIRD DOWNS, FOURTH DOWNS FIRST DOWNS THIRD DOWNS FOURTH DOWNS
Rank Team Total Rush Pass Pen Made Att Pct Made Att Pct
21t) Buffalo 37 14 23 0 15 30 50.0 0 0
AFC / FIRST-DOWN PLAYS BY TEAMS
Rank Team Yds/Play Plays Yards
16) Buffalo 3.95 42 166
AFC / FIRST-DOWN PLAYS BY OPPONENTS
Rank Team Yds/Play Plays Yards
3) Buffalo 4.31 54 233
NFL / FIRST-DOWN PLAYS BY TEAMS
Rank Team Yds/Play Plays Yards
32) Buffalo 3.95 42 166
NFL / FIRST-DOWN PLAYS BY OPPONENTS
Rank Team Yds/Play Plays Yards
5) Buffalo 4.31 54 233
AFC / KICKOFFS (Receiving Team)
Rank Team TotKO AdjKO TB TB% EZ EZ% OB 120 Avg.Start
3) Buffalo 11 11 2 18.2 3 27.3 1 1 28.7
AFC / KICKOFFS (Kicking Team)
Rank Team TotKO AdjKO TB TB% EZ EZ% OB I20 Avg.Start
15) Buffalo 6 6 1 16.7 2 33.3 0 1 30.3
NFL / KICKOFFS (Receiving Team)
Rank Team TotKO AdjKO TB TB% EZ EZ% OB I20 Avg.Start
6) Buffalo 11 11 2 18.2 3 27.3 1 1 28.7
NFL / KICKOFFS (Kicking Team)
Rank Team TotKO AdjKO TB TB% EZ EZ% OB I20 Avg.Start
29) Buffalo 6 6 1 16.7 2 33.3 0 1 30.3

AFC / LEADING PASSERS		Pct	1	Avg	Pct			Rating
Player, Team T. Edwards, Buf.	Att Comj 52 2	p Comp 9 55.8		Gain TD 4.63 1	TD Lo 1.9 3	ong Int 31t 2		Points 58.3
AFC / LEADING PASSERS, RA	ANKS Att Com	Pct c Comp	Yds	Avg Gain TD	Pct TD La	ong Int		Rating Points
T. Edwards, Buf.	8t 12		14	16 10t		8t		
NFL / LEADING PASSERS Player, Team	Att Com		Yds	Avg Gain TD	Pct TD Lo	ong Int		Rating Points
T. Edwards, Buf. NFL / LEADING PASSERS, RA		9 55.8	241	4.63 1	1.9 3	31t 2	3.8	58.3
Player, Team T. Edwards, Buf.	Att Com 22t 26		Yds 30	Avg Gain TD 32 22t	Pct TD Lo 25t	ong Int 14t	Int	Rating Points 28
AFC / FOURTH-QUARTER PAS Rank Player, Team		ers omp Com	p% Yar	ds ypa	. TD 7	FD% Int	Int%	Rating
13) T. Edwards, Buf.	23		.5 1	41 6.13	1 4	1.3 1	4.3	71.1
NFL / FOURTH-QUARTER PASS Rank Player, Team 20) T. Edwards, Buf.		omp Com	-	ds YPA 41 6.13		ID% Int 4.3 1		Rating 71.1
AFC / THIRD-DOWN PASSING Rank Player, Team 15) T. Edwards, Buf.		omp Com 9 52	ıp% Yar .9	ds YPA 52 3.06		ID% Int).0 1		Rating 34.4
NFL / THIRD-DOWN PASSING Rank Player, Team		omp Com	ıp% Yar	ds ypa	. TD .	ID% Int	Int%	Rating
31) T. Edwards, Buf.	17	9 52	.9	52 3.06	0 ().0 1	5.9	34.4
AFC / LEADING RUSHERS Rank Player, Team 19) Lynch, Buf.		Att Yar 20	ds Av 77 3.	g Long I 9 15	'D 0			
24) F. Jackson, Buf. 37) T. Edwards, Buf. (QI 41t) *Spiller, Buf.	3)	20 13 5 8	58 4. 24 4.		1 0 0			
NFL / LEADING RUSHERS Rank Player, Team		N++ Var	da Nu	g Long I	רי			
36t) Lynch, Buf. 43) F. Jackson, Buf.		20 13	77 3.	9 15 5 11	0 1			
AFC / THIRD-AND-ONE RUSH Rank Player, Team		rs Att FD	Pct					
lt) McIntyre, Buf. lt) Parrish, Buf.		1 1	100.0					
NFL / THIRD-AND-ONE RUSH Rank Player, Team			Pct					
lt) McIntyre, Buf. lt) Parrish, Buf.			100.0					
AFC / LEADERS IN RECEPTION Rank Player, Team 21t) *Spiller, Buf. (RB) 39t) St. Johnson, Buf.		Rec Yar 8 6	31 3.	rg Long T 9 9 8 19	D 0 0			

HAE ("Spiller, Bur, Bur, (RB) 8 31 3.3 9 0 AFC / RECEIVING YARDAGE LEADERS Rank Diayer, Team Yards Rec Avg Long TD Byt) St. Johnson, Buf. 71 6 11.8 19 0 AFC / THRD-DOWN RECEIVING LEADERS Rank Player, Team Rec Yards Avg Long TD 141) *Spiller, Buf. (RB) 3 17 5.7 7 0 26t1 Evans, Buf. 2 19 9.5 15 0 MFL / THIRD-DOWN RECEIVING LEADERS Rank Player, Team Rec Yards Avg Long TD 26t1 Evans, Buf. 2 19 9.5 15 0 AFC / LEADING SCORERS, NONKICKERS Rank Player, Team TD Rush Rec Ret X2 Pts 15t1 F. Jackson, Buf. (RB) 1 0 0 6 15t1 F. Jackson, Buf. (WR) 1 0 1 0 0 6 15t1 F. Jackson, Buf. (WR) 1 0 1 0 0 6 15t1 F. Jackson, Buf. (WR) 1 0 1 0 0 6 15t1 F. Jackson Scorers, KICKERS Rank Player, Team TB PAT FG Pct Long Pts	NFL / LEADERS IN RECEPTIONS Rank Player, Team Rec Yards Avg Long TD	
Rank Player, Team Yards Rec Avg Long TD 39t) St. Johnson, Buf. 71 6 11.8 19 0 11) Parrish, Buf. 69 4 17.3 31t 1 AFC / THIRD-DOWN RECEIVING LEADERS Rank Player, Team Rec Yards Avg Long TD 14t) *5piller, Buf. (RB) 3 17 5.7 7 0 26t) St. Johnson, Buf. 2 19 9.5 15 0 26t) Evans, Buf. 2 11 5.5 9 0 NFL / THIRD-DOWN RECEIVING LEADERS Rank Player, Team Rec Yards Avg Long TD 23t) *Spiller, Buf. (RB) 3 17 5.7 7 0 AFC / LEADING SCORERS, NONKICKERS Rank Player, Team TD Rush Rec Ret X2 Pts 15t) F. Jackson, Buf. (RB) 1 0 0 0 6 15t) F. Jackson, Buf. (WR) 1 0 1 0 0 6 AFC / LEADING SCORERS, KICKERS Rank Player, Team PAT FG Pct Long Pts 15) Lindell, Buf. 2/ 2 1/ 2 .500 51 5 NFL / LEADING SCORERS, KICKEFS Rank Player, Team TB 12t) Lindell, Buf. 1 12t) Lindell, Buf. 1 NFL / TOUCHBACKS ON KICKOFFS Rank Player, Team TB 12t) Lindell, Buf. 1 12t) Lindell, Buf. 1	42t) *Spiller, Buf. (RB) 8 31 3.9 9 0	
39t) St. Johnson, Buf. 71 6 11.8 19 0 41) Parrish, Buf. 69 4 17.3 31t 1 AFC / THIRD-DOWN RECEIVING LEADERS Rank Player, Team Rec Yards Avg Long TD 141 *Spiller, Buf. (RB) 3 17 5.7 7 0 26t) St. Johnson, Buf. 2 19 9.5 15 0 NFL / THIRD-DOWN RECEIVING LEADERS Rank Player, Team Rec Yards Avg Long TD 23t) *Spiller, Buf. (RB) 3 17 5.7 7 0 23t) *Spiller, Buf. (RB) 1 0 0 6 15 1 0 0 6 AFC / LEADING SCORERS, NONNICKERS Rank Player, Team TD Rush Rec Ret X2 Pts 15 1 0 0 6 15t) Partish, Buf. (NR) 1 0 0 0 6 15t) Partish, Buf. (NR) 1 0 0 0 6 15t) Lindell, Buf. 2/2 1/2 2.00 51 5 MFL / LEADING SCORERS, KICKERS Rank Player, Team TB 12t) Lindell, Buf. 1		
AFC / THIRD-DOWN RECEIVING LEADERS Rank Player, Team Rec Yards Avg Long TD 14t) *Spiller, Buf. (RB) 3 17 5.7 7 0 26t) Evans, Buf. 2 19 9.5 15 0 NFL / THIRD-DOWN RECEIVING LEADERS Rank Player, Team Rec Yards Avg Long TD 221 *Spiller, Buf. (RB) 3 17 5.7 7 0 AFC / LEADING SCORERS, NONKICKERS Rank Player, Team TD Rush Rec Ret X2 Pts 15 1 0 0 6 15t) F. Jackson, Buf. (RB) 1 0 0 0 6 AFC / LEADING SCORERS, KICKERS Rank Player, Team PAT FG Pct Long Pts 15) Lindell, Buf. 2/2 1/2 .500 51 5 NFL / LEADING SCORERS, KICKERS Rank Player, Team TB 22t) Lindell, Buf. 2/2 1/2 .500 51 5 NFL / LEADING SCORERS, KICKERS Rank Player, Team TB 12t) Lindell, Buf. 1 1 NFL / LEADING SCORERS, MICKOFFS TB Rank Player, Team TB 12t) Lindell, Buf. 1 NFL / Joucheacks ON KICKOFFS Rank Player, Team TB <t< td=""><td>39t) St. Johnson, Buf. 71 6 11.8 19 0</td><td></td></t<>	39t) St. Johnson, Buf. 71 6 11.8 19 0	
Rank Player, Team Rec Yards Avg Long TD 14t) *Spiller, Buf. (RB) 3 17 5.7 7 26t) St. Johnson, Buf. 2 19 9.5 15 26t) Evans, Buf. 2 11 5.5 9 0 NFL / THIRD-DOWN RECEIVING LEADERS Rank Player, Team Rec Yards Avg Long TD 231) *Spiller, Buf. (RB) 3 17 5.7 7 0 AFC / LEADING SCORERS, NONKICKERS Rank Player, Team TD Rush Rec Ret X2 Pts 151) F. Jackson, Buf. (RB) 1 0 0 6 15t) F. Jackson, Buf. (RB) 1 0 0 6 15t) F. Jackson, Buf. (WR) 1 0 1 0 6 15t) F. Jackson, Buf. (WR) 1 0 1 0 6 AFC / LEADING SCORERS, KICKERS Rank Player, Team PAT FG Pct Long Pts 15) Lindell, Buf. 2/2 1/2 .500 51 5 NFL / LEADING SCORERS, KICKERS Rank Player, Team TB 12t) Lindell, Buf. 1 12t) Lindell, Buf. 1 1 1 1 1 <td>41) Parrish, Buf. 69 4 17.3 31t 1</td> <td></td>	41) Parrish, Buf. 69 4 17.3 31t 1	
14t) *Spiller, Buf. (RB) 3 17 5.7 7 0 26t) St. Johnson, Buf. 2 19 9.5 15 0 26t) Evans, Buf. 2 11 5.5 9 0 NFL / THIRD-DOWN RECEIVING LEADERS Rank Player, Team Rec Yards Avg Long TD 231) *Spiller, Buf. (RB) 3 17 5.7 7 0 AFC / LEADING SCORERS, NONKICKERS Rank Player, Team TD Rush Rec Ret X2 Pts 151) F. Jackson, Buf. (RB) 1 0 0 6 15t) F. Jackson, Buf. (RB) 1 0 0 0 6 15t) Parrish, Buf. (WR) 1 0 1 0 0 6 AFC / LEADING SCORERS, KICKERS Rank Player, Team PAT FG Pct Long Pts 15 15 16 1 0 0 0 15 15 NFL / LEADING SCORERS, KICKERS Rank Player, Team PAT FG Pct Long Pts 31 1 1 1 1 1 1 1 1 1 1 1 1 1 1 1		
26t) St. Johnson, Buf. 2 19 9.5 15 0 26t) Evans, Buf. 2 11 5.5 9 0 NFL / THIRD-DOWN RECEIVING LEADERS Rank Player, Team Rec Yards Avg Long TD 23t) *Spiller, Buf. (RB) 3 17 5.7 7 AFC / LEADING SCORERS, NONKICKERS Rank Player, Team TD Rush Rec Ret X2 Pts 15t) F. Jackson, Buf. (RB) 1 0 0 6 15t) Parrish, Buf. (WR) 1 0 1 0 0 6 15t) F. Jackson, Buf. (RB) 1 0 1 0 0 6 15t) Parrish, Buf. (WR) 1 0 1 0 0 6 15t) Lindell, Buf. 2/2 1/2 500 51 5 NFL / TOUCHBACKS ON KICKOFFS TAR TB 1 12t) Lindell, Buf. 1 1 1 NFL / TOUCHBACKS ON KICKOFFS TE 1 1 Rank Player, Team TB 1 1 17t) Lindell, Buf. 1 1 3		
NFL / THIRD-DOWN RECEIVING LEADERS Rank Player, Team Rec Yards Avg Long TD 210 * Spiller, Buf. (RB) 3 17 5.7 AFC / LEADING SCORERS, NONKICKERS Rank Player, Team TD Rush Rec Ret X2 Pts 15t) F. Jackson, Buf. (RB) 1 0 0 6 AFC / LEADING SCORERS, KICKERS Rank Player, Team PAT FG Pct Long Pts 15) Lindell, Buf. 2/ 2 1/ 2 .500 51 NFL / LEADING SCORERS, KICKERS Rank Player, Team PAT FG Pct Long Pts 31) Lindell, Buf. 2/ 2 1/ 2 .500 51 5 NFL / LEADING SCORERS, KICKERS Rank Player, Team PAT FG Pct Long Pts 31) Lindell, Buf. 2/ 2 1/ 2 .500 51 5 AFC / TOUCHBACKS ON KICKOFFS TB TB 1 1 NFL / TOUCHBACKS ON KICKOFFS TB TB 1 1 NFL / TOUCHBACKS ON KICKOFFS TB TB 1 1 NFL / TOUCHBACKS ON KICKOFFS TB TB 1 1	26t) St. Johnson, Buf. 2 19 9.5 15 0	
Rank Player, Team Rc Yards Avg Long TD 23t) *Spiller, Buf. (RB) 3 17 5.7 7 0 AFC / LEADING SCORERS, NONKICKERS TD Rush Rec Ret X2 Pts TD Rush Rec Ret X2 Pts TD Rush Rec Ret X2 Pts 15t) F. Jackson, Buf. (RB) 1 1 0 0 6 AFC / LEADING SCORERS, KICKERS Rank Player, Team PAT FG Pct Long Pts 15) Lindell, Buf. 2/2 1/2 .500 51 5 NFL / LEADING SCORERS, KICKERS Rank Player, Team PAT FG Pct Long Pts 11 1 0 0 6 NFL / LEADING SCORERS, KICKERS Rank Player, Team PAT FG Pct Long Pts 11 Lindell, Buf. 2/2 1/2 .500 51 5 AFC / TOUCHBACKS ON KICKOFFS Rank Player, Team TB 1 1 NFL / TOUCHBACKS ON KICKOFFS Rank Player, Team TB 1 1 NFL / TOUCHBACKS ON KICKOFFS Rank Player, Team TB 1 1 AFC / LEADERS IN FIRST DOWNS Rank Player, Team Rush Rec Tot 1 <td>26t) Evans, Buf. 2 11 5.5 9 0</td> <td></td>	26t) Evans, Buf. 2 11 5.5 9 0	
23t) *Spiller, Buf. (RB) 3 17 5.7 7 0 AFC / LEADING SCORERS, NONKICKERS TD Rush Rec Ret X2 Pts 15t) F. Jackson, Buf. (RB) 1 1 0 0 6 AFC / LEADING SCORERS, KICKERS Rank Player, Team PAT FG Pct Long Pts 15) Lindell, Buf. 2/2 1/2 .500 51 5 NFL / LEADING SCORERS, KICKERS Rank Player, Team PAT FG Pct Long Pts 5 31) Lindell, Buf. 2/2 1/2 .500 51 5 AFC / TOUCHBACKS ON KICKOFFS Rank Player, Team TB 1 1 27 1/2 .500 51 5 AFC / TOUCHBACKS ON KICKOFFS TB 1 1 Rank Player, Team TB 1 1 NFL / TOUCHBACKS ON KICKOFFS TB TB 1 Rank Player, Team TB 1 1 AFC / LEADERS IN FIRST DOWNS Rank Player, Team Rush Rec Tot AIt1 F. Jackson, Buf. (RB) 4 4 4 40t) Parrish, Buf. (WR) <t< td=""><td></td><td></td></t<>		
AFC / LEADING SCORERS, NONKICKERS Rank Player, Team TD Rush Rec Ret X2 Pts 151 F. Jackson, Buf. (RB) 1 0 0 6 151 Parrish, Buf. (WR) 1 0 1 0 0 6 AFC / LEADING SCORERS, KICKERS Rank Player, Team PAT FG Pct Long Pts 15 151 Lindell, Buf. 2/ 2 1/ 2 .500 51 5 NFL / LEADING SCORERS, KICKERS Rank Player, Team PAT FG Pct Long Pts 31) Lindell, Buf. 2/ 2 1/ 2 .500 51 5 AFC / TOUCHBACKS ON KICKOFFS Rank Player, Team TB 12t) Lindell, Buf. 1 1 NFL / TOUCHBACKS ON KICKOFFS Rank Player, Team TB 17t) Lindell, Buf. 1 1 NFL / TOUCHBACKS ON KICKOFFS Rank Player, Team TB 17t) Lindell, Buf. 1 1 AFC / LEADERS IN FIRST DOWNS Rank Player, Team Rush Rec Tot 49t) Parrish, Buf. (WR) 1 3 4 49t) Parrish, Buf. (WR) 1 3 4 49t) Parrish, Buf. (WR)		
Rank Player, TeamTD Rush Rec Ret X2 Pts15t) F. Jackson, Buf. (RB)1100615t) Parrish, Buf. (WR)101006AFC / LEADING SCORERS, KICKERSRank Player, TeamPATFGPct Long Pts15) Lindell, Buf.2/21/2.500515NFL / LEADING SCORERS, KICKERSRank Player, TeamPATFGPct Long Pts31) Lindell, Buf.2/21/2.500515AFC / TOUCHBACKS ON KICKOFFSRank Player, TeamTB12t) Lindell, Buf.1NFL / TOUCHBACKS ON KICKOFFSRank Player, TeamTB17t) Lindell, Buf.1AFC / LEADERS IN FIRST DOWNSRank Player, TeamRush Rec Tot41t) F. Jackson, Buf. (RB)505549t) Lynch, Buf. (RB)449t) Parrish, Buf. (WR)13AFC / LEADING PUNTERSNo Yards Lg Avg TB Blk Dwn OB Ret Yds 20 Avg	23t) ^Spiller, Bul. (RB) 3 1/ 5./ / 0	
15t) F. Jackson, Buf. (RB) 1 1 0 0 6 15t) Parrish, Buf. (WR) 1 0 1 0 0 6 AFC / LEADING SCORERS, KICKERS Rank Player, Team PAT FG Pct Long Pts 5 15) Lindell, Buf. 2/ 2 1/ 2 .500 51 5 NFL / LEADING SCORERS, KICKERS Rank Player, Team PAT FG Pct Long Pts 31) Lindell, Buf. 2/ 2 1/ 2 .500 51 5 AFC / TOUCHBACKS ON KICKOFFS Rank Player, Team TB 1 NFL / TOUCHBACKS ON KICKOFFS Rank Player, Team TB 121) Lindell, Buf. 1 1 NFL / TOUCHBACKS ON KICKOFFS Rank Player, Team TB 171) Lindell, Buf. 1 1 AFC / LEADERS IN FIRST DOWNS Rank Player, Team Rush Rec Tot 41t) F. Jackson, Buf. (RB) 5 0 5 49t) Parrish, Buf. (WR) 1 3 4 AFC / LEADING PUNTERS Opp Ret In Net Rank Player, Team No Yards Lg Avg TB Blk Dwn OB Ret Yds 20 Avg <td></td> <td></td>		
ISt) Parrish, Buf. (WR) 1 0 1 0 0 6 AFC / LEADING SCORERS, KICKERS Rank Player, Team PAT FG Pct Long Pts Isb Lindell, Buf. 2/2 1/2 .500 51 5 NFL / LEADING SCORERS, KICKERS Rank Player, Team PAT FG Pct Long Pts 31) Lindell, Buf. 2/2 1/2 .500 51 5 AFC / TOUCHBACKS ON KICKOFFS Rank Player, Team TB 1 . . NFL / TOUCHBACKS ON KICKOFFS TB . . . Rank Player, Team TB . . . 17t) Lindell, Buf. 1 . . . AFC / LEADERS IN FIRST DOWNS Rank Player, Team Rush Rec Tot . AFC / LEADERS IN FIRST DOWNS Rank Player, Team Rush Rec . . . 49t) Parrish, Buf. (RB) 4 . . . 49t) Parrish, Buf. (WR) 1 3 . .	Rank Player, Team TD Rush Rec Ret X2 Pts	
AFC / LEADING SCORERS, KICKERS Rank Player, Team PAT FG Pct Long Pts 15) Lindell, Buf. 2/2 1/2 .500 51 5 NFL / LEADING SCORERS, KICKERS Rank Player, Team PAT FG Pct Long Pts 31) Lindell, Buf. 2/2 1/2 .500 51 5 AFC / TOUCHBACKS ON KICKOFFS Rank Player, Team TB 12t) Lindell, Buf. 1 NFL / TOUCHBACKS ON KICKOFFS Rank Player, Team TB 17t) Lindell, Buf. 1 NFL / TOUCHBACKS ON KICKOFFS Rank Player, Team TB 17t) Lindell, Buf. 1 AFC / LEADERS IN FIRST DOWNS Rank Player, Team Rush Rec Yeth Parrish, Buf. (RB) 4 0 4 49t) Parrish, Buf. (WR) 1 3 4 AFC / LEADING PUNTERS Opp Ret In Net Rank Player, Team No Yards Lg Avg TB Blk Dwn OB Ret Yds 20 Avg	15t) Parrish, Buf. (WR) $1 0 1 0 0 6$	
Rank Player, Team PAT FG Pct Long Pts 15) Lindell, Buf. 2/2 1/2 .500 51 5 NFL / LEADING SCORERS, KICKERS Rank Player, Team PAT FG Pct Long Pts 31) Lindell, Buf. 2/2 1/2 .500 51 5 AFC / TOUCHBACKS ON KICKOFFS Rank Player, Team TB 1 NFL / TOUCHBACKS ON KICKOFFS TB 1 NFL / TOUCHBACKS ON KICKOFFS TB 1 NFL / TOUCHBACKS ON KICKOFFS TB Rank Player, Team TB 17t) Lindell, Buf. 1 AFC / LEADERS IN FIRST DOWNS Rush Rec Tot Rank Player, Team Rush Rec Tot 41t) F. Jackson, Buf. (RB) 5 0 5 49t) Lynch, Buf. (WR) 1 3 4 AFC / LEADING PUNTERS Opp Ret In Net Rank Player, Team No Yards Lg Avg TB Blk Dwn OB Ret Yds 20 Avg		
15) Lindell, Buf. 2/2 1/2 .500 51 5 NFL / LEADING SCORERS, KICKERS Rank Player, Team PAT FG Pct Long Pts 31) Lindell, Buf. 2/2 1/2 .500 51 5 AFC / TOUCHBACKS ON KICKOFFS Rank Player, Team TB 12t) Lindell, Buf. 1 NFL / TOUCHBACKS ON KICKOFFS Rank Player, Team TB 17t) Lindell, Buf. 1 AFC / LEADERS IN FIRST DOWNS Rank Player, Team TB Rank Player, Team TB 41t) F. Jackson, Buf. (RB) 5 0 5 49t) Lynch, Buf. (RB) 4 0 4 49t) Parrish, Buf. (WR) 1 3 4 AFC / LEADING PUNTERS Opp Ret In Net Rank Player, Team No Yards Lg Avg TB Blk Dwn OB Ret Yds 20 Avg		-
NFL / LEADING SCORERS, KICKERS Rank Player, Team PAT FG Pct Long Pts 31) Lindell, Buf. 2/2 1/2 .500 51 AFC / TOUCHBACKS ON KICKOFFS Rank Player, Team TB 12t) Lindell, Buf. 1 NFL / TOUCHBACKS ON KICKOFFS Rank Player, Team TB 17t) Lindell, Buf. 1 AFC / LEADERS IN FIRST DOWNS Rank Player, Team Rush Rec Rank Player, Team Rush Rec AFC / LEADERS IN FIRST DOWNS Rank Player, Team Rush Rec Aft 94) Lynch, Buf. (RB) 40 4 49t) Parrish, Buf. (WR) 1 AFC / LEADING PUNTERS Opp Ret In Rank Player, Team No Yards Lg Avg TB Blk Dwn OB Ret Yds 20		
Rank Player, TeamPATFGPct LongPts31) Lindell, Buf.2/21/2.500515AFC / TOUCHBACKS ON KICKOFFS Rank Player, TeamTB12t) Lindell, Buf.1NFL / TOUCHBACKS ON KICKOFFS Rank Player, TeamTB17t) Lindell, Buf.1AFC / LEADERS IN FIRST DOWNS Rank Player, TeamRush RecRank Player, TeamTB17t) Lindell, Buf.1AFC / LEADERS IN FIRST DOWNS Rank Player, TeamRush RecRank Player, TeamS4lt) F. Jackson, Buf. (RB)440449t) Parrish, Buf. (WR)134AFC / LEADING PUNTERS Rank Player, TeamOpp Ret InNo Yards Lg Avg TB Blk Dwn OB Ret Yds 20Avg		-
31) Lindell, Buf. 2/ 2 1/ 2 .500 51 5 AFC / TOUCHBACKS ON KICKOFFS TB Rank Player, Team TB 12t) Lindell, Buf. 1 NFL / TOUCHBACKS ON KICKOFFS TB Rank Player, Team TB 17t) Lindell, Buf. 1 AFC / LEADERS IN FIRST DOWNS Rush Rec Tot Rank Player, Team Rush Rec Tot 41t) F. Jackson, Buf. (RB) 5 0 5 49t) Lynch, Buf. (RB) 4 0 4 49t) Parrish, Buf. (WR) 1 3 4 AFC / LEADING PUNTERS Opp Ret In Net Rank Player, Team No Yards Lg Avg TB Blk Dwn OB Ret Yds 20 Avg		a
AFC / TOUCHBACKS ON KICKOFFS Rank Player, Team TB 12t) Lindell, Buf. 1 NFL / TOUCHBACKS ON KICKOFFS Rank Player, Team TB 17t) Lindell, Buf. 1 AFC / LEADERS IN FIRST DOWNS Rank Player, Team Rush Rec Tot 41t) F. Jackson, Buf. (RB) 5 0 5 49t) Lynch, Buf. (RB) 4 0 4 49t) Parrish, Buf. (WR) 1 3 4 AFC / LEADING PUNTERS Opp Ret In Net Rank Player, Team No Yards Lg Avg TB Blk Dwn OB Ret Yds 20 Avg		
Rank Player, Team TB 12t) Lindell, Buf. 1 NFL / TOUCHBACKS ON KICKOFFS Rank Player, Team TB 17t) Lindell, Buf. 1 AFC / LEADERS IN FIRST DOWNS Rank Player, Team Rush Rec AFC / LEADERS IN FIRST DOWNS Rank Player, Team Rush Rec 41t) F. Jackson, Buf. (RB) 5 0 49t) Lynch, Buf. (RB) 4 0 49t) Parrish, Buf. (WR) 1 3 AFC / LEADING PUNTERS Opp Ret In Net Rank Player, Team No Yards Lg Avg TB Blk Dwn OB Ret Yds 20 Avg		-
12t) Lindell, Buf. 1 NFL / TOUCHBACKS ON KICKOFFS TB Rank Player, Team TB 17t) Lindell, Buf. 1 AFC / LEADERS IN FIRST DOWNS Rank Player, Team Rank Player, Team Rush Rec 41t) F. Jackson, Buf. (RB) 5 94) Lynch, Buf. (RB) 4 49t) Parrish, Buf. (WR) 1 AFC / LEADING PUNTERS Opp Ret In Net Rank Player, Team No Yards Lg Avg TB Blk Dwn OB Ret Yds 20 Avg		
Rank Player, TeamTB17t) Lindell, Buf.1AFC / LEADERS IN FIRST DOWNSRank Player, TeamRush RecAtt) F. Jackson, Buf. (RB)549t) Lynch, Buf. (RB)449t) Parrish, Buf. (WR)134AFC / LEADING PUNTERSOpp Ret InRank Player, TeamNo Yards LgAvg TB Blk Dwn OB Ret Yds 20Avg		
Rank Player, TeamTB17t) Lindell, Buf.1AFC / LEADERS IN FIRST DOWNSRank Player, TeamRush RecAtt) F. Jackson, Buf. (RB)549t) Lynch, Buf. (RB)449t) Parrish, Buf. (WR)134AFC / LEADING PUNTERSOpp Ret InRank Player, TeamNo Yards LgAvg TB Blk Dwn OB Ret Yds 20Avg		
17t) Lindell, Buf. 1 AFC / LEADERS IN FIRST DOWNS Rank Player, Team Rush Rec AIt) F. Jackson, Buf. (RB) 5 0 41t) F. Jackson, Buf. (RB) 4 0 4 49t) Lynch, Buf. (RB) 4 0 4 49t) Parrish, Buf. (WR) 1 3 4 AFC / LEADING PUNTERS Opp Ret In Net Rank Player, Team No Yards Lg Avg TB Blk Dwn OB Ret Yds 20 Avg		
Rank Player, TeamRush RecTot41t) F. Jackson, Buf. (RB)5049t) Lynch, Buf. (RB)4049t) Parrish, Buf. (WR)13AFC / LEADING PUNTERSOpp Ret In NetRank Player, TeamNo Yards LgAvg TB Blk Dwn OB Ret Yds 20		
Rank Player, TeamRush RecTot41t) F. Jackson, Buf. (RB)5049t) Lynch, Buf. (RB)4049t) Parrish, Buf. (WR)13AFC / LEADING PUNTERSOpp Ret In NetRank Player, TeamNo Yards LgAvg TB Blk Dwn OB Ret Yds 20		
41t) F. Jackson, Buf. (RB) 5 0 5 49t) Lynch, Buf. (RB) 4 0 4 49t) Parrish, Buf. (WR) 1 3 4 AFC / LEADING PUNTERS Opp Ret In Net Rank Player, Team No Yards Lg Avg TB Blk Dwn OB Ret Yds 20 Avg		
49t) Parrish, Buf. (WR) 1 3 4 AFC / LEADING PUNTERS Opp Ret In Net Rank Player, Team No Yards Lg Avg TB Blk Dwn OB Ret Yds 20 Avg		
AFC / LEADING PUNTERS Opp Ret In Net Rank Player, Team No Yards Lg Avg TB Blk Dwn OB Ret Yds 20 Avg		
Opp Ret In Net Rank Player, Team No Yards Lg Avg TB Blk Dwn OB Ret Yds 20 Avg	490) Parfish, Bul. (WK) I 3 4	
Rank Player, TeamNo Yards LgAvg TB Blk Dwn OB Ret Yds 20Avg	AFC / LEADING PUNTERS	
	Rank Player, Team No Yards La Ava TR Rik Dwn OR	
NFL / LEADING PUNTERS	NFL / LEADING PUNTERS	Opp Ret In Net

											Opp	Ret	In	Net
Rank	Player, '	Team	No	Yards	Lg	Avg	ΤB	Blk	Dwn	OB	Ret	Yds	20	Avg
15)	Moorman,	Buf.	12	530	53	44.2	2	0	2	0	5	31	2	38.3

AFC / LEADING PUNTERS, NET A	VER	AGE										
		_										Net
Rank Player, Team		Yards										_
4) Moorman, Buf.	12	530	53	44.2	2	0	2	0	5	31	2	38.3
NFL / LEADING PUNTERS, NET A	VER.	AGE										
												Net
Rank Player, Team		Yards										_
12) Moorman, Buf.	12	530	53	44.2	2	0	2	0	5	31	2	38.3
AFC / PUNT RETURN LEADERS												
Rank Player, Team		Ret FO	7 Ya	rds	Avo	a L'OI	na Ti	ר				
10) Parrish, Buf.		4 1		30	7.5			0				
					_							
NFL / PUNT RETURN LEADERS												
Rank Player, Team		Ret FO	C Ya	rds	Avo	g Loi	ng TI	D				
15t) Parrish, Buf.		4 1	1	30	7.5	5 19	9 (C				
AFC / KICKOFF RETURN LEADERS												
Rank Player, Team		Ret Ya	ards	a Avg	g Lo	ong '	ГD					
2) *Spiller, Buf.		7	185	5 26.4	4 4	11	0					
NFL / KICKOFF RETURN LEADERS												
Rank Player, Team		Ret Ya			-	ong '	ГD					
4) *Spiller, Buf.		7	185	5 26.4	4 4	11	0					
AFC / LEADERS IN SACKS												
Rank Player, Team		Sacks										
15t) Ellis, Buf. (LB)		1.0										
15t) Posluszny, Buf. (LB)		1.0										
15t) Scott, Buf. (DB)		1.0										



LAST WEEK

Flip Card and Gamebook

REGULAR SEASON GAME #2 Buffalo Bills at Green Bay Packers Sunday, September 19, 2010

PR

GREEN BAY PACKERS (1-0) BUFFALO BILLS (0-1)

SUNDAY, SEPTEMBER 19, 2010 • 12:00 P.M. LAMBEAU FIE



- V
\mathbf{O}
П
U

ET I

WR:	85	WR: 85 Greg Jennings	87	87 Jordy Nelson	16	16 Brett Swain
6	76	LT: 76 Chad Clifton	75	Bryan Bulaga	74	74 Marshall Newhouse
Ë		73 Daryn Colledge	75	Bryan Bulaga	74	Marshall Newhouse
Ü	63	63 Scott Wells	72	Jason Spitz	67	Nick McDonald
RG:		71 Josh Sitton	70	T.J. Lang	67	Nick McDonald
RT:		65 Mark Tauscher	70	T.J. Lang		
Ë		88 Jermichael Finley	86	Donald Lee	83	Tom Crabtree
					81	Andrew Quarless
WR:	80	Donald Driver	89	James Jones		
QB:	12	Aaron Rodgers	10	Matt Flynn		
RB:	32	Brandon Jackson	30	John Kuhn	23	23 Dimitri Nance
FB:		35 Korey Hall	30	John Kuhn	45	45 Quinn Johnson

BILLS OFFENSE

Tony Michalek (115)

Umpire

Ron Winter (14)

Referee

Head Linesman Julian Mapp (52)

		2			
WR:	83	WR: 83 Lee Evans	1	11 Roscoe Parrish	19 Donald Jones
Ë	LT: 77	Demetrius Bell	71	Ed Wang	
Ü	67	Andy Levitre	68	Cordaro Howard	
Ü	63	63 Geoff Hangartner			
ß		70 Eric Wood	60	60 Kraig Urbik	
RT:	74	74 Cornell Green	69	Jamon Meredith	
Ë		88 Jonathan Stupar	80	David Martin	
WR:	13	WR: 13 Steve Johnson	86	David Nelson	
ß	5	Trent Edwards	14	Ryan Fitzpatrick	4 Brian Brohm
ß	21	C.J. Spiller	22	Fred Jackson /23 Marshawn Lynch	awn Lynch
Ë		38 Corey McIntyre			

BILLS SPECIALISTS

Instant Replay Assistant

Ken Baker

Richard Reels (83)

Back Judge

6α	Rian Lindell Brian Moorman
0 00	Brian Moorman

ÿ	6	K: 9 Rian Lindell				
ä	8	Brian Moorman				
Ï	∞	Brian Moorman				
PR:	1	11 Roscoe Parrish	21	21 C.J. Spiller	28	28 Leodis McKelvin
КR:		21 C.J. Spiller	19	Donald Jones	23	Marshawn Lynch
			28	28 Leodis McKelvin	22	22 Fred Jackson
ÿ		65 Garrison Sanborn				
ÿ	65	65 Garrison Sanborn				

PACKERS PRONUNCIATION

Bryan Bulagabuh-LAH-gah Jason SpitzSPITTS	SPITTS
Brandon ChillarTAO-sher Mark Tauscher	TAO-sher
Brett Goodetrah-MAHN Tramon Williamstrah-MAHN	trah-MAHN
Cullen JenkinsKULL-en	
John KuhnKOON	
Tim MasthayMAS-tay	
Charlie PeprahPEP-rah	
Ryan PickettPICK-ett	
Brady Poppingapuh-PING-ah	
Andrew QuarlessQUAR-less	
B.J. RajiRajiRAH-jee	
Josh SittonSITT-en	

WR Ł DE Ы

James JONES.

B.J. RAJI

Jarius WYNN.

89 94 96 98

Ы

C.J. WILSON. Mike NEAL.

ACKERS NUMERICAL	. Name	Mason CROSBYK	Tim MASTHAY	Matt FLYNN	RODGERS	Brett SWAINWR	Charles WOODSONCB	Pat LEECB	Dimitri NANCERB	Jarrett BUSHCB	Charlie PEPRAHS	Brandon UNDERWOODCB	Derrick MARTINS	John KUHNRB	Brandon JACKSONRB	Korey HALL FB	U S	Sam SHIELDSCB	Tramon WILLIAMSCB	Morgan BURNETTS		A.J. HAWKLb Bradiu DODDINGA	Clav MATTHEWS	Brandon CHILLAR LB	Desmond BISHOP LB	Nick BARNETTLB	Frank ZOMBOLB	Brad JONES LB	Brett GOODELS	Scott WELLSC	Mark TAUSCHERT	Nick McDONALDG	T.J. LANGT/G	Josh SITTON	Jason SPITZC/G	Daryn COLLEDGEG	Marshall NEWHOUSEG/T	Bryan BULAGAT/G	Chad CLIFTONT	Cullen JENKINSDE	Ryan PICKETTDE/NT	Donald DRIVERWR	Andrew QUARLESSTE	Tom CRABTREETE	Greg JENNINGSWR	nald LEE	Jordy NELSONWR	Jermichael FINLEYTE
PA	No.	7	∞	0		16	21	22	23	24	26	28	29	30	32	35	36	37	80 80	42	4 r υ α	0 0 1 1		54 5	55	56	58	59	61	63	65	67	02	71	72	73	74	75	76	22	79	80	81	83	85	86	87	88

FIELD • GREEN BAY, WIS.	LDE: 79 Ry	LB 06 :TN	RDE: 77 Cu	LOLB: 52 Cla	BLB: 50 AJ	MLB: 56 Ni	ROLB: 59 Bra	LCB: 21 Ch	RCB: 38 Tra	SS: 42 Mc
FIELD • GRE	LAMBEA	file A				FIFT				OFFICIALS

ıs Wynn

PACKERS DEFENSE

LDE:	79	LDE: 79 Ryan Pickett	98	98 C.J. Wilson	94	94 Jariu
ΪN	90	NT: 90 B.J. Raji	79	Ryan Pickett		
RDE: 77	77	Cullen Jenkins	96	Mike Neal		
LOLB: 52	52	Clay Matthews	51	Brady Poppinga		
BLB:	50	AJ. Hawk	55	Desmond Bishop		
MLB:	56	Nick Barnett	54	Brandon Chillar		
ROLB: 59	59	Brad Jones	58	Frank Zombo		
LCB: 21	21	Charles Woodson	37	Sam Shields	22	Pat L
RCB:	38	Tramon Williams	28	Brandon Underwood	24	Jarre
SS:	SS: 42	Morgan Burnett	26	26 Charlie Peprah		
FS:	36	FS: 36 Nick Collins	29	29 Derrick Martin		

ett Bush e

BILLS DEFENSE

LDE:	66	LDE: 99 Marcus Stroud	92	92 Alex Carrington	97	97 John McCargo
ΪN	95	95 Kyle Williams	96	Torell Troup		
RDE:	98	Dwan Edwards	91	Spencer Johnson		
SLB:	90	Chris Kelsay	93	Chris Ellis		
MLB:	54	54 Andra Davis	50	Akin Ayodele		
WLB:	51	51 Paul Posluszny	56	56 Keith Ellison	52	52 Arthur Moats
JLB:	53	Reggie Torbor	58	Aaron Maybin	59	Antonio Coleman
LCB:	24	Terrence McGee	27	Reggie Corner	26	Ashton Youboty
RCB:	29	29 Drayton Florence 28 Leodis McKelvin	28	Leodis McKelvin		
SS:	20	20 Donte Whitner	43	43 Bryan Scott		
FS:		31 Jairus Byrd	37	George Wilson	47	47 Cary Harris

Tom Stephan (68)

Line Judge

Jim Howey (37)

Field Judge

Tom Hill (97)

Side Judge

PACKERS SPECIALISTS

K.2Mason Crosby8Tim MasthayP.8Tim Masthay10Matt FlynnH.8Tim Masthay10Matt FlynnP.38Tramon Williams85Greg JenningsK.87Jordy Nelson22Pat LeeP.61Brett Goode71Josh SittonK.61Brett Goode71Josh Sitton
 8 Tim Masthay 10 Matt Flynn 85 Greg Jennings 22 Pat Lee 71 Josh Sitton 71 Josh Sitton
Tim Masthay Matt Flynn Greg Jennings Pat Lee Josh Sitton Josh Sitton
87 38

Officiating Observer

Jerry Seeman

Video Assistant

Jim Grant

Instant Replay

BILLS PRONUNCIATION

Bills

Packers

INACTIVES

LB.NT NT. DE DE DE

Dwan EDWARDS Marcus STROUD.

John McCARGO.

97 98

66

Akin AyodeleAY-dell	Andra DavisAndra	Geoff Hangartner	Chris KelsayKELL-see	Andy LevitreLuh-vee-tree	Jamon Meredithjuh-MAHN	Paul Posluszny	Jonathan Stuparstew-PAR	Kraig UrbikER-bick	Donte Whitner Don-tay	Ashton YoubotyYou-boat-ee

	ILLS NUMERICAL
No.	Name Pos.
4	Brian BROHM QB
Ŋ	Trent EDWARDS
8	Brian MOORMANP
6	Rian LINDELLK
11	Roscoe PARRISHWR
13	Steve JOHNSONWR
14	ICK
19	Λ
20	NER
21	
22	Fred JACKSONRB
23	Marshawn LYNCHRB
24	Terrence McGEECB
26	Ashton YOUBOTYCB
27	Reggie CORNERCB
28	
29	RENCE
31	
37	0N
38	Corey McINTYRE FB
43	Bryan SCOTTSS
47	Cary HARRISFS
50	Akin AYODELELB
51	Paul POSLUSZNY LB
52	Arthur MOATSLB
53	Reggie TORBORLB
54	Andra DAVIS LB
56	Keith ELLISONLB
58	Aaron MAYBIN LB
59	Antonio COLEMANLB
60	Kraig URBIKG
63	Geoff HANGARTNERC
65	Garrison SANBORNLS
67	Andy LEVITRELG
68	Cordaro HOWARDG
69	Jamon MEREDITHT
70	Eric WOODRG
71	Ed WANGT
74	Cornell GREENT
77	Demetrius BELLT
80	David MARTINTE
83	Lee EVANSWR
86	David NELSONWR
88	Jonathan STUPARTE
90	Chris KELSAY LB
91	Spencer JOHNSONDE
92	Alex CARRINGTONDE
93	Chris ELLISLB
95	Kyle WILLIAMSNT
96	Torell TROUPNT
5	

BILLS ALDHA	No. Name	50 AYODELE, Akin	•	4 BROHM, Brian	31 BYRD, Jairus	92 CARRINGTON, Alex	Volunastown State				93 ELLIS, Chris.	56 FLISON Keith		14 FITZPATRICK Rvan	29 FLORENCE, Dravton	74 GREEN. Cornell		47	California 68 HOWARD, CordaroG	Puraue 22 JACKSON, FredRB	James Madison 91 JOHNSON, SpencerDE	Auburn 13 JOHNSON, SteveWR	Florida 19 JONES, DonaldWR	KELSAY, Chris	67 LEVITRE, Andy	- 9 LINDELL, Rian	Texas A&M 23 LYNCH, MarshawnKB	58 MAVBIN Aaron	- 97 McCARGO, John	24 McGEE, Terrence	Virginia Tech 38 McINTYRE, CoreyFB	Central Florida 28 McKELVIN, LeodisCB	- 69 MEREDITH, Jamon		8 MOORMAN, Brian	86 NELSON, David	- 11 PARKISH, Koscoe	Arkansas State		21 SPILLER.C.1	- 99 STROUD, Marcus	88 STUPAR Jonathan	53 TORBOR, Reggie		60 URBIK, KraigG	Defensive 71 WANG, EdT	20 WHITNER, Donte	95 WILLIAMS, Kyle	(Assistant 70 WOOD, EricR5 (Assistant 70 WOOD, EricRG
OSTER	l	ω ,	4 (11	9		0 00	5	3 R	4	4 Northwes	5	n m	3	8 0	7 7	סי ה	8	3 2 Southern California	4 م	R Jame	7	6	LO C	4 K	-	<i>،</i> و	2 0	Я	2	Z R Virc	6	2 Northwee	6 L	. ч	2	8 1	~ 22	£	Ū.	x u		10			Assistants: Bruce DeHaven (Special Teams Coordinator), George Edwards (Defensive Coordinator) Curtis Modkins (Offensive Coordinator/Running Racks) Roh Ricknell (Troht Ende)	George Catavolos (Defensive Backs), Eric Ciano (Co-Head Strength and Conditioning),	Cortez (Quarterbacks), DeMontie Cross (Inside Linebackers), Daryl Daye (Assistant to the Head Corch) Toe D'Alescandris (Offensive Line) Tohn Gamble (Cor-Head Strendrib and Conditioning)	coacti,, joe Diversionaria (onensive chie); johni odinate (oo heed onengan and conductioning). Stan Hixon (Wide Receivers), Bobby Johnson (Assistant Offensive Line), Stan Kwan (Assistant Special Teams). Kevin Patullo (Offensive Quality (Control), Bob Sanders (Qurtside Linebackers), Giff
RILLS ROSTER	Wt. Age		231 26 172 34		-		72 522 77 517		196 23		215 24 198 29					200 23 017 70				16 CC2 75 85C		250 29		229 26			301 28 253 25		314 23		301 23 24			16 CO2				200 20 284 23			315 22 77 705					eams Coordir	ciano (Co-Head	side Linebacke John Gamhle	son (Assistant
BLIEEALO	Pos. Ht.		QB 6-4		~		UB 6-0 WR 6-0		RB 5-11		KB 5-11 CB 5-9			CB 5-10		01-6 C1				LB 6-1		LB 6-2		LB 6-0 IR 6-4		G 6-5	C 6-5 I S 6-1	LG 6-2	G 6-4		КС 0-4 Т 6-5	Т 6-6	T 6-5	WR 5-10			LB 6-4	DE 6-5			NI 6-3	DF 6-3			5	ven (Special Tu	ve Backs), Eric C	Aontie Cross (In. Offensive Line)	s), Bobby John: o (Offensive Qui
		Brian	5 Trent Edwards 8 Brian Moorman	Brian L		Steve	14 Kyan Fitzpatrick 19 Donald Jones		21 C.J. Spiller		23 Marshawn Lynch 24 Terrence McGee					31 Jairus Byrd 37 Gaarga Wilson		43 Bryan Scott		51 Daul Doshuszny		53 Reggie Torbor		56 Keith Ellison 58 Aaron Mavhin			63 Geoff Hangartner		68 Cordaro Howard		71 Ed Wang		77 Demetrius Bell	83 Lee Evans			90 Chris Kelsay	91 Alex Carrington	Chris		96 Iorell Iroup				Head Coach: Chan Gailey	Assistants: Bruce DeHav Coordinator) Curtis Modkir	George Catavolos (Defensi	Cortez (Quarterbacks), DeM	Stan Hixon (Wide Receiver Stan Tixon (Wide Receiver Smerial Teams) Kevin Patull
LER		Colorado	Kentucky Louisiana Stata	Louisiaria state California	San Diego State	Michigan	Arizona State	Utah State	Alabama	Cincinnati	Wyoming Shinnenshirra	Nebraska	Boise State	Bethune-Cookman	Miami	Louisiana lech Ceorris Tech	Louisiana State	Ohio State	Brigham Young	Southern California	California	Oregon State	Central Michigan	Colorado Arkansas	Tennessee	Wisconsin	Grand Valley State Eastern Michican	Central Florida	Louisville	Boise State	lexas unristian lowa	Tennessee	Central Michigan	Alcorn State	Penn State	Miami (Ohio)	Western Michigan	Milssissippi state Kansas State	Texas	San Jose State	Boston College	Princhia	East Carolina			Assistants: Winston Moss (Assistant Head Coach/Inside Linebackers), Dom Capers (Defensive Coordinator), Mark Lovat (Strenath and Conditioning Coordinator), Loe Philhin (Offensive	Coordinator), man covar outengui and condinator), de finanti (Running Backs), Coordinator), Shawn Slocum (Special Teams Coordinator), Edgar Bennett (Running Backs),	James Campen (Offensive Line), Tom Clements (Quarterbacks), Jerry Fontenot (Assistant Offensive Line), Kevin Greene (Outside Linebackers), Ren McAdor, (Tricht Ende), Scott McCurlav (Defensive	unes, revin duente voltator unecedarata y per macador (right unas), aont macaney (cenenave uality Controlly, Chad Morton (Special Teams Assistant), Darten Perry (Secondary-Safeties), Dave Redding (Assistant Strength and Conditionion) (immu Robinson (Wide Receivers), John Rushing
SOS	Exp.	4 4	~ ~	n v	2	13	nα	Ŋ	5	5	υ r	04	4	9	R .	4 0	5	5	90	7 1	- 4	8	Я	n 7		11	с r	۷m	5	ιΩ û	x x	11	с	0 (1	4 CC	-	5 C	n x	m	4	7 6	7 22				inebacker:	r), Edgar	s), Jerry Fo	rren Perry
KERO	. Age		75 23				20 20		3 27		25 25					/7				24		5 29		24			23		27		21			1 35				25		3 26		1 23		CTAFC	DIAFF	/Inside L	ordinato	arterback	tant), Da
DVC	Wt.		200				061 0		203		0 198 0									CC2 75C		236		242			316		305		319 314			194 194				248				707 707			ארחוואפ	d Coach,	ams Co	ants (Quã Ban Mc	ms Assis
RAV	Ŧ	6-1	6-1 6-7				6-0 5-10		5-11		5-10 6-0					11-c 1-A		6-1		0-7 2-7		6-2		6-3 6-1		6-3	6-4		6-3		6-5			41 0-7				6-3 6-3				C-D K-Y		č	2	ant Head	yun anu vecial Te	m Cleme	ecial Tea
GREEN RAV PACKERS ROSTER		Mason Crosby K	λ.	Maron Rodgers OB	-	Woodson	Pat Lee CB Dimitri Nance RB		Charlie Peprah S	rwood (Derrick Martin 5 John Kuhn 88	ckson				Marcan Williams CB	L		a	Liay Matthews LB Brandon Chillar LB	۵		00	Brad Jones LB Bratt Goode LS	-		Nick McDonald G	uo	Jason Spitz C/G		Marshall Newhouse G/ I Bryan Bulaga T/G		S	Donald Driver WR	ess		lgs /	Jordy Nelson WR	nley	ones		Mike Neal DF			Head Coach: Mike McCarthy	Winston Moss (Assist	or), Shawn Slocum (Sk	pen (Offensive Line), Tc	itrol), Chad Morton (Sp

	Pos	ΓB	dLB	D/L	nS	CB	nLB	ΤΤ	9	S	TE	K	WR	elTE	QB	LS FB	LB	onRB	DE	WR.	FB	ΓB	WR	RB.	D/L	TE	CB	ς	Ч I	9	RB	DE	WR	shallG/T	S	DE/NT	LB		OB	CB	9	D/D	WR	T	andonCB	C	nCB	Ies CB	DE	LB
PACKERS	Name	BARNETT, Nick	BISHOP, Desmon	BULAGA, Bryan	BURNETT, Morga	BUSH, Jarrett	CHILLAR, Brando	CLIFTON, Chad	COLLEDGE, Daryi	COLLINS, Nick	CRABTREE, Tom	CROSBY, Mason	DRIVER, Donald	FINLEY, Jermicha	FLYNN, Matt	GOODE, Brett HALL, Korey	HAWK, A.J.	JACKSON, Brande	JENKINS, Cullen	JENNINGS, Greg	JOHNSON, Quinr	JONES, Brad	JONES, James	KUHN, John	LANG, T.J.	LEE, Donald	LEE, Pat	MARTIN, Derrick.	MASTHAY, Tim	McDONALD, Nich	NANCE, Dimitri	NEAL, Mike	NELSON, Jordy	NEWHOUSE, Mar	PEPRAH, Charlie	PICKETT, Ryan	POPPINGA, Brady	QUARLESS, ANUR RAIL R I	RODGERS, Aaron	SHIELDS, Sam	SITTON, Josh	SPITZ, Jason	SWAIN, Brett	TAUSCHER, Mark	UNDERWOOD, Br	WELLS, Scott	WILLIAMS, Tramo	WILSON, C.J	WYNN, Jarius	ZOMBO, Frank
	ġ	20	55	75	4	24	4	76	2	30	33	2	8	8	2	51 35	0	32	5	35	45	60	39	8	20	86	2	67 0	∞ Ç	1 10	33	96	37	4	26	20	10 5		2	33	7	72	10	55	8	33	8	8 5	: 2	8

National Football League Game Summary

NFL Copyright © 2010 by The National Football League. All rights reserved. This summary and play-by-play is for the express purpose of assisting media in their coverage of the game; any other use of this material is prohibited without the written permission of the National Football League. Updated: 9/19/2010

Date: Sunday, 9/19/2010 Start Time: 12:02 PM CDT **Buffalo Bills at Green Bay Packers** at Lambeau Field, Green Bay, WI Game Day Weather -Temp: 58° F (14.4° C) Humidity: 51%, Wind: Variable 4 mph Game Weather: Partly sunny Played Outdoor on Turf: DD GrassMaster Officials -Referee: Winter, Ron (14) Umpire: Michalek, Tony (115) Head Linesman: Mapp, Julian (52) Line Judge: Stephan, Tom (68) Side Judge: Hill, Adrian (29) Field Judge: Howey, Jim (37) Back Judge: Reels, Richard (83) Replay Official: Ken Baker Lineups -**Buffalo Bills Green Bay Packers** Offense Defense Offense Defense WR 83 L.Evans LDE 99 M.Stroud WR 85 G.Jennings LDE 79 R.Pickett LT 77 D.Bell NT 95 K.Williams LT 76 C.Clifton NT 90 B.Raji RDE 98 D.Edwards LG 73 D.Colledge RDE 77 C.Jenkins LG 67 A.Levitre SLB 90 C.Kelsay 63 S.Wells LOLB 52 C.Matthews C 63 G.Hangartner С RG 70 E.Wood MLB 54 A.Davis RG 71 J.Sitton BLB 50 A.Hawk 74 C.Green WLB 56 K.Ellison RT M.Tauscher MLB 56 N.Barnett RT 65 TE 88 J.Stupar JLB 93 C.Ellis TE 88 J.Finley ROLB 59 B.Jones WR 11 R.Parrish ICB 24 T.McGee WR 80 D.Driver LCB 21 C.Woodson RCB 29 D.Florence RCB 38 T.Williams OB 5 T.Edwards OB 12 A.Rodaers RB 23 M.Lynch SS 20 D.Whitner RB 32 B.Jackson SS 42 M.Burnett FB 38 C.McIntyre FS 31 J.Byrd FB 45 Q.Johnson FS 36 N.Collins Substitutions Substitutions P 8 B.Moorman, K 9 R.Lindell, WR 13 St. Johnson, WR 19 D.Jones, RB K 2 M.Crosby, P 8 T.Masthay, WR 16 B.Swain, CB 22 P.Lee, RB 23 21 C.Spiller, RB 22 F.Jackson, CB 26 A.Youboty, CB 27 R.Corner, CB D.Nance, CB 24 J.Bush, S 26 C.Peprah, S 29 D.Martin, RB 30 J.Kuhn, 28 L.McKelvin, FS 37 G.Wilson, SS 43 B.Scott, LB 50 A.Ayodele, LB 52 CB 37 S.Shields, LB 51 B.Poppinga, LB 54 B.Chillar, LB 58 F.Zombo, LS 61 B.Goode, C/G 72 J.Spitz, T/G 75 B.Bulaga, TE 83 T.Crabtree, TE A.Moats, LB 53 R.Torbor, LB 58 A.Maybin, LS 65 G.Sanborn, G 68 C.Howard, T 69 J.Meredith, WR 86 D.Nelson, DE 91 Sp.Johnson, NT 86 D.Lee, WR 87 J.Nelson, WR 89 J.Jones, DE 94 J.Wynn, DE 98 96 T.Troup C.Wilson Did Not Play **Did Not Play** QB 14 R.Fitzpatrick, TE 80 D.Martin QB 10 M.Flynn **Not Active** Not Active QB 4 B.Brohm, FS 47 Ca.Harris, LB 51 P.Posluszny, LB 59 A.Coleman, CB 28 B.Underwood, FB 35 K.Hall, LB 55 D.Bishop, G 67 N.McDonald, G 60 K.Urbik, T 71 E.Wang, DE 92 A.Carrington, DE 97 J.McCargo T/G 70 T.Lang, G/T 74 M.Newhouse, TE 81 A.Quarless, DE 96 M.Neal Field Goals (made () & missed) _ M.Crosby (44) (24) 1 2 3 4 ОТ Total 0 7 0 0 VISITOR: **Buffalo Bills** 0 7 HOME: Green Bay Packers 13 0 14 7 0 34 Scoring Plays Qtr Time Play Description (Extra Point) (Drive Info) **Visitor Home** Team 11:49 M.Crosby 44 yd. Field Goal (8-40, 3:11) 0 Packers 1 3 7:35 M.Crosby 24 yd. Field Goal (6-43, 1:58) 0 Packers 1 6 0:11 B.Jackson 1 yd. run (M.Crosby kick) (11-72, 5:51) Packers 1 0 13 F.Jackson 3 yd. run (R.Lindell kick) (8-80, 4:22) 7 13 Bills 2 10:49 7 8:32 D.Driver 7 yd. pass from A.Rodgers (M.Crosby kick) (7-39, 4:17) Packers 3 20 1:56 A.Rodgers 9 yd. run (M.Crosby kick) (7-64, 4:24) 7 Packers 3 27 11:41 J.Jones 30 yd. pass from A.Rodgers (M.Crosby kick) (5-52, 2:32) 7 Packers 4 34 Paid Attendance: 70,741 Time: 2:52

Final Individual Statistics

	В	uffal	o Bil	ls							Gree	en Ba	y Pa	ckers			
RUSHING			ATT	YDS	AVG	LG	TD	RUS	HING	ì			ATT	YDS	AVG	LG	TD
M.Lynch			17	64	3.8	14	0	J.Kuł	าท				9	36	4.0	12	0
F.Jackson			9	39	4.3	11	1	B.Jac	kson				11	29	2.6	6	1
T.Edwards			3	12	4.0	7	0	A.Ro	dgers				5	20	4.0	12	1
R.Parrish			1	4	4.0	4	0	D.Na	nce				2	6	3.0	4	0
C.Spiller			1	3	3.0	3	-										
C.McIntyre			1	2	2.0	2											
Total			32	124	3.9	14	1	Total					27	91	3.4	12	2
PASSING	ATT	СМР	YDS	SK/YD	TD I	LG IN	RT	PASS	SING		ATT	СМР	YDS	SK/YD	TD L	G IN	RT
T.Edwards	18	11	102	4/40	0	21 2	37.0	A.Ro	dgers		29	19	255	0/0	23	84 01	.16.3
Total	18	11	102	4/40	0	21 2	37.0	Total			29	19	255	0/0	23	84 01	.16.3
PASS RECEIVING		TAR	REC	YDS	AVG	LG	TD	PAS	S REC	EIVING		TAR	REC		AVG	LG	TD
C.Spiller		4	4	23	5.8	7	-	J.Finl				6	4	103	25.8	34	0
St. Johnson		6	3	31	10.3	15		D.Dri				5	4	38	9.5	13	1
R.Parrish		4	2	34	17.0	21	0	G.Jer	nnings	5		5	3	36	12.0	21	0
J.Stupar		2	2	14	7.0	9	0	J.Jon				7	3	32	10.7	30	1
F.Jackson		1	0	0	0.0	0	0	J.Nel				2	2	26	13.0	15	0
D.Nelson		1	0	0	0.0	0	0	•	nnson			1	1	11	11.0	11	0
								B.Jac				1	1	10	10.0	10	0
								D.Lee				1	1	-1	-1.0	-1	0
								J.Kuł				1	0	0	0.0	0	0
Total		18	11	102	9.3	21	0	Total				29	19	255	13.4	34	2
INTERCEPTIONS			NO	YDS	AVG	LG	TD	-		PTIONS			NO	YDS		LG	TD
								B.Ch					1	9	9.0	9	0
									rnett				1	0	0.0	0	0
Total			0	0	0	0	0	Total					2	9	4.5	9	0
PUNTING	NO	YDS	AVG	NET	ТВ	IN20	LG	PUN	TING		NO	YDS	AVG	NET	ТВ	IN20	LG
B.Moorman		232	46.4	38.0	1	1		T.Ma	sthay		3	121	40.3	33.7	1	0	45
Total	5	232	46.4	38.0	1	1	51	Total			3	121	40.3	33.7	1	0	45
PUNT RETURNS		NO	YDS	AVG	FC	LG	TD	PUN	T REI	TURNS		NO	YDS	AVG	FC	LG	TD
R.Parrish		1	0	0.0	1	0	0	T.Wi	lliams			3	22	7.3	1	9	0
[TOUCHBACK]		1	0	0.0	0	0	0	[TOU	ICHBA	CK]		1	0	0.0	0	0	0
Total		1	0	0.0	1	0	0	Total				3	22	7.3	1	9	0
KICKOFF RETURN	S	NO	YDS	AVG	FC	LG	TD	KICł	KOFF	RETURN	IS	NO	YDS	AVG	FC	LG	TD
C.Spiller		6	174	29.0	0	41	0	J.Nel	son			2	61	30.5	0	34	0
D.Jones		1	18	18.0	0	18	0										
Total		7	192	27.4	0	41	0	Total				2	61	30.5	0	34	0
Buffalo Bil	le																
FUMBLES	15			FUN	1105	том	N-RFC	YDS		ORCED	OPP-	RFC	YD	TD (OUT-B	DS	
A.Davis						0	(0	1	011	0	0	0		0	
L.McKelvin						0	(0	1		0	0	0		0	
Total						0	(0	2		0	0	0		0	
	Dack				-	•			Ũ	-		Ū	U	Ū		Ū	
Green Bay FUMBLES	PdCr	lers		FUN	1105	том	N-RFC	YDS		ORCED	OPP-	RFC	YD	TD (OUT-B	DS	
J.Kuhn						0			0	0		0	0	0		0	
J.Jones						0	(0	0		0	0	0		0	
B.Jackson				-		0	1		0	0		0	0	0		0	
Total						0		2 0	0	0		0	0	0		0	
1000				4	-	-	2	_ 0	J	0		0	Ū	Ū		U	

Final Team Statistics

	Visitor	Home
	Bills	Packers
TOTAL FIRST DOWNS	14	18
By Rushing	9	4
By Passing	4	14
By Penalty	1	0
THIRD DOWN EFFICIENCY	4-12-33%	7-12-58%
FOURTH DOWN EFFICIENCY	0-2-0%	0-0-0%
TOTAL NET YARDS	186	346
Total Offensive Plays (inc. times thrown passing)	54	56
Average gain per offensive play	3.4	6.2
NET YARDS RUSHING	124	91
Total Rushing Plays	32	27
Average gain per rushing play	3.9	3.4
Tackles for a loss-number and yards	3-6	0-0
NET YARDS PASSING	62	255
Times thrown - yards lost attempting to pass	4-40	0-0
Gross yards passing	102	255
PASS ATTEMPTS-COMPLETIONS-HAD INTERCEPTED	18-11-2	29-19-0
Avg gain per pass play (inc.# thrown passing)	2.8	8.8
KICKOFFS Number-In End Zone-Touchbacks	2-1-0	7-1-0
PUNTS Number and Average	5-46.4	3-40.3
Had Blocked	0	0
FGs - PATs Had Blocked	0-0	0-0
Net Punting Average	38.0	33.7
TOTAL RETURN YARDAGE (Not Including Kickoffs)	0	31
No. and Yards Punt Returns	1-0	3-22
No. and Yards Kickoff Returns	7-192	2-61
No. and Yards Interception Returns	0-0	2-9
PENALTIES Number and Yards	4-35	6-49
FUMBLES Number and Lost	0-0	2-0
TOUCHDOWNS	1	4
Rushing	1	2
Passing	0	2
EXTRA POINTS Made-Attempts	1-1	4-4
Kicking Made-Attempts	1-1	4-4
FIELD GOALS Made-Attempts	0-0	2-2
RED ZONE EFFICIENCY	1-1-100%	3-4-75%
GOAL TO GO EFFICIENCY	1-1-100%	3-4-75%
SAFETIES	0	0
FINAL SCORE	7	34
TIME OF POSSESSION	29:04	30:56

Ball Possession And Drive Chart

В	uffalo B	Bills										
#	Time Recd	Time Lost		How Ball Obtained	Drive Began	# Play	Yds Gain	Yds Pen	Net Yds	1st Down	Last Scrm	How Given Up
1	11:49	9:33	2:16	Kickoff	BUF 19	3	-12	0	-12	0	BUF 7	Punt
2	7:35	6:02	1:33	Kickoff	BUF 31	3	-2	0	-2	0	BUF 29	Punt
3	0:11	10:49	4:22	Kickoff	BUF 20	8	56	24	80	6	* GB 3	Touchdown
4	8:48	5:59	2:49	Punt	BUF 28	5	30	-10	20	1	BUF 48	Punt
5	4:08	0:21	3:47	Punt	BUF 31	6	21	0	21	1	GB 48	Punt
6	15:00	12:49	2:11	Kickoff	BUF 26	5	13	0	13	1	BUF 39	Interception
7	8:32	6:20	2:12	Kickoff	BUF 28	3	-5	0	-5	0	BUF 23	Punt
8	1:56	14:13	2:43	Kickoff	BUF 38	5	21	0	21	1	GB 41	Interception
9	11:41	9:47	1:54	Kickoff	BUF 49	5	12	0	12	1	GB 31	Downs
10	6:27	1:10	5:17	Punt	BUF 20	11	52	-10	42	3	GB 42	Downs

(290) Average BUF 29

Green Bay Packers												
#	Time Recd	Time Lost		How Ball Obtained	Drive Began	# Play	Yds Gain	Yds Pen	Net Yds	1st Down	Last Scrm	How Given Up
1	15:00	11:49	3:11	Kickoff	GB 34	8	35	5	40	2	BUF 26	Field Goal
2	9:33	7:35	1:58	Punt	BUF 49	6	43	0	43	1	* BUF 6	Field Goal
3	6:02	0:11	5:51	Punt	GB 28	11	72	0	72	4	* BUF 1	Touchdown
4	10:49	8:48	2:01	Kickoff	GB 40	3	0	-5	-5	0	GB 35	Punt
5	5:59	4:08	1:51	Punt	GB 16	3	8	-10	-2	0	GB 14	Punt
6	0:21	0:00	0:21	Punt	GB 20	1	3	0	3	0	GB 20	End of Half
7	12:49	8:32	4:17	Interception	BUF 39	7	39	0	39	3	* BUF 7	Touchdown
8	6:20	1:56	4:24	Punt	GB 36	7	64	0	64	4	* BUF 9	Touchdown
9	14:13	11:41	2:32	Interception	GB 48	5	57	-5	52	3	BUF 30	Touchdown
10	9:47	6:27	3:20	Downs	GB 39	5	27	-5	22	1	BUF 39	Punt
11	1:10	0:00	1:10	Downs	GB 38	2	-2	0	-2	0	GB 37	End of Game

(411) Average GB 37

* inside opponent's 20

Time of Possession by Quarter	1st	2nd	3rd	4th (ОТ	Total
Visitor Buffalo Bills	4:00	10:47	6:19	7:58		29:04
Home Green Bay Packers	11:00	4:13	8:41	7:02		30:56
Kickoff Drive NoStart Average	Bills: 7 -	BUF 30	Рас	kers: 2 - GB	37	

Buffalo Bills vs Green Bay Packers 9/19/2010 at Lambeau Field **Final Defensive Statistics**

Buffalo Bills			Reg	gular	Defen	sive	Pla	ys				Special Teams				Misc				
	TKL	AST	СОМВ	SK	/YDS	TFL	QH	IN	PD	FF	FR	TKL	AST	FF	FR	BL	TKL	AST	FF	FR
C.Kelsay	7	1	8	0	0	0	1	0	0	0	0	0	0	0	0	0	0	0	0	0
A.Davis	5	2	7	0	0	0	0	0	0	1	0	0	0	0	0	0	0	0	0	0
D.Edwards	4	1	5	0	0	0	0	0	0	0	0	0	0	0	0	0	0	0	0	0
K.Ellison	4	0	4	0	0	0	0	0	1	0	0	1	0	0	0	0	0	0	0	0
L.McKelvin	4	0	4	0	0	1	0	0	0	1	0	0	0	0	0	0	0	0	0	0
J.Byrd	3	1	4	0	0	0	0	0	0	0	0	0	0	0	0	0	0	0	0	0
K.Williams	3	0	3	0	0	1	1	0	0	0	0	0	0	0	0	0	0	0	0	0
M.Stroud	2	1	3	0	0	0	0	0	0	0	0	0	0	0	0	0	0	0	0	0
B.Scott	2	1	3	0	0	1	0	0	0	0	0	0	0	0	0	0	0	0	0	0
Sp.Johnson	1	2	3	0	0	0	0	0	0	0	0	0	0	0	0	0	0	0	0	0
D.Florence	2	0	2	0	0	0	0	0	0	0	0	0	0	0	0	0	0	0	0	0
D.Whitner	0	2	2	0	0	0	0	0	0	0	0	0	0	0	0	0	0	0	0	0
T.Troup	1	0	1	0	0	0	0	0	1	0	0	0	0	0	0	0	0	0	0	0
R.Corner	1	0	1	0	0	0	0	0	0	0	0	2	0	0	0	0	0	0	0	0
T.McGee	1	0	1	0	0	0	0	0	0	0	0	0	0	0	0	0	0	0	0	0
A.Maybin	1	0	1	0	0	0	0	0	0	0	0	0	0	0	0	0	0	0	0	0
F.Jackson	1	0	1	0	0	0	0	0	0	0	0	0	0	0	0	0	0	0	0	0
A.Ayodele	0	1	1	0	0	0	0	0	0	0	0	0	0	0	0	0	0	0	0	0
R.Torbor	0	1	1	0	0	0	0	0	0	0	0	0	0	0	0	0	0	0	0	0
A.Moats	0	0	0	0	0	0	0	0	0	0	0	2	0	0	0	0	0	0	0	0
L.Evans	0	0	0	0	0	0	0	0	0	0	0	0	0	0	0	0	1	0	0	0
R.Parrish	0	0	0	0	0	0	0	0	0	0	0	0	0	0	0	0	1	0	0	0
Total	42	13	55	0	0	3	2	0	2	2	0	5	0	0	0	0	2	0	0	0

TKL /TK=Tackle AST /AS=Assist COMB=Combined TFL=Tackles for a Loss QH=Quarterback Hit IN=Interception PD=Pass Defense FF =Forced Fumble FR=Fumble Recovery

Final Defensive Statistics

Green Bay Packers	Regular Defensive Plays										Special Teams				5	Misc				
	TKL	AST	СОМВ	SK /	YDS	TFL	QH	IN	PD	FF	FR	TKL	AST	FF	FR	BL	TKL	AST	FF	FR
N.Barnett	7	2	9	0	0	0	0	0	0	0	0	0	0	0	0	0	0	0	0	0
A.Hawk	4	5	9	0	0	0	2	0	0	0	0	0	0	0	0	0	0	0	0	0
N.Collins	6	1	7	0	0	0	0	0	1	0	0	2	0	0	0	0	0	0	0	0
C.Matthews	5	0	5	3	33	4	5	0	0	0	0	0	0	0	0	0	0	0	0	0
C.Woodson	5	0	5	0	0	1	1	0	0	0	0	0	0	0	0	0	0	0	0	0
M.Burnett	3	2	5	0	0	0	0	1	1	0	0	0	0	0	0	0	0	0	0	0
R.Pickett	3	0	3	0	0	0	0	0	0	0	0	0	0	0	0	0	0	0	0	0
C.Jenkins	2	1	3	1	7	1	1	0	0	0	0	0	0	0	0	0	0	0	0	0
T.Williams	2	1	3	0	0	0	0	0	0	0	0	0	0	0	0	0	0	0	0	0
B.Jones	1	2	3	0	0	0	0	0	0	0	0	0	0	0	0	0	0	0	0	0
S.Shields	2	0	2	0	0	0	0	0	0	0	0	0	0	0	0	0	0	0	0	0
B.Chillar	1	1	2	0	0	0	0	1	1	0	0	1	0	0	0	0	0	0	0	0
B.Raji	1	1	2	0	0	0	0	0	0	0	0	0	0	0	0	0	0	0	0	0
C.Wilson	1	0	1	0	0	0	1	0	0	0	0	0	0	0	0	0	0	0	0	0
B.Poppinga	1	0	1	0	0	0	0	0	0	0	0	1	1	0	0	0	0	0	0	0
T.Crabtree	0	0	0	0	0	0	0	0	0	0	0	2	0	0	0	0	0	0	0	0
D.Martin	0	0	0	0	0	0	0	0	0	0	0	1	1	0	0	0	0	0	0	0
D.Lee	0	0	0	0	0	0	0	0	0	0	0	1	0	0	0	0	0	0	0	0
B.Jackson	0	0	0	0	0	0	0	0	0	0	0	0	0	0	0	0	0	0	0	1
J.Kuhn	0	0	0	0	0	0	0	0	0	0	0	0	0	0	0	0	0	0	0	1
Total	44	16	60	4	40	6	10	2	3	0	0	8	2	0	0	0	0	0	0	2

First Half Summary

	F	PERIC	DD S	SCORE	S							Т		of Pos	SES	SION	J					
Bills				7 =					Bills			•		14:47			•					
Packers			-	, 3 0 =					Packe	ars				15:13								
I deners			1.	5 0 -	15									15.15	•							
Team Qtr	Time I	Plav D)esci	ription	(Extra I	Point) (Dr		Scori	ng	Plays	s —								Visit	or H	lome
Packers 1		-		-	Field Goal	-	-														0	3
Packers 1					Field Goal																0	6
Packers 1					un (M.Cro				2, 5:51))											0	13
Bills 2					un (R.Linc																7	13
														R	uffa	alo B	ille	Gree	n R	av D	ack	orc
TOTAL FIRST DOW	VNS													D	unc		8	Gree		ау г	acri	7
First Downs R		assing	-by F	Penalty												5 - 2	- 1				2 - 5	- 0
THIRD DOWN EFFI	-	0	,	,												2-6-33	3%				4-8-5	0%
TOTAL NET YARD	s																93				1	161
Total Offensive	e Plays																25					30
NET YARDS RUSH	ING																82					51
NET YARDS PASS	ING																11				1	110
Gross Yards P	Passing																31				1	110
Times thrown-	yards lost	attem	npting	g to pas	s											2-	20					0-0
Pass Attempts-Cor	-		Inte	rceptee	t											6 - 4	- 0				16 - 8	- 0
Punts-Number and	-															4 -	-					41
Penalties-Number		S														3 -						39
Fumbles-Number a																-	- 0				-	- 0
Red Zone Efficienc	-														1	-1-100					1-2-5	
Average Drive Star	ť															BUF	26				GB	32
		Bu	ffal	o Bil	S									G	iree	n Ba	y Pa	ckers				
RUSHING				ATT	YDS	AVG	3	LG	TD	R	USHI	NG					ATT	YDS	AV	G	LG	TD
M.Lynch				10	52	5.2	2	14	0	В	.Jackso	n					9	26	2.	9	6	1
F.Jackson				6	26	4.3	3	10	1	А	.Rodge	ers					1	12	12.	0	12	(
R.Parrish				1	4	4.()	4	0	J.	Kuhn						3	9	3.	0	4	(
										D	.Nance	9					1	4	4.	0	4	(
Total				17	82	4.8	3	14	1	Т	otal						14	51	3.	6	12	1
PASSING	AT	т сі	MP	YDS	SK/YD	TD	LG	IN	RT	P	ASSIN	IG		A	гт	СМР	YDS	SK/YD	TD	LG	IN	RT
T.Edwards		6	4	31	2/20	0	13	0	79.2	A	.Rodge	ers			16	8	110	0/0	0	34	0	72.4
Total		6	4	31	2/20	0	13	0	79.2	Т	otal				16	8	110	0/0	0	34	0	72.4
PASS RECEIVING		Т	AR	REC	YDS	AVG	6	LG	TD	P	ASS R	ECE1				TAR	REC	YDS	AV	G	LG	TD
C.Spiller			2	2	14	7.0	<u>ו</u>	7	0		.Driver					3	3	31	10.	3	13	(
R.Parrish			2	1	13	13.0		, 13	0		Finley					4	2	66	33.		34	(
St. Johnson			1	1	4	4.0		4	0		Johns	on				1	1	11	11.		11	(
F.Jackson			1	0	0	0.0		0	0	-	Jones					- 5	1		4.		4	(
			-	-	-		-	-	-		.Jennir	nas				2	1	-2	-2.		-2	(
											Kuhn					1	0	0	0.		0	(
Total			6	4	31	7.8	3	13	0		otal					16	8	110	13.	8	34	(
Buffalo Bills					Regul	ar D	efei	nsiv	e Pla	ys				Spec	ial 1	Гean	ns			Misc	:	
		TKL	AS	т со	МВ	SK /	/ YD	S TF	LQ	IN	PD	FF	FR	TKL	AST	FF	FR	BL T	KL	AST	FF	FR
C.Kelsay		6		1	7	0		0	0 0	0	0	0	0	0		0 (0 0	0	0	0	0	0
J.Byrd		2		1	3	0		0	0 0	0	0	0	0	0		0 0	0 0	0	0	0	0	0
D.Edwards		2		1	3	0		0	0 0	0	0	0	0	0		0 0	0 0	0	0	0	0	0
Sp.Johnson		1		2	3	0		0	0 0	0	0	0	0	0		0 (0 0	0	0	0	0	0
Totals:		11		5	16	0		0	0 0	0	0	0	0	0	(0 (0 0	0	0	0	0	0
TOLAIS						ular D	ofor	sivo	Plays					5.	ocia	l Tea	me			Misc		
	'e				Doer		-ciel	isive	riays							n red	113			MISC		
Green Bay Packer	S	TKL	AS	т со	-			S TF	⁼L QH	IN	PD	FF	FR	TKL	AST	FF	FR	BL T	KL	AST	FF	FR
	S	TKL 6	AS	т со 0	-		/ YD	S т ғ 0	L QH	IN 0		FF 0	FR 0	TKL			FR	BL T 0	кг 0	AST 0		FR 0
Green Bay Packer	S		AS		MB S	SK ,	/ YD:		-		0			1		0 (1			0	
Green Bay Packer	S	6	AS	0	MB 5	SK	/ YD:	0	0 0	0	0 0	0	0	0		0 (0 0	0	0	0	0 0	0
Green Bay Packer N.Barnett A.Hawk	5	6 3	AS	0 3	MB 5 6 6	SK / 0 0	/ YD:	0 0	0 0 0 0	0 0	0 0 0	0 0	0 0	0 0		0 (0 (0 (0 0 0 0	0 0	0 0	0 0	0 0 0	0 0

	Buffalo Bills vs Green Bay Packers at Lambeau Field	
Play By Play	First Quarter	9/19/20 ⁻
GB wins toss, ele	cts to Receive, and BUF elects to defend the South goal.	
R.Lindell kicks 7	0 yards from BUF 30 to GB 0. J.Nelson to GB 34 for 34 yards (R.Corner).	
Green Bay Pack	ers at 15:00, (1st play from scrimmage 14:55)	
1-10-GB 34	(14:55) A.Rodgers pass short middle to D.Driver to GB 47 for 13 yards (J.Byrd, A.Davis) [K.Williams].	P1
	Penalty on BUF-K.Williams, Defensive Offside, declined.	
<u>1-10-GB 47</u>	(14:26) B.Jackson right tackle to BUF 47 for 6 yards (K.Ellison).	
2-4-BUF 47	(13:49) J.Kuhn right guard to BUF 44 for 3 yards (K.Williams).	
3-1-BUF 44	(13:10) A.Rodgers pass short left to Q.Johnson pushed ob at BUF 33 for 11 yards (K.Ellison, C.Kelsay).	P2
<u>1-10-BUF 33</u>	(12:45) J.Kuhn right tackle to BUF 31 for 2 yards (K.Williams).	
2-8-BUF 31	(12:08) (Shotgun) A.Rodgers pass incomplete deep right to J.Jones.	
	PENALTY on BUF-K.Williams, Defensive Offside, 5 yards, enforced at BUF 31 - No Play.	
2-3-BUF 26	(12:02) (Shotgun) A.Rodgers pass incomplete short right to J.Finley (T.Troup).	
	Timeout #1 by GB at 11:58.	
3-3-BUF 26	(11:58) (Shotgun) A.Rodgers pass incomplete deep left to J.Jones.	
4-3-BUF 26	(11:53) M.Crosby 44 yard field goal is GOOD, Center-B.Goode, Holder-T.Masthay.	
	BUF 0 GB 3, 8 plays, 40 yards, 1 penalty, 3:11 drive, 3:11 elapsed	
•	59 yards from GB 30 to BUF 1. D.Jones to BUF 19 for 18 yards (D.Martin).	
	1:49, (1st play from scrimmage 11:44)	
1-10-BUF 19		
2-8-BUF 21	(11:06) M.Lynch left end to BUF 20 for -1 yards (C.Woodson).	
3-9-BUF 20	(10:19) (Shotgun) T.Edwards sacked at BUF 7 for -13 yards (C.Matthews).	(.)
4-22-BUF 7	(9:44) B.Moorman punts 51 yards to GB 42, Center-G.Sanborn. T.Williams ran ob at BUF 49 for 9 yards (A.Moa	its).
Green Bay Pack		
1-10-BUF 49	(9:33) A.Rodgers pass short left to D.Driver pushed ob at BUF 42 for 7 yards (C.Kelsay).	D2
2-3-BUF 42	(9:05) A.Rodgers pass short middle to J.Finley pushed ob at BUF 8 for 34 yards (J.Byrd).	P3
<u>1-8-BUF 8</u> 2-6-BUF 6	(8:28) (Shotgun) B.Jackson up the middle to BUF 6 for 2 yards (C.Kelsay, D.Edwards).(7:48) (Shotgun) A.Rodgers pass incomplete short left to J.Finley.	
2-6-BUF 6 3-6-BUF 6	(7:48) (Shotgun) A.Rodgers pass incomplete short right to J.Jones (K.Ellison).	
3-0-BUF 0 4-6-BUF 6	(7:38) M.Crosby 24 yard field goal is GOOD, Center-B.Goode, Holder-T.Masthay.	
4-0-DOI 0	BUF 0 GB 6, 6 plays, 43 yards, 1:58 drive, 7:25 elapsed	
M Crosby kicks 7	70 yards from GB 30 to BUF 0. C.Spiller pushed ob at BUF 31 for 31 yards (B.Poppinga).]
•	(1:35, (1st play from scrimmage 7:28)	
1-10-BUF 31	(7:28) M.Lynch left tackle to BUF 36 for 5 yards (N.Collins). BUF-A.Levitre was injured during the play.	
2-5-BUF 36	(6:57) T.Edwards sacked at BUF 29 for -7 yards (C.Jenkins).	
3-12-BUF 29	(6:18) (Shotgun) T.Edwards pass incomplete short middle to F.Jackson.	
4-12-BUF 29	(6:14) B.Moorman punts 49 yards to GB 22, Center-G.Sanborn. T.Williams to GB 28 for 6 yards (A.Moats).	
Green Bay Pack		
1-10-GB 28	(6:02) B.Jackson left end to GB 29 for 1 yard (D.Edwards).	
2-9-GB 29	(5:25) (Shotgun) A.Rodgers pass short right to D.Driver to GB 40 for 11 yards (D.Florence).	P4
<u>1-10-GB 40</u>	(4:44) D.Nance up the middle to GB 44 for 4 yards (Sp.Johnson).	1 1
2-6-GB 44	(4:06) B.Jackson left guard to GB 48 for 4 yards (D.Edwards, Sp.Johnson).	
3-2-GB 48	(3:22) (Shotgun) A.Rodgers pass deep right to J.Finley to BUF 20 for 32 yards (C.Kelsay).	P5
<u>1-10-BUF 20</u>	(2:35) A.Rodgers pass incomplete short left to G.Jennings.	15
2-10-BUF 20	(2:31) A.Rodgers pass incomplete deep left to J.Jones.	
2 10 201 20	Green Bay challenged the incomplete pass ruling, and the play was Upheld. (Timeout #2.)	
3-10-BUF 20	(2:24) (Shotgun) A.Rodgers left guard to BUF 8 for 12 yards (R.Corner).	R6
<u>1-8-BUF 8</u>	(1:42) B.Jackson right tackle to BUF 5 for 3 yards (M.Stroud, J.Byrd).	
2-5-BUF 5	(:57) (Shotgun) A.Rodgers pass short right to J.Jones to BUF 1 for 4 yards (T.McGee).	
3-1-BUF 1	(:16) B.Jackson right guard for 1 yard, TOUCHDOWN.	R7
	M.Crosby extra point is GOOD, Center-B.Goode, Holder-T.Masthay.	
	BUF 0 GB 13, 11 plays, 72 yards, 5:51 drive, 14:49 elapsed	
M.Crosby kicks 6	56 yards from GB 30 to BUF 4. C.Spiller to BUF 20 for 16 yards (D.Lee).	
Buffalo Bills at (0:11, (1st play from scrimmage 0:06)	
1-10-BUF 20	(:06) M.Lynch right end to BUF 34 for 14 yards (N.Collins, B.Jones).	R1
END OF QUAR		
D 66 1 544	Score Poss R P X T 3 Down 4 Down	
Buffalo Bills	0 4:00 1 0 0 1 0/2 0/0	

Green Bay Packers

13

11:00

2

5

0

7

4/6

0/0

	Duitaio Dins vs Orten Day I ackers at Lambeau Field	
Play By Play	Second Quarter	9/19/2010
Buffalo Bills con	tinued.	
<u>1-10-BUF 34</u>	(15:00) M.Lynch up the middle to BUF 39 for 5 yards (B.Raji).	
2-5-BUF 39	(14:21) M.Lynch right tackle to BUF 42 for 3 yards (N.Barnett, A.Hawk).	
3-2-BUF 42	(13:41) (Shotgun) T.Edwards pass short left to C.Spiller pushed ob at BUF 49 for 7 yards (C.Woodson).	P2
<u>1-10-BUF 49</u>	(13:07) M.Lynch left tackle to GB 48 for 3 yards (N.Barnett).	
2-7-GB 48	(12:28) M.Lynch left end to GB 37 for 11 yards (N.Collins).	R3
<u>1-10-GB 37</u>	(11:44) T.Edwards pass incomplete deep right to L.Evans.	
	PENALTY on GB-C.Woodson, Defensive Pass Interference, 24 yards, enforced at GB 37 - No Play.	<i>X4</i>
<u>1-10-GB 13</u>	(11:39) F.Jackson right end to GB 3 for 10 yards (A.Hawk, T.Williams).	R5
	Timeout #1 by BUF at 10:54.	
<u>1-3-GB 3</u>	(10:54) J.Meredith reported in as eligible. F.Jackson left end for 3 yards, TOUCHDOWN.	R6
<u>10005</u>	R.Lindell extra point is GOOD, Center-G.Sanborn, Holder-B.Moorman.	no
	BUF 7 GB 13, 8 plays, 80 yards, 1 penalty, 4:22 drive, 4:11 elapsed	
R.Lindell kicks 5	7 yards from BUF 30 to GB 13. J.Nelson pushed ob at GB 40 for 27 yards (R.Corner).	
	ters at 10:49, (1st play from scrimmage 10:41)	
1-10-GB 40	(10:41) A.Rodgers pass short left to G.Jennings to GB 38 for -2 yards (L.McKelvin).	
2-12-GB 38	(9:59) (Shotgun) B.Jackson left end to GB 40 for 2 yards (C.Kelsay).	
3-10-GB 40	(9:59) (Shotgun) PENALTY on GB-D.Colledge, False Start, 5 yards, enforced at GB 40 - No Play.	
3-15-GB 35	(9:02) (Shotgun) A.Rodgers pass incomplete deep right to J.Jones.	
4-15-GB 35	(8:55) T.Masthay punts 37 yards to BUF 28, Center-B.Goode, fair catch by R.Parrish.	
Buffalo Bills at 8		
1-10-BUF 28	(8:48) M.Lynch left end pushed ob at BUF 31 for 3 yards (N.Barnett).	
2-7-BUF 31	(8:17) T.Edwards pass short middle to R.Parrish to BUF 44 for 13 yards (M.Burnett).	P7
<u>1-10-BUF 44</u>	(7:34) T.Edwards pass short initiale to Rif arisis to Dor Trifor To yards (m.Darnett).	1 /
<u>1 10 DOI 11</u>	PENALTY on BUF-T.Edwards, Intentional Grounding, 10 yards, enforced at BUF 44.	
2-20-BUF 34	(7:29) M.Lynch left end to BUF 41 for 7 yards (N.Barnett, A.Hawk).	
3-13-BUF 41	(6:49) (Shotgun) T.Edwards pass short left to C.Spiller to BUF 48 for 7 yards (N.Barnett).	
4-6-BUF 48	(6:07) B.Moorman punts 36 yards to GB 16, Center-G.Sanborn, fair catch by T.Williams.	
Green Bay Pack		
•	(5:59) B.Jackson left tackle to GB 20 for 4 yards (A.Maybin).	
2-6-GB 20	(5:19) J.Kuhn right end to GB 24 for 4 yards (C.Kelsay, A.Ayodele).	
3-2-GB 24	(4:33) (Shotgun) A.Rodgers pass incomplete short right to J.Kuhn.	
4-2-GB 24	(4:33) (Punt formation) PENALTY on GB-T.Crabtree, False Start, 5 yards, enforced at GB 24 - No Play.	
4-7-GB 19	(4:29) T.Masthay punts 50 yards to BUF 31, Center-B.Goode, downed by GB-P.Lee.	
	PENALTY on GB-P.Lee, Player Out of Bounds on Punt, 5 yards, enforced at GB 19 - No Play.	
4-12-GB 14	(4:20) T.Masthay punts 45 yards to BUF 41, Center-B.Goode. R.Parrish to BUF 41 for no gain (B.Chillar, D.Ma	rtin).
	PENALTY on BUF, Offensive Holding, 10 yards, enforced at BUF 41.	,
	Penalty on BUF-G.Wilson, Illegal Block Above the Waist, declined.	
Buffalo Bills at 4	4:08	
1-10-BUF 31	(4:08) F.Jackson up the middle to BUF 37 for 6 yards (A.Hawk, N.Collins).	
2-4-BUF 37	(3:29) F.Jackson left guard to BUF 40 for 3 yards (N.Barnett, A.Hawk).	
3-1-BUF 40	(2:49) R.Parrish right end to BUF 44 for 4 yards (N.Collins).	R8
<u>1-10-BUF 44</u>	(2:02) Direct snap (Shotgun) F.Jackson right end to BUF 48 for 4 yards (C.Matthews, M.Burnett).	
Two-Minute War	rning	
2-6-BUF 48	(1:56) F.Jackson right end to BUF 48 for no gain (C.Jenkins).	
3-6-BUF 48	(1:13) (Shotgun) T.Edwards pass short middle to St. Johnson to GB 48 for 4 yards (S.Shields).	
	Timeout #2 by BUF at 00:29.	
4-2-GB 48	(:29) B.Moorman punts 48 yards to end zone, Center-G.Sanborn, Touchback.	
Green Bay Pack		
1-10-GB 20	(:21) B.Jackson right tackle to GB 23 for 3 yards (C.Kelsay, Sp.Johnson).	
END OF QUAR		
Duffala Dilla	Score Poss R P X T 3 Down 4 Down	
Buffalo Bills	7 10:47 4 2 1 7 2/4 0/0	

 Green Bay Packers
 13
 4:13
 0
 0
 0
 0/2
 0/0

Play By Play	Third Quarter 9.	/19/2010
BUF elects to Re	ceive, and GB elects to defend the South goal.	
	57 yards from GB 30 to BUF 3. C.Spiller to BUF 26 for 23 yards (T.Crabtree).	
Buffalo Bills at 1	15:00, (1st play from scrimmage 14:55)	
1-10-BUF 26	(14:55) T.Edwards pass short right to J.Stupar pushed ob at BUF 35 for 9 yards (A.Hawk).	
2-1-BUF 35	(14:26) M.Lynch right tackle to BUF 37 for 2 yards (A.Hawk; B.Jones).	R9
<u>1-10-BUF 37</u>	(13:46) T.Edwards pass incomplete short right to St. Johnson (N.Collins).	
2-10-BUF 37	(13:40) M.Lynch left guard to BUF 39 for 2 yards (R.Pickett).	
3-8-BUF 39	(12:58) (Shotgun) T.Edwards pass short middle intended for St. Johnson INTERCEPTED by B.Chillar [A.Hawk] a BUF 48. B.Chillar to BUF 39 for 9 yards (L.Evans).	at
Green Bay Pack		
1-10-BUF 39	(12:49) (Shotgun) A.Rodgers right end to BUF 38 for 1 yard (M.Stroud, B.Scott).	
2-9-BUF 38	(12:05) J.Kuhn left end to BUF 36 for 2 yards (J.Byrd).	
3-7-BUF 36	(11:22) (Shotgun) A.Rodgers pass deep left to G.Jennings to BUF 19 for 17 yards (L.McKelvin).	P8
<u>1-10-BUF 19</u>	(10:41) A.Rodgers pass short middle to J.Nelson to BUF 8 for 11 yards (C.Kelsay).	P9
<u>1-8-BUF 8</u>	(10:01) B.Jackson left tackle to BUF 6 for 2 yards (A.Davis, R.Torbor).	
2-6-BUF 6	(9:19) (Shotgun) A.Rodgers pass short right to D.Lee to BUF 7 for -1 yards (K.Williams).	
3-7-BUF 7	(8:37) (Shotgun) A.Rodgers pass short left to D.Driver for 7 yards, TOUCHDOWN [C.Kelsay].	P10
	M.Crosby extra point is GOOD, Center-B.Goode, Holder-T.Masthay.	
	BUF 7 GB 20, 7 plays, 39 yards, 4:17 drive, 6:28 elapsed	
M.Crosby kicks 6	59 yards from GB 30 to BUF 1. C.Spiller to BUF 28 for 27 yards (T.Crabtree, B.Poppinga).	
Buffalo Bills at 8	8:32, (1st play from scrimmage 8:26)	
1-10-BUF 28	(8:26) M.Lynch left tackle to BUF 32 for 4 yards (R.Pickett, M.Burnett).	
2-6-BUF 32	(7:48) T.Edwards sacked at BUF 20 for -12 yards (C.Matthews).	
	Timeout #1 by BUF at 07:12.	
3-18-BUF 20	(7:12) (Shotgun) T.Edwards pass short left to C.Spiller pushed ob at BUF 23 for 3 yards (S.Shields) [C.Matthews].	
4-15-BUF 23	(6:31) B.Moorman punts 48 yards to GB 29, Center-G.Sanborn. T.Williams to GB 36 for 7 yards (K.Ellison).	
Green Bay Pack	ters at 6:20	
1-10-GB 36	(6:20) J.Kuhn up the middle to GB 43 for 7 yards (D.Edwards, D.Whitner).	
2-3-GB 43	(5:40) A.Rodgers pass short left to J.Nelson pushed ob at BUF 42 for 15 yards (L.McKelvin).	P11
<u>1-10-BUF 42</u>	(5:06) A.Rodgers pass short right to J.Finley to BUF 20 for 22 yards (F.Jackson).	P12
<u>1-10-BUF 20</u>	(4:22) J.Kuhn right guard to BUF 17 for 3 yards (D.Edwards).	
2-7-BUF 17	(3:37) A.Rodgers pass short left to B.Jackson to BUF 7 for 10 yards (A.Davis, D.Whitner).	P13
<u>1-7-BUF 7</u>	(2:51) (Shotgun) A.Rodgers pass short left to J.Jones to BUF 5 for 2 yards (L.McKelvin). FUMBLES (L.McKelvin recovered by GB-B.Jackson at BUF 9. B.Jackson to BUF 9 for no gain (B.Scott).	ı),
2-9-BUF 9	(2:03) (Shotgun) A.Rodgers right end for 9 yards, TOUCHDOWN.	R14
	M.Crosby extra point is GOOD, Center-B.Goode, Holder-T.Masthay.	
	BUF 7 GB 27, 7 plays, 64 yards, 4:24 drive, 13:04 elapsed	
•	58 yards from GB 30 to BUF 2. C.Spiller to BUF 38 for 36 yards (N.Collins).	
	1:56, (1st play from scrimmage 1:47)	
1-10-BUF 38	(1:47) M.Lynch left end to BUF 41 for 3 yards (B.Poppinga).	
2-7-BUF 41	(1:06) M.Lynch up the middle to BUF 44 for 3 yards (C.Woodson, C.Jenkins).	
3-4-BUF 44	(:24) (Shotgun) T.Edwards pass short middle to St. Johnson to GB 41 for 15 yards (M.Burnett).	P10
END OF QUAR		
D 00 1 5411	Score Poss R P X T 3 Down 4 Down	
Buffalo Bills	7 6:19 1 1 0 2 1/3 0/0	
Green Bay Pack	xers 27 8:41 1 6 0 7 2/2 0/0	

Buffalo Bills vs Green Bay Packers at Lambeau Field

Play By Play	Fourth Quarter	9/19/2010
Buffalo Bills con	tinued.	
<u>1-10-GB 41</u>	(15:00) M.Lynch up the middle to GB 41 for no gain (M.Burnett).	
2-10-GB 41	(14:22) T.Edwards pass short right intended for R.Parrish INTERCEPTED by M.Burnett at GB 48. M.Burnett to 48 for no gain (R.Parrish).	GB
Green Bay Pack	ers at 14:13	
1-10-GB 48	(14:13) J.Kuhn left tackle to GB 48 for no gain (A.Davis, M.Stroud).	
2-10-GB 48	(14:13) (Shotgun) PENALTY on GB-B.Bulaga, False Start, 5 yards, enforced at GB 48 - No Play.	
2-15-GB 43	(13:15) A.Rodgers pass incomplete short right to G.Jennings.	
3-15-GB 43	(13:10) (Shotgun) A.Rodgers pass short middle to J.Finley to BUF 42 for 15 yards (B.Scott).	P15
<u>1-10-BUF 42</u>	(12:24) J.Kuhn up the middle to BUF 32 for 10 yards (A.Davis). FUMBLES (A.Davis), and recovers at BUF 30 J.Kuhn to BUF 30 for no gain (A.Davis).	
<u>1-10-BUF 30</u>	(12:22) (Shotgun) A.Rodgers pass deep right to J.Jones for 30 yards, TOUCHDOWN.	P17
	Penalty on BUF, Defensive Offside, declined. Penalty on BUF, Defensive 12 On-field, declined.	
	M.Crosby extra point is GOOD, Center-B.Goode, Holder-T.Masthay.	
	BUF 7 GB 34, 5 plays, 52 yards, 2:32 drive, 3:19 elapsed	
M.Crosby kicks (52 yards from GB 30 to BUF 8. C.Spiller ran ob at BUF 49 for 41 yards (N.Collins).	
Buffalo Bills at 1	11:41, (1st play from scrimmage 11:31)	
1-10-BUF 49	(11:31) T.Edwards pass deep left to R.Parrish to GB 30 for 21 yards (B.Jones).	P11
<u>1-10-GB 30</u>	(10:53) T.Edwards pass incomplete short left to St. Johnson [C.Woodson].	
2-10-GB 30	(10:48) M.Lynch up the middle to GB 32 for -2 yards (N.Barnett; B.Raji).	
3-12-GB 32	(10:05) (Shotgun) T.Edwards right end pushed ob at GB 31 for 1 yard (N.Collins).	
4-11-GB 31	(9:52) (Shotgun) T.Edwards sacked at GB 39 for -8 yards (C.Matthews).	
Green Bay Pack	ers at 9:47	
1-10-GB 39	(9:47) D.Nance right tackle to GB 41 for 2 yards (K.Ellison).	
2-8-GB 41	(9:47) PENALTY on GB-D.Nance, False Start, 5 yards, enforced at GB 41 - No Play.	
2-13-GB 36	(8:50) A.Rodgers pass short left to G.Jennings to BUF 43 for 21 yards (K.Ellison).	P18
<u>1-10-BUF 43</u>	(8:08) J.Kuhn left end to BUF 40 for 3 yards (D.Florence, A.Davis).	
2-7-BUF 40	(7:25) B.Jackson up the middle to BUF 39 for 1 yard (T.Troup).	
3-6-BUF 39	(7:25) (Shotgun) A.Rodgers pass incomplete short right to D.Driver.	
4-6-BUF 39	(6:36) T.Masthay punts 39 yards to end zone, Center-B.Goode, Touchback.	
Buffalo Bills at (5:27	
1-10-BUF 20	(6:27) F.Jackson up the middle to BUF 25 for 5 yards (C.Woodson, A.Hawk).	
2-5-BUF 25	(5:50) (Shotgun) T.Edwards left end to BUF 32 for 7 yards (C.Woodson).	R12
<u>1-10-BUF 32</u>	(5:10) T.Edwards pass short right to J.Stupar to BUF 37 for 5 yards (T.Williams).	
2-5-BUF 37	(4:31) (Shotgun) F.Jackson right end pushed ob at BUF 48 for 11 yards (N.Collins).	R13
<u>1-10-BUF 48</u>	(4:26) (Shotgun) F.Jackson up the middle to BUF 45 for -3 yards (C.Matthews).	
2-13-BUF 45	(3:43) (Shotgun) T.Edwards pass short middle to St. Johnson to GB 43 for 12 yards (T.Williams) [A.Hawk].	
3-1-GB 43	(3:02) C.McIntyre right guard to GB 41 for 2 yards (C.Wilson, N.Barnett).	R14
<u>1-10-GB 41</u>	(2:25) C.Spiller up the middle to GB 38 for 3 yards (R.Pickett).	
Two-Minute Wa	•	
2-7-GB 38	(2:00) (Shotgun) T.Edwards pass short right to R.Parrish to GB 32 for 6 yards (N.Collins). <i>PENALTY on BUF-E.Wood, Offensive Holding, 10 yards, enforced at GB 38 - No Play.</i>	
2-17-GB 48	(1:51) (Shotgun) T.Edwards pass short right to C.Spiller to GB 42 for 6 yards (N.Barnett, B.Chillar) [C.Wilson].	
3-11-GB 42	(1:22) (No Huddle, Shotgun) T.Edwards pass incomplete short left to D.Nelson.	
4-11-GB 42	(1:19) (Shotgun) T.Edwards left end ran ob at GB 38 for 4 yards (B.Chillar).	
Green Bay Pack	ers at 1:10	
1-10-GB 38	(1:10) A.Rodgers kneels to GB 37 for -1 yards.	
2-11-GB 37	(:32) A.Rodgers kneels to GB 36 for -1 yards.	

END OF QUARTER		Time	•		owns		Effici	encies
	Score	Poss	R	Р	Х	Т	3 Down	4 Down
Buffalo Bills	7	7:58	3	1	0	4	1/3	0/2
Green Bay Packers	34	7:02	1	3	0	4	1/2	0/0

Miscellaneous Statistics Report

Buffalo Bills vs Green Bay Packers 9/19/2010 at Lambeau Field

Ten Longest Plays for Buffalo Bills Yards Qtr Play Start Play Description 4 1-10-BUF 49 (11:31) T.Edwards pass deep left to R.Parrish to GB 30 for 21 yards (B.Jones). 21 3 3-4-BUF 44 (:24) (Shotgun) T.Edwards pass short middle to St. Johnson to GB 41 for 15 yards (M.Burnett). 15 1 1-10-BUF 20 (:06) M.Lynch right end to BUF 34 for 14 yards (N.Collins, B.Jones). 14 2 2-7-BUF 31 (8:17) T.Edwards pass short middle to R.Parrish to BUF 44 for 13 yards (M.Burnett). 13 4 2-13-BUF 45 (3:43) (Shotgun) T.Edwards pass short middle to St. Johnson to GB 43 for 12 yards (T.Williams) 12 [A.Hawk]. 11 2 2-7-GB 48 (12:28) M.Lynch left end to GB 37 for 11 yards (N.Collins). 4 2-5-BUF 37 (4:31) (Shotgun) F.Jackson right end pushed ob at BUF 48 for 11 yards (N.Collins). 11 2 1-10-GB 13 (11:39) F.Jackson right end to GB 3 for 10 yards (A.Hawk, T.Williams). 10 3 1-10-BUF 26 (14:55) T.Edwards pass short right to J.Stupar pushed ob at BUF 35 for 9 yards (A.Hawk). 9 7 2 3-2-BUF 42 (13:41) (Shotgun) T.Edwards pass short left to C.Spiller pushed ob at BUF 49 for 7 yards (C.Woodson).

Ten Longest Plays for Green Bay Packers

Yards (Qtr	Play Start	Play Description
34	1	2-3-BLIE 42	(9.05) A Rodgers pass short

		,	
34	1	2-3-BUF 42	(9:05) A.Rodgers pass short middle to J.Finley pushed ob at BUF 8 for 34 yards (J.Byrd).
32	1	3-2-GB 48	(3:22) (Shotgun) A.Rodgers pass deep right to J.Finley to BUF 20 for 32 yards (C.Kelsay).
30	4	1-10-BUF 30	(12:22) (Shotgun) A.Rodgers pass deep right to J.Jones for 30 yards, TOUCHDOWN. Penalty on BUF, Defensive Offside, declined. Penalty on BUF, Defensive 12 On-field, declined.
22	3	1-10-BUF 42	(5:06) A.Rodgers pass short right to J.Finley to BUF 20 for 22 yards (F.Jackson).
21	4	2-13-GB 36	(8:50) A.Rodgers pass short left to G.Jennings to BUF 43 for 21 yards (K.Ellison).
17	3	3-7-BUF 36	(11:22) (Shotgun) A.Rodgers pass deep left to G.Jennings to BUF 19 for 17 yards (L.McKelvin).
15	3	2-3-GB 43	(5:40) A.Rodgers pass short left to J.Nelson pushed ob at BUF 42 for 15 yards (L.McKelvin).
15	4	3-15-GB 43	(13:10) (Shotgun) A.Rodgers pass short middle to J.Finley to BUF 42 for 15 yards (B.Scott).
13	1	1-10-GB 34	(14:55) A.Rodgers pass short middle to D.Driver to GB 47 for 13 yards (J.Byrd, A.Davis) [K.Williams]. Penalty on BUF-K.Williams, Defensive Offside, declined.
12	1	3-10-BUF 20	

Touchdown Scoring Information		Offense	Defense Special Teams	
VISITOR:	Buffalo Bills	1	0	0
HOME:	Green Bay Packers	4	0	0