

BUFFALO BILLS WEEKLY GAME INFORMATION

Game Nine \ Buffalo Bills at New England Patriots \ November 11, 2012 \ 1:00 pm \ Gillette Stadium







BUFFALO BILLS vs. NEW ENGLAND PATRIO (5-3)



Regular Season Week 10 | Sunday, November 11, 2012 | 1:00 PM | Gillette Stadium | CBS-TV

BILLS TRAVEL TO PATRIOTS IN WEEK 10

The Buffalo Bills will end their two-game road swing with a 1:00 PM kickoff at the New England Patriots on Sunday, November 11th.

(3-5)

This week's game will be the 105th regular season meeting between the two teams, with the Patriots holding a 62-41-1 advantage in the series. With a win over New England, Buffalo will:

Win their first game on the road vs. the Patriots since 2000

BILLS-PATRIOTS REGULAR SEASON SERIES

- Overall regular season record: 41-62-1 ٠
- Bills on road at Patriots: 19-33
- Last meeting on road: 1/1/2012, L 21-49
- First regular season meeting: 9/23/1960, W 13-0 @ Boston
- Last regular season meeting: 9/30/2012, L 28-52 @ Buffalo

BILLS ON NOVEMBER 11th

This week's game will be the eighth time the Bills have played a contest on November 11th. The last time Buffalo played on this date was in 2007, when the Bills defeated Miami 13-10 on the road.

Sunday's match-up will mark the third time the Bills and New England Patriots have met on the 11th of November.

The Bills are 4-3 in their games on November 11th. Below is a list of team results on November 11th:

NOVEMBER 11th OVERALL RECORD: 4-3

- 2007, @ Miami Dolphins Win 13-10
- 2001, @ New England Patriots Loss 11-21
- 1990, Phoenix Cardinals Win 45-14
- 1984, @ New England Patriots Loss 10-38
- 1979, @ New York Jets Win 14-12
- 1973, Cincinnati Bengals Loss 13-16
- 1963, @ San Diego Chargers Win 40-20

BROADCAST INFO

TELEVISION: CBS-TV PRODUCER: Bob Mansbach **DIRECTOR:** Suzanne Smith PLAY-BY-PLAY: Ian Eagle **COLOR ANALYST: Dan Fouts**



BILLS RADIO NETWORK

FLAGSHIP: Buffalo - WGR550 (550AM); Toronto - Fan 590; Rochester - WCMF (96.5) and WROC (950AM); Syracuse - WTKW (99.5/WTKV 105.5) PLAY-BY-PLAY: John Murphy (25th year, 9th as play-by-play)

COLOR ANALYST: Mark Kelso (7th year) SIDELINE REPORTER: Joe Buscaglia (1st year; 1st year as sideline)

CONTACT INFO

Scott Berchtold - Sr. Vice President/Communications scott.berchtold@bills.nfl.net :: 716-312-8701

Chris Jenkins - Director of Media Relations chris.jenkins@bills.nfl.net :: 716-312-8702

Matt Heidt - Manager of Media & Radio Services matt.heidt@bills.nfl.net :: 716-312-8704

Dom Rinelli - Assistant Director of Media Relations dominick.rinelli@bills.nfl.net :: 716-312-8707

Stephanie King - Media Relations Office Manager stephanie.king@bills.nfl.net :: 716-312-8700



UPCOMING WEEK'S SCHEDULE - AT ONE BILLS DRIVE Tuesday, Nov. 6 Wednesday, Nov. 7 Thurs, Nov. 8 Sunday, Nov. 11 Monday, Nov. 12 Friday, Nov. 9 Saturday, Nov. 10 11:10AM: Coach Belichick Conference Call 11:15AM-12:15PM 11:00AM Practice Bills at Patriots TBA No Media Walk-Thru Open Locker Room Open to Media Availability 11:15AM-12:15PM (Stretch/Indiv.) CLOSED TO Gillette Stadium Open Locker Room 2:00PM Practice Players' Day Off MEDIA Fieldhouse Podium: Open to Media 12:30-1:15PM 1:00 PM Fitzpatrick (Stretch/Indiv.) Open Locker Room 11:25AM: Patriots Player Coach Gailey Coach Gailey Conference Call Post-Practice Post-Practice Noon Coordinators Avail-Coach Gailey able/Asst. Coaches Fieldhouse Upon Request 2:00PM Practice Open to Media (Stretch/Indiv.)

4:05-4:20PM Open Locker Room

2012 BUFFALO BILLS FOOTBALL

Regular Season Week 10 | Sunday, November 11, 2012 | 1:00 PM | Gillette Stadium | CBS-TV

BILL	S 2012 F	REGUL	AR SEASON	STATISTICS
WON 3, LOST 5			* RUSHING	No. Yds Avg Long TD
	lew York Jets	79,088	Spiller	78 562 7.2 56t 4
09/16 W 35-17 Kans	as City	69,402	F. Jackson	59 218 3.7 13 1
09/23 W 24-14 at C	leveland	69,353	Choice	34 145 4.3 22 0
09/30 L 28-52 New	England	70,684	Fitzpatrick	25 113 4.5 20 0
10/07 L 3-45 at S	San Francisco		B. Smith	9 67 7.4 35 0
10/14 W 19-16 OT at A	rizona	60,385	J. White TM	8 34 4.3 9 0
	lessee		Thigpen	1 -1 -1.0 -1 0
	louston	71,698	Dickerson	1 -8 -8.0 -8 0
	lew England		TEAM	215 1130 5.3 56t 5
11/15 Miam			OPPONENTS	240 1356 5.7 83t 14
	indianapolis		* RECEIVING	No. Yds Avg Long TD
	sonville		St. Johnson	35 416 11.9 49t 4
,	Louis		Jones	26 306 11.8 68t 3
12/16 Seat	liami		Spiller Chandler	24 236 9.8 32t 1 22 285 13.0 43 4
	York Jets		F. Jackson	$22 \ 285 \ 13.0 \ 45 \ 4$ $22 \ 148 \ 6.7 \ 34 \ 1$
12/30 New		. aq0	Graham	$14 \ 109 \ 7.8 \ 19 \ 1$
TOTAL FIRST DOWNS	141	187	B. Smith	5 71 14.2 35t 1
Rushing	48	79	Dickerson	3 49 16.3 24 0
Passing	87	99	Choice	3 9 3.0 5 0
Penalty	6	9	Nelson	2 31 15.5 21 0
3rd Down: Made/Att		47/102	McIntyre	1 9 9.0 9 0
3rd Down Pct.	39.6	46.1	L. Smith	1 5 5.0 5 0
4th Down: Made/Att		4/6	TEAM	158 1674 10.6 68t 15
4th Down Pct.	66.7	66.7	OPPONENTS	167 2100 12.6 53 16
POSSESSION AVG.	28:43	31:17	* INTERCEPTIONS	No. Yds Avg Long TD
TOTAL NET YARDS	2751	3343	Byrd	3 36 12.0 29 0
Avg. Per Game	343.9	417.9	Scott	2 32 16.0 32 0
Total Plays	483	528	McKelvin	1 9 9.0 9 0
Avg. Per Play	5.7	6.3	TEAM	6 77 12.8 32 0
NET YARDS RUSHING	1130	1356	OPPONENTS	10 121 12.1 40t 1
Avg. Per Game	141.3	169.5	* PUNTING	No. Yds Avg Net TB In Lg B
Total Rushes	215	240	Powell	25 1116 44.6 38.9 2 8 62 0
NET YARDS PASSING	1621	1987	Moorman TM	15 682 45.5 32.7 1 2 66 0
Avg. Per Game	202.6	248.4	TEAM	40 1798 45.0 36.6 3 10 66 0
Sacked/Yards Lost	11/53	19/113	OPPONENTS	35 1613 46.1 36.6 4 13 66 0
Gross Yards	1674	2100	* PUNT RETURNS	Ret FC Yds Avg Long TD
Att./Completions		269/167 62.1	McKelvin TEAM	13 7 253 19.5 88t 1 13 7 253 19.5 88t 1
Completion Pct. Had Intercepted	61.5 10	62.1	OPPONENTS	17 3 275 16.2 68t 1
PUNTS/AVERAGE	40/45.0	35/46.1	* KICKOFF RETURNS	No. Yds Avg Long TD
NET PUNTING AVG.	40/36.6	35/36.6	McKelvin	12 357 29.8 59 0
PENALTIES/YARDS	45/325	40/321	B. Smith	6 188 31.3 89t 1
FUMBLES/BALL LOST	10/8	12/5	Carrington	1 0 0.0 0 0
TOUCHDOWNS	22	32	L. Smith	1 0 0.0 0 0
Rushing	5	14	TEAM	20 545 27.3 89t 1
Passing	15	16	OPPONENTS	20 441 22.1 34 0
Returns	2	2	* FIELD GOALS	1-19 20-29 30-39 40-49 50+
* SCORE BY PERIODS	Q1 Q2 Q3	Q4 OT PTS	Lindell	0/0 2/2 5/6 1/1 0/0
TEAM	44 50 55	28 3 180	TEAM	0/0 2/2 5/6 1/1 0/0
OPPONENTS	41 55 62	90 0 248	OPPONENTS	1/ 1 1/ 1 3/ 4 2/ 5 1/1
* SCORING TD-Ru-	Pa-Rt K-PAT	FG S PTS	Lindell: ()()(37G)	()(31G)(25G)(31G,42G)(37N,22G,
Lindell 0 0	0 0 22/22	8/9046	38G,39G)	
Spiller 54)()(49N,42N,30G)(19G)(49G,49G,
Chandler 4 0			61G,38B)()(46B)	
St. Johnson 4 0		0 24		
Jones 3 0		0 18		
F. Jackson 2 1		0 12		
B. Smith 2 0		0 12		
Graham 1 0		0 6		
McKelvin 1 0		0 6		
-	0 0	1 2		
	15 2 22/22			
OPPONENTS 32 14 2-Pt Conv: TM 0-0, OF	16 2 32/32	0/12 U 248		
		oma 1 E		
SACKS: Ky. Williams 4 Barnett 2, Dareus 2,				
Carrington 1, Moore 1				
OPP 11	, эперраги і	, 111 19,		
FUM/LOST: Fitzpatrick	4/3 F .Tag	kson 2/2		
Spiller 2/2, Chandler				
-				
* PASSING				nt Int% Long Sack/Lost Rating
Fitzpatrick			7 6.54 15 5.9	
B. Smith				1 100.0 0/ 0 0.0
TEAM		8 1674 61.		
OPPONENTS	269 16	7 2100 62.3	1 7.81 16 5.9	6 2.2 53 19/113 96.9

A 2012 BUFFALO BILLS FOOTBALL

Regular Season Week 10 | Sunday, November 11, 2012 | 1:00 PM | Gillette Stadium | CBS-TV

DEFENSIVE STATS - 2012

	DEEE	NSIVE TA		
PLAYER	Solo	Assist	TFL	TOTAL
N. Barnett	41	20	4	65
J. Byrd	31	16	2	49
G. Wilson	38	8	0	49
K. Sheppard	26	14	3	40
		14		
B. Scott K. Williams	22 16	10	0 7	33 33
S. Gilmore	26	6	0	32
M. Williams	18	5	6	32 29
A. Williams	17	5 7	0	29
N. Bradham	16	6	1	24
A. Moats	13	4	1	18
C. Kelsay	12	2	4	18
M. Dareus	8	2	2	18
D. Searcy	10	3	0	13
M. Anderson	9	1	2	12
J. Rogers	10	2	0	12
A. Carrington	4	4	2	10
T. McGee	6	2	0	8
S. Johnson	4	3	1	8
L. McKelvin	7	0	0	7
J. Rogers	4	0	0	4
K. Moore	2	0	1	3
C. White	2	0	0	2
TOTAL	2 342	132	36	∠ 509
IUIAL		RTERBAC		
K. Williams	QUAI	4.5		
M. Williams		4.5		
M. Dareus		2.0		
C. Kelsay		2.0		
N. Barnett		2.0		
M. Anderson		1.0		
K. Sheppard		1.0		
K. Moore		1.0		
A. Carrington		1.0		
TOTAL		19.0		
IUIAL		EPTIONS	2	
J. Byrd	INTERC	3	•	
B. Scott		2		
L. McKelvin		1		
TOTAL		6		
IUIAL	DEFENSI			BLES
J. Byrd		3		DLLU
N. Barnett		2		
B. Scott		1		
A. Carrington		1		
S. Gilmore		1		
TOTAL		8		
IUIAL	DEFENSIV	-		
B. Scott		2		
M. Williams		1		
M. Dareus		1		
J. Byrd		1		
TOTAL		5		
IUIAL	PASSES		SED	
S. Gilmore	TAUGE	11		
A. Williams		5		
B. Scott		4		
J. Byrd		3		
T. McGee		2		
K. Williams		2		
L. McKelvin		2 2 2		
G. Wilson		2		
J. Rogers		2		
M. Anderson		1		
M. Williams		1		
M. Dareus		1		
S. Johnson		1		
TOTAL		37		

SPECIAL TEAMS STATS - 2012

	SPECIAL TEAMS	TACKLE	S
PLAYER	Solo	Assist	TOTAL
C. White	6	0	6
N. Bradham	6	0	6
B. Smith	5	0	5
D. Searcy	4	0	4
G. Wilson	2	0	2
R. Martin	2	0	2
B. Scott	2	0	2
D. Howell	1	0	1
L. McKelvin	1	0	1
T. Choice	1	0	1
R. Brooks	1	0	1
G. Sanborn	1	0	1
K. Sheppard	1	0	1
A. Moats	0	1	1
J. White	1	0	1
TOTAL	34	1	35

BILLS 2012 RANKINGS

	OFFENS	SE	
Category	Total	AFC Rank	NFL Rank
Total Yards/Game	343.9	10th	21st
Points Per Game	22.5	8th	18th
Passing Yards/Game	202.6	15th	27th
Passing Yards/Attempt	6.0	11th	23rd
Interceptions	10	T-12th	T-27th
	-	3rd	6th
	5.3	1st	T-2nd
	11	3rd	4th
	-		
		•	
-	-	• • • •	-
Field Goal Percentage	88.9	T-9th	T-13th
	DEFENS	SE	
Category	Total	AFC Rank	NFL Rank
Total Yards/Game	417.9	16th	31st
Points Per Game	31.0	15th	31st
Passing Yards/Game	248.4	12th	24th
Passing Yards/Attempt	7.8	12th	24th
Interceptions	6	T-9th	T-19th
Rushing Yards/Game	169.5	16th	31st
Rushing Yards/Play	5.7	16th	32nd
Sacks	19	6th	16th
1st Downs/Game	23.4	14th	29th
3rd Down Efficiency	46.1	16th	32nd
4th Down Efficiency	66.7	12th	T-25th
Time of Possession	-	11th	24th
Punt Return Average	-	16th	32nd
Kick Return Average		5th	9th
Net Punt Average		2nd	3rd
Field Goal Percentage	66.7	1st	1st
Rushing Yards/Game Rushing Yards/Play Times Sacked 1st Downs/Game 3rd Down Efficiency 4th Down Efficiency Time of Possession Punt Return Average Kick Return Average Field Goal Percentage Category Total Yards/Game Points Per Game Passing Yards/Game Passing Yards/Attempt Interceptions Rushing Yards/Game Rushing Yards/Play Sacks 1st Downs/Game 3rd Down Efficiency 4th Down Efficiency Time of Possession Punt Return Average Kick Return Average	141.3 5.3 11 17.6 39.6 66.7 28:43 19.5 27.3 36.6 88.9 DEFENS Total 417.9 31.0 248.4 7.8 6 169.5 5.7 19 23.4 46.1 66.7 31:17 16.2 22.1 36.6	3rd 1st 3rd 1st 3rd 13th 9th T-4th 11th 1st 6th 13th T-9th SE AFC Rank 16th 15th 12th 12th 12th 12th 12th 16th	6th T-2nd 4th 28th 16th T-7th 24th 1st 8th 25th T-13th NFL Rank 31st 31st 24th 24th T-19th 31st 32nd 16th 29th 32nd T-25th 24th 32nd 9th 3rd

🥏 🛛 2012 BUFFALO BILLS FOOTBALL

Regular Season Week 10 | Sunday, November 11, 2012 | 1:00 PM | Gillette Stadium | CBS-TV

2012 BY THE NUMBERS

DT Alex Carrington has blocked two field goals in 2012. He is the first Bill with two or more blocked kicks in a season since 1996 (Bruce Smith - 3).

3RD

TE Scott Chandler posted his third career multi-touchdown game with two scoring grabs in Week Four vs. New England. He is tied with Pete Metzelaars (three) for the most multi-touchdown games amongst Bills tight ends in team history.

5.3

Buffalo leads the AFC (T-2nd in the NFL) with a 5.3 yards per carry average in 2012 (215-1,130).

7.20

RB C.J. Spiller's 2012 NFL leading rushing average - a new franchise single-season record. His 7.20 average is the second best in the NFL since 1960 (players with at least 75 carries through eight games).

11.0

Buffalo has held their opponents to 11.0 sacks through Week Nine - the fourth-fewest allowed in the NFL.

11

CB Stephon Gilmore leads Buffalo with 11 passes defensed in 2012 - tied for fourth-most in the NFL per NFL GSIS (secondbest among rookie defensive backs).

12-4

Record of teams when DE Mario Williams records at least 2.0 sacks in a game. He posted 2.0 sacks in Week Six at Arizona.

13

Rookie K John Potter has booted 13 kickoffs for touchbacks on the season.

13

K Rian Lindell converted the 13th game-winning field goal of his NFL career from 25 yards out in overtime in Week Six.

15.82

CB/PR Leodis McKelvin's franchise leading career punt return average (29-459).

16

FS Jairus Byrd had two interceptions in Week Six - becoming the sixth player in team history with four multi-pick games. His 16 picks are tied for fourth-most since entering the NFL in 2009.

19-12

Buffalo's record in overtime games after Week Six's 19-16 win at Arizona. The team's .612 winning percentage in overtime is second-best in the NFL (Denver: .619 / 25-15-2).

19.5

CB/PR Leodis McKelvin's NFL-leading punt return average in 2012 (13-253).

21

QB Ryan Fitzpatrick and WR Stevie Johnson have connected on 21 touchdown strikes. The Fitzpatrick-Johnson combo is one of five tandems in Bills history with 21 or more scores.

32.5

DE Chris Kelsay raised his career sack total to 32.5 with a sack in Week Seven - ranks ninth on the team's sack chart.

33

Buffalo's defense held Cleveland to 33 rushing yards in Week Three - the fewest allowed in a road game by Buffalo since 2003 (11/30 at NYG - 24 yards).

35

Number of consecutive games WR Stevie Johnson has started - the second-longest streak among active NFL wide receivers (Larry Fitzgerald - ARI - 38).

48

FB Corey McIntyre's consecutive games played streak - second-longest for active NFL fullbacks (Vonta Leach -BAL - 99).

48

K Rian Lindell has scored in 48 consecutive games - the fifth-longest streak in Bills history.

56

LG Andy Levitre has started each of his possible 56 career games since joining Buffalo as a second-round pick in 2009 - the sixth-longest streak among active NFL guards.

89

WR/QB Brad Smith tallied a 89-yard kickoff return touchdown in Week Seven - the fourth KOR TD of his NFL career.

924

Number of points K Rian Lindell has produced in his Bills' tenure. He is one of four active players (DET - Jason Hanson, OAK - Sebastian Janikowski and CLE - Phil Dawson) to tally 900 or more points with their current NFL team.

1987

CB Stephon Gilmore became the first Bills rookie to start a Week One game at cornerback since 1987 (Nate Odomes).

1990

LT Cordy Glenn became the first Buffalo rookie to start in a season opener at left tackle since 1990 (Glenn Parker).

4,000 + 1,500

RB Fred Jackson is one of four players in Bills history with at least 4,000 rushing and 1,500 receiving yards (Thurman Thomas, O.J. Simpson and Joe Cribbs).

2012 BUFFALO BILLS FOOTBALL

Regular Season Week 10 | Sunday, November 11, 2012 | 1:00 PM | Gillette Stadium | CBS-TV

WHAT TO LOOK FOR... OFFENSE

QB Ryan Fitzpatrick

- With a touchdown throw to WR Stevie Johnson, will become the fourth tandem in team history to connect on 22 or more touchdowns
- Four touchdown passes to record 75 in his Bills' tenure
- 43 rushing yards to move into fourth among Bills' signal-callers (Jack Kemp - 780)
- Seven completions to become the fifth QB in team history with 900
- 13 completions to move into fourth in team history (Drew Bledsoe 905)
- 72 passing yards to become the fifth Bills QB with 10,000 yards 224 passing yards to move into fourth in team history (Drew Bledsoe -
- 10,151)

RB Fred Jackson

Three catches to join Thurman Thomas (456) as only the second running back in Bills history to post 200 or more

RB C.J. Spiller

- One rushing touchdown to set a single-season personal best (4, 2011)
- Two touchdowns to post 10 in 2012
- With 100 or more scrimmage yards on Sunday, would mark his fourth consecutive game

FB Corey McIntyre

Will appear in the 100th game of his NFL career on Sunday

WR Stevie Johnson

- Will move into a tie for ninth on the team's all-time receiving touchdown mark with his next scoring grab (Frank Lewis - 24)
- Two touchdown catches to tally 25 in his NFL career
- 37 receiving yards to move into 14th in team history (Haven Moses 2,641)

WR Donald Jones

Three catches to post 70 in his career

TE Scott Chandler

- One touchdown catch to move into a tie for fourth in Bills history among tight ends (Keith McKeller - 11)
- One multi-touchdown catch game to become the first Bills tight end with four such games (Pete Metzelaars and Scott Chandler - 3)

.... DEFENSE

- **DE Mario Williams**
- 2.5 sacks to total 60 in his NFL career

DT Kyle Williams

- 1.0 sack to match a personal single-season high (5.5 in 2010)
- 2.0 sacks to become the 11th Bill with 20 or more in their career

DT Marcell Dareus

2.5 sacks to post 10.0 in his NFL career

DE Chris Kelsay

1.0 sack to move into eighth (33.0) on the Bills' sack chart (Bryce Paup)

FS Jairus Bvrd

- Will make the 50th start of his career on Sunday
- One pass defensed to total 25 in his NFL career
- One multi-interception game to became the third Bill with five multi-pick games (Tom Janik - 6 and Billy Atkins - 5)
- One fumble recovery to post five in his career

LB Nick Barnett

2.0 sacks to match a personal single-season high (4.0 in 2009)

LB Bryan Scott

One interception to record the 10th of his career

.... SPECIAL TEAMS

- K Rian Lindell Will extend his current fifth-longest scoring streak in Bills history to 49 games with a point on Sunday
- Two successful extra points to record 290 in his Bills' tenure

CB/KR/PR Leodis McKelvin

- One return touchdown to post five in his career (two punt return, one kickoff and one interception)
- 65 punt return yards to move into 10th on the team's all-time list (Clifford Hicks - 492)
- 41 punt return yards to post 500 in his NFL career
- 102 punt return yards to post the 10th-most PR yards in a single-season
- (Hagood Clarke 317 in 1964)

LAST GAME - BILLS at TEXANS

Sunday, November 4, 2012 - Reliant Stadium - 71,698

The Buffalo Bills were defeated by the Houston Texans 21-9 at Reliant Stadium in front of a crowd of 71,698. With the loss, the Bills record falls to 3-5 on the season.

The Bills effectively moved the ball for most of the day. tallying 5.4 yards per play offensively, but saw three drives stall in the red zone and lead to K Rain Lindell field goal attempts. Lindell, who had successfully hit on his first five field goal attempts of the season, was three-of-four on the day-highlighted by a 38-varder to end the first half.

Along with Lindell, the Bills special team's unit left their mark on the game, as DT Alex Carrington blocked his second field goal of the season in the second guarter. The blocked kick was the fourth of the third-year defensive tackle's career.

RB C.J. Spiller highlighted the Bills' offensive attack, as he averaged 9.27 yards per touch while running the ball six times for 39 yards and catching five passes for 63 yards.

QB Ryan Fitzpatrick aided the offensive's effort completing 25-of-38 passes and 239 yards, including one streak in the first half where he strung together 11 straight completions. Fitzpatrick connected with six different receivers throughout the contest.

The Bills front four generated pressure defensively, tallying six tackles for loss and two sacks-with DE Mario Williams and DE Kyle Moore each responsible for taking down Houston QB Matt Schaub. Williams was also the Bills leading tackler, recording seven.

Schaub and RB Arian Foster led the way for Houston, with Schaub providing 268 yards and two scores through the air while Foster tallied 111 rushing yards and a touchdown.

TEAM BILLS TEXA			1 0 7	2 6 0	3 3 7	4 0 7	F 9 21	
тм	QTR.	TIME	SCORING	PLAY			DRIVE	SCR
HOU	1	0:36	O. Daniels	s 39 yd. pas	s from M. S	chau	b (S. Graham	kick)
							4-77, 2:00	0-7
BUF	2	1:42	R. Lindell	22 yd. field	goal		10-60, 4:40	3-7
BUF	2	0:05	R. Lindell	38 yd. field	goal		6-47, 0:47	6-7
HOU	3	12:11	A. Foster	3 yd. run (S.	Graham ki	ck)	5-43, 2:16	6-14
BUF	3	7:41	R. Lindell	39 yd. field	goal		8-56, 4:30	9-14
HOU	4	11:25	G. Graham 5 vd. pass from M. Schaub (S			o (S. Graham	kick)	
							11-68, 6:30	9-21

TEAM STATS

	BUF	HOU
First Downs	17	21
Rushes-Yards	16-78	32-118
Net Passing Yards	230	256
Total Net Yards	308	374
Passing (A-C-I)	38-25-0	27-19-0
Sacked by Opp.	3-9	2-12
Punts-Average	5-49.4	5-49.4
Fumbles-Lost	1-1	0-0
Penalties	3-15	7-42
Time of Poss.	25:57	34:03

RUSHING

BILLS: C. Spiller 6-39; F. Jackson 6-21; R. Fitzpatrick 3-18; B. Smith 1-0 TEXANS: A. Foster 24-111, 1 TD; J. Forsett 6-7; K. Martin 1-1; M. Schaub 1-(-1)

PASSING

BILLS: R. Fitzpatrick, 38-25, 239 yards TEXANS: M. Schaub 27-19, 268 yards, 2 TD

RECEIVING

BILLS: D. Jones 9-65; C. Spiller 5-63; F. Jackson 5-4; S. Chandler 3-51; S. Johnson 3-29; T. Graham 2-4; D. Dickerson 1-14 TEXANS: A. Johnson 8-118; O. Daniels 4-62, 1 TD; J. Casey 3-49; K. Walter 2-28;

G. Graham 2-11, 1 TD

🕏 2012 BUFFALO BILLS FOOTBALL

Regular Season Week 10 | Sunday, November 11, 2012 | 1:00 PM | Gillette Stadium | CBS-TV

BILLS-PATRIOTS SERIES

Buffalo and New England will meet for the 105th time in the regular season this week. The Bills are 41-62-1 all-time against the Patriots.

Sunday's game will mark the 53rd regular season road game at New England for Buffalo in their series against the Patriots (19-33).

The Patriots hold a 22-16-1 record against the Bills in their previous 39 meetings in November.

BILLS-PATRIOTS SERIES HIGHS

Rushing Yards

Bills: 250, O.J. Simpson 9/16/73 @ NE Patriots: 185, Jim Nance 9/24/67 @ BUF

Receiving Yards

Bills: 177, Eric Moulds 11/29/98 @ NE Patriots: 217, Wes Welker 9/25/11 @ BUF

Passing Yards

Bills: 369, Ryan Fitzpatrick 9/25/11 @ BUF Patriots: 387, Tom Brady 9/25/11 @ BUF

TALE OF THE TAPE - 2012 STATS

Bills	Category	Patriots
3-5	Record	5-3
180	Points Scored	262
248	Points Allowed	170
22	Touchdowns Scored	30
32	Touchdowns Allowed	20
5	Rushing TDs	12
15	Passing TDs	16
2	Return TDs	2
14	Rushing TDs Allowed	3
16	Passing TDs Allowed	17
2	Return TDs Allowed	0
11/53	Sacked/Yards Lost	14/96
10/8	Fumbles/Lost	7/4
10	Had Intercepted	3
8/9	Field Goals Made/Attempted	17/20
343.9	Average Yards Per Game	440.8
417.9	Opp. Average Yards Per Game	369.8
141.3	Average Rushing Yards Per Game	149.6
169.5	Opp. Avg. Rushing Yards Per Game	88.6
202.6	Average Passing Yards Per Game	291.1
248.4	Opp, Avg. Passing Yards Per Game	281.1
-7	Turnover Ratio	+13
28:43	Average Time of Possession	31:23
21/6/27	NFL Rank-Total Offense/Run/Pass	1*/4/5
31/31/24	NFL Rank-Total Defense/Run/Pass	22/7T/28
vs. Miami	Next Week vs. Ind	ianapolis

NOTABLE CONNECTIONS - BILLS-PATRIOTS

Bills = bold italic; Patriots = bold

FORMER BILLS/PATRIOTS

• Buffalo DE *Mark Anderson* recorded 10.0 sacks for New England during the 2011 season.

• Bills rookie TE *Lee Smith* was the Patriots fifth-round draft pick in the 2011 draft.

• Patriots LS **Danny Aiken** entered the NFL as an undrafted rookie with the Buffalo Bills in 2011.

AREA CONNECTIONS

• Bills QB **Ryan Fitzpatrick** attended Harvard University in Cambridge, MA, about 20 miles from Gillette Stadium.

• Bills WR Coach **Bob Bicknell** is a native of Holliston, MA, about 30 minutes from the Patriots' Gillette Stadium in Foxboro, MA. Bicknell was a three-year letterman at Boston College in Newton, MA, a half hour away from the stadium. He also coached at Boston University, about 40 minutes from Foxboro, from 1993-1997.

• Patriots' TE **Rob Gronkowski** is from Amherst, NY, a town just northeast of Buffalo.

Patriots LB Trevor Scott attended the University of Buffalo.

NFL CONNECTIONS

• Bills Defensive Asst. DB Coach *Adrian White* played DB for New England in 1993. He also played for the New York Giants with Pats LB Coach **Pepper Johnson** when Patriots Head Coach **Bill Belichick** was their Defensive Coordinator.

• Buffalo AHC/DC *Dave Wannstedt* and New England RB coach **Ivan Fears** coached together in Chicago for five years (1993-98), an era which included a 1994 playoff berth.

• *Wannstedt*'s final season as the head coach of the Miami Dolphins coincided with WR **Wes Welker**'s first season with the Dolphins.

• Bills STC *Bruce DeHaven* worked with Patriots WR Deion Branch from 2007 to 2009 in Seattle.

• Patriots WR coach **Chad O'Shea** was an offensive assistant in Minnesota from 2006-07, during which Bills DT **Spencer Johnson** was a Viking.

 Bills DB coach George Catavolos and Patriots AHC/OL Coach Dante Scarnecchia coached together for the Indianapolis Colts from 1989-1990.

• Buffalo LB *Nick Barnett* was a teammate of Patriots LB **Tracy** White in Green Bay during the 2006-2008 seasons.

• Buffalo DE *Mark Anderson* and New England WR Brandon Lloyd were both Chicago Bears in 2008.

• Bills WR *Brad Smith* played on the New York Jets offense with Patriots RB **Danny Woodhead** in 2009 season. Patriots S **Marquice Cole** was also with the Jets in 2009.

• During the 2009 season, Buffalo TE **Scott Chandler** and RB **Tashard Choice** played in Dallas with Patriots LB **Bobby Carpenter**.

 Bills LB Bryan Scott and FB Corey McIntyre were teammates with Patriots LB Rob Ninkovich in 2006 with the New Orleans Saints.

• New England OL **Donald Thomas** crossed paths with Buffalo QB *Tyler Thigpen* in Miami.

COLLEGE CONNECTIONS

• Bills FS Jairus Byrd and Patriots SS Pat Chung were teammates at Oregon for all four years (2005-2008).

• Bills DE *Marcell Dareus* played alongside Patriots DE Brandon Deaderick at Alabama from 2008-2009. Patriots rookie LB Dont'a Hightower also played at Alabama from 2008-11. The trio helped the Crimson Tide win 2009/10 BCS National Championship.

• Bills LB *Kelvin Sheppard* played at LSU with Patriots RB **Stevan Ridley** from 2008-2010. Both were drafted in the third-round of the 2011 Draft.

• The 2009 Mississippi Bulldogs roster featured Bills OLB *Chris White* along with Patriots DL **Kyle Love**.

🥏 2012 BUFFALO BILLS FOOTBALL

Regular Season Week 10 | Sunday, November 11, 2012 | 1:00 PM | Gillette Stadium | CBS-TV

GAILEY IN THIRD YEAR

Head Coach Chan Gailey's rushing offense has flourished during the 2012 season. The team's 5.3 yards per carry average is an all-time franchise best for a single-season and leads the AFC (tied for second in the NFL):



NFL RUSHING YARDS PER CARRY - 2012

<u>RK.</u>	TEAM	RUSH-YARDS	AVG.
1.	San Francisco	239-1,349	5.6
T2 .	Buffalo	215-1,130	5.3
	Washington	282-1,481	5.3

O-LINE PROTECTS THE QB

Buffalo's offensive line has held their opponents to 11.0 sacks through the first eight games in 2012 - the fourth-fewest allowed on the season:

NFL SACKS ALLOWED - 2012

<u>RK.</u>	TEAM	SACKS ALLOWED
1.	NY Giants	9.0
T2.	Denver	10.0
	Houston	10.0
4.	Buffalo	11.0

GAILEY'S ALL-TIME COACHING RECORD

NFL Head Coach record - reg. season (five seasons)	
NFL Head Coach record - postseason	0-2
NFL assistant record - regular season (13 seasons)	
NFL assistant record - postseason	12-9
World League Head Coach (two seasons)	12-7-1
College Head Coach (nine seasons)	68-43
College assistant coach (nine seasons)	55-44-2
Career Total (36 seasons)	.302-228-4

BILLS COACHES IN THIRD SEASON

Gailey became the second head coach in team history to start off his second year in Buffalo with a 3-0 record in 2011 (Marv Levy, 1988) and the second time in his NFL head coaching tenure (Dallas, 1999).

The 2012 season marks Gailey's third year with the Bills. Below is a look at Buffalo head coaches in their third season with the team:

Coach	Year	3rd Season Record
Lou Saban	1964	12-2 (1st AFL East/
		AFL Champions)
Joe Collier	1968	0-2 (Replaced After Game Two)
Chuck Knox	1980	11-5 (1st AFC East)
Kay Stephenson	1984	0-4 (Replaced after Game 4)
Marv Levy	1988	12-4 (1st AFC East)
Wade Phillips	2000	8-8 (4th AFC East)
Gregg Williams	2003	6-10 (3rd AFC East)
Dick Jauron	2008	7-9 (4th AFC East)
Chan Gailey	2012	3-5

HIGH MARKS IN 2012

O-LINE PROTECTS THE QB ... BET YOU DIDN'T KNOW

The team's 11.0 quarterback takedowns allowed are the fourth fewest allowed in the team's first eight games of a season.

RUSHING GAME 6TH BEST PER GAME

The Bills' rushing attack has averaged 141.3 yards per game to rank sixth in the NFL in 2012 (3rd in AFC):

N	FL RUSHING YA	RDS PER GAME	- 2012
<u>RK.</u>	TEAM	RUSH-YARDS	AVG./GM
1.	San Francisco	239-1,349	168.6
2.	Washington	282-1,481	164.6
3.	Kansas City	257-1,199	149.9
4.	New England	276-1,197	149.6
5.	Minnesota	254-1,309	145.4
6.	Buffalo	215-1,130	141.3

CAPITALIZING IN THE RED ZONE

Buffalo has converted 11 of their 21 trips inside the 20 yard line into touchdowns in 2012 - ranking seventh in the AFC with a 52.4 touchdown efficiency mark:

AFC RED ZONE TOUCHDOWN EFFICIENCY - 2012

E	<u>RK.</u>	TEAM	RZ TDs-RZ DRIVES	TD EFF.
-	1.	Denver	20-29	69.0
2	2.	New England	24-38	63.2
3	3.	Baltimore	15-24	62.5
2	1.	Houston	18-31	58.1
Ę	5.	Miami	12-22	54.5
6	5.	Pittsburgh	16-30	53.3
7	7.	Buffalo	11-21	52.4

BILLS HOST DOLPHINS IN PRIME TIME

The Buffalo Bills will return to prime time in 2012, and host their AFC East rival Miami Dolphins at Ralph Wilson Stadium on Thursday, November 15th at 8:20 PM - the team's next home game. The game will be broadcasted on NFL Network.



Buffalo has appeared four times on Thursday Night Football (2-2).

The Bills and Dolphins have split their 12 previous prime time meetings at six games each. Miami last traveled to Buffalo for a prime time contest in 1984.

🥏 2012 BUFFALO BILLS FOOTBALL

Regular Season Week 10 | Sunday, November 11, 2012 | 1:00 PM | Gillette Stadium | CBS-TV

WANNSTEDT'S PRESSURE 'D'

Assistant Head Coach Dave Wannstedt has added Defensive Coordinator to his title for the 2012 season after serving as the team's inside linebackers coach in 2011.

The Bills' defense produced a season-high five sacks at Arizona in Week Six, along with two interceptions - both by FS Jairus Byrd.

Below is a look at where the team's defense ranks through the first five games of the season:

2012 RANKINGS IN THE NFL (AFC)

- Total Takeaways: 11, T-18th in NFL (T-9th)
- Sacks: 19.0, 16th in NFL (6th)
- Interceptions: 6, T-19th in NFL (T-9th)

GETTING TO THE QB

Buffalo's defense ranks sixth in the AFC with 19.0 sacks in 2012 (16th in the NFL):

AFC SACK TOTALS - 2012

<u>RK.</u>	TEAM	SACKS-YARDS
T1.	Houston	24-142
	Denver	24-164
T3.	Cincinnati	23-148
	Miami	23-148
5.	Cleveland	20-99
6.	Buffalo	19-113

DeHAVEN'S RETURN UNITS

In his third season as the team's Special Teams Coordinator, Bruce DeHaven's punt return unit leads the NFL with six punt returns of 20-plus yards and is first the NFL in 2012 with a 19.5 return average:

2012 NFL PUNT RETURN AVERAGE

<u>RK.</u>	TEAM	PR-YDS	PR AVG.
1.	Buffalo	13-253	19.5
2.	NY Jets	10-141	14.1
3.	Cleveland	24-329	13.7
T4.	Miami	19-242	12.7
	Tennessee	13-165	12.7

Buffalo's kickoff return unit ranks sixth in the AFC with a mark of 27.3 yards per return, giving the Bills the third-best average field position start in the NFL (1st in the AFC):

2012 NFL AVERAGE DRIVE START

<u>RK.</u>	TEAM	AVG. DRIVE START
1.	Chicago	26.0
2.	Minnesota	25.2
3.	Buffalo	25.1
4.	NY Giants	24.3
5.	NY Jets	24.2

MODKINS RUNNING THE 'O'

Curtis Modkins is in his third year as the team's Offensive Coordinator/Running Backs coach in 2012 and has helped guide a rushing attack to an average of 141.3 yards per game through Week Nine.

Below is a look at where the offense ranks through the first four weeks of the 2012 season:

2012 RANKINGS IN THE NFL (AFC)

- Rushes of 20-plus yards: 10, T-2nd in NFL (1st)
- Rushing Yards Per Play: 5.3, T-2nd in NFL (1st)
- Times Sacked: 11, 4th in NFL in NFL (3rd)
- Rushing Yards Per Game: 141.3 yards, 6th in NFL (3rd)
- Rushes of 10-plus yards: 29, T-10th in NFL (3rd)
- Third Down Efficiency: 39.6, 16th in NFL (9th)
- Scoring: 22.5, 18th in NFL (8th)

RUSHING OFFENSE GOES 4-PLUS

The Bills' rushing offense ranks second in the NFL with 52.6 percent of their attempts (113-of-215) gaining four or more yards:

NFL RUSHING FOR 4-PLUS YARDS - 2012

<u>RK.</u>	TEAM	4+ RUSH-RUSHE	ES PCT.
1.	San Francisco	128-239	53.6
2.	Buffalo	113-215	52.6
3.	Washington	145-282	51.4
4.	Philadelphia	117-233	50.2
5.	Minnesota	122-254	48.0

PRONUNCIATION GUIDE

COACHES

Catavolos, George	KA-tahv-o-lus
D'Alessandris, Joe	dal-uh-SAN-dris

PLAYERS

Byrd, Jairus Dareus, Marcell Gilmore, Stephon Howell, Delano Kelsay, Chris Levitre, Andy Pears, Erik Searcy, Da'Norris Urbik, Kraig Jair-iss DAR-e-us (like 'jar) steph-AHN Da-lah-no KELL-see Luh-vee-tree PEERS SIR-cee ER-bick

2011 BUFFALO BILLS FOOTBALL

Regular Season Week 10 | Sunday, November 11, 2012 | 1:00 PM | Gillette Stadium | CBS-TV

CAREER OFFENSVE NUMBERS VS. NEW ENGLAND

<u>[</u>	DATE	RESULT	ATT	CMP.	PCT.	YDS.	TD.	INT.	LG.	RT.
1	2/20/09	L, 10-17 (H)	25	17	68.0	178	1	1	29	85.1
9	9/26/10	L, 30-38 (A)	28	20	71.4	247	2	2	37T	92.4
1	2/26/10	L, 3-34 (H)	37	18	48.6	251	0	3	41	37.1
9	9/25/11	W, 34-31 (H))40	27	67.5	369	2	2	48	92.6
1	/1/12	L, 21-49 (A)	46	29	63.0	307	2	4	29	60.7
ç	9/30/12	L, 28-52 (H)	39	22	56.4	350	4	4	68T	81.1
٦	OTALS	1-5	215	133	61.9	1.702	11	16	68T	72.7

7.92 - Fitzpatrick ranks second among active quarterbacks (min. 100 attempts) with a 7.92 passing yards/attempt mark against New England.

RB FRED JACKSON

DATE	RESULT	ATT	YDS.	AVG.	LG.	TD	REC	.YDS	<u>. TD</u>
11/18/07	L, 10-56 (H)	3	15	5.0	8	0	2	9	0
11/9/08	L, 10-20 (A)	4	14	3,5	5	0	2	11	0
12/28/08	L, 0-13 (H)	27	136	5.0	32	0	1	0	0
9/14/09,	L, 24-25 (A)	15	57	3.8	16	0	5	83	1
12/20/09	L, 10-17 (H)	15	80	5.3	14	0	4	32	0
9/26/10	L, 30-38 (A)	4	8	2.0	5	0	0	0	0
12/26/10	L, 3-34 (H)	13	81	6.2	27	0	2	11	0
9/25/11	W, 34-31 (H)	12	74	6.2	21	1	5	87	0
<u>9/30/12</u>	L, 28-52 (H)	13	29	2.2	11	0	3	50	0
TOTALS	1-8	106	494	4.7	32	1	24	283	1

86.3 - Jackson's average of 86.3 yards from scrimmage vs. New England (min. eight games) leads the NFL among active players.

RB C.J. SPILLER

DATE	RESULT	ATT	YDS.	AVG.	LG.	TD	REC	.YDS	. TD
9/26/10	L, 30-38 (A)	4	29	7.3	19	0	3	10	1
12/26/10	L, 3-34 (H)	6	30	5.0	7	0	2	54	0
9/25/11	W, 34-31 (H)	1	3	3.0	3	0	1	-7	0
1/1/12	L, 21-49 (A)	13	60	4.6	12	0	4	40	1
9/30/12	L, 28-52 (H)	8	33	4.1	14	0	2	5	0
TOTALS	1-4	32	155	4.8	19	0	12	102	2

4.8 - Spiller ranks fourth among active running backs with a 4.8 yards per carry mark vs. New England (min. 30 attempts).

WR STEVIE JOHNSON

DATE	RESULT	REC.	YDS.	AVG.	LG.	TD.	1ST.	YAC
11/9/08	L, 10-20 (A)	1	15	15.0	15	0	1	0
12/28/08	L, 0-13 (H)	0	0	-	-	0	0	0
9/26/10	L, 30-38 (A)	3	66	22.0	37T	1	3	25
12/26/10	L, 3-34 (H)	5	58	11.6	16	0	5	18
9/25/11	W, 34-31 (H)	8	94	11.8	33	1	5	20
1/1/12	L, 21-49 (A)	4	40	10.0	18T	1	2	6
<u>9/30/12</u>	L, 28-52 (H)	2	23	11.5	16	0	2	8
TOTALS	1-6	23	296	12.9	37T	3	18	77

78.3 - Johnson is third among active receivers vs. New England with 78.3 of his receptions resulting in a first down (min. 20 catches).

WR DONALD JONES

DATE	RESULT	REC.	YDS.	AVG.	LG.	TD.	1ST.	YAC
9/26/10	L, 30-38 (A)	0	0	-	-	0	0	0
12/26/10	L, 3-34 (H)	5	54	10.8	40	0	1	16
9/25/11	W, 34-31 (H)	5	101	20.2	48	0	3	21
9/30/12	L, 28-52 (H)	2	90	45.0	68T	1	2	67
TOTALS	1-3	12	245	20.4	68T	1	6	104

TE SCOTT CHANDLER

DATE	RESULT	REC.	YDS.	AVG.	LG.	TD.	1ST.	YAC
12/26/10	L, 3-34 (H)	0	0	-	-	0	0	0
9/25/11	W, 34-31 (H)	2	10	5.0	7	1	2	2
1/1/12	L, 21-49 (A)	3	29	9.7	19	0	1	9
<u>9/30/12</u>	L, 28-52 (H)	4	62	15.5	24T	2	4	8
TOTALS	1-3	9	101	11.2	24T	3	7	19

3 - Chandler ranks tied for first among active NFL tight ends with three touchdown catches against the Patriots (Antonio Gates and Dustin Keller).

CAREER DEFENSIVE NUMBERS VS. NEW ENGLAND

	U	IN	ILE	VVILL	IAIVIS	
DATE	RESULT	TOT	TACK	ASST	SACK-YDS	FF/FR
9/10/06	L, 17-19 (A)	6	3	3	0-0	0/0
10/22/06	L, 6-28 (H)	3	2	1	0-0	0/0
9/23/07	L, 7-38 (A)	3	2	1	0-0	0/0
11/18/07	L, 10-56 (H)	3	2	1	0-0	0/0
11/9/08	L, 10-20 (A)	5	2	3	0-0	0/0
12/28/08	L, 0-13 (H)	6	6	0	1-5	0/0
9/14/09	L, 24-25 (A)	5	0	5	0-0	0/0
12/20/09	L, 10-17 (H)	3	3	0	0-0	0/0
9/26/10	L, 30-38 (A)	4	3	1	1-7	0/0
12/26/10	L, 3-34 (H)	4	3	1	0-0	0/0
9/25/11	W, 34-31 (H)	2	0	2	0-0	0/0
<u>9/30/12</u>	L, 28-52 (H)	5	3	2	0.5-3.5	0/0
TOTALS	1-11	49	29	20	2.5-15.5	0/0

DT MARCELL DAREUS

DATE	RESULT	TOT	TACK	ASST	SACK-YDS	FF/FR
9/25/11	W, 34-31 (H)	1	0	1	0-0	0/0
1/1/12	L, 21-49 (À)	1	1	0	0-0	0/0
9/30/12	L, 28-52 (H)	3	0	3	0.5-3.5	0/0
TOTALS	1-2	5	1	4	0.5-3.5	0/0

DE MARIO WILLIAMS

DATE	RESULT	тот	TACK	(ASST	SACK-YDS	FF/FR		
12/17/06	L, 7-40 (A)	4	3	1	0-0	0/0*		
1/3/10	W, 34-27 (H)	2	2	0	1-4	0/0*		
<u>9/30/12</u>	L, 28-52 (H)	2	2	0	0-0	0/0		
TOTALS	1-2	8	7	1	1-4	0/0		
* \\/;+h Ll	* With Houston Toxons							

* With Houston Texans

DE MARK ANDERSON

DATE	RESULT	тот	TAC	K ASST	SACK-YDS	FF/FR
11/26/06	L, 13-17 (A)	1	1	0	0-0	0/0*
9/30/12	L, 28-52 (H)	2	1	1	0-0	0/0
TOTALS	0-2	3	2	1	0-0	0/0
* 14/241- 01	1					

* With Chicago Bears

ç

DE CHRIS KELSAY						
DATE	RESULT	тот	TACK	ASST	SACK-YDS	FF/FR
9/7/03	W, 31-0 (H)	3	3	0	0-0	0/0
12/27/03	L, 0-31 (A)	4	3	1	0-0	0/0
10/3/04	L, 17-31 (H)	2	1	1	0-0	1/1
11/14/04	L, 6-29 (A)	3	2	1	1-4	0/0
10/30/05	L, 16-21 (A)	3	1	2	0.5-3.5	0/0
12/11/05	L, 7-35 (H)	3	2	1	0-0	0/0
9/10/06	L, 17-19 (A)	4	4	0	1-3	1/0
10/22/06	L, 6-28 (H)	5	4	1	1-9	0/0
9/23/07	L, 7-38 (A)	8	5	3	0-0	0/0
11/18/07	L, 10-56 (H)	2	2	0	0-0	0/0
11/9/08	L, 10-20 (A)	7	4	3	0-0	0/0
12/28/08	L, 0-13 (H)	7	5	2	0-0	0/0
9/14/09	L, 24-25 (A)	1	1	0	0-0	0/0
12/20/09	L, 10-17 (H)	6	3	3	0-0	0/0
9/26/10	L, 30-38 (A)	4	2	2	0-0	0/0
12/26/10	L, 3-34 (H)	3	1	2	1-9	0/0
9/25/11	W, 34-31 (H)	2	0	2	0-0	0/0
1/1/12	L, 21-49 (A)	4	1	3	0-0	0/0
<u>9/30/12</u>	L, 28-52 (H)	0	0	0	0-0	0/0
TOTALS	2-17	71	44	27	4.5-28.5	2/1

A 2011 BUFFALO BILLS FOOTBALL

Regular Season Week 10 | Sunday, November 11, 2012 | 1:00 PM | Gillette Stadium | CBS-TV

DEF. NUMBERS vs. NE (CONT'D)

LB NICK BARNETT								
DATE	RESULT	TOT	TACK	ASST	SACK-YDS	FF/FR	INT-YDS	
11/19/06	L, 0-35 (H)	3	3	0	0-0	0/0*	0-0	
9/25/11	W, 34-31 (H)	11	6	5	0-0	0/0	0-0	
1/1/12	L, 21-49 (A)	11	3	8	0-0	0/0	1-33	
9/30/12	L, 28-52 (H)	15	10	5	0-0	0/0	0-0	
TOTALS	1-3	40	22	18	0-0	0/0	1-33	

* With Green Bay Packers

SS GEORGE WILSON						
DATE	RESULT	тот	TACK	ASST	PD	INT/YDS
9/23/07	L, 7-38 (A)	0	0	0	0	0/0
11/18/07	L, 10-56 (H)	5	5	0	0	0/0
11/9/08	L, 10-20 (A	3	0	3	0	0/0
12/28/08	L, 0-13 (H)	0	0	0	0	0/0
9/14/09	L, 24-25 (A)	0	0	0	0	0/0
12/20/09	L, 10-17 (H)	7	4	3	0	0/0
9/26/10	L, 30-38 (A)	0	0	0	0	0/0
12/26/10	L, 3-34 (H)	2	1	1	0	0/0
9/25/11	W, 34-31 (H)	10	6	4	1	1/8
1/1/12	L, 21-49 (A)	10	6	4	0	0/0
9/30/12	L, 28-52	10	9	1	0	0/0
TOTALS	1-10	47	31	16	1	1/8

FS JAIRUS BYRD

DATE	RESULT	тот	TACK	ASST	PD	INT/YDS
9/14/09	L, 24-25 (A)	3	3	0	0	0/0
12/20/09	L, 10-17 (H)	0	0	0	0	0/0
9/26/10	L, 30-38 (A)	7	5	2	0	0/0
12/26/10	L, 3-34 (H)	8	6	2	0	0/0
9/25/11	W, 34-31 (H)	12	8	4	2	0/0
1/1/12	L, 21-49 (A)	3	1	2	0	0/0
9/30/12	L, 28-52 (H)	9	5	4	0	0/0
TOTALS	1-6	42	28	14	2	0/0

CB AARON WILLIAMS

DATE	RESULT	тот	TACK	ASST	PD	INT/YDS
9/25/11	W, 34-31 (H)	5	4	1	0	0/0
1/1/12	L, 21-49 (A)	3	3	0	0	0/0
9/30/12	L, 28-52 (H)	3	1	2	1	0/0
TOTALS	1-2	11	8	3	1	0/0

CB LEODIS McKELVIN

DATE	RESULT	тот	TACK	ASST	PD	INT/YDS
11/9/08	L, 10-20 (A)	0	0	0	0	0
12/28/08	L, 0-13 (H)	0	0	0	1	0
9/14/09	L, 24-25 (A)	6	5	1	0	0
9/26/10	L, 30-38 (A)	4	3	1	0	0
12/26/10	L, 3-34 (H)	0	0	0	0	0
9/25/11	W, 34-31 (H)	6	3	3	1	1/21
1/1/12	L, 21-49 (A)	0	0	0	0	0
9/30/12	L, 28-52 (H)	0	0	0	0	0
TOTALS	1-7	16	11	5	2	1/21

CB STEPHON GILMORE RESULT TOT TACK ASST PD INT/YDS

DATE	REJULI	101	IAU	A ASSI	FD		5
9/30/12	L, 28-52 (H)	7	5	2	4	0/0	
TOTALS	0-1	7	5	2	4	0/0	

BILLS VS. BRADY

Buffalo's defense has intercepted New England QB Tom Brady 17 times - ranking tied as the most against the Patriots' signal caller:

RK.	TEAM	GAMES	INT
T1.	Buffalo	21	17
	Miami	20	17
ТЗ.	Indianapolis	10	10
	NY Jets	20	10

The Bills' 39.0 sacks of Patriots QB Tom Brady are tied with Miami as the most:

RK.	TEAM	GAMES	SACKS
T1.	Buffalo	21	39.0
	Miami	20	39.0
3.	NY Jets	20	36.0

BUFFALOBILLS.COM/MEDIA

Please visit the Buffalo Bills media website for all up-todate information regarding the team at:

www.buffalobills.com/media

The Buffalo Bills media website regularly posts the following information:

• 2012 Updated Media Guide, Record Book and Player Bios

- Game Credential Request forms
- Coach/Player/Personnel Transcripts
- Coach/Player/Personnel Clips
- Latest Press Releases
- Up-to-date practice schedules
- Media Availability Sessions
- Full Record Book
- Transactions
- Media Relations Department Contact Information

For all your Buffalo Bills media relations needs please visit:

www.buffalobills.com/media

DATE

🥏 2012 BUFFALO BILLS FOOTBALL

Regular Season Week 10 | Sunday, November 11, 2012 | 1:00 PM | Gillette Stadium | CBS-TV

FITZ SLINGS THE BALL

QB Ryan Fitzpatrick completed 25-of-38 passes for 239 yards for a 83.1 passer rating on Sunday at Houston.

The eighth-year Harvard product has completed 158of-256 passes for 1,674 yards and 15 touchdowns with nine interceptions for a 85.6 passer rating through Week Nine.

Below is a look at where Fitzpatrick ranks in 2012:

Fitzpatrick, BUF 256

5.

FITZPATRICK'S RANKINGS IN THE NFL IN 2012 (AFC)

- Touchdown Passing %: 5.9, 5th in NFL (2nd)
- Touchdown Passes: 15, 8th in NFL (4th)

2012 NFL TOUCHDOWN PASSING % LEADERS							
<u>RK.</u>	QB, TEAM	ATT	COMP	YDS	TD	INT	TD%
1.	Rodgers, GB	327	219	2,383	25	5	7.6
2.	Manning, DEN	292	203	2,404	20	6	6.8
3.	Brees, NO	342	209	2,549	22	8	6.4
4.	Freeman, TB	253	141	2,047	16	5	6.3

158

1,674 15 9

5.9

FITZPATRICK-JOHNSON CONNECTION

Fitzpatrick has thrown 21 of his 71 touchdown passes with Buffalo to WR Stevie Johnson - making the duo the fifth tandem in Bills history to connect on 21 or more scoring strikes:

BILLS QB-RECEIVERS TOUCHDOWN COMBOS RK. QB-RECEIVERS TDs

1.	Jim Kelly-Andre Reed	65
2.	Joe Ferguson-Jerry Butler	25
3.	Joe Ferguson-Frank Lewis	23
4.	Jim Kelly-Pete Metzelaars	22

5. Ryan Fitzpatrick-Stevie Johnson 21

BET YOU DIDN'T KNOW...

QB Ryan Fitzpatrick's 79.6 quarterback rating in his Buffalo career is fifth on the team's all-time passing chart (minimum 250 attempts).

Fitzpatrick has completed 893-of-1,493 passes for 9,928 yards with 71 touchdowns and 57 interceptions in 46 games played, making 45 starts since joining the franchise in 2009.

FITZPATRICK IN BILLS BOOKS

With three touchdown passes in Week Seven vs. Tennessee, Fitzpatrick increased his touchdown total to 71 during his Bills' tenure - fourth-most in franchise history:

MOST PASSING TOUCHDOWNS - BILLS

<u>RK.</u>	BILLS	PASSING TDs
1.	Jim Kelly, 1986-94	237
2.	Joe Ferguson, 1973-84	181
3.	Jack Kemp, 1962-69	77
4.	Ryan Fitzpatrick, 2009-	71

5. Drew Bledsoe, 2002-04 55

Fitzpatrick's 59.81 completion mark in his Bills' tenure is the fourth-highest among Bills quarterbacks:

HIGHEST COMPLETION PERCENTAGE - BILLS

<u>RK</u> .	BILLS	CMP-ATT	PCT.
1.	Trent Edwards, 2007-10	535-878	60.93
2.	Rob Johnson, 1998-2001	401-663	60.48
3.	Jim Kelly, 1986-96	2,874-4,780	60.13
4.	Ryan Fitzpatrick, 2009-	893-1,493	59.81
5.	J.P. Losman, 2004-08	558-941	59.30

With 893 completions in his Buffalo tenure, Fitzpatrick ranks fifth in team history on the completions chart:

MOST PASS COMPLETIONS - BILLS

<u>RK.</u>	BILLS	COMPLETIONS
1.	Jim Kelly, 1986-96	2,874
2.	Joe Ferguson, 1973-84	2,188
3.	Jack Kemp, 1962-69	905
4.	Drew Bledsoe, 2002-04	905
5.	Ryan Fitzpatrick, 2009-	893

His 9,928 passing yards since joining the Bills in 2009 place Fitzpatrick fifth on the all-time list:

	MOST PASSING YARDS - BILLS		
<u>RK.</u>	BILLS	PASSING YDs	
1.	Jim Kelly, 1986-96	35,467	
2.	Joe Ferguson, 1973-84	27,590	
3.	Jack Kemp, 1962-69	15,138	
4.	Drew Bledsoe, 2002-04	10,151	
5.	Ryan Fitzpatrick, 2009-	9,928	

Among Bills quarterbacks, Fitzpatrick ranks fifth with 738 rushing yards in his Buffalo tenure:

MOST RUSHING YARDS - BILLS QBs

<u>RK.</u>	BILLS QB	ATT-YDS	AVG.
1.	Joe Ferguson, 1973-84	339-1,174	3.5
2.	Jim Kelly, 1986-96	304-1,049	3.5
3.	Doug Flutie, 1998-2000	172-885	5.1
4.	Jack Kemp, 1962-69	248-780	3.1
5.	Ryan Fitzpatrick, 2009-	152-738	4.9

2012 BUFFALO BILLS FOOTBAL

Regular Season Week 10 | Sunday, November 11, 2012 | 1:00 PM | Gillette Stadium | CBS-TV

JOHNSON IN STRIDE

WR Stevie Johnson caught three passes for 29 yards on Sunday at Houston, increasing his 2012 totals to 35 catches for 416 yards and four touchdowns.



AFC WIDE RECEIVER TOUCHDOWN LEADERS - 2012

REC.	YDS	TDs
51	735	8
46	583	7
29	481	5
39	525	5
35	416	4
		4
	51 46 29 39	51735465832948139525

Васк-То-Васк 1,000

wide receivers in 2012:

Johnson became the first player in team history to record consecutive 1,000 receiving yard campaigns in 2011, tallying 1,004 yards on 76 catches with seven touchdowns.

Along with 82 catches in 2010, Johnson is also the second player in Bills history to reach 75 or more catches in back-to-back seasons.

JOHNSON SINCE 2010

Since 2010, Johnson has recorded 193 catches for 2,493 yards and 21 touchdowns.

His 21 touchdowns since the 2010 season are the fourth-most in the AFC (T-8th in the NFL):

AFC RECEIVING TOUCHDOWN LEADERS: **2010 - CURRENT**

<u>RK.</u>	PLAYER, Team	REC.	YDS	<u>TDs</u>
1.	Rob Gronkowski, NE	175	2,453	34
T2.	Dwayne Bowe, KC	198	2,892	23
	Mike Wallace, PIT	171	2,975	23
4.	Stevie Johnson, BUF	193	2,493	21
5.	Antonio Gates, SD	138	1,841	20

Since 2010, Johnson's 193 receptions are the fourthmost in the AFC (T-12th in the NFL):

AFC RECEPTIONS LEADERS: 2010 - CURRENT

<u>RK.</u>	PLAYER, Team	REC.	YDS
1.	Wes Welker, NE	268	3,153
2.	Reggie Wayne, IND	247	3,150
3.	Dwayne Bowe, KC	198	2,892
4.	Stevie Johnson, BUF	193	2,493
5.	Rob Gronkowski	175	2,453

STEVIE IN TOP 10

With his 27-yard touchdown grab in Week Seven vs. Tennessee, Johnson moved into sole possession of 10th on the team's all-time touchdown receptions chart with 23 in his Buffalo career:

MOST TOUCHDOWN CATCHES - BILLS

<u>KK.</u>	BILLS	RECEIVING	IDS
6.	Jerry Butler, 1973-83, 85-86	29	
T7.	Pete Metzelaars, 1985-94	25	
	Peerless Price, 1999-2002, 0	6-07 25	
9.	Frank Lewis, 1978-83	24	
10.	Stevie Johnson, 2008-	23	

MORE JOHNSON SINCE '10

THIRD-DOWN SUCCESS

Johnson has caught 65 passes for 948 yards and six touchdowns on third-down plays since 2010. His 65 catches are third-most since 2010 on third-down plays:

NFL 3rd DOWN RECEIVING LEADERS **2010 - CURRENT**

<u>RK.</u>	PLAYER, Team	REC.	YDS	TD
1.	Roddy White, ATL	85	1,139	8
2.	Davone Bess, MIA	70	735	4
З.	Stevie Johnson, BUF	65	948	6

HOMEFIELD ADVANTAGE FOR JOHNSON

Johnson ranks fourth in the AFC (11th in the NFL) with 94 receptions in home games since 2010:

AFC HOME GAME RECEPTION LEADERS **2010 - CURRENT**

<u>RK</u>	. PLAYER, Team	REC.	YDS	AVG
1.	Reggie Wayne, IND	120	1,503	12.5
2.	Wes Welker, NE	119	1,338	11.2
3.	Andre Johnson, HOU	95	1,270	13.4
4.	Stevie Johnson, BUF	94	1,203	12.8
5.	Davone Bess, MIA	91	968	10.6

ROAD GAME SUCCESS

Thirteen of Johnson's 21 touchdown catches since 2010 have occurred on the road, placing him tied for third in touchdown catches in away contests:

NFL AWAY GAME RECEIVING TOUCHDOWN LEADERS **2010 - CURRENT**

<u>RK.</u>	PLAYER, Team	REC.	YDS	TD
1.	Rob Gronkowski, NE	97	1,390	19
2.	Calvin Johnson, DET	145	2,292	16
ТЗ.	Stevie Johnson, BUF	99	1,290	13
	Dwayne Bowe, KC	117	1,616	13
T5.	Greg Jennings, GB	81	1,208	12
	Jeremy Maclin, PHI	77	1,008	12
	Wes Welker, NE	149	1,815	12

ᡔ 2012 BUFFALO BILLS FOOTBALL

Regular Season Week 10 | Sunday, November 11, 2012 | 1:00 PM | Gillette Stadium | CBS-TV

THRILLER SPILLER

RB C.J. Spiller posted his third straight game with 100-plus yards from scrimmage on Sunday at Houston (39 rush, 63 receiving). He leads the NFL with a 7.2 yards per carry average in 2012 (78-562) - also a new Buffalo Bills franchise singleseason record.



Below is a look at where Spiller ranks through Week Nine of 2012:

RANKINGS IN THE NFL (AFC) - 2012

- Rushing Average: 7.2, 1st in NFL (1st)
- Rushes of 20-plus yards: 7, 2nd in NFL (1st)
- Scrimmage Yards: 798, 10th in NFL (6th)
- **Rushing Touchdowns:** 4, T-10th in NFL (T-6th)
- **Rushing Yards:** 562, 15th in NFL (8th)
- Scoring (non-kickers): 30, T-20th in NFL (T-8th)

2012 NFL RUSHING AVERAGE LEADERS

<u>RK</u>	. PLAYER	ATT-YDS	TDs	AVG
1.	C.J. Spiller, BUF	78-562	4	7.2
2.	Robert Griffin, WAS	81-529	6	6.5
3.	Cam Newton, CAR	59-347	4	5.9
4.	Adrian Peterson, MIN	168-957	6	5.7
5.	Michael Vick, PHI	54-300	1	5.6

SPILLER TOPS ON BILLS CHART

Spiller's 5.43 yards per carry average (minimum 200 attempts) places him in first place on the team's rushing chart:

HIGHEST RUSHING AVERAGE - BILLS

<u>RK.</u>	BILLS	RUSH-YDS	AVG.
1.	C.J. Spiller	259-14,06	5.43
2.	O.J. Simpson	2,123-10,183	4.80
3.	Fred Jackson	876-4,012	4.58

GROUND PLAYER OF THE WEEK

Spiller earned NFL FedEx Ground Player of the Week honors in Week One after recording a career-best 169 rushing yards on 14 carries at New York.

His 169 rushing yards were the second-most by a Bills player on Kickoff Weekend and his 12.07 yards per carry average marked the second-highest in a single-game in franchise history.

SPILLER SINCE '11

Spiller became the team's starting running back in Week 13 of 2011 and recorded 563 scrimmage yards in the last five games of 2011.

Combined with his 798 yards from scrimmage through Week Nine of 2012, Spiller ranks sixth in the NFL with 1,361 yards from scrimmage in the last 14 weeks of the regular season:

NFL SCRIMMAGE YARDS LEADERS WEEK 13 of 2011 - WEEK NINE of 2012

<u>RK.</u>	PLAYER, TM	TOTAL	RUSH	REC.
1.	Ray Rice, BAL	1,682	1,264	418
2.	Marshawn Lynch, SEA	1,531	1,379	152
3.	Calvin Johnson, DET	1,436	11	1,425
4.	Arian Foster, HOU	1,414	1,189	225
5.	Chris Johnson, TEN	1,366	1,084	267
6.	C.J. Spiller, BUF	1,361	953	408

Spiller's 6.6 yards per carry average is best since Week 13 of 2011:

NFL RUSHING YARDS PER CARRY LEADERS WEEK 13 of 2011 - WEEK NINE of 2012

RK.	PLAYER	ATT-YDS	TDs	AVG
1.	C.J. Spiller, BUF	145-953	7	6.6
2.	Adrian Peterson, MIN	190-1,055	7	5.6
T3.	Ray Rice, BAL	243-1,264	10	5.2
	Doug Martin, TB	154-794	7	5.2
5.	Reggie Bush, MIA	205-1,053	6	5.1

SPILLER IS FRANCHISE BEST

Spiller's 7.20 rushing average in 2012 (78-562) is a new franchise single-season record:

HIGHEST SINGLE-SEASON RUSHING AVERAGE BILLS FRANCHISE HISTORY

RK.	BILLS, YEAR	RUSH-YDS	AVG.
1.	C.J. Spiller, 2012	78-562	7.20
2.	O.J. Simpson, 1973	332-,2003	6.03
3.	Wray Carlton, 1962	94-530	5.64



🥏 2012 BUFFALO BILLS FOOTBALL

Regular Season Week 10 | Sunday, November 11, 2012 | 1:00 PM | Gillette Stadium | CBS-TV

ACTION JACKSON

RB Fred Jackson became the fourth player in team history to reach 4,000 rushing yards on Sunday - gaining 21 yards on six carries at Houston.

JACKSON AMONG BILLS' BESTS

Jackson's 4.58 rushing average is third-best in team history:



HIGHEST RUSHING AVERAGE

<u>RK.</u>	BILLS	RUSH-YDS	AVG.
1.	C.J. Spiller	259-14,06	5.43
2.	O.J. Simpson	2,123-10,183	4.80
3.	Fred Jackson	876-4.012	4.58

Jackson's 13 100-yard rushing games place him tied for fourth in Bills history:

MOST 100-YARD RUSHING GAMES - BILLS RK. BILLS 100-YARD GMs

<u>RK.</u>	BILLS	100-YARD (
1.	Thurman Thomas	46
2.	O.J. Simpson	41
3.	Willis McGahee	14
T4.	Fred Jackson	13
	Joe Cribbs	13
	Travis Henry	13

Jackson ranks fourth in Bills history with 4,012 rushing yards:

MOST RUSHING YARDS - BILLS

<u> </u>	DILLO R	
1.	Thurman Thomas, 1988-99	11,938
2.	O.J. Simpson, 1969-77	10,183
3.	Joe Cribbs, 1988-83, 1985	4,445
4.	Fred Jackson. 2007-	4.012

Jackson's 5,695 scrimmage yards place him seventh on the team's chart:

MOST SCRIMMAGE YARDS - BILLS

<u>RK</u>	. PLAYER, TM	TOTAL	REC.	<u>RUSH</u>
5.	Joe Cribbs	6,228	1,783	4,445
6.	Lee Evans	6,079	145	5,934
7.	Fred Jackson	5,695	1,683	4,012

JACKSON AMONG UNDRAFTEDS

Jackson's 4,012 rushing yards are third-most among undrafted players who began their careers since the modern era in 1970:

1970-CURRENT NFL UNDRAFTED RUSHING LEADERS RK. PLAYER ATT-YDS AVG. TDS

			/// 01	
1.	Priest Holmes (1997-2007)	1,780-8,172	4.6	86
2.	Willie Parker (2004-09)	1,253-5,378	4.3	24
3.	Fred Jackson (2007-presen	t)876-4,012	4.6	17

CHANDLER CATCHES ON

TE Scott Chandler caught three passes for 51 yards on Sunday. In Week Four, he caught two touchdown passes - his third career multi-touchdown game becoming the second tight end in team history to post as many (Pete Metzelaars - 3).



Chandler has 22 catches for 285 yards and four touchdowns in 2012.

Eighteen of his 22 receptions have resulted in a first down. His 81.8 first down mark is first among NFL tight ends.

Chandler is also tied for sixth among tight ends with four touchdown catches in 2012:

NFL TIGHT END RECEIVING TOUCHDOWNS - 2012

<u>RK.</u>	PLAYER, Team	REC.	YDS	AVG.	TDs
1.	Rob Gronkowski, NE	43	580	13.5	7
2.	Heath Miller, PIT	39	384	9.8	6
T3.	Owen Daniels, HOU	37	478	12.9	5
	Jimmy Graham, NO	38	387	10.2	5
	Kyle Rudolph, MIIN	27	242	9.0	5
T6 .	Scott Chandler, BUF	22	285	13.0	4
	Vernon Davis, SF	25	374	15.0	4
	Joel Dreessen, DEN	21	191	9.1	4
	Tony Gonzalez, ATL	50	495	9.9	4

CHANDLER MATCHES TE MARK IN 2011

In 2011, Chandler totaled 38 catches for 389 yards and six touchdowns - matching a franchise-record for a tight end in a single-season (Pete Metzelaars - 1992 and Jay Riemersma - 1998).

CHANDLER AMONG BILLS TIGHT ENDS ALL-TIME

Chandler became the seventh tight end in Bills history to record 10 or more touchdowns with his two touchdown game in Week Four.

His 10 touchdown catches are tied as the fifth-most among tight ends in franchise history:

MOS RK.	T TOUCHDOWN CATCHES BILLS	- BILLS TEs RECEIVING TDs	
1.	Pete Metzelaars, 1985-94	25	
2.	Jay Riemersma, 1997-02	20	
3.	Reuben Gant, 1974-80	15	
4.	Keith McKeller, 1987-93	11	
T5.	Scott Chandler, 2010-	10	
	Mark Brammer, 1980-84	10	
	Butch Rolle, 1986-91	10	
Butch Rolle, 1986-91 10			

2012 BUFFALO BILLS FOOTBALL

Regular Season Week 10 | Sunday, November 11, 2012 | 1:00 PM | Gillette Stadium | CBS-TV

SUPER MARIO

DE Mario Williams recorded a sack on Sunday at Houston and led the Bills' defense with seven tackles to match a personal single-game high.

His 57.5 sacks since joining the NFL as the first overall draft choice in 2006 by Houston are the ninth-most sacks in the NFL over the past seven seasons:



NFL SACK LEADERS- 2006-CURRENT

<u>RK.</u>	PLAYER/TEAM	POS	SACKS
1.	DeMarcus Ware, DAL	LB	110.5
2.	Jared Allen, KC-MIN	DE	92.5
3.	John Abraham, ATL	DE	65.5
T4.	Trent Cole, PHI	DE	64.5
	Julius Peppers, CAR-CHI	DE	64.5
6.	Robert Mathis, IND	LB	64.0
T7.	Elvis Dumervil, DEN	DE	58.5
	Tamba Hali, KC	LB	58.5
9.	Mario Williams, HOU-BUF	- DE	57.5
10.	James Harrison, PIT	LB	55.0

Williams ranks seventh among AFC defensive lineman with 210 solo tackles (264 total) while starting each of his 90 career games played in his seven years in the NFL.

WILLIAMS IN THE MIDDLE

DT Kyle Williams tallied four tackles (two solo), with a stop behind the line of scrimmage on Sunday at Houston.

Since entering the NFL in 2006, Williams ranks sixth with 326 total tackles among NFL defensive tackles (fourth in the AFC) per stats compiled on statspass.com:



NFL DEFENSIVE TACKLE LEADERS 2006-CURRENT

<u>RK.</u>	PLAYER/TEAM TACKLES	SOLO	ASST
1.	Justin Smith, CIN-SF 449	319	130
2.	Haloti Ngata, BAL 343	233	110
3.	Vince Wilfork, NE 339	242	97
4.	Darnell Dockett, ARI 333	253	80
5.	Tommy Kelly, OAK 328	224	104
6.	Kyle Williams, BUF 326	214	112

DAREUS 'GETTING LOOSE'

DT Marcell Dareus posted three tackles (one solo) on Sunday.

He shared a sack with DT Kyle Williams in Week Four - he and Williams posted sacks in three consecutive games (Game 2-4) to mark the longest streak by a Bill since 2007 (Aaron Schobel - Games 12-15).

DAREUS HAS ROOKIE SACK CAMPAIGN

Dareus led Buffalo with 5.5 sacks in his rookie season in 2011 - the most by a Bills rookie since 2001 (Aaron Schobel - 6.5).

Dareus tallied four tackles (three solo) including a stop for a loss in Week 16 vs. Denver.

He finished sixth among rookie defensive linemen with 43 tackles (NFL.com) in 2011.

KELSAY CRACKS BILLS TOP 10

DE Chris Kelsay tallied two solo tackles and a sack in Week Seven vs. Tennessee - raising his career total to 32.5 to move into ninth on the team's all-time sack chart.



BILLS ALL-TIME SACK LEADERS

<u>RK.</u>	PLAYER/YEARS	SACKS
6.	Darryl Talley, 1983-94	38.5
7.	Sherman White, 1976-83	37.0
8.	Bryce Paup, 1995-97	33.0
9.	Chris Kelsay, 2003 - current	32.5
10.	Jeff Wright, 1988-94	31.5

MERRIMAN RE-JOINS BILLS

DE Shawne Merriman re-joined the Bills on October 15th and made his 2012 debut in Week Seven against Tennessee.

With 58 starts in 67 games since entering the NFL as a first-round (12th overall) draft choice of San Diego in 2005, Merriman has totaled 238 tackles (183 solo) and 44.5 sacks.

The Maryland product posted 39.5 sacks in his first three seasons which led the league in that time span.



A 2012 BUFFALO BILLS FOOTBALL

Regular Season Week 10 | Sunday, November 11, 2012 | 1:00 PM | Gillette Stadium | CBS-TV

BARNETT SIDELINE-TO-SIDELINE

Bills LB Nick Barnett recorded four tackles (three solo) and a stop for a loss on Sunday.

Barnett ranks 10th among NFL outside linebackers with 57 total tack-les (NFL.com):



NFL OUTSIDE LINEBACKER TACKLERS - 2012 RK. PLAYER/TEAM POS TOTAL TACKLES

1 (1 (1		100	I O I A E I A O A E E
6.	Lavonte David, TB	OLB	67
T7.	Philip Wheeler, OAK	OLB	65
	K.J. Wright, SEA	OLB	65
9.	Russell Allen, JAC	OLB	64
10.	Nick Barnett, BUF	OLB	61

SHEPPARD MANNING THE MIDDLE

LB Kelvin Sheppard tallied six stops (two solo) at Houston on Sunday.

In Week Two, Sheppard recorded his first career sack against Kansas City and finished with four solo tackles. In Week One at New York, Sheppard tallied eight tackles (five solo).



SHEPPARD IN ROOKIE CAMPAIGN

In his 2011 rookie campaign, Sheppard registered 70 tackles in 16 games played with nine starts to finish the year fourth among rookie NFL linebackers (fifth among all rookies).

SENATOR WILSON IN SECONDARY

SS George Wilson made five tackles (three solo) in Sunday's game at Houston.

He ranks tied for ninth among all NFL defensive backs with 43 solo tackles through Week Nine (NFL.com).



SENATOR'S 2011 CAMPAIGN

In 2011, Wilson posted a teambest four interceptions and finished fifth among NFL defensive backs with 106 total tackles (NFL.com):

NFL DEFENSIVE BACK TACKLES - 2011 RK PLAYER/TEAM POSTOTAL TACKLES

<u>ĸn.</u>	PLATER/TEAM	<u>P0510</u>	JIAL IACKL	EC
1.	Antoine Bethea, IND	FS	139	
2.	Tyvon Branch, OAK	SS	109	
3.	Yeremiah Bell, MIA	SS	107	
	Morgan Burnett, GB	FS	107	
5.	George Wilson, BUF	SS	106	

BYRD MAN

FS Jairus Byrd made five stops (four solo) at Houston on Sunday.

In Week Six, Byrd had two interceptions, including one in overtime which led to Buffalo's game-winning field goal and



earned AFC Defensive Player of the Week accolades.

Along with 16 career interceptions, Byrd has 20 takeaways in his NFL career.

Since entering the NFL as a second-round draft pick of the Bills in 2009, Byrd is tied for fourth with 16 picks:

PLAYER/TEAM	INTS
Asante Samuel, PHI-ATL	20
Charles Woodson, GB	19
Ed Reed, BAL	17
Jairus Byrd, BUF	16
Tramon Williams, GB	16
	Asante Samuel, PHI-ATL Charles Woodson, GB Ed Reed, BAL <i>Jairus Byrd, BUF</i>

BYRD IN TEAM HISTORY

Byrd notched his fourth multi-interception game and first since 2009 (11/1 vs. Houston) with two picks on Sunday.

Byrd is the sixth player in team history with four or more multi-pick games, joining Tom Janik (6), Billy Atkins (5), Archie Matsos (4), George"Butch" Byrd (4), and Mark Kelso (4).

GILMORE ON THE CORNER

Rookie CB Stephon Gilmore posted his 11th pass deflection of the season on Sunday and had three solo tackles.

Gilmore's 11 pass break-ups are tied for third among all NFL defenders (NFL GSIS).



His 34 tackles place him fifth in the 2012 rookie defensive back class:

NFL ROOKIE DB TACKLES - 2012				
<u>RK.</u>	PLAYER/TEAM	POS	TACKLES	
T1.	Josh Norman, CAR	CB	52	
	Harrison Smith, MIN	FS	52	
3.	Mike Barron, TB	SS	48	
4.	Janoris Jenkins, STL	CB	41	
5.	Stephon Gilmore, BL	IF CB	34	

GILMORE GETS KICKOFF WEEKEND NOD

Gilmore earned the starting nod at cornerback in Week One at New York, becoming the first rookie to start at the position on Kickoff Weekend in team history since Nate Odomes in 1987 (9/13 vs. NY Jets).

🥏 2012 BUFFALO BILLS FOOTBALL

Regular Season Week 10 | Sunday, November 11, 2012 | 1:00 PM | Gillette Stadium | CBS-TV

LINDELL AMONG MOST CONSISTENT

K Rian Lindell accounted for each of the team's points on Sunday converting three field goals.

In Week Six, Lindell lifted Buffalo to victory with a 25-yard game-winning field goal in overtime - his seventh game decid-

ing kick in his Buffalo tenure.

Lindell's 212 field goals made with the Bills rank second in team history (Steve Christie, 234).

LINDELL ONE OF THE BEST IN NFL INSIDE 40 YARDS SINCE 2006

Since 2006, Lindell's field goal percentage inside 40 yards is second in the League among active kickers. He is one of only three active kickers with four or fewer misses inside 40 yards since 2006 (min. 60 FGM).

Below is a list of the best percentages of active kickers inside the 40 since the 2006 season (minimum 60 FGM).

RK.	PLAYER, TEAM	FG'S	%
1.	Matt Bryant, ATL	115-118	97.4%
2.	Rian Lindell, BUF	98-102	96.1
3.	Robbie Gould, CHI	117-122	95.9%

LINDELL WITH THE BILLS

In his nine-year career with the Bills, Lindell has set the following records.

- Career Field Goal % 83.14 (212-255)
- Most consecutive PATs 225
- Single season Field Goal % 92.00 (23-25) in 2006
- Most Consecutive Field Goals 18 (10/21/07 12/9/07)

BILLS SCORING LIST - LINDELL RANKS SECOND

Lindell ranks second on the Bills all-time scoring list with 924 points. He only trails Steve Christie's franchisemark of 1,011.

<u>RK.</u>	PLAYER	POINTS
1.	Steve Christie K 1992-2000	1,011
2.	Rian Lindell K 2003 -	924
3.	Scott Norwood K 1985-91	670

LINDELL SETS BILLS PAT RECORD

Lindell holds the longest PATs made streak in Bills history.

<u>RK.</u>	PLAYER	PATs (Years)
1.	Rian Lindell	225 (2003-10)
2.	Steve Christie	172 (1995-00)

McKELVIN ON THE RETURN

CB/PR Leodis McKelvin returned two kickoffs for 37 yards and four punts for 37 yards on Sunday.

McKelvin posted 98 punt return yards on three attempts, including a career-long 88-yard punt return for a touchdown - the second longest in team history - vs. Kansas City in Week Two.



McKelvin ranks third in the NFL with a 29.8 (12-357) kickoff return average and his 19.5 punt return average is tops in 2012:

	2012 PUNT RETURN	AVERAGE	- NFL
RK.	PLAYER, TEAM	PR-YDS	PR AVG.
1.	Leodis McKelvin, BUF	13-253	19.5
T2.	Marcus Thigpen, MIA	15-212	14.1
	Jeremy Kerley, NYJ	10-141	14.1

MCKELVIN IN TEAM HISTORY

McKelvin also holds the highest punt return average in team history of 15.82 (29-459) and ranks second in Bills history in kickoff return yards with 2,254 on 85 attempts.

HIGHEST PUNT RETURN AVERAGE - BILLS (Minimum 20 Attempts)

<u>RK.</u>	BILLS	PR-YDS	AVG.	TDs
1.	Leodis McKelvin	29-459	15.82	2
2.	C.J. Spiller	25-302	12.08	0
3.	Roscoe Parrish	135-1,622	12.01	3

KICKOFF RETURN YARDS - BILLS

<u>RK.</u>	BILLS	KR-YDS	AVG. TDs
1.	Terrence McGee	207-5,450	26.3 5
2.	Leodis McKelvin	85-2,254	26.5 1
3.	Keith Moody	101-2,168	21.5 0

POTTER FORCES TOUCHBACKS

Rookie K John Potter has forced 13 touchbacks on 23 kickoffs on the season.

Potter led the NFL with an 85.7 percent touchback average (12-of-14) among kickers with a minimum of 10 kickoffs in the 2012 preseason. His 12 touchbacks in the preseason tied as the second-most in exhibition games.

POWELL MAKES DEBUT

Rookie P Shawn Powell boomed five punts for 247 yards on Sunday - marking the third-highest punting average by a Bills rookie in a single-game (49.4).

Eight of his 25 punts on the season have pinned the team's opponents inside their 20 yard line. He made his NFL debut in Week Four, after re-joining the team on September 25th.

🛹 2012 BUFFALO BILLS FOOTBALL

Regular Season Week 10 | Sunday, November 11, 2012 | 1:00 PM | Gillette Stadium | CBS-TV

WELCOME TO BUFFALO: FREE AGENTS

DE Mark Anderson: Posted double-digit sacks in 2006 (12.0) and 2011 (10.0)... has started 25 of 99 career games played, totaling 175 tackles (132 solo) and 36.5 sacks since entering the NFL as a fifth-round (159th overall) draft choice of Chicago in 2005... the 6-4, 255-pound defensive end spent the 2011 season with New England... FB Dorin Dickerson (6-1, 226): Selected by Houston in the seventhround (227th overall) in the 2010 Draft... spent 2011 on the Patriots Practice Squad... saw action in seven games as a rookie at wide receiver and special teams in Houston...QB Tarvaris Jackson (6-2, 225): Acquired via trade with Seattle on August 27th for an undisclosed draft choice... started 14-of-15 games played for Seahawks in 2011 and set career-highs in attempts (450), completions (271), passing yards (3,091) and passing touchdowns (14)... entering his seventh season in the NFL after originally being drafted by Minnesota in the second-round (64th overall) of the 2006 Draft... DE Mario Williams: A two-time Pro Bowl selection in 2008 and 2009, has started each of his 90 career games played since entering the NFL as the first overall selection in the 2006 Draft by Houston... the 6-6, 292-pound North Carolina State product has 264 tackles (210 solo) and 57.5 sacks in his NFL career

2012 ROOKIE NOTES

CB Stephon Gilmore: (1st round-10th overall)-Two-time All-SEC selection at South Carolina, started all 40 games played... recorded 181 tackles (140 solo), 17 passes breakups, eight interceptions and seven sacks in his career.... T Cordy Glenn: (2nd round-41st overall)-Made 50 starts in 53 games played at Georgia, matching the school-record for most starts by a Bulldog offensive lineman... a firstteam All-SEC selection in 2011 WR T.J. Graham: (3rd round-69th overall)-Totaled 99 receptions for 1,453 yards and 12 touchdowns and ranks second in North Carolina State history with 5,225 all-purpose yards... holds the ACC record for career kickoff return yards (3,153).... LB Nigel Bradham: (4th round-105th overall)-Led the Florida State defense in tackles for three consecutive years (2009-11)... registered 306 tackles (189 solo) and 21.5 sacks in 53 games with 39 starts.... CB Ron Brooks: (4th round-124th overall)-Played in all 53 games from 2008-11 at LSU... recorded 90 tackles, 12.5 stops for a loss, 5.5 sacks and returned each of his three interceptions for touchdowns with the Tigers...OL Zebrie Sanders: (5th round-144th overall)-A four-year starter at Florida State, made a school and ACC-best 50 career starts - tying for second-most in Seminoles history... earned first-team All-ACC honors in 2011... K John Potter (7th round-251st overall)-Converted 47-of-65 field goal attempts and 184-of-188 PATs to become Western Michigan's leader for career points (333)... Undrafted Free Agent DB Delano Howell (Stanford): Started 33 of 43 games played, making 242 tackles (174 solo) with seven interceptions and 19 passes deflected...P Shawn Powell (Florida State): Is FSU's all-time leader and fifth in the ACC books with a 44.2 punting average (168-7,2424)... did not have a punt blocked in all 168 attempts.

2012 COACHING CHANGES

Head Coach Chan Gailey made several changes to his coaching staff during the 2012 offseason. He added the title of Defensive Coordinator to Dave Wannstedt's Assistant Head Coach position, Bob Bicknell moves from coaching the tight ends to wide receivers, Adrian White will serve as Assistant Defensive Backs coach after spending the 2008-2011 seasons as defensive quality control coach, Bob Sanders will coach the linebackers after spending the 2011 season with the outside backers and Kevin Patullo has added assistant wide receiver duties to his offensive quality control position.

Gailey also tabbed David Lee as Quarterbacks Coach, Pete Metzelaars as Tight Ends Coach, William Inge as Assistant Defensive Line coach, Andrew Dees as Assistant Offensive Line coach and Eric Thatcher as Defensive Quality Control.

Dave Wannstedt spent the 2011 season as the team's AHC/ ILB coach after joining the Bills' staff in January of 2011... 2012 season will mark his fourth NFL season as a Defensive Coordinator (1989-91 Dallas Cowboys) and his 18th in the NFL ranks... spent 11 of his previous NFL campaigns as a head coach with Miami (2000-04) and Chicago (1993-98) in addition to being the Dolphins' (1999) and Cowboys' (1992) Assistant Head Coach.

David Lee entering first year with Buffalo... brings 37 years of coaching experience, including seven years in the NFL, to Buffalo... returns to the NFL after serving as the OC/QB Coach at Ole Miss in 2011... as Miami's QB coach from 2008-10, Lee guided Chad Pennington (2008) and Chad Henne (2010) to 3,000-yard passing campaigns... first stint in the NFL came with Dallas as OQC from 2003-06 and added quarterback responsibilities in 2005... in his four years with Dallas, three different signal callers reached the 3,000-yard plateau in a single-season... three-year letter-winner at quarterback (1972-74) at Vanderbilt.

Pete Metzelaars spent the previous eight years with Indianapolis... last two seasons as the team's OL coach... in 2010, the Colts offensive line tied for an NFL-low 16 sacks in 695 pass attempts... played TE for the Bills from 1985-1994 and was named to the team's 50th anniversary team in 2009... recorded the most receptions (302), receiving yards (2,921), touchdowns (25) and games played (156) by a tight end in Bills history... entered NFL as a third-round selection (82nd overall) of Seattle after playing college football at Wabash... played 16 seasons in the NFL... 235 career NFL games rank as the third most of any tight end in NFL history.

Andrew Dees joins the Bills after spending last season as the RB/RC at the University of Massachusetts... coached OL at Temple from 2006-2010... coached TE at the University at Buffalo from 2001-2005... 16-year college coaching veteran enters his first season in the NFL.

<u>William Inge</u> Spent the previous two years as the University of Buffalo's DC/LB coach... coached LBs at Cincinnati for two seasons, helping the school win back-to-back Big East titles... participated in the Bill Walsh NFL Minority Coaching Fellowship program with the Bills at training camp in 2011... four-year letterwinner at Iowa.

Eric Thatcher joins the Bills after spending last season as the ADB coach at Mercyhurst College... was a three-year starting free safety at Pittsburgh... upon graduation in 2008, Thatcher started his coaching career at St. Vincent College in 2009 and then served as a graduate assistant at Pitt in 2010.

🛹 🛛 2012 BUFFALO BILLS FOOTBALL

Regular Season Week 10 | Sunday, November 11, 2012 | 1:00 PM | Gillette Stadium | CBS-TV

ROSTER FACTS

Oldest Bills Player: K Rian Lindell, 34, Born 1/20/1977

Youngest Bills Player: CB Stephon Gilmore, 22, Born 9/19/1990

Heaviest Bills Player: T Cordy Glenn, 345 lbs.

Lightest Bills Player: CB Justin Rogers, 181 lbs.

Tallest Bills Player: OL Erik Pears and Sam Young, 6-8

Shortest Bills Player: CB Terrence McGee, 5-9

Coaches who played in the NFL: 3, Andrew Dees, Pete Metzelaars and Adrian White

Most Seasons with the Bills: DE Chris Kelsay, K Rian Lindell and CB Terrence McGee - 10 Seasons

Most NFL seasons: K Rian Lindell, 13 seasons

Closest to Home: QB/WR Brad Smith - Youngstown, OH

Furthest from Home: LG Andy Levitre - Santa Cruz, CA - 2,706 miles

States producing the most Bills: <u>Georgia (7)</u>: RB Tashard Choice, LT Cordy Glenn, CB Leodis McKelvin, DE Kyle Moore, P Shawn Powell, SS Da'Norris Searcy and LB Kelvin Sheppard

Colleges with the most Bills: <u>Florida State (3)</u>: LB Nigel Bradham, P Shawn Powell and LS Garrison Sanborn

Bills from NCAA Division II or III colleges: 1 - RB Fred Jackson (Coe College)

Former Bills 1st round picks: 5 - CB Leodis McKelvin (2008), C Eric Wood (2009), RB C.J. Spiller (2010), DT Marcell Dareus (2011), CB Stephon Gilmore (2012)

Pro Bowlers: 4 - FS Jairus Byrd, CB Terrence McGee, DE Mario Williams and DT Kyle Williams

Bills with playoff experience: 5 - DE Mark Anderson, LB Nick Barnett, DL Spencer Johnson, LB Bryan Scott and WR Brad Smith

Bills with Super Bowl rings: 1 - LB Nick Barnett

BET YOU DIDN'T KNOW...

• Buffalo LG *Andy Levitre* began growing a mustache on September 28th for a fundraising effort to benefit The Alisa Ann Ruch Burn Foundation's Champ Camp via the Berkeley (CA) Fire Department. This is his third year participating in the program. Anyone who donates \$10 or more will be entered into a raffle for an autographed Levitre jersey. The campaign goes until November 11th: http://www.growyourstache.com/the-levitre-raffle/

• Bills LB **Bryan Scott** announced on October 24th that he will be holding a holiday fundraiser event to benefit his 'Pick Your Passion Foundation for the Arts" on Monday, December 10th from 6-10pm at Artisan Kitchens and Baths in Buffalo. Evening with the Arts is a night dedicated to celebrating the music, art and culinary avenues that Buffalo has to offer. Tickets are available online through www. teambscott.com with a limited number available.

• On October 23rd, the Buffalo Bills, the American Dairy Association and Dairy Council, Baker-Victory Services Child-Pro, KaBOOM!, Toyota Rookie Club, the United Way of Buffalo and Erie County, and PODS came together to build a playground at Our Lady of Victory School in Lackawanna, NY. In addition to volunteers from the Bills' corporate and community partners, over 70 Bills staff and players came out to help support the build, including members of the Toyota Rookie Club.

• FS *Jairus Byrd*, along with his father and Bears DB Coach Gil Byrd, hosted a 'Legacy Experience' program with events in Rochester and Buffalo for fathers and sons. The 'Legacy Experience' is a year-long series of father/son activities designed to strengthen this critical relationship. More information can be found at jairusbyrd31.com.

• Bills WR *Ruvell Martin* and LB *Arthur Moats* hosted 20 members of Big Brothers/Big Sisters of Greater Rochester, NY at the Ringling Bros. And Barnum & Bailey Circus on Saturday, October 27th.

• DT *Marcell Dareus*, WR *Stevie Johnson* and LB *Kelvin Sheppard* traveled to London during the team's bye week to help promote the NFL's New Era cap collection.

• WR **David Nelson** hosted Sgt. Eric Rodriguez who lost his leg during combat in his last tour overseas as a VIP at Training Camp. This was set-up through Operation Gratitude – a non-profit organization dedicated to putting care packages together for soldiers whose tours are ended abruptly due to serious injury. Spc. Rodriguez was presented with a personalized No. 1 Bills jersey and met Nelson and many Bills players.

• **Nelson** also took a five-day mission trip with his church to Haiti during Memorial Day weekend. He brought donations collected in Buffalo which included clothing, shoes and food.

• LB *Nick Barnett* trained at one of former Bills WR Don Beebe's House of Speed locations in Ashwaubenon, Wisconsion prior to coming to training camp.

• QB *Ryan Fitzpatrick* participated in the 2012 American Century Championship golf tournament in Lake Tahoe.

• The Buffalo Bills' QB *Ryan Fitzpatrick*, TE *Scott Chandler*, DT *Kyle Williams* and WR *Donald Jones* participated in batting practice at Rogers Centre on May 30th. *Fitzpatrick*, LB *Nick Barnett* and K *Rian Lindell* took batting practice swings at Rochester's Frontier Field on June 18th.

 Two Buffalo Bills position groups have dubbed nicknames for themselves – Offensive line = Wolfpack and Linebackers = Bills Mafia

BUFFALO BILLS

ROSTERS



Alphabetical

Numerical

Depth Chart

Transactions

How the Bills Were Built

By Experience

By Position

			Bl	JFFAL	0 BILLS 2012	2 ALPH/	ABETICAL ROSTER		
NO	NAME	POS	HT	WT	DOB	EXP	COLLEGE	HOMETOWN	HOW ACQ.
93	Anderson, Mark	DE	6-4	255	5/26/1983	7	Alabama	Tulsa, OK	FA-12
50	Barnett, Nick	OLB	6-2	228	5/27/1981	10	Oregon State	Barstow, CA	FA-11
53 33	Bradham, Nigel Brooks, Ron	OLB DB	6-2 5-10	241 190	9/4/1989 10/16/1988	R R	Florida State LSU	Crawfordville, FL Irving, TX	D4a-12 D4b-12
33	Byrd, Jairus	FS	5-10	203	10/7/1986	4	Oregon	Clayton, MO	D40-12 D2a-09
92	Carrington, Alex	DT	6-5	301	6/19/1987	3	Arkansas State	Tupelo, MS	D3-10
84	Chandler, Scott	TE	6-7	260	7/23/1985	6	lowa	Bedford, TX	FA-10
20	Choice, Tashard	RB	5-10	210	11/20/1984	5	Georgia Tech	Hampton, GA	FA-11
99	Dareus, Marcell	DT	6-3	331	3/13/1990	2	Alabama	Huffman, AL	D1-11
42	Dickerson, Dorin	FB	6-1	226	3/31/1988	1	Pittsburgh	Imperial, PA	FA-12
14 27	Fitzpatrick, Ryan	QB CB	6-2 6-1	225 190	11/24/1982	8	Harvard South Carolina	Gilbert, AZ	FA-09 D1-12
77	Gilmore, Stephon Glenn, Cordy	LT	6-6	345	9/19/1990 9/18/1989	R R	Georgia	Rock Hill, SC Riverdale, GA	D1-12 D2-12
11	Graham, T.J.	WR	5-11	188	7/27/1989	R	North Carolina State	Raleigh, NC	D2-12 D3-12
75	Hairston, Chris	LT	6-6	330	4/26/1989	2	Clemson	Winston-Salem, NC	D4b-11
36	Howell, Delano	SS	5-11	201	11/17/1989	R	Stanford	Newhall, CA	UFA-12
22	Jackson, Fred	RB	6-1	216	2/20/1981	6	Coe College	Fort Worth, TX	FA-06
7	Jackson, Tarvaris	QB	6-2	225	4/21/1983	7	Alabama State	Montgomery, AL	TR-12
91	Johnson, Spencer	DT WR	6-3	304	12/12/1981	9	Auburn	Silas, AL	FA-08
13 19	Johnson, Stevie Jones, Donald	WR	6-2 6-0	207 208	7/22/1986	5 3	Kentucky Youngstown State	San Francisco, CA Plainfield, NJ	D7b-08 UFA-10
90	Kelsay, Chris	DE	6-4	263	10/31/1979	10	Nebraska	Auburn, NE	D2-03
67	Levitre, Andy	LG	6-2	305	5/15/1986	4	Oregon State	Santa Cruz, CA	D2b-09
9	Lindell, Rian	K	6-3	227	1/20/1977	13	Washington St.	Vancouver, WA	FA-03
82	Martin, Ruvell	WR	6-4	214	8/10/1982	7	Saginaw Valley State	Muskegon, MI	FA-12
24	McGee, Terrence	CB	5-9	205	10/14/1980	10	Northwestern State	Athens, TX	D4a-03
38	McIntyre, Corey	FB CB	6-0 5-10	245 185	1/25/1979 9/4/1985	8 5	West Virginia	Indiantown, FL	FA-08 D1-08
21 56	McKelvin, Leodis Merriman, Shawne	DE	6-4	261	5/25/1984	с 8	Troy Maryland	Waycross, GA Washington, D.C.	FA-12
52	Moats, Arthur	OLB	6-2	250	3/14/1988	3	James Madison	Portsmouth, VA	D6a-10
54	Moore, Kyle	DE	6-6	263	10/25/1986	4	USC	Kathleen, GA	FA-11
58	Morrison, Kirk	OLB	6-2	245	2/19/1982	8	San Diego State	Oakland, CA	FA-11
79	Pears, Erik	RT	6-8	316	6/25/1982	7	Colorado State	Price, UT	FA-10
3	Potter, John	K	6-1	219	1/24/1990	R	Western Michigan	Grand Haven, MI	D7-12
6 26	Powell, Shawn Rogers, Justin	P CB	6-4 5-11	243 181	11/29/1988 1/16/1988	R 2	Florida State Richmond	Rome, GA Baton Rouge, LA	FA-12 D7a-11
65	Sanborn, Garrison	LS	6-1	240	7/31/1985	4	Florida State	Tampa, FL	FA-09
43	Scott, Bryan	OLB	6-1	220	4/13/1981	10	Penn State	Doylestown, PA	FA-07
25	Searcy, Da'Norris	SS	5-11	216	11/16/1988	2	North Carolina	Decatur, GA	D4a-11
55	Sheppard, Kelvin	ILB	6-2	244	1/2/1988	2	LSU	Stone Mountain, GA	D3-11
16	Smith, Brad	WR	6-2	213	12/12/1983	7	Missouri	Youngstown, OH	FA-11
85 61	Smith, Lee Snow, David	TE C	6-6 6-4	265 303	11/21/1987 11/9/1989	2 R	Marshall Texas	Powell, TN Gilmer, TX	FA-11 UFA-12
28	Spiller, C.J.	RB	5-11	200	8/5/1987	3	Clemson	Lake Butler, FL	D1-10
4	Thigpen, Tyler	QB	6-1	218	4/14/1984	6	Coastal Carolina	Winnsboro, SC	FA-11
60	Urbik, Kraig	RG	6-5	324	9/23/1985	4	Wisconsin	Hudson, WI	FA-10
51	White, Chris	OLB	6-3	238	1/15/1989	2	Mississippi State	Vancleave, MS	D6-11
23	Williams, Aaron	CB	6-0	199	4/23/1990	2	Texas	Round Rock, TX	D2-11
95 94	Williams, Kyle Williams, Mario	DT DE	6-1 6-6	303 292	6/10/1983 1/31/1985	7 7	LSU North Carolina State	Ruston, LA Richlands, NC	D5a-06 FA-12
94 37	Willson, George	SS	6-0	292	3/14/1985	7	Arkansas	Paducah, KY	FA-12 FA-04
70	Wood, Eric	C	6-4	310	3/18/1986	4	Louisville	Cincinnati, OH	D1b-09
71	Young, Sam	RT	6-8	316	6/24/1987	3	Notre Dame	Coral Springs, FL	FA-11
	PRACTICE SQUAD								
81	Easley, Marcus	WR	6-2	217	11/2/1987	1	Connecticut	Stratford, CT	D4-10
73	Gilbert, Jarron	DT	6-5	289	9/30/1986	2	San Jose State	Chino, CA	FA-11
44 63	Heath, T.J.	CB G/T	6-1 6-6	179 299	9/11/1987 10/18/1988	2 1	Jacksonville State Fresno State	Alexandria, AL Grass Valley, CA	FA-12
63 69	Jackson, Andrew Ross, Jay	DT	6-6	299 319	10/18/1988	1	East Carolina	Wilmington, NC	FA-12 FA-12
30	Silva, Mana	DB	6-0	206	8/17/1988	1	Hawaii	Hilo, HI	FA-12 FA-12
62	Stephens, Reggie	G/T	6-3	325	8/28/1987	2	Iowa State	Rowlett, TX	UFA-12
68	Williams, Keith	G	6-5	330	4/8/1988	1	Nebraska	Florissant, MO	FA-12
	RESERVE/UNABLE TO P	1							
80	Caussin, Mike	TE	6-5	243	2/26/1987	2	James Madison	Springfield, VA	FA-10
		-	0.5	<u> </u>	0/00///				
74	Brown, Colin	C	6-7	326	8/29/1985	2	Missouri	Braymer, MO	FA-10
86 76	Nelson, David Rinehart, Chad	WR G	6-5 6-5	214 321	11/7/1986 5/4/1985	3 5	Florida Northern Iowa	Wichita Falls, TX Boone, IA	UFA-10 FA-10
70	Sanders, Zebrie	T	6-6	321	12/4/1989	R	Florida State	Dayton, OH	D5a-12
98	Troup, Torell	DT	6-3	327	6/23/1988	3	Central Florida	Conyers, GA	D3a-12 D2-10
<u> </u>						-		, <u> </u>	

	BUFFALO BILLS 2012 NUMERICAL ROSTER								
NO	NAME	POS	HT	WT	AGE	EXP	COLLEGE	HOMETOWN	HOW ACQ.
3	John Potter	K	6-1	219	22	R	Western Michigan	Grand Haven, MI	D7-12
4	Tyler Thigpen	QB	6-1	218	28	6	Coastal Carolina	Winnsboro, SC	FA-11
6 7	Shawn Powell Tarvaris Jackson	P QB	6-4 6-2	243 225	23 29	R 7	Florida State Alabama State	Rome, GA Montgomery, AL	FA-12 TR-12
9	Rian Lindell	K	6-3	225	34	13	Washington St.	Vancouver, WA	FA-03
11	T.J. Graham	WR	5-11	188	23	R	North Carolina State	Raleigh, NC	D3-12
	Stevie Johnson	WR	6-2	207	26	5	Kentucky	San Francisco, CA	D7b-08
	Ryan Fitzpatrick	QB	6-2	225	29	8	Harvard	Gilbert, AZ	FA-09
	Brad Smith	WR	6-2	213	28	7	Missouri	Youngstown, OH	FA-11
19	Donald Jones Tashard Choice	WR	6-0	208	24 27	3	Youngstown State	Plainfield, NJ	UFA-10
20 21	Leodis McKelvin	RB CB	5-10 5-10	210 185	27	5 5	Georgia Tech Troy	Hampton, GA Waycross, GA	FA-11 D1-08
	Fred Jackson	RB	6-1	216	30	6	Coe College	Fort Worth, TX	FA-06
23	Aaron Williams	CB	6-0	199	22	2	Texas	Round Rock, TX	D2-11
24	Terrence McGee	CB	5-9	205	32	10	Northwestern State	Athens, TX	D4a-03
	Da'Norris Searcy	SS	5-11	216	23	2	North Carolina	Decatur, GA	D4a-11
26	Justin Rogers	CB	5-11	181	23	2	Richmond	Baton Rouge, LA	D7a-11
	Stephon Gilmore	CB	6-1	190	22	R	South Carolina	Rock Hill, SC	D1-12
28 31	C.J. Spiller Jairus Byrd	RB FS	5-11 5-10	200 203	25 26	3	Clemson	Lake Butler, FL Clayton, MO	D1-10 D2a-09
33	Ron Brooks	DB	5-10	190	26	4 R	Oregon LSU	Irving, TX	D2a-09 D4b-12
	Delano Howell	SS	5-11	201	24	R	Stanford	Newhall, CA	UFA-12
	George Wilson	SS	6-0	214	30	7	Arkansas	Paducah, KY	FA-04
38	Corey McIntyre	FB	6-0	245	32	8	West Virginia	Indiantown, FL	FA-08
	Dorin Dickerson	FB	6-1	226	24	1	Pittsburgh	Imperial, PA	FA-12
	Bryan Scott	OLB	6-1	220	31	10	Penn State	Doylestown, PA	FA-07
	Nick Barnett	OLB	6-2	228	31	10	Oregon State	Barstow, CA	FA-11
51 52	Chris White Arthur Moats	OLB OLB	6-3 6-2	238 250	23 23	2	Mississippi State James Madison	Vancleave, MS Portsmouth, VA	D6-11 D6a-10
	Nigel Bradham	OLB	6-2	230	23	R	Florida State	Crawfordville, FL	D0a-10 D4a-12
	Kyle Moore	DE	6-6	263	26	4	USC	Kathleen, GA	FA-11
	Kelvin Sheppard	ILB	6-2	244	23	2	LSU	Stone Mountain, GA	D3-11
56	Shawne Merriman	DE	6-4	261	28	8	Maryland	Washington, D.C.	FA-12
	Kirk Morrison	OLB	6-2	245	29	8	San Diego State	Oakland, CA	FA-11
	Kraig Urbik	RG	6-5	324	27	4	Wisconsin	Hudson, WI	FA-10
61 65	David Snow Garrison Sanborn	C LS	6-4 6-1	303 240	23 26	R 4	Texas Florida State	Gilmer, TX Tampa, FL	UFA-12 FA-09
	Andy Levitre	LG	6-2	305	20	4	Oregon State	Santa Cruz, CA	D2b-09
	Eric Wood	C	6-4		25	4	Louisville	Cincinnati, OH	D1b-09
	Sam Young	RT	6-8	316	25	3	Notre Dame	Coral Springs, FL	FA-11
-	Chris Hairston	LT	6-6	330	23	2	Clemson	Winston-Salem, NC	D4b-11
	Cordy Glenn	LT	6-6	345	23	R	Georgia	Riverdale, GA	D2-12
	Erik Pears	RT	6-8	316	30	7	Colorado State	Price, UT	FA-10
	Ruvell Martin Scott Chandler	WR TE	6-4 6-7	214 263	30 27	7 6	Saginaw Valley State Iowa	Muskegon, MI Bedford, TX	FA-12 FA-10
	Lee Smith	TE	6-6	265	24	2	Marshall	Powell, TN	FA-10
	Chris Kelsay	DE	6-4	263	33	10	Nebraska	Auburn, NE	D2-03
	Spencer Johnson	DT	6-3	304	30	9	Auburn	Silas, AL	FA-08
92	Alex Carrington	DT	6-5	301	25	3	Arkansas State	Tupelo, MS	D3-10
	Mark Anderson	DE	6-4	255	29	7	Alabama	Tulsa, OK	FA-12
	Mario Williams	DE	6-6	292	27	7	North Carolina State	Richlands, NC	FA-12
	Kyle Williams Marcell Dareus	DT DT	6-1 6-3	303 331	29 22	7	LSU Alabama	Ruston, LA Huffman, AL	D5a-06 D1-11
99	PRACTICE SQUAD	וט	0-3	551	22	2	Alavallia	nunnan, AL	וו-וט
30	Mana Silva	DB	6-0	206	24	1	Hawaii	Hilo, HI	FA-12
	T.J. Heath	CB	6-1	179	24	2	Jacksonville State	Alexandria, AL	FA-12
	Reggie Stephens	G/T	6-3	325	25	2	Iowa State	Rowlett, TX	UFA-12
	Andrew Jackson	G/T	6-6	299	24	1	Fresno State	Green Valley, CA	FA-12
	Jay Ross	DT	6-3	319	24	1	East Carolina	Wilmington, NC	FA-11
	Jarron Gilbert	DT	6-5	289	26	2	San Jose State	Chino, CA	FA-11
	Marcus Easley Keith Williams	WR G	6-2 6-5	217 330	24 24	1	Connecticut Nebraska	Stratford, CT Florissant, MO	D4-10 FA-12
68 Keith Williams G 6-5 330 24 1 Nebraska Florissant, MO FA-12 RESERVE/UNABLE TO PERFORM									
80	Mike Caussin	TE	6-5	243	24	2	James Madison	Springfield, VA	FA-10
	INJURED RESERVE								·
	Zebrie Sanders	Т	6-6	320	22	R	Florida State	Dayton, OH	D5a-12
	Colin Brown	C G	6-7	326	27	2	Missouri	Braymer, MO	FA-10
	Chad Rinehart David Nelson	WR	6-5 6-5	321 214	27 26	5 3	Northern Iowa Florida	Boone, IA Wichita Falls, TX	FA-10 UFA-10
	Torell Troup	DT	6-3	327	20	3	Central Florida	Conyers, GA	D2-10
_ 00		יט	00	521	<u></u>	0			52 10

BUFFALO BILLS UNOFFICIAL 2012 DEPTH CHART

	OFFE	NSE
13 Stevie Johnson 77 Cordy Glenn 67 Andy Levitre 70 Eric Wood	82 Ruvell Martin 75 Chris Hairston	16 Brad Smith
60 Kraig Urbik 79 Erik Pears 84 Scott Chandler	<u>61 David Snow</u> 75 Chris Hairston 85 Lee Smith	71 Sam Young
14 Ryan Fitzpatrick 22 Fred Jackson 38 Corey McIntyre 19 Donald Jones	4 Tyler Thigpen 28 C.J. Spiller 42 Dorin Dickerson	7 Tarvaris Jackson 20 Tashard Choice
	<u>11 T.J. Graham</u>	
	DEFE	NSE
94 Mario Williams 99 Marcell Dareus 95 Kyle Williams 93 Mark Anderson 53 Nigel Bradham 55 Kelvin Sheppard 50 Nick Barnett	54 Kyle Moore 91 Spencer Johnson 92 Alex Carrington 90 Chris Kelsay 52 Arthur Moats 58 Kirk Morrison 43 Bryan Scott	56 Shawne Merriman 51 Chris White

LCB (23 Aaron Williams) SS 37 George Wilson FS 31 Jairus Byrd RCB 27 Stephon Gilmore

WR

LT LG

С RG

RT

TE

QB

RB

FB

WR

LDE

DT

DT RDE

SLB

MLB WLB 24 Terrence McGee 25 Da'Norris Searcy 36 Delano Howell 21 Leodis McKelvin

33 Ron Brooks

26 Justin Rogers

SPECIALISTS

9 Rian Lindell Κ Ρ 6 Shawn Powell ко 9 Rian Lindell KOR 21 Leodis McKelvin PR 21 Leodis McKelvin LS 65 Garrison Sanborn н 6 Shawn Powell

3 John Potter 16 Brad Smith

28 C.J. Spiller

4 Tyler Thigpen

3 John Potter

26 Justin Rogers

COACHING STAFF

Head Coach: Chan Gailey

Assistants: Bob Bicknell (Wide Receivers); George Catavolos (Defensive Backs); Eric Ciano (Head Strength and Conditioning); Joe D'Alessandris (Offensive Line); Andrew Dees (Assistant Offensive Line); Bruce DeHaven (Special Teams Coordinator); John Gamble (Head Strength and Conditioning); William Inge (Assistant Defensive Line); Stan Kwan (Assistant Special Teams); David Lee (Quarterbacks); Pete Metzelaars (Tight Ends); Curtis Modkins (Offensive Coordinator/Running Backs); Kevin Patullo (Assistant Wide Receiver/Offensive Quality Control); Bob Sanders (Linebackers); Giff Smith (Defensive Line); Eric Thatcher (Defensive Quality Control); Dave Wannstedt (Assistant Head Coach/Defensive Coordinator; Adrian White (Assistant Defensive Backs)

COACHES

Catavolos, George D'Alessandris, Joe **PLAYERS** Byrd, Jairus Dareus, Marcell Gilmore, Stephon Howell, Delano

PRONUNCIATION GUIDE

KA-tahv-o-lus dal-uh-SAN-dris

Jair-iss DAR-e-us (like 'jar') steph-AHN Da-lah-no

PLAYERS CONT'D Kelsay, Chris

Levitre, Andy Martin, Ruvell Pears, Erik Searcy, Da'Norris Urbik, Kraig

KELL-see Luh-vee-tree **RUE-vell** PEERS SIR-cee ER-bick

2012 TRANSACTIONS

Jan. 1	Relieved George Edwards of his dutues as Defensive Coordinator; Dave Wannstedt added Defensive Coordinator to his title
Jan. 6	Signed WR David Clowney, DE Robert Eddins, LB Scott McKillop, DB Prince Miller, DE Jay Ross, G Jake Vermiglio and G Keith Williams to reserve future contracts
Jan. 11	William Inge named Assistant Defensive Line coach
Jan. 13	David Lee agrees to become Quarterbacks coach
Jan. 30	LS Garrison Sanborn signed to a contract extension
Jan. 30	Andrew Dees (Assistant Offensive Line) and Eric Thatcher (Defensive Quality Control) join coaching
	staff.
	Bob Bicknell moves to Wide Receiver coach
Feb. 7	Pete Metzelaars hired as Tight Ends coach
Feb. 7	K Rian Lindell signed to a contract extension
Feb. 9	Released S/LB Jon Corto
March 5	Re-signed WR Stevie Johnson
March 7	Signed WR Ruvell Martin to a contract extension
March 8	Agreed to terms on a contract extension with TE Scott Chandler
March 9	Agreed to terms on a contract extension with LB Kirk Morrison
March 15	Signed free agent DE Mario Williams
March 19	Re-signed WR Derek Hagan
March 21	
	Agreed to terms to re-sign DB Bryan Scott
March 21	Signed free agent DE Mark Anderson
March 24	RB Tashard Choice agreed to re-sign with the team
April 23	G Kraig Urbik and G Chad Rinehart accepted their tenders and signed their contracts
May 4	Released CB Drayton Florence
May 7	Signed RB Fred Jackson to a contract extension
May 10	Agreed to terms with the following draft picks: fourth-round selections (105th overall), LB Nigel Bradham
	and (124th overall) CB Ron Brooks, fifth-round selections (144th overall) T Zebrie Sanders and (147th
	overall) LB Tank Carder, sixth-round selection (178th overall) OL Mark Asper and seventh-round (251st
	overall) K John Potter
May 11	Agreed to terms with free agent QB Vince Young
May 14	Signed free agents FB Dorin Dickerson, T James Carmon and S Nick Saenz. Released QB Aaron
	Corp and S lan Wild
May 17	Signed first-round draft selection (10 th overall) CB Stephon Gilmore
May 18	Signed second-round draft selection (41 st overall) T Cordy Glenn
May 30	Signed free agent WR Derek Session and released OL Paul Madsen
May 31	Signed free agent DB Isaiah Green and released LB Garrick Williams
July 9	Signed third-round draft selection (69 th overall) WR T.J. Graham
July 25	Signed free agent DE Sean Ferguson, placed TE Mike Caussin on Active/Physically Unable to Perform
	List and released DE Lionel Dotson
August 2	Signed free agent RB Zach Brown and Waived/Injured RB Chris Douglas
August 10	Reached an injury settlement with RB Chris Douglas and released him from Injured Reserve
August 13	Released OG Michael Jasper
August 20	Released DE Shawne Merriman
August 22	Waived/injured CB Chris Hill and FS Josh Nesbitt
August 23	Placed DT Torell Troup on injured reserve
August 26	Released LB Danny Batten, WR David Clowney, DE Sean Ferguson, CB Prince Miller, TE Fendi
/	Onobun, DT Jay Ross, WR Derek Session, DB Nick Sukay and OG Jake Vermiglio. Placed TE Mike
	Caussin on Reserve/Physically Unable to Perform and reached an injury settlement with DB Josh
	Nesbitt , releasing him from Injured Reserve.
August 27	Acquired QB Tarvaris Jackson in exchange for an undisclosed draft choice from Seattle and released
August 27	QB Vince Young
August 31	Released WR Kamar Aiken, OL Mark Asper, TE Kevin Brock, RB Zach Brown, LB Tank Carder, OL
August 51	James Carmon, WR Marcus Easley, DE Robert Eddins, DT Dwan Edwards, DT Jarron Gilbert, DB
	Isaiah Green, WR Derek Hagan, DT Kellen Heard, WR Ruvell Martin, LB Scott McKillop, P Shawn
	Powell, WR Naaman Roosevelt, DB Nick Saenz, OL David Snow, RB Johnny White and OL Keith Williams, Blaced OL Zehrie Senders on Injured Reserve
Contemp - 0	Williams. Placed OL Zebrie Sanders on Injured Reserve.
September 2	Signed WR Kamar Aiken, WR Marcus Easley, DT Jarron Gilbert, DB Isaiah Green and C David Snow
0	to the Practice Squad
September 3	Signed TE LaMark Brown and CB T.J. Heath to the Practice Squad
September 4	Signed WR Ruvell Martin to the 53-man roster and placed CB Ron Brooks on Injured
	Reserve/Designated for Return. Signed DT Jay Ross to the Practice Squad.

2012 TRANSACTIONS (Cont'd)

September 7 September 11 September 25	Reached an injury settlement with CB Cris Hill and released him from Injured Reserve Signed RB Johnny White to the 53-man roster and placed WR David Nelson on Injured Reserve Released P Brian Moorman and signed free agent P Shawn Powell
October 2	Released TE LaMark Brown and DB Isaiah Green from the Practice squad and signed DB Mana Silva and G/T Andrew Jackson to the Practice Squad
October 3	Released WR Kamar Aiken from the Practice Squad and signed G/T Reggie Stephens to the Practice Squad
October 9	Signed FA OL Reggie Wells to the 53-man roster and placed OL Colin Brown on Injured Reserve
October 13	Promoted OL David Snow and DL Jay Ross from Practice Squad and released S Delano Howell and RB Johnny White
October 15	Signed DE Shawne Merriman and S Delano Howell and released DT Jay Ross and C David Snow
October 16	Re-signed DT Jay Ross and OL David Snow to the Practice Squad
October 19	Promoted OL David Snow from the Practice Squad and released OL Reggie Wells
October 23	Signed OL Keith Williams to the Practice Squad
November 2	Activated DB Ron Brooks from Injured Reserve/Designated for Return and placed OG Chad Rinehart on Injured Reserve

HOW THE BILLS WERE BUILT

YEAR	DRAFTEES	VETERAN FREE AGENTS	TRADES	FREE AGENTS
2003	Chris Kelsay (2) Terrence McGee (4a)	Rian Lindell (FA) 2000 (DAL)		
2004		George Wilson (FA) 2004 (DET)		
2005				
2006	Kyle Williams (5a)			Fred Jackson (UFA)
2007		Bryan Scott (2) 2003 (ATL)		
2008	Leodis McKelvin (1) Stevie Johnson (7b)	Spencer Johnson (FA) 2004 (MIN) Corey McIntyre (FA) 2002 (PHI)		
2009	Eric Wood (1b) Jairus Byrd (2a) Andy Levitre (2b)	Ryan Fitzpatrick (7) 2005 (STL)		Garrison Sanborn (FA)
2010	C.J. Spiller (1) Alex Carrington (3) Arthur Moats (6a)	Scott Chandler (4) SD (2007) Erik Pears (FA) DEN (2005)		Donald Jones (UFA)
2011	Marcell Dareus (1) Aaron Williams (2) Kelvin Sheppard (3) Da'Norris Searcy (4a) Chris Hairston (4b) Chris White (6) Justin Rogers (7a)	Nick Barnett (1) GB (2003) Tashard Choice (4) DAL (2008) Kyle Moore (4) TB (2009) Kirk Morrison (3) OAK (2005) Brad Smith (4) NYJ (2006) Lee Smith (5) NE (2011) Tyler Thigpen (7) MIN (2007) Sam Young (6) DAL (2010)		
2012	Stephon Gilmore (1) Cordy Glenn (2) T.J. Graham (3) Nigel Bradham (4a) Ron Brooks (4b) John Potter (7)	Mark Anderson (5) CHI (2006) Dorin Dickerson (7) HOU (2010) Delano Howell (UFA) BUF (2012) Ruvell Martin (UFA) SD (2004) Shawne Merriman (1) SD (2005) Mario Williams (1) HOU (2006)	Tarvaris Jackson from SEA (2) MIN (2006)	Shawn Powell (UFA) BUF (2012) David Snow (UFA) BUF (2012)

(fa) indicates undrafted rookie free agent

(team) denotes team originally entered the NFL with

BY EXPERIENCE

ROSTER SIZE: 53 as of 11/2/12

9 YEARS (1) Spencer Johnson

8 YEARS (4)

Ryan Fitzpatrick Corey McIntyre Shawne Merriman Kirk Morrison

7 YEARS (8)

13 YEARS (1)

Rian Lindell

Mark Anderson Tarvaris Jackson Ruvell Martin Erik Pears Brad Smith Kyle Williams Mario Williams George Wilson <u>6 YEARS (3)</u> Scott Chandler Fred Jackson

Tyler Thigpen

10 YEARS (4)

Terrence McGee Bryan Scott

Nick Barnett

Chris Kelsay

<u>5 YEARS (3)</u>

Tashard Choice Stevie Johnson Leodis McKelvin

4 YEARS (6)

Jairus Byrd Andy Levitre Kyle Moore Garrison Sanborn Kraig Urbik Eric Wood

3 YEARS (5)

Alex Carrington Stevie Johnson Donald Jones Arthur Moats C.J. Spiller Sam Young

2 YEARS (7)

Marcell Dareus Chris Hairston Justin Rogers Kelvin Sheppard Lee Smith Chris White Aaron Williams <u>1 YEAR (1)</u>

Dorin Dickerson

<u>ROOKIE (9)</u>

Nigel Bradham Ron Brooks Stephon Gilmore Cordy Glenn T.J. Graham Delano Howell John Potter Shawn Powell David Snow



2012 BUFFALO BILLS ROSTER BY POSITION HEAD COACH CHAN GAILEY



Offense: 23 Coordinator: Curtis Modkins Quality Control Coach: Kevin Patullo QUARTERBACKS (3)

Coach: David Lee

Coacii. Daviu Lee	
No Name	Pos HT WT Exp College
4 Thigpen, Tyler	QB 6'1 218 6 Coastal Carolina
7 Jackson, Tarvaris	QB 6'2 225 7 Alabama State
14 Fitzpatrick, Ryan	QB 6'2 225 8 Harvard

RUNNING BACKS (5)

Coach: Curtis Modkins								
No Name	Pos HT WT I	Exp	College					
20 Choice, Tashard	RB5'10210	5	Georgia Tech					
22 Jackson, Fred	RB 6'1 216	6	Coe College					
28 Spiller, C.J.	RB5'11200	3	Clemson					
38 McIntyre, Corey	FB 6'0 245	8	West Virginia					
42 Dickerson, Dorin	FB 6'1 226	1	Pittsburgh					

WIDE RECEIVERS (5)

Coach: Bob Bicknell Assistant: Kevin Patullo

Assistant: Revin Patulio								
Pos HT WT E	Exp	College						
WR5'11188	R	North Carolina State						
WR 6'2 207	5	Kentucky						
QB 6'2 213	7	Missouri						
WR 6'0 208	3	Youngstown State						
WR 6'4 214	7	Saginaw Valley State						
	Pos HT WT E WR5'11188 WR 6'2 207 QB 6'2 213 WR 6'0 208	Pos HT WT Exp WR5'11188 R WR 6'2 207 5 QB 6'2 213 7 WR 6'0 208 3						

TIGHT ENDS (2)

Coach: Pete Metzelaars							
No Name	Pos HT WT Exp College						
84 Chandler, Scott	TE 6'7 263 6 Iowa						
85 Smith, Lee	TE 6'6 265 2 Marshall						

OFFENSIVE LINE (8)

Coach: Joe D'Alessandris Assistant: Andrew Dees

No Name	Pos	ΗT	WT	Exp	College
61 Snow, David	С	6'4	303	R	Texas
60 Urbik, Kraig	RG	6'5	324	4	Wisconsin
67 Levitre, Andy	LG	6'2	305	4	Oregon State
70 Wood, Eric	С	6'4	310	4	Louisville
71 Young, Sam	RT	6'8	316	3	Notre Dame
75 Hairston, Chris	LT	6'6	330	2	Clemson
77 Glenn, Cordy	LT	6'6	345	R	Georgia Tech
79 Pears, Erik	RT	6'8	316	7	Colorado State

Defense: 26 Coordinator: Dave Wannstedt Quality Control Coach: Eric Thatcher

DEFENSIVE LINE (9) Coach: Giff Smith

Assistant: William Inge

-		-				
	No Name	Pos	ΗT	WT	Exp	College
	54 Moore, Kyle	DE	6'6	263	4	USC
	56 Merriman, Shawne	DE	6'4	261	8	Maryland
	90 Kelsay, Chris	DE	6'4	263	10	Nebraska
	91 Johnson, Spencer	DT	6'3	304	9	Auburn
	92 Carrington, Alex	DT	6'5	301	3	Arkansas State
	93 Anderson, Mark	DE	6'4	255	7	Alabama
	94 Williams, Mario	DE	6'6	292	7	North Carolina State
	95 Williams, Kyle	DT	6'1	303	7	LSU
	99 Dareus, Marcell	DT	6'3	331	2	Alabama

LINEBACKERS (7)

Coach: Bob Sanders					
No Name	Pos	ΗT	WT	Exp	College
43 Scott, Bryan	OLB	6'1	220	10	Penn State
50 Barnett, Nick	OLB	6'2	228	10	Oregon State
51 White, Chris	OLB	6'3	238	2	Mississippi State
52 Moats, Arthur	OLB	6'2	250	3	James Madison
53 Bradham, Nigel	OLB	6'2	241	R	Florida State
55 Sheppard, Kelvin	ILB	6'2	244	2	LSU
58 Morrison, Kirk	OLB	6'2	245	8	San Diego State

DEFENSIVE BACKS (10)

Coach: George Catavolos

Assistant: Adrian White							
No Name	Pos HT WT Exp College						
21 McKelvin, Leodis	CB 5'10 185 5 Troy						
23 Williams, Aaron	CB 6'0 199 2 Texas						
24 McGee, Terrence	CB 5'9 205 10 Northwestern State						
25 Searcy, Da'Norris	SS 5'11 216 2 North Carolina						
26 Rogers, Justin	CB 5'11 181 2 Richmond						
27 Gilmore, Stephon	CB 6'1 190 R South Carolina						
31 Byrd, Jairus	FS 5'10 203 4 Oregon						
33 Brooks, Ron	DB 5'10 190 R LSU						
36 Howell, Delano	SS 5'11 201 R Stanford						
37 Wilson, George	SS 6'0 214 7 Arkansas						

SPECIAL TEAMS (4)

Coach: Bruce DeHave Assistant: Stan Kwan	n				
No Name	Pos	ΗT	WT	Exp	College
3 Potter, John	Κ	6'1	219	R	Western Michigan
6 Powell, Shawn	Ρ	6'4	243	R	Florida State

6 Powell, Shawn	Р	6'4 243	R	Florida State
9 Lindell, Rian	Κ	6'3 227	13	Washington State
65 Sanborn, Garrison	LS	6'1 240	4	Florida State



HERD OF STATS

REGULAR SEASON GAME #9 Buffalo Bills at New England Patriots Sunday, November 11, 2012

2012 HERD OF STATS

Game-By-Game Starters Offensive Highs & Lows Defensive Highs & Lows Bills Superlatives Opponent Superlatives Defensive Summaries Defensive Statistics Scoring Drives Game-by-Game Team Game-by-Game Rushing Game-by-Game Passing **Game-by-Game Receiving** Game-by-Game Punting/Kicking **Game-by-Game Punt Returns** Game-by-Game Kickoff Returns **Game-by-Game Defensive Stats Big Plays** Goal-to-Go Inside the 20 The Last Time **Turnover Analysis ETCs** Game Summaries **Player Participation** NFL Stats

2012 BUFFALO BILLS GAME-BY-GAME STARTERS

						OFFENSE					
OPP	WR	LT	LG	С	RG	RT	TE-WR	WR	QB	RB	TE-FB-WR
at NYJ	Johnson	Glenn	Levitre	Wood	Urbik	Pears	Chandler	Jones	Fitzpatrick	Jackson	Nelson
KC	Johnson	Glenn	Levitre	Wood	Urbik	Pears	Chandler	Jones	Fitzpatrick	Spiller	L. Smith
at CLE	Johnson	Glenn	Levitre	Wood	Urbik	Pears	Chandler	Jones	Fitzpatrick	Spiller	B. Smith
NE	Johnson	Glenn	Levitre	Wood	Urbik	Pears	Chandler	Jones	Fitzpatrick	Jackson	Graham
at SF	Johnson	Hairston	Levitre	Wood	Brown	Pears	Chandler	Jones	Fitzpatrick	Jackson	Graham
at ARI	Johnson	Hairston	Levitre	Wood	Rinehart	Pears	Graham	Jones	Fitzpatrick	Jackson	McIntyre
TEN	Johnson	Hairston	Levitre	Wood	Rinehart	Pears	Chandler	Jones	Fitzpatrick	Jackson	Graham
at HOU	Johnson	Glenn	Levitre	Wood	Urbik	Hairston	Chandler	Jones	Fitzpatrick	Jackson	Graham
at NE											
MIA											
at IND											
JAC											
STL											
SEA											
at MIA											
NYJ											
						DEFENSE					
OPP	LDE	LDT	RDT	RDE	SLB	MLB	WLB	LCB	RCB	SS	FS
at NYJ	M. Williams	Dareus	K. Williams	Kelsay	Moats	Sheppard	Barnett	A. Williams	Gilmore	Wilson	Byrd
<c< td=""><td>M. Williams</td><td>Dareus</td><td>K. Williams</td><td>Anderson</td><td>Moats</td><td>Sheppard</td><td>Barnett</td><td>A. Williams</td><td>Gilmore</td><td>Wilson</td><td>Byrd</td></c<>	M. Williams	Dareus	K. Williams	Anderson	Moats	Sheppard	Barnett	A. Williams	Gilmore	Wilson	Byrd
at CLE	M. Williams	Dareus	K. Williams	Anderson	Rogers (CB)	Scott	Barnett	A. Williams	Gilmore	Wilson	Byrd
NE	M. Williams	Dareus	K. Williams	Anderson	Moats	Sheppard	Barnett	A. Williams	Gilmore	Wilson	Byrd
at SF	M. Williams	Dareus	K. Williams	Anderson	Moats	Sheppard	Barnett	A. Williams	Gilmore	Wilson	Byrd
at ARI	M. Williams	Dareus	K. Williams	Kelsay	Bradham	Sheppard	Barnett	A. Williams	Gilmore	Wilson	Byrd
TEN	M. Williams	Dareus	K. Williams	Kelsay	Bradham	Sheppard	Barnett	A. Williams	Gilmore	Wilson	Byrd
at HOU	M. Williams	Dareus	K. Williams	Kelsay	Bradham	Sheppard	Barnett	A. Williams	Gilmore	Wilson	Byrd

at HOU at NE

MIA at IND

JAC

STL

SEA at MIA

NYJ

2012 OFFENSIVE HIGHS & LOWS

BEST

WORST

35 vs. KC 9/16	POINTS	3 at SF 10/7	
22 vs. TEN 10/21	FIRST DOWNS	10 at SF 10/7	
9 at ARI 10/14, vs. KC 9/16	RUSHING FIRST DOWNS	4 Three times (most recent at HOU 11/4)	
15 vs. NE 9/30	PASSING FIRST DOWNS	4 vs. NE 9/30	
67% at NYJ 9/9	THIRD DOWN EFFICIENCY	18% at HOU 11/4	
438 vs. NE 9/30	TOTAL NET YARDS	204 at SF 10/7	
6.9 vs. KC 9/16	AVERAGE PER PLAY	3.9 at CLE 9/23	
201 vs. KC 9/16	NET YARDS RUSHING	78 at HOU 11/4	
340 vs. NE 9/30	NET YARDS PASSING	115 at SF 10/7	
0 vs. KC 9/16, at NYJ 9/9	QB SACKS	3 at HOU 11/4, vs. NE 9/30	
350 vs. NE 9/30	GROSS YARDS PASSING	126 at SF 10/7	
39 vs. NE 9/30	PASS ATTEMPTS	19 vs. KC 9/16	
27 vs. TEN 10/21	PASS COMPLETIONS	10 vs. KC 9/16	
0 Three times (most recent at HOU 11/4)	INTERCEPTED	4 vs. NE 9/30	
9.4 vs. KC 9/16	YARDS PER PASS	4.0 at ARI 10/14	
49.4 at HOU 11/4	PUNTING AVERAGE	22.0 vs. TEN 10/21	
4 at HOU 11/4	PUNT RETURNS	0 vs. TEN 10/21, vs. NE 9/30	
98 vs. KC 9/16	PUNT RETURN YARDS	0 vs. TEN 10/21, vs. NE 9/30	
4 Three times (most recent at HOU 11/4)	KICKOFF RETURNS	1 Three times (most recent vs. NE 9/30)	
184 vs. TEN 10/21	KICKOFF RETURN YARDS	5 vs. KC 9/16	
5 vs. KC 9/16	TOUCHDOWNS	0 at HOU 11/4, at SF 10/7	
2 at ARI 10/14, vs. KC 9/16	RUSHING TOUCHDOWNS	0 Five times (most recent at HOU 11/4)	
4 vs. NE 9/30	PASSING TOUCHDOWNS	0 Three Times (most recent at HOU 11/4)	
32:56 at CLE 9/23	TIME OF POSSESSION	23:43 at SF 10/7	

2012 DEFENSIVE HIGHS & LOWS

BEST		WORST
14 at CLE 9/23	POINTS	52 vs. NE 9/30
17 at CLE 9/23	FIRST DOWNS	33 vs. NE 9/30
4 at CLE 9/23	RUSHING FIRST DOWNS	19 vs. NE 9/30
9 at ARI 10/14	PASSING FIRST DOWNS	15 vs. KC 9/16, at NYJ 9/9
27% at CLE 9/23	THIRD DOWN EFFICIENCY	71% at NYJ 9/9
240 at CLE 9/23	TOTAL NET YARDS	621 at SF 10/7
4.0 at CLE 9/23	AVERAGE PER PLAY	9.9 at SF 10/7
33 at CLE 9/23	NET YARDS RUSHING	311 at SF 10/7
150 at ARI 10/14	NET YARDS PASSING	333 vs. NE 9/30
5 at ARI 10/14, vs. KC 9/16	QB SACKS	0 at SF 10/7, at NYJ 9/9
173 at ARI 10/14	GROSS YARDS PASSING	340 vs. NE 9/30
25 at SF 10/7	PASS ATTEMPTS	43 at CLE 9/23
16 at ARI 10/14	PASS COMPLETIONS	27 at CLE 9/23
2 at ARI 10/14, at CLE 9/23	INTERCEPTED	0 Four times (most recent at HOU 11/4)
3.7 at ARI 10/14	YARDS PER PASS	12.4 at SF 10/7
27.9 vs. KC 9/16	PUNTING AVERAGE	56.0 at SF 10/7
0 vs. TEN 10/21	PUNT RETURNS	4 vs. KC 9/16
0 vs. TEN 10/21	PUNT RETURN YARDS	68 at NYJ 9/9
1 Three times (most recent at ARI 10/14)	KICKOFF RETURNS	5 vs. TEN 10/21
15 at ARI 10/14	KICKOFF RETURN YARDS	116 vs. TEN 10/21
2 Three times (most recent at ARI 10/14)	TOUCHDOWNS	7 vs. NE 9/30
0 at ARI 10/14, vs. KC 9/16	RUSHING TOUCHDOWNS	4 vs. TEN 10/21, vs. NE 9/30
1 Three times (most recent vs. TEN 10/21) PASSING TOUCHDOWNS	3 Three times (most recent at SF 10/7)
27:04 at CLE 9/23	TIME OF POSSESSION	36:17 at SF 10/7

2012 BILLS SUPERLATIVES

		RUSHING
Yards	169	C. Spiller at NYJ 9/9
Average (min. 10 carries)		C. Spiller at NYJ 9/9
Long		C. Spiller at NYJ 9/9
Touchdowns	2	C. Spiller vs. KC 9/16
		•
		PASSING
Attempts		R. Fitzpatrick vs. NE 9/30
Completions	27	R. Fitzpatrick vs. TEN 10/21
Percentage (min. 20 attempts)	77.1%	R. Fitzpatrick vs. TEN 10/21
Yards	350	R. Fitzpatrick vs. NE 9/30
Long	68T	R. Fitzpatrick vs. NE 9/30
Touchdowns	4	R. Fitzpatrick vs. NE 9/30
		RECEIVING
Receptions		F. Jackson vs. TEN 10/21
Yards	90	D. Jones vs. NE 9/30
Average (min. 3 rec.)	17.0	S. Chandler at HOU 11/4
Long	68T	D. Jones vs. NE 9/30
Touchdowns	2	S. Chandler vs. NE 9/30
		SPECIAL TEAMS
Punts		S. Powell at ARI 10/14
In 20	2	S. Powell at ARI 10/14 Four times (most recent S. Powell at HOU 11/4)
In 20 Longest Punt	2 66	S. Powell at ARI 10/14 Four times (most recent S. Powell at HOU 11/4) B. Moorman at CLE 9/23
In 20 Longest Punt Punt Return Attempts	2 66 4	S. Powell at ARI 10/14 Four times (most recent S. Powell at HOU 11/4) B. Moorman at CLE 9/23 L. McKelvin at HOU 11/4
In 20 Longest Punt Punt Return Attempts Punt Return Yards	2 66 4 98	S. Powell at ARI 10/14 Four times (most recent S. Powell at HOU 11/4) B. Moorman at CLE 9/23 L. McKelvin at HOU 11/4 L. McKelvin vs. KC 9/16
In 20 Longest Punt Punt Return Attempts Punt Return Yards Punt Return Average (min. 3 ret.).	2 66 4 98 32.7	S. Powell at ARI 10/14 Four times (most recent S. Powell at HOU 11/4) B. Moorman at CLE 9/23 L. McKelvin at HOU 11/4 L. McKelvin vs. KC 9/16 L. McKelvin vs. KC 9/16
In 20 Longest Punt Punt Return Attempts Punt Return Yards Punt Return Average (min. 3 ret.). Long Punt Return	2 66 98 32.7 88T	S. Powell at ARI 10/14 Four times (most recent S. Powell at HOU 11/4) B. Moorman at CLE 9/23 L. McKelvin at HOU 11/4 L. McKelvin vs. KC 9/16 L. McKelvin vs. KC 9/16 L. McKelvin vs. KC 9/16
In 20. Longest Punt. Punt Return Attempts Punt Return Yards Punt Return Average (min. 3 ret.). Long Punt Return Kickoff Return Attempts	2 66 98 32.7 88T 3	S. Powell at ARI 10/14 Four times (most recent S. Powell at HOU 11/4) B. Moorman at CLE 9/23 L. McKelvin at HOU 11/4 L. McKelvin vs. KC 9/16 L. McKelvin vs. KC 9/16 L. McKelvin vs. KC 9/16 L. McKelvin at NYJ 9/9
In 20 Longest Punt Punt Return Attempts Punt Return Yards Punt Return Average (min. 3 ret.). Long Punt Return Kickoff Return Attempts Kickoff Return Yards	2 66 98 32.7 88T 3 109	S. Powell at ARI 10/14 Four times (most recent S. Powell at HOU 11/4) B. Moorman at CLE 9/23 L. McKelvin at HOU 11/4 L. McKelvin vs. KC 9/16 L. McKelvin vs. KC 9/16 L. McKelvin at NYJ 9/9 B. Smith vs. TEN 10/21
In 20 Longest Punt Punt Return Attempts Punt Return Yards Punt Return Average (min. 3 ret.). Long Punt Return Kickoff Return Attempts Kickoff Return Yards Kickoff Return Average (min 3. Ret.) .	2 66 98 32.7 88T 3 109 23.7	S. Powell at ARI 10/14 Four times (most recent S. Powell at HOU 11/4) B. Moorman at CLE 9/23 L. McKelvin at HOU 11/4 L. McKelvin vs. KC 9/16 L. McKelvin vs. KC 9/16 L. McKelvin vs. KC 9/16 L. McKelvin at NYJ 9/9 B. Smith vs. TEN 10/21 L. McKelvin at NYJ 9/9
In 20 Longest Punt Punt Return Attempts Punt Return Yards Punt Return Average (min. 3 ret.). Long Punt Return Kickoff Return Attempts Kickoff Return Yards Kickoff Return Average (min 3. Ret.) . Long Kickoff Return	2 66 4 98 32.7 88T 3 109 23.7 89T	S. Powell at ARI 10/14 Four times (most recent S. Powell at HOU 11/4) B. Moorman at CLE 9/23 L. McKelvin at HOU 11/4 L. McKelvin vs. KC 9/16 L. McKelvin vs. KC 9/16 L. McKelvin vs. KC 9/16 L. McKelvin at NYJ 9/9 B. Smith vs. TEN 10/21 L. McKelvin at NYJ 9/9 B. Smith vs. TEN 10/21
In 20 Longest Punt Punt Return Attempts Punt Return Yards Punt Return Average (min. 3 ret.). Long Punt Return Kickoff Return Attempts Kickoff Return Yards Kickoff Return Average (min 3. Ret.) . Long Kickoff Return PATs Made	2 66 4 98 32.7 88T 3 109 23.7 89T 5	S. Powell at ARI 10/14 Four times (most recent S. Powell at HOU 11/4) B. Moorman at CLE 9/23 L. McKelvin at HOU 11/4 L. McKelvin vs. KC 9/16 L. McKelvin vs. KC 9/16 L. McKelvin vs. KC 9/16 L. McKelvin at NYJ 9/9 B. Smith vs. TEN 10/21 L. McKelvin at NYJ 9/9 B. Smith vs. TEN 10/21 R. Lindell vs. KC 9/16
In 20. Longest Punt Punt Return Attempts Punt Return Yards Punt Return Average (min. 3 ret.). Long Punt Return Kickoff Return Attempts Kickoff Return Yards Kickoff Return Average (min 3. Ret.) . Long Kickoff Return PATs Made PATs Attempted	2 66 98 32.7 88T 3 109 23.7 89T 5 5	S. Powell at ARI 10/14 Four times (most recent S. Powell at HOU 11/4) B. Moorman at CLE 9/23 L. McKelvin at HOU 11/4 L. McKelvin vs. KC 9/16 L. McKelvin vs. KC 9/16 L. McKelvin vs. KC 9/16 L. McKelvin at NYJ 9/9 B. Smith vs. TEN 10/21 L. McKelvin at NYJ 9/9 B. Smith vs. TEN 10/21 R. Lindell vs. KC 9/16 R. Lindell vs. KC 9/16
In 20 Longest Punt Punt Return Attempts Punt Return Yards Punt Return Average (min. 3 ret.). Long Punt Return Kickoff Return Attempts Kickoff Return Yards Kickoff Return Average (min 3. Ret.) . Long Kickoff Return PATs Made PATs Attempted Field Goals Made	2 66 98 32.7 88T 3 109 23.7 89T 5 5 5 3	S. Powell at ARI 10/14 Four times (most recent S. Powell at HOU 11/4) B. Moorman at CLE 9/23 L. McKelvin at HOU 11/4 L. McKelvin vs. KC 9/16 L. McKelvin vs. KC 9/16 L. McKelvin vs. KC 9/16 L. McKelvin at NYJ 9/9 B. Smith vs. TEN 10/21 L. McKelvin at NYJ 9/9 B. Smith vs. TEN 10/21 R. Lindell vs. KC 9/16 R. Lindell vs. KC 9/16 R. Lindell at HOU 11/4
In 20. Longest Punt Punt Return Attempts Punt Return Yards Punt Return Average (min. 3 ret.). Long Punt Return Kickoff Return Attempts Kickoff Return Yards Kickoff Return Average (min 3. Ret.) Long Kickoff Return PATs Made PATs Attempted Field Goals Made Field Goals Attempted	2 66 98 32.7 88T 3 109 23.7 89T 5 5 3 4	S. Powell at ARI 10/14 Four times (most recent S. Powell at HOU 11/4) B. Moorman at CLE 9/23 L. McKelvin at HOU 11/4 L. McKelvin vs. KC 9/16 L. McKelvin vs. KC 9/16 L. McKelvin vs. KC 9/16 L. McKelvin at NYJ 9/9 B. Smith vs. TEN 10/21 L. McKelvin at NYJ 9/9 B. Smith vs. TEN 10/21 R. Lindell vs. KC 9/16 R. Lindell vs. KC 9/16 R. Lindell at HOU 11/4 R. Lindell at HOU 11/4
In 20 Longest Punt Punt Return Attempts Punt Return Yards Punt Return Average (min. 3 ret.). Long Punt Return Kickoff Return Attempts Kickoff Return Yards Kickoff Return Average (min 3. Ret.) . Long Kickoff Return PATs Made PATs Attempted Field Goals Made	2 66 98 32.7 88T 3 109 23.7 89T 5 5 3 4	S. Powell at ARI 10/14 Four times (most recent S. Powell at HOU 11/4) B. Moorman at CLE 9/23 L. McKelvin at HOU 11/4 L. McKelvin vs. KC 9/16 L. McKelvin vs. KC 9/16 L. McKelvin vs. KC 9/16 L. McKelvin at NYJ 9/9 B. Smith vs. TEN 10/21 L. McKelvin at NYJ 9/9 B. Smith vs. TEN 10/21 R. Lindell vs. KC 9/16 R. Lindell vs. KC 9/16 R. Lindell at HOU 11/4
In 20. Longest Punt Punt Return Attempts Punt Return Yards Punt Return Average (min. 3 ret.). Long Punt Return Kickoff Return Attempts Kickoff Return Yards Kickoff Return Average (min 3. Ret.) Long Kickoff Return PATs Made PATs Attempted Field Goals Made Field Goals Attempted	2 66 98 32.7 88T 3 109 23.7 89T 5 5 3 4	S. Powell at ARI 10/14 Four times (most recent S. Powell at HOU 11/4) B. Moorman at CLE 9/23 L. McKelvin at HOU 11/4 L. McKelvin vs. KC 9/16 L. McKelvin vs. KC 9/16 L. McKelvin vs. KC 9/16 L. McKelvin at NYJ 9/9 B. Smith vs. TEN 10/21 L. McKelvin at NYJ 9/9 B. Smith vs. TEN 10/21 R. Lindell vs. KC 9/16 R. Lindell vs. KC 9/16 R. Lindell at HOU 11/4 R. Lindell at HOU 11/4 R. Lindell vs. TEN 10/21
In 20 Longest Punt Punt Return Attempts Punt Return Yards Punt Return Average (min. 3 ret.). Long Punt Return Kickoff Return Attempts Kickoff Return Yards Kickoff Return Average (min 3. Ret.) . Long Kickoff Return PATs Made PATs Made PATs Attempted Field Goals Made Field Goals Attempted Longest Field Goal	2 66 98 32.7 88T 3 109 23.7 89T 5 5 5 5 3 4 4	S. Powell at ARI 10/14 Four times (most recent S. Powell at HOU 11/4) B. Moorman at CLE 9/23 L. McKelvin at HOU 11/4 L. McKelvin vs. KC 9/16 L. McKelvin vs. KC 9/16 L. McKelvin vs. KC 9/16 L. McKelvin at NYJ 9/9 B. Smith vs. TEN 10/21 L. McKelvin at NYJ 9/9 B. Smith vs. TEN 10/21 R. Lindell vs. KC 9/16 R. Lindell vs. KC 9/16 R. Lindell at HOU 11/4 R. Lindell at HOU 11/4 R. Lindell vs. TEN 10/21 DEFENSE
In 20 Longest Punt Punt Return Attempts Punt Return Yards Punt Return Average (min. 3 ret.). Long Punt Return Kickoff Return Attempts Kickoff Return Yards Kickoff Return Average (min 3. Ret.) . Long Kickoff Return PATs Made PATs Attempted Field Goals Made Field Goals Attempted Longest Field Goal Most Total Tackles	2 66 	S. Powell at ARI 10/14 Four times (most recent S. Powell at HOU 11/4) B. Moorman at CLE 9/23 L. McKelvin at HOU 11/4 L. McKelvin vs. KC 9/16 L. McKelvin vs. KC 9/16 L. McKelvin vs. KC 9/16 L. McKelvin at NYJ 9/9 B. Smith vs. TEN 10/21 L. McKelvin at NYJ 9/9 B. Smith vs. TEN 10/21 R. Lindell vs. KC 9/16 R. Lindell vs. KC 9/16 R. Lindell at HOU 11/4 R. Lindell at HOU 11/4 R. Lindell vs. TEN 10/21 DEFENSE N. Barnett vs. NE 9/30
In 20. Longest Punt. Punt Return Attempts Punt Return Yards Punt Return Average (min. 3 ret.). Long Punt Return Attempts Kickoff Return Attempts Kickoff Return Yards Kickoff Return Average (min 3. Ret.) . Long Kickoff Return PATs Made PATs Attempted Field Goals Made Field Goals Attempted Longest Field Goal Most Total Tackles Most Solo Tackles	2 66 98 	S. Powell at ARI 10/14 Four times (most recent S. Powell at HOU 11/4) B. Moorman at CLE 9/23 L. McKelvin at HOU 11/4 L. McKelvin vs. KC 9/16 L. McKelvin vs. KC 9/16 L. McKelvin vs. KC 9/16 L. McKelvin at NYJ 9/9 B. Smith vs. TEN 10/21 L. McKelvin at NYJ 9/9 B. Smith vs. TEN 10/21 R. Lindell vs. KC 9/16 R. Lindell vs. KC 9/16 R. Lindell at HOU 11/4 R. Lindell at HOU 11/4 R. Lindell vs. TEN 10/21 DEFENSE
In 20 Longest Punt Punt Return Attempts Punt Return Yards Punt Return Average (min. 3 ret.). Long Punt Return Kickoff Return Attempts Kickoff Return Yards Kickoff Return Average (min 3. Ret.) . Long Kickoff Return PATs Made PATs Attempted Field Goals Made Field Goals Attempted Longest Field Goal Most Total Tackles	2 66 98 	S. Powell at ARI 10/14 Four times (most recent S. Powell at HOU 11/4) B. Moorman at CLE 9/23 L. McKelvin at HOU 11/4 L. McKelvin vs. KC 9/16 L. McKelvin vs. KC 9/16 L. McKelvin vs. KC 9/16 L. McKelvin at NYJ 9/9 B. Smith vs. TEN 10/21 L. McKelvin at NYJ 9/9 B. Smith vs. TEN 10/21 R. Lindell vs. KC 9/16 R. Lindell vs. KC 9/16 R. Lindell at HOU 11/4 R. Lindell at HOU 11/4 R. Lindell vs. TEN 10/21 DEFENSE N. Barnett vs. NE 9/30

J. Byrd at ARI 10/14

Most Interceptions2

2012 OPPONENT SUPERLATIVES

		RUSHING
Yards	195	C. Johnson vs. TEN 10/21
Average (min. 10 carries)	10.8	C. Johnson vs. TEN 10/21
Long		C. Johnson vs. TEN 10/21
Touchdowns		Three times (most recent C. Johnson, J. Harper vs. TEN 10/21)
		PASSING
Attempts	43	B. Weeden at CLE 9/23
Completions	27	B. Weeden at CLE 9/23
Percentage (min. 20 attempts)		A. Smith at SF 10/7
Yards	340	T. Brady vs. NE 9/30
Long	53	A. Smith at SF 10/7
Touchdowns	3	Three times (most recent A. Smith at SF 10/7)
		RECEIVING
Receptions		W. Welker vs. NE 9/30
Yards		W. Welker vs. NE 9/30
Average (min. 3 rec.)		V. Davis at SF 10/7
Long	53	V. Davis at SF 10/7
Touchdowns	2	S. Hill at NYJ 9/9, D. Bowe vs. KC 9/16
	2	SPECIAL TEAMS
Punts		R. Hodges at CLE 9/23
ln 20		Z. Mesko vs. NE 9/30, R. Hodges at CLE 9/23
Longest Punt	66	D. Colquitt vs. KC 9/16
Punt Return Attempts		Four times (most recent P. Peterson at ARI 10/14)
Punt Return Yards		J. Kerley at NYJ 9/9
Punt Return Average (min. 3 ret.)		J. Cribbs at CLE 9/23
Long Punt Return	681	J. Kerley at NYJ 9/9
Kickoff Return Attempts		D. Reynaud vs. TEN 10/21
Kickoff Return Yards		D. Reynaud vs. TEN 10/21
Kickoff Return Average (min 3. Ret.)		J. Cribbs at CLE 9/23
Long Kickoff Return		J. Cribbs at CLE 9/23
PATs Made		S. Gostkowski vs. NE 9/30
PATs Attempted		S. Gostkowski vs. NE 9/30
Field Goals Made		J. Feely at ARI 10/14
Field Goals Attempted		J. Feely at ARI 10/14
Longest Field Goal	01	J. Feely at ARI 10/14
		DEFENSE

Most Total Tackles14	DEFENSE D. Washington at ARI 10/14
Most Solo Tackles12	D. Washington at ARI 10/14
Most Sacks2	O. Schofield at ARI 10/14
Most Interceptions2	D. McCourty vs. NE 9/30

2012 DEFENSIVE SUMMARIES

September 9, 2012 Bills at Jets Score: L, 48-28

Top <u>Tacklers</u>	Sacks	INTs	Forced Fumbles	Recovered Fumbles	Touchdowns
N. Barnett (9) K. Sheppard (8) A. Moats (6) G. Wilson (5) J. Byrd (5) S. Gilmore (4)		B. Scott (1)	B. Scott (1) S. Gilmore (1)		
		Chiefs	oer 16, 2012 s vs. Bills s W, 35-17		

Тор			Forced	Recovered	
Tacklers	Sacks	INTs	Fumbles	Fumbles	Touchdowns
S. Gilmore (7)	K. Williams (2)	J. Byrd (1)	N. Barnett (1)	M. Williams (1)	
J. Byrd (7)	M. Dareus (1)		A. Carrington (1)	B. Scott (1)	
N. Barnett (6)	K. Sheppard (1)				
G. Wilson (5)	A. Carrington (1)				
T. McGee (5)	• • • •				
K. Sheppard (4)					

September 23, 2012 Bills at Browns Score: W, 24-14

Тор			Forced	Recovered	
Tacklers	Sacks	INTs	Fumbles	Fumbles	Touchdowns
N. Barnett (8)	M. Williams (1.5)	L. McKelvin (1)			
G. Wilson (6)	M. Anderson (1)	B. Scott (1)			
A. Moats (6)	K. Williams (1)				
J. Rogers (4)	M. Dareus (.5)				
M. Williams (4)					

September 30, 2012 Patriots vs. Bills Score: L, 52-28

Top Tacklers	Sacks	INTs	Forced Fumbles	Recovered Fumbles	Touchdowns
N. Barnett (15) B. Scott (14) G. Wilson (10) J. Byrd (9) S. Gilmore (7) J. Rogers (5) K. Williams (5)	K. Williams (.5) M. Dareus (.5)		J. Byrd (2) D. Searcy (1)	J. Byrd (1) B. Scott (1)	

October 7, 2012 Bills at 49ers Score: L, 45-3

Top Tacklers G. Wilson (6) N. Bradham (6) S. Gilmore (5) A. Williams (5) N. Barnett (4)	Sacks	INTs	Forced Fumbles N. Barnett (1)	Recovered Fumbles M. Dareus (1)	Touchdowns_
		Bills at	er 14, 2012 Cardinals /, 19-16 (OT)		
Top Tacklers K. Sheppard (9) C. Kelsay (7) G. Wilson (6) N. Barnett (6) S. Gilmore (5) B. Scott (5) J. Byrd (4)	Sacks M. Williams (2) N. Barnett (2) C. Kelsay (1)	INTs J. Byrd (2)	Forced Fumbles	Recovered Fumbles	Touchdowns_

October 21, 2012 Titans vs. Bills Score: L, 35-34

Top <u>Tacklers</u>	Sacks	INTs	Forced Fumbles	Recovered Fumbles	Touchdowns
N. Barnett (9) G. Wilson (8) K. Sheppard (8) B. Scott (6) J. Byrd (6) K. Williams (5) N. Bradham (4)	C. Kelsay (1) K. Williams (.5) K. Moore (.5)		J. Byrd (1)		
		Bill	mber 4, 2012 s at Texans ore: L, 21-9		
Top Tacklers	Sacks	INTs	Forced Fumbles	Recovered Fumbles	Touchdowns
M. Williams (7) N. Bradham (6) K. Sheppard (6) J. Byrd (5) G. Wilson (5) A. Williams (4)	M. Williams (1) K. Moore (1)				

N. Barnett (4) K. Williams (4)

Buffalo Bills 2012 Defensive and Special Teams Statistics (Per Gamebook Stats)

DEFENSIVE	TACKLES			
PLAYER	Solo	Assist	TFL	TOTAL
N. Barnett	41	20	4	65
J. Byrd	31	16	2	49
G. Wilson	38	8	0	46
K. Sheppard	26	14	3	43
B. Scott	22	11	0	33
K. Williams	16	10	7	33
S. Gilmore	26	6	0	32
M. Williams	18	5	6	29
A. Williams	17	7	0	24
N. Bradham	16	6	1	22
A. Moats	13	4	1	18
C. Kelsay	12	2	4	18
M. Dareus	8	8	2	18
D. Searcy	10	3	0	13
M. Anderson	9	1	2	12
J. Rogers	10	2	0	12
A. Carrington	4	4	2	10
T. McGee	6	2	0	8
S. Johnson	4	3	1	8
L. McKelvin	7	0	0	7
J. Rogers	4	0	0	4
K. Moore	2	0	1	3
C. White	2	0	0	2
TOTAL	342	132	36	509

0

1 1

3

DEFENSIVE TOUCHDOWNS

TOTAL

SAFETY

C. Kelsay

INTERCEPTIONS J. Byrd B. Scott

B. Scott	2
L. McKelvin	1
TOTAL	6

DEFENSIVE FUMBLE RECOVERIESB. Scott2M. Williams1M. Dareus1J. Byrd1TOTAL5

DEFENSIVE FORCED FUMBLES

3
2
1
1
1
8

SPECIAL T	EAMS TA	CKLES	
PLAYER	Solo	Assist	TOTAL
C. White	6	0	6
N. Bradham	6	0	6
B. Smith	5	0	5
D. Searcy	4	0	4
G. Wilson	2	0	2
R. Martin	2	0	2
B. Scott	2	0	2
D. Howell	1	0	1
L. McKelvin	1	0	1
T. Choice	1	0	1
R. Brooks	1	0	1
G. Sanborn	1	0	1
K. Sheppard	1	0	1
A. Moats	0	1	1
J. White	1	0	1
TOTAL	34	1	35

PASSES DEFENSEDS. Gilmore11

A. Williams	5
B. Scott	4
J. Byrd	3
T. McGee	2
K. Williams	2
L. McKelvin	2
G. Wilson	2
J. Rogers	2
M. Anderson	1
M. Williams	1
M. Dareus	1
S. Johnson	1
TOTAL	37
TOTAL QUARTERBACK	
QUARTERBACK S	SACKS
QUARTERBACK S K. Williams	SACKS 4.5
QUARTERBACK S K. Williams M. Williams	ACKS 4.5 4.5
QUARTERBACK S K. Williams M. Williams M. Dareus	5ACKS 4.5 4.5 2.0
QUARTERBACK S K. Williams M. Williams M. Dareus C. Kelsay	4.5 4.5 2.0 2.0
QUARTERBACK S K. Williams M. Williams M. Dareus C. Kelsay N. Barnett	4.5 4.5 2.0 2.0 2.0
QUARTERBACK S K. Williams M. Williams M. Dareus C. Kelsay N. Barnett M. Anderson	6ACKS 4.5 2.0 2.0 2.0 1.0

A. Carrington

TOTAL

-19.0

1.0

2012 SCORING DRIVES

9/9 at New York Jets

Drive 7-80, 3:34 9-77, 5:12 13-96, 6:14 5-41, 0:54	Time/Quarter 9:06/2 4:26/3 7:57/4 5:58/4	Result C. Spiller 56 yd. run (R. Lindell kick) S. Chandler 5 yd. pass from R. Fitzpatrick (R. Lindell kick) D. Jones 6 yd. pass from R. Fitzpatrick (R. Lindell kick) S. Johnson 29 yd. pass from F. Fitzpatrick (R. Lindell kick)
	9/16	ovs. Kansas City Chiefs
Drive 11-84, 5:52 7-67, 2:55 6-43, 3:29 4-80, 1:57	Time/Quarter 2:01/1 12:29/2 3:29/2 5:35/3 3:46/3	Result C. Spiller 17 yd. run (R. Lindell kick) C. Spiller 5 yd. run (R. Lindell kick) S. Chandler 10 yd. pass from R. Fitzpatrick (R. Lindell kick) S. Johnson 49 yd. pass from R. Fitzpatrick (R. Lindell kick) L. McKelvin 88 yd. punt return (R. Lindell kick)
	9/2	3 at Cleveland Browns
Drive 8-58, 4:21 4-49, 1:53 9-51, 4:22 10-68, 5:27	Time/Quarter 9:04/1 5:06/1 10:38/3 9:08/4	Result T. Graham 9 yd. pass from R. Fitzpatrick (R. Lindell kick) C. Spiller 32 yd. pass from R. Fitzpatrick (R. Lindell kick) R. Lindell 37 yd. field goal S. Johnson 9 yd. pass from R. Fitzpatrick (R. Lindell kick)
	9/30	vs. New England Patriots
Drive 1-24, 0:08 5-68, 2:12 5-83, 2:37 11-80, 3:57	Time/Quarter 9:43/2 3:30/2 11:08/3 6:32/4	Result S. Chandler 24 yd. pass from R. Fitzpatrick (R. Lindell kick) S. Chandler 20 yd. pass from R. Fitzpatrick (R. Lindell kick) D. Jones 68 yd. pass from R. Fitzpatrick (R. Lindell kick) B. Smith 35 yd. pass from R. Fitzpatrick (R. Lindell kick)
	10/7	at San Francisco 49ers
Drive 12-75, 5:44	Time/Quarter 10:46/2	Result R. Lindell 31 yd. field goal
	10/ ⁻	14 at Arizona Cardinals
Drive 10-49, 5:01 5-80, 2:45 2-1, 0:45	Time/Quarter 8:36/1 3:35/1 0:27/3 11:10/OT	Result K. Kolb sacked in end zone by C. Kelsay for a safety C. Spiller 10 yd. run (R. Lindell kick) F. Jackson 1 yd. run (R. Lindell kick) R. Lindell 25 yd. field goal
	10/2	21 vs. Tennessee Titans
Drive 13-83, 7:37 0-0, 0:12 10-68, 6:22 10-63,1:47 7-66, 3:53 9-80, 4:36	Time/Quarter 3:01/1 2:31/1 3:56/2 0:00/2 7:52/3 0:05/3	Result F. Jackson 3 yd. pass from R. Fizpatrick (R. Lindell kick) B. Smith 89 yd. kickoff return (R. Lindell kick) R. Lindell 31 yd. field goal R. Lindell 42 yd. field goal D. Jones 15 yd. pass from R. Fitzpatrick (R. Lindell kick) S. Johnson 27 yd. pass from R. Fitzpatrick (R. Lindell kick)
	11	/4 at Houston Texans
Drive 10-60, 4:40 6-47, 0:47 8-56, 4:30	Time/Quarter 1:42/2 0:05/2 7:41/3	Result R. Lindell 22 yd. field goal R. Lindell 38 yd. field goal R. Lindell 39 yd. field goal

2012 GAME-BY-GAME TEAM OFFENSE

		· · ·	ST DO	WIE		2.44	DOV	INC	TOTAL		ICE	BLI	SHING					SSING						TDs	PAT		PAT	PAT				В	INTING	
			31 00	W INS																														
Date	Game	тот	R	Р	Pn	Att	Cnv	PCT	Yds	Ply	Avg	Yds	Ply	Avg	Net	Sk	Lst	Grs	Att	Com	In	PTS	R	P S/D	KICK		RUSH	PASS	;	FG	Saf	No -	Yds	Avg
S 9	@ NYJ	20	6	13	1	9	6	66.7%	390	58	6.7	195	26	7.5	195	0 -	0	195	32	18	3	28	1	30	4 -	4	0 - 0	0 -	0	0 -	0 0	2 -	81	40.5
S 16	v KC	15	9	6	0	12	5	41.7%	379	55	6.9	201	36	5.6	178	0 -	0	178	19	10	0	35	2	2 I	5 -	5	0 - 0	0 -	0	0 -	0 0	7 -	349	49.9
S 23	@ CLE	19	6	11	2	14	4	28.6%	344	70	4.9	138	34	4.1	206	Ι-	2	208	35	22	0	24	0	3 0	3 -	3	0 - 0	0 -	0	Ι-	I 0	6 -	252	42.0
S 30	v NE	19	4	15	0	15	8	53.3%	438	69	6.3	98	27	3.6	340	3 -	10	350	39	22	4	28	0	4 0	4 -	4	0 - 0	0 -	0	0 -	0 0	5 -	209	41.8
07	@ SF	10	4	6	0	10	2	20.0%	204	46	4.4	89	19	4.7	115	1 -	П	126	26	16	T	3	0	0 0	0 -	0	0-0	0 -	0	Ι-	I 0	6 -	286	47.7
O 14	@ ARI	19	9	9	1	13	4	30.8%	306	68	4.5	165	33	5.0	141	2 -	12	153	33	18	1	19	2	0 0	2 -	2	0 - 0	0 -	0	Ι-	1 1	8 -	352	44.0
O 21	v TEN	22	6	14	2	12	7	58.3%	382	60	6.4	166	24	6.9	216	Ι-	9	225	35	27	1	34	0	3 I	4 -	4	0 - 0	0 -	0	2 -	2 0	1 -	22	22.0
N 4	@ HOU	17	4	13	0	- 11	2	18.2%	308	57	5.4	78	16	4.9	230	3 -	9	239	38	25	0	9	0	0 0	0 -	0	0 - 0	0 -	0	3 -	4 0	5 -	247	49.4
NII	@ NE																																	
N 15	v MIA																																	
N 25	@ IND																																	
D 2	v JAX																																	
D 9	v STL																																	
D 16	v SEA																																	
D 23	@ MIA																																	
D 30	v NYJ																																	
2012	2 TOTALS	141	48	87	6	96	38	39.6%	2751	483	5.7	1130	215	5.3	1621	11 -	53	1674	257	158	10	180	5	15 2	22 -	22	0 - 0	0 -	0	8 -	9 I	40 -	1798	45.0
AVG.	PER GAME	17.6	6.0	10.9	0.8				343.9	60.4		141.3	26.9		202.6	1.4	6.6	209.3	32.1	19.8	1.3	22.5										5.0	224.8	

		PUNT F	RET.	KOF	RET.		FUN	1	PEN	1	Poss.
Date	Game	No -	Yds	No -	Yds		No -	Lst	No -	Yds	Time
S 9	@ NYJ	Ι-	27	3 -	71		1 -	Ι	6 -	34	28:42
S 16	v KC	3 -	98	1 -	5		1 -	0	5 -	50	29:21
S 23	@ CLE	2 -	53	1 -	34		1 -	1	10 -	75	32:56
S 30	v NE	0 -	0	1 -	26		3 -	2	3 -	17	29:13
07	@ SF	Ι-	28	2 -	87		I -	Ι	5 -	30	23:46
O 14	@ ARI	2 -	10	4 -	86		1 -	1	5 -	39	31:22
O 21	v TEN	0 -	0	4 -	184		1 -	1	8 -	65	30:19
N 4	@ HOU	4 -	37	4 -	52		1 -	1	3 -	15	25:57
NII	@ NE										
N 15	v MIA										
N 25	@ IND										
D 2	v JAX										
D 9	v STL										
D 16	v SEA										
D 23	@ MIA										
D 30	v NYJ										
2012	TOTALS	13 -	253	20 -	545		10 -	8	45 -	325	
AVG.	PER GAME		31.6		68.I	-			5.6	40.6	28:43

2012 GAME-BY-GAME TEAM DEFENSE

			ST DO	WNS		310		VNS	ΤΟΤΑ		NSE	RU	SHING				P	ASSING						TDs	PAT		PAT	PAT					PU	NTING	
Date	Game	тот	R	Р	Pn			РСТ	Yds			Yds	Ply	Avg	Net	Sk	Lst	Grs	Att	Com	In	PTS		P \$/D	KICK		RUSH	PASS		FG	9	Saf	No -	Yds	
	@ NYJ	21	5	15	1	14		71.4%	384	63	6.1	118	36	3.3	266	0 -	0	266	27	19	1	48	1	3 2	6 -	6	0 - 0	0 -	0	2 -	2	0	2 -	103	51.5
	v KC	25	8	15	2	14		35.7%	422	71	5.9	150	24	6.3	272	5 -	29	301	42	23	1	17	0	2 0	2 -	2	0 - 0	0 -	0	1 -	I.	0	7 -	313	44.7
	@ CLE	17	4	- II	2	Ш	3	27.3%	240	60	4.0	33	13	2.5	207	4 -	30	237	43	27	2	14	i.	1 0	2 -	2	0 - 0	0 -	0	0 -	0	0	8 -	336	42.0
	v NE	33	19	13	- 1	Ш	4	36.4%	580	77	7.5	247	40	6.2	333	1 -	7	340	36	22	0	52	4	3 0	7 -	7	0 - 0	0 -	0	1 -	3	0	3 -	119	39.7
	@ SF	29	18	11	0		7	63.6%	621	63	9.9	311	38	8.2	310	0 -	0	310	25	19	0	45	3	3 0	6 -	6	0 - 0	0 -	0	1 -	-	0	2 -	112	56.0
	@ ARI	20	10	9	1	16	5	31.3%	332	71	4.7	182	30	6.1	150	5 -	23	173	36	16	2	16	0	1 0	1 -	i.	0 - 0	0 -	0	3 -	4	0	5 -	259	51.8
	v TEN	21	7	12	2	14	9	64.3%	390	62	6.3	197	27	7.3	193	2 -	12	205	33	22	0	35	4	1 0	5 -	5	0 - 0	0 -	0	0 -	0	0	3 -	124	41.3
	@ HOU	21	8	13	0		4	36.4%	374	61	6.1	118	32	3.7	256	2 -		268	27	19	ů 0	21	i	2 0	3 -	3	0 - 0	0 -	0	0 -	i	0	5 -	247	49.4
	@ NE				-		<u> </u>	50.170	571	0.	0.1			5.7	200	-		200			Ů		· ·	- •	5			•		•	· · ·		5	2.0	
N 15																																			
N 25																																			
	v JAX																																		
	v STL																					-													
D 16																																			
D 23																																			
D 30																																-			
	TOTALS	187	79	99	9	102	47	46.1%	3343	528	6.3		240	5.7	1987	19 -		2100	269	167	6	248	14	16 2	32 -	32	0 - 0	0 -		8 -	12	U		1613	46.I
AVG. P	ER GAME	23.4	9.9	12.4	1.1				417.9	66.0		169.5	30.0		248.4	2.4	14.1	262.5	33.6	20.9	0.8	31.0											4.4	201.6	

Date	Game
S 9	@ NYJ
S 16	v KC
S 23	@ CLE
S 30	v NE
07	@ SF
O 14	@ ARI
O 21	v TEN
N 4	@ HOU
NII	@ NE
N 15	v MIA
N 25	@ IND
D 2	v JAX
D 9	v STL
D 16	v SEA
D 23	@ MIA
D 30	v NYJ
2012	2 TOTALS
AVG.	PER GAME

2012 GAME-BY-GAME RUSHING

	28 C.J. SPILLER	22 FRED JACKSON	20 TASHARD CHOICE	14 RYAN FITZPATRICK
Date Game	Att Yds Avg LG TD	Att Yds Avg LG TD	Att Yds Avg LG TD	Att Yds Avg LG TE
S 9 @ NYJ	14 169 12.1 56 t 1	6 15 2.5 7 0	4 3 0.8 7 0	2 8 4.0 9 0
S 16 v KC	15 123 8.2 38 2	INACTIVE	8 37 4.6 9 0	4 34 8.5 20 0
S 23 @ CLE	4 16 4.0 8 0	INACTIVE	20 91 4.6 22 0	6 10 1.7 7 0
S 30 v NE	8 33 4.1 14 0	13 29 2.2 11 0	2 14 7.0 12 0	3 14 4.7 7 0
O 7 @ SF	7 24 3.4 12 0	9 29 3.2 7 0	DID NOT PLAY	2 I 0.5 2 0
O I 4 @ ARI	12 88 7.3 33 I	16 53 3.3 7 I		3 5 I.7 4 0
O 21 v TEN	12 70 5.8 20 0	9 71 7.9 13 0	DID NOT PLAY	2 23 11.5 13 0
N 4 @ HOU	6 39 6.5 22 0	6 21 3.5 13 0	DID NOT PLAY	3 18 6.0 11 0
N II @ NE				
N I 5 v MIA				
N 25 @ IND				
D 2 v JAX				
D 9 v STL				
D I 6 v SEA				
D 23 @ MIA				
D 30 v NYJ				
2012 TOTALS	78 562 7.2 56 t 4	59 218 3.7 I3 I	34 145 4.3 22 0	25 113 4.5 20 0
		· · · · · · · · · · · · · · · · · · ·		
NFL CAREER	259 1406 5.4 56 t 8	876 4012 4.6 80 t 17	313 1361 4.3 66 9	229 1106 4.8 31 t 5
w/BUFFALO			57 215 3.8 22 I	152 738 4.9 31 t 1
	16 BRAD SMITH	29 JOHNNY WHITE	4 TYLER THIGPEN	42 DORIN DICKERSON
Date Game		-		
Date Game	Att Yds Avg LG TD	Att Yds Avg LG TD	Att Yds Avg LG TD	Att Yds Avg LG TD
S 9 @ NYJ	Att Yds Avg LG TD	Att Yds Avg LG TD	Att Yds Avg LG TD	Att Yds Avg LG TD
S 9 @ NYJ S 16 v KC	Att Yds Avg LG TD DID NOT PLAY 2 5 2.5 5 0	Att Yds Avg LG TD NOT WITH TEAM 5 II 2.2 5 0	Att Yds Avg LG TD DID NOT PLAY I -I 0	Att Yds Avg LG TD I 8 -8.0 -8 0
S 9 @ NYJ S 16 v KC S 23 @ CLE	Att Yds Avg LG TD	Att Yds Avg LG TD NOT WITH TEAM 5 11 2.2 5 0 2 15 7.5 9 0	Att Yds Avg LG TD	Att Yds Avg LG TD
S 9 @ NYJ S 16 v KC S 23 @ CLE S 30 v NE	Att Yds Avg LG TD DID NOT PLAY	Att Yds Avg LG TD NOT WITH TEAM 5 11 2.2 5 0 2 15 7.5 9 0 1 8 8.0 8 0	Att Yds Avg LG TD DID NOT PLAY 0 DID NOT PLAY 0 0	Att Yds Avg LG TD
S 9 @ NYJ S 16 v KC S 23 @ CLE S 30 v NE O 7 @ SF	Att Yds Avg LG TD DID NOT PLAY	Att Yds Avg LG TD NOT WITH TEAM 5 0 2 5 0 2 15 7.5 9 0 1 8 8.0 8 0 INACTIVE	Att Yds Avg LG TD DID NOT PLAY 0 0	Att Yds Avg LG TD 0
S 9 @ NYJ S 16 v KC S 23 @ CLE S 30 v NE O 7 @ SF O 14 @ ARI	Att Yds Avg LG TD DID NOT PLAY 2 5 2.5 5 0 2 6 3.0 4 0 1 35 35.0 35 0 2 19 9.5 16 0	Att Yds Avg LG TD NOT WITH TEAM 5 11 2.2 5 0 2 15 7.5 9 0 1 8 8.0 8 0	Att Yds Avg LG TD DID NOT PLAY 1 0 0	Att Yds Avg LG TD 0 0 0 0 0 0 0 0 DID NOT PLAY 0
S 9 @ NYJ S 16 v KC S 23 @ CLE S 30 v NE O 7 @ SF O 14 @ ARI O 21 v TEN	Att Yds Avg LG TD DID NOT PLAY	Att Yds Avg LG TD NOT WITH TEAM 5 0 2 5 0 2 15 7.5 9 0 1 8 8.0 8 0 INACTIVE	Att Yds Avg LG TD DID NOT PLAY 0 0	Att Yds Avg LG TE 0
S 9 @ NYJ S 16 v KC S 23 @ CLE S 30 v NE O 7 @ SF O 14 @ ARI O 21 v TEN N 4 @ HOU	Att Yds Avg LG TD DID NOT PLAY 2 5 2.5 5 0 2 6 3.0 4 0 1 35 35.0 35 0 2 19 9.5 16 0 1 2 2.0 2 0	Att Yds Avg LG TD NOT WITH TEAM 5 0 2 5 0 2 15 7.5 9 0 1 8 8.0 8 0 INACTIVE	Att Yds Avg LG TD DID NOT PLAY 0 0	Att Yds Avg LG TD
S 9 @ NYJ S 16 v KC S 23 @ CLE S 30 v NE O 7 @ SF O 14 @ ARI O 21 v TEN N 4 @ HOU N 11 @ NE	Att Yds Avg LG TD DID NOT PLAY 2 5 2.5 5 0 2 6 3.0 4 0 1 35 35.0 35 0 2 19 9.5 16 0 1 2 2.0 2 0	Att Yds Avg LG TD NOT WITH TEAM 5 0 2 5 0 2 15 7.5 9 0 1 8 8.0 8 0 INACTIVE	Att Yds Avg LG TD DID NOT PLAY 0 0	Att Yds Avg LG TE I -8 -8.0 -8 0
S 9 @ NYJ S 16 v KC S 23 @ CLE S 30 v NE O 7 @ SF O 14 @ ARI O 21 v TEN N 4 @ HOU N 11 @ NE N 15 v MIA	Att Yds Avg LG TD DID NOT PLAY 2 5 2.5 5 0 2 6 3.0 4 0 1 35 35.0 35 0 2 19 9.5 16 0 1 2 2.0 2 0	Att Yds Avg LG TD NOT WITH TEAM 5 0 2 5 0 2 15 7.5 9 0 1 8 8.0 8 0 INACTIVE	Att Yds Avg LG TD DID NOT PLAY 0 0	Att Yds Avg LG TD
S 9 @ NYJ S 16 v KC S 23 @ CLE S 30 v NE O 7 @ SF O 14 @ ARI O 21 v TEN N 4 @ HOU N 11 @ NE N 15 v MIA N 25 @ IND	Att Yds Avg LG TD DID NOT PLAY 2 5 2.5 5 0 2 6 3.0 4 0 1 35 35.0 35 0 2 19 9.5 16 0 1 2 2.0 2 0	Att Yds Avg LG TD NOT WITH TEAM 5 0 2 5 0 2 15 7.5 9 0 1 8 8.0 8 0 INACTIVE	Att Yds Avg LG TD DID NOT PLAY 0 0	Att Yds Avg LG TD
S 9 @ NYJ S 16 v KC S 23 @ CLE S 30 v NE O 7 @ SF O 14 @ ARI O 21 v TEN N 4 @ HOU N 11 @ NE N 15 v MIA	Att Yds Avg LG TD DID NOT PLAY 2 5 2.5 5 0 2 6 3.0 4 0 1 35 35.0 35 0 2 19 9.5 16 0 1 2 2.0 2 0	Att Yds Avg LG TD NOT WITH TEAM 5 0 2 5 0 2 15 7.5 9 0 1 8 8.0 8 0 INACTIVE	Att Yds Avg LG TD DID NOT PLAY 0 0	Att Yds Avg LG TD
S9 @ NYJ S16 v KC S23 @ CLE S30 v NE O 7 @ SF O 14 @ ARI O 21 v TEN N 4 @ HOU N 11 @ NE N 15 v MIA N 25 @ IND D 2 v JAX	Att Yds Avg LG TD DID NOT PLAY 2 5 2.5 5 0 2 6 3.0 4 0 1 35 35.0 35 0 2 19 9.5 16 0 1 2 2.0 2 0	Att Yds Avg LG TD NOT WITH TEAM 5 0 2 5 0 2 15 7.5 9 0 1 8 8.0 8 0 INACTIVE	Att Yds Avg LG TD DID NOT PLAY 0 0	Att Yds Avg LG TD
S 9 @ NYJ S 16 v KC S 23 @ CLE S 30 v NE O 7 @ SF O 14 @ ARI O 21 v TEN N 4 @ HOU N 11 @ NE N 15 v MIA N 25 @ IND D 2 v JAX D 9 v STL	Att Yds Avg LG TD DID NOT PLAY 2 5 2.5 5 0 2 6 3.0 4 0 1 35 35.0 35 0 2 19 9.5 16 0 1 2 2.0 2 0	Att Yds Avg LG TD NOT WITH TEAM 5 0 2 5 0 2 15 7.5 9 0 1 8 8.0 8 0 INACTIVE	Att Yds Avg LG TD DID NOT PLAY 0 0	Att Yds Avg LG TD
S 9 @ NYJ S 16 v KC S 23 @ CLE S 30 v NE O 7 @ SF O 14 @ ARI O 21 v TEN N 4 @ HOU N 11 @ NE N 15 v MIA D 2 v JAX D 9 v STL D 16 v SEA	Att Yds Avg LG TD DID NOT PLAY 2 5 2.5 5 0 2 6 3.0 4 0 1 35 35.0 35 0 2 19 9.5 16 0 1 2 2.0 2 0	Att Yds Avg LG TD NOT WITH TEAM 5 0 2 5 0 2 15 7.5 9 0 1 8 8.0 8 0 INACTIVE	Att Yds Avg LG TD DID NOT PLAY 0 0	Att Yds Avg LG TD
S 9 @ NYJ S 16 v KC S 23 @ CLE S 30 v NE O 7 @ SF O 14 @ ARI O 21 v TEN N 4 @ HOU N 11 @ NE N 15 v MIA N 25 @ IND D 2 v JAX D 9 v STL D 16 v SEA D 23 @ MIA	Att Yds Avg LG TD DID NOT PLAY 2 5 2.5 5 0 2 6 3.0 4 0 1 35 35.0 35 0 2 19 9.5 16 0 1 2 2.0 2 0	Att Yds Avg LG TD NOT WITH TEAM 5 0 2 5 0 2 15 7.5 9 0 1 8 8.0 8 0 INACTIVE	Att Yds Avg LG TD DID NOT PLAY 0 0	Att Yds Avg LG TE I -8 -8.0 -8 0 DID NOT PLAY DID NOT PLAY DID NOT PLAY
S 9 @ NYJ S 16 v KC S 23 @ CLE S 30 v NE O 7 @ SF O 14 @ ARI O 21 v TEN N 4 @ HOU N 11 @ NE N 15 v MIA D 2 v JAX D 9 v STL D 16 v SEA D 23 @ MIA D 30 v NYJ	Att Yds Avg LG TD DID NOT PLAY 2 5 2.5 5 0 2 5 2.5 5 0 1 35 35.0 35 0 0 0 0	Att Yds Avg LG TD NOT WITH TEAM 5 11 2.2 5 0 2 15 7.5 9 0 1 8 8.0 8 0 INACTIVE RELEASED, 10/13 10/13	Att Yds Avg LG TD	Att Yds Avg LG TE I -8 -8.0 -8 0 DID NOT PLAY DID NOT PLAY DID NOT PLAY
S 9 @ NYJ S 16 v KC S 23 @ CLE S 30 v NE O 7 @ SF O 14 @ ARI O 21 v TEN N 4 @ HOU N 11 @ NE N 15 v MIA D 2 v JAX D 9 v STL D 16 v SEA D 23 @ MIA D 30 v NYJ	Att Yds Avg LG TD DID NOT PLAY 2 5 2.5 5 0 2 5 2.5 5 0 1 35 35.0 35 0 0 0 0	Att Yds Avg LG TD NOT WITH TEAM 5 11 2.2 5 0 2 15 7.5 9 0 1 8 8.0 8 0 INACTIVE RELEASED, 10/13 10/13	Att Yds Avg LG TD	Att Yds Avg LG TD DID NOT PLAY DID NOT PLAY DID NOT PLAY

Shaded rows indicates games started

2012 GAME-BY-GAME PASSING

							14 RY	AN FITZ	PATRIC	СК				
Date	Game	1	GP	GS	Att	Com	Pct.	Yds	LG	TD	INT	Sck /	Yds	Rate
S 9	@ NYJ	1	*	*	32	18	56.3	195	30	3	3	0 -	0	66.5
S 16	v KC		٠	*	19	10	52.6	178	49 t	2	0	0 -	0	120.1
S 23	@ CLE		٠	*	35	22	62.9	208	32 t	3	0	Ι-	2	107.8
S 30	v NE		٠	*	39	22	56.4	350	68 t	4	4	3 -	10	81.1
07	@ SF	1	*	*	26	16	61.5	126	20	0	I	1 -	11	57.5
O 14	@ ARI		٠	*	32	18	56.3	153	23	0	0	2 -	12	68.9
O 21	v TEN		٠	*	35	27	77.1	225	27 t	3	I.	Ι-	9	109.8
N 4	@ HOU		*	*	38	25	65.8	239	28	0	0	3 -	9	83.I
NII	@ NE	T												
N 15	v MIA													
N 25	@ IND													
D 2	v JAX													
D 9	v STL	1												
D 16	v SEA													
D 23	@ MIA													
D 30	v NYJ													
2013	2 TOTALS	1	8	8	256	158	61.7	1674	68 t	15	9	11 -	53	85.6
		_												
NFI	CAREER	Ι	66	60	2000	1190	59.5	12610	98 t	83	74	125 -	715	76.4
w/	BUFFALO]	47	45	1493	893	59.8	9928	98 t	71	57	78 -	473	79.6
		j					47	YLER TH						
Date	Game	т	GP	GS	Att	Com	Pct.	Yds	LG	TD	INT	Sck /	Vda	Rate
S 9	@ NYJ	+	GP	65	Att	Com	FCL.					SCK /	rus	nate
5 7 5 16	W KC		*		0	0						0.	0	

w/	BUFFALO	1	6	0	8	3	37.5	25	13	0	Ι	0 -	0	6.8
NFI	CAREER]	28	12	504	272	54.0	3192	75	21	18	35 -	221	72.5
		-												
2013	2 TOTALS	1	3	0	0	0		0	0	0	0	0 -	0	
D 30	v NYJ													
D 23	@ MIA													
D 16	v SEA													
D 9	v STL	1												
D 2	v JAX													
N 25	@ IND													
N 15	v MIA													
NII	@ NE	1												
N 4	@ HOU							D		F PLAY				
O 21	v TEN							D		F PLAY				
O 14	@ ARI							D		Γ PLAY				
07	@ SF	1	*		0	0		0		0	0	0 -	0	
S 30	v NE		*		0	0		0		0	0	0 -	0	
S 23	@ CLE							D		F PLAY				
S 16	v KC		*		0	0		0		0	0	0 -	0	
S 9	@ NYJ							D	NO NO	Г PLAY				

							10	BRAD	ылтн					
Date	Game	1	GP	GS	Att	Com	Pct.	Yds	LG	TD	INT	Sck / Y	ds	Rate
S 9	@ NYJ	1						0	DID NO	T PLAY	-			
S 16	v KC		*		0	0		0		0	0	0 -	0	
S 23	@ CLE		*		0	0		0		0	0	0 -	0	
S 30	v NE		*		0	0		0		0	0	0 -	0	
07	@ SF	T	*		0	0		0		0	0	0 -	0	
O 14	@ ARI		*		I	0	0.0	0	0	0	1	0 -	0	0.0
O 21	v TEN		*		0	0		0		0	0	0 -	0	
N 4	@ HOU		*		0	0		0		0	0	0 -	0	
NII	@ NE	1												
N 15	v MIA													
N 25	@ IND													
D 2	v JAX													
D 9	v STL	1												
D 16	v SEA													
D 23	@ MIA													
D 30	v NYJ													
2012	2 TOTALS	1	7	0	Ι	0	0.0	0	0	0	I	0 -	0	0.0
		-												
NFL	CAREER	1	98	0	9	4	44.4	51	27	I	2	Ι-	6	60.2
w/l	BUFFALO	1	22	0	2	0	0.0	0	0	0	2	Ι-	6	0.0

(opponents on next page)

2012 GAME-BY-GAME PASSING (cont.)

Date	Game
S 9	@ NYJ
S 16	v KC
S 23	@ CLE
S 30	v NE
07	@ SF
O 14	@ ARI
O 21	v TEN
N 4	@ HOU
	@ NE
N 15	v MIA
N 25	@ IND
D 2	v JAX
D 9	v STL
D 16	v SEA
D 23	@ MIA
D 30	v NYJ
2012	TOTALS

			C	OPPONE	INTS					
Passer	Att	Comp	Pct.	Yds	LG	TD	INT	Sck /	Yds	Rate
Sanchez	27	19	70.4	266	33 t	3	1	0 -	0	123.4
Cassel	42	23	54.8	301	33 t	2	1	5 -	29	83.5
Weeden	43	27	62.8	237	24	1	2	4 -	30	65.7
Brady	36	22	61.1	340	41	3	0	Ι-	7	120.1
A.Smith	24	18	75.0	303	53	3	0	0 -	0	156.2
Kaepernick	1	1	100.0	7	7	0	0	0 -	0	95.8
Kolb	26	14	53.8	128	24	1	I	5 -	23	64.3
Skelton	10	2	20.0	45	28	0	I	0 -	0	6.3
Hasselbeck	33	22	66.7	205	29	1	0	2 -	12	93.6
Schaub	27	19	70.4	268	39 t	2	0	2 -	12	126.8
	269	167	62.I	2100	53 t	16	6	19 -	113	96.9

2012 GAME-BY-GAME RECEIVING

	13 STEVIE JOHNSON	19 DONALD JONES	28 C.J. SPILLER	84 SCOTT CHANDLER
Date Game	Rec Yds Avg LG TD	Rec Yds Avg LG TD	Rec Yds Avg LG TD	Rec Yds Avg LG TD
S 9 @ NYJ	4 55 13.8 29 t 1	5 41 8.2 12 1	2 25 12.5 30 0	4 38 9.5 I3 I
SI6 VKC	2 56 28.0 49 t I	I -I -I.0 -I 0 5 42 8.4 I7 0	3 47 15.7 27 0	2 53 26.5 43 I
S 23 @ CLE S 30 v NE	7 61 8.7 18 1 2 23 11.5 16 0	5 42 8.4 17 0 2 90 45.0 68 t 1	2 42 21.0 32 t 1 2 5 2.5 3 0	2 22 11.0 12 0 4 62 15.5 24 t 2
07 @ SF	6 39 6.5 I4 0	2 13 6.5 8 0		4 40 10.0 20 0
O 14 @ ARI	6 82 13.7 23 0	1 9 9.0 9 0	4 22 5.5 11 0	I 4 4.0 4 0
O 21 v TEN	5 71 14.2 27 t I	4 47 II.8 20 I	6 32 5.3 20 0	2 15 7.5 13 0
N 4 @ HOU	3 29 9.7 14 0	6 65 10.8 19 0	5 63 12.6 28 0	3 51 17.0 27 0
N II @ NE				
N I5 V MIA				
N 25 @ IND D 2 v JAX				
D 2 v JAX D 9 v STL				
D I6 v SEA				
D 23 @ MIA				
D 30 v NYJ				
2012 TOTALS	35 416 11.9 49 t 4	26 306 11.8 68 t 3	24 236 9.8 32 t l	22 285 13.0 43 4
NFL CAREER	205 2605 12.7 55 23	67 750 11.2 68 t 5	87 652 7.5 41 4	61 682 11.2 43 10
w/BUFFALO				61 682 11.2 43 10
	22 FRED JACKSON	II T.J. GRAHAM	I6 BRAD SMITH	42 DORIN DICKERSON
Date Game S 9 @ NYJ	Rec Yds Avg LG TD	Rec Yds Avg LG TD INACTIVE	Rec Yds Avg LG TD DID NOT PLAY	Rec Yds Avg LG TD
S 16 v KC	INACTIVE	I 7 7.0 7 0	I 16 16.0 16 0	
S 23 @ CLE	INACTIVE	3 24 8.0 9 t I		
S 30 v NE	3 50 16.7 34 0	4 34 8.5 10 0	2 49 24.5 35 t I	2 36 18.0 24 0
O 7 @ SF	I 5 5.0 5 0	2 28 14.0 19 0	I I I.0 I 0	DID NOT PLAY
O 14 @ ARI	5 30 6.0 12 0	I 6 6.0 6 0		DID NOT PLAY
O 21 v TEN	8 49 6.1 9 1	I 6 6.0 6 0	I 5 5.0 5 0	DID NOT PLAY
N 4 @ HOU	5 14 2.8 5 0	2 4 2.0 5 0		I I3 I3.0 I3 0
N I I @ NE N I 5 v MIA				
N 25 @ IND				
D 2 v JAX				
D 9 v STL				
D I 6 v SEA				
D 23 @ MIA				
D 30 v NYJ	22 140 47 24	14 100 70 10 1	5 71 142 25 V	2 40 142 24 0
2012 TOTALS	22 I 48 6.7 34 I	14 109 7.8 19 t I	5 71 14.2 35 t I	3 49 16.3 24 0
NFL CAREER	197 1683 8.5 65 t 5	14 109 7.8 19 t 1	92 868 9.4 36 t 4	3 49 16.3 24 0
w/BUFFALO			28 311 11.1 36 t 2	3 49 16.3 24 0
	20 TASHARD CHOICE	86 DAVID NELSON	38 COREY McINTYRE	85 LEE SMITH
Date Game	Rec Yds Avg LG TD	Rec Yds Avg LG TD	Rec Yds Avg LG TD	Rec Yds Avg LG TD
S 9 @ NYJ		2 31 15.5 21 0		I 5 5.0 5 0
S 16 v KC		INJURED RESERVE		
S 23 @ CLE	2 8 4.0 5 0	INJURED RESERVE	I 9 9.0 9 0	
S 30 v NE		INJURED RESERVE		
O 7 @ SF O 14 @ ARI	DID NOT PLAY	INJURED RESERVE INJURED RESERVE		
O I4 @ ARI O 2I v TEN	 DID NOT PLAY	INJURED RESERVE		
N 4 @ HOU	DID NOT PLAY	INJURED RESERVE		
N II @ NE				
N I5 v MIA				
N 25 @ IND				
D 2 v JAX	ļ	l	<u> </u>	
D 9 v STL				
D 16 v SEA D 23 @ MIA				
D 23 @ MIA D 30 v NYJ				
2012 TOTALS	3 9 3.0 5 0	2 31 15.5 21 0	I 9 9.0 9 0	I 5 5.0 5 0
NFL CAREER	75 559 7.5 50 0	94 1042 11.1 37 8	16 109 6.8 18 0	5 16 3.2 6 0
w/BUFFALO	10 60 6.0 15 0		15 99 6.6 18 0	

Shaded rows indicates games started

2012 GAME-BY-GAME PUNTING

		Г				8	BRIAN	100RM	IAN											
					Gross	Net		Ret	In			Punt	Seque	ence						
Date	Game	1	No	Yds	Avg	Avg.	тв	Yds	20	LG	Blk	Outo	ome/I	Return	1					
S 9	@ NYJ		2	81	40.5	6.5	0	68	0	44	0	44 68	37 ob							
S 18	v OAK		7	349	49.9	38.3	I	61	I	60	0	60	51	43	43	50	54	48		
S 23	@ CLE		6	252	42.0	34.8	0	43	I	66	0	15 49	ob 27	2 36	23 66	tb 30	ob 44	21		
		┥┝				RELEAS	ED, 9/25					12	ob	ob	27	ob	4			
201	2 TOTALS		15	682	45.5	32.7		172	2	66	0									
NF	L CAREER		862	37859	43.9	37.6	78	3879	243	84	2									
		Г				6	SHAWN	NPOW	ELL											
					Gross	Net		Ret	In				Seque							
Date	Game		No	Yds	Avg	Avg.	ТВ	Yds	20	LG	Blk		ome/F							
S 30	v NE		5	209	41.8	39.0	0	14	2	54	0	3 I fc	54 15	42 fc	54 ob	28 ob				
07	@ SF		6	286	47.7	41.2	I	19	2	59	0	59	24	58	39	56	50			
0.14			0	252	44.0	27.0		27	2	(2	0	tb	ob	ob	0	11	8	20	40	
014	@ ARI		8	352	44.0	37.0	I	36	2	62	0	31 d	62 18	46 ob	49 -2	55 20	39 d	30 ob	40 tb	
O 21	v TEN		I	22	22.0	22.0	0	0	0	22	0	22 ob								
N 4	@ HOU		5	247	49.4	42.6	0	34	2	57	0	52 ob	50 8	43 26	45 fc	57 ob				
NII	@ NE											00	0	20		00				
N 15	v MIA																			
N 25	@ IND																			
D 2	v JAX	╎┝																		
D 9	v STL																			
D 16	v SEA	┥┝																		
D 23	@ MIA																			
D 30	v NYJ																			
201	2 TOTALS	╞	25	1116	44.6	38.9	2	103	8	62	0									
NFI	L CAREER	1 [25	1116	44.6	38.9	2	103	8	62	0									

2012 GAME-BY-GAME KICKING

						9 RIA		DELL				Т	3 J.	РОТТ	ER
			PA	Т	FG	i									
Date	Game	Pts.	Made	Att	Made	Att	LG	FG Sequence	ко	ΕZ	ТВ		ко	ΕZ	тв
S 9	@ NYJ	4	4	4	0	0			0	0	0		5	4	3
S 16	v KC	5	5	5	0	0			0	0	0		6	4	4
S 23	@ CLE	6	3	3	I	I	37	37G	0	0	0		5	5	2
S 30	v NE	4	4	4	0	0			0	0	0		5	4	3
07	@ SF	3	0	0	I	I	31	31G	0	0	0		2	2	0
O 14	@ ARI	5	2	2	I	I.	25	25G	0	0	0		3	3	1
O 21	v TEN	10	4	4	2	2	42	31G, 42G	6	2	I		IN	ACTIV	/E
N 4	@ HOU	9	0	0	3	4	39	37wr, 22G, 38G, 39G	4	2	0		IN	ACTIV	/E
NII	@ NE														
N 15	v MIA														
N 25	@ IND														
D 2	v JAX														
D 9	v STL														
D 16	v SEA														
D 23	@ MIA														
D 30	v NYJ														
2012	2 TOTALS	46	22	22	8	9	42		10	4	I		26	22	13
				100.0%		88.9%									
NFL	CAREER	1194	384	385	270	333	56								
				99 .7%		81.1%									
W/	BUFFALO	924	288	289	212	255	56								
				99.7%		83.1%									

		Г					OPF	PONE	NTS				
				PA	Г	FG							
Date	Game	1	Pts.	Made	Att	Made	Att	LG	FG Sequence	Kicker	ко	ΕZ	ТВ
S 9	@ NYJ	1	12	6	6	2	2	39	25G, 39G	Folk	9	8	6
S 16	v KC		5	2	2	1	1	33	33G	Succop	4	3	3
S 23	@ CLE		2	2	2	0	0			Dawson	3	3	2
S 30	v NE		10	7	7	1	3	30	49wr, 42wl, 30G	Gostkowski	9	9	8
07	@ SF	IF	9	6	6	1	I	19	19G	Akers	8	7	6
014	@ ARI		10	I.	1	3	4	61	49G, 49G, 61G, 38blk	Feely	6	4	3
										Zastudil	I	0	0
O 21	v TEN		5	5	5	0	0			Bironas	6	3	2
N 4	@ HOU		3	3	3	0	1		46blk	S.Graham	4	0	0
NII	@ NE	1											
N 15	v MIA												
N 25	@ IND												
D 2	v JAX												
D 9	v STL	1											
D 16	v SEA												
D 23	@ MIA												
D 30	v NYJ												
2012	2 TOTALS	1	56	32	32	8	12	61			50	37	30
					100.0%		66.7%		•				


2012 GAME-BY-GAME PUNT RETURNS

			21 LEO	DIS Mo	KELV	/IN	
Date	Game	No	Yds	Avg	LG	FC	TD
S 9	@ NYJ	I	27	27.0	27	0	0
S 16	v KC	3	98	32.7	88 1	t I	Т
S 23	@ CLE	2	53	26.5	33	3	0
S 30	v NE					I	
07	@ SF	I	28	28.0	28	0	0
O 14	@ ARI	2	10	5.0	10	0	0
O 21	v TEN					2	
N 4	@ HOU	4	37	9.3	20	0	0
NII	@ NE						
N 15	v MIA						
N 25	@ IND						
D 2	v JAX						
D 9	v STL						
D 16	v SEA						
D 23	@ MIA						
D 30	v NYJ						
2012	TOTALS	13	253	19.5	88 1	t 7	Ι
	CAREER	29	459	15.8	88 1	t 21	2
w/E	BUFFALO						

2012 GAME-BY-GAME KICKOFF RETURNS

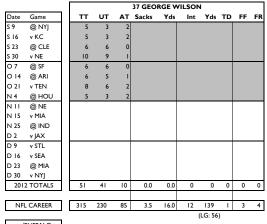
			21	LEOD	S McKl	LVIN				16 BR/	AD SMI	тн			85 LE		Ή		Γ	92 A	LEX C	ARRIN	GTON	1
Date	Game]	No	Yds	Avg	LG	TD		No	Yds	Avg	LG	TD	No	Yds	Avg	LG	TD		No	Yds	Avg	LG	TD
S 9	@ NYJ		3	71	23.7	26	0	Í		DID N	IOT PLA	λΥ												
S 16	v KC								1	5	5.0	5	0											
S 23	@ CLE		I.	34	34.0	34	0																	
S 30	v NE		1	26	26.0	26	0																	
07	@ SF		I	59	59.0	59	0		1	28	28.0	28	0											
O 14	@ ARI		2	55	27.5	33	0		I.	31	31.0	31	0	I	0	0.0	0	0						
O 21	v TEN		2	75	37.5	46	0		2	109	54.5	89 t	1											
N 4	@ HOU		2	37	18.5	22	0		I.	15	15.0	15	0							I.	0	0.0	0	0
NII	@ NE																							
N 15	v MIA																							
N 25	@ IND																							
D 2	v JAX																							
D 9	v STL																							
D 16	v SEA																							
D 23	@ MIA																							
D 30	v NYJ																							
2012	2 TOTALS		12	357	29.8	59	0		6	188	31.3	89 t	Ι	I	0	0.0	0	0		I	0	0.0	0	0
-		_																						
NFL	L CAREER		85	2254	26.5	98 t	Ι		95	2438	25.7	106 t	4	I	0	0.0	0	0		I	0	0.0	0	0
w/i	BUFFALO								21	470	22.4	89 t	1						-					

2012 GAME-BY-GAME DEFENSIVE STATS (DEFENSIVE BACKS)



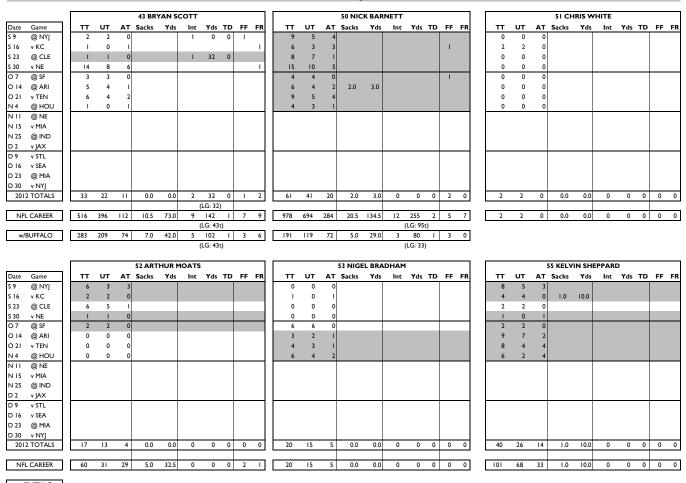
2012 GAME-BY-GAME DEFENSIVE STATS (DEFENSIVE BACKS cont.)

Shaded rows indicates games started



w/BUFFALO

2012 GAME-BY-GAME DEFENSIVE STATS (LINEBACKERS)



Shaded rows indicates games started


w/BUFFALO

2012 GAME-BY-GAME DEFENSIVE STATS (LINEBACKERS cont.)

Shaded rows indicates games started

		.				58 KIRI	KMOR	RISON	ı			_
Date	Game	тт	r u	JT	AT	Sacks	Yds	Int	Yds	TD	FF	FR
S 9	@ NYJ					11	VACTIV	'E				
S 16	v KC					11	VACTIV	'E				
S 23	@ CLE					11	VACTIV	'E				
S 30	v NE					11	VACTIV	'E				
07	@ SF					11	VACTI	'E				
O 14	@ ARI					11	VACTIV	'E				
O 21	v TEN					11	VACTIV	'E				
N 4	@ HOU					11	VACTIV	'E				
NII	@ NE											
N 15	v MIA											
N 25	@ IND											
D 2	v JAX											
D 9	v STL											
D 16	v SEA											
D 23	@ MIA											
D 30	v NYJ											
2013	2 TOTALS	0		0	0	0.0	0.0	0	0	0	0	0
NFL	LCAREER	770	5	79	191	6.0	29.0	7	126	0	6	5
									(LG: 45)		
w/	BUFFALO	7		6	Ι	1.0	10.0	0	0	0	0	0

2012 GAME-BY-GAME DEFENSIVE STATS (DEFENSIVE LINE)



2012 GAME-BY-GAME DEFENSIVE STATS (DEFENSIVE LINE cont.)

	Г				93 MAR		ERSON	1							94 MAR		LIAMS	;					
Date Game		тт	UΤ		Sacks	Yds		Yds	тр	FF	FR	тт	UΤ		Sacks	Yds		Yds	тD	FF	FR	тт	U
S 9 @ NYJ		0	0	0										0								3	-
S 16 V KC		3	3	0								2	2	0							1	3	
S 23 @ CLE		4	3	i	1.0	11.0						4	2	2	1.5	11.0						3	
S 30 V NE		2	1	i								2	2	0								5	
O 7 @ SF		3	3	0								2	2	0								3	
O 14 @ ARI		-	-	-		I NACTIV	'E					3	3	0	2.0	14.0						0	
O 21 v TEN						NACTIV						2	i.	i i								5	
N 4 @ HOU						NACTIV						7	5	2	1.0	4.0						4	
N II @ NE	-						-						-	_							_		_
N I5 v MIA																							
N 25 @ IND																							
D 2 v JAX																							
D 9 v STL																						-	
D I 6 v SEA																							
D 23 @ MIA																							
D 30 v NYJ																							
2012 TOTALS	-	12	10	2	1.0	11.0	0	0	0	0	0	23	18	5	4.5	29.0	0	0	0	0	1	26	17
2012 1017425	L	12	10	2	1.0	11.0	U	v	<u> </u>	v	v	25	10	,	4.5	27.0	v	v		v		20	
NFL CAREER	Γ	175	132	43	36.5	286.0	0	0	0	7	3	264	210	54	57.5	349.5	0	0	0	Ш	4	416	252
w/BUFFALO	Г	12	10	2	1.0	11.0	0	0	0	0	0	23	18	5	4.5	29.0	0	0	0	0	1		
1120117120	L			-	1.0		Ů	ů	•	ů	Ű	25		5	1.5	27.0	ů			ů			
	Г				99 MAR	CELL D	DAREU	5															
Date Game		тт	UΤ	AT	Sacks	Yds	Int	Yds	тD	FF	FR												
S 9 @ NYJ		1	1	0																			
S 16 v KC		2	2	0	1.0	8.0																	
S 23 @ CLE		1	0	1	0.5	5.0																	
S 30 v NE		3	0	3	0.5	3.5																	
O 7 @ SF		2	2	0					_		1												
O 14 @ ARI		3	1	2																			
O 21 V TEN		i.	1	0																			
N 4 @ HOU		3	1	2																			
N II @ NE	E																						
N I5 v MIA																							
N 25 @ IND																							

Shaded rows indicates games started

			95 KYL	E WIL	LIAMS				
тт	UT	АТ	Sacks	Yds	Int	Yds	тD	FF	FR
3	2	Ι							
3	2	1	2.0	11.0					
3	2	1	1.0	3.0					
5	3	2	0.5	3.5					
3	3	0							
0	0	0							
5	3	2	1.0	8.0					
4	2	2							
26	17	9	4.5	25.5	0	0	0	0	0
416	252	164	18.0	98.0	0	0	0	2	3

						99 MAR	CELL D	AREU	s			
Date	Game		тт	UT	AT	Sacks	Yds	Int	Yds	TD	FF	FF
S 9	@ NYJ		I.	I	0							
S 16	v KC		2	2	0	1.0	8.0					
S 23	@ CLE		- I	0	1	0.5	5.0					
S 30	v NE		3	0	3	0.5	3.5					
07	@ SF		2	2	0							1
O 14	@ ARI		3	1	2							
O 21	v TEN		- I	1	0							
N 4	@ HOU		3	1	2							
NII	@ NE											
N 15	v MIA											
N 25	@ IND											
D 2	v JAX											
D 9	v STL											
D 16	v SEA											
D 23	@ MIA											
D 30	v NYJ											
2013	2 TOTALS		16	8	8	2.0	16.5	0	0	0	0	I
NE	CAREER	1	59	40	19	7.5	49.5	0	0	0	0	2

w/BUFFALO

2012 BIG PLAYS

BILLS BIG PLAYS

					· or · ·	Indicates plays on same drive			
		BIL	LS 10+ YARD	RUSHE	s	BILLS 20)+ YARD PASS	ES	
Date	Game	Gain, Player	Qtr.		Drive Result	Gain, Player	Qtr.		Drive Result
9	@ NYJ	56t, Spiller	2		TD-R	21, Fitzpatrick-Nelson	4	•	TD-P
		49, Spiller	3		TD-P	29t, Fitzpatrick-St.Johnson	4		TD-P
		14, Spiller	4	•	TD-P				
16	v KC	20, Fitzpatrick	I	•	TD-R	27, Fitzpatrick-Spiller	2		TD-P
		l 7t, Spiller	I	•	TD-R	43, Fitzpatrick-Chandler	3	•	TD-P
		38, Spiller	2		TD-R	49t, Fitzpatrick-St.Johnson	3	•	TD-P
		20, Spiller	4		Punt				
23	@ CLE	10, Choice	2		Fumble	32t, Fitzpatrick-Spiller	I		TD-P
		II, Choice	2		Punt				
		22, Choice	4		TD-P				
30	v NE	II, Jackson	I		Punt	24, Fitzpatrick-Dickerson	I		Punt
		14, Spiller	4		Fumble	24t, Fitzpatrick-Chandler	2		TD-P
		12, Choice	4		Game	34, Fitzpatrick-Jackson	2	•	TD-P
						20t, Fitzpatrick-Chandler	2	•	TD-P
						68t, Fitzpatrick-Jones	3		TD-P
						22, Fitzpatrick-Jones	3		Punt
						35t, Fitzpatrick-B.Smith	4		TD-P
7 0	@ SF	12, Spiller	2	•	FG	20, Fitzpatrick-Chandler	2	•	FG
		35, B.Smith	3		INT				
) 14	@ ARI	10t, Spiller	I		TD-R	23, Fitzpatrick-St.Johnson	3	•	TD-R
		33, Spiller	3	•	TD-R				
		16, B.Smith	3	•	TD-R				
		17, Spiller	ОТ		Punt				
21	v TEN	12, Jackson	I	•	TD-P	20, Fitzpatrick-Spiller	I	•	TD-P
		13, Fitzpatrick	I	•	TD-P	20, Fitzpatrick-Jones	3		TD-P
		10, Spiller	2	• •	FG	27t, Fitzpatrick-St.Johnson	3	•	TD-P
		20, Spiller	2	• •	FG				
		12, Jackson	2	• •	FG				
		13, Jackson	3	•	TD-P				
		10, Fitzpatrick	4		Punt				
14	@ HOU	13, Jackson	2		FG	28, Fitzpatrick-Spiller	2		FGA
		22, Spiller	2		FG	27, Fitzpatrick-Chandler	3		FG
		II, Fitzpatrick	4		Fumble				
			9 10+ yard	rushes			20 20+ yard	D 266666	

(continued on next page)

OPPONENTS BIG PLAYS

					OPPONEN			
e Game	Gain, Player	Qtr.		Drive Result	Gain, Player	Qtr.		Drive Result
@ NYJ	12, Greene	I	•	TD-P	21, Sanchez-Kerley	I	•	TD-P
	13, Greene	4	• •	TD-R	33t, Sanchez-Hill	2		TD-P
					27, Sanchez-Hill	3		TD-P
					25, Sanchez-Holmes	4	• •	TD-R
v KC	21, Cassel	2	•	Fumble	29, Cassel-Boss	2	•	Fumble
	18, Hillis	3	• •	Punt	26, Cassel-Baldwin	4	• • •	TD-P
	25, Draughn	3	• •	Punt	33t, Cassel-Bowe	4	• • •	TD-P
	17, Hillis	4	•	TD-P	23, Cassel-Draughn	4	•	TD-P
	18, Draughn	4		INT	26, Cassel-Baldwin	4	•	TD-P
@ CLE		none			22, Weeden-Benjamin	2		Punt
					24, Weeden-Cribbs	2		TD-R
					22t, Weeden-Benjamin	3		TD-P
v NE	12, Bolden	2		FGA	41, Brady-Gronkowski	I		TD-R
	27, Bolden	3	•	TD-P	26, Brady-Welker	3		Punt
	13, Bolden	3	•	TD-P	28t, Brady-Gronkowski	4	• •	TD-P
	20, Bolden	3		TD-R	25t, Brady-Lloyd	4		TD-P
	13, Ridley	3	• •	TD-P		•		101
	13, Ridley	4		TD-R				
	13, Bolden	4		TD-R				
	14, Bolden	4		TD-R				
@ SF	19, Gore		• • •	FG	53, A.Smith-V.Davis	1	•	FG
@ 3F	12. Hunter	2	• • •	TD-P	36, A.Smith-Crabtree	2	••	TD-P
	24, A.Smith	2	• • •	TD-P	43t, A.Smith-K.Williams	2	• •	
	31, Gore	2		TD-R	28t, A.Smith-Crabtree	2	• •	TD-P TD-P
			•					
	15, Kaepernick	3	•	TD-R	24, A.Smith-V.Davis	3	4	TD-R
	17, Gore	3		TD-P				
	10, Gore	4	• •	TD-R				
	II, Hunter	4	• •	TD-R				
	17, A.Smith	4	• •	TD-R				
	16t, Kaepernick	4	• •	TD-R				
	26, Hunter	4		TD-R				
4 @ ARI	17, Powell	2		TD-P	24, Kolb-Floyd	I .		Punt
	24, R.Johnson	2		Punt	28, Skelton-Fitzgerald	4		FGA
	I 5, Kolb	3		FG				
	18, Kolb	3	•	Punt				
	II, Stephens-Howling	4	•	Punt				
	I 2, Kolb	4	•	Punt				
	I I, Powell	4		INT				
	22, Kolb	4		FG				
v TEN	l 6t, C,Johnson	I		TD-R	29, Hasselbeck-Cook	2		TD-R
	83t, C.Johnson	I.		TD-R				
	25, C.Johnson	2		Punt				
	27, C.Johnson	4		TD-P				
@ HOU	10, Foster	I		Punt	39t, Schaub-Daniels	I	•	TD-P
-	II, Foster	I		Punt	24, Schaub-Casey	2	• •	FGA
	14, Foster	I.	•	TD-P	34, Schaub-A.Johnson	3		TD-R
	21, Foster	2	• •	FGA				
	19, Foster	4		Downs				
	43	10+ yard				27 20+ yard		

• or • • or • • • Indicates plays on same drive

2012 GOAL TO GO

OFFEI	NSE				DE	FE	NSE		
Date Opponent #	Qtr.	Result	(pts)	Date	Opponent	#	Qtr.	Resul	t (pts)
9/9 NYJ 1	3	TD	7	9/9	NYJ	1	4	TD	7
9/9 NYJ 2	4	TD	7	9/16	KC	1	2	FUM	0
9/16 KC 1	2	TD	7	9/16	KC	2	4	TD	7
9/23 CLE 1	1	TD	7	9/23	CLE	1	2	TD	7
9/23 CLE 2	4	EOG	0	9/30	NE	1	3	TD	7
9/30 NE 1	2	FUM	0	9/30	NE	2	4	TD	7
10/14 ARI 1	1	TD	7	10/7	SF	1	1	FG	3
10/14 ARI 2	3	TD	7	10/7	SF	2	3	TD	7
10/14 ARI 3	4	FG	3	10/7	SF	3	4	TD	7
10/21 TEN 1	1	TD	7	10/21	TEN	1	2	TD	7
				10/21		2	3	TD	7
				11/4	HOU	1	3	TD	7
				11/4	HOU	2	4	TD	7
2012 Breakdown:	7	10 times ir 7 touchdo 1 Field Go	wns	2012 Bri	eakdown:		11 to	nes insio uchdow Id Goal	
Scoring Percentage: Failed to Score: TD Percentage: FG Percentage:	2	30.0% (8 0 20.0% (2 0 70.0% (7 0 10.0% (1 0	of 10) of 10)	Scoring Failed to TD Perc FG Perc	entage:		7.7% 84.69	% (12 of 6 (1 of 13 % (11 of 6 (1 of 13	3) 13)

2012 INSIDE THE 20

OFFEI	-					NSE			
Date Opponent #			Date	Opponent				t (pts)	
9/9 NYJ 1	3 TD	7	9/9	NYJ	1	1	TD	7	
9/9 NYJ 2	4 TD	7	9/9	NYJ	2	2	FG	3	
9/16 KC 1	1 TD	7	9/9	NYJ	3	2	FG	3	
9/16 KC 2	2 TD	7	9/9	NYJ	4	3	TD	7	
9/16 KC 3	2 TD	7	9/9	NYJ	5	4	TD	7	
9/23 CLE 1	1 TD	7	9/16	KC	1	2	FUM	0	
9/23 CLE 2	2 FUM	0	9/16	KC	2	3	FG	3	
9/23 CLE 3	3 FG	3	9/16	KC	3	4	TD	7	
9/23 CLE 4	4 TD	7	9/23	CLE	1	2	TD	7	
9/23 CLE 5	4 EOG	0	9/30	NE	1	1	TD	7	
9/30 NE 1	2 FUM	0	9/30	NE	2	3	TD	7	
10/7 SF 1	2 FG	3	9/30	NE	3	3	TD	7	
10/14 ARI 1	1 TD	7	9/30	NE	4	4	TD	7	
10/14 ARI 2	3 TD	7	9/30	NE	5	4	TD	7	
10/14 ARI 3	4 FG	3	9/30	NE	6	4	FG	3	
10/21 TEN 1	1 TD	7	10/7	SF	1	1	FG	3	
10/21 TEN 2	2 FG	3	10/7	SF	2	3	TD	7	
10/21 TEN 3	3 TD	7	10/7	SF	3	4	TD	7	
11/4 HOU 1	2 MFG	0	10/7	SF	4	4	TD	7	
11/4 HOU 2	2 FG	3	10/7	SF	5	4	TD	7	
11/4 HOU 3	2 FG	3	10/14		1	2	TD	7	
			10/21	TEN	1	1	TD	7	
			10/21	TEN	2	2	TD	7	
			10/21	TEN	3	3	TD	7	
			10/21	TEN	4	4	TD	7	
			11/4	HOU	1	2	MFG	0	
			11/4	HOU	2	3	TD	7	
			11/4	HOU	3	4	TD	7	
2012 Breakdown:	21 times in	side	2012 E	reakdown:		28	times in	nside	
	11 touchdo	-					touchd		
	6 field goal	l				5 f	ield goa	ls	
Scoring Percentage:	81.0% (17	of 21)	Scoring	Percentage:		92	.9% (26 d	of 28)	
Failed to Score:	19.0% (4 o	of 21)	Failed	to Score:			1% (2 of		
TD Percentage:	52.4% (11			centage:			.0% (21 d		
FG Percentage:	28.6% (6 o	of 21)	FG Pe	centage:		17	.9% (5 0	of 28)	

THE LAST TIME...

PUNT RETURNED FOR A TD

By Bills: Leodis McKelvin vs. Kansas City Chiefs, 9/16/12 (88 yards) By Opponent: Jeremy Kerley at New York Jets, 9/9/12 (68 yards)

KICKOFF RETURNED FOR A TD

By Bills: Brad Smith vs. Tennessee Titans, 10/21/12 (89 yards) By Opponent: Glenn Holt vs. Cincinnati Bengals, 11/4/07 (100 yards)

INTERCEPTION RETURNED FOR A TD

By Bills: Jairus Byrd (37 yards) vs. Denver Broncos, 12/24/11 By Opponent: A. Cromartie (40 yards) at New York Jets, 9/9/12

AT LEAST TWO INTERCEPTIONS IN A GAME

By Bills: Jairus Byrd (2) at Arizona Cardinals, 10/14/12 By Opponent: Devin McCourty (2) vs. New England Patriots, 9/30/12

FUMBLE RETURNED FOR A TD

By Bills: Spencer Johnson vs. Denver Broncos (16 yards), 12/24/11 By Opponent: Shaun Ellis at New York Jets (11 yards), 12/14/08

PUNT BLOCKED

By Bills: Coy Wire at Miami Dolphins, 9/17/06 By Opponent: Chris Clemons at Miami Dolphins, 11/20/11

PUNT BLOCK RETURNED FOR A TD

By Bills: Jason Peters at Cincinnati Bengals, 12/19/04 (in end zone – Recovered own block of P Kyle Larson) By Opponent: Lex Hilliard at Miami Dolphins, 11/20/11 (in end zone – Chris Clemons blocked P Brian Moorman's punt)

FIELD GOAL BLOCKED

By Bills: Alex Carrington at Houston Texans, 11/4/12 By Opponent: Tyvon Branch vs. Oakland Raiders, 9/18/11

FIELD GOAL BLOCK RETURNED FOR TD

By Bills: Cornelius Bennett vs. Denver Broncos, 9/30/90 (80 yards after Nate Odomes blocked David Treadwell's att.) By Opponent: Lemar Parrish, Cincinnati Bengals, 11/8/70 (83 yards after Ken Riley blocked Grant Guthrie's att.)

EXTRA POINT BLOCKED

By Bills: Alex Carrington at San Diego Chargers, 12/11/11 By Opponent: Israel Idonije, vs. Chicago Bears, 11/7/10

EXTRA POINT MISSED/FAILED

By Bills: Missed – Jake Arians vs. Miami Dolphins, 11/25/02 (wide right) Failed- Steve Christie at Indianapolis Colts, 12/11/00 (thru holder's hands)

By Opponent: Missed- Doug Brien at Minnesota Vikings, 9/15/02 (2 times, both wide left) Failed- Pete Stoyanovich vs. Miami Dolphins, 9/26/93 (bobbled snap)

TWO POINT CONVERSION ATTEMPTED and SUCCESSFUL

By Bills: Ryan Fitzpatrick run vs. New York Jets, 11/6/11 By Opponent: Danny Woodhead run at New England Patriots, 1/2/12

TWO POINT CONVERSION FAILED

By Bills: Ryan Fitzpatrick pass intercepted vs. Miami Dolphins, 12/18/11 By Opponent: Shaun Hill pass to Brandon Pettigrew failed vs. Detroit Lions, 11/14/10

SAFETY RECORDED

By Bills: Chris Kelsay sacked QB Kevin Kolb in end zone at Arizona Cardinals, 10/14/12 By Opponent: Garrison Sanborn fumbles out of bounds in End Zone, 9/12/10 (intentional safety)

100 YARD INDIVIDUAL RUSHING GAME

By Bills: C.J. Spiller (123 yards) vs. Kansas City Chiefs, 9/16/12 By Opponent: Arian Foster (111 yards) at Houston Texans, 11/4/12

THE LAST TIME...

200 YARD INDIVIDUAL RUSHING GAME

By Bills: Fred Jackson (212 yards) vs. Indianapolis Colts, 1/3/10 By Opponent: Reggie Bush (203 yards) vs. Miami Dolphins, 12/18/11

TWO 100 YARD RUSHERS IN THE SAME GAME

By Bills: Fred Jackson (115 yards) and Marshawn Lynch (107 yards) vs. Miami Dolphins, 12/9/07 By Opponent: Stevan Ridley (106 yards) and Brandon Bolden (137 yards) vs. New England Patriots 9/30/12

100 YARD INDIVIDUAL RECEIVING GAME

By Bills: Stevie Johnson (116 yards) at San Diego Chargers, 12/11/11 By Opponent: Andre Johnson (118 yards) at Houston Texans, 11/4/12

200 YARD INDIVIDUAL RECEIVING GAME

By Bills: Lee Evans (265 yards) at Houston Texans, 11/19/06 By Opponent: Wes Welker (217 yards) vs. New England Patriots, 9/25/11

TWO 100 YARD RECEIVERS IN THE SAME GAME

By Bills: Steve Johnson (158 yards) and Lee Evans (105 yards) at Baltimore Ravens, 10/24/10 By Opponent: Michael Crabtree (113 yards) and Vernon Davis (106 yards) at San Francisco, 10/7/12

300+ YARD INDIVIDUAL PASSING GAME

By Bills: Ryan Fitzpatrick (350 yards) vs. New England Patriots, 9/30/12 By Opponent: Alex Smith (303 yards) at San Francisco, 10/7/12

FIVE TOUCHDOWNS RUSHING

By Bills: Cookie Gilchrist vs. New York Titans, 12/8/63 By Opponent: Never accomplished

AT LEAST FOUR TOUCHDOWNS RUSHING

By Bills: Willis McGahee at Seattle Seahawks, 11/28/04 By Opponent: Clarence Williams at San Diego Chargers, 9/16/79

AT LEAST THREE TOUCHDOWNS RUSHING

By Bills: Willis McGahee at Seattle Seahawks, 11/28/04 By Opponent: Ahmad Bradshaw (3) at New York Giants, 10/16/11

AT LEAST TWO TOUCHDOWNS RUSHING

By Bills: C.J. Spiller (2) vs. Kansas City, 9/16/12 By Opponents: Chris Johnson (2) and Jaime Harper (2) vs. Tennessee Titans, 10/21/12

FOUR TD RECEPTIONS

By Bills: Don Beebe vs. Pittsburgh Steelers, 9/8/91 By Opponents: Randy Moss vs. New England Patriots, 11/18/07

AT LEAST THREE TD RECEPTIONS

By Bills: Steve Johnson at Cincinnati Bengals, 11/21/10 By Opponents: Marvin Harrison at Indianapolis Colts, 9/23/01

AT LEAST TWO TD RECEPTIONS

By Bills: Scott Chandler (2) vs. New England Patriots 9/30/12 By Opponents: Dwayne Bowe (2) vs. Kansas City, 9/16/12

SIX TD PASSES

By Bills: Jim Kelly vs. Pittsburgh Steelers, 9/8/91 By Opponents: Daryle Lamonica, at Oakland Raiders, 10/19/69

AT LEAST FIVE TD PASSES

By Bills: Jim Kelly vs. Cincinnati Bengals, 10/21/91 By Opponent: Tom Brady vs. New England Patriots, 11/18/07

THE LAST TIME...

AT LEAST FOUR TD PASSES

By Bills: Ryan Fitzpatrick (4) vs. New England Patriots, 9/30/12 By Opponent: Mark Sanchez (4) at New York Jets, 11/27/11

AT LEAST THREE TD PASSES

By Bills: Ryan Fitzpatrick (3) vs. Tennessee Titans, 10/21/12 By Opponents: Alex Smith (3) at San Francisco, 10/7/12

LAST OVERTIME GAME

By Bills: 10/14/12 at Arizona Cardinals (19-16) W

WON IN OVERTIME

By Bills: 10/14/12 at Arizona Cardinals (19-16) By Opponent: 11/28/10 vs. Pittsburgh Steelers (16-19)

SHUTOUT RECORDED

By Bills: 10/30/11 vs. Washington Redskins (23-0) By Opponent: 12/28/08 vs. New England Patriots (13-0)

AT LEAST 200-YARDS RUSHING

By Bills: 201 vs. Kansas City, 9/16/12 By Opponent: 311 at San Francisco, 10/7/12

AT LEAST 300-YARDS RUSHING

By Bills: 315 vs. Atlanta Falcons, 11/22/92 By Opponent: 311 at San Francisco, 10/7/12

AT LEAST 400 NET YARDS PASSING

By Bills: 437 at Minnesota Vikings, 9/15/02 By Opponent: 422 at Atlanta Falcons, 12/23/01

AT LEAST 300 NET YARDS PASSING

By Bills: 340 vs. New England Patriots, 9/30/12 By Opponent: 310 at San Francisco, 10/7/12

AT LEAST 500 TOTAL YARDS

By Bills: 514 at Baltimore Ravens, 10/24/10 By Opponent: 621 at San Francisco, 10/7/12

AT LEAST 400 TOTAL YARDS

By Bills: 438 vs. New England Patriots, 9/30/12 By Opponent: 621 at San Francisco, 10/7/12

50 OR MORE POINTS

By Bills: 54 at Kansas City Chiefs, 11/23/08 By Opponent: 52 vs. New England Patriots, 9/30/12

40 OR MORE POINTS

By Bills: 40 vs. Denver Broncos, 12/24/11 By Opponent: 45 at San Francisco, 10/7/12

2012 TURNOVER ANALYSIS

		OFFENSIVE TURNO	/ERS		
Date	Opponent	Turnover	Yardline	Qtr.	Result (Pts.)
9/9	NYJ	INT	NYJ 47	1	TD (7)
9/9	NYJ	INT	BUF 47	1	TD (7)
9/9	NYJ	FUM	BUF 20	2	FG (3)
9/9	NYJ	INT	BUF 36	3	TD (7)
9/23	CLE	FUM	CLV 18	2	PUNT (0)
9/30	NE	INT	BUF 43	1	PUNT (0)
9/30	NE	INT	BUF 4	2	MFG (0)
9/30	NE	FUM	NE 4	2	EOH (0)
9/30	NE	FUM	BUF 37	4	TD (7)
9/30	NE	INT	BUF 15	4	TD (7)
9/30	NE	INT	BUF 20	4	FG (3)
10/7	SF	FUM	BUF 21	2	TD (7)
10/7	SF	INT	SF 20	3	TD (7)
10/14	ARI	FUM	BUF 24	1	FG (3)
10/21	TEN	FUM	BUF 41	3	TD (7)
10/21	TEN	INT	BUF 39	4	TD (7)
11/4	HOU	FUM	HOU 38	4	PUNT (0)
		DEFENSIVE TURNO	/ERS		
Date	Opponent	Turnover	Yardline	Qtr.	Result (Pts.)
9/9	NYJ	INT	NYJ 19	1	INT (0)
9/16	KC	FUM	KC 41	2	TD (7)
9/16	KC	FUM	BUF 1	2	EOH (0)
9/16	KC	INT	BUF 30	4	EOG (0)
9/23	CLE	INT	CLV 48	4	PUNT (0)
9/23	CLE	INT	CLV 32	4	EOG (0)
9/30	NE	FUM	NE 9	2	TD (7)
9/30	NE	FUM	NE 13	2	FUM (0)
10/7	SF	FUM	BUF 26	2	FUM (0)
10/14	ARI	INT	BUF 43	4	INT (0)
10/14	ARI	INT	ARI 29	ОТ	FG (3)
	ç	SPECIAL TEAMS TURN	IOVERS		
Date	Opponent	Turnover	Yardline	Qtr.	Result (Pts.)
	- ppononi				

2012 ETCs

- 3-5 Regular Season Record
 0-0 Postseason Games
 0-2 In AFC East Games
 1-0 In AFC North Games
 0-2 In AFC South Games
 1-0 In AFC West Games
 1-1 In NFC Games
- 3-0 When Yielding 20 Points or Less

2-1 When Led at Halftime 1-4 When Trailing at Halftime 0-0 When Tied at Halftime

1-1 When Buffalo has 100-Yard Rusher

- 0-4 When Opp. has 100-Yard Rusher
- 0-0 When Buffalo has 100-Yard Receiver
- 1-3 When Opp. has 100-Yard Receiver
- 0-1 When Buffalo has 300-Yard Passer
- 1-2 When Opp. has 300-Yard Passer

2012 INSTANT REPLAY

Buffalo has challenged <u>1</u> plays this season under the NFL's replay system.

Date	Орр.	Explanation	Result
10/14	ARI	Challenged the spot of the ball	Play was upheld

1-2 At Home
 2-3 On the Road
 2-4 Outdoors
 1-1 In Domed Stadiums
 2-2 On Grass

1-1 In 3-point or less Games
1-2 When Won Coin Toss
2-3 When Lost Coin Toss
2-0 When Scored First
1-5 When Opp. Scored First
1-0 In overtime games

2-3 When Scoring 21 Points or More

3-1 When Led at the End of 3rd Quarter
0-3 When Trailing at the End of 3rd Quarter
0-1 When Tied at the End of 3rd Quarter

REGULAR SEASON WEEK 1 - Bills 28, Jets 48 September 9, 2012 - MetLife Stadium - 79,088

The Buffalo Bills were defeated 48-28 in the 2012 regular season opener at the New York Jets in MetLife Stadium. Jets QB Mark Sanchez and Bills QB Ryan Fitzpatrick opened the contest by trading interceptions, before the Jets took control of the game and helped New York jump out to a 21-0 lead in the second quarter.

With RB Fred Jackson leaving the game in the second quarter due to injury, RB C.J. Spiller attempted to jumpstart the Buffalo offense by tallying a career-long 56-yard touchdown run.

Spiller, who became the 18th Bill to have a touchdown run of 50-plus yards, finished the day rushing for 169 yards - a career-high and the most by a Bills running back on kickoff weekend since O.J. Simpson tallied 175 yards in 1975.

Despite Spiller's big day, the Jets used a defensive touchdown, a punt return touchdown and a three touchdown day out of Sanchez to maintain the gap between themselves and the Bills. Jets WR/KR Jeremy Kerley's punt return touchdown in the second quarter marked the first time since 2000 that the Bills had conceded a touchdown off of a punt.

Sanchez finished the game going 19-of-27 for 266 yards, three touchdowns and an interception. Bills LB Bryan Scott was responsible for Sanchez's sole interception of the game, the eighth pick of Scott's career.

While Spiller highlighted the Buffalo offense for most of the day, Fitzpatrick found his rhythm mid-way through the second half connecting with TE Scott Chandler, WR Donald Jones and WR Stevie Johnson for touchdowns on three consecutive drives

Fitzpatrick finished the game throwing for 195 yards, three touchdowns and three interceptions while completing 18-of-32 passes.

TEAM	1	2	3	4	Final
BILLS	0	7	7	14	28
JETS	7	20	14	7	48

TEAM	QTR.	TIME	SCORING PLAY	DRIVE	SCORE	
NY	1	6:02	J. Kerley 12 yd. pass from M. Sanchez (N. Folk kick)	8-61, 3:49	0-7	RECEIVI
NY	2	14:53	S. Hill 33 yd. pass from M. Sanchez (N. Folk kick)	5-52, 2:31	0-14	BILLS: D
NY	2	12:40	J. Kerley 68 yd. punt return (N. Folk kick)		0-21	Johnson
BUF	2	9:06	C. Spiller 56 yd. run (R. Lindell kick)	7-80, 3:34	7-21	1 TD: D.
NY	2	1:57	N. Folk 25 yd. Field Goal	15-73, 7:09	7-24	,
NY	2	0:12	N. Folk 39 yd. Field Goal	7-32, 1:24	7-27	L. Smith
NY	3	13:41	A. Cromartie 40 yd. interception return (N. Folk kick)		7-34	JETS: S.
NY	3	9:38	S. Hill 17 yd. pass from M. Sanchez (N. Folk kick)	4-48, 2:10	7-41	68; J. Ke
BUF	3	4:26	S. Chandler 5 yd. pass from R. Fitzpatrick (R. Lindell kick)	9-77, 5:12	14-41	Cumberla
BUF	4	7:57	D. Jones 6 yd. pass from R. Fitzpatrick (R. Lindell kick)	13-96, 6:14	21-42	Schilens
BUF	4	5:58	S. Johnson 29 yd. pass from R. Fitzpatrick (R. Lindell kick)	5-41, 0:54	28-41	
NY	4	1:17	S. Greene 1 yd. run (N. Folk kick)	8-49, 4:41	28-48	

REGULAR SEASON WEEK 2 – Chiefs 17, Bills 35 September 16, 2012 - Ralph Wilson Stadium - 69,402

The Buffalo Bills notched their first win of the 2012 season by topping the Kansas City Chiefs 35-17 at Ralph Wilson Stadium in front of a sold-out crowd.

The Bills distanced themselves from the Chiefs early on, tallying a 21-0 lead midway through the second quarter. RB C.J. Spiller, fresh off winning the FedEx ground player of the week, led the attack for Buffalo.

Spiller found space early and often via the ground and through the air, running for 92 yards and two touchdowns on 11 carries and catching three passes for 47 yards in the first half to help the Bills build their lead.

Spiller went on to finish the game with 123 yards on 15 attempts via the ground, notching his second 100-yard game to open the season, becoming the fourth Bill to ever achieve the feat and the first player since Jim Brown in 1963 to average 10-plus yards per carry through the first two games of the season (min. 25 attempts). The Bills' defense made their mark by forcing three turnovers and tallying five sacks-all of which were

highlighted by a goal line stand to end the first half which sent the Bills into the locker room with a 21-0 lead.

Leading 28-3 midway through the third quarter, Buffalo PR/CB Leodis McKelvin put the game away for good by returning a punt back 88 yards to the house for a score. McKelvin's return marked the second longest punt return in Bills' history

DT Kyle Williams led the Bills' defensive effort, finding his way into the Chiefs' backfield and notching two sacks. On the turnover front, LB Bryan Scott and DE Mario Williams each picked up a fumble recovery, and FS Jairus Byrd picked off a Chiefs' QB Matt Cassel pass late in the fourth quarter to end the game.

Along with Spiller, QB Ryan Fitzpatrick helped lead the Buffalo offensive attack by finishing 10-of-19 for 178 yards and two touchdowns. WR Stevie Johnson and TE Scott Chandler were on the receiving end of the two Fitzpatrick touchdowns

TEAM			1	2	3	4	Final		
CHIEFS	S		0	0	3	14	17		
BILLS			7	14	14	0	35		
TEAM	QTR.	ТІМЕ	SCOR	NG PLAY				DRIVE	SCORE
BUF	1	2:01	C. Spill	ler 17 yd. rui	n (R. Lindel	kick)		11-84, 5:52	0-7
BUF	2	12:29	C. Spill	C. Spiller 5 yd. run (R. Lindell kick)				7-67, 2:55	0-14
BUF	2	3:29	S. Cha	ndler 10 yd.	pass from I	R. Fitzpatric	k (R. Lindell kick)	6-43, 3:29	0-21
KC	3	7:32	R. Suc	cop 33 yd. fi	eld goal			7-23, 3:33	3-21
BUF	3	5:35	St. Joh	nson 49 yd.	pass from I	R. Fitzpatric	k (R. Lindell kick)	4-80, 1:57	3-28
BUF	3	3:46	L. McK	elvin 88 yd.	punt return	(R. Lindell	kick)		3-35
KC	4	6:26	D. Bow	ve 33 yd. pas	ss from M. C	Cassel (R. S	Succop kick)	5-80, 2:13	10-35
KC	4	1:10	D. Bow	/e 2 yd. pass	s from M. Ca	assel (R. Si	uccop kick)	9-83, 2:51	17-35

BUF NY

First Downs	20	21
Rushes-Yards	26-195	36-118
Net Passing Yards	195	266
Total Net Yards	390	384
Passing (A-C-I)	32-18-3	27-19-1
Sacked by Opp.	0-0	0-0
Punts-Average	2-40.5	2-51.5
Fumbles-Lost	1-1	2-0
Penalties	6-34	5-34
Time of Poss.	28:42	31:18

RUSHING

BILLS: C. Spiller 14-169, 1 TD; F. Jackson 6-15: R. Fitzpatrick 2-8: T. Choice 4-3

JETS: S. Greene 27-94, 1 TD; T. Tebow 5-11; B. Powell 3-10; J. McKnight 1-3

PASSING

BILLS: R. Fitzpatrick 32-18, 3 TD, 3 INT **JETS**: M. Sanchez 27-19, 3 TD, 1 INT

/ING

D. Jones 5-41, 1 TD; S. n 4-55, 1 TD; S. Chandler 4-38, . Nelson 2-31; C. Spiller 2-25, า 1-5 S. Hill 5-89, 2 TD; S. Holmes 4erley 4-45, 1 TD; J. rland 3-33; B. Powell 1-16; C. s 1-8; D. Keller 1-7

KC BUF 25 15

Rushes-Yards	24-150	36-201
Net Passing Yards	272	178
Total Net Yards	422	379
Passing (A-C-I)	42-32-1	19-10-0
Sacked by Opp.	5-29	0-0
Punts-Average	7-44.7	7-49.9
Fumbles-Lost	3-2	1-0
Penalties	4-33	5-50
Time of Poss.	30:39	29:21

RUSHING

First Downs

CHIEFS: P. Hillis 11-60; S. Draughn 5-56; M. Cassel 2-25; J. Charles 6-3 BILLS: C. Spiller 15-123, 2 TD: T. Choice 8-37: R. Fitzpatrick 4-34: J. White 5-11: B. Smith 2-5; T. Thigpen 1-(-1); D. Dickerson 1-(-8)

PASSING

CHIEFS: M. Cassel 42-34, 301, 2 TD, 1 INT BILLS: R. Fitzpatrick 19-10, 178 yards, 2 TD

RECEIVING

CHIEFS: D. Bowe 8-102, 2 TD; D. McCluster 4-32; J. Baldwin 3-62; J. Charles 3-19; P. Hillis 2-25; K. Boss 1-29; S. Draughn 1-23; T. Moeaki 1-9 BILLS: C. Spiller 3-47; S. Johnson 2-56, 1 TD; S. Chandler 2-53, 1 TD; B. Smith 1-16; T. Graham 1-7; D. Jones 1-(-1)

					EK 3 – Bills 24, Brow and Browns Stadiun				BUF	CLE
Cleveland Brown The E interception of th Cleveland and m Buffalo's first touchdown was take it 32 yards f After game in the first With S heading into the Cleveland QB Buffal	s Stadium ills relied o e year and ove their o o got off to two drives. followed b or his fourth he Bills sna quarter du Spiller out, i fourth quar andon Wee o's defensi s of his Bills	notched the in front of a n Stevie Joh LB Bryan S verall recorc a fast start d The first sc y Fitzpatrick h score of th agged the e e to a should the Browns ter before F eden to seal ve line gene s career, DE	ir second v crowd of 66 nnson's thir cott's secon d to 2-1. early in the ore marked finding RB ne season. arly lead, th der injury. mounted a itzpatrick co the Bills vio rated consi Mark Ande	rictory of th 9,353 fans d touchdoo nd pick of s first quarte WR T.J. (C.J. Spille ne moment 14-3 run ir connected v ctory. istent pres	ne season with a 24-14	4 victory over the Cle ason, Leodis McKelv uarter to help Buffalo ouchdown reception. Spiller to find some c d when Spiller was fo quarters to bring the elvin and Scott each ame, with DE Mario V	vin's first pull away from to-back touchdowns . Graham's open space and orced to leave the em within three picked off Williams notching	First Downs Rushes-Yards Net Passing Yards Total Net Yards Passing (A-C-I) Sacked by Opp. Punts-Average Fumbles-Lost Penalties Time of Poss. RUSHING BILLS : T. Choice 20 J. White 2-15; R. Fit Smith 2-6 BROWS : T. Richard Ogbonnaya 1-6	zpatrick 6-1	10; B.
TEAM	1	2	3	4	Final			PASSING BILLS: R. Fitzpatric	k 35-22 20	18 vards 3
BILLS BROWNS	14 0	0 7	3 7	7 0	24 14			TD		io yalao, o
BROWNO	Ū	,	,	0	17			BROWNS: B. Weed	en 43-27, 2	237 yards,
TEAM QTR. TI	ME SCOR	ING PLAY				DRIVE	SCORE	1 TD, 2 INT		
					R. Lindell kick)	8-58, 4:21	7-0	RECEIVING		
BUF 1 5:0 CLE 2 2:	•	nardson 6 yd.		• •	R. Lindell kick)	4-49, 1:53 9-67, 4:41	14-0 14-7	BILLS: S. Johnson	7-61, 1 TD;	D. Jones
		dell 37 rd. fiel				9-51, 4:22	17-7	5-42; T. Graham 3-2	24, 1 TD; C.	. Spiller 2-
CLE 3 2:2	7 T. Ben	jamin 22 yd.	pass from B	8. Weeden	(P. Dawson kick)	13-80, 4:38	17-14	42, 1 TD; S. Chandle	er 2-22; T.	Choice 2-
BUF 4 9:0	Jo S. Jon	nson 9 ya. pa	ass nom R. I	птратиск	(R. Lindell kick)	10-68, 5:27	24-14	8; C. McIntyre 1-9 BROWNS: T. Richa Cameron 5-45; B. W Gordon 3-40; C. Ogl	atson 4-15/	5; J. -14; T.
								Benjamin 2-44, 1 TE Cribs 1-24; M. Mass	-	-
					EK 4 – Patriots 52, B			•	-	-
Stadium in front o Buffal scores in the first to the house to p From Tom Brady leadii The P	of a sold-ou o carried a half. WR I ut the Bills there it was ng the Patri atriots rush	Septer record fell to the crowd. 14-7 lead in Donald Jone up 21-7. s all New En iots offense hing attack h	mber 30, 20 o 2-2 after I to halftime s stretched gland, with to 35 straig elped pave	012 – Ralp being defe after TE S that lead the Patrio pht points to the way fo	bh Wilson Stadium – ated by the New Engle cott Chandler and QE early in the third quart ts defense forcing thre o put the game out of or Brady throughout th	70,684 and Patriots 52-28 at Ryan Fitzpatrick cor er by taking a Fitzpat be Buffalo second ha the Bills reach.	nnected for two trick pass 68 yards If turnovers and QB	•	aquoi 1-14	
Stadium in front of Buffal scores in the first to the house to p From Tom Brady leadii The P Brandon Bolden Fitzpa scores, Fitzpatric Kelly in 1991 of WR/Q fourth quarter tha	of a sold-ou o carried a half. WR I ut the Bills there it was og the Patri atriots rush combining trick finishe k has tallie 1 touchdow B Brad Sm t ended the	Septer record fell to tt crowd. 14-7 lead in Donald Jone up 21-7. s all New En iots offense ning attack h for 243 yard ed the day g d 12 touchd wms in the B hith was the le Patriots' 33	mber 30, 24 o 2-2 after l to halftime s stretched gland, with to 35 straig elped pave is and three oing 22-for- owns throu ills first foul recipient of 5-point run.	012 – Ralp being defe after TE S that lead the Patrio pht points to the way fo a touchdow -39 with 35 gh the Bills r games of Fitzpatrick	bh Wilson Stadium – hated by the New Engl cott Chandler and QE early in the third quart ts defense forcing thre o put the game out of or Brady throughout th vns. 50 yards, four touchdo s' first four games, ecl	70,684 and Patriots 52-28 at Ryan Fitzpatrick cor er by taking a Fitzpat ee Buffalo second ha the Bills reach. le game, with RB Ste wns and four intercel ipsing a franchise read day, a 35 yard pass r	nnected for two trick pass 68 yards alf turnovers and QB evan Ridley and RB ptions. With his four cord set by QB Jim midway through the	Cribs 1-24; M. Mass First Downs Rushes-Yards Net Passing Yards Total Net Yards Passing (A-C-I) Sacked by Opp. Punts-Average Fumbles-Lost Penalties Time of Poss. RUSHING PATRIOTS : B. Bolder Ridley 22-106, 2 TD; Vereen 1-0 BILLS : C. Spiller 8-33	NE 33 40-247 333 580 36-22-0 1-7 3-39.7 3-2 1-10 30:47 n 16-137, 1 T. Brady 1-4 3; F. Jackso	BUF 19 27-98 340 438 39-22-4 3-10 5-41.8 3-2 3-17 29:13 TD; S. 4, 1 TD; S. n 13-29; R.
Stadium in front of Buffal scores in the first to the house to p From Tom Brady leadi The P Brandon Bolden Fitzpa scores, Fitzpatric Kelly in 1991 of WR/Q fourth quarter tha Defen	of a sold-ou o carried a half. WR I ut the Bills there it was og the Patri atriots rush combining trick finishe k has tallie 1 touchdow B Brad Sm t ended the sively for B	Septer record fell to it crowd. 14-7 lead in Donald Jone up 21-7. s all New En iots offense ning attack h for 243 yard ed the day g d 12 touchd wns in the B with was the i e Patriots' 33 auffalo, S Jai	mber 30, 24 o 2-2 after l to halftime s stretched gland, with to 35 straig elped pave ls and three oing 22-for- owns throu ills first four recipient of 5-point run. irus Byrd hi	012 – Ralp being defe after TE S that lead the Patrio the Patrio the Patrio the way fo touchdow -39 with 35 gh the Bills r games of Fitzpatrick	bh Wilson Stadium – ated by the New Engl cott Chandler and QE early in the third quart ts defense forcing thre o put the game out of or Brady throughout th ms. 50 yards, four touchdo s' first four games, ecl a season. c's fourth strike of the	70,684 and Patriots 52-28 at Ryan Fitzpatrick cor er by taking a Fitzpat ee Buffalo second ha the Bills reach. ee game, with RB Ste wns and four interce ipsing a franchise rea day, a 35 yard pass r career high two fumb	nnected for two trick pass 68 yards alf turnovers and QB evan Ridley and RB ptions. With his four cord set by QB Jim midway through the	Cribs 1-24; M. Mass First Downs Rushes-Yards Net Passing Yards Total Net Yards Passing (A-C-I) Sacked by Opp. Punts-Average Fumbles-Lost Penalties Time of Poss. RUSHING PATRIOTS : B. Boldel Ridley 22-106, 2 TD; Vereen 1-0	NE 33 40-247 333 580 36-22-0 1-7 3-39.7 3-2 1-10 30:47 n 16-137, 1 T. Brady 1-4 3; F. Jackso	BUF 19 27-98 340 438 39-22-4 3-10 5-41.8 3-2 3-17 29:13 TD; S. 4, 1 TD; S. n 13-29; R.
Stadium in front of Buffal scores in the first to the house to p From Tom Brady leadii The P Brandon Bolden Fitzpa scores, Fitzpatric Kelly in 1991 of WR/Q fourth quarter tha Defen and recovering of TEAM PATRIOTS	of a sold-ou o carried a half. WR I ut the Bills there it was ng the Patri atriots rush combining trick finishe k has tallie 1 touchdow B Brad Sm t ended the sively for B me. LB Nick 1 7	Septen record fell to it crowd. 14-7 lead in Oonald Jone up 21-7. s all New En iots offense ning attack h for 243 yard ed the day g d 12 touchd wns in the B lith was the i e Patriots' 3: Suffalo, S Jai k Barnett als 2 0	mber 30, 24 o 2-2 after l to halftime s stretched gland, with to 35 straig elped pave ls and three oing 22-for- owns throu ills first four recipient of 5-point run. irus Byrd hi to tallied 15 3 14	012 – Ralp being defe after TE S that lead the Patrio the Patrio t	ated by the New Engl cott Chandler and QE early in the third quart ts defense forcing thre o put the game out of or Brady throughout th vns. 50 yards, four touchdo s' first four games, ecl a season. c's fourth strike of the the effort by forcing a es for the Bills, tying h <u>Final</u> 52	70,684 and Patriots 52-28 at Ryan Fitzpatrick cor er by taking a Fitzpat ee Buffalo second ha the Bills reach. ee game, with RB Ste wns and four interce ipsing a franchise rea day, a 35 yard pass r career high two fumb	nnected for two trick pass 68 yards alf turnovers and QB evan Ridley and RB ptions. With his four cord set by QB Jim midway through the	Cribs 1-24; M. Mass First Downs Rushes-Yards Net Passing Yards Total Net Yards Passing (A-C-I) Sacked by Opp. Punts-Average Fumbles-Lost Penalties Time of Poss. RUSHING PATRIOTS: B. Bolder Ridley 22-106, 2 TD; Vereen 1-0 BILLS: C. Spiller 8-33; Fitzpatrick 3-14; T. CH PASSING PATRIOTS: T. Brady	NE 33 40-247 333 580 36-22-0 1-7 3-39.7 3-2 1-10 30:47 n 16-137, 1 T. Brady 1-4 3; F. Jackson noice 2-14; s	BUF 19 27-98 340 438 39-22-4 3-10 5-41.8 3-2 3-17 29:13 TD; S. 4, 1 TD; S. In 13-29; R. J. White 1-8
Stadium in front of Buffal scores in the first to the house to p From Tom Brady leadii The P Brandon Bolden Fitzpa scores, Fitzpatric Kelly in 1991 of WR/Q fourth quarter tha Defen and recovering of TEAM	of a sold-ou o carried a half. WR L ut the Bills there it was ng the Patri atriots rush combining trick finishe k has tallie 1 touchdow B Brad Sm t ended the sively for B ne. LB Nick	Septer record fell to it crowd. 14-7 lead in Oonald Jone up 21-7. s all New En iots offense ning attack h for 243 yard ad the day g d 12 touchd wns in the B lith was the i e Patriots' 3: Suffalo, S Jai k Barnett als	mber 30, 24 o 2-2 after I to halftime s stretched gland, with to 35 straig elped pave ls and three oing 22-for- owns throu ills first four recipient of 5-point run. irus Byrd hi to tallied 15 3	012 – Ralp being defe after TE S that lead of the Patrio the Patri	bh Wilson Stadium – ated by the New Engl cott Chandler and QE early in the third quart ts defense forcing thre o put the game out of or Brady throughout th yns. 30 yards, four touchdo s' first four games, ecl a season. c's fourth strike of the the effort by forcing a es for the Bills, tying h Final	70,684 and Patriots 52-28 at Ryan Fitzpatrick cor er by taking a Fitzpat ee Buffalo second ha the Bills reach. ee game, with RB Ste wns and four interce ipsing a franchise rea day, a 35 yard pass r career high two fumb	nnected for two trick pass 68 yards alf turnovers and QB evan Ridley and RB ptions. With his four cord set by QB Jim midway through the	Cribs 1-24; M. Mass First Downs Rushes-Yards Net Passing Yards Total Net Yards Passing (A-C-I) Sacked by Opp. Punts-Average Fumbles-Lost Penalties Time of Poss. RUSHING PATRIOTS : B. Boldel Ridley 22-106, 2 TD; Vereen 1-0 BILLS : C. Spiller 8-33 Fitzpatrick 3-14; T. CH PASSING	NE 33 40-247 333 580 36-22-0 1-7 3-39.7 3-2 1-10 30:47 n 16-137, 1 T. Brady 1-2 3; F. Jackso noice 2-14; 36-22, 340	BUF 19 27-98 340 438 39-22-4 3-10 5-41.8 3-2 3-17 29:13 TD; S. 4, 1 TD; S. I. White 1-8 yards, 3
Stadium in front of Buffal scores in the first to the house to p From Tom Brady leadii The P Brandon Bolden Fitzpa scores, Fitzpatric Kelly in 1991 of WR/Q fourth quarter tha Defen and recovering of TEAM PATRIOTS	of a sold-ou o carried a half. WR I ut the Bills there it was og the Patri atriots rush combining trick finishe k has tallie t touchdow B Brad Sm it ended the sively for B ne. LB Nick 1 7 0	Septen record fell to the crowd. 14-7 lead in Donald Jone up 21-7. s all New En iots offense ining attack h for 243 yard dot the day g dot 12 touchd which was the le e Patriots' 3: suffalo, S Jai k Barnett als 2 0 14	mber 30, 24 o 2-2 after l to halftime s stretched gland, with to 35 straig elped pave ls and three oing 22-for- owns throu ills first four recipient of 5-point run. irus Byrd hi to tallied 15 3 14	012 – Ralp being defe after TE S that lead the Patrio the Patrio t	ated by the New Engl cott Chandler and QE early in the third quart ts defense forcing thre o put the game out of or Brady throughout th vns. 50 yards, four touchdo s' first four games, ecl a season. c's fourth strike of the the effort by forcing a es for the Bills, tying h <u>Final</u> 52	70,684 and Patriots 52-28 at Ryan Fitzpatrick cor er by taking a Fitzpat ee Buffalo second ha the Bills reach. le game, with RB Ste wns and four interce ipsing a franchise rea day, a 35 yard pass r career high two fumb his career high.	nnected for two trick pass 68 yards alf turnovers and QB evan Ridley and RB ptions. With his four cord set by QB Jim midway through the oles in the first half	Cribs 1-24; M. Mass First Downs Rushes-Yards Net Passing Yards Total Net Yards Passing (A-C-I) Sacked by Opp. Punts-Average Fumbles-Lost Penalties Time of Poss. RUSHING PATRIOTS : B. Bolder Ridley 22-106, 2 TD; Vereen 1-0 BILLS : C. Spiller 8-33 Fitzpatrick 3-14; T. CH PASSING PATRIOTS : T. Brady TD	NE 33 40-247 333 580 36-22-0 1-7 3-39.7 3-2 1-10 30:47 n 16-137, 1 T. Brady 1-2 3; F. Jackso noice 2-14; 36-22, 340	BUF 19 27-98 340 438 39-22-4 3-10 5-41.8 3-2 3-17 29:13 TD; S. 4, 1 TD; S. I. White 1-8 yards, 3
Stadium in front of Buffal scores in the first to the house to p From Tom Brady leadii The P Brandon Bolden Fitzpa scores, Fitzpatric Kelly in 1991 of WR/Q fourth quarter tha Defen and recovering of TEAM PATRIOTS BILLS	of a sold-ou o carried a half. WR I ut the Bills there it was og the Patri atriots rush combining trick finishe k has tallie B Brad Sm t ended the sively for B ne. LB Nick 1 7 0 ME SCORI 9 S. Ridl	Septer record fell to the crowd. 14-7 lead in Donald Jone up 21-7. s all New En iots offense ining attack h for 243 yard ed the day g d 12 touchd why sin the B with was the fe e Patriots' 3: buffalo, S Jai k Barnett als 2 0 14 ING PLAY ey 6 yd. run (mber 30, 24 o 2-2 after I to halftime s stretched gland, with to 35 straig elped pave ls and three oing 22-for- showns throu ills first four recipient of 5-point run. rus Byrd hi to tallied 15 3 14 7 (S. Gostkow	012 – Ralp being defe after TE S that lead the Patrio pht points to the way fo e touchdow -39 with 35 gh the Bills r games of Fitzpatrick ghlighted to total tackl 4 31 7	ated by the New Engl action to the third quart to the third quart ts defense forcing thre o put the game out of or Brady throughout th ms. 50 yards, four touchdo s' first four games, ecl a season. t's fourth strike of the the effort by forcing a es for the Bills, tying h Final 52 28	70,684 and Patriots 52-28 at Ryan Fitzpatrick cor er by taking a Fitzpat ee Buffalo second ha the Bills reach. ee game, with RB Ste wns and four interce ipsing a franchise rea day, a 35 yard pass r career high two fumb	nnected for two trick pass 68 yards alf turnovers and QB evan Ridley and RB ptions. With his four cord set by QB Jim midway through the	Cribs 1-24; M. Mass First Downs Rushes-Yards Net Passing Yards Total Net Yards Passing (A-C-I) Sacked by Opp. Punts-Average Fumbles-Lost Penalties Time of Poss. RUSHING PATRIOTS : B. Bolder Ridley 22-106, 2 TD; Vereen 1-0 BILLS : C. Spiller 8-33 Fitzpatrick 3-14; T. CH PASSING PATRIOTS : T. Brady TD BILLS : R. Fitzpatrick TD, 4 INT	NE 33 40-247 333 580 36-22-0 1-7 3-39.7 3-2 1-10 30:47 n 16-137, 1 T. Brady 1-2 3; F. Jackso noice 2-14; 36-22, 340	BUF 19 27-98 340 438 39-22-4 3-10 5-41.8 3-2 3-17 29:13 TD; S. 4, 1 TD; S. I. White 1-8 yards, 3
Stadium in front of Buffal scores in the first to the house to p From Tom Brady leadii The P Brandon Bolden Fitzpa scores, Fitzpatric Kelly in 1991 of 2 WR/Q fourth quarter tha Defen and recovering of TEAM PATRIOTS BILLS TEAM QTR. TII NE 1 6:4 BUF 2 9:4	of a sold-ou o carried a half. WR I ut the Bills there it was og the Patri atriots rush combining trick finishe k has tallie t touchdov B Brad Sm t ended the sively for B ne. LB Nick 1 7 0 ME SCORI 19 S. Ridli 3 S. Cha	Septer record fell to the crowd. 14-7 lead in Donald Jone up 21-7. s all New En iots offense ing attack h for 243 yard dot the day g dot 12 touchd where in the B with was the fell e Patriots' 3: suffalo, S Jais k Barnett als 2 0 14 ING PLAY ey 6 yd. run (indler 24 yd. j	mber 30, 24 o 2-2 after I to halftime s stretched gland, with to 35 straig elped pave ls and three oing 22-for- ing 22-for- owns throu ills first four recipient of 5-point run. rus Byrd hi to tallied 15 3 14 7 (S. Gostkow pass from R	012 – Ralp being defe after TE S that lead the Patrio pht points to the way fo e touchdow -39 with 35 gh the Bills r games of Fitzpatrick ghlighted to total tackl 4 31 7 ski kick)	ated by the New Engl ated by the New Engl cott Chandler and QE early in the third quart ts defense forcing thre o put the game out of or Brady throughout th ms. 50 yards, four touchdo ' a season. c's fourth strike of the the effort by forcing a es for the Bills, tying h Final 52 28 k (R. Lindell kick)	70,684 and Patriots 52-28 at Ryan Fitzpatrick cor er by taking a Fitzpat ee Buffalo second ha the Bills reach. le game, with RB Ste wns and four intercel josing a franchise rea day, a 35 yard pass r career high two fumb is career high. DRIVE 7-90, 3:07 1-24, 0:08	nnected for two trick pass 68 yards alf turnovers and QB evan Ridley and RB ptions. With his four cord set by QB Jim midway through the oles in the first half SCORE 7-0 7-7	Cribs 1-24; M. Mass First Downs Rushes-Yards Net Passing Yards Total Net Yards Passing (A-C-I) Sacked by Opp. Punts-Average Fumbles-Lost Penalties Time of Poss. RUSHING PATRIOTS : B. Bolder Ridley 22-106, 2 TD; Vereen 1-0 BILLS : C. Spiller 8-33 Fitzpatrick 3-14; T. CH PASSING PATRIOTS : T. Brady TD BILLS : R. Fitzpatrick	NE 33 40-247 333 580 36-22-0 1-7 3-39.7 3-2 1-10 30:47 n 16-137, 1 T. Brady 1-2 3; F. Jackso noice 2-14; , 36-22, 340 39-22, 350	BUF 19 27-98 340 438 39-22-4 3-10 5-41.8 3-2 3-17 29:13 TD; S. 4, 1 TD; S. I. White 1-8 yards, 3 yards, 4
Stadium in front of Buffal scores in the first to the house to p From Tom Brady leadin The P Brandon Bolden Fitzpa scores, Fitzpatric Kelly in 1991 of 2 WR/Q fourth quarter tha Defen and recovering of TEAM PATRIOTS BILLS TEAM QTR. TII NE 1 6:2 BUF 2 9:4 BUF 2 3:3	of a sold-ou o carried a half. WR I ut the Bills there it was og the Patri atriots rush combining trick finishe k has tallie 1 touchdov B Brad Sm tt ended the sively for B ne. LB Nick 1 7 0 ME SCORI 19 S. Ridli 13 S. Cha 30 S. Cha	Septer record fell to the crowd. 14-7 lead in Donald Jone up 21-7. s all New En iots offense ining attack h for 243 yard ed the day g d 12 touchd why sin the B ith was the fe e Patriots' 3: buffalo, S Jai k Barnett als 2 0 14 ING PLAY ey 6 yd. run (indler 24 yd. j	mber 30, 24 o 2-2 after I to halftime s stretched gland, with to 35 straig elped pave ls and three oing 22-for- strou ills first four recipient of 5-point run. rus Byrd hi to tallied 15 3 14 7 (S. Gostkow pass from R pass from R	012 – Ralp being defe after TE S that lead of the Patrio pht points to the way fo e touchdow -39 with 35 gh the Bills r games of Fitzpatrick ghlighted to total tackl 4 31 7 ski kick) the Fitzpatrick the fitzpatrick the fitzpatrick the fitzpatrick the fitzpatrick the fitzpatrick	bh Wilson Stadium – ated by the New Engl icott Chandler and QE early in the third quart ts defense forcing thre o put the game out of or Brady throughout th ms. 50 yards, four touchdo s' first four games, ecl a season. c's fourth strike of the the effort by forcing a es for the Bills, tying h Final 52 28 k (R. Lindell kick) k (R. Lindell kick)	70,684 and Patriots 52-28 at Ryan Fitzpatrick cor er by taking a Fitzpat ee Buffalo second ha the Bills reach. le game, with RB Ste wms and four intercept ipsing a franchise read day, a 35 yard pass r career high two fumb his career high. DRIVE 7-90, 3:07 1-24, 0:08 5-68, 2:12	nnected for two trick pass 68 yards alf turnovers and QB evan Ridley and RB ptions. With his four cord set by QB Jim midway through the oles in the first half SCORE 7-0 7-7 7-14	Cribs 1-24; M. Mass First Downs Rushes-Yards Net Passing Yards Total Net Yards Passing (A-C-I) Sacked by Opp. Punts-Average Fumbles-Lost Penalties Time of Poss. RUSHING PATRIOTS : B. Boldet Ridley 22-106, 2 TD; Vereen 1-0 BILLS : C. Spiller 8-33 Fitzpatrick 3-14; T. CH PASSING PATRIOTS : T. Brady TD BILLS : R. Fitzpatrick TD, 4 INT RECEIVING PATRIOTS : W. Welkt Gronkowski 5-104, 1	NE 33 40-247 333 580 36-22.0 1-7 3-39.7 3-2 1-10 30:47 n 16-137, 1 T. Brady 1-4 3; F. Jackson noice 2-14; was a served and	BUF 19 27-98 340 438 39-22-4 3-10 5-41.8 3-2 3-17 29:13 TD; S. 4, 1 TD; S. In 13-29; R. J. White 1-8 yards, 3 yards, 4 d 3-50, 1
Stadium in front of Buffal scores in the first to the house to p From Tom Brady leadin The P Brandon Bolden Fitzpa scores, Fitzpatric Kelly in 1991 of 2 WR/Q fourth quarter tha Defen and recovering of TEAM PATRIOTS BILLS TEAM QTR. TII NE 1 6:2 BUF 2 9:2 BUF 2 3:1	of a sold-ou o carried a half. WR I ut the Bills there it was og the Patri atriots rush combining trick finishe k has tallie 1 touchdov B Brad Sm t ended the sively for B ne. LB Nick 1 7 0 ME SCORI 19 S. Ridl 13 S. Cha 30 S. Cha 30 S. Cha 30 S. Cha	Septer record fell to the crowd. 14-7 lead in Donald Jone up 21-7. s all New En iots offense ining attack h for 243 yard ed the day g d 12 touchd why sin the B ith was the fe e Patriots' 33 buffalo, S Jai k Barnett als 2 0 14 ING PLAY ey 6 yd. run (indler 24 yd. j indler 20 yd. j es 68 yd. pas	mber 30, 24 o 2-2 after I to halftime s stretched gland, with to 35 straig elped pave ls and three oing 22-for- strou ills first four recipient of 5-point run. rus Byrd hi to tallied 15 3 14 7 (S. Gostkow pass from R pass from R ss from R. Fi	012 – Ralp being defe after TE S that lead the Patrio pht points to the way fo e touchdow -39 with 35 gh the Bills r games of Fitzpatrick ghlighted to total tackl 4 31 7 ski kick) E Fitzpatrick Fitzpatrick Fitzpatrick Fitzpatrick	bh Wilson Stadium – ated by the New Engl icott Chandler and QE early in the third quart ts defense forcing thre o put the game out of or Brady throughout th ms. 50 yards, four touchdo s' first four games, ecl a season. t's fourth strike of the the effort by forcing a es for the Bills, tying h Final 52 28 k (R. Lindell kick) k (R. Lindell kick) R. Lindell kick)	70,684 and Patriots 52-28 at Ryan Fitzpatrick cor er by taking a Fitzpat ee Buffalo second ha the Bills reach. le game, with RB Ste wms and four intercep ipsing a franchise rea day, a 35 yard pass r career high two fumb his career high. DRIVE 7-90, 3:07 1-24, 0:08 5-68, 2:12 5-83, 2:37	nnected for two trick pass 68 yards alf turnovers and QB evan Ridley and RB ptions. With his four cord set by QB Jim midway through the oles in the first half SCORE 7-0 7-7 7-14 7-21	Cribs 1-24; M. Mass First Downs Rushes-Yards Net Passing Yards Total Net Yards Passing (A-C-I) Sacked by Opp. Punts-Average Fumbles-Lost Penalties Time of Poss. RUSHING PATRIOTS : B. Boldeel Ridley 22-106, 2 TD; Vereen 1-0 BILLS : C. Spiller 8-33 Fitzpatrick 3-14; T. CH PASSING PATRIOTS : T. Brady TD BILLS : R. Fitzpatrick TD, 4 INT RECEIVING PATRIOTS : W. Welke Gronkowski 5-104, 1 TD; D. Woodhead 2-2	NE 33 40-247 333 580 36-22-0 1-7 3-39.7 3-2 1-10 30:47 n 16-137, 1 T. Brady 1-2 3; F. Jackson hoice 2-14; , 36-22, 340 39-22, 350 er 9-129; R. TD; B. Lloyo 23, 1 TD; D.	BUF 19 27-98 340 438 39-22-4 3-10 5-41.8 3-2 3-17 29:13 TD; S. 4, 1 TD; S. In 13-29; R. J. White 1-8 yards, 3 yards, 4 d 3-50, 1
Stadium in front of Buffal scores in the first to the house to p From Tom Brady leadin The P Brandon Bolden Fitzpa scores, Fitzpatric Kelly in 1991 of 2 WR/Q fourth quarter tha Defen and recovering of TEAM PATRIOTS BILLS TEAM QTR. TII NE 1 6:2 BUF 2 9:4 BUF 2 3:3	of a sold-ou o carried a half. WR I ut the Bills there it was og the Patri atriots rush combining trick finishe k has tallie 1 touchdow B Brad Sm t ended the sively for B ne. LB Nick 1 7 0 ME SCORI 19 S. Ridl 13 S. Cha 30 S. Cha 30 S. Cha 30 D. Jone 0 D. Woo	Septer record fell to the crowd. 14-7 lead in Donald Jone up 21-7. s all New En iots offense ining attack h for 243 yard ed the day g d 12 touchd why sin the B ith was the fe e Patriots' 33 buffalo, S Jai k Barnett als 2 0 14 ING PLAY ey 6 yd. run (indler 24 yd. j indler 20 yd. j es 68 yd. pas	mber 30, 24 o 2-2 after I to halftime s stretched gland, with to 35 straig elped pave land, with to 35 straig elped pave is and three oing 22-for- owns throu ills first four recipient of 5-point run. rus Byrd hi to tallied 15 3 14 7 (S. Gostkow pass from R pass from R is from R. Fi I. pass from	012 – Ralp being defe after TE S that lead of the Patrio the Patrio the Patrio the way fo e touchdow -39 with 35 gh the Bills r games of Fitzpatrick ghlighted t total tackl 4 31 7 ski kick) . Fitzpatrick Fitzpatrick Fitzpatrick Fitzpatrick Fitzpatrick Fitzpatrick Fitzpatrick Fitzpatrick Fitzpatrick Fitzpatrick Fitzpatrick Fitzpatrick Fitzpatrick Fitzpatrick Fitzpatrick	bh Wilson Stadium – ated by the New Engl icott Chandler and QE early in the third quart ts defense forcing thre o put the game out of or Brady throughout th ms. 50 yards, four touchdo s' first four games, ecl a season. c's fourth strike of the the effort by forcing a es for the Bills, tying h Final 52 28 k (R. Lindell kick) k (R. Lindell kick)	70,684 and Patriots 52-28 at Ryan Fitzpatrick cor er by taking a Fitzpat ee Buffalo second ha the Bills reach. le game, with RB Ste wms and four intercept ipsing a franchise read day, a 35 yard pass r career high two fumb his career high. DRIVE 7-90, 3:07 1-24, 0:08 5-68, 2:12	nnected for two trick pass 68 yards alf turnovers and QB evan Ridley and RB ptions. With his four cord set by QB Jim midway through the oles in the first half SCORE 7-0 7-7 7-14	Cribs 1-24; M. Mass First Downs Rushes-Yards Net Passing Yards Total Net Yards Passing (A-C-I) Sacked by Opp. Punts-Average Fumbles-Lost Penalties Time of Poss. RUSHING PATRIOTS : B. Bolder Ridley 22-106, 2 TD; Vereen 1-0 BILLS : C. Spiller 8-33 Fitzpatrick 3-14; T. CH PASSING PATRIOTS : T. Brady TD BILLS : R. Fitzpatrick TD, 4 INT RECEIVING PATRIOTS : W. Welke Gronkowski 5-104, 1 TD; D. Woodhead 2-2 B. Bolden 1-11; S. Vel	NE 33 40-247 333 580 36-22-0 1-7 3-39.7 3-2 1-10 30:47 n 16-137, 1 T. Brady 1-2 3; F. Jackson noice 2-14; , 36-22, 340 39-22, 350 er 9-129; R. TD; B. Lloyo 23, 1 TD; D. breen 1-5	BUF 19 27-98 340 438 39-22-4 3-10 5-41.8 3-2 3-17 29:13 TD; S. 4, 1 TD; S. In 13-29; R. J. White 1-8 yards, 3 yards, 4 d 3-50, 1 Fells 1-18;
Stadium in front of Buffal scores in the first to the house to p From Tom Brady leadin The P Brandon Bolden Fitzpa scores, Fitzpatric Kelly in 1991 of f WR/C fourth quarter tha Defen and recovering of TEAM PATRIOTS BILLS TEAM QTR. TH NE 1 6:2 BUF 2 9:2 BUF 2 9:2 BUF 2 3:1 BUF 3 11 NE 3 8:2	of a sold-ou o carried a half. WR I ut the Bills there it was go the Patri atriots rush combining trick finishe k has tallie 1 touchdow B Brad Sm t ended the sively for B ne. LB Nick 1 7 0 ME SCORI 3 S. Cha 3 S. S. Cha 3 S. S. Cha 3 S.	Septer record fell to 14-7 lead in Donald Jone up 21-7. s all New En iots offense ning attack h for 243 yard ed the day g d 12 touchd wns in the B ith was the I e Patriots' 32 k Barnett als 2 0 14 ING PLAY ey 6 yd. run (indler 24 yd. pas odhead 17 yc dy 4 yd. run (mber 30, 24 o 2-2 after I to halftime s stretched gland, with to 35 straig elped pave ls and three oing 22-for- owns throu ills first four recipient of 5-point run. rus Byrd hi to tallied 15 3 14 7 (S. Gostkow pass from R pass from R. Fi I. pass from S. Gostkows	012 – Ralp being defe after TE S that lead of the Patrio the Patrio the Patrio the way fo e touchdow -39 with 35 gh the Bills r games of Fitzpatrick ghlighted t total tackl 4 31 7 ski kick) . Fitzpatrick Fitzpatrick Fitzpatrick Fitzpatrick Fitzpatrick Ski kick)	bh Wilson Stadium – ated by the New Engl icott Chandler and QE early in the third quart ts defense forcing thre o put the game out of or Brady throughout th ms. 50 yards, four touchdo s' first four games, ecl a season. t's fourth strike of the the effort by forcing a es for the Bills, tying h Final 52 28 k (R. Lindell kick) k (R. Lindell kick) R. Lindell kick)	70,684 and Patriots 52-28 at Ryan Fitzpatrick cor er by taking a Fitzpat be Buffalo second ha the Bills reach. Is game, with RB Ste wins and four interce ipsing a franchise react day, a 35 yard pass r career high two fumb is career high. DRIVE 7-90, 3:07 1-24, 0:08 5-68, 2:12 5-83, 2:37 8-80, 2:58	nnected for two trick pass 68 yards alf turnovers and QB evan Ridley and RB ptions. With his four cord set by QB Jim midway through the oles in the first half SCORE 7-0 7-7 7-14 7-21 14-21	Cribs 1-24; M. Mass First Downs Rushes-Yards Net Passing Yards Total Net Yards Passing (A-C-I) Sacked by Opp. Punts-Average Fumbles-Lost Penalties Time of Poss. RUSHING PATRIOTS : B. Bolder Ridley 22-106, 2 TD; Vereen 1-0 BILLS : C. Spiller 8-33; Fitzpatrick 3-14; T. CH PASSING PATRIOTS : T. Brady TD BILLS : R. Fitzpatrick TD, 4 INT RECEIVING PATRIOTS : W. Welke Gronkowski 5-104, 1 TD; D. Woodhead 2-2 B. Bolden 1-11; S. Ve BILLS : S. Chandler 4	aquoi 1-14 NE 33 40-247 333 580 36-22-0 1-7 3-39.7 3-2 1-10 30:47 n 16-137, 1 T. Brady 1-4 3; F. Jackson noice 2-14; 36-22, 340 39-22, 350 er 9-129; R. TD; B. Lloyo 23, 1 TD; D. oreen 1-5 -62, 2 TD; T	BUF 19 27-98 340 438 39-22-4 3-10 5-41.8 3-2 3-17 29:13 TD; S. 4, 1 TD; S. In 13-29; R. J. White 1-8 yards, 3 yards, 4 d 3-50, 1 Fells 1-18; F. Graham
Stadium in front of Buffal scores in the first to the house to p From Tom Brady leadi The P Brandon Bolden Fitzpa scores, Fitzpatric Kelly in 1991 of 1 WR/O fourth quarter tha Defen and recovering of TEAM PATRIOTS BILLS TEAM QTR. TII NE 1 6:2 BUF 2 9:2 BUF 2 9:2 BUF 2 3:1 NE 3 1:1 NE 3 8:7 NE 3 3:5 NE 4 14 NE 4 11	of a sold-ou o carried a half. WR I ut the Bills there it was go the Patri atriots rush combining trick finishe k has tallie 1 touchdov B Brad Sm t ended th sively for B ne. LB Nick 1 7 0 ME SCOR 19 S. Ridl 3 S. Cha 30 S. Sha 30 S. Sh	Septer record fell to it crowd. 14-7 lead in Donald Jone up 21-7. s all New En iots offense ning attack h for 243 yard ed the day g d 12 touchd wns in the B ith was the i e Patriots' 35 suffalo, S Jai k Barnett als 2 0 14 ING PLAY ey 6 yd. run (ndler 24 yd. j es 68 yd. pas odhead 17 yc dy 4 yd. run (nkowski 28 y ey 2 yd. run (mber 30, 24 o 2-2 after I to halftime s stretched gland, with to 35 straig elped pave ls and three oing 22-for- owns throu ills first four recipient of 5-point run. rus Byrd hi to tallied 15 3 14 7 (S. Gostkow pass from R pass from R ss from R. Fi J. pass from S. Gostkows d. pass from (S. Gostkows	012 – Ralp being defe after TE S I that lead of the Patrio the Patrio the Patrio the Patrio to touchdow a touc	bh Wilson Stadium – ated by the New Engl cott Chandler and QE early in the third quart ts defense forcing thre o put the game out of or Brady throughout th wns. 30 yards, four touchdo s' first four games, ecl a season. c's fourth strike of the the effort by forcing a es for the Bills, tying h Final 52 28 k (R. Lindell kick) k (R. Lindell kick) k (R. Lindell kick) S. Gostkowski kick)	70,684 and Patriots 52-28 at Ryan Fitzpatrick cor er by taking a Fitzpat be Buffalo second ha the Bills reach. Is game, with RB Ste wins and four interce ipsing a franchise read day, a 35 yard pass r career high two fumb is career high. DRIVE 7-90, 3:07 1-24, 0:08 5-68, 2:12 5-83, 2:37 8-80, 2:58 8-85, 3:19	nnected for two trick pass 68 yards off turnovers and QB evan Ridley and RB ptions. With his four cord set by QB Jim midway through the oles in the first half SCORE 7-0 7-7 7-14 7-21 14-21 21-21 28-21 35-21	Cribs 1-24; M. Mass First Downs Rushes-Yards Net Passing Yards Total Net Yards Passing (A-C-I) Sacked by Opp. Punts-Average Fumbles-Lost Penalties Time of Poss. RUSHING PATRIOTS : B. Bolder Ridley 22-106, 2 TD; Vereen 1-0 BILLS : C. Spiller 8-33 Fitzpatrick 3-14; T. CH PASSING PATRIOTS : T. Brady TD BILLS : R. Fitzpatrick TD, 4 INT RECEIVING PATRIOTS : W. Welke Gronkowski 5-104, 1 TD; D. Woodhead 2-2 B. Bolden 1-11; S. Vel	aquoi 1-14 NE 33 40-247 333 580 36-22-0 1-7 3-39.7 3-2 1-10 30:47 n 16-137, 1 T. Brady 1-4 3; F. Jackson a6-22, 340 39-22, 350 er 9-129; R. TD; B. Lloyo 23, 1 TD; D. oreen 1-5 -62, 2 TD; T b; D. Jones 2	BUF 19 27-98 340 438 39-22-4 3-10 5-41.8 3-2 3-17 29:13 TD; S. 4, 1 TD; S. In 13-29; R. J. White 1-8 yards, 3 yards, 4 d 3-50, 1 Fells 1-18; F. Graham 2-90, 1 TD;
Stadium in front of Buffal scores in the first to the house to p From Tom Brady leadin The P Brandon Bolden Fitzpa scores, Fitzpatric Kelly in 1991 of 1 WR/C fourth quarter tha Defen and recovering of TEAM PATRIOTS BILLS TEAM QTR. TII NE 1 6:2 BUF 2 9:2 BUF 2 9:2 BUF 2 9:2 BUF 2 9:2 BUF 3 11 NE 3 8: NE 4 14 NE 4 10	of a sold-ou o carried a half. WR I ut the Bills there it was go the Patria atriots rush combining trick finishe k has tallie 1 touchdow B Brad Sm t ended the sively for B ne. LB Nick 1 7 0 ME SCORI 19 S. Ridl 33 S. Cha 30 S. S. Cha 30 S. Cha 3	Septer record fell to it crowd. 14-7 lead in Donald Jone up 21-7. s all New En iots offense ning attack h for 243 yard ed the day g d 12 touchd wns in the B ith was the i e Patriots' 33 suffalo, S Jai k Barnett als 2 0 14 ING PLAY ey 6 yd. run (ndler 24 yd. j es 68 yd. pas odhead 17 yc. dy 4 yd. run (nkowski 28 y ey 2 yd. run (den 7 yd. run	mber 30, 24 o 2-2 after I to halftime s stretched gland, with to 35 straig elped pave ls and three oing 22-for- owns throu ills first four recipient of 5-point run. rus Byrd hi to tallied 15 3 14 7 (S. Gostkow pass from R pass from R s from R. Fi d. pass from S. Gostkows d. pass from (S. Gostkow (S. Gostkow	012 – Ralp being defe after TE S I that lead of the Patrio the Patrio the Patrio the Patrio to touchdow -39 with 35 gh the Bills r games of Fitzpatrick ghlighted t total tackl 4 31 7 ski kick) t. Fitzpatrick t. Fitzp	bh Wilson Stadium – ated by the New Engl cott Chandler and QE early in the third quart ts defense forcing thre o put the game out of or Brady throughout th wns. 30 yards, four touchdo s' first four games, ecl a season. c's fourth strike of the the effort by forcing a es for the Bills, tying h Final 52 28 k (R. Lindell kick) k (R. Lindell kick) k (R. Lindell kick) S. Gostkowski kick) (S. Gostkowski kick)	70,684 and Patriots 52-28 at Ryan Fitzpatrick cor er by taking a Fitzpat be Buffalo second ha the Bills reach. I game, with RB Ste wins and four intercept ipsing a franchise read day, a 35 yard pass r career high two fumb is career high. DRIVE 7-90, 3:07 1-24, 0:08 5-68, 2:12 5-83, 2:37 8-80, 2:58 8-85, 3:19 5-63, 2:01 6-42, 1:44 2-12, 0:50	nnected for two trick pass 68 yards off turnovers and QB evan Ridley and RB ptions. With his four cord set by QB Jim midway through the oles in the first half SCORE 7-0 7-7 7-14 7-21 14-21 21-21 28-21 35-21 42-21	Cribs 1-24; M. Mass First Downs Rushes-Yards Net Passing Yards Total Net Yards Passing (A-C-I) Sacked by Opp. Punts-Average Fumbles-Lost Penalties Time of Poss. RUSHING PATRIOTS : B. Bolder Ridley 22-106, 2 TD; Vereen 1-0 BILLS : C. Spiller 8-33; Fitzpatrick 3-14; T. CH PASSING PATRIOTS : T. Brady TD BILLS : R. Fitzpatrick TD, 4 INT RECEIVING PATRIOTS : W. Welke Gronkowski 5-104, 1 TD; D. Woodhead 2-2 B. Bolden 1-11; S. Ve BILLS : S. Chandler 4 4-34; F. Jackson 3-50	aquoi 1-14 NE 33 40-247 333 580 36-22-0 1-7 3-39.7 3-2 1-10 30:47 n 16-137, 1 T. Brady 1-2 3; F. Jackson a6-22, 340 39-22, 350 er 9-129; R. TD; B. Lloyo 23, 1 TD; D. ereen 1-5 -62, 2 TD; T b; D. Jones 2 D. Dickerson	BUF 19 27-98 340 438 39-22-4 3-10 5-41.8 3-2 3-17 29:13 TD; S. 4, 1 TD; S. In 13-29; R. J. White 1-8 yards, 3 yards, 4 d 3-50, 1 Fells 1-18; F. Graham 2-90, 1 TD; N.
Stadium in front of Buffal scores in the first to the house to p From Tom Brady leadi The P Brandon Bolden Fitzpa scores, Fitzpatric Kelly in 1991 of 1 WR/C fourth quarter tha Defen and recovering of TEAM PATRIOTS BILLS TEAM QTR. TII NE 1 6:2 BUF 2 9:2 BUF 2 3:3 BUF 3 11 NE 3 8:7 NE 3 3:5 NE 4 14 NE 4 10 BUF 4 6:3	of a sold-ou o carried a half. WR I ut the Bills there it was go the Patria atriots rush combining trick finishe k has tallie 1 touchdow B Brad Sm t ended the sively for B ne. LB Nick 1 7 0 ME SCORI 19 S. Ridli 13 S. Cha 10	Septer record fell to it crowd. 14-7 lead in Donald Jone up 21-7. s all New En iots offense ining attack h for 243 yard ed the day g d 12 touchd wns in the B ith was the i e Patriots' 38 Buffalo, S Jai k Barnett als 2 0 14 ING PLAY ey 6 yd. run (ndler 24 yd. j ndler 20 yd. j es 68 yd. pas odhead 17 yd. dy 4 yd. run (nkowski 28 y ey 2 yd. run (den 7 yd. run th 35 yd. pas	mber 30, 24 o 2-2 after I to halftime s stretched gland, with to 35 straig elped pave ls and three oing 22-for- owns throu ills first four recipient of 5-point run. rus Byrd hi- to tallied 15 3 14 7 (S. Gostkow pass from R s from R. Fi J. pass from S. Gostkows d. pass from S. Gostkows d. pass from R. Fi	012 – Ralp being defe after TE S I that lead of the Patrio the Patrio the Patrio the Patrio to touchdow a touc	bh Wilson Stadium – ated by the New Engl cott Chandler and QE early in the third quart ts defense forcing thre o put the game out of or Brady throughout th wns. 30 yards, four touchdo s' first four games, ecl a season. t's fourth strike of the the effort by forcing a es for the Bills, tying h Final 52 28 k (R. Lindell kick) k (R. Lindell kick) k (R. Lindell kick) S. Gostkowski kick) S. Gostkowski kick)	70,684 and Patriots 52-28 at Ryan Fitzpatrick cor er by taking a Fitzpat be Buffalo second ha the Bills reach. I game, with RB Ste wins and four intercept ipsing a franchise red day, a 35 yard pass r career high two fumb is career high two fumb is career high. DRIVE 7-90, 3:07 1-24, 0:08 5-68, 2:12 5-83, 2:37 8-80, 2:58 8-85, 3:19 5-63, 2:01 6-42, 1:44 2-12, 0:50 11-80, 3:57	nnected for two trick pass 68 yards off turnovers and QB evan Ridley and RB ptions. With his four cord set by QB Jim midway through the oles in the first half SCORE 7-0 7-7 7-14 7-21 14-21 21-21 28-21 35-21 42-21 42-28	Cribs 1-24; M. Mass First Downs Rushes-Yards Net Passing Yards Total Net Yards Passing (A-C-I) Sacked by Opp. Punts-Average Fumbles-Lost Penalties Time of Poss. RUSHING PATRIOTS : B. Bolder Ridley 22-106, 2 TD; Vereen 1-0 BILLS : C. Spiller 8-33; Fitzpatrick 3-14; T. CH PASSING PATRIOTS : T. Brady TD BILLS : R. Fitzpatrick TD, 4 INT RECEIVING PATRIOTS : W. Welke Gronkowski 5-104, 1 TD; D. Woodhead 2-2 B. Bolden 1-11; S. Ve BILLS : S. Chandler 4 4-34; F. Jackson 3-50 B. Smith 2-49, 1 TD;	aquoi 1-14 NE 33 40-247 333 580 36-22-0 1-7 3-39.7 3-2 1-10 30:47 n 16-137, 1 T. Brady 1-2 3; F. Jackson a6-22, 340 39-22, 350 er 9-129; R. TD; B. Lloyo 23, 1 TD; D. ereen 1-5 -62, 2 TD; T b; D. Jones 2 D. Dickerson	BUF 19 27-98 340 438 39-22-4 3-10 5-41.8 3-2 3-17 29:13 TD; S. 4, 1 TD; S. In 13-29; R. J. White 1-8 yards, 3 yards, 4 d 3-50, 1 Fells 1-18; r. Graham 2-90, 1 TD; n 2-36; S.
Stadium in front of Buffal scores in the first to the house to p From Tom Brady leadin The P Brandon Bolden Fitzpa scores, Fitzpatric Kelly in 1991 of 1 WR/C fourth quarter tha Defen and recovering of TEAM PATRIOTS BILLS TEAM QTR. TII NE 1 6:2 BUF 2 9:2 BUF 2 9:2 BUF 2 9:2 BUF 2 9:2 BUF 3 11 NE 3 8: NE 4 14 NE 4 10	of a sold-ou o carried a half. WR I ut the Bills and there it was og the Patri atriots rush combining trick finishe k has tallie t couchdoo B Brad Sm t ended the sively for B ne. LB Nick 1 7 0 ME SCOR 1 7 0 ME SCOR 1 7 0 S. Ridl 3 S. Cha 0 0 D. Woo 2 2 T. Brac 2 S. Ridl 2 3 S. Ridl 2 S. Ridl 3 S. Ridl 3 S. Ridl 3 S. Ridl 3 S. Ridl 3 S. Ri	Septer record fell to it crowd. 14-7 lead in Donald Jone up 21-7. s all New En iots offense ining attack h for 243 yard ed the day g d 12 touchd wns in the B ith was the i e Patriots' 38 Buffalo, S Jai k Barnett als 2 0 14 ING PLAY ey 6 yd. run (ndler 24 yd. j ndler 20 yd. j es 68 yd. pas odhead 17 yd. dy 4 yd. run (nkowski 28 y ey 2 yd. run (den 7 yd. run th 35 yd. pas	mber 30, 24 o 2-2 after I to halftime s stretched gland, with to 35 straig elped pave ls and three oing 22-for- owns throu ills first four recipient of 5-point run. irus Byrd hi to tallied 15 3 14 7 (S. Gostkow pass from R ss from R. Fi I. pass from S. Gostkows d. pass from S. Gostkows d. pass from R. Fi S. Gostkows for R. Fi S. Gostkow S. Gostkow S. Gostkow	012 – Ralp being defe after TE S I that lead of the Patrio the Patrio the Patrio the Patrio to touchdow a touc	bh Wilson Stadium – ated by the New Engl cott Chandler and QE early in the third quart ts defense forcing thre o put the game out of or Brady throughout th wns. 30 yards, four touchdo s' first four games, ecl a season. c's fourth strike of the the effort by forcing a es for the Bills, tying h Final 52 28 k (R. Lindell kick) k (R. Lindell kick) k (R. Lindell kick) S. Gostkowski kick) (S. Gostkowski kick)	70,684 and Patriots 52-28 at Ryan Fitzpatrick cor er by taking a Fitzpat be Buffalo second ha the Bills reach. I game, with RB Ste wins and four intercept ipsing a franchise read day, a 35 yard pass r career high two fumb is career high. DRIVE 7-90, 3:07 1-24, 0:08 5-68, 2:12 5-83, 2:37 8-80, 2:58 8-85, 3:19 5-63, 2:01 6-42, 1:44 2-12, 0:50	nnected for two trick pass 68 yards off turnovers and QB evan Ridley and RB ptions. With his four cord set by QB Jim midway through the oles in the first half SCORE 7-0 7-7 7-14 7-21 14-21 21-21 28-21 35-21 42-21	Cribs 1-24; M. Mass First Downs Rushes-Yards Net Passing Yards Total Net Yards Passing (A-C-I) Sacked by Opp. Punts-Average Fumbles-Lost Penalties Time of Poss. RUSHING PATRIOTS : B. Bolder Ridley 22-106, 2 TD; Vereen 1-0 BILLS : C. Spiller 8-33; Fitzpatrick 3-14; T. CH PASSING PATRIOTS : T. Brady TD BILLS : R. Fitzpatrick TD, 4 INT RECEIVING PATRIOTS : W. Welke Gronkowski 5-104, 1 TD; D. Woodhead 2-2 B. Bolden 1-11; S. Ve BILLS : S. Chandler 4 4-34; F. Jackson 3-50 B. Smith 2-49, 1 TD;	aquoi 1-14 NE 33 40-247 333 580 36-22-0 1-7 3-39.7 3-2 1-10 30:47 n 16-137, 1 T. Brady 1-2 3; F. Jackson a6-22, 340 39-22, 350 er 9-129; R. TD; B. Lloyo 23, 1 TD; D. ereen 1-5 -62, 2 TD; T b; D. Jones 2 D. Dickerson	BUF 19 27-98 340 438 39-22-4 3-10 5-41.8 3-2 3-17 29:13 TD; S. 4, 1 TD; S. n 13-29; R. J. White 1-8 yards, 3 yards, 4 d 3-50, 1 Fells 1-18; r. Graham 2-90, 1 TD; n 2-36; S.

REGULAR SEASON WEEK 5 - Bills 3, 49ers 45 October 7, 2012 – Candlestick Park – 69,732

The Buffalo Bills traveled to the West Coast to face the San Francisco 49ers and were defeated by a score of 45-3 at Candlestick Park.

RB Fred Jackson, who tallied 29 yards on 9 carries during the game, moved into fourth place on the team's alltime rushing list with 3,867 yards passing RB Travis Henry (3,849). Jackson now sits behind RB Joe Cribbs, who is in sole possession of third place with 4,445 yards.

CB/KR Leodis McKelvin notched a 59-yard kickoff return during the game, the Bills longest non-touchdown kickoff return since Jackson tallied a 71-yarder in 2009 versus Houston.

Defensively for the Bills, LB Nick Barnett forced his second fumble of the season in the second quarter. DT Marcell Dareus recovered the fumble, his second career fumble recovery.

QB Alex Smith led the offensive attack for the 49ers by completing 75 percent of his passes for 303 yards and three touchdowns. The two main recipients of Smith's work were WR Michael Crabtree who caught six passes for 113 yards and a score while TE Vernon Davis notched five catches for 106 yards.

The 49ers rushing attack complimented Smith's play by utilizing seven different players to tally 311 yards. Starting RB Frank Gore highlighted things by running for 106 yards and a touchdown on 14 carries. The 49ers totaled 621 yards of offense, marking a new team record.

TEAM BILLS	1 0	2 3	3 0	4 0	Final 0
49ERS	3	14	7	21	45
TEAM QTR. TIME	SCORING	PLAY			

IEAM	QIR.	TIME	SCORING PLAY	DRIVE	SCORE
SF	1	7:25	D.Akers 19 yd. field goal	6-79, 3:17	0-3
BUF	2	10:46	R.Lindell 31 yd. field goal	12-75, 5:44	3-3
SF	2	9:54	K.Williams 43 yd. pass from A.Smith (D.Akers kick)	2-74, 0:52	3-10
SF	2	0:24	M.Crabtree 28 yd. pass from A.Smith (D.Akers kick)	1-28, 0:05	3-17
SF	3	9:06	F.Gore 1 yd. run (D.Akers kick)	5-66, 2:44	3-24
SF	4	14:12	M.Manningham 10 yd. pass from A.Smith (D.Akers kick)	13-94, 7:48	3-31
SF	4	9:55	C.Kaepernick 16 yd. run (D.Akers kick)	7-67, 3:05	3-38
SF	4	1:11	A.Dixon 3 yd. run (D.Akers kick)	11-69, 6:29	3-45

REGULAR SEASON WEEK 6 - Bills 19, Cardinals 16 (OT) October 14, 2012 - University of Phoenix Stadium - 60,385

FS Jairus Byrd picked off his second pass of the game in overtime to lead the Buffalo Bills to a 19-16 victory over the Arizona Cardinals at University of Phoenix Stadium. With the win, the Bills move to 3-3 and into a tie for first place in the AFC East.

After Byrd's overtime interception gave the Bills the ball deep in Arizona territory, K Rian Lindell punched through a 25-yard game winner.

The Cardinals nearly won the game in the fourth quarter after K Jay Feely drilled a 61-yard field goal to tie things up with just over a minute to play, but Feely went on to miss a 38-yard attempt with time expiring, sending the game into overtime.

The Bills won the toss and choose to receive in overtime, but their opening drive stalled out on the Arizona 40yard line and Buffalo opted to punt. On Arizona's third play of the extra period, QB John Skelton was picked off by Byrd, who returned the ball 29 yards to the Arizona 6-yard line prompting Lindell's game winning field goal.

Behind Byrd's play, the Bills defense left their mark on the game tallying two interceptions, five sacks, six tackles for loss and a safety. DE Mario Williams and LB Nick Barnett were each responsible for two sacks and DE Chris Kelsay was credited with the safety.

Offensively, Buffalo relied on feature backs C.J. Spiller and Fred Jackson to carry the load. Spiller totaled 88 yards on the ground and a score on the day, while Jackson ran for 53 yards and a touchdown.

WR Stevie Johnson found space in the Cardinals secondary throughout the game, connecting with QB Ryan Fitzpatrick for six catches for 82 yards. Fitzpatrick finished the day completing 18-of-32 passes for 153 yards.

TEAM	1	2	3	4	от	Final
BILLS	9	0	7	0	3	19
49ERS	3	7	3	3	0	16

						TD, 1 INT; J. SI
TEAM	QTR.	TIME	SCORING PLAY	DRIVE	SCORE	
ARI	1	13:50	J. Feely 49 yard. field goal	4-2, 0:55	0-3	RECEIVING
BUF	1	8:36	K. Kolb sacked in end zone by C. Kelsay for a safety		2-3	BILLS: S. John
BUF	1	3:35	C. Spiller 10 yd. run (R. Lindell kick)	10-49, 5:01	9-3	C. Spiller 4-22;
ARI	2	4:47	L. Fitzgerald 9 yd. pass from K. Kolb (J. Feely kick)	10-67, 5:38	9-10	6; S. Chandler
ARI	3	3:12	J. Feely 49 yd. field goal	12-43, 6:18	9-13	CARDINALS: L
BUF	3	0:27	F. Jackson 1 yd. run (R. Lindell kick)	5-80, 2:45	16-13	Roberts 2-18; F M. Floyd 1-24;
ARI	4	1:09	J. Feely 61 yd. field goal	5-80, 2:45	16-16	E. Doucet 1-1
BUF	OT	11:10	R. Lindell 25 vd. field aoal	2-1. 0:45	19-16	E. Doucet 1-1

C

BUF

SE

RUSHING

BILLS: B. Smith 1-35; F. Jackson 9-29; C. Spiller 7-24; R. Fitzpatrick 2-1 49ERS: F. Gore 14-106, 1 TD; K. Hunter 11-81; A. Smith 3-49; C. Kaepernick 4-39, 1 TD; A. Dixon 4-21, 1 TD; B. Miller 1-9; K. Williams 1-6

PASSING

BILLS: R. Fitzpatrick 26-16, 126 yards, 1 INT

49ERS: A. Smith 24-18, 303 yards, 3 TD; C. Kaepernick 1-1, 7 yards

RECEIVING

1-4

F

Δ

٦

F

5

F

BILLS: S. Johnson 6-39; S. Chandler 4-40; T. Graham 2-28: D. Jones 2-13: F. Jackson 1-5: B. Smith 1-1 49ERS: M. Crabtree 6-113, 1 TD; V. Davis 5-106; M. Manningham 4-26, 1 TD; K. Williams 2-50, 1 TD; R. Moss 1-11; G. Celek

BUF ARI

First Downs	19	20
Rushes-Yards	33-165	30-182
Net Passing Yards	141	150
Total Net Yards	306	332
Passing (A-C-I)	33-18-1	36-16-2
Sacked by Opp.	2/12	5/23
Punts-Average	8-44.0	5-51.8
Fumbles-Lost	1-1	0-0
Penalties	5-39	7-67
Time of Poss.	31:22	32:28

RUSHING

BILLS: C. Spiller 12-88, 1 TD; F. Jackson 16-53, 1 TD; B. Smith 1-19; R. Fitzpatrick 3-

CARDINALS: W. Powell 13-70; K. Kolb 5-66; R. Johnson 1-24; L. Stephens-Howling 11-22

PASSING

BILLS: R. Fitzpatrick 32-18, 153 yards; B. Smith 1-0, 1 INT CARDINALS: K. Kolb 26-14, 128 yards, 1 INT; J. Skelton 10-2, 45 yards, 1 INT

EIVING

.S: S. Johnson 6-82; F. Jackson 5-30; piller 4-22; D. Jones 1-9; T. Graham 1-Chandler 1-4 DINALS: L. Fitzgerald 6-93, 1 TD; A. erts 2-18; R. Housler 2-12; J. King 2-10; loyd 1-24; W. Powell 1-8; R. Maui'a 1-7;

REGULAR SEASON WEEK 7 – Titans 35, Bills 34 October 21, 2012 - Ralph Wilson Stadium - 68,836

The Buffalo Bills fell to 3-4 after being defeated by the Tennessee Titans 35-34 at Ralph Wilson Stadium in front of a sold-out crowd.

Defensive stops were hard to come by early, as both teams found the end zone on their first two possessions of the game. RB Chris Johnson got things started for the Titans with a 16-yard touchdown run that capped off an eight-play, 77-yard opening drive. Buffalo answered with an 83-yard drive of their own that ended with RB Fred Jackson taking a three-yard screen pass from QB Ryan Fitzpatrick in for the score.

Johnson tallied an 83-yard scoring dash on the next play from scrimmage, but Bills WR Brad Smith took the ensuing kickoff 89 yards to the house to tie it at 14-14. Another long touchdown drive from Tennessee and a pair of Buffalo K Rian Lindell field goals left the Bills trailing 21-20 at the half.

Fitzpatrick led a strong third quarter effort, leading consecutive scoring drives polished off by TD tosses to WR Donald Jones and then WR Stevie Johnson. Johnson's TD catch came shortly after he made his 200th career reception, and made him and Fitzpatrick the fifth Buffalo QB/WR duo to combine for 21 touchdowns.

The Bills led 34-28 when they got the ball back deep in their own territory with 3:55 remaining in the final frame. But a Fitzpatrick interception on third down set the Titans up with a short field and plenty of time. Despite their best effort, the Buffalo defense was unable to come up with one last stop. Titans QB Matt Hasselbeck found WR Nate Washington in the back of the end zone from 15 yards out for the game-winning score.

Fitzpatrick finished the day 27-of-35 for 225 yards with three touchdowns and one interception. He was again aided by a strong rushing attack that saw RB C.J. Spiller and RB Fred Jackson combine for 141 yards on 21 carries.

LB Nick Barnett led the defensive effort for Buffalo, recording nine total tackles including one for a loss. DE Chris Kelsay recorded a sack, moving his career total to 32.5 which puts him in sole possession of ninth place on the franchise's all-time sack list.

TEAM	1	2	3	4	Final
TITANS	14	7	7	7	35
BILLS	14	6	14	0	34

TEAM	QTR.	TIME	SCORING PLAY	DRIVE	SCORE
TEN	1	10:38	C. Johnson 16 yd. run (R. Bironas kick)	8-77, 4:22	7-0
BUF	1	3:01	F. Jackson 3 yd. pass from R. Fitzpatrick (R. Lindell kick)	13-83, 7:37	7-7
TEN	1	2:43	C. Johnson 83 yd. run (R. Bironas kick)	1-83, 0:18	14-7
BUF	1	2:31	B. Smith 89 yd. kickoff return (R. Lindell kick)	0-0, 0:12	14-14
TEN	2	10:18	J. Harper 1 yd. run (R. Bironas kick)	14-80, 7:13	21-14
BUF	2	3:56	R. Lindell 31 yd. Field Goal	10-68, 6:22	21-17
BUF	2	0:00	R. Lindell 42 yd. Field Goal	10-63, 1:47	21-20
TEN	3	11:45	J. Harper 1 yd. run (R. Bironas kick)	8-32, 2:58	28-20
BUF	3	7:52	D. Jones 15 yd. pass from R. Fitzpatrick (R. Lindell kick)	7-66, 3:53	28-37
BUF	3	0:05	St. Johnson 27 yd. pass from R. Fitzpatrick (R. Lindell kick)	9-80, 4:36	28-34
TEN	4	1:03	N. Washington 15 yd. pass from M. Hasselbeck (R. Bironas kick)	7-52, 1:54	35-34

REGULAR SEASON WEEK 9 – Bills 9, Texans 21 November 4, 2012 - Reliant Stadium - 71,698

The Buffalo Bills were defeated by the Houston Texans 21-9 at Reliant Stadium in front of a crowd of 71,698. With the loss, the Bills record falls to 3-5 on the season,

The Bills effectively moved the ball for most of the day, tallying 5.4 yards per play offensively, but saw three drives stall in the red zone and lead to K Rain Lindell field goal attempts.

Lindell, who had successfully hit on his first five field goal attempts of the season, was three-of-four on the day-highlighted by a 38-yarder to end the first half.

Along with Lindell, the Bills special team's unit left their mark on the game, as DT Alex Carrington blocked his second field goal of the season in the second quarter. The blocked kick was the fourth of the third-year defensive tackle's career.

RB C.J. Spiller highlighted the Bills' offensive attack, as he averaged 9.27 yards per touch while running the ball six times for 39 yards and catching five passes for 63 yards.

QB Ryan Fitzpatrick aided the offensive's effort completing 25-of-38 passes and 239 yards, including one streak in the first half where he strung together 11 straight completions. Fitzpatrick connected with six different receivers throughout the contest.

The Bills front four generated pressure defensively, tallying six tackles for loss and two sacks-with DE Mario Williams and DE Kyle Moore each responsible for taking down Houston QB Matt Schaub. Williams was also the Bills leading tackler, recording seven.

Schaub and RB Arian Foster led the way for Houston, with Schaub providing 268 yards and two scores through the air while Foster tallied 111 rushing yards and a touchdown.

TEAM	1	2	3	4	Final
BILLS	0	6	3	0	9
TEXANS	7	0	7	7	21

TEAM	QTR.	TIME	SCORING PLAY	DRIVE	SCORE
HOU	1	0:36	O. Daniels 39 yd. pass from M. Schaub (S. Graham kick)	4-77, 2:00	0-7
BUF	2	1:42	R. Lindell 22 yd. field goal	10-60, 4:40	3-7
BUF	2	0:05	R. Lindell 38 yd. field goal	6-47, 0:47	6-7
HOU	3	12:11	A. Foster 3 yd. run (S. Graham kick)	5-43, 2:16	6-14
BUF	3	7:41	R. Lindell 39 yd. field goal	8-56, 4:30	9-14
HOU	4	11:25	G. Graham 5 yd. pass from M. Schaub (S. Graham kick)	11-68, 6:30	9-21
HOU BUF	3 3	12:11 7:41	A. Foster 3 yd. run (S. Graham kick) R. Lindell 39 yd. field goal	5-43, 2:16 8-56, 4:30	6-14 9-14

TEN BUF

First Downs	21	22
Rushes-Yards	27-197	24-166
Net Passing Yards	193	216
Total Net Yards	390	382
Passing (A-C-I)	33-22-0	35-27-1
Sacked by Opp.	2-12	1-9
Punts-Average	3-41.3	1-22.0
Fumbles-Lost	1-0	1-1
Penalties	3-25	8-65
Time of Poss.	29:41	30:19

RUSHING

TITANS: C. Johnson 18-195, 2TD; J. Harper 7-8, 2TD; M. Hasselbeck 1-(-2); D. Reynaud 1-(-4) BILLS: C. Spiller 12-70; F. Jackson 9-71; R. Fitzpatrick 2-23; B. Smith 1-2

PASSING

TITANS: M. Hasselbeck 33-22, 205 vards, 1 TD BILLS: R. Fitzpatrick 35-27, 225 yards, 3 TD, 1 INT

RECEIVING

TITANS: N. Washington 6-43, 1 TD; K. Britt 4-30; D. Williams 3-38; K. Wright 3-19; J. Cook 2-37; D. Reynaud 2-18; C. Stevens 1-17; C. Johnson 1-3 BILLS: F. Jackson 8-49, 1 TD; C. Spiller 6-32; St. Johnson 5-71, 1 TD; D. Jones 4-47, 1 TD; S. Chandler 2-15; T. Graham 1-6; B. Smith 1-5

HOU

BUF

Passing (A-C-I)	38-25-0	27-19-0
Sacked by Opp.	3-9	2-12
Punts-Average	5-49.4	5-49.4
Fumbles-Lost	1-1	0-0
Penalties	3-15	7-42
Time of Poss.	25:57	34:03

RUSHING

BILLS: C. Spiller 6-39; F. Jackson 6-21; R. Fitzpatrick 3-18; B. Smith 1-0 **TEXANS**: A. Foster 24-111, 1 TD; J. Forsett 6-7; K. Martin 1-1; M. Schaub 1-(-1)

PASSING

BILLS: R. Fitzpatrick, 38-25, 239 yards TEXANS: M. Schaub 27-19, 268 vards, 2 TD

RECEIVING

BILLS: D. Jones 9-65; C. Spiller 5-63; F. Jackson 5-4; S. Chandler 3-51; S. Johnson 3-29; T. Graham 2-4; D. Dickerson 1-14 TEXANS: A. Johnson 8-118; O. Daniels 4-62, 1 TD; J. Casey 3-49; K. Walter 2-28; G. Graham 2-11, 1 TD

2012 PLAYER PARTICIPATION

	GP/GS	S @NYJ	KC	@CLE	NE	@SF	@ARI	TEN	@HOU	@NE	MIA	@IND	JAC	STL	SEA	@MIA	@NYJ
Aiken, Kamar Anderson, Mark Barnett, Nick Bradham, Nigel Brooks, Ron Brown, Colin Brown, LaMark Byrd, Jairus Carrington, Alex Caussin, Mike Chandler, Scott Choice, Tashard Dareus, Marcell Dickerson, Dorin Easley, Marcus Fitzpatrick, Ryan Gilbert, Jarron Gilmore, Stephon Glenn, Cordy Graham, T.J. Green, Isaiah Hairston, Chris Heath, T.J. Howell, Delano Jackson, Andrew Jackson, Fred Jackson, Fred Jackson, Tarvaris Johnson, Spencer Johnson, Stevie Jones, Donald Kelsay, Chris Levitre, Andy Lindell, Rian Martin, Ruvell Merriman, Shawne McGee, Terrence McIntyre, Corey McKelvin, Leodis Moats, Arthur Moore, Kyle Moorman, Brian Morrison, Kirk Nelson, David Pears, Erik Potter, John Powell, Shawn Rinehart, Chad Rogers, Justin Ross, Jay	0/0 5/4 8/8 8/3 1/0 1/1 0/0 8/8 8/0 0/0 8/7 5/0 8/8 0/0 8/7 5/0 8/8 0/0 8/8 5/5 7/5 0/0 8/8 0/0 8/8 5/5 7/5 0/0 8/8 0/0 8/8 8/0 0/0 8/8 8/0 0/0 8/8 5/5 7/5 0/0 8/8 8/0 0/0 8/7 7/5 8/0 0/0 8/8 8/0 0/0 8/7 7/5 8/0 0/0 8/7 7/5 8/0 0/0 8/8 8/0 0/0 8/7 7/5 8/0 0/0 8/7 7/5 8/0 0/0 8/8 8/0 7/0 8/1 7/0 8/1 7/0 8/1 7/0 8/1 7/0 8/1 7/0 8/1 7/0 8/1 7/0 8/1 7/0 8/1 7/0 8/1 7/0 8/1 7/0 8/1 7/0 8/1 7/0 8/1 7/0 8/1 7/0 8/1 1/0 0 8/1 8/1 7/0 8/1 1/0 1/0 8/1 8/1 1/0 1/0 1/0 1/0 8/1 8/1 1/0 1/0 1/0 1/0 1/0 1/0 1/0 1/0 1/0 1	PS P WLB P IR IL PS F P P T P P S B P R LT IL P P P IL - R IL P W W R LG P P - P P S IL P IL W R P - P P P	PSEB PRULP IR LL PS P P T P D P P P P R L P P P P L - IL L P W W P L P P - P P P S L P L R T P - P P P P P P P P P P P P P P P P P P	PRWPIRLIPSPPTPDPPQPRLTPPPP-LLPWWPLPL-PPPLPLRTP-PCP SDLB	PS RDEB P IR IL PS F P P T P P S B S C T R S P P S IL - R IL P W W P LG P IL - P P P S IL - IL IR T P P P P S P P P P S IL - IL IR T P P P P S IL - R S P S S S S S S S S S S S S S S S S S	- RWPIRR - FPPTDDDPQPRLW - LPLPRLLWWPLGPP - PPPBP - LIRTPPPP	- ILWSBIRR - FPPPPDDPSBSCBLW - LTS - SBILLWRREGPP- PFPPPP- ILRTPPGPP	- ILWSIRR - SPUTEDDPSBSSBLW - LSLSSBLPWRLGPPPPPPPPPPP- ILRTLPGPS	- IL WLB P IR - FS P P TE D D P P G P R L T W - T P IL P R B IL P W W R L G P P P IL P P P P - IL IR IL IL P IR P P P P S B S C T W - T P S B S C T W - T P IL P W W R L G P P P IL P P P P - IL IR IL IL P IR P P P	@NE	MIA	@IND	JAC	STL	SEA	@MIA	@NYJ
Johnson, Stevie Jones, Donald Kelsay, Chris Levitre, Andy Lindell, Rian Martin, Ruvell Merriman, Shawne McGee, Terrence McIntyre, Corey McKelvin, Leodis Moats, Arthur Moore, Kyle Moorman, Brian Morrison, Kirk Nelson, David Pears, Erik Potter, John Powell, Shawn Rinehart, Chad Rogers, Justin Ross, Jay Sanborn, Garrison Sanders, Zebrie Scott, Bryan Searcy, Da'Norris Sheppard, Kelvin Silva, Mana Smith, Brad Smith, Lee Snow, David Spiller, C.J. Stephens, Reggie Thigpen, Tyler Troup, Torell Urbik, Kraig Wells, Reggie White, Johnny	8/8 8/8 8/4 8/8 8/0 6/0 2/0 7/0 8/1 8/0 8/4 4/0 3/0 0/0 1/1 7/7 6/0 5/0 7/2 8/1 1/0 8/0 0/0 8/1 8/0 8/1 8/0 8/1 8/0 5/0 7/1 8/1 0/0 8/1 8/0 5/0 7/1 8/1 1/0 8/1 8/0 5/0 7/0 8/1 8/1 8/0 8/1 8/0 5/0 2/0 7/0 8/1 8/1 8/0 8/1 8/1 8/0 8/1 8/1 8/0 8/1 8/1 8/0 8/1 8/1 8/0 8/1 8/1 8/0 8/1 8/1 8/0 8/1 8/1 8/0 8/1 8/0 8/1 8/1 8/0 8/2 8/1 8/1 8/0 8/1 8/1 8/0 8/2 8/1 8/0 8/2 8/1 8/0 8/2 8/1 8/0 8/2 8/1 8/0 8/2 8/1 8/0 8/2 8/1 8/0 8/2 8/0 8/2 8/1 8/0 8/2 8/0 8/2 8/0 8/2 8/0 8/1 8/0 8/2 8/0 8/0 8/2 8/0 8/2 8/0 8/0 8/2 8/0 8/0 8/2 8/0 8/2 8/0 8/0 8/2 8/0 8/0 8/2 8/0 8/0 8/2 8/0 8/0 8/0 8/0 8/0 8/0 8/0 8/0 8/0 8/0	WR RDE LG P P SLB IL P IL WR P P P P P P R P P S P IL P IL WR P P P S R R P P S P R P P S R P P S R P P S R P P S R P P S R P P S R P P S R P P S R P P S R P P S R P P S R P P S R P P S R P P S R P P S R P P S R P P S R P P S R P S P S	WR PLG PP-PPSILPLIRTP-PPSPRPBLB-PESB-PRG-PP	WR PLPL - PPPLPLRTP - PCPPRLPP - WPPR - DIRR - PP	WR PLG PLL - PPSLL - ILIRTPPPPPRPLB - PPSP - PIRG - PP	WR WR LG PP - PP SP - LIR TPP PP RPP RPP B PPP PPP RL - PL B S PPP PPP RL - PL	WR RDE LG P - P FB P P - LL IR T P P G P P IR P P MB P P D P S PIR LL LP -	WR RDE P P P P P P P I IIRTIL P G P P P B P P P P P P P P P IIRTIL P G P P P B P P P P P D P P D IRII - P -	WR WR LG P P LL P P P P - LL IR LL LL P IR P S P IR P P MPS P P S P S NR G - P - LL R LL LL P IR P S P IR P P MPS P S P S P IR R - P -								
Williams, Aaron Williams, Kyle Williams, Mario Wilson, George Wood, Eric Young, Sam	8/8 8/8 8/8 8/8 8/8 4/0	LCB DT LDE SS C IL	LCB DT LDE SS C IL	LCB DT LDE SS C IL	LCB DT LDE SS C IL	LCB DT LDE SS C P	LCB DT LDE SS C P	LCB DT LDE SS C P	LCB DT LDE SS C P		D						

LEGEND:

BUFFALO BILLS / 1	WEEK 9 / THROUGH	MONDAY, NOV	EMBER 5, 2012	
WON 3, LOST 5			* RUSHING	No. Yds Avg Long TD
09/09 L 28-48	at New York Jets	79.088	Spiller	78 562 7.2 56t 4
09/16 W 35-17	Kansas City		F. Jackson	59 218 3.7 13 1
09/23 W 24-14	at Cleveland		Choice	34 145 4.3 22 0
09/30 L 28-52	New England		Fitzpatrick	25 113 4.5 20 0
10/07 L 3-45	at San Francisco		B. Smith	9 67 7.4 35 0
10/14 W 19-16 OT	at Arizona	60 , 385	J. White TM	8 34 4.3 9 0
10/21 L 34-35	Tennessee	68,836	Thigpen	1 -1 -1.0 -1 0
11/04 L 9-21	at Houston	71 , 698	Dickerson	1 -8 -8.0 -8 0
11/11	at New England		TEAM	215 1130 5.3 56t 5
11/15	Miami		OPPONENTS	240 1356 5.7 83t 14
11/25 12/02	at Indianapolis Jacksonville		* RECEIVING St. Johnson	No. Yds Avg Long TD 35 416 11.9 49t 4
12/02	St. Louis		Jones	26 306 11.8 68t 3
12/16	Seattle		Spiller	24 236 9.8 32t 1
12/23	at Miami		Chandler	22 285 13.0 43 4
12/30	New York Jets		F. Jackson	22 148 6.7 34 1
	Buff.	Opp.	Graham	14 109 7.8 19 1
TOTAL FIRST DOWN	S 141	187	B. Smith	5 71 14.2 35t 1
Rushing	48	79	Dickerson	3 49 16.3 24 0
Passing	87	99	Choice	3 9 3.0 5 0
Penalty	6	9	Nelson	2 31 15.5 21 0
3rd Down: Made		47/102	McIntyre	$\begin{array}{cccccccccccccccccccccccccccccccccccc$
3rd Down Pct. 4th Down: Made	39.6 /Att 2/3	46.1 4/6	L. Smith TEAM	1 5 5.0 5 0 158 1674 10.6 68t 15
4th Down Pct.	66.7	4/0 66.7	OPPONENTS	167 2100 12.6 53 16
POSSESSION AVG.	28:43	31:17	* INTERCEPTIONS	No. Yds Avg Long TD
TOTAL NET YARDS	2751	3343	Byrd	3 36 12.0 29 0
Avg. Per Game	343.9	417.9	Scott	2 32 16.0 32 0
Total Plays	483	528	McKelvin	1 9 9.0 9 0
Avg. Per Play	5.7	6.3	TEAM	6 77 12.8 32 0
NET YARDS RUSHIN		1356	OPPONENTS	10 121 12.1 40t 1
Avg. Per Game	141.3	169.5	* PUNTING	No. Yds Avg Net TB In Lg B
Total Rushes NET YARDS PASSIN	215 G 1621	240 1987	Powell Moorman TM	25 1116 44.6 38.9 2 8 62 0 15 682 45.5 32.7 1 2 66 0
Avg. Per Game	202.6	248.4	TEAM	40 1798 45.0 36.6 3 10 66 0
Sacked/Yards L		19/113	OPPONENTS	35 1613 46.1 36.6 4 13 66 0
Gross Yards	1674	2100	* PUNT RETURNS	Ret FC Yds Avg Long TD
Att./Completion	ns 257/158	269/167	McKelvin	13 7 253 19.5 88t 1
Completion Pct		62.1	TEAM	13 7 253 19.5 88t 1
Had Intercepte		6	OPPONENTS	17 3 275 16.2 68t 1
PUNTS/AVERAGE	40/45.0	35/46.1	* KICKOFF RETURNS	No. Yds Avg Long TD 12 357 29.8 59 0
NET PUNTING AVG. PENALTIES/YARDS	40/36.6 45/325	35/36.6 40/321	McKelvin B. Smith	12 357 29.8 59 0 6 188 31.3 89t 1
FUMBLES/BALL LOS'		12/5	Carrington	
TOUCHDOWNS	22	32	L. Smith	1 0 0.0 0 0
Rushing	5	14	TEAM	20 545 27.3 89t 1
Passing	15	16	OPPONENTS	20 441 22.1 34 0
Returns	2	2	* FIELD GOALS	1-19 20-29 30-39 40-49 50+
* SCORE BY PERIO	~ ~ ~		Lindell	0/0 2/2 5/6 1/1 0/0
TEAM	44 50 55 41 55 62			0/ 0 2/ 2 5/ 6 1/ 1 0/0 1/ 1 1/ 1 3/ 4 2/ 5 1/1
OPPONENTS * SCORING T	41 55 62 D-Ru-Pa-Rt K-PAT		OPPONENTS	() (31G) (25G) (31G, 42G) (37N, 22G,
			38G,39G)	() (516) (256) (516, 426) (578, 226,
	5 4 1 0)()(49N,42N,30G)(19G)(49G,49G,
-	4 0 4 0		61G, 38B) () (46B)	
St. Johnson	4 0 4 0	0 24		
	3030	0 18		
	2 1 1 0	0 12		
	2 0 1 1 1 0 1 0	0 12		
	1 0 1 0 1 0 0 1	0 6 0 6		
	0 0 0 0	1 2		
TEAM 2				
	2 14 16 2 32/32			
2-Pt Conv: TM 0-	0, OPP 0-0			
SACKS: Ky. Willi				
Barnett 2, Dareu	=			
Carrington 1, Mo	ore 1, Sheppard 1	, TM 19,		
OPP 11 FUM/LOST, Fitzpa	trick 1/2 T	kaon 2/2		
FUM/LOST: Fitzpa Spiller 2/2, Cha				
* PASSING	Att Cmr	o Yds Cmp%	Yds/Att TD TD% I	nt Int% Long Sack/Lost Rating
Fitzpatrick	-	58 1674 61.	7 6.54 15 5.9	9 3.5 68t 11/ 53 85.6
B. Smith	1			1 100.0 0/ 0 0.0
TEAM		58 1674 61.		
OPPONENTS	269 16	57 2100 62.	1 7.81 16 5.9	6 2.2 53 19/113 96.9

WEEK 9 / THROUGH MONDAY, NOVEMBER 5, 2012

OFFENSE	Buff.	N.E.	Oak.	Balt.	NY-G	Cin.	Atl.	N.O.
GAMES (Won-Lost)	3-5	5-3	3-5	6-2	6-3	3-5	8-0	3-5
FIRST DOWNS	141	232	154	158	185	154	181	168
Rushing	48	84	32	50	53	44	35	26
Passing Penalty	87 6	130 18	105 17	90 18	113 19	98 12	126 20	133 9
YDS GAINED (tot)	2751	3526	2868	2768	3356	2844	3013	3091
Avg per Game	343.9	440.8	358.5	346.0	372.9	355.5	376.6	386.4
RUSHING (net)	1130	1197	618	866	985	767	788	648
Avg per Game	141.3	149.6	77.3	108.3	109.4	95.9	98.5	81.0
Rushes	215 5.3	276 4.3	174 3.6	192 4.5	232 4.2	200 3.8	202 3.9	164 4.0
Yards per Rush PASSING (net)	1621	4.3 2329	2250	4.J 1902	4.2 2371	2077	2225	2443
Avg per Game	202.6	291.1	281.3	237.8	263.4	259.6	278.1	305.4
Passes Att.	257	323	331	279	320	286	299	342
Completed	158	210	202	167	195	183	206	209
Pct Completed Yards Gained	61.5 1674	65.0 2425	61.0 2359	59.9 2020	60.9 2430	64.0 2203	68.9 2360	61.1 2549
Sacked	10/4	14	14	19	2430	2203	18	15
Yards Lost	53	96	109	118	59	126	135	106
Had intercepted	10	3	8	6	9	11	6	8
Yards Opp Ret	121	23	169	117	168	93	84	140
Opp TDs on Int PUNTS	1 40	0 31	1 43	1 37	1 33	3 37	1 31	1 36
Avg Yards	40	40.7	46.9	46.7	46.1	46.8	45.1	51.2
PUNT RETURNS	13	17	19	12	11	22	10	11
Avg Return	19.5	11.0	6.4	7.4	6.7	11.5	6.8	6.5
Returned for TD	1	0	0	0	0	1	0	0
KICKOFF RETURNS Avg Return	20 27.3	19 23.4	15 22.6	30 27.6	35 25.3	25 24.3	13 25.1	20 26.1
Returned for TD	1	23.4	22.0	27.0	23.3	24.5	23.1	20.1
PENALTIES	45	48	51	66	43	45	26	52
Yards Penalized	325	394	411	577	339	424	207	451
FUMBLES BY	10	7	14	5	7	9	5	8
Fumbles Lost Opp Fumbles	8 12	4 18	5 11	2 11	3 17	5 11	1 11	3 13
Opp Fum Lost	5	11	7	6	9	6	7	13
POSS. TIME (avg)		31:23	28:41	26:47	29:57	29:39	31:38	26:22
TOUCHDOWNS	22	30	16	22	25	21	23	28
Rushing	5	12	3	9	11	5	5	4
Passing Returns	15 2	16 2	13 0	10 3	12 2	15 1	17 1	22 2
EXTRA-PT KICKS	22/22	29/29	14/14	20/20	24/24	21/21	22/22	27/27
2-PT CONVERSIONS	0/0	0/1	2/2	1/2	1/1	0/0	0/1	1/1
FIELD GOALS/FGA	8/9	17/20	19/20	15/16	26/29	14/16	20/23	7/10
POINTS SCORED	180	262	171	199	254	189	220	218
DEFENSE	Buff.	N.E.	Oak.	Balt.	NY-G	Cin.	Atl.	N.O.
POINTS ALLOWED	248	170	229	176	185	218	143	229
OPP FIRST DOWNS Rushing	187 79	161 42	155	192	179			208
Passing				60		168	154	
Penalty	99		51 92	62 107	54	53	59	66
OPP YARDS GAINED	99 9	104 15	92 12	62 107 23				
	9 3343	104 15 2958	92 12 2955	107 23 3090	54 113 12 3441	53 104 11 2859	59 89 6 2850	66 125 17 3770
Avg per Game	9 3343 417.9	104 15 2958 369.8	92 12 2955 369.4	107 23 3090 386.3	54 113 12 3441 382.3	53 104 11 2859 357.4	59 89 6 2850 356.3	66 125 17 3770 471.3
OPP RUSHING (net)	9 3343 417.9 1356	104 15 2958 369.8 709	92 12 2955 369.4 993	107 23 3090 386.3 1116	54 113 12 3441 382.3 1062	53 104 11 2859 357.4 936	59 89 6 2850 356.3 1020	66 125 17 3770 471.3 1412
OPP RUSHING(net) Avg per Game	9 3343 417.9 1356 169.5	104 15 2958 369.8 709 88.6	92 12 2955 369.4 993 124.1	107 23 3090 386.3 1116 139.5	54 113 12 3441 382.3 1062 118.0	53 104 11 2859 357.4 936 117.0	59 89 6 2850 356.3 1020 127.5	66 125 17 3770 471.3 1412 176.5
OPP RUSHING (net)	9 3343 417.9 1356	104 15 2958 369.8 709	92 12 2955 369.4 993	107 23 3090 386.3 1116	54 113 12 3441 382.3 1062	53 104 11 2859 357.4 936	59 89 6 2850 356.3 1020	66 125 17 3770 471.3 1412
OPP RUSHING(net) Avg per Game Rushes Yards per Rush OPP PASSING(net)	9 3343 417.9 1356 169.5 240 5.7 1987	104 15 2958 369.8 709 88.6 203 3.5 2249	92 12 2955 369.4 993 124.1 216 4.6 1962	107 23 3090 386.3 1116 139.5 277 4.0 1974	54 113 12 3441 382.3 1062 118.0 230 4.6 2379	53 104 11 2859 357.4 936 117.0 223 4.2 1923	59 89 6 2850 356.3 1020 127.5 207 4.9 1830	66 125 17 3770 471.3 1412 176.5 266 5.3 2358
OPP RUSHING(net) Avg per Game Rushes Yards per Rush OPP PASSING(net) Avg per Game	9 3343 417.9 1356 169.5 240 5.7 1987 248.4	104 15 2958 369.8 709 88.6 203 3.5 2249 281.1	92 12 2955 369.4 993 124.1 216 4.6 1962 245.3	107 23 3090 386.3 1116 139.5 277 4.0 1974 246.8	54 113 12 3441 382.3 1062 118.0 230 4.6 2379 264.3	53 104 11 2859 357.4 936 117.0 223 4.2 1923 240.4	59 89 6 2850 356.3 1020 127.5 207 4.9 1830 228.8	66 125 17 3770 471.3 1412 176.5 266 5.3 2358 294.8
OPP RUSHING(net) Avg per Game Rushes Yards per Rush OPP PASSING(net) Avg per Game Passes Att.	9 3343 417.9 1356 169.5 240 5.7 1987 248.4 269	104 15 2958 369.8 709 88.6 203 3.5 2249 281.1 292	92 12 2955 369.4 993 124.1 216 4.6 1962 245.3 284	107 23 3090 386.3 1116 139.5 277 4.0 1974 246.8 289	54 113 12 3441 382.3 1062 118.0 230 4.6 2379 264.3 312	53 104 11 2859 357.4 936 117.0 223 4.2 1923 240.4 265	59 89 6 2850 356.3 1020 127.5 207 4.9 1830 228.8 260	66 125 17 3770 471.3 1412 176.5 266 5.3 2358 294.8 286
OPP RUSHING(net) Avg per Game Rushes Yards per Rush OPP PASSING(net) Avg per Game	9 3343 417.9 1356 169.5 240 5.7 1987 248.4	104 15 2958 369.8 709 88.6 203 3.5 2249 281.1	92 12 2955 369.4 993 124.1 216 4.6 1962 245.3	107 23 3090 386.3 1116 139.5 277 4.0 1974 246.8	54 113 12 3441 382.3 1062 118.0 230 4.6 2379 264.3	53 104 11 2859 357.4 936 117.0 223 4.2 1923 240.4	59 89 6 2850 356.3 1020 127.5 207 4.9 1830 228.8	66 125 17 3770 471.3 1412 176.5 266 5.3 2358 294.8
OPP RUSHING(net) Avg per Game Rushes Yards per Rush OPP PASSING(net) Avg per Game Passes Att. Completed Pct Completed Sacked	9 3343 417.9 1356 169.5 240 5.7 1987 248.4 269 167 62.1 19	104 15 2958 369.8 709 88.6 203 3.5 2249 281.1 292 192 65.8 17	92 12 2955 369.4 993 124.1 216 4.6 1962 245.3 284 189 66.5 11	107 23 3090 386.3 1116 139.5 277 4.0 1974 246.8 289 177 61.2 13	54 113 12 3441 382.3 1062 118.0 230 4.6 2379 264.3 312 197 63.1 25	53 104 11 2859 357.4 936 117.0 223 4.2 1923 240.4 265 181 68.3 23	59 89 6 2850 356.3 1020 127.5 207 4.9 1830 228.8 260 165 63.5 20	66 125 17 3770 471.3 1412 176.5 266 5.3 2358 294.8 286 185 64.7 20
OPP RUSHING(net) Avg per Game Rushes Yards per Rush OPP PASSING(net) Avg per Game Passes Att. Completed Pct Completed Sacked Yards Lost	9 3343 417.9 1356 169.5 240 5.7 1987 248.4 269 167 62.1 19 113	104 15 2958 369.8 709 88.6 203 3.5 2249 281.1 292 192 65.8 17 97	92 12 2955 369.4 993 124.1 216 4.6 1962 245.3 284 189 66.5 11 87	107 23 3090 386.3 1116 139.5 277 4.0 1974 246.8 289 177 61.2 13 90	54 113 12 3441 382.3 1062 118.0 230 4.6 2379 264.3 312 197 63.1 25 184	53 104 11 2859 357.4 936 117.0 223 4.2 1923 240.4 265 181 68.3 23 158	59 89 6 2850 356.3 1020 127.5 207 4.9 1830 228.8 260 165 63.5 20 124	66 125 17 3770 471.3 1412 176.5 266 5.3 2358 294.8 286 185 64.7 20 133
OPP RUSHING(net) Avg per Game Rushes Yards per Rush OPP PASSING(net) Avg per Game Passes Att. Completed Pct Completed Sacked Yards Lost INTERCEPTED BY	9 3343 417.9 1356 169.5 240 5.7 1987 248.4 269 167 62.1 19 113 6	104 15 2958 369.8 709 88.6 203 3.5 2249 281.1 292 192 65.8 17 97 9	92 12 2955 369.4 993 124.1 216 4.6 1962 245.3 284 189 66.5 11 87 5	107 23 3090 386.3 1116 139.5 277 4.0 1974 246.8 289 177 61.2 13 90 9	54 113 12 3441 382.3 1062 118.0 230 4.6 2379 264.3 312 197 63.1 25 184 17	53 104 11 2859 357.4 936 117.0 223 4.2 1923 240.4 265 181 68.3 23 158 5	59 89 6 2850 356.3 1020 127.5 207 4.9 1830 228.8 260 165 63.5 20 124 10	66 125 17 3770 471.3 1412 176.5 266 5.3 2358 294.8 286 185 64.7 20 133 4
OPP RUSHING(net) Avg per Game Rushes Yards per Rush OPP PASSING(net) Avg per Game Passes Att. Completed Pct Completed Sacked Yards Lost INTERCEPTED BY Yards Returned	9 3343 417.9 1356 169.5 240 5.7 1987 248.4 269 167 62.1 19 113 6 77	104 15 2958 369.8 709 88.6 203 3.5 2249 281.1 292 192 65.8 17 97	92 12 2955 369.4 993 124.1 216 4.6 1962 245.3 284 189 66.5 11 87	107 23 3090 386.3 1116 139.5 277 4.0 1974 246.8 289 177 61.2 13 90	54 113 12 3441 382.3 1062 118.0 230 4.6 2379 264.3 312 197 63.1 25 184	53 104 11 2859 357.4 936 117.0 223 4.2 1923 240.4 265 181 68.3 23 158	59 89 6 2850 356.3 1020 127.5 207 4.9 1830 228.8 260 165 63.5 20 124	66 125 17 3770 471.3 1412 176.5 266 5.3 2358 294.8 286 185 64.7 20 133
OPP RUSHING(net) Avg per Game Rushes Yards per Rush OPP PASSING(net) Avg per Game Passes Att. Completed Pct Completed Sacked Yards Lost INTERCEPTED BY	9 3343 417.9 1356 169.5 240 5.7 1987 248.4 269 167 62.1 19 113 6 77	104 15 2958 369.8 709 88.6 203 3.5 2249 281.1 292 192 65.8 17 97 97 9	92 12 2955 369.4 993 124.1 216 4.6 1962 245.3 284 189 66.5 11 87 5 57	107 23 3090 386.3 1116 139.5 277 4.0 1974 246.8 289 177 61.2 13 90 90 142	54 113 12 3441 382.3 1062 118.0 230 4.6 2379 264.3 312 197 63.1 25 184 17 357	$\begin{array}{c} 53\\ 104\\ 11\\ 2859\\ 357.4\\ 936\\ 117.0\\ 223\\ 4.2\\ 1923\\ 240.4\\ 265\\ 181\\ 68.3\\ 23\\ 158\\ 5\\ 26\end{array}$	59 89 6 2850 356.3 1020 127.5 207 4.9 1830 228.8 260 165 63.5 20 124 10 190	66 125 17 3770 471.3 1412 176.5 266 5.3 2358 294.8 286 185 64.7 20 133 4 168
OPP RUSHING(net) Avg per Game Rushes Yards per Rush OPP PASSING(net) Avg per Game Passes Att. Completed Pct Completed Sacked Yards Lost INTERCEPTED BY Yards Returned Returned for TD OPP PUNT RETURNS Avg return	$\begin{array}{c} 9\\ 3343\\ 417.9\\ 1356\\ 169.5\\ 240\\ 5.7\\ 1987\\ 248.4\\ 269\\ 167\\ 62.1\\ 19\\ 113\\ 6\\ 77\\ 0\\ 17\\ 16.2 \end{array}$	104 15 2958 369.8 709 88.6 203 3.5 2249 281.1 292 192 65.8 17 97 97 145 0 9 8.1	92 12 2955 369.4 993 124.1 216 4.6 1962 245.3 284 189 66.5 11 87 5 57 0 27 11.7	107 23 3090 386.3 1116 139.5 277 4.0 1974 246.8 289 177 61.2 13 90 9 142 2 24 8.3	54 113 12 3441 382.3 1062 118.0 230 4.6 2379 264.3 312 197 63.1 25 184 17 357 1 17 9.0	53 104 11 2859 357.4 936 117.0 223 4.2 1923 240.4 265 181 68.3 23 158 5 26 0 14 8.1	59 89 6 2850 356.3 1020 127.5 207 4.9 1830 228.8 260 165 63.5 20 124 10 190 1 16 7.8	66 125 17 3770 471.3 1412 176.5 266 5.3 2358 294.8 286 185 64.7 20 133 4 168 1 17 10.7
OPP RUSHING (net) Avg per Game Rushes Yards per Rush OPP PASSING (net) Avg per Game Passes Att. Completed Pct Completed Sacked Yards Lost INTERCEPTED BY Yards Returned Returned for TD OPP PUNT RETURNS Avg return OPP KICKOFF RET	$\begin{array}{c} 9\\ 3343\\ 417.9\\ 1356\\ 169.5\\ 240\\ 5.7\\ 1987\\ 248.4\\ 269\\ 167\\ 62.1\\ 19\\ 113\\ 6\\ 77\\ 0\\ 17\\ 16.2\\ 20\\ \end{array}$	104 15 2958 369.8 709 88.6 203 3.5 2249 281.1 292 192 65.8 17 97 97 9145 0 9 8.1 26	92 12 2955 369.4 993 124.1 216 4.6 1962 245.3 284 189 66.5 11 87 5 57 0 27 11.7 16	$107 \\ 23 \\ 3090 \\ 386.3 \\ 1116 \\ 139.5 \\ 277 \\ 4.0 \\ 1974 \\ 246.8 \\ 289 \\ 177 \\ 61.2 \\ 13 \\ 90 \\ 9 \\ 142 \\ 2 \\ 24 \\ 8.3 \\ 17 \\ 17 \\ 17 \\ 10 \\ 10 \\ 10 \\ 10 \\ 10$	54 113 12 3441 382.3 1062 118.0 230 4.6 2379 264.3 312 197 63.1 25 184 17 357 1 17 9.0 44	53 104 11 2859 357.4 936 117.0 223 4.2 1923 240.4 265 181 68.3 23 158 5 26 0 14 8.1 26	59 89 6 2850 356.3 1020 127.5 207 4.9 1830 228.8 260 165 63.5 20 124 10 190 16 16 7.8 24	66 125 17 3770 471.3 1412 176.5 266 5.3 2358 294.8 286 185 64.7 20 133 4 168 1 17 10.7 21
OPP RUSHING (net) Avg per Game Rushes Yards per Rush OPP PASSING (net) Avg per Game Passes Att. Completed Pct Completed Sacked Yards Lost INTERCEPTED BY Yards Returned Returned for TD OPP PUNT RETURNS Avg return OPP KICKOFF RET Avg return	$\begin{array}{c} 9\\ 3343\\ 417.9\\ 1356\\ 169.5\\ 240\\ 5.7\\ 1987\\ 248.4\\ 269\\ 167\\ 62.1\\ 19\\ 113\\ 6\\ 77\\ 0\\ 17\\ 16.2\\ 20\\ 22.1 \end{array}$	104 15 2958 369.8 709 88.6 203 3.5 2249 281.1 292 192 65.8 17 97 97 97 145 0 9 8.1 26 21.7	$\begin{array}{c} 92\\ 12\\ 2955\\ 369.4\\ 993\\ 124.1\\ 216\\ 4.6\\ 1962\\ 245.3\\ 284\\ 189\\ 66.5\\ 11\\ 87\\ 5\\ 57\\ 0\\ 27\\ 11.7\\ 16\\ 20.8 \end{array}$	$107 \\ 23 \\ 3090 \\ 386.3 \\ 1116 \\ 139.5 \\ 277 \\ 4.0 \\ 1974 \\ 246.8 \\ 289 \\ 177 \\ 61.2 \\ 13 \\ 90 \\ 9 \\ 142 \\ 2 \\ 24 \\ 8.3 \\ 17 \\ 21.8 \\ 17 \\ 21.8 \\ 100 \\ 10$	54 113 12 3441 382.3 1062 118.0 230 4.6 2379 264.3 312 197 63.1 25 184 17 357 1 17 9.0 44 25.1	$\begin{array}{c} 53\\ 104\\ 11\\ 2859\\ 357.4\\ 936\\ 117.0\\ 223\\ 4.2\\ 1923\\ 240.4\\ 265\\ 181\\ 68.3\\ 23\\ 158\\ 5\\ 26\\ 0\\ 14\\ 8.1\\ 26\\ 29.1 \end{array}$	$\begin{array}{c} 59\\ 89\\ 6\\ 2850\\ 356.3\\ 1020\\ 127.5\\ 207\\ 4.9\\ 1830\\ 228.8\\ 260\\ 165\\ 63.5\\ 20\\ 124\\ 10\\ 190\\ 1\\ 16\\ 7.8\\ 24\\ 22.0\\ \end{array}$	66 125 17 3770 471.3 1412 176.5 266 5.3 2358 294.8 286 185 64.7 20 133 4 168 1 17 10.7 21 22.5
OPP RUSHING (net) Avg per Game Rushes Yards per Rush OPP PASSING (net) Avg per Game Passes Att. Completed Pct Completed Sacked Yards Lost INTERCEPTED BY Yards Returned Returned for TD OPP PUNT RETURNS Avg return OPP KICKOFF RET	$\begin{array}{c} 9\\ 3343\\ 417.9\\ 1356\\ 169.5\\ 240\\ 5.7\\ 1987\\ 248.4\\ 269\\ 167\\ 62.1\\ 19\\ 113\\ 6\\ 77\\ 0\\ 17\\ 16.2\\ 20\\ \end{array}$	104 15 2958 369.8 709 88.6 203 3.5 2249 281.1 292 192 65.8 17 97 97 9145 0 9 8.1 26	92 12 2955 369.4 993 124.1 216 4.6 1962 245.3 284 189 66.5 11 87 5 57 0 27 11.7 16	$107 \\ 23 \\ 3090 \\ 386.3 \\ 1116 \\ 139.5 \\ 277 \\ 4.0 \\ 1974 \\ 246.8 \\ 289 \\ 177 \\ 61.2 \\ 13 \\ 90 \\ 9 \\ 142 \\ 2 \\ 24 \\ 8.3 \\ 17 \\ 17 \\ 17 \\ 10 \\ 10 \\ 10 \\ 10 \\ 10$	54 113 12 3441 382.3 1062 118.0 230 4.6 2379 264.3 312 197 63.1 25 184 17 357 1 17 9.0 44	53 104 11 2859 357.4 936 117.0 223 4.2 1923 240.4 265 181 68.3 23 158 5 26 0 14 8.1 26	59 89 6 2850 356.3 1020 127.5 207 4.9 1830 228.8 260 165 63.5 20 124 10 190 16 16 7.8 24	66 125 17 3770 471.3 1412 176.5 266 5.3 2358 294.8 286 185 64.7 20 133 4 168 1 17 10.7 21
OPP RUSHING (net) Avg per Game Rushes Yards per Rush OPP PASSING (net) Avg per Game Passes Att. Completed Pct Completed Sacked Yards Lost INTERCEPTED BY Yards Returned Returned for TD OPP PUNT RETURNS Avg return OPP KICKOFF RET Avg return OPP TOUCHDOWNS Rushing Passing	9 3343 417.9 1356 169.5 240 5.7 1987 248.4 269 167 62.1 19 113 6 77 0 17 16.2 20 22.1 32 21 4 16	104 15 2958 369.8 709 88.6 203 3.5 2249 281.1 292 192 65.8 17 97 9 145 0 97 9 8.1 26 21.7 20 3 17	92 12 2955 369.4 993 124.1 216 4.6 1962 245.3 284 189 66.5 11 87 5 57 0 27 11.7 16 20.8 25 10 14	$107 \\ 23 \\ 3090 \\ 386.3 \\ 1116 \\ 139.5 \\ 277 \\ 4.0 \\ 1974 \\ 246.8 \\ 289 \\ 177 \\ 61.2 \\ 13 \\ 90 \\ 9 \\ 142 \\ 2 \\ 24 \\ 8.3 \\ 17 \\ 21.8 \\ 16 \\ 9 \\ 6 \\ 100 \\ 1$	$\begin{array}{c} 54\\ 113\\ 12\\ 3441\\ 382.3\\ 1062\\ 118.0\\ 230\\ 4.6\\ 2379\\ 264.3\\ 312\\ 197\\ 63.1\\ 25\\ 184\\ 17\\ 357\\ 1\\ 17\\ 9.0\\ 44\\ 25.1\\ 20\\ 6\\ 13\\ \end{array}$	53 104 11 2859 357.4 936 117.0 223 4.2 1923 240.4 265 181 68.3 23 158 5 26 0 14 8.1 26 29.1 25 9 12	59 89 6 2850 356.3 1020 127.5 207 4.9 1830 228.8 260 165 63.5 200 124 10 190 1 16 7.8 24 22.0 17 8 8	66 125 17 3770 471.3 1412 176.5 266 5.3 2358 294.8 286 185 64.7 20 133 4 168 1 17 10.7 21 22.5 26 9 16
OPP RUSHING (net) Avg per Game Rushes Yards per Rush OPP PASSING (net) Avg per Game Passes Att. Completed Pct Completed Sacked Yards Lost INTERCEPTED BY Yards Returned Returned for TD OPP PUNT RETURNS Avg return OPP KICKOFF RET Avg return OPP TOUCHDOWNS Rushing	$\begin{array}{c} 9\\ 3343\\ 417.9\\ 1356\\ 169.5\\ 240\\ 5.7\\ 1987\\ 248.4\\ 269\\ 167\\ 62.1\\ 19\\ 113\\ 6\\ 77\\ 0\\ 17\\ 16.2\\ 20\\ 22.1\\ 32\\ 14\end{array}$	104 15 2958 369.8 709 88.6 203 3.5 2249 281.1 292 192 65.8 17 97 9 145 0 97 9 145 0 97 3.1 26 21.7 20 3	92 12 2955 369.4 993 124.1 216 4.6 1962 245.3 284 189 66.5 11 87 5 57 0 27 11.7 16 20.8 25 10	107 23 3090 386.3 1116 139.5 277 4.0 1974 246.8 289 177 61.2 13 90 9 142 2 24 8.3 17 21.8 16 9	54 113 12 3441 382.3 1062 118.0 230 4.6 2379 264.3 312 197 63.1 25 184 17 357 1 17 9.0 44 25.1 20 6	53 104 11 2859 357.4 936 117.0 223 4.2 1923 240.4 265 181 68.3 23 158 5 26 0 14 8.1 26 0 14 8.1 25 9	59 89 6 2850 356.3 1020 127.5 207 4.9 1830 228.8 260 165 63.5 20 124 10 190 1 16 7.8 24 22.0 17 8	66 125 17 3770 471.3 1412 176.5 266 5.3 2358 294.8 286 185 64.7 20 133 4 168 1 17 10.7 21 22.5 26 9

AFC / TEAM/OFFENSE RANK

Tm BUF	(A) 10	(B) 3	(C) 3	(D) 1	(E) 15	(F) 11	(G) 15	(H) 5	(I) 13	(J) 9	(K) 4t	(L) 1	(M) 6	(N) 12	(0) 15	(P) 8	(Q) 9t		
AFC / OPPONENT/DEFENSE RANK																			
Tm BUF	(A) 16	(B) 16	(C) 16	(D) 16	(E) 12	(F) 13	(G) 10	(H) 4	(I) 14	(J) 16	(K) 12	(L) 16	(M) 5	(N) 7	(0) 2	(P) 15	(Q) 1	(R) 13	(S) 14
(C) (D) (E) (F) (G) (H) (J) (J) (K) (L) (M) (O) (P) (Q) Coml (R)																			
			_																
(S) Net Yards per Game Differential																			
NFL Tm BUF Tean (A) (B) (C) (D) (E) (F) (G) (H) (J) (K) (L) (M) (O) (P) (Q)	/ TI (A) 21 n/Of: Tota Yarc Rush Pass Pass Sacl Firs Thin Four Four Kicl Gros Net Poir Fiel	(B) 12 fense al Ya ds pe hing sing sing sing sing st Do rth I t Ret koff ss Pu Punt nts p	OFFEI (C) 6 e Ran ards er P: Yard Net Vard Net Pe: er P: own B Down Cown Cown Return Return Intin configure per (Doal 1)	(D) 2 nk per lay ds per Yaro Yaro Yaro Yaro Yaro Yaro Yaro Yar	(E) 27 Game er Ga er Ga er A ds pe ds pe clay Game cien cien cien cage	(F) 23 ame temp er Ga er Pi d Int e Cy ncy age ge	30 ot ame Lay	8	28										
NFL Tm BUF Tean (A) (B) (C) (D) (E) (G) (H) (I) (J) (K) (L) (N) (O) (P) (Q) AFC	/ TI (A) 21 n/Of: Tota Yarco Rush Pass Pass Sacl Firs This Four Four Four Four Four Fiel (A)	(B) 12 fense al Ya ds pe hing sing sing sing sing sing rth I t Ret koff ss Pu t Ret koff otal Go	OFFEI (C) 6 e Ran ards er Pi Yaro Yaro Net Net , Pe: own B Down Cown Return Retu untin cor Pi OFFI	(D) 2 nk per lay ds per Yaro Yaro Yaro Yaro Yaro Yaro Yaro Yar	(E) 27 Game er Ga er Ga er A ds pe ds pe clay Game cien cien cien cage	(F) 23 e ame temp er Ga er Pi d Int e Cy ncy age ge ge	30 ot lay cerce	8 epteo	28 d	16 Pass:	7t	Tot	8	20 Rush:	29	18 Pass:	13t		

)	
10) Buffalo 2751 1130 1621	343.9 141.3	202.

AFC / TOTAL DEFENSE

Rank	Team	Total	Rushing	Passing	Total	Rushing	Passing
16)	Buffalo	3343	1356	1987	417.9	169.5	248.4

NFL / TOTAL OFFENSE

Rank Team 21) Buffalo	Total 2751			assing 1621			Rushing 141.3	Passing 202.6
NFL / TOTAL DEFENSE								
Rank Team 31) Buffalo	Total 3343		ng Pa 56			otal		Passing 248.4
AFC / TAKE-AWAYS, GIVE-A		-AWAYS	C	GIVE-A	WAYS	s Ne	t	
Rank Team		m Total						
13t) Buffalo	6	5 11	1() 8	18	} =	-7	
NFL / TAKE-AWAYS, GIVE-A	WAYS							
		-AWAYS	C	GIVE-A	WAYS	5 Ne	t	
Rank Team	Int Fu	m Total	L Int	t Fum	Tota	l Di	ff	
27t) Buffalo	6	5 11	10) 8	18	3 =	-7	
AFC / TEAM/OFFENSE INSI	DE THE	20						
Rank Team	Poss	Pts	TD	TD%	FG	Score	Score%	
7) Buffalo	21	95	11	52.4	6	17	81.0	
AFC / OPPONENTS/DEFENSE	INSIDE	THE 20	0					
Rank Team	Poss	Pts	TD	TD%	FG	Score	Score%	
15t) Buffalo	28	162	21	75.0	5	26	92.9	
NFL / TEAM/OFFENSE INSI	DE THE	20						
Rank Team	Poss	Pts	TD	TD%	FG	Score	Score%	
16) Buffalo	21	95	11	52.4	6	17	81.0	
NFL / OPPONENTS/DEFENSE	INSIDE	THE 20	0					
Rank Team	Poss	Pts	TD	TD%	FG	Score	Score%	
31t) Buffalo	28	162	21	75.0	5	26	92.9	
AFC / OFFENSE/TEAMS: FI	RST DOW	NS, THI	IRD I	OOWNS,	FOU	JRTH D	OWNS	
		IRST DO					DOWNS	
Rank Team							t Pct	
13) Buffalo	141	48	87	6	3	38 9	6 39.6	2 3 66.7
AFC / DEFENSE/OPPONENTS	: FIRST	DOWNS,	, THI	IRD DO	WNS,	FOUR	TH DOWN:	S
		IRST DO					DOWNS	
Rank Team							t Pct	
14) Buffalo	187	79	99	9	- 4	17 10	2 46.1	4 6 66.7
NFL / OFFENSE/TEAMS: FI	RST DOW	NS, THI	IRD I	OOWNS,	FOU	JRTH D	OWNS	

	FIRST DOWNS				THI	RD DO	WNS	FOURTH DOWNS			
Rank	Team	Total	Rush	Pass	Pen	Made	Att	Pct	Made	Att	Pct
28)	Buffalo	141	48	87	6	38	96	39.6	2	3	66.7

NFL / DEFENSE/OPPONENTS: FIRST DOWNS, THIRD DOWNS, FOURTH DOWNS

		F	FIRST DOWNS				THIRD DOWNS			FOURTH DOWNS			
Rank	Team	Total	Rush	Pass	Pen	Made	Att	Pct	Made	Att	Pct		
29)	Buffalo	187	79	99	9	47	102	46.1	4	6	66.7		

AFC / FIRST-DOWN PLAYS BY TEAMS

Rank	Team	Yds/Play	7 Plays	Yards
11)	Buffalo	5.20	218	1133

AFC / FIRST-DOWN PLAYS BY OPPONENTS

Rank	Team	Yds/Play	Plays	Yards
16)	Buffalo	6.57	244	1604

NFL / FIRST-DOWN PLAYS BY TEAMS

Rank	Team	Yds/Play	Plays	Yards
21)	Buffalo	5.20	218	1133

NFL / FIRST-DOWN PLAYS BY OPPONENTS

Rank	Team	Yds/Play	Plays	Yards
31)	Buffalo	6.57	244	1604

AFC / KICKOFFS (Receiving Team)

Rank	Team	TotKO	AdjKO	ΤВ	TB%	ΕZ	EZ%	OB	120	Avg.Start
1)	Buffalo	50	50	30	60.0	36	72.0	0	2	25.1

AFC / KICKOFFS (Kicking Team)

Rank	Team	TotKO Ac	јко	TB	TB%	ΕZ	EZ %	OB	120	Avg.Start
8)	Buffalo	36	34	14	41.2	26	72.2	0	6	21.8

Note: Average team drive start DOES NOT include onside kicks or kickoffs at the end of a half unless either kickoff is returned for a touchdown. All other kickoffs (returned kickoffs, fair catches, touchback and kickoffs out of bounds) are included. Kickoffs resulting in the kicking team retaining possession are not included.

ADJ KO: Adjusted kickoffs are used to compute the Avg. Team Drive Start. 120: The number of drives that start inside (not including) the 20 yd line.

NFL / KICKOFFS (Receiving Team)

Rank	Team	TotKO	AdjKO	TΒ	TB%	ΕZ	EZ %	OB	120	Avg.Start
3)	Buffalo	50	50	30	60.0	36	72.0	0	2	25.1

Note: Average opponent drive start DOES NOT include onside kicks or kickoffs at the end of a half unless either kickoff is returned for a touchdown. All other kickoffs (returned kickoffs, fair catches, touchback and kickoffs out of bounds) are included. Kickoffs resulting in the kicking team retaining possession are not included.

ADJ KO: Adjusted kickoffs are used to compute the Avg. Team Drive Start. I20: The number of drives that start inside (not including) the 20 yd line.

NFL / KICKOFFS (Kicking Team)

Rank	Team	TotKO	AdjKO	тв	TB%	ΕZ	EZ %	OB	120	Avg.Start
14)	Buffalo	36	34	14	41.2	26	72.2	0	6	21.8

Note: Average team drive start DOES NOT include onside kicks or kickoffs at the end of a half unless either kickoff is returned for a touchdown. All other kickoffs (returned kickoffs, fair catches, touchback and kickoffs out of bounds) are included. Kickoffs resulting in the kicking team retaining possession are not included.

ADJ KO: Adjusted kickoffs are used to compute the Avg. Team Drive Start. I20: The number of drives that start inside (not including) the 20 yd line.

AFC / SINGLE-GAME HIGHS / PLAYERS

Punt Return Yards-- 98, McKelvin, Buff. vs. K.C., 9/16, (3-98, 1 fc, 1 td)
Longest Punt Return-- 88, McKelvin, Buff. vs. K.C., 9/16, td
Interceptions-- 2, Byrd, Buff. at Ariz., 10/14 (OT), (2-36, 0 td)

NFL / SINGLE-GAME HIGHS / PLAYERS

Punt Return Yards-- 98, McKelvin, Buff. vs. K.C., 9/16, (3-98, 1 fc, 1 td)
Longest Punt Return-- 88, McKelvin, Buff. vs. K.C., 9/16, td
Interceptions-- 2, Byrd, Buff. at Ariz., 10/14 (OT), (2-36, 0 td)

300-Yard Passing Games

350, Fitzpatrick, BUF vs. NE 09/30 (22-39, 4 TD)

WEEK 9 / THROUGH MONDAY, NOVEMBER 5, 2012

100-Yard Rushing Games

169, Spiller, BUF at NYJ 09/09 (14 att., 1 TD) 123, Spiller, BUF vs. KC 09/16 (15 att., 2 TD)

AFC / LEADING PASSERS

			Pct		Avo	3	Pct			Pct	Rating
Player, Team	Att	Comp	Comp	Yds	Gair	n TD	ΤD	Long	Int	Int	Points
Fitzpatrick, Buf.	256	_	61.7			4 15		9 68t			
1,											
AFC / LEADING PASSERS, RA	NKS										
ATC / HEADING TABBEND, NA			Pct		7	a	Pct			Dat	Rating
	7	0			-	_					_
Player, Team		Comp	-		Gair			Long			Points
Fitzpatrick, Buf.	11	11	8	13	12	4	2		12	12	7
NFL / LEADING PASSERS											
			Pct		Avo	9	Pct			Pct	Rating
Player, Team	Att	Comp	Comp	Yds	Gair	n TD	ТD	Long	Int	Int	Points
Fitzpatrick, Buf.	256	158	61.7	1674	6.54	4 15	5.	9 68t	9	3.5	85.6
· · · · · · · · · · · · · · · · · · ·									-		
NFL / LEADING PASSERS, RA	NKS										
			Pct		7.57	9	Dat			Dat	Rating
	7	0								FCC Turk	Points
					Gair						
Fitzpatrick, Buf.	20	20	16	26	26	8	5		26t	28	15
AFC / FOURTH-QUARTER PASS											
Rank Player, Team									Int	Int%	Rating
11) Fitzpatrick, Buf.		63 3	37 58	3.7	318	5.05	4	6.3	3	4.8	73.4
NFL / FOURTH-QUARTER PASS	ING 3	LEADEI	RS								
Rank Player, Team				np% Ya	ards	YPA	ΠП	۳D%	Int	Tnt%	Rating
27) Fitzpatrick, Buf.			_	3.7	318						73.4
z,, riczpacrick, bar.			57 50		010	0.00	-	0.0	5	1.0	/ 1
AEC / MUTER DOMN DACCINC	ות גיד	a D C									
AFC / THIRD-DOWN PASSING			~	0	,			mD 0		- . 0	
Rank Player, Team	A	tt Cor	np Cor	np% Ya	ards	YРА	ΤD	'T'D∛	Int	1nt%	Rating
8) Fitzpatrick, Buf.		74 4	45 60	0.8	515	6.96	4	5.4	3	4.1	82.9
NFL / THIRD-DOWN PASSING	LEAD	ERS									
Rank Player, Team	A	tt Cor	np Cor	np% Ya	ards	YPA	TD	TD%	Int	Int%	Rating
17) Fitzpatrick, Buf.				0.8	515			5.4	3	4.1	82.9
, , , , , , , , , , , , , , , , , , , ,											
AFC / LEADING RUSHERS											
Rank Player, Team		7	++ V~-	rda	Avg Lo	مم س	٦				
8) Spiller, Buf.					аvg ца 7.2 5						
OF SDILLER, BUL.			78 !	562	1.4	JOL 4	±				

 F. Jackson, Buf. Choice, Buf. Fitzpatrick, Buf. (QB) B. Smith, Buf. (WR) 	59 34 25 9	145 113	3.7 4.3 4.5 7.4	22 20	0 0	
NFL / LEADING RUSHERS Rank Player, Team 15) Spiller, Buf. 44) F. Jackson, Buf.	78	Yards 562 218	7.2	56	t 4	
AFC / LEADERS IN RECEPTIONS Rank Player, Team 19) St. Johnson, Buf. 37t) Jones, Buf. 40t) Spiller, Buf. (RB)	35 26	Yards 416 306 236	11.9	9 49 68	t 4 t 3	
<pre>NFL / LEADERS IN RECEPTIONS Rank Player, Team 41) St. Johnson, Buf. AFC / RECEIVING YARDAGE LEADERS</pre>	35	Yards 416	Avg 11.9		-	
Rank Player, Team 26) St. Johnson, Buf. 34) Jones, Buf. 39) Chandler, Buf. (TE) 50) Spiller, Buf. (RB)	Yards 410 300 285	Rec 6 35 6 26 5 22 6 24	11.9 11.8 13.0	49t 68t 43	4 3 4	
NFL / RECEIVING YARDAGE LEADERS Rank Player, Team 50) St. Johnson, Buf.		s Rec 6 35	Avg 11.9			
AFC / THIRD-DOWN RECEIVING LEAD	ERS					
AFC / THIRD-DOWN RECEIVING LEAD Rank Player, Team 7t) St. Johnson, Buf. 37t) F. Jackson, Buf. (RB)	Rec 12 12 7	Yards 193 79	16.1	Long 49 34	t 2	
Rank Player, Team 7t) St. Johnson, Buf. 37t) F. Jackson, Buf. (RB) NFL / THIRD-DOWN RECEIVING LEAD Rank Player, Team 17t) St. Johnson, Buf.	Rec Y 12 7 ERS Rec Y 12	193 79 Yards	16.1 11.3 Avg	. 49	t 2 0 TD	
Rank Player, Team 7t) St. Johnson, Buf. 37t) F. Jackson, Buf. (RB) NFL / THIRD-DOWN RECEIVING LEAD Rank Player, Team	Rec 12 7 ERS Rec 12 12	193 79 Yards 193	16.1 11.3 Avg 16.1 Rec 1	49 34 Long	t 2 0 TD	Pts 30 24 24 18 12 12
<pre>Rank Player, Team 7t) St. Johnson, Buf. 37t) F. Jackson, Buf. (RB) NFL / THIRD-DOWN RECEIVING LEAD Rank Player, Team 17t) St. Johnson, Buf. AFC / LEADING SCORERS, NONKICKE Rank Player, Team 8t) Spiller, Buf. (RB) 15t) Chandler, Buf. (TE) 15t) St. Johnson, Buf. (WR) 24t) Jones, Buf. (WR) 44t) F. Jackson, Buf. (RB)</pre>	Rec 12 7 Rec 12 12 Rec 12 12 RS 12 7 4 4 3 2 2 2 RS	193 79 Yards 193 Rush 4 0 0 0 1 0	16.1 11.3 Avg 16.1 Rec 1 4 4 3 1 1	. 49 34 Long . 49 Ret 0 0 0 0 0	t 2 0 TD t 2 0 0 0 0 0	30 24 24 18 12
<pre>Rank Player, Team 7t) St. Johnson, Buf. 37t) F. Jackson, Buf. (RB) NFL / THIRD-DOWN RECEIVING LEAD Rank Player, Team 17t) St. Johnson, Buf. AFC / LEADING SCORERS, NONKICKE Rank Player, Team 8t) Spiller, Buf. (RB) 15t) Chandler, Buf. (TE) 15t) St. Johnson, Buf. (WR) 24t) Jones, Buf. (WR) 44t) F. Jackson, Buf. (RB) 44t) B. Smith, Buf. (WR) NFL / LEADING SCORERS, NONKICKE Rank Player, Team 20t) Spiller, Buf. (RB) 38t) Chandler, Buf. (TE)</pre>	Rec 12 7 ERS Rec 12 RS TD 4 4 3 2 2 8 RS TD 4 5 4 4 3 2 2 2 8 RS 5 4 4 4 3 2 2 2 8 7 7 7 7 7 7 7 7 7 7 7 7 7 7 7 7	193 79 Yards 193 Rush 4 0 0 1 0 Rush 4 0 0 1 5 7 7 7 7 7 7 7 7 7 7 7 7 7 7 7 7 7 7	16.1 11.3 Avg 16.1 Rec 1 4 4 3 1 1 8 Rec 1 4 4 3 1 1 8 Rec 1 4 4 3 1 1 8 8 8 8 8 8 8 8 8 8 8 8 8 8 8 8 8	. 49 34 Long . 49 Ret 0 0 0 1 Ret 0 0 0	t 2 0 TD t 2 0 0 0 0 0 0 0 0 0 0 0 0 0 0 0 0 0 0 0	30 24 24 18 12 12 Pts 30 24 24

AFC / TOUCHBACKS ON KICKOFFS

Rank	Player,	Team	TB
11t)	*Potter,	Buf.	13
18)	Lindell,	Buf.	1

NFL / TOUCHBACKS ON KICKOFFS

Rank	Player,	Team	TB
24t)	*Potter,	Buf.	13
35)	Lindell,	Buf.	1

AFC / MOST YARDS FROM SCRIMMAGE

				Total		Rus	shing		Rece	elvir	ıg
	Rank	Player, Team	Yards	Att+Rec	Avg	Yards	Att	Avg	Yards	Rec	Avg
	6)	Spiller, Buf. (RB)	798	102	7.8	562	78	7.2	236	24	9.8
	41)	St. Johnson, Buf. (WR)	416	35	11.9	0	0		416	35	11.9
	48)	F. Jackson, Buf. (RB)	366	81	4.5	218	59	3.7	148	22	6.7

NFL / MOST YARDS FROM SCRIMMAGE

					Total		Rus	shing	ſ	Receiving		
Rank	Player,	Team		Yards	Att+Rec	Avg	Yards	Att	Avg	Yards	Rec	Avg
10)	Spiller	, Buf.	(RB)	798	102	7.8	562	78	7.2	236	24	9.8

AFC / LEADERS IN FIRST DOWNS

Rank Player, Team	Rush	Rec	Tot
12t) Spiller, Buf. (RB)	23	9	32
26t) St. Johnson, Buf. (WR)	0	24	24
42t) Chandler, Buf. (TE)	0	18	18
42t) F. Jackson, Buf. (RB)	11	7	18

NFL / LEADERS IN FIRST DOWNS

Rank	Player,	Team		Rush	Rec	Tot
26t)	Spiller,	Buf.	(RB)	23	9	32

AFC / LEADING PUNTERS

									Opp	Ret	In	Net
Rank Player, Team	No	Yards	Lg	Avg	ТΒ	Blk	Dwn	OB	Ret	Yds	20	Avg
13) *Powell, Buf.	25	1116	62	44.6	2	0	2	9	9	103	8	38.9

NFL / LEADING PUNTERS

											Opp	Ret	In	Net
Rank	Player,	Team	No	Yards	Lg	Avg	ТΒ	Blk	Dwn	OB	Ret	Yds	20	Avg
21)	*Powell,	Buf.	25	1116	62	44.6	2	0	2	9	9	103	8	38.9

AFC / LEADING PUNTERS, NET AVERAGE

									Opp	Ret	In	Net
Rank Player, Team	No	Yards	Lg	Avg	ТΒ	Blk	Dwn	OB	Ret	Yds	20	Avg
11) *Powell, Buf.	25	1116	62	44.6	2	0	2	9	9	103	8	38.9

NFL / LEADING PUNTERS, NET AVERAGE

											Opp	Ret	In	Net
Rank	Player,	Team	No	Yards	Lg	Avg	ΤВ	Blk	Dwn	OB	Ret	Yds	20	Avg
20)	*Powell,	Buf.	25	1116	62	44.6	2	0	2	9	9	103	8	38.9

AFC / PUNT RETURN LEADERS

Rank E	Player, Team	Ret	FC	Yards	Avg	Long	ΤD
1) M	McKelvin, Buf.	13	7	253	19.5	88t	1

NFL / PUNT RETURN LEADERS		
Rank Player, Team	Ret FC Yards	Avg Long TD

roams	rrager, r	oum	1000	- 0	1 al ab	1109	Hong	10
1)	McKelvin,	Buf.	13	7	253	19.5	88t	1

AFC / KICKOFF RETURN LEADERS

Rank	Player, Te	eam	Ret	Yards	Avg	Long	ΤD
2)	McKelvin,	Buf.	12	357	29.8	59	0

NFL / KICKOFF RETURN LEADERS

Rank	Player, T	eam	Ret	Yards	Avg	Long	ΤD
3)	McKelvin,	Buf.	12	357	29.8	59	0

AFC / LEADERS IN INTERCEPTIONS

Rank	Player, Team	Int	Yards	Avg	Long	ΤD
2t)	Byrd, Buf.	3	36	12.0	29	0
7t)	Scott, Buf.	2	32	16.0	32	0

NFL / LEADERS IN INTERCEPTIONS

Rank	Player, Team	Int	Yards	Avg	Long	ΤD
6t)	Byrd, Buf.	3	36	12.0	29	0
20t)	Scott, Buf.	2	32	16.0	32	0

AFC / LEADERS IN SACKS

Rank	Player, Team	Sacks
12t)	Ky. Williams, Buf. (DT)	4.5
12t)	M. Williams, Buf. (DE)	4.5
34t)	Barnett, Buf. (LB)	2.0
34t)	Dareus, Buf. (DT)	2.0
34t)	Kelsay, Buf. (DE)	2.0

NFL / LEADERS IN SACKS

Rank Player, Team	Sacks
29t) Ky. Williams, Buf. (DT)	4.5
29t) M. Williams, Buf. (DE)	4.5

AFC / FUMBLE RECOVERIES

Rank	Player	, Team	TotRec	OffRec	DefRec
4t)	Scott,	Buf.	2	0	2

NFL / FUMBLE RECOVERIES

Rank Playe	er, Team	TotRec	OffRec	DefRec
10t) Scott	z, Buf.	2	0	2

AFC / OFFENSIVE FUMBLE RECOVERIES

Rank Player, Team	Ret	Yards	Avg	Long	ΤD
10t) Fitzpatrick, Buf.	1	0	0.0	0	0
10t) B. Smith, Buf.	1	0	0.0	0	0

AFC / DEFENSIVE FUMBLE RECOVERIES

Rank	Player, Team	Ret	Yards	Avg	Long	ΤD
3t)	Scott, Buf.	2	8	4.0	8	0
15t)	Byrd, Buf.	1	0	0.0	0	0
15t)	Dareus, Buf.	1	0	0.0	0	0
15t)	M. Williams, Buf.	1	0	0.0	0	0

NFL / DEFENSIVE FUMBLE RECOVERIES

Rank	Player	, Team	Re	t	Yards	Avg	Long	ΤD
6t)	Scott,	Buf.		2	8	4.0	8	0



LAST WEEK

Flip Card and Gamebook

Regular Season Game #8 Buffalo Bills at Houston Texans Sunday, November 4, 2012

H	4
	3
2*2	à

Pos.

Name Donnie Jones Matt Schaub DeVier Posey T I vatas	Shayne Graham Lestar Jean	Roc Carmichael Brice McCain Alan Ball	Arian Foster	Kareem Jackson	Brandon Harris Quintin Demps	Justin Forsett Glover Quin	Shiloh Keo Trov Nolan	Danieal Manning	i yier ciuits Ben Tate	Jon Weeks	Bryan Braman Tim Dobbins	Bradie James	Christer Alexanuer Chris Myers	Jesse Nading	brooks keea Whitney Mercilus	Ben Jones Antoine Caldwell	Andrew Gardner	Cody white Ryan Harris	Wade Smith	Duane Brown	Brandon Brooks	Andre Johnson Owen Daniels	Keshawn Martin Kevin Walter	James Casey	Garrett Graham	Earl Mitchell	Jared Crick	Antonio Smith Shaun Cody	Barrett Ruud	
² ³ ³ ³ ³ ³ ³	118	212	23		20	28 29	31 33	38	44		50 52	53	55	57	59	60	99	0/ 0	74	9/ 9/	62	80 80 80	83 83		88		93		97 00	200

J⊢

υнн

VS. NOTSUOH ¥

		November 4,	November 4, 2012 - Reliant Stadium - Houston, Texas - Noon CT	dium	- Houston, Texa	s - Noon CT	
		Texans Offense				Texans Defense	
WR	80 Andre Johnson	18 Lestar Jean		DE	99 J.J. Watt		
Ц	76 Duane Brown	66 Andrew Gardner		NT	95 Shaun Cody	92 Earl Mitchell	90 Terrell McClain
ГG	74 Wade Smith	67 Cody White		DE	94 Antonio Smith	93 Jared Crick	
J	55 Chris Myers	60 Ben Jones		SLB	58 Brooks Reed	50 Bryan Braman	57 Jesse Nading
RG	62 Antoine Caldwell	79 Brandon Brooks		ILB	52 Tim Dobbins	54 Mister Alexander	
RT	75 Derek Newton	68 Ryan Harris		ILB	53 Bradie James	97 Barrett Ruud	
TE	81 Owen Daniels	88 Garrett Graham		WLB	98 Connor Barwin	59 Whitney Mercilus	
WR	83 Kevin Walter	82 Keshawn Martin	11 DeVier Posey	LCB	25 Kareem Jackson	22 Alan Ball	26 Brandon Harris
QB	8 Matt Schaub	13 T.J. Yates		RCB	24 Johnathan Joseph	21 Brice McCain	20 Roc Carmichael
FB	86 James Casey	40 Tyler Clutts		SS	38 Danieal Manning	33 Troy Nolan	27 Quintin Demps
RB	23 Arian Foster	44 Ben Tate	28 Justin Forsett	FS	29 Glover Quin	31 Shiloh Keo	
		Bills Defense				Bills Offense	
LDE	94 Mario Williams	54 Kyle Moore		WR	13 Stevie Johnson	82 Ruvell Martin	16 Brad Smith
DT	99 Marcell Dareus	91 Spencer Johnson			77 Cordy Glenn	75 Chris Hairston	
DT	95 Kyle Williams	92 Alex Carrington		ГG	67 Andy Levitre		
RDE	93 Mark Anderson	90 Chris Kelsay	56 Shawne Merriman	ပ	70 Eric Wood		
SLB	53 Nigel Bradham	52 Arthur Moats	51 Chris White	RG	60 Kraig Urbik	(76 Chad Rinehart)	61 David Snow
MLB	55 Kelvin Sheppard	58 Kirk Morrison		RT	79 Erik Pears	75 Chris Hairston	71 Sam Young
WLB	50 Nick Barnett	43 Bryan Scott		ΤE	84 Scott Chandler	85 Lee Smith	
LCB	23 Aaron Williams	24 Terrence McGee		QB	14 Ryan Fitzpatrick	4 Tyler Thigpen	7 Tarvaris Jackson
SS	37 George Wilson	25 Da'Norris Searcy		RB	22 Fred Jackson	28 C.J. Spiller	20 Tashard Choice
FS	31 Jairus Byrd	36 Delano Howell		FB	38 Corey McIntyre	42 Dorin Dickerson	
RCB	27 Stephon Gilmore	21 Leodis McKelvin	26 Justin Rogers	WR	19 Donald Jones	<u>11 T.J. Graham</u>	
		Texans Specialist				Bills Specialist	
¥	17 Shayne Graham			\succ	9 Rian Lindell	3 John Potter	
٩	5 Donnie Jones			۵.	<u>6 Shawn Powell</u>		
LS	46 Jon Weeks	86 James Casey		У <u>(</u>	9 Rian Lindell	3 John Potter	
KR	82 Keshawn Martin	28 Justin Forsett	31 Shiloh Keo		65 Garrison Sandorn 21 Landie Marzehrie	11 Deed Contife	1/ Lintin Deserve
РК	82 Keshawn Martin	28 Justin Forsett	31 Shiloh Keo	A A A	21 Leodis McKelvin	28 C.J. Spiller	20 LINUL RUGELS
т	5 Donnie Jones			т	6 Shawn Powell	4 Tyler Thigpen	
Rook	Rookie and first-year players underlined	underlined		Rooki	Rookie and first-year players underlined	derlined	(Injured players italicized)
	I	:					:



Name Pos.	John PotterK	Tyler Thigpen QB	Shawn Powell P	Tarvaris Jackson OB	T I Crohom Will	L.J. GLAHAHIIWK Stavia Inhnson M/R	Rvan Fitznatrick OB	Brad Smith WR	Donald JonesWR	Tashard Choice RB	Leodis McKelvinCB	Fred JacksonRB	Aaron WilliamsCB	Terrence MicueeUB Da'Norris Searcy SS		Stephon GilmoreCB	C.J. Spiller. RB	Jairus ByrdFS	Delano HowellSS	orge Wilson	rey McIntyre	rin Dickerson	/an Scott	ris White	Arthur Moats	gel Bradham	le Moore	lvin Sheppard	awne Nierriman V Morrison	Krain Hrhik Krain Hrhik	David Snow	Garrison Sanborn LS	Andy Levitre	Eric WoodC	Chris Hairston	Chad RinehartG	Cordy GlennLT	Erik Pears	Ruvell MartinWK Scott Chandler	Juoli Crianulei IE Lee Smith	Chris KelsavDE	Spencer JohnsonDT	Alex CarringtonDT	Mark AndersonDE	Kule Williams	Marcell DareusDT	
No.	c	4	9		ל ל		2 4	16	19	20	21	22	23	24 75	240	27	28	31	36	37	38	42	43 70	2 2	52	53	54	55	0 0 0 0		61	65	67	0,5	75	76	LL	62	87 87	5 d	6	91	92	63	95 95	66	

Stephon Gilmore (steph-AHN) Andy Levitre (Luh-vee-tree) Marcell Dareus (DAR-e-us) Delano Howell (Da-lah-no) Chris Kelsay (KELL-see) Ruvell Martin (RUE-vell) Erik Pears (PEERS)

Da'Norris Searcy (SIR-cee)

Ils Pronunciation

B

FODAY'S OFFICIALS

Glover Quin (GLOW-ver) Matt Schaub (SHOBB) Barrett Ruud (RUDE)

Bryan Braman (BRAY-man) Keyaron Fox (Kee-AIR-on) Shiloh Keo (SHY-lo K-yo)

Tyler Clutts (CLUTS)

Fexans Pronunciation

Jairus Byrd (Jair-iss)

Kraig Urbik (ER-bick)

Head Linesman - Jim Howey (3) Line Judge - Gary Arthur (108) Field Judge - Scott Steenson (88) Side Judge - Tom Hill (97) Back Judge - Greg Steed (83) Replay Official - Jim Lapetina Replay Assistant - Jim Pearson

DeVier Posey (Duh-VEER PO-Z)

99 J.J. Watt

Lestar Jean (Less-TAR JEEN) Danieal Manning (dan-YELL) Keshawn Martin (KEY-shawn)

Referee - Bill Vinovich (52) Umpire - Carl Paganelli (124)

	TEXANS				SU0H	HOUSTON TEXANS	EXAN	\$				BUI	BUFFALO BILLS	BILL	S				BILLS	
₽≥	Name Movandor Mictor	Pos.	NO.	. NAME	POS.	Ξ		AGE EXP.	COLLEGE	9. N	NAME	POS.	Ę.	WT.	AGE EXP.			No. Name	Name	Pos.
≦ <u>∽</u>	Alexaliuer, iviister Ball Alan	9 8.	2	Donnie Jones	д		221	32 9	LSU	Ś	John Potter	\mathbf{r}	6-1	219	22		igan	50 Barr	Anderson, mars Barnett Nick	OIB OIB
g c	Barwin, Connor	OLB	, 00	Matt Schaub	QB		239	31 9 1	Virginia	4 4	Tyler Thigpen	OB GB	6-1	218	28	-	ina		Bradham, Nigel	OLB
1	Braman, Bryan	OLB	= 2	Uevier Posey T. 1. Vatas	Х Х С	-0	200 210	7 27 27	Unio State North Carolina	0 -	Snawn Powell Tarvaris Tarkson	чс	6-4	243 275	73 73	K FIORIDA STATE 7 Alahama State		_	Byrd, Jairus	FS
<u> </u>	Brooks, Brandon Brown Duane	+ ر	2 [Shavne Graham	n N N		210	24 11 34 11	Virginia Tech	- 6	Rian Lindell) Z	6-3	227	345	13 Washington St	<u>ن</u> ب ر	92 Carr	Carrington, Alex	10 TT
0	Caldwell. Antoine	- 0	18	Lestar Jean	WR		212	24 2	Florida Atlantic	7	T.J. Graham	WR	5-11	188	23		a State		airurer, scort dice. Tashard	RB
0	Carmichael, Roc	CB	20	Roc Carmichael			195	24 2	Virginia Tech	13	Stevie Johnson	WR	6-2	207	26				Dareus, Marcell	DT
.d.	Casey, James	B	21	Brice McCain	CB CB		185	25 4	Utah	14	Ryan Fitzpatrick	OB	6-2 , ,	225	29	8 Harvard		_	Dickerson, Dorin.	
- (utts, Tyler	FB TH	77	Alan Ball Arian Factor	898		161	q /7	Tonnoccoo	9 0	Brad Smith		7-9	213	78	/ Missouri	-toto		Fitzpatrick, Ryan.	
	Crick Jared		C2 K2	Alidii FUStel Iohnathan Tosanh		5-11 Z	220 180	20 4 28 7	South Carolina	6	Tashard Choice	AW AR	0-0 5-10	210 210	24 77	5 Genrala Tech	alale	ער הווח דד הווח	ilmore, stepnon د دامین آمیمان	1T
5	Daniels, Owen	ЦЦ Ц	25	Kareem Jackson			6	24 3 24 3	Alahama	3 5	Lendis McKelvin	2 8	5-10	185	77			11 Gra	ham TJ	WR
, D	Demps, Quintin	SS	26	Brandon Harris			194	22 2	Miami (Fla.)	52	Fred Jackson	RB	6-1	216	3 8	0			Hairston, Chris	
C)	Dobbins, Tim	ILB	27	Quintin Demps			208	27 4	UTEP	23	Aaron Williams	CB	0-9	199	22			-	Howell, Delano	SS
0	Forsett, Justin	88	28	Justin Forsett	RB	5-8 1	194	27 5	California	24	Terrence McGee	CB	5-9	205	32	10 Northwestern State	State	22 Jach	Jackson, Fred	RB
\sim	Foster, Arian	RB T	29	Glover Quin	FS	6-0 2	207	26 4	New Mexico	25	Da'Norris Searcy	SS	5-11	216	23	2 North Carolina	-		Jackson, Tarvaris	
ι i	Garaner, Anarew		31	Shiloh Keo		5-11 2	202	24 2	Idaho	26	Justin Rogers	CB	5-11	181	23	2 Richmond		100 10	Johnson, Spencer.	
_ <u>`</u>	Graham Shavno		33	Troy Nolan			200	26 4	Arizona State	27	Stephon Gilmore	CB	6-1	190	22	R South Carolina	a		nson, stevie	
- ~	Harris Brandon	2B	38	Danieal Manning			210	30 7	Abilene Christian	28	C.J. Spiller	RB	5-11	200	25			DOL 41	ones, Donald	NV
a c	Harris, Rvan	, L	40	Tyler Clutts			260	27 2	Fresno State	31	Jairus Byrd	FS	5-10	203	26	-			Neisay, Ullis	ц Ч
τn	lackson, Kareem	CB	44				215	24 3	Auburn	36	Delano Howell	SS SS	2-11 ,	201	22	K Stantord			indell, Rian) Y
сц.	James, Bradie	LB B	40	Jon weeks	25		248 251	20 3 7E 3	Baylor Moot Tovice A PM	3/ 20		25	0-9	214 245	05 5	/ Arkansas o Moct Virginio		82 Mar	Martin, Ruvell	
n i	Jamison, Tim	DE	20 20			0 - 7 0 - 7	107	7 00	West lexas A&IVI	0 0 0 0 0	Corey Micriniyre Dorin Dickarson	2 3	0-0	C#7	75 76			_	McGee, Terrence	
a) 7	lean, Lestar		7 2				062	27 / 31 10	I SI I	47	Bryan Scott			022	, 7 5	10 Denn State		38 McII	McIntyre, Corey	
- Ē	JUIIISUII, AIIUIE Iones Ren	ט/ט אא יייייי	24				252	0 PC	Elorida State	6	Digan Joon Nick Barnett	OLB	9	222 278	5 5				McKelvin, Leodis	CB
ೆ	lones, Donnie	D d	55	Chris Myers	0		290	31 8	Miami (Fla.)	51	Chris White	OLB	6-3	238	23		ate		Moats Arthur	-
0	Joseph, Johnathan.	CB	57	Jesse Nading	OLB	6-5 2	257	27 4	Colorado State	52	Arthur Moats	OLB	6-2	250	23	3 James Madison	nc	54 Moc	ore. Kvle	DE
(1)	Keo, Shiloh	FS	58	Brooks Reed	OLB		257	25 2	Arizona	53	Nigel Bradham	OLB	6-2	241	23	R Florida State			Morrison, Kirk	OLB
	Vlanning, Uanieal Martin Kochawn	SS	59	Whitney Mercilus	OLB		257	22 R	Illinois	54	Kyle Moore	DE	9-9	263	26	4 USC		79 Pea	Pears, Erik	RT
	McCain Brice	NA SB SB SB SB SB SB SB SB SB SB SB SB SB	09	Ben Jones	5 C/C		303 21E	23 R	Georgia	55 E 4	Kelvin Sheppard	LB P	Z-9	244	52	2 LSU		3 Pott	Potter, John	Y
. U	clain, Terrell	DT	70 49		ר פ		309	20 4 26 3	Genraia Tech	6	Silawite iviennian Kirk Morrison		4 6-7	245	07 07	o iviarylariu 8 San Dienn State	ate	76 Rine	Rinehart Chad	<u>ل</u>
Ŷ	Mercilus, Whitney	OLB	29		- Ľ		301	24 D	Ucurgia recir Illinois State	9	Krain Urhik	RG U	2 G-9	374	17 LC			26 Rod	Roders. Justin	CB
	Mitchell, Earl	NT	689) –		300	27 6	Notre Dame	61	David Snow	20	6-4	303	52				Sanborn, Garrison	
-70	Myers, Unris		74	Wade Smith	G		307	31 10	Memphis	65	Garrison Sanborn	LS	6-1	240	26	4 Florida State			Scott, Bryan	
υđ	Newton Derek		75	Derek Newton	⊢	6-6 3	318	24 2	Arkansas State	67	Andy Levitre	LG	6-2	305	25	4 Oregon State		25 Sea	Searcy, Da'Norris	SS
10	Volan, Trov	SS	76	Duane Brown	н		320	27 5	Virginia Tech	70	Eric Wood	ပ	6-4	310	25	4 Louisville			Sneppard, Kelvin Smith Brad	ILB
	Posey, DeVier	WR	62	Brandon Brooks	5		340	23 23	Miami (Ohio)	F #	Sam Young	RT	, 9-9	316	25	3 Notre Dame			Smith, Lee	
	Quin, Glover	FS	8 28	Andre Jonnson Owen Daniels	WK TF	6-3 2 2 2 2	23U 249	31 IU 29 7	Miami (Fia.) Wisconsin	۵/ ۹۲	Chad Rinehart	ی ت	0-0 -0	321 321	23 77	 Clemson Northern Iowa 			Snow, David	C
	Reed, Blooks	IB IB	82	Keshawn Martin	WR .		190	22 R	Michigan State		Cordy Glenn		9-9	345	23	R Georgia	-	28 Spill	Spiller, C.J.	RB B
	Schaub, Matt	OB	83	Kevin Walter	WR		218	31 10	Eastern Michigan	79	Erik Pears	RT	6-8	316	30	7 Colorado State	e	4 IIIC	Trilgpen, Tylet Hrhik Krain	Sa an
	Smith, Antonio	DE	86	James Casey	FB		240	28 4	Rice	82	Ruvell Martin	WR	6-4	214	30	7 Saginaw Valley State	y State	-	White, Chris	OLB
	smith, Wade	5	88	Garrett Graham	11 11		244	26 3 24 3	Wisconsin	84	Scott Chandler	ΞĻ	L-9	263	27	6 Iowa		-	Williams, Aaron	CB
	Nalter Kevin	WR WR	2 8	Lerren Micciain Earl Mitcholl	UT MT	5 C 7-0	300	24 Z 25 Z	South Fiorida	600	Chris Volsay	ц Ц	0-0	C 9C	7 7 7	Z Marsnall 10 Mobracha			Williams, Kyle	DT
	Watt, J.J.	DE	3 2	Lared Crick	DF		287	23 P	Nehraska	5 6	Snencer Johnson	DT	t-0	304	2 C			94 WIII	Williams, Mario	DE SS
	Weeks, Jon	LS	94	Antonio Smith	DE		284	30 8	Oklahoma State	92	Alex Carrington	DI	6-2 0-2	301	25		e		Mond Fric	<u></u>
	White, Cody	5	95	Shaun Cody	NT		307		Southern California	93	Mark Anderson	DE	6-4	255	29	7 Alabama	2	71 You	Young, Sam	RT
	Yales, I.J	UB	67	Barrett Ruud	ILB	6-2 2	241	29 8	Nebraska	94	Mario Williams	DE	9-9	292	27	7 North Carolina State	a State			
	RESERVE/INJURED		86 88		OLB		268 205	26 4	Cincinnati	95	Kyle Williams	DT	6-1	303	29	7 LSU		Bro	Brown, Colin	СС
	Bullock, Randy Bulter Dashad	×	66	J.J. Watt	UE	- - - - - - - - - - - - - - - - - - -	C472	23 23	WISCONSIN	66	Marcell Dareus	П	6-3	33	77	Z Alabama		86 Nels	Nelson, David	WR
	Cushing, Brian	- ILB	ASS	неал соаси: сату киріак ASSISTANT COACHES: Bill Kollar (Asst. Head Coach/Defensive Lir	collar (Asst.	. Head C	oach/D€	fensive I	-ine); Rick Dennison (Of-	ASSI	HEAD COACH: UNAN GAILEY ASSISTANT COACHES: Da	y ave Wann:	stedt (A:	sst. Hea	ad Coac	ch/Defensive Coord	nator);	72 San 98 Trou	Sanders, Zebrie Troup, Torell	DT
	Fox, Keyaron Harris. Ra'Shon	NT	fens	ensive Coordinator); Joe Marciano (Special Teams Coordinator); Wade Phillips (Defensive	ciano (Spe	cial Tean	IS COOL	dinator);	Nade Phillips (Defensive	Curt	Curtis Modkins (Offensive Coordinator/Running Backs): Bruce DeHaven (Special Teams Coordinator): Rob Rickrall (Mida Paccinarc): Coordo Catavolos (Defensive Backs): Eric	Coordinato	or/Runnii	ng Back	s); Bruc	e DeHaven (Special	Teams		RESERVE/IN ILIRED	
	Hunter, David.	DE		coordinator); John Benton (Urtensive Line): Perty Carter (ASSt. Defensive BackS); Karl Dor. rell (Quarterbacks); Dan Hammerschmidt (Offensive Assistant); Chick Harris (Running Backs)	tensive Lin erschmidt (e): Perry (Offensiv∈	Carter 3 Assists	(ASST. De Int); Chic,	rensive Backs); Karl Dor- k Harris (Running Backs);	Cian	o (Head Strength and	Condition	ing); Jo	e D'Ale	ssandris	(Offensive Line); /	Andrew		DESIGNATED TO RETURN	
	Jamison, Lim	DE	Reg	Reggie Herring (Linebackers); Vance Joseph (Defensive Backs); Bobby King (Assistant Line-	Vance Jost	aph (Defe	nsive B	acks); Bc	bby King (Assistant Line-	Dee: liam	s (Assistant Offensive Inge (Assistant Defens	Line); Joh sive Line);	n Gamb Stan Kv	le (Hea van (As	d Streng	gth and Conditioning Special Teams): Day	id Lee	33 Broo	Brooks, Ron	CB
	RESERVE/ PHYSICALLY UNABLE TO PERFORM	PERFORM	ani	kers); Larry Kirksey (Wide F (Tight Ends): Jim Rvan (As	Receivers); sistant Offe	Marc Lub ensive Lir	iick (Ast ie): Mat	sistant Wi t Schiotz	de Receivers); Brian Pari- (Asst. Strendth & Condi-	(Oua	Quarteries (Quarteries): Pete Metzelaars (Tight Ends): Kevin Patullo (Assistant Wide Receiver) Officiality (Assistant Wide Receiver)	elaars (Tig	ht Ends,	Kevin	Patullo	(Assistant Wide Re		PHYSICA	RESERVE/ PHYSICALLY UNABLE TO PERFORM	/ TO PERFORN
<u> </u>	Sharpton, Darryl	ILB	tion	tioning); Cedric Smith (Head Strength & Conditioning).	trength & C	onditionir	.(br			That	cher (Defensive Quality	y Control);	Adrian V	Vhite (A	sistant	Defensive Backs).		80 Cau	Caussin, MIke	TE

Texans vs Bills

National Football League Game Summary

NFL Copyright © 2012 by The National Football League. All rights reserved. This summary and play-by-play is for the express purpose of assisting media in their coverage of the game; any other use of this material is prohibited without the written permission of the National Football League. Updated: 11/5/2012

	day, 11/4/2	2012			Buffalo Bills at			ans			Start	t Time: 12:0	Z PIVI CST
					at Reliant Stadiu								
					Game Day	/ Weather —							
Game Wea	ather: Partly	y Cloudy						Temp: 7	'9° F (26.1° C) Humidi	ty: 65	5%, Wind: N	INE 3 mp
Played Ret	ractible Ro	of on Turf	: Natural Grass						Outdoor W	eather: P	artly	Cloudy, Win	d Chill: 8
					Off	icials ———							
R	Referee: Vi	inovich Bi	II (52)		Umpire: Paga	inelli, Carl (124))		Head Linesm	nan∙ How	ev I	lim (37)	
	Judge: A				Side Judge: Hill,		/				5	n, Scott (88)	
	Judge: St		-		Replay Official: Lape					.g		., ()	
	0												
						eups —							
			Buffalo Bills						Houston Te	exans			
	Offen				Defense			Offense				Defense	
	13 St.Joh				M.Williams	WR		A.Johnson				J.Watt	
	77 C.Glen				M.Dareus	LT		D.Brown		NT		S.Cody	
	67 A.Levit				K.Williams	LG		W.Smith		DE		A.Smith	
	70 E.Woo				C.Kelsay	C		C.Myers		SLB		B.Reed	
	60 K.Urbil		SLB		N.Bradham	RG		B.Jones		ILB		T.Dobbins	
	75 C.Hairs 84 S.Char		MLB WLB		K.Sheppard N.Barnett	RT TE		D.Newton O.Daniels		ILB WLB		B.James C.Barwin	
	14 R.Fitzp				A.Williams	WR		K.Walter		LCB		K.Jackson	
	22 F.Jack				S.Gilmore	QB		M.Schaub				J.Joseph	
	11 T.Grah				G.Wilson	TE		J.Casey		SS		D.Manning	
	19 D.Jone				J.Byrd	RB		A.Foster				G.Quin	
).Searcy, (CB 26 J.Ro	gers, RB 2		R.Bro	oks, FB 38 C.McIntyre,	27 Q.Demps	, RB	28 J.Forsett	WR 18 L.Jea , FS 31 S.Keo	n, CB 21 o, SS 33 T	B.Mc .Nola	an, FB 40 T.	A.Ball, S Clutts, RE
D.Searcy, (FB 42 D.Di K.Moore, D	CB 26 J.Ro ickerson, O DE 56 S.Me	gers, RB 2 LB 43 B.S rriman, LS	WR 16 B.Smith, CB 28 C.Spiller, CB 33 F cott, OLB 51 C.Whi 5 65 G.Sanborn, RT	R.Bro te, O 71 S	oks, FB 38 C.McIntyre, LB 52 A.Moats, DE 54 .Young, WR 82	27 Q.Demps 43 J.Grimes, J.Nading, Ol	, RB LS 4 B 59	28 J.Forsett 46 J.Weeks, W.Mercilus	WR 18 L.Jea , FS 31 S.Keo OLB 50 B.Bra , G 62 A.Cald	n, CB 21 o, SS 33 T man, ILB well, T 68	B.Mc Nola 54 E	Cain, CB 22 an, FB 40 T.(3.Ruud, OLB	A.Ball, SS Clutts, RB 57
D.Searcy, (FB 42 D.Di K.Moore, D	CB 26 J.Ro ickerson, O DE 56 S.Me	gers, RB 2 LB 43 B.S rriman, LS ith, DT 91	WR 16 B.Smith, CB 28 C.Spiller, CB 33 F cott, OLB 51 C.Whi 5 65 G.Sanborn, RT Sp.Johnson, DT 92	R.Bro te, O 71 S 2 A.C	oks, FB 38 C.McIntyre, LB 52 A.Moats, DE 54 .Young, WR 82 arrington	27 Q.Demps 43 J.Grimes, J.Nading, OL TE 88 G.Gra	, RB LS 4 B 59	28 J.Forsett 46 J.Weeks, W.Mercilus	WR 18 L.Jea , FS 31 S.Keo OLB 50 B.Bra , G 62 A.Cald ¹ tchell, DE 93	n, CB 21 o, SS 33 T man, ILB well, T 68 J.Crick	B.Mc .Nola 54 E 8 R.H	Cain, CB 22 an, FB 40 T. 3.Ruud, OLB arris, WR 82	A.Ball, SS Clutts, RB 57 2 K.Martin
D.Searcy, (FB 42 D.Di K.Moore, D R.Martin, T	CB 26 J.Ro ickerson, O DE 56 S.Me FE 85 L.Sm	gers, RB 2 LB 43 B.S rriman, LS ith, DT 91	WR 16 B.Smith, CB 28 C.Spiller, CB 33 F cott, OLB 51 C.Whi 6 65 G.Sanborn, RT Sp.Johnson, DT 92 - Did Not Play —	R.Bro te, O 71 S 2 A.C	oks, FB 38 C.McIntyre, LB 52 A.Moats, DE 54 .Young, WR 82	27 Q.Demps 43 J.Grimes, J.Nading, OL TE 88 G.Gra	LS 4 B 59 ham	28 J.Forsett 46 J.Weeks, 9 W.Mercilus , NT 92 E.Mi	WR 18 L.Jea , FS 31 S.Keo OLB 50 B.Bra , G 62 A.Cald ¹ tchell, DE 93 — Did Not I	n, CB 21 o, SS 33 T man, ILB well, T 68 J.Crick	B.Mc .Nola 54 E 8 R.H	Cain, CB 22 an, FB 40 T.(3.Ruud, OLB	A.Ball, SS Clutts, RB 57 2 K.Martin
D.Searcy, (FB 42 D.Di K.Moore, D R.Martin, T	CB 26 J.Ro ickerson, O DE 56 S.Me FE 85 L.Sm	gers, RB 2 LB 43 B.S rriman, LS ith, DT 91	WR 16 B.Smith, CB 28 C.Spiller, CB 33 F cott, OLB 51 C.Whi 5 65 G.Sanborn, RT Sp.Johnson, DT 92 - Did Not Play — e, OL 61 D.Snow	R.Bro te, O 71 S 2 A.C	oks, FB 38 C.McIntyre, LB 52 A.Moats, DE 54 .Young, WR 82 arrington	27 Q.Demps 43 J.Grimes, J.Nading, OL TE 88 G.Gra WR 11 D.Po	, RB LS B 59 ham sey,	28 J.Forsett 46 J.Weeks, 9 W.Mercilus , NT 92 E.Mi QB 13 T.Yat	WR 18 L.Jea , FS 31 S.Keo OLB 50 B.Bra , G 62 A.Cald tchell, DE 93 — Did Not I es	n, CB 21 b, SS 33 T man, ILB well, T 68 J.Crick Play ——	B.Mc Nola 54 E R.H	Cain, CB 22 an, FB 40 T. 3.Ruud, OLB arris, WR 82	A.Ball, SS Clutts, RB 57 ? K.Martin
D.Searcy, (FB 42 D.Di K.Moore, D R.Martin, T QB 4 T.Thi K 3 J.Potte	CB 26 J.Ro ickerson, O DE 56 S.Me FE 85 L.Sm igpen, RB 2 er, QB 7 T.J	gers, RB 2 ILB 43 B.S rriman, LS ith, DT 91 20 T.Choic Jackson, C	WR 16 B.Smith, CB 28 C.Spiller, CB 33 F cott, OLB 51 C.Whi 5 65 G.Sanborn, RT Sp.Johnson, DT 92 - Did Not Play e, OL 61 D.Snow - Not Active —	R.Bro te, O 71 S 2 A.C	oks, FB 38 C.McIntyre, LB 52 A.Moats, DE 54 .Young, WR 82 arrington	27 Q.Demps 43 J.Grimes, J.Nading, OL TE 88 G.Gra WR 11 D.Po	, RB LS B 59 ham sey, mich	28 J.Forsett 46 J.Weeks, 9 W.Mercilus , NT 92 E.Mi QB 13 T.Yat ael, CB 26 B	WR 18 L.Jea , FS 31 S.Keo OLB 50 B.Bra , G 62 A.Cald tchell, DE 93 — Did Not I es — Not Act .Harris, RB 44	n, CB 21 , SS 33 T man, ILB well, T 68 J.Crick Play ——	B.Mc .Nola 54 E 8 R.H	Cain, CB 22 an, FB 40 T. 3.Ruud, OLB arris, WR 82	A.Ball, SS Clutts, RB 57 ? K.Martin
D.Searcy, (FB 42 D.Di K.Moore, D R.Martin, T QB 4 T.Thi K 3 J.Potte	CB 26 J.Ro ickerson, O DE 56 S.Me FE 85 L.Sm igpen, RB 2 er, QB 7 T.J	gers, RB 2 ILB 43 B.S rriman, LS ith, DT 91 20 T.Choic Jackson, C	WR 16 B.Smith, CB 28 C.Spiller, CB 33 F cott, OLB 51 C.Whi 5 65 G.Sanborn, RT Sp.Johnson, DT 92 - Did Not Play e, OL 61 D.Snow - Not Active B 24 T.McGee, SS 3	R.Bro te, O 71 S 2 A.C	oks, FB 38 C.McIntyre, LB 52 A.Moats, DE 54 .Young, WR 82 arrington	27 Q.Demps 43 J.Grimes, J.Nading, OL TE 88 G.Gra WR 11 D.Po CB 20 R.Carl C.White, G 7	, RB LS B 59 ham sey, sey, mich 79 B.	28 J.Forsett 46 J.Weeks, 9 W.Mercilus , NT 92 E.Mi QB 13 T.Yat ael, CB 26 B Brooks, DT 9	WR 18 L.Jea , FS 31 S.Keo OLB 50 B.Bra , G 62 A.Cald tchell, DE 93 — Did Not I es — Not Act .Harris, RB 44	n, CB 21 , SS 33 T man, ILB well, T 68 J.Crick Play ——	B.Mc .Nola 54 E 8 R.H	Cain, CB 22 an, FB 40 T. 3.Ruud, OLB arris, WR 82	A.Ball, SS Clutts, RB 57 ? K.Martin
D.Searcy, (FB 42 D.Di K.Moore, D R.Martin, T QB 4 T.Thi K 3 J.Potte K.Morrison	CB 26 J.Ro ickerson, O DE 56 S.Me FE 85 L.Sm igpen, RB 2 er, QB 7 T.J	gers, RB 2 ILB 43 B.S rriman, LS ith, DT 91 20 T.Choic Jackson, C	WR 16 B.Smith, CB 28 C.Spiller, CB 33 F cott, OLB 51 C.Whi 5 65 G.Sanborn, RT Sp.Johnson, DT 92 - Did Not Play e, OL 61 D.Snow - Not Active B 24 T.McGee, SS 3	R.Brod te, Ol 71 S 2 A.Ca 36 D.	oks, FB 38 C.McIntyre, LB 52 A.Moats, DE 54 .Young, WR 82 arrington Howell, OLB 58 Field Goals (ma	27 Q.Demps 43 J.Grimes, J.Nading, OL TE 88 G.Gra WR 11 D.Po CB 20 R.Carl C.White, G 7	, RB LS B 59 ham sey, sey, mich 79 B.	28 J.Forsett 46 J.Weeks, 9 W.Mercilus , NT 92 E.Mi QB 13 T.Yat ael, CB 26 B Brooks, DT 9	WR 18 L.Jea , FS 31 S.Keo OLB 50 B.Bra , G 62 A.Cald tchell, DE 93 — Did Not I es — Not Act .Harris, RB 44 97 T.McClain	n, CB 21 , SS 33 T man, ILB well, T 68 J.Crick Play ——	B.Mc .Nola 54 E 8 R.H	Cain, CB 22 an, FB 40 T. 3.Ruud, OLB arris, WR 82	A.Ball, SS Clutts, RB 57 ? K.Martin
D.Searcy, (FB 42 D.Di K.Moore, D R.Martin, T QB 4 T.Thi K 3 J.Potte	CB 26 J.Ro ickerson, O DE 56 S.Me FE 85 L.Sm igpen, RB 2 er, QB 7 T.J	gers, RB 2 ILB 43 B.S rriman, LS ith, DT 91 20 T.Choic Jackson, C	WR 16 B.Smith, CB 28 C.Spiller, CB 33 F cott, OLB 51 C.Whi 5 65 G.Sanborn, RT Sp.Johnson, DT 92 - Did Not Play — e, OL 61 D.Snow - Not Active — B 24 T.McGee, SS 3 93 M.Anderson	R.Brod te, Ol 71 S 2 A.Ca 36 D.	oks, FB 38 C.McIntyre, LB 52 A.Moats, DE 54 .Young, WR 82 arrington Howell, OLB 58 Field Goals (ma	27 Q.Demps 43 J.Grimes, J.Nading, OL TE 88 G.Gra WR 11 D.Pos CB 20 R.Car C.White, G 7 ade () & miss	, RB LS B 59 ham sey, sey, mich 79 B.	28 J.Forsett 46 J.Weeks, 9 W.Mercilus , NT 92 E.Mi QB 13 T.Yat ael, CB 26 B Brooks, DT 9	WR 18 L.Jea , FS 31 S.Keo OLB 50 B.Bra , G 62 A.Cald tchell, DE 93 — Did Not I es — Not Act .Harris, RB 44 97 T.McClain	n, CB 21 , SS 33 T man, ILB well, T 68 J.Crick Play — ive — 4 B.Tate,	B.Mc .Nola 54 E 8 R.H	Cain, CB 22 an, FB 40 T. 3.Ruud, OLB arris, WR 82	A.Ball, SS Clutts, RB 57 2 K.Martin G 67
D.Searcy, (FB 42 D.Di K.Moore, D R.Martin, T QB 4 T.Thi K 3 J.Potte K.Morrison	CB 26 J.Ro ickerson, O DE 56 S.Me FE 85 L.Sm igpen, RB 2 er, QB 7 T.J a, RT 79 E.F	gers, RB 2 ILB 43 B.S rriman, LS ith, DT 91 20 T.Choic Jackson, C Pears, DE	WR 16 B.Smith, CB 28 C.Spiller, CB 33 F cott, OLB 51 C.Whi 5 65 G.Sanborn, RT Sp.Johnson, DT 92 - Did Not Play — e, OL 61 D.Snow - Not Active — B 24 T.McGee, SS 3 93 M.Anderson 37WR (2	R.Brod te, Ol 71 S 2 A.Ca 36 D.	oks, FB 38 C.McIntyre, LB 52 A.Moats, DE 54 .Young, WR 82 arrington Howell, OLB 58 Field Goals (ma	27 Q.Demps 43 J.Grimes, J.Nading, OL TE 88 G.Gra WR 11 D.Po CB 20 R.Carl C.White, G 7 ade () & miss S.Graham	, RB LS B 59 ham sey, sey, mich 79 B.	28 J.Forsett 46 J.Weeks, 9 W.Mercilus , NT 92 E.Mi QB 13 T.Yat ael, CB 26 B Brooks, DT 9	WR 18 L.Jea , FS 31 S.Keo OLB 50 B.Bra , G 62 A.Caldt tchell, DE 93 — Did Not I es — Not Act .Harris, RB 44 97 T.McClain 4	n, CB 21 , SS 33 T man, ILB well, T 68 J.Crick Play ive 4 B.Tate, 6B	B.Mc .Nola 54 E 8 R.H	Acain, CB 22 an, FB 40 T. 3.Ruud, OLB arris, WR 82 A.Gardner,	A.Ball, SS Clutts, RB 57 ? K.Martin
D.Searcy, (FB 42 D.Di K.Moore, D R.Martin, T QB 4 T.Thi K 3 J.Potte K.Morrison R.Lindell	CB 26 J.Ro ickerson, O DE 56 S.Me FE 85 L.Sm igpen, RB 2 er, QB 7 T.J er, QB 7 T.J h, RT 79 E.F	gers, RB 2 ILB 43 B.S rriman, LS ith, DT 91 20 T.Choic Jackson, C	WR 16 B.Smith, CB 28 C.Spiller, CB 33 F cott, OLB 51 C.Whi 5 65 G.Sanborn, RT 5p.Johnson, DT 92 - Did Not Play — e, OL 61 D.Snow - Not Active — B 24 T.McGee, SS 3 93 M.Anderson 37WR (2	R.Brod te, Ol 71 S 2 A.Ca 36 D.	oks, FB 38 C.McIntyre, LB 52 A.Moats, DE 54 .Young, WR 82 arrington Howell, OLB 58 Field Goals (ma	27 Q.Demps 43 J.Grimes, J.Nading, OL TE 88 G.Gra WR 11 D.Pos CB 20 R.Carl C.White, G 7 ade () & miss S.Graham	, RB LS B 59 ham sey, sey, mich 79 B.	28 J.Forsett 46 J.Weeks, 9 W.Mercilus , NT 92 E.Mi QB 13 T.Yat ael, CB 26 B Brooks, DT 9 2	WR 18 L.Jea , FS 31 S.Keo OLB 50 B.Bra , G 62 A.Caldt tchell, DE 93 — Did Not I es — Not Act Harris, RB 44 97 T.McClain 4 4	n, CB 21 , SS 33 T man, ILB well, T 68 J.Crick Play	B.Mc .Nola 54 E 8 R.H	Cain, CB 22 an, FB 40 T. 3.Ruud, OLB arris, WR 82 A.Gardner,	A.Ball, SS Clutts, RB 57 Y.K.Martin G 67 G 67 Total 9
D.Searcy, (FB 42 D.Di K.Moore, D R.Martin, T QB 4 T.Thi K 3 J.Potte K.Morrison R.Lindell	CB 26 J.Ro ickerson, O DE 56 S.Me FE 85 L.Sm igpen, RB 2 er, QB 7 T.J er, QB 7 T.J h, RT 79 E.F	gers, RB 2 ILB 43 B.S rriman, LS ith, DT 91 20 T.Choic Jackson, C Pears, DE	WR 16 B.Smith, CB 28 C.Spiller, CB 33 F cott, OLB 51 C.Whi 5 65 G.Sanborn, RT 5p.Johnson, DT 92 - Did Not Play — e, OL 61 D.Snow - Not Active — B 24 T.McGee, SS 3 93 M.Anderson 37WR (2	R.Brod te, Ol 71 S 2 A.Ca 36 D.	oks, FB 38 C.McIntyre, LB 52 A.Moats, DE 54 .Young, WR 82 arrington Howell, OLB 58 Field Goals (ma 8) (39)	27 Q.Demps 43 J.Grimes, J.Nading, OL TE 88 G.Gra WR 11 D.Pos CB 20 R.Car C.White, G 7 ade () & miss S.Graham 1 0	, RB LS B 59 ham sey, sey, mich 79 B.	28 J.Forsett 46 J.Weeks, 9 W.Mercilus , NT 92 E.Mi QB 13 T.Yat ael, CB 26 B Brooks, DT 9 2 6	WR 18 L.Jea , FS 31 S.Keo OLB 50 B.Bra , G 62 A.Cald tchell, DE 93 — Did Not I es — Not Act .Harris, RB 44 97 T.McClain 4 3 3	n, CB 21 , SS 33 T man, ILB well, T 68 J.Crick Play	B.Mc .Nola 54 E 8 R.H	Cain, CB 22 an, FB 40 T. 3.Ruud, OLB arris, WR 82 A.Gardner, OT 0	A.Ball, SS Clutts, RB 57 Y.K.Martin G 67 G 67 Total 9
D.Searcy, (FB 42 D.Di K.Moore, D R.Martin, T QB 4 T.Thi K 3 J.Potte K.Morrison R.Lindell VISITOR: HOME:	CB 26 J.Ro ickerson, O DE 56 S.Me FE 85 L.Sm igpen, RB 2 er, QB 7 T.J er, QB 7 T.J h, RT 79 E.F	gers, RB 2 ILB 43 B.S rriman, LS ith, DT 91 20 T.Choic Jackson, C Pears, DE uffalo Bills ouston Te	WR 16 B.Smith, CB 28 C.Spiller, CB 33 F cott, OLB 51 C.Whi 5 65 G.Sanborn, RT 5p.Johnson, DT 92 - Did Not Play — e, OL 61 D.Snow - Not Active — B 24 T.McGee, SS 3 93 M.Anderson 37WR (2	R.Broo te, Ol 71 S 2 A.Ca 36 D.	oks, FB 38 C.McIntyre, LB 52 A.Moats, DE 54 .Young, WR 82 arrington Howell, OLB 58 Field Goals (ma 8) (39)	27 Q.Demps 43 J.Grimes, J.Nading, OL TE 88 G.Gra WR 11 D.Pos CB 20 R.Car C.White, G 7 ade () & miss S.Graham 1 0 7 mg Plays	, RB LS B 59 ham sey, sey, mich 79 B.	28 J.Forsett 46 J.Weeks, 9 W.Mercilus , NT 92 E.Mi QB 13 T.Yat ael, CB 26 B Brooks, DT 9 2 6	WR 18 L.Jea , FS 31 S.Keo OLB 50 B.Bra , G 62 A.Cald tchell, DE 93 — Did Not I es — Not Act .Harris, RB 44 97 T.McClain 4 3 3	n, CB 21 , SS 33 T man, ILB well, T 68 J.Crick Play	B.Mc .Nola 54 E 8 R.H	Cain, CB 22 an, FB 40 T. 3.Ruud, OLB arris, WR 82 A.Gardner, OT 0	A.Ball, SS Clutts, RB 57 2 K.Martin G 67 Total 9 21
D.Searcy, (FB 42 D.Di K.Moore, D R.Martin, T QB 4 T.Thi X 3 J.Potte K.Morrison R.Lindell VISITOR: HOME:	CB 26 J.Ro ickerson, O DE 56 S.Me FE 85 L.Sm igpen, RB 2 er, QB 7 T.J a, RT 79 E.F Bi Hi	gers, RB 2 ILB 43 B.S rriman, LS ith, DT 91 20 T.Choic Jackson, C Pears, DE uffalo Bills ouston Te Time	WR 16 B.Smith, CB 28 C.Spiller, CB 33 F cott, OLB 51 C.Whi 5 65 G.Sanborn, RT Sp.Johnson, DT 92 - Did Not Play — e, OL 61 D.Snow - Not Active — B 24 T.McGee, SS 3 93 M.Anderson 37WR (2 xans Play Descriptior	8.Broo te, Ol 71 S 2 A.Ca 36 D. 22) (3	oks, FB 38 C.McIntyre, LB 52 A.Moats, DE 54 .Young, WR 82 arrington Howell, OLB 58 Field Goals (ma 8) (39) Scori tra Point) (Drive Info	27 Q.Demps 43 J.Grimes, J.Nading, OL TE 88 G.Gra WR 11 D.Po CB 20 R.Cari C.White, G 7 ade () & miss S.Graham 1 0 7 mg Plays	, RB , LS , B 59 ham sey, mich 79 B. ed) -	28 J.Forsett 46 J.Weeks, 9 W.Mercilus , NT 92 E.Mi QB 13 T.Yat ael, CB 26 B Brooks, DT 9 2 6 0	WR 18 L.Jea , FS 31 S.Keo OLB 50 B.Bra , G 62 A.Cald tchell, DE 93 — Did Not I es — Not Act .Harris, RB 44 97 T.McClain 4 3 3	n, CB 21 , SS 33 T man, ILB well, T 68 J.Crick Play	B.Mc .Nola 54 E 8 R.H	Cain, CB 22 an, FB 40 T. 3.Ruud, OLB arris, WR 82 A.Gardner, OT 0 0 Visito	A.Ball, SS Clutts, RB 57 2 K.Martin G 67 Total 9 21 r Hom
D.Searcy, (FB 42 D.Di K.Moore, D R.Martin, T QB 4 T.Thi K 3 J.Potte K.Morrison R.Lindell VISITOR: HOME:	CB 26 J.Ro ickerson, O DE 56 S.Me FE 85 L.Sm igpen, RB 2 er, QB 7 T.J a, RT 79 E.F Bu Hu Q tr	gers, RB 2 ILB 43 B.S rriman, LS ith, DT 91 20 T.Choic Jackson, C Pears, DE uffalo Bills ouston Te Time 0:36	WR 16 B.Smith, CB 28 C.Spiller, CB 33 F cott, OLB 51 C.Whi 5 65 G.Sanborn, RT Sp.Johnson, DT 92 - Did Not Play — e, OL 61 D.Snow - Not Active — B 24 T.McGee, SS 3 93 M.Anderson 37WR (2 xans Play Descriptior	R.Broote, Ol 71 S 2 A.Ca 36 D. 22) (3 22) (3	oks, FB 38 C.McIntyre, LB 52 A.Moats, DE 54 Young, WR 82 arrington Howell, OLB 58 Field Goals (ma 8) (39) Scori tra Point) (Drive Info irom M.Schaub (S.Graha	27 Q.Demps 43 J.Grimes, J.Nading, OL TE 88 G.Gra WR 11 D.Po CB 20 R.Cari C.White, G 7 ade () & miss S.Graham 1 0 7 mg Plays	, RB , LS , B 59 ham sey, mich 79 B. ed) -	28 J.Forsett 46 J.Weeks, 9 W.Mercilus , NT 92 E.Mi QB 13 T.Yat ael, CB 26 B Brooks, DT 9 2 6 0	WR 18 L.Jea , FS 31 S.Keo OLB 50 B.Bra , G 62 A.Cald tchell, DE 93 — Did Not I es — Not Act .Harris, RB 44 97 T.McClain 4 3 3	n, CB 21 , SS 33 T man, ILB well, T 68 J.Crick Play	B.Mc .Nola 54 E 8 R.H	Cain, CB 22 an, FB 40 T. 3.Ruud, OLB arris, WR 82 A.Gardner, 0 0 Visito	A.Ball, SS Clutts, RB 57 2 K.Martin G 67 Total 9 21 r Hom 0
D.Searcy, (FB 42 D.Di (Moore, D R.Martin, T 2B 4 T.Thi (3 J.Potte (Morrison R.Lindell /ISITOR: HOME: exans ills	CB 26 J.Ro ickerson, O DE 56 S.Me FE 85 L.Sm igpen, RB 2 er, QB 7 T.J a, RT 79 E.F Bu Hu Q tr 1	gers, RB 2 ILB 43 B.S rriman, LS ith, DT 91 20 T.Choid Jackson, C Pears, DE uffalo Bills ouston Te 0:36 1:42	WR 16 B.Smith, CB 28 C.Spiller, CB 33 F cott, OLB 51 C.Whi 5 65 G.Sanborn, RT Sp.Johnson, DT 92 - Did Not Play — e, OL 61 D.Snow - Not Active — B 24 T.McGee, SS 3 93 M.Anderson 37WR (2 xans Play Description O.Daniels 39 yd. p	R.Broote, Ol 71 S 2 A.C. 36 D. 22) (3 22) (3 24) (3 24) (5 24) (3 25) (3	oks, FB 38 C.McIntyre, LB 52 A.Moats, DE 54 Young, WR 82 arrington Howell, OLB 58 Field Goals (ma 8) (39) Scori tra Point) (Drive Info rom M.Schaub (S.Graha oal (10-60, 4:40)	27 Q.Demps 43 J.Grimes, J.Nading, OL TE 88 G.Gra WR 11 D.Po CB 20 R.Cari C.White, G 7 ade () & miss S.Graham 1 0 7 mg Plays	, RB , LS , B 59 ham sey, mich 79 B. ed) -	28 J.Forsett 46 J.Weeks, 9 W.Mercilus , NT 92 E.Mi QB 13 T.Yat ael, CB 26 B Brooks, DT 9 2 6 0	WR 18 L.Jea , FS 31 S.Keo OLB 50 B.Bra , G 62 A.Cald tchell, DE 93 — Did Not I es — Not Act .Harris, RB 44 97 T.McClain 4 3 3	n, CB 21 , SS 33 T man, ILB well, T 68 J.Crick Play	B.Mc .Nola 54 E 8 R.H	Cain, CB 22 an, FB 40 T. 3.Ruud, OLB arris, WR 82 A.Gardner, 0 0 Visito	A.Ball, SS Clutts, RE 57 2 K.Martin G 67 Tota 21 r Hom 0 3
D.Searcy, G FB 42 D.Di K.Moore, D R.Martin, T QB 4 T.Thi K 3 J.Potte K.Morrison R.Lindell VISITOR: HOME: 'eam 'eam 'eams iills	CB 26 J.Ro ickerson, O DE 56 S.Me FE 85 L.Sm igpen, RB 2 er, QB 7 T.J a, RT 79 E.F Bu Hu Qtr 1 2	gers, RB 2 LB 43 B.S rriman, LS ith, DT 91 20 T.Choic Jackson, C Pears, DE uffalo Bills ouston Te 0:36 1:42 0:05	WR 16 B.Smith, CB 28 C.Spiller, CB 33 F cott, OLB 51 C.Whi 5 65 G.Sanborn, RT 5p.Johnson, DT 92 - Did Not Play — e, OL 61 D.Snow - Not Active — B 24 T.McGee, SS 3 93 M.Anderson 37WR (2 37WR (2 - xans Play Description O.Daniels 39 yd. p R.Lindell 22 yd. Fi R.Lindell 38 yd. Fi	R.Broote, OI 71 S 2 A.C. 36 D. 22) (3 22) (3	oks, FB 38 C.McIntyre, LB 52 A.Moats, DE 54 Young, WR 82 arrington Howell, OLB 58 Field Goals (ma 8) (39) Scori tra Point) (Drive Info rom M.Schaub (S.Graha oal (10-60, 4:40)	27 Q.Demps 43 J.Grimes, J.Nading, OL TE 88 G.Gra WR 11 D.Pos CB 20 R.Car C.White, G 7 ade () & miss S.Graham 1 0 7 ng Plays o) am kick) (4-77,	, RB , LS , B 59 ham sey, mich 79 B. ed) -	28 J.Forsett 46 J.Weeks, 9 W.Mercilus , NT 92 E.Mi QB 13 T.Yat ael, CB 26 B Brooks, DT 9 2 6 0	WR 18 L.Jea , FS 31 S.Keo OLB 50 B.Bra , G 62 A.Cald tchell, DE 93 — Did Not I es — Not Act .Harris, RB 44 97 T.McClain 4 3 3	n, CB 21 , SS 33 T man, ILB well, T 68 J.Crick Play	B.Mc .Nola 54 E 8 R.H	Cain, CB 22 an, FB 40 T. 3.Ruud, OLB arris, WR 82 A.Gardner, 0 0 Visito	A.Ball, SS Clutts, RB 57 Y.K.Martin G 67 Total 9 21 r Hom 0 3 6
D.Searcy, G FB 42 D.Di K.Moore, D R.Martin, T QB 4 T.Thi K 3 J.Potte K.Morrison R.Lindell VISITOR: HOME: 'eam 'eam 'eam 'easans iills 'exans	CB 26 J.Ro ickerson, O DE 56 S.Me FE 85 L.Sm igpen, RB 2 er, QB 7 T.J i, RT 79 E.F Bu Hu Q tr 1 2 2	gers, RB 2 DLB 43 B.S rriman, LS ith, DT 91 20 T.Choid Jackson, C Pears, DE Utffalo Bills ouston Te 0:36 1:42 0:05 12:11	WR 16 B.Smith, CB 28 C.Spiller, CB 33 F cott, OLB 51 C.Whi 5 65 G.Sanborn, RT 5p.Johnson, DT 92 - Did Not Play — e, OL 61 D.Snow - Not Active — B 24 T.McGee, SS 3 93 M.Anderson 37WR (2 37WR (2 - xans Play Description O.Daniels 39 yd. p R.Lindell 22 yd. Fi R.Lindell 38 yd. Fi	R.Broo te, Ol 71 S 2 A.C. 36 D. 22) (3 36 d. 22) (3 37 s) (3 38 s) (3 3	oks, FB 38 C.McIntyre, LB 52 A.Moats, DE 54 .Young, WR 82 arrington Howell, OLB 58 Field Goals (ma 8) (39) Scori tra Point) (Drive Info from M.Schaub (S.Graha oal (10-60, 4:40) oal (6-47, 0:47) raham kick) (5-43, 2:16	27 Q.Demps 43 J.Grimes, J.Nading, OL TE 88 G.Gra WR 11 D.Pos CB 20 R.Car C.White, G 7 ade () & miss S.Graham 1 0 7 ng Plays o) am kick) (4-77,	, RB , LS , B 59 ham sey, mich 79 B. ed) -	28 J.Forsett 46 J.Weeks, 9 W.Mercilus , NT 92 E.Mi QB 13 T.Yat ael, CB 26 B Brooks, DT 9 2 6 0	WR 18 L.Jea , FS 31 S.Keo OLB 50 B.Bra , G 62 A.Cald tchell, DE 93 — Did Not I es — Not Act .Harris, RB 44 97 T.McClain 4 3 3	n, CB 21 , SS 33 T man, ILB well, T 68 J.Crick Play	B.Mc .Nola 54 E 8 R.H	Cain, CB 22 an, FB 40 T. 3.Ruud, OLB arris, WR 82 A.Gardner, 0 0 Visito	A.Ball, SS Clutts, RB 57 2 K.Martin G 67 Total 9 21 r Home 0
D.Searcy, (FB 42 D.Di K.Moore, D R.Martin, T QB 4 T.Thi K 3 J.Potte K.Morrison R.Lindell	CB 26 J.Ro ickerson, O DE 56 S.Me FE 85 L.Sm igpen, RB 2 er, QB 7 T.J a, RT 79 E.F Bi Hi Qtr 1 2 2 3	gers, RB 2 DLB 43 B.S rriman, LS ith, DT 91 20 T.Choid Jackson, C Pears, DE Ulffalo Bills ouston Te 0:36 1:42 0:05 12:11 7:41	WR 16 B.Smith, CB 28 C.Spiller, CB 33 F cott, OLB 51 C.Whi 5 65 G.Sanborn, RT Sp.Johnson, DT 92 - Did Not Play — e, OL 61 D.Snow - Not Active — B 24 T.McGee, SS 3 93 M.Anderson 37WR (2 37WR (2 A sans Play Description O.Daniels 39 yd. Fi R.Lindell 38 yd. Fi A.Foster 3 yd. run R.Lindell 39 yd. Fi	R.Broote, OI 71 S 2 A.C.; 36 D. 36 D. 22) (3 22) (3 24) (3 25) (3 25) (3 26) (3 26) (3 27) (3	oks, FB 38 C.McIntyre, LB 52 A.Moats, DE 54 .Young, WR 82 arrington Howell, OLB 58 Field Goals (ma 8) (39) Scori tra Point) (Drive Info from M.Schaub (S.Graha oal (10-60, 4:40) oal (6-47, 0:47) raham kick) (5-43, 2:16	27 Q.Demps 43 J.Grimes, J.Nading, OL TE 88 G.Gra WR 11 D.Po: CB 20 R.Cari C.White, G 7 ade () & miss S.Graham 1 0 7 mg Plays >) am kick) (4-77,	, RB LS 4 LB 59 ham sey, mich 79 B. ed) -	28 J.Forsett 46 J.Weeks, 9 W.Mercilus , NT 92 E.Mi QB 13 T.Yat ael, CB 26 B Brooks, DT 6 6 0	WR 18 L.Jea , FS 31 S.Keo OLB 50 B.Bra , G 62 A.Cald tchell, DE 93 — Did Not I es — Not Act .Harris, RB 44 97 T.McClain 4 3 3	n, CB 21 , SS 33 T man, ILB well, T 68 J.Crick Play	B.Mc .Nola 54 E 8 R.H	Cain, CB 22 an, FB 40 T. 3.Ruud, OLB arris, WR 82 A.Gardner, 0 0 Visito	A.Ball, SS Clutts, RB 57 Y.K.Martin G 67 Total 9 21 r Home 0 3 6 6 14

Final Individual Statistics

	E	Buffal	o Bills	5							Но	ousto	n Texa	ans			
RUSHING			ATT	YDS	AVG	LG	TD	RUSH	IING				ATT	YDS	AVG	LG	TD
C.Spiller			6	39	6.5	22	0	A.Fost	ter				24	111	4.6	21	1
F.Jackson			6	21	3.5	13	0	J.Fors	ett				6	7	1.2	6	0
R.Fitzpatrick			3	18	6.0	11	0	K.Mar	tin				1	1	1.0	1	0
B.Smith			1	0	0.0	0	0	M.Sch	aub				1	-1	-1.0	-1	0
Total			16	78	4.9	22	0	Total					32	118	3.7	21	1
PASSING	ATT	СМР	YDS	SK/YD	TD LO	G IN	RT	PASS	ING		ATT	СМР	YDS	SK/YD	TD I	LG IN	RT
R.Fitzpatrick	38	25	239	3/9	0 2	8 0	83.1	M.Sch	aub		27	19	268	2/12	2	39 0	126.8
Total	38	25	239	3/9	0 2	8 0	83.1	Total			27	19	268	2/12	2	39 0	126.8
PASS RECEIVING		TAR	REC	YDS	AVG	LG	TD	PASS	RECE	IVING		TAR	REC	YDS	AVG	LG	TD
D.Jones		9	6	65	10.8	19	0	A.Johr	nson			10	8	118	14.8	34	0
C.Spiller		5	5	63	12.6	28	0	O.Dan	niels			8	4	62	15.5	39	1
F.Jackson		7	5	14	2.8	5	0	J.Case	eγ			3	3	49	16.3	24	0
S.Chandler		5	3	51	17.0	27	0	K.Wal	-			3	2	28	14.0	18	0
St.Johnson		7	3	29	9.7	14	0	G.Gral	ham			2	2	11	5.5	6	1
T.Graham		3	2	4	2.0	5	0	A.Fost				1	0	0	0.0	0	
D.Dickerson		1	1	13	13.0	13	0										
R.Martin		1	0	0	0.0	0	0										
Total		38	25	239	9.6	28	0	Total				27	19	268	14.1	39	2
INTERCEPTIONS			NO	YDS	AVG	LG	TD	INTE	RCEP	TIONS			NO	YDS	AVG	LG	TD
Total			0	0	0	0	0	Total					0	0	0	0	0
PUNTING	NO	YDS	AVG	NET	ТВ	IN20	LG	PUNT	ING		NO	YDS	AVG	NET	ТВ	IN20	LG
S.Powell	5	247	49.4	42.6	0	2	57	D.Jon	es		5	247	49.4	42.0	0	0	58
Total	5	247	49.4	42.6	0	2	57	Total			5	247	49.4	42.0	0	0	58
PUNT RETURNS		NO	YDS	AVG	FC	LG	TD	PUNT	RETI	JRNS		NO	YDS	AVG	FC	LG	TD
L.McKelvin		4	37	9.3	0	20	0	K.Mar	tin			2	34	17.0	1	26	0
[OUT OF BOUNDS]		1	0	0.0	0	0	0	[DOW	'NED]			1	0	0.0	0	0	0
								[OUT	OF BC	UNDS]		1	0	0.0	0	0	0
Total		4	37	9.3	0	20	0	Total		-		2	34	17.0	1	26	0
KICKOFF RETURNS		NO	YDS	AVG	FC	LG	TD	KICK	OFF R	ETURNS		NO	YDS	AVG	FC	LG	TD
L.McKelvin		2	37	18.5	0	22	0	K.Mar	tin			3	62	20.7	0	28	0
B.Smith		1	15	15.0	0	15	0	S.Keo				1	0	0.0	0	0	0
A.Carrington		1	0	0.0	0	0	0										
Total		4	52	13.0	0	22	0	Total				4	62	15.5	0	28	0
Buffalo Bills																	
FUMBLES				FUM	LOST	0	WN-REC	YDS	TD	FORCED	OPP	-REC	YDS	TD	OUT-	BDS	
R.Fitzpatrick				1	1		0	0	0	0		0	0	0		0	
Total				1	1		0	0	0	0		0	0	0		0	
Houston Texa FUMBLES	ans			ELIM	LOST		NN-REC	VDC	TD	FORCED		-REC	YDS	TD	OUT-	RDC	
											UFP	_			001-		
W.Mercilus				C			0		0	1		0	0	0		0	
Q.Demps				C			0		0	0		1	0	0		0	
Total				C	0		0	0	0	1		1	0	0		0	

Final Team Statistics

	Visitor Bills	Home Texans
TOTAL FIRST DOWNS	17	21
By Rushing	4	8
By Passing	13	13
By Penalty	0	0
THIRD DOWN EFFICIENCY	2-11-18%	4-11-36%
FOURTH DOWN EFFICIENCY	1-1-100%	0-1-0%
TOTAL NET YARDS	308	374
Total Offensive Plays (inc. times thrown passing)	57	61
Average gain per offensive play	5.4	6.1
NET YARDS RUSHING	78	118
Total Rushing Plays	16	32
Average gain per rushing play	4.9	3.7
Tackles for a loss-number and yards	1-1	6-13
NET YARDS PASSING	230	256
Times thrown - yards lost attempting to pass	3-9	2-12
Gross yards passing	239	268
PASS ATTEMPTS-COMPLETIONS-HAD INTERCEPTED	38-25-0	27-19-0
Avg gain per pass play (inc.# thrown passing)	5.6	8.8
KICKOFFS Number-In End Zone-Touchbacks	4-2-0	4-0-0
PUNTS Number and Average	5-49.4	5-49.4
Had Blocked	0	0
FGs - PATs Had Blocked	0-0	1-0
Net Punting Average	42.6	42.0
TOTAL RETURN YARDAGE (Not Including Kickoffs)	37	34
No. and Yards Punt Returns	4-37	2-34
No. and Yards Kickoff Returns	4-52	4-62
No. and Yards Interception Returns	0-0	0-0
PENALTIES Number and Yards	3-15	7-42
FUMBLES Number and Lost	1-1	0-0
TOUCHDOWNS	0	3
Rushing	0	1
Passing	0	2
EXTRA POINTS Made-Attempts	0-0	3-3
Kicking Made-Attempts	0-0	3-3
FIELD GOALS Made-Attempts	3-4	0-1
RED ZONE EFFICIENCY	0-3-0%	2-3-67%
GOAL TO GO EFFICIENCY	0-0-0%	2-2-100%
SAFETIES	0	0
FINAL SCORE	9	21
TIME OF POSSESSION	25:57	34:03

Ball Possession And Drive Chart

В	uffalo Bil	IS										
#	Time Recd	Time Lost		How Ball Obtained	Drive Began	# Play	Yds Gain	Yds Pen	Net Yds	1st Down	Last Scrm	How Given Up
1	12:46	9:36	3:10	Punt	BUF 27	6	17	0	17	1	BUF 44	Punt
2	4:40	2:36	2:04	Punt	BUF 26	3	9	0	9	0	BUF 35	Punt
3	0:36	10:31	5:05	Kickoff	BUF 26	8	51	5	56	3	* HST 18	Missed FG
4	6:22	1:42	4:40	Missed FG	BUF 36	10	65	-5	60	4	* HST 4	Field Goal
5	0:52	0:05	0:47	Punt	BUF 33	6	47	0	47	3	* HST 20	Field Goal
6	15:00	14:27	0:33	Kickoff	BUF 26	3	0	0	0	0	BUF 26	Punt
7	12:11	7:41	4:30	Kickoff	BUF 23	8	56	0	56	2	HST 21	Field Goal
8	4:32	2:55	1:37	Punt	BUF 20	3	3	0	3	0	BUF 23	Punt
9	11:25	10:19	1:06	Kickoff	BUF 31	3	2	0	2	0	BUF 33	Punt
10	4:31	3:12	1:19	Downs	BUF 30	7	36	0	36	2	HST 38	Fumble
11	1:06	0:00	1:06	Punt	BUF 22	4	22	-5	17	2	BUF 41	End of Game

(300) Average BUF 27

Houston Texans

#	Time Recd	Time Lost	Time How Ball Poss Obtained	Drive Began	# Play	Yds Gain	Yds Pen	Net Yds	1st Down	Last Scrm	How Given Up
1	15:00	12:46	2:14 Kickoff	HST 26	4	16	-10	6	1	HST 32	Punt
2	9:36	4:40	4:56 Punt	HST 4	8	24	-2	22	2	HST 26	Punt
3	2:36	0:36	2:00 Punt	HST 23	4	77	0	77	3	BUF 39	Touchdown
4	10:31	6:22	4:09 Missed FG	HST 27	7	55	-10	45	3	* BUF 28	Missed FG
5	1:42	0:52	0:50 Kickoff	HST 26	3	3	0	3	0	HST 29	Punt
6	0:05	0:00	0:05 Kickoff	HST 23	1	-1	0	-1	0	HST 23	End of Half
7	14:27	12:11	2:16 Punt	BUF 43	5	43	0	43	2	* BUF 3	Touchdown
8	7:41	4:32	3:09 Kickoff	HST 24	5	27	-10	17	1	HST 41	Punt
9	2:55	11:25	6:30 Punt	HST 32	11	68	0	68	5	* BUF 5	Touchdown
10	10:19	4:31	5:48 Punt	HST 10	11	60	0	60	4	BUF 30	Downs
11	3:12	1:06	2:06 Fumble	HST 32	3	2	0	2	0	HST 34	Punt

(284) Average HST 26

* inside opponent's 20

Time of	Possession by Quarter	1st	2nd	3rd	4th	ОТ	Total
Visitor	Buffalo Bills	5:50	9:56	6:40	3:31		25:57
Home	Houston Texans	9:10	5:04	8:20	11:29		34:03
Kickoff I	Drive NoStart Average	Bills: 4 -	BUF 26		Texans: 4 -	HST 25	

Final Defensive Statistics

Buffalo Bills			R	egular	Defens	ive Pl	ays					S	pecial ⁻	Team	S			Misc		
	TKL	AST	СОМВ	SK	/ YDS	TFL	Q	IN	PD	FF	FR	TKL	AST	FF	FR	BL	TKL	AST	FF	FR
M.Williams	5	2	7	1	4	2	1	0	0	0	0	0	0	0	0	0	0	0	0	0
N.Bradham	4	2	6	0	0	1	0	0	0	0	0	1	0	0	0	0	0	0	0	0
K.Sheppard	2	4	6	0	0	0	1	0	0	0	0	0	0	0	0	0	0	0	0	0
J.Byrd	4	1	5	0	0	0	0	0	0	0	0	0	0	0	0	0	0	0	0	0
G.Wilson	3	2	5	0	0	0	0	0	0	0	0	0	0	0	0	0	0	0	0	0
A.Williams	3	1	4	0	0	0	0	0	0	0	0	0	0	0	0	0	0	0	0	0
N.Barnett	3	1	4	0	0	1	0	0	0	0	0	0	0	0	0	0	0	0	0	0
K.Williams	2	2	4	0	0	1	0	0	0	0	0	0	0	0	0	0	0	0	0	0
S.Gilmore	3	0	3	0	0	0	0	0	1	0	0	0	0	0	0	0	0	0	0	0
D.Searcy	3	0	3	0	0	0	0	0	0	0	0	0	0	0	0	0	0	0	0	0
L.McKelvin	3	0	3	0	0	0	0	0	0	0	0	0	0	0	0	0	0	0	0	0
M.Dareus	1	2	3	0	0	0	0	0	0	0	0	0	0	0	0	0	0	0	0	0
C.Kelsay	1	1	2	0	0	0	0	0	0	0	0	0	0	0	0	0	0	0	0	0
K.Moore	1	0	1	1	8	1	1	0	0	0	0	0	0	0	0	0	0	0	0	0
Sp.Johnson	1	0	1	0	0	0	0	0	0	0	0	0	0	0	0	0	0	0	0	0
B.Scott	0	1	1	0	0	0	0	0	1	0	0	1	0	0	0	0	0	0	0	0
A.Carrington	0	1	1	0	0	0	0	0	0	0	0	0	0	0	0	1	0	0	0	0
J.Rogers	0	0	0	0	0	0	0	0	1	0	0	0	0	0	0	0	0	0	0	0
B.Smith	0	0	0	0	0	0	0	0	0	0	0	2	0	0	0	0	0	0	0	0
R.Brooks	0	0	0	0	0	0	0	0	0	0	0	1	0	0	0	0	0	0	0	0
S.Chandler	0	0	0	0	0	0	0	0	0	0	0	0	0	0	0	0	1	0	0	0
Total	39	20	59	2	12	6	3	0	3	0	0	5	0	0	0	1	1	0	0	0

TKL = Tackle AST = Assist COMB = Combined QH=QB Hit IN = Interception PD = Pass Defense FF = Forced Fumble FR = Fumble Recovery

Houston Texans			R	egular	Defens	ive Pl	ays					S	pecial [·]	Team	IS			Misc		
	TKL	AST	СОМВ	SK	/ YDS	TFL	QH	IN	PD	FF	FR	TKL	AST	FF	FR	BL	TKL	AST	FF	FR
G.Quin	4	2	6	0	0	0	0	0	0	0	0	0	0	0	0	0	0	0	0	0
J.Watt	4	1	5	1	6	2	5	0	0	0	0	0	0	0	0	0	0	0	0	0
T.Dobbins	4	1	5	0	0	1	0	0	0	0	0	0	0	0	0	0	0	0	0	0
Q.Demps	4	0	4	0	0	0	0	0	1	0	1	2	0	0	0	0	0	0	0	0
J.Joseph	4	0	4	0	0	0	0	0	1	0	0	0	0	0	0	0	0	0	0	0
C.Barwin	3	1	4	1	1	1	4	0	0	0	0	0	0	0	0	0	0	0	0	0
D.Manning	3	1	4	0	0	1	0	0	0	0	0	0	0	0	0	0	0	0	0	0
B.McCain	3	0	3	0	0	0	0	0	1	0	0	1	0	0	0	0	0	0	0	0
B.James	3	0	3	0	0	0	0	0	1	0	0	0	0	0	0	0	0	0	0	0
W.Mercilus	2	1	3	1	2	1	1	0	0	1	0	0	0	0	0	0	0	0	0	0
B.Reed	2	0	2	0	0	0	0	0	0	0	0	0	0	0	0	0	0	0	0	0
K.Jackson	2	0	2	0	0	0	0	0	0	0	0	0	0	0	0	0	0	0	0	0
S.Cody	1	1	2	0	0	0	0	0	1	0	0	0	0	0	0	0	0	0	0	0
E.Mitchell	1	0	1	0	0	0	0	0	0	0	0	0	0	0	0	0	0	0	0	0
J.Crick	0	1	1	0	0	0	0	0	1	0	0	0	0	0	0	0	0	0	0	0
A.Ball	0	0	0	0	0	0	0	0	0	0	0	2	0	0	0	0	0	0	0	0
S.Keo	0	0	0	0	0	0	0	0	0	0	0	1	1	0	0	0	0	0	0	0
J.Nading	0	0	0	0	0	0	0	0	0	0	0	1	0	0	0	0	0	0	0	0
J.Weeks	0	0	0	0	0	0	0	0	0	0	0	0	1	0	0	0	0	0	0	0
Total	40	9	49	3	9	6	10	0	6	1	1	7	2	0	0	0	0	0	0	0

First Half Summary

Total			9	1	10	1	4		1 1	L	0 () (0 0	0		0 0	0	0	0	0	0	0
M.Williams				0	2	1	4	-	1 1		0 0) (0 0	0		0 0	0	0	0	0	0	0
N.Barnett			2	0	2	0	0)	0 0)	0 0) (0 0	0		0 0	0	0	0	0	0	0
A.Williams				1	3	0	0		0 0		0 (0 0	0		0 0	0	0	0	0	0	0
J.Byrd				0	3	0	0)	0 0)	0 0) C	0 0	0		0 0	0	0	0	0	0	0
		Tł		т со	мв з	SK /	YDS	TF	LQ	I	N PD	FF	FR	TKL	AS	r ff	FR	BL T	KL	AST	FF	FR
Buffalo Bills					Regu	ılar De	efens	sive	Plays	5				Sp	ecial	Teams				Misc		
Total			17	14	144	10.3		28		0	Total					14	8	124	15	5.5	39	
T.Graham			1	0	0	0.0)	0		0												
S.Chandler			1	1	8	8.0		8		0												
D.Dickerson			1	1	13	13.0		13		0	A.Fost	ter				1	0	0	(0.0	0	(
C.Spiller			2	2	40	20.0		28			K.Wal					2	1	18		3.0	18	(
F.Jackson			3	3	6	2.0)	4		0	J.Case	ey				1	1	24	24	1.0	24	(
St.Johnson			4	3	29	9.7		14		0	A.Johi	nson				3	3	32	10).7	13	(
D.Jones			5	4	48	12.0		19		0	O.Dar	niels				7	3	50	16	5.7	39	
PASS RECEI	VING		TAR	REC	YDS	AVG		LG	TI	D	PASS	REC	EIVIN	G		TAR	REC	YDS	A۱	/G	LG	T
Total		17	14	144	2/7	0	28	0	102.0	U	Total				14	8	124	2/12	1	39	0	110.4
R.Fitzpatrick		17	14	144	2/7	0	28		102.0		M.Sch	aub			14	8	124	2/12			0	110.4
PASSING		ATT	СМР	YDS	•		LG		R	_	PASS	-			ATT	СМР		SK/YD			IN	R
Total				11	52	4.7		22		0	Total						10	62		b.2	21	(
B.Smith				1	0	0.0		0			M.Sch	aub					1	-1		1.0	-1	(
R.Fitzpatrick				1	3	3.0		3		0	J.Fors						1	0		0.0	0	(
F.Jackson				5	19	3.8		13		0	K.Mar						1	1		1.0	1	(
C.Spiller				4	30	7.5		22			A.Fost						7	62		3.9	21	(
				ATT	YDS	AVG		LG	TI		RUSH	-	i				ATT	YDS	A\		LG	
			Duild													/45(0)]		-				
			Buffal	o Rille												ouston		e				
Red Zone Eff Average Driv	-															0-3-0 BUF 3					0-1-0 HST	
Fumbles-Nun Rod Zono Eff		ost														-0	-				-	- 0
Penalties-Nu																2 - 1	-				-	32
Punts-Numbe		•														2 - 5						55
Pass Attempt	-		ad Inter	cepteo	ł										1	7 - 14 -	-			1	4 - 8	-
	rown-yards																-7				2-	-12
	ards Passin	0														14	14				1	24
NET YARDS	PASSING															13	37				1	12
NET YARDS	RUSHING															5	52					62
Total Off	fensive Play	/S														3	30					26
TOTAL NET	ARDS															18						74
THIRD DOWN		-	5 . ,													2-6-33					1-5-20	
	wns Rushin	q-Pass	ing-by P	enalty												3 - 8 -	11 0				4 - 5	-
TOTAL FIRST															Bu	ffalo Bil			Н	oustor	n Texa	ans 9
Bills	2	0:05	R.Linde	II 38 yc	I. Field Go	oal (6-4	7, 0:	:47)													6	7
Bills	2			-	I. Field Go																3	7
Texans	1				d. pass fr			-		nam	kick) (4-77,	2:00)								0	7
Team	Qtr		-	-	tion (Ext					-										Visito		lome
										-	Plays	5 —										
Texans			7	0 = 7					Texar	าร				14:14	4							
Bills			0	6 = 6					Bills					15:40	6							
		PI	ERIOD S	CORES									TIM	e of pc	SSESS	SION						

First Half Summary

Houston Texans			R	egular	Defens	ive Pl	ays				_	S	Special [*]	Team	าร			Misc		
	TKL	AST	СОМВ	SK	/ YDS	TFL	QH	IN	PD	FF	FR	TKL	AST	FF	FR	BL	TKL	AST	FF	FR
J.Watt	4	1	5	1	6	2	1	0	0	0	0	0	0	0	0	0	0	0	0	0
G.Quin	3	2	5	0	0	0	0	0	0	0	0	0	0	0	0	0	0	0	0	0
T.Dobbins	3	1	4	0	0	1	0	0	0	0	0	0	0	0	0	0	0	0	0	0
J.Joseph	3	0	3	0	0	0	0	0	0	0	0	0	0	0	0	0	0	0	0	0
Total	13	4	17	1	6	3	1	0	0	0	0	0	0	0	0	0	0	0	0	0

Buffalo Bills vs Houston Texans	; at	t Reliant Stadium
--	------	-------------------

First Quarter

Play By Play	riist Qua
HST wins toss, elects to Receive, and BUF elects to defend the South	goal.
R.Lindell kicks 39 yards from BUF 35 to HST 26. S.Keo (didn't try to	o advance) to HST 26

26 for no gain (R.Brooks). Houston Texans at 15:00, (1st play from scrimmage 14:57) 1-10-HST 26 (14:57) A.Foster left tackle pushed ob at HST 36 for 10 yards (S.Gilmore). (14:29) A.Foster left tackle to HST 37 for 1 yard (K.Sheppard). 1-10-HST 36 2-9-HST 37 (13:54) A.Foster up the middle to HST 42 for 5 yards (M.Williams). 3-4-HST 42 (13:14) (Shotgun) M.Schaub pass incomplete short middle to O.Daniels. 4-4-HST 42 (13:09) D.Jones punts 49 yards to BUF 9, Center-J.Weeks, fair catch by L.McKelvin. PENALTY on HST, Illegal Formation, 5 yards, enforced at HST 42 - No Play. 4-9-HST 37 (12:59) PENALTY on HST-B.Ruud, False Start, 5 yards, enforced at HST 37 - No Play. 4-14-HST 32 (12:59) D.Jones punts 50 yards to BUF 18, Center-J.Weeks. L.McKelvin to BUF 27 for 9 yards (J.Weeks; S.Keo). (The punt hang time was 5.1 seconds.) **Buffalo Bills at 12:46** 1-10-BUF 27 (12:46) (Shotgun) R.Fitzpatrick pass incomplete short middle to D.Jones (S.Cody). 2-10-BUF 27 (12:41) (Shotgun) F.Jackson right tackle to BUF 28 for 1 yard (S.Cody; C.Barwin). 3-9-BUF 28 (11:57) (Shotgun) R.Fitzpatrick pass short middle to St.Johnson to BUF 42 for 14 yards (B.McCain). (11:14) F.Jackson right end to BUF 41 for -1 yards (J.Watt). 1-10-BUF 42 2-11-BUF 41 (10:29) (Shotgun) R.Fitzpatrick pass incomplete deep left to St.Johnson. 3-11-BUF 41 (10:24) (Shotgun) R.Fitzpatrick pass short middle to F.Jackson to BUF 44 for 3 yards (C.Barwin). 4-8-BUF 44 (9:47) S.Powell punts 52 yards to HST 4, Center-G.Sanborn, downed by BUF-R.Martin. (The punt hang time was 3.4 seconds.) Houston Texans at 9:36 1-10-HST 4 (9:36) A.Foster left end to HST 4 for no gain (J.Byrd). 2-10-HST 4 (8:55) M.Schaub pass incomplete deep left to O.Daniels. 3-10-HST 4 (8:49) (Shotgun) A.Foster up the middle to HST 15 for 11 yards (G.Wilson). 1-10-HST 15 (8:12) M.Schaub pass deep middle to K.Walter to HST 36 for 21 yards (K.Sheppard). PENALTY on HST-J.Forsett, Offensive Holding, 7 yards, enforced at HST 15 - No Play. 1-17-HST 8 (7:36) (Shotgun) M.Schaub pass short right to A.Johnson to HST 11 for 3 yards (N.Barnett). PENALTY on BUF-S.Merriman, Defensive Offside, 5 yards, enforced at HST 8 - No Play. 1-12-HST 13 (7:08) M.Schaub pass incomplete short right to A.Foster. 2-12-HST 13 (7:03) (Shotgun) M.Schaub pass short right to A.Johnson pushed ob at HST 26 for 13 yards (A.Williams). 1-10-HST 26 (6:39) M.Schaub pass short right to O.Daniels pushed ob at HST 34 for 8 yards (N.Bradham). 2-2-HST 34 (6:00) J.Forsett left tackle to HST 34 for no gain (K.Sheppard; A.Carrington). 3-2-HST 34 (5:17) (Shotgun) M.Schaub sacked at HST 26 for -8 yards (K.Moore). 4-10-HST 26 (4:52) D.Jones punts 57 yards to BUF 17, Center-J.Weeks. L.McKelvin to BUF 26 for 9 yards (S.Keo). (The punt hang time was 4.6 seconds.) **Buffalo Bills at 4:40** 1-10-BUF 26 (4:40) C.Spiller up the middle to BUF 29 for 3 yards (T.Dobbins; J.Crick).

2-7-BUF 29 (3:56) (Shotgun) R.Fitzpatrick pass short left to St.Johnson to BUF 35 for 6 yards (J.Joseph).
3-1-BUF 35 (3:25) C.Spiller up the middle to BUF 35 for no gain (E.Mitchell).
4-1-BUF 35 (2:47) S.Powell punts 50 yards to HST 15, Center-G.Sanborn. K.Martin to HST 23 for 8 yards (B.Smith).

Houston Texans at 2:36

H	ouston Texans at 2	:36	
	1-10-HST 23	(2:36) M.Schaub pass deep right to K.Walter to HST 41 for 18 yards (D.Searcy).	P4
	<u>1-10-HST 41</u>	(1:53) M.Schaub pass short left to A.Johnson to HST 47 for 6 yards (N.Barnett).	
	2-4-HST 47	(1:17) A.Foster left end pushed ob at BUF 39 for 14 yards (J.Byrd).	R5
	<u>1-10-BUF 39</u>	(:44) M.Schaub pass deep right to O.Daniels for 39 yards, TOUCHDOWN.	P6
		S.Graham extra point is GOOD, Center-J.Weeks, Holder-D.Jones.	

BUF 0 HST 7, 4 plays, 77 yards, 2:00 drive, 14:24 elapsed

S.Graham kicks 61 yards from HST 35 to BUF 4. L.McKelvin pushed ob at BUF 26 for 22 yards (A.Ball).

Buffalo Bills at 0:36, (1st play from scrimmage 0:30)

1-10-BUF 26 (:30) (Shotgun) R.Fitzpatrick pass short right to St.Johnson to BUF 35 for 9 yards (G.Quin).

R1

P1

R2

P3

		B	Suffalo	Bills	vs Ho	uston]	lexans at Rel	iant Stadium	
END OF QUARTER		Time	First Downs				Efficiencies		
	Score	Poss	R	Р	Х	Т	3 Down	4 Down	
Buffalo Bills	0	5:50	0	1	0	1	1/3	0/0	
Houston Texans	7	9:10	3	3	0	6	1/3	0/0	

	Buffalo Bills vs Houston Texans at Reliant Stadium	
Play By Play		1/4/2012
Buffalo Bills continue		
2-1-BUF 35	(15:00) (Shotgun) C.Spiller up the middle to BUF 40 for 5 yards (W.Mercilus; G.Quin). Timeout #1 by BUF at 14:18.	R2
<u>1-10-BUF 40</u>	(14:18) (Shotgun) PENALTY on HST-A.Smith, Encroachment, 5 yards, enforced at BUF 40 - No Play.	
1-5-BUF 45	(14:18) (Shotgun) R.Fitzpatrick pass short middle to D.Jones to HST 47 for 8 yards (B.James).	P3
<u>1-10-HST 47</u>	(13:41) (Shotgun) R.Fitzpatrick pass short middle to C.Spiller pushed ob at HST 19 for 28 yards (T.Dobbins).	P4
<u>1-10-HST 19</u>	(12:57) R.Fitzpatrick pass short left to F.Jackson to HST 20 for -1 yards (T.Dobbins).	
2-11-HST 20	(12:09) (Shotgun) R.Fitzpatrick sacked at HST 21 for -1 yards (C.Barwin).	
3-12-HST 21	(11:23) (Shotgun) R.Fitzpatrick scrambles up the middle to HST 18 for 3 yards (B.Reed).	
4-9-HST 18	(10:35) R.Lindell 37 yard field goal is No Good, Wide Right, Center-G.Sanborn, Holder-S.Powell.	
Houston Texans at 1	10:31	
1-10-HST 27	(10:31) M.Schaub pass short right to A.Johnson to HST 40 for 13 yards (A.Williams).	P7
<u>1-10-HST 40</u>	(9:50) A.Foster right tackle to BUF 39 for 21 yards (N.Bradham; A.Williams).	R8
<u>1-10-BUF 39</u>	(9:07) PENALTY on HST-A.Caldwell, False Start, 5 yards, enforced at BUF 39 - No Play.	
1-15-BUF 44	(8:50) M.Schaub pass short middle to J.Casey to BUF 20 for 24 yards (C.Kelsay) [K.Sheppard].	P9
<u>1-10-BUF 20</u>	(8:07) K.Martin left end to BUF 19 for 1 yard (J.Byrd).	
2-9-BUF 19	(7:21) M.Schaub sacked at BUF 23 for -4 yards (M.Williams).	
	Penalty on HST-D.Brown, Offensive Holding, declined.	
3-13-BUF 23	(7:01) (Shotgun) PENALTY on HST-D.Newton, False Start, 5 yards, enforced at BUF 23 - No Play.	
3-18-BUF 28	(6:37) (Shotgun) M.Schaub pass incomplete short middle to K.Walter (J.Rogers).	
4-18-BUF 28	(6:32) S.Graham 46 yard field goal is BLOCKED (A.Carrington), Center-J.Weeks, Holder-D.Jones, ball declared dead at BUF 36.	
Buffalo Bills at 6:22		
1-10-BUF 36	(6:22) F.Jackson up the middle to BUF 49 for 13 yards (G.Quin).	R5
<u>1-10-BUF 49</u>	(5:36) (Shotgun) R.Fitzpatrick pass short middle to D.Dickerson to HST 38 for 13 yards (T.Dobbins). HST-B.James was injured during the play. His return is Probable.	P6
<u>1-10-HST 38</u>	(5:08) R.Fitzpatrick pass short right to D.Jones to HST 24 for 14 yards (J.Joseph).	P7
<u>1-10-HST 24</u>	(4:26) F.Jackson right guard to HST 20 for 4 yards (G.Quin; J.Watt).	
	Timeout #2 by BUF at 03:45.	
2-6-HST 20	(3:45) (Shotgun) B.Smith right guard to HST 20 for no gain (J.Watt). (#16 Smith received the direct snap.)	
3-6-HST 20	(3:00) (Shotgun) R.Fitzpatrick pass short right to S.Chandler to HST 12 for 8 yards (G.Quin).	P8
<u>1-10-HST 12</u>	(2:21) (Shotgun) F.Jackson up the middle to HST 10 for 2 yards (J.Watt).	
Two-Minute Warning		
2-8-HST 10	(2:00) (Shotgun) PENALTY on BUF-A.Levitre, False Start, 5 yards, enforced at HST 10 - No Play.	
2-13-HST 15	(2:00) (Shotgun) R.Fitzpatrick pass short left to F.Jackson to HST 11 for 4 yards (Q.Demps).	
	Timeout #1 by HST at 01:54.	
3-9-HST 11	(1:54) R.Fitzpatrick pass short middle to D.Jones to HST 4 for 7 yards (B.McCain).	
	Timeout #2 by HST at 01:45.	
4-2-HST 4	(1:45) R.Lindell 22 yard field goal is GOOD, Center-G.Sanborn, Holder-S.Powell.	_
R.Lindell kicks 67 ya	BUF 3 HST 7, 10 plays, 60 yards, 4:40 drive, 13:18 elapsed rds from BUF 35 to HST -2. K.Martin to HST 26 for 28 yards (N.Bradham).	
Houston Texans at 1	1:42, (1st play from scrimmage 1:36)	
1-10-HST 26	(1:36) (Shotgun) M.Schaub pass incomplete short middle to O.Daniels.	
2-10-HST 26	(1:30) (Shotgun) M.Schaub pass short middle to O.Daniels to HST 29 for 3 yards (N.Barnett).	
3-7-HST 29	(1:10) (Shotgun) M.Schaub pass incomplete short left to O.Daniels (B.Scott).	
4-7-HST 29	(1:05) D.Jones punts 58 yards to BUF 13, Center-J.Weeks. L.McKelvin pushed ob at BUF 33 for 20 yards (B.McCain). (The punt hang time was	
	4.5 seconds.)	
Buffalo Bills at 0:52		
1-10-BUF 33	(:52) (Shotgun) R.Fitzpatrick pass incomplete short right to T.Graham.	DO
2-10-BUF 33	(:48) (Shotgun) R.Fitzpatrick pass short left to C.Spiller to BUF 45 for 12 yards (Q.Demps).	P9 B10
<u>1-10-BUF 45</u>	(:28) (Shotgun) R.Fitzpatrick pass short right to D.Jones pushed ob at HST 36 for 19 yards (D.Manning).	P10
<u>1-10-HST 36</u> 1-10-HST 14	(:22) (Shotgun) C.Spiller right end pushed ob at HST 14 for 22 yards (J.Joseph). (:16) (Shotgun) R Fitzpatrick sacked at HST 20 for -6 yards (I.Watt)	R11

<u>1-10-HST 14</u> (:16) (Shotgun) R.Fitzpatrick sacked at HST 20 for -6 yards (J.Watt).

Timeout #3 by BUF at 00:09.

2-16-HST 20 (:09) R.Lindell 38 yard field goal is GOOD, Center-G.Sanborn, Holder-S.Powell.

BUF 6 HST 7, 6 plays, 47 yards, 0:47 drive, 14:55 elapsed

R.Lindell kicks 51 yards from BUF 35 to HST 14. K.Martin ran ob at HST 23 for 9 yards.

Houston Texans at 0:05, (1st play from scrimmage 0:02)

1-10-HST 23 (:02) M.Schaub kneels to HST 22 for -1 yards.

END OF QUARTER		Time	First Downs				Efficiencies		
	Score	Poss	R	Р	Х	Т	3 Down	4 Down	
Buffalo Bills	6	9:56	3	7	0	10	1/3	0/0	
Houston Texans	7	5:04	1	2	0	3	0/2	0/0	

Third Quarter

BUF elects to Receive, and HST elects to defend the North goal.

S.Graham kicks 39 yards from HST 35 to BUF 26. A.Carrington (didn't try to advance) to BUF 26 for no gain (Q.Demps).

Buffalo Bills at 15:00, (1st play from scrimmage 14:58)

Play By Play

1-10-BUF 26 (14:58) (Shotgun) R.Fitzpatrick pass incomplete short left to S.Chandler (B.James). 2-10-BUF 26 (14:52) (Shotgun) R.Fitzpatrick pass incomplete deep right to F.Jackson [J.Watt]. 3-10-BUF 26 (14:47) (Shotgun) R.Fitzpatrick pass incomplete deep left to St.Johnson. 4-10-BUF 26 (14:41) S.Powell punts 43 yards to HST 31, Center-G.Sanborn. K.Martin pushed ob at BUF 43 for 26 yards (B.Smith). (The punt hang time was 4.3 seconds.) Houston Texans at 14:27 1-10-BUF 43 (14:27) A.Foster right guard to BUF 42 for 1 yard (K.Williams). 2-9-BUF 42 (13:59) A.Foster left end to BUF 38 for 4 yards (D.Searcy). 3-5-BUF 38 (13:19) M.Schaub pass deep right to A.Johnson to BUF 4 for 34 yards (A.Williams). BUF-A.Williams was injured during the play. His return is P10 Doubtful. <u>1-4-BUF</u>4 (12:48) A.Foster up the middle to BUF 3 for 1 yard (M.Williams; K.Sheppard). 2-3-BUF 3 (12:16) A.Foster left tackle for 3 yards, TOUCHDOWN. R11 S.Graham extra point is GOOD, Center-J.Weeks, Holder-D.Jones.

·
BUF 6 HST 14, 5 plays, 43 yards, 2:16 drive, 2:49 elapsed
S.Graham kicks 57 yards from HST 35 to BUF 8. L.McKelvin to BUF 23 for 15 yards (Q.Demps).

Buffalo Bills at 12:11, (1st play from scrimmage 12:04)

Duniano I	, , , , , , , , , , , , , , , , , , ,	(1st play from seriminage 12.04)	
1-10-	BUF 23	(12:04) (Shotgun) C.Spiller up the middle to BUF 26 for 3 yards (B.Reed).	
2-7-В	UF 26	(11:19) R.Fitzpatrick pass short left to D.Jones to BUF 41 for 15 yards (J.Joseph).	P12
<u>1-10-</u>	BUF 41	(10:36) (Shotgun) R.Fitzpatrick pass short left to F.Jackson to BUF 44 for 3 yards (T.Dobbins).	
2-7-В	UF 44	(9:50) (Shotgun) R.Fitzpatrick pass deep left to S.Chandler to HST 29 for 27 yards (D.Manning).	P13
<u>1-10-</u>	<u>HST 29</u>	(9:03) (Shotgun) F.Jackson left guard to HST 27 for 2 yards (S.Cody). HST-S.Cody was injured during the play.	
2-8-H	ST 27	(8:23) (Shotgun) C.Spiller right end pushed ob at HST 21 for 6 yards (B.James).	
3-2-Н	ST 21	(7:50) R.Fitzpatrick pass incomplete short left to St.Johnson (J.Joseph).	
4-2-H	ST 21	(7:45) R.Lindell 39 yard field goal is GOOD, Center-G.Sanborn, Holder-S.Powell.	

BUF 9 HST 14, 8 plays, 56 yards	, 4:30 drive, 7:19 elapsed
R.Lindell kicks 66 yards from BUF 35 to HST -1. K.Martin to HST 24 for 25 yards (B.Sc	cott).

Houston Texans at 7:41, (1st play from scrimmage 7:34)

н	ousion Texans at 7	(41, (1st play from scrimmage 7:54)	
	1-10-HST 24	(7:34) A.Foster up the middle to HST 25 for 1 yard (G.Wilson).	
	2-9-HST 25	(7:03) M.Schaub pass short right to A.Johnson to HST 36 for 11 yards (S.Gilmore).	P12
	<u>1-10-HST 36</u>	(6:24) A.Foster left tackle to HST 36 for no gain (K.Sheppard).	
		PENALTY on HST-C.Myers, Offensive Holding, 10 yards, enforced at HST 36 - No Play.	
	1-20-HST 26	(6:05) M.Schaub pass incomplete deep left to A.Johnson (S.Gilmore).	
	2-20-HST 26	(5:59) A.Foster right tackle to HST 28 for 2 yards (M.Dareus; K.Williams).	
	3-18-HST 28	(5:16) (Shotgun) M.Schaub pass short right to J.Casey to HST 41 for 13 yards (J.Byrd).	
	4-5-HST 41	(4:41) D.Jones punts 39 yards to BUF 20, Center-J.Weeks, out of bounds. (The punt hang time was 4.2 seconds.)	
B	uffalo Bills at 4:32		
	1-10-BUF 20	(4:32) (Shotgun) R.Fitzpatrick pass short right to T.Graham to BUF 19 for -1 yards (D.Manning).	
	2-11-BUF 19	(3:48) (Shotgun) R.Fitzpatrick pass short left to C.Spiller pushed ob at BUF 23 for 4 yards (Q.Demps).	
	3-7-BUF 23	(3:11) (Shotgun) R.Fitzpatrick pass incomplete short middle to D.Jones (B.McCain).	
	4-7-BUF 23	(3:04) S.Powell punts 45 yards to HST 32, Center-G.Sanborn, fair catch by K.Martin. (The punt hang time was 4.3 seconds.)	
Н	ouston Texans at 2	.55	
	1-10-HST 32	(2:55) M.Schaub pass short left to K.Walter to HST 42 for 10 yards (L.McKelvin).	P13
	<u>1-10-HST 42</u>	(2:15) A.Foster left tackle to HST 38 for -4 yards (K.Williams).	
	2-14-HST 38	(1:34) M.Schaub pass short middle to O.Daniels to 50 for 12 yards (G.Wilson; K.Sheppard).	
	3-2-50	(:53) M.Schaub pass short right to A.Johnson to BUF 36 for 14 yards (M.Williams).	P14
	<u>1-10-BUF 36</u>	(:13) A.Foster right tackle to BUF 28 for 8 yards (N.Bradham).	

		B	Buffalo	Bills	vs Ho	uston]	lexans at Rel	iant Stadium
END OF QUARTER		Time	First Downs			Efficiencies		
	Score	Poss	R	Р	Х	Т	3 Down	4 Down
Buffalo Bills	9	6:40	0	2	0	2	0/3	0/0
Houston Texans	14	8:20	1	4	0	5	2/3	0/0

Play By Play	Fourth Quarter	11/4/2012
Houston Texans con	ntinued.	
2-2-BUF 28	(15:00) A.Foster right guard to BUF 25 for 3 yards (M.Dareus; C.Kelsay).	R15
<u>1-10-BUF 25</u>	(14:20) A.Foster right tackle to BUF 27 for -2 yards (N.Barnett).	
2-12-BUF 27	(13:39) M.Schaub pass short left to A.Johnson to BUF 9 for 18 yards (G.Wilson).	P16
<u>1-9-BUF 9</u>	(12:56) A.Foster left tackle to BUF 11 for -2 yards (N.Bradham).	
2-11-BUF 11	(12:18) M.Schaub pass short right to G.Graham to BUF 5 for 6 yards (N.Bradham).	
	Timeout #1 by HST at 11:32.	
3-5-BUF 5	(11:32) (Shotgun) M.Schaub pass short right to G.Graham for 5 yards, TOUCHDOWN.	P17
	S.Graham extra point is GOOD, Center-J.Weeks, Holder-D.Jones.	
	BUF 9 HST 21, 11 plays, 68 yards, 6:30 drive, 3:35 elapsed	
	yards from HST 35 to BUF 16. B.Smith to BUF 31 for 15 yards (J.Nading).	
Buffalo Bills at 11:	25, (1st play from scrimmage 11:16)	
1-10-BUF 31	(11:16) (Shotgun) R.Fitzpatrick pass short middle to D.Jones to BUF 33 for 2 yards (B.James).	
2-8-BUF 33	(10:37) (Shotgun) R.Fitzpatrick pass incomplete short right to F.Jackson (J.Crick).	
	Timeout #1 by BUF at 10:32.	
3-8-BUF 33	(10:32) (Shotgun) R.Fitzpatrick pass incomplete short left to S.Chandler [J.Watt].	
4-8-BUF 33	(10:27) S.Powell punts 57 yards to HST 10, Center-G.Sanborn, out of bounds. (The punt hang time was 4.8 seconds.)	
Houston Texans at	10:19	
1-10-HST 10	(10:19) A.Foster up the middle to HST 13 for 3 yards (M.Dareus).	
2-7-HST 13	(9:43) M.Schaub pass short middle to A.Johnson to HST 22 for 9 yards (L.McKelvin).	P18
<u>1-10-HST 22</u>	(9:00) A.Foster left guard to HST 27 for 5 yards (K.Sheppard; K.Williams).	
2-5-HST 27	(8:17) A.Foster left end pushed ob at HST 33 for 6 yards (S.Gilmore).	R19
<u>1-10-HST 33</u>	(7:44) A.Foster right tackle to HST 35 for 2 yards (Sp.Johnson).	
2-8-HST 35	(7:02) M.Schaub pass short left to J.Casey to HST 47 for 12 yards (K.Sheppard).	P20
<u>1-10-HST 47</u>	(6:15) A.Foster left end pushed ob at BUF 34 for 19 yards (L.McKelvin).	R21
<u>1-10-BUF 34</u>	(5:37) J.Forsett left tackle to BUF 34 for no gain (M.Williams).	
	Timeout #2 by HST at 04:51.	
2-10-BUF 34	(4:51) J.Forsett left end to BUF 29 for 5 yards (D.Searcy).	
	Timeout #2 by BUF at 04:42.	
3-5-BUF 29	(4:42) (Shotgun) A.Foster right guard to BUF 30 for -1 yards (B.Scott; N.Barnett).	
	Timeout #3 by BUF at 04:38.	
4-6-BUF 30	(4:38) M.Schaub pass incomplete deep left to A.Johnson.	
Buffalo Bills at 4:3	1	
1-10-BUF 30	(4:31) (Shotgun) R.Fitzpatrick pass incomplete deep left to St.Johnson (Q.Demps).	
2-10-BUF 30	(4:24) (Shotgun) R.Fitzpatrick pass short middle to F.Jackson to BUF 35 for 5 yards (G.Quin, D.Manning) [C.Barwin].	
3-5-BUF 35	(3:45) (Shotgun) R.Fitzpatrick pass incomplete short left to R.Martin [J.Watt].	
4-5-BUF 35	(3:41) (Shotgun) R.Fitzpatrick pass short middle to S.Chandler pushed ob at HST 49 for 16 yards (K.Jackson) [C.Barwin].	P14
<u>1-10-HST 49</u>	(3:34) (Shotgun) R.Fitzpatrick pass incomplete short right to D.Jones.	
2-10-HST 49	(3:29) (Shotgun) R.Fitzpatrick scrambles left end pushed ob at HST 38 for 11 yards (K.Jackson).	R15
<u>1-10-HST 38</u>	(3:21) (Shotgun) R.Fitzpatrick scrambles left end to HST 34 for 4 yards (W.Mercilus). FUMBLES (W.Mercilus), RECOVERED by HST-	
Houston Texans at	O.Demps at HST 32. O.Demps to HST 32 for no gain (S.Chandler). 3:12	
1-10-HST 32	(3:12) J.Forsett left guard to HST 31 for -1 yards (G.Wilson; M.Williams).	
2-11-HST 31	(2:30) J.Forsett right guard to HST 37 for 6 yards (N.Bradham; J.Byrd).	
Two-Minute Warni		
3-5-HST 37	(2:00) J.Forsett left tackle to HST 34 for -3 yards (M.Williams).	
	Timeout #3 by HST at 01:15.	
4-8-HST 34	(1:15) D.Jones punts 43 yards to BUF 23, Center-J.Weeks. L.McKelvin to BUF 22 for -1 yards (A.Ball). (The punt hang time was 4.0 seconds.))
Buffalo Bills at 1:0		
1-10-BUF 22	(1:06) (Shotgun) R.Fitzpatrick pass short middle to C.Spiller to BUF 28 for 6 yards (B.McCain) [C.Barwin].	
2-4-BUF 28	(:58) (Shotgun) R.Fitzpatrick pass short middle to T.Graham to BUF 33 for 5 yards (C.Barwin) [J.Watt].	P16
2.20120	(1.2.) (2.2	. 10

1-10-BUF 33 (Shotgun) R.Fitzpatrick pass short middle to C.Spiller pushed ob at BUF 46 for 13 yards (Q.Demps).

<u>1-10-BUF 46</u> (:25) (Shotgun) PENALTY on BUF-C.Glenn, False Start, 5 yards, enforced at BUF 46 - No Play.

1-15-BUF 41 (:25) (Shotgun) R.Fitzpatrick sacked at BUF 39 for -2 yards (W.Mercilus).

END OF QUARTER	Time	F	irst D	owns		Efficiencies		
	Score	Poss	R	Р	Х	Т	3 Down	4 Down
Buffalo Bills	9	3:31	1	3	0	4	0/2	1/1
Houston Texans	21	11:29	3	4	0	7	1/3	0/1

Miscellaneous Statistics Report

Buffalo Bills vs Houston Texans 11/4/2012 at Reliant Stadium

Ten Longest Plays for Buffalo Bills

Yards	Qtr	Play Start	Play Description
28	2	1-10-HST 47	(13:41) (Shotgun) R.Fitzpatrick pass short middle to C.Spiller pushed ob at HST 19 for 28 yards (T.Dobbins).
27	3	2-7-BUF 44	(9:50) (Shotgun) R.Fitzpatrick pass deep left to S.Chandler to HST 29 for 27 yards (D.Manning).
22	2	1-10-HST 36	(:22) (Shotgun) C.Spiller right end pushed ob at HST 14 for 22 yards (J.Joseph).
19	2	1-10-BUF 45	(:28) (Shotgun) R.Fitzpatrick pass short right to D.Jones pushed ob at HST 36 for 19 yards (D.Manning).
16	4	4-5-BUF 35	(3:41) (Shotgun) R.Fitzpatrick pass short middle to S.Chandler pushed ob at HST 49 for 16 yards (K.Jackson) [C.Barwin].
15	3	2-7-BUF 26	(11:19) R.Fitzpatrick pass short left to D.Jones to BUF 41 for 15 yards (J.Joseph).
14	1	3-9-BUF 28	(11:57) (Shotgun) R.Fitzpatrick pass short middle to St.Johnson to BUF 42 for 14 yards (B.McCain).
14	2	1-10-HST 38	(5:08) R.Fitzpatrick pass short right to D.Jones to HST 24 for 14 yards (J.Joseph).
13	2	1-10-BUF 36	(6:22) F.Jackson up the middle to BUF 49 for 13 yards (G.Quin).
13	2	1-10-BUF 49	(5:36) (Shotgun) R.Fitzpatrick pass short middle to D.Dickerson to HST 38 for 13 yards (T.Dobbins). HST-B.James was injured during the play. His return is Probable.

Ten Longest Plays for Houston Texans

Yards	Qtr	Play Start	Play Description
39	1	1-10-BUF 39	(:44) M.Schaub pass deep right to O.Daniels for 39 yards, TOUCHDOWN.
34	3	3-5-BUF 38	(13:19) M.Schaub pass deep right to A.Johnson to BUF 4 for 34 yards (A.Williams). BUF-A.Williams was injured during the
24	2	1-15-BUF 44	(8:50) M.Schaub pass short middle to J.Casey to BUF 20 for 24 yards (C.Kelsay) [K.Sheppard].
21	2	1-10-HST 40	(9:50) A.Foster right tackle to BUF 39 for 21 yards (N.Bradham; A.Williams).
19	4	1-10-HST 47	(6:15) A.Foster left end pushed ob at BUF 34 for 19 yards (L.McKelvin).
18	1	1-10-HST 23	(2:36) M.Schaub pass deep right to K.Walter to HST 41 for 18 yards (D.Searcy).
18	4	2-12-BUF 27	(13:39) M.Schaub pass short left to A.Johnson to BUF 9 for 18 yards (G.Wilson).
14	1	2-4-HST 47	(1:17) A.Foster left end pushed ob at BUF 39 for 14 yards (J.Byrd).
14	3	3-2-50	(:53) M.Schaub pass short right to A.Johnson to BUF 36 for 14 yards (M.Williams).
13	1	2-12-HST 13	(7:03) (Shotgun) M.Schaub pass short right to A.Johnson pushed ob at HST 26 for 13 yards (A.Williams).

Touchdown Sco	oring Information		C	Offense I	Defense	Special Team	s				
VISITOR	Buffalo Bills			0	0	0					
HOME	Houston Texans			3	0	0					
Player Scoring	Information										
Club Player		TD Rush	Rec KO TD	Punt Int 1	۲D Fum	Misc FG	ХР	2Pt	2Pt	Sfty	Points

	-		TD	TD		TD		TD	TD		F	Rush	Rec	-	
BUF	R.Lindell	0	0	0	0	0	0	0	0	3	0	0	0	0	9
HST	A.Foster	0	1	0	0	0	0	0	0	0	0	0	0	0	6
HST	O.Daniels	0	0	1	0	0	0	0	0	0	0	0	0	0	6
HST	G.Graham	0	0	1	0	0	0	0	0	0	0	0	0	0	6
HST	S.Graham	0	0	0	0	0	0	0	0	0	3	0	0	0	3

Possession Detail	First Ha	alf	Second	Half	Game		
	Visitor	Home	Visitor	Home	Visitor	Home	
Largest Lead	0	7	0	12	0	12	
Drives Leading	0	3	0	5	0	8	
Time of Possession Leading	0:00	5:04	0:00	19:49	0:00	24:53	
Largest Deficit	-7	0	-12	0	-12	0	
Drives Trailing	3	0	6	0	9	0	
Time of Possession Trailing	10:32	0:00	10:11	0:00	20:43	0:00	
Times Score Tied Up		0		0		0	
Lead Changes		1		0		1	

Playtime Percentage

Percent of playtime per player on offense, defense and special teams

Buffalo) Bills
---------	---------

		Perce Buffalo Bills	ent of playtii	me per pla	yer on	ouston Texar	exans				
		Offense	Defense	Special ⁻	Teams			Offense	Defense	Special	Teams
K Urbik	G	57 100%		4	15%	W Smith	G	64 100%		4	15%
C Hairston	Т	57 100%		4	15%	D Brown	Т	64 100%		4	15%
C Glenn	Т	57 100%		4	15%	M Schaub	QB	64 100%			
A Levitre	G	57 100%				C Myers	С	64 100%			
R Fitzpatrick	QB	57 100%				A Johnson	WR	60 94%			
E Wood	С	57 100%				K Walter	WR	57 89%		1	4%
S Chandler	TE	55 96%		4	15%	D Newton	Т	49 77%		4	15%
D Jones	WR	52 91%				J Casey	FB	48 75%		10	37%
S Johnson	WR	46 81%				B Jones	С	47 73%		4	15%
F Jackson	RB	35 61%				A Foster	RB	46 72%			
T Graham	WR	33 58%				O Daniels	TE	44 69%		3	11%
C Spiller	RB	26 46%				G Graham	TE	39 61%		5	19%
R Martin	WR	11 19%		19	70%	A Caldwell	G	17 27%		3	11%
L Smith	TE	9 16%		14	52%	R Harris	Т	15 23%		4	15%
B Smith	WR	7 12%		19	70%	K Martin	WR	13 20%		9	33%
D Dickerson	FB	7 12%				J Forsett	RB	10 16%		1	4%
C McIntyre	FB	4 7%		19	70%	L Jean	WR	3 5%		5	19%
J Byrd	FS		64 100%	10	37%	G Quin	SS	0 0/0	57 100%	9	33%
S Gilmore	СВ		64 100%	6	22%	J Watt	DE		57 100%	4	15%
N Barnett	LB		64 100%			D Manning	FS		57 100%	4	15%
M Williams	DE		54 84%	1	4%	C Barwin	LB		55 96%	8	30%
N Bradham	LB		50 78%	11	41%	K Jackson	CB		55 96%	4	15%
K Sheppard	LB		50 78%	9	33%	T Dobbins	LB		53 7670 54 95%	-	1370
K Williams	DT		48 75%			J Joseph	СВ		53 93%		
M Dareus	DE		47 73%	4	15%	B Reed	LB		50 88%	4	15%
G Wilson	SS		44 69%	5	19%	A Smith	DE		48 84%	3	11%
C Kelsay	DE		37 58%	4	15%	B McCain	CB		30 53%	15	56%
L McKelvin	СВ		33 52%	19	70%	B James	LB		30 53% 30 53%	4	15%
A Williams	СВ		31 48%	4	15%	Q Demps	FS		26 46%	7	26%
K Moore	DE		28 44%			E Mitchell	NT		15 26%	4	15%
D Searcy	SS		20 31%	23	85%	S Cody	NT		15 26%	4	15%
A Carrington	DT		18 28%	12	44%	W Mercilus	LB		9 16%	15	56%
S Johnson	DT		16 25%	7	26%	J Crick	DE		8 14%	4	15%
B Scott	LB		14 22%	8	30%	A Ball	CB		3 5%	19	70%
J Rogers	CB		14 22%	4	15%	B Ruud	LB		3 5%	19	70%
S Merriman	LB		8 12%			T Nolan	FS		2 4%	16	59%
C White	LB			23	85%	J Nading	LB		2 470	19	70%
A Moats	LB			20	74%	-	FS			19	70%
R Brooks	DB			10	37%	S Keo B Braman	FS LB			19	70%
S Powell	Р			9	33%						
G Sanborn	LS			9	33%	J Weeks	LS			10 10	37% 27%
R Lindell	K			8	30%	D Jones	P			10	37%
S Young	Т			4	15%		K			8	30%
						J Grimes	RB			7	26%
						T Clutts	FB			4	15%