



## **2013 WEEKLY RELEASE**

REGULAR SEASON WEEK 17: BUFFALO BILLS at NEW ENGLAND PATRIOTS | Sunday, Dec. 29 | 4:25 PM | CBS-TV



## **BUFFALO BILLS (6-9)**

**NEW ENGLAND PATRIOTS (11-4)** 



## **BUFFALO CLOSES OUT 2013 IN NEW ENGLAND**

The Buffalo Bills will travel to face the New England Patriots in the team's final regular season game of the 2013 season on Sunday, December 29 at 1:00 p.m.

This week's game will mark the 107th regular season meeting between Buffalo and New England, with the Patriots holding a 64-41-1 advantage in the series.

With a win over New England on Sunday, Buffalo will:

- Earn their first win at Gillette Stadium since the stadium opened in 2002
- Finish with a winning record (4-2) in divisional games for the first time since 2007
- Win three consecutive games for the first time since 2011 (Weeks 1-3)

## **BILLS-PATRIOTS REGULAR SEASON SERIES**

• Overall regular season record: 41-64-1

• Bills on road at Patriots: 19-34

Last meeting on road: 11/11/2012, L 31-37

First regular season meeting: 9/23/1960, W 13-0 at Boston
Last regular season meeting: 9/8/2013, L 21-23 at Buffalo

## **BROADCAST INFO**

TELEVISION: CBS-TV
PRODUCER: Bob Mansbach
DIRECTOR: Suzanne Smith
PLAY-BY-PLAY: lan Eagles
COLOR ANALYST: Dan Fouts



## **BILLS RADIO NETWORK**

**FLAGSHIP**: Buffalo – WGR550 (550AM); Toronto - Sportsnet 590 The Fan; Rochester - WCMF (96.5) and WROC (950AM); Syracuse - WTKW (99.5/WTKV 105.5)

**PLAY-BY-PLAY**: John Murphy (26th year, 10th as play-by-play)

COLOR ANALYST: Mark Kelso (8th year) SIDELINE REPORTER: Joe Buscaglia (2nd year)

## **UPCOMING WEEK'S SCHEDULE**

Tues., Dec. 24	Weds., Dec. 25	Thurs., Dec. 26	Fri., Dec. 27	Sat., Dec. 28	Sun., Dec. 29	Mon., Dec. 30
9:20 a.m. Patriots Coach Belichick Conference Call  11:30 a.m. Practice (Open for Stretch & Individual)  12:30 p.m. Patriots Player Conference Call  Coach Marrone Post-Practice & Open Locker Room	Players' Day Off No Media Availability	11:30 a.m. Practice (Open for Stretch & Individual)  Coach Marrone Post-Practice & Open Locker Room	11:10 a.m. Practice (Open for Stretch & Individual)  Coach Marrone Post-Practice & Open Locker Room  Coordinator/ Assistant Coach (By Request Only)	No Media Availability	4:25 p.m. Bills at Patriots Gillette Stadium	ТВА

Scott Berchtold - Senior Vice President/Communications scott.berchtold@bills.nfl.net :: 716-312-8701

Chris Jenkins - Director of Media Relations chris.jenkins@bills.nfl.net :: 716-312-8702

Dominick Rinelli - Assistant Director of Media Relations dominick.rinelli@bills.nfl.net :: 716-312-8707

Kevin Kearns - Media Relations Assistant kevin.kearns@bills.nfl.net :: 716-312-8704 CHARGED

## **BILLS 2013 REGULAR SEASON STATISTICS - THROUGH WEEK 16**

WON 6, LOST 9	Fnaland	60 E10	* RUSHING	No. Yds Avg Long TD 193 836 4.3 59 8
	England lina		Jackson Spiller	182 822 4.5 77 2
	lew York Jets		Manuel	53 186 3.5 19 2
,	imore		Choice TM	35 126 3.6 20 0
	leveland	71,239		22 48 2.2 8 1
10/13 L 24-27 OT Cinc	innati	67,739	Summers	12 46 3.8 16 1
10/20 W 23-21 at M	Miami	60,592	Tuel	3 17 5.7 14 0
	New Orleans		Robert Woods	2 16 8.0 13 0
	as City		Graham	4 14 3.5 14 0
	ittsburgh		Goodwin	3 13 4.3 17 0
11/17 W 37-14 New 12/01 L 31-34 OT Atla	York Jets		Johnson	$\begin{array}{cccccccccccccccccccccccccccccccccccc$
		38,969 59,194		511 2138 4.2 77 14
	ampa Bay acksonville	60 085	OPPONENTS	428 1796 4.2 80t 8
12/22 W 19- 0 Miam		54,305	* RECEIVING	No. Yds Avg Long TD
	lew England	,	Johnson	52 597 11.5 45 3
	Buff. Or	pp.	Chandler	50 600 12.0 33t 2
TOTAL FIRST DOWNS	282	284	Jackson	44 334 7.6 22 1
Rushing	105	86	Robert Woods	39 560 14.4 57 3
Passing	139	163	Spiller	28 157 5.6 27 0
Penalty	38	35	Graham	20 299 15.0 47 1
3rd Down: Made/Att 3rd Down Pct.	79/231 8 34.2	37/232 37.5	Goodwin Hogan	16 261 16.3 59t 3 10 83 8.3 16 0
4th Down: Made/Att	4/11	4/10	Summers	7 79 11.3 34 1
4th Down Pct.	36.4	40.0	L. Smith	5 78 15.6 28 0
POSSESSION AVG.	28:28	31:32	Gragg	5 53 10.6 28 1
TOTAL NET YARDS	5017	4952	Choice TM	4 10 2.5 5 0
Avg. Per Game	334.5	330.1	Easley	2 13 6.5 9 0
Total Plays	1048	1021	Wingo	1 2 2.0 2 0
Avg. Per Play	4.8	4.9	TEAM	283 3126 11.0 59t 15
NET YARDS RUSHING	2138	1796	OPPONENTS	296 3544 12.0 74 27
Avg. Per Game Total Rushes	142.5	119.7 428	* INTERCEPTIONS	No. Yds Avg Long TD 4 85 21.3 57 0
NET YARDS PASSING	511 2879	3156	Byrd Leonhard	4 85 21.3 57 0 4 72 18.0 41 0
Avg. Per Game	191.9	210.4	A. Williams	4 43 10.8 34 0
Sacked/Yards Lost		56/388	Alonso	4 38 9.5 32 0
Gross Yards	3126	3544	Gilmore	2 0 0.0 0 0
Att./Completions	493/283 53	37/296	Searcy	1 32 32.0 32t 1
Completion Pct.	57.4	55.1	Robey	1 19 19.0 19t 1
Had Intercepted	15	22	McKelvin	1 0 0.0 0 0
PUNTS/AVERAGE	92/43.0	91/45.5	Rogers TM	1 0 0.0 0 0
NET PUNTING AVG.	92/35.9	91/41.0	TEAM	22 289 13.1 57 2
PENALTIES/YARDS FUMBLES/BALL LOST	104/898 10 31/12	04/900 17/7	OPPONENTS * PUNTING	15 298 19.9 100t 2 No. Yds Avg Net TB In Lg B
TOUCHDOWNS	32/12	39	Moorman	57 2342 41.1 36.4 4 14 62 0
Rushing	14	8	S. Powell TM	35 1613 46.1 35.2 5 10 66 0
Passing	15	27	TEAM	92 3955 43.0 35.9 9 24 66 0
Returns	3	4	OPPONENTS	91 4137 45.5 41.0 8 38 74 0
* SCORE BY PERIODS			* PUNT RETURNS	Ret FC Yds Avg Long TD
TEAM			McKelvin	32 13 180 5.6 21 0
OPPONENTS			Leonhard	7 8 63 9.0 25 0
	Pa-Rt K-PAT 0 0 30/30 31	FG S PTS	OPPONENTS	39 21 243 6.2 25 0 43 21 470 10.9 79t 1
Carpenter 0 0 Jackson 9 8	1 0	,	* KICKOFF RETURNS	
Johnson 3 0			Goodwin	16 351 21.9 28 0
	3 0		Easley	3 55 18.3 19 0
Goodwin 3 0	3 0	0 18	Graham	1 19 19.0 19 0
Chandler 2 0	2 0		Ross	1 7 7.0 7 0
Manuel 2 2			Robert Woods	1 9 9.0 9 0
Searcy 2 0			TEAM	22 441 20.0 28 0
Spiller 2 2			OPPONENTS	44 933 21.2 50 0
Summers 2 1 Gragg 1 0	1 0 1 0		* FIELD GOALS Carpenter	1-19 20-29 30-39 40-49 50+ 0/ 0 13/13 5/ 5 10/11 3/5
Graham 1 0	1 0		TEAM	0/ 0 13/13 5/ 5 10/11 3/5
Lewis 1 1	0 0		OPPONENTS	0/ 0 6/ 6 12/14 7/ 9 2/3
Robey 1 0	0 1	0 6	Carpenter: ()(42N	,55G,20G,48G)(37G,23G,43G,26G)
TEAM 32 14	15 3 30/30 33	1/34 0 319	(27G,27G,22G)(52G)	)(51G)(39G,20G,31G)(50N,37G)
			(26G,30G)(20G)(400	G,42G,43G)(29G)(40G,46G)(42G,
2-Pt Conv: Johnson, F	obert Woods, 1	ΓM 2-2,	54N,40G)(45G,21G,2	
OPP 0-0	n ne mainne	10 5		)(27G,25G,39G)(47G,34G)(35G,
SACKS: M. Williams 13				(46G,34N,43G)(51N)(47N,38N) ,37G,23G)(48N)(49G,36G)(53G,
Robey 3, Alonso 2, Br			32G) (32G, 55G) ()	, 576, 256) (100) (176, 506) (336,
				6/3, Manuel 6/3, Spiller 4/1, Jackson 3/0,
Chandler 1/1, Goodwin				
* PASSING				Int Int% Long Sack/Lost Rating
Manuel		1972 58.		9 2.9 45 28/ 159 77.7
Lewis	128 77			3 2.3 57 14/ 77 77.8
Tuel	59 26	309 44.1		3 5.1 59t 2/ 11 45.1
TEAM		3126 57.4		
OPPONENTS	55/ 496	3544 55.3	1 6.60 27 5.0 2	22 4.1 74 56/ 388 75.2



## **BUFFALOBILLS.COM/MEDIA**

REGULAR SEASON WEEK 17 | BUFFALO BILLS at NEW ENGLAND PATRIOTS | DECEMBER 29, 2013 | 4:25 PM | CBS-TV

V										
		20	13 D	EFENSIVE	& SPE	CIAL TEAN	MS ST	TATISTI	CS	
	DEF	ENSIVE TAC						FORCED FUMBI		
PLAYER	Solo	Assist	TFL	TOTAL	:	J. Hughes		2		
K. Alonso	81	64	10	145		K. Alonso		1		
A. Williams	60	22	2	82		M. Dareus		1		
M. Lawson	47	20	9	67		M. Lawson L. McKelvin		1		
M. Dareus	45	22	8	67		N. Robey		1		
D. Searcy	44	18	5	62		A. Williams		1		
L. McKelvin K. Williams	56 42	9 22	1 14	65 64		K. Williams		1		
A. Moats	27	22	14	48		M. Williams		i		
J. Byrd	35	10	1	45		TOTAL		10		
J. Hughes	29	12	9	41			SPECIAL	TEAMS TACKLES		
N. Robey	29	9	8	38		PLAYER	Solo		TOTAL	
A. Branch	20	15	1	35		M. Easley	18		21	
M. Williams	27	7	15	34		N. Bradham	7		12	
S. Gilmore	28	5	0	33		C. Hogan G. Sanborn	7 4		9 9	
J. Leonhard	23	10	1	33		A. Moats	3		6	
N. Bradham	18	11	1	29		R. Brooks	4		5	
J. Rogers	18	5	1	23		E. Rodriguez	2		5	
C. Bryant	7	6	3	13		B. Burton	4	0	4	
A. Carrington	4	6	2	10		T. Choice	3	1	4	
S. Charles	5 3	1	1	6 5		M. Dowtin	3	1	4	
J. Westerman R. Brooks	3	2	0 0	5 4		J. Leonhard	4	0	4	
D. Williams	2	1	0	3		T. Powell J. Westerman	4 3	0	4	
B. Burton	0	2	0	2		D. Williams	3	1	4	
M. Dowtin	1	1	0	2		J. Hughes	1		3	
T. Powell	2	0	1	2		D. Searcy	2		2	
J. Ross	1	0	Ô	1		R. Woods	1		2	
TOTAL	657	302	94	959		D. Carpenter	1	0	1	
	QUAR	TERBACK SA	CKS			J. Hughes	1	0	1	
M. Williams		13.0				L. McKelvin	1	0	1	
K. Williams		10.5				J. Meeks S. Powell	1	0	1	
J. Hughes		10.0				TOTAL	78	-	107	
M. Dareus M. Lawson		7.5 4.0								
D. Searcy		3.5					BILLS	<b>3 2013</b>	<b>RANKIN</b>	GS
N. Robey		3.0						ÖFFE	NSE	
K. Alonso		2.0				Category		Total	AFC Rank	NFL Rank
C. Bryant		1.0				Total Yards/Gar	me	334.5	12th	23rd
J. Byrd		1.0				Points Per Gam		21.3	9th	23rd
J. Westerman		0.5				Passing Yards/		191.9	15th	29th
TOTAL	INTER	56.0				Passing Yards/		5.4	T-14th	T-29th
K. Alonso	INTER	CEPTIONS 4				Interceptions	Attompt	15	T-7th	T-18th
J. Byrd		4				Rushing Yards/	/Cama	142.5	1st	2nd
J. Leonhard		4								
A. Williams		4				Rushing Yards/	/Play	4.2	T-6th	T-14th
S. Gilmore		2				Times Sacked		44	11th	26th
L. McKelvin		1				1st Downs/Gar		18.8	11th	23rd
N. Robey		1				3rd Down Effic		34.2	T-14th	T-28th
J. Rogers		1				4th Down Effic	eiency	36.4	12th	24th
D. Searcy		1				Time of Posses	ssion	28:28	15th	29th
TOTAL	DACCI	22 ES DEFENSED	,			Punt Return Av	/erage	6.2	15th	29th
L. McKelvin	FAOOI	20	,			Kick Return Av		20.0	16th	32nd
A. Williams		11				Net Punt Avera		35.9	15th	30th
S. Gilmore		10				Field Goal Perc		91.2	8th	12th
N. Robey		10				riciu doai reic	cillage	31.2	Out	1Zui
D. Searcy		7						DEEE	NOT	
J. Byrd		6						DEFE		NEL D. I
K. Alonso		5				Category		Total	AFC Rank	NFL Rank
J. Leonhard		5				Total Yards/Gar		330.1	3rd	8th
M. Williams		4				Points Per Gam		23.6	8th	15th
M. Dareus		3 3				Passing Yards/	'Game	210.4	2nd	5th
J. Rogers J. Hughes		2				Passing Yards/		6.6	3rd	T-6th
N. Bradham		1				Interceptions	'	22	1st	2nd
B. Burton		i				Rushing Yards/	/Game	119.7	11th	23rd
K. Williams		i				Rushing Yards/		4.2	T-8th	T-19th
TOTAL		89				Sacks	i iuy	56.0	1st	1st
	DEFENSIVE F	UMBLE RECO	OVERIES				ma			
K. Alonso		2				1st Downs/Gar		18.9	T-5th	T-10th
M. Lawson		1				3rd Down Effic		37.5	7th	14th
N. Robey		1				4th Down Effic		40.0	6th	T-12th
D. Searcy		1				Time of Posses	ccion	21.22	15th	20th

Time of Possession

Punt Return Average

Kick Return Average Net Punt Average Field Goal Percentage 31:32

10.9

21.2

41.0

84.4

15th

13th

4th

15th

T-8th

29th 25th

8th

27th T-12th

BuffaloBills.com

2 (Interception and Fumble Return)
2

**DEFENSIVE TOUCHDOWNS** 

D. Searcy K. Williams

TOTAL

D. Searcy TOTAL

## **BILLS-PATRIOTS SERIES**

Buffalo and New England will meet for the 107th time in the regular season this week.

The Bills are 41-64-1 all-time against the Patriots in the regular season.

Sunday's game will mark the 22nd regular season game for Buffalo against New England in the month of December (7-14).

## **BILLS-PATRIOTS SERIES HIGHS**

## **Rushing Yards**

Bills: 250, O.J. Simpson 9/16/73 @ NE Patriots: 185, Jim Nance 9/24/67 @ BUF

## **Receiving Yards**

Bills: 177, Eric Moulds 11/29/98 @ NE Patriots: 217, Wes Welker 9/25/11 @ BUF

## **Passing Yards**

Bills: 369, Ryan Fitzpatrick 9/25/11 @ BUF Patriots: 387, Tom Brady 9/25/11 @ BUF

## TALE OF THE TAPE - 2013 STATS

Bills	Category	<u>Patriots</u>
6-9	Record	11-4
319	Points Scored	410
354	Points Allowed	318
32	Touchdowns Scored	44
39	Touchdowns Allowed	37
14	Rushing TDs	17
15	Passing TDs	24
3	Return TDs	3
8	Rushing TDs Allowed	10
27	Passing TDs Allowed	24
4	Return TDs Allowed	3
44/247	Sacked/Yards Lost	39/249
31/12	Fumbles/Lost	20/9
15	Had Intercepted	10
31/34	Field Goals Made/Attempted	34/37
334.5	Average Yards Per Game	384.7
330.1	Opp. Average Yards Per Game	371.7
142.5	Average Rushing Yards Per Game	119.9
119.7	Opp. Avg. Rushing Yards Per Game	131.7
191.9	Average Passing Yards Per Game	264.8
210.4	Opp. Avg. Passing Yards Per Game	240.0
+2	Turnover Ratio	+10
28:28	Average Time of Possession	29:26
23/2/29	NFL Rank-Total Offense/Run/Pass	7/12/6
8/23/5	NFL Rank-Total Defense/Run/Pass	25/30/18

## **NOTABLE CONNECTIONS**

Bills = bold italic; Patriots = bold

## FORMER BILLS/PATRIOTS

- Bills OT *Thomas Welch* was originally drafted by New England in 2010.
- Buffalo TE *Lee Smith* was the 159th pick in the 2011 NFL Draft to the Patriots.
- New England LB **Chris White** spent his first two years in the NFL with Buffalo before being traded prior to the 2013 season. He was the team's sixth-round (169th overall) draft selection in 2011.

## **AREA CONNECTIONS**

• Patriots offensive coaching assistant **Brian Daboll** is a Buffalo, N.Y. native.

## **NFL CONNECTIONS**

- Current Bills HC and then Saints OC **Doug Marrone** coached Patriots DE **Rob Ninkovich** in New Orleans from 2006-08.
- Bills STC *Danny Crossman* coached with Patriots ST coach **Scott O'Brien** in Carolina from 2003-04. Crossman was a special teams assistant, while O'Brien served as assistant head coach and special teams coach.
- Bills WR coach *Ike Hilliard* and Patriots offensive assistant coach **Brian Daboll** coached together in Miami in 2011. Hilliard served as the assistant wide receivers coach, while Daboll was the Dolphins' offensive coordinator.
- Bills OL coach *Pat Morris* coached with Patriots WR coach **Chad O'Shea** in Minnesota from 2006-08. Morris served the same position, while O'Shea was an offensive assistant and wide receivers coach.

## **COLLEGE CONNECTIONS**

- Patriots DE **Chandler Jones** (2008-11) played at Syracuse, where current Bills HC **Doug Marrone** served the same position from 2009-12 and current assistant strength and condition coach **Hal Luther** served as director of strength & conditioning from 2000-12.
- Patriots S **Steve Gregory** played at Syracuse from 2002-05 while Luther was there.
- Bills LB *Kiko Alonso*, FS *Jairus Byrd* and OL *Mark Asper* and Patriots RB **LaGarrette Blount** were teammates at Oregon in 2009.
- Bills CB *Ron Brooks* and Patriots RB **Stevan Ridley** competed together at LSU from 2008-10.
- Bills DT *Corbin Bryant* was teammates with Patriots CB **Marquice Cole** at Northwestern in 2006.
- Bills DT *Marcell Dareus* competed with Patriots LB **Dont'a Hightower** at Alabama from 2008-09.
- Bills TE *Chris Gragg* and RB *Ronnie Wingo* were teammates with Patriots DE **Jake Bequette**, QB **Ryan Mallet** and TE **D.J. Williams** during the 2008 season at Arkansas.
- Bills LB *Jerry Hughes* played with Patriots WR **Josh Boyce** and OT **Marcus Cannon** at Texas Christian in 2009.
- Bills S *Duke Williams* shared a locker room at Nevada with Patriots OI **Chris Barker** from 2009-12.

## WHAT TO LOOK FOR ...

#### ..... OFFENSE

#### **QB EJ Manuel**

 18 passing yards to record 2,000 in his rookie season and to become the second rookie quarterback in team history to reach the mark (Dennis Shaw: 2,507)

#### RB C.J. Spiller

- 21 yards from scrimmage to record 1,000 in 2013
- 23 rushing to move into ninth in team history (Anotwain Smith, 2,833)
- 90 rushing yards to reach 3,000 in his NFL career and to become the sixth player in Bills histoy to reach 3,000 rushing and 1,000 receiving yards with the team

#### **RB Fred Jackson**

• One rushing score to break a tie for sole possession of fifth-most in team history (28)

#### WR Stevie Johnson

- Will extend his current streak of consecutive games with a catch to 61 with a grab vs.
   New England
- Two catches to pass Pete Metzelaars (302) for sixth-most in Bills record books
- 168 receiving yards to move into eighth in team history and to become the eighth Bill with 4,000 receiving yards

## WR Robert Woods

- One catch to become the seventh rookie in team history to record 40 in their freshman campaign and first since 2004 (Lee Evans, 48)
- 40 receiving yards to become the sixth rookie in team history to reach 600 and first since 2004 (Lee Evans, 843)

#### **TE Scott Chandler**

- With a catch on Sunday, will break a tie with Reuben Grant (31) for the most consecutive games by a Bills tight end with a reception
- Will match Reuben Grant (15) for third-most touchdown catches among Bills tight ends all-time with his next scoring grab

## .... DEFENSE

## DT Kyle Williams

1.0 sack to post 30.0 in his NFL career

## **DT Marcell Dareus**

1.0 sack to post 20.0 in his NFL career

## **DE Mario Williams**

- Will match Bruce Smith's campaigns (1992, 1993, 1997) and Aaron Schobel (2006) of 14.0 sacks for the fourth-most quarterback takedowns in a season among Bills with his next sack
- One pass break-up to set a single-season high (4 in 2006, 2012 and 2013)
- 1.0 sack to match a personal single-season best of 14.0 (2007)

## **DE Alan Branch**

• Will set a career-high of tackles with his next takedown (35 in 2010 and 2013)

## **LB Manny Lawson**

One tackle to set a career-high (67 in 2009 and 2013)

## LB Kiko Alonso

- Two interceptions to match a franchise record among rookie linebackers set by Mike Stratton in 1962 (6)
- Five tackles to record 150 in his rookie season

## FS Jairus Byrd

- Will tie Booker Edgerson, Steve Freeman and Nate Clements (23) for the seventh most interceptions in Bills history with his next pick
- One multi-interception game to become the second Bill with six multi-interception games (Tom Janik - 6)

## **CB Leodis McKelvin**

 One pass defensed to extend his career-best in 2013 to 21 and to match Terrence McGee (2007) for the most pass break-ups in a Bills season since 2000

## .... SPECIAL TEAMS

## P Brian Moorman

· Will play in his 190th game with the Bills on Sunday

## K Dan Carpenter

 Two field goals to match Steve Christie's franchise record for most field goals made in a season (33 in 1998)

## LAST GAME: BILLS-DOLPHINS

## REGULAR SEASON WEEK 16 – Bills 19, Dolphins 0 December 22, 2013 – Ralph Wilson Stadium – 54,305

The Buffalo Bills defeated the Miami Dolphins 19-0 on Sunday and improved to 6-9 for the season and finished 4-4 at home for the year.

The Bills relied on their ground game and an outstanding performance from their defense to earn the victory.

On the ground, the Bills were led by RB Fred Jackson who had 111 yards and a touchdown on 19 carries. It was Jackson's first 100-yard rushing performance of the season. He became the third running back in Bills history to run for over 5,000 yards in his career, joining Thurman Thomas and O.J. Simpson. RB C.J Spiller chipped in with 77 yards on 20 carries and the Bills were able to gain 203 yards total on the ground for the day.

The Bills defense came through in a big way as the held the Dolphins to just 103 total yards on the day. QB Ryan Tannehill seemed to be under constant pressure as the Bills racked up a season high seven sacks on the day. Their sack total for the season now stands at 56, which is a franchise record.

Kyle Williams and rookie CB Nickell Robey led the way with two sacks apiece. The Bills also picked off the Dolphins twice, with CB Leodis McKelvin pulling in his first of the season and S Jim Leonhard grabbing his fourth for the year.

With his second sack, Kyle Williams now has 10.5 on the season. Williams, DE Mario Williams and DE Jerry Hughes are the second Bills trio with 10-plus sacks in a season (Bruce Smith, Bryce Paup, Phil Hansen in 1995). K. Williams, M. Williams and Hughes are the first trio in the NFL with 10.0 sacks since La'Roi Glover, Joe Johnson and Darren Howard accomplished the feat for the New Orleans Saints in 2000.

QB Thad Lewis made his fourth start of the season in place of injured QB EJ Manuel and was able to earn his second victory over the Dolphins on the season. Lewis completed 15 of his 25 passes for 193 yards and threw one interception.

For the Dolphins, QB Ryan Tannehill completed only 10 of his 27 passes for 82 yards. He had to leave the game for two series and in his place QB Matt Moore completed two of his six passes for 53 yards and threw both of the Dolphins interceptions.

Bills K Dan Carpenter converted all four of his field goal attempts and has now made 31 of 34 on the season. He is the eighth kicker in Bills history to make 30 field goals in a season.

TEAM	1	2	3	4	Final
BILLS	3	7	0	9	19
DOLPHINS	0	0	0	0	0

TEAM	QTR.	TIME SCORING PLAY	DRIVE	SCORE
BUF	1	6:42 D. Carpenter 45 yd. Field Goal	6-68, 1:46	3-0
BUF	2	13:18 F. Jackson 9 yd. run (D. Carpenter kick)	9-57, 4:47	10-0
BUF	4	12:01 D. Carpenter 21 yd. Field Goal	19-92, 9:16	13-0
BUF	4	6:43 D. Carpenter 22 yd. Field Goal	7-44, 3:48	16-0
BUF	4	2:26 D. Carpenter 26 yd. Field Goal	4-9, 2:18	19-0

	MIA	BUF
First Downs	6	18
Rushes-Yards	12-14	51-203
Net Passing Yards	89	187
Total Net Yards	103	390
Passing (A-C-I)	33-12-2	25-15-1
Sacked by Opp.	7	1
Punts-Average	10-50.1	6-36.3
Fumbles-Lost	2-0	3-0
Penalties	6-37	4-31
Time of Poss.	23:29	36:31

## **RUSHING**

**DOLPHINS:** L. Miller 3-8; D. Thomas 9-6

**BILLS**: F. Jackson 19-11, TD; C. Spiller 20-77; T. Lewis 8-13; F. Summers 2-7; T. Graham 1-(-2); M. Goodwin 1-(-3)

## PASSING PASSING

**DOLPHINS:** R. Tannehill 10-27, 82 yards; M. Moore 2-6, 52 yards, 2 INT **BILLS:** T. Lewis 15-25, 193, INT

## RECEIVING

DOLPHINS: M. Wallace 4-38; C. Clay 4-32; B. Hartline 2-53; R. Matthews 1-9; D. Thomas 1-3

**BILLS:** R. Woods 3-70; C. Spiller 3-26; S. Chandler 2-31; T. Graham 2-27; C. Hogan 2-8; F. Jackson 2-7; L. Smith 1-24



## THE MARRONE ERA

Doug Marrone was named the 16th head coach in Buffalo Bills history on January 7, 2013. The 2013 season will mark his eighth as an NFL coach and first at the helm in the professional coaching ranks.



His previous stints in the NFL include three years as the

Offensive Coordinator of the New Orleans Saints (2006-08) after serving as the Offensive Line coach of the New York Jets from 2002-05.

Marrone, a native of the Bronx, NY, is no stranger to the Western New York region. Prior to joining the Bills, he was the head coach of his alma mater's football program at Syracuse from 2009-12.

"We are playing for a championship. We are playing for a trophy. We are playing for a higher calling. We are playing for an organization that should not be going through this. People in this area should not be going through this. We have to change that. We have the ability to affect a region by putting a productive, winning football team out there. That is our higher calling. And if you are not buying into that, then you do not need to be here. You can go play for some other team. We do not want those types of players on our football team." - DOUG MARRONE

While with the Orange, Marrone guided the program to a 21-17 record in his last three seasons, including an 8-5 mark in 2010 and 2012 - with both campaigns culminating in a New Era Pinstripe Bowl Championship.

A three-year letterman at Syracuse along the offensive line, Marrone earned Associated Press All-East accolades as a senior and second team honors as a junior. He was tabbed AP All-East Honorable mention in his sophomore year. During his time with the first string offense, the Orange compiled a 19-15 record and made their first bowl game appearance in six years. Marrone and his teammates, including All-American Tim Green, helped lay the foundation that resulted in the program's 1987 undefeated season.

He was drafted in the sixth-round of the 1986 NFL draft by the Los Angeles Raiders and played two years in the NFL, first with the Miami Dolphins in 1987 and then with the Saints in 1989. He also had playing stints with Pittsburgh, Dallas and Minnesota before closing his career with the NFLE London Monarchs (1991-92).

## MARRONE'S ALL-TIME COACHING RECORD

College assistant coach (10 seasons)	68-46
College head coach (four seasons)	25-25
NFL assistant coach - regular season (seven seasons)	54-58
NFL assistant coach - postseason	3-3
NFL Head Coach (first season)	6-9
Career Total (22 seasons)1	56-141

2013 marks Marrone's 22nd season in football coaching

## **BILLS COACHES IN FIRST SEASON**

Marrone is in his first season as the head coach of the Buffalo Bills in 2013 - the 16th coach in team history.

Below is a chart of Bills head coaches and their records in their first season with the franchise:

Coach	Year	1st Season Record
Buster Ramsey	1960	5-8-1 (3rd AFL East)
Lou Saban	1962	7-6-1 (1st AFL East)
Joel Collier	1966	9-4-1 (1st AFL East)
John Rauch	1969	4-10-0 (T-3rd AFL East)
Harvey Johnson	1971	1-13-0 (5th AFL East)
Jim Ringo	1977	3-11-0 (T-4th AFC East)
Chuck Knox	1978	5-11-0 (T-4th AFC East)
Kay Stephenson	1983	8-8-0 (T-2nd AFC East)
Hank Bullough	1986	2-7*
Marv Levy	1987	7-8-0 (4th AFC East)
Wade Phillips	1998	10-6-0 (T-2nd AFC East)
Gregg Williams	2001	3-13 (5th AFC East)
Mike Mularkey	2004	9-7 (3rd AFC East)
Dick Jauron	2006	7-9 (3rd AFC East)
Chan Gailey	2010	4-12 (4th AFC East)
Doug Marrone	2013	6-9

<sup>\*</sup>Bullough was the Head Coach for Games 1-9 in 1986

## MARRONE'S NFL NOTES

During his three years as the Offensive Coordinator of the New Orleans Saints (2006-08), the offense finished first in the NFL in total offense twice (2006 and 2008):

YEAR	CATEGORY	NFL RANK
2008	Total Offense	1st
	Passing	1st
2007	Total Offense	4th
	Passing	3rd
2006	Total Offense	1st
	Passing	1st

While with the New York Jets (2002-05), the Jets' offensive line paved the way for the league's third-best rushing offense in 2004 (149.3 rushing yards/game) while tallying the second-most rushing first downs (135). RB Curtis Martin captured the NFL rushing title with 1,697 yards and eclipsed 100 yards in nine games.

The Jets' offensive line helped the offense post an average of 5.3 yards per play and a 4.0 yards gain per rushing attempt in 2003. In his first season with the Jets in 2002, despite having two new starters along the offensive line, the rushing offense totaled 1,618 yards.

## **NEW ADDITIONS TO THE 2013 BUFFALO BILLS**

## **2013 FREE AGENT ACQUISITIONS**

**OL Mark Asper** (6-7, 325) spent the first six weeks on the Bills' Practice Squad before being promoted to the 53-man roster and has played in six games. The Oregon product entered the NFL as a sixth-round draft choice of Buffalo (2012) and spent his first year on the 53-man rosters of Minnesota and Jacksonville.

**DT Alan Branch** (6-6, 325) has started 12-of-15 games in 2013 and made 35 tackles (20 solo). Spent two years with Seattle after entering the NFL as a second-round draft choice of Arizona in 2007. The Michigan product has started 46-of-93 career games and totaled 166 tackles (111 solo) and 8.0 sacks.

**K Dan Carpenter** (6-2, 228) is eighth in the NFL among kickers with 123 points (31 field goals and 30 extra points). He has converted 158-of-189 field goals and 184-of-185 extra point attempts for 658 points since entering the NFL as an undrafted free agent with Miami (2008-12). His 158 field goals made since the 2008 season are the fourth most in the NFL.

**DT Stefan Charles** (6-5, 323) made his NFL debut in Week Nine and had two tackles after joining the team's roster on October 30. He entered the NFL as an undrafted free agent with Tennessee in 2013 and spent the first eight weeks on the Titans' Practice Squad. Charles played in 20 games at the University of Regina and totaled 74 tackles with 9.5 sacks.

**DE Jerry Hughes** (6-2, 254) has set a career high with 10.0 sacks in 2013, along with contributing a career best 41 tackles (29 solo). He was acquired via trade with the Colts (4/29). The 2010 first-round draft selection of Indianapolis has played in 55 games and made 90 tackles (62 solo) and 15.0 sacks.

**LB Manny Lawson** (6-5, 240) has started 14 games, totaling 67 tackles (47 solo) and 4.0 sacks. He spent two years with Cincinnati (2011-12) after entering the NFL as a first-round draft pick of the 49ers (2006). The North Carolina State product has started 94-of-110 games and made 385 tackles (284 solo), 22.0 sacks, 19 pass break-ups, eight forced fumbles and six fumble recoveries.

**OL Doug Legursky** (6-1, 315) returned to the field in Week Five after missing the first four games due to injury. He has started 27-of-62 games played and entered the NFL as an undrafted free agent with Pittsburgh in 2008.

**DB Jim Leonhard** (5-8, 188) re-joins the Bills for his ninth season after spending his first three years with the team from 2005-07. He has made 33 stops (23 solo) and a career-high four interceptions in 2013. The Wisconsin product has compiled 359 tackles (279 solo) with 31 passes defensed, 12 interceptions and 3.5 sacks in 125 games (67 starts) in his NFL career.

**QB Thad Lewis** (6-2, 219) has thrown for 845 yards on 77-of-128 passing with three touchdowns and three interceptions for a 77.8 passer rating in four starts. At Miami (10/20), Lewis earned his first win by completing 21-of-32 passes for 202 yards with an interception. Lewis was acquired via trade with Detroit on (8/25) and spent the first five weeks of the season on the Practice Squad. The Duke product entered the NFL as an undrafted free agent with St. Louis (2010) and was a member of the team's Practice Squad. He spent the 2011-12 seasons on the Practice Squad and 53-man roster of Cleveland.

**OG Antoine McClain** (6-5, 336) has been inactive for his first 10 games with the team after being claimed and awarded off of waivers from Oakland (10/7). He entered the NFL as an undrafted free agent with Baltimore in 2012 and spent his rookie year on the team's Practice Squad.

**TE Tony Moeaki** (6-3, 252) joined Buffalo's 53-man roster (12/4). Moeaki He the NFL as a third-round draft choice of Kansas City in 2010. The lowa product has caught 80 passes for 1,009 yards and four touchdowns in 30 games (29 starts) with the Chiefs.

*P Brian Moorman* (6-0, 174) re-joined the Bills in Week Six and has punted 57 times in nine games for a 36.4 net average with 14 landing inside-the-20.He spent his first 12 years in the NFL with Buffalo (2001 – Week Three of 2012) and holds franchise records in punts inside the 20 (257) and total punts (919). He was twice selected to the Pro Bowl as a member of the Bills following the 2005 and 2006 seasons.

**LB Ty Powell** (6-2, 249) made his NFL debut in Week 11 after being inactive for his first five games with the team. He was signed to the Bills' 53-man roster from the New York Giants' Practice Squad (10/8). Powell entered the NFL as a seventh-round (231st overall) draft selection of Seattle in 2013 and was released prior to the regular season.

**FB Evan Rodriguez** (6-2, 239) signed as a free agent on November 4 and made his Bills debut in Week 10. He entered the NFL as a fourth-round draft choice of Chicago (2012) and had four catches for 21 yards in 12 games as a rookie. He started 28-of-37 games at Temple and caught 69 passes for 871 yards and seven touchdowns.

**CB Brandon Smith** (6-1, 205) Made his NFL debut in Week Six vs. Cincinnati after being promoted from the Practice Squad (10/8). He joined the Bills after being released by Green Bay on September 1. The Arizona State product entered the NFL as an undrafted free agent with Carolina in 2011.

FB Frank Summers (5-9, 248) scored his second career touchdown, a reception, at Jacksonville in Week 15 and rushed for 14 yards on four carries while adding three catches for 16 yards. He entered the NFL as a fifth-round (169th overall) draft choice of Pittsburgh in 2009 and spent his rookie year on Injured Reserve and 2010 on their Practice Squad. He spent a portion of 2011 on the Practice Squad of San Diego.

**OG J.J. 'Unga** (6-5, 320) Made his NFL debut in Week 14 after being signed to the 53-man roster (11/20) from Baltimore's Practice Squad. He entered the NFL as an undrafted free agent with Baltimore following the 2013 NFL Draft and spent the first 11 weeks on the team's Practice Squad. Unga played in 20 games (10 starts) at Midwestern State.

**RB Ronnie Wingo** (6-3, 231) made his NFL debut in Week Eight after spending the first seven weeks of the season on the Practice Squad. He joined the Falcons as an undrafted free agent in 2013 before being released (8/30).

## 2013 ROOKIE DRAFT CLASS

**QB EJ Manuel** (1st, 16th overall) has started 10 games in his rookie season, completing 180-of-306 passes for 1,972 yards with 11 touchdowns and nine interceptions for a 77.7 passer rating. He led Florida State to a 25-6 record as a starter – the third-most wins in school history – and became the second quarterback in FBS history to win four straight bowl games (West Virginia QB Pat White). He ended his career as the FSU's all-time leader in completion percentage and ranks among the top five in Seminoles history for passing yards (7,736 – 3rd), total offense (8,563/3rd), completions (600/4th) and passing attempts (897/5th).

WR Robert Woods (2nd, 41st overall) has started 13 games and caught 39 passes for 560 yards and three scores. He started each of his 38 games at Southern California en route to setting a Trojans record of 252 catches for 2,930 receiving yards – the sixth-most receiving yards – and 32 touchdowns.

**LB Kiko Alonso** (2nd, 46th overall) ranks fourth in the NFL with 145 tackles (81 solo) and is tied for ninth in the NFL with four interceptions. Alonso registered 143 tackles (99 solo), six interceptions and 3.5 sacks in 36 games at Oregon. He posted a career-year in 2012 with 81 tackles (58 solo) in 12 starts.

**WR Marquise Goodwin** (3rd, 78th overall) caught his third touchdown of the season in Week 11 - each over 40-plus yards. Has totaled 16 catches for 261 yards and three scores in 11 games in 2013. He finished with 120 receptions for 1,364 yards and seven touchdowns in 50 games (22 starts) at Texas.

**DB Duke Williams** (4th, 105th overall) has appeared in each of the team's 15 games in 2013. Williams started 38-of-50 games at Nevada and compiled 292 tackles (198 solo), 14 pass break-ups, four interceptions to go along with five forced fumbles and two fumble recoveries.

**DB Jonathan Meeks** (5th, 177th overall) returned to the 53-man roster from Injured Reserve/Designated for Return (12/10). Played in the first six games of the season.

**TE Chris Gragg** (7th, 222nd overall) scored his first NFL touchdown in Week 10 and totaled four catches for 25 yards. Gragg recorded 72 catches for 1,003 yards and seven touchdowns in 43 games played (20 starts) at Arkansas.

## 2013 Undrafted Free Agents

**DB Nickell Robey** returned an interception for a touchdown on Miami's first drive in Week Seven. Has added 38 tackles and 10 pass break-ups and 3.0 sacks in 15 games. A three-year starter at USC, tallied 163 tackles, seven interceptions, two touchdowns and one forced fumble.

**QB Jeff Tuel** threw for 229 yards on 18-of-39 passing in Week Nine's start vs. Kansas City, including a 59-yard scoring strike to fellow rookie WR Marquise Goodwin. Tuel played in 31 games (26 starts) at Washington State and completed 531-of-865 passes for 5,936 yards and 33 touchdowns.

## BET YOU DIDN'T KNOW ...

Robey and Tuel are the first duo of undrafted free agents to make the Bills' Week One roster since 2010. In 10 out of the last 12 seasons, at least one undrafted free agent has earned a spot on the team's 53-man roster.



## **PETTINE'S HYBRID DEFENSE**

Mike Pettine enters his first year with Buffalo as Defensive Coordinator in 2013 - his fifth season in the NFL in the same capacity after spending four years overseeing the defense of the New York Jets (2009-12).

His style of defense, referred to as a "hybrid", has been described as fast, aggressive, ruthless and relentless. A key component of Pettine's defense are versatile players who can be cross-trained to play multiple positions.



"The strength of the system is its versatility. We can have a guy on a certain play fill the role of a safety. Then he's a corner the next play, a linebacker the next play. A guy that's an end can play outside linebacker and then off the ball linebacker. We want them to master their first position before we give them jobs that other positions might do. That's a credit to the staff they've done a good job to make sure we've nailed down the original fundamentals first before we took another step." - MIKE PETTINE

Pettine's defense in New York finished in the top 10 in each of the past four seasons:

YEAR	CATEGORY	NFL RANK
2012	Total Defense	8th
	Passing Defense	2nd
2011	Total Defense	5th
	Passing Defense	5th
2010	Total Defense	3rd
	Rushing Defense	3rd
	Passing Defense	6th
2009	Total Defense	1st
	Rushing Defense	8th
	Passing Defense	1st

Prior to joining the Jets, Pettine was a member of Baltimore's coaching staff for seven years from 2002-08. In his last four seasons with the Ravens, he coached the outside linebackers as part of a defensive unit that ranked fifth (2005), first (2006), sixth (2007) and second (2008) in the NFL. Before being promoted to a position coach in Baltimore, Pettine was a defensive assistant working with the defensive line in 2004 after serving two years as a coaching and video assistant and in a quality control role.

## BET YOU DIDN'T KNOW FROM 2009-12 THE JETS' DEFENSE...

- Held opposing passers to an NFL-low 71.0 quarterback rating, completion percentage (52.6%) and passing yards (186.3 per game)
- Forced the highest percentage of three-and-out drives (29.4%)
- Yielded the second-fewest yards per game (294.8) and posted a 34.6 third-down efficiency mark while holding their opponents to an average of 20.0 points per game (seventh-fewest in the league)
- Recorded 115 takeaways the second-most in the AFC (seventh in the NFL)

## HACKETT'S UPTEMPO OFFENSE

Nathaniel Hackett returns to One Bills Drive in 2013 as the team's Offensive Coordinator/ Quarterbacks coach. His previous stint with the Bills was as an Offensive Quality Control coach from 2008-09.



Hackett re-joins Buffalo after spending the previous three

years at Syracuse working with head coach Doug Marrone. He was the Orange's offensive coordinator and quarterbacks/tight ends coach from 2011-12 after one season as the school's quarterbacks/passing game/tight ends coach.

"We want everybody to be together just like the flow of a basketball game. You want everybody to know where everybody is going to be all the time. It's a little different in basketball, but we're trying to bring the same principle to football. Everybody needs to know what their role is on this play and why the play was called. That's hard sometimes to get that information out because everybody goes their separate ways and works on their individual techniques. So this is something we've tried to create that unifies everyone... It's done some nice things for us and the more you keep everyone on the same page the better your execution." - NATHANIEL HACKETT

Syracuse's offense set multiple school records in 2012 for total offense (6,188 yards), total yards per game (476.0), passing yards (3,757), passing yards per game (289.0), touchdown passes (26), completions (295) and first downs (328)

The Orange offense featured a 3,000 yard passer, 1,000 yard rusher and 1,000 yard receiver in 2012 for the first time in a single-season in school history while generating 500 yards of offense or better in seven games

Prior to joining Syracuse, Hackett spent four seasons in the NFL as an offensive quality control coach with the Bills (2008-09) and Tampa Bay Buccaneers (2006-07).

In his two years with the Bills, he assisted the wide receivers and quarterbacks and participated in all facets of preparation for the team's weekly opponents

Hackett worked closely with Tampa Bay's offensive coaching staff in the preparation and implementation of the offensive game plan, including wide receivers coach Richard Mann while helping guide WR Joey Galloway to his third straight 1,000-yard receiving season in 2007.

## BET YOU DIDN'T KNOW ...

Nate Hackett, 33, is the second youngest offensive coordinator in the NFL.

Only Tennessee's Dowell Loggains, 32, is younger than Hackett. Washington offensive coordinator Kyle Shanahan is the third-youngest at the position.



## **CROSSMAN ON SPECIAL TEAMS**

Danny Crossman reunites with Doug Marrone in 2013 after the two crossed paths 20 years ago at the U.S. Coast Guard Academy. Crossman was in his first year in the coaching ranks in '93 at U.S.C.G.A. while Marrone was in his second.

The 2013 season marks Crossman's first year with the Buffalo Bills as the team's Special Teams Coordinator, his 11th year in the NFL coaching ranks and ninth as a coordinator.



From 2010-12, Crossman presided over the Detroit Lions' special teams unit after seven years with the Carolina Panthers (2003-09), including the final five as their special teams coordinator. Crossman entered the NFL with Carolina in 2003 as a special teams assistant while also assisting the team's strength and conditioning program.

In 2012, Lions K Jason Hanson posted a career-high and set a franchise record with 134 points. During Crossman's tenure with Detroit from 2010-12, S John Wendling tied for the NFL-lead with 51 special teams tackles.

In his first year with the Lions in 2010, the kick return unit was the third-most improved in the League with an average of 3.5 more yards per return than in 2009. Returner Stefan Logan posted the fifth-best punt return average in the NFL (12.1). Detroit also had the NFL's 10th-most significant improvement in punt return average in 2010 – a jump from an 8.8 punt return average in 2009 to 12.1 yards per punt return in 2010.

During Crossman's stint with the Panthers from 2003-09, the team's kicking and cover groups contributed to the team's success which included three playoff appearances (2003, 2005 and 2008) and two NFC South titles in 2003 and 2008. The Panthers also finished with at least eight wins in five of those seven years.

The Panthers ranked third in the NFL in 2008 with an opponent average drive start after kickoffs (24.7) and were one of three teams that did not allow an opponent to start a drive following a kickoff past the 50-yard line. Carolina posted a league-best 30 touchbacks, 33.7 touchback percentage and ranked ninth with an opponent kickoff return average (21.9).

In his first year as a special teams coordinator in 2005, Crossman's unit ranked among the best in the NFL. The Panthers finished ninth in the Dallas Morning News special teams ratings which were highlighted with a second place finish in punt coverage and seventh in kickoff coverage. Crossman helped guide P Jason Baker to set the franchise record in net punting average in both 2005 (38.9) and 2006 (39.0). In both years, Baker's net punting average was first in the NFC and third in the NFL. From 2005-09, Baker ranked eighth in the NFL with a combined net punting average of 38.0.

In his first year assisting the Panthers' special teams, Carolina ranked second in the special teams ratings compiled by the Dallas Morning News.

## **BILLS TAB THREE CAPTAINS IN '13**

The Buffalo Bills announced RB *Fred Jackson*, DT *Kyle Williams* and C *Eric Wood* have been selected by their teammates as the Bills' captains for the 2013 season.

Jackson and Williams are third-time captains for Buffalo. Wood is a first-time captain.

Each player will have a letter 'C' affixed to their uniform to signify this honor. Their responsibilities will include assisting in the on-field communication with the game officials.

In May 2007, the NFL introduced the team captain initiative with the purpose of supporting and recognizing the importance of team leadership. The initiative has been strongly endorsed by the NFL head coaches and by the six-member NFL Player Advisory Council that was established by Commissioner Roger Goodell in conjunction with the NFL Players Association.

## **BILLS IN THE MEDIA**

## The John Murphy Show - Mondays 10am-Noon & Tuesday-Friday 7-9 PM

The John Murphy Show launched in Buffalo on July 26, 2012. The live daily two hour broadcast features nightly guests, player interviews, local call in segments and much more. The show is broadcast Monday through Friday from 7-9 PM live from the offices at One Bills Drive in Orchard Park, NY and can be hard on WGR550 AM (Buffalo), Sportsradio 950 AM ESPN (Rochester) and by downloading the Official Buffalo Bills App for mobile devices.

## RB Fred Jackson - Mondays 8:00 AM

Bills RB Fred Jackson, a three-time captain in 2013, will join The Howard Simon Show on Monday's during the regular season at 8:00 AM on WGR550 AM - Buffalo.

## C Eric Wood - Mondays 4:00 PM

Bills Center Eric Wood, a first-time captain in 2013, will join the Schopp & Bulldog Show on Monday's during the regular season at 4:00 PM on WGR550 AM - Buffalo.

## President & CEO Russ Brandon - Wednesdays 8:00 AM

Bills President and CEO Russ Brandon will join The Howard Simon Show at 8:00 AM on Wednesday's during the 2013 regular season (WGR 550AM - Buffalo).

## No Huddle - Sirius XM Radio - Wednesdays 7-8 PM

Sirius XM Radio announced that Buffalo Bills legends Jim Kelly, Andre Reed and Steve Tasker will host a show airing on SiriusXM NFL Radio (Ch. 88 for Sirius subscribers and XM Premier subscribers).

## Head Coach Doug Marrone - Fridays 8:10 AM

Bills Head Coach Doug Marrone will join The Howard Simon Show at 8:10 AM on Friday's during the 2013 regular season (WGR 550AM - Buffalo).



## **2013 OFFENSIVE NOTES**

## PAVING THE WAY ON THE GROUND

The Bills' running game has generated an AFC-best 142.5 yards per game on the ground - second best in the NFL - through Week 16:

## **NFL TEAM RUSHING YARDS PER GAME - 2013**

RK.	TEAM	RUSHES-YDS	YDS/GAME
1.	Philadelphia	466-2,429	161.9
2.	Buffalo	511-2,138	142.5
3.	Seattle	473-2,077	138.5
4.	Washington	430-2,073	138.2
5.	San Francisco	452-1,919	137.1

Buffalo has produced 50 rushing plays of 10 yards or more - second most in the AFC (ninth in the NFL):

## **AFC RUSHING PLAYS OF 10-PLUS YARDS**

RK.	TEAM	10-PLUS YARD RUNS
1.	Kansas City	55
2.	Buffalo	<b>50</b>
3.	NY Jets	46
T4.	Denver	44
	Houston	44
	Indianapolis	44

## RED ZONE EFFICIENCY

Buffalo has scored on 38 of their 40 red zone possessions for a 95.0 scoring efficiency mark in 2013 - the best in the NFL:

## **NFL RED ZONE SCORING EFFICIENCY - 2013**

RK.	TEAM	RZ DR	TD/FG	RZ %
1.	Buffalo	40	19/19	<i>95.0</i>
2.	Denver	63	48/11	93.7
3.	San Francisco	46	26/17	93.5
T4.	Dallas	49	34/11	91.8
	Pittsburgh	49	26/19	91.8

## **2013 SPECIAL TEAMS NOTES**

## OPPONENTS STARTING DRIVE INSIDE-THE-20

Buffalo has forced 19 of their opponent drives to begin inside the 20 yard line after kickoffs - tied for the most through Week 16:

## OPPONENT DRIVES INSIDE THE 20 FOLLOWING A KICKOFF - 2013

RK.	TEAM	KICKOFFS	INSIDE 20
T1.	Buffalo	<i>79</i>	19
	Seattle	88	19
	San Francisco	80	19
T4.	Indianapolis	82	17
	San Diego	86	17

## **2013 DEFENSIVE NOTES**

## **GETTING TO THE QB**

The Bills' defense leads the NFL with 56.0 sacks through Week 16 of 2013:

## **NFL TEAM SACK LEADERS - 2013**

RK.	TEAM	<u>SACKS</u>
1.	Buffalo	56.0
2.	Carolina	51.0
3.	St. Louis	49.0
4.	New Orleans	47.0
5.	Arizona	45.0

The Bills' 56.0 sacks in 2013 are a franchise record:

## MOST SACKS IN BILLS HISTORY

<u>KK.</u>	YEAR	SACKS
1.	2013	56.0
2.	1964	50.0
3.	1995	49.0

## BALL HAWK DEFENSE

The Bills' 2013 defense ranks second in the NFL lead with 22 interceptions through Week 16:

## **NFL TEAM INTERCEPTIONS - 2013**

RK.	TEAM	INTS
1.	Seattle	26
2.	Buffalo	22
3.	Tampa Bay	21
T4.	Arizona	20
	Kansas City	20

## **OPPONENT NEGATIVE PLAYS**

Through Week 16, Buffalo's defense has forced 117 of their opponent's plays to result in negative yardage - the most such plays on the season:

## **NFL OPPONENT NEGATIVE PLAYS: 2013**

RK.	TEAM	OPP. NEGATIVE PLAYS-YARDS
1.	Buffalo	117-(-544)
2.	St. Louis	114-(-448)
3.	Arizona	109-(-487)
4.	Tampa Bay	108-(-406)
5.	Carolina	106-(-512)

## 2013: BY THE NUMBERS

## 15

DE *Mario Williams* is the first Bill with 10.0 or more sacks in back-to-back seasons since Aaron Schobel in 2005-2006.

## 3

Buffalo's defense is the only one in the NFL to feature three defenders with 10.0 sacks or more in 2013: DE *Mario Williams* (13.0), DT *Kyle Williams* (10.5) and DE *Jerry Hughes* (10.0) - also the second such season by a Bills' defense (1985). The last NFL team to have three players with 10.0 or more sacks was the New Orleans Saints in 2000.

## 4

The Bills are the only NFL team to have four defenders who each have four interceptions or more: LB *Kiko Alonso* (4), FS *Jairus Byrd* (4), DB *Jim Leonhard* (4) and DB *Aaron Williams* (4). This is the fourth such season in team history: 1960, 1962 and 1965.

## 4

Buffalo is tied for the NFL lead (Green Bay) with four rushing plays of 50 yards or more in 2013.

## 4.5

DE *Mario Williams* set a career-high and franchise record with 4.5 sacks of Carolina QB Cam Newton in Week Two. Three-and-a-half of his sacks came on third-down plays.

## 5

The Bills' defense tallied five interceptions in Week Four's game against Baltimore - tied as the sixth-most in team history - and the first time a Ravens offense threw five picks in a game in their history.

## 10.0

Number of sacks LB *Jerry Hughes* has posted in 2013 - a new career-high for the 2013 acquisition.

## 20

CB **Leodis McKelvin** leads Buffalo's defense with 20 passes defensed in 2013 - a career-high for the sixth-year pro - and tied for third most in the NFL through Week 16.

## 21

WR *Marcus Easley* leads the NFL with 21 tackles on special teams plays (18 solo).

## 22

Buffalo's defense ranks second in the NFL with 22 interceptions in 2013.

## 22

Rookie MLB *Kiko Alonso* set a career-high with 22 tackles vs. Cincinnati in Week Six – the most by a Bill since LB Damien Covington's 22 in 1997 (10/26 vs. Denver). His 22 stops were the secondmost by a rookie in the NFL since 2000 (per NFL gamebooks).

## 27

RB *Fred Jackson* scored his 27th rushing touchdown as a Bill on Sunday. He is one of eight Bills in team history with 25 or more touchdown runs.

## 56.0

Buffalo leads the NFL and has established a team record of 56.0 sacks in 2013.

## 60 / 5.0

DTs *Marcell Dareus* and *Kyle Williams* are the only NFL defensive tackles to have 60 tackles and 5.0 sacks through Week 16.

## 67 / 65

DT *Marcell Dareus* (67) and DT *Kyle Williams* (65) rank second and third in tackles among NFL defensive tackles in 2013.

## 75.2

The passer rating of quarterbacks against Buffalo in 2013 - the third lowest rating of opposing signal callers this season.

## 123

Number of points K  $\it Dan\ Carpenter$  has scored for Buffalo in 2013 - eighth most in the NFL among kickers.

## 142.5

Buffalo's running game has posted a 142.5 yards per game average in 2013 - second-best in the NFL.

## 145

Rookie MLB *Kiko Alonso* ranks fourth in the NFL with 145 tackles (81 solo) in 2013.

## 189

P **Brian Moorman** played in his 189th Bills game on Sunday - the fifth most games played in team history and most by a punter.

## 5,000 / 2,000

RB *Fred Jackson* became the second player in Bills history (Thurman Thomas) to post 5,000 rushing and 2,000 receiving yards in their Buffalo tenure. Jackson is one of seven active NFL players to post 5,000 and 2,000 yard totals.

## **CAREER NUMBERS VS. PATRIOTS**

## **QB EJ MANUEL**

DATE	RESULT	ATT	CMP.	PCT.	YDS.	TD.	INT.	LG.	RT.
9/8/13	L, 21-23 (H)	27	18	66.7	150	2	0	19	105.5
TOTALS	6 0-1	27	18	66.7	150	2	0	19	105.5

## RB C.J. SPILLER

DATE	RESULT	ATT	YDS.	AVG.	LG.	TD	REC.	YDS.	TD
9/26/10	L, 30-38 (A)	4	29	7.3	19	0	3	10	1
12/26/10	L, 3-34 (H)	6	30	5.0	7	0	2	54	0
9/25/11	W, 34-31 (H)	1	3	3.0	3	0	1	-7	0
1/1/12	L, 21-49 (A)	13	60	4.6	12	0	4	40	1
9/30/12	L, 28-52 (H)	8	33	4.1	14	0	2	5	0
11/11/12	L, 31-37 (A)	9	70	7.8	14	0	4	61	0
9/8/13	L, 21-23 (H)	17	41	2.4	9	0	5	14	0
TOTALS 1	1-6	58	266	46	19	U	21	177	2

**4.6** - Spiller is fourth among all active running backs with a 4.6 yards per carry average vs. New England (min. 50 attempts).

## **RB FRED JACKSON**

		IIL	, I I I L	אט ט.	ONO	OIA			
DATE	RESULT	ATT	YDS.	AVG.	LG.	TD	REC.	YDS.	TD
11/18/07	L, 10-56 (H)	3	15	5.0	8	0	2	9	0
11/9/08	L, 10-20 (A)	4	14	3,5	5	0	2	11	0
12/28/08	L, 0-13 (H)	27	136	5.0	32	0	1	0	0
9/14/09,	L, 24-25 (A)	15	57	3.8	16	0	5	83	1
12/20/09	L, 10-17 (H)	15	80	5.3	14	0	4	32	0
9/26/10	L, 30-38 (A)	4	8	2.0	5	0	0	0	0
12/26/10	L, 3-34 (H)	13	81	6.2	27	0	2	11	0
9/25/11	W, 34-31 (H)	12	74	6.2	21	1	5	87	0
9/30/12	L, 28-52 (H)	13	29	2.2	11	0	3	50	0
11/11/12	L, 31-37 (A)	16	80	5.0	14T	2	4	35	0
9/8/13	L, 21-23 (H)	13	67	5.2	13	0	4	41	0
TOTALS 1	I-10	135	641	4.7	32	3	32	359	1

**90.9** - Jackson's average of 90.9 yards from scrimmage per game vs. New England (min. eight games) leads the NFL among active players.

## **WR STEVIE JOHNSON**

						-		
DATE	RESULT	REC.	YDS.	AVG.	LG.	TD.	1ST.	YAC
11/9/08	L, 10-20 (A)	1	15	15.0	15	0	1	0
12/28/08	L, 0-13 (H)	0	0	-	-	0	0	0
9/26/10	L, 30-38 (A)	3	66	22.0	37T	1	3	25
12/26/10	L, 3-34 (H)	5	58	11.6	16	0	5	18
9/25/11	W, 34-31 (H)	8	94	11.8	33	1	5	20
1/1/12	L, 21-49 (A)	4	40	10.0	18T	1	2	6
9/30/12	L, 28-52 (H)	2	23	11.5	16	0	2	8
11/11/12	L, 31-37 (A)	6	86	14.3	21	0	5	31
9/8/13	L, 21-23 (H)	3	39	13.0	18T	1	2	9
TOTALS 1.	.8	32	421	13 2	37T	4	25	117

**79.3** - Johnson is tops in the NFL vs. New England with 78.1 of his receptions resulting in a first down (min. 25 catches).

## TE SCOTT CHANDLER

TOTAL 9 1	-5	12	20/	11 3	2/IT	/	13	50
9/8/13	L, 21-23 (H)	4	38	9.5	19	0	1	14
11/11/12	L, 31-37 (A)	5	65	13.0	23	1	5	17
9/30/12	L, 28-52 (H)	4	62	15.5	24T	2	4	8
1/1/12	L, 21-49 (A)	3	29	9.7	19	0	1	9
9/25/11	W, 34-31 (H)	2	10	5.0	7	1	2	2
12/26/10	L, 3-34 (H)	0	0	-	-	0	0	0
DATE	RESULT	REC.	YDS.	AVG.	LG.	TD.	1ST.	YAC

**4** - Chandler is tied for first (Dustin Keller, NYJ) among active NFL tight ends with four touchdown catches against the Patriots.

## **CAREER NUMBERS VS. PATRIOTS**

## DT KYLE WILLIAMS

DATE	RESULT	TOT	TACK	ASST	SACK-YDS	FF/FR
9/10/06	L, 17-19 (A)	6	3	3	0-0	0/0
10/22/06	L, 6-28 (H)	3	2	1	0-0	0/0
9/23/07	L, 7-38 (A)	3	2	1	0-0	0/0
11/18/07	L, 10-56 (H)	3	2	1	0-0	0/0
11/9/08	L, 10-20 (A)	5	2	3	0-0	0/0
12/28/08	L, 0-13 (H)	6	6	0	1-5	0/0
9/14/09	L, 24-25 (A)	5	0	5	0-0	0/0
12/20/09	L, 10-17 (H)	3	3	0	0-0	0/0
9/26/10	L, 30-38 (A)	4	3	1	1-7	0/0
12/26/10	L, 3-34 (H)	4	3	1	0-0	0/0
9/25/11	W, 34-31 (H)	2	0	2	0-0	0/0
9/30/12	L, 28-52 (H)	5	3	2	0.5-3.5	0/0
11/11/12	L, 31-37 (A)	2	1	1	0.5-3.5	0/0
9/8/13	L, 21-23 (H)	6	3	3	1.0-10	0/0
TOTALS 1	-13	57	33	24	4.0-29	0/0

## DT MARCELL DAREUS

DATE	RESULT	TOT	TACK	ASST	SACK-YDS	FF/FR
9/25/11	W, 34-31 (H)	1	0	1	0-0	0/0
1/1/12	L, 21-49 (À)	1	1	0	0-0	0/0
9/30/12	L, 28-52 (H)	3	0	3	0.5-3.5	0/0
11/11/12	L, 31-37 (A)	5	4	1	0.5-3.5	0/0
9/8/13	L, 21-23 (H)	5	4	1	0.5-0	0/0
TOTALS	1-4	15	9	6	1.5-7	0/0

## **DE MARIO WILLIAMS**

DATE	RESULT	TOT	TACK	ASST	SACK-YDS	FF/FR
12/17/06	L, 7-40 (A)	4	3	1	0-0	0/0*
1/3/10	W, 34-27 (H)	2	2	0	1-4	0/0*
9/30/12	L, 28-52 (H)	2	2	0	0-0	0/0
11/11/12	L, 31-37 (A)	3	3	0	0-0	0/0
9/8/13	L, 21-23 (H)	2	1	1	0-0	0/0
TOTALS	1-4	13	11	2	104	0/0

<sup>\*</sup> With Houston Texans

## **FS JAIRUS BYRD**

	DATE	RESULT	TOT	TACK	ASST	PD	INT/YDS
	9/14/09	L, 24-25 (A)	3	3	0	0	0/0
	12/20/09	L, 10-17 (H)	0	0	0	0	0/0
	9/26/10	L, 30-38 (A)	7	5	2	0	0/0
	12/26/10	L, 3-34 (H)	8	6	2	0	0/0
	9/25/11	W, 34-31 (H)	12	8	4	2	0/0
	1/1/12	L, 21-49 (A)	3	1	2	0	0/0
	9/30/12	L, 28-52 (H)	9	5	4	0	0/0
	11/11/12	L, 31-37 (A)	4	3	1	0	0/0
	TOTALS	1-7	46	31	15	2	0/0

## **BILLS VS. BRADY**

Buffalo's defense has intercepted Patriots QB Tom Brady 18 times - ranking as the second-most against the Patriots' signal caller:

RK.	TEAM	GAMES	INT
1.	Miami	24	20
2.	Buffalo	23	18
3.	NY Jets	24	11

The Bills' 43.0 sacks of Patriots QB Tom Brady are secondmost:

RK.	TEAM	GAMES	SACKS
1.	Miami	24	48.0
2.	Buffalo	23	43.0
3.	NY Jets	24	41.0



## **MANUEL IN FIRST YEAR**



QB EJ Manuel completed 17-of-24 passes for 193 yards with two touchdown passes and an interception along with a rushing touchdown in the team's Week 15 27-20 win at Jacksonville.

Manuel has started 10 games in 2013, throwing for 1,972 yards on 180-of-306 passing with 11 touchdowns and nine interceptions for a 77.7 passer rating.

The 2013 first-round draft selection started each of the first five games for the Bills in 2013 before suffering an injury and being inactive for

four games.

## MANUEL POSTS NINTH BEST HOME COMPLETION MARK AMONG ROOKIES

Manuel has led Buffalo to a 3-2 record as a starter in home in 2013 and completed 93-of-148 passes for 1,068 yards with seven touchdowns and three interceptions for a 91.8 passer rating in his four home games.

His 62.9 completion percentage ranks ninth among rookie quarterbacks in home games (minimum 125 attempts via ProFootball-Reference):

## HIGHEST COMPLETION MARK IN HOME GAMES BY A ROOKIE QB (MIN. 125 ATTEMPTS)

RK.QB, TEAM	CMP-ATT	YDS	TD-INT	PCT.
6. Nick Foles, PHI 2012	86-134	863	3-3	64.2
T7. Dieter Brock, STL 1985	138-217	1,658	12-5	63.6
Marc Bulger, STL 2002	117-184	1,570	12-4	63.6
9. EJ Manuel, BUF 2013	93-148	1,068	7-3	<i>62.9</i>
10. Sam Bradford, STL 2010	197-318	1,872	10-8	62.0

## TAKING ON THE DEFENDING SUPER BOWL CHAMPIONS

In Week Four against Baltimore, Manuel became the first rookie quarterback in NFL history to start and lead his team to a win against the defending Super Bowl champion with the Bills' 23-20 win. He connected with fellow rookie WR Robert Woods on a 42-yard touchdown throw and finished the game completing 10-of-22 passes for 167 yards with a touchdown and two interceptions.

## COME-FROM-BEHIND PERFORMANCE

At Ralph Wilson Stadium in Week Two vs. Carolina, Manuel engineered a nine-play, 80 yard drive that culminated with a gamewinning two-yard touchdown strike to WR Stevie Johnson.

He set a franchise-record among Bills rookie quarterbacks with 27 completions (39 attempts) for 296 yards with a touchdown and an

## **BILLS: ROOKIE QB GAME RECORDS**

## SINGLE GAME QUARTERBACK RECORDS - BILLS ROOKIES

- Completions: 27, EJ Manuel 9/15/13 vs. Carolina
- Attempts: 43, Dennis Shaw 12/13/70 vs. Baltimore
- Yards: 358, Dennis Shaw 10/18/70 vs. Miami
- Touchdowns: 4, Trent Edwards 12/9/07 vs. Miami

## **ROOKIE DEBUT IN WEEK ONE**

Manuel, the 2013 first-round draft selection (16th overall), became the fourth Bills quarterback in franchise history to make his professional football debut with a start on Kickoff Weekend.

Manuel registered a 105.5 passer rating while completing 18-of-27 passes for 150 yards with two touchdowns against New England in Week One. His 105.5 passer rating and his 66.7 completion mark were the third-best by a starting rookie quarterback in Week One all-time:

## HIGHEST PASSER RATING OF ROOKIE QB STARTERS ON KICKOFF WEEKEND ALL-TIME (MIN 20 ATTEMPTS)

(MIN. 20 ATTEMITIO)					
RK.QB, TEAM	ATT	COMP	YDS TD-INT	RTG.	
1. Robert Griffin III, WAS 2012	26	19	320 2-0	139.9	
2. Cam Newton, CAR 2011	37	24	422 2-1	110.4	
3. EJ Manuel. BUF 2013	27	18	150 2-0	105.5	

## **BILLS ROOKIE QB CHARTS**

Manuel moved into first among Bills rookie quarterbacks in passing touchdowns and completions during Sunday's game at Jacksonville.

Below is a look at where his numbers rank among Bills rookie quarterbacks:

# MOST PASSING TOUCHDOWNS - BILLS ROOKIE RK. BILLS TOUCHDOWNS 1. EJ Manuel, 2013 11 2. Dennis Shaw, 1970 10 3. Trent Edwards, 2007 7

## **MOST COMPLETIONS - BILLS ROOKIE**

RK.	BILLS	COMPLETIONS
1.	EJ Manuel, 2013	180
2.	Dennis Shaw, 1970	178
3.	Trent Edwards, 2007	151

## **MOST PASS ATTEMPTS - BILLS ROOKIE**

RK.	BILLS	<u>ATTEMPTS</u>
1.	Dennis Shaw, 1970	321
2.	EJ Manuel, 2013	306
3.	Trent Edwards, 2007	269

## **MOST PASSING YARDS - BILLS ROOKIE**

RK.	BILLS	YARDS
1.	Dennis Shaw, 1970	2,507
2.	EJ Manuel, 2013	1,972
3.	Trent Edwards, 2007	1,630



## **JOHNSON IN '13 CAMPAIGN**

WR Stevie Johnson eclipsed the 50-reception plateau in Week 14, hauling in five passes for 67 yards at Tampa Bay. He now has 52 catches to mark his fourth straight season with 50 or more in his NFL career.

Johnson has led Buffalo's receiving corps in seven games through Week 15, including a season-best eight catches for 111 yards and a touchdown in the team's come-from-behind win against Carolina in Week Two.



He led Buffalo with seven catches for 72 yards and a 13-yard touchdown at New Orleans in Week Eight.

## JOHNSON'S 1,000 YARD STREAK IS ONE OF FIVE

Johnson has eclipsed 1,000 receiving yards in each of the past three seasons. He is one of five active players in the NFL to have posted 1,000 receiving yards in three consecutive seasons, joining Brandon Marshall (6), Roddy White (6), Marques Colston (4) and Calvin Johnson (3).

## **JOHNSON CRACKS TOP 10**

With his 13-yard scoring grab in New Orleans in Week Eight, Johnson increased his career total to 28 touchdowns - seventh-most in team history:

#### MOST TOUCHDOWN CATCHES - BILLS HISTORY **RK. BILLS RECEIVING TDs** Bob Chandler, 1971-79 34 Jerry Butler, 1973-83, 85-86 29 6. Stevie Johnson, 2008-28 7. Pete Metzelaars, 1985-94 25 Peerless Price, 1999-2002, 06-07 25 10. Frank Lewis, 1978-83 24

Johnson now ranks seventh in Bills history in receptions (301) and ninth in receiving yards (3,832):

## **MOST CATCHES - BILLS HISTORY**

RK.	BILLS	CATCHES
5.	Josh Reed, 2002-09	311
6.	Pete Metzelaars, 1985-94	302
7.	Stevie Johnson, 2008-	301
8.	Bob Chandler, 1971-79	295
9.	Elbert Dubenion, 1960-68	294
10.	Peerless Price, 1999-2002, 06-07	288

## **MOST RECEIVING YARDS - BILLS HISTORY**

BILLS	<u>rec. Yards</u>
Thurman Thomas, 1988-99	4,341
Jerry Butler, 1979-83, 85-86	4,301
Bob Chandler, 1971-79	3,999
Stevie Johnson, 2008-	3,832
Peerless Price, 1999-2002, 06-07	3,772
	Jerry Butler, 1979-83, 85-86 Bob Chandler, 1971-79 <i>Stevie Johnson, 2008-</i>

## **JOHNSON SINCE '10**

Since 2010, Johnson has recorded 289 catches for 3,720 yards and 26 touchdowns. His 288 receptions are the fourth-most in the AFC (T-12th in the NFL) since 2010:

## **AFC RECEPTIONS LEADERS: 2010 - CURRENT**

RK.	PLAYER, Team	REC.	YDS
1.	Wes Welker, NE-DEN	399	4,549
2.	Andre Johnson, HOU	334	4,664
3.	Reggie Wayne, IND	330	4,173
4.	Stevie Johnson, BUF	289	3,720
5.	Dwayne Bowe, KC	269	3,795

With 26 touchdowns since the 2010 season, Johnson ranks ninth in the AFC:

## AFC RECEIVING TOUCHDOWN LEADERS: 2010 - CURRENT

PLAYER, Team	REC.	YDS	<u>TDs</u>	
Dwayne Bowe, KC	269	3,795	28	
A.J. Green, CIN	256	3,772	28	
Demaryius Thomas, DEN	234	3,585	28	
Antonio Gates, SD	236	2,939	27	
Stevie Johnson, BUF	289	3,720	<i>26</i>	
Nate Washington, TEN	218	3,336	20	
	Dwayne Bowe, KC A.J. Green, CIN Demaryius Thomas, DEN Antonio Gates, SD Stevie Johnson, BUF	Dwayne Bowe, KC 269 A.J. Green, CIN 256 Demaryius Thomas, DEN 234 Antonio Gates, SD 236 Stevie Johnson, BUF 289	Dwayne Bowe, KC       269       3,795         A.J. Green, CIN       256       3,772         Demaryius Thomas, DEN       234       3,585         Antonio Gates, SD       236       2,939         Stevie Johnson, BUF       289       3,720	Dwayne Bowe, KC       269       3,795       28         A.J. Green, CIN       256       3,772       28         Demaryius Thomas, DEN       234       3,585       28         Antonio Gates, SD       236       2,939       27         Stevie Johnson, BUF       289       3,720       26

## THIRD-DOWN SUCCESS

Johnson has 95 receptions for 1,286 yards and eight scores on third-down plays since 2010. His 95 catches are fourth-most on third-down plays in the NFL over the last four seasons:

## NFL 3rd DOWN RECEIVING LEADERS: 2010 - CURRENT

RK.	PLAYER, Team	REC.	YDS	<u>TD</u>
1.	Roddy White, ATL	111	1,508	9
T2.	Calvin Johnson, DET	100	1,647	10
	Brandon Marshall, MIA-CHI	100	1,367	11
4.	Stevie Johnson, BUF	95	1,286	8
5.	Devone Bess, MIA-CLE	94	935	6

## HOMEFIELD ADVANTAGE FOR JOHNSON

Johnson ranks fourth in the AFC (13th in the NFL) with 144 receptions in home games since 2010:

## AFC HOME GAME RECEPTION LEADERS: 2010 - CURRENT

RK.	PLAYER, Team	REC.	YDS	AVG
1.	Wes Welker, NE-DEN	196	2,198	11.2
2.	Andre Johnson, HOU	184	2,630	14.3
3.	Reggie Wayne, IND	169	2,044	12.1
4.	Stevie Johnson, BUF	144	1,837	12.8
5.	Mike Wallace, PIT-MIA	136	2,183	16.1

## BET YOU DIDN'T KNOW

Johnson's 3,720 receiving yards since 2010 are seventh most in the AFC over the past four seasons.



## THRILLER SPILLER

RB C.J. Spiller moved into tenth in team history during Sunday's game, rushing for 77 yards on 20 carries and added three catches for 26 yards.

Spiller rushed for 149 yards on 15 carries in Week 13 vs. Atlanta - the second best rushing performance of his NFL career - and ninth career 100-yard game. Spiller broke free on a 77 yard run on the team's opening drive to mark the longest non-scoring rush in Bills history. Through Week 15, Spiller has tallied 745 rushing yards on 162 carries and 131 receiving yards on 25 catches.



Spiller ranks sixth in the AFC with 822 rushing yards in 2013:

## AFC RUSHING YARDAGE LEADERS - 2013

RK.	PLAYER, TEAM	RUSH-YDS
1.	Jamaal Charles, KC	259-1,287
2.	Ryan Mathews, SD	261-1,111
3.	Knowshon Moreno, DEN	235-1,015
4.	Chris Johnson, TEN	252-950
5.	Fred Jackson, BUF	193-836
6.	C.J. Spiller, BUF	182-822
7.	Chris Ivory, NYJ	177-814
8.	Ben Tate, HOU	181-771
9.	Le'Veon Bell, PIT	224-770
10.	Maurice Jones-Drew, JAC	221-764

## SPILLER TOPS BILLS RUSHING AVERAGE CHART

Spiller's 5.11 yards per carry average (minimum 200 attempts) places him in first place on the team's all-time rushing chart:

## **HIGHEST RUSHING AVERAGE - BILLS**

RK.	BILLS	RUSH-YDS	AVG.
1.	C.J. Spiller	570-2,910	5.11
2.	O.J. Simpson	2,123-10,183	4.80
3.	Cookie Gilchrist	676-3,056	4.52
4.	Fred Jackson	1,125-5,067	4.50

## **JACKSON & SPILLER TOP 700**

C.J. Spiller (822) and Fred Jackson (836) are the second Bills duo to each reach 800 rushing yards in a season.

Spiller and Jackson are the only backfield duo in the NFL in 2013 to each have 800 rushing yards or more on the season.

## BILLS TANDEM WITH 800-PLUS RUSHING YARDS IN A SINGLE-SEASON

YEAR	BILLS
2013	Fred Jackson (836), C.J. Spiller (822)
1975	O.J. Simpson (1,817), Jim Braxton (823)

## SPILLER OVER LAST TWO

Spiller registered 1,703 yards from scrimmage in his first season as the team's full-time starter in 2012.

Combined with his 979 yards from scrimmage through Week 16 in 2013, Spiller ranks sixth in the AFC with 2,682 yards from scrimmage over the last two seasons:

## AFC SCRIMMAGE YARDS LEADERS 2012-CURRENT

RK.	. PLAYER, TM	TOTAL	RUSH	REC.
1.	Jamaal Charles, KC	3,725	2,796	929
2.	Andre Johnson, HOU	2,956	0	2,956
3.	Chris Johnson, TEN	2,756	2,193	563
4.	A.J. Green, CIN	2,753	38	2,715
5.	Demaryius Thomas, DEN	2,751	0	2,751
6.	C.J. Spiller, BUF	2,682	2,066	616

Spiller's 5.3 yards per carry average is third in the NFL among running backs since 2012:

## NFL RUSHING YARDS PER CARRY LEADERS (RBs) 2012-CURRENT

RK.	PLAYER	ATT-YDS	TDs	AVG
1.	Andre Ellington, ARI	109-622	3	5.7
2.	Adrian Peterson, MIN	627-3,363	22	5.4
3.	C.J. Spiller, BUF	<i>389-2,066</i>	8	5.3

## **BUFFALOBILLS.COM/MEDIA**

Please visit the Buffalo Bills media website for all up-to-date information regarding the team at:

## www.buffalobills.com/media

The Buffalo Bills media website regularly posts the following information:

- 2013 Updated Media Guide, Record Book & Player Bios
- · Game Credential Request forms
- Coach/Player/Personnel Transcripts
- Coach/Player/Personnel Clips
- Latest Press Releases
- Up-to-date practice schedules
- Media Availability Sessions
- Full Record Book
- Transactions
- Media Relations Department Contact Information

For all your Buffalo Bills media relations needs please visit:

www.buffalobills.com/media



## **ACTION JACKSON**

RB Fred Jackson produced a gamehigh 111 rushing yards on 19 carries vs. Miami on Sunday - the 15th 100 yard game of his NFL career.

In Week 13 vs. Atlanta, Jackson scored twice - one touchdown via the ground and one receiving - the second game of his NFL career with a rushing and receiving score.



Through Week 16, Jackson has totaled 1,170 yards from scrimmage (836 rushing and 334 receiving) along with 64 first downs.

He is one of nine NFL players in 2013 to have at least 800 rushing and 300 receiving yards on the season.

## JACKSON'S RANKINGS IN THE AFC - 2013

Rushing Touchdowns: 8, 3rd
Rushing Yards: 836, 5th
First Downs: 64, T-5th

## CROSSING THE GOAL LINE

Jackson leads Buffalo's offense with eight rushing touch-downs through Week 16 - third in the AFC in 2013:

## **AFC RUSHING TOUCHDOWN LEADERS - 2013**

RK	I. PLAYER, TEAM	RUSH-YARDS	TDs
1.	Jamaal Charles, KC	259-1,287	12
2.	Knowshon Moreno, DEN	235-1,015	10
3.	Fred Jackson, BUF	193-836	8

## Moving the Chains in 2013

Jackson has moved the chains for Buffalo's offense 64 times through Week 16 - tied for fifth most in the AFC in 2013:

## FIRST DOWN LEADERS - AFC 2013

RK. F	PLAYER, TEAM	RUSH	REC.	TOTAL
1	Jamaal Charles, KC	72	32	104
2. ł	Knowshon Moreno, DEN	51	26	77
3. <i>I</i>	Andre Johnson, HOU	0	67	67
4. <i>I</i>	Antonio Brown, PIT	2	64	66
T5. F	Fred Jackson, BUF	<i>50</i>	14	64
-	A.J. Green, CIN	0	64	64

## JACKSON BY AIR AND GROUND

In 2013, Jackson has recorded 1,170 yards from scrimmage - the 11th-highest total in the AFC through Week 15:

## **AFC SCRIMMAGE YARD LEADERS - 2013**

RK. PLAYER, TEAM	RUSH	REC	TOTAL
10. Eric Decker, DEN	0	1,261	1,261
11. Fred Jackson, BUF	836	334	1,170
12. Le'Veon Bell, PIT	770	393	1,163

## **INFREDIBLE JACKSON**

Jackson's 15 100-yard rushing games place him third in Bills history:

## **MOST 100-YARD RUSHING GAMES - BILLS**

RK.	BILLS	100-YARD GMs
1.	Thurman Thomas	46
2.	O.J. Simpson	41
3.	Fred Jackson	15

Jackson's 5,067 rushing yards rank third in Bills history:

## **MOST RUSHING YARDS - BILLS**

RK.	BILLS	RUSHING YDS
1.	Thurman Thomas, 1988-99	11,938
2.	O.J. Simpson, 1969-77	10,183
3.	Fred Jackson, 2007-	<i>5,067</i>

Jackson's 7,153 scrimmage yards place him fifth on the team's all-time chart:

## **MOST SCRIMMAGE YARDS - BILLS**

RK.	PLAYER, YEARS	TOTAL	RUSH	REC.
1.	Thurman Thomas, 1988-99	16,279	11,938	4,341
2.	Andre Reed, 1985-99	13,595	500	13,095
3.	O.J. Simpson, 1969-77	12,107	10,183	1,924
4.	Eric Moulds, 1996-05	9,253	157	9,096
5.	Fred Jackson, 2007-	7,153	5,067	2,086

Jackson is tied for fifth in franchise history with 27 rushing touchdowns:

## **MOST RUSHING TOUCHDOWNS - BILLS**

mah DOWN

RK.	BILLS	RUSHING TDs
1.	Thurman Thomas, 1988-99	65
2.	O.J. Simpson, 1969-77	57
3.	Cookie Gilchrist, 1962-64	31
4.	Wray Carlton, 1960-67	29
T5.	Fred Jackson, 2007-	27
	Travis Henry, 2001-04	27

## PRONUNCIATION GUIDE

## **COACHES**

warrone, Doug	man-Ruvin
Pettine, Mike	PET-in
PLAYERS	
Byrd, <b>Jairus</b>	Jair-iss
Dareus, Marcell	DAR-e-us (like 'jar')
Gilmore, <b>Stephon</b>	steph-AHN
Pears, Erik	PEÈRS
Robey, Nickell	nick-ELL
Searcy, Da'Norris	SIR-cee
Tuel, Jeff	tool
<b>'Unga</b> , J.J.	00-nguh
Urbik, Kraig	ER-bick



## **WOODS AMONG ROOKIES**

Rookie WR Robert Woods hauled in three catches for 70 yards against Miami on Sunday, including a career-long 57 yard grab.

Through Week 16, Woods has caught 39 passes for 560 yards and three touchdown catches.



## Woods in Top 10 Of 2013 Rookie WRs

Woods ranks in the top 10 among 2013 rookie wide receivers in both receptions (39 - 8th) and receiving yards (560 - 5th):

## NFL ROOKIE WIDE RECEIVER YARDAGE LEADERS - 2013

RK.	PLAYER, Team	REC.	YDS	TDs
1.	Keenan Allen, SD	66	957	8
2.	DeAndre Hopkins, HOU	48	767	2
3.	Terrance Williams, DAL	43	697	5
4.	Kenny Stills, NO	31	565	4
5.	Robert Woods, BUF	39	<i>560</i>	3

## RANKING AMONG BILLS ROOKIES

Woods' 39 receptions are seventh most and his 560 receiving yards stand as the sixth best mark in a freshman campaign:

## MOST RECEIVING YARDS - BILLS ROOKIE

RK.	BILLS	REC. YARDS
1.	Lee Evans, 2004	843
2.	Jerry Butler, 1979	834
3.	Glenn Bass, 1961	765
4.	Andre Reed, 1985	637
5.	Haven Moses, 1968	633
6.	Robert Woods, 2013	560

## **MOST CATCHES - BILLS ROOKIE**

RK.	BILLS	CATCHES
T3.	Jerry Butler, 1979	48
	Andre Reed, 1985	48
	Lee Evans, 2004	48
6.	Haven Moses, 1968	42
7.	Robert Woods, 2013	39

## **FLASH GOODWIN**

Rookie WR Marquise Goodwin scored his third touchdown of the season on a 43-yard strike from fellow rookie QB EJ Manuel in Week 11.



Each of Goodwin's three touchdown catches have covered 40 or more yards - the first such occassion by a Bill since 2009 (Terrell Owens, four).

## **MOST 40-YARD TD RECEPTIONS - 2013**

RK.	PLAYER, Team	REC.	YDS	40-Plus TDs
1.	Josh Gordon, CLE	74	1,467	5
2.	Jimmy Graham, NO	76	1,071	4
T3.	Marquise Goodwin, BUF	16	261	3
	Eight other players			3

## **CHANDLER ON THE TE LIST**

TE Scott Chandler had two catches for 31 yards on Sunday and extended his receiving game streak to 31 - matching longest streak of games with a catch by a Bills tight end (Reuben Gant).

He has set a personal-best of 500 catches for 600 yards on the season.



## FIRST BILLS TE w/ 500 IN BACK-TO-BACK CAMPAIGNS

Chandler became the first tight end in Bills history to post 500 receiving yards in consecutive seasons (2012 and 2013) and also became the only player at his position in team history with multiple 500-plus yard receiving campaigns.

## CHANDLER AMONG BILLS TIGHT ENDS ALL-TIME

Chandler posted his 14th touchdown catch with Buffalo in Week Six vs. Cincinnati. He ranks fourth in team history among Bills tight ends with 14 touchdown receptions:

	MOST TOUCHDOWN CATCHES	- BILLS TEs
RK.	BILLS	RECEIVING TDs
1.	Pete Metzelaars, 1985-94	25
2.	Jay Riemersma, 1997-02	20
3.	Reuben Gant, 1974-80	15
4.	Scott Chandler, 2010-	14
5.	Keith McKeller, 1987-1993	11

## CHANDLER RANKS FIFTH AMONG BILLS TES

Chandler is one of eight tight ends in Bills history to reach the century mark in receptions with the franchise. His 132 catches stand as the fourth most a tight end in team history (StatsPass.com):

## **MOST RECEPTIONS - BILLS TES**

RK.	BILLS TE	<u>RECEPTIONS</u>
1.	Pete Metzelaars, 1985-94	302
2.	Jay Riemersma, 1997-02	204
3.	Lonnie Johnson, 1994-98	153
4.	Scott Chandler, 2010-	132
5.	Reuben Gant, 1974-80	127

## **LEWIS & TUEL COVER FIVE**

QBs Thad Lewis (four) and Jeff Tuel (one) have combined to start five games for Buffalo. Most recently, Lewis completed 15-of-25 passes for 193 yards and an interception in Sunday's 19-0 win over Miami - his second win against the Dolphins in 2013.

In his four games as a starter in 2013, Lewis has thrown for 845 yards and three touchdowns with three interceptions on 77-of-128 completions.

Lewis earned his first win as an NFL starter at Miami in Week Seven. Lewis led the team to a fourth quarter comeback against the Dolphins, completing 21-of-32 passes for 202 yards with an interception.

Tuel threw for 229 yards on 18-of-39 passing with a touch-down and two interceptions in Week Nine vs. Kansas City.



## **SUPER MARIO**

DE Mario Williams is in his second season with the Bills in 2013 and has embraced Coach Marrone's "Play like a Bill" mentality:

"It's just being relentless and the mentality of going out, being disruptive and attacking. Being aggressive. Being accountable. Just going out here and making plays. Trusting the scheme. Trusting the system. Trusting the coaches To not go out there and do something you're not supposed to because like I said the scheme they have is pretty good. As long as we go out there and we all can say are you playing like you're supposed to



we all can say are you playing like you're supposed to – playing like a Bill –which is our mentality and motto – we'll be alright." - MARIO WILLIAMS

Williams set a personal-best and team-record with 4.5 sacks vs. Carolina in Week Two and leads Buffalo's defense with 13.0 sacks through Week 16 of the 2013 season - the third-most quarterback takedowns in the NFL:

## NFL SACK LEADERS - 2013 SEASON

RK.	PLAYER/TEAM	POS	SACKS
1.	Robert Quinn, STL	DE	18.0
2.	Robert Mathis, IND	LB	16.5
3.	Mario Williams, BUF	DE	13.0

## WILLIAMS IN TOP SACK TOTALS SINCE 2006

Since entering the NFL as the first overall draft choice in 2006 by Houston, Williams' 76.5 sacks are sixth most in the NFL:

## **NFL SACK LEADERS - 2006-CURRENT**

RK.	PLAYER, TEAM	POS	GAMES	SACKS
1.	DeMarcus Ware, DAL	DE	124	109.0
2.	Jared Allen, KC-MIN	DE	125	106.5
3.	Robert Mathis, IND	LB	117	82.5
4.	John Abraham, ATL	LB	117	80.0
5.	Julius Peppers, CAR-CHI	DE	125	77.5
6.	Mario Williams, HOU-BUF	DE	113	76.5

## GETTIN TO THE QB ON 3RD DOWN

Williams recorded 3.5 of his 4.5 sacks against Carolina in Week Two on third-down plays.

Since joining Buffalo in 2012, 13.5 of his 23.5 sacks have occurred on third-down situations - the second most sacks on third-down situations over the last two seasons:

## NFL 3RD DOWN SACK LEADERS - 2012-13

RK.	PLAYER/TEAM	POS	SACKS
1.	Cameron Wake, MIA	DE	14.5
2.	Mario Williams, BUF	DE	13.5
T3.	Robert Quinn, STL	DE	12.0
	Aldon Smith, SF	DE	12.0

## WILLIAMS IN THE MIDDLE

DT Kyle Williams - one of three captains for Buffalo in 2013 as selected by his teammates - recorded 2.0 sacks against Miamo on Sunday - increasing his season totals to 65 tackles (42 solo) to go along with 10.5 sacks and a team-high 21 quarterback hits.



Williams has posted four multi-sack games on the season.

His 10.5 quarterback takedowns in 2013 mark a new single-season-high for the eighth-year NFL veteran.

## WILLIAMS GETTING TO THE QB

With 10.5 quarterback sacks in 2013, Williams ranks tied for third among NFL defensive tackles through Week 16:

## **NFL DEFENSIVE TACKLE SACK LEADERS - 2013**

RK.	PLAYER/TEAM	POS	SACKS
T1.	Kyle Williams, BUF	DT	10.5
	Jurrell Casey, TEN	DT	10.5
T3.	Jason Hatcher, DAL	DT	9.0
	Gerald McCoy, TB	DT	9.0
<i>5.</i>	Marcell Dareus, BUF	DT	7.5

## WILLIAMS IN TOP THREE SINCE ENTERING THE NFL

Since entering the NFL in 2006, Williams has recorded 411 total tackles (266 solo) to rank second among NFL defensive tackles over the last eight years:

## **NFL DEFENSIVE TACKLE LEADERS - 2006-CURRENT**

RK.P	LAYER/TEAM	TACKLES	SOLO	ASST
1.	Justin Smith, CIN-SF	524	366	158
2.	Kyle Williams, BUF	411	<i>266</i>	145
3.	Haloti Ngata, BAL	407	260	147
4.	Domata Peko, CIN	390	199	191
5.	Darnell Dockett, ARI	388	293	95

## **HUGHES A CONTRIBUTOR**

DE Jerry Hughes has registered a single-season career-high of 10.0 sacks through Week 16, including two quarterback takedowns at Pittsburgh in Week 10 and two against Atlanta in Week 13.

Hughes' 10.0 sacks place him tied for fifth among defensive ends in the AFC in 2013:

## AFC DEFENSIVE END SACK LEADERS - 2013 SEASON

RK.	PLAYER/TEAM	SACKS
1.	Mario Williams, BUF	13.0
T2.	Chandler Jones, NE	11.5
	Olivier Vernon, MIA	11.5
4.	Muhammad Wilkerson, NYJ	10.5
T5.	Jerry Hughes, BUF	10.0
	Shaun Phillips, DEN	10.0
7.	J.J. Watt, HOU	9.5



## **DAREUS 'GETTING LOOSE'**

DT Marcell Dareus brought down Jacksonville QB Chad Henne with fellow DT Kyle Williams in Week 15. He made three tackles on Sunday to increase his 2013 totals to 67 tackles (45 solo), 7.5 sacks, three pass break-ups and a forced fumble.



Dareus leads all NFL defensive tackles with 45 solo stops through Week 16 and is second with 67 combined:

3

RK.	PLAYER/TEAM	TACKLES	SOLO	ASST
1.	Sheldon Richardson, I	NYJ 76	41	35
2.	Marcell Dareus, Bl	JF 67	45	22
3.	Kyle Williams, BUF	65	42	23
4.	Damon Harrison, N	YJ 61	32	29
T5.	Jurrel Casey, TEN	55	38	17
	Linval Joseph, NYG	55	32	23

## DAREUS AMONG DT Position Leaders Since 2001

Since entering the NFL as a the team's first-round draft choice in 2011, Dareus has registered 18.5 quarterback takedowns and 103 solo tackles - the second most sacks and third most solo tackles among NFL defensive tackles (StatsPass.com):

## **NFL DEFENSIVE TACKLE SACK LEADERS - 2011-2013**

RK.	PLAYER/TEAM	POS	SACKS
1.	Geno Atkins, CIN	DT	26.0
2.	Marcell Dareus, BUF	DT	18.5
T3.	Jason Hatcher, DAL	DT	17.5
	Ndamukong Suh, DET	DT	17.5
T5.	Jurrell Casey, TEN	DT	16.0
	Justin Smith, SF	DT	16.0

## NFL DEFENSIVE TACKLE SOLO TACKLE LEADERS - 2011-2013

RK.	PLAYER/TEAM	POS	SOLO TACKLES
1.	Justin Smith, SF	DT	120
2.	Jurrell Casey, TEN	DT	111
3.	Marcell Dareus, BUF	DT	103
4.	Linval Joseph, NYG	DT	99
T5.	Darnell Dockett, ARI	DT	90
	Brandon Mebane, SEA	DT	90

## **DAREUS: BY THE NUMBERS**

## 65 / 7.0

Marcell Dareus is one of six NFL defenders to have at least 65 tackles and 7.0 sacks in 2013.

## 145

Number of total tackles Marcell Dareus has recorded since entering the NFL in 2011. He is one of seven NFL defensive tackles to have at least 145 stops over the last three seasons.

## ALONSO STRONG IN ROOKIE DEBUT

MLB Kiko Alonso has started each of the team's 15 games and has made his presence known with a team-high 145 tackles - fourth most in the NFL.

Alonso finished Sunday's game with a team best eight tackles. He had a career-high 22 tackles (13 solo) in Week Six vs. Cincinnati - the most by a Bills linebacker since 1997 (Damien Covington).



He had two interceptions in Week Four to extend his streak of consecutive games with an interception to three - the first three game interception streak by an NFL rookie linebacker since 1980 (Al Richardson - four games) and first by a Bills rookie linebacker in team history.

## ON TOP OF THE TACKLES CHART

Alonso made eight tackles (three solo) on Sunday, to increase his rookie total to 145 - fourth most in the NFL:

## NFL TACKLE LEADERS - 2013 (NFLGSIS.COM)

RK.	PLAYER/TEAM	TACKLES	SOLO	ASST
1.	Vontaze Burfict, CIN OLE	3 157	105	52
2.	Paul Posluszny, JAC ML	B 152	115	37
3.	Luke Kuechly, CAR LB	146	88	58
4.	Kiko Alonso, BUF MLB	145	81	64
5.	Lavonte David, TB LB	136	100	36

His 22 stops in Week Six marked the second-most by a rookie in a single-game since 2000 (David Harris, 24 11/4/07).

## ALONSO NEARING TEAM ROOKIE INTERCEPTION MARK

Alonso's four interceptions in 2013 are second-most among Bills rookie linebackers in a single-season and are tied for the third-most in the NFL this season:

## **BILLS ROOKIE LINEBACKER - SINGLE SEASON INTERCEPTIONS**

RK.	PLAYER/YEAR	INTS
1.	Mike Stratton, 1962	6
2.	Kiko Alonso, 2013	4
3	Stew Barber 1961	3

## **D**EFENSIVE ROOKIE OF THE MONTH

Alonso earned NFL Defensive Rookie of the Month honors in September. The Oregon product tied for an NFL-best four interceptions in the month and led all rookies with 32 total tackles while adding a sack, one forced fumble, a fumble recovery and four pass break-ups.

Alonso posted two interceptions in Week Four against Baltimore and became the fourth rookie to have a multi-interception game against a defending Super Bowl Champion.

His four interceptions in the month of September tied for the most ever by a linebacker in the calendar month (Chuck Howley: 1968, John Anderson: 1978 and Jack Lambert: 1979).



## **BYRD MAN**

FS Jairus Byrd made two solo tackles against Miami on Sunday. In Week 14, Byrd hauled in an interception to go along with four tackles (three solo). Byrd's four interceptions in 2013 are tied for the team-lead.

Byrd posted the fifth multi-interception game of his career against New York in Week 11, picking off Jets QB Geno Smith twice and finished the game with four tackles and a sack.



Byrd intercepted Steelers QB Ben Roethlisbeger on the opening possession of Week 10's game for his first pick of the season and added five tackles.

In 2012, Byrd had a team-best and tied for the AFC-lead with five interceptions (T-7th in the NFL).

Since entering the NFL as a second-round draft pick of the Bills in 2009, Byrd ranks second with 22 interceptions:

## **NFL INTERCEPTIONS 2009-CURRENT**

RK.	PLAYER/TEAM	INTS
1.	Asante Samuel, PHI-ATL	25
2.	Jairus Byrd, BUF	22
3.	DeAngelo Hall, WAS	21
T4.	Ed Reed, BAL-HOU-NYJ	20
	Richard Sherman, SEA	20
	Charles Woodson, GB-OAK	20

## FIVE MULTI-INTERCEPTION GAMES

Byrd became the third player in team history to tally five or more multi-interception games with his two interception performance in Week 11 against New York.

He joins Tom Janik (6) and Billy Atkins (5) as the only players in team history to accomplish the feat.

## HITS TOP 10 MARK IN TEAM HISTORY

Byrd's 22 interceptions in his Buffalo career are tied for 10th most in team history, one shy of matching three former Bills for seventh in franchise record books:

## **MOST INTERCEPTIONS - BILLS HISTORY**

RK.	PLAYER, YEARS	INTS
6.	Mario Clark, 1976-83	25
T7.	Booker Edgerson, 1962-69	23
	Steve Freeman, 1975-86	23
	Nate Clements, 2001-06	23
T10.	Jairus Byrd, 2009-	22
	George Saimes, 1963-69	22

## WILLIAMS IN THE SECONDARY

DB Aaron Williams was inactive for Sunday's game vs. Miami. He posted an interception to go along with four tackles in Week 15's game at Jacksonville

Through Week 15, Williams totaled 82 tackles (60 solo) to rank second on the team, along with four interceptions and 11 passes defensed.

His 82 stops - a new career-high - tied for 10th among AFC defensive backs from Week 1-15 in 2013:



## AFC DEFENSIVE BACK TACKLE LEADERS: WEEKS 1-15 2013

RK.	PLAYER/TEAM	TACKLES	SOLO	ASST
6.	Eric Weddle, SD	87	67	20
7.	Reshad Jones, MIA	86	67	19
8.	Dawan Landry, NYJ	85	54	31
9.	Jonathan Cyprien, JA0	C 83	68	15
T10.	Aaron Williams, BUF	<i>82</i>	60	22
	Tashau Gipson, CLE	82	54	28

## CHANGING THE POSITION

Williams made the transition from cornerback to free safety during the 2013 offseason, where he started each of the first three games.

In Week One, his first career start at free safety, Williams tied for a team-high nine tackles (four solo). He led the team's defense in Week Two with a career-best 12 total tackles (seven solo) to go along with a stop for a loss against Carolina.

## TWO PICKS EACH

Rookie MLB Kiko Alonso and DB Aaron Williams each recorded two interceptions during Week Four's game vs. Baltimore. Alonso and Williams' game marked the first time two members of Buffalo's defense each had two interceptions in the same game since 1992 (Henry Jones and Nate Odomes - 9/6 vs. L.A. Rams).

Buffalo's record is 63-22-0 when a player records a multi-interception game and 7-1 when two players or more have multi-interceptions.





## **GILMORE ON THE CORNER**

CB Stephon Gilmore made three tackles and tallied three passes defensed against Miami on Sunday. At Jacksonville in Week 15, Gilmore hauled in his second interception of the season.

He had five tackles and a pass defensed in Week 13. Against Kansas City in Week Nine, Gilmore made seven tackles and broke up a pass. He tallied three stops in his first action of the season in Week Six after he was inactive for the first five games due to injury.



Gilmore started all 16 games in his 2012 rookie season - the first Bills cornerback since 1987 (Nate Odomes) to be a Day One starter and led the defense with 16 pass break-ups - tying for third-most in the AFC (T-10th in the NFL).

Since entering the NFL, Gilmore has been credited with 26 passes defensed, tying for fifth among AFC cornerbacks from 2012-13:

## AFC CORNERBACK PASSES DEFENSED: 2012-CURRENT

RK.	PLAYER/TEAM	POS	PD
1.	Alterraun Verner, TEN	CB	31
2.	Joe Haden, CLE	CB	30
3.	Buster Skrine, CLE	CB	28
4.	Lardarius Webb, BAL	CB	27
T5.	Stephon Gilmore, BUF	CB	26
	Jonathan Joseph, HOU	CB	26
	Sean Smith, MIA-KC	CB	26

## **EASLEY LEADING THE TEAMS**

WR Marcus Easley has found a prominent role on special teams coverage units in 2013.

Easley has recorded 21 total tackles on special teams to lead the NFL through Week 16.



## **NFL SPECIAL TEAMS TACKLES - 2013**

RK.	PLAYER/TEAM	POS	ST TACKLES
1.	Marcus Easley, BUF	WR	21
2.	Justin Bethel, ARI	CB	18
T3.	Seyi Ajirotutu, SD	WR	15
	Nick Bellore, NYJ	LB	15
	Taiwan Jones, OAK	CB	15
	C.J. Spillman, SF	S	15

## MCKELVIN AGAINST THE PASS

CB/PR Leodis McKelvin made six tackles and hauled in his first interception of the season against Miami on Sunday.

McKelvin has a career-high 20 passes defensed in 2013 - nine more than his previous high of 11 in 2010 - and a personal best of 65 tackles.

In Week 13, McKelvin notched a careerbest 10 tackles against Atlanta along with a pass break-up.



McKelvin ranks tied for third in the NFL and leads Buffalo's defense with 20 passes defensed through Week 16:

## **NFL PASSES DEFENSED: 2013**

RK.	PLAYER/TEAM	POS	PD
1.	Alterraun Verner, TEN	CB	22
2.	Lardarius Webb, BAL	CB	21
T3.	Leodis McKelvin, BUF	CB	20
	Joe Haden, CLE	CB	20
5.	Daryl Smith, BAL	LB	19

# BUFFALO BILLS PASSES DEFENSED SINGLE-SEASON 2000-CURRENT

RK.	PLAYER, YEAR	POS	PD
1.	Terrence McGee, 2007	CB	21
T2.	Leodis McKelvin, 2013	CB	20
	Nate Clements, 2006	CB	20
4.	Nate Clements, 2002	CB	19
T5.	Terrence McGee, 2008	CB	18
	Takeo Spikes, 2004	LB	18

## On The Return in 2012

In 2012, McKelvin became the first player in team history to return two punts for touchdowns in the same season with a 79-yard return for a score in Week 11 vs. Miami (finished with 98 return yards on three attempts).

Below is a look at where McKelvin finished in the NFL in 2012:

## RANKINGS IN THE NFL (AFC) - 2012

- Punt Return Average: 18.7, 1st in NFL (1st)
- Punt Return Touchdowns: 2, T-1st in NFL (T-1st)
- Punt Returns of 20-plus yards: 7, T-1st in NFL (T-1st)
- Punt Return Yards: 431, 2nd in NFL (2nd)

## McKelvin In NFL Books

McKelvin's 18.74 punt return average in 2012 ranked ninth in NFL history for a single-season:

## HIGHEST PUNT RETURN AVERAGE - NFL HISTORY

RK. PLAYER	PR-YDS	AVG.	TDs
5. Jerry Davis, CHI, 1948	16-334	20.88	2
6. Billy Grimes, GB, 1950	29-555	19.14	2
7. Jack Christiansen, DET, 1951	18-343	19.05	4
8. Lemar Parrish, CIN 1974	18-338	18.78	2
9. Leodis McKelvin, BUF 2012	23-431	18.74	2
10. Woodley Lewis, LAR 1952	19-351	18.47	2



## **CARPENTER AMONG TOPS IN AFC**

K Dan Carpenter converted four field goals and an extra point against Miami on Sunday, raising his 2013 points total to 123 - his fifth season in the NFL with 100 or more points.

In Week 11, Carpenter provided 13 points for the Bills to mark his fifth game in 2013 with 10 or more points.

Since joining Buffalo (9/3), Carpenter has made 31-of-34 field goals and each of his 30 point after attempts.



Carpenter is one of nine NFL kickers to have 120 or more points in 2013 and ranks eighth in the League with 123 (sixth in the AFC):

## **AFC KICKER SCORING LEADERS - 2013**

RK.	PLAYER/TEAM F	GM-FGA	XPM-XP	PTS
1.	Stephen Gostkowski, NE	34-37	42-42	144
2.	Matt Prater, DEN	23-24	71-71	140
3.	Nick Novak, SD	32-35	39-39	135
4.	Steven Hauschka, SEA	31-33	39-39	134
5.	Mason Crosby, GB	31-35	39-39	132
6.	Justin Tucker, BAL	35-38	26-26	131
7.	Adam Vinatieri, IND	32-37	31-31	127
8.	Dan Carpenter, BUF	31-34	30-30	123

## AMONG MOST EFFICIENT BILLS IN SINGLE-SEASON

K Dan Carpenter has converted 91.18 percent of his field goal attempts with the Bills in 2013. His conversion mark is the second best in a single-season in franchise history:

## FIELD GOAL PERCENTAGE MARK - BILLS SINGLE-SEASON

RK.	PLAYER, YEAR	FGM-FGA	FG %
1.	Rian Lindell, 2006	23-25	92.00
2.	Dan Carpenter, 2013	31-34	91.18
3.	Rian Lindell, 2007	24-27	88.89

## TIED FOR FOURTH-MOST FIELD GOALS SINCE 2008

Since entering the NFL in 2008, Carpenter has converted 158-of-189 field goals along with 184-of-185 point after tries in 91 games.

His 158 successful field goals are tied for fourth among NFL kickers since 2008:

## FIELD GOAL MADE - 2008-CURRENT

KK.	PLAYER, IEAM	FIELD GOALS MADE
1.	David Akers, PHI-SF-DET	187
2.	Sebastian Janikowski, OA	K 166
3.	Stephen Gostkowski, NE	163
T4.	Dan Carpenter, MIA-BUF	158
	Rob Bironas, TEN	156

## NUMBER TO NOTE

6

Carpenter has scored 10 or more points in six games in 2013 - the most such games by a Bills kicker in a season since 2008 (Rian Lindell, 6).

## **MOORMAN RE-JOINS BILLS**

P Brian Moorman returned to the Bills in Week Six and has punted 57 times for a 36.4 net average in eight games with Buffalo in 2013.

He played in his 189th game as a Bill on Sunday - the fifth most games played in team history.

The 13-year NFL veteran spent his first 12 years (2001 - Week Three of 2012) with the Bills and holds team records for punts inside the 20 (257) and total punts (919) and ranks



second in career gross punting average (43.74).

## Inside the 20 NFL Rankings Since 2001

Since entering the NFL in 2001, Moorman's 279 punts inside the 20 are fourth among active NFL punters:

## **PUNTS INSIDE THE 20 SINCE 2001 (ACTIVE PLAYERS)**

RK.	PLAYER, TEAM	In 20
1.	Shane Lechler, OAK-HOU	329
2.	Dustin Colquitt, KC	285
3.	Dave Zastudil, BAL-CLE-ARI	284
4.	Brian Moorman, BUF-DAL-BUF	279
5.	Andy Lee, SF	268

## BILLS ALL-TIME PUNTING MARK

Moorman's career average as a Bill of 43.74 is second on the team's all-time chart:

## **HIGHEST CAREER PUNTING AVERAGE - BILLS HISTORY**

DUNTE VADDE AVC

I LAILII, I LAIIU	I UNIO-IAIDU	<u>nvu.</u>
Shawn Powell, 2012-13	100-4,473	44.73
Brian Moorman, 2001-	919-40,201	43.74
Paul Maguire, 1964-70	552-23,249	42.12
	Shawn Powell, 2012-13  Brian Moorman, 2001-	Shawn Powell, 2012-13 100-4,473 <i>Brian Moorman, 2001-</i> 919-40,201

DI AVED VEADS

## DURA-BILL

Moorman has played in 189 career games as a Buffalo Bills - the fifth most career games played in team history:

## **MOST GAMES PLAYED - BILLS HISTORY**

RK.	PLAYER, POS.	YEARS	GAMES
1.	Andre Reed, WR	1985-99	221
2.	Bruce Smith, DE	1985-99	217
3.	Jim Ritcher, G	1980-93	203
4.	Joe Devlin, T/G	1976-82, 84	-89 191
5.	Brian Moorman, P	2001-	189

## MOORMAN'S RANKS IN BILLS RECORD BOOKS

- Punts (career) 919 1st
- Highest punting average (season) 48.22 in 2011
- Highest punting average (game) 57.83 (10/8/06)

## BET YOU DIDN'T KNOW...

- Head Coach *Doug Marrone* participated in a fundraising event for Clear Path for Veterans in Chittenango, NY on June 22nd. He autographed personal items for \$10 with 100-percent of the proceeds going to support local veterans. Marrone was also a keynote speaker at several events this offseason. The first year Bills head coach also showed support for USA Football's Heads Up Program held at Ralph Wilson Stadium in conjunction with LB Bryan Scott's FUNdamentals Camp on June 15th.
- DT *Marcell Dareus* hosted a Football Camp along with Oakland Raiders LB Jerrell Harris at Carver (Birmingham, AL) High School. Dareus along with New Era hosted a free youth football camp for 300 participants ages 8-15 under the lights at Ralph Wilson Stadium.
- WR Marcus Easley was inducted into his high school's Athletics Hall of Fame during the 21st annual Bunnell High School Athletics Hall of Fame & Senior Athlete Recognition Banquet in Stratford, Connecticut.
- Rookies WR Marquise Goodwin, QB EJ Manuel and WR Robert Woods attended the 2013 Rookie Premiere in California.
- **Goodwin** captured the long jump title at the 2012 U.S. Olympic Trials (27-4.25) and finished 10th in the London Olympics.
- WR *T.J. Graham* hosted his second annual Skills Challenge in Raleigh, N.C. and Williamsville, N.Y. In addition, Graham participated in a Gatorade 'Train with a Pro' event at Webster Schroeder High School. In July, he attended the Honda Indy Toronto and served as a guest reporter for Sportsnet TV.
- RB *C.J. Spiller* hosted his 2013 Football and Life Skills Camp at Clemson University (May 17-18).
- OL *Thomas Welch* completed a financial internship with Merrill Lynch during the 2013 offseason.
- S *Aaron Williams* attended WBEE's Guitars & Stars country music concert to support Ronald McDonald House in Rochester. Williams also hosted the first annual Texas Showcase in Austin where the top high school football players in the state of Texas came.
- Rookie DB *Duke Williams* attended the 2013 Rochester Press Radio Club Dinner where his former Nevada-Reno teammate and current San Francisco 49ers QB Colin Kaepernick received the Coca Cola Sports Personality of the Year award.
- C *Eric Wood* followed his alma mater Louisville men's basketball team from the BIG EAST tournament through their NCAA Tournament run, attending all of their postseason games including the National Championship. Wood also attended the 2013 Indianapolis 500.

## **ROSTER FACTS**

Oldest Bills Player: P Brian Moorman, 37, Born 2/5/1976

Youngest Bills Player: WR Robert Woods, 21, Born 4/10/1992

Heaviest Bills Player: OL Cordy Glenn, 345 lbs.

Lightest Bills Player: DB Nickell Robey, 165 lbs.

Tallest Bills Players: OL Erik Pears, 6-8

Shortest Bills Player: DB Nickell Robey, 5-8

**Coaches who played in the NFL**: 4: Doug Marrone (Head Coach), Ike Hilliard (WR Coach), Anthony Weaver (DL Coach) and Tyrone Wheatley (RB Coach)

Most Seasons with the Bills: P Brian Moorman, 13 seasons

Most NFL seasons: P Brian Moorman, 13 seasons

Closest to Home: DT Stefan Charles - Toronto, Ontario - 110 miles

Furthest from Home: LB Ty Powell - Marina, California - 2,733 miles

**States producing the most Bills: California**, 8: MLB Kiko Alonso, WR Stevie Johnson, LB Ty Powell, DB Brandon Smith, FB Frank Summers, QB Jeff Tuel, OL J.J. 'Unga and WR Robert Woods

**College with the most Bills: Florida State, 3**: LB Nigel Bradham, QB EJ Manuel, LS Garrison Sanborn; **North Carolina State, 3**: WR T.J. Graham, OLB Manny Lawson, DE Mario Williams; **Oregon, 3**: MLB Kiko Alonso, OL Mark Asper and FS Jairus Byrd

**Bills from NCAA Division II or III colleges**: 3 - RB Fred Jackson (Coe College), P Brian Moorman (Pittsburg) and OL J.J. 'Unga (Midwestern State)

Former Bills 1st round picks: 6 - CB Leodis McKelvin (2008), C Eric Wood (2009), RB C.J. Spiller (2010), DT Marcell Dareus (2011), CB Stephon Gilmore (2012) and QB EJ Manuel (2013)

**Pro Bowlers w/ Bills**: 4 - FS Jairus Byrd (2009, 2012), P Brian Moorman (2005, 2006), RB C.J. Spiller (2012) and DT Kyle Williams (2010, 2012)

**Bills with playoff experience**: 7 - DT Alan Branch, K Dan Carpenter, LB Jerry Hughes, LB Manny Lawson, OL Doug Legursky, DB Jim Leonhard and TE Tony Moeaki

# BUFFALO BILLS ROSTERS



**Alphabetical** 

Numerical

**Depth Chart** 

**Transactions** 

**How the Bills Were Built** 

**By Experience** 

**By Position** 

	BUFFALO BILLS 2013 ALPHABETICAL ROSTER								
NO	NAME	POS	HT	WT	DOB	EXP	COLLEGE	HOMETOWN	HOW ACQ.
50	Alonso, Kiko	MLB	6-3	238	8/14/1990	R	Oregon	Los Gatos, CA	D2b-13
62	Asper, Mark	G	6-7	325	11/8/1985	1	Oregon	Idaho Falls, ID	FA-13
	Bradham, Nigel	OLB	6-2	241	9/4/1989	2	Florida State	Crawfordville, FL	D4a-12
	Branch, Alan	DL	6-6	325	12/29/1984	7	Michigan	Rio Rancho, NM	FA-13
	Brooks, Ron	CB	5-10	190	10/16/1988	2	LSU	Irving, TX	D4b-12
	Bryant, Corbin	DT	6-4	300	1/4/1988	1	Northwestern	Chicago, IL	FA-12
	Byrd, Jairus	FS	5-10	203	10/7/1986	5	Oregon	Clayton, MO	D2a-09
	Carpenter, Dan	K	6-2	228	11/25/1985	6	Montana	Helena, MT	FA-13
	Chandler, Scott	TE	6-7	260	7/23/1985	7	lowa	Bedford, TX	W-10 (DAL)
96	Charles, Stefan	DT	6-5	323	6/9/1988	R	Regina	Toronto, Ontario	FA-13
99	Dareus, Marcell	DT	6-3	331	3/13/1990	3	Alabama	Huffman, AL	D1-11
81	Easley, Marcus	WR	6-2	217	11/2/1987	2	Connecticut	Stratford, CT	D4-10
	Gilmore, Stephon	CB	6-1	190	9/19/1990	2	South Carolina	Rock Hill, SC	D1-12
77	Glenn, Cordy	LT	6-6	345	9/18/1989	2	Georgia	Riverdale, GA	D2-12
88	Goodwin, Marquise	WR	5-9	179	11/19/1990	R	Texas	Garland, TX	D3-13
89	Gragg, Chris	TE	6-3	244	6/30/1990	R	Arkansas	Warren, AR	D7-13
11	Graham, T.J.	WR	5-11	188	7/27/1989	2	North Carolina State	Raleigh, NC	D3-12
15	Hogan, Chris	WR	6-1	220	10/24/1988	1	Monmouth (N.J.)	Ramapo, NJ	FA-12
	Hughes, Jerry	DE	6-2	254	8/13/1988	4	Texas Christian	Sugar Land, TX	TR-13
22	Jackson, Fred	RB	6-1	216	2/20/1981	7	Coe College	Fort Worth, TX	FA-06
13	Johnson, Stevie	WR	6-2	207	7/22/1986	6	Kentucky	San Francisco, CA	D7b-08
	Lawson, Manny	OLB	6-5	240	7/13/1984	8	North Carolina State	Goldsboro, NC	FA-13
59	Legursky, Doug	G	6-1	315	6/9/1986	5	Marshall	Beckley, WV	FA-13
	Leonhard, Jim	DB	5-8	188	10/27/1982	9	Wisconsin	Tony, WI	FA-13
9	Lewis, Thad	QB	6-2	219	11/19/1987	3	Duke	Opa-Locka, FL	FA-13
	Manuel, EJ	QB	6-4	237	3/19/1990	R	Florida State	Virginia Beach, VA	D1-13
	McClain, Antoine	OG	6-5	336	12/6/1989	1	Clemson	Anniston, AL	W-13 (OAK)
	McKelvin, Leodis	CB	5-10	185	9/4/1985	6	Troy	Waycross, GA	D1-08
	Meeks, Jonathan	DB	6-0	209	11/8/1989	R	Clemson	Rock Hill, SC	D5-13
	Moats, Arthur	MLB	6-2	250	3/14/1988	4	James Madison	Portsmouth, VA	D6a-10
	Moeaki, Tony	TE	6-3	252	6/8/1987	4	Iowa	Wheaton, IL	FA-13
	Moorman, Brian	Р	6-0	174	2/5/1976	13	Pittsburg State	Sedgwick, KS	FA-13
	Pears, Erik	RT	6-8	316	6/25/1982	8	Colorado State	Price, UT	FA-10
	Powell, Ty	LB	6-2	249	4/27/1988	R	Harding	Marina, CA	FA-13
	Robey, Nickell	CB	5-8	165	1/17/1992	R	Southern California	Frostproof, FL	UFA-13
	Rodriguez, Evan	FB	6-2	239	9/21/1988	2	Temple	North Bergen, NJ	FA-13
65	Sanborn, Garrison	LS	6-1	240	7/31/1985	5	Florida State	Tampa, FL	FA-09
	Searcy, Da'Norris	FS	5-11	216	11/16/1988	3	North Carolina	Decatur, GA	D4a-11
44	Smith, Brandon	DB	6-1	205	2/23/1987	1	Arizona State	Bakersfield, CA	FA-13
85	Smith, Lee	TE	6-6	265	11/21/1987	3	Marshall	Powell, TN	W-11 (NE)
28	Spiller, C.J.	RB	5-11	200	8/5/1987	4	Clemson	Lake Butler, FL	D1-10
38	Summers, Frank	FB	5-9	248	9/6/1985	1	UNLV	Oakland, CA	FA-13
7	Tuel, Jeff	QB	6-3	221	2/12/1991	R	Washington State	Fresno, CA	UFA-13
64	'Unga, J.J.	G	6-5	320	1/5/1987	R	Midwestern State	Rochester, CA	FA-13
	Urbik, Kraig	G	6-5	324	9/23/1985	5	Wisconsin	Hudson, WI	W-10 (PIT)
	Welch, Thomas	T	6-7	310	6/19/1987	3	Vanderbilt	Brentwood, TN	FA-12
	Williams, Aaron	SS	6-0	199	4/23/1990	3	Texas	Round Rock, TX	D2-11
27	Williams, Duke	FS	5-11	201	10/15/1990	R	Nevada	Reno, NV	D4-13
	Williams, Kyle	DT	6-1	303	6/10/1983	8	LSU	Ruston, LA	D5a-06
94	Williams, Mario	DE	6-6	292	1/31/1985	8	North Carolina State	Richlands, NC	FA-12
	Wingo, Ronnie	RB	6-3	231	2/18/1991	R	Arkansas	St. Louis, MO	FA-13
	Wood, Eric	С	6-4	310	3/18/1986	5	Louisville	Cincinnati, OH	D1b-09
	Woods, Robert	WR	6-0	190	4/10/1992	R	Southern California	Carson, CA	D2a-13
	PRACTICE SQUAD								
	Butler, Mario	DB	6-1	187	10/20/1988	2	Georgia Tech	Jacksonville, FL	FA-13
	Coughman, Edawn	OT	6-4	313	7/21/1988	11	Shaw	East Point, GA	FA-13
	Dixon, Dennis	QB	6-3	215	1/11/1985	3	Oregon	Oakland, CA	FA-13
	Igbinosun, Ikponmwosa	DE	6-3	286	9/10/1990		Southern Connecticut State	Rahway, NJ	FA-13
	Johnson-Webb, Jamaal	OT	6-6	306	3/6/1990	R	Alabama A&M	Atlanta, GA	FA-13
	Kaufman, Brandon	WR	6-5	215	10/26/1990	R	Eastern Washington	Denver, CO	FA-13
	Roberson, Cordell	WR	6-4	205	12/3/1990	R	Stephen F. Austin	Jefferson, TX	FA-13
	Smith, Jacquies	LB	6-2	260	3/18/1990	11	Missouri	Dallas, TX	FA-13
	RESERVE/NON-FOOTBA								
	Hairston, Chris	RT	6-6	330	4/26/1989	3	Clemson	Winston-Salem, NC	D4b-11
	INJURED RESERVE								
	Carrington, Alex	DE	6-5	301	6/19/1987	4	Arkansas State	Tupelo, MS	D3-10
	Caussin, Mike	TE	6-5	243	2/26/1987	2	James Madison	Springfield, VA	FA-10
	Elliott, Kevin	WR	6-3	205	12/21/1988	2	Florida A&M	Orlando, FL	FA-12
	Hopkins, Dustin	K	6-2	193	10/1/1990	R	Florida State	Houston, TX	D6-13
	Kolb, Kevin	QB	6-3	218	8/24/1984	7	Houston	Stephenville, TX	FA-13
	RESERVE/LEFT SQUAD								
30	Silva, Mana	DB	6-0	206	8/17/1988	2	Hawaii	Hilo, HI	FA-12
	<del></del>						· <del></del>	<del></del>	

	BUFFALO BILLS 2013 NUMERICAL ROSTER								
	NAME	POS	HT	WT	AGE	EXP	-	HOMETOWN	HOW ACQ.
2	Dan Carpenter	K	6-2	228	28	6	Montana	Helena, MT	FA-13
7	EJ Manuel Jeff Tuel	QB QB	6-4	237 221	23 22	R R	Florida State Washington State	Virginia Beach, VA Fresno, CA	D1-13 UFA-13
8	Brian Moorman	P	6-0	174	37	13	Pittsburg State	Sedgwick,KS	FA-13
9	Thad Lewis	QB	6-2	219	26	3	Duke	Opa-Locka, FL	FA-13
10	Robert Woods	WR	6-0	190	21	R	Southern California	Carson, CA	D2a-13
11	T.J. Graham	WR	5-11	188	24	2	North Carolina State	Raleigh, NC	D3-12
13	Stevie Johnson	WR	6-2	207	26	6	Kentucky	San Francisco, CA	D7b-08
15	Chris Hogan Leodis McKelvin	WR CB	6-1 5-10	220 185	25 28	1 6	Monmouth (N.J.) Troy	Ramapo, NJ	FA-12 D1-08
21	Fred Jackson	RB	6-1	216	32	7	Coe College	Waycross, GA Fort Worth, TX	FA-06
	Aaron Williams	SS	6-0	199	23	3	Texas	Round Rock, TX	D2-11
	Stephon Gilmore	CB	6-1	190	23	2	South Carolina	Rock Hill, SC	D1-12
	Da'Norris Searcy	FS	5-11	216	25	3	North Carolina	Decatur, GA	D4a-11
27	Duke Williams	FS	5-11		23	R	Nevada	Reno, NV	D4-13
28	C.J. Spiller	RB	5-11		25	4	Clemson	Lake Butler, FL	D1-10
31	Jairus Byrd Ron Brooks	FS CB	5-10 5-10		27 25	5	Oregon LSU	Clayton, MO Irving, TX	D2a-09 D4b-12
35	Jim Leonhard	DB	5-8	188	31	9	Wisconsin	Tony, WI	FA-13
	Jonathan Meeks	DB	6-0	209	24	R	Clemson	Rock Hill, SC	D5-13
	Nickell Robey	СВ	5-8	165	21	R	Southern California	Frostproof, FL	UFA-13
	Frank Summers	FB	5-9	248	28	1	UNLV	Oakland, CA	FA-13
42	Ronnie Wingo	RB	6-3	231	22	R	Arkansas	St. Louis, MO	FA-13
	Brandon Smith Evan Rodriguez	DB FB	6-1 6-2	205 239	26 25	1	Arizona State Temple	Bakersfield, CA North Bergen, NJ	FA-13 FA-13
	Kiko Alonso	MLB	6-3	238	23	R	Oregon	Los Gatos, CA	D2b-13
	Arthur Moats	MLB	6-2	250	23	4	James Madison	Portsmouth, VA	D6a-10
	Nigel Bradham	OLB	6-2	241	24	2	Florida State	Crawfordville, FL	D4a-12
55	Jerry Hughes	DE	6-2	254	25	4	Texas Christian	Sugar Land, TX	TR-13
	Ty Powell	LB	6-2	249	25	R	Harding	Marina, CA	FA-13
	Doug Legursky	G	6-1	315	27	5	Marshall	Beckley, WV	FA-13
60	Kraig Urbik	G G	6-5 6-7	324 325	28 28	5 1	Wisconsin	Hudson, WI	W-10 (PIT)
62 64	Mark Asper J.J. 'Unga	G	6-7	320	26	R	Oregon Midwestern State	Idaho Falls, ID Rochester, CA	FA-13 FA-13
65	Garrison Sanborn	LS	6-1	240	28	5	Florida State	Tampa, FL	FA-09
	Thomas Welch	T	6-7	310	26	3	Vanderbilt	Brentwood, TN	FA-12
	Eric Wood	С	6-4	310	27	5	Louisville	Cincinnati, OH	D1b-09
	Antoine McClain	OG	6-5	336	24	1	Clemson	Anniston, AL	W-13 (OAK)
77	Cordy Glenn	LT RT	6-6	345 316	24 31	2	Georgia Ctata	Riverdale, GA	D2-12
81	Erik Pears Marcus Easley	WR	6-8 6-2	217	24	8	Colorado State Connecticut	Price, UT Stratford, CT	FA-10 D4-10
82	Tony Moeaki	TE	6-3	252	26	4	lowa	Wheaton, IL	FA-13
	Scott Chandler	TE	6-7	263	28	7	Iowa	Bedford, TX	W-10 (DAL)
85	Lee Smith	TE	6-6	265	26	3	Marshall	Powell, TN	W-11 (NE)
	Marquise Goodwin	WR	5-9	179	23	R	Texas	Garland, TX	D3-13
89	Chris Gragg	TE	6-3	244	23	R	Arkansas	Warren, AR	D7-13
90	Alan Branch Manny Lawson	DL OLB	6-6 6-5	325 240	29 29	7 8	Michigan North Carolina State	Rio Rancho, NM Goldsboro, NC	FA-13 FA-13
	Mario Williams	DE	6-6	292	28	8	North Carolina State	Richlands, NC	FA-13
	Kyle Williams	DT	6-1	303	30	8	LSU	Ruston, LA	D5a-06
96	Stefan Charles	DT	6-5	323	25	R	Regina	Toronto, Ontario	FA-13
97	Corbin Bryant	DT	6-4	300	25	1	Northwestern	Chicago, IL	FA-12
99	Marcell Dareus	DT	6-3	331	23	3	Alabama	Huffman, AL	D1-11
6	PRACTICE SQUAD	OB	6.2	215	20	2	Orogon	Ookland CA	EA 40
6 14	Dennis Dixon Cordell Roberson	QB WR	6-3 6-4	215 205	28 23	3 R	Oregon Stephen F. Austin	Oakland, CA Jefferson, TX	FA-13 FA-13
17	Brandon Kaufman	WR	6-5	215	23	R	Eastern Washington	Denver, CO	FA-13
	Mario Butler	DB	6-1	187	25	2	Georgia Tech	Jacksonville, FL	FA-13
56	Jacquies Smith	LB	6-2	260	23	1	Missouri	Dallas, TX	FA-13
	Jamaal Johnson-Webb	OT	6-6	306	23	R	Alabama A&M	Atlanta, GA	FA-13
	Edawn Coughman	OT	6-4	313	25	1	Shaw	East Point, GA	FA-13
98	Ikponmwosa Igbinosun RESERVE/NON-FOOTBAL	DE I II I NE	6-3	286	23	1	Southern Connecticut State	Rahway, NJ	FA-13
75	Chris Hairston	RT	6-6	330	24	3	Clemson	Winston-Salem, NC	D4b-11
-	INJURED RESERVE		1 6 -	01-			<u> </u>	0, 1,	F
4	Kevin Kolb	QB	6-3	218	29	7	Houston	Stephenville, TX	FA-13
5 18	Dustin Hopkins Kevin Elliott	K WR	6-2 6-3	193 205	23 25	R 2	Florida State Florida A&M	Houston, TX Orlando, FL	D6-13 FA-12
	Mike Caussin	TE	6-5	243	25 26	2	James Madison	Springfield, VA	FA-12 FA-10
	Alex Carrington	DE	6-5	301	26	4	Arkansas State	Tupelo, MS	D3-10
	RESERVE/LEFT SQUAD							•	
30	Mana Silva	DB	6-0	206	24	2	Hawaii	Hilo, HI	FA-12

## **BUFFALO BILLS UNOFFICIAL 2013 DEPTH CHART**

## **OFFENSE**

WR	13 Stevie Johnson	10 Robert Woods	81 Marcus Easley
----	-------------------	-----------------	------------------

LT 77 Cordy Glenn 66 Thomas Welch

59 Doug Legursky LG 62 Mark Asper 64 J.J. 'Unga

70 Eric Wood С RG

60 Kraig Urbik 73 Antoine McClain

RT 79 Erik Pears 66 Thomas Welch

84 Scott Chandler 85 Lee Smith TE 89 Chris Gragg 82 Tony Moeaki QB 3 EJ Manuel 9 Thad Lewis 7 Jeff Tuel

28 C.J. Spiller 22 Fred Jackson RB FΒ 38 Frank Summers 48 Evan Rodriguez

WR 11 T.J. Graham 88 Marquise Goodwin 15 Chris Hogan

## **DEFENSE**

42 Ronnie Wingo

LDE	90 Alan Branch	97 Corbin Bryant
DT	95 Kyle Williams	96 Stefan Charles

DT 99 Marcell Dareus

**RDE** 94 Mario Williams 55 Jerry Hughes 91 Manny Lawson 57 Ty Powell 52 Arthur Moats

MLB 50 Kiko Alonso WLB 53 Nigel Bradham

SLB

LCB 21 Leodis McKelvin 44 Brandon Smith

23 Aaron Williams SS 35 Jim Leonhard 36 Jonathan Meeks 31 Jairus Byrd FS 25 Da'Norris Searcy 27 Duke Williams RCB 24 Stephon Gilmore 33 Ron Brooks 37 Nickell Robev

## **SPECIALISTS**

Κ 2 Dan Carpenter 8 Brian Moorman KO 2 Dan Carpenter

KOR 88 Marquise Goodwin 81 Marcus Easley 11 T.J. Graham 21 Leodis McKelvin 35 Jim Leonhard PR 10 Robert Woods

LS 65 Garrison Sanborn Н 8 Brian Moorman

## **COACHING STAFF**

Head Coach: Doug Marrone

Assistants: Greg Adkins (Tight Ends); Kurt Anderson (Offensive Quality Control); John Anselmo (Special Teams Assistant); Samson Brown (Assistant Defensive Backs); Stephen Brown (Assistant to the Head Coach); Eric Ciano (Head Strength and Conditioning); Danny Crossman (Special Teams Coordinator); Chuck Driesbach (Linebackers); Brian Fleury (Defensive Quality Control); Nathaniel Hackett (Offensive Coordinator/Quarterbacks): Donnie Henderson (Defensive Backs): Ike Hilliard (Wide Receivers); Dan Liburd (Strength and Conditioning Assistant); Hal Luther (Assistant Strength and Conditioning); Pat Morris (Offensive Line); Jim O'Neil (Linebackers); Mike Pettine (Defensive Coordinator); Jason Rebrovich (Defensive Quality Control); Jason Vrable (Offensive Quality Control); Anthony Weaver (Defensive Line); Tyrone Wheatley (Running Backs)

## PRONUNCIATION GUIDE

**COACHES** 

mah-ROWN Marrone, Doug Pettine, Mike PET-in

**PLAYERS** 

Byrd, **Jairus** Robey, Nickell Nick-ELL Jair-iss DAR-e-us (like 'jar') Searcy, Da'Norris Dareus. Marcell SIR-cee steph-AHN Gilmore, Stephon Tuel, Jeff tool Moeaki. Tonv MO-ee-AH-kee 'Unga, J.J. OO-nguh Pears, Erik **PEERS Urbik**, Kraiq ER-bick

# **2013 TRANSACTIONS**

Jan. 1	Russ Brandon promoted to President and Chief Executive Officer
Jan. 7	Doug Marrone named Head Coach
Jan. 10	Hired Nathaniel Hackett (Offensive Coordinator) and Mike Pettine (Defensive Coordinator)
Jan. 14	Named Danny Crossman Special Teams Coordinator
Jan. 15	Hired 10 to the coaching staff: Eric Ciano (Head Strength and Conditioning), Donnie Henderson
	(Defensive Backs), Chuck Driesbach (Linebackers), Tyrone Wheatley (Running Backs), Jim O'Neil
	(Linebackers), Greg Adkins (Tight Ends), Anthony Weaver (Defensive Line), Brian Fleury Defensive
	Quality Control), Samson Brown (Assistant Defensive Backs) and Jason Rebrovich (Defensive Quality
	Control)
Jan. 16	Signed TE <b>Joe Sawyer</b> and DB <b>Dominique Ellis</b> as reserve/future signings
Jan. 17	Hired <b>Ike Hilliard</b> (Wide Receivers), <b>John Anselmo</b> (Special Teams Assistant) and <b>Hal Luther</b>
oun. 17	(Assistant Strength and Conditioning) to the coaching staff
Jan. 19	Named <b>Pat Morris</b> offensive line coach
Jan. 28	Named <b>Kurt Anderson</b> and <b>Jason Vrable</b> offensive quality control coaches
Feb. 7	Announced the team will not tender WR <b>Donald Jones</b>
Feb. 11	Released LB Nick Barnett and SS George Wilson
Feb. 14	Released CB Terrence McGee and signed free agent QB Aaron Corp and OL Hutch Eckerson
Feb. 15	Re-signed QB Tarvaris Jackson
Feb. 19	Re-signed OL Colin Brown
Feb. 19	Signed Assistant General Manager/Director of Player Personnel <b>Doug Whaley</b> to a contract extension
March 1	FS Jairus Byrd designated as franchise player
March 4	DE Chris Kelsay placed on Reserve/Retired Placed DE Shawne Merriman on Reserve/Retired
March 6	
March 7	Re-signed LB Bryan Scott and announced TE Mike Caussin's contract has tolled
March 9	Agreed to terms to re-sign CB Leodis McKelvin
March 13	Signed unrestricted free agent LB <b>Manny Lawson</b>
April 2	Signed RB <b>Tashard Choice</b> to a contract extension; TE <b>Dorin Dickerson</b> accepted and signed his
April O	tender; signed unrestricted free agent DT <b>Alan Branch</b>
April 8	Signed free agent QB <b>Kevin Kolb</b>
April 12	Claimed and awarded LB Marcus Dowtin off waivers from the Philadelphia Eagles
April 18	Signed five free agents: DE Jamie Blatnick, DE Kourtnei Brown, K Chris Koepplin, P Brian
April 20	Stahovich and FB Frank Summers
April 29	Acquired LB Jerry Hughes from the Indianapolis Colts in exchange for LB Kelvin Sheppard
April 29	Released QB Aaron Corp, T Adam Grant, K Chris Koepplin and TE Joe Sawyer
April 29	Agreed to terms with 16 undrafted free agents: G Zack Chibane, DE Izaan Cross, DB Jordan
	Dangerfield, CB Kip Edwards, RB Kendall Gaskins, WR Brandon Kaufman, CB Vernon Kearney,
	WR Kevin Norrell, LB Keith Pough, CB Nickell Robey, WR Da'Rick Rogers, CB Jumal Rolle, FB
May	Drew Smith, DT Aaron Tipoti, QB Jeff Tuel and C Ryan Turnley
May 9	Signed seventh-round (222nd overall) draft selection TE Chris Gragg
May 10	Signed four draft selections: third-round (78th overall) WR <b>Marquise Goodwin</b> , fourth-round (105th
	overall) DB <b>Duke Williams</b> , fifth-round (143 <sup>rd</sup> overall) <b>Jonathan Meeks</b> and sixth-round (177th overall) K
May 12	Dustin Hopkins  Puddy Niv announced by is stanning over from his duties as Everythic Vice Bresident/Conseq Manager
May 13	Buddy Nix announces he is stepping away from his duties as Executive Vice President/General Manager
Marrada	and will transition to Special Assistant
May 14	Claimed and awarded TE <b>Mickey Shuler</b> off waivers from the Oakland Raiders; WR <b>Kevin Norrell</b>
May 45	Waived/Injured.
May 15	Signed second-round (46th overall) draft selection LB <b>Kiko Alonso</b>
May 16	Promoted <b>Doug Whaley</b> to General Manage; hired <b>Jim Monos</b> as Director of Player Personnel and
	Kelvin Fisher as Director of College Scouting; C.J. Leak promoted to Area Scout and Pete Harris
	elevated to BLESTO Scout; <b>Chuck Cook</b> transitions to National Scout and <b>Doug Majeski</b> adds National
May 04	Cross Checker to his Coordinator of College Scouting title
May 21	Signed second-round (41st overall) draft selection WR Robert Woods
May 30	Signed free agent WR <b>DeMarco Sampson</b> and waived DB <b>Vernon Kearney</b>
June 5	Signed OL Doug Legursky and waived LB Greg Lloyd
June 10	Released QB Tarvaris Jackson
June 14	Signed first-round (16th overall) draft selection QB <b>EJ Manuel</b>
July 2	Released WR Kevin Norrell from Reserve/Injured
July 23	Released DE Mark Anderson and placed OL Chris Hairston on Reserve/Physically Unable to Perform
11 11 11 / / /	Rejeased U. L.DUS SCOTI 200 LE MICKOV SOUIOF

# 2013 TRANSACTIONS (CONT'D)

July 28	Signed OL Antoine Caldwell and OL Tony Hills
July 31	Signed DB <b>Don Unamba</b>
August 3	Signed WR Terrell Sinkfield
August 4	Signed TE Nick Provo and released OL Hutch Eckerson
August 5	DB Mana Silva left squad
August 7	Signed DB Mark LeGree
August 13	Released P Brian Stahovich
August 14	Released TE Mike Caussin, designated as waived/injured
August 14 August 15	Signed LB <b>Jamaal Westerman</b> Reached an injury settlement with DT <b>Aaron Tipoti</b> and released him from the roster
August 18	Placed WR <b>Kevin Elliott</b> on Injured Reserve
August 18	Released OL Tony Hills, DB Mark LeGree, WR Terrell Sinkfield and DB Don Unamba
August 19	Released K Rian Lindell
August 20	Released OL <b>Keith Williams</b> , designated as waived/injured
August 20	Signed FS <b>Jairus Byrd</b> to a one-year franchise tender
August 25	Signed QB Matt Leinart
August 25	Acquired QB <b>Thaddeus Lewis</b> from the Detroit Lions in exchange for LB <b>Chris White</b>
August 26	Released DB Dominique Ellis, CB Jumal Rolle, WR Da'Rick Rogers, WR DeMarco Sampson and C
3	Ryan Turnley
August 26	Placed OT Chris Hairston on Reserve/Non-Football Illness and reached and injury settlement with OG
	Keith Williams and released him from Injured Reserve
August 30	Signed C Eric Wood to a contract extension
August 30	Released DE Kourtnei Brown, RB Zach Brown, DB Crezdon Butler, G Antoine Caldwell, G Zack
	Chibane, DB Jordan Dangerfield, TE Dorin Dickerson, DB Kip Edwards, RB Kendall Gaskins, DT
	Jarron Gilbert, DB T.J. Heath, WR Brandon Kaufman, QB Matt Leinart, LB Keith Pough, TE Nick
	Provo, T Zebrie Sanders, LB Brian Smith and C David Snow
August 30	Placed QB Kevin Kolb, WR Brad Smith and RB Drew Smith on Injured Reserve
August 31	Released DE Jamie Blatnick, DE Izaan Cross, QB Thaddeus Lewis, LB Bryan Scott and DT Torell
0 1 1 4	Troup
September 1	Signed G Marc Asper, DE Jamie Blatnick, DE Izaan Cross, QB Thad Lewis and WR Tommy Streeter
September 1	to the Practice Squad Claimed and awarded CB <b>Brandon Burton</b> off of waivers from the Minnesota Vikings
September 2	Signed CB Johnny Adams, OT Edawn Coughman and RB Ronnie Wingo to the Practice Squad
September 2	Signed DB <b>Jim Leonhard</b> to the 53-man roster
September 3	Signed K Dan Carpenter to the 53-man roster
September 5	Reached an injury settlement with RB <b>Drew Smith</b> and released him from Injured Reserve
September 10	Promoted CB <b>Johnny Adams</b> from the Practice Squad to the 53-man roster and released DT <b>Jay Ross</b>
September 10	Signed DB <b>Brandon Smith</b> to the Practice Squad
September 23	Placed DE <b>Alex Carrington</b> on Injured Reserve
September 24	Signed DT Jay Ross to the 53-man roster
September 24	Signed DL Adewale Ojomo to the Practice Squad and released DE Izaan Cross
October 4	Released P Shawn Powell
October 6	Signed P Brian Moorman
October 7	Promoted QB <b>Thad Lewis</b> to the 53-man roster and placed K <b>Dustin Hopkins</b> on Injured Reserve
October 7	Claimed and was awarded OG Antoine McClain off of waivers from Oakland and released OL Sam
	Young
October 8	Signed QB <b>Dennis Dixon</b> to the Practice Squad
October 9	Signed CB <b>Johnny Adams</b> to the Practice Squad
October 14	Signed QB Matt Flynn to the 53-man roster and placed DB Jonathan Meeks on Injured
0	Reserve/Designated for Return
October 15	Promoted OL Mark Asper to the 53-man roster and released OL Colin Brown
October 15	Signed OL Bryant Browning and LB Jacquies Smith to the Practice Squad and released DE Jamie
Ootobor 25	Blatnick from the Practice Squad  Promoted PR Pannia Wings to the 53 man rector and released CR Pranden Burton
October 25	Promoted RB Ronnie Wingo to the 53-man roster and released CB Brandon Burton  Released DT Jav Ross from the 53 man roster and signed WR Cordal Reharson to the Brantice Square
October 29 October 30	Released DT <b>Jay Ross</b> from the 53-man roster and signed WR <b>Cordell Roberson</b> to the Practice Squad Signed DT <b>Stefan Charles</b> to the 53-man roster
November 4	Signed FB <b>Evan Rodriguez</b> to the 53-man roster and released QB <b>Matt Flynn</b>
November 8	Released WR <b>Brad Smith</b> from Reserve/Injured
November 12	Signed DT <b>Ikponmwosa Igbinosun</b> to the Practice Squad; released DE <b>Adewale Ojomo</b> from the
110 VOITIBUT 12	organist by important to any rational organist and rational organist included by Ademaic Opinio noin the

Practice Squad

# 2013 TRANSACTIONS (CONT'D)

November 19	Released CB Justin Rogers from 53-man roster
November 19	Signed DB Mario Butler to the Practice Squad and released DB Johnny Adams
November 20	Signed OT J.J. 'Unga to the 53-man roster
November 25	Signed OT Manase Foketi to the Practice Squad and released OG Bryant Browning
December 3	Signed OT Jamaal Johnson-Webb to the Practice Squad and released OT Manase Foketi
December 4	Signed TE Tony Moeaki and released RB Tashard Choice
December 10	Activated DB <b>Jonathan Meeks</b> from Injured Reserve/Designated to Return to 53-man roster and released LB <b>Jamal Westerman</b>
December 10	Signed WR Brandon Kaufman to the Practice Squad and released WR Tommy Streeter
December 23	Signed DT Alan Branch to a contract extension

# **HOW THE BILLS WERE BUILT**

YEAR	DRAFTEES	VETERAN FREE AGENTS	TRADES	FREE AGENTS
2006	Kyle Williams (5a)			Fred Jackson (UFA)
2008	Leodis McKelvin (1)			
	Stevie Johnson (7b)			
2009	Eric Wood (1b)			Garrison Sanborn (UFA)
	Jairus Byrd (2a)			
2010	C.J. Spiller (1)	Scott Chandler (4) SD (2007)		
	Arthur Moats (6a)	Erik Pears (UFA) DEN (2005)		
		Kraig Urbik (3) PIT (2009)		
2011	Marcell Dareus (1)	Lee Smith (5) NE (2011)		
	Aaron Williams (2)			
	Da'Norris Searcy (4a)			
2012	Stephon Gilmore (1)	Corbin Bryant (UFA) PIT (2011)		
	Cordy Glenn (2)	Marcus Easley (4) BUF (2010)		
	T.J. Graham (3)	Chris Hogan (UFA) SF (2011)		
	Nigel Bradham (4a)	Thomas Welch (7) PIT (2010)		
	Ron Brooks (4b)	Mario Williams (1) HOU (2006)		
2013	EJ Manuel (1)	Mark Asper (6) BUF (2012)	Jerry Hughes from	Nickell Robey (UFA)
	Robert Woods (2a)	Alan Branch (2) ATL (2007)	IND (1) IND (2010)	Jeff Tuel (UFA)
	Kiko Alonso (2b)	Dan Carpenter (UFA) MIA (2008)		J.J. 'Unga (UFA) BAL
	Marquise Goodwin (3)	Stefan Charles (UFA) TEN (2013)		Ronnie Wingo (UFA) ATL
	Jonathan Meeks (5)	Manny Lawson (1) SF (2006)		
	Duke Williams (4)	Doug Legursky (UFA) PIT (2008)		
	Chris Gragg (7)	Jim Leonhard (UFA) BUF (2005)		
		Thad Lewis (UFA) STL (2010)		
		Antoine McClain (UFA) BAL (2012) Tony Moeaki (3) KC (2010)		
		Brian Moorman (FA) SEA (1999)		
		Ty Powell (UFA) (7) SEA (2013)		
		Evan Rodriguez (4) CHI (2012)		
		Brandon Smith (UFA) CAR (2011)		
		Frank Summers (5) PIT (2009)		
		1 Talik Guillineis (5) 1 11 (2009)		

(ufa) indicates undrafted rookie free agent (team) denotes team originally entered the NFL with

# **BY EXPERIENCE**

**ROSTER SIZE: 53 as of 12/10/13** 

13 YEARS (1)

Brian Moorman

9 YEARS (1)

Jim Leonhard

8 YEARS (4)

Manny Lawson Erik Pears Kyle Williams Mario Williams 7 YEARS (3)

Alan Branch Scott Chandler Fred Jackson

6 YEARS (3)

Dan Carpenter Stevie Johnson Leodis McKelvin 5 YEARS (5)

Jairus Byrd Doug Legursky Garrison Sanborn Kraig Urbik Eric Wood 4 YEARS (4)

Jerry Hughes Arthur Moats Tony Moeaki C.J. Spiller 3 YEARS (6)

Marcell Dareus Thad Lewis Da'Norris Searcy Lee Smith Thomas Welch Aaron Williams

2 YEARS (7)

Nigel Bradham Ron Brooks Marcus Easley Stephon Gilmore Cordy Glenn T.J. Graham Evan Rodriguez 1 YEAR (6)

Mark Asper Corbin Bryant Chris Hogan Antoine McClain Brandon Smith Frank Summers **ROOKIE (13)** 

Kiko Alonso Stefan Charles Marquise Goodwin Chris Gragg EJ Manuel Jonathan Meeks Ty Powell Nickell Robey Jeff Tuel J.J. 'Unga Duke Williams Ronnie Wingo



## 2013 BUFFALO BILLS ROSTER BY POSITION **HEAD COACH DOUG MARRONE**



Offense: 27

Coordinator: Nathaniel Hackett

Quality Control Coaches: Kurt Anderson, Jason Vrable

## **QUARTERBACKS (3)**

Coach: I	Nathaniel	Hackett
----------	-----------	---------

No Name Pos HT WT Exp College 3 Manuel, EJ QB 6'4 237 R Florida State 7 Tuel, Jeff QB 6'3 221 R Washington State

QB 6'2 219 9 Lewis, Thad 3 Duke

## **RUNNING BACKS (5)**

## **Coach: Tyrone Wheatley**

No Name Pos HT WT Exp College 22 Jackson, Fred RB 6'1 216 7 Coe College 28 Spiller, C.J. RB 5'11 200 4 Clemson 38 Summers, Frank FB 5'9 248 1 UNLV 42 Wingo, Ronnie RB 6'3 231 R Arkansas 48 Rodriguez, Evan FB 6'2 239 2 Temple

## **WIDE RECEIVERS (6)**

### Coach: Ike Hilliard

No Name Pos HT WT Exp College 10 Woods, Robert WR 6'0 190 R Southern California 11 Graham, T.J. WR 5'11 188 2 North Carolina State 13 Johnson, Stevie WR 6'2 207 6 Kentucky 15 Hogan, Chris WR 6'1 220 1 Monmouth (N.J.) 81 Easley, Marcus WR 6'2 217 2 Connecticut

88 Goodwin, Marquise WR 5'9 179 R Texas

## TIGHT ENDS (4)

## Coach: Greg Adkins

No Name Pos HT WT Exp College 82 Moeaki, Tony TE 6'3 252 4 Iowa 84 Chandler, Scott TE 6'7 263 7 Iowa 85 Smith. Lee TE 6'6 265 3 Marshall 89 Gragg, Chris TE 6'3 244 R Arkansas

## **OFFENSIVE LINE (9)**

## Coach: Pat Morris

No Name

5 Marshall G 6'1 315 59 Legursky, Doug G 60 Urbik, Kraig 6'5 324 5 Wisconsin 62 Asper, Mark OI 6'7 325 1 Oregon 64 'Unga, J.J. 320 R Midwestern State G 6'5 66 Welch, Thomas Т 6'7 310 3 Vanderbilt С 70 Wood, Eric 6'4 310 5 Louisville 73 McClain, Antoine OG 6'5 336 Clemson 1 345 77 Glenn, Cordy LT 6'6 2 Georgia 79 Pears, Erik RT 6'8 316 8 Colorado State

Pos HT WT Exp College

Defense: 23

Coordinator: Mike Pettine

Quality Control Coaches: Brian Fleury, Jason Rebrovich

## **DEFENSIVE LINE (7)**

## Coach: Anthony Weaver

No Name Pos HT WT Exp College 55 Hughes, Jerry DE 6'2 254 4 Texas Christian 90 Branch, Alan DL 6'6 325 7 Michigan 94 Williams, Mario DE 6'6 292 8 North Carolina State 95 Williams, Kyle DT LSU 6'1 303 8 96 Charles, Stefan DT 323 R Regina 6'3

97 Bryant, Corbin DT 6'4 300 1 Northwestern 99 Dareus, Marcell DT 6'3 331 3 Alabama

## LINEBACKERS (5)

## Coaches: Chuck Driesbach, Jim O'Neil

No Name Pos HT WT Exp College MLB 6'3 50 Alonso, Kiko 238 R Oregon 52 Moats, Arthur MLB 6'2 250 4 James Madison 53 Bradham, Nigel OLB 6'2 241 2 Florida State 57 Powell, Ty LB 6'2 249 R Harding

91 Lawson, Manny OLB 6'5 240 8 North Carolina State

## **DEFENSIVE BACKS (11)**

## Coach: Donnie Henderson Assistant: Samson Brown


No Name Pos HT WT Exp College 21 McKelvin, Leodis CB 5'10 185 6 Troy 23 Williams, Aaron SS 6'0 199 3 Texas 24 Gilmore, Stephon South Carolina CB 6'1 190 2 25 Searcy, Da'Norris FS 5'11 216 3 North Carolina 27 Williams, Duke FS 5'11 201 R Nevada 31 Byrd, Jairus FS 5'10 203 5 Oregon 33 Brooks, Ron CB 5'10 190 2 LSU 35 Leonhard, Jim DB 5'8 188 9 Wisconsin 36 Meeks, Jonathan DB 6'0 209 R Clemson

Southern California 37 Robey, Nickell CB 5'8 165 R 44 Smith, Brandon DB 6'1 205 1 Arizona State

## SPECIAL TEAMS (3)

## Coach: Danny Crossman Assistant: John Anselmo

No Name Pos HT WT Exp College 2 Carpenter, Dan K 6'2 228 6 Montana 65 Sanborn, Garrison LS Florida State 6'1 240 5 8 Moorman, Brian Ρ 6'0 174 13 Pittsburg State



# **HERD OF STATS**

REGULAR SEASON GAME #16
Buffalo Bills at New England Patriots
Sunday, December 29, 2013

## **2013 HERD OF STATS**

**Game-By-Game Starters** Offensive Highs & Lows **Defensive Highs & Lows Bills Superlatives Opponent Superlatives Defensive Summaries Defensive Statistics Scoring Drives Game-by-Game Team Game-by-Game Rushing Game-by-Game Passing Game-by-Game Receiving Game-by-Game Punting/Kicking Game-by-Game Punt Returns Game-by-Game Kickoff Returns Game-by-Game Defensive Stats Big Plays** Goal-to-Go Inside the 20

Turnover Analysis
ETCs
Game Summaries
Player Participation
NFL Stats

**The Last Time** 

## **2013 BUFFALO BILLS GAME-BY-GAME STARTERS**

**OFFENSE** 

	OFFENSE										
OPP	WR	LT	LG	С	RG	RT	TE	WR	QB	RB	WR/FB/TE
vs NE	Johnson	Glenn	Brown	Wood	Urbik	Pears	Chandler	Graham	Manuel	Spiller	Woods
vs CAR	Johnson	Glenn	Brown	Wood	Urbik	Pears	Chandler	Woods	Manuel	Spiller	Summers
at NYJ	Johnson	Glenn	Brown	Wood	Urbik	Pears	Chandler	Woods	Manuel	Spiller	Smith
vs BAL	Johnson	Glenn	Brown	Wood	Urbik	Pears	Smith	Woods	Manuel	Spiller	Summers
at CLE	Johnson	Glenn	Brown	Wood	Urbik	Pears	Chandler	Woods	Manuel	Jackson	Smith
vs CIN	Woods	Glenn	Legursky	Wood	Urbik	Pears	Smith	Graham	Lewis	Jackson	Summers
at MIA	Johnson	Glenn	Legursky	Wood	Urbik	Pears	Chandler	Woods	Lewis	Jackson	Smith
at NO	Johnson	Glenn	Legursky	Wood	Urbik	Pears	Chandler	Woods	Lewis	Jackson	Smith
vs KC	Johnson	Glenn	Legursky	Wood	Urbik	Pears	Smith	Graham	Tuel	Jackson	Summers
at PIT	Johnson	Glenn	Legursky	Wood	Urbik	Pears	Chandler	Graham	Manuel	Spiller	Smith
vs NYJ	Goodwin	Glenn	Legursky	Wood	Urbik	Pears	Smith	Graham	Manuel	Jackson	Summers
vs ATL	Johnson	Glenn	Legursky	Wood	Urbik	Pears	Smith	Woods	Manuel	Spiller	Summers
at TB	Johnson	Glenn	Legursky	Wood	Urbik	Pears	Smith	Woods	Manuel	Spiller	Gragg
at JAX	Johnson	Glenn	Legursky	Wood	Urbik	Pears	Smith	Woods	Manuel	Spiller	Summers
vs MIA	Woods	Glenn	Legursky	Wood	Urbik	Pears	Smith	Graham	Lewis	Spiller	Summers
						DEFENSE					
OPP	LDE	DT	DT	RDE	SLB	MLB	WLB/CB	LCB	RCB	SS	FS
vs NE	Carrington	K. Williams	Dareus	M. Williams	Lawson	Alonso	Moats	McKelvin	Rogers	A.Williams	Searcy
vs CAR	Carrington	K. Williams	Dareus	M. Williams	Lawson	Alonso	Moats	McKelvin	Rogers	A.Williams	Searcy
at NYJ	Carrington	K. Williams	Dareus	M. Williams	Lawson	Alonso	Moats	McKelvin	Rogers	A.Williams	Searcy
vs BAL	Branch	K. Williams	Dareus	M. Williams	Lawson	Alonso	Moats	A.Williams	Rogers	Leonhard	Searcy
at CLE	Branch	K. Williams	Dareus	M. Williams	Lawson	Alonso	Moats	A.Williams	Rogers	Leonhard	Searcy
vs CIN	Branch	K. Williams	Dareus	M. Williams	Lawson	Alonso	Moats	McKelvin	A.Williams	Searcy	Byrd
at MIA	Branch	K. Williams	Dareus	M. Williams	Lawson	Alonso	Moats	McKelvin	A.Williams	Leonhard	Searcy
at NO	Branch	K. Williams	Dareus	M. Williams	Hughes	Alonso	Moats	McKelvin	Gilmore	A.Williams	Byrd
vs KC	Branch	K. Williams	Dareus	M. Williams	Lawson	Alonso	Moats	McKelvin	Gilmore	A.Williams	Byrd
at PIT	Branch	K. Williams	Dareus	M. Williams	Lawson	Alonso	Moats	Leonhard	Gilmore	A.Williams	Byrd
vs NYJ	Branch	K. Williams	Dareus	M. Williams	Lawson	Alonso	Moats	McKelvin	Gilmore	A.Williams	Byrd
vs ATL	Branch	K. Williams	Dareus	M. Williams	Lawson	Alonso	Moats	McKelvin	Gilmore	A.Williams	Byrd
at TB	Branch	K. Williams	Dareus	M. Williams	Lawson	Alonso	Bradham	McKelvin	Gilmore	A.Williams	Byrd
at JAX	Branch	K. Williams	Dareus	M. Williams	Lawson	Alonso	Robey	McKelvin	Gilmore	A.Williams	Byrd
vs MIA	Branch	K. Williams	Bryant	M. Williams	Lawson	Alonso	Robey	McKelvin	Gilmore	Leonhard	Byrd

# **2013 OFFENSIVE HIGHS & LOWS**

DEST		WORST
BEST		WORST
37 vs NYJ 11/17	POINTS	6 at TB 12/8
25 vs. KC 11/3, vs. JAX 12/15	FIRST DOWNS	14 vs NYJ 11/17, at TB 12/8
12 vs. JAX 12/15	RUSHING FIRST DOWNS	1 at TB 12/8
13 vs CAR 9/15, at NO 10/27	PASSING FIRST DOWNS	6 vs NE 9/8, at NYJ 9/15
47% vs CIN 10/13, at MIA 10/20	THIRD DOWN EFFICIENCY	9% at TB 12/8
470 vs. KC 11/3	TOTAL NET YARDS	214 at TB 12/8
6.4 vs. ATL 12/1	AVERAGE PER PLAY	3.5 at PIT 11/10, at TB 12/8
241 vs. KC 11/3	NET YARDS RUSHING	67 at TB 12/8
287 vs CAR 9/15	NET YARDS PASSING	132 at PIT 11/10
0 vs NE 9/8, vs. KC 11/3, vs. ATL 12/1	QB SACKS	8 at NYJ 9/15
296 vs CAR 9/15	GROSS YARDS PASSING	150 vs NE 9/8
42 at NYJ 9/15	PASS ATTEMPTS	22 vs BAL 9/29
27 vs CAR 9/15	PASS COMPLETIONS	10 vs BAL 9/29
0 (Five times, most recent vs. ATL 12/1)	INTERCEPTED	4 at TB 12/8
8.4 vs NYJ 11/17	YARDS PER PASS	3.1 at PIT 11/10
51.0 at NYJ 9/15	PUNTING AVERAGE	33.3 vs NYJ 11/17
5 at TB 12/8	PUNT RETURNS	0 vs NE 9/8
36 at TB 12/8	PUNT RETURN YARDS	0 vs NE 9/8, vs MIA 12/22
5 vs CIN 10/13	KICKOFF RETURNS	0 (Four times, most recent vs MIA 12/22)
101 vs CIN 10/13	KICKOFF RETURN YARDS	0 (Four times, most recent vs MIA 12/22)
4 vs NYJ 11/17, vs. ATL 12/1	TOUCHDOWNS	0 at TB 12/8
3 at CLE 10/3, vs. ATL 12/1	RUSHING TOUCHDOWNS	0 (Five times, most recent at TB 12/8)
2 (Four times, most recent vs. JAX 12/15)	PASSING TOUCHDOWNS	0 (Four times, most recent vs MIA 12/22)
36:31 vs MIA 12/22	TIME OF POSSESSION	22:17 vs NE 9/8

# 2013 DEFENSIVE HIGHS & LOWS

BEST		WORST
0 vs MIA 12/22	POINTS	35 at NO 10/27
6 vs MIA 12/22	FIRST DOWNS	26 (Three Times, most recent vs. ATL 12/1)
0 vs BAL 9/29	RUSHING FIRST DOWNS	9 (Three Times, most recent at JAX 12/15)
4 vs MIA 12/22	PASSING FIRST DOWNS	18 vs. NE 9/8
14% vs MIA 12/22	THIRD DOWN EFFICIENCY	56 % vs. ATL 12/1
103 vs MIA 12/22	TOTAL NET YARDS	513 at NYJ 9/15
2.0 vs MIA 12/22	AVERAGE PER PLAY	7.3 at NYJ 9/15
14 vs MIA 12/22	NET YARDS RUSHING	182 at NYJ 9/15
81 at TB 12/8	NET YARDS PASSING	331 at NYJ 9/15
7 vs MIA 12/22	QB SACKS	0 at NYJ 9/15
90 at TB 12/8	GROSS YARDS PASSING	347 vs BAL 9/29
25 at TB 12/8	PASS ATTEMPTS	52 vs. NE 9/8
9 at TB 12/8	PASS COMPLETIONS	29 vs. NE 9/8
5 vs BAL 9/29	INTERCEPTED	0 (Four times, most recent vs. ATL 12/1)
2.2 vs MIA 12/22	YARDS PER PASS	11.4 at NYJ 9/15
39.0 at PIT 11/10	PUNTING AVERAGE	52.8 vs. KC 11/3
1 (Three times, most recent vs. NYJ 11/17)	PUNT RETURNS	7 at CLE 10/3
0 (Three times, most recent vs MIA 12/22)	PUNT RETURN YARDS	179 at CLE 10/3
1 (Four times, most recent at JAX 12/15)	KICKOFF RETURNS	5 vs NYJ 11/17, vs MIA 12/22
1 at PIT 11/10	KICKOFF RETURN YARDS	115 vs NYJ 11/17, vs. ATL 12/1
0 vs MIA 12/22	TOUCHDOWNS	5 at NO 10/27
0 (Seven times, most recent vs MIA 12/22)	RUSHING TOUCHDOWNS	3 vs. ATL 12/1
0 vs. KC 11/3, vs MIA 12/22	PASSING TOUCHDOWNS	5 at NO 10/27
23:29 vs MIA 12/22	TIME OF POSSESSION	42:52 vs CIN 10/13

# 2013 BILLS SUPERLATIVES

		RUSHING
Yards	149	C. Spiller vs. ATL 12/1
Average (min. 10 carries)		C. Spiller vs. ATL 12/1
Long	77	C. Spiller vs. ATL 12/1
Touchdowns	2	F. Jackson at CLE 10/3
		PASSING
Attempts		E. Manuel at NYJ 9/22
Completions	2/	E. Manuel vs. CAR 9/15
Percentage (min. 20 attempts)		E. Manuel vs. NYJ 11/17
Yards		E. Manuel vs. CAR 9/15 J. Tuel vs. KC 11/3
Long Touchdowns		
rouchdowns	2	Four times (Most recent E. Manuel at JAX 12/15)
		RECEIVING
Receptions	8	S. Johnson vs. CAR 9/15
Yards		S. Johnson vs. CAR 9/15
Average (min. 3 rec.)	23.3	R. Woods vs. MIA 12/22
Long	59	M. Goodwin vs. KC 11/3
Touchdowns	1	Fourteen times (Most recent F. Summers vs. Jax 12/15)
		0050141 754440
Dunte	۵	SPECIAL TEAMS S. Dowell vo. NE. 0/8, P. Moormon et DIT 11/10
Punts		S. Powell vs. NE 9/8, B. Moorman at PIT 11/10
In 20	3	S. Powell vs. NE 9/8, B. Moorman at PIT 11/10 Six times (Most recent B. Moorman at TB 12/8)
In 20 Longest Punt	3 66	S. Powell vs. NE 9/8, B. Moorman at PIT 11/10 Six times (Most recent B. Moorman at TB 12/8) S. Powell at NYJ 9/22
In 20  Longest Punt  Punt Return Attempts	3 66 5	S. Powell vs. NE 9/8, B. Moorman at PIT 11/10 Six times (Most recent B. Moorman at TB 12/8) S. Powell at NYJ 9/22 L. McKelvin at TB 12/8
In 20  Longest Punt  Punt Return Attempts  Punt Return Yards	3 66 5 36	S. Powell vs. NE 9/8, B. Moorman at PIT 11/10 Six times (Most recent B. Moorman at TB 12/8) S. Powell at NYJ 9/22 L. McKelvin at TB 12/8 L. McKelvin at TB 12/8
In 20  Longest Punt  Punt Return Attempts  Punt Return Yards  Punt Return Average (min. 3 ret.)	3 66 5 36 9.0	S. Powell vs. NE 9/8, B. Moorman at PIT 11/10 Six times (Most recent B. Moorman at TB 12/8) S. Powell at NYJ 9/22 L. McKelvin at TB 12/8
In 20  Longest Punt  Punt Return Attempts  Punt Return Yards	3 66 5 36 9.0	S. Powell vs. NE 9/8, B. Moorman at PIT 11/10 Six times (Most recent B. Moorman at TB 12/8) S. Powell at NYJ 9/22 L. McKelvin at TB 12/8 L. McKelvin at TB 12/8 L. McKelvin vs. KC 11/3, vs. ATL 12/1
In 20 Longest Punt Punt Return Attempts Punt Return Yards Punt Return Average (min. 3 ret.) Long Punt Return	3 66 5 36 9.0 25	S. Powell vs. NE 9/8, B. Moorman at PIT 11/10 Six times (Most recent B. Moorman at TB 12/8) S. Powell at NYJ 9/22 L. McKelvin at TB 12/8 L. McKelvin at TB 12/8 L. McKelvin vs. KC 11/3, vs. ATL 12/1 J. Leonhard at CLE 10/3
In 20	3 66 5 36 9.0 25 4 94	S. Powell vs. NE 9/8, B. Moorman at PIT 11/10 Six times (Most recent B. Moorman at TB 12/8) S. Powell at NYJ 9/22 L. McKelvin at TB 12/8 L. McKelvin at TB 12/8 L. McKelvin vs. KC 11/3, vs. ATL 12/1 J. Leonhard at CLE 10/3 M. Goodwin vs CIN 10/13
In 20	3 66 5 36 9.0 25 4 94 23.5	S. Powell vs. NE 9/8, B. Moorman at PIT 11/10 Six times (Most recent B. Moorman at TB 12/8) S. Powell at NYJ 9/22 L. McKelvin at TB 12/8 L. McKelvin at TB 12/8 L. McKelvin vs. KC 11/3, vs. ATL 12/1 J. Leonhard at CLE 10/3 M. Goodwin vs CIN 10/13 M. Goodwin vs CIN 10/13 M. Goodwin vs. ATL 12/1 M. Goodwin vs. ATL 12/1
In 20 Longest Punt	3 66 5 36 9.0 25 4 94 23.5	S. Powell vs. NE 9/8, B. Moorman at PIT 11/10 Six times (Most recent B. Moorman at TB 12/8) S. Powell at NYJ 9/22 L. McKelvin at TB 12/8 L. McKelvin at TB 12/8 L. McKelvin vs. KC 11/3, vs. ATL 12/1 J. Leonhard at CLE 10/3 M. Goodwin vs CIN 10/13 M. Goodwin vs CIN 10/13 M. Goodwin vs CIN 10/13 M. Goodwin vs. ATL 12/1 D. Carpenter vs NYJ 11/17, vs. ATL 12/1
In 20 Longest Punt	3 66 5 36 9.0 25 4 94 23.5	S. Powell vs. NE 9/8, B. Moorman at PIT 11/10 Six times (Most recent B. Moorman at TB 12/8) S. Powell at NYJ 9/22 L. McKelvin at TB 12/8 L. McKelvin at TB 12/8 L. McKelvin vs. KC 11/3, vs. ATL 12/1 J. Leonhard at CLE 10/3 M. Goodwin vs CIN 10/13 M. Goodwin vs CIN 10/13 M. Goodwin vs CIN 10/13 M. Goodwin vs. ATL 12/1 D. Carpenter vs NYJ 11/17, vs. ATL 12/1 D. Carpenter vs NYJ 11/17, vs. ATL 12/1
In 20 Longest Punt Punt Return Attempts Punt Return Yards. Punt Return Average (min. 3 ret.). Long Punt Return Kickoff Return Attempts Kickoff Return Yards. Kickoff Return Average (min 3. Ret.) Long Kickoff Return PATs Made PATs Attempted. Field Goals Made	3665369.02549423.52844	S. Powell vs. NE 9/8, B. Moorman at PIT 11/10 Six times (Most recent B. Moorman at TB 12/8) S. Powell at NYJ 9/22 L. McKelvin at TB 12/8 L. McKelvin at TB 12/8 L. McKelvin vs. KC 11/3, vs. ATL 12/1 J. Leonhard at CLE 10/3 M. Goodwin vs CIN 10/13 M. Goodwin vs CIN 10/13 M. Goodwin vs CIN 10/13 M. Goodwin vs. ATL 12/1 D. Carpenter vs NYJ 11/17, vs. ATL 12/1 D. Carpenter at NYJ 9/22, vs. MIA 12/22
In 20 Longest Punt Punt Return Attempts Punt Return Yards Punt Return Average (min. 3 ret.) Long Punt Return Kickoff Return Attempts Kickoff Return Yards Kickoff Return Average (min 3. Ret.) Long Kickoff Return PATs Made PATs Attempted Field Goals Made Field Goals Attempted	3665369.02549423.528444	S. Powell vs. NE 9/8, B. Moorman at PIT 11/10 Six times (Most recent B. Moorman at TB 12/8) S. Powell at NYJ 9/22 L. McKelvin at TB 12/8 L. McKelvin at TB 12/8 L. McKelvin vs. KC 11/3, vs. ATL 12/1 J. Leonhard at CLE 10/3 M. Goodwin vs CIN 10/13 M. Goodwin vs CIN 10/13 M. Goodwin vs CIN 10/13 M. Goodwin vs. ATL 12/1 D. Carpenter vs. NYJ 11/17, vs. ATL 12/1 D. Carpenter at NYJ 9/22, vs. MIA 12/22 Three times (Most recent D. Carpenter vs. MIA 12/22)
In 20 Longest Punt Punt Return Attempts Punt Return Yards. Punt Return Average (min. 3 ret.). Long Punt Return Kickoff Return Attempts Kickoff Return Yards. Kickoff Return Average (min 3. Ret.) Long Kickoff Return PATs Made PATs Attempted. Field Goals Made	3665369.02549423.528444	S. Powell vs. NE 9/8, B. Moorman at PIT 11/10 Six times (Most recent B. Moorman at TB 12/8) S. Powell at NYJ 9/22 L. McKelvin at TB 12/8 L. McKelvin at TB 12/8 L. McKelvin vs. KC 11/3, vs. ATL 12/1 J. Leonhard at CLE 10/3 M. Goodwin vs CIN 10/13 M. Goodwin vs CIN 10/13 M. Goodwin vs CIN 10/13 M. Goodwin vs. ATL 12/1 D. Carpenter vs NYJ 11/17, vs. ATL 12/1 D. Carpenter at NYJ 9/22, vs. MIA 12/22
In 20 Longest Punt Punt Return Attempts Punt Return Yards Punt Return Average (min. 3 ret.) Long Punt Return Kickoff Return Attempts Kickoff Return Yards Kickoff Return Average (min 3. Ret.) Long Kickoff Return PATs Made PATs Attempted Field Goals Made Field Goals Attempted	3665369.02549423.528444	S. Powell vs. NE 9/8, B. Moorman at PIT 11/10 Six times (Most recent B. Moorman at TB 12/8) S. Powell at NYJ 9/22 L. McKelvin at TB 12/8 L. McKelvin at TB 12/8 L. McKelvin vs. KC 11/3, vs. ATL 12/1 J. Leonhard at CLE 10/3 M. Goodwin vs CIN 10/13 M. Goodwin vs CIN 10/13 M. Goodwin vs CIN 10/13 M. Goodwin vs. ATL 12/1 D. Carpenter vs NYJ 11/17, vs. ATL 12/1 D. Carpenter vs NYJ 11/17, vs. ATL 12/1 D. Carpenter at NYJ 9/22, vs. MIA 12/22 Three times (Most recent D. Carpenter vs. MIA 12/22) D. Carpenter vs. CAR 9/15
In 20 Longest Punt	3665369.02549423.528444455	S. Powell vs. NE 9/8, B. Moorman at PIT 11/10 Six times (Most recent B. Moorman at TB 12/8) S. Powell at NYJ 9/22 L. McKelvin at TB 12/8 L. McKelvin at TB 12/8 L. McKelvin vs. KC 11/3, vs. ATL 12/1 J. Leonhard at CLE 10/3 M. Goodwin vs CIN 10/13 M. Goodwin vs CIN 10/13 M. Goodwin vs CIN 10/13 M. Goodwin vs. ATL 12/1 D. Carpenter vs. NYJ 11/17, vs. ATL 12/1 D. Carpenter vs. NYJ 11/17, vs. ATL 12/1 D. Carpenter at NYJ 9/22, vs. MIA 12/22 Three times (Most recent D. Carpenter vs. MIA 12/22) D. Carpenter vs. CAR 9/15  DEFENSE
In 20 Longest Punt	3665369.02549423.528444455	S. Powell vs. NE 9/8, B. Moorman at PIT 11/10 Six times (Most recent B. Moorman at TB 12/8) S. Powell at NYJ 9/22 L. McKelvin at TB 12/8 L. McKelvin at TB 12/8 L. McKelvin vs. KC 11/3, vs. ATL 12/1 J. Leonhard at CLE 10/3 M. Goodwin vs CIN 10/13 M. Goodwin vs CIN 10/13 M. Goodwin vs CIN 10/13 M. Goodwin vs. ATL 12/1 D. Carpenter vs NYJ 11/17, vs. ATL 12/1 D. Carpenter vs NYJ 11/17, vs. ATL 12/1 D. Carpenter at NYJ 9/22, vs. MIA 12/22 Three times (Most recent D. Carpenter vs. MIA 12/22) D. Carpenter vs. CAR 9/15  DEFENSE K. Alonso vs CIN 10/13
In 20 Longest Punt	3665369.02549423.528444455	S. Powell vs. NE 9/8, B. Moorman at PIT 11/10 Six times (Most recent B. Moorman at TB 12/8) S. Powell at NYJ 9/22 L. McKelvin at TB 12/8 L. McKelvin at TB 12/8 L. McKelvin vs. KC 11/3, vs. ATL 12/1 J. Leonhard at CLE 10/3 M. Goodwin vs CIN 10/13 M. Goodwin vs CIN 10/13 M. Goodwin vs CIN 10/13 M. Goodwin vs. ATL 12/1 D. Carpenter vs NYJ 11/17, vs. ATL 12/1 D. Carpenter vs NYJ 11/17, vs. ATL 12/1 D. Carpenter at NYJ 9/22, vs. MIA 12/22 Three times (Most recent D. Carpenter vs. MIA 12/22) D. Carpenter vs. CAR 9/15  DEFENSE K. Alonso vs CIN 10/13 D. Searcy vs. CIN 10/13
In 20 Longest Punt	3665369.02549423.528444455	S. Powell vs. NE 9/8, B. Moorman at PIT 11/10 Six times (Most recent B. Moorman at TB 12/8) S. Powell at NYJ 9/22 L. McKelvin at TB 12/8 L. McKelvin at TB 12/8 L. McKelvin vs. KC 11/3, vs. ATL 12/1 J. Leonhard at CLE 10/3 M. Goodwin vs CIN 10/13 M. Goodwin vs CIN 10/13 M. Goodwin vs CIN 10/13 M. Goodwin vs. ATL 12/1 D. Carpenter vs NYJ 11/17, vs. ATL 12/1 D. Carpenter vs NYJ 11/17, vs. ATL 12/1 D. Carpenter at NYJ 9/22, vs. MIA 12/22 Three times (Most recent D. Carpenter vs. MIA 12/22) D. Carpenter vs. CAR 9/15  DEFENSE K. Alonso vs CIN 10/13

# 2013 OPPONENT SUPERLATIVES

		RUSHING
Yards	149	B. Powell at NYJ 9/22
Average (min. 10 carries)		S. Vareen vs. NE 9/8
Long		B. Rainey at TB 12/8
Touchdowns		S. Jackson vs. ATL 12/1
		PASSING
Attempts		T. Brady vs. NE 9/8
Completions		T. Brady vs. NE 9/8
Percentage (min. 20 attempts)		D. Brees at NO 10/27
Yards		J. Flacco vs BAL 9/29
Long		J. Flacco vs BAL 9/29
Touchdowns	. 5	D. Brees at NO 10/27
		RECEIVING
Receptions	10	D. Amendola vs. NE 9/8, R. White vs. ATL 12/1
Yards		T. Smith vs BAL 9/29
Average (min. 3 rec.)		K. Stills at NO 10/27
Long		T. Smith vs BAL 9/29
Touchdowns	2	Four Times (Most recent K. Stills/J. Graham at NO 10/27)
1 Guerrae Wrie.		Tour Times (Most recent it. Suns/o. Standin at 10 10/21)
		SPECIAL TEAMS
Punts	10	B. Fields vs. MIA 12/22
In 20		B. Fields vs. MIA 12/22
Longest Punt	74	B. Fields vs. MIA 12/22
Punt Return Attempts	7	T. Benjamin at CLE 10/3
Punt Return Yards		T. Benjamin at CLE 10/3
Punt Return Average (min. 3 ret.)		T. Benjamin at CLE 10/3
Long Punt Return		T. Benjamin at CLE 10/3
Kickoff Return Attempts		J. Cribbs vs. NYJ 11/17
Kickoff Return Yards		J. Cribbs vs. NYJ 11/17
Kickoff Return Average (min 3. Ret.)		T. Ginn vs. CAR 9/15
Long Kickoff Return		M. Thigpen at MIA 10/20
PATs Made		G. Hartley at NO 10/27
PATs Attempted	5	G. Hartley at NO 10/27
Field Goals Made		Five Times (Most recent S. Suisham at PIT 11/10)
Field Goals Attempted		Five Times (Most recent S. Suisham at PIT 11/10)
Longest Field Goal	55	J. Scobee at JAX 12/15
		DEFENSE
Most Total Tackles	17	T. Suggs vs BAL 9.29
Most Solo Tackles		J. Mayo vs. NE 9/8
Most Sacks		M. Wilkerson at NYJ 9/22
Most Interceptions		L. David at TB 12/8
most intorooptiono illiminimini	2	

# **2013 DEFENSIVE SUMMARIES**

### September 8, 2013 Bills vs. New England Score: L, 21-23

Тор			Forced	Recovered	
Tacklers	Sacks	INTs	Fumbles	Fumbles	Touchdowns
J. Leonhard (	(9) D. Searcy (1.0)	J. Rogers (1)	K. Alonso (1)	K. Alonso (1)	D. Searcy (1)
K. Alonso (9)	K. Wiliams (1.0)	D. Searcy (1)			
A. Williams (9	9)				
D. Searcy (8)					
L. McKelvin (	6)				
M. Dareus (6	)				
K. Williams (6	6)				
J. Rogers (5)					
M. Lawson (4	<b>!</b> )				
A. Carrington	(4)				
N. Robey (4)					

September 15, 2013 Bills vs. Carolina Score: W, 24-23

Top <u>Tacklers</u>	Sacks	INTs	Forced Fumbles	Recovered Fumbles	Touchdowns
A. Williams (12)	M. Williams (4.5)	K. Alonso (1)			
K. Alonso (10)	K. Alonso (1.0)				
A. Moats (8)	M. Dareus (0.5)				
D. Searcy (7)					
M. Williams (6)					
K. Williams (6)					
L. McKelvin (5)					
M. Lawson (5)					
J. Rogers (4)					
J. Hughes (4)					
A. Carrington (4)					
M. Dareus (4)					

### September 22, 2013 Bills at New York Jets Score: L, 20-27

Тор			Forced	Recovered	
Tacklers	Sacks	INTs	Fumbles	Fumbles	Touchdowns
M. Lawson (14)		K. Alonso (1)			
K. Alonso (8)		J. Leonhard (1)			
J. Rogers (6)					
A. Moats (6)					
D. Searcy (5)					
A. Williams (4)					
J. Leonhard (4)					

### September 29, 2013 Bills vs. Baltimore Score: W, 23-20

		Forced	Recovered	
Sacks	INTs	Fumbles	Fumbles	Touchdowns
1. Dareus (2.0)	K. Alonso (2)			
1. Lawson (1.0)	A. Williams (2)			
1. Williams (1.0)	J. Leonhard (1)			
	1. Dareus (2.0) 1. Lawson (1.0)	A. Dareus (2.0) K. Alonso (2) A. Lawson (1.0) A. Williams (2) A. Williams (1.0) J. Leonhard (1)	A. Dareus (2.0) K. Alonso (2) A. Lawson (1.0) A. Williams (2)	A. Dareus (2.0) K. Alonso (2)  1. Lawson (1.0) A. Williams (2)

### October 3, 2013 Bills at Cleveland Score: L, 24-37

Tacklers Sacks INTs Fumbles Fumbles	
K. Alonso (12) M. Williams (2.0) J. Hughes (1) K. Williams (8) J. Hughes (1.5) M. Lawson (1) M. Lawson (7) K. Williams (1.0) D. Searcy (6) J. Westerman (0.5) A. Williams (5) J. Hughes (5) M. Dareus (5) A. Moats (5) M. Williams (4)	

### October 13, 2013 Bills vs. Cincinnati Score: L, 24-27 OT

Тор			Forced	Recovered	
Tacklers	Sacks	INTs	Fumbles	Fumbles	Touchdowns
K. Alonso (22) D. Searcy (16) J. Hughes (9) L. McKelvin (8) A. Branch (6) N. Bradham (6) K. Williams (6) A. Moats (5) M. Dareus (4)	Sacks M. Dareus (1.0) D. Searcy (1.0) K. Williams (0.5) M. Williams (0.5)	J. Leonhard (1)	Fumbles	Fumbles	Touchdowns
J. Byrd (4) J. Leonhard (4)					

### October 20, 2013 Bills at Miami Score: W, 23-21

Тор			Forced	Recovered	
Tacklers	Sacks	INTs	Fumbles	Fumbles	Touchdowns
A. Williams (6)	M. Williams (2.0)	N. Robey (1)	M. Williams (1)	K. Williams (1)	N. Robey (1)
M. Dareus (6)		A. Williams (1)			
S. Gilmore (5)					
J. Byrd (4)					
K. Alonso (4)					

### October 27, 2013 Bills at New Orleans Score: L, 17-35

Тор			Forced	Recovered	
Tacklers	Sacks	INTs	Fumbles	Fumbles	Touchdowns
K. Alonso (11)	K. Williams (1.5)				
K. Williams (9)	J. Hughes (1.0)				
L. McKelvin (6)	M. Williams (1.0)				
A. Williams (6)	D. Searcy (0.5)				
M. Dareus (4) A. Moats (4)					

### November 3, 2013 Bills vs. Kansas City Score: L, 13-23

Top Tacklers	Sacks	INTs	Forced Fumbles	Recovered Fumbles	Touchdowns
A. Williams (8) K. Alonso (8) S. Gilmore (7) M. Dareus (5) J. Byrd (4)	K. Alonso (1.0) J. Hughes (1.0)		J. Hughes (1)		

### November 10, 2013 Bills at Pittsburgh Score: L, 10-23

Тор			Forced	Recovered	
<u>Tacklers</u>	Sacks	INTs	Fumbles	Fumbles	<b>Touchdowns</b>
K. Alonso (10)	J. Hughes (2.0)	J. Byrd (1)	M. Dareus (1)		
A. Moats (6)	M. Dareus (1.0)				
A. Williams (5)	K. Williams (1.0)				
K. Williams (5)					
J. Byrd (5)					
J. Hughes (4)					
M. Dareus (4)					
N. Bradham (4)					
M. Lawson (4)					

### November 17, 2013 Bills vs. New York Jets Score: W, 37-14

Тор			Forced	Recovered	
Tacklers	Sacks	INTs	Fumbles	Fumbles	Touchdowns
K. Alonso (13)	K. Williams (2.0)	, ,	K. Williams (1)	M. Lawson (1)	D. Searcy (1)
A. Williams (10)	J. Byrd (1.0)	D. Searcy (1)			
M. Lawson (5)	M. Lawson (1.0)				
J. Byrd (4)					
N. Robey (4)					

### December 1, 2013 Bills vs. Atlanta Falcons Score: L, 31-34 OT

Тор			Forced	Recovered	
<b>Tacklers</b>	Sacks	INTs	Fumbles	Fumbles	Touchdowns
K. Alonso (13)	J. Hughes (2.0)			K. Alonso (1)	
L. McKelvin (10)	C. Bryant (1.0)				
A. Branch (9)	M. Dareus (1.0)				
J. Byrd (9)	M. Lawson (1.0)				

M. Dareus (8) A. Williams (7)	M. Williams (1.0)
S. Gilmore (5) M. Lawson (5)	
M. Williams (4)	

### December 8, 2013 Bills at Tampa Bay Buccaneers Score: L, 6-27

Top <u>Tacklers</u>	Sacks	INTs	Forced Fumbles	Recovered Fumbles	Touchdowns
M. Lawson (6) K. Alonso (6) N. Bradham (6) K. Williams (5) J. Byrd (4)	M. Dareus (1.0)	J. Byrd (1) S. Gilmore (1)			

### December 15, 2013 Bills at Jacksonville Jaguars Score: W, 27-20

Тор			Forced	Recovered	
Tacklers	Sacks	INTs	Fumbles	Fumbles	Touchdowns
L. McKelvin (8)	M. Dareus (1.0)	S. Gilmore (1)	L. McKelvin (1)	N. Robey (1)	
K. Alonso (6)	J. Hughes (1.0)	A. Williams (1)	N. Robey (1)		
N. Robey (6)	M. Lawson (1.0)	` ,	A. Williams (1)		
J. Byrd (6)	N. Robey (1.0)				
K. Williams (4)	K. Williams (1.0)				
A. Williams (4)	,				
D. Searcy (4)					

### December 22, 2013 Bills vs. Miami Dolphins Score: W, 19-0

Тор			Forced	Recovered	
<u>Tacklers</u>	Sacks	INTs	Fumbles	Fumbles	Touchdowns
K. Alonso (8)	N. Robey (2.0)	J. Leonhard (1)			
L. McKelvin (6)	K. Williams (2.0)	L. McKelvin (1)			
K. Williams (5)	D. Searcy (1.0)				
N. Robey (4)	J. Hughes (1.0)				
J. Leonhard (4)	M. Williams (1.0)				

### **Buffalo Bills 2013 Defensive and Special Teams Statistics (Per Gamebook Stats)**

DEFENSIVE	TACKLES			
PLAYER	Solo	Assist	TFL	TOTAL
K. Alonso	81	64	10	145
A. Williams	60	22	2	82
M. Lawson	47	20	9	67
M. Dareus	45	22	8	67
D. Searcy	44	18	5	62
L. McKelvin	56	9	1	65
K. Williams	42	22	14	64
A. Moats	27	21	1	48
J. Byrd	35	10	1	45
J. Hughes	29	12	9	41
N. Robey	29	9	8	38
A. Branch	20	15	1	35
M. Williams	27	7	15	34
S. Gilmore	28	5	0	33
J. Leonhard	23	10	1	33
N. Bradham	18	11	1	29
J. Rogers	18	5	1	23
C. Bryant	7	6	3	13
<ul> <li>A. Carrington</li> </ul>	4	6	2	10
S. Charles	5	1	1	6
J. Westerman	3	2	0	5
R. Brooks	3	1	0	4
D. Williams	2	1	0	3
B. Burton	0	2	0	2
M. Dowtin	1	1	0	2
T. Powell	2	0	1	2
J. Ross	1	0	0	1
TOTAL	657	302	94	959

DEFENSIVE TOUCHDO	WNS
D. Searcy	2
TOTAL	2

SAFETY	
TOTAL	0

INTERCEPTIONS		
K. Alonso	4	
J. Byrd	4	
J. Leonhard	4	
A. Williams	4	
S. Gilmore	2	
L. McKelvin	1	
N. Robey	1	
J. Rogers	1	
D. Searcy	1	
TOTAL	22	

DEFENSIVE FUMBLE REC	COVERIES
K. Alonso	2
M. Lawson	1
N. Robey	1
D. Searcy	1
K. Williams	1
TOTAL	6

DEI ENGIVE I ORGED	CIVIDED
J. Hughes	2
K. Alonso	1
M. Dareus	1
M. Lawson	1

DEFENSIVE FORCED I	OMBL
J. Hughes	2
K. Alonso	1
M. Dareus	1
M. Lawson	1
L. McKelvin	1
N. Robey	1

SPECIAL	TEAMS TA	CKLES	
PLAYER	Solo	Assist	TOTAL
M. Easley	18	3	21
N. Bradham	7	5	12
C. Hogan	7	2	9
G. Sanborn	4	5	9
A. Moats	3	3	6
R. Brooks	4	1	5
E. Rodriguez	2	3	5
B. Burton	4	0	4
T. Choice	3	1	4
M. Dowtin	3	1	4
J. Leonhard	4	0	4
T. Powell	4	0	4
J. Westerman	3	1	4
D. Williams	3	1	4
J. Hughes	1	2	3
D. Searcy	2	0	2
R. Woods	1	1	2
D. Carpenter	1	0	1
J. Hughes	1	0	1
L. McKelvin	1	0	1
J. Meeks	1	0	1
S. Powell	1	0	1
TOTAL	78	29	107

PASSES DEFENS	SED	
L. McKelvin	20	
A. Williams	11	
S. Gilmore	10	
N. Robey	10	
D. Searcy	7	
J. Byrd	6	
K. Alonso	5	
J. Leonhard	5	
M. Williams	4	
M. Dareus	3	
J. Rogers	3	
J. Hughes	2	
N. Bradham	1	
B. Burton	1	
K. Williams	1	
TOTAL	89	

QUARTERBACK S	SACKS
M. Williams	13.0
K. Williams	10.5
J. Hughes	10.0
M. Dareus	7.5
M. Lawson	4.0
D. Searcy	3.5
N. Robey	3.0
K. Alonso	2.0
C. Bryant	1.0
J. Byrd	1.0
J. Westerman	0.5
TOTAL	56.0

A. Williams	1
K. Williams	1
M. Williams	1
TOTAL	10

# **2013 SCORING DRIVES**

### 9/8 vs. New England

Drive	Time/Quarter	Result
, 2-37, 0:29	8:25/2 0:34/2	D. Searcy 74 yd. fumble return (D. Carpenter kick) R. Woods 18 yd. pass from E. Manuel (D. Carpenter kick)
11-80, 3:57	11:03/3	S. Johnson 18 yd. pass from E. Manuel (D. Carpenter kick)
11-00, 3.37	11.00/0	O. Contribution To you pass from E. Mander (D. Carpenter Kick)
		9/15 vs. Carolina
Drive	Time/Quarter	Result
10-43, 4:04	10:41/2	D. Carpenter 55 yd. Field Goal
14-78, 4:11	10:49/3	D. Carpenter 20 yd. Field Goal
8-80, 2:37	4:15/3	F. Jackson 4 yd. run (E. Manuel-R. Woods pass)
5-50, 1:28	7:13/4	D. Carpenter 48 yd. Field Goal
9-80, 1:36	0:02/4	S. Johnson 2 yd. pass from E. Manuel (D. Carpenter kick)
	9	0/22 at New York Jets
Drive	Time/Quarter	Result
7-70, 2:17	13:45/2	D. Carpenter 37 yd. Field Goal
7-16, 3:29	9:57/2	D. Carpenter 23 yd. Field Goal
7-55, 1:30	8:18/3	D. Carpenter 43 yd. Field Goal
4-5, 1:15	5:35/3	D. Carpenter 26 yd. Field Goal
6-80, 2:43	10:39/4	S. Chandler 33 yd. pass from E. Manuel (E. Manuel-S. Johnson pass)
	9/2	9 vs Baltimore Ravens
Drive	Time/Quarter	Result
11-64, 4:43	6:11/1	D. Carpenter 27 yd. Field Goal
5-16, 2:26	3:03/1	D. Carpenter 27 yd. Field Goal
5-70, 1:59	8:40/2	R. Woods 42 yd. pass from E. Manuel (D. Carpenter kick)
4-28, 1:13	6:52/2	F. Jackson 16 yd. run (D. Carpenter kick)
9-44, 2:57	1:56/3	D. Carpenter 22 yd. Field Goal
		10/3 at Cleveland
Drive	Time/Quarter	Result
2-32, 0:45	13:16/1	F. Jackson 1 yd. run (D. Carpenter kick)
12-56, 4:14	5:51/1	D. Carpenter 52 yd. Field Goal
3-80, 1:09	13:51/3	C. Spiller 54 yd. run (D. Carpenter kick)
11-54, 5:15	6:32/3	F. Jackson 1 yd. run (D. Carpenter kick)
		10/13 vs. Cincinnati
Drive	Time/Quarter	Result
6-73, 2:13	10:01/1	T. Lewis 3 yd. run (D. Carpenter kick)
10-45, 4:20	4:14/2	D. Carpenter 51 yd. Field Goal
8-45, 2:33	10:13/4	S. Chandler 22 yd. pass from T. Lewis (D. Carpenter kick)
7-86, 1:32	1:08/4	M. Goodwin 40 yd. pass from T. Lewis (D. Carpenter kick)
		10/20 at Miami
Drive	Time/Quarter	Result
	13:27/1	N. Robey 19 yd. interception return (D. Carpenter kick)
6-44, 2:35	5:47/1	F. Jackson 3 yd. run (D. Carpenter kick)
8-38, 2:36	3:14/2	D. Carpenter 39 yd. Field Goal
15-72, 7:30	14:16/4	D. Carpenter 20 yd. Field Goal
7-21, 2:15	0:33/4	D. Carpenter 31 yd. Field Goal

### 10/27 at New Orleans

<b>Drive</b> 8-72, 4:07 9-43, 3:58 12-80, 5:55	Time/Quarter 10:44/2 4:35/2 14:20/4	Result S. Johnson 13 yd. pass from T. Lewis (D. Carpenter kick) D. Carpenter 37 yd. Field Goal F. Jackson 1 yd. run (D. Carpenter kick)
	1	1/3 vs. Kansas City
<b>Drive</b> 6-88, 2:10 14-71, 5:43 12-68, 3:37	Time/Quarter 1:51/1 1:47/2 0:20/3	Result M. Goodwin 59 yd. pass from J. Tuel (D. Carpenter kick) D. Carpenter 26 yd. Field Goal D. Carpenter 30 yd. Field Goal
	1	11/10 at Pittsburgh
<b>Drive</b> 9-28, 3:59 15-80, 4:31	Time/Quarter 6:16/1 0:03/4	Result D. Carpenter 20 yd. Field Goal C. Gragg 2 yd. pass from E. Manuel (D. Carpenter kick)
	11/	17 vs. New York Jets
Drive 10-36, 3:40 13-68, 7:02 2-4, 0:36 4-3, 1:11 2-83, 0:27, 9-56, 5:34	Time/Quarter 12:40/2 4:05/2 3:17/2 1:15/2 4:40/3 1:14/3 4:02/4	Result D. Carpenter 40 yd. Field Goal T. Graham 34 yd. pass from E. Manuel (D. Carpenter kick) F. Summers 3 yd. run (D. Carpenter kick) D. Carpenter 42 yd. Field Goal M. Goodwin 43 yd. pass from E. Manuel (D. Carpenter kick) D. Searcy 32 yd. interception return (D. Carpenter kick) D. Carpenter 43 yd. Field Goal
	12/	1 vs. Atlanta Falcons
<b>Drive</b> 4-85, 1:56 9-63, 3:56 15-56, 5:25 1-21, 0:09 3-87, 1:03	Time/Quarter 10:54/1 5:00/1 7:24/2 6:01/3 11:48/4	Result E. Manuel 1 yd. run (D. Carpenter kick) F. Jackson 4 yd. run (D. Carpenter kick) D. Carpenter 29 yd. Field Goal F. Jackson 21 yd. pass from E. Manuel (D. Carpenter kick) C. Spiller 36 yd. run (D. Carpenter kick)
	12/8 at	Tampa Bay Buccaneers
<b>Drive</b> 7-36, 2:29 9-52, 4:41	<b>Time/Quarter</b> 8:07/1 10:19/3	Result D. Carpenter 40 yd. Field Goal D. Carpenter 46 yd. Field Goal
	12/15	at Jacksonville Jaguars
<b>Drive</b> 4-1, 0:48 9-94, 4:05 8-72, 3:27 3-39, 0:26 9-80, 4:15	Time/Quarter 13:10/1 7:07/2 2:14/2 0:00/2 9:35/4	Result D. Carpenter 42 yd. Field Goal R. Woods 7 yd. pass from E. Manuel (D. Carpenter kick) E. Manuel 8 yd. run (D. Carpenter kick) D. Carpenter 40 yd. Field Goal F. Summers 1 yd. pass from E. Manuel (D. Carpenter kick)
	12/2	22 vs. Miami Dolphins
<b>Drive</b> 6-68, 1:46 9-57, 4:47 19-92, 9:16 7-44, 3:48 4-9, 2:18	Time/Quarter 6:42/1 13:18/2 12:01/4 6:43/4 2:26/4	Result D. Carpenter 45 yd. Field Goal F. Jackson 9 yd. run (D. Carpenter kick) D. Carpenter 21 yd. Field Goal D. Carpenter 22 yd. Field Goal D. Carpenter 26 yd. Field Goal

## 2013 GAME-BY-GAME TEAM OFFENSE

		IST DO	WNS		3rd	DOM	/NS	TOTA	L OFFEN	SE	RU	SHING				P	ASSING						TDs	PAT	PAT	PAT				PU	JNTING	
Date Game	тот	R	P	Pn	Att	Cnv	PCT	Yds	Ply	Avg	Yds	Ply	Avg	Net	Sk	Lst	Grs	Att	Com	In	PTS	R	P S/D	KICK	RUSH	PASS	F	G	Saf	No -	Yds	Avg
S 8 v NE	15	7	6	2	13	4	30.8%	286	61	4.7	136	34	4.0	150	0 -	0	150	27	18	0	21	0	2 I	3 -	3 0 - 0	0 -	0 0 -	0	0	9 -	412	45.8
S I5 v CAR	24	8	13	3	14	6	42.9%	436	73	6.0	149	33	4.5	287	1 -	9	296	39	27	- 1	24	-1	1 0	1 -	I 0 - 0	1 -	1 3 -	4	0	3 -	134	44.7
S 22 @ NYJ	18	4	6	8	18	4	22.2%	328	75	4.4	120	25	4.8	208	8 -	35	243	42	19	0	20	0	I 0	0 -	0 0 - 0	1 -	1 4 -	4	0	7 -	357	51.0
S 29 v BAL	19	10	7	2	18	5	27.8%	350	79	4.4	203	55	3.7	147	2 -	20	167	22	10	2	23	-1	I 0	2 -	2 0 - 0	0 -	0 3 -	3	0	8 -	346	43.3
O 3 @ CLE	20	8	10	2	16	5	31.3%	343	75	4.6	155	31	5.0	188	4 -	21	209	40	19	- 1	24	3	0 0	3 -	3 0 - 0	0 -	0 I -	- 1	0	8 -	364	45.5
O I3 v CIN	20	8	9	3	17	8	47.1%	322	69	4.7	130	32	4.1	192	5 -	24	216	32	19	0	24	-1	2 0	3 -	3 0 - 0	0 -	0 I -	- 1	0	5 -	244	48.8
O 20 @ MIA	15	6	8	- 1	19	9	47.4%	268	66	4.1	90	30	3.0	178	4 -	24	202	32	21	- 1	23	-1	0 I	2 -	2 0 - 0	0 -	0 3 -	3	0	7 -	318	45.4
O 27 @ NO	20	5	13	2	13	5	38.5%	299	68	4.4	88	25	3.5	211	4 -	23	234	39	22	- 1	17	-1	I 0	2 -	2 0 - 0	0 -	0 I -	2	0	3 -	137	45.7
N 3 v KC	25	11	12	2	13	4	30.8%	470	77	6.1	241	38	6.3	229	0 -	0	229	39	18	2	13	0	1 0	1 -	I 0 - 0	0 -	0 2 -	2	0	3 -	108	36.0
N 10 @ PIT	16	4	9	3	14	3	21.4%	227	64	3.5	95	22	4.3	132	3 -	23	155	39	22	- 1	10	0	1 0	1 -	I 0 - 0	0 -	0 I -	- 1	0	9 -	332	36.9
N I7 v NYJ	14	5	9	0	19	8	42.1%	313	67	4.7	68	38	1.8	245	1 -	0	245	28	20	0	37	-1	2 I	4 -	4 0 - 0	0 -	0 3 -	3	0	6 -	200	33.3
D I v ATL	19	7	9	3	14	5	35.7%	405	63	6.4	195	31	6.3	210	0 -	0	210	32	18	0	31	3	I 0	4 -	4 0 - 0	0 -	0 I -	- 1	0	7 -	299	42.7
D 8 @ TB	14	I	10	3	- 11	- 1	9.1%	214	62	3.5	67	22	3.0	147	7 -	37	184	33	18	4	6	0	0 0	0 -	0 0 - 0	0 -	0 2 -	2	0	7 -	306	43.7
D 15 @ JAX	25	12	10	3	13	5	38.5%	366	72	5.1	198	44	4.5	168	4 -	25	193	24	17	- 1	27	- 1	2 0	3 -	3 0 - 0	0 -	0 2 -	3	0	4 -	180	45.0
D 22 v MIA	18	9	8	- 1	19	7	36.8%	390	77	5.1	203	51	4.0	187	1 -	6	193	25	15	- 1	19	- 1	0 0	1 -	I 0 - 0	0 -	0 4 -	4	0	6 -	218	36.3
D 29 @ NE																																
2013 TOTALS	282	105	139	38	23 I	79	34.2%	5017	1048	4.8	2138	511	4.2	2879	44 -	247	3126	493	283	15	319	14	15 3	30 -	30 0 - 0	2 -	2 31 -	34	0	92 -	3955	43.0
AVG. PER GAME	18.8	7.0	9.3	2.5				334.5	69.9		142.5	34.I		191.9	2.9	16.5	208.4	32.9	18.9	1.0	21.3				•					6.1	263.7	

Date	Game
S 8	v NE
S 15	v CAR
S 22	@ NYJ
S 29	v BAL
O 3	@ CLE
O 13	v CIN
O 20	@ MIA
O 27	@ NO
N 3	v KC
N 10	@ PIT
N 17	v NYJ
DΙ	v ATL
D 8	@ TB
D 15	@ JAX
D 22	v MIA
D 29	@ NE
2013	TOTALS
AVG.	PER GAME

21.3		
PUNT R	RET.	Г
No -	Yds	N
0 -	0	
1 -	19	(
2 -	4	
4 -	34	(
2 -	34	- 3
2 -	10	
2 -	14	1 1 2
1 -	4	(
3 -	27	
4 -	13	
4 -	17	
3 -	27	1
5 -	36	4
2 -	4	1
4 -	0	(
39 -	243	22
	16.2	

K	O	RET.		FUM	l
٧o	-	Yds	No	-	L
I	-	19	3	-	
0	-	0	- 1	-	
1	-	18	2	-	
0	-	0	4	-	
2	-	37	0	-	
5	-	101	- 1	-	
2	-	49	2	-	
0	-	0	4	-	
I	-	24	- 1	-	
1	-	18	- 1	-	
1	-	26	- 1	-	
2	-	55	4	-	
4	-	56	2	-	
2	-	38	2	-	
0	-	0	3	-	
22	-	441	31	-	ı

		•	
Р	ΕN	1	
No	-	Yds	
10	-	75	
7	-	55	
7	-	87	
- 11	-	99	
7	-	56	
4	-	27	
6	-	53	
6	-	45	
6	-	48	
4	-	28	
8	-	64	
6	-	49	
- 11	-	114	
7	-	67	
4	-	31	
104	•	898	
6.9		59.9	

22:17

36:26 27:37 25:24 30:12 27:30 30:14 24:44

24:51 28:10 32:35

## 2013 GAME-BY-GAME TEAM DEFENSE

		IST DO	OWNS		3rd	d DOV	VNS	TOTA	L DEFEN	ISE	RU	ISHING	i			P/	ASSING						TDs	PAT		PAT	PAT					PU	JNTING	
Date Game	тот	R	P	Pn	Att	Cnv	PCT	Yds	Ply	Avg	Yds	Ply	Avg	Net	Sk	Lst	Grs	Att	Com	In	PTS	R	P S/D	KICK		RUSH	PASS	i	FG	Sa	af	No -	Yds	Avg
S 8 v NE	26	7	18		20	Ш	55.0%	431	89	4.8	158	34	4.6	273	3 -	15	288	52	29	1	23	0	2 0	2 -	2	0 - 0	0 -	0	3 -	3	0	6 -	236	39.3
S I5 v CAR	25	9	12	4	16	7	43.8%	308	76	4.1	125	32	3.9	183	6 -	46	229	38	21	- 1	23	0	2 0	2 -	2	0 - 0	0 -	0	3 -	3	0	5 -	257	51.4
S 22 @ NYJ	20	6	- 11	3	14	5	35.7%	513	70	7.3	182	41	4.4	331	0 -	0	331	29	16	2	27	- 1	2 0	3 -	3	0 - 0	0 -	0	2 -	2	0	7 -	294	42.0
S 29 v BAL	15	0	13	2	16	3	18.8%	345	63	5.5	24	9	2.7	321	4 -	26	347	50	25	5	20	0	2 0	2 -	2	0 - 0	0 -	0	2 -	2	0	7 -	331	47.3
O 3 @ CLE	19	6	П	2	17	7	41.2%	290	65	4.5	91	32	2.8	199	5 -	23	222	28	15	0	37	ı	I 2	4 -	4	0 - 0	0 -	0	3 -	3	0	6 -	276	46.0
O 13 v CIN	26	9	14	3	18	7	38.9%	483	84	5.8	165	41	4.0	318	3 -	19	337	40	26	- 1	27	0	3 0	3 -	3	0 - 0	0 -	0	2 -	3	0	5 -	206	41.2
O 20 @ MIA	19	5	12	2	13	3	23.1%	293	64	4.6	120	25	4.8	173	2 -	21	194	37	19	2	21	0	3 0	3 -	3	0 - 0	0 -	0	0 -	1	0	6 -	282	47.0
O 27 @ NO	21	4	14	3	15	7	46.7%	386	64	6.0	77	26	3.0	309	4 -	23	332	34	26	0	35	0	5 0	5 -	5	0 - 0	0 -	0	0 -	2	0	4 -	187	46.8
N 3 v KC	15	5	8	2	13	3	23.1%	210	54	3.9	95	23	4.1	115	2 -	9	124	29	19	0	23	0	0 2	2 -	2	0 - 0	0 -	0	3 -	3	0	6 -	317	52.8
N 10 @ PIT	19	8	9	2	17	8	47.1%	300	67	4.5	136	33	4.1	164	4 -	40	204	30	18	- 1	23	- 1	I 0	2 -	2	0 - 0	0 -	0	3 -	3	0	5 -	195	39.0
N 17 v NYJ	12	5	6	- 1	- 11	2	18.2%	267	56	4.8	134	23	5.8	133	4 -	30	163	29	12	3	14	- 1	I 0	2 -	2	0 - 0	0 -	0	0 -	1	0	6 -	284	47.3
D I v ATL	26	7	15	4	18	10	55.6%	423	83	5.1	151	30	5.0	272	6 -	39	311	47	28	0	34	3	I 0	4 -	4	0 - 0	0 -	0	2 -	2	0	7 -	278	39.7
D 8 @ TB	13	4	5	4	15	4	26.7%	246	62	4.0	165	36	4.6	81	1 -	9	90	25	9	2	27	I	2 0	3 -	3	0 - 0	0 -	0	2 -	2	0	8 -	357	44.6
D 15 @ JAX	22	9	- 11	2	15	8	53.3%	354	72	4.9	159	31	5.1	195	5 -	42	237	36	21	2	20	0	2 0	2 -	2	0 - 0	0 -	0	2 -	2	0	3 -	136	45.3
D 22 v MIA	6	2	4	0	14	2	14.3%	103	52	2.0	14	12	1.2	89	7 -	46	135	33	12	2	0	0	0 0	0 -	0	0 - 0	0 -	0	0 -	0	0	10 -	501	50.1
D 29 @ NE																																		
2013 TOTALS	284	86	163	35	232	87	37.5%	4952	1021	4.9	1796	428	4.2	3156	56 -	388	3544	537	296	22	354	8	27 4	39 -	39	0 - 0	0 -	0 2	27 -	32	0	91 -	4137	45.5
AVG PER GAME	189	5.7	10.9	23				330 I	68 I		1197	28.5		2104	3.7	25.9	2363	35.8	197	1.5	23.6											61	275.8	

Date	Game									
S 8	v NE									
S 15	v CAR									
S 22	@ NYJ									
S 29	v BAL									
O 3	@ CLE									
O 13	v CIN									
O 20	@ MIA									
O 27	@ NO									
N 3	v KC									
N 10	@ PIT									
N 17	v NYJ									
DΙ	v ATL									
D 8	@ TB									
D 15	@ JAX									
D 22	v MIA									
D 29	@ NE									
2013 TOTALS										
AVG. PER GAME										

23.6	
PUNT I	RET.
No -	Yds
3 -	32
2 -	20
3 -	18
4 -	31
7 -	179
3 -	34
4 -	- 11
1 -	0
1 -	0
2 -	74
1 -	16
4 -	24
2 -	21
3 -	10
3 -	0
43 -	470
	31.3

KO RET.

2 - 59

1 - 17

44 - 933

1 - I 5 - II5

	FUM	
No	-	Lst
2	-	2
0	-	0
- 1	-	0
0	-	0
2	-	0
0	-	0
- 1	-	-1
0	-	0
- 1	-	0
- 1	-	0
2	-	-1
- 1	-	-1
- 1	-	0
3	-	2
2	-	0
17	-	7

P	'El	1
No	-	Yds
4	-	36
3	-	30
20	-	168
8	-	59
6	-	66
8	-	78
4	-	32
8	-	59
5	-	38
6	-	42
4	-	24
8	-	75
8	-	76
6	-	80
6	-	37
104		900
6.9		60.0

33:41 34:13

42:52

29:48 32:30 29:46 35:16

26:18 38:09 31:50 27:25 23:29

# 2013 GAME-BY-GAME RUSHING

		Shaded rows indicates games started	
	23 EBED IA CKCON	20 C L SPILLED 2 FLMANUEL	20 TASHARD CHOICE
Date Game	22 FRED JACKSON Att Yds Avg LG TD	28 C.J. SPILLER 3 EJ MANUEL Att Yds Avg LG TD Att Yds Avg LG TD	20 TASHARD CHOICE Att Yds Avg LG TD
S 8 v NE	13 67 5.2 13 0	17 41 2.4 9 0 3 23 7.7 19 0	
S I5 v CAR	12 30 2.5 5 1	16 103 6.4 46 0 4 13 3.3 9 0	
S 22 @ NYJ	7 72 10.3 59 0	10 9 0.9 6 0 6 40 6.7 19 0	2 -1 -0.5 3 0
S 29 v BAL	16 87 5.4 16 t 1	23 77 3.3 10 0 11 1 0.1 5 0	3 11 3.7 7 0
O 3 @ CLE	17 53 3.1 11 2	8 66 8.3 54 t l l 14 14.0 14 0	5 22 4.4 6 0
O I3 v CIN	10 35 3.5 11 0	10 55 5.5 19 0 INACTIVE	4 24 6.0 13 0
O 20 @ MIA	II 36 3.3 IO I	6	6 16 2.7 5 0
O 27 @ NO	15 45 3.0 15 I	INACTIVE	7 35 5.0 20 0
N 3 v KC	16 77 4.8 15 0	12 116 9.7 61 0 INACTIVE	5 17 3.4 8 0
N 10 @ PIT	12 55 4.6 11 0	8 23 2.9 7 0 2 17 8.5 9 0	
N I7 v NYJ	12 34 2.8 7 0	13 6 0.5 3 0 7 9 1.3 6 0	2   0.5   0
DI VATL	11 42 3.8 8 I 5 12 2.4 4 0	15   149   9.9   77	1 1 1.0 1 0
D 8 @ TB D 15 @ IAX	5 12 2.4 4 0 17 80 4.7 19 0	11 22 2.0 7 0 5 29 5.8 10 0 13 67 5.2 18 0 10 37 3.7 12 1	RELEASED, 12/4
D 15 @ JAX D 22 v MIA	17 60 4.7 17 0	20 77 3.9 23 0 INACTIVE	
D 29 @ NE	3.0 14	20 // 3.7 25 0	
2013 TOTALS	193 836 4.3 59 8	182 822 4.5 77 2 53 186 3.5 19 2	35 126 3.6 20 0
			3.0 20 0
NFL CAREER	II25 5067 4.5 80 t 27	570 2910 5.1 77 12 53 186 3.5 19 2	361 1535 4.3 66 10
w/BUFFALO	1125 5067 4.5 80 t 27	570 2910 5.1 77 12 53 186 3.5 19 2	105 389 3.7 22 2
<u> </u>	9 THAD LEWIS	38 FRANK SUMMERS 8 / 7 JEFF TUEL	10 ROBERT WOODS
Date Game	Att Yds Avg LG TD	Att Yds Avg LG TD Att Yds Avg LG TD	Att Yds Avg LG TD
S 8 v NE	PRACTICE SQUAD	DID NOT PLAY	
S I5 v CAR	PRACTICE SQUAD	DID NOT PLAY	1 3 3.0 3 0
S 22 @ NYJ	PRACTICE SQUAD	DID NOT PLAY	
S 29 v BAL O 3 @ CLE	PRACTICE SQUAD PRACTICE SQUAD	DID NOT PLAY	1 13 13.0 13 0
O 13 v CIN	7 17 2.4 5 I	DID NOT PLAY	
O 20 @ MIA	5 13 2.6 8 0	2 14 7.0 16 0 DID NOT PLAY	
O 27 @ NO	2 5 2.5 3 0	I 3 3.0 3 0 DID NOT PLAY	
N 3 v KC	INACTIVE	1 4 4.0 4 0 3 17 5.7 14 0	
N 10 @ PIT	DID NOT PLAY	INACTIVE	INACTIVE
N I7 v NYJ	DID NOT PLAY	2 4 2.0 3 t I INACTIVE	INACTIVE
D I v ATL		INACTIVE	
D 8 @ TB	DID NOT PLAY	INACTIVE	
D 15 @ JAX	DID NOT PLAY	4 14 3.5 4 0 INACTIVE	
D 22 v MIA	8 13 1.6 7 0	2 7 3.5 5 0 DID NOT PLAY	
D 29 @ NE	22 40 22 0	12 1/ 22 1/ 17 57 14	2 14 22 12
2013 TOTALS	22 48 2.2 8 I	12 46 3.8 16 1 3 17 5.7 14 0	2 16 8.0 13 0
NFL CAREER	23 51 2.2 8 1	12 46 3.8 16 1 3 17 5.7 14 0	2 16 8.0 13 0
w/BUFFALO	22 48 2.2 8 1	12 46 3.8 16 1 3 17 5.7 14 0	2 16 8.0 13 0
	II T.J. GRAHAM	88 MARQUISE GOODWIN 13 STEVIE JOHNSON	42 RONNIE WINGO
Date Game	Att Yds Avg LG TD	Att Yds Avg LG TD Att Yds Avg LG TD	Att Yds Avg LG TD
S 8 v NE	I 5 5.0 5 0		PRACTICE SQUAD
S I5 v CAR		INACTIVE	PRACTICE SQUAD
S 22 @ NYJ		INACTIVE	PRACTICE SQUAD
S 29 v BAL	1 14 14.0 14 0	INACTIVE	PRACTICE SQUAD
O 3 @ CLE		INACTIVE	PRACTICE SQUAD
O 13 v CIN O 20 @ MIA		1 -1 -1.0 -1 0 INACTIVE	PRACTICE SQUAD PRACTICE SQUAD
O 27 @ NO			
N 3 v KC		1 10 10.0 10 0	INACTIVE
N IO @ PIT			INACTIVE
N I7 v NYJ	I -3 -3.0 -3 0	I 17 17.0 17 0 INACTIVE	INACTIVE
D I v ATL			INACTIVE
D 8 @ TB			I 4 4.0 4 0
D 15 @ JAX			INACTIVE
D 22 v MIA	I -2 -2.0 -2 0	I -3 -3.0 -3 0 INACTIVE	INACTIVE
D 29 @ NE			
2013 TOTALS	4 14 3.5 14 0	3 13 4.3 17 0 1 10 10.0 10 0	I 4 4.0 4 0
NEI CAREE	E 10 20 14 0	2 12 42 17 0 2 1/ 00 10 0	1 4 40 4 0
NFL CAREER w/BUFFALO	5 19 3.8 14 0 5 19 3.8 14 0	3     13     4.3     17     0     2     16     8.0     10     0       3     13     4.3     17     0     2     16     8.0     10     0	I 4 4.0 4 0 I 4 4.0 4 0
WIDOFFALO	J 1/ J.O 17 U	3 13 T.3 17 0 2 10 0.0 10 0	1 7 7.0 7 0

# 2013 GAME-BY-GAME PASSING

				2	.ULđ	$\mathbf{G}_{I}$	<b>AIVI</b>	.E-I	<b>ΣΥ</b> -	ط	AIV.	LE.	PA	ככ
		1				_		EJ MAN						
Date	Game	_	GP	GS	Att	Com	Pct.	Yds	LG	TD	INT	Sck /		Rate
8	v NE		*	*	27	18	66.7	150	19	2	0	0 -		105.
15	v CAR		*	*	39	27	69.2	296	45	I	I	Ι.	-	89.
5 22	@ NYJ		*	*	42	19	45.2	243	33 t	I	0	8 -		71.
29	v BAL	4	*	*	22	10	45.5	167	42 t	<u> </u>	2	2 -		48.
O 3	@ CLE		*	*	20	П	55.0	129	24	0	0	2 -	- 10	74.
O 13	v CIN								INACT					
O 20	@ MIA								INACT					
O 27	@ NO								INACT					
N 3	v KC								INACT					
N 10	@ PIT		*	*	39	22	56.4	155	23	ı	I	3 -		63.
N 17	v NYJ		*	*	28	20	71.4	245	43 t	2	0	Ι.	-	121.
ΟI	v ATL		*	*	32	18	56.3	210	33	I	0	0 -		86.
S C	@ TB		*	*	33	18	54.5	184	33	0	4	7 -		31.
O 15	@ JAX		*	*	24	17	70.8	193	28	2	I	4 -	- 25	105.
O 22	v MIA							-	INACT	IVE				
D 29	@ NE													
201	3 TOTALS		10	10	306	180	58.8	1972	45	Ш	9	28 -	- 159	77.
		_												
NF	CAREER		10	10	306	180	58.8	1972	45	Ш	9	28 -	- 159	77.
w/	BUFFALO		10	10	306	180	58.8	1972	45	Ш	9	28 -	- 159	77.
		-						THAD L						
Date	Game		GP	GS	Att	Com	Pct.	Yds	LG	TD	INT	Sck /	/ Yds	Rate
8 8	v NE								ACTICE					
5 15	v CAR								ACTICE	-				
5 22	@ NYJ							PR	ACTICE	SQUAD				
3 29	v BAL	]						PR	ACTICE	SQUAD				
O 3	@ CLE							PR	ACTICE	SQUAD				
O 13	v CIN		*	*	32	19	59.4	216	47	2	0	5 -	- 24	100.
O 20	@ MIA		*	*	32	21	65.6	202	30	0	- 1	4 -	- 24	70.
O 27	@ NO		*	*	39	22	56.4	234	26	- 1	- 1	4 -	- 23	72.0

							9	THAD L	EWIS					
Date	Game		GP	GS	Att	Com	Pct.	Yds	LG	TD	INT	Sck / Y	'ds	Rate
S 8	v NE							PR	ACTICE	SQUAD -				
S 15	v CAR							PR	ACTICE	SQUAD				
S 22	@ NYJ							PR	ACTICE	SQUAD				
S 29	v BAL							PR	ACTICE	SQUAD				
O 3	@ CLE							PR	ACTICE	SQUAD				
O 13	v CIN		*	*	32	19	59.4	216	47	2	0	5 -	24	100.5
O 20	@ MIA		*	*	32	21	65.6	202	30	0	- 1	4 -	24	70.1
O 27	@ NO		*	*	39	22	56.4	234	26	1	- 1	4 -	23	72.0
N 3	v KC							-	INAC	TIVE				
N 10	@ PIT							[	OID NO	T PLAY				
N 17	v NYJ							[	OID NO	T PLAY				
DΙ	v ATL		*											
D 8	@ TB							[	OID NO.	T PLAY				
D 15	@ JAX							[	DID NO.	T PLAY				
D 22	v MIA		*	*	25	15	60.0	193	57	0	- 1	1 -	6	67.6
D 29	@ NE													
201	3 TOTALS		5	4	128	77	60.2	845	57	3	3	14 -	77	77.8
		-												

NFL CAREER	6	5	160	99	61.9	1049	57	4	4	17 -	91	78.9
w/BUFFALO	5	4	128	77	60.2	845	57	3	3	14 -	77	77.8

		8 / 7 JEFF TUEL  GP GS Att Com Pct. Yds LG TD INT Sck / Yds													
Date	Game		GP	GS	Att	Com	Pct.	Yds	LG	TD	INT	Sck / Y	'ds	Rate	
S 8	v NE							[	DID NOT	PLAY	-				
S 15	v CAR							0	DID NOT	PLAY	-				
S 22	@ NYJ							[	DID NOT	PLAY	-				
S 29	v BAL							[	DID NOT	PLAY	-				
O 3	@ CLE		*		20	8	40.0	80	13	0	I	2 -	Ш	31.3	
O 13	v CIN					DID NOT PLAY									
O 20	@ MIA					DID NOT PLAY									
O 27	@ NO					DID NOT PLAY									
N 3	v KC		*	*	39									52.2	
N 10	@ PIT							-	INACT	IVE					
N 17	v NYJ							-	INACT	IVE					
DΙ	v ATL								INACT	IVE					
D 8	@ TB							-	INACT	IVE					
D 15	@ JAX								INACT	IVE					
D 22	v MIA					DID NOT PLAY									
D 29	@ NE														
201	3 TOTALS	1	2	I	59	26	44.1	309	59 t	I	3	2 -	П	45.1	
		_	1												
NF	L CAREER		2	I	59	26	44.1	309	59 t	I	3	2 -	П	45.1	
	D. 155 4 1 0	1	_					200				_		45.1	

NFL CAREER	2	I	59	26	44.1	309	59 t	I	3	2 -	11	45. I
w/BUFFALO	2	I	59	26	44.1	309	59 t	I	3	2 -	11	45. I

# 2013 GAME-BY-GAME PASSING (cont.)

Date	Game
S 8	v NE
S 15	v CAR
S 22	@ NYJ
S 29	v BAL
O 3	@ CLE
O 13	v CIN
O 20	@ MIA
O 27	@ NO
N 3	v KC
N 10	@ PIT
N 17	v NYJ
DΙ	v ATL
D 8	@ TB
D 15	@ JAX
D 22	v MIA
D 29	@ NE
	TOTALS

				OPPONE	NTS					
Passer	Att	Comp	Pct.	Yds	LG	TD	INT	Sck /	Yds	Rate
Brady	52	29	55.8	288	35	2	I	3 -	15	76.4
Newton	38	21	55.3	229	40 t	2	- 1	6 -	46	79.8
G.Smith	29	16	55.2	331	69 t	2	2	0 -	0	89.9
Flacco	50	25	50.0	347	74	2	5	4 -	26	46.4
Hoyer	4	2	50.0	25	13	0	0	0 -	0	69.8
Weeden	24	13	54.2	197	47	- 1	0	5 -	23	95.3
Dalton	40	26	65.0	337	54	3	- 1	3 -	19	105.9
Tannehill	37	19	51.4	194	46	3	2	2 -	21	71.2
Brees	34	26	76.5	332	69 t	5	0	4 -	23	146.1
A.Smith	29	19	65.5	124	20	0	0	2 -	9	74.5
Roethlisberger	30	18	60.0	204	40	- 1	- 1	4 -	40	77.6
G.Smith	23	8	34.8	103	38	0	3	4 -	30	10.1
Simms	6	4	66.7	60	25	- 1	0	0 -	0	138.9
Ryan	47	28	59.6	311	29	- 1	0	6 -	39	86.4
Glennon	25	9	36.0	90	38 t	2	2	Ι-	9	40.4
Henne	36	21	58.3	237	30	2	2	5 -	42	73.5
Tannehill	27	10	37.0	82	13	0	0	7 -	46	45.6
Mat.,Moore	6	2	33.3	53	50	0	2	0 -	0	27.1
	537	296	55. I	3544	74	27	22	56 -	388	75.2

NFL CAREER w/BUFFALO

# 2013 GAME-BY-GAME RECEIVING

Shaded rows indicates games started

	13 STEVIE JOHNSON	84 SCOTT CHANDLER	22 FRED JACKSON	10 ROBERT WOODS
Date Game	Rec Yds Avg LG TD	Rec Yds Avg LG TD	Rec Yds Avg LG TD	Rec Yds Avg LG TD
S 8 v NE	3 39 13.0 18 t 1	4 38 9.5 19 0	4 41 10.3 14 0	l 18 18.0 18 t l
S I5 v CAR	8 III 13.9 45 I	3 10 3.3 7 0	5 35 7.0 14 0	4 68 17.0 28 0
S 22 @ NYJ	6 86 14.3 23 0	5 79 I5.8 33 t I	4 37 9.3 17 0	2 35 17.5 29 0
S 29 v BAL	1 -1 -1.0 -1 0	2 28 14.0 14 0		4 80 20.0 42 t I
O 3 @ CLE	2 19 9.5 13 0	4 49 12.3 20 0	4 40 10.0 13 0	5 64 12.8 24 0
O 13 v CIN	INACTIVE	2 47 23.5 25 I	4 13 3.3 9 0	2 9 4.5 6 0
O 20 @ MIA	6 61 10.2 17 0	2 18 9.0 12 0	4 49 12.3 21 0	3 24 8.0 11 0
O 27 @ NO	7 72 10.3 17 1	7 72 10.3 22 0	2 8 4.0 5 0	1 7 7.0 7 0
N 3 v KC	5 36 7.2 13 0	3 26 8.7 10 0	1 22 22.0 22 0	4 44 11.0 18 0
N 10 @ PIT	3 48 16.0 23 0	3 21 7.0 8 0	3 7 2.3 4 0	INACTIVE
N I7 v NYJ	INACTIVE	2 40 20.0 31 0	2 5 2.5 6 0 4 36 9.0 21 t 1	INACTIVE
DI vATL D8 @TB	5 55 11.0 15 0 5 67 13.4 33 0	4 63 15.8 23 0 2 24 12.0 15 0	4 36 9.0 21 t 1 4 26 6.5 14 0	2 39 19.5 33 0 3 20 6.7 9 0
D 15 @ JAX	1 4 4.0 4 0	5 54 10.8 27 0	1 8 8.0 8 0	5 82 16.4 20 I
D 22 v MIA	INACTIVE	2 31 15.5 16 0	2 7 3.5 7 0	3 70 23.3 57 0
D 29 @ NE	IIV/CTIVE	1 31 13.3 10 0	2 , 3.3 ,	3 70 25.3 37 0
2013 TOTALS	52 597 11.5 45 3	50 600 I2.0 33 t 2	44 334 7.6 22 I	39 560 14.4 57 3
2010 10 17120	32 377 1113 13 3	30 000 1210 33 t 2	331 7.5 22	37 300 1 37 3
NFL CAREER	301 3832 12.7 63 28	132 1568 11.9 43 14	253 2086 8.2 65 t 6	39 560 14.4 57 3
w/BUFFALO	301 3832 12.7 63 28	132 1568 11.9 43 14	253 2086 8.2 65 t 6	39 560 14.4 57 3
	28 C.J. SPILLER	II T.J. GRAHAM	88 MARQUISE GOODWIN	15 CHRIS HOGAN
Date Game	Rec Yds Avg LG TD	Rec Yds Avg LG TD	Rec Yds Avg LG TD	Rec Yds Avg LG TD
S 8 v NE	5 14 2.8 7 0		I 0 0.0 0 0	
S I5 v CAR	3 14 4.7 7 0	I 8 8.0 8 0	INACTIVE	
S 22 @ NYJ	1 1 1.0 1 0	I 5 5.0 5 0	INACTIVE	
S 29 v BAL		2 32 16.0 26 0	INACTIVE	
O 3 @ CLE		2 21 10.5 12 0	INACTIVE	2 16 8.0 9 0
O I3 v CIN	2 11 5.5 8 0	4 74 18.5 47 0	2 51 25.5 40 t I	1 2 2.0 2 0
O 20 @ MIA	3 -4 -1.3 l 0	2 36 18.0 30 0		
O 27 @ NO	INACTIVE	2 19 9.5 14 0	3 56 18.7 26 0	
N 3 v KC	2 39 19.5 27 0	I -2 -2.0 -2 0	2 64 32.0 59 t l	
N 10 @ PIT	3 11 3.7 7 0	I 5 5.0 5 0	2 9 4.5 7 0	1 16 16.0 16 0
N I7 v NYJ	2 10 5.0 8 0	2 74 37.0 40 I	6 81 13.5 43 t 1	3 29 9.7 12 0
D I v ATL	2 8 4.0 8 0			
D 8 @ TB	1 26 26.0 26 0			1 12 12.0 12 0
D 15 @ JAX	1 1 1.0 1 0	2 27 125 14 0		
D 22 v MIA D 29 @ NE	3 26 8.7 12 0	2 27 13.5 14 0		2 8 4.0 4 0
D 29 @ NE 2013 TOTALS	28 157 5.6 27 0	20 299 15.0 47 1	l6 26l l6.3 59 t 3	10 83 8.3 16 0
2013 TOTALS	26 137 3.6 27 0	20 277 13.0 47 1	16 261 16.3 37 t 3	10 83 8.3 16 0
NFL CAREER	134 1042 7.8 66 t 5	51 621 12.2 51 2	l6 26l l6.3 59 t 3	10 83 8.3 16 0
w/BUFFALO	134 1042 7.8 66 t 5	51 621 12.2 51 2	16 261 16.3 59 t 3	10 83 8.3 16 0
11120117120	151 1612 716 66 € 5	3. 02. 12.2 5. 2	10 201 10.5 57 1 5	
	38 FRANK SUMMERS	85 LEE SMITH	89 CHRIS GRAGG	20 TASHARD CHOICE
Date Game	Rec Yds Avg LG TD	Rec Yds Avg LG TD	Rec Yds Avg LG TD	Rec Yds Avg LG TD
S 8 v NE			INACTIVE	
S I5 v CAR	2 49 24.5 34 0		INACTIVE	I I I.O I O
S 22 @ NYJ			INACTIVE	
S 29 v BAL		I 28 28.0 28 0	INACTIVE	
O 3 @ CLE			INACTIVE	
O I3 v CIN				2 9 4.5 5 0
O 20 @ MIA		I 18 18.0 18 0		
O 27 @ NO				
N 3 v KC				
N 10 @ PIT		· · · · · · · · · · · · · · · · · · ·	4 25 6.3 9 I	
N I7 v NYJ	1 5 5.0 5 0	1 1 1.0 1 0	INIACTIVE	1 0 0.0 0 0
D I v ATL	I 9 9.0 9 0	I 7 7.0 7 0	INACTIVE	PELEASED 12/4
D 8 @ TB D 15 @ JAX	3 16 5.3 11 1		I 28 28.0 28 0	RELEASED, 12/4
D 13 @ JAX D 22 v MIA		 I 24 24.0 24 0	1 28 28.0 28 0	
D 29 @ NE		. 27 27.0 27 0		
2013 TOTALS	7 79 11.3 34 1	5 78 15.6 28 0	5 53 10.6 28 1	4 10 2.5 5 0
20.0 . 0 17120	7 77 11.3 31 1	3 70 13.0 20 0	2 33 .0.3 20 1	5 2.5 5
NFL CAREER	7 79 11.3 34 1	13 102 7.8 28 2	5 53 10.6 28 1	80 569 7.1 50 0
w/BUFFALO	7 79 11.3 34 1	13 102 7.8 28 2	5 53 10.6 28 1	15 70 4.7 15 0

# 2013 GAME-BY-GAME RECEIVING (cont.)

Date	Game
S 8	v NE
S 15	v CAR
S 22	@ NYJ
S 29	v BAL
O 3	@ CLE
O 13	v CIN
O 20	@ MIA
O 27	@ NO
N 3	v KC
N 10	@ PIT
N 17	v NYJ
DΙ	v ATL
D 8	@ TB
D 15	@ JAX
D 22	v MIA
D 29	@ NE
2013	TOTALS

81	MARC	US EA	SLEY	
Rec	Yds	Avg	LG	TD
2	13	6.5	9	0
2	13	6.5	9	0
		2.0	-	
2	13	6.5	9	0

42	RONN	IIE W	INGO	
Rec	Yds	Avg	LG	TD
	PRACTI	CE SQI	JAD	
	PRACTI	CE SQI	JAD	
	PRACTI	CE SQI	JAD	
	PRACTI	CE SQI	JAD	
	PRACTI	CE SQI	JAD	
	PRACTI	CE SQI	JAD	
	PRACTI	CE SQI	JAD	
	INA	CTIVE		
I	2	2.0	2	0
	INA	CTIVE		
	INA	CTIVE		
I	2	2.0	2	0
•			,	
I	2	2.0	2	0

w/BUFFALO	NFL CAP	REER
	w/BUFF/	ALO

	2	13	6.5	9	0
	2	13	6.5	9	0
_					

# 2013 GAME-BY-GAME PUNTING

					6 9	SHAWN	POW	ELL												
				Gross	Net		Ret	In			Punt	Sequ	ence							
Date	Game	No	Yds	Avg	Avg.	ТВ	Yds	20	LG	Blk	Outo	ome/l	Return	1						
S 8	v NE	9	412	45.8	40.0	I	32	3	57	0	43	53	44	53	47	57	34	37	44	
											16	fc	tb	14	ob	d	d	fc	2	
S 15	v CAR	3	134	44.7	38.0	0	20	I	55	0	55	44	35							
											12	8	fc							
S 22	@ NYJ	7	357	51.0	39.9	3	18	3	66	0	57	61	47	66	47	45	34			
											2	tb	12	tb	tb	4	fc			
S 29	v BAL	8	346	43.3	36.9	I	31	3	59	0	38	54	23	39	47	59	29	57		
											-1	5	fc	ob	tb	10	ob	17		
O 3	@ CLE	8	364	45.5	23.1	0	179	0	58	0	44	44	52	58	39	34	44	49		
											57	6	79	13	ob	6	5	13		
		F	RELEASED	0, 10/4																
201	3 TOTALS	35	1613	46.1	35.2	5	280	10	66	0	1									

NFL CAREER	100	4473	44.7	37.I	7	625	33	66	0

						8 1	BRIAN	MOORM	1AN												
					Gross	Net		Ret	In			Punt	Seque	ence							
Date	Game	N	0	Yds	Avg	Avg.	ТВ	Yds	20	LG	Blk	Outo	:ome/l	Return	1						
			S	igned, i	0/6																
O 13	v CIN		5	244	48.8	42.0	0	34	2	57	0	47	57	51	38	51					
												ob	5	0	fc	29					
O 20	@ MIA		7	318	45.4	41.0	I	11	I	62	0	62	39	43	44	37	50	43			
												4	7	fc	0	ob	tb	0			
O 27	@ NO		3	137	45.7	45.7	0	0	0	53	0	45	53	39							
												0	fc	fc							
N 3	v KC		3	108	36.0	36.0	0	0	I	47	0	29	32	47							
												fc	ob	0							
N 10	@ PIT		9	332	36.9	24.2	2	74	3	56	0	24	26	32	56	48	45	37	25	39	
												fc	ob	fc	tb	tb	24	fc	fc	50	
N 17	v NYJ		6	200	33.3	30.7	0	16	3	57	0	39	39	2	44	19	57				
D .	A T1			200	40.7	20.2		24			•	ob	ob	ob	d	d	16				
DΙ	v ATL		7	299	42.7	39.3	0	24	I	51	0	44	43	38	39	50	34	51			
D 8	@ TD	-	7	306	43.7	40.7	0	21	3	55	•	10 38	fc 42	6 41	fc 38	5 42	fc 50	3 55			
D 8	@ TB		/	306	43.7	40.7	U	21	3	55	0										
D 15	@ JAX		4	180	45.0	42.5	0	10	0	53	0	fc 51	10 49	fc 27	fc 53	fc	d	Ш			
נו ט	@ JAX		4	160	45.0	42.5	U	10	U	33	U	31	7	ob	2						
D 22	v MIA		6	218	36.3	33.0	1	0	0	52	0	13	50	37	52	43	23				
D 22	VIIIA		0	210	30.3	33.0		U	U	32	U	ob	-2	2	tb	0	tb				
D 29	@ NE	-										00			to						
10 17	@ 112																				
201	3 TOTALS	5	7	2342	41.1	36.4	4	190	14	62	0										
			-									l									
NF	L CAREER	97	5	42698	43.8	37.6	85	4326	279	84	2										
												1									
w/l	BUFFALO	91	9	40201	43.7	37.5	82	4069	257	84	2	l									
		-																			

# 2013 GAME-BY-GAME KICKING

			2 DAN CARPENTER										
		_		PA	Т	FG	i						
Date	Game		Pts.	Made	Att	Made	Att	LG	FG Sequence	ко	ΕZ	ТВ	
S 8	v NE		3	3	3	0	0			4	2	2	
S 15	v CAR		10	1	1	3	4	55	42wr, 55G, 20G, 48G	6	5	2	
S 22	@ NYJ		12	0	0	4	4	43	37G, 23G, 43G, 26G	6	6	3	
S 29	v BAL		11	2	2	3	3	27	27G, 27G, 22G	6	5	3	
O 3	@ CLE		6	3	3	I	I	52	52G	5	4	2	
O 13	v CIN		6	3	3	- 1	- 1	51	5IG	6	5	2	
O 20	@ MIA		11	2	2	3	3	39	39G, 20G, 31G	6	4	4	
O 27	@ NO		5	2	2	1	2	37	50wr, 37G	4	4	2	
N 3	v KC		7	I	I	2	2	30	26G, 30G	4	ı	0	
N 10	@ PIT		4	1	1	1	- 1	20	20G	3	2	2	
N 17	v NYJ		13	4	4	3	3	43	40G, 42G, 43G	8	5	3	
DΙ	v ATL		7	4	4	1	- 1	29	29G	6	5	2	
D 8	@ TB		6	0	0	2	2	46	40G, 46G	3	3	2	
D 15	@ JAX		9	3	3	2	3	42	42G, 54wr, 40G	5	5	4	
D 22	v MIA		13	1	1	4	4	45	45G, 21G, 22G, 26G	6	4	- 1	
D 29	@ NE												
201	3 TOTALS		123	30	30	31	34	55		78	60	34	
					100.0%		91.2%						
NFI	L CAREER		658	184	185	158	189	60		435		131	
					99.5%		83.6%		ı				
W/	BUFFALO	1 [	123	30	30	31	34	55		78		34	
					100.0%		91.2%		l				

						OP	PONE	NTS				
			P/	\T	FG	<b>;</b>						
Date	Game	Pts.	Made	Att	Made	Att	LG	FG Sequence	Kicker	ко	ΕZ	ТВ
S 8	v NE	11	2	2	3	3	48	48G, 33G, 35G	Gostkowski	6	6	5
S 15	v CAR	- 11	2	2	3	3	39	27G, 25G, 39G	Gano	6	6	6
S 22	@ NYJ	9	3	3	2	2	39	47G, 34G	Folk	5	5	4
S 29	v BAL	8	2	2	2	2	35	35G, 24G	Tucker	5	5	5
O 3	@ CLE	13	4	4	3	3	48	30G, 24G, 44G	Cundiff	8	7	6
O 13	v CIN	9	3	3	2	3	46	46G, 34wr, 43G	Nugent	5	4	0
O 20	@ MIA	3	3	3	0	1		51wr	Sturgis	4	4	2
O 27	@ NO	5	5	5	0	2		47wl, 38wl	Hartley			
									Morstead	6	6	6
N 3	v KC	11	2	2	3	3	41	27G, 41G, 39G	Succop	6	6	5
N 10	@ PIT	- 11	2	2	3	3	37	36G, 37G, 23G	Suisham	6	5	4
N 17	v NYJ	2	2	2	0	1		48wr	Folk	3	3	2
DΙ	v ATL	10	4	4	2	2	49	49G, 36G	Bryant			
									Bosher	6	5	4
D 8	@ TB	9	3	3	2	2	53	53G, 32G	Lindell			
									Koenen	6	4	2
D 15	@ JAX	8	2	2	2	2	55	32G, 55G	Scobee	5	5	3
D 22	v MIA	0	0	0	0	0			Sturgis	I	- 1	- 1
D 29	@ NE											
201	3 TOTALS	120	39	39	27	32	55			78	72	55
	•			100.0%		84.4%		•				

# 2013 GAME-BY-GAME PUNT RETURNS

Date	Game
S 8	v NE
S 15	v CAR
S 22	@ NYJ
S 29	v BAL
O 3	@ CLE
O 13	v CIN
O 20	@ MIA
O 27	@ NO
N 3	v KC
N 10	@ PIT
N 17	v NYJ
DΙ	v ATL
D 8	@ TB
D 15	@ JAX
D 22	v MIA
D 29	@ NE
2013	TOTALS

	21 LEO	DIS Mo	KEL	۷IN	
No	Yds	Avg	LG	FC	TD
				I	
I	19	19.0	19	2	0
	II	NACTI\	/E		
I	9	9.0	9	0	0
2	10	5.0	7	2	0
2	14	7.0	14	2	0
I	4	4.0	4	2	0
3	27	9.0	16	I	0
4	13	3.3	7	0	0
4	17	4.3	12	0	0
3	27	9.0	17	2	0
5	36	7.2	21	1	0
2	4	2.0	3	0	0
4	0	0.0	7	0	0
32	180	5.6	21	13	0

	35 JIM	LEON	IHAR	RD
No	Yds	Avg	LG	FC TD
2	4	2.0	3	2 0
4	34	8.5	П	3 0
1	25	25.0	25	2 0
				1
7	63	9.0	25	8 0

NFL CAREER
w/BUFFALO

71	817	11.5	88 t	41	3
71	817	11.5	88 t	41	3

104	972	9.3	46	73	0
18	157	8.7	32	- 11	0

# 2013 GAME-BY-GAME KICKOFF RETURNS

Date	Game
S 8	v NE
S 15	v CAR
	@ NYJ
-	v BAL
O 3	@ CLE
O 13	v CIN
O 20	@ MIA
	@ NO
N 3	v KC
N 10	@ PIT
N 17	v NYJ
D	v ATL
D 8	@ TB
D 15	@ JAX
D 22	v MIA
D 29	@ NE
2013	TOTALS

Yds	Δνσ							
	~*8	LG	TD					
INA	ACTIVE							
INA	ACTIVE							
INACTIVE								
INACTIVE								
94	23.5	26	0					
49	24.5	26	0					
24	24.0	24	0					
18	18.0	18	0					
26	26.0	26	0					
55	27.5	28	0					
47	15.7	21	0					
38	19.0	19	0					
351	21.9	28	0					
	INA INA 94 49 24 18 26 55 47 38	INACTIVE INACTIVE INACTIVE 94 23.5 49 24.5 24 24.0 18 18.0 26 26.0 25 27.5 47 15.7 38 19.0	INACTIVE 94 23.5 26 49 24.5 26 24 24.0 24 18 18.0 18 26 26.0 26 55 27.5 28 47 15.7 21 38 19.0 19					

81	MARC	US EA	SLEY	
No	Yds	Avg	LG	TD
- 1	18	18.0	18	0
2	37	18.5	19	0
3	55	18.3	19	0
5	130	26.0	55	0

	11 T.J.	GRAH.	AM	
No	Yds	Avg	LG	TD
1	19	19.0	19	0
I	19	19.0	19	0
- 1	19	19.0	19	0

			II T I	GRAH	۸м			10 5	OBE	RT WC	ODS	
	1						١					
TD		No		Avg		TD	N	0	Yds	Avg	LG	TD
		I	19	19.0	19	0						
0												
0												
							-		9	9.0	9	0
0		ı	19	19.0	19	0			9	9.0	9	0
	ı											
0		ı	19	19.0	19	0	ı		9	9.0	9	0
0		ı	19	19.0	19	0			9	9.0	9	0

NFL CAREER
w/BUFFALO

16	351	21.9	28	0
16	351	21.9	28	0

Date	Game
S 8	v NE
S 15	v CAR
S 22	@ NYJ
S 29	v BAL
O 3	@ CLE
O 13	v CIN
O 20	@ MIA
O 27	@ NO
N 3	v KC
N 10	@ PIT
N 17	v NYJ
DΙ	v ATL
D 8	@ TB
D 15	@ JAX
D 22	v MIA
D 29	@ NE
2013	TOTALS

NF	L CAREER
w	/BUFFALO

	69 JA	Y ROS	s	
No	Yds	Avg	LG	TD
	INA	CTIVE		
	RELEA	SED, 9/	10	
	SIGN	ED, 9/2	4	
- 1	7	7.0	7	0
	- RELEA	SED, 10/	30	
- 1	7	7.0	7	0

## 2013 GAME-BY-GAME DEFENSIVE STATS (DEFENSIVE BACKS)

						21 LEOE	OIS Mc	KELVII	4						- 2	23 AARC	N WI	LLIAMS	;			
Date	Game		TT	UT	ΑT	Sacks	Yds	Int	Yds	TD	FF	FR	TT	UT	ΑT	Sacks	Yds	Int	Yds	TD	FF	FR
S 8	v NE	l	6	5	- 1								9	4	5							
S 15	v CAR		5	4	- 1								12	7	5							
S 22	@ NYJ		2	2	0								4	3	- 1							
S 29	v BAL	ı				IN	IACTIV	'E					2	2	0			2	6	0		
O 3	@ CLE	ı	3	3	0								5	4	- 1							
O 13	v CIN	l	8	7	- 1								2	- 1	- 1							
O 20	@ MIA		2	2	0								6	6	0			- 1	3	0		
O 27	@ NO		6	4	2								6	4	2							
N 3	v KC	ı	2	2	0								8	7	- 1							
N 10	@ PIT	ı	3	3	0								5	5	0							
N 17	v NYJ	l	3	3	0								10	6	4							
DΙ	v ATL		10	8	2								7	6	- 1							
D 8	@ TB	ı	1	- 1	0								2	- 1	- 1							
D 15	@ JAX		8	8	0						- 1		4	4	0			- 1	34	0	-1	
D 22	v MIA		6	4	2			- 1	0	0						IN	ACTIV	E				
D 29	@ NE	ı																				
201	3 TOTALS	ı	65	56	9	0.0	0.0	ı	0	0	- 1	0	82	60	22	0.0	0.0	4	43	0	ı	0
																		(	LG: 34	)		
NFI	CAREER		218	182	36	0.0	0.0	7	104	- 1	3	2	144	Ш	33	0.0	0.0	5	43	0	2	0
									(LG: 641	:)					•		•	(	LG: 34	)		
w/	BUFFALO		218	182	36	0.0	0.0	7	104	ı	3	2	144	Ш	33	0.0	0.0	5	43	0	2	0
									(LG: 641	:)								(	LG: 34	)		

TT	UT	AT	Sacks	Yds	Int	Yds	TD	FF	FR
			IN	NACTI\	/E				
			IN	NACTI\	/E				
			IN	NACTI\	/E				
			IN	NACTI\	/E				
			IN	NACTI\	/E				
3	2	- 1							
5	4	- 1							
- 1	0	- 1							
7	6	- 1							
3	3	0							
2	2	0							
5	4	- 1							
2	2	0			- 1	0	0		
2	2	0			- 1	0	0		
3	3	0							
33	28	5	0.0	0.0	2	0	0	0	0
						(LG: 0)			
94	80	14	0.0	0.0	3	23	0	3	0
						(LG: 23)	)		
94	80	14	0.0	0.0	3	23	0	3	0
						// 0 001			

		ſ			2	5 DA'N	ORRIS	SEARC	Y		
Date	Game		TT	UT	ΑТ	Sacks	Yds	Int	Yds TI	FF	FR
S 8	v NE		8	5	3	1.0	5.0				- 1
S 15	v CAR		7	4	3						
S 22	@ NYJ		5	4	- 1						
S 29	v BAL		6	6	0						
O 3	@ CLE	li	6	3	3						
O 13	v CIN		16	13	3	1.0	10.0				
O 20	@ MIA		2	2	0						
O 27	@ NO		2	- 1	- 1	0.5	4.5				
N 3	v KC		- 1	- 1	0					T	
N 10	@ PIT		2	0	2						
N 17	v NYJ		0	0	0			- 1	32 I		
DΙ	v ATL		2	- 1	- 1						
D 8	@ TB		0	0	0					T	
D 15	@ JAX		4	4	0						
D 22	v MIA		- 1	- 1	0	1.0	5.0				
D 29	@ NE										
201	3 TOTALS		62	45	17	3.5	24.5	ı	32 I	0	- 1
								(	(LG: 32t)		
NFI	L CAREER		126	89	37	3.5	24.5	2	32 I	2	- 1

(LG: 32t)

			26 JUST	IN RC	GERS				
TT	UT	ΑТ	Sacks	Yds	Int	Yds	TD	FF	FR
5	5	0			- 1	0	0		
4	3	- 1							
6	4	2							
8	6	2							
0	0	0							
			IN	ACTIV	E				
			IN	ACTIV	E				
			IN	ACTIV	E				
			IN	ACTIV	E				
			IN	ACTIV	E				
			IN	ACTIV	E				
			RELEA	ASED, I	1/19				
23	18	5	0.0	0.0	- 1	0	0	0	0
						(LG: 0)			
73	61	12	0.0	0.0	3	14	0	0	0
						(LG: 15	)		
73	61	12	0.0	0.0	3	14	0	0	0
						(LG: 15	)		

					(	LG: 23	)		
			27 DUK	E WII	LIAMS				
TT	UT	ΑT	Sacks	Yds	Int	Yds	TD	FF	FR
- 1	- 1	0							
0	0	0							
2	- 1	- 1							
0	0	0							
0	0	0							
0	0	0							
0	0	0							
0	0	0							
0	0	0							
0	0	0							
0	0	0							
0	0	0							
0	0	0							
0	0	0							
0	0	0							
3	2	-	0.0	0.0	0	0	0	0	0
3	2	- 1	0.0	0.0	0	0	0	0	0
3	2	- 1	0.0	0.0	0	0	0	0	0

		Г	29 BRANDON BURTON											
Date	Game		TT	UT	ΑT	Sacks	Yds	Int	Yds	TD	FF	FR		
S 8	v NE		0	0	0									
S 15	v CAR		0	0	0									
S 22	@ NYJ		0	0	0									
S 29	v BAL		2	0	2									
O 3	@ CLE		0	0	0									
O 13	v CIN					IN	<b>IACTIV</b>	Æ						
O 20	@ MIA					IN	<b>IACTIV</b>	Æ						
O 27	@ NO					RELE	ASED,	10/25						
N 3	v KC													
N 10	@ PIT													
N 17	v NYJ													
DΙ	v ATL													
D 8	@ TB													
D 15	@ JAX													
D 22	v MIA													
D 29	@ NE													
201	3 TOTALS		2	0	2	0.0	0.0	0	0	0	0	0		
NFI	CAREER		5	3	2	0.0	0.0	0	0	0	0	0		
		_												
w/	BUFFALO		2	0	2	0.0	0.0	0	0	0	0	0		

w/BUFFALO 126 89 37 3.5 24.5

			30 JOHI	A YNN	DAMS				
TT	UT	ΑT	Sacks	Yds	Int	Yds	TD	FF	FR
			PRAC	TICE SC	QUAD				
0	0	0							
0	0	0							
0	0	0							
0	0	0							
			RELE	ASED,	10/8				
			PRACT	TICE SC	QUAD	-			
			PRACT	TICE SC	QUAD				
			PRACT	TICE SC	QUAD	-			
			PRACT	TICE SC	QUAD				
			PRACT		-	-			
			RELEA	ASED, I	1/19				
0	0	0	0.0	0.0	0	0	0	0	0
									_
0	0	0	0.0	0.0	0	0	0	0	0
0	0	0	0.0	0.0	0	0	0	0	0

			31.10	IRUS I	RYRD				
TT	UT	ΑТ	Sacks	Yds		Yds	TD	FF	FR
			IN	VACTIV	/E				
			IN	NACTI\	/E				
			IN	NACTI\	/E				
			IN	NACTI\	/E				
			IN	NACTI\	/E				
4	2	2							
4	4	0							
3	3	0							
4	3	1							
5	4	- 1			- 1	57	0		
4	3	- 1	1.0	9.0	2	9	0		
9	6	3							
4	3	_			- 1	19	0		
6	5	- 1							
2	2	0							
45	35	10	1.0	9.0	4	85	0	0	0
						(LG: 57			
349	254	95	3.0	21.0	22	409	2	10	5
						(LG: 57	_		
349	254	95	3.0	21.0	22	409	2	10	5
						(LG: 57	)		

## 2013 GAME-BY-GAME DEFENSIVE STATS (DEFENSIVE BACKS cont.)

#### Shaded rows indicates games started

					33 RC	N BRO	OKS						
Date	Game	TT	UT	ΑT	Sacks	Yds	Int	Yds	TD	FF	FR	TT	UT
8 8	v NE	3	2	- 1								9	9
S 15	v CAR				11	NACTIV	Æ					0	0
S 22	@ NYJ				11	NACTIV	Æ					4	2
S 29	v BAL				11	NACTIV	Æ					4	3
O 3	@ CLE				11	VACTIV	Æ					3	- 1
O 13	v CIN				11	NACTIV	Æ					4	2
O 20	@ MIA	0	0	0								1	0
O 27	@ NO	0	0	0								- 1	- 1
N 3	v KC	0	0	0								0	0
N 10	@ PIT	0	0	0								2	- 1
N 17	v NYJ	0	0	0								0	0
DΙ	v ATL	0	0	0								0	0
D 8	@ TB	0	0	0								0	0
D 15	@ JAX	1	- 1	0								- 1	- 1
D 22	v MIA	0	0	0								4	3
29	@ NE												
201	3 TOTALS	4	3	- 1	0.0	0.0	0	0	0	0	0	33	23
NFI	CAREER	17	15	2	0.0	0.0	0	0	0	0	0	358	278
												_	
w/	BUFFALO	17	15	2	0.0	0.0	0	0	0	0	0	94	69

			35 JIM	LEONI	HARD				
т	UT	ΑT	Sacks	Yds	Int	Yds	TD	FF	FR
9	9	0							
0	0	0							
4	2	2			- 1	14	0		
4	3	- 1			- 1	0	0		
3	- 1	2							
4	2	2			- 1	41	0		
1	0	- 1							
1	- 1	0							
0	0	0							
2	- 1	- 1							
0	0	0							
0	0	0							
0	0	0							
1	- 1	0							
4	3	- 1			- 1	17	0		
3	23	10	0.0	0.0	4	72	0	0	0
						(LG: 41)	)		
8	278	80	3.5	36.5	12	213	- 1	2	2
		•				(LG: 44)	)		
14	69	25	0.0	0.0	6	132	0	0	0
						(LG: 41)	)		

		ı				37 NIC	VELL B	OBEV				
_	_	,										
Date	Game	1	TT	UT	AT	Sacks	Yds	Int	Yds	TD	FF	FR
S 8	v NE		4	2	2							
S 15	v CAR		2	2	0							
S 22	@ NYJ		- 1	0	- 1							
S 29	v BAL		2	2	0							
O 3	@ CLE		0	0	0							
O 13	v CIN		- 1	- 1	0							
O 20	@ MIA		2	2	0			- 1	19	- 1		
O 27	@ NO		3	2	- 1							
N 3	v KC		I	- 1	0							
N 10	@ PIT		2	2	0							
N 17	v NYJ		4	2	2							
DΙ	v ATL		3	2	- 1							
D 8	@ TB		3	3	0							
D 15	@ JAX		6	5	- 1	1.0	8.0				I	-1
D 22	v MIA		4	3	- 1	2.0	15.0					
D 29	@ NE											
201	3 TOTALS		38	29	9	3.0	23.0	- 1	19	- 1	- 1	I
								(	LG: 19	t)		
NF	L CAREER		38	29	9	3.0	23.0	I	19	- 1	ı	- 1
								(	LG: 19	t)		
w/	BUFFALO		38	29	9	3.0	23.0	- 1	19	- 1	ı	- 1
								-	LG: 19	t)		

			44 BRAN	IDON S	МІТН				
TT	UT	ΑT	Sacks	Yds	Int	Yds	TD	FF	FF
			NOT '	WITH T	EAM				
		-	PRACT	TICE SQ	JAD	-			
		-	PRACT	TICE SQ	JAD	-			
			PRACT	TICE SQ	JAD				
		-	PRACT	TICE SQ	JAD	-			
0	0	0							
			IN	ACTIVE					
0	0	0							
				ACTIVE					
			IN	ACTIVE					
				ACTIVE					
				ACTIVE					
				ACTIVE					
		1	IN	ACTIVE					
0	0	0	0.0	0.0	0	0	0	0	- 1
							_		
0	0	0	0.0	0.0	0	0	0	0	-
0	0	0	0.0	0.0	0	0	0	0	(
v	U	U	0.0	0.0	U	U	U	U	,

## 2013 GAME-BY-GAME DEFENSIVE STATS (LINEBACKERS)

#### Shaded rows indicates games started

NFL CAREER    145   81   64   2.0   17.0   4   38   0   1   2   109   58   51   5.0   32.5   0   0   0   2   1     76   45   31   0.0   0.0   0   0   0   0   0   0   0															arted												
8					50 KI	O AL	ONSO						52 ARTI	IUR MO	DATS			7				53 NIGI	EL BRA	DHAM			
15	Date Game	TT	UT	AT	Sacks	Yds	Int	Yds T	D FF FR	TT	UT	ΑT	Sacks	Yds	Int	Yds TI	D FF F	R	TT	UT	ΑT	Sacks	Yds	Int	Yds '	TD	FF F
22	8 v NE	9	5	4					1 1	3	2	- 1							- 1	ı	0						
2	5 v CAR	10	9	- 1	1.0	16.0	- 1	0	0	8	7	- 1							- 1	- 1	0						
3	2 @ NYJ	8	3	5			- 1	32	0	6	- 1	5							0	0	0						
13	9 v BAL	5	2	3			2	6	0	2	- 1	- 1							1	0	- 1						
20 @ MIA 3	3 @ CLE	12	4	8						5	- 1	4							0	0	0						
27 @ NO   11	13 v CIN	22	9	13						5	2	3							6	3	3						
3	20 @ MIA	4	3	- 1						3	3	0							- 1	- 1	0						
10	27 @ NO	- 11	8	3						4	2	2							- 1	0	- 1						
13	3 v KC	8	3	5	1.0	1.0				1	1	0							2	2	0						
1	10 @ PIT	10	6	4						6	3	3							4	3	- 1						
8 @ TB   15 @ JAX   22 v v lA   28 0   0   0   0   0   0   0   0   0   0	17 v NYJ	13	7	6						2	2	0							0	0	0						
15 @   AX   22 v   VMA   23 v   VMA   22 v   VMA   23 v   VMA   24 v	I v ATL	13	8	5					1	2	2	0							2	0	2						
122 y MIA   129 @ NE   145 81 64   2.0   17.0   4   38 0   1   2   109 58 51   5.0   32.5   0   0   0   2   1   1   1   1   1   1   1   1   1	8 @ TB	6	5	- 1						1	0	I							6	4	2						
22	15 @ JAX	6	6	0						0	0	0							1	- 1	0						
2013 TOTALS    145 81 64   2.0   17.0   4   38   0   1   2	22 v MIA	8	3	5						0	0	0							3	2	- 1						
NFL CAREER    145   81   64   2.0   17.0   4   38   0   1   2   109   58   51   5.0   32.5   0   0   0   2   1	29 @ NE																										
NFL CAREER   145	2013 TOTALS	145	81	64	2.0	17.0	4	38	0 I 2	48	27	21	0.0	0.0	0	0 (	0 0	0	29	18	П	0.0	0.0	0	0	0	0 (
CLG: 32   Standard		. —						(LG: 32)																			
WBUFFALO   145 81 64 2.0 17.0 4 38 0 1 2   109 58 51 5.0 32.5 0 0 0 0 2 1   76 45 31 0.0 0.0 0 0 0 0 0 0 0 0 0 0 0 0 0 0 0	NFL CAREER	145	81	64	2.0	17.0			0 I 2	109	58	51	5.0	32.5	0	0 (	0 2	I	76	45	31	0.0	0.0	0	0	0	0
CLG: 32)   S4 MARCUS DOWTIN   S4 MARCUS DOWTIN   TT   UT   AT   Sacks   Yds   Int   Yds   TD   FF   FR     TT   UT   AT   Sacks   Yds   Int   Yds   TD   FF   FR     TT   UT   AT   Sacks   Yds   Int   Yds   TD   FF   FR     TT   UT   AT   Sacks   Yds   Int   Yds   TD   FF   FR     TT   UT   AT   Sacks   Yds   Int   Yds   TD   FF   FR     TT   UT   AT   Sacks   Yds   Int   Yds   TD   TT		1																_					1			_	_
S4 MARCUS DOWTIN   TT   UT   AT   Sacks   Yds   Int   Yds   TD   FF   FR	w/BUFFALO	145	81	64	2.0	17.0			0 1 2	109	58	51	5.0	32.5	0	0 (	0 2		76	45	31	0.0	0.0	0	0	0	0
TT UT AT Sacks Yds Int Yds TD FF FR    TT UT AT Sacks Yds Int Yds TD FF FR   TT UT AT Sacks Yds Int Yds TD TD FF FR   TT UT AT Sacks Yds Int Yds TD TD FF FR   TT UT AT Sacks Yds Int Yds TD TD FF FR   TT UT AT Sacks Yds Int Yds TD TD FF FR   TT UT AT Sacks Yds Int Yds TD TD FF FR   TT UT AT Sacks Yds Int Yds TD TD FF FR   TT UT AT Sacks Yds Int Yds TD								LG: 32)																			
18    VNE					54 MAR	CUS D	OWTII	1					57 TY	POWE	ELL							91 MAN	NY LA	wson			
15 V CAR 22 @ NYJ 22 @ NYJ 29 V BAL 33 @ CLE 2 1 1 NOT WITH TEAM 5 5 2 3 NOT WITH TEAM 5 5 5 0 1.0 8.0 NOT WITH TEAM 5 5 5 0 1.0 8.0 NOT WITH TEAM 5 5 5 0 1.0 8.0 NOT WITH TEAM 5 5 5 0 1.0 8.0 NOT WITH TEAM 5 5 5 0 1.0 8.0 NOT WITH TEAM 7 4 3 3 2 1 NACTIVE	Date Game	TT	UT	ΑT	Sacks	Yds	Int	Yds T	D FF FR	TT	UT	ΑT	Sacks	Yds	Int	Yds TI	D FF F	R	TT	UT	ΑT	Sacks	Yds	Int	Yds	TD	FF F
22 @ NYJ	8 v NE	0	0	0									NOT \	VITH TE	AM				4	3	- 1						
10   10   10   10   10   10   10   10	15 v CAR	0	0	0									NOT \	VITH TE	AM				5	2	3						
03 @ CLE 013 v CIN 020 @ MIA 027 @ NO 03 v KC 03 v KC 040 @ PIT 051 v ATL 051 v ATL 052 v MIA 053 v KC 054 v ATL 055 v ATL 055 v ATL 065	22 @ NYJ	0	0	0									NOT \	VITH TE	AM				14	- 11	3						
0 13  v CIN	29 v BAL	0	0	0									NOT \	VITH TE	AM				5	5	0	1.0	8.0				
20 @ MIA 217 @ NO 218 WC 219 WC 210 W	3 @ CLE	2	- 1	- 1									NOT \	VITH TE	AM				7	4	3						1
10	) 13 v CIN				RELI	EASED,	10/8						IN	ACTIVE					3	2	- 1						
3	20 @ MIA												IN	ACTIVE					2	2	0						
10 @ PIT	27 @ NO	l L											IN	ACTIVE								11	VACTIV	E			
117 vNY      0 0 0     5 3 2 1.0 3.0	13 v KC												IN	ACTIVE					3	2	- 1						
1	I I 0 @ PIT												IN	ACTIVE					4	3	- 1						
2 2 0 0 0 0 0 0 0 0 0 0 0 0 0 0 0 0 0 0	117 v NYJ									0	0	0							5	3	2	1.0	3.0				1
0 0 0 0 0 0 0 0 0 0 0 0 0 0 0 0 0 0 0		ı L											IN	ACTIVE				╝	5	2	3	1.0	6.0				
1.22 vMIA	I v ATL	1								2	2	0						1	6	5	I						
29 @ NE					1		1		1	0	0	0					1		3	3	0	1.0	10.0				
	8 @ TB											- 1															
2013 TOTALS 2   1   0.0   0.0   0   0   0   0   0   0   0	8 @ TB 15 @ JAX									11 -		-							1		1						
	8 @ TB 15 @ JAX 22 v MIA									11 -		-							1		- 1						
	0 8 @ TB 0 15 @ JAX 0 22 v MIA 0 29 @ NE	2			0.0	0.0	0	0	0 0 0	0	0	0	0.0	0.0	0	0 0	0 0	0	67	0	20	4.0	27.0	0	0	0	ı

		ſ			93	JAMAA	L WE	STERM	AN			
Date	Game		TT	UT	ΑT	Sacks	Yds	Int	Yds	TD	FF	FR
S 8	v NE	1 I	0	0	0							
S 15	v CAR		0	0	0							
S 22	@ NYJ		0	0	0							
S 29	v BAL		0	0	0							
O 3	@ CLE	lſ	- 1	0	_	0.5	3.5					
O 13	v CIN		- 1	0	- 1							
O 20	@ MIA		0	0	0							
O 27	@ NO		- 1	- 1	0							
N 3	v KC	1 f	0	0	0							
N 10	@ PIT		0	0	0							
N 17	v NYJ		0	0	0							
DΙ	v ATL		2	2	0							
D 8	@ TB	1 f				11	VACTIV	/E				
D 15	@ JAX					RELE	ASED,	12/11				
D 22	v MIA											
D 29	@ NE											
2013	TOTALS	1 f	5	3	2	0.5	3.5	0	0	0	0	0
NFL	CAREER	] [	35	27	8	6.0	41.5	0	0	0	0	3
w/l	BUFFALO	] [	5	3	2	0.5	3.5	0	0	0	0	0

## 2013 GAME-BY-GAME DEFENSIVE STATS (DEFENSIVE LINE)

		Shaded rows indicates games started	
	55 JERRY HUGHES	69 JAY ROSS	90 ALAN BRANCH
Date Game	TT UT AT Sacks Yds Int Yds TD FF FR	TT UT AT Sacks Yds Int Yds TD FF FR	TT UT AT Sacks Yds Int Yds TD FF FR
S 8 v NE	3 2 1 0.5 0.0	INACTIVE	2 1 1
S 15 v CAR S 22 @ NYI	4 3 1 2 1 1	RELEASED, 9/10 SIGNED, 9/24	0 0 0 0 3 0 3
S 22 @ NYJ S 29 v BAL	0 0 0	0 0 0 0	2 2 0
O 3 @ CLE	5 2 3 1.5 3.5 I	0 0 0	1 0 1
O I3 v CIN	9 5 4	0 0 0	6 6 0
O 20 @ MIA	I I 0	I I 0	0 0 0
O 27 @ NO	2 2 0 1.0 7.0	0 0 0	1 0 1
N 3 v KC N 10 @ PIT	1 1 0 1.0 8.0 1 4 4 0 2.0 19.0	RELEASED, 9/30	2   1   3   2
N 17 v NYJ	2 0 2		
D I v ATL	2 2 0 2.0 14.0		9 6 3
D 8 @ TB	3 3 0		2 2 0
D 15 @ JAX	2 2 0 1.0 6.0		I I 0
D 22 v MIA	I I 0 1.0 8.0		2 0 2
D 29 @ NE 2013 TOTALS	41 29 12 10.0 65.5 0 0 0 2 0	1 1 0 0.0 0.0 0 0 0 0	35 20 15 0.0 0.0 0 0 0 0
2013 TOTALS	41 27 12 10.0 65.3 0 0 0 2 0	1 1 0 0.0 0.0 0 0 0 0	35 20 13 0.0 0.0 0 0 0 0
NFL CAREER	90 62 28 15.0 88.5 0 0 0 2 0	1 1 0 0.0 0.0 0 0 0 0 0	166 111 55 8.0 41.0 0 0 0 2 1
w/BUFFALO	41 29 12 10.0 65.5 0 0 0 2 0	1 1 0 0.0 0.0 0 0 0 0	35 20 15 0.0 0.0 0 0 0 0
	92 ALEX CARRINGTON	94 MARIO WILLIAMS	95 KYLE WILLIAMS
Date Game	TT UT AT Sacks Yds Int Yds TD FF FR	TT UT AT Sacks Yds Int Yds TD FF FR	TT UT AT Sacks Yds Int Yds TD FF FR
S 8 v NE	4 2 2	2   1	6 3 3 1.0 10.0
S I5 v CAR	4 I 3	6 5 I 4.5 24.5	6 5 1
S 22 @ NYJ	2   1	2   1	2   1
S 29 v BAL	INJURED RESERVE	1 1 0 1.0 2.0	0 0 0
O 3 @ CLE O 13 v CIN	INJURED RESERVE INJURED RESERVE	4 2 2 2.0 12.0 1 0 1 0.5 1.0	8 2 6 1.0 4.0 6 2 4 0.5 1.0
O 20 @ MIA	INJURED RESERVE	3 3 0 2.0 21.0	1 1 0
O 27 @ NO	INJURED RESERVE	2 1 1 1.0 1.0	9 6 3 1.5 10.5
N 3 v KC	INJURED RESERVE	I I 0	2 2 0
N 10 @ PIT	INJURED RESERVE	0 0 0	5 4 1 1.0 11.0
N I7 v NYJ	INJURED RESERVE	2 2 0	3 3 0 2.0 18.0
DI vATL D8 @TB	INJURED RESERVE INJURED RESERVE	4 4 0 1.0 7.0 2 2 0	5 4 1
D 15 @ JAX	INJURED RESERVE	3 3 0	4 4 0 1.5 14.0
D 22 v MIA	INJURED RESERVE	1 1 0 1.0 9.0	5 4 1 2.0 9.0
D 29 @ NE			
2013 TOTALS	10 4 6 0.0 0.0 0 0 0 0 0	34 27 7 13.0 77.5 0 0 0 1 0	64 42 22 10.5 77.5 0 0 0 1 1
NFL CAREER	53 33 20 4.0 17.0 0 0 0 1 0	321 256 65 76.5 449.0 0 0 0 14 5	500 304 196 29.0 179.0 0 0 0 3 4
w/BUFFALO	53 33 20 4.0 17.0 0 0 0 I 0	80 64 16 23.5 128.5 0 0 0 3 2	500 304 196 29.0 179.0 0 0 0 3 4
		· ·	
	96 STEFAN CHARLES	97 CORBIN BRYANT	99 MARCELL DAREUS
Date Game	TT UT AT Sacks Yds Int Yds TD FF FR	TT UT AT Sacks Yds Int Yds TD FF FR	TT UT AT Sacks Yds Int Yds TD FF FR
S 8 v NE	NOT WITH TEAM	INACTIVE	5 4 I 0.5 0.0
S I5 v CAR	NOT WITH TEAM	0 0 0	4 0 4 0.5 5.5
S 22 @ NYJ	NOT WITH TEAM	2 0 2	2 2 0
S 29 v BAL	NOT WITH TEAM	0 0 0	7 5 2 2.0 16.0
O 3 @ CLE	NOT WITH TEAM	1 0 1	5 1 4
O 13 v CIN O 20 @ MIA	NOT WITH TEAM NOT WITH TEAM		4 4 0 1.0 7.0 6 4 2
O 27 @ NO	NOT WITH TEAM	0 0 0	4 4 0
N3 vKC	2 2 0	0 0 0	5 4 1
N 10 @ PIT	I I 0	I I 0	4 3 1 1.0 10.0
N I7 v NYJ	0 0 0	3 I 2	3 2 1
DI VATL	0 0 0	1 1 0 1.0 7.0	8 4 4 1.0 5.0 3 2 1 1.0 9.0
D 8 @ TB D I5 @ JAX	2 2 0 0 0 0	1 1 0	3 2 I 1.0 9.0 3 3 0 0.5 4.0
D 22 v MIA	1 0 1	1 1 0	3 3 0
D 29 @ NF			

# 2013 BIG PLAYS

## **BILLS BIG PLAYS**

or • Indicates plays on same drive

Date	Game
S 8	v NE
S 15	v CAR
	0.100
S 22	@ NYJ
S 29	v BAL
O 3	@ CLE
O 13	v CIN
O 20	@ MIA
O 20	@ MIA
O 27	@ NO
N 3	v KC
N 10	@ PIT
N 17	v NYJ
DΙ	v ATL
D 8	@ TB
D 15	@ JAX
D 22	v MIA

				1 or 1 1	Indicates plays on s
	BILLS	10+ YARD	RUSHES		
Gain, Player		Qtr.		Drive Result	Gain, Player
13, Jackson		2	4	Punt	
10, Jackson 19, Manuel		3 3		TD-P TD-P	
10, Spiller		I	<u> </u>	FGA	34, Manuel-Su
21, Spiller		i	,	Punt	28, Manuel-W
46, Spiller		4		FG	45, Manuel-Jo
59, Jackson		i		FG	29, Manuel-W
19, Manuel		3		FG	23, Manuel-Jo
.,					33t, Manuel-C
					21, Manuel-Jo
10, Spiller		ı	4	FG	26, Manuel-Gi
14, Graham		2		Punt	42t, Manuel-V
l 6t, Jackson		2		TD-R	28, Manuel-L.S
13, Woods		3	•	FG	
10, Jackson		3	•	FG	
10, Spiller		4		INT	
11, Jackson		ı		Punt	20, Manuel-Cl
54t, Spiller		3	•	TD-R	24, Manuel-W
14, Manuel		3		TD-R	
10. Spiller		I	•	Downs	47, Lewis-Gra
II, Jackson		- 1	•	Downs	22t, Lewis-Ch
13, Choice		I	•	Downs	25, Lewis-Cha
19, Spiller		3		Fumble	40t, Lewis-Go
10, Jackson		4	4	TD-P	
II, Spiller		I		TD-R	21, Lewis-Jack
16, Summers		2	4	FG	30, Lewis-Gra
10, Jackson		4		FG	
15, Jackson		I		FGA	22, Lewis-Cha
14, Jackson		I		Fumble	26, Lewis-Goo
20, Choice		2		TD-P	<b> </b>
29, Spiller		2	•	FG	22, Tuel-Jacks
10, Johnson		2	•	FG	59t, Tuel-Goo
61, Spiller		3		INT	27, Tuel-Spille
15, Jackson		3		Downs	
13, Jackson		3	•	FG	
14, Tuel		4		Downs TD-P	22 Marual Ia
11, Jackson		4		ID-F	23, Manuel-Jol
17, Goodwin		4	1 1	FG	20, Manuel-Jol 34t, Manuel-G
17, G00dWill		,		10	40, Manuel-Gi
					43t, Manuel-G
					31, Manuel-Cl
77, Spiller		ı		TD-R	21t, Manuel-Ja
36t, Spiller		4	4	TD-R	33, Manuel-W
		•			23, Manuel-Cl
					22, Manuel-Cl
10, Manuel		3	•	FG	33, Manuel-Jo
,					26, Manuel-Sp
12, Manuel		ı		INT	27, Manuel-Cl
II, Jackson		2	•	TD-P	20, Manuel-W
II, Spiller		2	•	TD-P	28, Manuel-Gi
18, Spiller		2	4 4	TD-R	20, Manuel-W
19, Jackson		2	4 4	TD-R	
14, Spiller		3		Punt	
12, Spiller		3		Fumble	
14, Jackson		2		INT	57, Lewis-Wo
13, Jackson		3		Punt	24, Lewis-L.Sn
13, Jackson		4		FG	
23, Spiller		4		FG	1 1
· I					
	50	10+ yard	rushes		1
		, ,			ı

Gain, Player	BILLS 20+ YARD PASS Qtr.		Drive Result
· · · · · · · · · · · · · · · · · · ·	none		2
	none		
34, Manuel-Summers			FGA
28. Manuel-Woods	3	•	FG
-,			TD-R
45, Manuel-Johnson 29, Manuel-Woods	3 		Downs
	3		Punt
23, Manuel-Johnson 33t, Manuel-Chandler	4		TD-P
	4		Punt
21, Manuel-Johnson 26, Manuel-Graham			FG
42t, Manuel-Woods	2	•	TD-P
28, Manuel-L.Smith	3		Punt
zo, manuel-E.Silliui	3		runc
20, Manuel-Chandler			FG
24, Manuel-Woods	3	•	TD-R
<del></del>	-		
47, Lewis-Graham	1		TD-R
22t, Lewis-Chandler	4		TD-P
25, Lewis-Chandler	4	•	TD-P
40t, Lewis-Goodwin	4	•	TD-P
21, Lewis-Jackson	I		Punt
30, Lewis-Graham	2	•	FG
22, Lewis-Chandler	2		FG
26, Lewis-Goodwin	3		TD-R
22, Tuel-Jackson	1		Punt
59t, Tuel-Goodwin	1		TD-P
27, Tuel-Spiller	3	1	FG
23, Manuel-Johnson	2		Punt
20, Manuel-Johnson	3		Punt
34t, Manuel-Graham	2		TD-P
40, Manuel-Graham	3	•	TD-P
43t, Manuel-Goodwin	3	•	TD-P
31, Manuel-Chandler	4	• •	FG
21t, Manuel-Jackson	3		TD-P
33, Manuel-Woods	4	•	TD-R
23, Manuel-Chandler	4		Fumble
22, Manuel-Chandler	OT		Fumble
33, Manuel-Johnson	3	•	FG
26, Manuel-Spiller	4	•	Punt
27, Manuel-Chandler	<u></u>		FGA
20, Manuel-Woods	2	•	TD-P
28, Manuel-Gragg	2	•	TD-P
20, Manuel-Woods	4	,	TD-P
_0, 1 Ianuel-1100us	٦		15-1
57, Lewis-Woods	I		FG
24, Lewis-L.Smith	I		TD-R
	4  20+ yard		

# 2013 BIG PLAYS (cont.)

## **OPPONENTS BIG PLAYS**

or or Indicates plays on same drive

Date	Game v NE
S 8	v NE
S 15	v CAR
S 22	@ NYJ
S 29	v BAL
O 3	@ CLE
O 13	v CIN
O 20	@ MIA
	@ NO
	v KC
N 10	@ PIT
N 17	v NYJ
DΙ	v ATL
D 8	@ TB
D 15	@ JAX
D 22	v MIA

		• or	• • or • • •
ОРРО	NENTS 10+ YA	ARD RUS	-
Gain, Player	Qtr.		Drive Result
20, Ridley	I		Punt
II, Ridley	2		Fumble
21, Vereen	2		TD-P
20, Vereen	3		Fumble
19, Vereen	4	4	FG
15, Vereen	4		FG
10, De.Williams	2		TD-P
21, De.Williams	3	1	TD-P
21, Powell	3	4	FG
27, Powell	3		INT
13, Powell	3		Punt
14, Powell	4		Punt
	none		
II, Hoyer			Punt
II, McGahee	2		TD-R
16, McGahee	3		FG
34, M.Jones			FG
25, Green-Ellis	2		INT
23, Green-Lins	2		1141
30, Miller	2	•	TD-P
12, Wallace	2	4	TD-P
16, Thomas	3		TD-P
12, Thomas	I		FGA
13, Thomas	3		TD-P
10, Charles	l		Punt
12, Charles	3	4	FG
12, Charles	4		Punt
10. Charles	4		FG
25, Sanders	2		FG
17, Dwyer	4		Punt
10, Powell	I	•	Punt
10, Ivory	i I	4	Punt
12, Powell	4	• •	TD-P
69, Ivory	4		Downs
27t, S.Jackson			TD-R
38t, A.Smith	2		TD-R
17, Ryan	3		Punt
80r Rainey	1		TD-R
80t, Rainey 12, Leonard	2		TD-R
10, Hill	4		Punt
	<del>1</del>		FG
16, Todman			
24, Robinson 33, Todman	3 3		Fumble FG
	3 4		_
II, Henne	none		INT
1	42		
<u> </u>	42 10+ yard	rushes	

OPPONENTS 20+ YARD PASSES								
Gain, Player	Qtr.		Drive Result					
24, Brady-Amendola	I		Punt					
20, Brady-Thompkins	I		Punt					
35, Brady-Edelman	4	•	FG					
•								
31, Newton-Olsen	l		INT					
40t, Newton-Ginn	3	•	TD-P					
45, G.Smith-Hill	ļ		TD-R					
24, G.Smith-Holmes	I		Punt					
51t, G.Smith-Hill	2		TD-P					
40, G.Smith-Holmes	3	•	FG					
69t, G.Smith-Holmes	4		TD-P					
23, Flacco-T.Smith	2	•	Half					
24, Flacco-Doss	2	•	Half					
22, Flacco-T.Smith	3	4 4	TD-P					
26t, Flacco-T.Smith	3	4 4	TD-P					
74, Flacco-T.Smith	4		FG					
33, Flacco-Thompson	4		FG					
21, Flacco-T.Smith	4		INT					
47, Weeden-Little	3	•	TD-P					
37t, Weeden-Gordon	3	•	TD-P					
42, Dalton-M.Jones	I		TD-P					
54, Dalton-Green	2	•	TD-P					
20, Dalton-Bernard	2	•	TD-P					
23, Dalton-Sanzenbacher	3		FGA					
23, Dalton-Bernard	ОТ		Punt					
46, Tannehill-Wallace	2		TD-P					
,								
69t, Brees-Stills	2		TD-P					
42t, Brees-Stills	4		TD-P					
20, A.Smith-Fasano	3	•	FG					
26, Roethlisberger-Cotchery	I		INT					
34, Roethlisberger-Bell	2	•	TD-P					
24, Roethlisberger-A.Brown	2	•	TD-P					
20, Roethlisberger-A.Brown	3		Punt					
40, Roethlisberger-A.Brown	3		TD-R					
33, G.Smith-Holmes	I		FGA					
38, G.Smith-Holmes	3		TD-R					
25, G.Smith-Salas	4	• •	TD-P					
22, Ryan-White	2		FG					
29, Ryan-White	3		TD-P					
24, Ryan-White	4		TD-R					
20, Ryan-Douglas	ОТ		FG					
22, Glennon-V.Jackson	I	1	TD-P					
38t, Glennon-V.Jackson	i I	•	TD-P					
<b>,</b>								
25, Henne-Lewis	I		INT					
28, Henne-Harbor	2		Fumble					
30, Henne-Todman	4		TD-P					
	•							
50, Mat.Moore-Hartline	4		INT					
	-							
	<b>46</b> 20+ yard pa	SSAF						
	1 € 20 yaru pa	J3C3						

# 2013 GOAL TO GO

	OF	FEN	SE			DEFENSE					
Date	Opponent	#	Qtr.	Result	(pts)	Date	Opponent	#	Qtr.	Result	(pts)
9/15	CAR	1	3	FG	(3)	9/8	NE	1	3	FUM	(0)
9/15	CAR	2	3	TD	(11)	9/8	NE	2	4	FG	(3)
9/22	NYJ	3	2	FG	(14)	9/15	CAR	3	4	FG	(6)
9/29	BAL	4	3	FG	(17)	9/22	NYJ	4	1	TD	(13)
10/3	CLE	5	1	TD	(24)	9/29	BAL	5	2	TD	(20)
10/3	CLE	6	3	TD	(31)	10/3	CLE	6	2	TD	(27)
10/13	CIN	7	1	TD	(38)	10/3	CLE	7	4	FG	(30)
10/13	CIN	8	1	TOD	(45)	10/20	MIA	8	2	TD	(37)
10/20	MIA	9	1	TD	(52)	10/20	MIA	9	3	TD	(44)
10/20		10	4	FG	(55)	11/10	PIT	10	2	FG	(47)
10/27		11	4	TD	(62)	11/10	PIT	11	2	TD	(54)
11/3	KC	12	2	FG	(65)	11/10	PIT	12	3	TD	(61)
11/3	KC	13	3	INT	(65)	11/17	NYJ	13	-	TD	(68)
11/10	PIT	14	1	FG	(68)	12/1	ATL	14	-	TD	(75)
11/10		15	4	TD	(75)	12/1	ATL	15		TD	(82)
11/17	-	16	2	TD	(82)	12/8	TB	16	2	TD	(89)
12/1	ATL	17	1	TD	(89)	12/15	JAX	17	4	INT	(89)
12/1	ATL	18	1	TD	(96)						
12/15	-	19	2	TD	(103)						
12/15	-	20	4	TD	(110)						
12/22		21	2	TD	(117)						
12/22	MIA	22	4	FG	(120)						

2013 Breakdown:	22 times inside 13 touchdowns 7 Field Goals	2013 Breakdown:	17 times inside 11 touchdowns 4 Field Goals
Scoring Percentage:	91% (20 of 22)	Scoring Percentage:	88% (15 of 17)
Failed to Score:	9% (2 of 22)	Failed to Score:	12% (2 of 17)
TD Percentage:	59% (13 of 22)	TD Percentage:	65% (11 of 17)
FG Percentage:	32% (7 of 22)	FG Percentage:	24% (4 of 17)

# **2013 INSIDE THE 20**

OFFENSE DEFENSE									
<b>Date Opponent</b>		tr. Result		Date	Opponent				
9/8 NE 9/8 NE	1 2 2 3		(7)	9/8 9/8	NE NE	1 2	1	TD TD	(7) (14)
9/6 NE 9/15 CAR	3 3		(14) (17)	9/8 9/8	NE NE	3	3	FUM	(14) (14)
9/15 CAR	4 3		(25)	9/8	NE	4	4	FG	(17)
9/15 CAR	5 4		(32)	9/8	NE	5	4	FG	(20)
9/22 NYJ	6 2		(35)	9/15	CAR	6	2	TD	(27)
9/22 NYJ	7 2		(38)	9/15	CAR	7	4	FG	(30)
9/22 NYJ 9/29 BAL	8 3		(41)	9/15 9/22	CAR NYJ	8 9	4 1	FG TD	(33)
9/29 BAL 9/29 BAL	10 1		(44) (47)	9/22	NYJ	10	3	FG	(40) (43)
9/29 BAL	11 2		(54)	9/29	BAL	11	2	TD	(50)
9/29 BAL	12 3		(57)	9/29	BAL	12	3	INT	(50)
10/3 CLE	13 1		(64)	9/29	BAL	13	4	FG	(53)
10/3 CLE	14 3		(71)	9/29	BAL CLE	14	4	FG	(56)
10/13 CIN 10/13 CIN	15 1 16 2		(78) (78)	10/3 10/3	CLE	15 16	2	FG TD	(59) (66)
10/20 MIA	17 1		(85)	10/3	CLE	17	4	FG	(69)
10/20 MIA	18 2		(85)	10/13		18	1	TD	(76)
10/20 MIA	19 4		(88)	10/13		19	3	TD	(83)
10/20 MIA	20 4		(91)	10/13		20	3	MFG	(83)
10/27 NO 10/27 NO	21 2 22 2		(98)	10/20 10/20		21 22	1	INT TD	(83)
10/27 NO 10/27 NO	23 4		(101) (108)	10/20		23	2	TD	(90) (97)
11/3 KC	24 2		(111)	10/20		24	3	TD	(104)
11/3 KC	25 3		(111)	10/27		25	1	MFG	(104)
11/3 KC	26 3		(114)	10/27		26	1	TD	(111)
11/10 PIT 11/10 PIT	27 1 28 4		(117)	10/27 10/27		27 28	2	MFG TD	(104)
11/10 PTT 11/17 NYJ	29 2		(124) (131)	10/27		29	3	TD	(118) (125)
12/1 ATL	30 1		(138)	11/3	KC	30	2	FG	(128)
12/1 ATL	31 1	TD	(145)	11/10		31	2	FG	(131)
12/1 ATL	32 2		(152)	11/10		32	2	TD	(138)
12/8 TB	33 1		(155)	11/10		33	3	TD	(145)
12/15 JAX 12/15 JAX	34 2 35 2		(162) (169)	11/10 11/10		34 35	4 4	FG FG	(148) (151)
12/15 JAX	36 4		(176)	11/17		36	3	TD	(151)
12/22 MIA	37 2		(183)	11/17		37		TD	(165)
12/22 MIA	38 4		(186)	11/17		38		TOD	(165)
12/22 MIA	39 4		(189)	12/1	ATL	39	3	TD	(172)
12/22 MIA	40 4	FG	(192)	12/1 12/1	ATL ATL	40 41	4 OT	TD FG	(179)
				12/1	TB		2	TD	(182) (189)
				12/8	TB	43	3	FG	(192)
				12/15		44	1	FG	(195)
				12/15		45	2	TD	(202)
				12/15		46	4	TD	(209)
				12/15		47		INT	(209)
2013 Breakdown:		40 times in 20 touchdo		2013 B	reakdown:			times instant	
		18 field goa						field goa	
Sporing Dorosates	· ·	_		Coorie	a Doroontoas			_	
Scoring Percentage Failed to Score:	<b>5.</b>	95% (38 of 5% (2 of			g Percentage: to Score:			% (39 of 4 '% (8 of 4	
TD Percentage:		50% (20 o	of 40)	TD Per	rcentage:		49	% (23 of 4	7)
FG Percentage:		45% (18 o	t 40)	FG Pe	rcentage:		34	% (16 of	47)

## THE LAST TIME...

#### **PUNT RETURNED FOR A TD**

By Bills: Leodis McKelvin vs. Miami Dolphins, 11/15/12 (79 yards)

By Opponent: Travis Benjamin at Cleveland Browns, 10/3/13 (79 yards)

#### **KICKOFF RETURNED FOR A TD**

By Bills: Brad Smith vs. Tennessee Titans, 10/21/12 (89 yards)

By Opponent: Marcus Thigpen vs. Miami Dolphins, 11/15/12 (96 yards)

#### INTERCEPTION RETURNED FOR A TD

By Bills: Da'Norris Searcy (32 yards) vs. New York Jets, 11/17/13

By Opponent: Sean Smith (100 yards) vs. Kansas City, 11/3/13

#### AT LEAST TWO INTERCEPTIONS IN A GAME

By Bills: Jairus Byrd (2) vs. New York Jets, 11/17/13

By Opponent: Lavonte David (2) at Tampa Bay Buccaneers, 12/8/13

#### **FUMBLE RETURNED FOR A TD**

By Bills: Da'Norris Searcy vs. New England Patriots (74 yards), 9/8/13

By Opponent: Shaun Ellis at New York Jets (11 yards), 12/14/08

#### **PUNT BLOCKED**

By Bills: Coy Wire at Miami Dolphins, 9/17/06

By Opponent: Chris Clemons at Miami Dolphins, 11/20/11

#### PUNT BLOCK RETURNED FOR A TD

By Bills: Jason Peters at Cincinnati Bengals, 12/19/04 (in end zone – Recovered own block of P Kyle Larson) By Opponent: Lex Hilliard at Miami Dolphins, 11/20/11 (in end zone – Chris Clemons blocked P Brian Moorman's punt)

#### FIELD GOAL BLOCKED

By Bills: Alex Carrington at Houston Texans, 11/4/12

By Opponent: Tyvon Branch vs. Oakland Raiders, 9/18/11

#### FIELD GOAL BLOCK RETURNED FOR TD

By Bills: Cornelius Bennett vs. Denver Broncos, 9/30/90 (80 yards after Nate Odomes blocked David Treadwell's att.)

By Opponent: Lemar Parrish, Cincinnati Bengals, 11/8/70 (83 yards after Ken Riley blocked Grant Guthrie's att.)

#### **EXTRA POINT BLOCKED**

By Bills: Alex Carrington at San Diego Chargers, 12/11/11

By Opponent: Israel Idonije, vs. Chicago Bears, 11/7/10

#### **EXTRA POINT MISSED/FAILED**

By Bills: Missed - Jake Arians vs. Miami Dolphins, 11/25/02 (wide right)

Failed- Steve Christie at Indianapolis Colts, 12/11/00 (thru holder's hands)

By Opponent: Missed- Doug Brien at Minnesota Vikings, 9/15/02 (2 times, both wide left)

Failed- Pete Stoyanovich vs. Miami Dolphins, 9/26/93 (bobbled snap)

#### TWO POINT CONVERSION ATTEMPTED and SUCCESSFUL

By Bills: EJ Manuel pass to Stevie Johnson at New York Jets, 9/22/13

By Opponent: Sam Bradford pass to Chris Givens vs. St. Louis Rams, 12/9/12

#### TWO POINT CONVERSION FAILED

By Bills: Rian Lindell pass incomplete vs. St. Louis Rams, 12/9/12

By Opponent: Shaun Hill pass to Brandon Pettigrew failed vs. Detroit Lions, 11/14/10

#### SAFETY RECORDED

By Bills: Chris Kelsay sacked QB Kevin Kolb in end zone at Arizona Cardinals, 10/14/12

By Opponent: Garrison Sanborn fumbles out of bounds in End Zone, 9/12/10 (intentional safety)

#### 100 YARD INDIVIDUAL RUSHING GAME

By Bills: Fred Jackson (111 yards) vs. Miami Dolphins, 12/22/13

By Opponent: Jordan Todman (109 yards) at Jacksonville Jaguars, 12/15/13

## THE LAST TIME...

#### 200 YARD INDIVIDUAL RUSHING GAME

By Bills: Fred Jackson (212 yards) vs. Indianapolis Colts, 1/3/10

By Opponent: Reggie Bush (203 yards) vs. Miami Dolphins, 12/18/11

#### TWO 100 YARD RUSHERS IN THE SAME GAME

By Bills: Fred Jackson (115 yards) and Marshawn Lynch (107 yards) vs. Miami Dolphins, 12/9/07

By Opponent: Stevan Ridley (106 yards) and Brandon Bolden (137 yards) vs. New England Patriots 9/30/12

#### 100 YARD INDIVIDUAL RECEIVING GAME

By Bills: Stevie Johnson (111 yards) vs. Carolina Panthers, 9/15/13

By Opponent: Antonio Brown (104 yards) at Pittsburgh Steelers, 11/10/13

### 200 YARD INDIVIDUAL RECEIVING GAME

By Bills: Lee Evans (265 yards) at Houston Texans, 11/19/06

By Opponent: Wes Welker (217 yards) vs. New England Patriots, 9/25/11

#### TWO 100 YARD RECEIVERS IN THE SAME GAME

By Bills: Steve Johnson (158 yards) and Lee Evans (105 yards) at Baltimore Ravens, 10/24/10

By Opponent: Santonio Holmes (154 yards) and Stephen Hill (108 yards) at New York Jets, 9/22/13

#### 300+ YARD INDIVIDUAL PASSING GAME

By Bills: Ryan Fitzpatrick (337) at New England Patriots, 11/11/12

By Opponent: Andy Dalton (337 yards) vs. Cincinnati Bengals, 10/13/13

#### **FIVE TOUCHDOWNS RUSHING**

By Bills: Cookie Gilchrist vs. New York Titans, 12/8/63

By Opponent: Never accomplished

#### AT LEAST FOUR TOUCHDOWNS RUSHING

By Bills: Willis McGahee at Seattle Seahawks, 11/28/04

By Opponent: Clarence Williams at San Diego Chargers, 9/16/79

#### AT LEAST THREE TOUCHDOWNS RUSHING

By Bills: Willis McGahee at Seattle Seahawks, 11/28/04

By Opponent: Ahmad Bradshaw (3) at New York Giants, 10/16/11

#### AT LEAST TWO TOUCHDOWNS RUSHING

By Bills: Fred Jackson (2) at Cleveland Browns, 10/3/13

By Opponents: Chris Johnson (2) and Jaime Harper (2) vs. Tennessee Titans, 10/21/12

#### FOUR TD RECEPTIONS

By Bills: Don Beebe vs. Pittsburgh Steelers, 9/8/91

By Opponents: Randy Moss vs. New England Patriots, 11/18/07

#### AT LEAST THREE TD RECEPTIONS

By Bills: Steve Johnson at Cincinnati Bengals, 11/21/10

By Opponents: Marvin Harrison at Indianapolis Colts, 9/23/01

#### AT LEAST TWO TD RECEPTIONS

By Bills: Scott Chandler (2) vs. New England Patriots 9/30/12

By Opponents: Kenny Stills (2)/Jimmy Graham (2) at New Orleans Saints, 10/27/13

#### SIX TD PASSES

By Bills: Jim Kelly vs. Pittsburgh Steelers, 9/8/91

By Opponents: Daryle Lamonica at Oakland Raiders, 10/19/69

#### AT LEAST FIVE TD PASSES

By Bills: Jim Kelly vs. Cincinnati Bengals, 10/21/91

By Opponent: Drew Brees at New Orleans Saints, 10/27/13

## THE LAST TIME...

#### AT LEAST FOUR TD PASSES

By Bills: Ryan Fitzpatrick (4) vs. New England Patriots, 9/30/12 By Opponent: Drew Brees (5) at New Orleans Saints, 10/27/13

#### AT LEAST THREE TD PASSES

By Bills: Ryan Fitzpatrick (3) vs. Tennessee Titans, 10/21/12 By Opponents: Drew Brees (5) at New Orleans Saints, 10/27/13

#### LAST OVERTIME GAME

By Bills: 12/1/13 vs. Atlanta Falcons (31-34) L

#### WON IN OVERTIME

By Bills: 10/14/12 at Arizona Cardinals (19-16)

By Opponent: 11/28/10 vs. Pittsburgh Steelers (16-19)

#### SHUTOUT RECORDED

By Bills: 12/22/13 vs. Miami Dolphins (19-0)

By Opponent: 12/28/08 vs. New England Patriots (13-0)

#### AT LEAST 200-YARDS RUSHING

By Bills: 203 vs. Miami Dolphins, 12/22/13 By Opponent: 311 at San Francisco, 10/7/12

#### AT LEAST 300-YARDS RUSHING

By Bills: 315 vs. Atlanta Falcons, 11/22/92 By Opponent: 311 at San Francisco, 10/7/12

#### AT LEAST 400 NET YARDS PASSING

By Bills: 437 at Minnesota Vikings, 9/15/02 By Opponent: 422 at Atlanta Falcons, 12/23/01

#### AT LEAST 300 NET YARDS PASSING

By Bills: 319 at New England, 11/11/12

By Opponent: 309 at New Orleans Saints 10/27/13

#### AT LEAST 500 TOTAL YARDS

By Bills: 514 at Baltimore Ravens, 10/24/10 By Opponent: 513 at New York Jets, 9/22/13

#### AT LEAST 400 TOTAL YARDS

By Bills: 405 vs. Atlanta Falcons, 12/1/13 By Opponent: 423 vs. Atlanta Falcons, 12/1/13

#### **50 OR MORE POINTS**

By Bills: 54 at Kansas City Chiefs, 11/23/08

By Opponent: 52 vs. New England Patriots, 9/30/12

#### **40 OR MORE POINTS**

By Bills: 40 vs. Denver Broncos, 12/24/11 By Opponent: 45 at San Francisco, 10/7/12

# 2013 TURNOVER ANALYSIS

		OFFENSIVE TUR	NOVERS			
Date	Opponent	Turnover	Yardline	Qtr.	Result	(Pts.)
9/8	NE	Fumble	BUF 11	1	TD	(7)
9/8	NE	Fumble	BUF 36	2	TD	(14)
9/15	CAR	Fumble	BUF 25	3	FG	(17)
9/15	CAR	Interception	BUF 21	4	FG	(20)
9/29	BAL	Fumble	BUF 45	2	TD	(27)
9/29	BAL	Interception	BUF 14	3	INT	(27)
9/29	BAL	Interception	BUF 45	4	FG	(30)
10/3	CLE	Interception	BUF 40	4	TD	(37)
10/13	CIN	Fumble	BUF 47	3	TD	(44)
10/20	MIA	Interception	BUF 19	2	MFG	(44)
10/27	NO	Fumble	BUF 20	1	MFG	(44)
10/27	NO	Fumble	BUF 34	1	TD	(51)
10/27	NO	Interception	BUF 33	4	TD	(58)
11/3	KC	Interception	BUF 20	2	FG	(61)
11/3	KC	Interception	KC 1	3	TD	(68)
11/3	KC	Fumble	BUF 13	4	TD	(75)
11/10	PIT	Interception	BUF 22	4	FG	(78)
12/1	ATL	Fumble	ATL 44	4	EOH	(78)
12/1	ATL	Fumble	BUF 23	OT	FG	(81)
12/8	TB	Interception	BUF 44	2	INT	(81)
12/8	TB	Interception	BUF 43	2	FG	(84)
12/8	TB	Interception	TB 31	3	Punt	(84)
12/8	TB	Interception	BUF 36	3	FG	(87)
12/15	JAX	Interception	JAX 37	1	FG	(90)
12/15	JAX	Fumble	JAX 35	3	TD	(97)
12/22	MIA	Interception	MIA 41	2	Punt	(97)
		DEFENSIVE TUR	NOVERS			
Date	Opponent	Turnover	Yardline	Qtr.	Result	t (Pts.)
9/8	NE	Fumble	BUF 24	2	TD	(7)
9/8	NE	Interception	NE 31	2	TD	(14)
9/8	NE	Fumble	BUF 1	3	Punt	(14)
9/15	CAR	Interception	BUF 26	1	MFG	(14)
9/22	NYJ	Interception	NYJ 15	2	FG	(17)
9/22	NYJ	Interception	NYJ 38	3	FG	(20)
9/29	BAL	Interception	BAL 23	1	FG	(23)
9/29	BAL	Interception	BAL 20	2	TD	(30)
9/29	BAL	Interception	BUF 19	3	Punt	(30)
9/29	BAL	Interception	BUF 46	3	FG	(33)
9/29	BAL	Interception	BUF 48	4	EOG	(33)
10/13	CIN	Interception	BUF 27	2	Punt	(33)
10/20	MIA	Interception	MIA 20	1	TD	(40)
10/20	MIA	Interception	BUF 17	1	Punt	(40)
10/20	MIA	Fumble	50	4	FG	(43)
11/10	PIT	Interception	BUF 36	1	FG	(46)
11/17	NYJ	Fumble	NYJ 20	2	TD	(53)
11/17	NYJ	Interception	NYJ 12	2	FG	(56)
11/17	NYJ	Interception	BUF 17	3	TD	(63)
11/17	NYJ	Interception	NYJ 36	3	TD	(70)
12/1	ATL	Fumble	ATL 23	3	TD	(77)
12/8	TB	Interception	BUF 33	2	INT	(77)
12/8	TB	Interception	BUF 20	2	Punt	(77)
12/15	JAX	Interception	JAX 47	1	FG	(80)
12/15	JAX	Fumble	BUF 39	2	FG	(83)
12/15	JAX	Fumble	BUF 25	3	Punt	(83)
12/15	JAX		BUF 5	3 4	Punt	(83)
12/15	MIA	Interception	BUF 46	4	FG	(86)
12/22	MIA	Interception Interception	MIA 31	4	FG	(89)
12/22	IVIIA	ппетсерион	IVIIA 3 I	4	FG	(69)
		SPECIAL TEAMS TO				
Date	Opponent	Turnover	Yardline	Qtr.	Result	
12/8	TB	Fumble	BUF 20	2	INT	(0)

#### **2013 ETCs**

6-9 Regular Season Record 4-4 At Home 3-3 In 3-point or less Games 3-2 In AFC East Games 2-5 On the Road 4-6 When Won Coin Toss 2-3 When Lost Coin Toss 1-3 In AFC North Games 6-7 Outdoors 1-0 In AFC South Games 0-2 In Domed Stadiums 6-4 When Scored First 0-1 In AFC West Games 0-5 When Opp. Scored First 2-3 On Grass 1-3 In NFC Games 0-2 In overtime games

4-0 When Yielding 20 Points or Less

5-4 When Scoring 21 Points or More

5-1 When Led at Halftime 1-7 When Trailing at Halftime 0-1 When Tied at Halftime 4-1 When Led at the End of 3<sup>rd</sup> Quarter 1-5 When Trailing at the End of 3<sup>rd</sup> Quarter 1-3 When Tied at the End of 3<sup>rd</sup> Quarter

2-2 When Buffalo has 100-Yard Rusher

1-3 When Opp. has 100-Yard Rusher

1-0 When Buffalo has 100-Yard Receiver

1-6 When Opp. has 100-Yard Receiver

0-0 When Buffalo has 300-Yard Passer

1-4 When Opp. has 300-Yard Passer

#### **2013 INSTANT REPLAY**

Buffalo has challenged 6 plays this season under the NFL's replay system.

Date	Орр.	Explanation	Result	
9/8	NE	Buffalo challenged the runner was down by contact ruling	Upheld	
10/27	@NO	Buffalo challenged the runner broke the plane ruling	Upheld	
10/27	@NO	Buffalo challenged the runner was down by contact ruling	Upheld	
11/3	KC	Buffalo challenged the incomplete pass ruling	Upheld	
12/1	ATL	Buffalo challenged the runner was down by contact ruling	Reversed	
12/8	@TB	Buffalo challenged the pass completion ruling	Reversed	

#### REGULAR SEASON WEEK 1 – Bills 21, Patriots 23 September 8, 2013 – Ralph Wilson Stadium – 65,519

The Buffalo Bills were defeated 23-21 by the New England Patriots today in their 2013 regular season and home opener at Ralph Wilson Stadium. The Bills fell to 0-1 for the season with the loss.

Rookie QB EJ Manuel turned in a steady performance in his NFL debut. He went 18-for-27 for 150 yards and two touchdowns to lead the passing attack for the Bills. WRs Stevie Johnson and Robert Woods were the recipients of Manuel's first two NFL touchdown passes.

Leading the way on the ground was RB Fred Jackson with 13 rushes for 67 yards. He also had four receptions for 41 yards as he contributed an all-around performance.

The Bills defense was led by S Jim Leonhard, MLB Kiko Alonso and SS Aaron Williams, who all had nine tackles on the day. Alonso also forced and recovered a fumble in his NFL debut.

FS Da<sup>i</sup>Norris Searcy had a breakout performance, contributing eight tackles, one sack and a fumble recovery that he took 74 yards for his first career NFL touchdown.

Leading the way for the Patriots offense was QB Tom Brady who threw for 288 yards and two touchdowns on 29-for-52 passing. Both touchdowns were caught by WR Julian Edelman, who finished with seven catches for 79 yards. K Stephen Gostkowski converted all three of his field goal attempts, including the game-winner with five seconds remaining in the game.

TEAM	1	2	3	4	Final
PATRIOTS	10	7	0	6	23
BILLS	0	14	7	0	21

TEAM	QTR.	TIME	SCORING PLAY	DRIVE	SCORE
NE	1	10:46	J. Edelman 9 yd. Pass from T. Brady (S. Gostkowski kick)	3-16, 0:47	0-7
NE	1	4:47	S. Gostkowski 48 yd. Field Goal	9-20, 3:43	0-10
BUF	2	8:25	D. Searcy 74 yd. fumble return (D. Carpenter kick)		7-10
NE	2	1:55	J. Edelman 8 yd. Pass from T. Brady (S. Gostkowski kick)	4-32, 1:50	7-17
BUF	2	0:34	R. Woods 18 yd. Pass from E. Manuel (D. Carpenter kick)	2-37, 0:29	14-17
BUF	3	11:03	S. Johnson 18 yd. Pass from E. Manuel (D. Carpenter kick)	11-80, 3:57	21-17
NE	4	10:48	S. Gostkowski 33 yd. Field Goal	9-70, 3:29	21-20
NE	4	0:05	S. Gostkowski 35 yd. Field Goal	12-49, 4:26	21-23

#### ΝE BUF First Downs 15 Rushes-Yards 35-158 34-136 Net Passing Yards 273 150 Total Net Yards 431 286 Passing (A-C-I) 52-29-1 27-18-0 Sacked by Opp. 2-15 0-0 Punts-Average 9-45.8 4-39.3 Fumbles-Lost 2-2 3-2 Penalties 4-36 10-75 Time of Poss. 37:43 22:17

#### RUSHING

**PATRIOTS**: S. Vereen 14-101; S. Ridley 9-46; L. Blount 7-15; T. Brady 5--4 **BILLS**: F. Jackson 13-67; C. Spiller 17-41; E. Manuel 3-23; T. Graham 1-5

#### **PASSING**

PATRIOTS: T. Brady 29-52, 288 yards, 2 TD, 1 INT

BILLS: E. Manuel 18-27, 150 yards, 2 TD

#### RECEIVING

PATRIOTS: D. Amendola 10-104; J. Edelman 7-79, 2 TD; S. Vereen 7-58; K. Thompkins 4-42; M. Hoomanawanui 1-5 BILLS: C. Spiller 5-14; F. Jackson 4-41; S. Chandler 4-38; S. Johnson 3-39, 1 TD; R. Woods 1-18, TD; M. Goodwin 1-0

#### REGULAR SEASON WEEK 2 – Bills 24, Panthers 23 September 15, 2013 – Ralph Wilson Stadium – 67, 819

The Buffalo Bills defeated the Carolina Panthers 24-23 to earn the first victory of the season at Ralph Wilson Stadium. The Bills marched 80 yards down the field in one minute and 36 seconds to earn the come from behind victory on a two yard touchdown pass from QB EJ Manuel to WR Stevie Johnson with two seconds remaining in the game.

Manuel threw for 296 yards and one touchdown on the day on the way to earning his first career victory. RB C.J. Spiller led the way on the ground with 103 yards on 16 carries, including a 46 yard scamper.

Johnson finished the day with eight receptions for 111 yards and the game winning touchdown. It was his second touchdown of the season after catching one against the New England Patriots in Week One. RB Fred Jackson also had a touchdown to go along with 30 yards on 12 carries.

Leading the defensive effort for the Bills were SS Aaron Williams, MLB Kiko Alonso and DE Mario Williams. M. Williams set a team record and posted a career high with 4.5 sacks on the day. He also six tackles to complete his dominating performance. A. Williams led the team with twelve tackles on the day and added one tackle for a loss. Alonso was second on the team with 10 tackles and he also had one interception. The rookie from Oregon has now created two turnovers in his first two games.

K Dan Carpenter converted on three of his four field goal attempts, including one from 55 yards out.

Leading the way offensively for the Panthers was QB Cam Newton who threw for 229 yards and two touchdowns on the day, including a 40 yard touchdown pass to WR Ted Ginn. TE Greg Olsen led the way in receiving for the Panthers with seven catches for 84 yards.

TEAM	1	2	3	4	Final
PANTHERS	0	7	7	9	23
BILLS	0	3	11	10	24

TEAM	QTR.	TIME	SCORING PLAY	DRIVE	SCORE	
BUF	2	10:41	D. Carpenter 55 yd. Field Goal	10-43, 4:04	3-0	
CAR	2	0:13	G. Olsen 13 yd. pass from C. Newton (G. Gano kick)	10-90, 1:54	3-7	
BUF	3	10:49	D. Carpenter 20 yd. Field Goal	14-78, 4:11	6-7	
CAR	3	6:52	T. Ginn 40 yd. pass from C. Newton (G. Gano kick)	8-80, 3:57	6-14	
BUF	3	4:15	F. Jackson 4 yd. run (E. Manuel-R. Woods pass)	8-80, 2:37	14-14	
CAR	4	12:44	G. Gano 27 yd. Field Goal	7-7, 3:15	14-17	
CAR	4	8:41	G. Gano 25 yd. Field Goal	7-19, 3:33	14-20	
BUF	4	7:13	D. Carpenter 48 yd. Field Goal	5-50, 1:28	17-20	
CAR	4	1:38	G. Gano 39 yd. Field Goal	12-59, 5:35	17-23	
BUF	4	0:02	S. Johnson 2 yd. pass from E. Manuel (D. Carpenter kick)	9-80, 1:36	24-23	

1

#### RUSHING

PANTHERS: De. Williams 22-85; M. Tolbert 6-25; C. Newton 4-15

**BILLS**: C. Spiller 16-103; F. Jackson 12-30, 1 TD; E. Manuel 4-13; R. Woods 1-3

#### **PASSING**

**PANTHERS**: C. Newton 21-38, 229 yds, 2 TD, 1 INT

**BILLS**: E. Manuel 27-39, 296 yds, 1 TD, 1 INT

#### RECEIVING

PANTHERS: G. Olsen 7-84,1 TD; S. Smith 5-52; B. LaFell 4-13; T. Ginn 3-62, 1 TD; M. Tolbert 2-18

BILLS: S. Johnson 8-111, 1 TD; R.

**BILLS:** S. Johnson 8-111, 1 TD; R. Woods 4-68; C. Spiller 4-26; F. Jackson 4-23; S. Chandler 3-10; F. Summers 2-49; T. Graham 1-8; T. Choice 1-1

#### REGULAR SEASON WEEK 3 – Bills 20, Jets 27 September 22, 2013 – MetLife Stadium – 76, 957

The Buffalo Bills were defeated by the New York Jets 27-20 in their first road game of the season at MetLife Stadium. The Bills fall to 1-2 on the season with the loss.

QB EJ Manuel threw for over 200 yards for the second straight game and threw his fourth touchdown of the season. He is now tied with Joe Ferguson for the third-most touchdown passes by a Bills rookie. WR Stevie Johnson led the team in receiving with 86 yards on six catches and TE Scott Chandler chipped in five catches for 79 yards, including a 33-vard touchdown.

RB Fred Jackson continued his strong showing so far this season with seven rushes for 72 yards four catches for 37 yards. Manuel also added four yards on the ground on six attempts.

LB Kiko Alonso continued his stellar rookie campaign with eight tackles and an interception. This is his second straight game with an interception. LB Manny Lawson led the way with 14 tackles including one for a loss. S Jim Leonhard also had an interception in the game.

Leading the way for the Jets offense was QB Geno Smith, WR Santonio Holmes and RB Bilal Powell. Smith completed 16 of 29 passes for 331 yards and two touchdowns on the day. Holmes was the recipient of one of those touchdowns; one of his five catches for 154 yards. Powell ran for 149 yards on 27 attempts.

TEAM	1	2	3	4	Final
JETS	7	10	3	7	27
BILLS	0	6	6	8	20

TEAM	QTR.	TIME	SCORING PLAY	DRIVE	SCORE
NYJ	1	9:06	G. Smith 8 yd. run (N. Folk kick)	12-80, 5:54	0-7
BUF	2	13:45	D. Carpenter 37 yd. Field Goal	7-70, 2:17	3-7
BUF	2	9:57	D. Carpenter 23 yd. Field Goal	7-16, 3:29	6-7
NYJ	2	6:58	S. Hill 51 yd. pass from G. Smith (N. Folk kick)	6-80, 2:59	6-14
NYJ	2	0:00	N. Folk 47 yd. Field Goal	5-37, 0:43	6-17
NYJ	3	9:48	N. Folk 34 yd. Field Goal	8-64, 3:47	6-20
BUF	3	8:18	D. Carpenter 43 yd. Field Goal	7-55, 1:30	9-20
BUF	3	5:35	D. Carpenter 26 yd. Field Goal	4-5, 1:15	12-20
BUF	4	10:39	S. Chandler 33 yd. pass from E. Manuel (E.Manuel-S.Johnson pass)	6-80, 2:43	20-20
NYJ	4	9:23	S. Holmes 69 yd. pass from G. Smith (N. Folk kick)	2-85, 1:16	20-27

#### REGULAR SEASON WEEK 4 - Bills 23, Ravens 20 September 29, 2013 - Ralph Wilson Stadium - 68, 296

The Buffalo Bills defeated the Baltimore Ravens 23-20 to earn their second victory of the season in front of a sold-out crowd at Ralph Wilson Stadium. The Bills used five interceptions thrown by Baltimore QB Joe Flacco to take control of the game.

The story offensively was the running game, as the Bills piled up 203 yards on the ground for the day. RB Fred Jackson had 87 yards and a touchdown on 16 carries, and he moved in to third place on the Bills All-Time rushing list. RB C.J. Spiller chipped in 77 yards on 23 attempts.

QB EJ Manuel threw for 167 yards and a touchdown and now has the third highest touchdown total for a Bills rookie quarterback with five on the season. The touchdown was a rookie-to-rookie connection on a 42-yard bomb to WR Robert Woods.

Leading the defensive effort were MLB Kiko Alonso and DB Aaron Williams. Alonso had five tackles and two interceptions including the game clincher at the Bills 36 yard line with 57 seconds left in the game. Alonso became the first Bills rookie linebacker to record an interception in three consecutive games. Williams had two tackles and two interceptions as well, including a lunging grab in the end zone. He also had four pass breakups on the day while playing out of position at cornerback.

Leading the way for the Ravens offense were Flacco and WR Torrey Smith. Despite the five interceptions, Flacco still threw for 347 yards and two touchdowns. Smith had 166 yards on five catches and a touchdown.

TEAM	1	2	3	4	Final
RAVENS	0	7	7	6	20
BILLS	6	14	3	0	23

TEAM	QTR.	TIME	SCORING PLAY	DRIVE	SCORE
BUF	1	6:11	D. Carpenter 27 yd. Field Goal	11-64, 4:43	3-0
BUF	1	3:03	D. Carpenter 27 yd. Field Goal	5-16, 2:26	6-0
BAL	2	13:55	M. Brown 10 yd. pass from J. Flacco (J. Tucker kick)	3-27, 0:54	6-7
BUF	2	8:40	R. Woods 42 yd. pass from E. Manuel (D. Carpenter kick)	5-70, 1:59	13-7
BUF	2	6:52	F. Jackson 16 yd. run (D. Carpenter kick)	4-28, 1:13	20-7
BAL	3	7:17	T. Smith 26 yd. pass from J. Flacco (J. Tucker kick)	4-80, 1:31	20-14
BUF	3	1:56	D. Carpenter 22 yd. Field Goal	9-44, 2:57	23-14
BAL	4	7:12	J. Tucker 35 yd. Field Goal	5-74, 1:21	23-17
BAL	4	4:04	J. Tucker 24 yd. Field Goal	5-50, 1:39	23-20

	NYJ	BUF
First Downs Rushes-Yards Net Passing Yards Total Net Yards Passing (A-C-I) Sacked by Opp. Punts-Average Fumbles-Lost Penalties Time of Poss.	20 41-182 331 513 29-16-2 0-0 7-42.0 1-0 20-168 34:13	18 25-120 208 328 42-19-0 8-35 7-51.0 2-0 7-87 25:47
11110 011 033.	0-7.10	20.41

#### RUSHING

**JETS**: B. Powell 27-149; A. Green 5-14; G. Smith 4-14, 1 TD; C. Ivory 4-5; T.Bohanon 1-0

**BILLS**: F. Jackson 7-72; E. Manuel 6-40; C. Spiller 10-9; T. Choice 2--1

#### **PASSING**

**JETS**: G. Smith 16-29, 331 yards, 2TD, 2INT

BILLS: E. Manuel 19-42, 243 yards, 1TD

#### RECEIVING

JETS: S. Holmes 5-154, 1TD; S. Hill 3-108, 1 TD; J. Cumberland 3-26; J. Kerley 2-25; B. Powell 2-9; T. Bohanon 1-9 BILLS: S. Johnson 6-86; S. Chandler 5-79, 1 TD; F. Jackson 4-37; R. Woods 2-35; T. Graham 1-5; C. Spiller 1-1

	BAL	BUF
First Downs Rushes-Yards Net Passing Yards Total Net Yards Passing (A-C-I) Sacked by Opp. Punts-Average Fumbles-Lost Penalties Time of Poss.	15 9-24 321 345 50-25-5 4 7-47.3 0-0 8 23:34	19 55-203 147 350 22-10-2 2 8-43.3 4-1 11 36:26
11110 01 1 033.	20.07	00.20

#### **RUSHING**

**RAVENS**: R, Rice 5-15; B. Pierce 4-7 **BILLS**: F. Jackson 16-87, 1TD; C. Spiller 23-77; T. Graham 1-14; R. Woods 3-11; T. Choice 3-11; E. Manuel 11-1

#### **PASSING**

RAVENS: J. Flacco 25-50, 347 yards, 2TD 5INT

**BILLS**: E. Manuel 10-22, 167 yards, 1TD, 2INT

#### RECEIVING

**RAVENS**: T. Smith 5-166, 1TD; D. Thompson 4-50; T. Doss 4-47; D. Clark 4-34; M. Brown 4-34, 1TD; E. Dickson 2-12; V. Leach 1-2; B. Pierce 1-2

**BILLS:** R. Woods 4-80, 1TD; T. Graham 2-32; S. Chandler 2-28; L. Smith 1-28; S. Johnson 1--1

#### REGULAR SEASON WEEK 5 - Bills 24, Browns 37 October 3, 2013 - FirstEnergy Stadium - 71,239

The Buffalo Bills were defeated by the Cleveland Browns 37-24 in Thursday night at First Energy Stadium. The Bills fall to 2-3 on the season with the loss

QB EJ Manuel threw for 129 yards and rushed for 14 before sustaining a knee injury. QB Jeff Tuel stepped in for him and threw for 80 yards. Manuel is now tied with Joe Ferguson for the third-most touchdown passes by a Bills rookie. The offense was led by the ground game as all three touchdowns came on the ground. RB Fred Jackson ran for 53 yards and two touchdowns, while RB C. J. Spiller ran for 64 yards and a touchdown. For Jackson, the touchdowns tied a career-high for rushing touchdowns in a game. He now has 23 touchdowns and is tied for ninth place on the Bills all-time rushing touchdown list with Jim Braxton.

On the defensive side, LB Kiko Alonso, DT Kyle Williams and DE Mario Williams continued their strong play. Alonso led the team with 12 tackles on the night. Kyle Williams had eight tackles and a sack. Mario Williams had two sacks on the night, which takes his season total to 7.5.

K Dan Carpenter converted his lone field goal attempt of the day from 52 yards out.

**BROWNS** 

CLE

CLE

CLE

4

4

0

17

12:31 B. Cundiff 24 yd. Field Goal

2:19 B. Cundiff 44 yd. Field Goal

7

T. Ward 44 yd. interception return (B. Cundiff kick)

Leading the way for the Browns was QB Brandon Weeden who stepped in for QB Brian Hoyer after he suffered a knee injury in the first quarter. Weeden threw for 197 yards and a touchdown. The touchdown went to WR Josh Gordon who had 4 catches for 86 yards.

The Browns also took advantage of touchdowns from their defense and their special teams. S TJ Ward returned a Jeff Tuel pass 44 yards for a touchdown and PR Travis Benjamin had a 79 yard punt return for a touchdown.

Final

10-26, 4:32

8-31, 4:41

24-27

24-30

24-37

37

BILLS			10	0	14	0	24		
TEAM	QTR.	TIME	SCORING	PLAY				DRIVE	SCORE
BUF	1	13:16	F. Jackson	n 1 yd. run	(D. Carpei	nter kick)		2-32, 0:45	7-0
BUF	1	5:51	D. Carpen	D. Carpenter 52 yd. Field Goal			12-56, 4:14	10-0	
CLE	2	14:24	B. Cundiff	B. Cundiff 30 yd. Field Goal			7-19, 2:12	10-3	
CLE	2	3:52	W. McGal	W. McGahee 1 yd. run (B. Cundiff kick)			14-74, 7:10	10-10	
CLE	2	2:20	T. Benjam	nin 79 yd. p	unt return	(B. Cundiff	kick)		10-17
BUF	3	13:51	C. Spiller	54 yd. run	D. Carper	iter kick)		3-80, 1:09	17-17
BUF	3	6:32	F. Jackson	n 1 yd. run	(D. Carpei	nter kick)		11-54, 5:15	24-17
CLE	3	5:35	J. Gordon	37 yd. pas	s from B. \	Needen (B	Cundiff kick)	2-74, 0:57	24-24

13

#### REGULAR SEASON WEEK 6 – Bills 24, Bengals 27 OT October 13, 2013 – Ralph Wilson Stadium – 67,739

The Buffalo Bills were defeated by the Cincinnati Bengals 27-24 in overtime on Sunday at Ralph Wilson Stadium. The Bills fall to 2-4 on the season with the loss.

QB Thad Lewis threw for 216 yards and two touchdowns, while also rushing for 17 yards and his first career rushing touchdown in only his second career start and first with the Bills. The recipients of the touchdowns were TE Scott Chandler who finished with two catches and 47 yards and WR Marquise Goodwin who finished with two catches for 51 yards. The touchdown connection between Goodwin and Lewis was from 40 yards out to send the game in to overtime.

On the defensive side, LB Kiko Alonso and S Da'Norris Searcy turned in big performances. Alonso led the team with a career-high 22 tackles on the day and now leads the NFL with 66 tackles for the season. Searcy had a career-high 16 tackles, including three for a loss and his second sack of the season. S Jim Leonhard also chipped in with his third interception on the season.

K Dan Carpenter converted his lone field goal attempt of the day from 51 yards out. He is the first Bills kicker with 50-yard FGs in consecutive games since Mike Hollis in 2002.

Leading the way for the Bengals offensively was QB Andy Dalton and WR A.J. Green. Dalton threw for 337 yards and three touchdowns on the day as the Bengals utilized screen passes and swing plays to get big chunks of yardage. Green had six catches for 103 yards and a touchdown.

K Mike Nugent went 2-for-3 for the day for the Bengals and made up for his earlier miss from 34 yards out when he split the uprights from 43 yards in overtime to get the Bengals the win.

TEAM	1	2	3	4	ОТ	Final
BENGALS	10	7	7	0	3	27
BILLS	7	3	0	14	0	24
TEAM OTD TI	ME SCODI	NC DLAV				

TEAM	QTR.	TIME	SCORING PLAY	DRIVE	SCORE
CIN	1	12:14	M. Nugent 46 yd. Field Goal	7-52, 2:46	0-3
BUF	1	10:01	T. Lewis 3 yd. run ( D. Carpenter kick)	6-73, 2:13	7-3
CIN	1	5:26	A. Green 18 yd. pass from A. Dalton (M. Nugent kick)	8-83, 4:35	7-10
CIN	2	8:34	G. Bernard 20 yd. pass from A. Dalton (M. Nugent kick)	9-98, 5:07	7-17
BUF	2	4:14	D. Carpenter 51 yd. Field Goal	10-45, 4:20	10-17
CIN	3	10:49	M. Jones 10 yd. pass from A. Dalton (M. Nugent kick)	9-53, 2:51	10-24
BUF	4	10:13	S. Chandler 22 yd. pass from T. Lewis (D. Carpenter kick)	8-45, 2:33	17-24
BUF	4	1:08	M. Goodwin 40 yd. pass from T. Lewis (D. Carpenter kick)	7-86, 1:32	24-24
CIN	OT	6:44	M. Nugent 43 yd. Field Goal	4-8, 2:04	27-24

CLE	BUF
19	20
32-91	31-155
199	188
290	343
28-15-0	40-19-1
5-23	4-21
6-46	8-45.5
2-0	0-0
6-66	7-56
32:23	27:37
	199 290 28-15-0 5-23 6-46 2-0 6-66

#### RUSHING

**BROWNS**: W. McGahee 26-72, 1 TD; B. Hoyer 1-11; B. Rainey 2-8; B. Weeden 3-0

**BILLS**: C. Spiller 8-66, 1TD; F. Jackson 17-53, 1TD; T. Choice 5-22; E. Manuel 1-14

#### **PASSING**

**BROWNS**: B. Weeden 13-124, 197 yards, 1TD; B. Hoyer 2-4, 25 yards **BILLS**: E. Manuel 11-20, 129 yards; J. Tuel 8-20, 80 yards, 1INT

#### **RECEIVING**

**BROWNS**: J. Gordon 4-86, 1TD; G. Little 3-71; J. Cameron 3-36; D. Bess 2-25; C. Ogbonnaya 1-7; G. Barnidge 1-2; B. Rainey 1--5

**BILLS:** R. Woods 5-64; S. Chandler 4-49; F. Jackson 4-40; T. Graham 2-21; S. Johnson 2-19; C. Hogan 2-16

\_...

	CIN	BUF
First Downs Rushes-Yards Net Passing Yards Total Net Yards Passing (A-C-I) Sacked by Opp. Punts-Average Fumbles-Lost Penalties Time of Poss.	26 41-165 318 483 40-26-1 3 5-41.2 0-0 8-78 42:52	20 32-130 192 322 32-19-0 5 5-48.8 1-1 4-27 25:24

#### **RUSHING**

**BENGALS**: B. Green Ellis 18-86; M. Jones 1-34; G. Bernard 15-28; A. Dalton 7-17

**BILLS**: C. Spiller 10-55; F. Jackson 10-35; T. Choice 4-24; T. Lewis 7-17, 1TD; M. Goodwin 1-(-1)

#### **PASSING**

**BENGALS**: A. Dalton 26-40, 337 yards, 3TD, 1 INT

**BILLS**: T. Lewis 19-32, 216 yards, 2TD

#### RECEIVING

BENGALS: A. Green 6-103, 1TD; G. Bernard 6-72, 1TD; M. Sanu 5-44; M. Jones 3-71, 1TD; T. Eifert 2-13; J. Gresham 2-5; D. Sanzenbacher 1-23; B. Tate 1-6

BILLS: T. Graham 4-74; F. Jackson 4-13; M. Goodwin 2-51, 1TD; S. Chandler 2-47, 1TD; C. Spiller 2-11; R. Woods 2-9; T. Choice 2-9; C. Hogan 1-2

#### REGULAR SEASON WEEK 7 – Bills 23, Dolphins 21 October 20, 2013 – Sun Life Stadium – 60, 592

The Buffalo Bills defeated the Miami Dolphins 23-21 to earn their third victory of the season and their first divisional win on the season. By coming away with the victory at Sun Life Stadium, the Bills also earned their first road victory of the year.

The Bills were led by big plays on defense and special teams. On the first drive of the game for the Dolphins, CB Nickell Robey came up with an interception and returned it 19 yards for a touchdown. It was the first career interception and touchdown for Robey, an undrafted rookie from USC. The other big play from the defense was the strip sack by DE Mario Williams with 2:57 remaining in the game and the Bills trailing by one. DT Kyle Williams recovered the fumble on the Miami 34 yard line and the Bills were able to drive down the field for the game winning field goal by K Dan Carpenter. With his two sacks on the day, Mario Williams now has 10.0 on the season, the fourth double-digit sack season of his career. He also has the most sacks through the first seven weeks of a season in Bills history.

Carpenter would go 3-for-3 on the day, including the 31-yard game winner, in his first appearance against his former team. Carpenter has now made 15 straight field goals, which is the fourth longest streak in team history.

Leading the way offensively for the Bills was QB Thad Lewis who completed 21 of 32 passes for 202 yards and one interception, and RB Fred Jackson who had 85 total yards from scrimmage and one rushing touchdown.

QB Ryan Tannehill and WR Brandon Gibson led the Dolphins. Tannehill completed 19 of 37 passes for 194 yards and three touchdowns, but his two interceptions and one fumble helped give Buffalo the advantage. Gibson had five receptions for 40 yards and two touchdowns on the day.

TEAM	1	2	3	4	Final
BILLS	14	3	0	6	23
DOLPHINS	0	14	7	0	21

7-0
14-0
14-7
17-7
17-14
17-21
20-21
23-21

	MIA	BUF
First Downs	19	15
Rushes-Yards	25-120	30-90
Net Passing Yards	173	178
Total Net Yards	293	268
Passing (A-C-I)	37-19-2	32-21-1
Sacked by Opp.	2-21	4-24
Punts-Average	6-47.0	7-45.4
Fumbles-Lost	1-1	2-0
Penalties	4-32	6-53
Time of Poss.	29:38	30:12

#### RUSHING

DOLPHINS: D. Thomas 12-60; L. Miller 9-43; M. Wallace 1-12; R. Tannehill 3-5 BILLS: F. Jackson 11-36, 1TD; T. Choice 6-16; F. Summers 2-14; T. Lewis 5-13; C. Spiller 6-11

#### PASSING

**DOLPHINS**: R. Tannehill 19-37, 194 yards, 3TD, 2INT

**BILLS**: T. Lewis 21-32, 202 yards, 1INT

#### **RECEIVING**

DOLPHINS: B. Hartline 6-69; M. Wallace 5-76; B. Gibson 5-40, 2TD; C. Clay 1-7, 1TD; L. Miller 1-4; D. Thomas 1-(-2) BILLS: S. Johnson 6-61; F. Jackson 4-49; R. Woods 3-24; C. Spiller 3-(-4); T. Graham 2-36; S. Chandler 2-18; L. Smith 1-18

#### REGULAR SEASON WEEK 8 – Bills 17, Saints 35 October 27, 2013 – Mercedes-Benz Superdome – 72,405

The Buffalo Bills were defeated by the New Orleans Saints 35-17 today at the Mercedes-Benz Superdome. The Bills fall to 3-5 on the year with the loss and are 1-3 on the road.

Leading the way for the Bills on offense were QB Thad Lewis, RB Fred Jackson, WR Stevie Johnson and TE Scott Chandler. Lewis went 22-39 for 234 yards with one touchdown and one interception as he continues to settle in as the starting quarterback. Jackson rushed 15 times for 45 yards and one touchdown. It was Jackson's 25<sup>th</sup> career rushing touchdown and he is now tied with Jack Kemp for seventh all-time on the Bills rushing touchdown list.

Johnson and Chandler both had seven receptions for 72 yards to lead the way for the receivers. Johnson chipped in with a touchdown reception as well.

Leading the way for the Bills defense were LB Kiko Alonso and DT Kyle Williams. Alonso continues to lead the team in tackles with 11 on the day and now is at 81 for the season. Williams had his best game of the season with nine tackles and 1.5 sacks. DE Mario Williams also had another sack, which takes his season total to eleven

For the Saints, QB Drew Brees and WR Kenny Stills led the offense. Brees completed 26 of 34 passes for 332 yards and five touchdowns. Stills had three catches for 129 yards and two touchdowns.

TEAM	1	2	3	4	Final
BILLS	0	10	0	7	17
SAINTS	7	14	7	7	35

TEAM	QTR.	TIME	SCORING PLAY	DRIVE	SCORE
NO	1	4:44	L. Moore 15 yd. pass from D. Brees (G.Hartley kick)	3-21, 1:21	0-7
BUF	2	10:44	S. Johnson 13 yd. pass from T. Lewis (D. Carpenter kick)	8-72, 4:07	7-7
BUF	2	4:35	D. Carpenter 37 yd. Field Goal	9-43, 3:58	10-7
NO	2	3:43	K. Stills 69 yd. pass from D. Brees (G. Hartley kick)	2-86, 0:52	10-14
NO	2	0:30	J. Graham 15 yd. pass from D. Brees (G. Hartley kick)	9-77, 2:48	10-21
NO	3	5:15	J. Graham 13 yd. pass from D. Brees (G. Hartley kick)	6-57, 3:25	10-28
BUF	4	14:20	F. Jackson 1 yd. run (D. Carpenter kick)	12-80, 5:55	17-28
NO	4	7:34	K. Stills 42 yd. pass from D. Brees (G. Hartley kick)	7-21, 2:15	23-21

	NO	BUF
First Downs Rushes-Yards Net Passing Yards Total Net Yards Passing (A-C-I) Sacked by Opp. Punts-Average Fumbles-Lost Penalties Time of Poss.	21 26-77 309 386 34-26-0 4 4-46.8 4-2 8-59 32:30	20 25-88 211 299 39-22-1 4 3-45.7 0-0 6-45 27:30

NO

DITE

#### RUSHING

**SAINTS**: P. Thomas 14-65; K. Robinson 7-9; K. Stills 1-4; D. Brees 4-(-1) **BILLS**: F. Jackson 15-45, 1 TD; T.

Choice 7-35; T. Lewis 2-5; F. Summers 1-3

#### **PASSING**

**SAINTS**: D. Brees 26-34, 332 yards, 5TD **BILLS**: T. Lewis 22-39, 234 yards, 1TD, 1INT

#### RECEIVING

**SAINTS**: D. Sproles 4-0; K. Stills 3-129, 2TD; B. Watson 3-45; J. Graham 3-37, 2TD; L. Moore 3-34, 1TD; P. Thomas 3-29; M. Colston 3-18; J. Hill 2-17; R. Meachem 1-15; J. Collins 1-8

**BILLS:** S. Chandler 7-72; S. Johnson 7-72, 1TD; M. Goodwin 3-56; T. Graham 2-19; F. Jackson 2-8; R. Woods 1-7

#### REGULAR SEASON WEEK 9 – Bills 13, Chiefs 23 November 3, 2013 – Ralph Wilson – 68,159

The Buffalo Bills were defeated by the Kansas City Chiefs today 23-13 at Ralph Wilson Stadium. The loss drops the Bills record to 3-6 and they're now 2-3 at home on the season.

The offense was led by the ground game, which produced a season-high 241 yards on 38 attempts. Leading the way was RB C.J. Spiller who turned in his best performance of the season with 116 yards on 12 carries. He also had 39 yards on two receptions. RB Fred Jackson had 77 yards on 16 carries and had 22 yards receiving.

Rookie QB Jeff Tuel completed 18 of his 39 attempts for 229 yards, a touchdown and two interceptions in his first career NFL start. His touchdown pass was a 59-vard bomb to fellow rookie. WR Marquise Goodwin.

On the defensive side of the ball, LB Kiko Alonso again led the way eight tackles on the day. He also had a sack. S Aaron Williams also had eight tackles on the day and had one pass defensed.

LB Jerry Hughes matched a career high with his fourth sack of the season. He also forced a fumble.

Leading the way for the Chiefs was their defense. They took advantage of three Buffalo turnovers and turned those in to 17 points. They had two defensive touchdowns; a 100 yard interception return by CB Sean Smith and an 11 yard fumble return by LB Tamba Hali.

The Chiefs improved to 9-0 on the season.

TEAM	1	2	3	4	Final
BILLS	7	3	3	0	13
CHIEFS	0	3	10	10	23

TEAM	QTR.	TIME	SCORING PLAY	DRIVE	SCORE
BUF	1	1:52	M. Goodwin 59 yd. pass from J. Tuel (D. Carpenter kick)	6-88, 2:10	7-0
KC	2	7:30	R. Succop 27 yd. Field Goal	10-32, 4:19	7-3
BUF	2	1:47	D. Carpenter 26 yd. Field Goal	14-71, 5:43	10-3
KC	3	10:58	S. Smith 100 yd. interception return (R. Succop kick)		10-10
KC	3	3:57	R. Succop 41 yd. Field Goal	7-42, 2:46	10-13
BUF	3	0:20	D. Carpenter 30 yd. Field Goal	12-68, 3:37	13-13
KC	4	12:47	T. Hali 11 yd. fumble return (R. Succop kick)		13-20
KC	4	2:13	R. Succop 39 yd. Field Goal	7-32, 4:16	13-23

KC	BUF
15	25
23-95	38-241
115	229
210	470
29-19-0	39-18-2
2	0
6-52.8	3-36.0
1-0	1-1
5-38	6-48
29:46	30:14
	15 23-95 115 210 29-19-0 2 6-52.8 1-0 5-38

#### RUSHING

CHIEFS: J. Charles 17-90; A. Smith 4-7; A. Sherman 1-2; D. McCluster 1-(-4) BILLS: C. Spiller 12-116; F. Jackson 16-77; T. Choice 5-17; J. Tuel 3-17; S. Johnson 1-10; F. Summers 1-4

#### **PASSING**

**CHIEFS**: A. Smith 19-29, 124 yards; **BILLS**: J. Tuel 18-39, 229 yards, 1 TD, 2INT

#### RECEIVING

**CHIEFS**: D. Bowe 7-67; J. Charles 6-6; D. Avery 3-22; D. McCluster 2-9; A. Fasano 1-20

BILLS: S. Johnson 5-36; R. Woods 4-44; S. Chandler 3-26; M. Goodwin 2-64, 1TD; C. Spiller 2-39; F. Jackson 1-22; T. Graham 1-(-2)

#### REGULAR SEASON WEEK 10 - Bills 10, Steelers 23 November 10, 2013 - Heinz Field - 60,406

The Buffalo Bills were defeated by the Pittsburgh Steelers 23-10 at Heinz Field. The Bills fall to 3-7 on the year and are now 1-4 on the road.

The game featured the return of Bills rookie QB EJ Manuel to the starting role after he missed the past four games with a knee injury. Manuel completed 22 of his 39 pass attempts for 155 yards, one touchdown and one interception. Fellow rookie TE Chris Gragg led the receiving group for the day with four catches for 25 yards and a touchdown. He recorded not only his first career NFL catch, but also his first career NFL touchdown.

On the ground, RB Fred Jackson had 55 yards and RB C.J. Spiller had 23 yards. With their season totals of 557 yards for Jackson and 501 yards for Spiller, the duo marked the 16<sup>th</sup> time in Bills history in which two players have rushed for 500+ yards in a season.

On the defensive side of the ball, the Bills were led by LB Kiko Alonso, DE Jerry Hughes and S Jairus Byrd. Alonso had 10 tackles including one for a loss and his season total is now at 99 tackles. Hughes had recorded two sacks and four tackles on the day. His two sacks take his season total to 6.0, which is a new career high. Byrd pulled in his first interception of the season on the opening drive. It was the 19<sup>th</sup> interception of his career.

For the Steelers, QB Ben Roethlisberger completed 18 of his 30 pass attempts for 204 yards, a touchdown and one interception. WR Antonio Brown led the way with six receptions for 104 yards and rookie RB Le'Veon Bell had 57 yards and a touchdown on the ground.

TEAM	1	2	3	4	Final
BILLS	3	0	0	7	10
STEELERS	0	10	7	6	23

TEAM	QTR.	TIME	SCORING PLAY	DRIVE	SCORE
BUF	1	6:16	D. Carpenter 20 yd. Field Goal	9-28, 3:59	3-0
PIT	2	8:47	S. Suisham 36 yd. Field Goal	13-58, 6:46	3-3
PIT	2	1:55	J. Cotchery 5 yd. pass from B. Roethlisberger (S.Suisham kick)	9-86, 4:48	3-10
PIT	3	3:02	L. Bell 4 yd. run (S. Suisham kick)	6-58, 3:03	3-17
PIT	4	8:00	S. Suisham 37 yd. Field Goal	4-5, 1:31	3-20
PIT	4	4:34	S. Suisham 23 yd. Field Goal	4-6, 1:36	3-23
BUF	4	0:03	C. Gragg 2 yd. pass from E. Manuel (D. Carpenter kick)	15-80, 4:31	10-23

	PIT	BUF
First Downs	19	16
Rushes-Yards	33-136	22-95
Net Passing Yards	164	132
Total Net Yards	300	227
Passing (A-C-I)	30-18-1	39-22-1
Sacked by Opp.	4	3
Punts-Average	5-39.0	9-36.9
Fumbles-Lost	1-0	1-0
Penalties	6-42	4-30
Time of Poss.	35:16	24:44

#### **RUSHING**

**STEELERS**: L. Bell 22-57, 1TD; J. Dwyer 6-38; E. Sanders 1-25; F. Jones 4-16 **BILLS**: F. Jackson 12-55; C. Spiller 8-23; E. Manuel 2-17

#### **PASSING**

**STEELERS**: B. Roethlisberger 18-30, 204 yards, 1TD, 1INT

**BILLS**: E. Manuel 22-39, 155 yards, 1TD, 1INT

#### **RECEIVING**

**STEELERS**: A. Brown 6-104; E. Sanders 4-13; L. Bell 3-39; J. Cotchery 2-31, 1TD; M. Palmer 1-8; H. Miller 1-6; J. Dwyer 1-3 **BILLS**: C. Gragg 4-25; S. Johnson 3-48; S. Chandler 3-21; C. Spiller 3-11; F. Jackson 3-7; M. Easley 2-13; M. Goodwin 2-9; C. Hogan 1-16; T. Graham 1-5

#### REGULAR SEASON WEEK 11 - Bills 37, Jets 14 November 17, 2013 - Ralph Wilson Stadium - 68,036

The Buffalo Bills defeated the New York Jets 37-14 on Sunday at Ralph Wilson Stadium. The Bills are now 4-7 on the season and rookie QB EJ Manuel improved his record at the Ralph to 3-1.

The Bills were led on the day by Manuel and a dominating defense. Manuel completed 20 of 28 passes for 245 yards and two touchdown, one to WR T.J. Graham and one to WR Marquise Goodwin. Graham had two catches for 74 yards, which ties a career high for yardage. Goodwin had six catches for 81 yards, which are both career highs. With the two touchdown passes, Manuel is now in second place on the Bills' rookie touchdown passes list with eight. The other offensive touchdown was punched in by FB Frank Summers from three yards out. It was Summers first career NFL touchdown

The defense made plays all over the field in putting together a dominating performance. They were able to create four turnovers by continuously pressuring Jets rookie QB Geno Smith. S Jairus Byrd came away with two interceptions on the day, the 20<sup>th</sup> and 21<sup>st</sup> of his career. He also became just the third Bill to post five multi-interception games in his career. S Da'Norris Searcy also had an interception on the day and he returned it 32 yards for a touchdown. It was his second defensive return touchdown on the season.

DT Kyle Williams also contributed with a standout performance, as he had three tackles, two sacks and a forced fumble. The two sacks put his season total at 7.0, which is a new career-high. The forced fumble was recovered by LB Manny Lawson at the Jets four yard line and led to the touchdown by Summers.

Rookie MLB Kiko Alonso also continued his strong play by once again leading the team in tackles with 13. His season total now stands at 112 and he ranks second in the NFL.

TEAM	1	2	3	4	Final
BILLS	0	20	14	3	37
JETS	0	0	7	7	14

TEAM	QTR.	TIME	SCORING PLAY	DRIVE	SCORE
BUF	2	12:40	D. Carpenter 40 yd. Field Goal	10-36, 3:40	3-0
BUF	2	4:05	T. Graham 34 yd. pass from E. Manuel (D. Carpenter kick)	13-68. 7:02	10-0
BUF	2	3:17	F. Summers 3 yd. run (D. Carpenter kick)	2-4, 0:36	17-0
BUF	2	1:15	D. Carpenter 42 yd. Field Goal	4-3, 1:11	20-0
NYJ	3	7:18	C. Ivory 1 yd. run (N. Folk kick)	7-40, 2:55	20-7
BUF	3	4:40	M. Goodwin 43 yd. pass from E. Manuel (D. Carpenter kick)	2-83, 0:27	27-7
BUF	3	1:14	D. Searcy 32 yd. interception return (D. Carpenter kick)	,	34-7
NYJ	4	9:36	J. Cumberland 13 yd. pass from M. Simms (N. Folk kick)	6-62, 3:19	34-14
BUF	4	4:02	D. Carpenter 43 yd. Field Goal	9-56, 5:34	37-14

#### REGULAR SEASON WEEK 13 – Bills 31, Falcons 34 OT December 2, 2013 – Rogers Centre – 38,969

The Buffalo Bills were defeated by the Atlanta Falcons 34-31 in overtime on Sunday at Rogers Centre in Toronto. The Bills are now 4-8 on the season.

The Bills were led on offense by their dynamic duo at running back. RB C.J. Spiller had a season high 149 rushing yards on 15 carries, including a career long 77-yard rush and scored on a 36-yard scamper in the 4<sup>th</sup> quarter. RB Fred Jackson scored two touchdowns on the day, one on the ground and one through the air. With seven rushing touchdowns on the season, Jackson has set a new career-high.

Rookie QB EJ Manuel also turned in a solid afternoon, going 18 for 32 for 210 yards and the touchdown to Jackson. Manuel also had his first career rushing touchdown as he was able to get in from one yard out on the opening drive for the Bills.

The defense continued to excel in getting pressure on the quarterback, as they tallied six sacks on the day. LB Jerry Hughes had two sacks on the day and now has 8.0 on the season. DE Mario Williams recorded the 75<sup>th</sup> sack of his career and his 12<sup>th</sup> of the season.

LB Kiko Alonso once again led the team in tackles with 13 for the game. He is now at 125 tackles in his rookie season. He also had a fumble recovery in the third guarter, which led to a touchdown.

For the Falcons, QB Matt Ryan went 28 for 47 for 311 yards and one touchdown. WR Roddy White was the main target for Ryan on the day as he hauled in 10 passes for 143 yards. RB Steven Jackson rushed 23 times for 84 yards and two touchdowns on the day.

K Matt Bryant hit a 36-yard field goal three minutes in to overtime to give the Falcons the victory.

TEAM	1	2	3	4	ОТ	Final
BILLS	14	3	7	7	0	31
FALCONS	7	10	7	7	3	34

TEAM Q	AIK.	TIME	SCORING PLAY	DRIVE	SCORE
BUF 1		10:54	E. Manuel 1 yd. run (D. Carpenter kick)	4-85, 1:56	7-0
BUF 1	١ .	5:00	F. Jackson 4 yd. run (D. Carpenter kick)	9-63, 3:56	14-0
ATL 1	1 2	2:30	S. Jackson 27 yd. run (M. Bryant kick)	5-81, 2:30	14-7
BUF 2	2 7	7:24	D. Carpenter 29 yd. Field Goal	15-56, 5:25	17-7
ATL 2	2 4	4:49	A. Smith 38 yd. run (M. Bryant kick)	6-71, 2:35	17-14
ATL 2	2 (	0:00	M. Bryant 49 yd. Field Goal	9-36, 2:49	17-17
ATL 3	3 8	8:13	T. Gonzalez 11 yd. pass from M. Ryan (M. Bryant kick)	10-55, 5:30	17-24
BUF 3	3 6	6:01	F. Jackson 21 yd. pass from E. Manuel (D. Carpenter kick)	1-21, 0:09	24-24
BUF 4	,	11:48	C. Spiller 36 yd. run (D. Carpenter kick)	3-87, 1:03	31-24
ATL 4	ļ '	1:28	S. Jackson 1 yd. run (M. Bryant kick)	11-65, 2:58	31-31
ATL O	OT ^	12:00	M. Bryant 36 yd, Field Goal	5-30, 2:16	31-34

First Downs 12 14
Rushes-Yards       23-134       38-68         Net Passing Yards       133       245         Total Net Yards       267       313         Passing (A-C-I)       29-12-3       28-20-0
Sacked by Opp. 4-30 1-0 Punts-Average 6-47.3 6-33.3 Fumbles-Lost 2-1 1-0
Net Passing Yards 133 245
Rushes-Yards 23-134 38-68

#### **RUSHING**

**JETS**: C. Ivory 15-98, 1TD; B. Powell 5-27; J. Cribbs 2-9; G. Smith 1-0 **BILLS**: F. Jackson 12-34; M. Goodwin 1-

17; E. Manuel 7-9; C. Spiller 13-6; F. Summers 2-4; T. Choice 2-1; T. Graham 1-(-3)

#### **PASSING**

**JETS**: G.Smith 8-23, 103 yards, 3INT; M. Simms 4-6, 60 yards, 1TD

**BILLS**: E. Manuel 20-28, 245 yards, 2TD

#### **RECEIVING**

**JETS**: J. Cumberland 3-25, 1TD; S. Holmes 2-71; G. Salas 2-32; T. Bohanon 2-5; K. Winslow 1-17; D. Nelson 1-12; B. Powell 1-1

**BILLS:** M. Goodwin 6-81, 1TD; C. Hogan 3-29; T. Graham 2-74, 1TD; S. Chandler 2-40; C. Spiller 2-10; F. Jackson 2-5; F. Summers 1-5; L. Smith 1-1; T. Choice 1-0

		AIL	BUF
First Dov		26 30-151	18 31-195
	ing Yards	272	210
Total Net	Yards	423	405
Passing	(A-C-I)	47-28-0	32-18-0
Sacked b	y Opp.	6-39	0-0
Punts-Av	erage	7-39.7	7-42.7
Fumbles-	-Lost	1-1	4-2
Penalties	3	8-75	6-49
Time of F	Poss.	38:09	24:51

#### RUSHING

**FALCONS**: S. Jackson 23-84, 2TD; A. Smith 1-38, TD; M. Ryan 2-17; J. Rodgers 4-12

**BILLS**: C. Spiller 15-149, TD; F. Jackson 11-42, TD; E. Manuel 4-3, TD; T. Choice 1-1

#### PASSING

FALCONS: M. Ryan 28-47, 311 yards, TD

BILLS: E. Manuel 18-32, 210 yards, TD

#### RECEIVING

**FALCONS**: R. White 10-143; H. Douglas 6-73; T. Gonzalez 4-42, TD; D. Johnson 2-16; L. Toilolo 1-12; J. Rodgers 1-11; A. Smith 1-6; P. DiMarco 1-5; J. Snelling 1-3; S. Jackson 1-0

**BILLS:** S. Johnson 5-55; S. Chandler 4-63; F. Jackson 4-36, TD; R. Woods 2-39; C. Spiller 2-8; F. Summers 1-9

#### REGULAR SEASON WEEK 14 – Bills 6, Buccaneers 27 December 8, 2013 – Raymond James Stadium – 59,194

The Buffalo Bills were defeated by the Tampa Bay Buccaneers 27-6 on Sunday at Raymond James Stadium. The Bills are now 4-9 on the season.

On the offensive side of the ball, two Bills reached milestones on the day. With his five catches for 67 yards, WR Stevie Johnson now has 3,828 career receiving yards and passed Peerless Price (3,772) for ninth place on the Bills all-time receiving yards list. Johnson also became the third Bills WR with four consecutive 50-reception seasons (Andre Reed 86-94 & 96-99; Eric Moulds 98-05).

With his two catches for 24 yards, TE Scott Chandler became the first Bills TE with consecutive 500-yard receiving seasons. So far this season Chandler has 515 yards.

The Bills tallied two more interceptions on the season on the defensive side of the ball and they held Tampa Bay rookie QB Mike Glennon to just 90 yards passing on the day. S Jairus Byrd hauled in his fourth interception on the season, which ties him for the team lead. It was Byrd's 22<sup>nd</sup> career interception and he now ranks tied for 10<sup>th</sup> on the team's all-time interception list (George Saimes). CB Stephon Gilmore also pulled in an interception, his first one on the season.

Leading the way for the Buccaneers on offense was RB Bobby Rainey who rushed 22 times for 127 yards and an 80-yard touchdown. On the defensive side of the ball, Bucs LB Lavonte David led the way with nine tackles, one sack and two interceptions.

Bills K Dan Carpenter converted on both of his field goal attempts and is now 25-of-27 on the year.

TEAM	1	2	3	4	Final
BILLS	3	0	3	0	6
BUCCANEERS	14	10	3	0	27

TEAM	QTR.	TIME	SCORING PLAY	DRIVE	SCORE
TB	1	14:42	B. Rainey 80 yd. run (R. Lindell kick)	2-80, 0:18	0-7
BUF	1	8:07	D. Carpenter 40 yd. Field Goal	7-36, 2:29	3-7
TB	1	2:34	V. Jackson 38 yd. pass from M. Glennon (R. Lindell kick)	9-80, 5:33	3-14
TB	2	10:45	R. Lindell 53 yd. Field Goal	4-6, 1:32	3-17
TB	2	0:15	T. Wright 5 yd. pass from M.Glennon (R. Lindell kick)	10-57, 4:31	3-24
BUF	3	10:19	D. Carpenter 46 yd. Field Goal	9-52, 4:41	6-24
TB	3	0:07	R. Lindell 32 yd. Field Goal	4-(-2), 0:54	6-27

#### REGULAR SEASON WEEK 15 – Bills 27, Jaguars 20 December 15, 2013 – EverBank Field – 60,085

The Buffalo Bills defeated the Jacksonville Jaguars 27-20 on Sunday at EverBankField. The Bills are now 5-9 on the season.

The offense was led by rookie QB EJ Manuel and by the running game. Manuel completed 17 of his 24 pass attempts for 193 yards, two touchdowns and an interception. With his two touchdown passes on the day Manuel now has 11 on the season which is the new franchise record for touchdown passes by a Bills rookie. The record was held by Dennis Shaw who threw 10 touchdowns in 1970. Manuel also picked up 37 yards on the ground and scored on a eight yard run in the second quarter that gave the Bills a 17-10 lead. The victory was Manuel's first career victory on the road.

The ground game put up one of their best performances of the season as the team picked up 198 yards for the day and the Manuel touchdown scramble. RB Fred Jackson had 80 yards on 17 attempts and RB C.J. Spiller had 67 yards on 13 attempts. With their totals for the day, Spiller now has 745 yards and Jackson has 725 yards on the season. They are just the second Bills running backs to produce 700-plus rushing yards in a season (OJ Simpson 1,817 & Jim Braxton 823 in 1975).

Rookie WR Robert Woods had the best day of his young career as he hauled in five catches for a career-high 82 yards and a touchdown.

The defense was again led by their ability to create turnovers and apply pressure to the quarterback. They recorded five sacks on the day which raises their season total to 49. For the day, rookie CB Nickell Robey, DT Kyle Williams, DT Marcell Dareus, LB Manny Lawson and LB Jerry Hughes all recorded a sack. The Bills now have four players with 8+ sacks (Mario Williams-12.0, Jerry Hughes- 9.0, Kyle Williams- 8.0, Marcell Dareus- 8.0) for the first time since individual sacks became an official statistic in 1982.

On the turnover front, DB Aaron Williams and CB Stephon Gilmore each had interceptions on the day and Nickell Robey notched a fumble recovery.

The Jaguars were led by RB Jordan Todman who ran for 109 yards and QB Chad Henne who completed 21 of his 36 passes for 237 yards, two touchdowns and two interceptions. LB Paul Posluszny led the defense with 13 tackles and a sack.

TEAM	1	2	3	4	Final
BILLS	3	17	0	7	27
JAGUARS	3	7	3	7	20

TEAM	QTR.	TIME	SCORING PLAY	DRIVE	SCORE
BUF	1	13:10	D. Carpenter 42 yd. Field Goal	4-1, 0:48	3-0
JAX	1	8:07	J. Scobee 32 yd. Field Goal	6-19, 1:48	3-3
JAX	2	14:54	A. Sanders 12 yd. pass from C. Henne (J. Scobee kick)	10-56, 3:33	3-10
BUF	2	7:07	R. Woods 7 yd. pass from E. Manuel (D. Carpenter kick)	9-94, 4:05	10-10
BUF	2	2:14	E. Manuel 8 yd. run (D. Carpenter kick)	8-72, 3:27	17-10
BUF	2	0:00	D. Carpenter 40 yd. Field Goal	3-39, 0:26	20-10
JAX	3	4:43	J. Scobee 55 yd. Field Goal	6-39, 2:05	20-13
JAX	4	13:50	M. Lewis 13 yd. pass from C. Henne (J. Scobee kick)	7-55, 2:25	20-20
BUF	4	9:35	F. Summers 1 yd. pass from E. Manuel (D. Carpenter kick)	9-80, 4:15	27-20

	TB	BUF
First Downs	13	14
Rushes-Yards	36-165	22-67
Net Passing Yards	81	147
Total Net Yards	246	214
Passing (A-C-I)	25-9-2	33-18-4
Sacked by Opp.	1-9	7-37
Punts-Average	8-44.6	7-43.7
Fumbles-Lost	1-0	2-1
Penalties	8-76	11-114
Time of Poss.	31:50	28:10

#### RUSHING

**BUCCANEERS**: B. Rainey 22-127, TD; B. Leonard 7-26; M. Hill 5-17; M. Glennon 1-0; E. Page 1-(-5)

**BILLS**: E. Manuel 5-29; C. Spiller 11-22; F. Jackson 5-12; R. Wingo 1-4

#### **PASSING**

**BUCCANEERS**: M. Glennon 9-25, 90 yards, 2TD, 2INT

**BILLS**: E. Manuel 18-33, 184 yards, 4INT

#### RECEIVING

BUCCANEERS: V. Jackson 3-70, TD; B. Rainey 3-(-4), T. Wright 2-21, TD; S. Dawson 1-3

**BILLS:** S. Johnson 5-67; F. Jackson 4-26; R. Woods 3-20; S. Chandler 2-24; C. Spiller 1-26; C. Hogan 1-12; L. Smith 1-7; R. Wingo 1-2

ΙΔΥ

RHF

#### RUSHING

JAGUARS: J. Todman 25-109; D. Robinson 2-28; C. Henne 4-22 BILLS: F. Jackson 17-80; C. Spiller 13-67; E. Manuel 10-37, TD; F. Summers 4-14

#### PASSING

JAGUARS: C. Henne 21-36, 237 yards, 2TD, 2INT

**BILLS**: E. Manuel 17-24, 193 yards, 2TD, INT

#### RECEIVING

JAGUARS: M. Lewis 4-54, TD; J. Todman 4-44; K. Taylor 4-42; C. Harbor 3-52; M. Brown 3-20; A. Sanders 2-17, TD; J. Ebert 1-8

**BILLS:** R. Woods 5-82, TD; S. Chandler 5-54; F. Summers 3-16, TD; C. Gragg 1-28; F. Jackson 1-8; S. Johnson 1-4; C. Spiller 1-1

#### REGULAR SEASON WEEK 16 - Bills 19, Dolphins 0 December 22, 2013 - Ralph Wilson Stadium - 54,305

The Buffalo Bills defeated the Miami Dolphins 19-0 on Sunday at Ralph Wilson Stadium. The Bills improved their record to 6-9 for the season and finished 4-4 at home for the year.

The Bills relied on their ground game and an outstanding performance from their defense to earn the victory. On the ground, the Bills were led by RB Fred Jackson who had 111 yards and a touchdown on 19 carries. It was Jackson's first 100-yard rushing performance of the season. He became the third running back in Bills history to run for over 5,000 yards in his career, joining Thurman Thomas and O.J. Simpson. RB C.J. Spiller chipped in with 77 yards on 20 carries and the Bills were able to gain 203 yards total on the ground for the day.

The Bills defense came through in a big way as the held the Dolphins to just 103 total yards on the day. QB Ryan Tannehill seemed to be under constant pressure as the Bills racked up a season high seven sacks on the day. Their sack total for the season now stands at 56, which is a franchise record.

DT Kyle Williams and rookie CB Nickell Robey led the way with two sacks apiece. The Bills also picked off the Dolphins twice, with CB Leodis McKelvin pulling in his first of the season and S Jim Leonhard grabbing his fourth for the year

With his second sack, Kyle Williams now has 10.5 on the season. Williams, DE Mario Williams and DE Jerry Hughes are the second Bills trio with 10-plus sacks in a season (Bruce Smith, Bryce Paup, Phil Hansen in 1995). K. Williams, M. Williams and Hughes are the first trio in the NFL with 10.0 sacks since La'Roi Glover, Joe Johnson and Darren Howard accomplished the feat for the New Orleans Saints in 2000.

QB Thad Lewis made his fourth start of the season in place of injured QB EJ Manuel and was able to earn his second victory over the Dolphins on the season. Lewis completed 15 of his 25 passes for 193 yards and threw one interception.

For the Dolphins, QB Ryan Tannehill completed only 10 of his 27 passes for 82 yards. He had to leave the game for two series and in his place QB Matt Moore completed two of his six passes for 53 yards and threw both of the Dolphins interceptions.

Bills K Dan Carpenter converted all four of his field goal attempts and has now made 31 of 34 on the season. He is the eighth kicker in Bills history to make 30 field goals in a season.

TEAM	1	2	3	4	Final
BILLS	3	7	0	9	19
DOLPHINS	0	0	0	0	0

TEAM	QTR.	TIME	SCORING PLAY	DRIVE	SCORE
BUF	1	6:42	D. Carpenter 45 yd. Field Goal	6-68, 1:46	3-0
BUF	2	13:18	F. Jackson 9 yd. run (D. Carpenter kick)	9-57, 4:47	10-0
BUF	4	12:01	D. Carpenter 21 yd. Field Goal	19-92, 9:16	13-0
BUF	4	6:43	D. Carpenter 22 yd. Field Goal	7-44, 3:48	16-0
BUF	4	2:26	D. Carpenter 26 yd. Field Goal	4-9, 2:18	19-0

MIA	BUF
6	18
12-14	51-203
89	187
103	390
33-12-2	25-15-1
7	1
10-50.1	6-36.3
2-0	3-0
6-37	4-31
23:29	36:31
	6 12-14 89 103 33-12-2 7 10-50.1 2-0 6-37

#### RUSHING

**DOLPHINS**: L. Miller 3-8; D. Thomas 9-6 **BILLS**: F. Jackson 19-11, TD; C. Spiller 20-77; T. Lewis 8-13; F. Summers 2-7; T. Graham 1-(-2); M. Goodwin 1-(-3)

#### PASSING

**DOLPHINS**: R. Tannehill 10-27, 82 yards; M. Moore 2-6, 52 yards, 2 INT **BILLS**: T. Lewis 15-25, 193, INT

#### RECEIVING

**DOLPHINS**: M. Wallace 4-38; C. Clay 4-32; B. Hartline 2-53; R. Matthews 1-9; D. Thomas 1-3

**BILLS:** R. Woods 3-70; C. Spiller 3-26; S. Chandler 2-31; T. Graham 2-27; C. Hogan 2-8; F. Jackson 2-7; L. Smith 1-24

### **2013 PLAYER PARTICIPATION**

	GP/GS NE	CAR	@NYJ	BAL	@CLE	CIN	@MIA	@NO	кс	@PIT	NYJ	ATL	@ТВ	@JAX	MIA	@NE
Adams, Johnny Alonso, Kiko	4/0 PS 15/15 MLE	P B MLB	P MLB	P MLB	P MLB	PS MLB	PS MLB	PS MLB	PS MLB	PS MLB	PS MLB	 MLB	 MLB	 MLB	 MLB	
Asper, Mark	6/0 PS	PS	PS	PS	PS	PS	P	P	P	P	P	P	IL	IL	IL	
Blatnick, Jamie Bradham, Nigel	0/0 PS 15/1 P	PS P	PS P	PS P	PS P	PS P	 P	 P	 P	 P	 P	 P	 WLB	 P	 P	
Branch, Alan	15/12 P	P	P	LDE	LDE	LDE	LDE	LDE	LDE	LDE	LDE	LDE	LDE	LDE	LDE	
Brooks, Ron Brown, Colin	10/0 P 6/5 LG	IL LG	IL LG	IL LG	IL LG	IL P	P 	P 	P 	P 	P 	P 	P 	P 	P 	
Bryant, Corbin	14/1 IL	P	P	P	P	P	P	P	Р	P	P	P	P	P	DT	
Burton, Brandon	5/0 P	Р	Р	Р	Р	IL	IL									
Butler, Mario Byrd, Jairus	0/0 10/8 IL	IL	IL	IL	IL	FS	 P	FS	FS	FS	FS	PS FS	PS FS	PS FS	PS FS	
Carpenter, Dan	15/0 P	Р	Р	Р	Р	Р	Р	Р	Р	Р	Р	Р	Р	Р	Р	
Carrington, Alex Caussin, Mike	3/3 LDE 0/0 IR	LDE IR	LDE IR	IR IR	IR IR	IR IR	IR IR	IR IR	IR IR	IR IR	IR IR	IR IR	IR IR	IR IR	IR IR	
Chandler, Scott	15/7 TE	TE	TE	P	TE	Р	TE	TE	Р	TE	Р	Р	Р	Р	Р	
Charles, Stefan Choice, Tashard	7/0 12/0 P	 P	 P	 P	 P	 P	 P	 P	P P	P P	P P	P P	P 	P 	P 	
Coughman, Edawn	0/0 PS	PS	PS	PS	PS	PS	PS	PS	PS	PS	PS	PS	PS	PS	PS	
Cross, Izaan Dareus, Marcell	0/0 PS 15/14 DT	PS DT	PS DT	 DT	 DT	 DT	 DT	 DT	 DT	 DT	 DT	 DT	 DT	 DT	 P	
Dixon, Dennis	0/0					PS	PS	PS	PS	PS	PS	PS	PS	PS	PS	
Dowtin, Marcus	5/0 P	Р	P P	P P	P	 P	 P	 P	 P	 P	 P	 P	 P	 P	 P	
Easley, Marcus Elliott, Kevin	15/0 P 0/0 IR	P IR	IR	IR	P IR	IR	IR	IR	IR	IR	IR	IR	IR	IR	IR	
Foketi, Manase	0/0											PS				
Flynn, Matt Gilmore, Stephon	0/0 10/8 IL	IL	 IL	 IL	 IL	 P	IL P	IL RCB	DNP RCB	 RCB	 RCB	 RCB	 RCB	 RCB	 RCB	
Glenn, Cordy	15/15 LT	LT	LT	LT	LT	LT	LT	LT	LT	LT	LT	LT	LT	LT	LT	
Goodwin, Marquise Gragg, Chris	12/1 P 9/1 IL	IL IL	IL IL	IL DNP	IL IL	P P	P P	P P	P P	P P	WR P	P IL	P TE	P P	P P	
Graham, T.J.	15/6 WR	Р	Р	Р	Р	WR	P	P	WR	WR	WR	Р	Р	Р	WR	
Hairston, Chris Hogan, Chris	0/0 R 15/0 P	R P	R P	R P	R P	R P	R P	R P	R P	R P	R P	R P	R P	R P	R P	
Hopkins, Dustin	0/0 IL	IL	<u>İ</u> L	İL	IL	İR	İR	IR	IR	IR	İR	İR	İR	İR	İR	
Hughes, Jerry Igbinosun, Ikponmwosa	15/1 P 0/0	P 	P 	P 	P 	P 	P 	SLB 	P 	P 	P PS	P PS	P PS	P PS	P PS	
Jackson, Fred	15/6 P	Р	Р	Р	RB	RB	RB	RB	RB	Р	RB	Р	Р	Р	Р	
Johnson, Stevie	12/12 WR	WR 	WR	WR	WR	IL	WR	WR	WR	WR	IL	WR	WR	WR PS	IL PS	
Kuafman, Brandon Kolb, Kevin	0/0 0/0 IR	IR	IR	IR	IR	IR	IR	IR	IR	IR	IR	IR	IR	IR	IR	
Lawson, Manny	14/14 SLE 11/10 IL		SLB	SLB	SLB P	SLB	SLB	IL LC	SLB	SLB	SLB	SLB	SLB	SLB	SLB	
Legursky, Doug Leonhard, Jim	15/6 P	IL P	IL P	IL SS	SS	LG P	LG SS	LG P	LG P	LG FS	LG P	LG P	LG P	LG P	LG SS	
Lewis, Thad	5/4 PS	PS	PS OB	PS	PS OB	QB	QB	QB	IL ''	DNP	DNP	P	DNP	DNP	QB	
Manuel, EJ McClain, Antoine	10/10 QB 0/0	QB 	QB 	QB 	QB 	IL IL	IL IL	IL IL	IL IL	QB IL	QB IL	QB IL	QB IL	QB IL	IL IL	
McKelvin, Leodis	14/12 LCE 7/0 P	LCB P	LCB P	IL P	P P	LCB P	LCB IR-R	LCB IR-R	LCB IR-R	P IR-R	LCB IR-R	LCB IR-R	LCB IR-R	LCB IL	LCB P	
Meeks, Jonathan Moats, Arthur	15/12 WLI	-	-	WLB	WLB	WLB	WLB	WLB	WLB	WLB	WLB	WLB	P	P	P	
Moeaki, Tony	0/0												IL	IL	DNP	
Moorman, Brian Ojomo, Adewale	10/0 0/0			 PS	 PS	P PS	P PS	P PS	P PS	P PS	P 	P 	P 	P 	P 	
Pears, Erik	15/15 RT	RT	RT	RT	RT	RT	RT	RT	RT	RT	RT	RT	RT	RT	RT	
Powell, Shawn Powell, Ty	5/0 P 4/0	P 	P 	P 	P 	IL	 IL	 IL	 IL	 IL	 P	 IL	 P	 P	 P	
Roberson, Cordell	0/0								PS	PS	PS	PS	PS	PS	PS	
Robey, Nickell	15/2 P 6/0	P 	P 	P 	Р	Р	Р	P 	P 	P P	P P	P P	P P	CB P	CB P	
Rodriguez, Evan Rogers, Justin	5/5 RCE			RCB	RCB	IL	IL	IL	IL	ΙL	IL.					
Ross, Jay	5/0 IL 15/0 P	 P	 P	P P	P P	P P	P P	P P	 P	 P	 P	 P	 P	 P	 P	
Sanborn, Garrison Searcy, Da'Norris	15/0 P 15/7 FS	FS	FS	FS	FS	SS	FS	P	P	P	P	P	P	P	P	
Silva, Mana	0/0 R	R	R	R	R	R	R	R	R	R 	R	R 	R 	R 	R 	
Smith, Brad Smith, Brandon	0/0 IR 2/0	IR PS	IR PS	IR PS	IR PS	IR P	IR IL	IR P	IR IL	IL	IL	IL	IL	IL	IL	
Smith, Jacquies	0/0		 TE	 TC	 TE	 TE	PS	PS	PS	PS	PS	PS	PS	PS	PS	
Smith, Lee Spiller, C.J.	15/13 P 14/9 RB	P RB	TE RB	TE RB	TE P	TE P	TE P	TE IL	TE P	TE RB	TE P	TE RB	TE RB	TE RB	TE RB	
Streeter, Tommy	0/0 PS	PS	PS	PS	PS	PS	PS	PS	PS	PS	PS	PS	PS			
Summers, Frank Tuel, Jeff	14/8 P 2/1 DNF	FB P DNP	P DNP	FB DNP	P P	FB DNP	P DNP	P DNP	FB QB	P IL	FB IL	FB IL	IL IL	FB IL	FB DNP	
'Unga, J.J	3/0											IL	Р	Р	Р	
Urbik, Kraig Welch, Thomas	15/15 RG 15/0 P	RG P	RG P	RG P	RG P	RG P	RG P	RG P	RG P	RG P	RG P	RG P	RG P	RG P	RG P	
Westerman, Jamaal	12/0 P	Р	Р	Р	Р	P	Р	Р	Р	Р	Р	P	IL			
Williams, Aaron	14/14 SS	SS	SS	LCB	LCB	RCB	RCB	SS	SS	SS	SS	SS	SS	SS	IL	

Williams, Duke	15/0	Р	Р	Р	Р	Р	Р	Р	Р	Р	Р	Р	Р	Р	Р	Р	
Williams, Kyle	15/15	DT	DT	DT	DT	DT	DT	DT	DT	DT	DT	DT	DT	DT	DT	DT	
Williams, Mario	15/15	RDE	RDE	RDE	RDE	RDE	RDE	RDE	RDE	RDE	RDE	RDE	RDE	RDE	RDE	RDE	
Wingo, Ronnie	2/0	PS	PS	PS	PS	PS	PS	PS	Р	IL	IL	IL	IL	Р	IL	IL	
Wood, Eric	15/15	С	С	С	С	С	С	С	С	С	С	С	С	С	С	С	
Woods, Robert	13/12	WR	WR	WR	WR	WR	WR	WR	WR	WR	IL	IL	WR	WR	WR	WR	
Young, Sam	4/0	Р	Р	Р	Р	IL											
LEGEND:		P - PI	ayed		DNP -	<b>Did Not</b>	Play	IR - In	jured Re	eserve	DNR -	Did Not	t Repor	t IR-R –	IR Design	nated for Returr	1
		PS	S - Pra	ctice Sq	uad	IL -	Inactiv	e List		R – F	Reserve	F	PSI – Pr	actice S	quad In	jured	

BUFFALO BILLS / N	WEEK 16 / THROUGH	H SUNDAY, DE	CEMBER 22, 2013	
WON 6, LOST 9			* RUSHING	No. Yds Avg Long TD
09/08 L 21-23	New England	69 519	Jackson	193 836 4.3 59 8
09/15 W 24-23	Carolina		Spiller	182 822 4.5 77 2
•				
09/22 L 20-27	at New York Jets		Manuel	
09/29 W 23-20	Baltimore		Choice TM	35 126 3.6 20 0
10/03 L 24-37	at Cleveland	71,239		22 48 2.2 8 1
10/13 L 24-27 OT			Summers	12 46 3.8 16 1
10/20 W 23-21	at Miami	60,592	Tuel	3 17 5.7 14 0
10/27 L 17-35	at New Orleans	72,405	Robert Woods	2 16 8.0 13 0
11/03 L 13-23	Kansas City	68,159	Graham	4 14 3.5 14 0
11/10 L 10-23	at Pittsburgh	60,406	Goodwin	3 13 4.3 17 0
11/17 W 37-14	New York Jets		Johnson	1 10 10.0 10 0
12/01 L 31-34 OT		38,969		1 4 4.0 4 0
12/08 L 6-27	at Tampa Bay	59,194		511 2138 4.2 77 14
12/05 H 0-27 12/15 W 27-20	at Jacksonville			428 1796 4.2 80t 8
			OPPONENTS	
12/22 W 19- 0	Miami	54,305	* RECEIVING	No. Yds Avg Long TD
12/29	at New England		Johnson	52 597 11.5 45 3
	Buff.	Opp.	Chandler	50 600 12.0 33t 2
TOTAL FIRST DOWNS	S 282	284	Jackson	44 334 7.6 22 1
Rushing	105	86	Robert Woods	39 560 14.4 57 3
Passing	139	163	Spiller	28 157 5.6 27 0
Penalty	38	35	Graham	20 299 15.0 47 1
3rd Down: Made		87/232	Goodwin	16 261 16.3 59t 3
3rd Down Pct.	34.2	37.5	Hogan	10 83 8.3 16 0
4th Down: Made		4/10	Summers	7 79 11.3 34 1
4th Down Pct.	36.4	40.0	L. Smith	5 78 15.6 28 0
POSSESSION AVG.	28:28	31:32	Gragg	5 53 10.6 28 1
TOTAL NET YARDS	5017	4952	Choice TM	4 10 2.5 5 0
Avg. Per Game	334.5	330.1	Easley	2 13 6.5 9 0
Total Plays	1048	1021	Wingo	1 2 2.0 2 0
Avg. Per Play	4.8	4.9	TEAM	283 3126 11.0 59t 15
NET YARDS RUSHING	G 2138	1796	OPPONENTS	296 3544 12.0 74 27
Avg. Per Game	142.5	119.7	* INTERCEPTIONS	No. Yds Avg Long TD
Total Rushes	511	428	Byrd	4 85 21.3 57 0
NET YARDS PASSING	G 2879	3156	Leonhard	4 72 18.0 41 0
Avq. Per Game	191.9	210.4	A. Williams	4 43 10.8 34 0
Sacked/Yards Lo	ost 44/247	56/388	Alonso	4 38 9.5 32 0
Gross Yards	3126	3544	Gilmore	2 0 0.0 0 0
Att./Completion		537/296	Searcy	1 32 32.0 32t 1
Completion Pct		55.1	Robey	1 19 19.0 19t 1
Had Intercepted		22	McKelvin	1 0 0.0 0 0
<del>-</del>				
PUNTS/AVERAGE	92/43.0	91/45.5	Rogers TM	
NET PUNTING AVG.	92/35.9	91/41.0	TEAM	22 289 13.1 57 2
PENALTIES/YARDS	104/898	104/900	OPPONENTS	15 298 19.9 100t 2
FUMBLES/BALL LOS	•	17/7	* PUNTING	No. Yds Avg Net TB In Lg B
TOUCHDOWNS	32	39	Moorman	57 2342 41.1 36.4 4 14 62 0
Rushing	14	8	S. Powell TM	35 1613 46.1 35.2 5 10 66 0
Passing	15	27	TEAM	92 3955 43.0 35.9 9 24 66 0
Returns	3	4	OPPONENTS	91 4137 45.5 41.0 8 38 74 0
* SCORE BY PERIOR	DS Q1 Q2 Q3	Q4 OT PTS	* PUNT RETURNS	Ret FC Yds Avg Long TD
TEAM	70 103 68		McKelvin	32 13 180 5.6 21 0
OPPONENTS	58 123 82		Leonhard	7 8 63 9.0 25 0
	D-Ru-Pa-Rt K-PAT	FG S PTS		39 21 243 6.2 25 0
		31/34 0 123		43 21 470 10.9 79t 1
-	·		* KICKOFF RETURNS	
	9 8 1 0			No. Yds Avg Long TD
	3 0 3 0		Goodwin	16 351 21.9 28 0
	3 0 3 0	0 20	<b>-</b>	3 55 18.3 19 0
	3 0 3 0		Graham	1 19 19.0 19 0
	2 0 2 0		Ross	1 7 7.0 7 0
	2 2 0 0	0 12	Robert Woods	1 9 9.0 9 0
Searcy	2 0 0 2	0 12	TEAM	22 441 20.0 28 0
	2 2 0 0	0 12	OPPONENTS	44 933 21.2 50 0
-	2 1 1 0		* FIELD GOALS	1-19 20-29 30-39 40-49 50+
	-			

Gragg 1 (	1 0	(	0 6	Carpenter	0/0	13/13	5/510,	/11 3/5		
Graham 1 (	1 0	(	0 6	TEAM	0/0	13/13	5/510,	/11 3/5		
Lewis 1 1	L 0 0	(	0 6	OPPONENTS	0/0	6/6	5 12/14 7,	9 2/3		
Robey 1 (	0 1	(	0 6	Carpenter: ()(42	N,55G,20G	,48G)(	37G,23G,43	3G,26G)		
TEAM 32 14	1 15 3 30	/30 31/34	0 319	(27G,27G,22G)(52	2G)(51G)(3	9G,20G	3,31G)(50N	,37G)		
OPPONENTS 39 8	3 27 4 39	/39 27/32	354	(26G,30G)(20G)(4	OG,42G,430	G)(29G	(40G,46G)	)(42G,		
2-Pt Conv: Johnson, Robert Woods, TM 2-2, 54N,40G)(45G,21G,22G,26G)										
OPP 0-0				OPP: (48G,33G,35	G)(27G,250	G,39G)	(47G,34G)	(35G,		
SACKS: M. Williams 13, K. Williams 10.5, 24G)(30G,24G,44G)(46G,34N,43G)(51N)(47N,38N)										
Hughes 10, Dareus 7.5, Lawson 4, Searcy 3.5, (27G,41G,39G)(36G,37G,23G)(48N)(49G,36G)(53G,										
Robey 3, Alonso 2, Bryant 1, Byrd 1, 32G)(32G,55G)()										
Westerman TM 0.5, TM	156, OPP	44 FUM/LOS	T: McI	Kelvin 7/1, Lewis	6/3, Man	uel 6/	3, Spille	r 4/1,		
Jackson 3/0, Chandle	er 1/1, Go	odwin 1/1,	Graha	am $1/1$ , Johnson 1	./1, Moorma	an 1/0	)			
* PASSING	Att	Cmp Yds	Cmp%	Yds/Att TD TD%	Int Int%	Long	Sack/Lost	Rating		
Manuel	306	180 1972	58.8	3 6.44 11 3.6	9 2.9	45	28/ 159	77.7		
Lewis	128	77 845	60.2	2 6.60 3 2.3	3 2.3	57	14/ 77	77.8		
Tuel	59	26 309	44.	1 5.24 1 1.7	3 5.1	59t	2/ 11	45.1		
TEAM	493	283 3126	57.4	4 6.34 15 3.0	15 3.0	59t	44/ 247	73.8		
OPPONENTS	537	296 3544	55.	1 6.60 27 5.0	22 4.1	74	56/ 388	75.2		
		EMBED 22								

WEEK 16 / THROUGH SUNDAY, DECEMBER 22, 2013

OFFENSE	Buff.
GAMES (Won-Lost)	6-9
FIRST DOWNS	282
Rushing	105
Passing	139
Penalty	38
YDS GAINED (tot)	5017
Avg per Game	334.5
RUSHING (net)	2138
Avg per Game	142.5
Rushes	511
Yards per Rush	4.2
PASSING (net)	2879
Avg per Game	191.9
Passes Att.	493
Completed	283
Pct Completed	57.4
Yards Gained	3126
Sacked	44
Yards Lost	247
Had intercepted	15
Yards Opp Ret	298
Opp TDs on Int	2
PUNTS	92
Avg Yards	43.0
PUNT RETURNS	39
Avg Return	6.2
Returned for TD	0
KICKOFF RETURNS	22
Avg Return	20.0
Returned for TD	0
PENALTIES	104
Yards Penalized	898
FUMBLES BY	31
Fumbles Lost	12
Opp Fumbles	17
Opp Fum Lost	7
POSS. TIME (avg)	28:28
TOUCHDOWNS	32
Rushing	14
Passing	15
Returns	3
EXTRA-PT KICKS	30/30
2-PT CONVERSIONS	2/2

Buff. DEFENSE POINTS ALLOWED 354 OPP FIRST DOWNS 284 Rushing 86 Passing 163 Penalty 35 OPP YARDS GAINED 4952 Avg per Game 330.1 OPP RUSHING(net) 1796 Avg per Game 119.7 428 Rushes Yards per Rush OPP PASSING(net) 3156 210.4 Avg per Game Passes Att. 537 Completed 296 55.1 Pct Completed Sacked Yards Lost 56 388 INTERCEPTED BY 2.2 Yards Returned 289 Returned for TD 2 OPP PUNT RETURNS 43 10.9 Avg return OPP KICKOFF RET 44 Avg return 21.2 OPP TOUCHDOWNS 39 Rushing 8 Passing 27 Returns TEAM RANKINGS American Football Conference Offense Defense Total Rush Pass Total Rush Pass Buff. 12 1 15 3 11 2 National Football League Offense Defense Total Rush Pass Total Rush Pass Buff. 23 2 29 8 23 5 AFC / TEAM/OFFENSE RANK Tm (A) (B) (C) (D) (E) (F) (G) (H) (I) (J) (K) (L) (M) (N) (O) (P) (Q) AFC / OPPONENT/DEFENSE RANK NFL / TEAM/OFFENSE RANK Tm (A) (B) (C) (D) (E) (F) (G) (H) (I) (J) (K) (L) (M) (N) (O) (P) (Q)

#### NFL / OPPONENT/DEFENSE RANK

FIELD GOALS/FGA 31/34 POINTS SCORED 319

Tm (A) (B) (C) (D) (E) (F) (G) (H) (I) (J) (K) (L) (M) (N) (O) (P) (Q) (R) (S) BUF 8 6 23 20 5 3 2 1 10t 14 12t 25 8 19 27 15 12t 22 16

BUF 23 29 2 16 29 30 23 26 23 28 24 29 32 26 30 23 12

#### Opponent/Defense Rank

- (A) Total Yards per Game
- (B) Yards per Play
- (C) Rushing Yards per Game
- (D) Rushing Yards per Attempt
- (E) Passing Net Yards per Game
- (F) Passing Net Yards per Play
- (G) Passing, Percent Had Intercepted
- (H) Sacks per Pass Play
- (I) First Downs per Game
- (J) Third Down Efficiency
- (K) Fourth Down Efficiency
- (L) Punt Return Average
- (M) Kickoff Return Average
- (N) Gross Punting Average
- (O) Net Punting Average
- (P) Points per Game
- (Q) Field Goal Percentage

Combined Offense/Defense Rank

- (R) Points per Game Differential
- (S) Net Yards per Game Differential

#### AFC / TOTAL OFFENSE

Rank I	Team	Total	Rushing	Passing	Total	Rushing	Passing
12) E	Buffalo	5017	2138	2879	334.5	142.5	191.9

#### AFC / TOTAL DEFENSE

Rank	Team	Total	Rushing	Passing	Total	Rushing	Passing
3)	Buffalo	4952	1796	3156	330.1	119.7	210.4

#### NFL / TOTAL OFFENSE

Rank	Team	Total	Rushing	Passing	Total	Rushing	Passing
23)	Buffalo	5017	2138	2879	334.5	142.5	191.9

#### NFL / TOTAL DEFENSE

Rank	Team	Total	Rushing	Passing	Total	Rushing	Passing
8)	Buffalo	4952	1796	3156	330.1	119.7	210.4

#### AFC / TAKE-AWAYS, GIVE-AWAYS

		T	AKE-	AWAYS	G:	Net			
Rank	Team	Int	Fum	Total	Int	Fum	Total	D	iff
4t.)	Buffalo	2:	2. '	7 2.9	15	12	2.7	=	+2

#### NFL / TAKE-AWAYS, GIVE-AWAYS

	TAKI	-AV	NAYS	G:	Net			
Rank Team	Int Fu	ım :	rotal	Int	Fum	Total	D	iff
12t) Buffalo	22	7	29	15	12	27	=	+2

#### AFC / TEAM/OFFENSE INSIDE THE 20

Rank	Team	Poss	Pts	${f TD}$	$\mathtt{TD}\%$	FG	Score	Score%
15)	Buffalo	40	191	19	47.5	19	38	95.0

#### AFC / OPPONENTS/DEFENSE INSIDE THE 20

Rank	Team	Poss	Pts	TD	$\mathtt{TD}\%$	FG	Score	Score%
4)	Buffalo	47	209	23	48.9	16	39	83.0

Rank Team	Poss	Pts	TD	TD%	FG	Score	e So	ore?	<b>ś</b>		
31) Buffalo		191						95.0			
NFL / OPPONENTS/DEFENSE	INSIDE	THE :	20								
Rank Team	Poss	Pts	TD	TD%	FG	Score	e So	core	5		
8) Buffalo	47	209	23	48.9	16	39	9	83.0	)		
AFC / OFFENSE/TEAMS: FIR	ST DOW	NS, T	HIRD	DOWNS	, FO	URTH I	DOWI	<b>1</b> S			
D. 1. D		IRST 1			-	THIRD				URTH D	
Rank Team 11) Buffalo	Total 282	Rush				<b>de At</b> 79 23	31		Made		9ct 36.4
AFC / DEFENSE/OPPONENTS:											3071
	म	IRST 1	DOWNS			THIRD	מסת	NNS.	FO	URTH D	OWNS
Rank Team				Pen					_	Att	Pct
5t) Buffalo	284	86	163	35	8	87 23	32	37.5	5 4	10	40.0
NFL / OFFENSE/TEAMS: FIR	F	IRST 1	DOWNS	}	•	THIRD	DO	vins		URTH D	
Rank Team 23) Buffalo	Total 282	Rush 105				<b>de At</b> 79 23	t <b>t</b> 31				9ct 36.4
23) Bullaio	202	103	133	30		19 43	3 T	34.2	4 4	<b>T</b> T	30.4
NFL / DEFENSE/OPPONENTS:											
Rank Team	_	IRST I		Pen		THIRD	_		FO Made	URTH D Att	OWNS Pct
10t) Buffalo	284						32				40.0
AFC / FIRST-DOWN PLAYS E	Y TEAM	S									
Rank Team		lay			ards						
15) Buffalo	4.	72	44	.9	2119						
AFC / FIRST-DOWN PLAYS E	Y OPPO	NENTS									
Rank Team		lay			ards						
10) Buffalo	5.	42	44	:1	2389						
NFL / FIRST-DOWN PLAYS E	Y TEAM	S									
Rank Team		lay			ards						
30) Buffalo	4.	72	44	:9	2119						
NFL / FIRST-DOWN PLAYS E	Y OPPO	NENTS									
Rank Team 19) Buffalo		lay 42	Play		<b>ards</b> 2389						
AFC / KICKOFFS (Receiving	g Team	1)									
Rank Team	TotKO	AdjKO	TB	TB%	EZ	EZ%	ОВ	120	Avg.Sta	rt	
13) Buffalo	78	78	55	70.5	72 9	92.3	1	9	20.	6	
AFC / KICKOFFS (Kicking	Team)										
Rank Team	TotKO	AdjKO	TB	TB%	EZ	EZ%	ОВ	120	Avg.Sta	rt	
4) Buffalo	78	77	3.4	44.2	C 0 '	760	^	10	21.	<b>C</b>	
	, 0	, ,	21	44.2	60	76.9	0	19	۷1.	5	

Rank	Team	TotKO	AdjKO	TB	TB%	$\mathbf{E}\mathbf{Z}$	EZ%	OB	<b>I20</b>	Avg.Start
26)	Buffalo	78	78	55	70.5	72	92.3	1	9	20.6

#### NFL / KICKOFFS (Kicking Team)

Rank	Team	TotKO	AdjKO	TB	TB%	$\mathbf{E}\mathbf{Z}$	EZ%	OB	<b>I20</b>	Avg.Start
12)	Buffalo	78	77	34	44.2	60	76.9	0	19	21.5

Note: Average team drive start DOES NOT include onside kicks or kickoffs at the end of a half unless either kickoff is returned for a touchdown. All other kickoffs (returned kickoffs, fair catches, touchback and kickoffs out of bounds) are included. Kickoffs resulting in the kicking team retaining possession are not included.

ADJ KO: Adjusted kickoffs are used to compute the Avg. Team Drive Start. 120: The number of drives that start inside (not including) the 20 yd line.

#### AFC / SINGLE-GAME HIGHS / PLAYERS

Sacks-- 4.5, M. Williams, Buff. vs. Car., 9/15

#### NFL / SINGLE-GAME HIGHS / PLAYERS

Sacks-- 4.5, M. Williams, Buff. vs. Car., 9/15

#### 100-Yard Receiving Games

111, Johnson, BUF vs. CAR 09/15 (8 rec., 1 TD)

#### 100-Yard Rushing Games

149, Spiller, BUF vs. ATL 12/01 (ot) (15 att., 1 TD) 116, Spiller, BUF vs. KC 11/03 (12 att., 0 TD)

111, Jackson, BUF vs. MIA 12/22 (19 att., 1 TD)

103, Spiller, BUF vs. CAR 09/15 (16 att., 0 TD)

#### AFC / LEADING PASSERS

	Pct	Avg	Pct	Pct Rating
Player, Team	Att Comp Comp	Yds Gain TD	TD Long Int	Int Points
*Manuel, Buf.	306 180 58.8	1972 6.44 11	3.6 45 9	2.9 77.7

#### AFC / LEADING PASSERS, RANKS

			Pct		Avg	Pct		Pct	Rating
Player, Team	Att	Comp	Comp	Yds	Gain TD	TD Lon	g Int	Int	Points
*Manuel, Buf.	14	14	13	14	16 13	12	5t	12	12

#### NFL / LEADING PASSERS

			Pct		Avg	PCt		Pct	Rating
Player, Team	Att	Comp	Comp	Yds	Gain TD	TD Long	Int	Int	Points
*Manuel, Buf.	306	180	58.8	1972	6.44 11	3.6 45	9	2.9	77.7

#### NFL / LEADING PASSERS, RANKS

		Pct		Avg	Pct		Pct	Rating
Player, Team	Att Co	omp Comp	Yds	Gain TD	TD Long	g Int	Int	Points
*Manuel, Buf.	26	27 28	28	33 29	27	13t	25	3.0

#### AFC / FOURTH-QUARTER PASSING LEADERS

Rank Player, Team	Att (	Comp Comp?	Yards	YPA TD	TD% Int	Int% Rating
11) *Manuel, Buf.	87	51 58.6	520	5.98 4	4.6 3	3.4 76.8

#### NFL / FOURTH-QUARTER PASSING LEADERS

Rank	Player,	Team	Att	Comp	Comp%	Yards	YPA	TD	TD%	Int	Int%	Rating
25)	*Manuel	. Buf.	87	51	58.6	520	5.98	4	4.6	3	3.4	76.8

AFC / THIRD-DOWN PASSING LEADERS	_								
				YPA			Int		Rating
15) *Manuel, Buf. 99	47	47.5	510	5.15	2 2	2.0	2	2.0	61.4
NFL / THIRD-DOWN PASSING LEADERS	_		_						
<u> </u>				YPA		.D% :			Rating
27) *Manuel, Buf. 99	47	47.5	510	5.15	2 2	2.0	2	2.0	61.4
ARC / I FADING DUGUEDS									
AFC / LEADING RUSHERS Rank Player, Team	71 + +	Varda	λπα	Iona TD					
5) Jackson, Buf.	193		4.3	Long TD 59 8					
6) Spiller, Buf.	182		4.5						
42t) *Manuel, Buf. (QB)	53								
ranaci, bar. (gb)	33	100	3.3	1) 4					
NFL / LEADING RUSHERS									
Rank Player, Team	Att	Yards	Ava	Long TD					
15) Jackson, Buf.	193			59 8					
16) Spiller, Buf.	182	822	4.5						
· •									
AFC / THIRD-AND-ONE RUSHING LEAD	DERS								
Rank Player, Team	Att	FD	Pct						
1t) *Manuel, Buf.	4	4 10	0.00						
13) Jackson, Buf.	15	11 '	73.3						
NFL / THIRD-AND-ONE RUSHING LEAD	DERS								
Rank Player, Team	Att	FD	Pct						
<pre>1t) *Manuel, Buf.</pre>	4	4 10	0.00						
23) Jackson, Buf.	15	11 '	73.3						
AFC / LEADERS IN RECEPTIONS		_							
Rank Player, Team				Long TD					
30) Johnson, Buf.	52		11.5						
34) Chandler, Buf. (TE)	50		12.0						
43t) Jackson, Buf. (RB)	44	334	7.6	22 1					
AFC / RECEIVING YARDAGE LEADERS									
Rank Player, Team	Vonde	, Dog	7 T	ong TD					
29) Chandler, Buf. (TE)	600			33t 2					
30t) Johnson, Buf. (1E)	597			45 3					
38) *Robert Woods, Buf.	560			57 3					
so, Robert Woods, Bur.	300	, 55.		51 5					
AFC / THIRD-DOWN RECEIVING LEADE	ERS								
Rank Player, Team		ards	Ava L	ong TD					
21t) Johnson, Buf.	17	168	9.9	19 1					
26t) Chandler, Buf. (TE)	16	260	16.3	33t 1					
39t) Jackson, Buf. (RB)	13	112	8.6	21 0					
49t) Graham, Buf.	12	187	15.6	47 1					
NFL / THIRD-DOWN RECEIVING LEADE	ERS								
Rank Player, Team	Rec Y			ong TD					
40t) Johnson, Buf.	17	168	9.9						
49t) Chandler, Buf. (TE)	16	260	16.3	33t 1					
180 / 1818 COSSES									
AFC / LEADING SCORERS, NONKICKER	_								
Rank Player, Team		Rush I			Pts				
8t) Jackson, Buf. (RB)	9	8	1	0 0	54				
NFL / LEADING SCORERS, NONKICKER	25								
Rank Player, Team		Rush I	Rec P	et X2	Pts				
20t) Jackson, Buf. (RB)	9	8	1	0  0	54				
Loo, ouchbon, but. (RD)		0	_	0	<i>J</i> 1				
AFC / LEADING SCORERS, KICKERS									
Rank Player, Team	PAT	F	G P	ct Long	Pts				
() Comparators Duf		00 21 /		10 [	1 2 2				

30/30 31/34 .912 55 123

6) Carpenter, Buf.

NFL / LEADING SCORERS, KICKERS Rank Player, Team 8) Carpenter, Buf.	PAT 30/30	FG 0 31/3		ct L	ong 55						
AFC / TOUCHBACKS ON KICKOFFS Rank Player, Team 9t) Carpenter, Buf.	TB 34										
NFL / TOUCHBACKS ON KICKOFFS Rank Player, Team 19t) Carpenter, Buf.	TB 34										
AFC / MOST YARDS FROM SCRIMMAGE	<u>!</u>	Tota	<b>.</b> 1		Diic	shin	a		Pac	eivin	a
Rank Player, Team 11) Jackson, Buf. (RB) 19) Spiller, Buf. (RB)	Yards 1170 979	Att+R	Rec A 237 4	.9 .7	ards 836	Att 193	Av 4	/g Ya .3 .5		Rec 44	_
NFL / MOST YARDS FROM SCRIMMAGE	<u> </u>	Tota	a l		Rus	shin	a		Rec	eivin	a
Rank Player, Team 25) Jackson, Buf. (RB) 43) Spiller, Buf. (RB)	Yards 1170 979	Att+R	Rec A 237 4	vg Ya .9 .7	ards 836	Att 193	Av 4	/g Ya .3 .5		Rec 44	_
AFC / LEADERS IN FIRST DOWNS Rank Player, Team 5t) Jackson, Buf. (RB) 44t) Johnson, Buf. (WR)	Rush 1 50 1		Cot 64 34								
NFL / LEADERS IN FIRST DOWNS Rank Player, Team 15t) Jackson, Buf. (RB)	Rush 1		Cot 64								
AFC / LEADING PUNTERS							Onn	Ret	Tn	Net	
	Yards 2342	Lg A					Ret	Yds	20	Avg 36.4	
NFL / LEADING PUNTERS											
	Yards 2342 <b>PAGE</b>					OB	Ret	Yds	20	Net Avg 36.4	
	Yards ' 2342					OB	Ret		20		
NFL / LEADING PUNTERS, NET AVER	AGE						qq0	Ret	In	Net	
Rank Player, Team No. 30) Moorman, Buf. 57	Yards 2342	Lg A					Ret	Yds	20		
AFC / PUNT RETURN LEADERS Rank Player, Team 10) McKelvin, Buf.	Ret F0			g Lo:							
NFL / PUNT RETURN LEADERS Rank Player, Team 21) McKelvin, Buf.	Ret F0 32 13			g Lo:							
AFC / LEADERS IN INTERCEPTIONS Rank Player, Team 3t) Byrd, Buf. 3t) Leonhard, Buf. 3t) A. Williams, Buf.	Int Ya 4 4 4	ards 85 2 72 1 43 1	21.3	ong ' 57 41 34	TD 0 0 0						

3t) *Alonso, Buf.	4	38	9.5	32	0
NFL / LEADERS IN INTERCEPTIONS		1	_	_	
Rank Player, Team		Yards			
9t) Byrd, Buf.		85			0
9t) Leonhard, Buf.	4	72	18.0	41	0
9t) A. Williams, Buf. 9t) *Alonso, Buf.	4	4.5 2.0	10.8	41 34 32	0
Jej Alonso, Bul.	1	30	9.5	34	U
AFC / LEADERS IN SACKS					
Rank Player, Team	Sacl	ζS			
2) M. Williams, Buf. (DE)	13.0	C			
7t) K. Williams, Buf. (DT)	10.				
10t) Hughes, Buf. (LB)	10.0				
18t) Dareus, Buf. (DT)	7.				
47t) Lawson, Buf. (LB)	4.0	J			
NFL / LEADERS IN SACKS					
Rank Player, Team	Sacl	۲s			
3) M. Williams, Buf. (DE)	13.0	C			
11t) K. Williams, Buf. (DT)	10.	5			
14t) Hughes, Buf. (LB)	10.0				
37t) Dareus, Buf. (DT)	7.	5			
AFC / FUMBLE RECOVERIES					
Rank Player, Team	Toti	Rec Of	fRec '	DefRe	~
1t) McKelvin, Buf.	1001	4	4		0
12t) *Alonso, Buf.		2	0		2
12t) *Manuel, Buf.		2	2		0
12t) Searcy, Buf.		2	1	:	1
12t) Spiller, Buf.		2	2		0
/					
NFL / FUMBLE RECOVERIES		og Of	fDog :	DofDo	~
Rank Player, Team 3t) McKelvin, Buf.	1001	Rec Of	rec . 4		0
St) McReiviii, Bui.		4	7		U
AFC / OFFENSIVE FUMBLE RECOVERI	ES				
Rank Player, Team	Ret	Yards	Avg	Long	TD
1t) McKelvin, Buf.	4	0		0	0
10t) *Manuel, Buf.	2	0		0	0
10t) Spiller, Buf.	2	0	0.0	0	0
NFL / OFFENSIVE FUMBLE RECOVERI	ES				
Rank Player, Team		Yards	Avq	Long	TD
2t) McKelvin, Buf.	4	0			0
14t) *Manuel, Buf.	2	0	0.0	0	0
14t) Spiller, Buf.	2	0	0.0	0	0
AFC / DEFENSIVE FUMBLE RECOVERI		Vand-	7	Tono	יחי
Rank Player, Team 2t) *Alonso, Buf.	Ret 2	Yards 13		Long	0
Lo, IIIoiibo, but.		13	0.5	Τ.Э	0
NFL / DEFENSIVE FUMBLE RECOVERI	ES				

Ret Yards Avg Long TD 2 13 6.5 13 0

Rank Player, Team 4t) \*Alonso, Buf.

#### WEEK 16 / THROUGH SUNDAY, DECEMBER 22, 2013

Team/Offense Rank (Within League)

#### BUF

- 23 TYds/G

- 29 TYds/P 2 RYds/G 16 RshAvg
- 29 30 23 PsYd/G
- PasAvg
- %HdInt
- 26 23 28 Sac/PP
- 1D/Gm
- 3D Eff
- 4D Eff
- PR Avg
- 24 29 32 KR Avg
- 26 30 23 **GPntAv**
- NPntAv
- Pts/Gm
- FG%


Opponent/Defense Rank (Within League)

#### BUF

- BUF
  8 TYds/G
  6 TYds/P
  23 RYds/G
  20 RshAvg
  5 PsYd/G
  3 PasAvg
  2 %HdInt
  1 Sac/PP
  10t 1D/Gm
  14 3D Eff

- 14 3D Eff 12t 4D Eff

- 25 PR Avg 8 KR Avg 19 GPntAv 27 NPntAv
- 15 12 Pts/Gm FG%



## LAST WEEK

Flip Card and Gamebook

Regular Season Game #15 Buffalo Bills vs. Miami Dolphins Sunday, December 22, 2013



9	NAME
7	Dan CarpenterK
က	EJ ManuelQB
7	inel
ω	Moorman
	Lewis
	rt Woods
	T.J. Graham
	a Johnson
	logan
	Leodis McKelvinCB
	ackson
	Williams
	on Gilmore
	rris Searcy
27	Duke WilliamsFS
28	Spiller
31	Is Byrd
33	Brooks
35	sonhard
36	nan Meeks
37	I Robey
38	Summers
42	ogniw e
44	don Smith
48	Rodriguez
20	Kiko AlonsoMLB
25	r Moats
23	el Bradham
22	arry Hughes
2/2	ly Powell
0 0	oug Legal any
200	Mark Asset
7 0	Main Aspel
40	Gorgion Sonborn
8 9	Thomas Welch
20	Eric Wood
73	Antoine McClainOG
22	Cordy GlennLT
79	Pears
8	Marcus Easley WR
85	Moeaki
84	Scott ChandlerTE
တ္က ၀	Lee Smith
0 0	Marquise Goodwin WR
8 6	Alan Branch
91	Manny LawsonOLB
94	Mario WilliamsDE
92	Kyle WilliamsDT
96	Stetan CharlesDI
66	Marcell DareusDT

# Pos

# **BUFFALO BILLS vs. MIAMI DOLPHINS**

Ralph Wilson Stadium, Orchard Park, New York Sunday, December 22, 2013 - 1:00 PM



							82 Tony Moeaki				
NSE	81 Marcus Easley		64 J.J. 'Unga				89 Chris Gragg	7 Jeff Tuel	42 Ronnie Wingo		15 Chris Hogan
<b>BILLS OFFENSE</b>	10 Robert Woods	66 Thomas Welch	62 Mark Asper		73 Antoine McClain	66 Thomas Welch	85 Lee Smith	9 Thad Lewis	22 Fred Jackson	48 Evan Rodriguez	88 Marquise Goodwin
	WR 13 Stevie Johnson	77 Cordy Glenn	59 Doug Legursky	70 Eric Wood	60 Kraig Urbik	79 Erik Pears	84 Scott Chandler	3 EJ Manuel	28 C.J. Spiller	38 Frank Summers	WR 11 T.J. Graham
	13	77		70		79	84				F
	WR	ь	g	O	8	H	Щ	g	盟	æ	WR

						45 Austin Spitler		35 Justin Rogers	37 Jalil Brown	36 <u>Don Jones</u>	31 Michael Thomas
<b>DOLPHINS DEFENSE</b>	79 Derrick Shelby	Odrick	90 A.J. Francis	95 Dion Jordan	53 <u>Jelani Jenkins</u>	93 Jason Trusnik	56 Jonathan Freeny	22 Jamar Taylor	29 Will Davis	27 Jimmy Wilson	44 Jordan Kovacs
DG	91 Cameron Wake	94 Randy Starks/98 Jared Odrick	96 Paul Soliai	50 Olivier Vernon	52 Philip Wheeler	59 Dannell Ellerbe	55 Koa Misi	21 Brent Grimes	28 Nolan Carroll	30 Chris Clemons	20 Reshad Jones
	Щ	П	Ы	R	РВ	РВ	РВ	CB	CB	S	S

or micrael line	S	
44 0010al 100vacs	<b>BILLS SPECIALISTS</b>	
o so nestiad oolles		2 Dan Carpenter
כ		×

		i		
¥	7	2 Dan Carpenter		
۵	8	8 Brian Moorman		
8	7	Dan Carpenter		
X S S	88	Marquise Goodwin	81 Marcus Easley 11	H
PB	21	21 Leodis McKelvin	35 Jim Leonhard 10	ď
S	65	65 Garrison Sanborn		
I	ω	8 Brian Moorman		

Rookie players are underlined. Injured players in parenthesis.

									36 Jonathan Meeks	27 Duke Williams	37 Nickell Robey
<b>BILLS DEFENSE</b>	97 Corbin Bryant	96 Stefan Charles		55 Jerry Hughes	57 Ty Powell	52 Arthur Moats		44 Brandon Smith	35 Jim Leonhard	25 Da'Norris Searcy	33 Ron Brooks
	LDE 90 Alan Branch	95 Kyle Williams	99 Marcell Dareus	RDE 94 Mario Williams	SLB 91 Manny Lawson	MLB 50 Kiko Alonso	WLB 53 Nigel Bradham	LCB 21 Leodis McKelvin	SS 23 Aaron Williams	FS 31 Jairus Byrd	RCB 24 Stephon Gilmore
	06	92	66	94	91	20	53	21	23	3	24
	LDE	Ы	Ы	RDE	SLB	MLB	WLB	LCB	SS	FS	RCB

ISE			70 Dallas Thomas		66 David Arkin		84 Michael Egnew			7 Pat Devlin	34 Marcus Thigpen 23 <u>Mike Gillislee</u>
<b>DOLPHINS OFFENSE</b>	14 Marlon Moore		75 Nate Garner		62 Danny Watkins		80 Dion Sims			8 Matt Moore	33 Daniel Thomas
_	WR 82 Brian Hartline	78 Bryant McKinnie	65 Sam Brenner	51 Mike Pouncey	74 John Jerry	77 Tyson Clabo	TE 42 Charles Clay	WR 11 Mike Wallace	WR 18 Rishard Matthews	QB 17 Ryan Tannehill	26 Lamar Miller
	WB	占	LG	O	RG	R	끧	WB	WB	QB	RB

ഗ
Ë
20
<u>ග</u>
=
록 .
$\overline{a}$
$\mathbf{c}$
ш
Δ.
75
0,
S
ij
=
=
<u>+</u>
о.
_
$\overline{C}$
$\simeq$

THE PERSON TO TH

۵.	2 Brandon Fields
×	9 Caleb Sturgis
Š	9 Caleb Sturgis
I	2 Brandon Fields
XOR	34 Marcus Thigpen
R	34 Marcus Thigpen

92 John Denney

PS

obert Woods J. Graham

Rookie players are underlined. Injured players in parenthesis.

Mike Gillislee Koa Misi

**PRONUNCIATIONS** 

Tyson Clabo...... Michael Egnew .. Dannell Ellerbe ..

.....TAN-uh-hill .....TRUH-snick ...Oh-Liv-E-AYE

Caleb Sturgis.....
Ryan Tannehill ...
Jason Trusnik ....
Olivier Vernon ...

Mike Pouncey . Paul Soliai ......

# **TODAY'S OFFICIALS**

Referee – Clete Blakeman (34), Umpire – Garth DeFelice (53), Head Linesman – Tony Veteri (36), Line Judge – Ron Marinucci (107), Field Judge – Dave Meslow (118), Side Judge – Greg Meyer (78),
Back Judge – Terrence Miles (111), Replay Official – Dick Creed, Replay Assistant – Bill Tracy, Officiating Supervisor – Keven Mack

...SIR-cee .......tool ..ER-bick OO-nguh Nick-ELL

Searcy, Da'Norris

Pears, Erik ...... Robey, Nickell...

side)

Urbik, Kraig... 'Unga, J.J.... ned on

Byrd, Jairus ......Jair-iss Dareus, Marcell...DAR-e-us (like 'jar')

**PRONUNCIATIONS** 

.steph-AHN .... MO-ee-AH-kee PEERS

Gilmore, Stephon . Moeaki, Tony ......

#### Dolphins Rishard Matthews Chris Clemons..... Michael Thomas.. Jonathan Freeny. Brandon Fields... Pat Devlin...... Marcus Thigpen Justin Rogers.... **Bryant McKinnie** Danny Watkins ... Sam Brenner ..... Marlon Moore... Ryan Tannehill .. Olivier Vernon... Mike Pouncey.. Michael Egnew Cameron Wake Jamar Taylor.... Mike Gillislee... Daniel Thomas Dallas Thomas. Reshad Jones Jordan Kovacs Dannell Ellerbe John Denney .. Jason Trusnik . Derrick Shelby Caleb Sturgis. Jimmy Wilson Philip Wheeler Jelani Jenkins. Brian Hartline. Dion Jordan... Paul Soliai..... Austin Spitler Mike Wallace Nolan Carroll Randy Starks Brent Grimes Nate Garner. Lamar Miller. Charles Clay Tyson Clabo Jared Odrick David Arkin. Don Jones.. Dion Sims ... Jalil Brown. A.J. Francis Will Davis. Koa Misi.

# BILLS

0 0 0 0 0 0 0 0 0 0 0 0 0 0 0 0 0 0 0
---------------------------------------

## INACTIVE

	5	
Wingo, RonnieRB	94	Mario
Nood, EricC	92	Kyle W
Noods, Robert WR	96	Stefan
THOO, ONO IT OUT	26	Corbin

5.	6.	7.	80
1	2.	3.	4.

ທຸ
₫
m
2
Ā
5
m

100	COLLEGE	Montana	Florida State Washington State	Pittsburg State	Duke	Southern California	Kentucky	Monmouth (N.J.)	Troy	Coe College	Texas	North Carolina	Nevada	Clemson	Oregon	rsn 	Wisconsin	Southern California	UNLV	Arkansas	Arizona State	Temple	Oregon	James Madison	Florida State	Lexas Christian	Marshall	Wisconsin	Oregon	Midwestern State	Florida State	Vanderbilt	Clemson	Georgia	Colorado State	Connecticut	lowa	Marshall	Texas	Arkansas	Michigan	North Carolina State	North Carolina State	rsn Sn	Regina	Northwestern	Alabama
<sup>2</sup>	LYL	9 1	r m	13	ကျ	m c	4 0	-	9	7	ကျ	N C	о Œ	4	2	0	ם מ	: œ	-	Œ	-	7	Œ	4 (	α.	4 0	2	2	-	Œ	O C	n ru	-	2	ω (	N 4	4 1	- ო	Œ	œ	7	00	ω	∞ ι	œ ·	- 0	n
֭֓֞֞֝֞֜֜֝֞֜֜֓֓֓֓֓֜֜֜֟֜֓֓֓֓֓֓֓֓֓֜֜֜֟֓֓֓֓֡֓֡֓֡֡֡֓֜֜֜֡֓֡֓֡֡֡֡֡֡֓֜֡֓֡֡֡֡֡֡֓֜֡֡֡֡֡֡	AGE	28	S 60	37	26	27	26	25	28	32	23	2.5	23	25	27	25	5 6	, t	28	22	56	25	23	23	24	2 22	27	28	28	56	28	20	24	24	31	4 6	9 8	26	23	23	28	59	28	30	25	22	23
ׅ֓֞֝֟֝֝֝֟֝֟֝֝֝	A	228	23/	174	219	96	207	220	185	216	6 6	216	201	200	203	190	8 6	165	248	231	205	239	238	250	241	224	315	324	325	320	240	310	336	345	316	712	727	265	179	244	325	240	292	303	323	300	331
	=	6-2	6-4	0-9	6-2	0-0	6-2	6-1	5-10	6-1	0-0	5-11	5-11	5-11	9-10	5-10	ည် လ	2 6	2-9	6-3	6-1	6-2	6-3	6-2	6-2	Q -0	6-1	6-5	2-9	9-2	6-1	6-4	6-5	9-9	8-9	9 0	5-0	9-9	9-9	6-3	9-9	9-2	9-9	6-1	6-5	6-4	
ם פ	2	× (	9 G	д <u>Ф</u>	QB	W W	×	WB	CB	RB	SS	3 E	S S	RB	FS	8 1	2 2	8 8	<b>E</b>	RB	DB	<u>B</u>	MLB	MLB	OLB	리 리		g	<sub>o</sub>	<b>o</b>	S +	- C	00	5	눈!	X F	<u> </u>	<u>!</u>	WR	Щ	Ы	OLB	吕	占 :	L 1	<u> </u>	ī.
	NAME	Dan Carpenter	EJ Manuel .leff Tijel	Brian Moorman	Thad Lewis	Robert Woods	Stevie Johnson	Chris Hogan	Leodis McKelvin	Fred Jackson	Aaron Williams	Da'Norris Searcy	Duke Williams	C.J. Spiller	Jairus Byrd	Ron Brooks	Jim Leonnard	Nickell Robev	Frank Summers	Ronnie Wingo	Brandon Smith	Evan Rodriguez	Kiko Alonso	Arthur Moats	Nigel Bradham	Jerry Hugnes	Doug Legursky	Kraig Urbik	Mark Asper	J.J. 'Unga	Garrison Sanborn	I nomas welch Fric Wood	Antoine McClain	Cordy Glenn	Erik Pears	Marcus Easley	Scott Chandler	Lee Smith	Marquise Goodwin	Chris Gragg	Alan Branch	Manny Lawson	Mario Williams	Kyle Williams	Stefan Charles	Corbin Bryant	Marcell Dareus
9	2	0	n 1	- ∞	o :	9 ;	- 6	15	21	22	23	25	27	28	31	33	200	37	38	42	44	48	20	52	53	52	29	09	62	64	65	90	73	22	79	E 6	2 2	82	88	89	06	91	94	92	96	97	66

## Head Coach: Doug Marrone Assistants:

mah-ROWN PET-in

Marrone, Doug

Pettine, Mike

Greg Adkins (Tight Ends); Kurt Anderson (Offensive Quality Control); John Anselmo (Special Teams Assistant); Samson Boxels; Stephen Boxen, Stephen Boxen, Stephen Boxen, Stephen Boxen, Stephen Boxen, Head Coach); Ent. Canno (Head Strength and Conditioning); Danny Crossman (Special Teams Coordinator); Chuck Driesbach (Linebackers); Brian Fleury (Defensive Quality Control); Nathaniel Hackett (Offensive Doordinator/Quarenschis), Danne Henderson (Defensive Boxel); Donne Henderson (Bernsty Land Control); Nathaniel Strength and Conditioning Assistant); Hal Luther (Assistant) and Conditioning); Pat Morins (Offensive Line); Jim Offen (Linebackers); Mike Pettine (Defensive Coordinator); Jason Rebrovich (Defensive Quality Control); Jason Nable (Offensive Quality Control); Jason Nable (Offensive Quality Control); Anthrony Waaver (Defensive Line); Tyrone Wilvestley (Running Backs)


# MIAMI DOLPHINS

9				•		2	
2	NAME	POS	重	<u> </u>	AGE	EXP	COLLEGE
7	Brandon Fields	۵	9-2	249	59	7	Michigan State
7	Pat Devlin	QB	6-3	225	22	က	Delaware
ω	Matt Moore	QB	6-3	216	59	7	Oregon State
თ	Caleb Sturgis	¥	9-9	190	24	œ	Florida
Ξ;	Mike Wallace	W :	0-9	195	27	· 2	Mississippi
4 7	Marion Moore	¥ a	Q 7	190	9 %	4 0	Fresho State
- 8	Rishard Matthews	S X	0-0	210	24	1 0	Nevada
20	Reshad Jones	S	6-1	215	25	1 4	Georgia
21	Brent Grimes	CB	5-10	190	30	7	Shippensburg
22	Jamar Taylor	CB	5-10	195	23	ш	Boise State
23	Mike Gillislee	RB	5-11	213	23	Œ	Florida
50	Lamar Miller	BB o	5-10	216	5 5	0 0	Miami (FL)
27	Jimmy Wilson	ν C	5-11	205	27	m ₹	Montana
8 6	Will Davis	O C	5-1	190	23	t 00	Utah State
30	Chris Clemons	S	6-1	215	28	2	Clemson
31	Michael Thomas	S	5-11	196	24	-	Stanford
33	Daniel Thomas	RB	6-1	235	56	က	Kansas State
8 8	Marcus Thigpen	8 E	6-2	195	27	2 (	Indiana
8	Justin Rogers	CB CB	5-11	181	52	ကျ	Richmond
3 2	Don Jones	ກີ	L-0	200	8 8	r	Arkansas State
3 6	Charles Clay	3 H	- 0	202	8 8	o c	Colorado
1 4	Jordan Kovacs	. v	5-10	210	23	o ac	Michigan
45	Austin Spitler	РВ	6-2	250	27	4	Ohio State
20	Olivier Vernon	DE	6-2	268	23	2	Miami (FL)
51	Mike Pouncey	O	9-2	305	24	က	Florida
25	Philip Wheeler	ГB	6-2	240	59	9	Georgia Tech
23	Jelani Jenkins	B !	0-9	243	51	œ ·	Florida
22	Koa Misi	9 :	e-9	254	56	4 (	Utah
26	Jonathan Freeny	9 9	6-2	250	24 6	2 1	Rutgers
20	Dannell Ellerbe	e (	L-9	245	80 8	۰ م	Georgia
2 65	Sam Brenner	5 C	2-9	310	23	о 🗠	Daylor Utah
99	David Arkin	о Б	6-5	310	56	. 2	Missouri State
20	Dallas Thomas	Ø	9-2	315	24	Œ	Tennessee
74	John Jerry	U	9-2	335	27	4	Mississippi
22	Nate Garner	o i	2-9	320	28	9	Arkansas
7	Tyson Clabo	⊢ ⊦	တ္ ပ	315	32	တင့	Wake Forest
0 0	Derrick Shelby	_ "	0 0	200	\$ 8	7 0	Miami (FL)
8 2	Dion Sims	1 H	6-4	265	55	1 00	Michigan State
82	Brian Hartline	WR	6-2	199	27	2	Ohio State
84	Michael Egnew	밀	9-2	262	24	2	Missouri
90	A.J. Francis	DT	9-2	316	23	Œ	Maryland
91	Cameron Wake	DE	6-3	258	31	2	Penn State
8 8	John Denney	S =	6-5	255	32	0 1	Brigham Young
3 6	Jason Irushik	9 5	4-0	202	8 6	\ Ç	Onio Northern
9 Q	Randy Starks Dion Jordan	<u> </u>	ာ ဖ	360	3 8	2 0	Maryland
8 8	Paul Soliai	1 E	5 4	340	3 8		tab
8 8	Jared Odrick	5 6	6-5	302	25	- 4	Penn State

Blue Adams (Assistant Defensive Backs), Lou Anarumo (Defensive Backs), Charlie Bullen (Assistant Assistants:

Head Coach: Joe Philbin

Defensive line), Jeff Burns (Defensive Assistant), Dan Campbell (Tight Ends), David Corrao (Assistant Linebackes); Kein Coyle Defensive Coordinator), Beorge Exewats (Linebackers), Ben Johnson (Assistant Quarterbacks), Daren Kein (Head Strength and Conditioning), Marwan Maalouf (Assistant Special Teams), Phil McGeoghan (Assistant Wide Receivers), Jeff Nixon (Huming Backs), Ken O'Keele (Wide Receivers), Dave Pluka (Assistant Strength and Conditioning), Daren Rizzi (Special Teams Coordinator), Kasy Rodgers (Defensive Line),Mike Shemman (Offensive Coordinator), Zac Taylor (Quarterbacks), Jim Turner (Offensive Line),Mike Shemman (Offensive Line), Mike Shemman (Offensive Line)



	4.	5.	6.
INACTIVE	1	2	3.

#### **WEEK 16, 2013**

#### **National Football League Game Summary**

NFL Copyright © 2013 by The National Football League. All rights reserved. This summary and play-by-play is for the express purpose of assisting media in their coverage of the game; any other use of this material is prohibited without the written permission of the National Football League.

Updated: 12/22/2013

Date: Sunday, 12/22/2013 Miami Dolphins at Buffalo Bills Start Time: 1:02 PM EST

at Ralph Wilson Stadium, Orchard Park NY

— Game Day Weather –

Game Weather: Cloudy with mist Played Outdoors on Turf: A-Turf Titan

Temp: 41° F (5.0° C) Humidity: 79%, Wind: NW 8 mph

Outdoor Weather: Forecast: cloudy with showers, temps steady, winds 15-25 mph,

Wind Chill: 36

Officials -

Referee: Blakeman, Clete (34) Line Judge: Marinucci, Ron (107) Back Judge: Miles, Terrence (111) Umpire: DeFelice, Garth (53) Side Judge: Meyer, Greg (78) Replay Official: Creed, Dick

Head Linesman: Veteri, Tony (36)

Field Judge: Meslow, David (118)

- Lineups

		Miami Dolphins					<b>Buffalo Bills</b>	
	Offense		Defense			Offense		Defense
WR	82 B.Hartline	LE	91 C.Wake	WR	10	R.Woods	LDE 9	0 A.Branch
LT	78 B.McKinnie	DT	94 R.Starks	LT	77	C.Glenn	DT 9	5 K.Williams
LG	65 S.Brenner	DT	96 P.Soliai	LG	59	D.Legursky	DT 9	7 C.Bryant
С	51 M.Pouncey	RE	50 O.Vernon	С	70	E.Wood	RDE 9	4 M.Williams
RG	74 J.Jerry	LOLB	52 P.Wheeler	RG	60	K.Urbik	SLB 9	1 M.Lawson
RT	77 T.Clabo	MLB	59 D.Ellerbe	RT	79	E.Pears	MLB 5	0 K.Alonso
TE	42 C.Clay	ROLB	55 K.Misi	TE	85	L.Smith	DB 3	7 N.Robey
WR	11 M.Wallace	СВ	21 B.Grimes	WR	11	T.Graham	LCB 2	1 L.McKelvin
WR	18 R.Matthews	СВ	28 N.Carroll	QB	9	T.Lewis	RCB 2	4 S.Gilmore
QB	17 R.Tannehill	S	30 C.Clemons	RB	28	C.Spiller	SS 3	5 J.Leonhard
RB	26 L.Miller	S	20 R.Jones	FB	38	F.Summers	FS 3	1 J.Byrd

#### - Substitutions — Substitutions – Substitutions –

P 2 B.Fields, QB 8 Mat.Moore, K 9 C.Sturgis, WR 14 Mar.Moore, CB 22 J.Taylor, S 27 J.Wilson, CB 29 W.Davis, S 31 M.Thomas, RB 33 Dan.Thomas, RB 34 M.Thigpen, S 36 D.Jones, S 44 J.Kovacs, LB 45 A.Spitler, LB 53 J.Jenkins, LB 56 J.Freeny, G 75 N.Garner, DE 79 D.Shelby, TE 80 D.Sims, LS 92 J.Denney, LB 93 J.Trusnik, DE 95 D.Jordan, DT 98 J.Odrick

K 2 D.Carpenter, P 8 B.Moorman, WR 15 C.Hogan, RB 22 F.Jackson, FS 25 D.Searcy, FS 27 D.Williams, CB 33 R.Brooks, DB 36 J.Meeks, FB 48 E.Rodriguez, MLB 52 A.Moats, OLB 53 N.Bradham, DE 55 J.Hughes, LB 57 T.Powell, G 64 J.'Unga, LS 65 G.Sanborn, T 66 T.Welch, WR 81 M.Easley, TE 84 S.Chandler, WR 88 M.Goodwin, TE 89 C.Gragg, DT 96 S.Charles, DT 99 M.Dareus

Did Not Play

G 70 Dal.Thomas, TE 84 M.Egnew

QB 7 J.Tuel, TE 82 T.Moeaki

QB 7 P.Devlin, RB 23 M.Gillislee, CB 37 J.Brown, CB 41 C.Owens, G 62 D.Watkins, OL 66 D.Arkin, DT 90 A.Francis

Not Active -

QB 3 E.Manuel, WR 13 S.Johnson, SS 23 A.Williams, RB 42 R.Wingo, DB 44 B.Smith, G 62 M.Asper, G 73 A.McClain

— Not Active —

─ Field Goals (made ( ) & misse
---------------------------------

		D.Carpent	er		(45) (21)	(22) (26)	
		1	2	3	4	ОТ	Total
VISITOR:	Miami Dolphins	0	0	0	0	0	0
HOME:	Buffalo Bills	3	7	0	9	0	19

#### Scoring Plays

Team	Qtr	Time	Play Description (Extra Point) (Drive Info)	Visitor	Home
Bills	1	6:42	D.Carpenter 45 yd. Field Goal (6-68, 1:46)	0	3
Bills	2	13:18	F.Jackson 9 yd. run (D.Carpenter kick) (9-57, 4:47)	0	10
Bills	4	12:01	D.Carpenter 21 yd. Field Goal (19-92, 9:16)	0	13
Bills	4	6:43	D.Carpenter 22 yd. Field Goal (7-44, 3:48)	0	16
Bills	4	2:26	D.Carpenter 26 yd. Field Goal (4-9, 2:18)	0	19

Paid Attendance: 54,305 Time: 3:07

#### **Final Individual Statistics**

	Mi	ami D	olphi	ns									Buffa	lo Bill	s			
RUSHING			ATT	YDS	AVG		LG	TD	RUSH	IING				ATT	YDS	AVG	LG	TD
L.Miller			3	8	2.7		3	0	F.Jack	son				19	111	5.8	14	1
Dan.Thomas			9	6	0.7		2	0	C.Spill	er				20	77	3.9	23	0
									T.Lew	is				8	13	1.6	7	0
									F.Sum	mers				2	7	3.5	5	0
									T.Grał					1	-2	-2.0	-2	0
									M.Goo	dwin				1	-3	-3.0	-3	0
Total			12	14	1.2		3	0	Total					51	203	4.0	23	1
PASSING	ATT	СМР	YDS	SK/YD	TD	LG	IN	RT	PASS	ING		ATT	СМР	YDS	SK/YD	TD L	.G IN	RT
R.Tannehill	27	10	82	7/46	0	13	0	45.6	T.Lew	is		25	15	193	1/6	0 !	57 1	67.6
Mat.Moore	6	2	53	0/0	0	50	2	27.1										
Total	33	12	135	7/46	0	50	2	24.2	Total			25	15	193	1/6	0 !	57 1	67.6
PASS RECEIVING		TAR	REC	YDS	AVG		LG	TD	PASS	RECE	IVING		TAR	REC	YDS	AVG	LG	TD
M.Wallace		11	4	38	9.5		13	0	R.Woo	ods			5	3	70	23.3	57	0
C.Clay		7	4	32	8.0		13	0	C.Spill	er			4	3	26	8.7	12	0
B.Hartline		10	2	53	26.5		50	0	S.Chai	ndler			3	2	31	15.5	16	0
R.Matthews		2	1	9	9.0		9	0	T.Grah	nam			5	2	27	13.5	14	0
Dan.Thomas		2	1	3	3.0		3	0	C.Hog	an			3	2	8	4.0	4	0
									F.Jack	son			2	2	7	3.5	7	0
									L.Smit	:h			1	1	24	24.0	24	0
									M.Goo	dwin			1	0	0	0.0	0	0
									M.Eas	ley			1	0	0	0.0	0	0
Total		32	12	135	11.3		50	0	Total				25	15	193	12.9	57	0
INTERCEPTIONS			NO	YDS	AVG		LG	TD	INTE	RCEPT	TIONS			NO	YDS	AVG	LG	TD
N.Carroll			1	0	0.0		0	0	J.Leon					1	17	17.0	17	0
Tatal			1	0	0.0		0	0	L.McK	elvin				1	0	0.0	0	0
Total			1	0	0.0		0	0	Total					2	17	8.5	17	0
PUNTING	NO	YDS	AVG	NET	ТВ		N20	LG	PUNT			NO		AVG		ТВ	IN20	LG
B.Fields Total	10 10	501 501	50.1 50.1	46.1 46.1	2		6 6	74 74	B.Moo Total	rman		6	218 218	36.3 36.3		1 1	0	52 52
	10											Ü						
PUNT RETURNS		NO	YDS	AVG	FC		LG	TD	PUNT		IRNS		NO	YDS	AVG	FC	LG	TD
M.Thigpen		3	0	0.0	0		2	0	L.McK				4	0	0.0	0	7	0
[OUT OF BOUNDS]		2	0	0.0	0		0	0	[DOW	_			3	0	0.0	0	0	0
[TOUCHBACK]		1	0	0.0	0		0	0	[OUT		_		1	0	0.0	0	0	0
									-	CHBAC	K]		2	0	0.0	0	0	0
Total		3	0	0.0	0		2	0	Total				4	0	0.0	0	7	0
KICKOFF RETURNS		NO	YDS	AVG	FC		LG	TD	KICK	OFF R	ETURNS		NO	YDS	AVG	FC	LG	TD
M.Thigpen		3	75	25.0	0		30	0	[TOUC	CHBAC	K]		1	0	0.0	0	0	0
C.Clay		1	8	8.0	0		8	0										
A.Spitler		1	0	0.0	0		0	0										
[TOUCHBACK]		1	0	0.0	0		0	0										
Total		5	83	16.6	0		30	0	Total				0	0	0.0	0	0	0
Miami Dolphi	ns																	
FUMBLES				FUM	LOS	ST	OW	/N-REC	YDS	TD	FORCED	OPP	P-REC	YDS	TD	OUT-	BDS	
Mat.Moore				1		0		1	0	0	0		0	0	0		0	
M.Thigpen				1		0		1	0	0	0		0	0	0		0	
J.Odrick				0	)	0		0	0	0	1		0	0	0		0	
Mar.Moore				0	)	0		0	0	0	1		0	0	0		0	
Total				2	!	0		2	0	0	2		0	0	0		0	
Buffalo Bills																		
FUMBLES					LOS			/N-REC			FORCED		-REC	YDS	TD	OUT-		

#### **Final Individual Statistics**

L.McKelvin	2	0	1	0	0	0	0	0	0	0
C.Spiller	1	0	1	0	0	0	0	0	0	0
S.Gilmore	0	0	1	0	0	0	0	0	0	0
Total	3	0	3	0	0	0	0	0	0	0

#### **Final Team Statistics**

	Visitor Dolphins	Home Bills
TOTAL FIRST DOWNS	6	18
By Rushing	2	9
By Passing	4	8
By Penalty	0	1
THIRD DOWN EFFICIENCY	2-14-14%	7-19-37%
FOURTH DOWN EFFICIENCY	0-1-0%	0-0-0%
TOTAL NET YARDS	103	390
Total Offensive Plays (inc. times thrown passing)	52	77
Average gain per offensive play	2.0	5.1
NET YARDS RUSHING	14	203
Total Rushing Plays	12	51
Average gain per rushing play	1.2	4.0
Tackles for a loss-number and yards	2-4	3-6
NET YARDS PASSING	89	187
Times thrown - yards lost attempting to pass	7-46	1-6
Gross yards passing	135	193
PASS ATTEMPTS-COMPLETIONS-HAD INTERCEPTED	33-12-2	25-15-1
Avg gain per pass play (inc.# thrown passing)	2.2	7.2
KICKOFFS Number-In End Zone-Touchbacks	1-1-1	6-4-1
PUNTS Number and Average	10-50.1	6-36.3
Had Blocked	0	0
FGs - PATs Had Blocked	0-0	0-0
Net Punting Average	46.1	33.0
TOTAL RETURN YARDAGE (Not Including Kickoffs)	0	17
No. and Yards Punt Returns	3-0	4-0
No. and Yards Kickoff Returns	5-83	0-0
No. and Yards Interception Returns	1-0	2-17
PENALTIES Number and Yards	6-37	4-31
FUMBLES Number and Lost	2-0	3-0
TOUCHDOWNS	0	1
Rushing	0	1
Passing	0	0
EXTRA POINTS Made-Attempts	0-0	1-1
Kicking Made-Attempts	0-0	1-1
FIELD GOALS Made-Attempts	0-0	4-4
RED ZONE EFFICIENCY	0-0-0%	1-4-25%
GOAL TO GO EFFICIENCY	0-0-0%	1-2-50%
SAFETIES	0	0
FINAL SCORE	0	19
TIME OF POSSESSION	23:29	36:31

#### **Ball Possession And Drive Chart**

#### **Miami Dolphins**

#	Time Recd	Time Lost		How Ball Obtained	Drive Began	# Play	Yds Gain	Yds Pen	Net Yds	1st Down	Last Scrm	How Given Up
1	15:00	13:01	1:59	Kickoff	MIA 29	3	0	0	0	0	MIA 29	Punt
2	11:22	8:28	2:54	Punt	BUF 49	5	12	-5	7	1	BUF 42	Punt
3	6:42	5:38	1:04	Kickoff	MIA 24	3	6	0	6	0	MIA 30	Punt
4	4:10	3:05	1:05	Punt	MIA 20	3	-3	0	-3	0	MIA 17	Punt
5	13:18	10:33	2:45	Kickoff	MIA 20	3	4	-5	-1	0	MIA 19	Punt
6	6:38	1:12	5:26	Interception	MIA 26	10	31	0	31	3	BUF 43	Punt
7	0:45	0:02	0:43	Punt	MIA 43	3	6	0	6	0	MIA 49	Punt
8	12:02	10:28	1:34	Punt	MIA 20	3	-5	0	-5	0	MIA 15	Punt
9	8:36	6:17	2:19	Punt	MIA 34	5	11	0	11	1	MIA 45	Punt
10	12:01	10:31	1:30	Kickoff	MIA 12	4	46	-4	42	1	BUF 46	Interception
11	6:43	6:11	0:32	Kickoff	MIA 8	3	0	0	0	0	MIA 8	Punt
12	5:41	4:44	0:57	Punt	MIA 25	4	-8	0	-8	0	MIA 17	Downs
13	2:26	1:45	0:41	Kickoff	MIA 28	3	3	0	3	0	MIA 31	Interception

(340) Average MIA 26

#### **Buffalo Bills**

#	Time Recd	Time Lost		How Ball Obtained	Drive Began	# Play	Yds Gain	Yds Pen	Net Yds	1st Down	Last Scrm	How Given Up
1	13:01	11:22	1:39	Punt	BUF 21	6	15	0	15	1	BUF 36	Punt
2	8:28	6:42	1:46	Punt	BUF 5	6	68	0	68	1	MIA 27	Field Goal
3	5:38	4:10	1:28	Punt	BUF 19	3	9	0	9	0	BUF 28	Punt
4	3:05	13:18	4:47	Punt	BUF 43	9	62	-5	57	4	* MIA 9	Touchdown
5	10:33	6:38	3:55	Punt	BUF 14	8	50	-5	45	3	MIA 41	Interception
6	1:12	0:45	0:27	Punt	BUF 20	3	2	0	2	0	BUF 22	Punt
7	0:02	0:00	0:02	Punt	BUF 20	1	-1	0	-1	0	BUF 20	End of Half
8	15:00	12:02	2:58	Kickoff	BUF 20	6	28	0	28	1	BUF 48	Punt
9	10:28	8:36	1:52	Punt	BUF 18	3	16	-11	5	0	BUF 23	Punt
10	6:17	12:01	9:16	Punt	BUF 5	19	87	5	92	6	* MIA 3	Field Goal
11	10:31	6:43	3:48	Interception	MIA 48	7	44	0	44	2	* MIA 4	Field Goal
12	6:11	5:41	0:30	Punt	BUF 49	3	3	0	3	0	MIA 48	Punt
13	4:44	2:26	2:18	Downs	MIA 17	4	9	0	9	0	* MIA 8	Field Goal
14	1:45	0:00	1:45	Interception	BUF 34	3	-2	0	-2	0	BUF 33	End of Game

(403) Average BUF 29

<sup>\*</sup> inside opponent's 20

Time of	Possession by Quarter	1st	2nd	3rd	4th	ОТ	Total
Visitor	Miami Dolphins	7:02	8:54	3:53	3:40		23:29
Home	Buffalo Bills	7:58	6:06	11:07	11:20		36:31

**Kickoff Drive No.-Start Average**Dolphins: 6 - MIA 20
Bills: 1 - BUF 20

#### **Final Defensive Statistics**

Miami Dolphins			Re	egular	Defens	ive Pl	lays					S	pecial '	Team	ıs			Misc		
	TKL	AST	СОМВ	SK	/ YDS	TFL	Q	IN	PD	FF	FR	TKL	AST	FF	FR	BL	TKL	AST	FF	FR
P.Wheeler	8	6	14	0	0	0	0	0	0	0	0	0	0	0	0	0	0	0	0	0
R.Jones	7	3	10	0	0	0	0	0	0	0	0	0	0	0	0	0	0	0	0	0
D.Ellerbe	5	5	10	0	0	0	0	0	0	0	0	0	0	0	0	0	0	0	0	0
R.Starks	4	3	7	0	0	0	0	0	0	0	0	0	0	0	0	0	0	0	0	0
C.Clemons	4	3	7	0	0	1	0	0	0	0	0	0	0	0	0	0	0	0	0	0
N.Carroll	5	1	6	1	6	1	1	1	1	0	0	0	0	0	0	0	0	0	0	0
B.Grimes	5	1	6	0	0	0	0	0	0	0	0	0	0	0	0	0	0	0	0	0
K.Misi	1	5	6	0	0	1	0	0	0	0	0	0	0	0	0	0	0	0	0	0
O.Vernon	5	0	5	0	0	1	1	0	0	0	0	0	0	0	0	0	0	0	0	0
J.Odrick	4	1	5	0	0	0	0	0	0	1	0	0	0	0	0	0	0	0	0	0
P.Soliai	1	4	5	0	0	0	1	0	0	0	0	0	0	0	0	0	0	0	0	0
C.Wake	3	1	4	0	0	0	0	0	0	0	0	0	0	0	0	0	0	0	0	0
D.Jordan	3	1	4	0	0	0	0	0	0	0	0	0	0	0	0	0	0	0	0	0
J.Wilson	3	0	3	0	0	0	0	0	0	0	0	0	0	0	0	0	0	0	0	0
J.Jenkins	1	0	1	0	0	0	0	0	0	0	0	0	0	0	0	0	0	0	0	0
D.Shelby	1	0	1	0	0	0	0	0	0	0	0	0	0	0	0	0	0	0	0	0
J.Trusnik	0	1	1	0	0	0	0	0	0	0	0	1	0	0	0	0	0	0	0	0
Mat.Moore	0	1	1	0	0	0	0	0	0	0	0	0	0	0	0	0	0	0	0	1
Mar.Moore	0	0	0	0	0	0	0	0	0	0	0	2	1	1	0	0	1	0	0	0
D.Jones	0	0	0	0	0	0	0	0	0	0	0	1	1	0	0	0	0	0	0	0
J.Freeny	0	0	0	0	0	0	0	0	0	0	0	1	0	0	0	0	0	0	0	0
M.Thigpen	0	0	0	0	0	0	0	0	0	0	0	0	0	0	1	0	0	0	0	0
M.Wallace	0	0	0	0	0	0	0	0	0	0	0	0	0	0	0	0	1	0	0	0
Total	60	36	96	1	6	4	3	1	1	1	0	5	2	1	1	0	2	0	0	1

TKL = Tackle AST = Assist COMB = Combined QH=QB Hit IN = Interception PD = Pass Defense FF = Forced Fumble FR = Fumble Recovery

Buffalo Bills			R	egular	Defens	ive Pla	ays					S	pecial <sup>-</sup>	Team	S			Misc		
	TKL	AST	СОМВ	SK	/ YDS	TFL	QH	IN	PD	FF	FR	TKL	AST	FF	FR	BL	TKL	AST	FF	FR
K.Alonso	3	5	8	0	0	0	0	0	0	0	0	0	0	0	0	0	0	0	0	0
L.McKelvin	4	2	6	0	0	0	0	1	4	0	0	0	0	0	1	0	0	0	0	0
K.Williams	4	1	5	2	9	3	3	0	0	0	0	0	0	0	0	0	0	0	0	0
N.Robey	3	1	4	2	15	3	2	0	1	0	0	0	0	0	0	0	0	0	0	0
J.Leonhard	3	1	4	0	0	0	0	1	1	0	0	0	0	0	0	0	0	0	0	0
M.Dareus	3	0	3	0	0	0	1	0	0	0	0	0	0	0	0	0	0	0	0	0
S.Gilmore	3	0	3	0	0	0	0	0	3	0	0	0	0	0	1	0	0	0	0	0
N.Bradham	2	1	3	0	0	0	0	0	0	0	0	1	0	0	0	0	0	0	0	0
J.Byrd	2	0	2	0	0	0	0	0	0	0	0	0	0	0	0	0	0	0	0	0
A.Branch	0	2	2	0	0	0	0	0	0	0	0	0	0	0	0	0	0	0	0	0
J.Hughes	1	0	1	1	8	1	2	0	0	0	0	0	0	0	0	0	0	0	0	0
D.Searcy	1	0	1	1	5	1	1	0	1	0	0	0	0	0	0	0	0	0	0	0
M.Williams	1	0	1	1	9	1	1	0	0	0	0	0	0	0	0	0	0	0	0	0
C.Bryant	1	0	1	0	0	0	0	0	0	0	0	0	0	0	0	0	0	0	0	0
M.Lawson	0	1	1	0	0	0	0	0	0	0	0	0	0	0	0	0	0	0	0	0
S.Charles	0	1	1	0	0	0	0	0	0	0	0	0	0	0	0	0	0	0	0	0
T.Powell	0	0	0	0	0	0	0	0	0	0	0	2	0	0	0	0	0	0	0	0
M.Easley	0	0	0	0	0	0	0	0	0	0	0	1	1	0	0	0	1	0	0	0
R.Brooks	0	0	0	0	0	0	0	0	0	0	0	1	1	0	0	0	0	0	0	0
C.Hogan	0	0	0	0	0	0	0	0	0	0	0	1	0	0	0	0	0	0	0	0
D.Carpenter	0	0	0	0	0	0	0	0	0	0	0	1	0	0	0	0	0	0	0	0
C.Spiller	0	0	0	0	0	0	0	0	0	0	0	0	0	0	0	0	0	0	0	1
Total	31	15	46	7	46	9	10	2	10	0	0	7	2	0	2	0	1	0	0	1

#### **First Half Summary**

PERIOD SCORES

17

Total

73

8.1

13

TIME OF POSSESSION

		Scoring Plays —	
Bills	3 7 = 10	Bills	14:04
Dolphins	0 0 = 0	Dolphins	15:56

Team	Qtr	Time	Play Description (Extra Point) (Drive Info)	Visitor	Home
Bills	1	6:42	D.Carpenter 45 yd. Field Goal (6-68, 1:46)	0	3
Bills	2	13:18	F.Jackson 9 yd. run (D.Carpenter kick) (9-57, 4:47)	0	10

	Miami Dolphins	Buffalo Bills
TOTAL FIRST DOWNS	4	9
First Downs Rushing-Passing-by Penalty	1 - 3 - 0	4 - 5 - 0
THIRD DOWN EFFICIENCY	1-8-13%	4-8-50%
TOTAL NET YARDS	56	205
Total Offensive Plays	30	35
NET YARDS RUSHING	9	62
NET YARDS PASSING	47	143
Gross Yards Passing	73	143
Times thrown-yards lost attempting to pass	4-26	0-0
Pass Attempts-Completions-Had Intercepted	17 - 9 - 0	18 - 10 - 1
Punts-Number and Average	7 - 47.7	3 - 33.3
Penalties-Number and Yards	3 - 20	3 - 20
Fumbles-Number and Lost	0 - 0	1 - 0
Red Zone Efficiency	0-0-0%	1-1-100%
Average Drive Start	MIA 30	BUF 20

	N	1iami C	olphin	ıs							Buffalo	Bills					
RUSHING			ATT	YDS	AVC	3	LG	TD	RUSHING			ATT	YDS	AV	G	LG	TD
L.Miller			2	5	2.	5	3	0	F.Jackson			8	48	6.	0	14	1
Dan.Thomas			7	4	0.0	6	2	0	C.Spiller			7	18	2.	6	9	0
									T.Lewis			1	-1	-1.	0	-1	0
									M.Goodwin			1	-3	-3.	0	-3	0
Total			9	9	1.0	0	3	0	Total			17	62	3.	6	14	1
PASSING	ATT	СМР	YDS	SK/YD	TD	LG	IN	RT	PASSING	ATT	СМР	YDS	SK/YD	TD	LG	IN	RT
R.Tannehill	17	9	73	4/26	0	13	0	64.1	T.Lewis	18	10	143	0/0	0	57	1	58.3
Total	17	9	73	4/26	0	13	0	64.1	Total	18	10	143	0/0	0	57	1	58.3
PASS RECEIVING		TAR	REC	YDS	AVC	3	LG	TD	PASS RECEIVING		TAR	REC	YDS	AV	G	LG	TD
M.Wallace		7	4	38	9.!	5	13	0	R.Woods		5	3	70	23.	3	57	0
C.Clay		4	4	32	8.0	0	13	0	C.Spiller		3	2	14	7.	0	11	0
Dan.Thomas		1	1	3	3.0	0	3	0	F.Jackson		2	2	7	3.	5	7	0
B.Hartline		5	0	0	0.0	0	0	0	L.Smith		1	1	24	24.	0	24	0
									S.Chandler		1	1	15	15.	0	15	0
									T.Graham		3	1	13	13.	0	13	0
									M.Easley		1	0	0	0.	0	0	0

Miami Dolphins			Re	egular	Defens	ive Pl	ays					Spe	ecial Te	ams				Misc		
	TKL	AST	СОМВ	SK	/ YDS	TFL	Q	IN	PD	FF	FR	TKL	AST	FF	FR	BL	TKL	AST	FF	FR
P.Wheeler	6	2	8	0	0	0	0	0	0	0	0	0	0	0	0	0	0	0	0	0
B.Grimes	3	1	4	0	0	0	0	0	0	0	0	0	0	0	0	0	0	0	0	0
R.Jones	2	2	4	0	0	0	0	0	0	0	0	0	0	0	0	0	0	0	0	0
K.Misi	1	3	4	0	0	1	0	0	0	0	0	0	0	0	0	0	0	0	0	0
Total	12	8	20	0	0	1	0	0	0	0	0	0	0	0	0	0	0	0	0	0

0

M.Goodwin

C.Hogan

Total

1

1

18

0

0

10

0

0

143

0.0

0.0

14.3

0

0

57

0

0

0

#### **First Half Summary**

<b>Buffalo Bills</b>			Re	egular	Defens	ive Pla	iys					S	pecial	Team	ıs			Misc		
	TKL	AST	СОМВ	SK	/ YDS	TFL (	QН	IN	PD	FF	FR	TKL	AST	FF	FR	BL	TKL	AST	FF	FR
L.McKelvin	4	2	6	0	0	0	0	0	2	0	0	0	0	0	0	0	0	0	0	0
K.Alonso	2	4	6	0	0	0	0	0	0	0	0	0	0	0	0	0	0	0	0	0
K.Williams	3	1	4	1	5	2	2	0	0	0	0	0	0	0	0	0	0	0	0	0
J.Leonhard	3	0	3	0	0	0	0	0	0	0	0	0	0	0	0	0	0	0	0	0
Total	12	7	19	1	5	2	2	0	2	0	0	0	0	0	0	0	0	0	0	0

**First Quarter Play By Play** 12/22/2013

BUF wins the coin toss and elects to defer. MIA elects to Receive, and BUF elects to defend the south goal.

D.Carpenter kicks 66 yards from BUF 35 to MIA -1. M.Thigpen to MIA 29 for 30 yards (T.Powell).

Miomi Dolphing	of 15.00	(1st play from	scrimmage 14:54)

	1-10-MIA 29	(14:54) (Shotgun) L.Miller up the middle to MIA 31 for 2 yards (C.Bryant, A.Branch).
	2-8-MIA 31	(14:23) (Shotgun) R.Tannehill pass short left to C.Clay to MIA 34 for 3 yards (S.Gilmore). Caught in flat at MIA 34.
	3-5-MIA 34	(13:44) (Shotgun) R.Tannehill sacked at MIA 29 for -5 yards (D.Searcy).
	4-10-MIA 29	(13:11) B.Fields punts 52 yards to BUF 19, Center-J.Denney. L.McKelvin to BUF 19 for no gain (Mar.Moore). FUMBLES (Mar.Moore), recovered by BUF-S.Gilmore at BUF 21. S.Gilmore to BUF 21 for no gain (D.Jones).
3ι	ıffalo Bills at 13:01	

#### Bu

1-10-BUF 21	(13:01) C.Spiller right guard to BUF 25 for 4 yards (C.Wake, R.Jones).	
2-6-BUF 25	(12:36) (No Huddle, Shotgun) T.Lewis pass incomplete short left to R.Woods [O.Vernon]. Overthrown, receiver at BUF 35.	
3-6-BUF 25	(12:32) (Shotgun) F.Jackson right guard to BUF 34 for 9 yards (R.Jones, P.Wheeler).	R1
<u>1-10-BUF 34</u>	(12:05) (No Huddle, Shotgun) C.Spiller left guard to BUF 36 for 2 yards (R.Starks).	
2-8-BUF 36	(11:37) (No Huddle, Shotgun) T.Lewis pass incomplete short left to C.Spiller. Thrown wide of receiver at BUF 30.	

(11:33) (No Huddle, Shotgun) T.Lewis pass incomplete deep right to T.Graham. Overthrown, receiver along sideline at MIA 38.

#### (11:29) B.Moorman punts 13 yards to BUF 49, Center-G.Sanborn, out of bounds. 4-8-BUF 36

#### Miami Dolphins at 11:22

3-8-BUF 36

(11:22) (Shotgun) Dan.Thomas right guard to BUF 47 for 2 yards (J.Leonhard, K.Alonso).	
(10:43) (Shotgun) R.Tannehill pass short middle to C.Clay to BUF 34 for 13 yards (J.Leonhard, K.Alonso). Caught at BUF 39, slanting from right.	P1
(10:00) (Shotgun) Dan. Thomas up the middle to BUF 32 for 2 yards (K.Alonso).	
(9:17) (Shotgun) R.Tannehill pass incomplete short right to M.Wallace (N.Robey). Receiver and coverage at BUF 36.	
(9:06) (Shotgun) PENALTY on MIA-R.Tannehill, Delay of Game, 5 yards, enforced at BUF 32 - No Play.	
(9:06) (Shotgun) R.Tannehill sacked at BUF 42 for -5 yards (K.Williams).	
(8:37) B.Fields punts 37 yards to BUF 5, Center-J.Denney, downed by MIA-J.Wilson.	
	(10:43) (Shotgun) R.Tannehill pass short middle to C.Clay to BUF 34 for 13 yards (J.Leonhard, K.Alonso). Caught at BUF 39, slanting from right. (10:00) (Shotgun) Dan.Thomas up the middle to BUF 32 for 2 yards (K.Alonso). (9:17) (Shotgun) R.Tannehill pass incomplete short right to M.Wallace (N.Robey). Receiver and coverage at BUF 36. (9:06) (Shotgun) PENALTY on MIA-R.Tannehill, Delay of Game, 5 yards, enforced at BUF 32 - No Play. (9:06) (Shotgun) R.Tannehill sacked at BUF 42 for -5 yards (K.Williams).

#### **Buffalo Bills at 8:28**

1-10-BUF 5	(8:28) F.Jackson left guard to BUF 10 for 5 yards (P.Wheeler, P.Soliai).	
2-5-BUF 10	(8:01) (No Huddle) T.Lewis pass deep left to R.Woods to MIA 33 for 57 yards (N.Carroll). Caught along sideline at BUF 47. Review related to forward progress after catch.  Miami challenged the runner was in bounds ruling, and the play was Upheld. (Timeout #1.)	I
1-10-MIA 33	(7:24) F.Jackson right tackle to MIA 27 for 6 yards (B.Grimes, J.Odrick).	
2-4-MIA 27	(6:56) (No Huddle) T.Lewis pass incomplete deep right to T.Graham. Overthrown, receiver in front corner of end zone.	
3-4-MIA 27	(6:51) (No Huddle, Shotgun) T.Lewis pass incomplete deep left to C.Hogan. Overthrown, receiver at MIA 5.	
4-4-MIA 27	(6:47) D.Carpenter 45 yard field goal is GOOD, Center-G.Sanborn, Holder-B.Moorman.	

P2

#### MIA 0 BUF 3, 6 plays, 68 yards, 1:46 drive, 8:18 elapsed

D.Carpenter kicks 67 yards from BUF 35 to MIA -2. M.Thigpen to MIA 24 for 26 yards (T.Powell, M.Easley).

#### Miami Dolphins at 6:42, (1st play from scrimmage 6:36)

4 40 5777 40	(7.00) The state of the state o
Buffalo Bills at 5:38	
4-4-MIA 30	(5:49) B.Fields punts 47 yards to BUF 23, Center-J.Denney. L.McKelvin to BUF 19 for -4 yards (Mar.Moore).
3-4-MIA 30	(5:54) (Shotgun) R.Tannehill pass incomplete short right to B.Hartline. Thrown wide of receiver at MIA 33.
2-4-MIA 30	(6:02) (Shotgun) R.Tannehill pass incomplete short right to B.Hartline. Ball bobbled in bounds, along sideline at MIA 43.
1-10-MIA 24	$(6:36)\ R. Tannehill\ pass\ short\ right\ to\ M. Wallace\ pushed\ ob\ at\ MIA\ 30\ for\ 6\ yards\ (L.McKelvin)\ [K.Williams].\ Caught\ near\ sideline\ at\ MIA\ 30.$

#### Bı

1-10-BUF 19	(5:38) T.Lewis pass incomplete deep middle to M.Goodwin. Overthrown, receiver at MIA 35.
2-10-BUF 19	(5:31) (No Huddle) C.Spiller left end pushed ob at BUF 28 for 9 yards (R.Jones).
3-1-BUF 28	(5:07) F.Jackson up the middle to BUF 28 for no gain (P.Wheeler, K.Misi). Measurement = fourth down.
	Timeout #1 by BUF at 04:22.
4-1-BUF 28	(4:22) B.Moorman punts 50 yards to MIA 22, Center-G.Sanborn. M.Thigpen to MIA 20 for -2 yards (N.Bradham, R.Brooks).

#### Miami Dolphins at 4:10

1-10-MIA 20	(4:10) (Shotgun) Dan.Thomas right guard to MIA 17 for -3 yards (K.Williams).
2-13-MIA 17	(3:28) (Shotgun) R.Tannehill pass incomplete short right to M.Wallace (L.McKelvin). Receiver and coverage along sideline at MIA 29.
3-13-MIA 17	(3:23) (Shotgun) R.Tannehill pass incomplete deep left to B.Hartline. Dropped, along sideline at MIA 42.
4-13-MIA 17	(3:16) B.Fields punts 37 yards to BUF 46, Center-J.Denney. L.McKelvin to BUF 43 for -3 yards (J.Freeny, D.Jones).

#### **Buffalo Bills at 3:05**

	Training to During to During the Printer of the Pri	
1-10-BUF 43	(3:05) M.Goodwin left end to BUF 40 for -3 yards (K.Misi). BUF-M.Goodwin was injured during the play. He is Out. End-around, handoff from T.Lewis. M.Goodwin assisted off.	
2-13-BUF 40	(2:48) T.Lewis pass deep right to L.Smith to MIA 36 for 24 yards (P.Wheeler). Caught at MIA 40, slanting slghtly from middle.	P3
<u>1-10-MIA 36</u>	(2:15) (No Huddle) C.Spiller left tackle to MIA 33 for 3 yards (P.Wheeler, C.Clemons).	
2-7-MIA 33	(1:36) (Shotgun) T.Lewis pass short left to C.Spiller pushed ob at MIA 30 for 3 yards (P.Wheeler). Flat pass, caught at MIA 37.	
3-4-MIA 30	(1:00) (No Huddle, Shotgun) F.Jackson left tackle to MIA 17 for 13 yards (R.Jones).	
	PENALTY on BUF-C.Hogan, Illegal Motion, 5 yards, enforced at MIA 30 - No Play.	
3-9-MIA 35	(:32) (Shotgun) T.Lewis pass short left to S.Chandler to MIA 20 for 15 yards (P.Wheeler; D.Ellerbe). Caught at MIA 25.	P4
	End of quarter - 1.48 pm	

END OF QUARTER		Time First Downs		Time First Downs Efficiencies			encies	;	
	Score	Poss	R	P	$\mathbf{X}$	T	3 Down	4 Down	
Miami Dolphins	0	7:02	0	1	0	1	0/4	0/0	
Buffalo Bills	3	7:58	1	3	0	4	2/5	0/0	

Second Quarter **Play By Play** 12/22/2013

Buffalo Bills continued. 1-10-MIA 20 (15:00) T.Lewis pass short right to R.Woods pushed ob at MIA 18 for 2 yards (B.Grimes). WR screen, caught along sideline at MIA 20. 2-8-MIA 18 (14:28) (No Huddle, Shotgun) T.Lewis pass short right to F.Jackson to MIA 11 for 7 yards (P.Soliai; B.Grimes). Screen pass, caught at MIA 23.

 $(13:22)\ (No\ Huddle, Shotgun)\ F. Jackson\ up\ the\ middle\ for\ 9\ yards,\ TOUCHDOWN.$ 1-9-MIA 9 R6

**R5** 

R9

P4

D.Carpenter extra point is GOOD, Center-G.Sanborn, Holder-B.Moorman.

(13:54) (Shotgun) F.Jackson left guard to MIA 9 for 2 yards (O.Vernon, K.Misi).

#### MIA 0 BUF 10, 9 plays, 57 yards, 4:47 drive, 1:42 elapsed

D.Carpenter kicks 70 yards from BUF 35 to MIA -5. M.Thigpen, Touchback.

Miami	Dob	nhine	at	13.	18
инаши	$\nu$	omns	aı	LJ.	. 10

3-1-MIA 11

1-10-MIA 20	(13:18) (Shotgun) R.Tannehill pass short right to M.Wallace to MIA 30 for 10 yards (L.McKelvin) [K.Williams]. Caught in flat at MIA 30.
	PENALTY on MIA-S.Brenner, Offensive Holding, 10 yards, enforced at MIA 20 - No Play.
1-20-MIA 10	(12:46) (Shotgun) R.Tannehill pass short right to C.Clay pushed ob at MIA 20 for 10 yards (J.Leonhard). Out-pattern, caught at MIA 10.
2-10-MIA 20	(12:08) (Shotgun) R.Tannehill pass incomplete short middle to C.Clay. Overthrown, receiver at MIA 33.
	PENALTY on BUF-M.Williams, Defensive Offside, 5 yards, enforced at MIA 20 - No Play.

2-5-MIA 25 (12:04) (Shotgun) L.Miller left guard to MIA 28 for 3 yards (L.McKelvin, N.Robey).

4-11-MIA 19 (10:46) B.Fields punts 67 yards to BUF 14, Center-J.Denney, downed by MIA-Mar.Moore.

(11:21) (Shotgun) R. Tannehill sacked at MIA 19 for -9 yards (M. Williams).

#### **Buffalo Bills at 10:33**

3-2-MIA 28

1-10-BUF 14	(10:33) PENALTY on MIA-J.Odrick, Neutral Zone Infraction, 5 yards, enforced at BUF 14 - No Play.	
1-5-BUF 19	(10:33) C.Spiller right guard to BUF 20 for 1 yard (J.Odrick, R.Starks).	
2-4-BUF 20	(9:53) T.Lewis pass incomplete deep middle to R.Woods. Thrown wide of receiver at BUF 38, crossing from right.	
3-4-BUF 20	(9:47) (Shotgun) T.Lewis pass short right to R.Woods to BUF 31 for 11 yards (B.Grimes). Caught at BUF 27, slanting to middle.	P7
1_10_RUE 31	(0.23) (No Huddle Shotgun) T Lewis corambles up the middle to RUE 35 for 4 yards (R Jones)	

(9:23) (No Huddle, Shotgun) T.Lewis scrambles up the middle to BUF 35 for 4 yards (R.Jones). 1-10-BUF 31 PENALTY on BUF-E. Wood, Offensive Holding, 10 yards, enforced at BUF 31 - No Play.

(8:58) (No Huddle, Shotgun) T.Lewis pass short right to C.Spiller pushed ob at BUF 32 for 11 yards (J.Jenkins). Screen pass, caught at BUF 19. 1-20-BUF 21

2-9-BUF 32 (8:25) (No Huddle, Shotgun) T.Lewis pass short left to T.Graham to BUF 45 for 13 yards (N.Carroll). Caught in flat at BUF 41. P8

(7:18) (No Huddle, Shotgun) T.Lewis pass short left to F.Jackson to MIA 41 for no gain (P.Wheeler, R.Jones). Screen pass, caught at MIA 43.

1-10-BUF 45 (7:48) (Shotgun) F.Jackson up the middle to MIA 41 for 14 yards (D.Jordan, Mat.Moore).

2-10-MIA 41 (6:44) (No Huddle, Shotgun) T.Lewis pass short left intended for M.Easley INTERCEPTED by N.Carroll [P.Soliai] at MIA 26. N.Carroll to MIA

26 for no gain (M.Easley). Thrown under pressure, receiver overthrown.

#### Miami Dolphins at 6:38

1-10-MIA 41

1-10-MIA 26	(6:38) (Shotgun) R.Tannehill pass short left to M.Wallace to MIA 33 for 7 yards (J.Byrd). Caught at MIA 32.	
2-3-MIA 33	(5:57) (Shotgun) Dan. Thomas left tackle to MIA 35 for 2 yards (M.Dareus, K.Alonso). Measurement = third down.	
3-1-MIA 35	(5:22) Dan.Thomas up the middle to MIA 36 for 1 yard (K.Williams, N.Bradham).	R2
<u>1-10-MIA 36</u>	(4:41) R.Tannehill pass incomplete short left to B.Hartline. Thrown wide of receiver, near sideline at MIA 40.	
2-10-MIA 36	(4:38) (Shotgun) R.Tannehill pass short right to M.Wallace pushed ob at MIA 48 for 12 yards (L.McKelvin, M.Lawson). Caught at MIA 40.	Р3
1 10 3 55 4 40	(4.04) (71 - 1.15	

1-10-MIA 48 (4:01) (Shotgun) Dan. Thomas up the middle to MIA 49 for 1 yard (M.Dareus, K.Williams).

2-9-MIA 49 (3:23) (Shotgun) R.Tannehill pass short right to M.Wallace to BUF 38 for 13 yards (L.McKelvin, K.Alonso). Caught near sideline at BUF 41.

1-10-BUF 38 (2:42) (Shotgun) R.Tannehill pass short right to Dan. Thomas to BUF 35 for 3 yards (J.Byrd, L.McKelvin). Screen pass, caught at BUF 40.

2-7-BUF 35 (2:10) Dan. Thomas up the middle to BUF 36 for -1 yards (N.Robey).

#### Two-Minute Warning

3-8-BUF 36 (2:00) (Shotgun) R.Tannehill sacked at BUF 43 for -7 yards (N.Robey).

4-15-BUF 43 (1:23) B.Fields punts 43 yards to end zone, Center-J.Denney, Touchback. Kick into end zone.

#### **Buffalo Bills at 1:12**

1-10-BUF 20 (1:12) (Shotgun) F.Jackson up the middle to BUF 23 for 3 yards (R.Starks, K.Misi).

Timeout #2 by MIA at 01:05.

2-7-BUF 23 (1:05) (Shotgun) C.Spiller up the middle to BUF 23 for no gain (C.Wake).

Timeout #3 by MIA at 00:59.

3-7-BUF 23 (:59) (Shotgun) C.Spiller left end pushed ob at BUF 22 for -1 yards (O.Vernon, N.Carroll).

4-8-BUF 22 (:53) B.Moorman punts 37 yards to MIA 41, Center-G.Sanborn. M.Thigpen to MIA 43 for 2 yards (R.Brooks).

#### Miami Dolphins at 0:45

1-10-MIA 43	(:45) (Shotgun) R.Tannehill pass short right to C.Clay to MIA 49 for 6 yards (K.Alonso, L.McKelvin). Caught near sideline at MIA 45.
2-4-MIA 49	(:22) (No Huddle, Shotgun) R.Tannehill pass incomplete deep right to M.Wallace (L.McKelvin). Receiver and coverage near sideline at BUF 16.
3-4-MIA 49	(:16) (Shotgun) R.Tannehill pass incomplete deep left to B.Hartline (S.Gilmore). Receiver and coverage along sideline at BUF 35.
4-4-MIA 49	(:10) B.Fields punts 51 yards to end zone, Center-J.Denney, Touchback. Kick into end zone.

Buffalo Bills at 0:02

1-10-BUF 20 (:02) T.Lewis kneels to BUF 19 for -1 yards.

End of half - 2.31 pm

END OF QUARTER	OF QUARTER		First Downs				Efficiencies		
	Score	Poss	R	P	$\mathbf{X}$	T	3 Down	4 Down	
Miami Dolphins	0	8:54	1	2	0	3	1/4	0/0	
Buffalo Bills	10	6:06	3	2	0	5	2/3	0/0	

**Third Quarter Play By Play** 12/22/2013

BUF elects to Receive, and MIA elects to defend the South goal.

no gain (M.Easley).

C.Sturgis kicks 65 yards from MIA 35 to end zone, Touchback. Kick through end zone.

Ruffalo	Rills	at	15:00	

	1-10-BUF 20	(15:00) C.Spiller left guard to BUF 26 for 6 yards (P.Wheeler, C.Clemons).	
	2-4-BUF 26	(14:21) (No Huddle) C.Spiller left tackle to BUF 27 for 1 yard (D.Ellerbe, K.Misi).	
	3-3-BUF 27	(13:44) (No Huddle, Shotgun) T.Lewis pass short left to T.Graham pushed ob at BUF 41 for 14 yards (N.Carroll). Caught near sideline at BUF 41. P10	0
	<u>1-10-BUF 41</u>	(13:19) (No Huddle) T.Lewis sacked at BUF 35 for -6 yards (N.Carroll). MIA-N.Carroll was injured during the play. N.Carroll walks oiff.	
	2-16-BUF 35	(12:52) F.Jackson up the middle to BUF 48 for 13 yards (R.Jones, C.Clemons).	
	3-3-BUF 48	(12:14) (No Huddle, Shotgun) T.Lewis pass incomplete short left to T.Graham. Thrown wide of receiver, near sideline at MIA 43.	
	4-3-BUF 48	(12:10) B.Moorman punts 52 yards to end zone, Center-G.Sanborn, Touchback. Kick into end zone.	
M	iami Dolphins at 1	2:02	
	1-10-MIA 20	(12:02) L.Miller up the middle to MIA 23 for 3 yards (N.Bradham, A.Branch).	

#### M

2-7-MIA 23	(11:21) R.Tannehill sacked at MIA 15 for -8 yards (J.Hughes).
3-15-MIA 15	(10:47) (Shotgun) R.Tannehill pass incomplete short left to B.Hartline (S.Gilmore). Receiver and coverage at MIA 20, slanting to middle.
4-15-MIA 15	(10:42) B.Fields punts 56 yards to BUF 29, Center-J.Denney. L.McKelvin MUFFS catch, and recovers at BUF 11. L.McKelvin to BUF 18 for 7 yards (J.Trusnik, Mar.Moore). Punt credited to point of recovery (BUF 11, 74 yds.). Punt is 2nd longest in MIA history

#### **Buffalo Bills at 10:28**

1-10-BUF 18	(10:28) C.Spiller left guard to BUF 18 for no gain (J.Odrick, P.Soliai).
2-10-BUF 18	(9:57) F.Jackson up the middle to BUF 22 for 4 yards (P.Soliai, D.Ellerbe).
	PENALTY on BUF-R.Woods, Disqualification, 11 yards, enforced at BUF 22. Per referee, R.Woods threw punch, flagged for unnecessary roughness.
3-17-BUF 11	(9:30) T.Lewis pass short right to C.Spiller to BUF 23 for 12 yards (R.Jones). Screen pass, caught at BUF 6.
4-5-BUF 23	(8:44) B.Moorman punts 43 yards to MIA 34. Center-G.Sanborn, M.Thignen MUFFS catch, and recovers at MIA 34. M.Thignen to MIA 34 fr

#### Miami Dolphins at 8:36

1-10-MIA 34	(8:36) (Shotgun) R.Tannehill pass short left to R.Matthews to MIA 43 for 9 yards (K.Alonso, J.Leonhard). Caught in flat at MIA 34.
2-1-MIA 43	(8:00) (Shotgun) Dan.Thomas up the middle to MIA 45 for 2 yards (M.Dareus, K.Alonso).
<u>1-10-MIA 45</u>	(7:24) R.Tannehill pass incomplete short left to B.Hartline (S.Gilmore). Receiver and coverage at BUF 40, slanting to middle.
2-10-MIA 45	(7:18) Dan.Thomas left end to MIA 45 for no gain (N.Bradham, S.Charles).
3-10-MIA 45	(6:33) (Shotgun) R.Tannehill pass incomplete short left to B.Hartline. Overthrown, receiver along sideline at BUF 41. Pressure on QB: N.Robey.
4-10-MIA 45	(6:28) B.Fields punts 50 yards to BUF 5, Center-J.Denney, downed by MIA-J.Denney.

R5

#### **Buffalo Bills at 6:17**

2-8-MIA 38

1-10-BUF 5	(6:17) C.Spiller left tackle pushed ob at BUF 6 for 1 yard (N.Carroll).	
2-9-BUF 6	(5:50) C.Spiller up the middle to BUF 8 for 2 yards (O.Vernon, P.Wheeler).	
	Penalty on BUF-E.Wood, Offensive Holding, declined.	
3-7-BUF 8	(5:21) (Shotgun) T.Lewis scrambles up the middle to BUF 10 for 2 yards (R.Starks).	
	PENALTY on MIA-P. Wheeler, Illegal Use of Hands, 5 yards, enforced at BUF 10.	X11
1-10-BUF 15	(4:39) (Shotgun) T.Lewis pass short left to C.Hogan to BUF 19 for 4 yards (J.Wilson). Caught near sideline at BUF 16.	
2-6-BUF 19	(4:14) (No Huddle, Shotgun) T.Lewis right guard to BUF 26 for 7 yards (C.Clemons).	R12
1-10-BUF 26	(3:39) (No Huddle, Shotgun) C.Spiller left guard to BUF 28 for 2 yards (J.Wilson, R.Starks).	
2-8-BUF 28	(3:11) (No Huddle, Shotgun) C.Spiller left end pushed ob at BUF 32 for 4 yards (P.Wheeler).	
3-4-BUF 32	(2:37) (No Huddle, Shotgun) T.Lewis pass short middle to C.Hogan to BUF 36 for 4 yards (B.Grimes). Caught in coverage at BUF 36.	P13
1-10-BUF 36	(1:59) (No Huddle, Shotgun) F.Jackson up the middle to BUF 44 for 8 yards (C.Clemons, C.Wake).	
2-2-BUF 44	(1:19) (No Huddle, Shotgun) T.Lewis pass short middle to S.Chandler to MIA 40 for 16 yards (C.Clemons, R.Jones). Caught at MIA 49.	P14
<u>1-10-MIA 40</u>	(:49) (No Huddle, Shotgun) T.Lewis up the middle to MIA 38 for 2 yards (D.Jordan).	

End of quarter - 3.16 pm

END OF QUARTER		Time	F	First Downs			Efficiencies	
	Score	Poss	R	P	X	T	3 Down	4 Down
Miami Dolphins	0	3:53	1	0	0	1	0/2	0/0
Buffalo Bills	10	11:07	1	3	1	5	2/5	0/0

(:19) (No Huddle, Shotgun) T.Lewis scrambles right guard to MIA 33 for 5 yards (D.Jordan).

Miami Dolphins vs Buffalo Bills at Ralph Wilson Stadium Fourth Quarter **Play By Play** 12/22/2013 Buffalo Bills continued. (15:00) (Shotgun) F.Jackson right guard to MIA 27 for 6 yards (O.Vernon, D.Ellerbe). 3-3-MIA 33 R15 1-10-MIA 27 (14:30) (No Huddle, Shotgun) F.Jackson up the middle to MIA 21 for 6 yards (O.Vernon). 2-4-MIA 21 (13:57) (No Huddle, Shotgun) F.Jackson left tackle to MIA 8 for 13 yards (J.Wilson, P.Wheeler). R16 (13:18) (No Huddle, Shotgun) C.Spiller up the middle to MIA 5 for 3 yards (R.Jones, R.Starks). 1-8-MIA 8 2-5-MIA 5 (12:40) F.Jackson up the middle to MIA 3 for 2 yards (D.Shelby). 3-3-MIA 3 (12:06) T.Lewis pass incomplete short left to S.Chandler. Overthrown, receiver at goal line. 4-3-MIA 3 (12:03) D.Carpenter 21 yard field goal is GOOD, Center-G.Sanborn, Holder-B.Moorman. MIA 0 BUF 13, 19 plays, 92 yards, 1 penalty, 9:16 drive, 2:59 elapsed D.Carpenter kicks 61 yards from BUF 35 to MIA 4. C.Clay to MIA 12 for 8 yards (C.Hogan). Miami Dolphins at 12:01, (1st play from scrimmage 11:56) 1-10-MIA 12 (11:56) (Shotgun) R.Tannehill sacked at MIA 8 for -4 yards (K.Williams). MIA-R.Tannehill was injured during the play. His return is Questionable. Penalty on MIA-B.McKinnie, Unnecessary Roughness, declined. 2-14-MIA 8 (11:30) Mat.Moore in at QB. (Shotgun) Mat.Moore pass incomplete deep left to R.Matthews. Ball off receivers fingers, along sideline at MIA 25. 3-14-MIA 8 (11:26) (Shotgun) PENALTY on MIA-J.Jerry, False Start, 4 yards, enforced at MIA 8 - No Play. (11:25) (Shotgun) Mat.Moore pass deep left to B.Hartline to BUF 46 for 50 yards (S.Gilmore). Caught near sideline at MIA 41. 3-18-MIA 4 P6 1-10-BUF 46 (10:40) (Shotgun) Mat. Moore pass short middle intended for C.Clay INTERCEPTED by J.Leonhard at BUF 35. J.Leonhard to MIA 48 for 17 yards (Mar.Moore). **Buffalo Bills at 10:31** 1-10-MIA 48 (10:31) (Shotgun) C.Spiller up the middle pushed ob at MIA 25 for 23 yards (B.Grimes). R17 (9:52) (Shotgun) C.Spiller right guard to MIA 20 for 5 yards (D.Ellerbe, K.Misi). 1-10-MIA 25 2-5-MIA 20 (9:09) (Shotgun) C.Spiller right tackle pushed ob at MIA 13 for 7 yards (D.Ellerbe). R18 (8:33) (Shotgun) F.Jackson left guard to MIA 7 for 6 yards (C.Wake, D.Ellerbe). 1-10-MIA 13 2-4-MIA 7 (8:07) (Shotgun) F.Jackson up the middle to MIA 5 for 2 yards (D.Ellerbe, J.Trusnik). 3-2-MIA 5 (7:36) (Shotgun) F.Jackson up the middle to MIA 4 for 1 yard (R.Jones, D.Jordan). 4-1-MIA 4 (6:46) D.Carpenter 22 yard field goal is GOOD, Center-G.Sanborn, Holder-B.Moorman. MIA 0 BUF 16, 7 plays, 44 yards, 3:48 drive, 8:17 elapsed D.Carpenter kicks 68 yards from BUF 35 to MIA -3. M.Thigpen pushed ob at MIA 32 for 35 yards (D.Carpenter). Return credited to MIA 16 (spot of foul). PENALTY on MIA-R.Matthews, Face Mask (15 Yards), 8 yards, enforced at MIA 16. Miami Dolphins at 6:43, (1st play from scrimmage 6:35)

1-10-MIA 8	(6:35) R.Tannehill returns at QB. (Shotgun) R.Tannehill pass incomplete short left to Dan.Thomas (D.Searcy). Receiver dropped ball in coverage
	at MIA 5.
2-10-MIA 8	(6:30) (Shotgun) R.Tannehill pass incomplete deep right to M.Wallace [J.Hughes]. Overthrown under pressure, receiver near sideline at MIA 46.
3-10-MIA 8	(6:24) (Shotgun) R.Tannehill pass incomplete deep right to M.Wallace. Underthrown under pressure by N.Robey. Receiver at MIA 45.
4-10-MIA 8	(6.17) D Fields musts 42 youds to DUE 40. Center I Donney out of hounds
4-10-MIA 8	(6:17) B.Fields punts 43 yards to BUF 49, Center-J.Denney, out of bounds.

#### **Buffalo Bills at 6:11**

1-10-BUF 49	(6:11) C.Spiller up the middle to MIA 49 for 2 yards (R.Starks).
	Timeout #1 by MIA at 06:06.
2-8-MIA 49	(6:06) T.Graham right end to BUF 49 for -2 yards (C.Clemons, P.Wheeler). End-around, handoff from T.Lewis.
	Timeout #2 by MIA at 05:56.
3-10-BUF 49	(5:55) (Shotgun) C.Spiller left tackle to MIA 48 for 3 yards (J.Odrick). FUMBLES (J.Odrick), and recovers at MIA 48.
	Timeout #3 by MIA at 05:48.
4-7-MIA 48	(5:48) B.Moorman punts 23 yards to MIA 25, Center-G.Sanborn, out of bounds.

#### Miami Dolphins at 5:41

Ruffolo Bille of 1.11	BOT 25.
4-18-MIA 17	(4:53) (Shotgun) R.Tannehill pass incomplete deep middle to M.Wallace (L.McKelvin) [M.Dareus]. Receiver overthrown, nearly intercepted at BUF 25.
3-10-MIA 25	(5:31) (Shotgun) R.Tannehill sacked at MIA 17 for -8 yards (N.Robey).
2-10-MIA 25	(5:34) (Shotgun) R.Tannehill pass incomplete short right to C.Clay. Overthrown, receiver at MIA 39.
1-10-MIA 25	(5:41) (Shotgun) R.Tannehill pass incomplete short right. Thrown away, under pressure by M.Williams.

#### **Buffalo Bills at 4:44**

1-10-MIA 17 (4:44) F.Summers up the middle to MIA 12 for 5 yards (D.Ellerbe, P.Wheeler	-10-MIA 17	s up the middle to MIA 12 for 5 yards (D.Ellerbe, P.When	eler).
--	------------	--	--------

2-5-MIA 12 (4:00) F.Summers up the middle to MIA 10 for 2 yards (J.Odrick, P.Soliai).

3-3-MIA 10 (3:17) F.Jackson left guard to MIA 8 for 2 yards (R.Jones, D.Ellerbe).

Timeout #1 by BUF at 02:30.

4-1-MIA 8 (2:30) D.Carpenter 26 yard field goal is GOOD, Center-G.Sanborn, Holder-B.Moorman.

#### MIA 0 BUF 19, 4 plays, 9 yards, 2:18 drive, 12:34 elapsed

D.Carpenter kicks 37 yards from BUF 35 to MIA 28. A.Spitler (didn't try to advance) to MIA 28 for no gain.

#### Miami Dolphins at 2:26

1-10-MIA 28	(2:26) Mat.Moore returns at QB. (Shotgun) Mat.Moore pass short left to B.Hartline to MIA 31 for 3 yards (S.Gilmore). Caught at MIA 31.	
-------------	--	--

2-7-MIA 31 (2:02) (Shotgun) Mat.Moore pass short middle to C.Clay to MIA 45 for 14 yards (J.Byrd). Caught at MIA 45, crossing from left.

Buffalo challenged the pass completion ruling, and the play was REVERSED.

(Shotgun) Mat. Moore pass incomplete short middle to C.Clav. Ball hit ground before being caught at MIA 45, crossing from left.

Two-Minute Warning

3-7-MIA 31 (1:54) (Shotgun) Mat.Moore FUMBLES (Aborted) at MIA 24, and recovers at MIA 20. Mat.Moore pass intended for M.Wallace INTERCEPTED

by L.McKelvin at BUF 34. L.McKelvin to BUF 34 for no gain (M.Wallace).

**Buffalo Bills at 1:45** 

1-10-BUF 34 (1:45) T.Lewis kneels to BUF 33 for -1 yards. 2-11-BUF 33 (1:03) T.Lewis kneels to BUF 33 for no gain. 3-11-BUF 33 (:30) T.Lewis kneels to BUF 32 for -1 yards.

End of game - 4.09 pm

END OF QUARTER		Time	First Downs				Efficiencies		
	Score	Poss	R	P	X	T	3 Down	4 Down	
Miami Dolphins	0	3:40	0	1	0	1	1/4	0/1	
Buffalo Bills	19	11:20	4	0	0	4	1/6	0/0	

#### **Miscellaneous Statistics Report**

#### Miami Dolphins vs Buffalo Bills 12/22/2013 at Ralph Wilson Stadium

Ton	l ongest	Dlave	for	Miami	Dolphing	_
ren	Lonuest	Plavs	IOF	MIIAIIII	DOIDHIN	•

Yards	Qtr	Play Start	Play Description
50	4	3-18-MIA 4	(11:25) (Shotgun) Mat.Moore pass deep left to B.Hartline to BUF 46 for 50 yards (S.Gilmore). Caught near sideline at MIA 41.
13	1	2-8-BUF 47	(10:43) (Shotgun) R.Tannehill pass short middle to C.Clay to BUF 34 for 13 yards (J.Leonhard, K.Alonso). Caught at BUF 39, slanting from right.
13	2	2-9-MIA 49	(3:23) (Shotgun) R.Tannehill pass short right to M.Wallace to BUF 38 for 13 yards (L.McKelvin, K.Alonso). Caught near sideline at BUF 41.
12	2	2-10-MIA 36	(4:38) (Shotgun) R.Tannehill pass short right to M.Wallace pushed ob at MIA 48 for 12 yards (L.McKelvin, M.Lawson). Caught at MIA 40.
10	2	1-20-MIA 10	(12:46) (Shotgun) R.Tannehill pass short right to C.Clay pushed ob at MIA 20 for 10 yards (J.Leonhard). Out-pattern, caught at MIA 10.
9	3	1-10-MIA 34	(8:36) (Shotgun) R.Tannehill pass short left to R.Matthews to MIA 43 for 9 yards (K.Alonso, J.Leonhard). Caught in flat at MIA 34.
7	2	1-10-MIA 26	(6:38) (Shotgun) R.Tannehill pass short left to M.Wallace to MIA 33 for 7 yards (J.Byrd). Caught at MIA 32.
6	1	1-10-MIA 24	(6:36) R.Tannehill pass short right to M.Wallace pushed ob at MIA 30 for 6 yards (L.McKelvin) [K.Williams]. Caught near sideline at MIA 30.
6	2	1-10-MIA 43	(:45) (Shotgun) R.Tannehill pass short right to C.Clay to MIA 49 for 6 yards (K.Alonso, L.McKelvin). Caught near sideline at MIA 45.
3	1	2-8-MIA 31	(14:23) (Shotgun) R. Tannehill pass short left to C. Clay to MIA 34 for 3 yards (S. Gilmore). Caught in flat at MIA 34.

#### **Ten Longest Plays for Buffalo Bills**

**Touchdown Scoring Information** 

Yards	Qtr	Play Start	Play Description
57	1	2-5-BUF 10	(8:01) (No Huddle) T.Lewis pass deep left to R.Woods to MIA 33 for 57 yards (N.Carroll). Caught along sideline at BUF 47.
24	1	2-13-BUF 40	(2:48) T.Lewis pass deep right to L.Smith to MIA 36 for 24 yards (P.Wheeler). Caught at MIA 40, slanting slghtly from
23	4	1-10-MIA 48	(10:31) (Shotgun) C.Spiller up the middle pushed ob at MIA 25 for 23 yards (B.Grimes).
16	3	2-2-BUF 44	(1:19) (No Huddle, Shotgun) T.Lewis pass short middle to S.Chandler to MIA 40 for 16 yards (C.Clemons, R.Jones). Caught
15	1	3-9-MIA 35	(:32) (Shotgun) T.Lewis pass short left to S.Chandler to MIA 20 for 15 yards (P.Wheeler; D.Ellerbe). Caught at MIA 25.
14	2	1-10-BUF 45	(7:48) (Shotgun) F.Jackson up the middle to MIA 41 for 14 yards (D.Jordan, Mat.Moore).
14	3	3-3-BUF 27	(13:44) (No Huddle, Shotgun) T.Lewis pass short left to T.Graham pushed ob at BUF 41 for 14 yards (N.Carroll). Caught near
13	2	2-9-BUF 32	(8:25) (No Huddle, Shotgun) T.Lewis pass short left to T.Graham to BUF 45 for 13 yards (N.Carroll). Caught in flat at BUF 41.
13	3	2-16-BUF 35	(12:52) F.Jackson up the middle to BUF 48 for 13 yards (R.Jones, C.Clemons).
13	4	2-4-MIA 21	(13:57) (No Huddle, Shotgun) F.Jackson left tackle to MIA 8 for 13 yards (J.Wilson, P.Wheeler).

VISITO	Niami Dolphins					0		0		0					
HOME	Buffalo Bills					1		0		0					
Player	Scoring Information														
Club F	Player	TD	Rush TD	Rec KO	OTD	Punt Int	: TD	Fum TD	Misc TD	FG	XP	2Pt Rush	2Pt Rec	Sfty	Points
BUF [	D.Carpenter	0	0	0	0	0	0	0	0	4	1	0	0	0	13
BUF F	Jackson	•	4	0	_	0	_	_	0	_	0	0	0	0	6

Offense

**Defense Special Teams** 

Possession Detail	First H	alf	Second I	Half	Game		
	Visitor	Home	Visitor	Home	Visitor	Home	
Largest Lead	0	10	0	19	0	19	
Drives Leading	0	5	0	7	0	12	
Time of Possession Leading	0:00	10:39	0:00	22:27	0:00	33:06	
Largest Deficit	-10	0	-19	0	-19	0	
Drives Trailing	5	0	6	0	11	0	
Time of Possession Trailing	11:03	0:00	7:33	0:00	18:36	0:00	
Times Score Tied Up		0		0		0	
Lead Changes		1		0		1	

#### **Playtime Percentage**

Percent of playtime per player on offense, defense and special teams

Miami Dolphins Buffalo Bills

Offense Defense Special Teams Offense Defense Special Teams