

Gillette Stadium * One Patriot Place * Foxborough, MA 02035 * 508.384.9105 * Fax: 508.543.9053 * www.patriots.com * http://media.patriots.com

PATRIOTS BEGIN TWO-GAME STRETCH AGAINST THE NFC WITH A HOME GAME AGAINST TAMPA BAY

MEDIA SCHEDULE

WEDNESDAY, SEPTEMBER 189:40 a.m.Bill Belichick Press Conference (Media Workroom)Approx. 10:20 a.m.PracticeApprox. 12:30 p.m.Tom Brady Media AvailabilityApprox. 12:30 p.m.Tom Brady Media AvailabilityApprox. 12:45 p.m.Open Locker Room2:15 p.m.Greg Schiano Conference Call RB Doug Martin Conf. CallTHURSDAY, SEPTEMBER 19Approx. 10:20 a.m.PracticeApprox. 10:20 a.m.PracticeApprox. 10:20 a.m.PracticeApprox. 10:20 a.m.PracticeApprox. 10:20 a.m.Bill Belichick Press Conference10:15 a.m.PracticeApprox. 12:15 p.m.Open Locker RoomSATURDAY, SEPTEMBER 20Practice9:40 a.m.Bill Belichick Press Conference10:15 a.m.PracticeApprox. 12:15 p.m.Open Locker RoomSATURDAY, SEPTEMBER 21No Media AvailabilitySUNDAY, SEPTEMBER 221:00 p.m.1:00 p.m.Patriots vs. Buccaneers2013 PATRIOTS SCHEDULEREGULAR SEASON (2-0)Sun., Sept. 8 at Buffalo23-21YuThurs., Sept. 12 N.Y. Jets13-10
Approx. 10:20 a.m. Practice Approx. 12:30 p.m. Tom Brady Media Availability Approx. 12:45 p.m. Open Locker Room 2:15 p.m. Greg Schiano Conference Call TBD RB Doug Martin Conf. Call THURSDAY, SEPTEMBER 19 Approx. 10:20 a.m. Practice Approx. 12:45 p.m. Open Locker Room FRIDAY, SEPTEMBER 20 9:40 a.m. Bill Belichick Press Conference 10:15 a.m. Practice Approx. 12:15 p.m. Open Locker Room SATURDAY, SEPTEMBER 21 No Media Availability SUNDAY, SEPTEMBER 22 1:00 p.m. Patriots vs. Buccaneers 2013 PATRIOTS SCHEDULE REGULAR SEASON (2-0) Sun., Sept. 8 at Buffalo 23-21 W Thurs., Sept. 12 N.Y. Jets 13-10 W
Approx. 12:30 p.m. Tom Brady Media Availability Approx. 12:45 p.m. Open Locker Room 2:15 p.m. Greg Schiano Conference Call TBD RB Doug Martin Conf. Call THURSDAY, SEPTEMBER 19 Approx. 10:20 a.m. Practice Approx. 12:45 p.m. Open Locker Room FRIDAY, SEPTEMBER 20 9:40 a.m. Bill Belichick Press Conference 10:15 a.m. Practice Approx. 12:15 p.m. Open Locker Room SATURDAY, SEPTEMBER 21 No Media Availability SUNDAY, SEPTEMBER 22 1:00 p.m. Patriots vs. Buccaneers 2013 PATRIOTS SCHEDULE REGULAR SEASON (2-0) Sun., Sept. 8 at Buffalo 23-21 W Thurs., Sept. 12 N.Y. Jets 13-10 W
Approx. 12:45 p.m. Open Locker Room 2:15 p.m. Greg Schiano Conference Call TBD RB Doug Martin Conf. Call THURSDAY, SEPTEMBER 19 Approx. 10:20 a.m. Practice Approx. 12:45 p.m. Open Locker Room FRIDAY, SEPTEMBER 20 9:40 a.m. Bill Belichick Press Conference 10:15 a.m. Practice Approx. 12:15 p.m. Open Locker Room SATURDAY, SEPTEMBER 21 No Media Availability SUNDAY, SEPTEMBER 22 1:00 p.m. Patriots vs. Buccaneers 2013 PATRIOTS SCHEDULE REGULAR SEASON (2-0) Sun., Sept. 8 at Buffalo 23-21 W Thurs., Sept. 12 N.Y. Jets 13-10 W
Approx. 12:45 p.m. Open Locker Room 2:15 p.m. Greg Schiano Conference Call TBD RB Doug Martin Conf. Call THURSDAY, SEPTEMBER 19 Approx. 10:20 a.m. Practice Approx. 12:45 p.m. Open Locker Room FRIDAY, SEPTEMBER 20 9:40 a.m. Bill Belichick Press Conference 10:15 a.m. Practice Approx. 12:15 p.m. Open Locker Room SATURDAY, SEPTEMBER 21 No Media Availability SUNDAY, SEPTEMBER 22 1:00 p.m. Patriots vs. Buccaneers 2013 PATRIOTS SCHEDULE REGULAR SEASON (2-0) Sun., Sept. 8 at Buffalo 23-21 W Thurs., Sept. 12 N.Y. Jets 13-10 W
2:15 p.m.Greg Schiano Conference Call RB Doug Martin Conf. CallTBDRB Doug Martin Conf. CallTHURSDAY, SEPTEMBER 19Approx. 10:20 a.m. PracticeApprox. 12:45 p.m. Open Locker RoomFRIDAY, SEPTEMBER 209:40 a.m.Bill Belichick Press Conference10:15 a.m.PracticeApprox. 12:15 p.m. Open Locker RoomSATURDAY, SEPTEMBER 21No Media AvailabilitySUNDAY, SEPTEMBER 221:00 p.m.Patriots vs. Buccaneers2013 PATRIOTS SCHEDULEREGULAR SEASON (2-0)Sun., Sept. 8 at Buffalo23-21WThurs., Sept. 12N.Y. Jets13-10
TBDRB Doug Martin Conf. CallTHURSDAY, SEPTEMBER 19Approx. 10:20 a.m. PracticeApprox. 12:45 p.m. Open Locker RoomFRIDAY, SEPTEMBER 209:40 a.m.Bill Belichick Press Conference10:15 a.m.PracticeApprox. 12:15 p.m. Open Locker RoomSATURDAY, SEPTEMBER 21No Media AvailabilitySUNDAY, SEPTEMBER 221:00 p.m.Patriots vs. Buccaneers2013 PATRIOTS SCHEDULEREGULAR SEASON (2-0)Sun., Sept. 8 at Buffalo23-21YuThurs., Sept. 12 N.Y. Jets13-10
Approx. 10:20 a.m. Practice Approx. 12:45 p.m. Open Locker Room FRIDAY, SEPTEMBER 20 9:40 a.m. Bill Belichick Press Conference 10:15 a.m. Practice Approx. 12:15 p.m. Open Locker Room SATURDAY, SEPTEMBER 21 No Media Availability SUNDAY, SEPTEMBER 22 1:00 p.m. Patriots vs. Buccaneers 2013 PATRIOTS SCHEDULE REGULAR SEASON (2-0) Sun., Sept. 8 at Buffalo 23-21 W Thurs., Sept. 12 N.Y. Jets 13-10 W
Approx. 10:20 a.m. Practice Approx. 12:45 p.m. Open Locker Room FRIDAY, SEPTEMBER 20 9:40 a.m. Bill Belichick Press Conference 10:15 a.m. Practice Approx. 12:15 p.m. Open Locker Room SATURDAY, SEPTEMBER 21 No Media Availability SUNDAY, SEPTEMBER 22 1:00 p.m. Patriots vs. Buccaneers 2013 PATRIOTS SCHEDULE REGULAR SEASON (2-0) Sun., Sept. 8 at Buffalo 23-21 W Thurs., Sept. 12 N.Y. Jets 13-10 W
Approx. 12:45 p.m. Open Locker Room FRIDAY, SEPTEMBER 20 9:40 a.m. Bill Belichick Press Conference 10:15 a.m. Practice Approx. 12:15 p.m. Open Locker Room SATURDAY, SEPTEMBER 21 No Media Availability SUNDAY, SEPTEMBER 22 1:00 p.m. Patriots vs. Buccaneers 2013 PATRIOTS SCHEDULE REGULAR SEASON (2-0) Sun., Sept. 8 at Buffalo 23-21 W Thurs., Sept. 12 N.Y. Jets 13-10 W
FRIDAY, SEPTEMBER 209:40 a.m.Bill Belichick Press Conference10:15 a.m.PracticeApprox. 12:15 p.m. Open Locker RoomSATURDAY, SEPTEMBER 21No Media AvailabilitySUNDAY, SEPTEMBER 221:00 p.m.Patriots vs. Buccaneers2013 PATRIOTS SCHEDULEREGULAR SEASON (2-0)Sun., Sept. 8 at Buffalo23-21WThurs., Sept. 12N.Y. Jets13-10
9:40 a.m. Bill Belichick Press Conference 10:15 a.m. Practice Approx. 12:15 p.m. Open Locker Room SATURDAY, SEPTEMBER 21 No Media Availability SUNDAY, SEPTEMBER 22 1:00 p.m. Patriots vs. Buccaneers 2013 PATRIOTS SCHEDULE REGULAR SEASON (2-0) Sun., Sept. 8 at Buffalo 23-21 W Thurs., Sept. 12 N.Y. Jets 13-10 W
Approx. 12:15 p.m. Open Locker Room SATURDAY, SEPTEMBER 21 No Media Availability SUNDAY, SEPTEMBER 22 1:00 p.m. Patriots vs. Buccaneers 2013 PATRIOTS SCHEDULE REGULAR SEASON (2-0) Sun., Sept. 8 at Buffalo 23-21 W Thurs., Sept. 12 N.Y. Jets 13-10 W
SATURDAY, SEPTEMBER 21 No Media Availability SUNDAY, SEPTEMBER 22 1:00 p.m. Patriots vs. Buccaneers 2013 PATRIOTS SCHEDULE REGULAR SEASON (2-0) Sun., Sept. 8 at Buffalo 23-21 W Thurs., Sept. 12 N.Y. Jets 13-10 W
SATURDAY, SEPTEMBER 21 No Media Availability SUNDAY, SEPTEMBER 22 1:00 p.m. Patriots vs. Buccaneers 2013 PATRIOTS SCHEDULE REGULAR SEASON (2-0) Sun., Sept. 8 at Buffalo 23-21 W Thurs., Sept. 12 N.Y. Jets 13-10 W
No Media Availability SUNDAY, SEPTEMBER 22 1:00 p.m. Patriots vs. Buccaneers 2013 PATRIOTS SCHEDULE REGULAR SEASON (2-0) Sun., Sept. 8 at Buffalo 23-21 W Thurs., Sept. 12 N.Y. Jets 13-10 W
SUNDAY, SEPTEMBER 221:00 p.m.Patriots vs. Buccaneers2013 PATRIOTS SCHEDULEREGULAR SEASON (2-0)Sun., Sept. 8 at Buffalo23-21WThurs., Sept. 12 N.Y. Jets13-10W
2013 PATRIOTS SCHEDULEREGULAR SEASON (2-0)Sun., Sept. 8 at Buffalo23-21WThurs., Sept. 12N.Y. Jets13-10
2013 PATRIOTS SCHEDULEREGULAR SEASON (2-0)Sun., Sept. 8 at Buffalo23-21WThurs., Sept. 12N.Y. Jets13-10
REGULAR SEASON (2-0)Sun., Sept. 8 at Buffalo23-21WThurs., Sept. 12N.Y. Jets13-10W
Sun., Sept. 8 at Buffalo23-21WThurs., Sept. 12N.Y. Jets13-10W
Thurs., Sept. 12 N.Y. Jets 13-10 W
Sun., Sept. 22 Tampa Bay 1:00 p.m. FOX
Sun., Sept. 29 at Atlanta 8:30 p.m. NBC
Sun., Oct. 6 at Cincinnati 1:00 p.m. CBS
Sun., Oct. 13 New Orleans 4:25 p.m. FOX
Sun., Oct. 20 at N.Y. Jets 1:00 p.m. CBS
Sun., Oct. 27 Miami 1:00 p.m. CBS
Sun., Nov. 3 Pittsburgh 4:25 p.m. CBS
Sun., Nov. 10 BYE WEEK
Mon., Nov. 18 at Carolina 8:40 p.m. ESPN
Sun., Nov. 24 Denver 8:30 p.m. NBC*
Sun., Dec. 1 at Houston 4:25 p.m. CBS*
Sun., Dec. 8 Cleveland 1:00 p.m. CBS*
Sun., Dec. 15 at Miami 1:00 p.m. CBS*
Sun., Dec. 22 at Baltimore 8:30 p.m. NBC*
Sun., Dec. 29 Buffalo 1:00 p.m. CBS*
Bold indicates nationally televised games
AFC EAST STANDINGS
Team W L T Pct. PF PA
Team W L T Pct. PF PA NEW ENGLAND 2 0 0 1.000 36 31
Team W L T Pct. PF PA NEW ENGLAND 2 0 0 1.000 36 31 Miami Dolphins 2 0 0 1.000 47 30
Team W L T Pct. PF PA NEW ENGLAND 2 0 0 1.000 36 31 Miami Dolphins 2 0 0 1.000 47 30 Buffalo Bills 1 1 0 .500 45 46
Team W L T Pct. PF PA NEW ENGLAND 2 0 0 1.000 36 31 Miami Dolphins 2 0 0 1.000 47 30

The Patriots' media website, located at http://media.patriots.com, will be updated for registered users throughout the season with all the latest media information, schedules, rosters and press releases.

NEW ENGLAND PATRIOTS (2-0) vs. TAMPA BAY BUCCANEERS (0-2)

Sunday, Sept. 22, 2013 ★ Gillette Stadium (68,756) ★ 1:00 p.m. EDT

The New England Patriots will attempt to improve to a 3-0 record for the eighth time in team history and for the fourth time under Head Coach Bill Belichick when they host the Tampa Bay Buccaneers on Sunday at Gillette Stadium. It will be the first of two straight games against NFC South opponents for the Patriots. After playing Tampa Bay, the Patriots will travel to face Atlanta on Sunday Night Football from the Georgia Dome on Sept. 29.

The Patriots conducted three days of joint practices with Tampa Bay this past summer during training camp prior to a nationally-televised preseason contest that was played at Gillette Stadium on Aug. 16. The Patriots won that game, 25-21. It marked the second straight season that the two teams worked together during training camp. In the summer of 2012, the Patriots held joint sessions with the Buccaneers in Tampa Bay prior to a preseason game, a 30-28 Buccaneers victory.

Tom Brady is 34-9 all-time against the NFC as a starter. Three of those losses occurred last season when the Patriots finished 1-3 against the NFC West, losing to Arizona, Seattle and San Francisco.

Bill Belichick's first game as head coach of the Patriots was a 21-16 loss on Sept. 3, 2000 at Foxboro Stadium against Tampa Bay.

BROADCAST INFORMATION

TELEVISION: This week's game will be broadcast to a regional audience by **FOX** and can be seen in Boston on **WFXT-TV Channel 25**. **Kevin Burkhardt** will handle play-by-play duties with **John Lynch** providing color and **Erin Andrews** will serve as the sideline reporter. The game will be produced by **Pete Macheska** and directed by **Artie Kempner**.

RADIO: 98.5 FM, The Sports Hub, is the flagship station for the **Patriots Radio Network**. A complete listing of the network's 37 stations can be found at the back of the press release on the Patriots Football Network page. Play-by-play broadcaster **Bob Socci** will call the action along with former Patriots quarterback **Scott Zolak**, who will provide color analysis.

BILL BELICHICK IS CLOSING IN ON FIFTH PLACE ON THE ALL-TIME COACHING LIST

Bill Belichick won his 207th career game last week against the Jets, bringing him within two wins of Chuck Noll for fifth place on the NFL's all-time wins list.

MOST WINS NFL COACHES						
Hea	ad Coach	Team(s) Gan	nes to Reac	h 200 Record		
1.	Don Shula	BAL, MIA	286	347-173-6		
2.	George Halas	Chicago	287	324-151-31		
3.	Tom Landry	Dallas	325	270-178-6		
4.	Curly Lambeau	GB,Cards, WAS	300	229-134-22		
5.	Chuck Noll	Pittsburgh	347	209-156-1		
6.	Bill Belichick	CLE, NE	307	207-109-0		
7.	M. Schottenheime	er CLE, KC, WAS, S	D 339	205-139-1		
8.	Dan Reeves	DEN, NYG, ATL	373	201-174-2		
9.	Chuck Knox	LAR, BUF, SEA		193-158-1		
10.	Bill Parcells	NYG,NE,NYJ,DAL		183-138-1		
			TA CONT	A OTO		

MEDIA CONTACTS

PATRIOTS MEDIA RELATIONS OFFICE: 508-384-4203 Stacey James, Vice President of Media Relations, staceyj@patriots.com, 508-384-9105 Aaron Salkin, Director of Media Relations, aarons@patriots.com, 508-326-6870 Christy Berkery, Social Media Manager, christyb@patriots.com, 508-549-0518 Michael Jurovaty, Asst. Dir. Of Media Relations., mjurovaty@patriots.com, 508-326-6187 Cecily Faenza, Media Relations Coordinator, cecilyf@patriots.com, 774-254-7917 Jeremie Smith, Corp. Communications Coor., jeremies@patriots.com, 508-549-0492





ROBERT KRAFT NEWS & NOTES

Since Robert Kraft purchased the team in 1994, the Patriots have experienced one of the most dramatic turnarounds in the history of sports. Now in his 20th season of ownership, Kraft has transformed one of the league's least successful clubs into what many observers view as a model NFL franchise. In the five seasons immediately preceding his purchase (1989-93), the Patriots were a moribund team, winning



just 19 of 80 games (.238 pct.) and recording the worst record in the NFL over that span. When he bought the franchise on Jan. 21, 1994, Kraft announced his intention to bring a championship to New England, a tall order considering the team's previous success rate. But under Kraft's leadership, the Patriots have won more division titles (12), conference crowns (6) and Super Bowl championships (3) than any other NFL team. The Patriots have made six Super Bowl appearances since Kraft purchased the team, a period during which no other NFL franchise has earned more than four berths. In Kraft's 19 seasons, the Patriots qualified for the playoffs 14 times, more than doubling the franchise's accomplishments during its first 34 seasons.

Tranchise's accomplishments during its first 34 seasons.						
Pre-Kraft			Kraft Era			
	<u>1960-93</u>	<u> 1989-93</u>	<u>1994-12</u>			
Overall Record	225-276-9	19-61	227-110			
Winning Pct.	.450	.238	.674			
Super Bowl Titles	0	0	3			
Conference Titles	1	0	6			
Division Titles	3	0	12			
Playoff Seasons	6	0	14			
Playoff Record	4-6		20-11			
Home Playoff Games	1	0	17			
Home Playoff Record	0-1		14-3			
A CHAMPIONSHIP TRADITION						
MULTIPLE LEAGUE CHAMPIONSHIPS SINCE 2001						
Team	L	eague	Titles			
Les Angeles Lelvers		· · · · ·				
LOS Angeles Lakers		.NBA	4			
Los Angeles Lakers New England Patrio	ts	NFL	3			
New England Patriot San Antonio Spurs	ts	NFL	3			
New England Patrio San Antonio Spurs	t s	NFL NBA	3			
New England Patriot San Antonio Spurs HIGHEST W	INNING PERC	NFL NBA CENTAGE IN M	3 3 AJOR			
New England Patriot San Antonio Spurs HIGHEST W PROFESSIONAL	INNING PERC	NFL NBA CENTAGE IN M E 1994 (regula	3 3 AJOR ar season)			
New England Patriot San Antonio Spurs HIGHEST W PROFESSIONAL S Team	INNING PERC SPORTS SINC	NFL NBA CENTAGE IN M E 1994 (regula eague	3 AJOR ar season) PCT			
New England Patriot San Antonio Spurs HIGHEST W PROFESSIONAL S Team San Antonio Spurs	INNING PERC SPORTS SINC	NFL NBA CENTAGE IN M E 1994 (regula eague NBA	3 AJOR ar season) <u>PCT</u> 			
New England Patriot San Antonio Spurs HIGHEST W PROFESSIONAL S Team	INNING PERC SPORTS SINC L	NFL NBA CENTAGE IN M E 1994 (regula eague NBA NBA NFL	3 AJOR ar season) <u>PCT</u> 			

208-GAME SELLOUT STREAK

In the early 1990s, the Patriots seemed destined for relocation until Robert Kraft's purchase of the team rejuvenated local interest. In 1991, the season ticket base was just 17,635, barely enough to support the club. Now, the season tickets are capped and more than 50,000 fans are on a season ticket waiting list. The Patriots have sold out 208 consecutive home games, including playoff and preseason games (dating back to the 1994 season opener).

SINCE ROBERT KRAFT PURCHASE 1994	D THE TEAM IN
TOTAL VICTORIES SINCE 1994 (Regula	ar Season)
New England Patriots	
Green Bay Packers	
Pittsburgh Steelers	
Indianapolis Colts	
TOTAL VICTORIES SINCE 1994 (Inc	d. Postseason)
New England Patriots	
Green Bay Packers	
Pittsburgh Steelers	
Indianapolis Colts	
Denver Broncos	
Philadelphia Eagles	

WINNING PERCENTAGE SI Team	NCE 19 W	94 (Ind L	cl. Post T	tseason) Pct.
New England Patriots	227	110	0	.674
Green Bay Packers	213	121	0	.638
Pittsburgh Steelers	209	123	1	.629
Indianapolis Colts	195	135	0	.591
Denver Broncos	189	133	0	.587
Philadelphia Eagles	178	148	2	.546
New York Giants	171	150	1	.533
SUPER BOWL CHAMP				
New England Patriots				
Baltimore				
Green Bay Pittsburgh Steelers				
Denver Broncos				
N.Y. Giants				
6 Teams				
CONFERENCE CHAMP				
New England Patriots				<mark>6</mark>
Pittsburgh Steelers				
Green Bay Packers				
New York Giants				
Baltimore				
Denver Broncos				
St. Louis Rams				
Indianapolis Colts				
San Francisco 12 Teams				
DIVISION CHAMPIO				
New England Patriots				
Pittsburgh Steelers Green Bay Packers				
Indianapolis Colts				
PLAYOFF VICTO				
New England Patriots				20
Pittsburgh Steelers				
Green Bay Packers				
Baltimore				
Philadelphia Eagles				11
Indianapolis Colts				11
PLAYOFF GAMES F	PLAYED	SINCE	1994	
New England Patriots				31
Green Bay Packers				
Pittsburgh Steelers				27
Indianapolis Colts				
Philadelphia Eagles				
Baltimore Ravens				21
PLAYOFF SEAS New England Patriots	ONS SI	NCE 19	94	1.4
Green Bay Packers				
Indianapolis Colts				
Pittsburgh Steelers				12
Philadelphia Eagles				11
Minnesota Vikings				
PLAYOFF WINNING PE	RCENT	AGE SI	NCE 1	994
Team	W	L		Pct.
Baltimore Ravens	14	7		667
New England Patriots	20	11		645
Pittsburgh Steelers				
New York Giants				
Arizona Cardinals	5			
New Orleans Saints	<u>6</u>	4		
Carolina Panthers KRAFT PRODUCES MC				
OTHER PATRIOT (
The Patriots have 227 wins ov	orall und	10r Dah	ort Kra	tt Ho had

The Patriots have 227 wins overall under Robert Kraft. He has now produced more victories than every other Patriots owner combined. Under Kraft, the Patriots are 227-110 overall since he purchased the team in 1994. Kraft's predecessors in the owner's office went 225-276-9 in the 34 years prior to his purchase of the team.



ROBERT KRAFT - 20 YEARS OF OWNERSHIP

ROBERT KRAFT: ESTABLISHING A WINNING TRADITION

Kraft's winning percentage with the Patriots (.674) since taking over the team in 1994 is not only the highest of any current NFL owner, it ranks second all-time among owners with at least 10 years of experience, trailing only Lee Joannes, who compiled a .698 winning percentage with the Green Bay Packers from 1930-1947.

Owner	Team	Years Owned	Winning Pct.
Lee Joannes	Packers	1930-1947	.698
Robert Kraft	Patriots	1994-	.674
EddieDe Bartolo Jr.	49ers	1977-1998	.651
Clint Murchison Jr.	Cowboys	1960-1983	.634
Carroll Rosenbaum	Colts	1953-1971	.630
Jim Irsay	Colts	1997-	.591

MOST PRO BOWL PLAYERS SINCE 1994 Since Robert Kraft's purchase of the team in 1994, the Patriots have drafted more Pro Bowl players than any other team.

Rank	Team	Players
1	New England	20
2	Green Bay	19
3	Pittsburgh	18

QUARTERBACK STABILITY

Over the last 20 years, the Patriots have had 14 quarterbacks on their active roster. Of this group, only four quarterbacks have started a regular season or post-season game for the club, and only two (Tom Brady and Drew Bledsoe) have started on Opening Day, the fewest of any AFC East team in both categories. The only other NFL team to have started fewer quarterbacks over the last 20 years is the Green Bay Packers, with three total starters (Brett Favre, Aaron Rodgers, and Matt Flynn) and two Opening Day starters (Brett Favre and Aaron Rodgers).

AFC East	Opening Day QBs since 1994	OverallStarting QBs
New England	2	4
New York Jets	8	17
Buffalo	9	13
Miami	9	20



PATRIOTS A MODEL OF CONSISTENCY UNDER KRAFT

The Patriots have been a model of consistency at the coaching position under Robert Kraft. With Bill Belichick in his 14^{th} season as head coach, the Patriots have had just three head coaches since 1994, the fewest number by far of any AFC East team.

AFC East	Coaches Since 1994
New England	3
Buffalo	7
New York Jets	7
Miami	9

COVER BOYS

Kraft's success as an owner has brought the Patriots a great increase in national recognition. Prior to Kraft's ownership, the Patriots had been featured on the cover of just four issues of *Sports Illustrated* (1966, 1977, 1981, and 1986). Since 1994,

New England has graced the cover a total of 27 times, including 17 that feature Tom Brady alone.



COACHING CONSISTENCY UNDER KRAFT

In a league of constant change at the head coach position, the Patriots have been a model of consistency under Robert Kraft. Since Kraft took ownership of the team in 1994, the Patriots have had just three head coaches – Bill Parcells (1994-1996), Pete Carroll (1996-1999) and current head coach Bill Belichick (2000-present), who enters his 14th season in New England as the longest-tenured active head coach in the NFL. The only other NFL team with fewer head coaches since 1994 is the Pittsburgh Steelers, who have had two – Bill Cowher (1992-2006) and Mike Tomlin (2007-present).

Team	Coaches Since 1994
Pittsburgh Steelers	2
Houston Texans*	2
New England Patriots	3
Baltimore Ravens**	3
New York Giants	3
Tennessee Titans	3

* Since 2002. ** Since 1996.



PATRIOTS HOME DOMINANCE



Since the Patriots opened Gillette Stadium in 2002, they have celebrated more regular season and postseason wins than any other team in the NFL. The Patriots have the highest point differential at home, rank first in points scored and third in points allowed at Gillette Stadium.

Pct.
.831
).764
).753
0.709
0.708
S)
Pct
).833
.769
).750
0.667
).625
S)
Pct.
823
.753
).737
.716
.645
Pct.
.803
).746
).745
).727
).643
Pct.
0.886
1 OC 4
0.864
.818

HOME RECORD VS DIVISIONAL OPPONENTS SINCE 2002						
Rank	Team	W	L	Т	Pct.	
1	New England	29	5	0	0.853	
2	Indianapolis	27	6	0	0.818	
3	Green Bay	26	7	0	0.789	
4	Seattle	26	8	0	0.765	
5t	San Diego	23	10	0	0.697	
5t	Pittsburgh	23	10	0	0.697	
5t	Minnesota	23	10	0	0.697	
POINT DIFFERENTIAL AT HOME SINCE 2002						
Rank	Team		Poi	nt Diffe	erential	
1	New England			927	,	
2	Baltimore			780		
3	Green Bay			763		
4	Pittsburgh	661				
5	San Diego			604		

POINTS ALLOWED PER GAME AT HOME SINCE 2002			
Team	Points Allowed		
Baltimore	16.1		
Pittsburgh	16.6		
New England	17.1		
Seattle	18.1		
Green Bay	18.6		
	Team Baltimore Pittsburgh New England Seattle		

POINTS SCORED PER GAME AT HOME SINCE 2002			
Rank	Team	Points Scored	
1	New England	27.5	
2	Green Bay	27.3	
3	San Diego	27.0	
4	New Orleans	26.2	
5	Indianapolis	25.7	



PATRIOTS VS. BUCCANEERS

SERIES HISTORY



The Patriots and Buccaneers will meet in a regular season game for the eighth time overall and for the first time since the 2009 season when New England beat Tampa Bay, 35-7, on Oct. 25, 2009 in Wembley Stadium in London.

The two teams conducted three days of joint practices during training camp in August prior to a preseason game on Friday, Aug. 16, 2013. The Patriots prevailed in that game, 25-21. The teams have played in the preseason for the last three seasons. It marked the second straight year that the two teams held joint practice sessions. Prior to a preseason game in 2012, the Patriots traveled to Tampa Bay for two days of joint sessions.

The Patriots are 5-2 against the Buccaneers all-time in the regular-season. Head coach Bill Belichick's first game as head coach of the Patriots came against Tampa Bay on Sept. 3, 2000. Tampa Bay claimed a 21-16 victory in that game, but the Patriots have won five of the seven total games in the regular season series, which dates back to 1976, the first year of existence for the Buccaneers franchise. New England won the first three games in the series from 1976-88. Tampa Bay claimed the next two meetings, before a Patriots 28-0 shutout victory in a meeting between the two teams in 2005.

The Patriots beat the Buccaneers in 1988 and then went 17 years before their next win against Tampa Bay in 2005.

The 17-year victory gap is the second longest for the Patriots, trailing only a 33-year win drought against the Washington Redskins, which lasted from 1973-2007. **Regular Season**

		Regulat D	Subon		
Patriots 5, Buccaneers 2					
Date	Result	Score	H/A	Stadium	
12/12/76	W	31-14	Α	Tampa Stadium	
10/27/85	W	32-14	Α	Tampa Stadium	
12/11/88	W ot	10-7	Н	Sullivan Stadium	
11/16/97	L	7-27	Α	Houlihan's Stadium	
09/03/00	L	16-21	Н	Foxboro Stadium	
12/17/05	W	28-0	Н	Gillette Stadium	
10/25/09	W	35-7	Α	Played in London	
		Preseas	on		
	Buce	caneers 8,	Patriots	3	
Date	Result	Score	H/A	Stadium	
8/15/81	W	17-16	Α	Tampa Stadium	
8/26/83	L	21-41	Α	Tampa Stadium	
8/18/90	L	10-44	Α	Jacksonville, Fla.	
8/28/99	L	14-45	Α	Houlihan's stadium	
8/20/00	L	21-31	Н	Foxboro Stadium	
8/25/01	L	3-20	Α	Raymond James	
8/10/07	L	10-13	Α	Raymond James	
8/17/08	L	10-27	Α	Raymond James	
8/18/11	W	31-14	Α	Raymond James	
8/24/12	L	28-30	Α	Raymond James	
8/16/13	W	25-21	Н	Gillette Stadium	

SERIES TRENDS
Home Record2-:
Foxboro Stadium 1-:
Gillette Stadium1-0
Away Record
Tampa/Houlihan's Stadium2-:
Raymond James Stadium 0-0
Played in London's Wembley Stadium 1-0
Total Points in Regular Season Series 124-83
Largest Margin of Victory 28 pts (12/17/05 and 10/25/09
Largest Margin of Defeat 20 pts (11/16/97
Longest Win Streak 3 games (1976-88
Bill Belichick vs. Tampa Bay 3-1 (2-1 with New England
TALE OF THE TAPE

2013 Regular Season	New England	Tampa Bay			
Record	2-0	0-2			
Divisional Standings	1 st T	3 rd T			
Total Yards Gained	663	523			
Total Offense (Rank)	331.5 (22)	261.5 (29)			
Rush Offense	106.0 (13)	112.5 (11)			
Pass Offense	225.5 (21)	149.0 (31)			
Points Per Game	18.0 (25t)	15.5 (27)			
Total Yards Allowed	604	675			
Total Defense	302.0 (8)	337.5 (13t)			
Rush Defense	132.5 (28)	82.5 (12)			
Pass Defense	169.5 (4)	255.0 (18)			
Points Allowed/Game	15.5 (6t)	17.0 (8t)			
Possession Avg.	31:51	27:31			
Sacks Allowed/Yards Lost	3/22	4/37			
Sacks Made/Yards	4/25	9/68			
Passing TD/Int (off.)	3/1	2/2			
Passing TD/Int (def.)	2/3	2/3			
Total Touchdowns	4	4			
Penalties Against/Yards	7/66	23/220			
Punts/Avg.	17/44.1	13/43.8			
Field Goals Made/Att.	5/6	1/2			
Takeaway/Giveaway Ratio) +3 (4t)	0 (13t)			
2013 PRES	EASON MEET	ING:			
PATRIOTS	25, TAMPA BA	Y 21			

August 16, 2013 ★ Gillette Stadium					
	1	2	3	4	Final
Tampa Bay Buccaneers	0	10	0	11—	21
New England Patriots	8	10	7	0—	25

The New England Patriots improved to a 2-0 preseason record after beating the Tampa Bay Buccaneers, 25-21, in the preseason home opener at Gillette Stadium.

For the second consecutive week, the Patriots conducted joint practice sessions with a preseason opponent in advance of the game. The Patriots hosted the Buccaneers and conducted joint practices for three days prior to the game. Last season, the Patriots held joint sessions with the Buccaneers in Tampa Bay prior to a preseason game, a 30-28 Buccaneers victory.

The week before the Tampa Bay game, the Patriots traveled to Philadelphia for three days of joint practice sessions prior to the 2013 preseason opener against the Eagles. The Patriots prevailed in the opener, beating Philadelphia 31-22.

QB Tom Brady played in the first two series and completed his first 11 passes of the game, including leading the Patriots on an 80-yard drive in which he was 8-of-8 before connecting with WR Danny Amendola on a 26-yard touchdown pass and a two-point play to rookie TE Zach Sudfeld. Brady's nearly perfect evening ended when he threw his only incompletion on his last throw of the night. He finished the game 11-of-12 for 107 yards with one touchdown and no interceptions.



PATRIOTS VS. BUCCANEERS

2013 PRESEASON MEETING: PATRIOTS 25, TAMPA BAY 21 (continued)

Amendola caught six passes for 71 yards, including the 26-yard touchdown pass on the first series of the game.

Backup QB Ryan Mallett entered the game after Brady and played the rest of the first half. He finished 12-of-20 for 137 yards and led the Patriots on two scoring drives with a field goal drive and second scoring drive that ended in a 22yard touchdown pass to Sudfeld to give the Patriots an 18-7 lead.

New England's defense had four sacks on the night with two from LB Brandon Spikes on each of Tampa Bay's first two drives. Spikes sacked Buccaneers QB Josh Freeman for a 4-yard loss on the Buccaneers first offensive play from scrimmage. Third-round draft pick CB Logan Ryan also made a big play, intercepting Buccaneers QB Mike Glennon and returning the pick 53 yards for a touchdown in the third quarter.

LAST REGULAR SEASON MEETING Patriots 35, Buccaneers 7					
October 25, 200	October 25, 2009 ★ Wembley Stadium				
	1	2	3	4	Final
New England Patriots	14	7	7	7	35

New England Patriots1477735Tampa Bay Buccaneers07007The New England Patriots made their first appearance in
the NFL's International Series of games in front of over
84,000 fans at London's historic Wembley Stadium and put
on a show. QB Tom Brady threw for over 300 yards and
three touchdown passes in a 35-7 win over the Tampa Bay

Buccaneers. The Patriots built a 21-0 lead with New England winning in blowout fashion for the second straight week. New England outgained Tampa Bay 414 total yards to 240 total yards and held the Buccaneers to just 78 total yards in the second half.

Brady had touchdown passes to WR Wes Welker (14 yards), WR Sam Aiken (54 yards) and TE Benjamin Watson (35 yards) to counter two interceptions in the second quarter, his first intercepted pass since Week 2. He finished 23 of 32 for 308 yards before being relieved by backup QB Brian Hoyer late in the game.

Safety Brandon Meriweather set the tone for New England when he intercepted a Tampa Bay pass and returned it 39 yards for a touchdown to end Tampa Bay's first drive. Tampa Bay drove to the New England 33-yard line on the next series before Meriweather struck again with his second interception.

The Patriots increased their lead to 14-0 when Welker caught a screen pass from Brady and weaved in and out of traffic for a 14-yard touchdown. Welker finished the game with 10 receptions for 107 yards and the one touchdown.

New England was primed to score again on their next drive, but Brady was intercepted in the end zone on a pass attempt to WR Randy Moss. The miscue was not enough to dampen the day. Brady responded on the next series with a pass to WR Sam Aiken, who broke two tackles on his way to a 54-yard touchdown and a 21-0 lead.

LAST REGULAR SEASON MEETING Patriots 35, Buccaneers 7 (CONTINUED)

Tampa Bay finally got on the scoreboard with 1:21 left in the first half but was held scoreless in the second half. New England extended their lead to 28-7 on their first drive of the third quarter when Brady completed a 10-play, 73-yard drive with a 35-yard scoring pass to Watson. RB Laurence Maroney added a one-yard touchdown in the fourth quarter to complete the scoring for the Patriots.

CONNECTIONS

New England Ties

- Buccaneers Co-President of the Glazer Family Foundation Darcie Glazer Kassewitz attended Suffolk Law School in Boston, Mass., where she earned her Juris Doctorate in 1993.
- Buccaneers Defensive Coordinator Bill Sheridan was the linebackers coach at the University of Maine from 1987-1988.
- Buccaneers Head Strength and Conditioning Coach Jay Butler was the Director of Speed, Strength and Conditioning at Dartmouth College in Hanover, N.H. from 1996-2000.
- Buccaneers Linebackers Coach Bob Fraser coached the defensive line at Holy Cross in Worcester, Mass. from 1992-1995. Fraser also served as the Offensive Tackles Coach, Tight Ends Coach and Special Teams Coordinator during his lone season at Northeastern University in 1996.
- Buccaneers Assistant Strength & Conditioning Coach Bob Gilmartin, a native of Millis, Mass., attended Millis High School and graduated from the University of Massachusetts at Amherst in 1989.
- Buccaneers Assistant Defensive Backs Coach Jeff Hafley served as the running backs coach at Worcester Polytechnic University in 2001.
- Buccaneers Assistant Offensive Line Coach Steve Loney was an assistant head coach and offensive tackles/tight ends coach for one season (1994) at the University of Connecticut.
- Buccaneers Defensive Assistant Tem Lukabu coached the linebackers at the University of Rhode Island from 2008-2009.
- Buccaneers Quarterbacks Coach John McNulty coached wide receivers for three seasons (1994-1997) at the University of Connecticut.
- Buccaneers QB Dan Orlovsky is a native of Shelton, Conn., and played football at the University of Connecticut from 2001-2004.

Former Patriots

- Buccaneers Pass Rush Specialist Coach Bryan Cox played one season with the Patriots, earning a Super Bowl ring with the club in 2001.
- Buccaneers Defensive Line Coach Randy Melvin served as the Patriots Defensive Line Coach under Bill Belichick from 2000-2001 and won a Super Bowl with the club in 2001.
- Buccaneers Senior Offensive Assistant Jimmy Raye spent one season as the Patriots offensive coordinator (1990).
- Buccaneers DE Trevor Scott signed with the Patriots on March 17, 2012 and contributed three sacks in 11 games during the 2012 season as a backup defensive end. Scott also recorded one forced fumble on the season to go along with 11 tackles.



PATRIOTS VS. BUCCANEERS

CONNECTIONS (continued)

Buccaneers C Ted Larsen was drafted by the Patriots in the sixth round of the 2010 NFL Draft and signed with the club on May 18, 2010 before being released during final cuts on Sept. 4.

Former Buccaneers

- Patriots CB Kyle Arrington was signed to the Buccaneers practice squad on Sept. 17, 2009 and spent nearly a year with the club before being waived on Sept. 11, 2010.
- Patriots LB LeGarrette Blount was claimed off waivers by the Buccaneers on Sept. 6, 2010 and spent three seasons with the club before being traded to the Patriots during the 2013 NFL Draft. Blount rushed for 1,939 yards and 13 TDs in three seasons with Tampa Bay, including a 1,007-yard, 6-TD campaign during his rookie year in 2010.
- Patriots CB Aqib Talib spent four-plus seasons with the Buccaneers from 2008-2012 after the club took him with the 20th pick in the 2008 NFL Draft. Talib amassed 159 tackles and 18 interceptions in three and a half seasons with Tampa Bay before being traded to the Patriots on Nov. 1, 2012.

Former NFL Teammates

- Patriots S Steve Gregory and Buccaneers WR Vincent Jackson were teammates for six seasons on the San Diego Chargers from 2006-2011.
- Buccaneers CB Darrelle Revis was teammates with Patriots RB Leon Washington (2007-2009) and CB Marquice Cole (2009-2011) for three seasons on the New York Jets.
- Patriots TE Michael Hoomanawanui and Buccaneers DT Gary Gibson were teammates for two seasons with the St. Louis Rams from 2010-2011.
- Patriots OL Will Svitek was teammates with Buccaneers P Michael Koenen for two seasons (2009-2010) on the Atlanta Falcons.
- Buccaneers G Carl Nicks joined Patriots LB Rob Ninkovich and CB Marquice Cole for one season (2008) on the New Orleans Saints.

Former College Teammates

- Patriots DB Duron Harmon, LB Steve Beauharnais and CB Logan Ryan teamed up with Buccaneers TE Tim Wright for four seasons (2009-2012) at Rutgers University. Patriots DB Devin McCourty was teammates with this group at Rutgers for one season (2009) and was also Rutgers teammates with Buccaneers OL Jeremy Zuttah for two seasons (2006-2007) and RB Brian Leanoard for one season (2006).
- Patriots LB Dont'a Hightower and Buccaneers S Mark Barron won two NCAA championships during their four years together as defensive teammates at the University of Alabama from 2008-2011.
- Patriots LB Brandon Spikes and Buccaneers S Ahmad Black were teammates for two seasons (2008-2009) at the University of Florida.
- Patriots CB Alfonzo Dennard and Buccaneers LB Lavonte David were defensive teammates for four seasons (2008-2011) at Nebraska.
- Patriots LB Jerod Mayo was teammates with Buccaneers TE Luke Stocker for one season (2007) at the University of Tennessee.
- Patriots RB Stevan Ridley and Buccaneers WR Russell Shepard were teammates for two seasons (2009-2010) at LSU.
- Patriots DE Chandler Jones was teammates with Buccaneers WR Mike Williams during the 2009 season at Syracuse University.

CONNECTIONS (continued)

- Buccaneers DT Akeem Spence was teammates with Patriots DL Michael Buchanan and DB Tavon Wilson for two seasons (2010-2011) at Illinois.
- Patriots LB Chris White and Buccaneers CB Johnathan Banks were teammates for two seasons at Mississippi State from 2009-2010.
- Patriots LS Danny Aiken was teammates with Buccaneers WR Kevin Ogletree for two seasons (2007-2008) at the University of Virginia.

WHAT TO LOOK FOR THIS WEEK VS. TAMPA BAY TOM BRADY

- Tom Brady needs one touchdown pass against the Buccaneers to extend his streak to 51 straight games with at least one touchdown pass. It is the second longest streak of all time, behind Drew Brees (54).
- Brady tied Drew Brees with his ninth NFL game with four touchdowns, 300 yards and no interceptions against St. Louis (10/28/12) and needs one more such game to be alone in first place.
- Brady has the fifth most 300-yard games in NFL history with 53, behind Peyton Manning (74), Drew Brees (69), Dan Marino (63) and Brett Favre (62).
- Brady (337) needs five touchdowns against the Buccaneers to move into a tie with Fran Tarkenton (342) for fourth place all-time.
- Brady needs three more touchdowns to become the fifth NFL player with at least 340 career touchdown passes.

JULIAN EDELMAN

- Julian Edelman to keep his punt return average at 12.9. He has the highest punt return average in NFL history at 12.9 (81-1047) and is one of seven NFL players with a punt return average of 12.0 or above.
- Edelman needs one more punt return for a touchdown to set the team mark with his fourth punt returned for a touchdown. He is tied with Irving Fryar and Troy Brown with three returns for a touchdown.

STEPHEN GOSTKOWSKI

 Stephen Gostkowski has seven career 50-yard field goals and needs one more to tie Adam Vinatieri for the most in Patriots team history.

JEROD MAYO

 Jerod Mayo to start the season with 10-plus tackles in the first three games for the second straight season. Mayo had 15 tackle at Buffalo and 10 tackles vs. the New York Jets.

ROB NINKOVICH

 Rob Ninkovich has the most fumble recoveries of any NFL player over the last four years (2010-13) with 10 and can add on to that total with a fumble recovery against the Buccaneers.

LEON WASHINGTON

 Leon Washington needs one more kick returned for a touchdown to set the NFL record. He is tied with Josh Cribbs with eight career returns for a touchdown.

TEAM

• The Patriots have forced a turnover in 29 straight games dating back to 2011. The NFL record for most consecutive games with a turnover since the merger in 1970 is 71 by Philadelphia from 1985-1990. The last time the Patriots did not register at least one turnover was on Oct. 9, 2011 vs. the New York Jets.



LAST GAME: PATRIOTS VS. JETS

PATRIOTS 13, NEW YORK JETS 10

September 12, 2013 🛪 Gillette Stadium

	1	2	3	4	Final
New York Jets	3	0	7	0—	10
New England Patriots	10	3	0	0—	13

The New England Patriots defense held the New York Jets to 10 points and forced four turnovers, including three fourth-quarter interceptions in a 13-10 win before a national audience on Thursday Night Football. It was the Patriots 12th straight win against an AFC East Divisional opponent.

Holding a slim 13-10 fourth quarter lead, the Patriots defense ended three of the Jets' final four drives with interceptions, including two by CB Aqib Talib and one by CB Alfonzo Dennard.

Talib forced three Jets turnovers overall. In addition to his two fourth-quarter interceptions, Talib forced a fumble in the first quarter when he stripped Stephen Hill of the ball to give the Patriots a first down at the 11-yard line to set up a field goal. In the fourth quarter, with the Jets at the Patriots' 27yard line looking to tie the game or take the lead, Talib grabbed a QB Geno Smith pass that was tipped by CB Kyle Arrington to halt a Jets scoring threat. Then, with 48 seconds left in the game, Talib intercepted another Smith pass at the Jets' 46-yard line to give the Patriots possession and allow New England to run out the clock and seal the 13-10 win.

Despite a night when the Patriots had more punts (11) than first downs (9), and QB Tom Brady completing only 19 of 39 passes for 185 yards, the team took a 10-0 first quarter lead and had a chance to take a big lead before the half. After adding a second quarter field goal for a 13-3 advantage, Brady appeared to connect with rookie WR Kenbrell Thompkins for 25-yard touchdown pass with 24 seconds to play in the first half. The play was reviewed and reversed and four plays later, K Stephen Gostkowski missed a 43-yard field goal.

Brady opened the game with a 6-play, 81-yard drive that was culminated when rookie WR Aaron Dobson caught a 39yard touchdown pass on his very first NFL play from scrimmage. It was Brady's 50th straight game with at least one touchdown, joining Drew Brees as the only two quarterbacks with streak of at least 50 touchdown passes.

Later in the period, Talib's forced fumble helped set up a 21-yard field goal by Gostkowski for a 10- first quarter lead.

A 38-yard pass from Brady to rookie WR Kenbrell Thompkins helped get in position for a 30-yard Gostkowski field goal in the second quarter for a 13-3 lead.

The New England offense managed just three first downs and 61 yards in the second half and did not score any points.

The Jets cut the lead to 13-10 on RB Bilal Powell's 3-yard touchdown run with 5:05 left in the third quarter. Then Smith threw three fourth quarter interceptions to help seal the win for the Patriots.

BRADY EXTENDS STREAK TO 50 GAMES WITH AT LEAST ONE TOUCHDOWN; JOINS DREW BREES AS THE ONLY PLAYERS WITH A STREAK OF AT LEAST 50 TDS

Tom Brady extended his streak to 50 straight games with at least one touchdown in the first quarter with his 39-yard touchdown pass to WR Aaron Dobson. It is the second longest touchdown streak in NFL history, behind Drew Brees (54) and the longest active streak. Brady and Brees are the only NFL players with streak of 50 or more consecutive games with at least one touchdown.

PATRIOTS DEFENSE COMES UP BIG

The Patriots defense held the Jets to 10 points and forced four turnovers, including three fourth-quarter interceptions. Holding a slim 13-10 lead, the Patriots defense ended three of the Jets' final four drives with interceptions, including two by Aqib Talib and one by Alfonzo Dennard. New England added four sacks, including two from Chandler Jones.

TALIB FORCED THREE TURNOVERS

Cornerback Aqib Talib forced three Jets turnovers, including a pair of fourth-quarter interceptions to help seal the 13-10 win. In the first quarter, Talib forced a fumble when he stripped Stephen Hill of the ball to give the Patriots a first down at the 11-yard line to set up a field goal. In the fourth quarter, with the Jets at the Patriots' 27-yard line looking to tie the game or take the lead, Talib grabbed a Geno Smith pass that was tipped by Kyle Arrington to halt a Jets scoring threat. Then, with 48 seconds left in the game, Talib intercepted another Smith pass at the Jets' 46-yard line to give the Patriots possession and allow New England to run out the clock and seal the 13-10 win.

AARON DOBSON SCORES ON FIRST NFL PLAY

2013 second round draft pick WR Aaron Dobson scored on a 39-yard touchdown pass from Tom Brady in the first quarter on the first play of his NFL career. Dobson was inactive for the season opener at Buffalo. He is the first Patriots player to catch a touchdown on his first career reception since TE Rob Gronkowski scored on a 1-yard touchdown catch on Sept. 12, 2010 vs. Cincinnati in the season opener.

EDELMAN SETS CAREER HIGH WITH 13 RECEPTIONS

Julian Edelman had 13 receptions for 78 yards, setting a new career high for most catches in a game. Edelman's previous career high was 10 receptions for 103 yards on Jan. 3, 2010 in the 2009 regular season finale at Houston. The Patriots have now had a player with at least 10 catches in each of their games this season.

BRADY COMPLETES TWO 30-YARD PASSES TO ROOKIE WIDE RECEIVERS

Tom Brady had two passes to rookie wide receivers for more than 30 yards. Brady had a 39-yard touchdown to rookie WR Aaron Dobson in the first quarter and then hit a 38yarder to WR Kenbrell Thompkins in the second quarter to set up a field goal.

PATRIOTS FORCE A TURNOVER FOR THE 29TH STRAIGHT GAME

The Patriots have now forced a turnover in 29 straight games dating back to 2011, including all 16 regular season games of 2012 and now the first two games of 2013 after CB Aqib Talib forced a fumble that was recovered by DB Devin McCourty in the first quarter. The NFL record for most consecutive games with a turnover since the merger in 1970 is 71 by Philadelphia from 1985-1990. The last time the Patriots did not register at least one turnover was on Oct. 9, 2011 vs. the New York Jets.

DENNARD HAS FOURTH CAREER INTERCEPTION

Second-year cornerback Alfonzo Dennard intercepted New York's Geno Smith at the Patriots' 31-yard line in the fourth quarter with New England holding a 13-10 lead. The interception was Dennard's first of the 2013 season and the fourth of his career. As a rookie in 2012, Dennard had three interceptions, including one returned 87 yards for a touchdown against Indianapolis on Nov. 18, 2012.



LAST GAME: PATRIOTS VS. JETS

PATRIOTS OFF TO A 2-0 START

The Patriots are off to a 2-0 start for the 12th time in team history and the seventh time under head coach Bill Belichick. Belichick has led the Patriots to a 2-0 start in 2002, 2004, 2006, 2007, 2008, 2011 and now 2013. The Patriots also started 2-0 in 1964, 1974, 1986,1997 and 1999.

BELICHICK CLOSING IN ON FIFTH ON THE ALL-TIME COACHING LIST

Bill Belichick won his 207th career game, bringing him within two wins of Chuck Noll for fifth place on the NFL's all-time wins list.

CHANDLER JONES HAS SECOND TWO-SACK GAME OF HIS CAREER

DE Chandler Jones tied his career high with his second two sack game. He had his first two-sack game at Seattle on Oct. 14, 2012. Jones sacked Jets QB Geno Smith twice in the second quarter. First, he dropped Smith for an 11-yard loss on third-and-5 in the second quarter, forcing a Jets punt on the next play. On the Jets' next drive, Jones sacked Smith again, this time for a 5-yard loss.

PATRIOTS IMPROVE TO 11-1 IN HOME OPENERS AT GILLETTE STADIUM

With the win, the Patriots are now 11-1 all-time in home openers at Gillette Stadium. New England is now 30-24 overall in home openers.

BRADY MOVES PAST DREW BLEDSOE INTO SEVENTH PLACE ON THE NFL COMPLETION LIST

Brady (3,846 completions) moved past Drew Bledsoe (3,839) into seventh place on the NFL's all-time completion list. Brady entered the game needing 13 completions and reached the milestone in the third quarter on a 10-yard pass to WR Julian Edelman. Warren Moon is in sixth place with 3,988 career pass career completions.

PATRIOTS EXTEND STREAK TO 12 STRAIGHT WINS OVER AFC EAST OPPONENTS

The Patriots extended their streak to 12 straight wins over AFC East opponents. After losing at Buffalo, 34-31 in 2011, the Patriots won their remaining four AFC East games that year and then finished a perfect 6-0 against AFC East opponents in 2012. The Patriots first two wins of the 2013 season were against AFC East opponents. The Patriots previous longest winning streak against AFC opponents was 9 games, starting on Sept. 21, 2003 with a 23-16 win vs. NY Jets and ending on Dec. 20, 2004 with a 29-28 loss at Miami.

The Patriots are tied with Baltimore (2010-12), Green Bay (2010-12) and Indianapolis (2004-06) for the longest winning streak against division opponents since realignment in 2002. It is the longest current streak. Denver is second with six straight division wins.

PATRIOTS ARE THE NFL'S BEST AT HOME

Since their state-of-the-art facility opened at the beginning of the 2002 season, the Patriots own the NFL's best record at home overall. The Patriots own an overall record of 74-15 (.831) at Gillette Stadium in regular season games and an 84-18 (.824) record including playoffs.

PATRIOTS ARE SHARP AT GILLETTE

The Patriots own an overall record of 74-15 (.831) at Gillette Stadium in regular season games.

WASHINGTON AND MULLIGAN MAKE THEIR PATRIOTS DEBUTS; DOBSON AND HARMON MAKE NFL DEBUTS

Leon Washington and Matthew Mulligan made their Patriots debuts, while 2013 draft picks WR Aaron Dobson and DB Duron Harmon made their NFL debuts. Washington, Dobson and Harmon were inactive in the season opener. Mulligan was re-signed by the team during the week.

OUICK HITS

• Michael Buchanan had his first career sack, a 6-yarder of Jets QB Geno Smith on third-and-15 in the second quarter to force a Jets punt on the next play.

QUICK HITS

- Dont'a Hightower pushed New York's Tommy Bohanon out of bounds for a 3-yard loss on a third-quarter pass play, setting up a third-and-11 that the Jets did not convert. At the time, the Patriots were clinging to a 13-10 lead and the Jets had the ball looking to tie the score or take the lead.
- Kyle Arrington tipped a Geno Smith pass in the fourth quarter intended for Clyde Gates that was intercepted by Aqib Talib. The turnover came with the Jets driving inside the Patriots' 30-yard line and New England holding a 13-10 fourth-quarter lead.
- Kyle Arrington broke up a deep Geno Smith pass intended for WR Clyde Gates in the second quarter.



PATRIOTS TEAM NOTES

PATRIOTS NOTES OF INTEREST

BILL BELICHICK

- Bill Belichick (207) is in sole possession of sixth place all time in career wins and needs two more wins to tie Chuck Noll, who is in fifth place with 209 career wins.
- Belichick (18) needs one more postseason victory to tie Don Shula (19) for second place in postseason wins. Tom Landry (20) is in first place.
- •Belichick has five conference titles and needs one more to match Don Shula, who led his teams to six Super Bowls.
- Belichick has led the Patriots to 12 consecutive winning records (2001-12). He is tied with Curly Lambeau (12 1921-32) for third all-time. The NFL record is 20 by Tom Landry (1966-85) followed by 14 by Curly Lambeau (1934-47).

TOM BRADY

- Tom Brady has 53 career 300-yard games, including eight in 2012, and ranks fifth all-time for most 300-yard games.
- Brady (34) reached 30 touchdown passes in 2012 for the third straight season and became just the fifth player in NFL history with at least 30 touchdown passes in four seasons overall.
- Brady (4,827) reached 4,000 passing yards in 2012. He is just the fifth player in NFL history to reach 4,000 yards in five or more seasons: Peyton Manning (12), Drew Brees (7), Dan Marino (6) and Brett Favre (6).
- Brady has thrown at least one touchdown pass in 50 straight games, the NFL's longest active streak. Brady's 50 straight games with at least one touchdown pass is second all-time, behind Drew Brees (54).
- Brady is the only quarterback in NFL history to have thrown for at least one touchdown pass in each game for three consecutive seasons after throwing at least one touchdown in all 16 games in 2012. He has thrown for at least one touchdown in the first two games of 2013.
- Brady had 401 completions in 2012 for the second straight season and joined Drew Brees (5), Peyton Manning (2) and Matthew Stafford (2) as the only NFL quarterbacks with at least two 400 completion seasons.

ROB GRONKOWSKI

- Rob Gronkowski (10 touchdowns in 2010 and 18 in 2011) became the first tight end in NFL history with three straight 10plus touchdown seasons after reaching 11 for the season in 2012. Gronkowski and Antonio Gates (13 in 2004 and 10 in 2005) are the only tight ends to have back-to-back 10-plus touchdown seasons.
- Gronkowski joins Randy Moss (2007, 2008 and 2009) and Corey Dillon (2004, 2005, 2006) as the only Patriots with three straight 10-plus touchdown seasons and three 10-plus seasons overall.
- Gronkowski has 38 receiving touchdowns and 39 touchdowns overall (38 receiving and 1 rushing) since 2010. The 38 receiving touchdowns are the most in the NFL in that time span, and the 39 overall touchdowns are third, behind Arian Foster (48) and Adrian Peterson (42).
- Gronkowski has 38 touchdowns in just 43 games. He can become the fastest to 40 touchdowns. Antonio Gates currently holds the record after reaching 40 touchdowns in 71 games.

JEROD MAYO

• Jerod Mayo has registered 100 or more tackles in five straight seasons and needs one more 100-tackle season to tie Fred Marrion (6) for the all-time lead in team history.

ROB NINKOVICH

• Rob Ninkovich has 10 fumble recoveries over the last four seasons (2010-13), the most of any player in the NFL over that time. Vince Wilfork is second with seven.

STEVAN RIDLEY

• Stevan Ridley rushed for 1,263 yards in 2012 and will be looking to become the third Patriots player with back-to-back 1,000 yard seasons, joining Jim Nance (19966-67) and Curtis Martin (1995-97).

PATRIOTS NOTES OF INTEREST (continued)

• Ridley scored 12 touchdowns in 2012 and will look to become the fourth running back in team history with back-to-back 10plus touchdowns in a season, joining Corey Dillon (2004, 2005, 2006), BenJarvus Green-Ellis (2010, 2011) and Curtis Martin (1995, 1996).

<u>TÈAM</u>

- •The Patriots led the NFL with 557 points in 2012, the second most in team history and the third most in NFL history. The 2007 Patriots set the NFL record 589 points in 2007.
- The Patriots offense set an NFL record for most first downs in a season with a total of 444 in 2012. The previous record was 416 by New Orleans in 2011.
- The Patriots scored 67 touchdowns in 2012, the second most in the team history and tied for the fourth most in NFL history. The Patriots set the NFL record with 75 touchdowns in 2007.
- •The Patriots had 25 rushing touchdowns in 2012, the second most in team history to the 30 in 1978.
- The Patriots finished 2012 with 6,846 total yards, second in team history to the 6,848 in 2011 and the fifth most in NFL history.

PATRIOTS 2013 TEAM CAPTAINS

The Patriots team captains were elected by their teammates. Quarterback Tom Brady and G Logan Mankins are the offensive captains. Nose tackle Vince Wilfork and LB Jerod Mayo are the defensive captains. Wide receiver Matthew Slater is the special teams captain. Brady has been chosen as a captain for the 12^{th} straight season. Wilfork is a captain for the sixth straight season, while Mayo is in his fifth season serving as a captain. Mankins, and Slater are captains for a third time.

PATRIOTS HAVE BEST NFL RECORD OVER PAST TEN YEARS

The Patriots record of 128-34 (.790) over the past 10 seasons is the best in the NFL. Over the past 10 years, only five NFL teams have posted a winning percentage of .600 or better.

Team	W	L	Т	Pct.
New England	128	34	0	.790
Indianapolis	113	49	0	.698
Pittsburgh	103	59	0	.636
Green Bay	99	63	0	.611
Baltimore	98	64	0	.605

PATRIOTS ARE TIED FOR SECOND-BEST OPENING MONTH RECORD IN THE LAST 10 YEARS

Getting off to a strong start is important. Over the last 10 years, eight teams have a winning percentage of at least .600 through the season's first month. Those eight teams have combined to win eight of the 10 Super Bowl championships during that span. The Patriots are tied with Dallas for the second-best opening month record in the last 10 seasons with a 23-10 (.697) record.

BEST OPENING-MONTH RECORD			
(200	3-2013)		
Team R	lecord	Pct.	
Indianapolis	24-10	.706	
New England	23-10	.697	
Seattle	23-11	.676	
Dallas	22-11	.667	
Denver	24-12	.667	
Baltimore	22-12	.647	
N.Y. Giants	20-14	.588	
Pittsburgh	20-15	.571	



PATRIOTS SUSTAINING SUCCESS

PATRIOTS ARE MOST FREQUENT SUPER BOWL TEAM OVER LAST 30 YEARS

The Patriots have won seven conference championships since the 1985 season and have more conference titles than any other team over the last 30 years (since 1983). Additionally, the Patriots' six conference titles over the last 25 years are two more than the next closest team and New England's six conference championships in the last 20 years are also more than any other team. New England also has more conference titles over the last 15 years (5) and over the last 10 years (4) than any other team.

Most Conference Championships in Last 5 Years (2008-2012)

Pittsburgh	2
New England	1
N.Y. Giants	1
New Orleans	1
Indianapolis	1
Green Bay	1
Arizona	1
Baltimore	1
San Francisco	1

Most Conference Championships

III Last 10 Tears (2003-2012)	
New England	<mark>4</mark>
Pittsburgh	3
Indianapolis	2
N.Y. Giants	
9 Other Teams	1

Most Conference Championships in Last 15 Years (1998-2012) New England 5 Pittsburgh 3 N.Y. Giants 3 Indianapolis 2 St. Louis Rams 2 Baltimore 2

Most Conference Championships in Last 20 Years (1993-2012)

New Eligiditu	0
Pittsburgh	4
Green Bay	
N.Y. Giants	
6 Other Teams	2

Conference Championships in Last 25 Years (1988-2012)

111 Last 25 Tears (1900-2012)	
New England	6
Buffalo	4
N.Y. Giants	4
Pittsburgh	4
San Francisco	4
Dallas	3
Denver	3
Green Bay	3

Most Conference Championships in Last 30 Years (1983-2012)

111 Last 30 Tears (1903-2012)	
New England	7
Denver	5
N.Y. Giants	5
San Francisco	5
Buffalo	4
Pittsburgh	4
Dallas	3
Green Bay	3
Washington	3

WHAT HAVE YOU DONE FOR ME LATELY?

Since the 2010 season, the Patriots have maintained their spot atop the NFL in terms of regular season winning percentage and regular season points scored. Since the beginning of the 2010 season, the Patriots have the NFL's highest winning percentage and have scored the most points in the NFL. Since 2011, the Patriots are tied for the best winning percentage with the Green Bay Packers and have scored the most points.

HIGHEST WINNING PERCENTAGE SINCE 2010

Team	W	L	Т	Pct.	PF	PA
New England Patriots	41	9	0	.820	1624	1017
Atlanta Falcons	37	13	0	.740	1283	984
Green Bay Packers	37	13	0	.740	1447	989
Baltimore Ravens	35	15	0	.700	1174	935
New Orleans Saints	33	17	0	.660	1431	1131
Pittsburgh Steelers	32	17	0	.653	1045	789
San Francisco 49ers	31	18	1	.630	1119	905
Chicago Bears	31	19	0	.620	1117	955

HIGHEST WINNING PERCENTAGE SINCE 2011

Team	W	L	Т	Pct.	PF	PA
New England Patriots	27	7	0	.794	1106	704
Green Bay Packers	27	7	0	.794	1059	749
San Francisco 49ers	25	8	1	.750	814	559
Atlanta Falcons	24	10	0	.706	869	696
Houston Texans	24	10	0	.706	858	661
Baltimore Ravens	23	11	0	.676	817	665
Denver Broncos	23	11	0	.676	880	729

HIGHEST WINNING PERCENTAGE SINCE 2012

Team	W	L	Т	Pct.	PF	PA
Denver Broncos	15	3	0	.833	571	339
New England Patriots	14	4	0	.778	593	362
Atlanta Falcons	14	4	0	.778	467	346
Houston Texans	14	4	0	.778	477	383
Seattle Seahawks	13	5	0	.722	453	255
San Francisco 49ers	12	5	1	.694	434	330
Indianapolis Colts	12	6	0	.667	398	428

MOST POINTS SCORED SINCE 2010

Team	Points
Team New England Patriots	1624
Green Bay Packers	1447
New Orleans Saints	1431
Atlanta Falcons	1283
New York Giants	1271
Detroit Lions	1268
San Diego Chargers	1258
Houston Texans	1248

MOST POINTS SCORED SINCE 2011

Team	Points
New England Patriots	1106
Green Bay Packers	
New Orleans Saints	1047
Detroit Lions	901
Denver Broncos	
New York Giants	
Atlanta Falcons	

MOST POINTS SCORED SINCE 2012

Team	Points
New England Patriots	<mark> 593</mark>
Denver Broncos	571
New Orleans Saints	500
Green Bay Packers	499
New York Giants	483
Washington Redskins	483
Houston Texans	477



INSIDE THE NUMBERS

BY THE NUMBERS

The number of interceptions in the end zone by DB Devin McCourty in 2012. He led the team with five interceptions. It is the second time in three years that he has led the team in interceptions.

The Patriots own the top three totals in NFL history for most ball control plays from scrimmage with 1,199 in 1994, 1,191 in 2012 and 1,187 in 1995.

З

5

Linebacker Jerod Mayo has led the Patriots in tackles in each of the last five seasons, amassing 648 tackles over that five-year span.

10

The number of fumble recoveries by Rob Ninkovich over the last four years (2010-13), the most of any player in the NFL. Brian Urlacher and Vince Wilfork are second with seven.

10

The number of Rob Gronkowski receptions in 2012 that did not result in a first down. Gronkowski generated 45 first downs on 55 receptions for an 81.8% first down rate, trailing only Buffalo's Scott Chandler among tight ends with at least 40 receptions.

10

The Patriots have now won 10 straight season openers to join Dallas (17), Miami (11) and Portsmouth/Detroit (10) as the only teams with 10 straight opening day wins.

10

Jerod Mayo has had two straight 10-plus tackles games to start the 2013 season with 15 at Buffalo and 10 vs. the New York Jets.

12

The Patriots enter the season having compiled a winning record in 12 consecutive seasons and are the third team in NFL history to have 12 straight winning seasons since the 1970 merger.

12

The Patriots have won 12 straight games against AFC East opponents, tied with Baltimore, Green Bay and Indianapolis for the longest streaks of wins against division opponents since the 2002 NFL realignment.

12.9

Julian Edelman has a 12.9 punt return average on 75 returns, the best in NFL history. He is one of just seven NFL players to ever average 12.0 or above on punt returns.

13

The Patriots have 13 rookies on their roster, including 7 draftees and 6 undrafted free agents.

18

Eighteen players on the Patriots 53-man roster entered the NFL as undrafted free agents.

20

Including the 13 rookies, there are seven new veterans on the team for a total of 20 new faces on the 2013 Patriots roster.

29 The Patriots have forced a turnover in 29 straight games, dating back to 2011.

48.7

The Patriots led the NFL with by converting on 110 of 226 third down attempts for a 48.7 conversation percentage in 2012. Atlanta was second with a 45.1 rate.

1,379

The number of total snaps by Ryan Wendell in 2012 (1,231 offense and 148 on special teams), to lead the NFL.

TOM BRADY BY THE NUMBERS

Brady is tied with John Elway as the only quarterback to lead his team to five conference titles. Brady needs to play in one more Super Bowl to match DL Mike Lodish, who played in six (four with Buffalo and two with Denver).

TOM BRADY BY THE NUMBERS (continued)

The number of 12-win seasons that Brady has guided the Patriots to during his career, second only to Peyton Manning's nine.

10

The number of division championships by Tom Brady, surpassing the nine division titles by Joe Montana and Peyton Manning for an NFL record.

50

The number of consecutive games that Brady has thrown at least one touchdown pass, the longest active streak in the NFL and the second longest streak behind Drew Brees (54).

95.7

The percent of quarterback keepers converted by Brady (88 of 92) for first downs (66-of-68 on third-and-2 or less and 22 of 24 on fourth-and-2 or less).

108

The number of times that Brady has thrown two or more touchdowns in a game. The Patriots are 92-16 (.852) when he throws for two or more touchdowns.

5,949

Tom Brady leads the NFL with 5,949 passing yards in the postseason.

THE KRAFT ERA

The number of Super Bowl championships the Patriots have won since Robert Kraft purchased the team in 1994. That mark is the highest total in the NFL over that span. Only Denver (2; 1997 and 1998), Pittsburgh (2; 2005 and 2008) and the NY Giants (2: 2007 and 2011) have won multiple Super Bowl titles since 1994.

6

The number of conference championships the Patriots have won since Robert Kraft purchased the team in 1994. That mark is the highest total in the NFL over that span. Pittsburgh is second with four conference titles since 1994.

12

The number of division championships won by the Patriots since Kraft purchased the team in 1994.

14

The number of playoff seasons earned by the Patriots in the 19 seasons since Robert Kraft purchased the team.

31

The number of playoff games the Patriots have appeared in since 1994, the most in the NFL. Green Bay has the second most with 28.

208

The number of consecutive home games that have been sold out, including all playoff and preseason games dating back to the 1994 season opener.

227

The number of games the Patriots have won since Robert Kraft purchased the franchise in 1994. Prior to Kraft's ownership, the team had won 225 total games in its entire history from 1960-93.

THE BELICHICK ERA

3 The number of wins Bill Belichick needs to pass Chuck Noll for fifth all-time in career wins as a head coach. Belichick currently

has 207 victories, while Noll finished his career with 209 wins.

Bill Belichick is the first coach to lead his team to four 500-point seasons (2007, 2010, 2011, 2012).

Belichick has been a part of eight Super Bowls overall, including five as a head coach and three as an assistant coach.

10

The number of 11-win seasons by Bill Belichick, tied with Tom Landry for second to Don Shula's 13.



BILL BELICHICK NEWS & NOTES

THE HEAD COACH

19th season as head coach • 39th NFL season Overall Record: 207-109 (.655) **Regular Season:** 189-101 (.651) **Postseason:** 18-8 (.692) **With Patriots overall (2000-13):** 170-64 (.726) **Super Bowl Titles:** 5 (86, 90, 01, 03, 04) **Conf. Titles:** 8 (86, 90, 96, 01, 03, 04, 07, 11) **Division Titles:** 17 (75, 78, 86, 89, 90, 96, 98,

01, 03, 04, 05, 06, 07, 09, 10, 11, 12)



Bill Belichick is the only head coach in NFL history to win three Super Bowl titles in a four-year span. He has won more regular season games (123) and more games overall (136) during a 10year stretch (2002-2011) than any other coach in NFL History. In the 2007 season, Belichick led the Patriots to the fourth undefeated and untied regular season in NFL history and the first since the NFL established a 16-game schedule in 1978.

BELICHICK NEEDS TWO WINS TO TIE CHUCK NOLL FOR FIFTH ALL-TIME

Bill Belichick reached his 200^{th} career win in the Patriots' 49-19 win at the Jets (11/22/12) to become the eighth NFL coach with 200 career victories and the fourth fastest to do so.

	MOST WINS NFL COACHES				
Hea	ad Coach	Team(s)	Games to Reach 200	Record	
1.	Don Shula	BAL, MIA	286	347-173-6	
2.	George Halas	Chicago	287	324-151-31	
3.	Tom Landry	Dallas	325	270-178-6	
4.	Curly Lambeau	GB,Cards, WA	S 300	229-134-22	
5.	Chuck Noll	Pittsburgh	347	209-156-1	
<mark>6.</mark>	Bill Belichick	CLE, NE	307	207-109-0	
7.	M. Schottenheimer	· CLE, KC, WAS,	SD 339	205-139-1	
8.	Dan Reeves	DEN, NYG, AT	L 373	201-174-2	
9.	Chuck Knox	LAR, BUF, SE	4	193-158-1	
10.	Bill Parcells	NYG,NE,NYJ,E	DAL	183-138-1	
11.	Mike Holmgren	GB, SEA		174-122-0	
12.	Joe Gibbs	Washington		171-101-0	
13.	Paul Brown	CLE, CIN		170-108-6	

BELICHICK EXTENDS STREAK TO 12TH STRAIGHT WINNING RECORD IN 2012

Bill Belichick has led the Patriots to a winning record for 12 consecutive seasons (2001-2012). The only other NFL coach to have at least 10 consecutive winning seasons with one team since the 1970 merger was Tom Landry, who led the Dallas Cowboys to 16 consecutive winning seasons (1970-1985).

BELICHICK ADDS TO HIS RECORD WITH 10 STRAIGHT SEASONS OF 10 WINS

Bill Belichick has coached the Patriots to 10 straight seasons with 10 or more wins, adding to his NFL record streak. Last season, Belichick became the first coach in NFL history with nine straight seasons with at least 10 victories.

BELICHICK FIRST IN NFL HISTORY WITH 13-PLUS WINS IN FIVE DIFFERENT SEASONS

Bill Belichick is the first head coach in NFL history with 13 or more wins in five different seasons.

ne beaboi	101
2003	14-2
2004	14-2
2007	16-0
2010	14-2
2011	13-3

ELITE COMPANY

Bill Belichick is one of nine NFL head coaches to win three or more championships since the league began postseason play in 1933, but the only one to win three in four years. Belichick joined an exclusive club in which each of the eight other members has been enshrined in the Pro Football Hall of Fame. HEAD COACHES WITH THREE OR MORE NFL TITLES (Listed alphabetically)

Championship Team(s)
Patriots (SB XXXVI, XXXVIII, XXXIX)
Cleveland Browns (1950, 54, 55)
Baltimore Colts, New York Jets (1958, 59 SB III)
Washington Redskins (SB XVII, XXII, XXVI)
Chicago Bears (1921, 33, 40, 41, 46, 63)
Green Bay Packers (1929, 30, 31, 36, 39, 44)
Green Bay Packers (1961, 62, 65, SB I, II)
Pittsburgh Steelers (Super Bowl IX, X, XIII, XIV)
San Francisco 49ers (Super Bowl XVI, XIX, XXIII

BELICHICK'S PATRIOTS RENAISSANCE

Once Head Coach Bill Belichick implemented his coaching design on the Patriots, his approach has given him the best record of any NFL head coach who has coached over 40 games since 2001 (including the postseason).

NFL	COACHES' REC	ORDS SIN	CE 20	01	
Coach	Team	W	L	Т	Pct.
Bill Belichick	NE	165	53	0	.757
Tony Dungy	TB/IND	101	41	0	.711
John Harbaugh	BAL	64	31	0	.674
Mike Smith	ATL	58	29	0	.667
Mike Tomlin	PIT	68	38	0	.642

AMONG THE GREATS

Bill Belichick has recorded 207 career wins, which ranks 6th alltime in NFL history. Belichick owns a career winning percentage of .655, which is third all-time, behind George Halas (.682) and Don Shula (.667).

TOP WINNING PERCENTAGE AMONG HEAD COACHES WITH AT LEAST 160 WINS (INCL. POSTSEASON)

WIIIA	LLASII	.00 WINS (INC	L. FU	313	LASU	• • •
Head Coach	Team(s)	Years	W	L	Т	Pct.
George Halas	CHI	1920-29,33-41,46-55,58-67	324	151	31	.682
Don Shula	BAL/MIA	1963-95	347	173	6	.667
Bill Belichick	CLE/NE	1991-95,00-13	207	109	0	.655
Curly Lambeau	GB/CHI/WAS	1921-53	229	134	22	.630
NOTE: Winning percer	tage calculated	using current NFL rules, co	unting a	tie as a	half-win,	half-loss.

SUPER SUCCESS

Bill Belichick is one of just four head coaches to win three Super Bowl championships. Belichick is the only coach to win three Super Bowls in the post-1993 salary cap era.

MOST SUPER BOWL VICTORIES

Head Coach	Team	Titles	Seasons
Chuck Noll	PIT	4	1974, 1975, 1978, 1979
Bill Belichick	NE	3	2001, 2003, 2004
Joe Gibbs	WAS	3	1982, 1987, 1991
Bill Walsh	SF	3	1981, 1984, 1988
NOTE: Sorted by most ree	ent championship. S	Super Bowls hav	ve determined NFL champion since 1966.

PLAYOFF SUCCESS

 MOST PLAYOFF WINS BY AN NFL HEAD COACH

 Coach
 Team(s)
 Wins

 Tom Landry
 Dallas Cowboys
 20

 Don Shula
 Baltimore Colts, Miami Dolphins
 19

 Bill Belichick
 Cleveland Browns, New England Patriots
 18

 Joe Gibbs
 Washington Redskins
 17

 Chuck Noll
 Pittsburgh Steelers
 16



BILL BELICHICK NEWS & NOTES

POSTSEASON PROWESS

BEST PUSTSEAS (minimum of 1	ON RECORDS IN NEL HI 10 games)	SIURT		
Head Coach	Team(s)	W	L	Pct.
Vince Lombardi	GB/WAS	9	1	.900
Tom Flores	Oakland	8	3	.727
Bill Walsh	San Francisco	10	4	.714
Joe Gibbs	Washington	17	7	.708
Bill Belichick	CLE/NE	18	8	.692
John Harbaugh	Baltimore	9	4	.692
Jimmy Johnson	DAL/MIA	9	4	.692

BELICHICK IS GOOD IN DECEMBER

Bill Belichick is 47-8 (.855) in December with New England, the best record in December among head coaches with one team in NFL history (min. 25 games). George Seifert is second (27-6, .818).

BELICHICK NAMED COACH OF THE YEAR 3 TIMES

The Associated Press named Bill Belichick the NFL's Coach of the Year in 2010. It was the third time that Belichick earned the honor. He was also named Coach of the Year following the 2003 and 2007 seasons. Belichick joins Don Shula (4-time winner) and Chuck Knox as the only three-time winners.

BELICHICK FIRST WITH 14 WINS IN FOUR SEASONS

Bill Belichick guided the Patriots to an NFL-best 14-2 record in 2010. Belichick is the first head coach ever to win at least 14 regular-season games in four separate seasons. Only four other coaches — San Francisco's George Seifert (3), Washington's Joe Gibbs (2), Chicago's Mike Ditka (2) and Miami's Don Shula (2) — have more than one 14-win season.

BELICHICK FIRST HEAD COACH IN NFL HISTORY TO LEAD A TEAM TO THREE STRAIGHT 500-POINT SEASONS

Bill Belichick is the first head coach in NFL history to lead a team to three straight 500-point seasons (2010-2012). The Patriots are the first franchise in NFL history to score 500 or more points in four seasons (2007-589, 2010-518, 2011-513 and 2012-557). St. Louis is the only other team to have done it three times (1999-526, 2000-540, 2001-503).

BELICHICK HAS BEEN A PART OF EIGHT SUPER BOWLS DURING HIS CAREER

Belichick has been a part of eight Super Bowls as an assistant coach and head coach, the most in NFL history.

Most Super Bowl Appearances as a head coach or assistant

Head Coach	Super Bowls
Bill Belichick	8 (five as a head coach)
Dan Reeves	7 (four as a head coach)
Don Shula	6 (six as a head coach)
Tom Landry	5 (five as a head coach)
Chuck Knoll	5 (four as a head coach)
Marv Levy	5 (four as a head coach)





<u>Tom Brady News & Notes</u>

BRADY'S CAREER NOTES

RECORDING SUCCESS

Tom Brady has quarterbacked the Patriots to victories in 138 of his 177 career regularseason starts, compiling a .780 winning percentage and giving him the best record of any quarterback in the Super Bowl era (since 1966). Brady reached 125 career wins in the fewest starts among quarterbacks in NFL history.



TOP WINNING PERCENTAGES IN SUPER BOWL ERA

(Since 19	66, Minimu	m 50 Starts,	Regular	Seaso	n Only)
Player	Team(s)	Years	W	L	Т	Pct.
Tom Brady	NE	2000-12	138	39	0	.780
Roger Staubach	DAL	1969-79	85	29	0	.746
Joe Montana	SF/KC	1979-94	117	47	0	.713
ACTIVE	QUARTERE	ACKS WINN	ING PER	CENT	AGE	

Minimum 32 Starts (two full seasons), Regular Season Only

Minimum 32 Star	s (two tuli se	easons), Re	gular Se	ason Un	iiy
<u>Quarterback</u>	Team(s)	W	L	Т	Pct.
Tom Brady	NE	138	39	0	.780
Matt Ryan	ATL	57	23	0	.713
Peyton Manning	IND/DEN	156	70	0	.690
Ben Roethlisberger	PIT	87	41	0	.680
Joe Flacco	BAL	55	27	0	.671
Aaron Rodgers	GB	53	27	0	.663
Philip Rivers	SD	71	43	0	.623

MOST CAREER WINS AS A STARTER

(Regular season only) Bold Indicates active player

-	(Regular seas	,		cates a	
Rk	Name	W	L	<u> </u>	Pct.
1.	Brett Favre	186	112	0	.624
2.	Peyton Mannin	g 156	70	0	.690
3.	John Elway	148	82	1	.643
4.	Dan Marino	147	93	0	.613
5.	Tom Brady	138	39	0	.780
6.	Fran Tarkenton	124	109	6	.531
7.	Johnny Unitas	119	64	4	.647
8.	Joe Montana	117	47	0	.713
9.	Terry Bradshaw	107	51	0	.677
10.	Warren Moon	102	101	0	.510
11.	Drew Brees	101	70	0	.591

BRADY IS ONE OF FIVE TO AVERAGE AT LEAST 250 YARDS PER GAME

Brady is one of five NFL quarterbacks to average 250 or more yards per game.

NFL RECORD FOR MOST PASSING YARDS PER GAME

Player	Team	Yards/Game
Drew Brees	SD/NO	270.6
Peyton Manning	IND/DEN	266.6
Kurt Warner	STL/ARI	260.8
Dan Marino	Miami	253.6
Tom Brady	Patriots	253.0

BRADY AND BRESS ARE THE ONLY TWO QBS TO AVG. 300-YARDS PER GAME IN THREE SEASONS

Brady averaged 301.7 yards per game in 2012. Brady (300.4 in 2007 and 327.2 in 2011) joins Drew Brees as the first NFL players to average 300 yards per game in three seasons.

NFL RECORD FOR MOST SEASONS AVERAGING 300 OR MORE YARDS PER GAME

Tom Brady (2012, 2011, 2007)

- 3 Drew Brees (2012, 2011, 2008)
- 2 Dan Fouts (1982, 1981)

3

BRADY IS ONE OF TWO WITH 35 TDS IN THREE DIFFERENT SEASONS

Brady is the second NFL player to have at least 35 touchdowns in three different seasons.

OBS WITH THE MOST 35+ PASSING TOUCHDOWNS IN NFL HISTORY Player 35+TD Pass Seasons Tom Brady 3 (50 in 2007, 36 in 2010 and 39 in 2011) Brett Favre 3 (38 in 1995, 39 in 1996 and 35 in 1997)

BRADY REACHES 3,000 PASSING YARDS FOR 10TH TIME

Brady (4,827) went over 3,000 passing yards on the season for the $10^{\rm th}$ time in his career. Brady entered the Jets game (11/22/12) needing 24 yards to reach 3,000 yards and reached 3,000 yards on a 28-yard pass in the first quarter. He is one of six NFL players with at least 10 3,000-yard seasons.

NFL RECORD FOR MOST 3,000-YARD SEASONS

18	Brett Favre
14	Peyton Manning
13	Dan Marino

- 12 John Elway
- 10 Tom Brady
- 10 Drew Brees

BRADY REACHES 30 TDS FOR FOURTH TIME

Tom Brady finished with 34 passing touchdowns for his third straight 30-touchdown season. Brady now has four 30-touchdown seasons overall after throwing for an NFL-leading 36 in 2010, 39 in 2011 and an NFL-record 50 in 2007. The only other Patriots quarterback to have a 30-touchdown season was Vito "Babe" Parilli in 1964 when he led the AFL with 31. Brady is the fourth quarterback in NFL history to have 30 or more touchdown passes in at least four seasons and the third quarterback in NFL history with three or more straight seasons with 30 or more touchdowns.

MOST SEASONS WITH 30-PLUS TOUCHDOWN PASSES

9
7
5
4
4
3
3

THREE OR MORE STRAIGHT 30 TOUCHDOWN SEASONS

Brett Favre	5 (1994-98)
Drew Brees	5 (2008-2012)
Tom Brady	3 (2010-2012)
Dan Marino	3 (1984-86)

BRADY BECOMES SECOND PLAYER WITH TWO OR MORE SEASONS OF 39-PLUS TDS

Brady finished the 2011 season with 39 touchdown passes, marking the second highest total of his career, trailing the NFLrecord of 50 he had in 2007. Brady joins Dan Marino, Drew Brees and Aaron Rodgers as the only players in NFL history with at least two different seasons with 39 or more touchdown passes.

Players with the Most Touchdown Passes in a single season in NFL

-	history	-	
Player	Team	Season	TDs
Tom Brady	Patriots	2007	50
Peyton Manning	Indianapolis	2004	49
Dan Marino	Miami	1984	48
Drew Brees	New Orleans	2011	46
Aaron Rodgers	Green Bay	2011	45
Dan Marino	Miami	1986	44
Drew Brees	New Orleans	2012	43
Matthew Stafford	Detroit	2011	41
Kurt Warner	St. Louis	1999	41
Aaron Rodgers	Green Bay	2012	39
Tom Brady	Patriots	2011	39
Daunte Culpepper	Minnesota	2004	39
Brett Favre	Green Bay	1996	39



<u>Tom Brady News & Notes</u>

BRADY HAS 18 CAREER 4-TD GAMES

Brady has thrown four or more touchdowns in a game 18 times with 14 four-touchdown games, two five-touchdown games and two six-touchdown games.

Most Games with 4+ Touchdown Passes Sames

PLAYER	4+ TD G
1. Brett Favre	23
Peyton Manning	23
3. Dan Marino	21
4. Drew Brees	20
5. Tom Brady	18
5. Johnny Unitas	17

Most Games with 4 TDs and No Interceptions PI AYFR Games

Guines
14
12
12
11

BRADY IS ONE OF FIVE NFL PLAYERS WITH AT LEAST TWO GAMES WITH 6 TDS OR MORE

Brady has thrown six touchdowns in a game two times and is one of five NFL players to have thrown at least six touchdowns in a game two times. Brady threw six touchdowns at Miami (10/21/07) and vs. Tennessee (10/18/09).

NFL Players with at least two 6+ TD Games

PLAYER	6+ TD Games
Peyton Manning	3 (2 6 TD games and 1 7 TD game)
George Blanda	2 games with 7 touchdowns
Y.A. Tittle	2 (1 game with 7 and 1 with 6 TDs
Tom Brady	2 6 TD games
Charley Johnson	2 6 TD games

BRADY HAS SECOND LONGEST TOUCHDOWN STREAK

Brady extended his streak to 50 straight games with at least one touchdown in the first two game of the 2013 season to become the second NFL player to have a streak of at least 50 straight games with a touchdown. Drew Brees owns the record with 54 straight games with a touchdown. It is the second longest streak ever and the longest active streak.

MOST CONSECUTIVE GAMES, TOUCHDOWN PASSES

Player	Games
Drew Brees (2009-2012)	54
Tom Brady (2010-current)	50
Johnny Unitas (1956-60)	47
Brett Favre (2002-04)	36
Dan Marino (1985-87)	30

BRADY TIED NFL MARK WITH 13 STRAIGHT GAMES WITH TWO OR MORE TOUCHDOWNS

Brady threw for one touchdown against the Jets (10/9/11), snapping his streak of 13 straight games with two or more touchdown passes. Brady's streak of 13 straight games with two or more touchdowns is tied with Peyton Manning's 2004 total and Aaron Rodgers' 2011 total for the longest such streak in NFL history.

BRADY IS PATRIOTS ALL-TIME LEADING PASSER

	PATRIOTS ALL	-TIME	LEADING	G PASSERS
Player	YEARS	ATT	COMP	YARDS
Tom Brady	2000-13	6,049	3,846	45,279
Drew Bledsoe	1993-01	4,518	2,544	29,657
Steve Grogan	1975-90	3,593	1,879	26,886

MOST CAREER TOUCHDOWN PASSES

MOST TOUCHDOWNS CAREER

(regular season only) Bold indicates active players				
<u>Rank</u>	Name T	<u>ouchdowns</u>		
1.	Brett Favre	508		
2.	Peyton Manning	j 445		
3.	Dan Marino	420		
4.	Fran Tarkenton	342		
5.	Tom Brady	337		
6.	Drew Brees	327		
7.	John Elway	300		
8.	Warren Moon	291		
9.	Johnny Unitas	290		
10.	Vinny Testaverde	275		

BRADY GOES OVER 300 YARDS FOR THE 53rd TIME **IN HIS CAREER**

Brady had his 53rd NFL game with 300 or more yards passing vs. San Francisco (12/16/12), and his 8th of the 2012 season, and ranks third among active NFL quarterbacks, behind NFLleader Peyton Manning (74) and Drew Brees (69). The Patriots are 43-10 when Brady throws for 300 or more yards.

NFL QU	ARTERBACK	300-YARD GAMES	S (*ACTIVE)
Player		300-Yard Games	
Davatan	Manulaat	74	

Peyton Manning*	74
Drew Brees*	69
Dan Marino	63
Brett Favre	62
Tom Brady*	53
Kurt Warner	52
Dan Fouts	51
Warren Moon	49
Tony Romo	40

Brady had a career-best 11 300-yard games in the 2011 season, which is the second most 300-yard games in a single season. The NFL record for most 300-yard games in a season was set by Drew Brees in 2011 with 13.

том в	RADY'S RECO	RD AS A STAR	RTER
	Reg. Season	Playoffs	Total
Overall:	138-39	17-7	155-46
Home:	76-13	11-3	
Road:	62-26	6-4*	68-30*
By Yardage Tota	l		
Less than 200:	30-13		
200-299:	65-16		75-20
300 or more:	43-10		
Other Records			
On Artificial Turf:	75-11	7-5	
Temp. Below 40:.	29-4		
Thanksgiving or la	ater:54-10		71-17
Leading at Halftin	ne:107-11		119-15
Leading after 3 Q	trs:114-8		125-11
Overtime:	8-1		9-1
Passer rating >10 *-Includes five Super	0.0: 79-5 Bowls at neutral sites	8-0	87-5

BRADY SET NFL RECORD FOR LONGEST HOME WINNING STREAK

Tom Brady set an NFL record for most consecutive home wins as a starting quarterback with his 26th straight win in a regularseason home start following the 45-3 win against the Jets (12/06/10) and extended his streak to 31 before it ended with a 24-20 loss against the New York Giants (11/6/11).

MOST CONSECUTIVE REGULAR-SEASON HOME GAMES WON AS A STARTING OUATERBACK

STARTING QUALERBACK				
Player	Team	Years	Streak	
Tom Brady	NE	2006-11	31	
Brett Favre	GB	1995-98	25	
John Elway	DEN	1996-98	22	
Bob Griese	MIA	1971-74	20	
Randall Cunningham	PHI	1990-94	20	



Tom Brady News & Notes

TOP QB HOME STARTING RECORDS (MIN. 50 STARTS)

SINCE 1970 MERGER (includes postseason)					
Player	Team(s)	W	L	Т	Pct.
Tom Brady	NE	87	16	0	.845
Terry Bradshaw	PIT	75	14	0	.843
John Elway	DEN	104	25	0	.806

BRADY'S COMEBACKS

Brady has engineered 36 career game-winning performances to lead his team to a victory from a fourth-quarter deficit or tie. Time RemainingPassing Statistics^

			ainingPa						
Date	Opp.	Score	in Reg.	Att		Yds	TD	Int	Final
	at BUF	20-21	4:31	7	7	36	0	0	23-21
10/21/12	NYJ	23-26	1:37	9	13	95	0	0	(ot) 29-26
01/22/12	BAL*	16-20	15:00	6	3	20	0	1	23-20
12/24/11	MIA	17-17	15:00	11	8	120	0	0	27-24
10/16/11	DAL	13-16	5:13	9	11	87	1	0	20-16
12/19/10	GB	21-27	13:49	6	5	82	1	0	31-27
10/17/10	BAL	10-20	14:53	24	16	156	1	1	(ot) 23-20
09/14/09	BUF	13-24	5:32	13	11	112	2	0	25-24
12/29/07 at	: NYG	23-28	15:00	12	8	130	1	0	38-35
12/03/07 at	BAL	17-24	14:25	17	7	113	1	0	27-24
11/25/07	PHI	24-28	15:00	16	11	109	0	0	31-28
11/04/07 at	IND	10-20	9:42	10	8	144	2	0	24-20
01/14/07 at	: SD*	13-21	8:35	14	9	122	1	1	24-21
12/03/06	DET	13-21	13:07	15	14	101	0	0	28-21
11/26/06	CHI	10-10	14:46	7	6	98	1	0	17-13
11/13/05 at	: MIA	15-16	2:53	2	2	76	1	0	23-16
10/30/05	BUF	7-16	10:07	4	4	69	0	0	21-16
10/09/05 at	: ATL	28-28	3:52	2	2	17	0	0	31-28
09/25/05 at	: PIT	10-13	14:19	12	12	167	0	0	23-20
02/06/05	PHI**	14-14	15:00	4	2	33	0	0	24-21
10/03/04 at	BUF	17-17	15:00	4	2	8	1	0	31-17
02/01/04	CAR**	29-29	1:08	5	4	47	0	0	32-29
01/10/04	TEN*	14-14	15:00	11	6	27	0	0	17-14
11/30/03 at	IND	31-31	10:21	6	3	31	1	0	38-34
11/23/03 at	: HST	13-20	3:11	14	10	133	1	0	(ot) 23-20
11/03/03 at	: DEN	23-26	2:51	4	5	58	1	0	30-26
10/19/03 at	: MIA	13-13	15:00	10	7	147	1	0	(ot) 19-13
10/05/03	TEN	24-27	4:40	1	1	15	0	0	38-30
12/29/02	MIA	13-24	4:59	13	8	69	1	0	(ot) 27-24
11/10/02 at	: CHI	19-30	5:16	14	9	116	2	0	33-30
09/22/02	KC	38-38	0:00	5	4	46	0	0	(ot) 41-38
02/03/02	STL**	17-17	1:21	8	5	53	0	0	20-17
01/19/02	OAK*	3-13	15:00	27	20	138	0	0	(ot) 16-13
12/16/01 at	: BUF	6-9	5:57	13	9	116	0	0	(ot) 12-9
12/02/01 at	: NYJ	14-16	15:00	7	6	56	0	0	17-16
10/14/01	SD	16-26	8:48	18	13	130	1	0	(ot) 29-26
^-Statistics are	from the time	e noted unt	il the end of t	he gan	ne * Divis	ional Play	offs *	* Supe	r Bowl

BRADY HAS 27 COMEBACK DRIVES WHEN TRAILING IN THE FOURTH QUARTER

Brady has 27 comeback drives when trailing in the fourth quarter. His 27 comeback wins are the sixth most in NFL history.

		Fourth Quarter
Player	Teams	Comeback Drives
1. John Elway	Denver	43
2. Peyton Manning	Indy/Denver	38
3. Dan Marino	Miami	37
4. Joe Montana	SF/KC	31
5. Brett Favre	GB/NYJ/MIN	28
6. Tom Brady	Patriots	27

BRADY IN THE POSTSEASON

Ν

	BRADT IN THE POSTSEASON						
IFI	ALL-TIME LEADERS	/ PLAYOFF VICTO	RIES A	S STARTING			
		QUARTERBACK					
	Player	Team(s)	Playe	off Wins			
	Tom Brady	New England		17			
	Joe Montana	S.F./K.C.		16			
	Terry Bradshaw	Pittsburgh		14			
	John Elway	Denver		14			
	Brett Favre	Green Bay/Minnesot	a	12			
	Troy Aikman	Dallas		11			
	Roger Staubach	Dallas		11			
(QBs WITH 3 OR MOR	E SUPER BOWL VI	CTORI	ES			
	Quarterback	Team	Wins				
	Terry Bradshaw	PIT	4				
	Joe Montana	SF	4				
	Troy Aikman	DAL	3				
	Tom Brady	NE	3				

BRADY IN THE POSTSEASON (CONTINUED)

			_
PLAYERS WITH N	MULTIPLE SUPE	R BOWL MVP	AWARDS
Player	Team	MVPs	
Joe Montana	SF	3	
Terry Bradshaw	PIT	2	
Tom Brady	NE	2	
Bart Starr	GB	2	
Eli Manning	NYG	2	

BRADY GUIDES PATRIOTS TO 7TH 12-WIN SEASON

Tom Brady guided the Patriots to their 12th win in 2012. Since entering the NFL in 2000, Brady's teams have reached 12 regular-season wins in seven different seasons, second all-time, behind Peyton Manning.

Starting QBs with the most 12-win Regular Seasons in NFL History

Player	Seasons
Peyton Manning	9
Tom Brady	7
Brett Favre	6
John Elway	4
Jim Kelly	4

BRADY BECOMES 9TH NFL PLAYER TO REACH 45,000 PASSING YARDS

Tom Brady (45,279) became the ninth NFL player to reach 45,000 passing yards on a 35-yard pass to WR Julian Edelman at Buffalo (09/08/13). He entered the Buffalo game needing 194 yards passing to reach the milestone. Brady is currently 9th on the NFL's all-time list.

Player	Passing yards
1. Brett Favre	71,838
2. Dan Marino	61,361
3. Peyton Manning	60,256
4. John Elway	51,475
5. Warren Moon	49,325
6. Fran Tarkenton	47,003
7. Drew Brees	46,598
8. Vinny Testaverde	46,233
9. Tom Brady	45,279
10.Drew Bledsoe	44.611

BRADY HAS THIRD BEST QB RATING						
Quarterback	Years	Team(s)	Rating			
Aaron Rodgers	2005-2013	Green Bay	105.6			
Steve Young	1985-99	TB/SF	96.8			
Tom Brady	2000-2013	Patriots	96.3			
Peyton Manning	1998-2013	IND/DEN	95.6			

WINNINGEST COACH/QB TANDEM

Bill Belichick and Tom Brady have the best winning percentage among a head coach/starting quarterback tandem since the 1970 merger. The tandem's 138 wins are the most wins by any coach-QB tandem since the 1970 AFL-NFL merger.

WINNINGEST COACH/QB TANDEMS SINCE 1970

(Regular Season Only – by winning percentage)							
Quarterback/Head Coach	Team	W	L	Т	Pct.		
Tom Brady/Bill Belichick	NE	138	39	0	.780		
Ken Stabler/John Madden	OAK	60	19	1	.756		
Jim McMahon/Mike Ditka	CHI	46	15	0	.754		
Peyton Manning/Tony Dungy	IND	73	24	0	.753		
WINNINGEST COACH/QB TANDEMS SINCE 1970							
(Regular Season Only – by victories)							

Quarterback/Head Coach	Team	W	L	Т	Pct.
Tom Brady/Bill Belichick	NE	138	39	0	.780
Dan Marino/Don Shula	MIA	116	68	0	.630
Terry Bradshaw/Chuck Noll	PIT	107	51	0	.601



Tom Brady News & Notes

BRADY SETS NFL RECORD FOR MOST PASS ATTEMPTS WITHOUT AN INTERCEPTION

Tom Brady extended his streak to 358 consecutive regular season pass attempts without an interception before throwing his first interception since Oct. 17, 2010 in the 2011 opener at Miami (9/1/11). Brady eclipsed Bernie Kosar's record of 308 pass attempts on Dec. 26, 2010 at Buffalo.

•	ONSECUTIVE PASS ATTEMPTS WIT	
358	Tom Brady (Patriots)	2010-11
308	Pornia Kasar (Claveland)	1000.01

308	Bernie Kosar (Cieveland)	1990-91
294	Bart Starr (Green Bay)	1964-65
279	Jeff George (IND/ATL)	1993-94
277	Rich Gannon (Oakland)	2001
271	Jason Campbell (Washington)	2007-08

TOM BRADY EARNS 23rd AFC PLAYER OF THE WEEK HONOR; 2ND MOST IN NFL HISTORY

Tom Brady was named AFC Offensive Player of the Week by the National Football League for his performance in the Patriots' 42-14 victory over Houston (12/10/12). It was the 23rd time in his career, and third of the 2012 season, that Brady had received the AFC Offensive Player of the Week honor. He also earned the award following the Patriots' 52-28 win at Buffalo (9/30/12) and the 45-7 win at St. Louis (10/28/12). Brady is one behind Peyton Manning for the most Player of the Week awards earned by a player since the accolade was instituted in 1984.

THE PLAYERS WITH THE MOST CAREER PLAYER OF THE WEEK AWARDS

<u>Play</u>	/er	Career	Team POW A	<u>Awards</u>
Peyt	on Manning	1998-present	Colts/Broncos	24
Ton	n Brady	2000-present	Patriots	23
Dan	Marino	1983-1999	Dolphins	18
Bret	t Favre	1991-2010	Packers, Jets, Vikings	16
Johr	n Elway	1983-1998	Broncos	15
Dan Bret	Marino t Favre	1983-1999 1991-2010	Dolphins Packers, Jets, Vikings	18 16

BRADY IS FIFTH WITH FIVE 4,000-YARD SEASONS

Brady reached 4,000 yards passing for the fifth time in his career in 2012. Brady had 4,110 yards in 2005, 4,806 in 2007, 4,398 in 2009, 5,235 in 2011 and had 4,827 yards in 2012. He joins Dan Marino (6), Brett Favre (6), Drew Brees (7) and Peyton Manning (12) as the only players to have at least five seasons with 4,000 passing yards.

All-time 4,000-yard passing seasons

- 12 Peyton Manning
- 7 Drew Brees
- 6 Dan Marino
- 6 Brett Favre
- 5 Tom Brady
- 4 Warren Moon
- 4 Philip Rivers
- 4 Tony Romo

BRADY IS TIED FOR SECOND WITH MOST GAMES WITH 3 TDS AND NO INTERCEPTIONS

r Most Games with 3+ TD Passes and 0 Int.

Peyton Manning	39
Tom Brady	36
Brett Favre	36
Drew Brees	27
Dan Marino	18
Fran Tarkenton	18

BRADY SETS NFL RECORD WITH AT LEAST TWO TOUCHDOWNS AND NO INTERCEPTIONS

Tom Brady set an NFL record by throwing at least two touchdowns without an interception in each of the final nine games of the 2010 season. Brady passed Don Meredith's previous record of six straight games with two or more touchdowns and no interceptions (1965-66).

BRADY NOW HAS 9 GAMES WITH 300 YARDS, 4 TDS AND 0 INTERCEPTIONS

Tom Brady had his ninth NFL game with 300 yards, four touchdowns and no interceptions against St. Louis (10/28/12) to tie the NFL record with Drew Brees. Brees has since added another to take the NFL with 10 such games.

BRADY IS 7th FOR MOST PASS COMPLETIONS

Tom Brady (3,846) is 7th on the NFL's all-time list for completions. He passed Drew Bledsoe (3,839) in the 2013 home opener. Warren Moon is in 6th place with 3,988 pass completions.



BRADY'S SEASON NOTES

BRADY REACHES 5,000 YARDS IN 2011

Brady set a franchise record with 5,235 passing yards in 2011 and joined Drew Brees (5,177 in 2012, 5,476 in 2011 and 5,069 in 2008), Dan Marino (5,084 in 1984) and Matthew Stafford (5,038 in 2011) as the only players in NFL history to reach 5,000 passing yards in a single season.

<u>Most Pa</u>	ssing	Yards	in a	season	1	
5 476	Drev	v Brees	: Ne	w Orlea	ns in 2011	

0,0		
5,235	Tom Brady, Patriots in 2011	
5,177	Drew Brees, New Orleans in 2012	
5,084	Dan Marino, Miami in 1984	
5,069	Drew Brees, New Orleans in 2008	
5,038	Matthew Stafford, Detroit in 2011	
NFL R	FCORD FOR MOST PASSING YARDS PER GAM	41

NFL RECORD FOR MOST PASSING YARDS PER GAME/SEASON					
Player	Team	Year	Yards/Game		
Drew Brees	New Orleans	2011	342.3		
Tom Brady	Patriots	2011	327.2		

BRADY HAD CAREER HIGH WITH 4 RUSHING TDS IN 2012

Brady scored his career-high fourth rushing touchdown of the 2012 season vs. San Francisco (12/16/12). His previous best was in 2011 when he had three rushing touchdowns. He enters the 2013 season with 14 career rushing touchdowns.

BRADY THREW AT LEAST ONE TOUCHDOWN PASS IN ALL 16 GAMES IN 2012 FOR THE THIRD STRAIGHT SEASON

Since the NFL went to a 16-game season in 1978, Tom Brady is the only quarterback to have thrown for at least one touchdown pass in each game for three consecutive seasons. Since the NFL went to a 16-game season, only eight quarterbacks have thrown for at least one touchdown pass in each game. Brady and Peyton Manning were the only quarterbacks to do so in 2012.

QBS WITH A LEAST ONE TD PASS IN All 16 GAMES IN A SEASON

Tom Brady (New England)	2010, 2011, 2012
Drew Brees (New Orleans)	2010, 2011
Peyton Manning (Denver)	2012
Daunte Culpepper (Minnesota)	2004
Brett Favre (Green Bay)	2003
Kurt Warner (St. Louis)	1999
Dan Marino (Miami)	1984, 1986
Dave Kreig (Seattle)	1984
*16 game schedule was instituted in 10	70

*16-game schedule was instituted in 1978

BRADY IS ONE OF FOUR NFL QUARTERBACKS WITH AT LEAST TWO SEASONS OF 400 COMPLETIONS

Tom Brady completed 401 passes in 2011 and 2012 to become one of four NFL quarterbacks to have completed at least 400 passes in at least two seasons.

Player	400-COMPLETION SEASONS
Drew Brees	5 – 2007, 2008, 2010, 2011 and 2012
Tom Brady	2 – 2011 and 2012
Peyton Manning	2 – 2010 and 2012
Matthew Stafford	2 – 2011 and 2012





🔫 🛛 <mark>BRADY'S GAME NOTES</mark>

BRADY SETS FRANCHISE RECORD WITH 517 PASSING YARDS

Brady set a franchise record with 517 passing yards in the 2011 season-opener at Miami (9/12/11). The previous high was 426 yards by Drew Bledsoe vs. Minnesota on Nov. 13, 1994. Brady's previous best was 410 passing yards vs. Kansas City on Sept. 22, 2002. Brady is one of 14 NFL quarterbacks to throw for 500 yards or more. His 517 yards are the seventh highest in NFL history.

PLAYER	TEAM	500 YARD GAME
Norm Van Brocklin	LA Rams	554 yards in 1951
Matt Schaub	Houston	527 yards in 2012
Warren Moon	Houston Oilers	527 yards in 1990
Boomer Esiason	Arizona	522 yards in 1996
Dan Marino	Miami	521 yards in 1988
Matthew Stafford	Detroit	520 yards in 2011
Tom Brady	Patriots	517 yards in 2011

BRADY HAD 423 YARDS AS A FOLLOW-UP TO HIS 517 YARD PERFORMANCE IN MIAMI IN 2011

In the 2011 season opener in Miami (9/12/11), Brady threw for 517 yards. In Week 2 against San Diego (9/18/11), Brady became the first 500-yard passer to follow up his 500-yard performance by throwing for 400 or more yards. Before Brady's performance against the Chargers, only Drew Brees (2006) had followed-up a 500-yard game with 300 or more passing yards.

BRADY IS ONE OF SEVEN TO THROW FOR CONSECUTIVE 400-YARD GAMES

Brady is one of just seven NFL quarterbacks to have back-toback games with 400 or more passing yards. NFL RECORD FOR MOST CONSECUTIVE GAMES WITH 400 OR MORE YARDS

PASSING 2 Tom Brady, 2011 (517, 423)

2 Cam Newton, Carolina, 2011 (422, 432

- 2 Matt Cassel, Patriots, 2008 (400, 415)
- 2 Billy Volek, Tennessee, 2004 (426, 492)
- 2 Phil Simms, NY Giants, 1985 (432, 513)
- 2 Dan Marino, Miami, 1984 (470, 404)
- 2 Dan Fouts, San Diego, 1982 (444, 435)

BRADY'S 443 YARDS AGAINST SF IN 2012 ARE SECOND HIGHEST OF HIS CAREER

Tom Brady threw for 443 yards vs. San Francisco (12/16/12), marking the second highest single-game yardage total of his career. The game marked the fourth time in Brady's career that he has eclipsed the 400-yard mark.

MOST PASSI	NG YARDS	IN A C	SAME	IN PAT	RIOTS	HISTO	RY
Player	Date	Opp	Att	Cmp	Yds	TD	Int
Tom Brady	9/12/11	MIA	48	32	517	4	1
Tom Brady	12/16/12	SF	65	36	443	1	2
Drew Bledsoe	11/13/94	MIN	70	45	426	3	0
Drew Bledsoe	11/23/98	MIA	54	28	423	2	2
Tom Brady	9/18/11	SD	40	31	423	3	0

BRADY TIED NFL RECORD WITH THREE STRAIGHT GAMES WITH 30 COMPLETIONS IN 2011

Brady tied an NFL record with three straight games with 30 completions after completing 32 at Miami (9/12/11), 31 vs. San Diego (9/18/11) and 30 at Buffalo (9/25). He shares the record with Drew Brees (2011), Steve Young (1995), Rich Gannon (2002), Kurt Warner (2008) and Peyton Manning (2010). The most 30 completion games Brady has had in a season is five in 2007.

BRADY'S 65 PASS ATTEMPTS AGAINST SF ARE A CAREER-HIGH

Tom Brady's 65 passing attempts vs. San Francisco (12/16/12) are a career high, topping his 58 pass attempts at Seattle on Oct. 14, 2012. Brady's 65 attempts are the most in franchise history in a non-overtime game and are the second most in team history in any game, trailing only Drew Bledsoe's 70 attempts in an overtime win vs. Minnesota on Nov. 13, 1994. Brady's 65 pass attempts are the seventh most in NFL history and the most since Brian Griese had 67 for Tampa Bay at Chicago on Sept. 21, 2008 in overtime. It is the most in a non-overtime NFL game since Dec. 24, 2000 when the Jets Vinny Testaverde attempted 69 passes at Baltimore.

MOST PASSING ATTEMPTS IN A GAME IN PATRIOTS HISTORY Plaver Date Opp Att Cmp Yds TD Int

Player	Date	Opp	Att	Cmp	Yds	TD	Int
Drew Bledsoe	11/13/94	Min	70	45	426	3	0*
Tom Brady	12/16/12	SF	65	36	443	1	2
Drew Bledsoe	12/16/95	Pit	60	39	336	3	1
Steve Grogan	11/12/89	NO	59	27	283	1	1
Tom Brady	10/14/12	Sea	58	36	395	2	2
*Overtime							

BRADY HAS LED THE PATRIOTS TO FIVE 50-POINT GAMES

Brady and the Patriots knocked off Indianapolis 59-24 on Nov. 18,2012. The game marked the fifth time that New England scored at least 50 points in a game started by Brady, the second-most 50-point games by a starting QB in NFL history (Pro Football Hall of Famer Len Dawson has six.)

Opponent	Score
vs. Washington	52-7
at Buffalo	56-10
vs. Tennessee	59-0
at Buffalo	52-28
vs. Indianapolis	59-24
	vs. Washington at Buffalo vs. Tennessee at Buffalo

BRADY HAS THROWN TWO 50-YARD PASSES IN THE SAME GAME SEVEN TIMES

Brady has thrown at least two 50-yard passes in the same game seven times in his career after completing an 83-yard touchdown pass to Shane Vereen and a 56-yard touchdown pass to Julian Edelman at the Jets on Nov. 22, 2012. His career best was when he had a 58-yard touchdown, a 58-yard pass and an 81-yard touchdown at Miami on Dec. 6, 2009.

<u>BRADY'S GA</u>	MES WITH AT LEAST TWO 50-YARD PASSES
10/9/05 @ Atla	nta
-	55t (3Q) Bethel Johnson
-	51 (1Q) Deion Branch
1/14/06 @ Den	ver *AFC Divisional Playoff Round
-	73 (4Q) Deion Branch
-	51 (2Q) Andre' Davis
12/31/06 @ Te	nnessee
-	62t (3Q) Reche Caldwell
-	52 (1Q) Corey Dillon
12/9/07 vs. Pitt	sburgh
-	63t (2Q) Randy Moss
-	56t (3Q) Jabar Gaffney >Flea-flicker w/R. Moss
11/15/09 @ Ind	lianapolis
-	63t (2Q) Randy Moss
-	55 (1Q) Randy Moss
12/06/09 @Mia	mi
-	58t (1Q) Randy Moss
-	58 (2Q) Wes Welker
-	81t (3Q) Sam Aiken

11/22/12 @NY Jets

- 83t (2Q) Shane Vereen
- 56t (2Q) Julian Edelman



QUARTERBACK CLASS OF 2000

Tom Brady was the seventh quarterback selected in the 2000 NFL Draft. The Patriots selected him in the sixth round with the $199^{\rm th}$ overall pick.

Quarterbacks taken in the 2000 NFL Draft								
Rd	Pick	Player	Taken By					
1	18	Chad Pennington	NY Jets					
3	65	Giovanni Carmazzi	San Francisco					
3	75	Chris Redman	Baltimore					
5	163	Tee Martin	Pittsburgh					
6	168	Marc Bulger	New Orleans					
6	183	Spergon Wynn	Cleveland					
6	199	Tom Brady	New England					



DANNY AMENDOLA ON WEARING TROY BROWN'S JERSEY #80

When Danny Amendola joined the Patriots in the offseason, he was assigned jersey #80, the same number worn by Patriots" Hall of Fame member Troy Brown, who finished his career as the team's all-time leading receiver and is still the team's all-time leading punt returner.

Said Amendola on wearing Brown's jersey #80: "I talked to (Troy Brown) a little bit before I came here to camp," Amendola said. "I told him he's one of the greatest ever, and it's an honor to wear No. 80. I'm going to try to represent it the best I can."

💎 RB BRANDON BOLDEN

BOLDEN HAS FIRST 100-YARD DAY AND FINISHES WITH AN 8.6-YARD AVERAGE

Rookie RB Brandon Bolden finished with 16 carries for 137 yards and an 8.6-yard average at Buffalo (9/30/12) with runs of 20 and 27 yards. His 8.6-yard average is tied for the third highest ever in a single game for the Patriots among running backs with at least 15 rushing attempts. He earned the FedEx Ground Player of the Week for his performance.

BOLDEN HAS FIRST 100-YARD DAY AND FINISHES WITH AN 8.6-YARD AVERAGE (continued)

Highest Rushing Average/Single Game

(min. 15 r	usning	attempts)	
Averag	е		

Plaver

Curtis Martin	9.6 (17-164 vs. Washington, Oct. 13, 1996)
Tony Collins	9.2 (23-212 vs. N.Y. Jets, Sept. 18, 1983)
Sammy Morris	8.6 (16-138 vs. Denver, Oct. 20, 2008)
Jim Nance	8.6 (17-146 at Houston, Dec. 11, 1966)
Brandon Bolden	8.6 (16-137 at Buffalo, Sept. 30, 2012)
Stevan Ridley	8.5 (15-127 at St. Louis, Oct. 28, 2012)

FOOTBALL RUNS IN BOLDEN'S FAMILY

Bolden's grandfather, Frank Pitts, played 10 years in the NFL (1965-74) as a receiver for Kansas City, Cleveland and Oakland. He was with Kansas City for two Super Bowls, losing Super Bowl I and winning Super Bowl IV. Said Bolden about his grandfather, "I remember being 6 years old, him popping in a highlight film of Super Bowl I and IV. I've seen that tape at least 500 times."

OL DAN CONNOLLY

DAN CONNOLLY HAS THE LONGEST KICKOFF RETURN EVER BY AN OFFENSIVE LINEMAN

Dan Connolly was named AFC Special Teams Player of the Week after he returned a kickoff 71 yards to the 4-yard line in the second quarter of the Patriots win vs. Green Bay on Dec. 19, 2010. According to the Elias Sports Bureau, it is the longest kickoff return by an offensive lineman in NFL history. The run by Connolly topped the 48-yard touchdown return by Atlanta's Mal Snider in 1969. Previously, the longest kickoff return for a Patriots offensive lineman was a 27-yard return by G Stephen Neal on Nov. 30, 2008 vs. Pittsburgh. Connolly's previous best was a 16-yard return vs. Miami on Nov. 8, 2009.

💎 <u>WR JULIAN EDELMAN</u>

JULIAN EDELMAN SETS FRANCHISE RECORD WITH A 94-YARD PUNT RETURN FOR A TOUCHDOWN

WR Julian Edelman set a franchise record with a 94-yard punt return for a touchdown in the second quarter vs. Miami (01/02/11). The previous longest punt return was an 89-yard touchdown return by Mike Haynes vs. Buffalo on Nov. 7, 1976. Edelman returned his second career punt for a touchdown vs. Kansas City on Nov. 21, 2011 with a 72-yard return. He was named AFC Special Teams Player of the Week for his performance against Kansas City. He scored his third punt return for a touchdown with a 68-yarder vs. Indianapolis (11/18/12) to tie a franchise record.

Most Punt Return Touchdowns/Patriots Career

- 3 Julian Edelman
- 3 Troy Brown
- 3 Irving Fryar
- 2 Mike Haynes

EDELMAN SETS PATRIOTS RECORD FOR BEST PUNT RETURN AVERAGE IN A SEASON

Edelman has the two best punt return averages in a single season in New England history with a 15.3-yard punt return average in 2010 and a 15.5-yard punt return average in 2012. The previous best was a 14.8 punt return average by Mack Herron in 1974. In 2010, Edelman led the AFC and finished second in the NFL with a 15.3 punt return average. Chicago's Devin Hester led the NFL with a 17.1-yard average.

Patriots Best Punt Return Average/Season (min. 15 returns)

Player	PR Avg.	Year
Julian Edelman	15.5	2012
Julian Edelman	15.3	2010
Mack Herron	14.8	1974
Troy Brown	14.2	2001



EDELMAN HAS HIGHEST PUNT RETURN AVERAGE IN TEAM HISTORY AND NFL HISTORY

Edelman has returned 81 punts for 1,047 yards during his Patriots' career and is first in team history and NFL history with a 12.9 average.

Edelman entered the season-opener at Buffalo (09/08/13) with 72 career punt returns and needed three returns to reach 75 punt returns and qualify for the NFL all-time lead. He returned punts of 16, 14 and 2 yards to set the NFL mark. **HIGHEST PUNT RETURN AVERAGE, PATRIOTS CAREER**

(20 Returns)

Player	Punt Rt Avg.	Year
Julian Edelman	12.9	2009-13(81-1,047)
Mack Herron	12.0	1973-75 (74-888)
Carl Garrett	11.3	1969-72 (43-487)
Wes Welker	10.4	2007-12 (114-1,185)

HIGHEST PUNT RETURN AVERAGE IN THE NFL

	(75 Returns)	
Player	Punt Rt Avg.	Year
Julian Edelman (NE)	12.9 (81-1,047)	(2009-present)
George McAfee (Chicago)	12.8 (112-1,431)	(1940-41, 1945-150)
Jack Christiansen (Detroit)	12.7 (85-1,084)	(1951-58)
Claude Gibson (SD, OAK)	12.5 (110-1,381)	(1961-65)
Bill Dudley (PITT, DEN, WAS)	12.2 (124-1,515)	(1942-53)
Rick Upchurch (DEN)	12.1 (248-3,008)	(1975-83)
Devin Hester (Chicago)	12.0 (248-2,986)	(2006-present)
Bill Dudley (PITT, DEN, WAS) Rick Upchurch (DEN)	12.2 (124-1,515) 12.1 (248-3,008)	(1942-53) (1975-83)

EDELMAN ONE OF JUST SEVEN NFL PLAYERS WITH A PUNT RETURN AVERAGE OF 12.0 OR MORE

Edelman is one of just seven NFL players to have a punt return average of 12.0 or more.

EDELMAN IS FIRST PATRIOTS PLAYER WITH TWO PUNT RETURNS OF 40 YARDS IN THE SAME GAME

Edelman had a 68-yard punt that he returned for a touchdown and a 49-yard return vs. Indianapolis (11/18/12). He is the first player in team history with two punt returns of 40 or more yards in the same game. Troy Brown came close in 2000 when he had returns of 39 and 66 against Tampa Bay.

EDELMAN'S 47-YARD RUN IS THE LONGEST RUN BY A PATS WIDE RECEIVER

Edelman had a 47-yard run in the fourth quarter vs. Indianapolis (11/18/12). It was the longest run from scrimmage for the Patriots in 2012, topping Steven Ridley's 41-yard run against St. Louis in London on Oct. 28. It is the longest run ever by a Patriots receiver, topping Troy Brown's 35-yard run vs. Tampa Bay on Sept. 3, 2000. It is the longest run by a Patriots player since Sammy Morris had a 55-yard run on Dec. 27, 2009 vs. Jacksonville.

EDELMAN GOES FROM STANDOUT QB TO WR

Edelman began his college football career with a year at the College of San Mateo (Calif.) before transferring to Kent State where as a senior he completed 56% of his passes (153 of 275 passes for 1,820 yards) with 13 touchdowns. He was also the leading rusher, gaining 1,551 yards on 215 attempts (an average of 7.5 yards per carry) and scoring 13 touchdowns. His offensive numbers broke Kent State's single-season record for total offense set by Joshua Cribbs in 2003. Said head coach Bill Belichick on the versatility of Edelman: "He played the guarterback position in college at Kent State and all the positions really that he's played in the NFL - covering kicks, returning kicks, slot receiver, outside receiver, slot defender - he didn't do any of those things in college. I think that really speaks to his versatility and how much he's grown as a player and how many things he's learned how to do that he really didn't have much experience with in college. I'd say that's pretty unusual, especially to be as competent in them as he is."

💎 TE ROB GRONKOWSKI

GRONKOWSKI SETS NFL RECORD FOR RECEIVING YARDS BY A TIGHT END

Rob Gronkowski finished the 2011 season with 1,327 receiving yards, surpassing San Diego's Kellen Winslow's 1980 record of 1,290 receiving yards for most receiving yards in a season by a tight end. New Orleans' Jimmy Graham also broke Winslow's old record, but finished with 1,310 receiving yards, 17 shy of Gronkowski's new record.



Most Receiving Yards by Tight End in the NFL

Player	Yards	Year
Rob Gronkowski	1,327	2011
Jimmy Graham (NO)	1,310	2011
Kellen Winslow (SD)	1,290	1980
Tony Gonzalez (KC)	1,258	2004
Todd Christensen (Raiders)	1,247	1983
Jackie Smith (STL)	1,205	1967
Tony Gonzalez (KC)	1,203	2000
Pete Retzlaff (PHI)	1,190	1965
Ben Coates (NE)	1,174	1994

Most Receiving Yards by a Patriots Tight End

Player	Yards	Year
Rob Gronkowski	1,327	2011
Ben Coates	1,174	1994
Ben Coates	915	1995
Aaron Hernandez	910	2011
Marv Cook	808	1991
Don Hasselbeck	808	1981

Most Receptions by a Patriots Tight End

Player	Rec.	Year
Ben Coates	96	1994
Rob Gronkowski	90	2011
Ben Coates	84	1995
Marv Cook	82	1991
Aaron Hernandez	79	2011

GRONKOWSKI SETS NFL MARK FOR TOUCHDOWNS BY A TIGHT END IN A SEASON

Gronkowski set an NFL record for most touchdowns by a tight end with 18 overall touchdowns (17 receiving and 1 rushing). Gronkowski passed the old mark of 13 receiving touchdowns by Vernon Davis (SF in 2009) and Antonio Gates (SD in 2004). In addition to his 17 touchdown receptions, Gronkowski scored on a lateral in the third quarter vs. Indianapolis (12/4/11), credited as his first career rushing play.

MOST TOTAL TDs BY A TIGHT END IN A SINGLE NFL SEASON

<mark>18</mark>	Rob Gronkowski	NE	2011	(17 pass, 1 rush)
13	Vernon Davis	SF	2009	(13 pass)
13	Antonio Gates	SD	2004	(13 pass)
MOST	TD RECEPTIONS BY A TI	GHT EN	D IN A SI	NGLE NFL SEASON
17	Rob Gronkowski		NE	2011
13	Vernon Davis		SF	2009
13	Antonio Gates		SD	2004



GRONKOWSKI SECOND PATRIOTS TIGHT END TO REACH 1,000 YARDS

Gronkowski became the second tight end in New England Patriots history to go over 1,000 receiving yards in 2011. He broke TE Ben Coates (1,174 yards in 1994) franchise record en route to his NFL tight end receiving record of 1,327 yards.

GRONKOWSKI BECOMES FIRST PATRIOTS TIGHT END TO RECORD A RUSHING TOUCHDOWN

Gronkowski scored a 2-yard touchdown on a lateral from Tom Brady in the third quarter vs. Indianapolis (12/4/11), becoming the first tight end in Patriots history to score a rushing touchdown. Gronkowski is the first NFL tight end to score a rushing touchdown since Tennessee's Bo Scaife had a 31-yard scoring run against Baltimore on Nov. 12, 2006. He is the first tight end since the 1970 merger to have two receiving touchdowns and a rushing touchdown in the same game.

LED AFC IN SCORING IN 2011; FIRST TIME THAT A TE HAS LED A CONFERENCE IN SCORING

Gronkowski led the AFC in scoring among non-kickers with 108 points in 2011 and finished second in the NFL to Philadelphia's LeSean McCoy, who had 120 points. It is the first time in NFL history that a tight end has led his conference in scoring and the first time a tight end has led the NFL in touchdown receptions (17).

GRONKOWSKI HAS THREE STRAIGHT 10-TD SEASONS

Gronkowski has three straight 10 touchdown seasons (10 in 2010, 18 in 2011 and 11 in 2012). Gronkowski joins Randy Moss (2007, 2008 and 2009) and Corey Dillon (2004, 2005, 2006) as the only Patriots with three straight 10-plus touchdown seasons and three 10-plus touchdown seasons overall.

CONSECUTIVE 10-PLUS TD SEASONS / PATRIOTS HISTORY

3 Rob Gronkowski - 2010, 2011, 2012 3 Randy Moss – 2007, 2008, 2009

- 3 Corey Dillon 2004, 2005, 2006
- 2 BenJarvus Green-Ellis 2010, 2011
- 2 Curtis Martin 1995, 1996

MOST 10-PLUS TOUCHDOWN SEASONS / PATRIOTS HISTORY **3 Rob Gronkowski – 2001, 2011, 2012** 3 Randy Moss – 2007, 2008, 2009

- 3 Corey Dillon 2004, 2005, 2006
- 2 BenJarvus Green-Ellis 2010, 2011
- 2 Curtis Martin 1995, 1996
- 2 Stanley Morgan 1979, 1986

GRONKOWSKI IS FIRST TIGHT END WITH THREE STRAIGHT 10-PLUS TOUCHDOWN SEASONS

Gronkowski had 11 touchdowns in 2012 and is the first tight end in NFL history to have three straight 10-plus touchdown seasons.

CONSECUTIVE 10-PLUS TD SEASON BY A TE/NFL HISTORY Rob Gronkowski 10 in 2010, 18 in 2011, 11 in 2012 Antonio Gates 13 in 2004 and 10 in 2005

GRONKOWSKI IS SECOND IN NFL HISTORY TO RUSH FOR A TD, CATCH A TD, RECORD A TACKLE AND RETURN A KICKOFF IN THE SAME SEASON

In 2011, Gronkowski became the second tight end in NFL history to rush for a touchdown, catch a touchdown, record a tackle and return a kickoff in the same season. Bo Scaife was the first to accomplish the feat in 2006 with Tennessee.

GRONKOWSKI REACHED 20 TDS IN FEWEST GAMES AMONG TES IN NFL HISTORY

Gronkowski reached the 20-touchdown mark in just 26 career games, the fewest games among tight ends in NFL history. TEs TO REACH 20 TD REC. IN THE FEWEST GAMES

	LO ID RECI IN	
Player	Team	Games to 20 TD catches
Rob Gronkowski	Patriots	<mark>26</mark>
Mike Ditka	Chicago	31
Kellen Winslow	San Diego	35
Antonio Gates	San Diego	37

GRONKOWSKI IS SECOND ON PATRIOTS LIST FOR TOUCHDOWNS BY A TIGHT END

Most Receiving To	uchdowns	by a Patriots Tight End
Player	TD	Years
Ben Coates	50	1991-99
Rob Gronkowski	38	2010-Present
Russ Francis	28	1975-80, 87-88
Ben Watson	20	2004-09

MOST TD (CATCH	ES BY	' A PAT	S TIG	HT EN	ND
MOST TD CATCHES IN A SEASON BY A PATRIOTS TE						
Player	Year	Rec	Yds	Avg	Lg	TD
Rob Gronkowski	2011	90	1327	14.7	52t	17
Rob Gronkowski	2010	42	546	13	28	10
Ben Coates	1996	62	682	11	84t	9
Cronkowski finishov	1 +ha 20	11	con with	00 100	ontions	- no

Gronkowski finished the 2011 season with 90 receptions, posting the 13th season with 90 or more receptions by a tight end. New Orleans' Jimmy Graham (99) also eclipsed the 90-reception plateau in 2011.

GRONKOWSKI'S 18 OVERALL TDS ARE SECOND **MOST BY A PATRIOT IN A SEASON**

Gronkowski finished the 2011 season with 18 overall touchdowns (17 receiving, 1 rushing). His 18 overall touchdowns passed Curtis Martin (17 overall in 1996) for the second highest single-season total in Patriots history. Randy Moss had a franchise record 23 total touchdowns in 2007.

PATRIOTS RECORD BOOK / MOST TOUCHDOWNS IN A SEASON				
Player	Season	TDs		
Randy Moss	2007	23		
Rob Gronkowski	2011	18		
Curtis Martin	1996	17		

GRONKOWSKI'S 38 TDS RECEPTIONS ARE THIRD MOST IN FIRST THREE NFL SEASONS

Most Touchdown Catches First Three NFL seasons

No.	<u>Player</u>
43	Randy Moss (Minnesota – 17, 11 and 15)
40	Jerry Rice (SF -3, 15 and 22)
38	Rob Gronkowski (10, 17 and 11)

Gronkowski has 38 touchdown receptions and 39 touchdowns overall in his first 43 NFL games since entering the NFL in 2010. The NFL record for most overall touchdowns in a player's first three NFL seasons is 47 by Barry Sanders (43 rushing and 4 receiving) and the record for most touchdown receptions in a player's first three NFL seasons is 43 by Randy Moss

GRONKOWSKI COULD BECOME THE FASTEST TO

40 TOUCHDOWS Gronkowski enters the 2013 season with 38 touchdown receptions in 43 regular season NFL games and has an opportunity to become the fastest to 40 touchdown receptions.

FASTEST TO 40 TOUCHDOWNS RECEIVING/ TIGHT END Diavor Games to 40 touchdown receptions

	Guilles to 40	touchuc
Antonio Gates (SD)	71	Games
Jerry Smith (WAS)	76	Games
Kellen Winslow SR. (SE) 92	Games
Dallas Clark (IND)	96	Games
Tony Gonzalez (KC)	10	1 Games



GRONKOWSKI NEEDS 16 TDs FOR MOST TD CATCHES THROUGH FIRST FOUR YEARS

Most Touchdown Catches, First Four NFL seasons

- Player No.
- 53 Randy Moss (Minnesota - 17, 11, 15, 10)
- 49 Jerry Rice (SF -3, 15, 22, 9)
- Bob Hayes (DAL 12, 13, 10, 10) 45
- Lance Alworth (SD 3, 11, 13, 14) 41
- Rob Gronkowski (10, 17, 11, ??) 38

GRONKOWSKI: NFL TIGHT END RECORD OF SEVEN GAMES OF TWO OR MORE TDS IN 2011

Gronkowski's seven games with two or more touchdowns in 2011 are an NFL record for a tight end. Antonio Gates (San Diego in 2004) and Jerry Smith (Washington in 1967) each had four two-touchdown games. The NFL record for most two-plus touchdown reception games in a season is eight by Randy Moss with the Patriots in 2007. Gronkowski's is tied with Cris Carter (1995) and Jerry Rice (1987) for the second most games with two or more touchdowns in a single season. Gronkowski has 12 such games in his NFL career, including three in 2012.

MOST GAMES WITH 2+ TD RECEPTIONS/SEASON				
8	Randy Moss (Patriots)	2007		
7	Rob Gronkowski (Patriots)	2011		
7	Cris Carter (Minnesota)	1995		
7	Jerry Rice (San Francisco)	1987		

GRONKOWSKI LEADS ALL NFL PLAYERS WITH 38 TOUCHDOWN RECEPTIONS SINCE 2010

Gronkowski's 38 touchdown receptions since the start of the 2010 season are the most among all NFL players during that span. Gronkowski's 39 overall touchdowns since 2010 are third, behind Arian Foster (48) and Adrian Peterson (42). M

ost T	ouchdowns	Receptions	by a	Tight End	Since	2010

Touchdoumo
Touchdowns
<mark>38</mark>
27
24
22
20
19
Receptions Since 2010
Touchdowns
38

Calvin Johnson

GRONKOWSKI SETS TEAM MARK WITH A TD REC. **IN SIX STRAIGHT GAMES**

35

Gronkowski set a franchise record with a touchdown reception in six straight games in 2011. The Patriots record for most consecutive games with at least one touchdown overall is seven by Curtis Martin.

GRONKOWSKI HAS 9 CAREER 100-YARD GAMES

Gronkowski registered his ninth career 100-yard game and his third of the 2012 season after finishing with 137 yards on seven receptions vs. Indianapolis (11/18/12). In 2011, Gronkowski tied a team mark for a tight end with five 100-yard games. Ben Coates had five 100-yard games in 1994. Gronkowski needs one more 100-yard game to break tie with Ben Coates (9) for the most in team history for a tight end.

Most 100-yard	Games b	y a Patriots	Tight End
Player	100-Y	<u>'ard Games</u>	

Rob Gronkowski	9
Ben Coates	9

ALL IN THE FAMILY

Gronkowski grew up playing football against his brothers in the backyard. Two of his brothers have NFL playing experience. Dan Gronkowski, finished the 2011 season with Cleveland after spending part of the season with the Patriots. He also spent time with Detroit (2009) and Denver (2010). Chris is currently with San Diego after spending 2012 with Denver, 2010 with Dallas and 2011 with Indianapolis. The Gronkowskis are among 23 different sets of three brothers to have played in the NFL and join nine other families with at least three brothers in the NFL plaving at the same time. (Dan is currently out of the NFL).

Family	Brothers	Yr. in NFL at Same Time
Gronkowski	Rob, Dan, Chris	2010- 2011
Baldinger	Brian, Gary, Rich	1986-88, 90-92
Browner	Joey, Keith, Ross	1984-87
Olsen	Merlin, Phil, Orrin	1976
Saul	Rich, Bill, Ron	1970
Richardson	Gloster, Tom, Willie	1969
Rooney	Bill, Cobb, Joe	1924-27
Kinderdine	Hobby, Shine, Walt	1924
Nesser Al,	Frank, Fred, John, Phil, Ted	1921

GRONKOWSKI IS ONE OF FIVE NFL TIGHT ENDS WITH 90-PLUS RECEPTIONS, 1000-PLUS YARDS AND 10-PLUS TOUCHDOWNS IN A SINGLE SEASON

In 2011, Rob Gronkowski joined Dallas Clark, Jimmy Graham, Tony Gonzalez and Todd Christiansen, as the only tight ends in NFL history with 90-plus receptions, 1,000-plus yards and 10plus touchdown receptions in a single season.

TIGHT ENDS WITH 90-PLUIS RECEPTIONS, 1000-PLUS YARDS AND 10-PLUS TOUCHDOWNS IN A SEASON

Player	Rec.	Yards	TDs	Year
Rob Gronkowski (NE)	90	1,327	17	2011
Jimmy Graham (NO)	99	1,310	11	2011
Dallas Clark (IND)	100	1,106	10	2009
Tony Gonzalez (KC)	96	1,058	10	2008
Todd Christensen (LAR)	92	1,247	12	1983

😻 <u>G LOGAN MANKINS</u>

MANKINS GOT A UNIQUE RIDE TO THE 2011 AFC CHAMPIONSHIP GAME

Logan Mankins' car wouldn't start when he was leaving the team hotel to head to last season's AFC Championship Game (01/22/12). He went back into the hotel lobby with plans to call a car service for help, but he ran into fans dressed in Patriots apparel and asked if they were going to the game and if they could give him a ride. The fans planned on parking at their usual spot across from the stadium but Mankins was able to return the favor of a ride for premium parking right next to the stadium.





💎 RB STEVAN RIDLEY

STEVAN RIDLEY GOES OVER 1,000 YARDS RUSHING IN 2012

Stevan Ridley reached 1,000 yards in 2012 to give New England its 15th 1,000-yard rushing season. He is the 12th Patriots player to reach 1,000 yards and his 1,263 yards was the fourth-most in franchise history.

PATRIOTS WITH 1,000 YARDS RUSHING IN A SEASON

Player	Yards	Year		
Stevan Ridley	1,263	2012		
BenJarvus Green-Ellis	1,008	2010		
Corey Dillon	1,635	2004		
Antowain Smith	1,157	2001		
Robert Edwards	1,115	1998		
Curtis Martin	1,160	1997		
Curtis Martin	1,152	1996		
Curtis Martin	1,487	1995		
Leonard Russell	1,088	1993		
John Stephens	1,168	1988		
Craig James	1,227	1985		
Tony Collins	1,049	1983		
Sam Cunningham	1,015	1977		
Jim Nance	1,216	1967		
Jim Nance	1,458	1966		

RIDLEY GOING STRONG

Stevan Ridley became the fifth Patriots player to reach 1,200 yards and his 1,263 yards in 2012 are the fourth best in franchise history.

MOST YARDS RUSHING/SINGLE SEASON

PIOST TARDS ROSHING/SINGLE SEASON				
Player	Season	Yds		
Corey Dillon	2004	1,635		
Curtis Martin	1995	1,487		
Jim Nance	1966	1,458		
Stevan Ridley	2012	1,263		
Craig James	1985	1,227		

RIDLEY REACHES 12 TDS IN 2012

Stevan Ridley scored 12 rushing TDs in 2012. It is the 13th time in Patriots history that a running back has finished a season with 10 or more touchdowns rushing. Ridley (12) and TE Rob Gronkowski (11) both had 10-plus touchdowns on the year. It is the third straight season and fifth time in team history that the Patriots have had two players finish with 10 or more touchdowns in a season. In 2011, RB BenJarvus Green-Ellis (11) and Rob Gronkowski (18) had 10 touchdown seasons. In 2010, Gronkowski (10) and Green-Ellis (13) had 10 touchdown seasons. In 1974, Mack Herron had 12 touchdowns (7 rushing, 5 receiving) and Sam Cunningham had 11 (9 rushing, 2 receiving). In 1976, Steve Grogan had 12 touchdowns (12 rushing) and Andy Johnson had 10 touchdowns (6 rushing, 4 receiving).

STEVAN RIDLEY LED TEAM WITH 12 TOUCHDOWNS

Ridley finished tied for third in the NFL with 12 rushing touchdowns in 2012. The 12 rushing touchdowns are tied with Corey Dillon (2005 and 2004), Antowain Smith (2001) and Steve Grogan (1976) for fifth all-time in team history.

MOST RUSHING TOUCHDOWNS/SEASON IN PATRIOTS HISTORY

- 14 Curtis Martin, 1996
- 14 Curtis Martin, 1995
- 13 BenJarvus Green-Ellis, 2010
- 13 Corey Dillon, 2006
- 12
 Stevan Ridley, 2012

 12
 Corey Dillon, 2005
- 12 Corey Dillon, 2003
- 12 Antowain Smith, 2001
- 12 Steve Grogan, 1976

STEVAN RIDLEY HAD FOUR 100-YARD RUSHING DAYS IN 2012

Stevan Ridley had his first career 100-yard day in the 2012 season opener at Tennessee (9/9) with 125 yards rushing on 21 carries for a 6.0-yard average. He finished with 106 yards rushing on 22 carries for a 4.8-yard average at Buffalo (9/30), a career-high 151 rushing yards vs. Denver (10/7) and then gained 127 yards on 15 carries for an 8.5-yard average at St. Louis (10/28).

RIDLEY GOES LONG

In the season opener at Tennessee (9/9/12), Ridley had five runs of 15 or more yards (17, 17, 16, 15, 15). No Patriots running back in at least the past 25 years has done that in a single game, according to the Elias Sports Bureau. Tennessee's Chris Johnson was the last NFL player to have five runs of 15 or more yards in a game (Nov. 27, 2011 vs. Tampa Bay).

💎 T NATE SOLDER

2011 FIRST ROUND PICK NATE SOLDER

It only took a day for Nate Solder to decide to change from his lifelong position of tight end to tackle after playing his freshman year at Colorado as a tight end. "My coaches came to me and said, 'You'd be an all right tight end, but you'd be an even better tackle," he told the *Boston Globe*. "I've always wanted to be great, so that's why I moved to tackle." He added over 30 pounds after his redshirt freshman season and was named the team's starting left tackle. He played in 2,540 of 2,542 offensive plays over the next three seasons at Colorado and became an immediate contributor on the Patriots offensive line at right tackle as a rookie before moving to left tackle.

💎 WR MATTHEW SLATER

MATTHEW SLATER: LIKE FATHER LIKE SON

Matthew Slater is one of nine sons of Hall of Fame members to be drafted in NFL history.

HALL OF FAME FATHERS WITH SONS DRAFTED IN THE NFL Jackie Slater (class of 2001) – son, Matthew Slater (NE) Bobby Bell (class of 1983) – son, Bobby Bell (NYJ) Tony Dorsett (class of 1994) – son, Anthony Dorsett (HOU) Bob Griese (class of 1990) – son, Brian Griese (DEN) Russ Grimm (class of 2010) – son, Cody Grimm (TB) Howie Long (class of 2000) – son, Chris Long (STL) son, Kyle Long (CHI)

Don Shula (class of 1997) – son, Mike Shula (TB) Kellen Winslow (class of 1995) – son, Kellen Winslow (CLE)

SLATER LED THE TEAM IN SPECIAL TEAMS TACKLES FOR THIRD STRAIGHT YEAR

Slater led the team with 20 special teams tackles, one behind his career-high of 21 tackles set in 2010. He has led the Patriots in special teams tackles for the past three seasons with 21 in 2010, 17 in 2011 and 20 in 2012.

SLATER EMERGED AS A TWO-TIME CAPTAIN AND TWO-TIME PRO BOWLER ON SPECIAL TEAMS

Bill Belichick recently acknowledged Matthew Slater's role as a gunner on special teams: "Matt is one of the best in the league," Belichick said. "Any time the punt return team has to double somebody, that makes it one less guy they can use somewhere else in the return. He almost always draws two guys out there unless they're in an eight-man rush. Most of the time, there's two guys out there — fourth-and-short, where they're trying to protect the box — but he draws a lot of double teams, and deservedly so. He does an outstanding job of covering punts."



ኛ <u>OL WILL SVITEK</u>

WILL SVITEK TAKES A HIKE TO REMEMBER

Will Svitek was born in Prague, Czechoslovakia. When he was 2, his parents took him and his three brothers out of the communist country. They left in secret with no money and only the clothes on their backs. Saying they were on a day hike, they walked 14 hours through the mountains and ended up in Austria. The family spent eight months in a refugee camp until being legalized to come to the United States. "My parents were hard-working immigrants who came here to achieve the American Dream and help their sons reach their full potential," said Svitek. "I think they instilled it in me to do everything well. I am a competitive person on the field and in the classroom and I don't think you can just turn that switch off."

💎 <u>T SEBASTIAN VOLLMER</u>

SEBASTIAN VOLLMER MAKES HIS MARK

A native of Kaarst, Germany, Vollmer did not begin playing football until the age of 14 when he started playing for the Dusseldorf club team. Vollmer helped lead his German prep school team to two national football championships. His early football success landed him an appearance in the 2004 Global Junior Championships in San Diego, which led him to a scholarship at Houston. He spoke very little English when he signed with Houston, but he became fluent in the language as he developed from a 250-pound tight end into a 315-pound lineman who started his final 25 games at tackle for the Cougars. He was not invited to the NFL combine, but Vollmer's collegiate career created interest from the Patriots, who drafted him in the second round of the 2009 draft. Nicknamed "Seabass" during his playing days at Houston, it is a nickname that has carried over to the NFL.

🔫 <u>C RYAN WENDELL</u>

RYAN WENDELL LEADS THE NFL IN PLAY SNAPS IN 2012

Ryan Wendell played a league-high 1,249 snaps in 2012 and it helped earn him a spot on the USA Today All-Joe team in 2012. Said Wendell: "I think first it says a lot about the organization, our training staff and our strength training coaches, that they do everything they can all season and all off-season and during the spring to keep us healthy throughout the whole season. I think it says more about them then it does about me individually."





CB KYLE ARRINGTON

WHAT IS IN A NUMBER

When Arrington was first making the transition from Hofstra to the NFL in 2008, he was assigned jersey No. 42. At that point in his career, he was cut by both the Eagles and Buccaneers.

When Arrington first arrived in New England as a practice squad player in 2009, he initially donned No. 27. But when No. 24 became available, a result of Jonathan Wilhite leaving in free agency after the 2010 season, Arrington pounced on it.

The reason is that it reflects how he's flipped his NFL fortunes -- from a No. 42 struggling to hang on to a No. 24 who has carved out a role on a winning team.

Arrington moved from 24 to 25 in an agreement with Adrian Wilson this past season to accommodate the veteran's desire to keep the same jersey he has worn during his 12-year NFL career.

STEVE GREGORY STEVE GREGORY WAS ABOUT TO ENTER THE POLICE ACADEMY WHEN SAN DIEGO CALLED

Steve Gregory's father and stepmother are New York City police officers and both were on duty during the events of September 11, 2001. Following his college career at Syracuse, Gregory took the test to enter the police academy. He found out he passed the test on the same day that the San Diego Chargers called him to offer him a rookie free agent contract.

GREGORY SETS CAREER HIGH WITH HIS THIRD INTERCEPTION OF THE SEASON IN 2012

Steve Gregory set a single-season career-high when he intercepted Miami QB Ryan Tannehill in the first quarter for his third on the season in the season-finale on Dec. 30, 2012. The pick helped set up a 9-yard touchdown pass from Tom Brady to Wes Welker. Gregory's previous single-season high was two interceptions in 2010 when he played for San Diego.

LB DONT'A HIGHTOWER DONT'A HIGHTOWER WEARS TEDY BRUSCHI'S JERSEY #54

As a first round draft pick, Dont'a Hightower is used to high expectations. Hightower went to training camp with jersey #45 but was switched to jersey #54 prior to the start of the regular season. Former LB Tedy Bruschi wore #54 for 13 seasons. Hightower understands the importance of the number and hopes to live up to its legacy. "I definitely feel honored to be able to wear this number," Hightower said. "I've read that Tedy didn't want it to be retired and he hoped another linebacker would come in and be able to wear this number and be able to play as well. I feel honored. Tedy was a great player, and he means a lot to this organization. I'm definitely proud to be able to wear this number."

DE CHANDLER JONES

2012 FIRST ROUND PICK CHANDLER JONES FOLLOWS IN BROTHERS' FOOTSTEPS

Chandler Jones has two brothers, Arthur, a fifth-round NFL Draft selection by the Baltimore Ravens in 2010, who was a Syracuse defensive tackle, and Jon "Bones" Jones, a UFC fighter and the reigning Lightweight Champion.

CHANDLER'S PERK OF BEING IN THE NFL

Chandler Jones was excited to get the Madden football game and play himself: "I've always put myself in Madden manually, but now that I can actually buy the game and see myself already installed in the game, it's great."

JONES HAS SECOND TWO-SACK GAME

DE Chandler Jones tied his career high with his second two sack game of his career in the win vs. the New York Jets on Sept. 12, 2013. He had his first two-sack game at Seattle on Oct. 14, 2012. Jones sacked Jets QB Geno Smith twice in the second quarter. First, he dropped Smith for an 11-yard loss on thirdand-5 in the second quarter, forcing a Jets punt on the next play. On the Jets' next drive, Jones sacked Smith again, this time for a 5-yard loss.

JONES HAS FORCED THREE FUMBLES ON SACKS

Jones had three forced fumbles in 2012. Jones forced a fumble on a sack at Tennessee (9/9), vs. Arizona (9/16) and at Seattle (10/14/12).

😻 LB JEROD MAYO

MAYO OVER 100 TACKLES FOR THE FIFTH STRAIGHT YEAR

LB Jerod Mayo had 184 total tackles in 2012 and has now registered 100 or more tackles in five straight years. He is the first player in Patriots history to register 100 tackles in his first five NFL seasons, and the fourth Patriots' player with at least five straight 100-tackle seasons.



100 Tackles in at least five consecutive seasons/Patriots

6 Fred Marion (1985-1990) **5 Jerod Mayo (2008-2012)** 5 Lawyer Milloy (1997-2001)

5 Vincent Brown (1991-1995)

MAYO A TACKLING MACHINE

Jerod Mayo had his fifth straight 100-tackle season and his second season with over 180 total tackles after finishing the season with 184 tackles, fifth-highest single season tackle total in franchise history. Mayo's 184 tackles are second to the 193 he had in 2010. Mayo registered at least 10 tackles in 10 games, including a season-high of 20 vs. the New York Jets (10/28/12). He matched his career-best with 10 games with 10 tackles. In 2010 he also had 10 games with 10 or more tackles.

Patriots Single Season Tackle Leaders All-Time

Year	Player	Tackles
1983	LB Clayton Weishuhn	229
1984	LB Steve Nelson	207
<mark>2010</mark>	LB Jerod Mayo	193
1980	LB Steve Nelson	186
<mark>2012</mark>	LB Jerod Mayo	184

MAYO IS NFL'S LEADING TACKLER SINCE 2010

Mayo has been the most productive tackler in the NFL since 2010, leading the NFL with 505 total tackles.

MOST TACKLES IN THE NFL SINCE 2010

Player	Tackles
Jerod Mayo	505
Chad Greenway (Minnesota)	464
London Fletcher (St. Louis)	456



MAYO TIES TEAM MARK BY LEADING TEAM IN TACKLES FOR FIFTH TIME

Jerod Mayo has the led the Patriots in tackles for five straight seasons (2008-12), joining Vincent Brown and Steve Nelson as the only Patriots players to lead the team in tackles for five straight seasons.

Most years Leading the Patriots in Tackles

5 Jerod Mayo (2008, 2009, 2010, 2011, 2012) 5 Vincent Brown (1991, 1992, 1993, 1994, 1995)

5 Steve Nelson (1979, 1980, 1982, 1984, 1985)

MAYO IS A YOUNG LEADER

Jerod Mayo learned knowledge and discipline are the keys to success while spending afternoons with his three brothers under the supervision of their grandfather, Walter Johnson, a retired Air Force veteran of 30 years. While Mayo's mother worked two jobs, Johnson taught the boys discipline, responsibility and the value of life. Those lessons helped Mayo develop a work ethic and demeanor that has earned him the nickname of "Old Soul" from his teammates. His leadership skills and talent helped him become only the second Patriot to be named AFC Rookie of the Year, earning that title in 2008 to join Michael Haynes (1976).

MAYO ON WHY THE PATRIOTS HAVE SUCCESS

Mayo, who served as a defensive co-captain for New England last season, says the team's continued success is a result of the entire organization working towards one common goal.

"If you want to be a good football team, you'll never be stuck in rush-hour traffic," says Mayo. "You are the first one here and the last one to leave. I think guys really buy into that, guys that come from other teams, I think they follow the lead of the bulk of this team."

DB DEVIN MCCOURTY

DOUBLE TROUBLE: CB DEVIN MCCOURTY

After being selected by the Patriots in the first round of the 2010 NFL Draft, DB Devin McCourty became part of a select group in league history. McCourty's identical twin brother, Jason, is a cornerback with Tennessee, selected in the sixth round of the 2009 NFL Draft. The two are the 12th set of twins to play in the NFL. Devin redshirted for the 2005 season and therefore was a year behind his brother in eligibility. McCourty is the second twin to suit up for the Patriots, after CB Kato Serwanga was a member of the team from 1998-2000. His twin brother, Wasswa, played for San Francisco and Minnesota from 1999-2001. According to McCourty's mother, the two can only be told apart by tiny scars on their faces left by chickenpox. The McCourty twins are one of three active sets of twins playing in the NFL.

DOUBLE TROUBLE: CB DEVIN MCCOURTY (continued) Current Twins Playing in the NFL Devin (NE) and Jason McCourty (TEN) Pat (ARI) and Paul McQuistan (SEA) Maurkice (PIT) and Mike Pouncey (MIA)

MCCOURTY REGISTERS SECOND CAREER TWO-INTERCEPTION GAME AT BUFFALO

Devin McCourty had his second career two-interception game in the win at Buffalo on Sept. 30, 2012. He had his first interception of the 2012 season when he picked off a Ryan Fitzpatrick pass at the Buffalo 42-yard line in the first quarter. He picked off his second pass in the fourth quarter. It is McCourty's second career two-interception game. He had his first two-interception game at Detroit on Nov. 25, 2010. The Patriots are 9-0 when McCourty has at least one interception in a game.

MCCOURTY HAS A 104-YARD KICKOFF RETURN FOR A TOUCHDOWN; SECOND LONGEST IN TEAM HISTORY

Devin McCourty had a 104-yard kickoff return for a touchdown in the first quarter vs. the Jets (10/21/12), the second longest kickoff return in team history. Ellis Hobbs has the longest in team history with a 108-yard return for a touchdown at the New York Jets on Sept. 9, 2007. McCourty was named AFC Special Teams Player of the Week for his performance.

Longest Kickoff return in Patriots History

 Ellis Hobbs
 108TD at New York Jets (09-09-07)

 Devin McCourty
 104TD vs. New York Jets (10-21-12)

MCCOURTY HAS THIRD PICK IN THE END ZONE IN 2012

Devin McCourty picked off Colin Kaepernick in the end zone in the third quarter vs. San Francisco (12/16/12). It was his third pick in the end zone in 2012. McCourty picked off Matt Schaub vs. Houston on Dec. 10, 2012 in the first quarter. McCourty picked off Ryan Fitzpatrick in the end zone in the fourth quarter vs. Buffalo on Nov. 11, 2012. It is the fourth time in 2012 that the Patriots have intercepted a pass in the end zone. Rookie Tavon Wilson had an interception in the end zone at Tennessee on Sept. 9 in the second quarter.

DE ROB NINKOVICH

NINKOVICH LEADS NFL OVER LAST FOUR SEASONS WITH 10 FUMBLE RECOVERIES

Ninkovich has more opponent fumble recoveries (10) over the last four seasons (2010-2013) than any other NFL player. Chicago's Brian Urlacher and Vince Wilfrok are second during that time with seven opponent fumble recoveries.



NINKOVICH: WHERE DID HE COME FROM?

Rob Ninkovich's journey to the Patriots was not easy. He entered the league as a fifth-round pick by the Saints in 2006 and was waived four times by New Orleans and Miami before landing in New England on Aug. 2, 2009. He spent the 2009 offseason trying to make the New Orleans team as a long snapper. Before coming to the Patriots, he had appeared in just eight games over three seasons. He doubled that total in his first year in New England, appearing in 15 games in 2009 and his role on the team has grown since, earning a starting role at linebacker in 2010 and 2011 before moving to a starting role on the defensive line in 2011.

NINKOVICH SCORED AS A TE IN COLLEGE

Ninkovich played some at tight end in college at Purdue and caught two touchdown passes with a 2-yard touchdown pass from Dallas QB Kyle Orton and a 1-yard touchdown pass from New York Giants QB Curtis Painter.



NINKOVICH AND SPIKES: BACK-TO-BACK WEEKS WITH TWO FORCED FUMBLES EACH

LB Brandon Spikes forced two fumbles at Buffalo (9/30/12) and Ninkovich forced two fumbles vs. Denver (10/7/12) to become one of eight Patriots players to record at least two forced fumbles in a single game.

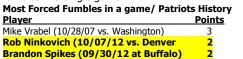
2

2

2

2

2



Adalius Thomas (12/16/07 vs. NY Jets) Adalius Thomas (12/16/07 vs. NY Jets) Rosevelt Colvin (09/16/07 vs. San Diego) Roman Phifer (11/23/02 vs. Minnesota) Tebucky Jones (12/22/01 vs. Miami) Ferric Collins (10/20/96 at Indianapolis)



SPIKES IS A THROWBACK

Spikes, who patterns his style of play after Hall of Fame linebacker Dick Butkus, shared his feelings on modeling his game after oldschool linebackers. "My thing is, when I'm done with this game, I want the older guys when they watch to say, 'He's playing the position the right way.' It's just a point of respect from me to them." Spikes' passion and energy are apparent when he plays the game. Said former Patriots safety Rodney



Harrison in a recent interview with the *Boston Herald*. "You can see how much he loves it, how he enjoys being physical. He's an intimidator. He's got that fight in him. He's going to hit you and you're going to feel it."

SPIKES WENT OVER 100 TACKLES

Spikes had 10 or more tackles in six games and finished with a career-high 128 tackles in 2012. With Jerod Mayo at 184 tackles and Spikes at 128, it is the fifth time in the Bill Belichick era that two players have finished with 100 or more tackles.

DL VINCE WILFORK

VINCE WILFORK REGISTERS FIRST CAREER INTERCEPTIONS IN 2011

Vince Wilfork recorded his first career interception when he

picked off QB Philip Rivers in the second quarter vs. San Diego (9/18). He had his second interception at Oakland (10/2) to join Anthony Pleasant (2001) as the only other Patriots defensive lineman to ever record two interceptions in the same season. Wilfork is one of four Patriots defensive lineman to ever record two interceptions overall, joining Pleasant, Richard Seymour and Henry Thomas.



WILFORK'S FIRST FORCED FUMBLE CAME AGAINST TEAMMATE LEON WASHINGTON

Wilfork's first career forced fumble came against 2013 free agent acquisition Leon Washington in a September 20, 2009 contest against the New York Jets. In the first quarter of a 16-9 Patriots loss, Wilfork stripped the Jets' Washington on his own 17-yard line to set up a Patriots field goal. Wilfork forced one fumble in 2011 and two in 2012 to bring his total to four over the course of his nine-year career.

VINCE WILFORK: REASONS FOR PATRIOTS SUCCESS

Patriots Pro Bowl DL Vince Wilfork, who has served as a defensive captain for the Patriots for five straight seasons, says the team's continued success is a result of the entire organization working towards one common goal: "The Patriots are all about team, family and smart football players. They try to get good people here from coaches to guys who work in the front office to guys who put on this uniform. I think everybody has to have one goal in mind, and that's to be together. When you get an organization together that is seeking one goal, you can be pretty successful."




PATRIOTS SPECIAL TEAMS NOTES

💎 <u>K STEPHEN GOSTKOWSKI</u>

GOSTKOWSKI LED NFL IN 2012 WITH 153 POINTS

Stephen Gostkowski finished first in the NFL in 2012 with 153 total points, a single-season career-high. His previous best was 148 points in 2008. Gostkowski's total was second in team history to the 155 by Gino Cappelletti in 1964. **Patriots Record for Most Points in a Season**



155 Gino Cappelletti, 1964 (includes 7 TDs)

- 153 Stephen Gostkowski, 2012
- 148 Stephen Gostkowski, 2008
- 147 Gino Cappelletti, 1961
- 143 Stephen Gostkowski, 2011

NFL Record for Most Points by a Kicker

- 166 David Akers (San Francisco) in 2011
- 164 Gary Anderson (Minnesota) in 1998
- 163 Jeff Wilkins (St. Louis) in 2003
- 161 Mark Moseley (Washington) in 1983

157 Mike Vanderjagt (Indianapolis) in 2003

153 Stephen Gostkowski (New England) in 2012

EVEN STEPHEN

Since joining the Patriots as a fourth-round draft choice in 2006, Gostkowski has connected on 84.1 percent of his regular-season field goal attempts (175-for-208), achieving the best field goal percentage in Patriots history.

PATRIOTS ALL-TIME LEADERS / FIELD GOAL PCT.

(Minimum 50 Attempts)				
Player	Years	FGM	FGA	Pct.
Stephen Gostkowski	2006-13	175	208	.841
Adam Vinatieri	1996-05	263	321	.819
Matt Bahr	1993-95	55	72	.764

GOSTKOWSKI THIRD IN POINTS

Gostkowski is third in team history with 883 total points.

Most Points/ Patriots History	
Player	Points
Adam Vinatieri (1996-05)	1,158
Gino Cappelletti (1960-70)	1,130
Stephen Gostkowski (2006-12)	883
John Smith (1974-83)	692

GOSTKOWSKI EIGHTH BEST EVER IN FG PCT.

Stephen Gostkowski's 84.1 field goal percentage is the eighthbest among NEL kickers all-time

Player	Years	FGM	FGA	Pct.	
Mike Vanderjagt	1998-06	230	266	86.5	
Nate Kaeding	2004-12	181	210	86.2	
Robbie Gould	2005-13	210	245	85.7	
Rob Bironas	2005-13	218	255	85.5	
Shayne Graham	2001-13	245	287	85.4	
Matt Bryant	2002-13	235	278	84.5	
Connor Barth	2008-12	101	120	84.2	
Stephen Gostkowski	2006-13	175	208	84.1	

GOSTKOWSKI IS FIRST PATRIOTS PLAYER TO KICK TWO 50-YARD FIELD GOALS IN THE SAME GAME

Gostkowski drilled a 51-yard field goal in the third quarter and a 53-yarder in the fourth quarter vs. Arizona on Sept. 16, 2012. The 53-yarder ties a career-long. He also had a 53-yarder at Denver on Nov. 11, 2009. It is the first time in Patriots history that a player has connected on two 50-yard field goals in the same game.

GOSTKOWSKI ONE 50-YARD FIELD GOAL AWAY FROM TYING FOR THE FRANCHISE LEAD

Gostkowski is now 7-of-10 from 50 yards or more as a member of the Patriots and needs one more 50-yard field goal to tie Adam Vinatieri for most 50-yard field goals in New England history.

Patriots Record for Most 50 Yard Field Goals

Player	Years	FGM	FGA	Pct.
Adam Vinatieri	1996-2005	8	17	47.1
Stephen Gostkowski	2006-12	7	10	70.0
Tony Franklin	1984-87	3	6	50.0

GOSTKOWSKI FINISHED 2012 WITH SECOND MOST EXTRA POINTS IN A SEASON

With four extra points against Miami (12/30) in the seasonfinale, Gostkowski finished 2012 with 66 extra points, second in Patriots and NFL history to his 74 in 2007.

- Patriots/Most Extra Points in a Season
- 74 Stephen Gostkowski, 2007
- 66 Stephen Gostkowski, 2012
- 59 Stephen Gostkowski, 2011
- NFL/Most Extra Points in a Season
- 74 Stephen Gostkowski, 2007

66 Stephen Gostkowski 2012

64 Jeff Wilkins (St. Louis), 1999

63 John Kasay (New Orleans), 2011

💎 RB LEON WASHINGTON

LEON WASHINGTON TIES NFL RECORD FOR MOST KICKOFF RETURNS FOR A TOUCHDOWN WITH EIGHT

Leon Washington shares the NFL record with Josh Cribbs with eight career kickoff returns for a touchdown.

MOST KICKOFF RETURNS FOR TOUCH Player	IDOWNS/CAREER TOUCHDOWNS
Leon Washington (N.Y. Jets, Seattle)	8
Josh Cribbs (Cleveland)	8
Ollie Matison	6
(Cardinals, Rams, Detroit, Philadelphia)	
Gale sayers (Chicago)	6
Travis Williams (Green Bay, LA)	6
Mel Gray	6

(NO, Detroit, Houston, Tennessee, Philadelphia) Dante Hall (KS, St. Louis) 6

WASHINGTON TIES NFL RECORD WITH TWO KICKOFF RETURNS FOR A TOUCHDOWN IN A SINGLE GAME

Washington became the 10th player in NFL history to return two kickoffs for touchdowns in the same game when he had a 101-yard return and a 99-yard return for touchdowns vs. San Diego on Sept. 26, 2010 while he was with the Seattle Seahawks.

MOST KICKOFF RETURNS FOR A TOUCHDOWN IN A SINGLE GAME/NFL HISTORY Plaver

2 Leon Washington , Seattle vs. San Diego, Sept. 26, 2010

- 2 Josh Cribbs, Cleveland vs. Kansas City, Dec. 20, 2009
- 2 Ted Ginn, Jr., Miami vs. NY Jets, Nov. 1, 2009
- 2 Andre' Davis, Houston vs. Jacksonville, Dec. 30, 2007
- 2 Devin Hester, Chicago vs. St. Louis, Dec. 11, 2006
- 2 Chad Morton, NY Jets vs. Buffalo, Sept. 8, 2002 (OT)
- 2 Tyrone Hughes, New Orleans vs. LA Rams, Oct. 23, 1994
- 2 Ron Brown LA Rams vs. Green Bay, Nov. 24, 1985
- 2 Travis Williams, Green Bay vs. Cleveland, Nov. 12, 1967
- 2 Timmy Brown, Philadelphia vs. Dallas, Nov. 6, 1966



PATRIOTS REFERENCE NOTES

TOM BRADY CONNECTS ON A 99-YARD PASS IN 2011

Tom Brady connected with Wes Welker on a 99-yard touchdown in the fourth quarter of the 2011 season-opener at Miami (9/12/11). The 99-yard play tied the NFL record for the longest offensive play, which has been accomplished 14 times.

(13) 99-YARD PASS PLAYS

Frank Filchock to Andy Farkas, Wash. vs. Pitt. – Oct. 15, 1939 George Izo to Bobby Mitchell, Wash. vs. Clev. – Sept. 15, 1963 Karl Sweetan to Pat Studstill, Det. vs. Balt. – Oct. 16, 1966 Sonny Jurgensen to Gerry Allen, Wash. vs. Chic. – Sept. 15, 1968 Jim Plunkett to Cliff Branch, LA Raiders vs. Wash. – Oct. 2, 1983 Ron Jaworski to Mike Quick, Phil. vs. Atl. – Nov. 10, 1985 Stan Humphries to Tony Martin, SD. vs. Sea.. -Sept. 18, 1994 Brett Favre to Robert Brooks, GB vs. Chic. – Sept. 11, 1995 Trent Green to Marc Boerigter, KC vs. SD. – Dec. 22, 2002 Jeff Garcia to Andre Davis, Clev. vs. Cin. – Oct. 17, 2004 Gus Ferrotte to Bernard Berrion, Minn. vs. Chi. – Nov. 30, 2008 **Tom Brady to Wes Welker, NE at Mia. – Sept. 12, 2011** Eli Manning to Victor Cruz, NY Giants at NY Jets – Dec. 24, 2011 **(1) 99-YARD RUN PLAY**

Tony Dorsett, Dal. vs. Minn.- Jan. 3, 1983

ANNUAL ACHIEVEMENTS

The Patriots won more than half of their games for the 12th straight year after reaching nine wins with the 23-16 win at Miami on Dec. 2, 2012. They are the first team to win more than half of their games in 12 straight seasons since free agency began in 1993. The Patriots are the third team to win more than half of their games in 12 straight seasons since the 1970 AFL-NFL merger, joining the 49ers (16 straight from 1983-1998) and the Cowboys (16 straight from 1970-85).

MOST CONSECUTIVE WINNING SEASONS (since 1970 merger)

Oakland (1970-80)......11

PATRIOTS HAVE THE MOST 9+ WIN SEASONS SINCE 2001

The Patriots are the only team in the NFL to have recorded nine or more wins in each of the last 12 seasons.

MOST SEASONS OF 9+ WINS SINCE 2001

New England	. 12
Indianapolis	10
Baltimore	9
Green Bay	9
Pittsburgh	9
Philadelphia	8

PATRIOTS WIN 10 FOR THE 10th STRAIGHT YEAR

New England has reached at least 10 regular-season wins for 10 consecutive seasons, joining San Francisco (16) as the only teams to accomplish the feat.

Team	Years	Consecutive Seasons with 10+ Wins
San Francisco	1983-1998	16
New England	2003-presen	10 t
Indianapolis	2002-2010	9

PATRIOTS FORCE TURNOVERS

The Patriots lead the NFL with a +150 turnover margin since the 1994 season. The Patriots finished first in the NFL with a +25 turnover margin in 2012.

NFL TURNOVER MARGIN SINCE 1994

<u>Rank</u>	<u>Team</u>	<u>Turnover Margin</u>
1.	New England	+150
2.	Kansas City	+82
3.	Green Bay	+77

PATRIOTS HAVE LED THE AFC IN TURNOVER RATIO AND TAKEAWAYS IN 2010, 2011 AND 2012

The Patriots have led the AFC in turnover ratio and total takeaways in each of the last three seasons (2010-2012). The Patriots led the NFL in turnover ratio in 2010 and 2012 and finished second in the NFL in total takeaways in 2012 and 2010

Year	Turnover Ratio	<u>Total Takeaways</u>
2010	+25	41
2011	+17	34
2012	+28	38

WHAT'S THE POINT?

During the past 13 seasons, the Patriots defense has always ranked higher in fewest points allowed than in yards allowed except for 2007 when both ranked fourth. The Patriots finished tied for 9th in the NFL on defense by allowing an average of 20.7 points per game in 2012.

	g. Points Allowed	Avg. Yds Allowed
<mark>2012</mark>	20.7 (9t)	373.3 (25)
2011	21.4 (15)	411.1 (31)
2010	19.6 (8)	365.5 (25)
2009	17.8 (5)	320.2 (11)
2008	19.3 (8)	309.0 (10)
2007	17.1 (4)	288.3 (4)
2006	14.8 (2)	294.4 (6)
2005	21.1 (17)	330.2 (26)
2004	16.3 (2t)	310.6 (9)
2003	14.9 (1)	291.6 (7)
2002	21.6 (17)	336.1 (23)
2001	17.0 (6)	334.5 (24)
2000	21.1 (17)	334.6 (20)

PATRIOTS SET THE NFL RECORD FOR MOST CONSECUTIVE GAMES AT .500 OR BETTER

The loss to Baltimore on Sept. 23, 2012 ended the Patriots run of 145 consecutive games at .500 or better, the longest such streak in NFL history. Dallas had the second longest streak ever with 115 games at .500 or better (1965-1974). At 1-2, the Patriots were under .500 for the first time since starting the 2003 season with an 0-1 record.

NFL'S BEST ROAD WARRIORS

Since the start of the 2000 season, the Patriots have the best regular-season road record at 70-35 (.667).

TEAM	RECORD	PCT.
New England	70-35	.667
Philadelphia	65-39-1	.624
Indianapolis	63-41	.606
Pittsburgh	60-44	.577

DIVISIONAL DOMINANCE I

The New England Patriots own a 61-15 (.803) record in regular season AFC East games since the beginning of the 2001 season, compiling the best intra-division record of any team in the NFL. The Patriots finished a perfect 6-0 in the AFC East in 2012.

NFL'S TOP DIVISIONAL RECORDS SINCE 2001

Team	w	L	Т	Pct.
New England Patriots	61	15	0	.803
Green Bay Packers	53	21	0	.716
Indianapolis Colts	51	23	0	.689
Pittsburgh Steelers	53	24	0	.688

AFC EAST DIVISIONAL RECORDS SINCE 2001

Team	w	L	Т	Pct.	Div.	Titles Years
New England	61	15	0	.803	10	2001, 03-07, 09-12
New York Jets	36	39	0	.480	1	2002
Miami	31	43	0	.419	1	2008
Buffalo	23	52	0	.307	0	

NOTES: The Indianapolis Colts were members of the AFC East in 2001 and compiled a 3-5 divisional record that season. In 2002, the Patriots and Jets both finished with a 9-7 overall record and a 4-2 divisional record, but the Jets claimed the division title by virtue of having a better record against common opponents. In 2008, the Patriots and Dolphins both finished with an 11-5 overall record and a 4-2 divisional record, but Miami qualified for the playoffs due to a better conference record (8-4 to 7-5).



PATRIOTS REFERENCE NOTES

DIVISIONAL DOMINANCE II

The Patriots have the highest winning percentage in division games from November until the end of the season since 2002.

Team	W	L	Т	Pct.
New England	31	7	0	.816
Green Bay	31	11	0	.738
Indianapolis	28	10	0	.737
San Diego	26	10	0	.722
Pittsburgh	29	14	0	.674

PATRIOTS FINISH UNDEFEATED IN AFC EAST PLAY IN 2012

With the victory 28-0 victory over Miami on Dec. 30, 2012, the Patriots finished their slate of divisional games without a loss for the second time in team history. The Patriots were a perfect 6-0 in AFC East play in 2007. New England had just one loss in division play in 1986, 1997, 2003, 2004 and 2005, 2010 and 2011.

STRONG IN THE SECOND HALF

Since 2001, the Patriots have done a remarkable job of finishing the season strong, compiling an NFL-best 75-18 (.806) record in games on or after Thanksgiving.

PATRIOTS BEFORE AND AFTER THANKSGIVING SINCE 2001				
Season	Pre-Thanksgiving	Post-Thanksgiving	Overall	
2001	5-5 (.500)	9-0 (1.000)	14-5*	
2002	6-5 (.545)	3-2 (.600)^	9-7	
2003	9-2 (818)	8-0 (1.000)	17-2*	
2004	9-1 (.900)	8-1 (.889)	17-2*	
2005	6-4 (.600)	5-3 (.625)	11-7*	
2006	7-3 (.700)	7-2 (.777)	14-5*	
2007	10-0 (1.000)	8-1 (.889)	18-1*	
2008	7-4 (.636)	4-1 (.800)	11-5	
2009	7-3 (.700)	3-4 (.429)	10-7*	
2010	8-2 (.800)	6-1 (.857)^	14-3*	
2011	7-3 (.700)	8-1 (.889)	15-4*	
2012	7-3 (.700)	6-2 (.750)^	13-5	
Totals	88-35 (.715)	75-18 (.806)	163-53	

*-Includes playoffs ^Includes games played on Thanksgiving BEST RECORDS IN GAMES PLAYED ON OR AFTER THANKSIVING SINCE

2001		
	ام مر م	

(Includes regular-season and playoff games)				
Team	w	L	Т	Pct.
New England	75	18	0	.806
Pittsburgh	60	28	0	.682
Green Bay	54	32	0	.628
San Diego	48	29	0	.623
Philadelphia	53	33	0	.616

PATRIOTS LOSE HOME GAME IN DECEMBER FOR FIRST TIME IN NEARLY 10 YEARS

The Patriots lost a December game at Gillette Stadium for just the second time since the facility opened in 2002 after the San Francisco beat the Patriots 41-34 on Dec. 16, 2012. The Patriots are now 22-2 at home in December since Gillette Stadium opened in 2002. Prior to the 49ers game, the Patriots had won 20 straight at home in December. The only other time the Patriots lost a game at Gillette Stadium in December was a 30-17 defeat to the New York Jets on Dec. 22, 2002.

Team	W	L	Т	Pct.
New England	22	2	0	.917
Green Bay	21	4	0	.840
Indianapolis	21	6	0	.778
Denver	16	5	0	.762
Philadelphia	14	8	0	.636
			Ŭ.	

NFL'S TOP DECEMBER RECORD SINCE 2001

The Patriots have an NFL-best 45-6 record in the month of December since the 2001 season, including a 4-1 record in 2012.

77	ICalli	Recuit
1	New England Patriots	45-6
2	Philadelphia Eagles	36-16
3	Pittsburgh Steelers	36-17
4	Indianapolis Colts	35-18
5	San Diego Chargers	34-20

The Patriots have finished undefeated in December seven times since 2001: (2001 - 4-0), (2003 - 4-0), (2005 - 4-0), (2007 - 5-0), (2008 - 4-0), (2010 - 4-0) and (4-0-2011).

PATRIOTS TIE THE NFL RECORD FOR MOST 30-POINT GAMES IN A SINGLE SEASON IN 2011

The Patriots scored 30 points 12 times in 2011 to tie the NFL record for most 30-point games in a single season. The 2007 Patriots and the 1999 St. Louis Rams also had a dozen 30-point games. The NFL record for most consecutive 30-point games in a single season is eight by the 2007 and 2010 Patriots and the 2000 St. Louis Rams. The Patriots scored 30 points or more in 10 games in 2012.

TWO PLAYERS WITH 100 YARDS RECEVING

The Patriots had five games with two players over 100 yards receiving in 2011 and two in 2012

2012 games with two receivers reaching 100 yards

Wes Welker (142) and Brandon Lloyd (108) at Baltimore (9/23/12)
Welker (129) and Rob Gronkowski (106) at Buffalo (9/30/12)

2011 games with two receivers reaching 100 yards

• Wes Welker (160) and Aaron Hernandez (103) at Miami (9/12/11)

- Welker (217) and Rob Gronkowski (109) at Buffalo (9/25/11)
- Welker (136) and Gronkowski (101) vs. NY Giants (11/6/11)
- Welker (115) and Deion Branch (125) at Philadelphia (11/27/11)

Gronkowski (108) and Hernandez (138) vs. Buffalo (1/1/12) NFL'S BEST AT HOME

Since their state-of-the-art facility opened at the beginning of the 2002 season, the Patriots own the NFL's best record at home overall. The Patriots own an overall record of 74-15 (.831) at Gillette Stadium in regular season games and an 84-18 (.824) record including playoffs.

BEST HOME RECORDS SINCE 2002 (including playoffs)

Team	W	L	Т	Pct.	
New England	84	18	0	.824	
Baltimore	70	23	0	.753	
Indianapolis	73	26	0	.737	
Pittsburgh	69	27	1	.716	
Green Bay	66	30	0	.688	
Seattle	65	30	0	.684	
San Diego	60	34	0	.638	
Philadelphia	57	40	0	.588	
PATRIOTS	ARE SH	AR	DΛ	T GII	ſ

PATRIOTS ARE SHARP AT GILLETTE The Patriots concluded a 20-game home winning streak with a 24-20 loss to the New York Giants on Nov. 6, 2011. It was the longest home win streak in team history. The Patriots own an overall record of 73-15 (.830) at Gillette Stadium in regular season games.

The teams with the highest winning percentage at a stadium

<u>since 1970 (minimum 25 games)</u> :				
Team	Stadium		W-L-T	WIN PCT.
New England	Gillette Sta	dium	73-15	.830
Miami	Orange Bow		101-22-1	.819
Pittsburgh	Heinz Field		70-25-1	.734
Minnesota	Metropolitan	Metropolitan Stadium		.733
LA Rams	Memorial Co	liseum	53-20-2	.726
LONGEST HOME	WINNING STREAK / PA	TRIOTS H	STORY (RE	G. SEASON)
Streak	First Win	Last W	/in	
20	Dec. 12, 2008	Oct. 1	6, 2011	
18	Dec. 29, 2002	Sept. 8	, 2005	
12	Nov. 26, 2006	Sept. 7	, 2008	
10	Sept. 18, 1976	Oct. 30	, 1977	



PATRIOTS IN THE PLAYOFFS

PATRIOTS HAVE CLINCHED PLAYOFF SPOTS IN 14 **OF KRAFT'S 19 YEARS OF OWNERSHIP**

New England has qualified for the playoffs 20 times in its 53-year history. The Patriots have earned 14 of those playoff berths in the 19 seasons since Robert Kraft purchased the team in 1994. New England has won 12 AFC East crowns under Kraft's leadership. New England has won 15 division crowns overall (14 AFC East Crowns) and has qualified as a



Wild Card team on four occasions (1998, 1994, 1985 and 1976). The Patriots also qualified for the playoffs in 1982 as part of a 16-team tournament following a players' strike

ANNUAL ACHIEVEMENTS

The Patriots have won more than half of their games for 12 straight years after finishing with a 12-4 record in 2012. They are the first team to win more than half of their games in 12 straight seasons since NFL free agency began in 1993.

The Patriots are the fourth team to win more than half of their games in 12 straight seasons since the 1970 AFL-NFL merger, joining the 49ers (16 straight from 1983-1998), the Cowboys (16 straight from 1970-85) and the Raiders (11 straight from 1970-80).

The Patriots have now won nine or more games in 16 of the 19 seasons Robert Kraft has owned the team.

MOST CONSE	CUTIVE WINNING SEASON	S (since 1970 merger)
	San Francisco (1983-98)	
	Dallas (1970-85)	
	New England (2001-12)	<mark>12</mark>
	Oakland (1970-80)	
PATRIOT	S HAVE THE MOST 9+	- WIN SEASONS
	SINCE 2001	

The Patriots are the only team in the NFL to have recorded nine or more wins in each of the last 12 seasons.

New England	12
Indianapolis	10
Baltimore	9
Green Bay	9
Pittsburgh	9
Philadelphia	8

PATS WON 10+ FOR THE 10TH STRAIGHT YEAR

New England has won at least 10 regular-season games for 10 consecutive seasons. San Francisco (16) is the only other team to accomplish the feat.

Team	Years	Consecutive Seasons with 10+ Wins
San Francisco	1983-1998	16
New England	2003-preser	nt 10

PATRIOTS EARNED ANOTHER FIRST ROUND BYE

In 2012, the Patriots secured a first round playoff bye for the seventh time since 2001-a quantity unmatched by any team in the NFL in the last 12 years. During that time, the Chicago Bears and Pittsburgh Steelers have locked up a bye four times and the Indianapolis Colts and Philadelphia Eagles have been given a pass three times.

MOST SEASONS EARNING A BYE SINCE 2001

New England	7
Chicago	4
Pittsburgh	4
Atlanta	3
Indianapolis	3
Philadelphia	3

2012 AFC EAST CHAMPIONS

Last year, the Patriots claimed the AFC East Division title for the fourth consecutive season and for the 12th time under Robert Kraft

DIVISION CHAMPIONSHIPS SINCE 1994

New England Patriots	12
Pittsburgh Steelers	. 10
Green Bay Packers	9

BRADY MOVES UP THE POSTSEASON LISTS

Tom Brady became the NFL's all-time leading playoff passer with 5,949 passing yards. Brady extended his playoff touchdown pass total to 42 touchdown passes and is one of three NFL quarterbacks with 40 or more touchdown passes in the postseason. Brady is third all-time on the postseason touchdown list, behind Joe Montana (45) and Brett Favre (44). Brady leads all quarterbacks with 553 postseason completions.

		posiseason comp	
	LEADERS		OUCHDOWN PASSES
<u>Player</u>		Team(s)	
 Joe Montana 		San Fran./Kansas	
Brett Favre		Green Bay/Minnes	sota 44
3. Tom Brady		New England	<mark>42</mark>
4. Peyton Mannii	ng	Indianapolis/Denv	ver 32
Dan Marino	2	Miami	32
6. Kurt Warner		St. Louis/Arizona	31
7. Terry Bradsha	w	Pittsburgh	30
		S/POSTSEASON T	
PASSES, GAME	LEADERS	D/PUSISEASUN I	
Plaver		am Game	TDs
1. Tom Brady		AFC-D: NE vs	
2. Daryle Lamon		AFC-D: OAK vs	
3. Steve Young	SF		
		5/POSTSEASON T	DUCHDOWN
PASSES, CONS			
<u>Player</u>			Games
 Brett Favre 		GB/MIN	20 (1995-2009)
2. Tom Brady		NE	18 (2001-2011)
Dan Marino		MIA	13 (1983-1995)
NEL ALL-TIME		S/POSTSEASON P	ASSING YARDS
Plaver	LEADENS		Passing Yards
1. Tom Brady		New England	
2. Brett Favre		Green Bay/Minnes	
3. Joe Montana		San Fran./Kansas	
4. Peyton Manni	na	Indianapolis/Denv	
H. FEYLUII Mailin	lu		
E John Elway	5		
5. John Elway	5	Denver	4,964
6. Dan Marino	5	Denver Miami	4,964 4,510
6. Dan Marino NFL ALL-TIME	LEADERS	Denver Miami S/POSTSEASON C	4,964 4,510 OMPLETIONS
6. Dan Marino NFL ALL-TIME <u>Player</u>	LEADERS	Denver Miami 5/POSTSEASON C Team(s)	4,964 4,510 OMPLETIONS Completions
6. Dan Marino NFL ALL-TIME <u>Player</u> 1. Tom Brady	LEADERS	Denver Miami S/POSTSEASON C Team(s) New England	4,964 4,510 OMPLETIONS <u>Completions</u> 553
6. Dan Marino NFL ALL-TIME Player 1. Tom Brady 2. Peyton Mannin	LEADERS	Denver Miami 5/POSTSEASON C Team(s) New England Indianapolis/Denv	4,964 4,510 OMPLETIONS <u>Completions</u> 553 rer 481
 Dan Marino NFL ALL-TIME Player Tom Brady Peyton Mannin Brett Favre 	LEADERS	Denver Miami 5/POSTSEASON C Team(s) New England Indianapolis/Denv Green Bay/Minnes	4,964 4,510 OMPLETIONS <u>Completions</u> 553 rer 481 sota 481
6. Dan Marino NFL ALL-TIME Player 1. Tom Brady 2. Peyton Mannin	LEADERS	Denver Miami 5/POSTSEASON C Team(s) New England Indianapolis/Denv	4,964 4,510 OMPLETIONS <u>Completions</u> 553 rer 481 sota 481
 6. Dan Marino NFL ALL-TIME Player 1. Tom Brady 2. Peyton Mannin Brett Favre 4. Joe Montana 	LEADERS	Denver Miami 5/POSTSEASON C Team(s) New England Indianapolis/Denv Green Bay/Minnes San Fran./Kansas	4,964 4,510 OMPLETIONS <u>Completions</u> 553 ver 481 sota 481 City 460
 ban Marino NFL ALL-TIME Player Tom Brady Peyton Mannin Brett Favre Joe Montana NFL ALL-T 	LEADERS	Denver Miami 5/POSTSEASON C Team(s) New England Indianapolis/Denv Green Bay/Minnes	4,964 4,510 OMPLETIONS Completions 553 rer 481 sota 481 City 460 ON COMPLETION
 ban Marino NFL ALL-TIME Player Tom Brady Peyton Mannin Brett Favre Joe Montana NFL ALL-T 	LEADERS	Denver Miami S/POSTSEASON C Team(s) New England Indianapolis/Denv Green Bay/Minnes San Fran./Kansas DERS/POSTSEASC , GAME (15 COMF Game	4,964 4,510 OMPLETIONS Completions 553 rer 481 Sota 481 City 460 ON COMPLETION PLETIONS) Comp. %
6. Dan Marino NFL ALL-TIME Player 1. Tom Brady 2. Peyton Mannin Brett Favre 4. Joe Montana NFL ALL-T PER Player	LEADERS	Denver Miami S/POSTSEASON C Team(s) New England Indianapolis/Denv Green Bay/Minnes San Fran./Kansas DERS/POSTSEASC , GAME (15 COMF Game	4,964 4,510 OMPLETIONS Completions 553 rer 481 Sota 481 City 460 ON COMPLETION PLETIONS) Comp. %
 ban Marino NFL ALL-TIME Player Tom Brady Peyton Mannin Brett Favre Joe Montana NFL ALL-T PER 	LEADERS IME LEAD CENTAGE Team NE	Denver Miami S/POSTSEASON C Team(s) New England Indianapolis/Denv Green Bay/Minnes San Fran./Kansas DERS/POSTSEASC , GAME (15 COMF Game	4,964 4,510 OMPLETIONS <u>Completions</u> 553 er 481 city 460 ON COMPLETION PLETIONS) <u>Comp. %</u> X '07 92.9 (28-26)
 ban Marino NFL ALL-TIME Player Tom Brady Peyton Mannin Brett Favre Joe Montana NFL ALL-T PERC Player Tom Brady Phil Simms 	LEADERS IME LEAI CENTAGE Team NE NYG	Denver Miami 5/POSTSEASON C Team(s) New England Indianapolis/Denv Green Bay/Minnes San Fran./Kansas DERS/POSTSEASC , GAME (15 COMP Game AFC-D: NE vs. JA SB: NYG vs. DEN, '	4,964 4,510 OMPLETIONS <u>Completions</u> 553 rer 481 sota 481 City 460 ON COMPLETION PLETIONS) <u>Comp. %</u> X '07 92.9 (28-26) 86 88.0 (25-22)
 ban Marino NFL ALL-TIME Player Tom Brady Peyton Mannin Brett Favre Joe Montana NFL ALL-T. PERCE Player Tom Brady Phil Simms Kurt Warner 	LEADERS IME LEAI CENTAGE Team NE NYG ARI	Denver Miami 5/POSTSEASON C Team(s) New England Indianapolis/Denv Green Bay/Minnes San Fran./Kansas DERS/POSTSEASC , GAME (15 COMF Game AFC-D: NE vs. JA SB: NYG vs. DEN, ' NFC-WC: ARI vs. G	4,964 4,510 OMPLETIONS <u>Completions</u> 553 rer 481 sota 481 City 460 ON COMPLETION PLETIONS) <u>Comp. %</u> X '07 92.9 (28-26) 86 88.0 (25-22) B '09 87.9 (33-29)
 ban Marino NFL ALL-TIME Player Tom Brady Peyton Mannin Brett Favre Joe Montana NFL ALL-T. PERCE Player Tom Brady Phil Simms Kurt Warner 	LEADERS IME LEAD CENTAGE Team NE NYG ARI E MOST F	Denver Miami 5/POSTSEASON C Team(s) New England Indianapolis/Denv Green Bay/Minnes San Fran./Kansas DERS/POSTSEASC GAME (15 COME Game AFC-D: NE vs. JA SB: NYG vs. DEN, ' NFC-WC: ARI vs. G PLAYOFF VICTORI	4,964 4,510 OMPLETIONS <u>Completions</u> 553 rer 481 sota 481 City 460 ON COMPLETION PLETIONS) <u>Comp. %</u> X '07 92.9 (28-26) 86 88.0 (25-22)
 ban Marino NFL ALL-TIME Player Tom Brady Peyton Mannin Brett Favre Joe Montana NFL ALL-T Player Tom Brady Phil Simms Kurt Warner NFL ALL-TIM 	LEADERS IME LEAD CENTAGE Team NE NYG ARI E MOST F	Denver Miami 5/POSTSEASON C Team(s) New England Indianapolis/Denv Green Bay/Minnes San Fran./Kansas DERS/POSTSEASC Game AFC-D: NE vs. JA SB: NYG vs. DEN, ' NFC-WC: ARI vs. G PLAYOFF VICTORI QUARTERBACK	4,964 4,510 OMPLETIONS <u>Completions</u> 553 ver 481 Sota 481 City 460 ON COMPLETION PLETIONS) <u>Comp. %</u> X '07 92.9 (28-26) 86 88.0 (25-22) B '09 87.9 (33-29) VES AS A STARTING
6. Dan Marino NFL ALL-TIME Player 1. Tom Brady 2. Peyton Mannin Brett Favre 4. Joe Montana NFL ALL-T Player 1. Tom Brady 2. Phil Simms 3. Kurt Warner NFL ALL-TIM Player	LEADERS IME LEAD CENTAGE Team NYG ARI E MOST F Team(s)	Denver Miami S/POSTSEASON C Team(s) New England Indianapolis/Denv Green Bay/Minnes San Fran./Kansas DERS/POSTSEASC Game AFC-D: NE vs. JA SB: NYG vs. DEN, ' NFC-WC: ARI vs. G PLAYOFF VICTORI QUARTERBACK	4,964 4,510 OMPLETIONS <u>Completions</u> 553 rer 481 sota 481 City 460 ON COMPLETION PLETIONS) <u>Comp. %</u> X '07 92.9 (28-26) 86 88.0 (25-22) B '09 87.9 (33-29) ES AS A STARTING <u>Playoff Wins</u>
6. Dan Marino NFL ALL-TIME Player 1. Tom Brady 2. Peyton Mannin Brett Favre 4. Joe Montana NFL ALL-T Player 1. Tom Brady 2. Phil Simms 3. Kurt Warner NFL ALL-TIM Player Tom Brady	LEADERS IME LEAD CENTAGE Team NYG ARI E MOST F CEMOST F CEMOST F MOST F CEMOST F CEM	Denver Miami S/POSTSEASON C Team(s) New England Indianapolis/Denv Green Bay/Minnes San Fran./Kansas DERS/POSTSEASC GAME (15 COMF Game AFC-D: NE vs. JA SB: NYG vs. DEN, ' NFC-WC: ARI vs. G PLAYOFF VICTORJ QUARTERBACK) gland	4,964 4,510 OMPLETIONS <u>Completions</u> 553 rer 481 sota 481 City 460 ON COMPLETION PLETIONS) <u>Comp. %</u> X '07 92.9 (28-26) 86 88.0 (25-22) B '09 87.9 (33-29) ES AS A STARTING <u>Playoff Wins</u> 17
 ban Marino NFL ALL-TIME Player Tom Brady Peyton Mannin Brett Favre Joe Montana NFL ALL-T PERC Player Tom Brady Phil Simms Kurt Warner NFL ALL-TIM Player Tom Brady Joe Montana 	IME LEAD IME LEAD CENTAGE Team NYG ARI E MOST F Mew En(s) New En(s) San Fran	Denver Miami 5/POSTSEASON C Team(s) New England Indianapolis/Denv Green Bay/Minnes San Fran./Kansas DERS/POSTSEASC GAME (15 COME Game AFC-D: NE vs. JA SB: NYG vs. DEN, ' NFC-WC: ARI vs. G PLAYOFF VICTORI QUARTERBACK) gland cisco/Kansas City	4,964 4,510 OMPLETIONS <u>Completions</u> 553 rer 481 City 460 OM COMPLETION PLETIONS) <u>Comp. %</u> X '07 92.9 (28-26) 86 88.0 (25-22) B '09 87.9 (33-29) ES AS A STARTING <u>Playoff Wins</u> 17 16
 ban Marino NFL ALL-TIME Player Tom Brady Peyton Mannin Brett Favre Joe Montana NFL ALL-T PERCE Player Tom Brady Kurt Warner NFL ALL-TIM Player Tom Brady Joe Montana Terry Bradshaw 	IME LEAD IME LEAD CENTAGE Team NYG ARI E MOST F Mew En San Fran Pittsburg	Denver Miami 5/POSTSEASON C Team(s) New England Indianapolis/Denv Green Bay/Minnes San Fran./Kansas DERS/POSTSEASC GAME (15 COME Game AFC-D: NE vs. JA SB: NYG vs. DEN, ' NFC-WC: ARI vs. G PLAYOFF VICTORI QUARTERBACK) gland cisco/Kansas City	4,964 4,510 OMPLETIONS <u>Completions</u> 553 eer 481 City 460 ON COMPLETION PLETIONS) <u>Comp. %</u> X '07 92.9 (28-26) 86 88.0 (25-22) B '09 87.9 (33-29) ES AS A STARTING <u>Playoff Wins</u> 17 16 14
 ban Marino NFL ALL-TIME Player Tom Brady Peyton Mannin Brett Favre Joe Montana NFL ALL-T PERCE Player Tom Brady Phil Simms Kurt Warner NFL ALL-TIM Player Tom Brady Joe Montana Terry Bradshaw John Elway 	LEADERS IME LEAI CENTAGE Team NYG ARI E MOST F New En San Fran Pittsburg Denver	Denver Miami 5/POSTSEASON C Team(s) New England Indianapolis/Denv Green Bay/Minnes San Fran./Kansas DERS/POSTSEASC ERS/POSTSEASC DERS/POSTSEASC SB: NYG vs. DEN, ' NFC-D: NE vs. JA SB: NYG vs. DEN, ' NFC-WC: ARI vs. G PLAYOFF VICTORI QUARTERBACK Sgland cisco/Kansas City h	4,964 4,510 OMPLETIONS <u>Completions</u> 553 ver 481 City 460 ON COMPLETION PLETIONS) <u>Comp. %</u> X '07 92.9 (28-26) 86 88.0 (25-22) B '09 87.9 (33-29) IES AS A STARTING <u>Playoff Wins</u> 17 16 14 14
 ban Marino NFL ALL-TIME Player Tom Brady Peyton Mannin Brett Favre Joe Montana NFL ALL-T PERCE Player Tom Brady Phil Simms Kurt Warner NFL ALL-TIM Player Tom Brady Joe Montana Terry Bradshaw John Elway Brett Favre 	LEADERS IME LEAI CENTAGE Team NYG ARI E MOST F San Fran Pittsburg Denver Green Ba	Denver Miami 5/POSTSEASON C Team(s) New England Indianapolis/Denv Green Bay/Minnes San Fran./Kansas DERS/POSTSEASC GAME (15 COME Game AFC-D: NE vs. JA SB: NYG vs. DEN, ' NFC-WC: ARI vs. G PLAYOFF VICTORI QUARTERBACK) gland cisco/Kansas City	4,964 4,510 OMPLETIONS <u>Completions</u> 553 rer 481 sota 481 City 460 ON COMPLETION PLETIONS) <u>Comp. %</u> X '07 92.9 (28-26) 86 88.0 (25-22) B '09 87.9 (33-29) IES AS A STARTING <u>Playoff Wins</u> 17 16 14 14 13
6. Dan Marino NFL ALL-TIME Player 1. Tom Brady 2. Peyton Mannin Brett Favre 4. Joe Montana NFL ALL-T Player 1. Tom Brady 2. Phil Simms 3. Kurt Warner NFL ALL-TIM Player Tom Brady Joe Montana Terry Bradshaw John Elway Brett Favre Troy Aikman	LEADERS IME LEAI CENTAGE Team NYG ARI E MOST F C Team(s) New En San Fran Pittsburg Denver Green Ba Dallas	Denver Miami 5/POSTSEASON C Team(s) New England Indianapolis/Denv Green Bay/Minnes San Fran./Kansas DERS/POSTSEASC ERS/POSTSEASC DERS/POSTSEASC SB: NYG vs. DEN, ' NFC-D: NE vs. JA SB: NYG vs. DEN, ' NFC-WC: ARI vs. G PLAYOFF VICTORI QUARTERBACK Sgland cisco/Kansas City h	4,964 4,510 OMPLETIONS <u>Completions</u> 553 rer 481 sota 481 City 460 ON COMPLETION PLETIONS) <u>Comp. %</u> X '07 92.9 (28-26) 86 88.0 (25-22) B '09 87.9 (33-29) ES AS A STARTING <u>Playoff Wins</u> 17 16 14 14 13 11
6. Dan Marino NFL ALL-TIME Player 1. Tom Brady 2. Peyton Mannin Brett Favre 4. Joe Montana NFL ALL-T Player 1. Tom Brady 2. Phil Simms 3. Kurt Warner NFL ALL-TIM Player Tom Brady Joe Montana Terry Bradshaw John Elway Brett Favre Troy Aikman Roger Staubach	LEADERS IME LEAD CENTAGE Team NYG ARI E MOST F C Team(s) New En San Fran Pittsburg Denver Green Ba Dallas Dallas	Denver Miami 5/POSTSEASON C Team(s) New England Indianapolis/Denv Green Bay/Minnes San Fran./Kansas DERS/POSTSEASC Same AFC-D: NE vs. JA SB: NYG vs. DEN, ' NFC-WC: ARI vs. G PLAYOFF VICTORI QUARTERBACK gland cisco/Kansas City h	4,964 4,510 OMPLETIONS <u>Completions</u> 553 rer 481 sota 481 City 460 ON COMPLETION PLETIONS) <u>Comp. %</u> X '07 92.9 (28-26) 86 88.0 (25-22) B '09 87.9 (33-29) TES AS A STARTING Playoff Wins 17 16 14 14 13 11 11
6. Dan Marino NFL ALL-TIME Player 1. Tom Brady 2. Peyton Mannin Brett Favre 4. Joe Montana NFL ALL-T Player 1. Tom Brady 2. Phil Simms 3. Kurt Warner NFL ALL-TIM Player Tom Brady Joe Montana Terry Bradshaw John Elway Brett Favre Troy Aikman Roger Staubach	LEADERS IME LEAD CENTAGE Team NYG ARI E MOST F C Team(s) New En San Fran Pittsburg Denver Green Ba Dallas Dallas	Denver Miami 5/POSTSEASON C Team(s) New England Indianapolis/Denv Green Bay/Minnes San Fran./Kansas DERS/POSTSEASC Same AFC-D: NE vs. JA SB: NYG vs. DEN, ' NFC-WC: ARI vs. G PLAYOFF VICTORI QUARTERBACK gland cisco/Kansas City h	4,964 4,510 OMPLETIONS <u>Completions</u> 553 rer 481 sota 481 City 460 ON COMPLETION PLETIONS) <u>Comp. %</u> X '07 92.9 (28-26) 86 88.0 (25-22) B '09 87.9 (33-29) TES AS A STARTING Playoff Wins 17 16 14 14 13 11 11
6. Dan Marino NFL ALL-TIME Player 1. Tom Brady 2. Peyton Mannin Brett Favre 4. Joe Montana NFL ALL-T Player 1. Tom Brady 2. Phil Simms 3. Kurt Warner NFL ALL-TIM Player Tom Brady Joe Montana Terry Bradshaw John Elway Brett Favre Troy Aikman Roger Staubach MOST 300	LEADERS IME LEAI CENTAGE Team NYG ARI E MOST F C Mew En San Fran Pittsburg Denver Green Ba Dallas Dallas	Denver Miami 5/POSTSEASON C Team(s) New England Indianapolis/Denv Green Bay/Minnes San Fran./Kansas DERS/POSTSEASC ERS/POSTSEASC DERS/POSTSEASC SB: NYG vs. DEN, ' NFC-D: NE vs. JA SB: NYG vs. DEN, ' NFC-WC: ARI vs. G PLAYOFF VICTORI QUARTERBACK Sgland cisco/Kansas City h	4,964 4,510 OMPLETIONS <u>Completions</u> 553 rer 481 sota 481 City 460 ON COMPLETION ON COMPLETION Comp. % X '07 92.9 (28-26) 86 88.0 (25-22) B '09 87.9 (33-29) TES AS A STARTING Playoff Wins 17 16 14 14 13 11 11 ASON HISTORY
6. Dan Marino NFL ALL-TIME Player 1. Tom Brady 2. Peyton Mannin Brett Favre 4. Joe Montana NFL ALL-T Player 1. Tom Brady 2. Phil Simms 3. Kurt Warner NFL ALL-TIM Player Tom Brady Joe Montana Terry Bradshaw John Elway Brett Favre Troy Aikman Roger Staubach MOST 300	LEADERS IME LEAI CENTAGE Team NE NYG ARI E MOST F C Team(s) New En San Fran Pittsburg Denver Green Ba Dallas Dallas Dallas	Denver Miami 5/POSTSEASON C Team(s) New England Indianapolis/Denv Green Bay/Minnes San Fran./Kansas DERS/POSTSEASC Same AFC-D: NE vs. JA SB: NYG vs. DEN, ' NFC-WC: ARI vs. G PLAYOFF VICTORI QUARTERBACK gland cisco/Kansas City h ay/Minnesota	4,964 4,510 OMPLETIONS <u>Completions</u> 553 rer 481 sota 481 City 460 ON COMPLETION ON COMPLETION Comp. % X '07 92.9 (28-26) 86 88.0 (25-22) B '09 87.9 (33-29) TES AS A STARTING Playoff Wins 17 16 14 14 13 11 11 ASON HISTORY

Peyton Manning	Indianapolis/Denver	8
Tom Brady	New England	6
Joe Monatana	SF/Kansas City	6
Kurt Warner	STL/Arizona	6
Drew Brees	San Diego/New Orleans	5
Dan Fouts	San Diego	5



PATRIOTS IN THE PLAYOFFS

BRADY IN THE SUPER BOWL

BRADY IS THE ALL-TIME LEADING PASSER IN SUPER BOWL HISTORY

Tom Brady threw for 276 yards in Super Bowl XLVI to become the all-time leading passer in Super Bowl history with 1,277 yards.

NFL ALL-TIME LEADERS/SUPER BOWL PASSING YARDS

Player	Team(s)	Passing Yards		
1. Tom Brady	New England	1,277		
2. Kurt Warner	St. Louis/Arizona	1,156		
Joe Montana	San Francisco	1,142		
4. John Elway	Denver	1,128		

BRADY IS TIED FOR SECOND WITH NINE SUPER BOWL TD PASSES

Brady threw two touchdown passes in Super Bowl XLVI to increase his Super Bowl total to nine. Brady is tied for second with Terry Bradshaw and behind Joe Montana's 11 Super Bowl touchdown passes.

NFL ALL-TIME LEADERS/SUPER BOWL TOUCHDOWN PASSES

Player	Team(s)	Touchdowns
1. Joe Montana	San Francisco	11
2. Tom Brady	New England	9
Terry Bradshaw	Pittsburgh	9
4. Roger Staubach	Dallas	8

BRADY IN THE SUPER BOWL (continued)

BRADY SETS NFL RECORD FOR MOST CONSECUTIVE COMPLETIONS IN SUPER BOWL HISTORY In Super Bowl XLVI, Brady completed a record 16 straight passes to set a new Super Bowl record. The previous record was held by Joe Montana, who had 13 straight completions in Super Bowl XXIV.

BELICHICK IN THE POSTSEASON

With the victory over Houston (01/13/13), Bill Belichick collected his 18th playoff win and broke a tie with Joe Gibbs for third-most among head coaches in NFL history. Belichick is behind only Tom Landry (20) and Don Shula (19) in career postseason wins.

MOST PLAYOFF WINS BY AN NFL HEAD COACH

Coach	Team(s)	Wins
Tom Landry	Dallas Cowboys	20
Don Shula	Baltimore Colts, Miami Dolphins	19
Bill Belichick .	Cleveland Browns, New England	Patriots 18
Joe Gibbs	Washington Redskins	
Chuck Noll	Pittsburgh Steelers	16

BEST POSTSEASON RECORDS IN NFL HISTORY

(Min. 10 games)

Head Coach	Team(s)	W	L	Pct.
Vince Lombardi	GB/WAS	9	1	.900
Tom Flores	Oakland	8	3	.727
Bill Walsh	San Francisco	10	4	.714
Joe Gibbs	WAS	17	7	.708
Bill Belichick	CLE/NE	18	8	.692
Jimmy Johnson	DAL/MIA	9	4	.692

ALL-TIME SUPER BOWL BERTHS

Super Bowls	<u>Team</u>
8	Dallas
8	Pittsburgh
7	New England
6	San Francisco
6	Denver
5	GB, NYG, OAK, WAS, MIA

AST CHAMPIC

The Patriots claimed the AFC East Division title for the fourth consecutive season and for the 12th time under Robert Kraft. **DIVISION CHAMPIONSHIPS SINCE 1994**

New England Patriots	. 12
Pittsburgh Steelers	10
Green Bay Packers	9
Indianapolis Colts	



PATRIOTS IN THE PLAYOFFS

KRAFT'S SIX CONFERENCE CHAMPIONSHIPS ARE THE MOST OF ANY NFL OWNER IN SUPER BOWL ERA

The 2011 AFC Championship was the sixth conference championship for Robert Kraft as Patriots owner. Kraft is the first NFL owner to bring his team to six Super Bowls and his six conference championships are the most of any NFL owner in the Super Bowl Era (since 1966). Seven NFL owners brought their teams to five Super Bowls, but Kraft is the first NFL owner to lead his team to six Super Bowl appearances.

MOST CONFERENCE CHAMPIONSHIPS BY AN OWNER IN SUPER BOWL ERA

Owner	Team(s)	#	Seasons	Super Bowl Appearances
Robert Kraft	New England	6	1996, 2001, 2003, 2004, 2007, 2011	XXXI, XXXVI, XXXVIII, XXXIX, XLII, XLVI
Pat Bowlen	Denver	5	1986, 1987, 1989, 1997, 1998	XXI, XXII, XXIV, XXXII, XXXIII
Jack Kent Cooke	Washington	5	1972, 1982, 1983, 1987, 1991	VII, XVII, XVIII, XXII, XXVI
Al Davis	Oakland/L.A. Raiders	5	1967, 1976, 1980, 1983, 2002	II, XI, XV, XVIII, XXXVII
Eddie DeBartolo	San Francisco	5	1981, 1984, 1988, 1989, 1994	XVI, XIX, XXIII, XXIV, XXIX
Clint Murchison	Dallas	5	1970, 1971, 1975, 1977, 1978	V, VI, X, XII, XIII
Packers Stockholders	Green Bay	5	1966, 1967, 1996, 1997, 2010	I, II, XXXI, XXXII, XLV
Joe Robbie	Miami	5	1971, 1972, 1973, 1982, 1984	VI, VII, VIII, XVII, XIX
Art Rooney	Pittsburgh	4	1974, 1975, 1978, 1979	IX, X, XII, XIV
Dan Rooney	Pittsburgh	4	1995, 2005, 2008, 2010	XXX, XL, XLIII, XLV
Ralph Wilson	Buffalo	4	1990, 1991, 1992, 1993	XXV, XXVI, XXVII, XXVIII
Max Winter	Minnesota	4	1969, 1973, 1974, 1976	IV, VII, IX, XI
Georgia Frontiere	L.A./St. Louis Rams	3	1979, 1999, 2001	XIV, XXXIV, XXXVI
Jerry Jones	Dallas	3	1992, 1993, 1995	XXXVII, XXXVIII, XXX
Wellington Mara	N.Y. Giants	3	1986, 1990, 2000	XXI, XXV, XXXV

SUPER COMBINATION

New England head coach Bill Belichick and quarterback Tom Brady won their fifth conference championship together in 2011, becoming the first head coach and quarterback tandem to win five conference titles in the Super Bowl Era (since 1966). Three other coach/quarterback duos have qualified for four Super Bowls – Dallas' Tom Landry and Roger Staubach; Buffalo's Marv Levy and Jim Kelly; and Pittsburgh's Chuck Noll and Terry Bradshaw.

MOST CONFERENCE CHAMPIONSHIPS BY A HEAD COACH-QUARTERBACK TANDEM

Quarterback	Head Coach	Team	Conf. Titles	Years
Tom Brady	Bill Belichick	Patriots	5	2001, 2003, 2004, 2007, 2011
Roger Staubach	Tom Landry	Dallas	4	1971, 1975, 1977, 1978
Jim Kelly	Marv Levy	Buffalo	4	1990, 1991, 1992, 1993
Terry Bradshaw	Chuck Noll	Pittsburgh	4	1974, 1975, 1978, 1979

BELICHICK'S FIVE CONFERENCE TITLES TIED FOR SECOND MOST OF ANY HEAD COACH IN SUPER BOWL ERA

The 2011 AFC Championship was Bill Belichick's fifth conference championship as a head coach. Belichick's five conference titles are tied with Tom Landry's total for the second most in NFL history during the Super Bowl Era (since 1966). The only head coach to bring his team to the Super Bowl more times than Belichick is Don Shula (6).

MOST CONFERENCE CHAMPIONSHIPS BY A HEAD COACH IN SUPER BOWL ERA

Head Coach	Team(s)	#	Seasons	Super Bowl Appearances
Don Shula	Balt. Colts/Miami	6	1968, 1971, 1972, 1973, 1982, 1984	III, VI, VII, VIII, XVII, XIX
Bill Belichick	New England	5	2001, 2003, 2004, 2007, 2011	XXXVI, XXXVIII, XXXIX, XLII, XLVI
Tom Landry	Dallas	5	1970, 1971, 1975, 1977, 1978	V, VI, X, XII, XIII
Joe Gibbs	Washington	4	1982, 1983, 1987, 1991	XVII, XVIII, XXII, XXVI
Bud Grant	Minnesota	4	1969, 1973, 1974, 1976	IV, VII, IX, XI
Marv Levy	Buffalo	4	1990, 1991, 1992, 1993	XXV, XXVI, XXVII, XXVIII
Chuck Noll	Pittsburgh	4	1974, 1975, 1978, 1979	IX, X, XIII, XIV
Dan Reeves	Denver/Atlanta	4	1986, 1987, 1989, 1998	XXI, XXII, XXIV, XXIII

BRADY'S FIVE CONFERENCE TITLES TIED FOR MOST OF ANY STARTING QUARTERBACK IN SUPER BOWL ERA

The 2011 AFC Championship was Tom Brady's fifth conference title as a starting quarterback, tying John Elway for the most conference titles in NFL history during the Super Bowl Era (since 1966). Brady has started 14 or more games in 10 different NFL seasons (2001-07, 09-11), and has helped to lead his team to AFC Championships in five of those 10 seasons.

MOST CONFERENCE CHAMPIONSHIPS AS A STARTING QUARTERBACK IN SUPER BOWL ERA

Team(s)	#	Seasons	Super Bowl Appearances
New England	5	2001, 2003, 2004, 2007, 2011	XXXVI, XXXVIII, XXXIX, XLII, XLVI
Denver	5	1986, 1987, 1989, 1997, 1998	XXI, XXII, XXIV, XXXII, XXXIII
Pittsburgh	4	1974, 1975, 1978, 1979	IX, X, XIII, XIV
Buffalo	4	1990, 1991, 1992, 1993	XXV, XXVI, XXVII, XXVIII
San Francisco	4	1981, 1984, 1988, 1989	XVI, XIX, XXIII, XXIV
Dallas	4	1971, 1975, 1977, 1978	VI, X, XII, XIII
Dallas	3	1992, 1993, 1995	XXXVII, XXXVIII, XXX
Miami	3	1971, 1972, 1973	VI, VII, VIII
Pittsburgh	3	2005, 2008, 2010	XL, XLIII, XLV
Minnesota	3	1973, 1974, 1976	VII, IX, XI
St. Louis/Arizona	3	1999, 2001, 2008	XXXIV, XXXVI, XLIII
	New England Denver Pittsburgh Buffalo San Francisco Dallas Dallas Miami Pittsburgh Minnesota	New England5Denver5Pittsburgh4Buffalo4San Francisco4Dallas3Miami3Pittsburgh3Minnesota3	New England52001, 2003, 2004, 2007, 2011Denver51986, 1987, 1989, 1997, 1998Pittsburgh41974, 1975, 1978, 1979Buffalo41990, 1991, 1992, 1993San Francisco41981, 1984, 1988, 1989Dallas41971, 1975, 1977, 1978Dallas31992, 1993, 1995Miami31971, 1972, 1973Pittsburgh32005, 2008, 2010Minnesota31973, 1974, 1976



2012 Season Rankings

	TEA	Μ	
Total Net Yards	6,846	Team History	2 nd
Total Net Yards	6,846	NFL History	5 th
Points Scored	557	Team History	2 nd
Points Scored	557	NFL History	3 rd
Touchdowns Scored	67	Team History	2 nd
Touchdowns Scored	67	NFL History	t-4 th
First Downs	444	Team History	1 st
First Downs	444	NFL History	1 st
Passing First Downs	256	Team History	2 nd
Passing First Downs	256	NFL History	6 th
Rushing First Downs	151	Team History	2 nd
Net Passing Yards	4,662	Team History	3 rd
Fewest Fumbles	7	Team History	1 st
Fewest Interceptions	9	Team History	t-2 nd
Turnover Differential	+25	Team History	2 nd
Turnover Differential	+25	NFL in 2012	1^{st}

TOM BRADY				
Passing Yards	4,827	Team History	2 nd	
Passing Yds/Game	301.7	NFL History	14 th	
Passing Yds/Game	301.7	Team History	2 nd	
Passing Yds in a Game	e 443	AFC in 2012	1^{st}	
Longest Pass	83	AFC in 2012	1^{st}	
Completions	401	Team History	t-1 st	
Touchdown Passes	34	Team History	4 th	

WES WELKER				
Receptions	118	Team History	3 rd	
Receptions	118	NFL in 2012	2 nd	
Receptions	118	AFC in 2012	1^{st}	
Receiving Yards	1,354	Team History	4 th	
Receiving Yards	1,354	NFL in 2012	8 th	
Receiving Yards	1,354	AFC in 2012	4 th	



STEVAN RIDLEY				
Rushing Yards	1,263	Team History	4 th	
Rushing Yards	1,263	NFL in 2012	7 th	
Rushing Yards	1,263	AFC in 2012	3 rd	
Rushing Touchdowns	12	Team History	t-5 th	
Rushing Touchdowns	12	NFL in 2012	t-3 rd	
Scoring Nonkickers	72	NFL in 2012	t-7 th	
Scoring Nonkickers	72	AFC in 2012	t-3 rd	
Total First Downs	84	NFL in 2012	5 th	
Total First Downs	84	AFC in 2012	2 nd	
Rushing First Downs	82	NFL in 2012	3 rd	
Rushing First Downs	82	AFC in 2012	1^{st}	



ROB	GRON	IKOWSKI	
Receiving TDs TE	11	NFL in 2012	t-4 th
Scoring Nonkickers	60	NFL in 2012	t-11 th
Scoring Nonkickers	66	AFC in 2012	t-5 th
Receiving Yards TE	790	NFL in 2012	7 th
Receiving Yards TE	790	AFC in 2012	3 rd

STEPHEN GOSTKOWSKI				
Scoring	153	NFL in 2012	1^{st}	
Scoring	153	Team History	2 nd	
Extra Points	66	Team History	2 nd	
Extra Points	66	NFL History	t-3 rd	
Field Goals	29	Team History	5 th	
		-		

Tackles 184 Team History 5 th				
Tackles	184	Team History	5	
DEVIN MCOURTY				
Interceptions	5	AFC in 2012	t-1 st	

PATRIOTS KEY CONTRIBUTORS

OFFENSE

WR Danny Amendola (FA-STL, '13)

Amendola shined in his Patriots debut against Buffalo, catching 10 passes for 104 yards in the Patriots' 23-21 Week 1 win. It was Amendola's third career 100-yard game and fourth career game with 10 or more receptions ... Seven of Amendola's 10 receptions came on third down and resulted in a Patriots first down, including a 6-yard reception on a third-and-4 from the NE 31 to keep the game-winning drive alive ... Amendola missed last week's game vs. the Jets due to a groin injury.

LT Nate Solder (D1, '11)

Started in all 16 regular season games in 2012 at left tackle ... Also appeared in 16 games in 2011, making 13 starts - 11 at right tackle and two as a tackleeligible tight end ... Started both postseason games at left tackle in 2012. This is Solder's second game vs. the Buccaneers

LG Logan Mankins (D2, '05)

An eight-year mainstay at guard and five-time Pro Bowler who has started all 115 regular-season games and all 15 postseason games in which he has appeared since joining the Patriots in 2005.

This is Mankins' second regular season game vs. the Buccaneers

OL Ryan Wendell (FA-'08)

Led all NFL players in playing time in 2012 by starting all 16 games at center and playing 1,379 snaps ... Was a key reserve on the offensive line and saw starting assignments at center and both guard positions before earning the starting center position in 2011 ... Made his NFL debut on special teams in the Patriots' season opener vs. Buffalo in 2009.

This is Wendell's second regular season game vs. the Buccaneers

OL Dan Connolly (FA-'07)

Started in 14 regular season games in 2012 at right guard and also appeared at fullback in short yardage situations ... Took over as starting center after seasonending leg injury to Dan Koppen in the 2011 opener ... Started at right guard for both postseason games in 2012.

|This is Connolly's second regular season game vs. the Buccaneers

RT Sebastian Vollmer (D2d, '09)

Started in 15 regular season games at right tackle in 2012, rebounding strong from an injury ravaged 2011 in which he was inactive for 10 regular season and two playoff games ... Also started both playoff contests in 2012.

This is Vollmer's second regular season game vs. the Buccaneers

WR Julian Edelman (D7a,

Edelman set a career high with 13 receptions in last Thursday's win over the Jets. Edelman has 20 receptions for 157 yards through just two games this season ... After returning nine punts for 104 yards to start the 2013 season, Edelman now has returned a career 81 punts for 1047 yards for



a 12.9 average, the highest in NFL history among returners with a minimum of 75 attempts.

This is Edelman's second regular season game vs. the Buccaneers

TE Rob Gronkowski (D2a, '10)

Gronkowski caught two touchdown passes against Indianapolis in Week 11 of 2012 to push his season total to 10 touchdowns. He is the first tight end in NFL history to have three straight 10-plus touchdown seasons (10 touchdowns in 2010, 18 in 2011, 10 in 2012). Gronkowski and Antonio Gates (13 in 2004 and 10 in 2005) are the only tight ends to have back-to-back 10-plus touchdown

seasons... Gronkowski joins Randy Moss (2007, 2008 and 2009) and Corey Dillon (2004, 2005, 2006) as the only Patriots with three straight 10-plus touchdown seasons and three 10-plus seasons overall...Gronkowski's 53 receptions are the most by an AFC TE in 2012 and the third most in the NFL behind Dallas TE Jason Witten (73) and Atlanta TE Tony Gonzalez (64) ... Gronkowski's 10 receiving touchdowns lead the team in 2012.

OB Tom Brady (D6, '00)

Brady led the Patriots on a 12-play, 49-yard drive late in the fourth quarter to set up Stephen Gostkowski's game-winning field goal against Buffalo in the Patriots 2013 opener. It is the 27th time in his career that Brady has led a comeback with his team trailing in the fourth quarter, good for second all-time among active NFL quarterbacks behind Broncos QB Peyton Manning (38) ... Brady threw a touchdown pass against the Jets last week to extend his streak of at least one touchdown pass to 50 games, the second-longest active streak behind Drew Brees (55) ... Brady threw for 288 yards against Buffalo to become the 9th player in NFL history with at least 45,000 career passing yards ... Brady has played the Buccaneers twice in his NFL career and won both times. In his last game vs. Tampa Bay on Oct. 25, 2009, Brady threw for 308 yards and 3 touchdowns to lead the Patriots to an easy 35-7 win.

This is Brady's third regular season game vs. the Buccaneers

Fourth Quarter Comebacks, Active NFL QBs

Peyton Manning, DEN	38
Tom Brady, NE	27
Eli Manning, NYG	24
Ben Roethlisberger, PIT	22
Drew Brees	20

RB Stevan Ridley (D3a, '11)

Ridley finished third in the AFC with 1,263 yards rushing in 2012, good for fourth most in franchise history. Ridley is the 12th Patriots player to reach 1,000 yards rushing and just the fifth Patriots player to reach 1,200 yards ... Ridley also scored 12 rushing TDs, good for 2nd in the AFC behind Texans RB Arian Foster (12) ... It is the $13^{\mbox{th}}$ time that a Patriots running back has finished a season with 10 or more rushing vards ... Ridlev (12) and TE Rob Gronkowski (11) both had 10-plus touchdowns on the year. It is the third straight season and fifth time in team history that the Patriots have had two players finish with 10 or more touchdowns in a season ... Ridley had four 100-yard rushing days in 2012, including one at Buffalo (9/30) where he finished with 106 yards and two touchdowns.

This is Ridley's first regular season game vs. the Buccaneers

TE Michael Hoomanawanui (FA-'12)

Hoomanawanui played in 14 games in 2012 in his first season with the Patriots ... Finished the season with 5 catches for 109 yards and 21.8 yards per catch, a career high ... Notched a career-high 41-yard reception against the 49ers (12/16) in the third quarter to set up a Tom Brady quarterback sneak for a touchdown ... Made his first career playoff start in the AFC Championship game against the Baltimore Ravens on Jan. 20.

This is Hoomanawanui's second regular season game vs. the Buccaneers

RB LeGarrette Blount (Tr-'13)

Blount rushed for a total of 1,939 yards and 14 TDs over three seasons with the Tampa Bay Buccaneers ... Played in 13 games with seven starts during his rookie year in 2010 and finished with 1,007 rushing yards and six TDs on the season ... Was named Offensive Rookie of the Month for December/January 2010 after rushing for a league-high 511 yards in his final five games ... Notched a 51-yard touchdown run in his first preseason game with the Patriots on Aug. 9 at Philadelphia.

This is Blount's first regular season game vs. the Buccaneers

PATRIOTS KEY CONTRIBUTORS

DEFENSE

DE Chandler Jones (D1a, '12)

Jones recorded two sacks for a loss of 16 yards in last week's win over the Jets. It was the second time Jones has recorded two sacks in a game, the other coming in Week Six last season against the Seattle Seahawks ... Jones started in 14 games during his rookie year in 2012 and recorded 6.0 sacks, second on the team behind DL Rob Ninkovich (8.0) ... Was named the NFL Defensive Rookie of the Month in September 2012 by recording three sacks and two forced fumbles in his first four NFL games.

This is Jones' first regular-season game vs. the Buccaneers

DT Vince Wilfork (D1, '04)

Wilfork started in all 16 games for the Patriots in 2012. He forced two fumbles and recovered four, tying him for the team lead with DL Rob Ninkovich (3) ... Wilfork also recorded three sacks on the season. His first of the season came on a strip-sack of Bills quarterback Ryan Fitzpatrick in the first quarter of the team's Week 10 win over Buffalo. Jermaine Cunningham recovered the football ... Wilfork has played in 138 games with 128 starts over nine seasons with the Patriots (2004-12) ... The Patriots own a 108-31 (.777) record in Wilfork's 139 career regular-season games.

This is Wilfork's third regular-season game vs. the Buccaneers

DT Tommy Kelly (FA-'13)

Kelly notched his first sack as a Patriot when he dropped Geno Smith for a threeyard loss in last week's win over the Jets ... Kelly was a mainstay at defensive tackle for the past nine seasons with the Oakland Raiders. He had started every regular season game for the club dating back to 2008... Kelly recorded a sack and two passes defensed in 16 starts for Oakland in 2012 ...

This is Kelly's third regular-season game vs. the Buccaneers


DL Rob Ninkovich (FA-'09)

Ninkovich recovered a fumble forced by Kyle Arrington in the second quarter of the Patriots' Week 1 win over Buffalo, giving him the most fumble recoveries of any NFL player over the last four years (2010-13) with ten. Vince Wilfork is second with seven opponent fumble recoveries during that time.

This is Ninkovich's second regular-season game vs. the Buccaneers

LB Jerod Mayo (D1, '08)

Mayo and Dont'a Hightower led the Patriots against the Jets last week with 10 tackles each ... Mayo recorded a team-high 15 tackles, including 12 solo tackles, against the Bills in Week 1 ... Mayo led the Patriots with 184 tackes in 2012 and has now recorded 100 or more tackles in five straight years. He is the first player in Patriots history to register 100 tackles in his first five NFL seasons ... Mayo matched a career best by recording at least 10 tackles in 10 games, including a season-high 20 tackles in a win over the Jets on 10/28 ... He also finished second on the team with



four forced fumbles and recorded three sacks and an interception. This is Mayo's second regular-season game vs. the Buccaneers

LB Brandon Spikes (D2c,'10)

Spikes finished with a career-high 128 tackles in 2012 and was the only other Patriot besides Jerod Mayo to record 100 or more tackles... Spikes had 10 or more tackles in six games in 2012 ... He also finished with five forced fumbles, tied for third in the AFC with teammate Rob Ninkovich ... Spikes also recorded one sack and six passes defensed.

This is Spikes' sixth regular-season game vs. the Buccaneers

LB Dont'a Hightower (D1b,'12)

Hightower tied Jerod Mayo for the team lead in tackles with 10 and led the team in solo tackles with seven in last week's win over the Jets ... Hightower scored a touchdown in his first NFL game when he recovered a fumble caused by a Chandler Jones strip sack on the 6-yard line and ran in for the score in the Patriots season-opening win at Tennessee (9/9)... Started in 13 games his rookie season and finished with 75 total tackles, four sacks, three passes defensed and two fumble recoveries.

This is Hightower's first regular-season game vs. the Buccaneers

CB Agib Talib (Tr-'12)

Talib recorded two interceptions in last week's win over the Jets. It is the third time in Talib's career that he has recorded multiple interceptions, the last time coming in 2010 when he made two interceptions against the Arizona Cardinals as a member of the Buccaneers ... Talib played in six games for the Patriots after



being traded midway through the season from the Tampa Bay Buccaneers... In the second quarter of his first start with the Patriots, Talib notched his first interception as a Patriot and returned it 59 yards for a touchdown. The interception return was the longest of his career and gave the Patriots a 21-14 lead in a Week 11 win over Indianapolis.

This is Talib's first regular-season game vs. the Buccaneers

DB Devin McCourty (D1,'10)

McCourty made nine starts at cornerback and seven starts at safety in 2012 ... Finished with 89 tackles, 13 passes defensed and five interceptions, three of which came against the Bills ... McCourty recorded two interceptions for 34 yards in the Patriots Week 4 win at Buffalo ... In a Week 10 win vs. Buffalo, he intercepted Bills quarterback Ryan Fitzpatrick in the end zone with 23 seconds left in the game to seal the victory for New England ... The interception was McCourty's third of the season, all three having come against Fitzpatrick.

This is McCourty's first regular-season game vs. the Buccaneers

S Steve Gregory (UFA-SD, '12)

Gregory led all Patriot defensive backs with seven tackles in last week's win over the Jets ... Gregory opened the season strong by finishing second on the team with nine tackles (seven solo) against Buffalo ... Gregory started in 12 games in 2012 and recorded 55 tackles including a career-high three interceptions... He returned from injury in Week 10 to play against Buffalo and recorded 5 tackles in his return to the field ... Gregory registered his first interception as a Patriot in the first quarter of Week 3's game at Baltimore. Gregory picked off Joe Flacco and returned the ball 36 yards to the Baltimore 6-yard line.

This is Gregory's second regular-season game vs. the Buccaneers

CB Alfonzo Dennard (D7a, '12)

Dennard recorded his first interception of 2013 by picking off a Geno Smith pass late in the fourth quarter in the team's 13-10 win over the Jets ... Appeared in 10 of the team's last 12 games in 2012 after missing the first four due to injury ... Recorded 35 tackles and three interceptions in his rookie campaign, including an 87-yard interception return for a touchdown in a Week 11 win over Indianapolis. This is Dennard's first regular-season game vs. the Buccaneers

CB Kyle Arrington (UFA, '09)

Arrington forced two fumbles in the Patriots' season-opening win over Buffalo, a career-high ... Arrington also recorded five tackles (four solo), a tackle for loss, and a pass defensed in the team's 23-21 win.

This is Arrington's second regular-season game vs. the Buccaneers

SECOND WINNINGEST PRO SPORTS TEAM SINCE 1994



PATRIOTS ARE SECOND WINNINGEST PRO SPORTS FRANCHISE SINCE 1994

Since the 1994 season, the Patriots have won 67.6 percent of their regular season games (207-99), compiling the second-highest winning percentage in major American professional sports over that period. Since 1994, there have been 143 franchises that have fielded teams in the five major American sports leagues (NFL, MLB, NBA, NHL and MLS).

HIGHEST WINNING PERCENTAGE IN MAJOR AMERICAN PROFESSIONAL SPORTS, 1994-PRESENT

(Regular Season – Includes National Football League, Major League Baseball, National Basketball Association, National Hockey League and Major League Soccer) Records updated through games of September 16, 2013

Rk	Team	Lg	w	L	T/OTL	Pct.
1	San Antonio Spurs	NBA	1029	480	0	0.682
2	New England Patriots	NFL	207	99	0	0.676
3	Detroit Red Wings	NHL	840	375	193	0.665
4	Los Angeles Lakers	NBA	979	531	0	0.648
5	Green Bay Packers	NFL	197	109	0	0.644
6	Pittsburgh Steelers	NFL	192	113	1	0.629
7	New Jersey Devils	NHL	767	457	184	0.610
7	Seattle Sounders FC	MLS	74	40	41	0.610
9	Utah Jazz	NBA	910	600	0	0.603
10	Indianapolis Colts	NFL	184	122	0	0.601
11	New York Yankees	MLB	1880	1277	0	0.596
12	Dallas Stars	NHL	732	480	196	0.589
13	Denver Broncos	NFL	180	126	0	0.588
14	Philadelphia Flyers	NHL	712	470	213	0.587
15	Colorado Avalanche/Quebec Nordiques	NHL	723	500	185	0.579
16	Atlanta Braves	MLB	1819	1340	0	0.576
17	Phoenix Suns	NBA	866	644	0	0.574
18	Dallas Mavericks	NBA	864	646	0	0.572
19	Miami Heat	NBA	858	652	0	0.568
20	Los Angeles Galaxy	MLS	262	191	101	0.564
21	Oklahoma City/Seattle Thunder	NBA	848	662	0	0.562
22	Vancouver Canucks	NHL	684	519	205	0.559
23	St. Louis Blues	NHL	680	518	209	0.558
24	San Jose Sharks	NHL	685	524	199	0.557
25	Boston Bruins	NHL	671	517	220	0.555
26	Pittsburgh Penguins	NHL	694	541	172	0.554
27	Boston Red Sox	MLB	1749	1414	0	0.553
27	Baltimore Ravens	NFL	151	122	1	0.553
27	Indiana Pacers	NBA	834	675	Ō	0.553
30	Houston Dynamo	MLS	98	72	78	0.552
30	Buffalo Sabres	NHL	681	534	193	0.552
32	Ottawa Senators	NHL	680	537	191	0.551
33	Philadelphia Eagles	NFL	167	137	1	0.549
34	Houston Rockets	NBA	828	682	Ō	0.548
35	Chicago Fire	MLS	213	168	110	0.546
36	Washington Capitals	NHL	669	547	191	0.543
37	Orlando Magic	NBA	818	692	0	0.542
38	San Francisco 49ers	NFL	164	141	1	0.538
38	St. Louis Cardinals	MLB	1698	1461	Ū	0.538
40	Minnesota Vikings	NFL	164	142	0	0.536
41	Dallas Cowboys	NFL	163	143	0	0.533
42	Nashville Predators	NHL	519	447	148	0.532
43	Toronto Maple Leafs	NHL	653	565	190	0.531
43	Detroit Pistons	NBA	802	708	150	0.531
45	Portland TrailBlazers	NBA	802	708	0	0.531
46	Los Angeles Dodgers	MLB	1670	1491	0	0.528
40	Montreal Canadiens	NHL	643	564	201	0.528
40	New York Giants	NFL	161	144	201	0.528
40	Minnesota Wild	NFL	431	381	138	0.526
49 50					138	
50 50	Los Angeles/Anaheim/CA Angels	MLB NHL	1662 646	1501	185	0.525 0.525
50	New York Rangers	NUL	040	577	102	0.525

NOTES: This analysis uses NFL rules when calculating winning percentage, counting ties as a half-win and a half-loss. For NHL teams, overtime losses (OTL) and ties from 2001-2004 (the NHL abolished ties in 2005-2006 and instituted a shootout system) are counted as ties when calculating winning percentage.

HIGHEST WINNING PERCENTAGE AMONG BOSTON-AREA MAJOR PROFESSIONAL SPORTS TEAMS, 1994-PRESENT

(Rankings listed below are each team's overall ranking among the 143 major American pro sports teams) Records updated through games of September 16, 2013

Rank	Team	Lg.	w	L	T/OTL	Pct.
2	New England Patriots	NFL	206	99	0	0.675
25	Boston Bruins	NHL	671	517	220	0.555
27	Boston Red Sox	MLB	1749	1414	0	0.553
80	Boston Celtics	NBA	754	755	0	0.499
110	New England Revolution	MLS	204	242	109	0.466

I



THE TEAM OF THE DECADE

hen Robert Kraft purchased the New England Patriots in 1994, few would have thought that 17 years later the franchise would be the undisputed team of the decade in the first decade of the new millennium. Kraft brought a winning vision to the organization and dedicated his resources to building a consistent winner. On Jan. 27, 2000, Kraft hired Bill Belichick to coach the team, and three months later the team drafted then-unheralded quarterback Tom Brady, putting the final pieces in place for the Patriots to become the most successful NFL team of the 2000s. Below is a look at the accomplishments of the Patriots during the first decade of the new millennium that earned the Patriots the "Team of the Decade" moniker.

THE PATRIOTS' UNMATCHED NFL SUCCESS FROM 2000-2009

Super Bowl Titles		
New England	3	
Pittsburgh	2	
Baltimore	1	
Indianapolis	1	
New Orleans	1	
N.Y. Giants	1	
Татра Вау	1	
Conference Titles		
New England	4	
Indianapolis	2	
N.Y. Giants	2	
Pittsburgh	2	
10 Teams	1	
D:		

Division Titles

New England	7
Indianapolis	
Philadelphia	5
Pittsburgh	5
San Diego	5

Note: The Patriots also finished tied for the division lead twice during the 2000s but lost the division title on tiebreakers in 2002 and 2008.

Playoff Wins

New England	14
Philadelphia	10
Pittsburgh	10
Indianapolis	. 9
Baltimore	. 8

Playoff Winning Percentage				
Team	Ŵ	L	Pct.	
New England	14	4	.777	
New Orleans	5	2	.714	
Pittsburgh	10	4	.714	
Arizona	4	2	.667	
Carolina	5	3	.625	
Baltimore	8	5	.615	

Playoff Games Played New England 18 Dhiladolnhia

T Thiddolphid	-
Indianapolis17	7
Pittsburgh14	4
Baltimore13	3
N.Y. Giants	1

10

Overall Wins

(Includes Regular Season and Playoffs)		
New England	126	
Indianapolis	124	
Pittsburgh	113	
Philadelphia	113	
Baltimore	100	

Overall Winning Percentage

(Includes Regular Season and Playoffs)					
Team	w	L	Т	Pct.	
New England	126	52	0	.708	
Indianapolis	124	53	0	.701	
Pittsburgh	113	60	1	.652	
Philadelphia	113	64	1	.638	
Green Bay	98	71	0	.580	

Most Victories in a Season (Inc. Playoffs), 2000-09

Team	Year	W
New England	2007	18
New England	2003	17
New England	2004	17
Baltimore	2000	16
St. Louis	2001	16
Pittsburgh	2004	16
Indianapolis	2006	16
Indianapolis	2009	16
New Orleans	2009	16

Most Victories in a Single Regular Season, 2000-09

Team	Year	W
New England	2007	16
Pittsburgh	2004	15
New England	2003	14
New England	2004	14
Indianapolis	2005	14
Indianapolis	2009	14
St. Louis	2001	14

Playoff Games Hosted

New England	9
Philadelphia	9
Pittsburgh	
Indianapolis	

Major Sports League Titles, 2000-09

Los Angeles Lakers	NBA	4
New England Patriots	NFL	3
San Antonio Spurs	NBA	3
Boston Red Sox	MLB	2
Detroit Red Wings	NHL	2
Houston Dynamo	MLS	2
Los Angeles Galaxy	MLS	2
New Jersey Devils	NHL	2
New York Yankees	MLB	2
Pittsburgh Steelers	NFL	2
San Jose Earthquakes	MLS	2

Major Sports Conference Titles, 2000-09

•	aujor oporto conterence	11103, 2000-	U
	Los Angeles Lakers	NBA	6
	New England Patriots	NFL	4
	New England Revolution	MLS	4
	Los Angeles Galaxy	MLS	4
	New York Yankees	MLB	4
	Detroit Red Wings	NHL	3
	New Jersey Devils	NHL	3
	San Antonio Spurs	NBA	3

Seasons of NFL Playoff Advancement

Philadelphia7	
New England6	
Pittsburgh5	
Baltimore4	
Indianapolis 4	
Green Bay3	
Oakland3	
Seattle3	
New Orleans 3	



PATRIOTS FOOTBALL NETWORK

The **Patriots Football Network** (PFN) is the full portfolio of media offerings from the three-time Super Bowl Champion New England Patriots. PFN provides Patriots content produced both in-house and with media partners spanning print, television, radio and the Internet.

PATRIOTS ALL ACCESS

Emmy-Award winning Patriots All Access airs weekly throughout the season on WBZ, Channel 4 in Boston and regional affiliates. Patriots All Access features exclusive, behind-the-scenes access and in-depth weekly features on Patriots players and personnel. Hosted by WBZ's Steve Burton, the show features weekly sit-downs with Coach Bill Belichick, including the popular "Belestrator" segment where the coach breaks down upcoming opponents.

Fridays at 7:00 p.m and Sundays at 9:00 a.m. on **TV 38 in Boston; WNAC-TV in Providence**; Saturdays at 12:05 a.m. on **WMUR-TV in Manchester**, **N.H.** Saturdays at 5:00 a.m. on **WMTW-TV in Portland**, **Maine**; Saturdays at 5:00 p.m. on **WCTX-TV in Hartford**, **Conn.** Saturdays at 7:00 p.m. on **WFXQ-TV in Springfield**, **Mass.**; Sundays at 11:00 a.m. on **WVII-TV in Bangor**, **Maine**



TOTALLY PATRIOTS

•otally Patriots is a unique, one of a kind Patriots show aimed for the next generation of Patriots fans. This weekly, youth oriented football show allows school aged fans unprecedented access to their favorite players, enabling them to ask questions in a relaxed, informal setting. It airs on TV-38 on Saturday at morning 10 a.m.

PATRIOTS TODAY AND PATRIOTS THIS WEEK

PATRIOTS TODAY: Available daily at Patriots.com.

PATRIOTS THIS WEEK: Fridays 9:30 p.m. on Comcast Sports Net.

Patriots Today gives fans a daily, in-depth look at the club that is unmatched by any other outlet. Hosted by Jackie Brittain with daily reports from Brian Lowe and twice-weekly analysis from PFW's Paul Perillo. Patriots Today produces multiple segments each day during the season, with upwards of 45 minutes of upto-the minute Patriots news, information and analysis throughout the day. Patriots Today is the only place fans can watch complete broadcasts of full-length press conferences on a daily basis, plus daily locker room uncut segments. Every Friday at 10:30 p.m. on Comcast Sports Net, Scott Zolak will bring you *Patriots This Week*, providing a thorough recap of each week's developments.

PATRIOTS.COM NEWS

Patriots.com features daily updates and exclusive content from the writers of *Patriots Football Weekly*, offering everything from breaking news to player features and the popular "Ask PFW" postings.

VIDEO

The first professional sports team website to offer streaming video provides Patriots fans with a variety of exclusive video content. Visitors can choose their channel and watch exclusive video from news to cheerleaders. Patriots.com also features video of every Patriots press conference, including postgame press conferences and Coach Belichick's weekday media updates.

AUDIO

Patriots Web Radio programming is available exclusively on Patriots.com beginning at noon each day, Monday through Friday. Kicking off the programming lineup is PFW In Progress, a daily online program that features candid commentary from the writers of *Patriots Football Weekly*. Following PFW In Progress is Patriots Playbook, hosted by John Rooke, featuring items from around the NFL. Fantasy Football Champs and Football Nation round out the Patriots.com radio lineup. Patriots.com also offers streaming audio of every Patriots press conference, as well as archives of Patriots.com Radio shows and exclusive podcasts.

PATRIOTS MONDAY ON WEEI

WEEI Sports Radio broadcasts Patriots Monday each week, offering fans unique insight and analysis from Coach Belichick and Tom Brady in addition to other Patriots players. WEEI will broadcast Patriots Monday live from Gillette Stadium each Monday, kicking off with Dennis & Callahan at 6:00 a.m.

PATRIOTS FRIDAY ON WAAF

WAAF broadcasts Patriots Friday each week, offering fans a look ahead at the weekend's game, match ups and rivalries. Various Patriots players will be featured on air.. WAAF will broadcast Patriots Fridays each week throughout the season with Greg Hill from the Hill-Man Morning Radio Show.

98.5 THE SPORTS HUB PATRIOTS RADIO NETWORK

A new era in Patriots Radio history began in 2009, with the move of the game broadcasts to 98.5 FM, Boston's Sports Hub. The transition to Boston's new all-sports radio station insures

that Patriots fans will continue to hear every kick, block and tackle in stereo, and without static, in crystal-clear FM quality. Fans all over New England will be able to listen in to any of 37 stations on the Safety Insurance 98.5 The Sports Hub Patriots Radio Network, starting with



Patriots Preview three hours before kickoff, and capped off with Patriots Postgame for three hours after the final gun.

FLAGSHIP STATION 98.5 FM Boston's Sports Hub

MASSACHU	SETTS		NEW HA	MPSHIRE	
WAQY	Springfield	102.1 FM	WNNH	Concord	99.1 FM
WBEC	Pittsfield	1420 AM	WSAK	Hampton	102.1 FM
WPKZ	Fitchburg	1280 AM	WEMJ	Laconia	1490 AM
WNAW	N. Adams	1230 AM	WLNH	Laconia	98.3 FM
WBSM	New Bedford	1420 AM	WSHK	Portsmouth	105.3 FM
WPVQ	Greenfield	95.3 FM	Wfng	Nashua	106.3 FM
WSAR	Fall River	1480 AM	WPKQ	N. Conway	103.7 FM
WWFX	Worcester	100.1 FM	WXXK	Lebanon	100.5 FM
WXTK	Hyannis	95.1 FM	WINQ	Keene	98.7 FM
			RHODE 1	SLAND	
			WPRO	Providence	630 AM
MAINE			WEAN	Providence	99.7 FM
WEBB	Augusta	98.5 FM			
WEZQ	Bangor	92.9 FM	NEW YO	RK	
WBLM	Portland	102.9 FM	WUSP	Utica	95.5 FM
			WUSP	Utica	1550 AM
			WRCK	Utica	1480 AM
CONNECTIO	CUT				
WUCS	Hartford	97.9 FM	VERMON	IT	
WINY	Putnam	1350 AM	WBTN	Bennington	1370 AM
WMOS	New London	102.3 FM	WRFK	Barre	107.1 FM
			WKVT	Brattleboro	92.7 FM
			WCPV	Burlington	101.3 FM
			WEXP	Rutland	101.5 FM
			WIKE	Newport	1490 AM
			WSTJ	St Johnsbury	1340 AM



2013 OFFENSIVE STATISTICS

WON 2, LOST 0		60 F1
09/08 W 23-21	at Buffalo	69,51
09/12 W 13-10 09/22	New York Jets Tampa Bay	68 , 75
09/29	at Atlanta	
10/06	at Cincinnati	
10/13	New Orleans	
10/20	at New York Jets	3
10/20	Miami	,
11/03	Pittsburgh	
11/18	at Carolina	
11/24	Denver	
12/01	at Houston	
12/08	Cleveland	
12/15	at Miami	
12/22	at Baltimore	
12/29	Buffalo	
	N.E.	Opp.
TOTAL FIRST DOWN:	s 35	30
Rushing	8	13
Passing	25	14
Penalty	2	3
3rd Down: Made,	/Att 15/38	10/31
3rd Down Pct.	39.5	32.3
4th Down: Made,	/Att 0/1	0/0
4th Down Pct.	0.0	0.0
POSSESSION AVG.	31:51	28:09
TOTAL NET YARDS	663	604
Avg. Per Game	331.5	302.0
Total Plays	153	132
Avg. Per Play	4.3	4.6
NET YARDS RUSHING		265
Avg. Per Game	106.0	132.5
Total Rushes	59	66
NET YARDS PASSING	G 451	339
Avg. Per Game	225.5	169.5
Sacked/Yards Lo		4/25
Gross Yards	473	364
Att./Completion		62/33
Completion Pct		53.2
Had Intercepted		3 18/45.2
PUNTS/AVERAGE NET PUNTING AVG.	17/44.1 17/40.2	18/38.3
PENALTIES/YARDS	7/66	18/141
FUMBLES/BALL LOS		5/3
TOUCHDOWNS	3	4
Rushing	0	1
Passing	3	2
Returns	0	1
* SCORE BY PERIO	DS Q1 Q2 Q3	Q4 OT PT
TEAM	20 10 0	6 0 3
OPPONENTS	3 14 14	0 0 3
* SCORING TI	D-Ru-Pa-Rt K-PAT	FG S PT
Gostkowski	0 0 0 3/3	5/601
	2 0 2 0	0 1
	1 0 1 0	0
	3 0 3 0 3/3	5/603
	4 1 2 1 4/4	1/103
2-Pt Conv: TM 0-		TT -]] 1
SACKS: Cha. Jones	s 2, Buchanan 1,	ĸe⊥⊥y l,
TM 4, OPP 3	1/1 Edolmen 1/0	
FUM/LOST: Brady 1	1/1, Edelman 1/0,	
Ridley 1/1		

	* RUSHING		No	. Yds	Avg	Long	Т
	aidley		25	86	3.4	20	(
БВ	lount		11	26	2.4	7	(
Ε	delman		1	4	4.0	4	(
Ŵ	lashington		1	1	1.0	1	(
В	Brady		7	-6	9	0	
Т	'EAM		59	212	3.6	21	
0	PPONENTS		66	265	4.0	19	
*	RECEIVING		No	Yds	Avg	Long	Т
Ε	delman		20	157	7.9	35	
А	mendola		10	104	10.4	24	
Т	hompkins		6	89	14.8	38	
D	obson		3	56	18.7	39t	
Η	loomanawanui		1	5	5.0	5	
D	evelin		1	4	4.0	4	
Τ	EAM		48	473	9.9	39t	
0	PPONENTS		33	364	11.0	37	
*	INTERCEPTIONS		No.	Yds	Avg	Long	т
Т	'alib		2	14	7.0	14	
D	ennard		1	0	0.0	0	
Т	'EAM		3	14	4.7	14	
0	PPONENTS		1	0	0.0	0	
*	PUNTING	No.			let TB	In Lo	J
R	. Allen	17	750 44).2 3	7 65	
Т	EAM	17).2 3	7 65	
0	PPONENTS	18		5.2 38		4 57	
*	PUNT RETURNS		Ret FO	2 Yds		Long	
E	delman			3 104			
E T	EAM		9 3	3 104	11.6	5 17	
E T O	EAM PPONENTS		9 3 2 3	3 104 3 7	11.6 3.5	5 17 5 4	
E T O	PEAM PPPONENTS KICKOFF RETURNS		9 3 2 3 No .	8 104 8 7 Yds	11.6 3.5 Avg 1	5 17 5 4 <mark>Long</mark>	Т
E T O B	PEAM PPPONENTS KICKOFF RETURNS Slount		9 3 2 3 No. 3	8 104 8 7 Yds 60	11.6 3.5 Avg 1 20.0	5 17 5 4 <mark>Long</mark> 25	Т
E T O * B T	EAM PPPONENTS KICKOFF RETURNS Blount EAM		9 3 2 3 No. 3 3	8 104 8 7 Yds 60 60	11.6 3.5 Avg 1 20.0 20.0	5 17 5 4 Long 25 25	Т
E T O * B T O	EAM PPONENTS KICKOFF RETURNS Blount EAM PPONENTS		9 3 2 3 No. 3 3 1	3 104 3 7 <mark>Yds</mark> 60 60 19	11.6 3.5 Avg 1 20.0 20.0 19.0	5 17 5 4 25 25 19	Т
E T O * B T O	EAM PPONENTS KICKOFF RETURNS Blount EAM PPONENTS FIELD GOALS	1	9 3 2 3 No. 3 1 - 19 20 -	3 104 3 7 Yds 60 60 19 - 29 30	A 11.6 Avg 1 20.0 20.0 19.0 0-39 40	5 17 5 4 25 25 19 0-49 5	<u>т</u> 50
E T O * B T O * G	EAM PPONENTS KICKOFF RETURNS Blount EAM PPONENTS FIELD GOALS Gostkowski	1	9 3 2 3 No. 3 1 -19 20 - / 0 1/	3 104 3 7 Yds 60 60 19 - 29 30 (1 3	11.6 3.5 Avg I 20.0 20.0 19.0 -39 40 3/ 3 1	5 17 5 4 25 25 19 0-49 5	T 50
E T O <mark>*</mark> B T O <mark>*</mark> G T	EAM PPONENTS KICKOFF RETURNS Blount PEAM PPONENTS FIELD GOALS Sostkowski PEAM	1 0. 0.	9 3 2 3 No. 3 3 1 -19 20 / 0 1/ / 0 1/	3 104 3 7 Yds 60 60 19 -29 30 (1 3 (1 3	11.6 3.5 Avg 1 20.0 20.0 19.0 0-39 40 8/ 3 1 3/ 3 1	5 17 5 4 25 25 19 0-49 5 7 2 (2 (<mark>T</mark> 50)/
E T B T G X G T O	EAM PPONENTS KICKOFF RETURNS COUNT EAM PPONENTS SOSTKOWSKI EAM PPONENTS	1 0, 0,	9 3 2 3 No. 3 3 1 -19 20 / 0 1/ / 0 1/	3 104 3 7 Yds 60 60 19 -29 30 (1 3 (1 3 (1 3 (1 3 (0 1)	11.6 Avg 1 20.0 20.0 19.0 -39 40 3/ 3 1 3/ 3 1 ./ 1 0	5 17 5 4 25 25 19 0-49 5 7 2 (2 2	T 50

* PASSING	Att (Cmp	Yds	Cmp% 1	ds/Att	TD	TD%	Int	Int%	Long	Sack/	Lost	Rating
Brady	91	48	473	52.7	5.20	3	3.3	1	1.1	39t	3/	22	74.1
TEAM	91	48	473	52.7	5.20	3	3.3	1	1.1	39t	3/	22	74.1
OPPONENTS	62	33	364	53.2	5.87	2	3.2	3	4.8	37	4/	25	61.5



2013 DEFENSIVE STATISTICS

Tackle Statistics based on Coaches Film Review

PLAYER	TA	CKLES	5		SACKS		IN	TERCE	PTIO	NS		FUM	BLES			SP	. TEA	MS	
Name	П	UT	Α	S	Yds	QH	Int	Yds	TD	PD	FF	FR	Yds	TD	TT	UT	Α	FF	FR
Jerod Mayo	25	17	8	0.0	0.0	0	0	0	0	0	0	0	0	0	0	0	0	0	0
Steve Gregory	16	13	3	0.0	0.0	0	0	0	0	1	0	0	0	0	0	0	0	0	0
Rob Ninkovich	15	11	4	0.0	0.0	2	0	0	0	0	1	1	0	0	0	0	0	0	0
Dont'a Hightower	14	10	4	0.0	0.0	1	0	0	0	0	0	0	0	0	0	0	0	0	0
Tommy Kelly	13	7	6	1.0	3.0	3	0	0	0	0	0	1	0	0	0	0	0	0	0
Chandler Jones	11	7	4	2.0	16.0	4	0	0	0	0	0	0	0	0	0	0	0	0	0
Kyle Arrington	8	6	2	0.0	0.0	0	0	0	0	3	2	0	0	0	1	0	1	0	0
Vince Wilfork	7	4	3	0.0	0.0	1	0	0	0	0	0	0	0	0	0	0	0	0	0
Brandon Spikes	7	5	2	0.0	0.0	0	0	0	0	0	0	0	0	0	0	0	0	0	0
Devin McCourty	6	4	2	0.0	0.0	0	0	0	0	1	0	1	0	0	0	0	0	0	0
Joe Vellano	6	3	З	0.0	0.0	0	0	0	0	0	0	0	0	0	0	0	0	0	0
Aqib Talib	5	4	1	0.0	0.0	0	2	14	0	2	1	0	0	0	0	0	0	0	0
Alfonzo Dennard	4	3	1	0.0	0.0	0	1	0	0	2	0	0	0	0	0	0	0	0	0
Duron Harmon	1	1	0	0.0	0.0	0	0	0	0	0	0	0	0	0	0	0	0	0	0
Michael Bucnanan	1	1	0	1.0	6.0	2	0	0	0	0	0	0	0	0	0	0	0	0	0
Dane Fletcher	0	0	0	0.0	0.0	0	0	0	0	0	0	0	0	0	2	1	1	0	0
Matthew Slater	0	0	0	0.0	0.0	0	0	0	0	0	0	0	0	0	2	1	1	0	0
Chris White	0	0	0	0.0	0.0	0	0	0	0	0	0	0	0	0	1	1	0	0	0
	139	96	43	4.0	25.0	13	3	14	0	9	4	3	0	0	6	3	3	0	0

FUMBLES - LOST (3-2)											
		Own									
	No. Lost Rec C										
Tom Brady	1	1	0	0							
Julian Edelman	1	0	1	0							
Stevan Ridley	1	1	0	0							
	3	2	1	0							

MISC. OFFENSIVE STATS												
Tkl Ast FF FF												
LeGarrett Blount	1	0	0	0								
Zach Sudfeld	1	0	0	0								
	2	0	0	0								

TT-Total Tackles
UT-Unassisted Tackles

KEY Int/Yds-Interceptions/Yards Returned PD-Passes Defensed

BLOCKED KICKS									
	ХР	XP FG							
Totals	0	0	0						



2013 New England Patriots Roster AS OF SEPTEMBER 17, 2013

POS

Р

WR

QB QB

ŴR

WR

RB

СВ СВ

СВ DB

s

RB

DB

СВ

DB RB CB

RB

DB

ΤE

FB

ΤE

LS DL

LB

LB

LB

LB LB

LB

OL OL OL

OL G DL

OL

DL

т

WR

WR WR TE TE

LB

DE

DL

DT

DE

DL

POS

DB

LB

т

OL

OL

DL

DL

PO S

RB

OL

DL

OL

WR

NAME

Kanorris Davis

Ja'Gared Davis Jordan Devey Josh Kline

Braxston Cave

Marcus Forston

A.J. Francis

Justin Green

#

41

49

65

67

68

69

					ABETICAL	ROS		TEMBER 17, 2015		NUMERICAL ROSTER
#	NAME	POS	HT	WT	BORN	YR		H.S. HOMETOWN	#	NAME
48	Aiken, Danny	LS	6-4	255	8/28/1988	3	Virginia	Roanoke, Va.	3	Stephen Gostkowski
6	Allen, Ryan	P	6-2	215	2/28/1990	R	Louisiana Tech	Salem, Ore.	6	Ryan Allen
80	Amendola, Danny	WR	5-11	195	11/2/1985	5	Texas Tech	The Woodlands, Texas	11	Julian Edelman
25	Arrington, Kyle	CB	5-10	190	8/12/1985	5	Hofstra	Accokeek, Md.	12	Tom Brady
2J 64	Barker, Chris	OL	6-2	310	8/3/1990	R	Nevada	Etiwanda, Calif.	12	Ryan Mallett
58	Beauharnais, Steve	LB	6-2	230	5/2/1990	R	Rutgers	Saddle Brook, N.J.	17	Aaron Dobson
92	Bequette, Jake	DE	6-5	265	2/21/1990	2	Arkansas	Little Rock, Ark.	18	Matthew Slater
29	Blount, LeGarrette	RB	6-0	203	12/5/1986	4	Oregon	Perry, Fla.	22	Stevan Ridley
29 38		RB	6-0 5-11	250			5		22	Marguice Cole
	Bolden, Brandon				1/26/1990	2 R	Mississippi	Baton Rouge, La.		•
82	Boyce, Josh	WR	5-11	205	5/6/1991		Texas Christian	Copperas Cove, Texas	25 26	Kyle Arrington
12	Brady, Tom	QB	6-4	225	8/3/1977	14	Michigan	San Mateo, Calif.		Logan Ryan
99	Buchanan, Michael	DL	6-6	255	1/24/1991	R	Illinois	Homewood, Ill.	27	Tavon Wilson
61	Cannon, Marcus	OL	6-5	335	5/6/1988	3	Texas Christian	Odessa, Texas	28	Steve Gregory
23	Cole, Marquice	CB	5-10	195	11/1/1983	5	Northwestern	Hazel Crest, Ill.	29	LeGarrette Blount
91	Collins, Jamie	LB	6-3	250	10/20/1989	R	Southern Mississippi	McCall Creek, Miss.	30	Duron Harmon
63	Connolly, Dan	OL	6-4	305	9/2/1982	8	Southeast Missouri St.	St. Louis, Mo.	31	Aqib Talib
37	Dennard, Alfonzo	CB	5-10	200	9/9/1989	2	Nebraska	Rochelle, Ga.	32	Devin McCourty
46	Develin, James	FB	6-3	255	7/23/1988	1	Brown	Gilbertsville, Pa.	33	Leon Washington
17	Dobson, Aaron	WR	6-3	200	7/23/1991	R	Marshall	Dunbar, W.V.	37	Alfonzo Dennard
43	Ebner, Nate	DB	6-0	210	12/14/1988	2	Ohio State	Dublin, Ohio	38	Brandon Bolden
11	Edelman, Julian	WR	5-10	198	5/22/1986	5	Kent State	Redwood City, Calif.	43	Nate Ebner
52	Fletcher, Dane	LB	6-2	245	9/14/1986	4	Montana State	Bozeman, Mont.	44	Zach Sudfeld
3	Gostkowski, Stephen	К	6-1	215	1/28/1984	8	Memphis	Madison, Miss.	46	James Develin
28	Gregory, Steve	S	5-11	200	1/8/1983	8	Syracuse	Staten Island, N.Y.	47	Michael Hoomanawanui
87	Gronkowski, Rob	TE	6-6	265	5/14/1989	4	Arizona	Pittsburgh, Pa.	48	Danny Aiken
30	Harmon, Duron	DB	6-1	205	1/24/1991	R	Rutgers	Magnolia, Del.	50	Rob Ninkovich
54	Hightower, Dont'a	LB	6-3	270	3/12/1990	2	Alabama	Lewisburg, Tenn.	51	Jerod Mayo
47	Hoomanawanui, Michael	TE	6-4	260	7/4/1988	4	Illinois	Bloomington, Ill.	52	Dane Fletcher
95	Jones, Chandler	DE	6-5	265	2/27/1990	2	Syracuse	Endicott, N.Y.	54	Dont'a Hightower
94	Jones, Chris	DT	6-1	309	7/12/1990	R	Bowling Green	Brownsburg, Ind.	55	Brandon Spikes
93	Kelly, Tommy	DL	6-6	310	12/27/1980	10	Mississippi State	Jackson, Miss.	58	Steve Beauharnais
15	Mallett, Ryan	QB	6-6	245	6/5/1988	3	Arkansas	Texarkana, Texas	59	Chris White
70	Mankins, Logan	G	6-4	308	3/10/1982	9	Fresno State	Catheys Valley, Calif.	61	Marcus Cannon
51	Mayo, Jerod	LB	6-1	250	2/23/1986	6	Tennessee	Hampton, Va.	62	Ryan Wendell
32	McCourty, Devin	DB	5-10	195	8/13/1987	4	Rutgers	Montvale, N.J.	63	Dan Connolly
88	Mulligan, Matthew	TE	6-4	267	1/18/1985	5	Maine	Enfield, Maine	64	Chris Barker
50									70	
	Ninkovich, Rob	DL	6-2	260	2/1/1984	8	Purdue	Blue Island, Ill.	70	Logan Mankins
22	Ridley, Stevan	RB	5-11	220	1/27/1989	3	Louisiana State	Natchez, Miss.		Joe Vellano
26	Ryan, Logan	CB	5-11	195	2/9/1991	R	Rutgers	Voorhees, N.J.	74	Will Svitek
18	Slater, Matthew	WR	6-0	210	9/9/1985	6	UCLA	Anaheim, Calif.	75	Vince Wilfork
77	Solder, Nate	Т	6-8	320	4/12/1988	3	Colorado	Buena Vista, Colo.	76	Sebastian Vollmer
55	Spikes, Brandon	LB	6-2	255	9/3/1987	4	Florida	Shelby, N.C.	77	Nate Solder
44	Sudfeld, Zach	TE	6-7	260	4/17/1989	R	Nevada	Modesto, Calif.	80	Danny Amendola
74	Svitek, Will	OL	6-6	310	1/8/1982	8	Stanford	Newbury Park, Calif.	82	Josh Boyce
31	Talib, Aqib	CB	6-1	205	2/13/1986	6	Kansas	Richardson, Texas	85	Kenbrell Thompkins
85	Thompkins, Kenbrell	WR	6-1	195	7/29/1988	R	Cincinnati	Miami, Fla.	87	Rob Gronkowski
72	Vellano, Joe	DL	6-2	300	10/30/1988	R	Maryland	Rexford, N.Y.	88	Matthew Mulligan
76	Vollmer, Sebastian	т	6-8	320	7/10/1984	5	Houston	Kaarst, Germany	91	Jamie Collins
33	Washington, Leon	RB	5-8	192	8/29/1982	8	Florida State	Jacksonville, Fla.	92	Jake Bequette
62	Wendell, Ryan	OL	6-2	300	3/4/1986	5	Fresno State	Diamond Bar, Calif.	93	Tommy Kelly
59	White, Chris	LB	6-3	238	1/15/1989	3	Mississippi State	Vancleave, Miss.	94	Chris Jones
75	Wilfork, Vince	DL	6-2	325	11/4/1981	10	Miami (Fla.)	Boynton Beach, Fla.	95	Chandler Jones
27	Wilson, Tavon	DB	6-0	215	3/19/1990	2	Illinois	Washington, D.C.	99	Michael Buchanan
<u> </u>			••		.,,					
	PRACTICE SQUAD									PRACTICE SQUAD

	FIGACITCE SQUAD							
#	NAME	POS	HT	WΤ	BORN	YR	COLLEGE	H.S. HOMETOWN
68	Cave, Braxston	OL	6-3	305	7/29/1989	R	Notre Dame	Mishawaka, Ind.
49	Davis, Ja'Gared	LB	6-0	238	9/11/1990	R	Southern Methodist	Crockett, Texas
36	Davis, Kanorris	S	5-10	207	1/21/1990	R	Troy	Perry, Ga,
65	Devey, Jordan	т	6-6	317	1/11/1988	R	Memphis	American Fork, Utah
98	Forston, Marcus	DL	6-3	305	9/28/1989	1	Miami (Fla.)	Miami, Fla.
69	Francis, A.J.	DL	6-0	316	5/7/1990	R	Maryland	Severn, Md.
41	Green, Justin	DB	5-11	195	2/26/1991	R	Illinois	Louisville, Ky.
67	Kline, Josh	OL	6-3	295	12/29/1989	R	Kent State	Mason, Ohio

	RESERVE/INJURED L	IST							ļ	RESERVE/INJURED	LIST
#	NAME	POS	HT	WΤ	BORN	YR	COLLEGE	H.S. HOMETOWN	#	NAME	PO
68	Green, Tyronne	OL	6-2	316	4/6/1986	5	Auburn	Pensacola, Fla.	24	Adrian Wilson	S
67	Grissom, Cory	DL	6-2	316	6/9/1990	R	South Florida	LaGrange, Ga.	*34	Shane Vereen	R
84	Moe, TJ	WR	6-0	200	10/14/1990	R	Missouri	O'Fallon, Mo.	66	Markus Zusevics	0
*34	Vereen, Shane	RB	5-10	205	5/2/1989	3	California	Valencia, Calif.	67	Cory Grissom	DL
24	Wilson, Adrian	S	6-3	230	10/12/1979	13	North Carolina State	High Point, N.C.	68	Tyronne Green	0
66	Zusevics, Markus	OL	6-5	300	4/25/1989	2	Iowa	Arlington Heights, Ill.	84	TJ Moe	W
	*Designated to Return									*Designated to Retur	n

	*Designated to Return RESERVE/N.F.I. LIST								_		*Designated to Return RESERVE/N.F.I LIS	
#	NAME	POS	HT	WT	BORN	YR	COLLEGE	H.S. HOMETOWN		#	NAME	POS
97	Armstead, Armond	DL	6-5	305	8/3/1990	1	Southern California	Elk Grove, Calif.	1	3	Mark Harrison	WR
13	Harrison, Mark	WR	6-3	230	12/11/1990	R	Rutgers	Stratford, Conn.	9	7	Armond Armstead	DL

HEAD COACH: BILL BELICHICK

ASSISTANTS: Josh Boyer, Cornerbacks; Moses Cabrera, Assistant Strength and Conditioning; Brian Daboll, offensive assistant, Ivan Fears, Running Backs; Brian Flores, Safeties; George Godsey, Tight Ends; Patrick Graham, Defensive Line; Pepper Johnson, Linebackers; Joe Judge, Special Teams Assistant; Josh McDaniels, Offensive Coordinator/Quarterbacks; Harold Nash, Head Strength and Conditioning; Scott O'Brien, Special Teams; Chad O'Shea, Receivers; Matt Patricia, Defensive Coordinator; Dante Scarnecchia, Assistant Head Coach/Offensive Line

2013 NUMERICAL ROSTER

	•			Se	ptember 1	17, 2013		
3	Stephen Gostkowski	K	6-1	215	29	8	Memphis	D4b-06
6	Ryan Allen	Р	6-2	215	23	R	Louisiana Tech	FA-13
11	Julian Edelman	WR	5-10	198	27	5	Kent State	D7a-09
12	Tom Brady	QB	6-4	225	36	14	Michigan	D6b-00
15	Ryan Mallett	QB	6-6	245	25	3	Arkansas	D3b-11
17	Aaron Dobson	WR	6-3	200	22	R	Marshall	D2b-13
18	Matthew Slater	WR	6-0	210	28	6	UCLA	D5-08
22	Stevan Ridley	RB	5-11	220	24	3	Louisiana State	D3a-11
23	Marquice Cole	CB	5-10	195	29	5	Northwestern	FA-12
25	Kyle Arrington	CB	5-10	190	27	5	Hofstra	FA-09
26	Logan Ryan	CB	5-11	195	22	R	Rutgers	D3a-13
27	Tavon Wilson	DB	6-0	215	23	2	Illinois	D2-12
28	Steve Gregory	S	5-11	200	30	8	Syracuse	UFA(SD)-12
29	LeGarrette Blount	RB	6-0	250	26	4	Oregon	TR(TB)-13
30	Duron Harmon	DB	6-1	205	22	R	Rutgers	D3b-13
31	Aqib Talib	CB	6-1	205	27	6	Kansas	TR(TB)-12
32	Devin McCourty	DB	5-10	195	26	4	Rutgers	D1-10
33	Leon Washington	RB	5-8	192	31	8	Floirda State	FA-13
37	Alfonzo Dennard	DB	5-10	200	24	2	Nebraska	D7a-12
38	Brandon Bolden	RB	5-11	220	23	2	Mississippi	FA-12
43	Nate Ebner	DB	6-0	210	24	2	Ohio State	D6-12
44	Zach Sudfeld	TE	6-7	260	24	R	Nevada	FA-13
46	James Develin	FB	6-3	255	25	1	Brown	FA-12
47	Michael Hoomanawanui	TE	6-4	260	25	4	Illinois	FA-12
48	Danny Aiken	LS	6-4	255	25	3	Virginia	CW(BUF)-11
50	Rob Ninkovich	DL	6-2	260	29	8	Purdue	FA-09
51	Jerod Mayo	LB	6-1	250	27	6	Tennessee	D1-08
52	Dane Fletcher	LB	6-2	245	27	4	Montana State	FA-10
54	Dont'a Hightower	LB	6-3	270	23	2	Alabama	D1b-12
55	Brandon Spikes	LB	6-2	255	26	4	Florida	D2c-10
58	Steve Beauharnais	LB	6-2	230	23	R	Rutgers	D7b-13
59	Chris White	LB	6-3	238	24	3	Mississippi State	CW(DET)-13
61	Marcus Cannon	OL	6-5	335	25	3	Texas Christian	D5a-11
62	Ryan Wendell	OL	6-2	300	27	5	Fresno State	FA-08
63	Dan Connolly	OL	6-4	305	31	8	Southeast Missouri St.	FA-08
64	Chris Barker	OL	6-2	310	23	R	Nevada	CW(MIA)-13
70	Logan Mankins	G	6-4	308	31	9	Fresno State	D1-05
72	Joe Vellano	DL	6-2	300	24	R	Maryland	FA-13
74	Will Svitek	OL	6-6	310	31	8	Stanford	FA-13
75	Vince Wilfork	DL	6-2	325	31	10	Miami (Fla.)	D1a-04
76	Sebastian Vollmer	T	6-8	320	29	5	Houston	D2d-09
70	Nate Solder	T	6-8	320	25	3	Colorado	D20-09 D1-11
80	Danny Amendola	WR	5-11	195	25	5	Texas Tech	UFA(STL)-13
82	Josh Boyce	WR	5-11	205	27	R	Texas Christian	D4-13
85	Kenbrell Thompkins	WR	6-1	205 195	22	R	Cincinnati	FA-13
87	Rob Gronkowski	TE	6-6	265	23 24	к 4	Arizona	D2a-10
88	Matthew Mulligan	TE	6-4	265	24 28	5	Maine	FA-13
91	Jamie Collins	LB	6-3	250	28		Southern Mississippi	D2a-13
91	Jake Bequette	DE	6-5 6-5	250 265	23 24	R 2	Arkansas	D2a-13 D3-12
92 93	•						Mississippi State	
93 94	Tommy Kelly	DL	6-6	310	32	10 P	11	FA-13 CW(TB)-13
	Chris Jones	DT	6-1	309 265	23	R	Bowling Green	()
95	Chandler Jones	DE	6-5	265	23	2	Syracuse	D1a-12
99	Michael Buchanan	DL	6-6	255	22	R	Illinois	D7a-13

	CTICE SQUAD							
#	NAME	POS	HT	WT	AGE	YR	COLLEGE	ACQ.
36	Kanorris Davis	S	5-10	207	23	R	Troy	FA-13
41	Justin Green	DB	5-11	195	22	R	Illinois	FA-13
49	Ja'Gared Davis	LB	6-0	238	23	R	Southern Methodist	CW(HOU)-13
65	Jordan Devey	Т	6-6	317	25	R	Memphis	FA-13
67	Josh Kline	OL	6-3	295	23	R	Kent State	FA-13
68	Braxston Cave	OL	6-3	305	24	R	Notre Dame	Fa-13
69	A.J. Francis	DL	6-0	316	23	R	Maryland	CW(MIA)-13
98	Marcus Forston	DL	6-3	305	23	1	Miami	FA-12

RVE/INJURED LIST							
NAME	POS	HT	WT	AGE	YR	COLLEGE	(IR date)
Adrian Wilson	S	6-3	230	33	13	North Carolina State	(8/31/13)
Shane Vereen	RB	5-10	205	24	3	California	D2b-11
Markus Zusevics	OL	6-5	300	24	2	Iowa	(8/26/13)
Cory Grissom	DT	6-2	316	23	R	South Florida	(8/26/13)
Tyronne Green	OL	6-2	316	27	5	Auburn	(8/15/13)
TJ Moe	WR	6-0	200	22	R	Missouri	(6/3/13)
	NAME Adrian Wilson Shane Vereen Markus Zusevics Cory Grissom Tyronne Green	NAMEPOSAdrian WilsonSShane VereenRBMarkus ZusevicsOLCory GrissomDTTyronne GreenOL	NAMEPOSHTAdrian WilsonS6-3Shane VereenRB5-10Markus ZusevicsOL6-5Cory GrissomDT6-2Tyronne GreenOL6-2	NAMEPOSHTWTAdrian WilsonS6-3230Shane VereenRB5-10205Markus ZusevicsOL6-5300Cory GrissomDT6-2316Tyronne GreenOL6-2316	NAME POS HT WT AGE Adrian Wilson S 6-3 230 33 Shane Vereen RB 5-10 205 24 Markus Zusevics OL 6-5 300 24 Cory Grissom DT 6-2 316 23 Tyronne Green OL 6-2 316 27	NAME POS HT WT AGE YR Adrian Wilson S 6-3 230 33 13 Shane Vereen RB 5-10 205 24 3 Markus Zusevics OL 6-5 300 24 2 Cory Grissom DT 6-2 316 23 R Tyronne Green OL 6-2 316 27 5	NAMEPOSHTWTAGEYRCOLLEGEAdrian WilsonS6-32303313North Carolina StateShane VereenRB5-10205243CaliforniaMarkus ZusevicsOL6-5300242IowaCory GrissomDT6-231623RSouth FloridaTyronne GreenOL6-2316275Auburn

*Designated to Return RESERVE/N.F.I. LIST

RESE	:KVE/N.F.I. LISI							
#	NAME	POS	HT	WT	AGE	YR	COLLEGE	DATE
97	Armond Armstead	DL	6-5	305	23	1	Southern California	(8/26/13)
13	Mark Harrison	WR	6-3	230	22	R	Rutgers	(8/26/13)



2013 POSITIONAL ROSTER

_	V				September 17,			
					DEFENSE (2			
#	NAME SIVE LINE (8)	POS	HT	WT	BORN	YR	COLLEGE	H.S. HOMETOWN
92	Bequette, Jake	DE	6-5	265	2/21/1989	2	Arkansas	Little Rock, Ark.
99	Buchanan, Michael	DL	6-6	255	1/24/1991	R	Illinois	Homewood, Ill.
95	Jones, Chandler	DE	6-5	265	2/27/1990	2	Syracuse	Endicott, N.Y.
94	Jones, Chris	DT	6-1	309	7/12/1990	R	Bowling Green	Brownsburg, Ind.
93	Kelly, Tommy	DL	6-6	310	12/27/1980	10	Mississippi State	Jackson, Miss.
50	Ninkovich, Rob	DL	6-2	260	2/1/1984	8	Purdue	Blue Island, Ill.
72	Vellano, Joe	DL	6-2	300	10/30/1988	R	Maryland	Rexford, N.Y.
75 I TNFR	Wilfork, Vince ACKER (7)	DL	6-2	325	11/4/1981	10	Miami (Fla.)	Boynton Beach, Fla.
58	Beauharnais, Steve	LB	6-2	230	5/2/1990	R	Rutgers	Saddle Brook, N.J.
91	Collins, Jamie	LB	6-3	250	10/20/1989	R	Southern Mississippi	McCall Creek, Miss.
52	Fletcher, Dane	LB	6-2	245	9/14/1986	4	Montana State	Bozeman, Mont.
54	Hightower, Dont'a	LB	6-3	270	3/12/1990	2	Alabama	Lewisburg, Tenn.
51	Mayo, Jerod	LB	6-1	250	2/23/1986	6	Tennessee	Hampton, Va.
55	Spikes, Brandon	LB	6-2	255	9/3/1987	4	Florida	Shelby, N.C.
59	White, Chris	LB	6-3	238	1/15/1989	3	Mississippi State	Vancleave, Miss.
	SIVE BACK (10)	CP	5-10	100	9/12/1096	F	Hofstra	Accolook Md
25 23	Arrington, Kyle Cole, Marquice	CB CB	5-10 5-10	190 195	8/12/1986 11/13/1983	5 5	Northwestern	Accokeek, Md. Hazel Crest, Ill.
37	Dennard, Alfonzo	CB	5-10 5-10	200	9/9/1989	2	Nebraska	Rochelle, Ga.
43	Ebner, Nate	DB	6-0	210	12/14/1988	2	Ohio State	Dublin, Ohio
28	Gregory, Steve	S	5-11	200	1/8/1983	8	Syracuse	Staten Island, N.Y.
30	Harmon., Duron	DB	6-1	205	1/24/1991	R	Rutgers	Magnolia, Del.
32	McCourty, Devin	DB	5-10	195	8/13/1987	4	Rutgers	Montvale, N.J.
26	Ryan, Logan	CB	5-11	195	2/9/1991	R	Rutgers	Voorhees, N.J.
31	Talib, Aqib	CB	6-1	205	2/13/1986	6	Kansas	Richardson, Texas
27	Wilson, Tavon	DB	6-0	215	3/19/1990	2	Illinois	Washington, D.C.
#	NAME	POS	HT	wт	OFFENSE (2 BORN	25) YR	COLLEGE	H.S. HOMETOWN
	SIVE LINE (8)	PUS	111	VV I	BORN	IK	COLLEGE	H.S. HOMETOWN
64	Barker, Chris	OL	6-2	310	8/3/1990	R	Nevada	Etiwanda, Calif.
61	Cannon, Marcus	OL	6-5	335	5/6/1988	3	Texas Christian	Odessa, Texas
63	Connolly, Dan	OL	6-4	305	9/2/1982	8	Southeast Missouri St.	St. Louis, Mo.
70	Mankins, Logan	G	6-4	308	3/10/1982	9	Fresno State	Catheys Valley, Calif.
77	Solder, Nate	Т	6-8	320	4/12/1988	3	Colorado	Buena Vista, Co.
74	Svitek, Will	OL	6-6	310	1/8/1992	8	Stanford	Newbury Park, Calif.
76	Vollmer, Sebastian	Т	6-8	320	7/10/1984	5	Houston	Kaarst, Germany
62	Wendell, Ryan FERBACK (2)	OL	6-2	300	3/4/1986	5	Fresno State	Diamond Bar, Calif.
12	Brady, Tom	QB	6-4	225	8/3/1977	14	Michigan	San Mateo, Calif.
15	Mallett, Ryan	QB	6-6	245	6/5/1988	3	Arkansas	Texarkana, Texas
	RECEIVER (6)							
80	Amendola, Danny	WR	5-11	195	11/2/1985	5	Texas Tech	The Woodlands, Texas
82	Boyce, Josh	WR	5-11	205	5/6/1991	R	Texas Christian	Copperas Cove, Texas
17	Dobson, Aaron	WR	6-3	200	7/23/1991	R	Marshall	Dunbar, W.V.
11	Edelman, Julian	WR	5-10	198	5/22/1986	5	Kent State	Redwood City, Calif.
18	Slater, Matthew	WR	6-0	210	9/9/1985	6	UCLA	Anaheim, Calif.
85 DI INN	Thompkins, Kenbrell ING BACK (5)	WR	6-1	195	7/29/1988	R	Cincinnati	Miami, Fla.
29	Blount, LeGarrette	RB	6-0	250	12/5/1986	4	Oregon	Perry, Fla.
38	Bolden, Brandon	RB	5-11	220	1/26/1990	2	Mississippi	Baton Rouge, La.
46	Develin, James	FB	6-3	255	7/23/1988	1	Brown	Gilbertsville, Pa.
22	Ridley, Stevan	RB	5-11	220	1/27/1989	3	Louisiana State	Natchez, Miss.
33	Washington, Leon	RB	5-8	192	8/29/1982	8	Florida State	Jacksonville, Fla.
	END (4)							
87	Gronkowski, Rob	TE	6-6	265	5/14/1989	4	Arizona	Pittsburgh, Pa.
47 88	Hoomanawanui, Michael	TE TE	6-4 6-4	260 267	7/4/1988	4 5	Illinois Maine	Bloomington, Ill.
88 44	Mulligan, Matthew Sudfeld, Zach	TE	6-4 6-7	267 260	1/18/1985 4/17/1989	S R	Maine Nevada	Enfield, maine Modesto, Calif.
				200	SPECIALIST			
#	NAME	POS	НТ	wт	BORN	YR	COLLEGE	H.S. HOMETOWN
	ALISTS (3)							
48	Aiken, Danny	LS	6-4	255	8/28/1988	3	Virginia	Roanoke, Va.
6	Allen, Ryan	Р	6-2	215	2/28/1990	R	Louisiana Tech	Salem, Ore.
3	Gostkowski, Stephen	К	6-1	215	1/28/1984	8	Memphis	Madison, Miss.
	NAME							
# DESED	NAME VE/INJURED (6)	POS	HT	WT	BORN	YR	COLLEGE	H.S. HOMETOWN
68	Green, Tyronne	OL	6-2	316	4/6/1986	5	Auburn	Pensacola, Fla.
67	Grissom, Cory	DL	6-2	316	6/9/1990	R	South Florida	LaGrange, Ga.
84	Moe, TJ	WR	6-0	200	10/14/1990	R	Missouri	O'Fallon, Mo.
*34	Vereen, Shane	RB	5-10	205	5/2/1989	3	California	Valencia, Calif.
24	Wilson, Adrian	S	6-3	230	10/12/1979	13	North Carolina State	High Point, N.C.
66	Zusevics, Markus	OL	6-5	300	4/25/1989	2	Iowa	Arlington Heights, Ill.
	*Designated to Return							
					ESERVE/N.F.I.			
#		POS	HT	WT	BORN	YR	COLLEGE	H.S. HOMETOWN
RESER 97	VE/N.F.I. (2) Armstead, Armond	DL	6-5	305	8/3/1990	1	Southern California	Elk Grove, Calif.
13	Harrison, Mark	WR	6-3	230	12/11/1990	R	Rutgers	Stratford, Conn.
15		****		200	,, -, -, -, -, -, -, -, -, -, -, -,			



How The Patriots Were Built

UPDATED: September 17, 2013

PDATED	: September 17, 2013			
<u>YEAR</u> 2000	DRAFTEES (28) Tom Brady (6b)	<u>VETERAN FREE AGENTS (10)</u>	WAIVERS (4) / <u>TRADES (2)</u>	ROOKIE AND FIRST-YEAR <u>FREE AGENTS (9)</u>
2004	Vince Wilfork (1a)			
2005	Logan Mankins (1)			
2006	Stephen Gostkowski (4b)			
2008	Jerod Mayo (1) Matthew Slater (5)	Dan Connolly (fa)(JAX)		Ryan Wendell (fa)
2009	Sebastian Vollmer (2d) Julian Edelman (7a)	Rob Ninkovich (5)(NO)		Kyle Arrington (fa) (PHI)
2010	Devin McCourty (1) Rob Gronkowski (2a) Brandon Spikes (2c)			Dane Fletcher (fa)
2011	Nate Solder (1) Stevan Ridley (3a) Ryan Mallett (3b) Marcus Cannon (5a)		Danny Aiken (fa) CW (BUF)	
2012	Chandler Jones (1a) Dont'a Hightower (1b) Tavon Wilson (2) Jake Bequette (3) Nate Ebner (6) Alfonzo Dennard (7a)	Marquice Cole (fa)(OAK) Steve Gregory (fa)(SD) Michael Hoomanawanui (5)(STL)	Aqib Talib (1) (tr-TB)	Brandon Bolden (fa) James Develin (fa) (CIN)
2013	Jamie Collins (2a) Aaron Dobson (2b) Logan Ryan (3a) Duron Harmon (3b) Josh Boyce (4) Michael Buchanan (7a) Steve Beauharnais (7b)	Danny Amendola (fa)(DAL) Tommy Kelly (fa)(OAK) Matthew Mulligan (fa)(MIA) Will Svitek (6)(KC) Leon Washington (4)(NYJ)	LeGarrette Blount (fa) (tr-TB) Chris Barker (fa) CW (MIA) Chris Jones (6) CW (TB) Chris White (4) (BUF) CW (DET)	Ryan Allen (fa) Zach Sudfeld (fa) Kenbrell Thompkins (fa) Joe Vellano (fa)
#) – indica	am in parenthesis is the play ates round drafted ates non-drafted free agents		Reserve/Iniured (6) Tyronne Green (4)(SD) Cory Grissom (fa) TJ Moe (fa) Shane Vereen (2b) -Designated to Return Adrian Wilson (3)(ARI) Madrian Zuenzia (fc)	Reserve/N.F.I List 2) Armond Armstead (fa) Mark Harrison (fa)

Markus Zusevics (fa)



2013 TRANSACTIONS

-

UARY, 20			MAY, 2013	
1/24/2013 1/24/2013	Benard, Marcus Develin, James	Signed a future contract Signed a future contract	5/22/2013 5/22/2013	Haslam Mattes,
1/24/2013	Ebert, Jeremy	Signed a future contract	5/28/2013	Boyce, Jo
1/24/2013	Holmes, Andre	Signed a future contract	5/28/2013	Buchanan,
1/24/2013	Kafka, Mike	Signed a future contract	5/31/2013	Green, Tyrc
1/24/2013	Robertson, Tracy	Signed a future contract	5/31/2013	Moe, TJ
1/24/2013	Tarpinian, Jeff	Signed a future contract	11115 2012	
BRUARY, 2	2013		JUNE, 2013 6/3/2013	Mattes, R.J.
2/1/2013		Signed	6/3/2013	Moe, TJ
2/19/2013	Vega, Jason	Signed	6/5/2013	Shavers, Akee
	_		6/6/2013	Edds, A.J.
IARCH, 2013			6/10/2013	Cherrington, De
3/4/2013 3/4/2013	Hix, Kyle Larsen, Spencer	Released Released	6/10/2013 6/11/2013	Kafka, Mike Tebow, Tim
3/14/2013	Amendola, Danny	Signed	6/14/2013	Ruffer, David
3/14/2013	Washington, Leon	Signed	6/17/2013	Winn, George
3/15/2013	Jones, Donald	Signed	6/20/2013	Dobson, Aaron
3/16/2013	Arrington, Kyle	Re-signed	6/26/2013	Hernandez, Aaron
3/16/2013	Talib, Aqib	Re-signed		,
3/16/2013	Wilson, Adrian	Signed	JULY, 2013	
3/16/2013	Lloyd, Brandon	Released	7/19/2013	Jones, Donald
3/18/2013	Svitek, Will	Signed	7/19/2013	Ashford, Perez
3/18/2013	Fiammetta, Tony	Reinstated to the 53-man roster	7/19/2013	Sims, Quentin
3/20/2013 3/20/2013	Cole, Marquice Koutouvides, Niko	Re-signed Re-signed	7/21/2013 7/22/2013	Green, Justin White, Anthony Ras
3/20/2013 3/26/2013	Vollmer, Sebastian	Re-signed	7/25/2013	Stankiewitch, Matt
3/28/2013	Jenkins, Michael	Signed	7/25/2013	Green, Tyronne
3/28/2013	White, Shun	Released from Miilitary/Reserve	7/31/2013	Ashford, Perez
-,,	,		7/31/2013	Hawkins, Lavelle
RIL, 2013			7/31/2013	McDonald, Nick
4/10/2013	Kelly, Tommy	Signed		
4/11/2013	Edelman, Julian	Re-signed	AUGUST, 20	
4/15/2013	Hoomanawanui, M.	Re-signed	8/1/2013	Chappelear, Tarvis
4/18/2013 4/26/2013	Pryor, Myron Collins, Jamie	Released Drafted	8/1/2013 8/1/2013	Haggerty, Johnathai Tuinei, Lavasier
4/26/2013	Dobson, Aaron	Drafted	8/1/2013	Vallone, Scott
4/26/2013	Ryan, Logan	Drafted	8/1/2013	Morris, Stephon
4/26/2013	Harmon, Duron	Drafted	8/2/2013	Patterson, Luke
4/27/2013	Boyce, Josh	Drafted	8/2/2013	Schwab, Brice
4/27/2013	Buchanan, Michael	Drafted	8/2/2013	Chappelear, Tarvis
4/27/2013	Beauharnais, Steve	Drafted	8/2/2013	Zupancic, Mike
4/27/2013	Blount, LeGarrette	Acquired via trade (TB)	8/3/2013	Fisher, Elvis
4/27/2013	Demps, Jeff	Traded to Tampa Bay	8/3/2013	Tuinei, Lavasier
4/29/2013	Ebert, Jeremy	Released	8/5/2013	Stankiewitch, Matt
4/29/2013	Fiammetta, Tony	Released Released	8/5/2013	Zupancic, Mike
4/29/2013 4/29/2013	Herman, Brad Robertson, Tracy	Released	8/12/2013 8/12/2013	Lewis, LeQuan Ford, Brandon
4/29/2013	Williams, Malcolm	Released	8/13/2013	Landi, Evan
1/25/2015	Williams, Flatcom	Keleubeu	8/13/2013	Vega, Jason
AY, 2013			8/15/2013	Green, Tyronne
5/3/2013	Allen, Ryan	Signed	8/15/.2013	Haslam, Kevin
5/3/2013	Bartholomew, Ben	Signed	8/15/2013	Jenkins, Michael
5/3/2013	Cherrington, Dewayne	Signed	8/19/2013	Edds, A.J.
5/3/2013	Davis, Kanorris	Signed	8/19/2013	Mattes, R.J.
5/3/2013	Fisher, Elvis	Signed	8/19/2013	Vallone, Scott
5/3/2013	Ford, Brandon	Signed	8/26/2013	Morris, Stephon
5/3/2013	Grissom, Cory	Signed Signed	8/26/2013 8/26/2013	Vallone, Scott Grissom, Cory
5/3/2013 5/3/2013	Hines, Quentin Jones, Brandon	Signed	8/26/2013	Zusevics, Markus
5/3/2013	Kline, Josh	Signed	8/26/2013	Armstead, Armond
5/3/2013	McDonald, Chris	Signed	8/26/2013	Harrison, Mark
5/3/2013	Moe, TJ	Signed	8/26/2013	Aiken, Kamar
5/3/2013	Morris, Stephon	Signed	8/26/2013	Jones, Brandon
5/3/2013	Sluss, Ian	Signed	8/26/2013	Koutouvides, Niko
5/3/2013	Stankiewitch, Matt	Signed	8/26/2013	Lewis, LeQuan
5/3/2013	Sudfeld, Zach	Signed	8/26/2013	Zupancic, Mike
5/3/2013	Thompkins, Kenbrell	Signed	8/27/2013	Landi, Evan
5/3/2013	Vellano, Joe	Signed	8/27/2013	White, Anthony Ras
5/3/2013	Zupancic, Mike	Signed	8/28/2013	Peña, Gilbert
5/6/2013	Hines, Quentin	Released	8/28/2013	Schwab, Brice
5/6/2013	Sluss, Ian	Released	8/28/2013	Davis, Ja'Gared
5/7/2013	Shavers, Akeem	Claimed off Waivers (TB)	8/28/2013	Dowling, Ras-I
5/9/2013	Hawkins, Lavelle Green, Tyronne	Signed Signed	8/30/2013 8/30/2013	Bartholomew, Ben Ballard, Jake
5/13/2013 5/13/2013	Mattes, R.J.	Signed	8/30/2013	Benard, Marcus
5/13/2013	Deaderick, Brandon	Released	8/30/2013	Fells, Daniel
5/13/2013	Holmes, Andre	Released	8/30/2013	Haggerty, Johnatha
5/14/2013	Harmon, Duron	Signed/Draft Choice	8/30/2013	Patterson, Luke
5/15/2013	Love, Kyle	Released	8/30/2013	Peña, Gilbert
5/16/2013	Ryan, Logan	Signed/Draft Choice	8/30/2013	Rivera, Mike
5/17/2013	Collins, Jamie	Signed/Draft Choice	8/30/2013	Stankiewitch, Mat
5/17/2013	Beauharnais, Steve	Signed/Draft Choice	8/30/2013	Vallone, Scott
5/20/2013	Harrison, Mark	Signed	8/31/2013	Wilson, Adrian
5/20/2013	Ruffer, David	Signed	8/31/2013	Cunningham, Jerm



August, 2013 (continued)

August, 2013		
8/31/2013	Davis, Ja'Gared	Released
8/31/2013	Davis, Kanorris	Released
8/31/2013	Forston, Marcus	Released
8/31/2013	Francis, Justin	Released
8/31/2013	Green, Justin	Released
8/31/2013	McDonald, Chris	Released
8/31/2013	Mesko, Zoltan	Released
8/31/2013	Morris, Stephon	Released
8/31/2013	Sims, Quentin	Released
8/31/2013	Tarpinian, Jeff	Released
8/31/2013	Tebow, Tim	Released
8/31/2013	Winn, George	Released
0/31/2013	winin, deorge	Released
SEPTEMBER,	2013	
9/1/2013	Barker, Chris	Claimed off Waivers (MIA)
		Claimed off Waivers (CLE)
9/1/2013	Cave, Braxston	
9/1/2013	Francis, A.J.	Claimed off Waivers (MIA)
9/1/2013	White, Chris	Claimed off Waivers (DET)
9/1/2013	Cole, Marquice	Released
9/1/2013	Washington, Leon	Released
9/1/2013	Davis, Kanorris	Signed to the practice squad
9/1/2013	Davis Ja'Gared	Signed to the practice squad
9/1/2013	Forston, Marcus	Signed to the practice squad
9/1/2013	Green, Justin	Signed to the practice squad
9/1/2013	Tarpinian, Jeff	Signed to the practice squad
9/2/2013	Cole, Marquice	Signed
9/2/2013	Kline, Josh	Released
9/2/2013	Sims, Quentin	Signed to the practice squad
9/2/2013	Develin, James	Released
9/3/2013	Mulligan, Matthew	Signed
9/3/2013	Devey, Jordan	Signed to the practice squad
9/3/2013	Dill, R.J.	Signed to the practice squad
9/4/2013	Kline, Josh	Signed to the practice squad
9/4/2013	Tarpinian, Jeff	Released from the practice squad
9/5/2013	Cave, Braxston	Released
9/5/2013	Mulligan, Matthew	Released
9/6/2013	Develin, James	Signed
9/7/2013	Kline, Josh	Signed from the practice squad
9/7/2013	Washington, Leon	Signed
9/7/2013	Cave, Braxston	Signed to the practice squad
9/7/2013	Francis, A.J.	Released
9/10/2013	Vereen, Shane	Placed on Reserve/Injured
		(designated to return)
9/10/2013	Mulligan, Matthew	Signed
9/10/2013	Francis, A.J.	Signed to the practice squad
9/10/2013	Sims, Quentin	Released from the practice squad
9/11/2013	Jones, Chris	Claimed iff Waivers (TB)
9/11/2013	Kline, Josh	Released
9/13/2013	Kline, Josh	Signed to the practice squad
9/13/2013	Dill, R.J.	Released from the practice squad



UNOFFICIAL DEPTH CHART

Unofficial depth chart compiled by Patriots media relations, September 17, 2013

OFFENSE				
WR:	80 Danny Amendola	18 Matthew Slater	82 Josh Boyce	
LT:	77 Nate Solder	61 Marcus Cannon		
LG:	70 Logan Mankins	74 Will Svitek		
C:	62 Ryan Wendell	64 Chris Barker		
RG:	63 Dan Connolly	74 Will Svitek	64 Chris Barker	
RT:	76 Sebastian Vollmer	74 Will Svitek		
TE:	87 Rob Gronkowski	47 Michael Hoomanawanui	88 Matthew Mulligan	44 Zach Sudfeld
WR:	11 Julian Edelman	17 Aaron Dobson	85 Kenbrell Thompkins	
QB:	12 Tom Brady	15 Ryan Mallett		
RB:	22 Stevan Ridley	38 Brandon Bolden	46 James Develin	
RB:	29 LeGarrette Blount	33 Leon Washington		
LE:	50 Rob Ninkovich	92 Jake Bequette	<u>99</u> Michael Buchanan	
DT:	75 Vince Wilfork	72 Joe Vellano	<u> </u>	
DT:	93 Tommy Kelly	94 Chris Jones		
RE:	95 Chandler Jones	<u>99</u> Michael Buchanan		
LB:	51 Jerod Mayo	58 Steve Beauharnais		
LB:	55 Brandon Spikes	52 Dane Fletcher	59 Chris White	
LB:	54 Dont'a Hightower	91 Jamie Collins		
LCB:	31 Aqib Talib	23 Marquice Cole	<u>26 Logan Ryan</u>	
RCB:	37 Alfonzo Dennard	25 Kyle Arrington		
S:	28 Steve Gregory	30 Duron Harmon		
S:	32 Devin McCourty	27 Tavon Wilson	43 Nate Ebner	
K:	3 Stephen Gostkowski	SPECIAL	_ TEAMS	
P:	<u>6 Ryan Allen</u>			
H:	<u>6 Ryan Allen</u>			
PR:	11 Julian Edelman			
KR:	33 Leon Washington	29 LeGarrette Blount		
LS:	48 Danny Aiken			

Danny Amendola Jake Bequette Steve Beauharnais LeGarrette Blount Marquice Cole Alfonzo Dennard Stephen Gostkowski Dont'a Hightower

PRONUNCIATION GUIDE ah-men-DOLE-uh BECK-it bo-HARR-ness LUH-garrett blunt mar-KWEECE DENN-erd gust-OW-ski don-TAY

Jerod Mayo Michael Hoomanawanui Stevan Ridley Nate Solder Will Svitek Aqib Talib Ryan Wendell Tavon Wilson

je-ROD

HO-oh-mah-nah-wah-noo-wee STEE-ven SOLD-er SVEE-teck UH-keeb Tuh-leeb when-DELL TAY-von