

Gillette Stadium ★ One Patriot Place ★ Foxborough, MA 02035 ★ 508.384.9105 ★ Fax: 508.543.9053 ★ www.patriots.com ★ http://media.patriots.com

PATRIOTS KICK OFF THE 2013 SEASON AT BUFFALO

MEDIA SCHEDULE

TUESDAY, SEPTEMBER 3

PLAYERS DAY OFF

12:00p.m. Patriots coaches conf. calls.

WEDNESDAY, SEPTEMBER 4

10:10 a.m. Practice

Bill Belichick Media Availability 12:15-12:25 p.m.

Open Locker Room 12:45-1:30 p.m.

Tom Brady Media Availability

(Media Workroom)

Doug Marrone Conf. Call 1:45 p.m. 2:00 p.m. Buffalo player Conf. Call.

THURSDAY, SEPTEMBER 5 TRD Practice

TRD

Open Locker Room

FRIDAY, SEPTEMBER 6

Bill Belichick Media Availability TBD

TBD Practice

4:30-5:15 p.m. Open Locker Room

SATURDAY, SEPTEMBER 7

No Media Availability - Team Travels to Buffalo

2013 PATRIOTS SCHEDULE

PRESEASON (3-1)

Fri., Aug. 9	at Philadelphia	31-22	W
Fri., Aug. 16	Tampa Bay	25-21	W
Thurs., Aug. 2	2 at Detroit	9-40	L
Thurs, Aug. 29	9 N.Y. Giants	28-20	W

REGULAR SEASON

Sun., Sept. 8	ат випаю	1:00 p.m.	CBS
Thurs., Sept. 3	12 N.Y. Jets	8:25 p.m.N	IFL Net
Sun., Sept. 22	Tampa Bay	1:00 p.m.	FOX
Sun., Sept. 29	at Atlanta	8:30 p.m.	NBC
Sun., Oct. 6	at Cincinnati	1:00 p.m.	CBS
Sun., Oct. 13	New Orleans	4:25 p.m.	FOX
Sun., Oct. 20	at N.Y. Jets	1:00 p.m.	CBS
Sun., Oct. 27	Miami	1:00 p.m.	CBS
Sun., Nov. 3	Pittsburgh	4:25 p.m.	CBS
Sun., Nov. 10	BYE WEEK		
Mon., Nov. 18	at Carolina	8:40 n m	FSPN

Mon., Nov. 18	at Carolina	8:40 p.m.	ESPN
Sun., Nov. 24	Denver	8:30 p.m.	NBC*
Sun., Dec. 1	at Houston	4:25 p.m.	CBS*
Sun., Dec. 8	Cleveland	1:00 p.m.	CBS*
Sun., Dec. 15	at Miami	1:00 p.m.	CBS*
Sun., Dec. 22	at Baltimore	8:30 p.m.	NBC*
Sun., Dec. 29	Buffalo	1:00 p.m.	CBS*
Bold indicates nationally televised games			

PATRIOTS MEDIA WEBSITE

media website, Patriots' located at http://media.patriots.com, will be updated for registered users throughout the season with all the latest media information, schedules, rosters and press releases.

NEW ENGLAND PATRIOTS (0-0) at BUFFALO BILLS (0-0)

Sunday, Sept. 8, 2013 ★ Ralph Wilson Stadium (72,498) ★ 1:00 p.m. EDT

The Patriots will open the 2013 season when they travel to Buffalo to face the Bills. The Patriots will be looking for their 10th straight opening day win.

The Patriots will be opening the season against Buffalo for the ninth time in team history and the first time since a 25-24 come-from-behind win vs. Buffalo in the 2009 season-opener on Sept. 14, 2009, on Monday Night Football. The Patriots, who are 64-41-1 all-time against Buffalo, are 4-4 against Buffalo when meeting in the season opener. Buffalo is the most frequent opening day opponent for the Patriots with eight games. Miami is second with seven meetings on opening week.

The 2013 Patriots will open and close the season against Buffalo. It will mark the fifth time in team history that they will open and close the season against the same opponent and the first time it will occur since opening and closing the season against Buffalo in 2003. It has also happened in 1987 against Miami, 1981 against the Baltimore Colts and in 1974 against Miami.

BROADCAST INFORMATION

TELEVISION: This week's game will be broadcast to a regional audience by CBS and can be seen in Boston on WBZ-TV. Greg Gumbel will handle play-by-play duties with Dan Dierdorf providing color. The game will be produced by Mark Wolff and directed by Bob Fishman.

RADIO: 98.5 FM, The Sports Hub, is the flagship station for the Patriots Radio Network. A complete listing of the network's 37 stations can be found in at the back of the press release. Play-by-play broadcaster **Bob Socci** will call the action along with former Patriots quarterback Scott Zolak, who will provide color analysis.

PATRIOTS MATCH WIN TOTAL UNDER KRAFT: KRAFT HEADS INTO 20TH YEAR OF OWNERSHIP

In their first 34 seasons (1960-1993) of existence, the Patriots won a total of 225 games. Under Robert Kraft's guidance, the franchise equaled that win total in just 19

PATRIOTS LOOKING FOR TENTH STRAIGHT OPENING DAY WIN

The Patriots enter this week's game with nine straight opening day wins. Only three other NFL teams have had streaks of more than nine straight opening day wins.

MOST CONSECUTUVE

<u>Team</u>	OPENING DAY WINS	YEARS
Dallas	17	(1965-1981)
Miami	11	(1992-2002)
Portsmouth/Detroit	10	(1930-1939)
New England	9	(2004-2012)
Chicago	9	(1984-1992)

MEDIA CONTACTS

PATRIOTS MEDIA RELATIONS OFFICE: 508-384-4203

Stacey James, Vice President of Media Relations.stacevi@patriots.com, 508-384-9105 **Aaron Salkin,** Director of Media Relations, aarons@patriots.com, 508-326-6870 Christy Berkery, Social Media Manager, christyb@patriots.com, 508-549-0518 Michael Jurovaty, Asst. Dir. Of Media Relations., mjurovaty@patriots.com, 508-326-6187 Cecily Faenza, Media Relations Coordinator, cecilyf@patriots.com, 774-254-7917 Jeremie Smith, Corp. Communications Coor., jeremies@patriots.com, 508-549-0492





ROBERT KRAFT NEWS & NOTES

Since Robert Kraft purchased the team in 1994, the Patriots have experienced one of the most dramatic turnarounds in the history of sports. Now in his 20th season of ownership, Kraft has transformed one of the league's least successful clubs into what many observers view as a model NFL franchise. In the five seasons immediately preceding his purchase (1989-93), the Patriots were a moribund team, winning



just 19 of 80 games (.238 pct.) and recording the worst record in the NFL over that span. When he bought the franchise on Jan. 21, 1994, Kraft announced his intention to bring a championship to New England, a tall order considering the team's previous success rate. But under Kraft's leadership, the Patriots have won more division titles (12), conference crowns (6) and Super Bowl championships (3) than any other NFL team. The Patriots have made six Super Bowl appearances since Kraft purchased the team, a period during which no other NFL franchise has earned more than four berths. In Kraft's 19 seasons, the Patriots qualified for the playoffs 14 times, more than doubling the franchise's accomplishments during its first 34 seasons.

	Pre-Kraft		Kraft Era
	<u> 1960-93</u>	<u> 1989-93</u>	<u> 1994-12</u>
Overall Record	225-276-9	19-61	225-110
Winning Pct.	.450	.238	.672
Super Bowl Titles	0	0	3
Conference Titles	1	0	6
Division Titles	3	0	12
Playoff Seasons	6	0	14
Playoff Record	4-6		20-11
Home Playoff Games	1	0	17
Home Playoff Record	0-1		14-3

A CHAMPIONSHIP TRADITION **MULTIPLE LEAGUE CHAMPIONSHIPS SINCE 2001** League Los Angeles Lakers.....NBA.....4 New England Patriots......NFL3 San Antonio Spurs......NBA

HIGHEST WINNING PERCENTAGE IN MAJOR PROFESSIONAL SPORTS SINCE 1994 (regular season)

<u>Team</u>	League	PCT PCT
San Antonio Spurs	NBA	683
New England Patriots	NFL	674
Detroit Red Wings	NHL	667
Los Angeles Lakers	NBA	647
Green Bay Packers	NFL	645
Pittsburgh Steelers	NFL	633
207-GAME SELLOUT STREAK		

In the early 1990s, the Patriots seemed destined for relocation until Robert Kraft's purchase of the team rejuvenated local interest. In 1991, the season ticket base was just 17,635, barely enough to support the club. Now, the season tickets are capped and more than 50,000 fans are on a season ticket waiting list. The Patriots have sold out 207 consecutive home games, including playoff and preseason games (dating back to the 1994 season opener)

SINCE ROBERT KRAFT PURCHASED THE TEAM IN 1994...

TOTAL VICTORIES SINCE 1994 (Regular Season	1)
New England Patriots	205
Green Bay Packers	196
Pittsburgh Steelers	192
Indianapolis Colts	183
TOTAL VICTORIES SINCE 1994 (Incl. Postse	ason)
New England Patriots	225
Green Bay Packers	212
Pittsburgh Steelers	209
Indianapolis Colts	194
Denver Broncos	187
Philadelphia Eagles	177

WINNING PERCENTAGE SI		-		_
Team New England Patriots	W 225	110		Pct.
	212	120	0	. 672 .639
Green Bay Packers Pittsburgh Steelers	209	121	1	.633
Indianapolis Colts	194	134	0	.591
Denver Broncos	187	133	0	.584
Philadelphia Eagles	177	147	2	.546
New York Giants	171	148	1	.536
SUPER BOWL CHAMP			_	
New England Patriots				
Baltimore				
Green Bay				
Pittsburgh Steelers				
Denver Broncos				
N.Y. Giants				
6 Teams				
CONFERENCE CHAMP				
New England Patriots Pittsburgh Steelers				
Green Bay Packers				
New York Giants				
Baltimore				
Denver Broncos				
St. Louis Rams				
Indianapolis Colts				
San Francisco				
12 Teams				
DIVISION CHAMPI				
New England Patriots				12
Pittsburgh Steelers				10
Green Bay Packers				9
Indianapolis Colts				8
PLAYOFF VICTO	RIES SI	NCE 1	994	
New England Patriots				20
Pittsburgh Steelers				
Green Bay Packers				
Baltimore				14
Philadelphia Eagles				11
Indianapolis Colts				
PLAYOFF GAMES				
New England Patriots				21
Green Bay Packers				
Pittsburgh Steelers				
Indianapolis Colts				
Philadelphia Eagles				
Baltimore Ravens				
PLAYOFF SEAS				21
				4.4
New England Patriots Green Bay Packers	••••••	••••••	•••••	14
Indianapolis Colts				
Pittsburgh Steelers				
Philadelphia Eagles				
Minnesota Vikings				
Baltimore Ravens				
Dallas Cowboys				
Denver Broncos				
San Francisco 49ers PLAYOFF WINNING P				
Team	W	<u> </u>		PCT.
Baltimore Ravens				
New England Patriots				
Pittsburgh Steelers	1/	10		630
New York Giants				
Arizona Cardinals				
New Orleans Saints				
Carolina Panthers				
PATRIOTS MATCH WI				
Under Robert Kraft, the Patric	ts have	won 2	.25 gam	ies overa

including the postseason, matching the number of wins the team won from 1960 through 1993, prior to his purchase.



ROBERT KRAFT - 20 YEARS OF OWNERSHIP

ROBERT KRAFT: ESTABLISHING A WINNING TRADITION

Kraft's winning percentage with the Patriots (.672) since taking over the team in 1994 is not only the highest of any current NFL owner, it ranks second all-time among owners with at least 10 years of experience, trailing only Lee Joannes, who compiled a .698 winning percentage with the Green Bay Packers from 1930-1947.

Owner	Team	Years Owned	Winning Pct.
Lee Joannes	Packers	1930-1947	.698
Robert Kraft	Patriots	1994-	.672
Eddie Bartolo Jr.	49ers	1977-1998	.651
Clint Murchison Jr.	Cowboys	1960-1983	.634
Carroll Rosenbaum	Colts	1953-1971	.630
Jim Irsav	Colts	1997-	.630

MOST PRO BOWL PLAYERS SINCE 1994

Since Robert Kraft's purchase of the team in 1994, the Patriots have drafted more Pro Bowl players than any other team.

Rank	Team	Players
1	New England	20
2	Green Bay	19
3	Pittsburgh	18

QUARTERBACK STABALITY

Over the last 20 years, the Patriots have had 14 quarterbacks on their active roster. Of this group, only four quarterbacks have started a regular season or post-season game for the club, and only two (Tom Brady and Drew Bledsoe) have started on Opening Day, the fewest of any AFC East team in both categories. The only other NFL team to have started fewer quarterbacks over the last 20 years is the Green Bay Packers, with three total starters (Brett Favre, Aaron Rodgers, and Matt Flynn) and two Opening Day starters (Brett Favre and Aaron Rodgers).

AFC East	Opening Day QBs since 1994	OverallStarting QBs
New England	2	4
New York Jets	7	16
Buffalo	8	12
Miami	9	20



PATRIOTS A MODEL OF CONSISTENCY UNDER KRAFT

The Patriots have been a model of consistency at the coaching position under Robert Kraft. As Bill Belichick enters his 14th season as head coach, the Patriots have had just three head coaches since 1994, the fewest number by far of any AFC East team.

AFC East	Coaches Since 1994
New England	3
Buffalo	7
New York Jets	7
Miami	9

COVER BOYS

Kraft's success as an owner has brought the Patriots a great increase in national recognition. Prior to Kraft's ownership, the Patriots had been featured on the cover of just four issues of *Sports Illustrated* (1966, 1977, 1981, and 1986). Since 1994, New England has graced the cover a total of 27 times, including 17 that feature Tom Brady alone.





PATRIOTS HOME DOMINANCE



Since the Patriots opened Gillette Stadium in 2002, they have celebrated more regular season and postseason wins than any other team in the NFL. The Patriots have the highest point differential at home, rank first in points scored and third in points allowed at Gillette Stadium.

REG	REGULAR SEASON HOME RECORD SINCE 2002						
Rank	Team	W	L	Т	Pct.		
1	New England	73	15	0	0.830		
2	Baltimore	67	21	0	0.761		
3	Indianapolis	66	22	0	0.750		
4	Pittsburgh	63	24	1	0.722		
5	Green Bay	62	26	0	0.705		

HOME P	LAYOFF RECORD S	SINCE 20	002 (MI	IN. 5 GAMES)
Rank	Team	W	L	Pct
1	Seattle	5	1	0.833
2	New England	10	3	0.769
3	Pittsburgh	6	2	0.750
4	Indianapolis	6	3	0.667
5	Philadelphia	5	3	0.625

HOME RECORD SINCE 2002 (INCLUDING PLAYOFFS)							
Rank	Team	W	L	Т	Pct.		
1	New England	83	18	0	0.822		
2	Baltimore	69	23	0	0.750		
3	Indianapolis	72	25	0	0.742		
4	Pittsburgh	69	26	1	0.724		
5	San Diego	60	33	0	0.645		

HOME RECORD AFTER HALLOWEEN SINCE 2002 (INCLUDING PLAYOFFS)									
Rank									
1	New England	49	12	0	0.803				
2	Indianapolis	47	16	0	0.746				
3	Green Bay	41	14	0	0.745				
4	Baltimore	40	15	0	0.727				
5	San Diego	36	20	0	0.643				

HOME RECORD VS. NFC SINCE 2002							
Ran	k	Team	W	L	T	Pct.	
·	1	Pittsburgh	19	2	1	0.886	
	2	Baltimore	20	3	0	0.864	
:	3	New England	18	4	0	0.818	
	4	Indianapolis	16	6	0	0.727	
	5	Jacksonville	15	8	0	0.682	

HOME RECORD VS DIVISIONAL OPPONENTS SINCE 2002							
Rank	Team	W	L	Т	Pct.		
1	New England	28	5	0	0.848		
2	Indianapolis	27	6	0	0.818		
3	Green Bay	26	7	0	0.789		
4	Seattle	25	8	0	0.758		
5t	San Diego	23	10	0	0.697		
5t	Pittsburgh	23	10	0	0.697		
5t	Minnesota	23	10	0	0.697		

POINT DIFFERENTIAL AT HOME SINCE 2002						
Rank	Team	Point Differential				
1	New England	924				
2	Baltimore	772				
3	Green Bay	749				
4	Pittsburgh	668				
5	San Diego	604				

POINTS ALLOWED PER GAME AT HOME SINCE 2002						
Rank	Team	Points Allowed				
1	Baltimore	16.2				
2	Pittsburgh	16.6				
3	New England	17.1				
4	Seattle	18.2				
5	Green Ray	18.6				

POINTS SCORED PER GAME AT HOME SINCE 2002					
Rank	Team	Points Scored			
1	New England	27.7			
2	Green Bay	27.1			
3	San Diego	27.0			
4	New Orleans	26.2			
5	Indianapolis	25.8			



SERIES HISTORY



The Patriots and Bills will meet for the 107th time and for the first of two 2013 meetings. Buffalo will travel to face the Patriots at Gillette Stadium in the regular season finale on Dec.

New England holds a 64-41-1 edge in the series following a series sweep last year with a 52-28 win at Buffalo on Sept. 30 and a 37-31 win at Gillette in the rematch on Nov. 11. It marked New England's 22^{nd} sweep in the annual series.

The Patriots are 30-22-1 all-time in Buffalo, including 23-16 at Ralph Wilson Stadium.

The Patriots are 34-19 all-time in home games against Buffalo, including 11-0 at Gillette Stadium.

The series between the AFC East rivals began in 1960. The Patriots' 64 wins over the Bills are their highest victory total over any opponent, nine more than they own over the New York Jets (55). New England has won 23 of its last 26 games against Buffalo dating back to the 2000 season.

After seven straight series sweeps and 15 straight Patriots wins, Buffalo ended the streak with a 34-31 victory Ralph Wilson Stadium in the first meeting of the two teams in 2011 on Sept. 25. The 15-game win streak is the third longest winning streak over a single opponent in NFL history. The Patriots avenged that loss in the 2011 regular season finale on Jan. 1, 2012 by overcoming a 21-0 first quarter deficit and scoring 49 unanswered points en route to a 49-21 victory.

The teams have had many memorable matchups over the years, including a five-game span from 1999 to 2001 where four of the five contests were decided in overtime.

The Patriots have scored 30 or more points against Buffalo in six straight games after scoring 52 and 37 points against the Buffalo Bills in the 2012 games. It is the longest such streak in team history. The longest streak in the NFL since the 1970 merger is 8 straight 30-point games by Miami against the New York Jets (1986-89).

PATRIOTS SIX STRAIGHT 30-POINT GAMES

Date	Score	W/L	
09/26/10	38-30	W	vs. Buffalo
12/26/10	34-3	W	at Buffalo
09/25/11	31-34	L	at Buffalo
01/01/12	49-21	W	vs. Buffalo
09/30/12	52-38	W	at Buffalo
11/11/12	37-31	W	vs. Buffalo

PATRIOTS – BILLS QUICK HITS

- The Patriots have recorded 64 wins over the Bills, the most by the Patriots against any one opponent.
- The Patriots have won 12 straight games against Buffalo at home, including a perfect 11-0 record at Gillette Stadium.
- Bill Belichick has a 61-21 (.744) all-time regular season record against the AFC East as head coach of the Patriots.
- Bill Belichick has finished with a perfect 6-0 record against AFC East opponents two times, during the 2007 season and in 2012.

TALE OF THE TAPE							
2012 Regular Season	New England	Buffalo					
Record	12-4	6-10					
Divisional Standings	1 st	4th					
Total Yards Gained	6,846	5,486					
Total Offense (Rank)	427.9 (1)	342.9 (19)					
Rush Offense	136.5 (7)	138.6 (6)					
Pass Offense	291.4 (4)	204.3 (25)					
Points Per Game	34.8 (1)	21.5 (21)					
Total Yards Allowed	5,972	5,806					
Total Defense	373.3 (25)	362.9 (22)					
Rush Defense	101.9 (9)	145.8 (31)					
Pass Defense	271.4 (29)	217.1 (10)					
Points Allowed/Game	20.7 (9t)	27.2 (26)					
Possession Avg.	30:41	30:04					
Sacks Allowed/Yards Lost	27/182	30/161					
Sacks Made/Yards	37/213	36/196					
Passing TD/Int (off.)	34/9	24/17					
Passing TD/Int (def.)	27/20	25/12					
Total Touchdowns	67	40					
Penalties Against/Yards	97/840	104/871					
Punts/Avg.	61/42.4	80/44.3					
Field Goals Made/Att.	29/35	21/24					
Takeaway/Giveaway Ratio	+25 (1)	-13 (27t)					

PASSING PERFORMANCES


Tom Brady has led the Patriots to 20 regular season victories over the Bills, recording his highest regular season victory total over any opponent. Additionally, Brady has thrown for more touchdowns (51) against Buffalo than any other opponent. Brady also has more 300-yard games (7) against Buffalo than any other NFL team. He has five 300-yard games against Miami.

Tom Brady vs. Buffalo (20-2)									
DATE I	H/A	Α	С	YDS	%	TD	Ι	RT	W/LSCORE
11/11/01	Н	21	15	107	.714	1	1	78.9	W 21-11
12/16/01	Α	35	19	237	.543	0	1	63.6	W(ot) 12-9
11/03/02	Α	26	22	265	.846	3	0	147.6	W 38-7
12/08/02	Н	27	15	183	.556	2	0	101.3	W 27-17
09/07/03	Α	28	14	123	.500	0	4	22.4	L 0-31
12/27/03	Н	32	21	204	.656	4	0	122.9	W 31-0
10/03/04	Α	30	17	298	.567	2	0	112.9	W 31-17
11/14/04	Н	35	19	233	.543	2	1	82.2	W 29-6
10/30/05	Н	21	14	199	.667	1	0	113.9	W 21-16
12/11/05	Α	38	29	329	.763	2	2	97.4	W 35-7
09/10/06	Н	23	11	163	.478	2	1	82.3	W 19-17
10/22/06	Α	27	18	195	.667	2	0	112.4	W 28-6
09/23/07	Н	29	23	311	.793	4	0	150.9	W 38-7
11/18/07	Α	39	31	373	.795	5	0	146.1	W 56-10
09/14/09	Н	53	39	378	.736	2	1	97.8	W 25-24
12/20/09	Α	23	11	115	.478	1	1	59.1	W 17-10
09/26/10	Н	27	21	252	.778	3	0	142.6	W 38-30
12/26/10	Α	27	15	140	.556	3	0	107.0	W 38-7
09/25/11	Α	45	30	387	.667	4	4	86.1	L 31-34
01/01/12	Н	35	23	338	.657	3	1	113.8	W 49-21
09/30/12	Α	36	22	340	.611	3	0	120.1	W 52-28
11/11/12	Н	38	23	237	.605	2	0	96.1	W 37-31
Career To	otals	695	442	5407	.650	51	17	103.0	20-2



BRADY AGAINST THE AFC EAST

As a starter against the AFC East, Tom Brady owns a 55-12 (.821) record. He is 20-2 against Buffalo, 17-4 against the New York Jets, 16-6 against Miami and was 2-0 against Indianapolis when they were in the AFC East (2001 season).



FIRST 2012 MEETING PATRIOTS 52, BUFFALO 28

September 30, 2012 * Ralph Wilson Stadium

	1	2	3	4	Final
New England Patriots	7	0	14	31	— 52
Buffalo Bills	0	14	7	7	– 28

The New England Patriots scored six straight second half touchdowns en route to a 52-28 rout of the Buffalo Bills to even their record at 2-2.

The Patriots were down 21-7 midway through the third quarter after a 68-yard touchdown pass from QB Ryan Fitzpatrick to WR Donald Jones on Buffalo's first possession of the second half. The New England comeback began immediately after with the Patriots scoring 35 points in a span of 12:41 to build a 42-21 lead.

It was a game in which the Patriots produced 580 total yards of offense and forced six turnovers to avoid suffering their first three-game losing streak since the 2002 season.

The 45 points in the second half are the most in franchise history and tied for the most points in a half. The Patriots scored 45 first half points in a 2009 game vs. Tennessee.

Tom Brady finished 22 of 36 for 340 yards and three touchdowns and also added a touchdown run. Wes Welker had nine receptions for 129 yards and Rob Gronkowski had five catches for 104 yards and a touchdown. Rookie RB Brandon Bolden gained 137 yards on 16 carries for an 8.6-yard average, and RB Stevan Ridley added 106 yards on 22 carries. It is only the second time in NFL history that a team finished with a 300-yard passer, two 100-yard rushers and two 100-yard receivers.

After Buffalo extended their lead to 21-7 in the third quarter, Brady responded by leading the Patriots on an eight-play, 80-yard drive that culminated with a 17-yard touchdown pass to RB Danny Woodhead. After tying the game with a 4-yard touchdown, Brady capped a five-play, 63-yard drive when he connected with Gronkowski on a 28-yard touchdown pass for a 28-21 lead.

Buffalo had two turnovers on their next two drives that were converted into touchdown runs by Ridley and Bolden to extend the Patriots lead to 42-21.

Following a Buffalo fourth quarter touchdown, Brady methodically moved the Patriots inside Buffalo territory before connecting with WR Brandon Lloyd on a 25-yard touchdown pass for a 49-28 lead.

Fitzpatrick was intercepted for the fourth time on the ensuing drive, leading to a 30-yard field goal and a 52-28 New England victory.

New England took a 7-0 first quarter lead after Ridley scored his first touchdown on a 6-yard run. A 41-yard pass

FIRST 2012 MEETING PATRIOTS 52, BUFFALO 28 (continued)

from Brady to Gronkowski helped set up that play. Buffalo answered with 14 points in the second quarter.

The Patriots overcame a first half where they had two missed field goals and two fumbles.

FIRST 2012 MEETING: GAME NOTES

SECOND TIME IN NFL HISTORY A TEAM HAS TWO 100-YARD RUSHERS, TWO 100-YARD RECEIVERS AND A 300-YARD PASSER

The Patriots had two 100-yard rushers (Brandon Bolden 137 and Stevan Ridley 106), two 100-yard receivers (Wes Welker 129 and Rob Gronkowski 104) and a 300-yard passer (Tom Brady 340) for the first time in team history. It is the second time in NFL history that has happened. Green Bay was the first team to do so on Dec. 28, 2008 when Ryan Grant (106) and DeShawn Wynn (106) rushed for over 100 yards, Donald Driver (111) and Greg Jennings (101) went over 100 yards receiving and Aaron Rodgers (308) passed for over 300 yards.

PATRIOTS SCORE 45 SECOND HALF POINTS TO TIE A TEAM RECORD FOR MOST POINTS IN A HALF

The Patriots scored 45 points in the second half, including 31 points in the fourth quarter. It is tied for the highest total in a half. The Patriots scored 45 first half points vs. Tennessee on Oct. 18, 2009 in a 59-0 win. The 31 fourth quarter points are the most in a quarter since scoring 35 second quarter points in the Titans game. In addition, the 45 points are the most by a team that trailed after halftime since the Giants in 1950 had a 48 point second half vs. Baltimore on Nov. 19, 1950.

PATRIOTS OFFENSE GAINS 580 YARDS

The Patriots chalked up 580 yards in total offense, the fourth most in team history. It is the 14th time in team history that the Patriots have recorded at least 500 total yards on offense. It is the ninth time under Bill Belichick that the Patriots have accomplished the feat.

MOST TOTAL NET YARDS/GAME

622 at Miami, Sept. 12, 2011 619 vs. Tennessee, Oct. 18, 2009 597 vs. N.Y. Jets, Sept. 9, 1979 **580 at Buffalo, Sept. 30, 2012**

SECOND 2012 MEETING: PATRIOTS 37, BUFFALO 31

November 11, 2012 ★ Gillette Stadium

	1	2	3	4	Final
Buffalo Bills	0	17	7	7	— 31
New England Patriots	10	14	7	6	— 37

Devin McCourty intercepted QB Ryan Fitzpatrick in the end zone with 28 seconds to play to keep Buffalo winless at Gillette Stadium with a 37-31 Patriots' victory. The Patriots are 11-0 against the Bills at Gillette Stadium and 23-2 overall in the last 25 games against Buffalo. The Patriots also earned their 22nd series sweep of Buffalo, following a 52-28 win in the first meeting.

McCourty also forced a fumble in the fourth quarter after Buffalo reached the New England 13-yard line. Buffalo RB Fred Jackson broke free towards the end zone before McCourty forced the fumble, allowing CB Kyle Arrington to recover at the 1-yard line.

The Patriots let a 17-3 lead slip to 34-31 with 7:47 left to play. After holding New England to a field goal on the ensuing drive, Buffalo got the ball back with 2:06 to play



SECOND 2012 MEETING: PATRIOTS 37, BUFFALO 31 (continued)

and moved to the 15-yard line before Fitzpatrick was intercepted by McCourty in the end zone to seal the victory.

The Patriots extended their streak to 11 straight scoring possessions against the Bills with a field goal and three touchdowns on their first four series. In the previous meeting, New England scored on its last seven series with six touchdowns and a field goal.

Buffalo was penalized 14 times for 148 yards in the game, including four defensive pass interference penalties with three occurring in the end zone.

The Patriots led, 24-17, at halftime, scoring on a 43-yard field goal by K Stephen Gostkowski, touchdown runs of 1 yard by RB Stevan Ridley and 15 yards by RB Danny Woodhead and a 2-yard touchdown pass from QB Tom Brady to TE Rob Gronkowski.

The Bills scored on a 42-yard field goal by K Rian Lindell, a 14-yard run by Jackson and a 3-yard touchdown pass from Fitzpatrick to TE Scott Chandler with 31 seconds left in the half.

Woodhead scored again in the third quarter on an 18-yard touchdown pass from Brady. The Bills cut the lead to 31-24 on the next possession with an 11-play, 84-yard drive that was capped by a 1-yard touchdown run by Jackson.

Gostkowski's 48-yard field goal gave the Patriots a 34-24 lead 50 seconds into the fourth quarter.

SECOND 2012 MEETING: GAME NOTES

PATRIOTS EARN SERIES SWEEP OF BUFFALO FOR 22ND SWEEP IN HE SERIES

The Patriots have swept the season series against the Bills for the 10th time in the last 12 years and earned their 22nd series sweep of Buffalo. New England has now won their last 12 games against the Bills at home, including an 11-0 record against Buffalo at Gillette Stadium. The Patriots have now won 23 of the last 25 games in the series. Tom Brady is now 20-2 all-time against Buffalo as a starting quarterback. The Patriots improved to 10-3 under Bill Belichick after a bye week

TOM BRADY IMPROVES TO 20-2 IN STARTS AGAINST BUFFALO; TIED FOR THE FEWEST STARTS A QB NEEDED TO GET TO 20 WINS AGAINST A TEAM

Tom Brady is 20-2 in 22 starts against the Bills. That's tied for the fewest starts a QB has needed to get to 20 wins against a team (22 starts). Len Dawson won 20 of his first 22 starts against the Denver Broncos.

CONNECTIONS

New England Ties

- Bills Head Coach Doug Marrone coached the offensive line at the U.S. Coast Guard Academy in New London, Conn., in 1993 and also coached the offensive line at Northeastern University in 1994.
- Bills Special Teams Coordinator Danny Crossman joined Marrone at the Coast Guard Academy in 1993 as a defensive backs/special teams coach.
- Bills Head Strength and Conditioning Coach Eric Ciano and Assistant Strength and Conditioning Coach Hal Luther both played football at Springfield (Mass.) College.
- Strength and Conditioning Assistant Dan Liburd also spent time at Springfield as a graduate associate and graduated from Boston University in 2006.

CONNECTIONS (continued)

Bills WR Marcus Easley is a native of Bridgeport, Conn. and attended Bunnell High School in Stratford, Conn. before going on to play at the University of Connecticut.

Buffalo Ties

- Patriots TE Rob Gronkowski grew up in Williamsville, N.Y., just over 10 miles northeast of Buffalo, and attended Williamsville North High School for three years.
- Patriots Offensive Coaching Assistant Brian Daboll is a Buffalo native and attended St. Francis (Buffalo) High School before graduating from the University of Rochester in 1997.

Former Patriots

- > Bills **TE Lee Smith** was drafted by the Patriots in the fifth round of the 2011 NFL Draft and spent the summer with the club before being released on Sept. 3.
- Bills OT Thomas Welch was drafted by the Patriots in the seventh round of the 2010 NFL Draft and was waived during final cuts on Sept. 4. He returned to the Patriots in 2011 and spent of the year on the practice squad and 53man roster, seeing action in three games with one start.

Former Rills

➤ Patriots **LS Danny Aiken** originally signed with the Bills as a rookie free agent on July 28, 2011 before he was released on September 3. The Patriots claimed Aiken the following day off waivers.

Former NFL Teammates

- > Bills **QB Kevin Kolb** was also teammates with Patriots **DB Kyle Arrington** (2008) and **WR Danny Amendola** (2009) for one season on the Philadelphia Eagles.
- Patriots WR Danny Amendola was also teammates with Bills RB Tashard Choice during Amendola's brief stint on the Dallas Cowboys in 2008.
- Patriots DT Tommy Kelly was teammates Bills T Erik Pears on the Oakland Raiders for two seasons from 2009-2010.
- Patriots S Steve Gregory and Bills TE Scott Chandler were teammates for two seasons (2007-2008) on the San Diego Chargers.
- Bills WR Brad Smith was teammates with Patriots RB Leon Washington for four seasons (2006-2009) and CB Marquice Cole for one season (2009) on the New York Jets.
- Bills LB Jamaal Westerman joined Washington for one season (2009) and Cole for three seasons (2009-2011) on the Jets.

Former College Teammates

- ➤ Patriots **RB LeGarrette Blount** and Bills **LB Kiko Alonso** were teammates during the 2009 season at the
 University of Oregon. Blount was also teammates with
 Bills **FS Jairus Byrd** during the 2008 season.
- DL Chandler Jones played under current Buffalo head coach Doug Marrone for three seasons (2009-11) at Syracuse.
- Patriots RB Stevan Ridley and Bills DB Ron Brooks were teammates for three seasons from 2008-2010 at I SU.
- Patriots LB Dont'a Hightower was teammates with Bills DT Marcell Dareus for two seasons (2009-2010) at the University of Alabama.
- Bills TE Chris Gragg was teammates with Patriots DE Jake Bequette for four seasons (2008-2011) and QB Ryan Mallett for three seasons (2009-2011) at the University of Arkansas.
- Patriots OL Marcus Cannon and Bills LB Jerry Hughes were teammates for two seasons (2007-2008) at TCU.



CONNECTIONS (continued)

- Patriots DL Armond Armstead was teammates with Bills DB Nickell Robey and WR Robert Woods during the 2010 season at USC.
- Patriots WR Aaron Dobson and Bills TE Lee Smith were teammates for two seasons (2009-2010) at Marshall University.
- Bills LB Jamaal Westerman teamed up with Patriots DB Devin McCourty for three seasons (2006-2008).
- Patriots TE Zach Sudfeld and Bills DB Duke Williams were teammates for four seasons (2009-2012) at the University of Nevada.

Fellow Countrymen

Patriots T Sebastian Vollmer and Bills OL Doug Legursky are both natives of Germany. Vollmer was born in Kaarst, Germany and drafted by the Patriots in 2009, while Legursky was born in Frankfurt, Germany 145 miles to the southeast. Legursky went undrafted but was signed by the Pittsburgh Steelers in 2008.

WHAT TO LOOK FOR THIS WEEK VS. BUFFALO

TOM BRADY

- With one touchdown pass against the Bills, Tom Brady will extend his streak to 49 straight games with at least one touchdown pass and continue his second longest streak of all time, behind Drew Brees (54-current).
- Brady (44,806) needs 194 yards passing against Buffalo to become just the ninth NFL player to reach 45,000 career passing yards.
- If Brady leads the Patriots to 50 points against Buffalo, it will be his sixth time leading his team to a 50-point game, matching the total of six by former Kansas City quarterback and Pro Football Hall of Famer Len Dawson.
- Brady tied Drew Brees with his ninth NFL game with four touchdowns, 300 yards and no interceptions against St. Louis (10/28/12) and needs one more such game to be alone in first place.
- Brady to throw for his eighth 300-yard game against Buffalo. Brady's seven 300-yard games against Buffalo are the most against any opponent in his career. His second best is five games of 400 or more yards against Miami and the New York Jets.

JULIAN EDLEMAN

- Julian Edelman enters this week with a 13.1 punt return average on 72 career returns. He needs three more punt returns to reach the NFL qualifying number (75) to statistically become the NFL's all-time punt return leader. The NFL's all-time leader is George McAfee with a 12.8-yard average.
- Edelman needs one more punt return for a touchdown to set the team mark with his fourth punt returned for a touchdown. He is tied with Irving Fryar and Troy Brown with three returns for a touchdown.

ROB NINKOVICH

 Rob Ninkovich has the most fumble recoveries of any NFL player over the last three years (2010-12) with nine and can add on to that total with a fumble recovery against Buffalo.

TEAM

- The Patriots will look to score 30 points against Buffalo for the seventh straight game. The six straight 30-point games against Buffalo are the most against a single opponent in Patriots team history. The Patriots have a current streak of four 30-point games against Cincinnati and Indianapolis. The longest streak in the NFL since the 1970 merger is eight straight 30-point games by Miami against the New York Jets (1986-89).
- The Patriots have forced a turnover in 27 straight games dating back to 2011, and including all 16 regular season games of 2012. The NFL record for most consecutive games with a turnover since the merger in 1970 is 71 by Philadelphia from 1985-1990.
- A win over Buffalo will increase the Patriots opening day streak to 10 straight. The Patriots have won nine straight openers, the longest streak in the NFL. Baltimore is second with five straight opening day wins.
- A win over Buffalo will extend the Patriots record to 11 straight wins over AFC opponents. After losing at Buffalo, 34-31 in 2011, the Patriots won their remaining four AFC East games that year and then finished a perfect 6-0 against AFC opponents in 2012. The Patriots previous longest winning streak against AFC opponents was 9 games, starting on Sept. 21, 2003 with a 23-16 win vs. NY Jets and ending on Dec. 20, 2004 with a 29-28 loss at Miami.



PATRIOTS OPENING DAY NOTES

PATRIOTS VS. BUFFALO IN SEASON OPENERS

The Patriots will be opening the season against the Buffalo Bills for the ninth time in team history and the first time since a 25-24 come-from-behind win vs. Buffalo in the 2009 season-opener on Sept. 14, 2009 on Monday Night Football. The Patriots, who are 64-41-1 all-time against Buffalo, are 4-4 against Buffalo when meeting in the season opener. Buffalo is the most frequent opening day opponent for the Patriots with eight games. Miami is second with seven meeting on opening week.

Patriots vs. Buffalo in season-openers

Year	Date	Opponent	Score
1965	9/11	at Buffalo	24-7 (L)
1968	9/8	at Buffalo	16-7 (W)
1973	9/16	vs. Buffalo	31-13 (L)
1984	9/2	at Buffalo	21-17 (W)
1993	9/5	at Buffalo	38-14 (L)
2003	9/7	at Buffalo	31-0 (L)
2006	9/10	vs. Buffalo	19-17 (W)
2009	9/14	vs. Buffalo	25-24 (W)

PATRIOTS SEASON-OPENING SUPERLATIVES

PATRIOTS SEASON-OPENING SUPERLATIVES								
Rushing Yards								
Year	Name	Opponent	No	Yds	Avg	LG	TD	
1982	Tony Collins	Baltimore	21	137	6.5	54	0	
2012	Stevan Ridley	Tennessee	21	125	6.0	17	1	
1977	S. Cunningham	Kansas City	23	105	4.6	11	0	
1995	Curtis Martin	Cleveland	19	102	5.4	30	1	
1983	R. Weathers	Baltimore	6	100	16.7	77	1	
	1	Receiving Y	ards					
Year	Name	Opponent	No	Yds	Avg	LG	TD	
2007	Randy Moss	N.Y. Jets	9	183	20.3	51	1	
1994	Ben Coates	Miami	8	161	20.1	62	2	
2011	Wes Welker	Miami	8	160	20.0	99t	2	
1989	Cedric Jones	N.Y. Jets	8	148	18.5	36	0	
2009	Randy Moss	Buffalo	12	141	11.8	31	0	
		Passing Ya	rds					
Year	Name	Opponent	Att	Com	Yds	TD	Int	
2011	Tom Brady	Miami	48	32	517	4	1	
1994	Drew Bledsoe	Miami	51	32	421	4	2	
2009	Tom Brady	Buffalo	53	39	378	2	1	
1999	Drew Bledsoe	N.Y. Jets	30	21	340	1	1	
1997	Drew Bledsoe	San Diego	39	26	340	4	0	

Tom Brady's 517 yards passing in the Miami game in 2011 on kickoff weekend was the second best passing day on kickoff weekend in NFL history. Norm Van Brocklin passed for 554 yards for the Los Angeles Rams vs. the New York Yanks on Sept. 28,

OPENING DAY	REC	COR	DS	
W	/ L	Т	Pct.	Streak
New England Patriots29	24	0	.547	W-9
Bill Belichick12	2 6	0	.667	W-9
Tom Brady10) 1	0	.909	W-9
The Patriots have won nine st	raight	оре	eners, the	e longest
streak in the NFL. Baltimore i	s seco	ond	with five	straight
opening day wins.				_

PATRIOTS LOOKING FOR TENTH STRAIGHT **OPENING DAY WIN**

The Patriots enter this week's game with nine straight opening day wins. Only three other NFL teams have had streaks of more than nine straight opening day wins.

MOST CONSECUTUVE

Team	OPE	NING DAY WINS	YEARS
Dallas	17	(1965	5-1981)
Miami	11	(1992	2-2002)
Portsmouth/Det.	10	(1930)-1939)
New England	9	(200	<mark>4-2012)</mark>
Chicago	9	(1984	l-1992)

PATRIOTS HAVE BEST NFL RECORD, **PAST TEN YEARS**

The Patriots record of 126-34 (.788) over the past 10 seasons is the best in the NFL. Over the past 10 years, only five NFL teams have posted a winning percentage of .600 or

BEST HOME RECORDS SINCE 2002

Team	W	L	<u>T</u>	Pct.
New England	126	34	0	.788
Indianapolis	112	48	0	.700
Pittsburgh	103	57	0	.644
Green Bay	98	62	0	.612
Baltimore	97	63	0	.606

PATRIOTS ARE TIED FOR SECOND-BEST **OPENING MONTH RECORD IN THE LAST 10 YEARS**

Getting off to a strong start is important. Over the last 10 years, eight teams have a winning percentage of at least .600 through the season's first month. Those eight teams have combined to win eight of the 10 Super Bowl championships during that span. The Patriots are tied with Dallas for the second-best opening month record in the last 10 seasons with a 21-10 (.677) record.

BEST OPENING-MONTH RECORD OVER THE PAST 10 YEARS (2003-2012)

Team F	Record			
Indianapolis	23-9	.719		
Dallas	21-10	.677		
New England	21-10	.677		
Baltimore	21-11	.656		
Seattle	21-11	.656		
Denver	22-12	.647		
N.Y. Gants	20-12	.625		
Pittsburgh	20-13	.606		

PATRIOTS SEASON OPENERS SINCE 2002

PATRIOTS SEASON OPENERS SINCE 2002

Opp W/L Score Game Notes 09/09/12 at Ten W 34-13 The Patriots' defense held the Titans to just 20 yards rushing on 16 attempts, including holding RB Chris Johnson to only four yards. Rookie DE Chandler Jones forced a fumble on a sack and fellow rookie LB Dont'a Hightower recovered the loose ball and scored on a 6-yard return. RB Stevan Ridley gained 125 yards on 21 carries.

 $\frac{09/12/11}{\text{record}} \quad \frac{\text{at Mia}}{\text{517}} \quad \frac{\text{W}}{\text{and}} \quad \frac{38\text{-}24}{\text{four touchdowns, including a 99-yard}}$ touchdown pass to Wes Welker, and the Patriots started with a victory for the eighth consecutive season.

09/12/10 vs. Cin. W 38-24 The Patriots took a commanding 24-3 lead that was expanded to 31-3 when Brandon Tate took the second half kickoff 97 yards for a touchdown.

<u>09/14/</u>09 vs. Buf. W 25-24 Tom Brady threw two TDs in the final 2 minutes to rally the Pats from a 24-13 deficit.

09/07/08 vs. KC W 17-10 The Patriots won their 20th consecutive regular-season game.

09/09/07 at NYJ W 38-14 Randy Moss totals 183 yards in Patriots debut.

09/10/06 vs. BUF W 19-17 Fourth-quarter safety by Ty Warren provides winning points.

09/08/05 vs. OAKW 30-20 Patriots unveil third Super Bowl banner in Thursday night opener.

09/09/04 vs. IND W 27-24 Willie McGinest sack leads to missed Colts FG in final minute.

09/07/03 at BUF L 0-31 Loss sparks 17 wins in next 18 en route to Super Bowl win.

09/09/02 vs. PIT W 30-14 Patriots win Gillette Stadium opener, first championship banner raised.



LAST GAME: PATRIOTS VS. GIANTS

PATRIOTS 28, NEW YORK GIANTS 20

August 29, 2013 ★ Gillette Stadium

 New York Giants
 1
 2
 3
 4
 Final

 New England Patriots
 7
 3
 10
 0—
 20

 New England Patriots
 0
 14
 0
 14—
 28

The New England Patriots finished the preseason with a 3-1 record after beating the New York Giants, 28-20, at Gillette Stadium in the 2013 preseason finale.

QB Ryan Mallett started the game and played the entire first half with QB Tim Tebow playing the entire second half. Both quarterbacks showed some flashes with touchdown throws of over 40 yards.

Mallett, who finished 10-of-16 for 117 yards, threw a 40-yard touchdown pass to WR Josh Boyce in the second quarter. Tebow connected with WR Quentin Sims on a 52-yard touchdown pass on the first possession in the fourth quarter and then hit Sims for a 9-yard touchdown with 10 seconds to play. Tebow was 6-of-11 for 91 yards with two touchdowns for the night.

Rookie RB George Winn led the offense with 54 yards rushing on 14 carries and culminated a 12-play 86-yard drive with a 1-yard touchdown run in the second quarter.

The Patriots defense produced five sacks with 2013 seventh-round draft pick DL Michael Buchanan leading the team with 2½ sacks. Buchanan forced a fumble on a sack of Giants QB David Carr in the second quarter that was recovered by fellow seventh-round pick LB Steve Beauharnais to end a Giants drive at the New England 30-yard line in the second quarter.

The Patriots played without most of their regulars, while the Giants starting units played for the first three series and left with a 7-0 lead.

Mallett connected with rookie WR Kenbrell Thompkins to convert a third-and-15 situation early in the second quarter and also had passes of 12 yards and 15 yards to engineer an 86-yard drive that ended with Winn's 1-yard touchdown drive to tie the game at 7-7

Veteran RB Leon Washington returned a punt 43 yards on the next series, and on the next play Mallett threw his 40yard touchdown pass to Boyce to give the Patriots a 14-7 lead.

The Giants scored the next 13 points to take a 20-14 lead heading into the fourth quarter.

On the first series of the fourth quarter, Tebow connected with Sims for a 52-yard touchdown to give the Patriots a 21-10 lead and then hit Sims in the end zone on the 9-yard pass with 10 seconds to play for a 28-20 final.

PATRIOTS FINISH PRESEASON ABOVE .500

The Patriots finished above .500 in the preseason for the sixth time (2000, 2001, 2002, 2003, 2009) under Bill Belichick and for the first time since finishing 3-1 in 2009 after finishing the 2013 preseason with a 3-1 record.

QUENTIN SIMS LEADS TEAM IN RECEIVING

Rookie free agent WR Quentin Sims led the team with 72 receiving yards on three receptions and had a pair of touchdowns in the preseason finale vs. New York. Heading into the game, Sims had caught one pass in the preseason for 14 yards.

GEORGE WINN SCORES FIRST TD

Rookie free agent RB George Winn scored the Patriots first points of the night when he culminated a 12-play, 86-yard drive with a 1-yard touchdown in the second quarter. Winn led the team with 54 rushing yards on 14 carries.

JOSH BOYCE HAULS IN A 40-YARD TOUCHDOWN PASS

2013 fourth-round draft pick WR Josh Boyce hauled in a 40-yard touchdown pass from Ryan Mallett in the second quarter and had an 18-yard run on an end around in the first quarter

LEON WASHINGTON HAD A 43-YARD PUNT RETURN THAT SET UP A TOUCHDOWN

Leon Washington had a 43-yard punt return in the second quarter. On the next play, Mallett completed his 40-yard touchdown pass to Boyce to give the Patriots a 14-7 lead.

MICHAEL BUCHANAN FORCED A FUMBLE ON A SACK

2013 seventh-round draft pick DL Michael Buchanan forced a fumble on a sack in the second quarter that was recovered by fellow seventh-round pick LB Steve Beauharnais with under three minutes to play in the half to prevent a Giants scoring threat.

MALLETT STARTED THE GAME

QB Ryan Mallett started the game and played the first half, finishing 10-of-16 for 117 yards with one touchdown and one interception.

TEBOW PLAYS THE ENTIRE SECOND HALF

QB Tim Tebow played the entire second half and finished 6-of-11 for 91 yards and two touchdowns. He connected with Quentin Sims on a 52-yard scoring pass in the fourth quarter and a 9-yard touchdown pass to Sims with six seconds to play. Tebow added 30 rushing yards on six carries.

BOTH QUARTERBACKS COMLETED TD PASSES OF 40 OR MORE YARDS

Both Patriots quarterbacks completed long touchdown passes of 40 yards or more. Mallett had a 40-yard touchdown pass to WR Josh Boyce in the second quarter and Tebow connected on a 52-yard touchdown pass to WR Quentin Sims in the fourth quarter. The Patriots' previous long pass in the 2013 preseason was a 37-yard pass from Tom Brady to WR Kenbrell Thompkins at Detroit.

PATRIOTS DEFENSE TOTALS FIVE SACKS

The Patriots defense totaled five sacks of Giants quarterbacks, totaling 34 yards. Seventh-round draft choice Michael Buchanan led the charge with 2.5 sacks, while Marcus Benard and Scott Vallone added a sack apiece.

MARCUS CANNON MADE HIS PRESEASON DEBUT

Offensive lineman Marcus Cannon made his preseason debut when he started at right tackle He missed the first three preseason games.

DAN CONNOLLY MADE HIS FIRST START OF THE PRESEASON

Dan Connolly made his first start of the preseason when he started at right guard. Connolly made his preseason debut at Detroit but did not start.

WILL SVITEK STARTS AT LEFT TACKLE

Will Svitek started at left tackle after starting the first three preseason games at right guard.

PATRIOTS SNAP THREE-GAME PRESEASON LOSING STREAK TO GIANTS

The Patriots snapped a three-game preseason losing streak against the Giants, winning a preseason contest against New York for the first time since 2009. The Patriots and Giants have met in the preseason finale in each of the last nine years (2005-13), and the Patriots are now 3-6 in those games, with all three wins coming at Gillette Stadium.

The state of the s

PATRIOTS 2012 TEAM NOTES

2012 NOTES OF INTEREST

BILL BELICHICK

- Bill Belichick (205) moved into a tie with Marty Schottenheimer for sixth place all time in career wins.
- Belichick (18) needs one more postseason victory to tie Don Shula (19) for second place in postseason wins. Tom Landry (20) is in first place.
- Belichick has five conference titles and needs one more to match Don Shula, who led his teams to six Super Bowls.

TOM BRADY

- •Tom Brady has 53 career 300-yard games, including eight in 2012, and ranks fifth all-time for most 300-yard games.
- Brady (34) reached 30 touchdown passes in 2012 for the third straight season and became just the fifth player in NFL history with at least 30 touchdown passes in four seasons overall.
- Brady (4,827) reached 4,000 passing yards in 2012. He is just the fifth player in NFL history to reach 4,000 yards in five or more seasons: Peyton Manning (12), Drew Brees (7), Dan Marino (6) and Brett Favre (6).
- Brady has thrown at least one touchdown pass in 48 straight games, the NFL's longest active streak. Brady's 48 straight games with at least one touchdown pass is second all-time, behind Drew Brees (54).
- Brady is the only quarterback in NFL history to have thrown for at least one touchdown pass in each game for three consecutive seasons after throwing at least one touchdown in all 16 games in 2012.
- Brady had 401 completions in 2012 for the second straight season and joined Drew Brees (5), Peyton Manning (2) and Matthew Stafford (2) as the only NFL quarterbacks with at least two 400 completion seasons.

ROB GRONKOWSKI

- Rob Gronkowski (10 touchdowns in 2010 and 18 in 2011) became the first tight end in NFL history with three straight 10-plus touchdown seasons after reaching 11 for the season in 2012. Gronkowski and Antonio Gates (13 in 2004 and 10 in 2005) are the only tight ends to have back-to-back 10-plus touchdown seasons.
- Gronkowski joins Randy Moss (2007, 2008 and 2009) and Corey Dillon (2004, 2005, 2006) as the only Patriots with three straight 10-plus touchdown seasons and three 10-plus seasons overall
- Gronkowski has 38 receiving touchdowns and 39 touchdowns overall (38 receiving and 1 rushing) since 2010. The 38 receiving touchdowns are the most in the NFL in that time span, and the 39 overall touchdowns are tied with Adrian Peterson for second, behind Arian Foster's 47 touchdowns.

JEROD MAYO

• Jerod Mayo has registered 100 or more tackles in five straight seasons and needs one more 100-tackle season to tie Fred Marrion (6) for the all-time lead in team history.

ROB NINKOVICH AND BRANDON SPIKES

- Rob Ninkovich and Brandon Spikes had five forced fumbles in 2012 and are tied with Mike Vrabel, who had five forced fumbles in 2007, for the most by a Patriots player in the last 20 years.
- Rob Ninkovich has nine fumble recoveries over the last three seasons (2010-12), the most of any player in the NFL over that time. Vince Wilfork and Brian Urlacher are second with seven.

STEVAN RIDLEY

- Stevan Ridley rushed for 1,263 yards in 2012 and will be looking to become the third Patriots with back-to-back 1,000 yard seasons, joining Jim Nance (19966-67) and Curtis Martin (1995-97).
- Ridley scored 12 touchdowns in 2012 and will look to become the fourth running back in team history with back-to-back 10-plus touchdowns in a season, joining Corey Dillon (2004, 2005, 2006), BenJarvus Green-Ellis (2010, 2011) and Curtis Martin (1995, 1996).

2012 NOTES OF INTEREST (continued)

TEAM

- The Patriots led the NFL with 557 points in 2012, the second most in team history and the third most in NFL history. The 2007 Patriots set the NFL record 589 points in 2007.
- The Patriots offense set an NFL record for most first downs in a season with a total of 444 in 2012. The previous record was 416 by New Orleans in 2011.
- The Patriots scored 67 touchdowns in 2012, the second most in the team history and tied for the fourth most in NFL history. The Patriots set the NFL record with 75 touchdowns in 2007.
- The Patriots had 25 rushing touchdowns in 2012, the second most in team history to the 30 in 1978.
- The Patriots finished 2012 with 6,846 total yards, second in team history to the 6,848 in 2011 and the fifth most in NFL history.

SECOND TIME IN NFL HISTORY A TEAM HAS TWO 100-YARD RUSHERS, TWO 100-YARD RECEIVERS AND A 300-YARD PASSER

The Patriots had two 100-yard rushers (Brandon Bolden 137 and Stevan Ridley 106), two 100-yard receivers (Wes Welker 129 and Rob Gronkowski 104) and a 300-yard passer (Tom Brady 340) in the win at Buffalo (9/30/12) for the first time in team history. It is the second time in NFL history that feat has been accomplished. Green Bay was the first team to do so on Dec. 28, 2008 in a win vs. Detroit when Ryan Grant (106) and DeShawn Wynn (106) rushed for over 100 yards, Donald Driver (111) and Greg Jennings (101) went over 100 yards receiving and Aaron Rodgers (308) passed for over 300 yards.

PATRIOTS SCORE 21 POINTS IN 52 SECONDS AGAINST THE JETS

With 10 minutes remaining in the second quarter at the Jets on Nov. 22, 2012, the Patriots were in front, 7-0, but the Jets were in New England territory with a chance to tie the game. Shonn Greene lost a fumble on a fourth-and-1 and the Jets proceeded to allow 21 points within a 52-second span. Steve Gregory recovered the Greene fumble. On the next play, Tom Brady completed a screen pass to Shane Vereen that he took 83 yards for a touchdown. On the second play of the Jets next series, Mark Sanchez fumbled and Gregory scooped up the ball and returned the fumble 32 yards for a touchdown. On the ensuing kickoff, Devin McCourty forced a fumble that was fielded in stride by Julian Edelman, who returned it 22 yards for a touchdown. The Patriots are one of three teams to ever score three touchdowns in under a minute since the 1970 merger.

NFL TEAMS TO SCORE THREE TDS IN UNDER 1 MINUTE 2012 New England Patriots at New York Jets (11-22-12) 2002 Seattle Seahawks vs. Minnesota Vikings (9-29-02)

1998 Atlanta Falcons vs. Carolina Panthers (10-4-98)



Most Conference Championships

PATRIOTS SUSTAINING SUCCESS

PATRIOTS ARE MOST FREQUENT SUPER BOWL TEAM OVER LAST 30 YEARS

The Patriots have won seven conference championships since the 1985 season and have more conference titles than any other team over the last 30 years (since 1983). Additionally, the Patriots' six conference titles over the last 25 years are two more than the next closest team and New England's six conference championships in the last 20 years are also more than any other team. New England also has more conference titles over the last 15 years (5) and over the last 10 years (4) than any other team.

in Last 5 Years (2008-2012)	
Pittsburgh	2
New England	1
N.Y. Giants	
New Orleans	1
Indianapolis	
Green Bay	
Arizona	1
Baltimore	1
San Francisco	
Suit Francisco	1
	_
Most Conference Championship	_
Most Conference Championship in Last 10 Years (2003-2012)	s
Most Conference Championship in Last 10 Years (2003-2012) New England	s 4
Most Conference Championship in Last 10 Years (2003-2012) New England	s 4
Most Conference Championship in Last 10 Years (2003-2012) New England Pittsburgh. Indianapolis.	s 4 3
Most Conference Championship in Last 10 Years (2003-2012) New England Pittsburgh Indianapolis N.Y. Giants	s 4 2
Most Conference Championship in Last 10 Years (2003-2012) New England Pittsburgh. Indianapolis.	s 4 2
Most Conference Championship in Last 10 Years (2003-2012) New England Pittsburgh Indianapolis N.Y. Giants	s 4 2

in Last 15 Years (1998-2012)	•
New England	5
Pittsburgh	3
N.Y. Giants	3
Indianapolis	2
St. Louis Rams	
Baltimore	2
Most Conference Championsh in Last 20 Years (1993-2012)	•
in Last 20 Years (1993-2012) New England	e
in Last 20 Years (1993-2012) New England Pittsburgh	6
in Last 20 Years (1993-2012) New England Pittsburgh Green Bay	6 2
in Last 20 Years (1993-2012) New England Pittsburgh	6

Conference Championships in Last 25 Years (1988-2012)	
New England	6
Buffalo	4
N.Y. Giants	4
Pittsburgh	4
San Francisco	
Dallas	3
Denver	
Green Bay	3
Most Conference Championships in Last 30 Years (1983-2012)	
in Last 30 Years (1983-2012) New England	7
in Last 30 Years (1983-2012) New England Denver	7 5
in Last 30 Years (1983-2012) New England Denver N.Y. Giants	5 5
in Last 30 Years (1983-2012) New England Denver N.Y. Giants San Francisco.	5 5
in Last 30 Years (1983-2012) New England Denver N.Y. Giants San Francisco. Buffalo	5 5 5
in Last 30 Years (1983-2012) New England Denver N.Y. Giants San Francisco. Buffalo Pittsburgh	5 5 5 4
in Last 30 Years (1983-2012) New England Denver N.Y. Giants San Francisco. Buffalo	5 5 5 4

WHAT HAVE YOU DONE FOR ME LATELY?

Since the 2009 season, the Patriots have maintained their spot atop the NFL in terms of regular season winning percentage and regular season points scored. Since the beginning of the 2010 season, the Patriots have the NFL's highest winning percentage and have scored the most points in the NFL. Since 2011, the Patriots have the second-best winning percentage and have scored the most points.

HIGHEST WINNING PERCENTAGE SINCE 2009								
Team	W	L	Т	Pct.	PF	PA		
New England Patriots	49	15	0	.766	2015	1271		
Green Bay Packers	47	17	0	.734	1842	1232		
Atlanta Falcons	45	19	0	.703	1598	1262		
New Orleans Saints	44	20	0	.688	1902	1441		
Baltimore Ravens	43	21	0	.672	1524	1141		
Pittsburgh Steelers	41	23	0	.641	1404	1097		
San Francisco 49ers	38	25	1	.602	1412	1129		
Houston Texans	37	27	0	.578	1575	1369		
Indianapolis Colts	37	27	0	.578	1451	1512		
San Diego Chargers	37	27	0	578	1651	1369		

HIGHEST WINNING PERCENTAGE SINCE 2010

Team	W	L	Т	Pct.	PF	PA
New England Patriots	39	9	0	.813	1588	986
Atlanta Falcons	36	12	0	.750	1235	937
Green Bay Packers	36	12	0	.750	1381	935
Baltimore Ravens	34	14	0	.708	1133	880
Pittsburgh Steelers	32	16	0	.667	1036	773
New Orleans Saints	31	17	0	.646	1392	1100
San Francisco 49ers	30	17	1	.635	1082	848
Chicago Bears	29	19	0	.604	1062	904

HIGHEST WINNING PERCENTAGE SINCE 2011

Team	W	L	T	Pct.	PF	PA
Green Bay Packers	26	6	0	.813	993	695
New England Patriots	25	7	0	.781	1070	673
San Francisco 49ers	24	7	1	.766	777	502
Atlanta Falcons	23	9	0	.719	821	649
Baltimore Ravens	22	10	0	.688	776	610
Houston Texans	22	10	0	.688	797	609
Denver Broncos	21	11	0	.656	790	679

MOST POINTS SCORED SINCE 2009

Team	Points
New England Patriots	2015
New Orleans Saints	1902
Green Bay Packers	1842
San Diego Chargers	1651
New York Giants	1619
Atlanta Falcons	1598
Houston Texans	1575
Philadelphia Eagles	1544
Baltimore Ravens	1524
Dallas Cowboys	1500

MOST POINTS SCORED SINCE 2010

Team	Points
New England Patriots	1588
New Orleans Saints	1392
Green Bay Packers	1381
Atlanta Falcons	1235
New York Giants	1217
Detroit Lions	1208
San Diego Chargers	1197
Houston Texans	1187

MOST POINTS SCORED SINCE 2011

Team	Points
New England Patriots	1070
New Orleans Saints	1008
Green Bay Packers	993
Detroit Lions	846
New York Giants	823
Atlanta Falcons	821
Houston Texans	797



INSIDE THE NUMBERS

BY THE NUMBERS

3

The number of interceptions in the end zone by DB Devin McCourty in 2012. He led the team with five interceptions. It is the second time in three years that he has led the team in interceptions.

3

The Patriots own the top three totals in NFL history for most ball control plays from scrimmage with 1,199 in 1994, 1,191 in 2012 and 1,187 in 1995.

5

Linebacker Jerod Mayo has led the Patriots in tackles in each of the last five seasons, amassing 648 tackles over that five-year span.

q

The number of fumble recoveries by Rob Ninkovich over the last three years (2010-12), the most of any player in the NFL. Brian Urlacher and Vince Wilfork are second with seven.

9

The Patriots will be opening the season against Buffalo for the 9^{th} time in team history and for the first time since a 25-24 win vs. Buffalo in the 2009 season opener.

10

The number of Rob Gronkowski's receptions in 2012 that did not result in a first down. Gronkowski generated 45 first downs on 55 receptions for an 81.8% first down rate, trailing only Buffalo's Scott Chandler among tight ends with at least 40 receptions.

12

The Patriots enter the season having compiled a winning record in 12 consecutive seasons and are the third team in NFL history to have 12 straight winning seasons since the 1970 merger.

13.1

Julian Edelman has a 13.1 punt return average on 72 returns. He needs three more punt returns to reach the NFL qualifying number (75) to statistically become the NFL's all-time punt return leader in average. The NFL's all-time leader is George McAfee with a 12.8-yard average.

14

The Patriots have 14 rookies on their roster, including 7 draftees and 7 undrafted free agents.

18

Eighteen players on the Patriots 52-man roster entered the NFL as undrafted free agents.

19

Including the 14 rookies, there are five new veterans on the team for a total of 19 new faces on the 2013 Patriots roster.

27

The Patriots have forced a turnover in 27 straight games, dating back to 2011, and including all 16 games of 2012. The last team to have at least one forced turnover in all 16 regular season games was the 2010 Atlanta Falcons.

48.7

The Patriots led the NFL with by converting on 110 of 226 third down attempts for a 48.7 conversation percentage. Atlanta was second with a 45.1 rate.

1,379

The number of total snaps by Ryan Wendell in 2012 (1,231 offense and 148 on special teams), to lead the NFL.

TOM BRADY BY THE NUMBERS

5

Brady is tied with John Elway as the only quarterback to lead his team to five conference titles. Brady needs to play in one more Super Bowl to match DL Mike Lodish, who played in six (4 with Buffalo and two with Denver).

7

The number of 12-win seasons that Brady has guided the Patriots to during his career, second only to Peyton Manning's 9.

TOM BRADY BY THE NUMBERS (continued)

10

The number of division championships by Tom Brady, surpassing the nine division titles by Joe Montana and Peyton Manning for an NFL record.

48

The number of consecutive games that Brady has thrown at least one touchdown pass, the longest active streak in the NFL and the second longest streak behind Drew Brees (54).

53

The number of regular season 300-yard passing games by Tom Brady, a team record.

95.7

The percent of quarterback keepers converted by Brady (88 of 92) for first downs (66-of-68 on 3^{rd} -and-2 or less and 22 of 24 on 4^{th} -and-2 or less).

107

The number of times that Brady has thrown two or more touchdowns in a game. The Patriots are 91-16 (.850) when he throws for two or more touchdowns.

5,949

Tom Brady leads the NFL with 5,949 passing yards in the postseason.

THE KRAFT ERA

3

The numr of Super Bowl championships the Patriots have won since Robert Kraft purchased the team in 1994. That mark is the highest total in the NFL over that span. Only Denver (2; 1997 and 1998), Pittsburgh (2; 2005 and 2008) and the NY Giants (2: 2007 and 2011) have won multiple Super Bowl titles since 1994.

6

The number of conference championships the Patriots have won since Robert Kraft purchased the team in 1994. That mark is the highest total in the NFL over that span. Pittsburgh is second with four conference titles since 1994.

12

The number of division championships won by the Patriots since Kraft purchased the team in 1994.

14

The number of playoff seasons earned by the Patriots in the 19 seasons since Robert Kraft purchased the team.

31

The number of playoff games the Patriots have appeared in since 1994, the most in the NFL. Green Bay has the second most with 28.

206

The number of consecutive home games that have been sold out, including all playoff and preseason games dating back to the 1994 season opener.

225

The number of games the Patriots have won since Robert Kraft purchased the franchise in 1994. Prior to Kraft's ownership, the team had won 225 total games in its entire history from 1960-93.

THE BELICHICK ERA

4

Bill Belichick is the first coach to lead his team to four 500-point seasons (2007, 2010, 2011, 2012).

5

The number of wins Bill Belichick needs to pass Chuck Noll for fifth all-time in career wins as a head coach. Belichick currently has 205 victories, while Noll finished his career with 209 wins.

LO

The number of 11-win seasons by Bill Belichick, tied with Tom Landry for second to Don Shula's 13.

24.6

In Bill Belichick's head coaching career, his teams have scored an average of 24.6 points per game, the highest total among head coaches with at least 200 games.



BILL BELICHICK NEWS & NOTES

THE HEAD COACH

19th season as head coach • 39th NFL season

Overall Record: 205-109 (.653) **Regular Season:** 187-101 (.649)

Postseason: 18-8 (.692)

With Patriots overall (2000-13): 168-64 (.724) Super Bowl Titles: 5 (86, 90, 01, 03, 04) Conf. Titles: 8 (86, 90, 96, 01, 03, 04, 07, 11) **Division Titles**: 17 (75, 78, 86, 89, 90, 96, 98,



IFW FNGI AND PATRII

01, 03, 04, 05, 06, 07, 09, 10, 11, 12) Bill Belichick is the only head coach in NFL history to win three Super Bowl titles in a four-year span. He has won more regular season games (123) and more games overall (136) during a 10year stretch (2002-2011) than any other coach in NFL History. In the 2007 season, Belichick led the Patriots to the fourth undefeated and untied regular season in NFL history and the first since the NFL established a 16-game schedule in 1978.

BELICHICK EXTENDS STREAK TO 12TH STRAIGHT **WINNING RECORD IN 2012**

Bill Belichick has led the Patriots to a winning record for 12 consecutive seasons (2001-2012). The only other NFL coach to have at least 10 consecutive winning seasons with one team since the 1970 merger was Tom Landry, who led the Dallas Cowboys to 16 consecutive winning seasons (1970-1985).

BELICHICK ADDS TO HIS RECORD WITH 10 STRAIGHT SEASONS OF 10 WINS

Bill Belichick has coached the Patriots to 10 straight seasons with 10 or more wins, adding to his NFL record streak. Last season, Belichick became the first coach in NFL history with nine straight seasons with at least 10 victories.

BELICHICK FIRST IN NFL HISTORY WITH 13-PLUS WINS IN FIVE DIFFERENT SEASONS

Bill Belichick is the first head coach in NFL history with 13 or more wins in five different seasons.

2003	14-2
2004	14-2
2007	16-0
2010	14-2
2011	13-3

BELICHICK REACHES 200 WINS

Bill Belichick reached his 200th career win in the Patriots' 49-19 win at the Jets (11/22/12) to become the eighth NFL coach with 200 career victories and the fourth fastest to do so.

MOST WINS NFL COACHES Games to Reach 200 **Head Coach** Team(s) Record Don Shula BAL, MIA 347-173-6 George Halas Chicago 287 324-151-31 Tom Landry Dallas 325 270-178-6 Curly Lambeau GB,Cards, WAS 300 229-134-22 Chuck Noll Pittsburgh 347 209-156-1 **Bill Belichick** CLE, NE 307 205-109-0 M. Schottenheimer CLE, KC, WAS, SD 339 205-139-1 Dan Reeves DEN, NYG, ATL 373 201-174-2 Chuck Knox LAR, BUF, SEA 193-158-1 10. Bill Parcells NYG,NE,NYJ,DAL 183-138-1 11. Mike Holmgren GB, SEA 174-122-0 Washington 171-101-0 12. Joe Gibbs CLF. CIN 170-108-6 13. Paul Brown

ELITE COMPANY

Bill Belichick is one of nine NFL head coaches to win three or more championships since the league began postseason play in 1933, but the only one to win three in four years. Belichick joined an exclusive club in which each of the eight other members has been enshrined in the Pro Football Hall of Fame. **HEAD COACHES WITH THREE OR MORE NFL TITLES** (Listed alphabetically)

Head Coach	Championship Team(s)
Bill Belichick	Patriots (SB XXXVI, XXXVIII, XXXIX)
Paul Brown	Cleveland Browns (1950, 54, 55)
Weeb Ewbank	Baltimore Colts, New York Jets (1958, 59 SB III)
Joe Gibbs	Washington Redskins (SB XVII, XXII, XXVI)
George Halas	Chicago Bears (1921, 33, 40, 41, 46, 63)
Curly Lambeau	Green Bay Packers (1929, 30, 31, 36, 39, 44)
Vince Lombardi	Green Bay Packers (1961, 62, 65, SB I, II)
Chuck Noll	Pittsburgh Steelers (Super Bowl IX, X, XIII, XIV)
Bill Walsh	San Francisco 49ers (Super Bowl XVI, XIX, XXIII

BELICHICK'S PATRIOTS RENAISSANCE

Once Head Coach Bill Belichick implemented his coaching design on the Patriots, his approach has given him the best record of any NFL head coach who has coached over 40 games since 2001 (including the postseason).

NFL COACHÉS' RECORDS SINCE 2001

Coach	Team	W	L	T	Pct.
Bill Belichick	NE	163	53	0	.755
Tony Dungy	TB/IND	101	41	0	.711
John Harbaugh	BAL	62	30	0	.674
Mike Smith	ATL	57	28	0	.671
Mike Tomlin	PIT	68	36	0	.654

AMONG THE GREATS

Bill Belichick has recorded 205 career wins, which ranks 6th alltime in NFL history. Belichick owns a career winning percentage of .653, which is third all-time, behind George Halas (.682) and Don Shula (.667).

TOP WINNING PERCENTAGE AMONG HEAD COACHES WITH AT LEAST 160 WINS (INCL. POSTSEASON)

Head Coach	Team(s)	Years	W	L	Т	Pct.
George Halas	CHI	1920-29,33-41,46-55,58-67	324	151	31	.682
Don Shula	BAL/MIA	1963-95	347	173	6	.667
Bill Belichick	CLE/NE	1991-95,00-12	205	109	0	.653
Curly Lambeau	GB/CHI/WAS	1921-53	229	134	22	.630
NOTE: Winning percentage calculated using current NEL rules, counting a tie as a half-win, half-loss						

SUPER SUCCESS

Bill Belichick is one of just four head coaches to win three Super Bowl championships. Belichick is the only coach to win three Super Bowls in the post-1993 salary cap era.

MOST SUPER BOWL VICTORIES

Head Coach	Team	Titles	Seasons		
Chuck Noll	PIT	4	1974, 1975, 1978, 1979		
Bill Belichick	NE	3	2001, 2003, 2004		
Joe Gibbs	WAS	3	1982, 1987, 1991		
Bill Walsh	SF	3	1981, 1984, 1988		
NOTE: Sorted by most recent championship. Super Bowls have determined NFL champion since 1					

PLAYOFF SUCCESS

MOST PLAYOFF WINS BY AN NFL HEAD COACH

	Coach	Team(s)	Wins		
	Tom Landry	.Dallas Cowboys	20		
	Don Shula	.Baltimore Colts, Miami Dolphins	19		
	Bill Belichick	.Cleveland Browns, New England	Patriots18		
	Joe Gibbs	Washington Redskins	17		
	Chuck Noll	Pittshurah Steelers	16		



BILL BELICHICK NEWS & NOTES

POSTSEASON PROWESS							
BEST POSTSEASON RECORDS IN NFL HISTORY (minimum of 10 games)							
Head Coach	Team(s)	W	L	Pct.			
Vince Lombardi	GB/WAS	9	1	.900			
Tom Flores	Oakland	8	3	.727			
Bill Walsh	San Francisco	10	4	.714			
Joe Gibbs	Washington	17	7	.708			
Bill Belichick	CLE/NE	18	8	.692			
John Harbaugh	Baltimore	9	4	.692			
Jimmy Johnson	DAL/MIA	9	4	.692			

BELICHICK IS GOOD IN DECEMBER

Bill Belichick is 47-8 (.855) in December with New England, the best record in December among head coaches with one team in NFL history (min. 25 games). George Seifert is second (27-6, .818).

BELICHICK NAMED COACH OF THE YEAR 3 TIMES

The Associated Press named Bill Belichick the NFL's Coach of the Year in 2010. It was the third time that Belichick earned the honor. He was also named Coach of the Year following the 2003 and 2007 seasons. Belichick joins Don Shula (4-time winner) and Chuck Knox as the only three-time winners.

BELICHICK FIRST WITH 14 WINS IN FOUR SEASONS

Bill Belichick guided the Patriots to an NFL-best 14-2 record in 2010. Belichick is the first head coach ever to win at least 14 regular-season games in four separate seasons. Only four other coaches — San Francisco's George Seifert (3), Washington's Joe Gibbs (2), Chicago's Mike Ditka (2) and Miami's Don Shula (2) — have more than one 14-win season.

BELICHICK FIRST HEAD COACH IN NFL HISTORY TO LEAD A TEAM TO THREE STRAIGHT 500-POINT SEASONS

Bill Belichick is the first head coach in NFL history to lead a team to three straight 500-point seasons (2010-2012). The Patriots are the first franchise in NFL history to score 500 or more points in four seasons (2007-589, 2010-518, 2011-513 and 2012-557). St. Louis is the only other team to have done it three times (1999-526, 2000-540, 2001-503).

BELICHICK HAS BEEN A PART OF EIGHT SUPER BOWLS DURING HIS CAREER

Belichick has been a part of eight Super Bowls as an assistant coach and head coach, the most in NFL history.

Most Super Bowl Appearances as a head coach or assistant

Head Coach	Super Bowls
Bill Belichick	8 (five as a head coach)
Dan Reeves	7 (four as a head coach)
Don Shula	6 (six as a head coach)
Tom Landry	5 (five as a head coach)
Chuck Knoll	5 (four as a head coach)
Marv Levy	5 (four as a head coach)







BRADY'S CAREER NOTES

RECORDING SUCCESS

Tom Brady has quarterbacked the Patriots to victories in 136 of his 175 career regular-season starts, compiling a .777 winning percentage and giving him the best record of any quarterback in the Super Bowl era (since 1966). Brady reached 125 career wins in the fewest starts among quarterbacks in NFL history.



TOP WINNING PERCENTAGES IN SUPER BOWL ERA

(Since 1966, Minimum 50 Starts, Regular Season Only)

<u>Player</u>	Team(s)	Years	W	L	T	Pct.
Tom Brady	NE	2000-12	136	39	0	.777
Roger Staubach	DAL	1969-79	85	29	0	.746
Joe Montana	SF/KC	1979-94	117	47	0	.713

ACTIVE QUARTERBACKS WINNING PERCENTAGE

Minimum 32 Starts (two full seasons), Regular Season Only

Quarterback	Team(s)	ŵ	<u> </u>	T	Pct.
Tom Brady	NE	136	39	0	.777
Matt Ryan	ATL	56	22	0	.718
Ben Roethlisberger	PIT	87	39	0	.690
Peyton Manning	IND/DEN	154	70	0	.688
Joe Flacco	BAL	54	26	0	.675
Aaron Rodgers	GB	52	26	0	.667
Philip Rivers	SD	70	42	0	.625

MOST CAREER WINS AS A STARTER

(Regular season only) Bold Indicates active players

Rk	Name	w	<u> </u>	Т	Pct.
1.	Brett Favre	186	112	0	.624
2.	Peyton Manning	g 154	70	0	.688
3.	John Elway	148	82	1	.643
4.	Dan Marino	147	93	0	.613
5.	Tom Brady	136	39	0	.777
6.	Fran Tarkenton	124	109	6	.531
7.	Johnny Unitas	119	64	4	.647
8.	Joe Montana	117	47	0	.713
9.	Terry Bradshaw	107	51	0	.677
10.	Warren Moon	102	101	0	.510

BRADY IS ONE OF FIVE TO AVERAGE AT LEAST 250 YARDS PER GAME

Brady is one of five NFL quarterbacks to average 250 or more yards per game.

NFL RECORD FOR MOST PASSING YARDS PER GAME

Player	Team	Yards/Game
Drew Brees	SD/NO	270.1
Peyton Manning	IND/DEN	265.6
Kurt Warner	STL/ARI	260.8
Dan Marino	Miami	253.6
Tom Brady	Patriots	253.1

BRADY AND BRESS ARE THE ONLY TWO QBS TO AVG. 300-YARDS PER GAME IN THREE SEASONS

Brady averaged 301.7 yards per game in 2012. Brady (300.4 in 2007 and 327.2 in 2011) joins Drew Brees as the first NFL players to average 300 yards per game in three seasons.

NFL RECORD FOR MOST SEASONS AVERAGING 300 OR MORE YARDS PER GAME

	HOKE TAKES I EK GAM
3	Tom Brady (2012, 2011, 2007)
3	Drew Brees (2012, 2011, 2008)

2 Dan Fouts (1982, 1981)

BRADY IS ONE OF TWO WITH 35 TDS IN THREE DIFFERENT SEASONS

Brady is the second NFL player to have at least 35 touchdowns in three different seasons.

QBS WITH THE MOST 35+ PASSING TOUCHDOWNS IN NFL HISTORY

Player 35+TD Pass Seasons

Tom Brady 3 (50 in 2007, 36 in 2010 and 39 in 2011)Brett Favre **3 (38 in 1995, 39 in 1996 and 35 in 1997)**

BRADY REACHES 3,000 PASSING YARDS FOR 10TH TIME

Brady (4,827) went over 3,000 passing yards on the season for the 10^{th} time in his career. Brady entered the Jets game (11/22/12) needing 24 yards to reach 3,000 yards and reached 3,000 yards on a 28-yard pass in the first quarter. He is one of six NFL players with at least 10 3,000-yard seasons.

NFL RECORD FOR MOST 3,000-YARD SEASONS

- 18 Brett Favre
- 14 Peyton Manning
- 13 Dan Marino
- 12 John Elway
- 10 Tom Brady
- 10 Drew Brees

BRADY REACHES 30 TDS FOR FOURTH TIME

Tom Brady finished with 34 passing touchdowns for his third straight 30-touchdown season. Brady now has four 30-touchdown seasons overall after throwing for an NFL-leading 36 in 2010, 39 in 2011 and an NFL-record 50 in 2007. The only other Patriots quarterback to have a 30-touchdown season was Vito "Babe" Parilli in 1964 when he led the AFL with 31. Brady is the fourth quarterback in NFL history to have 30 or more touchdown passes in at least four seasons and the third quarterback in NFL history with three or more straight seasons with 30 or more touchdowns.

MOST SEASONS WITH 30-PLUS TOUCHDOWN PASSES

Brett Favre 9
Peyton Manning 7
Drew Brees 5
Tom Brady 4
Dan Marino 4
Aaron Rodgers 3
Kurt Warner 3

THREE OR MORE STRAIGHT 30 TOUCHDOWN SEASONS

Brett Favre 5 (1994-98)
Drew Brees 5 (2008-2012)
Tom Brady 3 (2010-2012)
Dan Marino 3 (1984-86)

BRADY BECOMES SECOND PLAYER WITH TWO OR MORE SEASONS OF 39-PLUS TDS

Brady finished the 2011 season with 39 touchdown passes, marking the second highest total of his career, trailing the NFL-record of 50 he had in 2007. Brady joins Dan Marino, Drew Brees and Aaron Rodgers as the only players in NFL history with at least two different seasons with 39 or more touchdown passes.

Players with the Most Touchdown Passes in a single season in NFL history

Player	Team	Season	TDs
Tom Brady	Patriots	2007	50
Peyton Manning	Indianapolis	2004	49
Dan Marino	Miami	1984	48
Drew Brees	New Orleans	2011	46
Aaron Rodgers	Green Bay	2011	45
Dan Marino	Miami	1986	44
Drew Brees	New Orleans	2012	43
Matthew Stafford	Detroit	2011	41
Kurt Warner	St. Louis	1999	41
Aaron Rodgers	Green Bay	2012	39
Tom Brady	Patriots	2011	39
Daunte Culpepper	Minnesota	2004	39
Brett Favre	Green Bay	1996	39



BRADY HAS 18 CAREER 4-TD GAMES

Brady has thrown four or more touchdowns in a game 18 times with 14 four-touchdown games, two five-touchdown games and two six-touchdown games.

Most Games with 4+ Touchdown Passes PLAYER 4+ TD Games

PLATER 4+	שטו
1. Brett Favre	23
Peyton Manning	22
3. Dan Marino	21
4. Drew Brees	20
5. Tom Brady	18
5. Johnny Unitas	17

Most Games with 4 TDs and No Interceptions

PLATER	Gailles
1. Tom Brady	14
2. Drew Brees	12
Brett Favre	12
4. Peyton Manning	10

BRADY IS ONE OF FIVE NFL PLAYERS WITH AT LEAST TWO GAMES WITH 6 TDS OR MORE

Brady has thrown six touchdowns in a game two times and is one of five NFL players to have thrown at least six touchdowns in a game two times. Brady threw six touchdowns at Miami (10/21/07) and vs. Tennessee (10/18/09).

NFL Players with at least two 6+ TD Games

PLAYER	6+ TD Games
George Blanda	2 games with 7 touchdowns
Y.A. Tittle	1 game with 7 and one with 6 TDs
Tom Brady	2 6 TD games
Peyton Manning	2 6 TD games
Charley Johnson	2 6 TD games

BRADY PASSED UNITAS FOR SECOND LONGEST TOUCHDOWN STREAK

Brady moved past Johnny Unitas (47) and has now thrown at least one touchdown in 48 regular season games for the second longest touchdown streak in NFL history, behind Drew Brees (54).

MOST CONSECUTIVE GAMES, TOUCHDOWN PASSES

BRADY TIED NFL MARK WITH 13 STRAIGHT GAMES WITH TWO OR MORE TOUCHDOWNS

Brady threw for one touchdown against the Jets (10/9/11), snapping his streak of 13 straight games with two or more touchdown passes. Brady's streak of 13 straight games with two or more touchdowns is tied with Peyton Manning's 2004 total and Aaron Rodgers' 2011 total for the longest such streak in NFL history.

BRADY IS PATRIOTS ALL-TIME LEADING PASSER

PATRIOTS ALL-TIME LEADING PASSERS

Player	YEARS	ATT	COMP	YARDS
Tom Brady	2000-12	5,958	3,798	44,806
Drew Bledsoe	1993-01	4,518	2,544	29,657
Steve Grogan	1975-90	3,593	1,879	26,886

MOST CAREER TOUCHDOWN PASSES

MOST TOUCHDOWNS CAREER

(regular season only) Bold indicates active players

Rank	Name	<u>Touchdowns</u>
1.	Brett Favre	508
2.	Peyton Mannin	ıg 436
3.	Dan Marino	420
4.	Fran Tarkenton	342
5.	Tom Brady	334
6.	Drew Brees	324
7.	John Elway	300
8.	Warren Moon	291
9.	Johnny Unitas	290
10.	Vinny Testaverde	e 275

BRADY GOES OVER 300 YARDS FOR THE 53rd TIME IN HIS CAREER

Brady had his 53rd NFL game with 300 or more yards passing vs. San Francisco (12/16/12), and his 8^{th} of the 2012 season, and ranks third among active NFL quarterbacks, behind NFL-leader Peyton Manning (72) and Drew Brees (67). The Patriots are 43-10 when Brady throws for 300 or more yards.

NFL QUARTERBACK 300-YARD GAMES (*ACTIVE)

Player 300-Yard Games Peyton Manning* 72 Drew Brees* 67 Dan Marino 63 Brett Favre 62 Tom Brady* 53 Kurt Warner 52

 Tom Brady*
 53

 Kurt Warner
 52

 Dan Fouts
 51

 Warren Moon
 49

 Tony Romo
 40

Brady had a career-best 11 300-yard games in the 2011 season, which is the second most 300-yard games in a single season. The NFL record for most 300-yard games in a season was set by Drew Brees in 2011 with 13.

ТОМ В	RADY'S RECO	RD AS A STA	RTER
	Reg. Season	Playoffs	Total
Overall:	136-39	17-7	153-46
Home:	75-13	11-3 .	86-16
Road:	61-26	6-4* .	67-30*
By Yardage Tota	I		
Less than 200:	29-13	3-1 .	32-14
200-299:	64-16	10-4 .	74-20
300 or more:	43-10	4-2 .	47-12
Other Records			
On Artificial Turf:	73-11	7-5 .	80-16
Temp. Below 40:	29-4	10-2 .	39-6
	ater:54-10		
Leading at Halftir	ne: 105-11	12-4 .	117-15
	trs:113-8		
	8-1		
	00.0: 79-5		
	Bowls at neutral sites		

BRADY SET NFL RECORD FOR LONGEST HOME WINNING STREAK

Tom Brady set an NFL record for most consecutive home wins as a starting quarterback with his 26^{th} straight win in a regular-season home start following the 45-3 win against the Jets (12/06/10) and extended his streak to 31 before it ended with a 24-20 loss against the New York Giants (11/6/11).

MOST CONSECUTIVE REGULAR-SEASON HOME GAMES WON AS A

	STARTING QUATERDACKI					
Player	Team	Years	Streak			
Tom Brady	NE	2006-11	31			
Brett Favre	GB	1995-98	25			
John Elway	DEN	1996-98	22			
Bob Griese	MIA	1971-74	20			
Randall Cunningham	PHT	1990-94	20			



TOP QB HOME STARTING RECORDS (MIN. 50 STARTS) SINCE 1970 MERGER (includes postseason)

Player	Team(s)		L	T	Pct.
Tom Brady	NE	86	16	0	.843
Terry Bradshaw	PIT	75	14	0	.843
John Elway	DEN	104	25	0	.806

BRADY'S COMEBACKS

Brady has engineered 35 career game-winning performances to lead his team to a victory from a fourth-quarter deficit or tie.

Time RemainingPassing Statistics^

Date	Onn .	Score	in Reg.	A++	Cmn	Yds	TD	Int	Final
	Opp. NYJ	23-26	1:37	9	Cmp 13	95			
10/21/12							0	0	(ot) 29-26
01/22/12	BAL*	16-20	15:00	6	3	20	0	1	23-20
12/24/11	MIA	17-17	15:00	11	8	120	0	0	27-24
10/16/11	DAL	13-16	5:13	9	11	87	1	0	20-16
12/19/10	GB	21-27	13:49	6	5	82	1	0	31-27
10/17/10	BAL	10-20	14:53	24	16	156	1	1	(ot) 23-20
09/14/09	BUF	13-24	5:32	13	11	112	2	0	25-24
12/29/07 at		23-28	15:00	12	8	130	1	0	38-35
12/03/07 at		17-24	14:25	17	7	113	1	0	27-24
11/25/07	PHI	24-28	15:00	16	11	109	0	0	31-28
11/04/07 at	IND	10-20	9:42	10	8	144	2	0	24-20
01/14/07 at	t SD*	13-21	8:35	14	9	122	1	1	24-21
12/03/06	DET	13-21	13:07	15	14	101	0	0	28-21
11/26/06	CHI	10-10	14:46	7	6	98	1	0	17-13
11/13/05 at	t MIA	15-16	2:53	2	2	76	1	0	23-16
10/30/05	BUF	7-16	10:07	4	4	69	0	0	21-16
10/09/05 at	t ATL	28-28	3:52	2	2	17	0	0	31-28
09/25/05 at	t PIT	10-13	14:19	12	12	167	0	0	23-20
02/06/05	PHI**	14-14	15:00	4	2	33	0	0	24-21
10/03/04 at	BUF	17-17	15:00	4	2	8	1	0	31-17
02/01/04	CAR**	29-29	1:08	5	4	47	0	0	32-29
01/10/04	TEN*	14-14	15:00	11	6	27	0	0	17-14
11/30/03 at	: IND	31-31	10:21	6	3	31	1	0	38-34
11/23/03 at		13-20	3:11	14	10	133	1	0	(ot) 23-20
11/03/03 at		23-26	2:51	4	5	58	1	0	30-26
10/19/03 at		13-13	15:00	10	7	147	1	Ō	(ot) 19-13
10/05/03	TEN	24-27	4:40	1	1	15	0	Ō	38-30
12/29/02	MIA	13-24	4:59	13	8	69	1	0	(ot) 27-24
11/10/02 at		19-30	5:16	14	9	116	2	Ö	33-30
09/22/02	KC	38-38	0:00	5	4	46	0	0	(ot) 41-38
02/03/02	STL**	17-17	1:21	8	5	53	0	0	20-17
01/19/02	OAK*	3-13	15:00	27	20	138	0	0	(ot) 16-13
12/16/01 at		6-9	5:57	13	9	116	0	0	(ot) 12-9
12/02/01 at		14-16	15:00	7	6	56	0	0	17-16
10/14/01	SD	16-26	8:48	18	13	130	1	0	(ot) 29-26
	from the time						-		

BRADY HAS 26 COMEBACK DRIVES WHEN TRAILING IN THE FOURTH QUARTER

Brady has 26 comeback drives when trailing in the fourth quarter. His 26 comeback wins are the sixth most in NFL history.

		Fourth Quarter
<u>Player</u>	Teams	Comeback Drives
1. John Elway	Denver	43
2. Peyton Manning	Indy/Denver	38
3. Dan Marino	Miami	37
4. Joe Montana	SF/KC	31
Brett Favre	GB/NYJ/MIN	28
6. Tom Brady	Patriots	26

BRADY IN THE POSTSEASON

NFL ALL-TIME LEADERS / PLAYOFF VICTORIES AS STARTING

	QUARTERBACK					
Player	Team(s)	Playoff Wins				
Tom Brady	New England	17				
Joe Montana	S.F./K.C.	16				
Terry Bradshaw	Pittsburgh	14				
John Elway	Denver	14				
Brett Favre	Green Bay/Minnesota	12				
Troy Aikman	Dallas	11				
Roger Staubach	Dallas	11				

QBs WITH 3 OR MORE SUPER BOWL VICTORIES

Quarterback	Team	Wins
Terry Bradshaw	PIT	4
Joe Montana	SF	4
Troy Aikman	DAL	3
Tom Brady	NE	3

BRADY IN THE POSTSEASON (CONTINUED)

PLAYERS WITH MULTIPLE SUPER BOWL MVP AWARDS

Player	Team	MVP
Joe Montana	SF	3
Terry Bradshaw	PIT	2
Tom Brady	NE	2
Bart Starr	GB	2
Eli Manning	NYG	2

BRADY GUIDES PATRIOTS TO 7TH 12-WIN SEASON

Tom Brady guided the Patriots to their 12th win in 2012. Since entering the NFL in 2000, Brady's teams have reached 12 regular-season wins in seven different seasons, second all-time, behind Peyton Manning.

Starting QBs with the most 12-win Regular Seasons in NFL History

Player	Season
Peyton Manning	9
Tom Brady	7
Brett Favre	6
John Elway	4
Jim Kelly	4

BRADY BECOMES THE 14TH PLAYER IN NFL HISTORY WITH 40,000 CAREER YARDS

Tom Brady (44,806 passing yards) entered the game at Tennessee (9/9/12) needing 21 yards to become the 14th player in NFL history with 40,000 career passing yards and reached the feat on a 28-yard pass to TE Rob Gronkowski in the first quarter.

BRADY HAS THIRD BEST QB RATING						
Quarterback	Years	Team(s)	Rating			
Aaron Rodgers	2005-2012	Green Bay	104.9			
Steve Young	1985-99	TB/SF	96.8			
Tom Brady	2000-2012	Patriots	96.6			
Peyton Manning	1998-2012	IND/DEN	95.7			

WINNINGEST COACH/QB TANDEM

Bill Belichick and Tom Brady have the best winning percentage among a head coach/starting quarterback tandem since the 1970 merger. The tandem's 136 wins are the most wins by any coach-QB tandem since the 1970 AFL-NFL merger.

WINNINGEST COACH/QB TANDEMS SINCE 1970

(Regular Season Only – by winning percentage)

Quarterback/Head Coach	Team	W	L	T	Pct.
Tom Brady/Bill Belichick	NE	136	39	0	.777
Ken Stabler/John Madden	OAK	60	19	1	.756
Jim McMahon/Mike Ditka	CHI	46	15	0	.754
Pevton Manning/Tony Dungy	IND	73	24	0	.753

WINNINGEST COACH/QB TANDEMS SINCE 1970

(Regular Season Only – by victories)

Quarterback/Head Coach	Team	W	L	Т	Pct.
Tom Brady/Bill Belichick	NE	136	39	0	.777
Dan Marino/Don Shula	MIA	116	68	0	.630
Terry Bradshaw/Chuck Noll	PIT	107	51	0	.601

BRADY SETS NFL RECORD FOR MOST PASS ATTEMPTS WITHOUT AN INTERCEPTION

Tom Brady extended his streak to 358 consecutive regular season pass attempts without an interception before throwing his first interception since Oct. 17, 2010 in the 2011 opener at Miami (9/1/11). Brady eclipsed Bernie Kosar's record of 308 pass attempts on Dec. 26, 2010 at Buffalo. He ended a streak of 201 pass attempts without an interception at Miami (12/2/12).

MOST CONSECUTIVE PASS ATTEMPTS WITHOUT AN INTERCEPTION

358	Tom Brady (Patriots)	2010-11
308	Bernie Kosar (Cleveland)	1990-91
294	Bart Starr (Green Bay)	1964-65
279	Jeff George (IND/ATL)	1993-94
277	Rich Gannon (Oakland)	2001
271	Jason Campbell (Washington)	2007-08



TOM BRADY EARNS 23rd AFC PLAYER OF THE WEEK HONOR; MOST IN NFL HISTORY

Tom Brady was named AFC Offensive Player of the Week by the National Football League for his performance in the Patriots' 42-14 victory over Houston (12/10/12). It was the 23rd time in his career, and third of the 2012 season, that Brady had received the AFC Offensive Player of the Week honor. He also earned the award following the Patriots' 52-28 win at Buffalo (9/30/12) and the 45-7 win at St. Louis (10/28/12). Brady is tied with Peyton Manning for the most Player of the Week awards earned by a player since the accolade was instituted in 1984.

THE PLAYERS WITH THE MOST CAREER PLAYER OF THE WEEK AWARDS

<u>Player</u>	Career	Team POW A	wards
Tom Brady	2000-present	Patriots	23
Peyton Manning	1998-present	Colts/Broncos	23
Dan Marino	1983-1999	Dolphins	18
Brett Favre	1991-2010	Packers, Jets, Vikings	16
John Elway	1983-1998	Broncos	15

BRADY IS FIFTH WITH FIVE 4,000-YARD SEASONS

Brady reached 4,000 yards passing for the fifth time in his career in 2012. Brady had 4,110 yards in 2005, 4,806 in 2007, 4,398 in 2009, 5,235 in 2011 and had 4,827 yards in 2012. He joins Dan Marino (6), Brett Favre (6), Drew Brees (7) and Peyton Manning (12) as the only players to have at least five seasons with 4,000 passing yards.

All-time 4,000-yard passing seasons

- 12 Peyton Manning
- 7 Drew Brees
- 6 Dan Marino
- 6 Brett Favre

5 Tom Brady

- 4 Warren Moon
- 4 Philip Rivers
- 4 Tony Romo

BRADY IS TIED FOR SECOND WITH MOST GAMES WITH 3 TDS AND NO INTERCEPTIONS

Player	Most Games with 3+ TD Passes and 0 Int.
Peyton Manning	38
Tom Brady	36
Brett Favre	36
Drew Brees	27
Dan Marino	18
Fran Tarkenton	18

BRADY SETS NFL RECORD WITH AT LEAST TWO TOUCHDOWNS AND NO INTERCEPTIONS

Tom Brady set an NFL record by throwing at least two touchdowns without an interception in each of the final nine games of the 2010 season. Brady passed Don Meredith's previous record of six straight games with two or more touchdowns and no interceptions (1965-66).

BRADY NOW HAS 9 GAMES WITH 300 YARDS, 4 TDS AND 0 INTERCEPTIONS

Tom Brady had his ninth NFL game with 300 yards, four touchdowns and no interceptions against St. Louis (10/28/12) to tie the NFL record with Drew Brees. Brees has since added another to take the NFL with 10 such games.

BRADY MOVES PAST DREW BLEDSOE INTO 9TH PLACE ON THE PASSING YARDS LIST

Brady (44,806) moved past Drew Bledsoe (44,611) into 9th place on the NFL's all-time passing list. Drew Brees is in 8th place with 45,919 passing yards.

BRADY MOVES INTO 8th FOR MOST PASS COMPLETIONS

Tom Brady (3,798) moved past Vinny Testaverde (3,787) into 8th place on the NFL's all-time completion list. Drew Bledsoe is in 7th place with 3,839 completions.



BRADY'S SEASON NOTES

BRADY REACHES 5,000 YARDS IN 2011

Brady set a franchise record with 5,235 passing yards in 2011 and joined Drew Brees (5,177 in 2012, 5,476 in 2011 and 5,069 in 2008), Dan Marino (5,084 in 1984) and Matthew Stafford (5,038 in 2011) as the only players in NFL history to reach 5,000 passing yards in a single season.

Most Passing Yards in a season

5,476	Drew Brees, New Orleans in 2011
5,235	Tom Brady, Patriots in 2011
5,177	Drew Brees, New Orleans in 2012
5,084	Dan Marino, Miami in 1984
5,069	Drew Brees, New Orleans in 2008
5,038	Matthew Stafford, Detroit in 2011

NFL RECORD FOR MOST PASSING YARDS PER GAME/SEASON Player Team Year Yards/Game

Player	ream	Year	<u> Yaras/Game</u>
Drew Brees	New Orleans	2011	342.3
Tom Brady	Patriots	2011	327.2

BRADY HAD CAREER HIGH WITH 4 RUSHING TDS IN 2012

Brady scored his career-high fourth rushing touchdown of the 2012 season vs. San Francisco (12/16/12). His previous best was in 2011 when he had three rushing touchdowns. He enters the 2013 season with 14 career rushing touchdowns.

BRADY THREW AT LEAST ONE TOUCHDOWN PASS IN ALL 16 GAMES IN 2012 FOR THE THIRD STRAIGHT SEASON

Since the NFL went to a 16-game season in 1978, Tom Brady is the only quarterback to have thrown for at least one touchdown pass in each game for three consecutive seasons. Since the NFL went to a 16-game season, only eight quarterbacks have thrown for at least one touchdown pass in each game. Brady and Peyton Manning were the only quarterbacks to do so in 2012.

OBS WITH A LEAST ONE TD PASS IN All 16 GAMES IN A SEASON

iom Brady (New England)	2010, 2011,
Drew Brees (New Orleans)	2010, 2011
Peyton Manning (Denver)	2012
Daunte Culpepper (Minnesota)	2004
Brett Favre (Green Bay)	2003
Kurt Warner (St. Louis)	1999
Dan Marino (Miami)	1984, 1986
Dave Kreig (Seattle)	1984

^{*16-}game schedule was instituted in 1978

BRADY IS ONE OF FOUR NFL QUARTERBACKS WITH AT LEAST TWO SEASONS OF 400 COMPLETIONS

Tom Brady completed 401 passes in 2011 and 2012 to become one of four NFL quarterbacks to have completed at least 400 passes in at least two seasons.

Player 400-COMPLETION SEASONS

Drew Brees 5 – 2007, 2008, 2010, 2011 and 2012

Tom Brady 2 – 2011 and 2012 Peyton Manning 2 – 2010 and 2012

Peyton Manning 2 – 2010 and 2012 Matthew Stafford 2 – 2011 and 2012





BRADY'S GAME NOTES

BRADY SETS FRANCHISE RECORD WITH 517 PASSING YARDS

Brady set a franchise record with 517 passing yards in the 2011 season-opener at Miami (9/12/11). The previous high was 426 yards by Drew Bledsoe vs. Minnesota on Nov. 13, 1994. Brady's previous best was 410 passing yards vs. Kansas City on Sept. 22, 2002. Brady is one of 14 NFL quarterbacks to throw for 500 yards or more. His 517 yards are the seventh highest in NFL history.

PLAYER	TEAM	500 YARD GAME
Norm Van Brocklin	LA Rams	554 yards in 1951
Matt Schaub	Houston	527 yards in 2012
Warren Moon	Houston Oilers	527 yards in 1990
Boomer Esiason	Arizona	522 yards in 1996
Dan Marino	Miami	521 yards in 1988
Matthew Stafford	Detroit	520 yards in 2011
Tom Brady	Patriots	517 yards in 2011

BRADY HAD 423 YARDS AS A FOLLOW-UP TO HIS 517 YARD PERFORMANCE IN MIAMI IN 2011

In the 2011 season opener in Miami (9/12/11), Brady threw for 517 yards. In Week 2 against San Diego (9/18/11), Brady became the first 500-yard passer to follow up his 500-yard performance by throwing for 400 or more yards. Before Brady's performance against the Chargers, only Drew Brees (2006) had followed-up a 500-yard game with 300 or more passing yards.

BRADY IS ONE OF SEVEN TO THROW FOR CONSECUTIVE 400-YARD GAMES

Brady is one of just seven NFL quarterbacks to have back-toback games with 400 or more passing yards. NFL RECORD FOR MOST CONSECUTIVE GAMES WITH 400 OR MORE YARDS

2 Tom Brady, 2011 (517, 423)

- 2 Cam Newton, Carolina, 2011 (422, 432
- 2 Matt Cassel, Patriots, 2008 (400, 415)
- 2 Billy Volek, Tennessee, 2004 (426, 492)
- 2 Phil Simms, NY Giants, 1985 (432, 513)
- 2 Dan Marino, Miami, 1984 (470, 404)
- 2 Dan Fouts, San Diego, 1982 (444, 435)

BRADY'S 443 YARDS AGAINST SF IN 2012 ARE SECOND HIGHEST OF HIS CAREER

Tom Brady threw for 443 yards vs. San Francisco (12/16/12), marking the second highest single-game yardage total of his career. The game marked the fourth time in Brady's career that he has eclipsed the 400-yard mark.

MOST PASSING YARDS IN A GAME IN PATRIOTS HISTORY

Player	Date	Opp	Att	Cmp	Yds	TD	Int
Tom Brady	9/12/11	MIA	48	32	517	4	1
Tom Brady	12/16/12	SF	65	36	443	1	2
Drew Bledsoe	11/13/94	MIN	70	45	426	3	0
Drew Bledsoe	11/23/98	MIA	54	28	423	2	2
Tom Brady	9/18/11	SD	40	31	423	3	0

BRADY TIED NFL RECORD WITH THREE STRAIGHT GAMES WITH 30 COMPLETIONS IN 2011

Brady tied an NFL record with three straight games with 30 completions after completing 32 at Miami (9/12/11), 31 vs. San Diego (9/18/11) and 30 at Buffalo (9/25). He shares the record with Drew Brees (2011), Steve Young (1995), Rich Gannon (2002), Kurt Warner (2008) and Peyton Manning (2010). The most 30 completion games Brady has had in a season is five in 2007.

BRADY'S 65 PASS ATTEMPTS AGAINST SF ARE A CAREER-HIGH

Tom Brady's 65 passing attempts vs. San Francisco (12/16/12) are a career high, topping his 58 pass attempts at Seattle on Oct. 14, 2012. Brady's 65 attempts are the most in franchise history in a non-overtime game and are the second most in team history in any game, trailing only Drew Bledsoe's 70 attempts in an overtime win vs. Minnesota on Nov. 13, 1994. Brady's 65 pass attempts are the seventh most in NFL history and the most since Brian Griese had 67 for Tampa Bay at Chicago on Sept. 21, 2008 in overtime. It is the most in a non-overtime NFL game since Dec. 24, 2000 when the Jets Vinny Testaverde attempted 69 passes at Baltimore.

MOST PASSING ATTEMPTS IN A GAME IN PATRIOTS HISTORY

Player	Date	Opp	Att	Cmp	Yds	TD	Int
Drew Bledsoe	11/13/94	Min	70	45	426	3	0*
Tom Brady	12/16/12	SF	65	36	443	1	2
Drew Bledsoe	12/16/95	Pit	60	39	336	3	1
Steve Grogan	11/12/89	NO	59	27	283	1	1
Tom Brady	10/14/12	Sea	58	36	395	2	2
*Overtime							

BRADY HAS LED THE PATRIOTS TO FIVE 50-POINT GAMES

Brady and the Patriots knocked off Indianapolis 59-24 on Nov. 18,2012. The game marked the fifth time that New England scored at least 50 points in a game started by Brady, the second-most 50-point games by a starting QB in NFL history (Pro Football Hall of Famer Len Dawson has six.)

<u>Date</u>	Opponent	Score
10/28/07	vs. Washington	52-7
11/18/07	at Buffalo	56-10
10/18/09	vs. Tennessee	59-0
9/30/12	at Buffalo	52-28
11/18/12	vs. Indianapolis	59-24

BRADY HAS THROWN TWO 50-YARD PASSES IN THE SAME GAME SEVEN TIMES

Brady has thrown at least two 50-yard passes in the same game seven times in his career after completing an 83-yard touchdown pass to Shane Vereen and a 56-yard touchdown pass to Julian Edelman at the Jets on Nov. 22, 2012. His career best was when he had a 58-yard touchdown, a 58-yard pass and an 81-yard touchdown at Miami on Dec. 6, 2009.

BRADY'S GAMES WITH AT LEAST TWO 50-YARD PASSES

10/9/05 @ Atlanta

- 55t (3Q) Bethel Johnson

- 51 (1Q) Deion Branch

1/14/06 @ Denver *AFC Divisional Playoff Round

73 (4Q) Deion Branch

- 51 (2Q) Andre' Davis

12/31/06 @ Tennessee

62t (3Q) Reche Caldwell

52 (1Q) Corey Dillon

12/9/07 vs. Pittsburgh

- 63t (2Q) Randy Moss

56t (3Q) Jabar Gaffney >Flea-flicker w/R. Moss

11/15/09 @ Indianapolis

- 63t (2Q) Randy Moss

55 (1Q) Randy Moss

12/06/09 @Miami

- 58t (1Q) Randy Moss

58 (2Q) Wes Welker

81t (3Q) Sam Aiken

11/22/12 @NY Jets

83t (2Q) Shane Vereen

- 56t (2Q) Julian Edelman



QUARTERBACK CLASS OF 2000

Tom Brady was the seventh quarterback selected in the 2000 NFL Draft. The Patriots selected him in the sixth round with the 199th overall pick.

Quarterbacks taken in the 2000 NFL Draft

Rd	Pick	Player	Taken By
1	18	Chad Pennington	NY Jets
3	65	Giovanni Carmazzi	San Francisco
3	75	Chris Redman	Baltimore
5	163	Tee Martin	Pittsburgh
6	168	Marc Bulger	New Orleans
6	183	Spergon Wynn	Cleveland
6	199	Tom Brady	New England



WR DANNY AMENDOLA

DANNY AMENDOLA ON WEARING TROY BROWN'S JERSEY #80

When Danny Amendola joined the Patriots in the offseason, he was assigned jersey #80, the same number worn by Patriots" Hall of Fame member Troy Brown, who finished his career as the team's all-time leading receiver and is still the team's all-time leading punt returner.

Said Amendola on wearing Brown's jersey #80: "I talked to (Troy Brown) a little bit before I came here to camp," Amendola said. "I told him he's one of the greatest ever, and it's an honor to wear No. 80. I'm going to try to represent it the best I can."



RB BRANDON BOLDEN

BOLDEN HAS FIRST 100-YARD DAY AND FINISHES WITH AN 8.6-YARD AVERAGE

Rookie RB Brandon Bolden finished with 16 carries for 137 yards and an 8.6-yard average at Buffalo (9/30/12) with runs of 20 and 27 yards. His 8.6-yard average is tied for the third highest ever in a single game for the Patriots among running backs with at least 15 rushing attempts. He earned the FedEx Ground Player of the Week for his performance.

BOLDEN HAS FIRST 100-YARD DAY AND FINISHES WITH AN 8.6-YARD AVERAGE (continued)

Highest Rushing Average/Single Game (min. 15 rushing attempts)

<u>Player</u>	Average
Curtis Martin	9.6 (17-164 vs. Washington, Oct. 13, 1996)
Tony Collins	9.2 (23-212 vs. N.Y. Jets, Sept. 18, 1983)
Sammy Morris	8.6 (16-138 vs. Denver, Oct. 20, 2008)
Jim Nance	8.6 (17-146 at Houston, Dec. 11, 1966)
Brandon Bolden	8.6 (16-137 at Buffalo, Sept. 30, 2012)
Stevan Ridley	8.5 (15-127 at St. Louis, Oct. 28, 2012)

FOOTBALL RUNS IN BOLDEN'S FAMILY

Bolden's grandfather, Frank Pitts, played 10 years in the NFL (1965-74) as a receiver for Kansas City, Cleveland and Oakland. He was with Kansas City for two Super Bowls, losing Super Bowl I and winning Super Bowl IV. Said Bolden about his grandfather, "I remember being 6 years old, him popping in a highlight film of Super Bowl I and IV. I've seen that tape at least 500 times."

OL DAN CONNOLLY

DAN CONNOLLY HAS THE LONGEST KICKOFF RETURN EVER BY AN OFFENSIVE LINEMAN

Dan Connolly was named AFC Special Teams Player of the Week after he returned a kickoff 71 yards to the 4-yard line in the second quarter of the Patriots win vs. Green Bay on Dec. 19, 2010. According to the Elias Sports Bureau, it is the longest

kickoff return by an offensive lineman in NFL history. The run by Connolly topped the 48-yard touchdown return by Atlanta's Mal Snider in 1969. Previously, the longest kickoff return for a Patriots offensive lineman was a 27-yard return by G Stephen Neal on Nov. 30, 2008 vs. Pittsburgh. Connolly's previous best was a 16-yard return vs. Miami on Nov. 8, 2009.

WR JULIAN EDELMAN

JULIAN EDELMAN SETS FRANCHISE RECORD WITH A 94-YARD PUNT RETURN FOR A TOUCHDOWN

WR Julian Edelman set a franchise record with a 94-yard punt return for a touchdown in the second quarter vs. Miami (01/02/11). The previous longest punt return was an 89-yard touchdown return by Mike Haynes vs. Buffalo on Nov. 7, 1976. Edelman returned his second career punt for a touchdown vs. Kansas City on Nov. 21, 2011 with a 72-yard return. He was named AFC Special City. He second his third punt

return. He was named AFC Special Teams Player of the Week for his performance against Kansas City. He scored his third punt return for a touchdown with a 68-yarder vs. Indianapolis (11/18/12) to tie a franchise record.

Most Punt Return Touchdowns/Patriots Career

- 3 Julian Edelman
- 3 Troy Brown
- 3 Irving Fryar 2 Mike Haynes

EDELMAN SETS PATRIOTS RECORD FOR BEST PUNT RETURN AVERAGE IN A SEASON

Edelman has the two best punt return averages in a single season in New England history with a 15.3-yard punt return average in 2010 and a 15.5-yard punt return average in 2012. The previous best was a 14.8 punt return average by Mack Herron in 1974. In 2010, Edelman led the AFC and finished second in the NFL with a 15.3 punt return average. Chicago's Devin Hester led the NFL with a 17.1-yard average.

Patriots Best Punt Return Average/Season (min. 15 returns)

Player	PR Avg.	Year
Julian Edelman	15.5	2012
Julian Edelman	15.3	2010
Mack Herron	14.8	1974
Troy Brown	14.2	2001



EDELMAN HAS HIGHEST PUNT RETURN AVERAGE IN TEAM HISTORY

Edelman has returned 72 punts for 943 yards during his Patriots' career and is first in team history with a 13.1 average. The NFL all-time leader (min. of 75 returns) is 12.8 by George McAfee of Chicago (1940-41, 45-50) with 112 returns for 1,431 yards. Edelman needs three more returns to qualify for the all-time lead in NFL history.

HIGHEST PUNT RETURN AVERAGE, PATRIOTS CAREER (20 Returns)

Player	Punt Rt Avg.	Year
Julian Edelman	13.1	2009-12(72-943)
Mack Herron	12.0	1973-75 (74-888)
Carl Garrett	11.3	1969-72 (43-487)
Wes Welker	10.4	2007-12 (114-1,185)

HIGHEST PUNT RETURN AVERAGE IN THE NFL (75 Returns)

Player	Punt Rt Avg.	Year
George McAfee (Chicago)	12.8 (112-1,431)	(1940-41, 1945-150)
Jack Christiansen (Detroit)	12.7 (85-1,084)	(1951-58)
Claude Gibson (SD, OAK)	12.5 (110-1,381)	(1961-65)

EDELMAN IS FIRST PATRIOTS PLAYER WITH TWO PUNT RETURNS OF 40 YARDS IN THE SAME GAME

Edelman had a 68-yard punt that he returned for a touchdown and a 49-yard return vs. Indianapolis (11/18/12). He is the first player in team history with two punt returns of 40 or more yards in the same game. Troy Brown came close in 2000 when he had returns of 39 and 66 against Tampa Bay.

EDELMAN'S 47-YARD RUN IS THE LONGEST RUN BY A PATS WIDE RECEIVER

Edelman had a 47-yard run in the fourth quarter vs. Indianapolis (11/18/12). It was the longest run from scrimmage for the Patriots in 2012, topping Steven Ridley's 41-yard run against St. Louis in London on Oct. 28. It is the longest run ever by a Patriots receiver, topping Troy Brown's 35-yard run vs. Tampa Bay on Sept. 3, 2000. It is the longest run by a Patriots player since Sammy Morris had a 55-yard run on Dec. 27, 2009 vs. Jacksonville.

EDELMAN GOES FROM STANDOUT QB TO WR

Edelman began his college football career with a year at the College of San Mateo (Calif.) before transferring to Kent State where as a senior he completed 56% of his passes (153 of 275 passes for 1,820 yards) with 13 touchdowns. He was also the leading rusher, gaining 1,551 yards on 215 attempts (an average of 7.5 yards per carry) and scoring 13 touchdowns. His offensive numbers broke Kent State's single-season record for total offense set by Joshua Cribbs in 2003.

-

TE ROB GRONKOWSKI

GRONKOWSKI SETS NFL RECORD FOR RECEIVING YARDS BY A TIGHT END

Rob Gronkowski finished the 2011 season with 1,327 receiving yards, surpassing San Diego's Kellen Winslow's 1980 record of 1,290 receiving yards for most receiving yards in a season by a tight end. New Orleans' Jimmy Graham also broke Winslow's old record, but finished with 1,310 receiving yards, 17 shy of Gronkowski's new record.



Most Receiving Yards by Tight End in the NFL Player Yards **Year** Rob Gronkowski 1,327 2011 Jimmy Graham (NO) 1,310 2011 Kellen Winslow (SD) 1,290 1980 Tony Gonzalez (KC) 1,258 2004 Todd Christensen (Raiders) 1983 1,247 Jackie Smith (STL) 1,205 1967 Tony Gonzalez (KC) 1,203 2000 Pete Retzlaff (PHI) 1,190 1965 Ben Coates (NE) 1,174 1994

Most Receiving Yards by a Patriots Tight End

Player	Yards	Year
Rob Gronkowski	1,327	2011
Ben Coates	1,174	1994
Ben Coates	915	1995
Aaron Hernandez	910	2011
Marv Cook	808	1991
Don Hasselheck	808	1981

GRONKOWSKI SETS NFL RECORD FOR RECEIVING YARDS BY A TIGHT END (continued)

Most Receptions b	y a Patrio	ots Tight E
Player	Rec.	Year
Ben Coates	96	1994
Rob Gronkowski	90	2011
Ben Coates	84	1995
Marv Cook	82	1991
Aaron Hernandez	79	2011

GRONKOWSKI SETS NFL MARK FOR TOUCHDOWNS BY A TIGHT END IN A SEASON

Gronkowski set an NFL record for most touchdowns by a tight end with 18 overall touchdowns (17 receiving and 1 rushing). Gronkowski passed the old mark of 13 receiving touchdowns by Vernon Davis (SF in 2009) and Antonio Gates (SD in 2004). In addition to his 17 touchdown receptions, Gronkowski scored on a lateral in the third quarter vs. Indianapolis (12/4/11), credited as his first career rushing play.

MOST TOTAL TDs BY A TIGHT END IN A SINGLE NFL SEASON

TO	ROD Gronkowski	INE	2011	(17 pass, 1 rush)
13	Vernon Davis	SF	2009	(13 pass)
13	Antonio Gates	SD	2004	(13 pass)
MOST T	D RECEPTIONS BY A TI	GHT EN	D IN A SII	NGLE NFL SEASON
17	Rob Gronkowski		NE	2011
17 13	Rob Gronkowski Vernon Davis		NE SF	2011 2009



GRONKOWSKI SECOND PATRIOTS TIGHT END TO **REACH 1,000 YARDS**

Gronkowski became the second tight end in New England Patriots history to go over 1,000 receiving yards in 2011. He broke TE Ben Coates (1,174 yards in 1994) franchise record en route to his NFL tight end receiving record of 1,327 yards.

GRONKOWSKI BECOMES FIRST PATRIOTS TIGHT END TO RECORD A RUSHING TOUCHDOWN

Gronkowski scored a 2-yard touchdown on a lateral from Tom Brady in the third quarter vs. Indianapolis (12/4/11), becoming the first tight end in Patriots history to score a rushing touchdown. Gronkowski is the first NFL tight end to score a rushing touchdown since Tennessee's Bo Scaife had a 31-yard scoring run against Baltimore on Nov. 12, 2006. He is the first tight end since the 1970 merger to have two receiving touchdowns and a rushing touchdown in the same game.

LED AFC IN SCORING IN 2011; FIRST TIME THAT A TE HAS LED A CONFERENCE IN SCORING

Gronkowski led the AFC in scoring among non-kickers with 108 points in 2011 and finished second in the NFL to Philadelphia's LeSean McCoy, who had 120 points. It is the first time in NFL history that a tight end has led his conference in scoring and the first time a tight end has led the NFL in touchdown receptions (17).

GRONKOWSKI HAS THREE STRAIGHT 10-TD SEASONS

Gronkowski has three straight 10 touchdown seasons (10 in 2010, 18 in 2011 and 11 in 2012). Gronkowski joins Randy Moss (2007, 2008 and 2009) and Corey Dillon (2004, 2005, 2006) as the only Patriots with three straight 10-plus touchdown seasons and three 10-plus touchdown seasons overall.

CONSECUTIVE 10-PLUS TD SEASONS / PATRIOTS HISTORY

3 Rob Gronkowski - 2010, 2011, 2012 3 Randy Moss – 2007, 2008, 2009

- 3 Corey Dillon 2004, 2005, 2006
- 2 BenJarvus Green-Ellis 2010, 2011
- 2 Curtis Martin 1995, 1996

MOST 10-PLUS TOUCHDOWN SEASONS / PATRIOTS HISTORY

3 Rob Gronkowski – 2001, 2011, 2012 3 Randy Moss – 2007, 2008, 2009

- 3 Corey Dillon 2004, 2005, 2006 2 BenJarvus Green-Ellis - 2010, 2011
- 2 Curtis Martin 1995, 1996
- 2 Stanley Morgan 1979, 1986

GRONKOWSKI IS FIRST TIGHT END WITH THREE STRAIGHT 10-PLUS TOUCHDOWN SEASONS

Gronkowski had 11 touchdowns in 2012 and is the first tight end in NFL history to have three straight 10-plus touchdown seasons. CONSECUTIVE 10-PLUS TD SEASON BY A TE/NFL HISTORY

Rob Gronkowski 10 in 2010, 18 in 2011, 11 in 2012

Antonio Gates 13 in 2004 and 10 in 2005

GRONKOWSKI IS SECOND IN NFL HISTORY TO RUSH FOR A TD, CATCH A TD, RECORD A TACKLE AND RETURN A KICKOFF IN THE SAME SEASON

In 2011, Gronkowski became the second tight end in NFL history to rush for a touchdown, catch a touchdown, record a tackle and return a kickoff in the same season. Bo Scaife was the first to accomplish the feat in 2006 with Tennessee.

GRONKOWSKI REACHED 20 TDS IN FEWEST GAMES AMONG TES IN NFL HISTORY

Gronkowski reached the 20-touchdown mark in just 26 career games, the fewest games among tight ends in NFL history.

TES TO REACH 20 TD REC. IN THE FEWEST GAMES

Team	Games to 20 TD catches
Patriots	26
Chicago	31
San Diego	35
San Diego	37
	Patriots Chicago San Diego

GRONKOWSKI IS SECOND ON PATRIOTS LIST FOR TOUCHDOWNS BY A TIGHT END

Most Receiving Touchdowns by a Patriots Tight End

Player	TD	<u>Years</u>
Ben Coates	50	1991-99
Rob Gronkowski	38	2010-Present
Russ Francis	28	1975-80, 87-88
Ben Watson	20	2004-09

MOST TD CATCHES BY A PATS TIGHT END

MOST TD CATCHES IN A SEASON BY A PATRIOTS TE

Player	Year	Rec	Yds	Avg	Lg	TD
Rob Gronkowski	2011	90	1327	14.7	52t	17
Rob Gronkowski	2010	42	546	13	28	10
Ben Coates	1996	62	682	11	84t	9

Gronkowski finished the 2011 season with 90 receptions, posting the 13th season with 90 or more receptions by a tight end. New Orleans' Jimmy Graham (99) also eclipsed the 90-reception plateau in 2011.

GRONKOWSKI'S 18 OVERALL TDS ARE SECOND **MOST BY A PATRIOT IN A SEASON**

Gronkowski finished the 2011 season with 18 overall touchdowns (17 receiving, 1 rushing). His 18 overall touchdowns passed Curtis Martin (17 overall in 1996) for the second highest single-season total in Patriots history. Randy Moss had a franchise record 23 total touchdowns in 2007.

PATRIOTS RECORD BOOK / MOST TOUCHDOWNS IN A SEASON

<u>Player</u>	Season	TDs
Randy Moss	2007	23
Rob Gronkowski	2011	18
Curtis Martin	1996	17

GRONKOWSKI'S 38 TDS RECEPTIONS ARE THIRD **MOST IN FIRST THREE NFL SEASONS**

Most Touchdown Catches First Three NFL seasons

No.	<u>Player</u>
43	Randy Moss (Minnesota – 17, 11 and 15)
40	Jerry Rice (SF -3, 15 and 22)
38	Poh Gronkowski (10, 17 and 11)

Gronkowski has 38 touchdown receptions and 39 touchdowns overall in his first 43 NFL games since entering the NFL in 2010. The NFL record for most overall touchdowns in a player's first three NFL seasons is 47 by Barry Sanders (43 rushing and 4 receiving) and the record for most touchdown receptions in a player's first three NFL seasons is 43 by Randy Moss.



GRONKOWSKI COULD BECOME THE FASTEST TO 40 TOUCHDOWS

Gronkowski enters the 2013 season with 38 touchdown receptions in 43 regular season NFL games and has an opportunity to become the fastest to 40 touchdown receptions.

FASTEST TO 40 TOUCHDOWNS RECEIVING/ TIGHT END Player Games to 40 touchdown receptions

Antonio Gates (SD) 71 Games Jerry Smith (WAS) 76 Games Kellen Winslow SR. (SD) 92 Games Dallas Clark (IND) 96 Games Tony Gonzalez (KC) 101 Games

GRONKOWSKI: NFL TIGHT END RECORD OF SEVEN GAMES OF TWO OR MORE TDS IN 2011

Gronkowski's seven games with two or more touchdowns in 2011 are an NFL record for a tight end. Antonio Gates (San Diego in 2004) and Jerry Smith (Washington in 1967) each had four two-touchdown games. The NFL record for most two-plus touchdown reception games in a season is eight by Randy Moss with the Patriots in 2007. Gronkowski's is tied with Cris Carter (1995) and Jerry Rice (1987) for the second most games with two or more touchdowns in a single season. Gronkowski has 12 such games in his NFL career, including three in 2012.

MOST GAMES WITH 2+ TD RECEPTIONS/SEASON

8	Randy Moss (Patriots)	2007
7	Rob Gronkowski (Patriots)	2011
7	Cris Carter (Minnesota)	1995
7	Jerry Rice (San Francisco)	1987

GRONKOWSKI LEADS ALL NFL PLAYERS WITH 38 **TOUCHDOWN RECEPTIONS SINCE 2010**

Gronkowski's 38 touchdown receptions since the start of the 2010 season are the most among all NFL players during that span. Gronkowski's 39 overall touchdowns since 2010 are tied with Adrian Peterson for second, behind Arian Foster's 47 touchdowns.

Most Touchdowns Receptions by a Tight End Since 2010

Player	Touchdown
Rob Gronkowski	38
Jimmy Graham	25
Antonio Gates	24
Tony Gonzalez	21
Vernon Davis	18
Aaron Hernandez	18

Most Touchdown Receptions Since 2010

<u>Player</u> Touchdowns Rob Gronkowski Calvin Johnson

GRONKOWSKI SETS TEAM MARK WITH A TD REC. **IN SIX STRAIGHT GAMES**

Gronkowski set a franchise record with a touchdown reception in six straight games in 2011. The Patriots record for most consecutive games with at least one touchdown overall is seven by Curtis Martin.

GRONKOWSKI HAS 9 CAREER 100-YARD GAMES

Gronkowski registered his ninth career 100-yard game and his third of the 2012 season after finishing with 137 yards on seven receptions vs. Indianapolis (11/18/12). In 2011, Gronkowski tied a team mark for a tight end with five 100-yard games. Ben Coates had five 100-yard games in 1994. Gronkowski needs one more 100-yard game to break tie with Ben Coates (9) for the most in team history for a tight end.

Most 100-yard Games by a Patriots Tight End

100-Yard Games <u>Player</u>

Rob Gronkowski 9 Ben Coates

ALL IN THE FAMILY

Gronkowski grew up playing football against his brothers in the backyard. Two of his brothers have NFL playing experience. Dan Gronkowski, finished the 2011 season with Cleveland after spending part of the season with the Patriots. He also spent time with Detroit (2009) and Denver (2010). Chris is currently with San Diego after spending 2012 with Denver, 2010 with Dallas and 2011 with Indianapolis. The Gronkowskis are among 23 different sets of three brothers to have played in the NFL and join nine other families with at least three brothers in the NFL playing at the same time. (Dan is currently out of the NFL).

Family	Brothers	Yr. in NFL at Same Time
Gronkows	ski Rob, Dan, Chris	2010- 2011
Baldinger	Brian, Gary, Rich	1986-88, 90-92
Browner	Joey, Keith, Ross	1984-87
Olsen	Merlin, Phil, Orrin	1976
Saul	Rich, Bill, Ron	1970
Richardson	Gloster, Tom, Willie	1969
Rooney	Bill, Cobb, Joe	1924-27
Kinderdine	Hobby, Shine, Walt	1924
Nesser	Al, Frank, Fred, John, Phil, Ted	1921

GRONKOWSKI IS ONE OF FIVE NFL TIGHT ENDS WITH 90-PLUS RECEPTIONS, 1000-PLUS YARDS **AND 10-PLUS TOUCHDOWNS IN A SINGLE SEASON**

In 2011, Rob Gronkowski joined Dallas Clark, Jimmy Graham, Tony Gonzalez and Todd Christiansen, as the only tight ends in NFL history with 90-plus receptions, 1,000-plus yards and 10plus touchdown receptions in a single season.

TIGHT ENDS WITH 90-PLUIS RECEPTIONS, 1000-PLUS YARDS AND 10-PLUS TOUCHDOWNS IN A SEASON

<u>Player</u>	Rec.	Yards	TDs	Year
Rob Gronkowski (NE)	90	1,327	17	2011
Jimmy Graham (NO)	99	1,310	11	2011
Dallas Clark (IND)	100	1,106	10	2009
Tony Gonzalez (KC)	96	1,058	10	2008
Todd Christensen (LAR)	92	1,247	12	1983



G LOGAN MANKINS

MANKINS GOT A UNIQUE RIDE TO THE 2011 AFC CHAMPIONSHIP GAME

Logan Mankins' car wouldn't start when he was leaving the team hotel to head to last season's AFC Championship Game (01/22/12). He went back into the hotel lobby with plans to call a car service for help, but he ran into fans dressed in Patriots apparel and asked if they were going to the game and if they could give him a ride. The fans planned on parking at their usual spot across from the stadium but Mankins was able to return the favor of a ride for premium parking right next to the stadium.







RB STEVAN RIDLEY

STEVAN RIDLEY GOES OVER 1,000 YARDS **RUSHING IN 2012**

Stevan Ridley reached 1,000 yards in 2012 to give New England its 15th 1,000-yard rushing season. He is the 12th Patriots player to reach 1,000 yards and his 1,263 yards was the fourth-most in franchise history.

PATRIOTS WITH 1,000 YARDS RUSHING IN A SEASON

<u>Player</u>	Yards	Year
Stevan Ridley	1,263	2012
BenJarvus Green-Ellis	1,008	2010
Corey Dillon	1,635	2004
Antowain Smith	1,157	2001
Robert Edwards	1,115	1998
Curtis Martin	1,160	1997
Curtis Martin	1,152	1996
Curtis Martin	1,487	1995
Leonard Russell	1,088	1993
John Stephens	1,168	1988
Craig James	1,227	1985
Tony Collins	1,049	1983
Sam Cunningham	1,015	1977
Jim Nance	1,216	1967
Jim Nance	1,458	1966

RIDLEY GOING STRONG

Stevan Ridley became the fifth Patriots player to reach 1,200 yards and his 1,263 yards in 2012 are the fourth best in franchise history.

MOST YARDS RUSHING/SINGLE SEASON

Player	Season	Yds
Corey Dillon	2004	1,635
Curtis Martin	1995	1,487
Jim Nance	1966	1,458
Stevan Ridley	2012	1,263
Craig James	1985	1,227

RIDLEY REACHES 12 TDS IN 2012

Stevan Ridley scored 12 rushing TDs in 2012. It is the 13th time in Patriots history that a running back has finished a season with 10 or more touchdowns rushing. Ridley (12) and TE Rob Gronkowski (11) both had 10-plus touchdowns on the year. It is the third straight season and fifth time in team history that the Patriots have had two players finish with 10 or more touchdowns in a season. In 2011, RB BenJarvus Green-Ellis (11) and Rob Gronkowski (18) had 10 touchdown seasons. In 2010, Gronkowski (10) and Green-Ellis (13) had 10 touchdown seasons. In 1974, Mack Herron had 12 touchdowns (7 rushing, 5 receiving) and Sam Cunningham had 11 (9 rushing, 2 receiving). In 1976, Steve Grogan had 12 touchdowns (12 rushing) and Andy Johnson had 10 touchdowns (6 rushing, 4 receiving).

STEVAN RIDLEY LED TEAM WITH 12 TOUCHDOWNS

Ridley finished tied for third in the NFL with 12 rushing touchdowns in 2012. The 12 rushing touchdowns are tied with Corey Dillon (2005 and 2004), Antowain Smith (2001) and Steve Grogan (1976) for fifth all-time in team history.

MOST RUSHING TOUCHDOWNS/SEASON IN PATRIOTS HISTORY

14	Curtis Martin, 1996
14	Curtis Martin, 1995
13	BenJarvus Green-Ellis, 2010
13	Corey Dillon, 2006
12	Stevan Ridley, 2012
12	Corey Dillon, 2005
12	Corey Dillon, 2004

12 Antowain Smith, 2001

Steve Grogan, 1976 12

STEVAN RIDLEY HAD FOUR 100-YARD RUSHING **DAYS IN 2012**

Stevan Ridley had his first career 100-yard day in the 2012 season opener at Tennessee (9/9) with 125 yards rushing on 21 carries for a 6.0-yard average. He finished with 106 yards rushing on 22 carries for a 4.8-yard average at Buffalo (9/30), a career-high 151 rushing yards vs. Denver (10/7) and then gained 127 yards on 15 carries for an 8.5-yard average at St. Louis (10/28).

RIDLEY GOES LONG

In the season opener at Tennessee (9/9/12), Ridley had five runs of 15 or more yards (17, 17, 16, 15, 15). No Patriots running back in at least the past 25 years has done that in a single game, according to the Elias Sports Bureau. Tennessee's Chris Johnson was the last NFL player to have five runs of 15 or more yards in a game (Nov. 27, 2011 vs. Tampa Bay).



T NATE SOLDER

2011 FIRST ROUND PICK NATE SOLDER

It only took a day for Nate Solder to decide to change from his lifelong position of tight end to tackle after playing his freshman year at Colorado as a tight end. "My coaches came to me and said, 'You'd be an all right tight end, but you'd be an even better tackle," he told the Boston Globe. "I've always wanted to be great, so that's why I moved to tackle." He added over 30 pounds after his redshirt freshman season and was named the team's starting left tackle. He played in 2,540 of 2,542 offensive plays over the next three seasons at Colorado and became an immediate contributor on the Patriots offensive line at right tackle as a rookie before moving to left tackle.



WR MATTHEW SLATER

MATTHEW SLATER: LIKE FATHER LIKE SON

Matthew Slater is one of nine sons of Hall of Fame members to be drafted in NFL history.

HALL OF FAME FATHERS WITH SONS DRAFTED IN THE NFL Jackie Slater (class of 2001) - son, Matthew Slater (NE)

Bobby Bell (class of 1983) - son, Bobby Bell (NYJ)

Tony Dorsett (class of 1994) - son, Anthony Dorsett (HOU)

Bob Griese (class of 1990) - son, Brian Griese (DEN)

Russ Grimm (class of 2010) - son, Cody Grimm (TB)

Howie Long (class of 2000) – son, Chris Long (STL)

son, Kyle Long (CHI)

Don Shula (class of 1997) – son, Mike Shula (TB) Kellen Winslow (class of 1995) – son, Kellen Winslow (CLE)

SLATER LED THE TEAM IN SPECIAL TEAMS TACKLES FOR THIRD STRAIGHT YEAR

Slater led the team with 20 special teams tackles, one behind his career-high of 21 tackles set in 2010. He has led the Patriots in special teams tackles for the past three seasons with 21 in 2010, 17 in 2011 and 20 in 2012.

SLATER EMERGED AS A TWO-TIME CAPTAIN AND TWO-TIME PRO BOWLER ON SPECIAL TEAMS

Bill Belichick recently acknowledged Matthew Slater's role as a gunner on special teams: "Matt is one of the best in the league," Belichick said. "Any time the punt return team has to double somebody, that makes it one less guy they can use somewhere else in the return. He almost always draws two guys out there unless they're in an eight-man rush. Most of the time, there's two guys out there — fourth-and-short, where they're trying to protect the box — but he draws a lot of double teams, and deservedly so. He does an outstanding job of covering punts.





OL WILL SVITEK

WILL SVITK TAKES A HIKE TO REMEMBER

Will Svitek was born in Prague, Czechoslovakia. When he was 2, his parents took him and his three brothers out of the communist country. They left in secret with no money and only the clothes on their backs. Saying they were on a day hike, they walked 14 hours through the mountains and ended up in Austria. The family spent eight months in a refugee camp until being legalized to come to the United States. "My parents were hard-working immigrants who came here to achieve the American Dream and help their sons reach their full potential," said Svitek. "I think they instilled it in me to do everything well. I am a competitive person on the field and in the classroom and I don't think you can just turn that switch off."



T SEBASTIAN VOLLMER

SEBASTIAN VOLLMER MAKES HIS MARK

A native of Kaarst, Germany, Vollmer did not begin playing football until the age of 14 when he started playing for the Dusseldorf club team. Vollmer helped lead his German prep school team to two national football championships. His early football success landed him an appearance in the 2004 Global Junior Championships in San Diego, which led him to a scholarship at Houston. He spoke very little English when he signed with Houston, but he became fluent in the language as he developed from a 250-pound tight end into a 315-pound lineman who started his final 25 games at tackle for the Cougars. He was not invited to the NFL combine, but Vollmer's collegiate career created interest from the Patriots, who drafted him in the second round of the 2009 draft. Nicknamed "Seabass" during his playing days at Houston, it is a nickname that has carried over to the NFL.



CRYAN WENDELL

RYAN WENDELL LEADS THE NFL IN PLAY SNAP IN 2012

Ryan Wendell played a league-high 1,249 snaps in 2012 and it helped earn him a spot on the USA Today All-Joe team in 2012. Said Wendell: "I think first it says a lot about the organization, our training staff and our strength training coaches, that they do everything they can all season and all off-season and during the spring to keep us healthy throughout the whole season. I think it says more about them then it does about me individually."







CB KYLE ARRINGTON

WHAT IS IN A NUMBER

When Arrington was first making the transition from Hofstra to the NFL in 2008, he was assigned jersey No. 42. At that point in his career, he was cut by both the Eagles and Buccaneers.

When Arrington first arrived in New England as a practice squad player in 2009, he initially donned No. 27. But when No. 24 became available, a result of Jonathan Wilhite leaving in free agency after the 2010 season, Arrington pounced on it.

The reason is that it reflects how he's flipped his NFL fortunes -- from a No. 42 struggling to hang on to a No. 24 who has carved out a role on a winning team.

Arrington moved from 24 to 25 in an agreement with Adrian Wilson this past season to accommodate the veteran's desire to keep the same jersey he has worn during his 12-year NFL career.



S STEVE GREGORY

STEVE GREGORY WAS ABOUT TO ENTER THE POLICE ACADEMY UNTIL SAN DIEGO CALLED

Steve Gregory's father and stepmother are New York City police officers and both were on duty during the events of September 11, 2001. Following his college career at Syracuse, Gregory took the test to enter the police academy. He found out he passed the test on the same day that the San Diego Chargers called him to offer him a rookie free agent contract.

GREGORY SETS CAREER HIGH WITH HIS THIRD INTERCEPTION OF THE SEASON IN 2012

Steve Gregory set a single-season career-high when he intercepted Miami QB Ryan Tannehill in the first quarter for his third on the season in the season-finale on Dec. 30, 2012. The pick helped set up a 9-yard touchdown pass from Tom Brady to Wes Welker. Gregory's previous single-season high was two interceptions in 2010 when he played for San Diego.



LB DONT'A HIGHTOWER

DONT'A HIGHTOWER WEARS TEDY BRUSCHI'S JERSEY #54

As a first round draft pick, Dont'a Hightower is used to high expectations. Hightower went to training camp with jersey #45 but was switched to jersey #54 prior to the start of the regular season. Former LB Tedy Bruschi wore #54 for 13 seasons. Hightower understands the importance of the number and hopes to live up to its legacy. "I definitely feel honored to be able to wear this number," Hightower said. "I've read that Tedy didn't want it to be retired and he hoped another linebacker would come in and be able to wear this number and be able to play as well. I feel honored. Tedy was a great player, and he means a lot to this organization. I'm definitely proud to be able to wear this number."



DE CHANDLER JONES

2012 FIRST ROUND PICK CHANDLER JONES FOLLOWS IN BROTHERS' FOOTSTEPS

Chandler Jones has two brothers, Arthur, a fifth-round NFL Draft selection by the Baltimore Ravens in 2010, who was a Syracuse defensive tackle, and Jon "Bones" Jones, a UFC fighter and the reigning Lightweight Champion.

CHANDLER'S PERK OF BEING IN THE NFL

Chandler Jones was excited to get the Madden football game and play himself: "I've always put myself in Madden manually, but now that I can actually buy the game and see myself already installed in the game, it's great."

FIRST ROUND PICKS MAKE IMPACT IN 2012 OPENER

Chandler Jones forced a fumble on a 1-yard sack of Tennessee QB Jake Locker in the first quarter and Dont'a Hightower recovered the ball and ran 6-yards for a touchdown in the season opener at Tennessee (9/9/12).

JONES HAS FIRST TWO-SACK GAME

Chandler Jones had his first NFL two-sack game at Seattle (10/14/12). He forced a fumble that was recovered by LB Rob Ninkovich on a 3-yard sack in the second quarter and had a 5-yard sack in the third quarter.

JONES HAS FORCED THREE FUMBLES ON SACKS

Jones had three forced fumbles in 2012. Jones forced a fumble on a sack at Tennessee (9/9), vs. Arizona (9/16) and at Seattle (10/14/12).

JONES NAMED AFC ROOKIE OF THE MONTH FOR SEPTEMBER

Jones was named the AFC Rookie of the Month for September in 2012. Jones registered three sacks in his first four games with two forced fumbles, the most sacks of any NFL rookie. His first NFL sack at Tennessee resulted in a forced fumble that was returned for a touchdown. Jones finished the month with 19 tackles, three sacks and two forced fumbles He joins Jerod Mayo (October of 2008) as the only Patriots to be named NFL Defensive Rookie of the Month.



LB JEROD MAYO

MAYO OVER 100 TACKLES FOR THE FIFTH STRAIGHT YEAR

LB Jerod Mayo had 184 total tackles in 2012 and has now registered 100 or more tackles in five straight years. He is the first player in Patriots history to register 100 tackles in his first five NFL seasons, and the fourth Patriots' player with at least five straight 100-tackle seasons.



100 Tackles in at least five consecutive seasons/Patriots

6 Fred Marion (1985-1990)

5 Jerod Mayo (2008-2012)

5 Lawyer Milloy (1997-2001)

5 Vincent Brown (1991-1995)



MAYO A TACKLING MACHINE

Jerod Mayo had his fifth straight 100-tackle season and his second season with over 180 total tackles after finishing the season with 184 tackles, fifth-highest single season tackle total in franchise history. Mayo's 184 tackles are second to the 193 he had in 2010. Mayo registered at least 10 tackles in 10 games, including a season-high of 20 vs. the New York Jets (10/28/12). He matched his career-best with 10 games with 10 tackles. In 2010 he also had 10 games with 10 or more tackles.

Patriots Single Season Tackle Leaders All-Time

Year	Player	<u>Tackles</u>
1983	LB Clayton Weishuhn	229
1984	LB Steve Nelson	207
2010	LB Jerod Mayo	193
1980	LB Steve Nelson	186
2012	LB Jerod Mayo	184

MAYO IS NFL'S LEADING TACKLER SINCE 2010

Mayo has been the most productive tackler in the NFL since 2010, leading the NFL with 480 total tackles.

MOST TACKLES IN THE NFL SINCE 2010

<u>Player</u>	Tackles
Jerod Mayo	480
Chad Greenway (Minnesota)	446
London Fletcher (St. Louis)	441

MAYO TIES TEAM MARK BY LEADING TEAM IN TACKLES FOR FIFTH TIME

Jerod Mayo has the led the Patriots in tackles for five straight seasons (2008-12), joining Vincent Brown and Steve Nelson as the only Patriots players to lead the team in tackles for five straight seasons.

Most years Leading the Patriots in Tackles 5 Jerod Mayo (2008, 2009, 2010, 2011, 2012)

5 Vincent Brown (1991, 1992, 1993, 1994, 1995)

5 Steve Nelson (1979, 1980, 1982, 1984, 1985)

MAYO IS A YOUNG LEADER

Jerod Mayo learned knowledge and discipline are the keys to success while spending afternoons with his three brothers under the supervision of their grandfather, Walter Johnson, a retired Air Force veteran of 30 years. While Mayo's mother worked two jobs, Johnson taught the boys discipline, responsibility and the value of life. Those lessons helped Mayo develop a work ethic and demeanor that has earned him the nickname of "Old Soul" from his teammates. His leadership skills and talent helped him become only the second Patriot to be named AFC Rookie of the Year, earning that title in 2008 to join Michael Haynes (1976).

MAYO ON WHY THE PATRIOTS HAVE SUCCESS

Mayo, who served as a defensive co-captain for New England last season, says the team's continued success is a result of the entire organization working towards one common goal.

"If you want to be a good football team, you'll never be stuck in rush-hour traffic," says Mayo. "You are the first one here and the last one to leave. I think guys really buy into that, guys that come from other teams, I think they follow the lead of the bulk of this team."

S. S.

DB DEVIN MCCOURTY

DOLIDI E TROUBLE: CR DEVIN MCCOURT

After being selected by the Patriots in the first round of the 2010 NFL Draft, DB Devin McCourty became part of a select group in league history. McCourty's identical twin brother, Jason, is a cornerback with Tennessee, selected in the sixth round of the 2009 NFL Draft. The two are the 12th set of twins to play in the NFL. Devin redshirted for the 2005 season and therefore was a year behind his brother in eligibility. McCourty is the second twin to suit up for the Patriots, after CB Kato Serwanga was a member of the team from 1998-2000. His twin brother, Wasswa, played for San Francisco and Minnesota from 1999-2001. According to McCourty's mother, the two can only be told apart by tiny scars on their faces left by chickenpox. The McCourty twins are one of three active sets of twins playing in the NFL.

DOUBLE TROUBLE: CB DEVIN MCCOURTY (continued)

Current Twins Playing in the NFL

Devin (NE) and Jason McCourty (TEN)

Pat (ARI) and Paul McQuistan (SEA) Maurkice (PIT) and Mike Pouncey (MIA)

MCCOURTY REGISTERS SECOND CAREER TWO-INTERCEPTION GAME AT BUFFALO

Devin McCourty had his second career two-interception game in the win at Buffalo on Sept. 30, 2012. He had his first interception of the 2012 season when he picked off a Ryan Fitzpatrick pass at the Buffalo 42-yard line in the first quarter. He picked off his second pass in the fourth quarter. It is McCourty's second career two-interception game. He had his first two-interception game at Detroit on Nov. 25, 2010. The Patriots are 9-0 when McCourty has at least one interception in a game.

MCCOURTY HAS A 104-YARD KICKOFF RETURN FOR A TOUCHDOWN; SECOND LONGEST IN TEAM HISTORY

Devin McCourty had a 104-yard kickoff return for a touchdown in the first quarter vs. the Jets (10/21/12), the second longest kickoff return in team history. Ellis Hobbs has the longest in team history with a 108-yard return for a touchdown at the New York Jets on Sept. 9, 2007. McCourty was named AFC Special Teams Player of the Week for his performance.

Longest Kickoff return in Patriots History

Ellis Hobbs 108TD at New York Jets (09-09-07) **Devin McCourty** 104TD vs. New York Jets (10-21-12)

MCCOURTY HAS THIRD PICK IN THE END ZONE IN 2012

Devin McCourty picked off Colin Kaepernick in the end zone in the third quarter vs. San Francisco (12/16/12). It was his third pick in the end zone this season. McCourty picked off Matt Schaub vs. Houston on Dec. 10, 2012 in the first quarter. McCourty picked off Ryan Fitzpatrick in the end zone in the fourth quarter vs. Buffalo on Nov. 11, 2012. It is the fourth time in 2012 that the Patriots have intercepted a pass in the end zone. Rookie Tavon Wilson had an interception in the end zone at Tennessee on Sept. 9 in the second quarter.





DE ROB NINKOVICH

NINKOVICH LEADS NFL OVER LAST THREE **SEASONS WITH 9 FUMBLE RECOVERIES**

has more opponent recoveries (9) over the last three seasons (2010-2012) than any other NFL player. Chicago's Brian Urlacher and Vince Wilfrok are second during that time with seven opponent fumble recoveries.



NINKOVICH: WHERE DID HE COME FROM?

Rob Ninkovich's journey to the Patriots was not easy. He entered the league as a fifth-round pick by the Saints in 2006 and was waived four times by New Orleans and Miami before landing in New England on Aug. 2, 2009. He spent the 2009 offseason trying to make the New Orleans team as a long snapper. Before coming to the Patriots, he had appeared in just eight games over three seasons. He doubled that total in his first year in New England, appearing in 15 games in 2009 and his role on the team has grown since, earning a starting role at linebacker in 2010 and 2011 before moving to a starting role on the defensive line in 2011.

NINKOVICH SCORED AS A TE IN COLLEGE

Ninkovich played some at tight end in college at Purdue and caught two touchdown passes with a 2-yard touchdown pass from Dallas QB Kyle Orton and a 1-yard touchdown pass from former Indianapolis QB Curtis Painter.

NINKOVICH AND SPIKES: BACK-TO-BACK WEEKS WITH TWO FORCED FUMBLES EACH

LB Brandon Spikes forced two fumbles at Buffalo (9/30/12) and Ninkovich forced two fumbles vs. Denver (10/7/12) to become one of eight Patriots players to record at least two forced fumbles in a single game.

Most Forced Fumbles in a game/ Patriots History

Player	Point
Mike Vrabel (10/28/07 vs. Washington)	3
Rob Ninkovich (10/07/12 vs. Denver	r 2
Brandon Spikes (09/30/12 at Buffalo	o) 2
Adalius Thomas (12/16/07 vs. NY Jets)	2
Rosevelt Colvin (09/16/07 vs. San Diego)	2
Roman Phifer (11/23/02 vs. Minnesota)	2
Tebucky Jones (12/22/01 vs. Miami)	2
Ferric Collins (10/20/96 at Indianapolis)	2



LB BRANDON SPIKES

SPIKES IS A THROWBACK

Spikes, who patterns his style of play after Hall of Fame linebacker Dick Butkus, shared his feelings on modeling his game after oldschool linebackers. "My thing is, when I'm done with this game, I want the older guys when they watch to say, 'He's playing the position the right way.' It's just a point of respect from me to them." Spikes' passion and energy are apparent when he plays the game. Said former Patriots safety Rodney



Harrison in a recent interview with the Boston Herald: "You can see how much he loves it, how he enjoys being physical. He's an intimidator. He's got that fight in him. He's going to hit you and you're going to feel it."

SPIKES WENT OVER 100 TACKLES


Spikes had 10 or more tackles in six games and finished with a career-high 128 tackles in 2012. With Jerod Mayo at 184 tackles and Spikes at 128, it is the fifth time in the Bill Belichick era that two players have finished with 100 or more tackles.



DL VINCE WILFORK

VINCE WILFORK REGISTERS FIRST CAREER **INTERCEPTIONS IN 2011**

Vince Wilfork recorded his first career interception when he picked off QB Philip Rivers in the second quarter vs. San Diego (9/18). He had his second interception at Oakland (10/2) to join Anthony Pleasant (2001) as the only other Patriots defensive lineman to ever record two interceptions in the same season. Wilfork is one of four Patriots defensive lineman to ever record two interceptions overall, joining Pleasant, Richard Seymour and Henry Thomas.



WILFORK'S FIRST FORCED FUMBLE CAME AGAINST TEAMMATE LEON WASHINGTON

Wilfork's first career forced fumble came against 2013 free agent acquisition Leon Washington in a September 20, 2009 contest against the New York Jets. In the first quarter of a 16-9 Patriots loss, Wilfork stripped the Jets' Washington on his own 17-yard line to set up a Patriots field goal. Wilfork forced one fumble in 2011 and two in 2012 to bring his total to four over the course of his nine-year career.

VINCE WILFORK: REASONS FOR PATRIOTS SUCCESS

Patriots Pro Bowl DL Vince Wilfork, who has served as a defensive captain for the Patriots for five straight seasons, says the team's continued success is a result of the entire organization working towards one common goal: "The Patriots are all about team, family and smart football players. They try to get good people here from coaches to guys who work in the front office to guys who put on this uniform. I think everybody has to have one goal in mind, and that's to be together. When you get an organization together that is seeking one goal, you can be pretty successful."



PATRIOTS SPECIAL TEAMS NOTES



K STEPHEN GOSTKOWSKI

GOSTKOWSKI LED NFL IN 2012 WITH 153 POINTS

Stephen Gostkowski finished first in the NFL in 2012 with 153 total points, a single-season career-high. His previous best was 148 points in 2008. Gostkowski's total was second in team history to the 155 by Gino Cappelletti in 1964.

Patriots Record for Most Points in a Season

155 Gino Cappelletti, 1964 (includes 7 TDs)

153 Stephen Gostkowski, 2012

148 Stephen Gostkowski, 2008

147 Gino Cappelletti, 1961

143 Stephen Gostkowski, 2011

NFL Record for Most Points by a Kicker

166 David Akers (San Francisco) in 2011

164 Gary Anderson (Minnesota) in 1998

163 Jeff Wilkins (St. Louis) in 2003

161 Mark Moseley (Washington) in 1983

157 Mike Vanderjagt (Indianapolis) in 2003

153 Stephen Gostkowski (New England) in 2012



EVEN STEPHEN

Since joining the Patriots as a fourth-round draft choice in 2006, Gostkowski has connected on 84.2 percent of his regular-season field goal attempts (170-for-202), achieving the best field goal percentage in Patriots history.

PATRIOTS ALL-TIME LEADERS / FIELD GOAL PCT.

(Minimum 50 Attempts)					
Player	Years	FGM	FGA	Pct.	
Stephen Gostkowski	2006-12	170	202	.842	
Adam Vinatieri	1996-05	263	321	.819	
Matt Bahr	1993-95	55	72	.764	

GOSTKOWSKI THIRD IN POINTS

Gostkowski is third in team history with 865 total points.

Most Points/ Patriots History

Player	Points
Adam Vinatieri (1996-05)	1,158
Gino Cappelletti (1960-70)	1,130
Stephen Gostkowski (2006-12)	865
John Smith (1974-83)	692

GOSTKOWSKI SEVENTH BEST EVER IN FG PCT.

Stephen Gostkowski's 84.2 field goal percentage is tied for the seventh-best among NFL kickers all-time.

Player	Years	FGM	FGA	Pct.			
Mike Vanderjagt	1998-06	230	266	86.5			
Nate Kaeding	2004-12	181	210	86.2			
Rob Bironas	2005-12	214	250	85.6			
Robbie Gould	2005-12	208	243	85.6			
Shayne Graham	2001-12	245	287	85.4			
Matt Bryant	2002-12	233	276	84.4			
Stephen Gostkowski	2006-12	170	202	84.2			
Connor Barth	2008-12	101	120	84.2			

GOSTKOWSKI IS FIRST PATRIOTS PLAYER TO KICK TWO 50-YARD FIELD GOALS IN THE SAME GAME

Gostkowski drilled a 51-yard field goal in the third quarter and a 53-yarder in the fourth quarter vs. Arizona on Sept. 16, 2012. The 53-yarder ties a career-long. He also had a 53-yarder at Denver on Nov. 11, 2009. It is the first time in Patriots history that a player has connected on two 50-yard field goals in the same game.

GOSTKOWSKI ONE 50-YARD FIELD GOAL AWAY FROM TYING FOR THE FRANCHISE LEAD

Gostkowski is now 7-of-10 from 50 yards or more as a member of the Patriots and needs one more 50-yard field goal to tie Adam Vinatieri for most 50-yard field goals in New England history.

Patriots Record for Most 50 Yard Field Goals

Tati 10tb 1tccola 101 1 105t 50 Tala 1 1cla Coalb								
Player	Years	FGM	FGA	Pct.				
Adam Vinatieri	1996-2005	8	17	47.1				
Stephen Gostkowski	2006-12	7	10	70.0				
Tony Franklin	1984-87	3	6	50.0				

GOSTKOWSKI FINISHES 2012 WITH SECOND MOST EXTRA POINTS IN A SEASON

With four extra points against Miami (12/30) in the season-finale, Gostkowski finished 2012 with 66 extra points, second in Patriots and NFL history to his 74 in 2007.

Patriots/Most Extra Points in a Season

74 Stephen Gostkowski, 2007

66 Stephen Gostkowski, 2012

59 Stephen Gostkowski, 2011

NFL/Most Extra Points in a Season

74 Stephen Gostkowski, 2007

66 Stephen Gostkowski 2012

64 Jeff Wilkins (St. Louis), 1999

63 John Kasay (New Orleans), 2011



PATRIOTS REFRENCE NOTES

TOM BRADY CONNECTS ON A 99-YARD PASS IN 2011

Tom Brady connected with Wes Welker on a 99-yard touchdown in the fourth quarter of the 2011 season-opener at Miami (9/12/11). The 99-yard play tied the NFL record for the longest offensive play, which has been accomplished 14 times.

(13) 99-YARD PASS PLAYS

Frank Filchock to Andy Farkas, Wash. vs. Pitt. – Oct. 15, 1939 George Izo to Bobby Mitchell, Wash. vs. Clev. – Sept. 15, 1963 Karl Sweetan to Pat Studstill, Det. vs. Balt. – Oct. 16, 1966 Sonny Jurgensen to Gerry Allen, Wash. vs. Chic. – Sept. 15, 1968 Jim Plunkett to Cliff Branch, LA Raiders vs. Wash. – Oct. 2, 1983 Ron Jaworski to Mike Quick, Phil. vs. Atl. – Nov. 10, 1985 Stan Humphries to Tony Martin, SD. vs. Sea.. – Sept. 18, 1994 Brett Favre to Robert Brooks, GB vs. Chic. – Sept. 11, 1995 Trent Green to Marc Boerigter, KC vs. SD. – Dec. 22, 2002 Jeff Garcia to Andre Davis, Clev. vs. Cin. – Oct. 17, 2004 Gus Ferrotte to Bernard Berrion, Minn. vs. Chi. – Nov. 30, 2008

Tom Brady to Wes Welker, NE at Mia. - Sept. 12, 2011

Eli Manning to Victor Cruz, NY Giants at NY Jets – Dec. 24, 2011 (1) 99-YARD RUN PLAY

Tony Dorsett, Dal. vs. Minn.- Jan. 3, 1983

ANNUAL ACHIEVEMENTS

The Patriots won more than half of their games for the 12th straight year after reaching nine wins with the 23-16 win at Miami on Dec. 2, 2012. They are the first team to win more than half of their games in 12 straight seasons since free agency began in 1993. The Patriots are the third team to win more than half of their games in 12 straight seasons since the 1970 AFL-NFL merger, joining the 49ers (16 straight from 1983-1998) and the Cowboys (16 straight from 1970-85).

MOST CONSECUTIVE WINNING SEASONS (since 1970 merger)

San Francisco (1983-98)	16
Dallas (1970-85)	16
New England (2001-11)1	12
Oakland (1970-80)	11

PATRIOTS HAVE THE MOST 9+ WIN SEASONS SINCE 2001

The Patriots are the only team in the NFL to have recorded nine or more wins in each of the last 12 seasons.

MOST SEASONS OF 9+ WINS SINCE 2001

New England	12
Indianapolis	10
Baltimore	9
Green Bay	9
Pittsburgh	9
Philadelphia	

PATRIOTS WIN 10 FOR THE 10th STRAIGHT YEAR

New England has reached at least 10 regular-season wins for 10 consecutive seasons, joining San Francisco (16) as the only teams to accomplish the feat.

Team	Years	Consecutive Seasons with 10+ Wins
San Francisco	1983-1998	16
New England	2003-presen	t 10
Indianapolis	2002-2010	9

PATRIOTS FORCE TURNOVERS

The Patriots lead the NFL with a +147 turnover margin since the 1994 season. The Patriots finished first in the NFL with a +25 turnover margin in 2012.

NFL TURNOVER MARGIN SINCE 1994

<u>Rank</u>	<u>Team</u>	<u>Turnover Margin</u>
1.	New England	+147
2.	Kansas City	+80
3.	Green Bay	+77

PATRIOTS HAVE LED THE AFC IN TURNOVER RATIO AND TAKEAWAYS IN EACH OF LAST THREE SEASONS

The Patriots have led the AFC in turnover ratio and total takeaways in each of the last three seasons (2010-2012). The Patriots led the NFL in turnover ratio in 2010 and 2012 and finished second in the NFL in total takeaways in 2012 and 2010

<u>Year</u>	Turnover Ratio	Total Takeaways
2010	+25	41
2011	+17	34
2012	+28	38

WHAT'S THE POINT?

During the past 13 seasons, the Patriots defense has always ranked higher in fewest points allowed than in yards allowed except for 2007 when both ranked fourth. The Patriots finished tied for 9th in the NFL on defense by allowing an average of 20.7 points per game in 2012.

A۱	g. Points Allowed	Avg. Yds Allowed
2012	20.7 (9t)	373.3 (25)
2011	21.4 (15)	411.1 (31)
2010	19.6 (8)	365.5 (25)
2009	17.8 (5)	320.2 (11)
2008	19.3 (8)	309.0 (10)
2007	17.1 (4)	288.3 (4)
2006	14.8 (2)	294.4 (6)
2005	21.1 (17)	330.2 (26)
2004	16.3 (2t)	310.6 (9)
2003	14.9 (1)	291.6 (7)
2002	21.6 (17)	336.1 (23)
2001	17.0 (6)	334.5 (24)
2000	21.1 (17)	334.6 (20)

PATRIOTS SET THE NFL RECORD FOR MOST CONSECUTIVE GAMES AT .500 OR BETTER

The loss to Baltimore on Sept. 23, 2012 ended the Patriots run of 145 consecutive games at .500 or better, the longest such streak in NFL history. Dallas had the second longest streak ever with 115 games at .500 or better (1965-1974). At 1-2, the Patriots were under .500 for the first time since starting the 2003 season with an 0-1 record.

NFL'S BEST ROAD WARRIORS

Since the start of the 2000 season, the Patriots have the best regular-season road record at 69-35 (.663).

TEAM	RECORD	PCT.
New England	69-35	.663
Philadelphia	64-39-1	.620
Indianapolis	63-41	.606
Pittsburgh	60-43	.583

DIVISIONAL DOMINANCE I

The New England Patriots own a 59-15 (.797) record in regular season AFC East games since the beginning of the 2001 season, compiling the best intra-division record of any team in the NFL. The Patriots finished a perfect 6-0 in the AFC East in 2012.

NFL'S TOP DIVISIONAL RECORDS SINCE 2001

Team	W	L	Т	Pct.
New England Patriots	59	15	0	.797
Green Bay Packers	53	21	0	.716
Pittsburgh Steelers	53	23	0	.697
Indianapolis Colts	51	23	0	.689

AFC EAST DIVISIONAL RECORDS SINCE 2001

ream	w	L		PCt.	DIV.	lities fears
New England	59	15	0	.797	10	2001, 03-07, 09-12
New York Jets	36	38	0	.486	1	2002
Miami	31	43	0	.419	1	2008
Buffalo	23	51	Λ	311	Λ	

NOTES: The Indianapolis Colts were members of the AFC East in 2001 and compiled a 3-5 divisional record that season. In 2002, the Patriots and Jets both finished with a 9-7 overall record and a 4-2 divisional record, but the Jets claimed the division title by virtue of having a better record against common opponents. In 2008, the Patriots and Dolphins both finished with an 11-5 overall record and a 4-2 divisional record, but Miami qualified for the playoffs due to a better conference record (8-4 to 7-5).



PATRIOTS REFRENCE NOTES

DIVISIONAL DOMINANCE II

The Patriots have the highest winning percentage in division games from November until the end of the season since 2002.

Team	W	L	T	Pct.
New England	31	7	0	.816
Green Bay	31	11	0	.738
Indianapolis	28	10	0	.737
San Diego	26	10	0	.722
Pittsburgh	29	14	0	.674

PATRIOTS FINISH UNDEFEATED IN AFC EAST PLAY IN 2012

With the victory 28-0 victory over Miami on Dec. 30, 2012, the Patriots finished their slate of divisional games without a loss for the second time in team history. The Patriots were a perfect 6-0 in AFC East play in 2007. New England had just one loss in division play in 1986, 1997, 2003, 2004 and 2005, 2010 and 2011

STRONG IN THE SECOND HALF

Since 2001, the Patriots have done a remarkable job of finishing the season strong, compiling an NFL-best 75-18 (.806) record in games on or after Thanksgiving.

PATRIOTS BEFORE AND AFTER THANKSGIVING SINCE 2001

Season	Pre-Thanksgiving	Post-Thanksgiving	Overall
2001	5-5 (.500)	9-0 (1.000)	14-5*
2002	6-5 (.545)	3-2 (.600)^	9-7
2003	9-2 (818)	8-0 (1.000)	17-2*
2004	9-1 (.900)	8-1 (.889)	17-2*
2005	6-4 (.600)	5-3 (.625)	11-7*
2006	7-3 (.700)	7-2 (.777)	14-5*
2007	10-0 (1.000)	8-1 (.889)	18-1*
2008	7-4 (.636)	4-1 (.800)	11-5
2009	7-3 (.700)	3-4 (.429)	10-7*
2010	8-2 (.800)	6-1 (.857)^	14-3*
2011	7-3 (.700)	8-1 (.889)	15-4*
2012	7-3 (.700)	6-2 (.750)^	13-5
Totals	88-35 (.715)	75-18 (.806)	163-53

*-Includes playoffs ^Includes games played on Thanksgiving BEST RECORDS IN GAMES PLAYED ON OR AFTER THANKSIVING SINCE 2001

(Includes regular-season and playoff games)

(=:::::::::::::::::::::::::::::::::::::			5	
Team	w	L	T	Pct.
New England	75	18	0	.806
Pittsburgh	60	28	0	.682
Green Bay	54	32	0	.628
San Diego	48	29	0	.623
Philadelphia	53	33	0	.616

PATRIOTS LOSE HOME GAME IN DECEMBER FOR FIRST TIME IN NEARLY 10 YEARS

The Patriots lost a December game at Gillette Stadium for just the second time since the facility opened in 2002 after the San Francisco beat the Patriots 41-34 on Dec. 16, 2012. The Patriots are now 22-2 at home in December since Gillette Stadium opened in 2002. Prior to the 49ers game, the Patriots had won 20 straight at home in December. The only other time the Patriots lost a game at Gillette Stadium in December was a 30-17 defeat to the New York Jets on Dec. 22, 2002.

Team	W	L	Т	Pct.
New England	22	2	0	.917
Green Bay	21	4	0	.840
Indianapolis	21	6	0	.778
Denver	16	5	0	.762
Philadelphia	14	8	0	.636

NFL'S TOP DECEMBER RECORD SINCE 2001

The Patriots have an NFL-best 45-6 record in the month of December since the 2001 season, including a 4-1 record in 2012.

Rk	Team	Record
1	New England Patriots	45-6
2	Philadelphia Eagles	36-16
3	Pittsburgh Steelers	36-17
4	Indianapolis Colts	35-18
5	San Diego Chargers	34-20

The Patriots have finished undefeated in December seven times since 2001: (2001 - 4-0), (2003 - 4-0), (2005 - 4-0), (2007 - 5-0), (2008 - 4-0), (2010 -4-0) and (4-0-2011).

PATRIOTS TIE THE NFL RECORD FOR MOST 30-POINT GAMES IN A SINGLE SEASON IN 2011

The Patriots scored 30 points 12 times in 2011 to tie the NFL record for most 30-point games in a single season. The 2007 Patriots and the 1999 St. Louis Rams also had a dozen 30-point games. The NFL record for most consecutive 30-point games in a single season is eight by the 2007 and 2010 Patriots and the 2000 St. Louis Rams. The Patriots scored 30 points or more in 10 games in 2012.

TWO PLAYERS WITH 100 YARDS RECEVING

The Patriots had five games with two players over 100 yards receiving in 2011 and two in 2012

2012 games with two receivers reaching 100 yards

- Wes Welker (142) and Brandon Lloyd (108) at Baltimore (9/23/12)
- Welker (129) and Rob Gronkowski (106) at Buffalo (9/30/12)

2011 games with two receivers reaching 100 yards

- Wes Welker (160) and Aaron Hernandez (103) at Miami (9/12/11)
- Welker (217) and Rob Gronkowski (109) at Buffalo (9/25/11)
- Welker (136) and Gronkowski (101) vs. NY Giants (11/6/11)
- Welker (115) and Deion Branch (125) at Philadelphia (11/27/11)
- Gronkowski (108) and Hernandez (138) vs. Buffalo (1/1/12).

NFL'S BEST AT HOME

Since their state-of-the-art facility opened at the beginning of the 2002 season, the Patriots own the NFL's best record at home overall. The Patriots own an overall record of 73-15 (.830) at Gillette Stadium in regular season games and an 83-18 (.822) record including playoffs.

BEST HOME RECORDS SINCE 2002 (including playoffs)

Team	<u>w</u>	<u>L</u>	<u>T</u>	Pct.
New England	83	18	0	.822
Baltimore	69	23	0	.750
Indianapolis	72	25	0	.742
Pittsburgh	69	26	1	.724
Green Bay	65	30	0	.684
Seattle	64	30	0	.681
San Diego	60	33	0	.645
Philadelphia	57	39	0	.594

PATRIOTS ARE SHARP AT GILLETTE

The Patriots concluded a 20-game home winning streak with a 24-20 loss to the New York Giants on Nov. 6, 2011. It was the longest home win streak in team history. The Patriots own an overall record of 73-15 (.830) at Gillette Stadium in regular season games.

The teams with the highest winning percentage at a stadium since 1970 (minimum 25 games):

Team	Stadium	W-L-T	WIN PCT.			
New England	Gillette Stadium	73-15	.830			
Miami	Orange Bowl	101-22-1	.819			
Pittsburgh	Heinz Field	70-25-1	.734			
Minnesota	Metropolitan Stadium	64-23-1	.733			
LA Rams	Memorial Coliseum	53-20-2	.726			

LONGEST HOME WINNING STREAK / PATRIOTS HISTORY (REG. SEASON) Streak First Win Last Win

Jucak	LII2C AAIII	Last Will
20	Dec. 12, 2008	Oct. 16, 2011
18	Dec. 29, 2002	Sept. 8, 2005
12	Nov. 26, 2006	Sept. 7, 2008
10	Sept. 18, 1976	Oct. 30, 1977



PATRIOTS IN THE PLAYOFFS

PATRIOTS HAVE CLINCHED PLAYOFF SPOTS IN 14 OF KRAFT'S 19 YEARS OF OWNERSHIP

New England has qualified for the playoffs 20 times in its 53-year history. The Patriots have earned 14 of those playoff berths in the 19 seasons since Robert Kraft purchased the team in 1994. New England has won 12 AFC East crowns under Kraft's leadership. New England has won 15 division crowns overall (14 AFC East Crowns) and has qualified as a



Wild Card team on four occasions (1998, 1994, 1985 and 1976). The Patriots also qualified for the playoffs in 1982 as part of a 16-team tournament following a players' strike.

ANNUAL ACHIEVEMENTS

The Patriots have won more than half of their games for 12 straight years after finishing with a 12-4 record in 2012. They are the first team to win more than half of their games in 12 straight seasons since NFL free agency began in 1993.

The Patriots are the fourth team to win more than half of their games in 12 straight seasons since the 1970 AFL-NFL merger, joining the 49ers (16 straight from 1983-1998), the Cowboys (16 straight from 1970-85) and the Raiders (11 straight from 1970-80).

The Patriots have now won nine or more games in 16 of the 19 seasons Robert Kraft has owned the team.

MOST CONSECUTIVE WINNING SEASONS (since 1970 merger)

San Francisco (1983-98)	16
Dallas (1970-85)	16
New England (2001-12)	12
Oakland (1070-80)	11

PATRIOTS HAVE THE MOST 9+ WIN SEASONS SINCE 2001

The Patriots are the only team in the NFL to have recorded nine or more wins in each of the last 12 seasons.

MOST SEASONS OF 9+ WINS SINCE 2001

New England	. 12
Indianapolis	10
Baltimore	9
Green Bay	9
Pittsburgh	9
Philadelphia	8

PATS WON 10+ FOR THE 10TH STRAIGHT YEAR

New England has won at least 10 regular-season games for 10 consecutive seasons. San Francisco (16) is the only other team to accomplish the feat.

Team	Years	Consecutive Seasons with 10+ Wins
San Francisco	1983-1998	16
New England	2003-prese	nt 10

PATRIOTS EARNED ANOTHER FIRST ROUND BYE

In 2012, the Patriots secured a first round playoff bye for the seventh time since 2001—a quantity unmatched by any team in the NFL in the last 12 years. During that time, the Chicago Bears and Pittsburgh Steelers have locked up a bye four times and the Indianapolis Colts and Philadelphia Eagles have been given a pass three times.

MOST SEASONS EARNING A BYE SINCE 2001

New England	7
Chicago	4
Pittsburgh	4
Atlanta	3
Indianapolis	3
Philadelphia	

2012 AFC EAST CHAMPIONS

Last year, the Patriots claimed the AFC East Division title for the fourth consecutive season and for the 12^{th} time under Robert Kraft.

DIVISION CHAMPIONSHIPS SINCE 1994

New	Eng	land	Pat	triots	 	. 12
Pittsb	urgh	Stee	lers		 	. 10
Green	ı Bav	Pack	ers		 	9

BRADY MOVES UP THE POSTSEASON LISTS

Tom Brady became the NFL's all-time leading playoff passer with 5,949 passing yards. Brady extended his playoff touchdown pass total to 42 touchdown passes and is one of three NFL quarterbacks with 40 or more touchdown passes in the postseason. Brady is third all-time on the postseason touchdown list, behind Joe Montana (45) and Brett Favre (44). Brady leads all quarterbacks with 553 postseason completions.

NFL ALL-TIME LEADERS/POSTSEASON TOUCHDOWN PASSES

<u>Player</u>	Team(s) To	<u>uchdown:</u>
1. Joe Montana	San Fran./Kansas City	45
2. Brett Favre	Green Bay/Minnesota	44
3. Tom Brady	New England	42
4. Peyton Manning	Indianapolis/Denver	32
Dan Marino	Miami	32
6. Kurt Warner	St. Louis/Arizona	31
7. Terry Bradshaw	Pittsburgh	30

NFL ALL-TIME LEADERS/POSTSEASON TOUCHDOWN PASSES, GAME

<u>Player</u>	Team	Game	TDs
1. Tom Brady	NE	AFC-D: NE vs. DEN '11	6
2. Daryle Lamonica	OAK	AFC-D: OAK vs. HOU '69	6
3. Steve Young	SF	SB: SF vs. SD '94	6

NFL ALL-TIME LEADERS/POSTSEASON TOUCHDOWN PASSES, CONSECUTIVE GAMES

Player	Team(s)	Games
1. Brett Favre	GB/MIN	20 (1995-2009)
2. Tom Brady	NE	18 (2001-2011)
3. Dan Marino	MTA	13 (1983-1995)

NFL ALL-TIME LEADERS/POSTSEASON PASSING YARDS

Player	Team(s)	Passing Yards
1. Tom Brady	New England	5,949
2. Brett Favre	Green Bay/Minnesot	a 5,855
3. Joe Montana	San Fran./Kansas Cit	ty 5,772
4. Peyton Manning	Indianapolis/Denver	5,679
5. John Elway	Denver	4,964
6. Dan Marino	Miami	4,510

NFL ALL-TIME LEADERS/POSTSEASON COMPLETIONS

<u>Player</u>	Team(s) Co	<u>mpletion</u>
1. Tom Brady	New England	553
2. Peyton Manning	Indianapolis/Denver	481
Brett Favre	Green Bay/Minnesota	481
4. Joe Montana	San Fran./Kansas City	460

NFL ALL-TIME LEADERS/POSTSEASON COMPLETION PERCENTAGE, GAME (15 COMPLETIONS)

<u>Player</u>	Team	Game	Comp. %
1. Tom Brady	NE	AFC-D: NE vs. JAX '07	92.9 (28-26)
2. Phil Simms	NYG	SB: NYG vs. DEN, '86	88.0 (25-22)
3. Kurt Warner	ARI	NFC-WC: ARI vs. GB '09	87.9 (33-29)

NFL ALL-TIME MOST PLAYOFF VICTORIES AS A STARTING QUARTERBACK

<u>Player</u>	Team(s)	Playoff Wins
Tom Brady	New England	17
Joe Montana	San Francisco/Kansas City	16
Terry Bradshaw	Pittsburgh	14
John Elway	Denver	14
Brett Favre	Green Bay/Minnesota	13
Troy Aikman	Dallas	11
Roger Staubach	Dallas	11

MOST 300 YARD GAMES IN POSTSEASON HISTORY

Player	Team(s)	300 Yard Games
Peyton Manning	Indianapolis/Denver	8
Tom Brady	New England	6
Joe Monatana	SF/Kansas City	6
Kurt Warner	STL/Arizona	6
Drew Brees	San Diego/New Orlea	ns 5
Dan Fouts	San Diego	5



PATRIOTS IN THE PLAYOFFS

BRADY IN THE SUPER BOWL

BRADY IS THE ALL-TIME LEADING PASSER IN SUPER BOWL HISTORY

Tom Brady threw for 276 yards in Super Bowl XLVI to become the all-time leading passer in Super Bowl history with 1,277 yards.

NFL ALL-TIME LEADERS/SUPER BOWL PASSING YARDS

<u>Player</u>	Team(s)	Passing Yards
1. Tom Brady	New England	1,277
2. Kurt Warner	St. Louis/Arizona	1,156
3. Joe Montana	San Francisco	1,142
4. John Elway	Denver	1,128

BRADY IS TIED FOR SECOND WITH NINE SUPER BOWL TD PASSES

Brady threw two touchdown passes in Super Bowl XLVI to increase his Super Bowl total to nine. Brady is tied for second with Terry Bradshaw and behind Joe Montana's 11 Super Bowl touchdown passes.

NFL ALL-TIME LEADERS/SUPER BOWL TOUCHDOWN PASSES

Player	Team(s)	Touchdowns
1. Joe Montana	San Francisco	11
2. Tom Brady	New England	9
3. Terry Bradshaw	Pittsburgh	9
4. Roger Staubach	Dallas	8

BRADY IN THE SUPER BOWL (continued) BRADY SETS NFL RECORD FOR MOST CONSECUTIVE COMPLETIONS IN SUPER BOWL HISTORY

In Super Bowl XLVI, Brady completed a record 16 straight passes to set a new Super Bowl record. The previous record was held by Joe Montana, who had 13 straight completions in Super Bowl XXIV.

BELICHICK IN THE POSTSEASON

With the victory over Houston (01/13/13), Bill Belichick collected his 18th playoff win and broke a tie with Joe Gibbs for third-most among head coaches in NFL history. Belichick is behind only Tom Landry (20) and Don Shula (19) in career postseason wins.

MOST PLAYOFF WINS BY AN NFL HEAD COACH

Coach	Team(s)	Wins
Tom Landry	Dallas Cowboys	20
Don Shula	Baltimore Colts, Miami Dolphins	19
Bill Belichick	Cleveland Browns, New Engl	and Patriots 18
Joe Gibbs	Washington Redskins	17
Chuck Noll	Pittsburgh Steelers	16

BEST POSTSEASON RECORDS IN NFL HISTORY (Min. 10 games)

	(Pillin 10 gain			
Head Coach	Team(s)	w	L	Pct.
Vince Lombardi	GB/WAS	9	1	.900
Tom Flores	Oakland	8	3	.727
Bill Walsh	San Francisco	10	4	.714
Joe Gibbs	WAS	17	7	.708
Bill Belichick	CLE/NE	18	8	.692
limmy Johnson	DAI /MTA	۵	1	602

ALL-TIME SUPER BOWL BERTHS

Super Bowls	Team
8	Dallas
8	Pittsburgh
7	New England
6	San Francisco
6	Denver
5	GB, NYG, OAK, W

2012 AFC EAST CHAMPIONS

The Patriots claimed the AFC East Division title for the fourth consecutive season and for the 12th time under Robert Kraft.

DIVISION CHAMPIONSHIPS SINCE 1994

New England Patriots	12
Pittsburgh Steelers	
Green Bay Packers	
Indianapolis Colts	

BELICHICK IN THE POSTSEASON

With the victory over Houston (01/13/13), Bill Belichick collected his 18th playoff win and broke a tie with Joe Gibbs for third-most among head coaches in NFL history. Belichick is behind only Tom Landry (20) and Don Shula (19) in career postseason wins.

MOST PLAYOFF WINS BY AN NFL HEAD COACH

Coach	Team(s)	Wins
	Dallas Cowboys	
Don Shula	Baltimore Colts, Miami Dolphins	19
Bill Belichick	Cleveland Browns, New England	Patriots18
Joe Gibbs	Washington Redskins	17
Chuck Noll	Pittsburgh Steelers	16

BEST POSTSEASON RECORDS IN NFL HISTORY (Min. 10 games)

Head Coach	Team(s)	W	L	Pct.
Vince Lombardi	GB/WAS	9	1	.900
Tom Flores	Oakland	8	3	.727
Bill Walsh	San Francisco	10	4	.714
Joe Gibbs	WAS	17	7	.708
Bill Belichick	CLE/NE	18	8	.692
Jimmy Johnson	DAL/MIA	9	4	.692



PATRIOTS IN THE PLAYOFFS

KRAFT'S SIX CONFERENCE CHAMPIONSHIPS ARE THE MOST OF ANY NFL OWNER IN SUPER BOWL ERA

The 2011 AFC Championship was the sixth conference championship for Robert Kraft as Patriots owner. Kraft is the first NFL owner to bring his team to six Super Bowls and his six conference championships are the most of any NFL owner in the Super Bowl Era (since 1966). Seven NFL owners brought their teams to five Super Bowls, but Kraft is the first NFL owner to lead his team to six Super Bowl appearances.

MOST CONFERENCE CHAMPIONSHIPS BY AN OWNER IN SUPER BOWL ERA

Owner	Team(s)	#	Seasons	Super Bowl Appearances
Robert Kraft	New England	6	1996, 2001, 2003, 2004, 2007, 2011	XXXI, XXXVI, XXXVIII, XXXIX, XLII, XLVI
Pat Bowlen	Denver	5	1986, 1987, 1989, 1997, 1998	XXI, XXII, XXIV, XXXII, XXXIII
Jack Kent Cooke	Washington	5	1972, 1982, 1983, 1987, 1991	VII, XVII, XVIII, XXII, XXVI
Al Davis	Oakland/L.A. Raiders	5	1967, 1976, 1980, 1983, 2002	II, XI, XV, XVIII, XXXVII
Eddie DeBartolo	San Francisco	5	1981, 1984, 1988, 1989, 1994	XVI, XIX, XXIII, XXIV, XXIX
Clint Murchison	Dallas	5	1970, 1971, 1975, 1977, 1978	V, VI, X, XII, XIII
Packers Stockholders	Green Bay	5	1966, 1967, 1996, 1997, 2010	I, II, XXXI, XXXII, XLV
Joe Robbie	Miami	5	1971, 1972, 1973, 1982, 1984	VI, VII, VIII, XVII, XIX
Art Rooney	Pittsburgh	4	1974, 1975, 1978, 1979	IX, X, XII, XIV
Dan Rooney	Pittsburgh	4	1995, 2005, 2008, 2010	XXX, XL, XLIII, XLV
Ralph Wilson	Buffalo	4	1990, 1991, 1992, 1993	XXV, XXVI, XXVII, XXVIII
Max Winter	Minnesota	4	1969, 1973, 1974, 1976	IV, VII, IX, XI
Georgia Frontiere	L.A./St. Louis Rams	3	1979, 1999, 2001	XIV, XXXIV, XXXVI
Jerry Jones	Dallas	3	1992, 1993, 1995	XXXVII, XXXVIII, XXX
Wellington Mara	N.Y. Giants	3	1986, 1990, 2000	XXI, XXV, XXXV

SUPER COMBINATION

New England head coach Bill Belichick and quarterback Tom Brady won their fifth conference championship together in 2011, becoming the first head coach and quarterback tandem to win five conference titles in the Super Bowl Era (since 1966). Three other coach/quarterback duos have qualified for four Super Bowls – Dallas' Tom Landry and Roger Staubach; Buffalo's Marv Levy and Jim Kelly; and Pittsburgh's Chuck Noll and Terry Bradshaw.

MOST CONFERENCE CHAMPIONSHIPS BY A HEAD COACH-QUARTERBACK TANDEM

<u>Quarterback</u>	Head Coach	Team	Conf. Titles	Years
Tom Brady	Bill Belichick	Patriots	5	2001, 2003, 2004, 2007, 2011
Roger Staubach	Tom Landry	Dallas	4	1971, 1975, 1977, 1978
Jim Kelly	Marv Levy	Buffalo	4	1990, 1991, 1992, 1993
Terry Bradshaw	Chuck Noll	Pittsburgh	4	1974, 1975, 1978, 1979

BELICHICK'S FIVE CONFERENCE TITLES TIED FOR SECOND MOST OF ANY HEAD COACH IN SUPER BOWL ERA

The 2011 AFC Championship was Bill Belichick's fifth conference championship as a head coach. Belichick's five conference titles are tied with Tom Landry's total for the second most in NFL history during the Super Bowl Era (since 1966). The only head coach to bring his team to the Super Bowl more times than Belichick is Don Shula (6).

MOST CONFERENCE CHAMPIONSHIPS BY A HEAD COACH IN SUPER BOWL ERA

Team(s)	#	Seasons	Super Bowl Appearances
Balt. Colts/Miami	6	1968, 1971, 1972, 1973, 1982, 1984	III, VI, VII, VIII, XVII, XIX
New England	5	2001, 2003, 2004, 2007, 2011	XXXVI, XXXVIII, XXXIX, XLII, XLVI
Dallas	5	1970, 1971, 1975, 1977, 1978	V, VI, X, XII, XIII
Washington	4	1982, 1983, 1987, 1991	XVII, XVIII, XXII, XXVI
Minnesota	4	1969, 1973, 1974, 1976	IV, VII, IX, XI
Buffalo	4	1990, 1991, 1992, 1993	XXV, XXVI, XXVII, XXVIII
Pittsburgh	4	1974, 1975, 1978, 1979	IX, X, XIII, XIV
Denver/Atlanta	4	1986, 1987, 1989, 1998	XXI, XXII, XXIV, XXIII
	Balt. Colts/Miami New England Dallas Washington Minnesota Buffalo Pittsburgh	Balt. Colts/Miami 6 New England 5 Dallas 5 Washington 4 Minnesota 4 Buffalo 4 Pittsburgh 4	Balt. Colts/Miami 6 1968, 1971, 1972, 1973, 1982, 1984 New England 5 2001, 2003, 2004, 2007, 2011 Dallas 5 1970, 1971, 1975, 1977, 1978 Washington 4 1982, 1983, 1987, 1991 Minnesota 4 1969, 1973, 1974, 1976 Buffalo 4 1990, 1991, 1992, 1993 Pittsburgh 4 1974, 1975, 1978, 1979

BRADY'S FIVE CONFERENCE TITLES TIED FOR MOST OF ANY STARTING QUARTERBACK IN SUPER BOWL ERA

The 2011 AFC Championship was Tom Brady's fifth conference title as a starting quarterback, tying John Elway for the most conference titles in NFL history during the Super Bowl Era (since 1966). Brady has started 14 or more games in 10 different NFL seasons (2001-07, 09-11), and has helped to lead his team to AFC Championships in five of those 10 seasons.

MOST CONFERENCE CHAMPIONSHIPS AS A STARTING QUARTERBACK IN SUPER BOWL ERA

Starting QB	Team(s)	#	Seasons	Super Bowl Appearances
Tom Brady	New England	5	2001, 2003, 2004, 2007, 2011	XXXVI, XXXVIII, XXXIX, XLII, XLVI
John Elway	Denver	5	1986, 1987, 1989, 1997, 1998	XXI, XXII, XXIV, XXXII, XXXIII
Terry Bradshaw	Pittsburgh	4	1974, 1975, 1978, 1979	IX, X, XIII, XIV
Jim Kelly	Buffalo	4	1990, 1991, 1992, 1993	XXV, XXVI, XXVII, XXVIII
Joe Montana	San Francisco	4	1981, 1984, 1988, 1989	XVI, XIX, XXIII, XXIV
Roger Staubach	Dallas	4	1971, 1975, 1977, 1978	VI, X, XII, XIII
Troy Aikman	Dallas	3	1992, 1993, 1995	XXXVII, XXXVIII, XXX
Bob Griese	Miami	3	1971, 1972, 1973	VI, VII, VIII
Ben Roethlisberger	Pittsburgh	3	2005, 2008, 2010	XL, XLIII, XLV
Fran Tarkenton	Minnesota	3	1973, 1974, 1976	VII, IX, XI
Kurt Warner	St. Louis/Arizona	3	1999, 2001, 2008	XXXIV, XXXVI, XLIII



2012 Season Rankings

TEAM					
Total Net Yards	6,846	Team History	2 nd		
Total Net Yards	6,8 4 6	NFL History	5 th		
Points Scored	557	Team History	2 nd		
Points Scored	557	NFL History	3^{rd}		
Touchdowns Scored	67	Team History	2 nd		
Touchdowns Scored	67	NFL History	t-4 th		
First Downs	444	Team History	1 st		
First Downs	444	NFL History	1 st		
Passing First Downs	256	Team History	2 nd		
Passing First Downs	256	NFL History	6 th		
Rushing First Downs	151	Team History	2 nd		
Net Passing Yards	4,662	Team History	3^{rd}		
Fewest Fumbles	7	Team History	1 st		
Fewest Interceptions	9	Team History	t-2 nd		
Turnover Differential	+25	Team History	2 nd		
Turnover Differential	+25	NFL in 2012	1 st		

T	ОМ ВЕ	RADY	
Passing Yards	4,827	Team History	2 nd
Passing Yds/Game	301.7	NFL History	14 th
Passing Yds/Game	301.7	Team History	2 nd
Passing Yds in a Game	443	AFC in 2012	1 st
Longest Pass	83	AFC in 2012	1 st
Completions	401	Team History	t-1 st
Touchdown Passes	34	Team History	4 th

3 rd
2 nd
1 st
4 th
8 th
4 th



STEVAN RIDLEY					
Rushing Yards	1,263	Team History	4 th		
Rushing Yards	1,263	NFL in 2012	7 th		
Rushing Yards	1,263	AFC in 2012	3 rd		
Rushing Touchdowns	12	Team History	t-5 th		
Rushing Touchdowns	12	NFL in 2012	t-3 rd		
Scoring Nonkickers	72	NFL in 2012	t-7 th		
Scoring Nonkickers	72	AFC in 2012	t-3 rd		
Total First Downs	84	NFL in 2012	5 th		
Total First Downs	84	AFC in 2012	2 nd		
Rushing First Downs	82	NFL in 2012	3 rd		
Rushing First Downs	82	AFC in 2012	1 st		



ROB GRONKOWSKI							
Receiving TDs TE	11	NFL in 2012	t-4 th				
Scoring Nonkickers	60	NFL in 2012	t-11 th				
Scoring Nonkickers	66	AFC in 2012	t-5 th				
Receiving Yards TE	790	NFL in 2012	7 th				
Receiving Yards TE	790	AFC in 2012	3 rd				

STEPHEN GOSTKOWSKI							
Scoring	153	NFL in 2012	1 st				
Scoring	153	Team History	2 nd				
Extra Points	66	Team History	2 nd				
Extra Points	66	NFL History	t-3 rd				
Field Goals	29	Team History	5 th				

JEROD MAYO						
Tackles	184	Team History	5 th			

DEVIN MCOURTY						
nterceptions	5	AFC in 2012	t-1 st			

PATRIOTS KEY CONTRIBUTORS

OFFENSE

WR Danny Amendola (FA-STL, '13)

Amendola will make his regular-season debut with the Patriots after spending the last four seasons with the St. Louis Rams ... Despite playing in just 11 games due to injury, Amendola amassed 666 receiving yards in St. Louis last year and averaged 10.6 yards per catch, a career high.

This is Amendola's first regular-season game vs. the Bills

LT Nate Solder (D1, '11)

Started in all 16 regular season games in 2012 at left tackle ... Also appeared in 16 games in 2011, making 13 starts - 11 at right tackle and two as a tackle-eligible tight end ... Started both postseason games at left tackle in 2012.

This is Solder's fifth regular season game vs. the Bills

LG Logan Mankins (D2, '05)

An eight-year mainstay at guard and five-time Pro Bowler who has started all 114 regular-season games and all 15 postseason games in which he has appeared since joining the Patriots in 2005.

This is Mankins' 14th regular season game vs. the Bills

OL Ryan Wendell (FA-'08)

Led all NFL players in playing time in 2012 by starting all 16 games at center and playing 1,379 snaps ... Was a key reserve on the offensive line and saw starting assignments at center and both guard positions before earning the starting center position in 2011 ... Made his NFL debut on special teams in the Patriots' season opener vs. Buffalo in 2009.

This is Wendell's eighth regular season game vs. the Bills

OL Dan Connolly (FA-'07)

Started in 14 regular season games in 2012 at right guard and also appeared at fullback in short yardage situations ... Took over as starting center after season-ending leg injury to Dan Koppen in the 2011 opener... Started at right guard for both postseason games in 2012.

This is Connolly's ninth regular season game vs. the Bills

RT Sebastian Vollmer (D2d, '09)

Started in 15 regular season games at right tackle in 2012, rebounding strong from an injury-ravaged 2011 in which he was inactive for 10 regular season and two playoff games ... Also started both playoff contests in 2012.

This is Vollmer's fifth regular season game vs. the Bills



WR Julian Edelman (D7a, '09)

Edelman enters 2013 with 72 punt returns for 943 yards during his Patriots career and is first in team history with a 13.1-yard average ... Edelman needs just three more punt returns to qualify for the all-time lead in NFL history ... Edelman scored on a 68-yard punt return and a 2-yard touchdown reception in a Week 11 win over the Indianapolis Colts.

TE Rob Gronkowski (D2a, '10)

Gronkowski is the first tight end in NFL history to have three straight 10-plus touchdown seasons (10 touchdowns in 2010, 18 in 2011, 10 in 2012). Gronkowski and Antonio Gates (13 in 2004 and 10 in 2005) are the only tight ends to have back-to-back 10-plus touchdown seasons... Gronkowski joins Randy Moss (2007, 2008 and 2009) and Corey Dillon (2004, 2005, 2006) as the only Patriots with three straight 10-plus touchdown seasons and three 10-plus seasons overall ... Gronkowski's 11 receiving touchdowns led the team in 2012.

This is Gronkowski's seventh regular season game vs. the Bills

QB Tom Brady (D6, '00)

Brady had 401 completions in 2012 for the second straight season, joining Drew Brees (5), Peyton Manning (2) and Matthew Stafford (2) as the only NFL quarterbacks with at least two 400 completion seasons ... Brady had eight 300-yard games in 2012 and now has 53 in his career, good for fifth all-time ... Brady has a 20-2 record in 22 starts against the Bills, tying him with Len Dawson for fewest starts a QB has needed to get to 20 wins against a team ... Brady also has seven 300-yard games against the Bills, the most against any NFL team. He has a 6-1 record against the Bills in those contests ... Brady needs one touchdown pass against the Bills to extend his streak of at least one touchdown pass per game to 49. Brady's streak is the second-longest of all-time behind only Drew Brees (54) ... Brady (44,806 yards) also needs 194 yards passing against the Bills to become just the ninth NFL player to reach 45,000 career passing yards.

This is Brady's 23rd regular season game vs. the Bills

Brady vs. Buffalo Bills (Regular Season)

<u>G</u>	<u>W-L</u>	<u>Att</u>	<u>Com</u>	<u>Yds</u>	Pct.	<u>TD</u>	<u>INT</u>	<u>LG</u>
22	20-2	695	452	5,407	65.0	51	17	53

RB Stevan Ridley (D3a, '11)

Ridley finished third in the AFC with 1,263 yards rushing in 2012, good for fourth most in franchise history. Ridley is the 12^{th} Patriots player to reach 1,000 yards rushing and just the fifth Patriots player to reach 1,200 yards ... Ridley also scored 12 rushing TDs, good for second in the AFC behind Texans RB Arian Foster (12) ... It is the 13^{th} time that a Patriots running back has finished a season with 10 or more rushing yards ... Ridley (12) and TE Rob Gronkowski (11) both had 10-plus touchdowns on the year. It is the third straight season and fifth time in team history that the Patriots have had two players finish with 10 or more touchdowns in a season ... Ridley had four 100-yard rushing days in 2012, including one at Buffalo (9/30) where he finished with 106 yards and two touchdowns.

This is Ridley's fifth regular season game vs. the Bills

TE Michael Hoomanawanui (FA-'12)

Hoomanawanui played in 14 games in 2012 in his first season with the Patriots ... Finished the season with 5 catches for 109 yards and 21.8 yards per catch, a career high ... Notched a career-high 41-yard reception against the 49ers (12/16) in the third quarter to set up a Tom Brady quarterback sneak for a touchdown ... Made his first career playoff start in the AFC Championship game against the Baltimore Ravens on 1/20.

This is Hoomanawanui's third regular season game vs. the Bills

RB Shane Vereen (D2b-'11)

Vereen played in 13 games in 2012 and finished with a career-high 400 total yards and four touchdowns ... Rushed for 251 yards on 62 attempts for a 4.0 average, including a 49-yard effort on just eight carries for a 6.1 average against the Jets on 10/21 ... Connected with Tom Brady for an 83-yard TD reception in the second quarter against the Jets on 11/22 for what would be the longest Patriots reception of the season.

This is Vereen's third regular season game against the Bills.

PATRIOTS KEY CONTRIBUTORS

DEFENSE

DE Chandler Jones (D1a, '12)

Jones started in 14 games during his rookie year in 2012 and recorded six sacks, second on the team behind DL Rob Ninkovich's eight ... Was named the NFL Defensive Rookie of the Month in September 2012 by recording three sacks and two forced fumbles in his first four NFL games ... Jones forced three fumbles on sacks in 2012 and also defensed five passes.

This is Jones' third regular-season game vs. the Bills

DT Vince Wilfork (D1, '04)

Wilfork started in all 16 games for the Patriots in 2012. He forced two fumbles and recovered four, tying him for the team lead with DL Rob Ninkovich (3) ... Wilfork also recorded three sacks on the season. His first of the season came on a strip-sack of Bills quarterback Ryan Fitzpatrick in the first quarter of the team's Week 10 win over Buffalo. Jermaine Cunningham recovered the football ... Wilfork has played in 138 games with 128 starts over nine seasons with the Patriots (2004-12) ... The Patriots own a 107-31 (.775) record in Wilfork's 138 career regular-season games ... Wilfork is 16-1 in 17 career games against the Rills

This is Wilfork's 18th regular-season game vs. the Bills

DT Tommy Kelly (FA-'13)

Kelly was a mainstay at defensive tackle for the past nine seasons with the Oakland Raiders. He had started every regular season game for the club dating back to 2008 ... Kelly recorded one sack and two passes defensed in 16 starts for Oakland in 2012 ... Recorded his first career interception in 2011 when he picked off Christian Ponder in the third quarter against the Minnesota Vikings on 11/20.

This is Kelly's fourth regular-season game vs. the Bills

DL Rob Ninkovich (FA-'09)


Ninkovich played in all 16 games in 2012 and started the last 15 after coming in as a reserve in the season opener at Tennessee (9/9) ... Led the team in sacks (8.0) and co-led the team in forced fumbles (5) with Brandon Spikes and fumble recoveries (4) with Vince Wilfork ... Ninkovich and Spikes' five forced fumbles tied them for third in the AFC in 2012 ... Ninkovich returned his first interception for a touchdown in 2011 when he took a Mark Sanchez pass 12 yards for the score in against the Jets (11/13).

This is Ninkovich's 10th regular-season game vs. the Bills

LB Jerod Mayo (D1, '08)

Mayo led the Patriots with 184 tackles in 2012 and has now recorded 100 or more tackles in five straight years. He is the first player in Patriots history to register 100 tackles in his first five NFL seasons ... Mayo matched a career best by recording at least 10 tackles in 10 games, including a season-high 20 tackles in a win over the Jets on 10/28... He also finished second on the team with four forced fumbles and recorded three sacks and an interception... Mayo is 9-1 in 10 career games vs. the Bills.

This is Mayo's 11th regular-season game vs. the Bills



LB Brandon Spikes (D2c,'10)

Spikes finished with a career-high 128 tackles in 2012 and was the only other Patriot besides Jerod Mayo to record 100 or more tackles... Spikes had 10 or more tackles in six games in 2012 ... He also finished with five forced fumbles, tied for third in the AFC with teammate Rob Ninkovich ... Spikes also recorded one sack and six passes defensed.

This is Spikes' sixth regular-season game vs. the Bills

LB Dont'a Hightower (D1b,'12)

Hightower scored a touchdown in his first NFL game when he recovered a fumble caused by a Chandler Jones strip sack on the 6-yard line and ran in for the score in the Patriots season-opening win at Tennessee (9/9) ... Started in 13 games his rookie season and finished with 75 total tackles, four sacks, three passes defensed and two fumble recoveries ... Tallied a career-high 10 tackles and one pass defensed vs. San Francisco (12/16).

This is Hightower's third regular-season game vs. the Bills

CB Agib Talib (Tr-'12)

Talib played in six games for the Patriots after being traded midway through the season from the Tampa Bay Buccaneers... In the second quarter of his first start with the Patriots, Talib notched his first interception as a Patriot and returned it 59 yards for a touchdown. The interception return was the longest of his career and gave the Patriots a 21-14 lead in a Week 11 win over Indianapolis... Talib also recorded his first fumble recovery of the season on 12/16 vs. San Francisco.

This is Talib's second regular-season game vs. the Bills

DB Devin McCourty (D1,'10)

McCourty made nine starts at cornerback and seven starts at safety in 2012... Finished with 89 tackles, 13 passes defensed and five interceptions, three of which came against the Bills ... McCourty recorded two interceptions for 34 yards in the Patriots Week 4 win at Buffalo ... In a Week 10 win vs. Buffalo, he intercepted Bills quarterback Ryan Fitzpatrick in the end zone with 23 seconds left in the game to seal the victory for New England ... The interception was McCourty's third of the season, all three having come against Fitzpatrick ... McCourty was named the AFC Special Teams Player of the Week following his 104-yard kickoff return for a touchdown in the first quarter of the team's Week 7 win against the Jets. The return was the second longest in team history behind Ellis Hobbs' 108-yard return against the Jets on Sept. 9, 2007.

This is McCourty's seventh regular-season game vs. the Bills



S Steve Gregory (UFA-SD, '12)

Gregory started in 12 games in 2012 and recorded 55 tackles including a careerhigh three interceptions... He returned from injury in Week 10 to play against Buffalo and recorded five tackles in his return to the field... Gregory registered his first interception as a Patriot in the first quarter of Week 3's game at Baltimore. Gregory picked off Joe Flacco and returned the ball 36 yards to the Baltimore 6-yard line. Gregory's 36-yard interception return is second to the 41-yard return he had vs. San Francisco on Dec. 16, 2010 when he played with San Diego.

This is Gregory's fifth regular-season game vs. the Bills

CB Alfonzo Dennard (D7a, '12)

Dennard appeared in 10 of the team's last 12 games in 2012 after missing the first four due to injury... Recorded 35 tackles and three interceptions in his rookie campaign, including an 87-yard interception return for a touchdown in a Week 11 win over Indianapolis ... Dennard also had seven passes defensed and one forced fumble on the season.

This is Dennard's second regular-season game vs. the Bills



THE TEAM OF THE DECADE

hen Robert Kraft purchased the New England Patriots in 1994, few would have thought that 17 years later the franchise would be the undisputed team of the decade in the first decade of the new millennium. Kraft brought a winning vision to the organization and dedicated his resources to building a consistent winner. On Jan. 27, 2000, Kraft hired Bill Belichick to coach the team, and three months later the team drafted then-unheralded quarterback Tom Brady, putting the final pieces in place for the Patriots to become the most successful NFL team of the 2000s. Below is a look at the accomplishments of the Patriots during the first decade of the new millennium that earned the Patriots the "Team of the Decade" moniker.

THE PATRIOTS' UNMATCHED NFL SUCCESS FROM 2000-2009

S	David Tit			
	Bowl Tit		0	
New England				
Pittsburgh				
Baltimore				
Indianapolis				
New Orleans				
N.Y. Giants				
Tampa Bay			1	
	rence Tit			
New England				
Indianapolis				
N.Y. Giants				
Pittsburgh				
10 Teams	sion Title		I	
New England			7	
Indianapolis				
Philadelphia				
Pittsburgh				
San Diego				
Note: The Patriots a				1
lead twice during the				
on tiebreakers in 200				
	off Wins			
New England			14	
Philadelphia				
Pittsburgh				
Indianapolis				
Baltimore			8	
Playoff Win	ning Per	centa	ge	
<u>Team</u>	W	L	ge <u>Pct.</u>	
Team New England	W 14	L	.777	
Team New England New Orleans	14 5	4 2	.777 .714	
Team New England New Orleans Pittsburgh	14 5 10	4 2 4	Pct. .777 .714 .714	
Team New England New Orleans Pittsburgh Arizona	14 5 10 4	4 2 4 2	Pct. .777 .714 .714 .667	
Team New England New Orleans Pittsburgh Arizona Carolina	14 5 10 4 5	4 2 4 2 3	Pct. .777 .714 .714 .667 .625	
Team New England New Orleans Pittsburgh Arizona Carolina Baltimore	14 5 10 4 5 8	4 2 4 2 3 5	Pct. .777 .714 .714 .667	
Team New England New Orleans Pittsburgh Arizona Carolina Baltimore Playoff (W 14 5 10 4 5 8	4 2 4 2 3 5	Pct777 .714 .714 .667 .625 .615	
Team New England New Orleans Pittsburgh Arizona Carolina Baltimore Playoff (New England	W 14 5 10 4 5 8 Games Pl	4 2 4 2 3 5 ayed	Pct777 .714 .714 .667 .625 .615	
Team New England New Orleans Pittsburgh Arizona Carolina Baltimore Playoff (New England Philadelphia	W 14 5 10 4 5 8 Games Pl	4 2 4 2 3 5 ayed	Pct777 .714 .714 .667 .625 .615	
Team New England New Orleans Pittsburgh Arizona Carolina Baltimore Playoff (New England Philadelphia Indianapolis	W 14 5 10 4 5 8 Games PI	4 2 4 2 3 5 ayed	Pct	
Team New England New Orleans Pittsburgh Arizona Carolina Baltimore Playoff (New England Philadelphia Indianapolis Pittsburgh	W 14 5 10 4 5 8 Games PI	4 2 4 2 3 5 ayed	Pct1818181714	
Team New England New Orleans Pittsburgh Arizona Carolina Baltimore Playoff (New England Philadelphia Indianapolis Pittsburgh Baltimore	W 14 5 10 4 5 8 Sames PI	4 2 4 2 3 5 ayed	Pct1818181714	
Team New England New Orleans Pittsburgh Arizona Carolina Baltimore Playoff (New England Philadelphia Indianapolis Pittsburgh Baltimore N.Y. Giants	W 14 5 10 4 5 8 Games PI	4 2 4 2 3 5 ayed	Pct1818181714	
Team New England New Orleans Pittsburgh Arizona Carolina Baltimore Playoff (New England Philadelphia Indianapolis Pittsburgh Baltimore N.Y. Giants Ove	W 14 5 10 4 5 8 Games PI	4 2 4 2 3 5 ayed	Pct	
Team New England New Orleans Pittsburgh Arizona Carolina Baltimore Playoff (New England Philadelphia Indianapolis Pittsburgh Baltimore N.Y. Giants Ove (Includes Regula	W 14 5 10 4 5 8 Games PI	4 2 4 2 3 5 ayed	Pct	
Team New England New Orleans Pittsburgh Arizona Carolina Baltimore Playoff (New England Philadelphia Indianapolis Pittsburgh Baltimore N.Y. Giants Ove (Includes Regula	W 14 5 10 4 5 8 Games PI	4 2 4 2 3 5 ayed	Pct	
Team New England New Orleans Pittsburgh Arizona Carolina Baltimore Playoff (New England Philadelphia Indianapolis Pittsburgh Baltimore N.Y. Giants Ove (Includes Regula New England Indianapolis	W 14 5 10 4 5 8 Games PI	4 2 4 2 3 5 ayed	Pct	
Team New England New Orleans Pittsburgh Arizona Carolina Baltimore Playoff (New England Philadelphia Indianapolis Pittsburgh Baltimore N.Y. Giants Ove (Includes Regula New England Indianapolis Pittsburgh	W 14 5 10 4 5 8 Games PI	4 2 4 2 3 5 ayed	Pct777 .714 .714 .667 .625 .615	
Team New England New Orleans Pittsburgh Arizona Carolina Baltimore Playoff (New England Philadelphia Indianapolis Pittsburgh Baltimore N.Y. Giants Ove (Includes Regula New England Indianapolis Pittsburgh Philadelphia	W 14 5 10 4 5 8 Games PI	L 4 2 4 2 3 5 5 ayed	Pct	
Team New England New Orleans Pittsburgh Arizona Carolina Baltimore Playoff (New England Philadelphia Indianapolis Pittsburgh Baltimore N.Y. Giants Ove (Includes Reguland Indianapolis Pittsburgh Indianapolis Pittsburgh Baltimore New England Indianapolis Pittsburgh Philadelphia Baltimore	W 14 5 10 4 5 8 Games PI	L 4 2 4 2 3 5 5 aayed	Pct777714667625615181714131111	
Team New England New Orleans Pittsburgh Arizona Carolina Baltimore Playoff (New England Philadelphia Indianapolis Pittsburgh Baltimore N.Y. Giants Ove (Includes Regula New England Indianapolis Pittsburgh Baltimore Overall Win	W 14 5 10 4 5 8 Games PI	L 4 2 4 2 3 5 sayed	Pct777 .714 .714 .667 .625 .6151817141311 ayoffs)126124113113100 ge	
Team New England New Orleans Pittsburgh Arizona Carolina Baltimore Playoff (New England Philadelphia Indianapolis Pittsburgh Baltimore N.Y. Giants Ove (Includes Regula New England Indianapolis Pittsburgh Baltimore Overall Win (Includes Regula	W 14 5 10 4 5 8 Games PI Frall Wins r Season	L 4 2 4 2 3 5 sayed	Pct	
Team New England New Orleans Pittsburgh Arizona Carolina Baltimore Playoff (New England Philadelphia Indianapolis Pittsburgh Baltimore N.Y. Giants Ove (Includes Regula New England Indianapolis Pittsburgh Baltimore Overall Win (Includes Regula	W 14 5 10 4 5 8 Games PI Frail Wins r Season	L 4 2 4 2 3 5 5 ayed	Pct	
Team New England New Orleans Pittsburgh Arizona Carolina Baltimore Playoff (New England Indianapolis Pittsburgh Baltimore N.Y. Giants Ove (Includes Reguland Indianapolis Indianapolis Baltimore Overall Win (Includes Reguland Coverall Win (Includes Reguland	M 14 5 10 4 5 8 Games PI Frail Wins r Season Frail Wins r Season W 126 5	L 4 2 4 2 3 5 5 sayed	Pct	
Team New England New Orleans Pittsburgh Arizona Carolina Baltimore Playoff (New England Philadelphia Indianapolis Pittsburgh Baltimore N.Y. Giants Ove (Includes Reguland New England Indianapolis Pittsburgh Baltimore Overall Win (Includes Reguland	M 14 5 10 4 5 8 Games PI Frall Wins r Season a W 126 5 124 5	L 4 2 4 2 3 3 5 5 sayed	Pct	
Team New England New Orleans Pittsburgh Arizona Carolina Baltimore Playoff (New England Philadelphia Indianapolis Pittsburgh Baltimore N.Y. Giants Ove (Includes Regula New England Indianapolis Pittsburgh Philadelphia Indianapolis Pittsburgh Coverall Win (Includes Regula Team New England Indianapolis Pittsburgh Philadelphia Baltimore	## 14	L 4 2 4 2 3 3 5 5 aayed	Pct	
Team New England New Orleans Pittsburgh Arizona Carolina Baltimore Playoff (New England Philadelphia Indianapolis Pittsburgh Baltimore N.Y. Giants Ove (Includes Reguland New England Indianapolis Pittsburgh Baltimore Overall Win (Includes Reguland	## 14	L 4 2 4 2 3 5 5 saayed	Pct	

CES	S FROM 2000-20	009	
Most	Victories in a Season		
	Team Now England	<u>Year</u> 2007	<u>W</u> 18
	New England New England	2007	17
	New England New England	2003	17
	Baltimore	2000	16
	St. Louis	2001	16
	Pittsburgh	2004	16
	Indianapolis	2006	16
	Indianapolis	2009	16
	New Orleans	2009	16
Vlost	Victories in a Single R		
	Team New England	<u>Year</u> 2007	16
	Pittsburgh	2004	15
	New England	2003	14
	New England	2004	14
	Indianapolis	2005	14
	Indianapolis	2009	14
	St. Louis	2001	14
	Playoff Game		0
	New England		
	Philadelphia		
	PittsburghIndianapolis		
	mulanapolis		0
	Major Sports League	e Titles, 2000-0)9
	Los Angeles Lakers	NBA	4
	New England Patriots	NFL	3
	San Antonio Spurs	NBA	3
	Boston Red Sox	MLB	2
	Detroit Red Wings	NHL	2
	Houston Dynamo	MLS	2
	Los Angeles Galaxy	MLS	2
	New Jersey Devils	NHL	2
	New York Yankees	MLB	2
	Pittsburgh Steelers	NFL	2
	San Jose Earthquakes	MLS	2
1	Major Sports Conferer	nce Titles, 2000)-09
	Los Angeles Lakers	NBA	6
	New England Patriots	NFL	4
	New England Revolution	n MLS	4
	Los Angeles Galaxy	MLS	4
	New York Yankees	MLB	4
	Detroit Red Wings	NHL	3
	New Jersey Devils	NHL	3
	San Antonio Spurs	NBA	3
	Cassana of NEL Dlav	a 66 A di va ma a ma a	4
	Seasons of NFL Play Philadelphia		
	New England		6
	Pittsburgh		
	Baltimore		
	Indianapolis		
	Green Bay		
	Oakland		
	Seattle		
	Now Orleans		2

New Orleans3



PATRIOTS FOOTBALL NETWORK

The **Patriots Football Network** (PFN) is the full portfolio of media offerings from the three-time Super Bowl Champion New England Patriots. PFN provides Patriots content produced both in-house and with media partners spanning print, television, radio and the Internet.

PATRIOTS ALL ACCESS

Emmy-Award winning Patriots All Access airs weekly throughout the season on WBZ, Channel 4 in Boston and regional affiliates. Patriots All Access features exclusive, behind-the-scenes access and in-depth weekly features on Patriots players and personnel. Hosted by WBZ's Steve Burton, the show features weekly sit-downs with Coach Bill Belichick, including the popular "Belestrator" segment where the coach breaks down upcoming opponents.

Fridays at 7:00 p.m and Sundays at 9:00 a.m. on **TV 38 in Boston; WNAC-TV in Providence**; Saturdays at 12:05 a.m. on **WMUR-TV in Manchester, N.H.** Saturdays at 5:00 a.m. on **WMTW-TV in Portland, Maine**; Saturdays at 5:00 p.m. on **WCTX-TV in Hartford, Conn.** Saturdays at 7:00 p.m. on **WFXQ-TV in Springfield, Mass.**; Sundays at 11:00 a.m. on **WVII-TV in Bangor, Maine**



TOTALLY PATRIOTS



otally Patriots is a unique, one of a kind Patriots show aimed for the next generation of Patriots fans. This weekly, youth oriented football show allows school aged fans unprecedented access to their favorite players, enabling them to ask questions in a relaxed, informal setting. It airs on TV-38 on Saturday at morning 10 a.m.

PATRIOTS TODAY AND PATRIOTS THIS WEEK

PATRIOTS TODAY: Available daily at Patriots.com.

PATRIOTS THIS WEEK: Fridays 9:30 p.m. on Comcast Sports Net

Patriots Today gives fans a daily, in-depth look at the club that is unmatched by any other outlet. Hosted by Jackie Brittain with daily reports from Brian Lowe and twice-weekly analysis from PFW's Paul Perillo. Patriots Today produces multiple segments each day during the season, with upwards of 45 minutes of upto-the minute Patriots news, information and analysis throughout the day. Patriots Today is the only place fans can watch complete broadcasts of full-length press conferences on a daily basis, plus daily locker room uncut segments. Every Friday at 10:30 p.m. on Comcast Sports Net, Scott Zolak will bring you Patriots This Week, providing a thorough recap of each week's developments.

PATRIOTS.COM

NEWS

Patriots.com features daily updates and exclusive content from the writers of *Patriots Football Weekly*, offering everything from breaking news to player features and the popular "Ask PFW" postings.

VIDEO

The first professional sports team website to offer streaming video provides Patriots fans with a variety of exclusive video content. Visitors can choose their channel and watch exclusive video from news to cheerleaders. Patriots.com also features video of every Patriots press conference, including postgame press conferences and Coach Belichick's weekday media updates.

AUDIO

Patriots Web Radio programming is available exclusively on Patriots.com beginning at noon each day, Monday through Friday. Kicking off the programming lineup is PFW In Progress, a daily online program that features candid commentary from the writers of *Patriots Football Weekly*. Following PFW In Progress is Patriots Playbook, hosted by John Rooke, featuring items from around the NFL. Fantasy Football Champs and Football Nation round out the Patriots.com radio lineup. Patriots.com also offers streaming audio of every Patriots press conference, as well as archives of Patriots.com Radio shows and exclusive podcasts.

PATRIOTS MONDAY ON WEEI

WEEI Sports Radio broadcasts Patriots Monday each week, offering fans unique insight and analysis from Coach Belichick and Tom Brady in addition to other Patriots players. WEEI will broadcast Patriots Monday live from Gillette Stadium each Monday, kicking off with Dennis & Callahan at 6:00 a.m.

PATRIOTS FRIDAY ON WAAF

WAAF broadcasts Patriots Friday each week, offering fans a look ahead at the weekend's game, match ups and rivalries. Various Patriots players will be featured on air.. WAAF will broadcast Patriots Fridays each week throughout the season with Greg Hill from the Hill-Man Morning Radio Show.

98.5 THE SPORTS HUB PATRIOTS RADIO NETWORK

A new era in Patriots Radio history began in 2009, with the move of the game broadcasts to 98.5 FM, Boston's Sports Hub. The transition to Boston's new all-sports radio station insures

that Patriots fans will continue to hear every kick, block and tackle in stereo, and without static, in crystal-clear FM quality. Fans all over New England will be able to listen in to any of 37 stations on the Safety Insurance 98.5 The Sports Hub Patriots Radio Network, starting with

ns on the
Sports Hub

rting with
s before kickoff, and capped off with

Patriots Preview three hours before kickoff, and capped off with Patriots Postgame for three hours after the final gun.

FLAGSHIP STATION 98.5 FM Boston's Sports Hub

	98	8.5 FM Boston's S	ports Hub		
MASSACHU	SETTS	1	NEW HA	MPSHIRE	
WAQY	Springfield	102.1 FM	WNNH	Concord	99.1 FM
WBEC	Pittsfield	1420 AM	WSAK	Hampton	102.1 FM
WPKZ	Fitchburg	1280 AM	WEMJ	Laconia	1490 AM
WNAW	N. Adams	1230 AM	WLNH	Laconia	98.3 FM
WBSM	New Bedford	1420 AM	WSHK	Portsmouth	105.3 FM
WPVQ	Greenfield	95.3 FM	Wfnq	Nashua	106.3 FM
WSAR	Fall River	1480 AM	WPKQ	N. Conway	103.7 FM
WWFX	Worcester	100.1 FM	WXXK	Lebanon	100.5 FM
WXTK	Hyannis	95.1 FM	WINQ	Keene	98.7 FM
			RHODE	ISLAND	
			WPRO	Providence	630 AM
MAINE			WEAN	Providence	99.7 FM
WEBB	Augusta	98.5 FM			
WEZQ	Bangor	92.9 FM	NEW YO	RK	
WBLM	Portland	102.9 FM	WUSP	Utica	95.5 FM
			WUSP	Utica	1550 AM
			WRCK	Utica	1480 AM
CONNECTIO	CUT				
WUCS	Hartford	97.9 FM	VERMO	TV	
WINY	Putnam	1350 AM	WBTN	Bennington	1370 AM
WMOS	New London	102.3 FM	WRFK	Barre	107.1 FM
			WKVT	Brattleboro	92.7 FM
			WCPV	Burlington	101.3 FM
			WEXP	Rutland	101.5 FM
			WIKE	Newport	1490 AM
			WSTJ	St Johnsbury	1340 AM



2013 Preseason Offensive Statistics

			* RUSHING	No. Yds Avg Long TD
WON 3, LOST 1 08/09 W 31-22	at Philadelphia	69 111	Blount	24 137 5.7 51t 2
08/16 W 25-21	Tampa Bay		Ridley	22 116 5.3 62 1
08/22 L 9-40	at Detroit	60,921	=	16 91 5.7 14 0
08/29 W 28-20	New York Giants		Bolden	11 58 5.3 25 0
00/23 W 20 20	N.E.	Opp.	Winn	15 52 3.5 14 1
TOTAL FIRST DOWN		83	Vereen	11 47 4.3 23 0
Rushing	28	25	Washington	5 22 4.4 9 0
Passing	52	54	Boyce	2 21 10.5 18 0
Penalty	7	4	Mallett	4 18 4.5 12 0
3rd Down: Made		25/65	Develin	3 6 2.0 4 0
3rd Down Pct.	37.3	38.5	Bartholomew	1 4 4.0 4 0
4th Down: Made		1/8	Brady	1 -1 -1.0 -1 0
4th Down Pct.	0.0	12.5	TEAM	115 571 5.0 62 4
POSSESSION AVG.	28:30	31:30	OPPONENTS	129 517 4.0 21 2
TOTAL NET YARDS	1443	1542	* RECEIVING	No. Yds Avg Long TD
	360.8	385.5	Thompkins	15 166 11.1 37 0
Avg. Per Game	275	294	Dobson	11 150 13.6 23 0
Total Plays	5.2	5.2	Edelman	10 75 7.5 22 0
Avg. Per Play		5.∠ 517	Sudfeld	8 101 12.6 22t 1
NET YARDS RUSHIN Avg. Per Game	142.8	129.3	Amendola	7 77 11.0 26t 1
-	115	129.3		7 71 10.1 40t 1
Total Rushes		1025	Boyce	7 62 8.9 18 1
NET YARDS PASSIN			Vereen Fells	
Avg. Per Game Sacked/Yards L	218.0	256.3 13/82	Sims	5 41 8.2 11 0 4 86 21.5 52t 2
		-, -		
Gross Yards	949	1107	Washington	
Att./Completio		152/92	Develin K. Aiken	3 15 5.0 9t 1
Completion Pct		60.5		2 23 11.5 15 0
Had Intercepte		1	Hoomanawanui	2 23 11.5 14 0
PUNTS/AVERAGE	23/45.1	22/46.6	Bolden	2 12 6.0 17 0
NET PUNTING AVG.	-,	22/40.9	Blount	1 12 12.0 12 0
PENALTIES/YARDS	19/120	32/259	TEAM	87 949 10.9 52t 7
FUMBLES/BALL LOS		5/2	OPPONENTS	92 1107 12.0 67 9
TOUCHDOWNS	12	11	* INTERCEPTIONS	No. Yds Avg Long TD
Rushing	4	2	Ryan	1 53 53.0 53t 1
Passing	7	9	TEAM	1 53 53.0 53t 1
Returns	1	0	OPPONENTS	4 32 8.0 21 0
* SCORE BY PERIC	DS Q1 Q2 Q3	Q4 OT PTS	* PUNTING	No. Yds Avg Net TB In Lg B
TEAM				
IDAM	22 37 14		Mesko	15 678 45.2 38.1 0 3 57 0
OPPONENTS	17 33 20			15 678 45.2 38.1 0 3 57 0 8 360 45.0 32.5 1 3 56 0
OPPONENTS	17 33 20 D-Ru-Pa-Rt K-PAT	33 0 103 FG S PTS	Mesko	15 678 45.2 38.1 0 3 57 0 8 360 45.0 32.5 1 3 56 0 23 1038 45.1 36.2 1 6 57 0
OPPONENTS	17 33 20 D-Ru-Pa-Rt K-PAT 0 0 0 0 10/10	33 0 103 FG S PTS 3/ 6 0 19	Mesko R. Allen TEAM OPPONENTS	15 678 45.2 38.1 0 3 57 0 8 360 45.0 32.5 1 3 56 0 23 1038 45.1 36.2 1 6 57 0 22 1026 46.6 40.9 1 6 61 0
OPPONENTS * SCORING T Gostkowski Blount	17 33 20 D-Ru-Pa-Rt K-PAT 0 0 0 0 10/10 2 2 0 0	33 0 103 FG S PTS 3/6 0 19 0 12	Mesko R. Allen TEAM OPPONENTS * PUNT RETURNS	15 678 45.2 38.1 0 3 57 0 8 360 45.0 32.5 1 3 56 0 23 1038 45.1 36.2 1 6 57 0 22 1026 46.6 40.9 1 6 61 0 Ret FC Yds Avg Long TD
OPPONENTS * SCORING T Gostkowski Blount Sims	17 33 20 D-Ru-Pa-Rt K-PAT 0 0 0 0 10/10 2 2 0 0 2 0 2 0	33 0 103 FG S PTS 3/ 6 0 19 0 12 0 12	Mesko R. Allen TEAM OPPONENTS	15 678 45.2 38.1 0 3 57 0 8 360 45.0 32.5 1 3 56 0 23 1038 45.1 36.2 1 6 57 0 22 1026 46.6 40.9 1 6 61 0 Ret FC Yds Avg Long TD 10 2 75 7.5 43 0
OPPONENTS * SCORING T Gostkowski Blount Sims Sudfeld	17 33 20 D-Ru-Pa-Rt K-PAT 0 0 0 0 10/10 2 2 0 0 2 0 2 0 1 0 1 0	33 0 103 FG S PTS 3/ 6 0 19 0 12 0 12	Mesko R. Allen TEAM OPPONENTS * PUNT RETURNS	15 678 45.2 38.1 0 3 57 0 8 360 45.0 32.5 1 3 56 0 23 1038 45.1 36.2 1 6 57 0 22 1026 46.6 40.9 1 6 61 0 Ret FC Yds Avg Long TD 10 2 75 7.5 43 0 4 2 32 8.0 22 0
OPPONENTS * SCORING T Gostkowski Blount Sims	17 33 20 D-Ru-Pa-Rt K-PAT 0 0 0 0 10/10 2 2 0 0 2 0 2 0 1 0 1 0 1 0 1 0	33 0 103 FG S PTS 3/ 6 0 19 0 12 0 12	Mesko R. Allen TEAM OPPONENTS * PUNT RETURNS Washington	15 678 45.2 38.1 0 3 57 0 8 360 45.0 32.5 1 3 56 0 23 1038 45.1 36.2 1 6 57 0 22 1026 46.6 40.9 1 6 61 0 Ret FC Yds Avg Long TD 10 2 75 7.5 43 0
OPPONENTS * SCORING T Gostkowski Blount Sims Sudfeld	17 33 20 D-Ru-Pa-Rt K-PAT 0 0 0 0 10/10 2 2 0 0 2 0 2 0 1 0 1 0	33 0 103 FG S PTS 3/ 6 0 19 0 12 0 12 0 8	Mesko R. Allen TEAM OPPONENTS * PUNT RETURNS Washington Edelman	15 678 45.2 38.1 0 3 57 0 8 360 45.0 32.5 1 3 56 0 23 1038 45.1 36.2 1 6 57 0 22 1026 46.6 40.9 1 6 61 0 Ret FC Yds Avg Long TD 10 2 75 7.5 43 0 4 2 32 8.0 22 0
OPPONENTS * SCORING T Gostkowski Blount Sims Sudfeld Amendola	17 33 20 D-Ru-Pa-Rt K-PAT 0 0 0 0 10/10 2 2 0 0 2 0 2 0 1 0 1 0 1 0 1 0	33 0 103 FG S PTS 3/6 0 19 0 12 0 12 0 8 0 6	Mesko R. Allen TEAM OPPONENTS * PUNT RETURNS Washington Edelman TEAM	15 678 45.2 38.1 0 3 57 0 8 360 45.0 32.5 1 3 56 0 23 1038 45.1 36.2 1 6 57 0 22 1026 46.6 40.9 1 6 61 0 Ret FC Yds Avg Long TD 10 2 75 7.5 43 0 4 2 32 8.0 22 0 14 4 107 7.6 43 0
OPPONENTS * SCORING T Gostkowski Blount Sims Sudfeld Amendola Boyce	17 33 20 D-Ru-Pa-Rt K-PAT 0 0 0 0 10/10 2 2 0 0 2 0 2 0 1 0 1 0 1 0 1 0 1 0 1 0	33 0 103 FG S PTS 3/6 0 19 0 12 0 12 0 8 0 6 0 6	Mesko R. Allen TEAM OPPONENTS * PUNT RETURNS Washington Edelman TEAM OPPONENTS	15 678 45.2 38.1 0 3 57 0 8 360 45.0 32.5 1 3 56 0 23 1038 45.1 36.2 1 6 57 0 22 1026 46.6 40.9 1 6 61 0 Ret FC Yds Avg Long TD 10 2 75 7.5 43 0 4 2 32 8.0 22 0 14 4 107 7.6 43 0 16 2 186 11.6 62 0
OPPONENTS * SCORING T Gostkowski Blount Sims Sudfeld Amendola Boyce Develin	17 33 20 D-Ru-Pa-Rt K-PAT 0 0 0 0 10/10 2 2 0 0 2 0 2 0 1 0 1 0 1 0 1 0 1 0 1 0 1 0 1 0	33 0 103 FG S PTS 3/6 0 19 0 12 0 12 0 8 0 6 0 6	Mesko R. Allen TEAM OPPONENTS * PUNT RETURNS Washington Edelman TEAM OPPONENTS * KICKOFF RETURNS	15 678 45.2 38.1 0 3 57 0 8 360 45.0 32.5 1 3 56 0 23 1038 45.1 36.2 1 6 57 0 22 1026 46.6 40.9 1 6 61 0 Ret FC Yds Avg Long TD 10 2 75 7.5 43 0 4 2 32 8.0 22 0 14 4 107 7.6 43 0 16 2 186 11.6 62 0 No. Yds Avg Long TD
OPPONENTS * SCORING T Gostkowski Blount Sims Sudfeld Amendola Boyce Develin Ridley	17 33 20 D-Ru-Pa-Rt K-PAT 0 0 0 0 10/10 2 2 0 0 2 0 2 0 1 0 1 0 1 0 1 0 1 0 1 0 1 0 1 0 1 1 0 0	33 0 103 FG S PTS 3/ 6 0 19 0 12 0 12 0 8 0 6 0 6 0 6 0 6	Mesko R. Allen TEAM OPPONENTS * PUNT RETURNS Washington Edelman TEAM OPPONENTS * KICKOFF RETURNS Boyce	15 678 45.2 38.1 0 3 57 0 8 360 45.0 32.5 1 3 56 0 23 1038 45.1 36.2 1 6 57 0 22 1026 46.6 40.9 1 6 61 0 Ret FC Yds Avg Long TD 10 2 75 7.5 43 0 4 2 32 8.0 22 0 14 4 107 7.6 43 0 16 2 186 11.6 62 0 No. Yds Avg Long TD 3 73 24.3 33 0
OPPONENTS * SCORING T Gostkowski Blount Sims Sudfeld Amendola Boyce Develin Ridley Ryan Vereen	17 33 20 D-Ru-Pa-Rt K-PAT 0 0 0 0 10/10 2 2 0 0 2 0 2 0 1 0 1 0 1 0 1 0 1 0 1 0 1 0 1 0 1 1 0 0 1 0 0 1	33 0 103 FG S PTS 3/6 0 19 0 12 0 12 0 8 0 6 0 6 0 6 0 6 0 6	Mesko R. Allen TEAM OPPONENTS * PUNT RETURNS Washington Edelman TEAM OPPONENTS * KICKOFF RETURNS Boyce Washington	15 678 45.2 38.1 0 3 57 0 8 360 45.0 32.5 1 3 56 0 23 1038 45.1 36.2 1 6 57 0 22 1026 46.6 40.9 1 6 61 0 Ret FC Yds Avg Long TD 10 2 75 7.5 43 0 4 2 32 8.0 22 0 14 4 107 7.6 43 0 16 2 186 11.6 62 0 No. Yds Avg Long TD 3 73 24.3 33 0 3 66 22.0 27 0
OPPONENTS * SCORING T Gostkowski Blount Sims Sudfeld Amendola Boyce Develin Ridley Ryan Vereen Winn	17 33 20 D-Ru-Pa-Rt K-PAT 0 0 0 0 10/10 2 2 0 0 2 0 2 0 1 0 1 0 1 0 1 0 1 0 1 0 1 0 1 0 1 1 0 0 1 1 0 0 1 1 0 0 1 0 1 0	33 0 103 FG S PTS 3/6 0 19 0 12 0 12 0 8 0 6 0 6 0 6 0 6 0 6 0 6	Mesko R. Allen TEAM OPPONENTS * PUNT RETURNS Washington Edelman TEAM OPPONENTS * KICKOFF RETURNS Boyce Washington J. Green	15 678 45.2 38.1 0 3 57 0 8 360 45.0 32.5 1 3 56 0 23 1038 45.1 36.2 1 6 57 0 22 1026 46.6 40.9 1 6 61 0 Ret FC Yds Avg Long TD 10 2 75 7.5 43 0 4 2 32 8.0 22 0 14 4 107 7.6 43 0 16 2 186 11.6 62 0 No. Yds Avg Long TD 3 73 24.3 33 0 3 66 22.0 27 0 2 52 26.0 31 0
OPPONENTS * SCORING T Gostkowski Blount Sims Sudfeld Amendola Boyce Develin Ridley Ryan Vereen Winn TEAM 1	17 33 20 D-Ru-Pa-Rt K-PAT 0 0 0 0 10/10 2 2 0 0 1 0 1 0 1 0 1 0 1 0 1 0 1 0 1 0 1 0 1 0 1 0 1 0 1 1 0 0 1 1 0 0 1 1 0 0 1 1 0 0 1 1 0 0 1 4 7 1 10/10	33 0 103 FG S PTS 3/6 0 19 0 12 0 12 0 8 0 6 0 6 0 6 0 6 0 6 0 6	Mesko R. Allen TEAM OPPONENTS * PUNT RETURNS Washington Edelman TEAM OPPONENTS * KICKOFF RETURNS Boyce Washington J. Green Slater Blount	15 678 45.2 38.1 0 3 57 0 8 360 45.0 32.5 1 3 56 0 23 1038 45.1 36.2 1 6 57 0 22 1026 46.6 40.9 1 6 61 0 Ret FC Yds Avg Long TD 10 2 75 7.5 43 0 4 2 32 8.0 22 0 14 4 107 7.6 43 0 16 2 186 11.6 62 0 No. Yds Avg Long TD 3 73 24.3 33 0 3 66 22.0 27 0 2 52 26.0 31 0 2 35 17.5 19 0
OPPONENTS * SCORING T Gostkowski Blount Sims Sudfeld Amendola Boyce Develin Ridley Ryan Vereen Winn TEAM 1 OPPONENTS 1	17 33 20 D-Ru-Pa-Rt K-PAT 0 0 0 0 10/10 2 2 0 0 1 0 1 0 1 0 1 0 1 0 1 0 1 0 1 0 1 0 1 0 1 0 1 0 1 1 0 0 1 1 0 0 1 1 0 0 1 1 0 0 1 1 0 0 1 4 7 1 10/10	33 0 103 FG S PTS 3/ 6 0 19 0 12 0 12 0 8 0 6 0 6 0 6 0 6 0 6 0 6 3/ 6 0 93 8/ 9 0 103	Mesko R. Allen TEAM OPPONENTS * PUNT RETURNS Washington Edelman TEAM OPPONENTS * KICKOFF RETURNS Boyce Washington J. Green Slater Blount	15 678 45.2 38.1 0 3 57 0 8 360 45.0 32.5 1 3 56 0 23 1038 45.1 36.2 1 6 57 0 22 1026 46.6 40.9 1 6 61 0 Ret FC Yds Avg Long TD 10 2 75 7.5 43 0 4 2 32 8.0 22 0 14 4 107 7.6 43 0 16 2 186 11.6 62 0 No. Yds Avg Long TD 3 73 24.3 33 0 3 66 22.0 27 0 2 52 26.0 31 0 2 35 17.5 19 0 1 27 27.0 27 0
OPPONENTS * SCORING T Gostkowski Blount Sims Sudfeld Amendola Boyce Develin Ridley Ryan Vereen Winn TEAM 1 OPPONENTS 1 2-Pt Conv: Sudfe	17 33 20 D-Ru-Pa-Rt K-PAT 0 0 0 0 10/10 2 2 0 0 2 0 2 0 1 0 1 0 1 0 1 0 1 0 1 0 1 0 1 0 1 0 1 0 1 0 1 0 1 1 0 0 1 1 0 0 1 1 0 0 1 1 0 0 1 0 1 0 1 2 9 0 9/9	33 0 103 FG S PTS 3/ 6 0 19 0 12 0 12 0 8 0 6 0 6 0 6 0 6 0 6 0 6 3/ 6 0 93 8/ 9 0 103	Mesko R. Allen TEAM OPPONENTS * PUNT RETURNS Washington Edelman TEAM OPPONENTS * KICKOFF RETURNS Boyce Washington J. Green Slater Blount Edelman	15 678 45.2 38.1 0 3 57 0 8 360 45.0 32.5 1 3 56 0 23 1038 45.1 36.2 1 6 57 0 22 1026 46.6 40.9 1 6 61 0 Ret FC Yds Avg Long TD 10 2 75 7.5 43 0 4 2 32 8.0 22 0 14 4 107 7.6 43 0 16 2 186 11.6 62 0 No. Yds Avg Long TD 3 73 24.3 33 0 3 66 22.0 27 0 2 52 26.0 31 0 2 35 17.5 19 0 1 27 27.0 27 0 1 4 4.0 4 0
OPPONENTS * SCORING T Gostkowski Blount Sims Sudfeld Amendola Boyce Develin Ridley Ryan Vereen Winn TEAM 1 OPPONENTS 1 2-Pt Conv: Sudfe SACKS: Buchanan	17 33 20 D-Ru-Pa-Rt K-PAT 0 0 0 0 10/10 2 2 0 0 2 0 2 0 1 0 1 0 1 0 1 0 1 0 1 0 1 0 1 0 1 0 1 0 1 1 0 0	33 0 103 FG S PTS 3/ 6 0 19 0 12 0 12 0 8 0 6 0 6 0 6 0 6 0 6 3/ 6 0 93 8/ 9 0 103 2-2 pikes 2,	Mesko R. Allen TEAM OPPONENTS * PUNT RETURNS Washington Edelman TEAM OPPONENTS * KICKOFF RETURNS Boyce Washington J. Green Slater Blount Edelman Haggerty	15 678 45.2 38.1 0 3 57 0 8 360 45.0 32.5 1 3 56 0 23 1038 45.1 36.2 1 6 57 0 22 1026 46.6 40.9 1 6 61 0 Ret FC Yds Avg Long TD 10 2 75 7.5 43 0 4 2 32 8.0 22 0 14 4 107 7.6 43 0 16 2 186 11.6 62 0 No. Yds Avg Long TD 3 73 24.3 33 0 3 66 22.0 27 0 2 52 26.0 31 0 2 35 17.5 19 0 1 27 27.0 27 0 1 4 4.0 4 0 1 22 22.0 22 0
OPPONENTS * SCORING T Gostkowski Blount Sims Sudfeld Amendola Boyce Develin Ridley Ryan Vereen Winn TEAM 1 OPPONENTS 1 2-Pt Conv: Sudfe SACKS: Buchanan Kelly 1.5, Ninko	17 33 20 D-Ru-Pa-Rt K-PAT 0 0 0 0 10/10 2 2 0 0 2 0 2 0 1 0 1 0 1 0 1 0 1 0 1 0 1 0 1 0 1 0 0 1 1 0 0 1 1 0 0 1 1 0 0 1 1 0 0 1 2 4 7 1 10/10 1 2 9 0 9/9 1d, TM 1-2, OPP 2.5, Benard 2, S	33 0 103 FG S PTS 3/ 6 0 19 0 12 0 12 0 8 0 6 0 6 0 6 0 6 0 6 3/ 6 0 93 8/ 9 0 103 2-2 pikes 2, es 1,	Mesko R. Allen TEAM OPPONENTS * PUNT RETURNS Washington Edelman TEAM OPPONENTS * KICKOFF RETURNS Boyce Washington J. Green Slater Blount Edelman Haggerty TEAM	15 678 45.2 38.1 0 3 57 0 8 360 45.0 32.5 1 3 56 0 23 1038 45.1 36.2 1 6 57 0 22 1026 46.6 40.9 1 6 61 0 Ret FC Yds Avg Long TD 10 2 75 7.5 43 0 4 2 32 8.0 22 0 14 4 107 7.6 43 0 16 2 186 11.6 62 0 No. Yds Avg Long TD 3 73 24.3 33 0 3 66 22.0 27 0 2 52 26.0 31 0 2 35 17.5 19 0 1 27 27.0 27 0 1 4 4 0 4 0 1 22 22.0 22 0 13 279 21.5 33 0
OPPONENTS * SCORING T Gostkowski Blount Sims Sudfeld Amendola Boyce Develin Ridley Ryan Vereen Winn TEAM 1 OPPONENTS 1 2-Pt Conv: Sudfe SACKS: Buchanan Kelly 1.5, Ninko	17 33 20 D-Ru-Pa-Rt K-PAT 0 0 0 0 10/10 2 2 0 0 2 0 2 0 1 0 1 0 1 0 1 0 1 0 1 0 1 1 0 0 1 0 0 1 1 0 0 1 1 0 0 1 1 0 0 0 1 1 0 0 1 1 0 0 1 1 0 0 1 1 0 0 1 2 9 0 9/9 1d, TM 1-2, OPP 2.5, Benard 2, Syvich 1.5, C. Jone	33 0 103 FG S PTS 3/ 6 0 19 0 12 0 12 0 8 0 6 0 6 0 6 0 6 0 6 3/ 6 0 93 8/ 9 0 103 2-2 pikes 2, es 1,	Mesko R. Allen TEAM OPPONENTS * PUNT RETURNS Washington Edelman TEAM OPPONENTS * KICKOFF RETURNS Boyce Washington J. Green Slater Blount Edelman Haggerty TEAM OPPONENTS * FIELD GOALS	15 678 45.2 38.1 0 3 57 0 8 360 45.0 32.5 1 3 56 0 23 1038 45.1 36.2 1 6 57 0 22 1026 46.6 40.9 1 6 61 0 Ret FC Yds Avg Long TD 10 2 75 7.5 43 0 4 2 32 8.0 22 0 14 4 107 7.6 43 0 16 2 186 11.6 62 0 No. Yds Avg Long TD 3 73 24.3 33 0 3 66 22.0 27 0 2 52 26.0 31 0 2 35 17.5 19 0 1 27 27.0 27 0 1 4 4.0 4 0 1 22 22.0 22 0 13 279 21.5 33 0 10 297 29.7 63 0
OPPONENTS * SCORING T Gostkowski Blount Sims Sudfeld Amendola Boyce Develin Ridley Ryan Vereen Winn TEAM 1 OPPONENTS 1 2-Pt Conv: Sudfe SACKS: Buchanan Kelly 1.5, Ninko Vallone 1, Vella	17 33 20 D-Ru-Pa-Rt K-PAT 0 0 0 0 10/10 2 2 0 0 2 0 2 0 1 0 1 0 1 0 1 0 1 0 1 0 1 1 0 0 1 0 1 0 1 1 0 0 1 0 1 0 1 1 0 0 2 4 7 1 10/10 1 2 9 0 9/9 1d, TM 1-2, OPP 2.5, Benard 2, Syvich 1.5, C. Jonno 1, Tarpinian	33 0 103 FG S PTS 3/6 0 19 0 12 0 12 0 8 0 6 0 6 0 6 0 6 0 6 3/6 0 93 8/9 0 103 2-2 pikes 2, es 1, 0.5, TM 13,	Mesko R. Allen TEAM OPPONENTS * PUNT RETURNS Washington Edelman TEAM OPPONENTS * KICKOFF RETURNS Boyce Washington J. Green Slater Blount Edelman Haggerty TEAM OPPONENTS * FIELD GOALS Gostkowski	15 678 45.2 38.1 0 3 57 0 8 360 45.0 32.5 1 3 56 0 23 1038 45.1 36.2 1 6 57 0 22 1026 46.6 40.9 1 6 61 0 Ret FC Yds Avg Long TD 10 2 75 7.5 43 0 4 2 32 8.0 22 0 14 4 107 7.6 43 0 16 2 186 11.6 62 0 No. Yds Avg Long TD 3 73 24.3 33 0 3 66 22.0 27 0 2 52 26.0 31 0 2 35 17.5 19 0 1 27 27.0 27 0 1 24 4.0 4 0 1 22 22.0 22 0 13 279 21.5 33 0 10 297 29.7 63 0 1-19 20-29 30-39 40-49 50+ 0/ 0 0 / 0 3 / 3 0 / 1 0/2
OPPONENTS * SCORING T Gostkowski Blount Sims Sudfeld Amendola Boyce Develin Ridley Ryan Vereen Winn TEAM 1 OPPONENTS 1 2-Pt Conv: Sudfe SACKS: Buchanan Kelly 1.5, Ninko Vallone 1, Vella OPP 10 FUM/LOST: Edelma	17 33 20 D-Ru-Pa-Rt K-PAT 0 0 0 0 10/10 2 2 0 0 2 0 2 0 1 0 1 0 1 0 1 0 1 0 1 0 1 1 0 0 1 0 0 1 1 0 0 1 1 0 0 1 1 0 0 0 1 1 0 0 1 1 0 0 1 1 0 0 1 1 0 0 1 2 9 0 9/9 1d, TM 1-2, OPP 2.5, Benard 2, Syvich 1.5, C. Jone	33 0 103 FG S PTS 3/6 0 19 0 12 0 12 0 8 0 6 0 6 0 6 0 6 3/6 0 93 8/9 0 103 2-2 pikes 2, es 1, 0.5, TM 13,	Mesko R. Allen TEAM OPPONENTS * PUNT RETURNS Washington Edelman TEAM OPPONENTS * KICKOFF RETURNS Boyce Washington J. Green Slater Blount Edelman Haggerty TEAM OPPONENTS * FIELD GOALS	15 678 45.2 38.1 0 3 57 0 8 360 45.0 32.5 1 3 56 0 23 1038 45.1 36.2 1 6 57 0 22 1026 46.6 40.9 1 6 61 0 Ret FC Yds Avg Long TD 10 2 75 7.5 43 0 4 2 32 8.0 22 0 14 4 107 7.6 43 0 16 2 186 11.6 62 0 No. Yds Avg Long TD 3 73 24.3 33 0 3 66 22.0 27 0 2 52 26.0 31 0 2 35 17.5 19 0 1 27 27.0 27 0 1 24 4.0 4 0 1 22 22.0 22 0 13 279 21.5 33 0 10 297 29.7 63 0 1-19 20-29 30-39 40-49 50+ 0/ 0 0 / 0 3 / 3 0 / 1 0/2
OPPONENTS * SCORING T Gostkowski Blount Sims Sudfeld Amendola Boyce Develin Ridley Ryan Vereen Winn TEAM 1 OPPONENTS 1 2-Pt Conv: Sudfe SACKS: Buchanan Kelly 1.5, Ninko Vallone 1, Vella OPP 10 FUM/LOST: Edelma	17 33 20 D-Ru-Pa-Rt K-PAT 0 0 0 0 10/10 2 2 0 0 2 0 2 0 1 0 1 0 1 0 1 0 1 0 1 0 1 1 0 0 1 0 1 0 1 1 0 0 1 0 1 0 1 1 0 0 2 4 7 1 10/10 1 2 9 0 9/9 1d, TM 1-2, OPP 2.5, Benard 2, Sivich 1.5, C. Jonno 1, Tarpinian n 2/0, Bolden 1/	33 0 103 FG S PTS 3/6 0 19 0 12 0 12 0 8 0 6 0 6 0 6 0 6 3/6 0 93 8/9 0 103 2-2 pikes 2, es 1, 0.5, TM 13,	Mesko R. Allen TEAM OPPONENTS * PUNT RETURNS Washington Edelman TEAM OPPONENTS * KICKOFF RETURNS Boyce Washington J. Green Slater Blount Edelman Haggerty TEAM OPPONENTS * FIELD GOALS Gostkowski TEAM OPPONENTS	15 678 45.2 38.1 0 3 57 0 8 360 45.0 32.5 1 3 56 0 23 1038 45.1 36.2 1 6 57 0 22 1026 46.6 40.9 1 6 61 0 Ret FC Yds Avg Long TD 10 2 75 7.5 43 0 4 2 32 8.0 22 0 14 4 107 7.6 43 0 16 2 186 11.6 62 0 No. Yds Avg Long TD 3 73 24.3 33 0 3 66 22.0 27 0 2 52 26.0 31 0 2 35 17.5 19 0 1 27 27.0 27 0 1 4 4.0 4 0 1 22 22.0 22 0 13 279 21.5 33 0 10 297 29.7 63 0 1-19 20-29 30-39 40-49 50+ 0/ 0 0/ 0 3/ 3 0/ 1 0/2 0/ 0 0/ 0 3/ 3 0/ 1 0/2
OPPONENTS * SCORING TO Gostkowski Blount Sims Sudfeld Amendola Boyce Develin Ridley Ryan Vereen Winn TEAM 1 OPPONENTS 1 2-Pt Conv: Sudfe SACKS: Buchanan Kelly 1.5, Ninko Vallone 1, Vella OPP 10 FUM/LOST: Edelma	17 33 20 D-Ru-Pa-Rt K-PAT 0 0 0 0 10/10 2 2 0 0 2 0 2 0 1 0 1 0 1 0 1 0 1 0 1 0 1 1 0 0 1 0 1 0 1 1 0 0 1 0 1 0 1 1 0 0 2 4 7 1 10/10 1 2 9 0 9/9 1d, TM 1-2, OPP 2.5, Benard 2, Sivich 1.5, C. Jonno 1, Tarpinian n 2/0, Bolden 1/	33 0 103 FG S PTS 3/6 0 19 0 12 0 12 0 8 0 6 0 6 0 6 0 6 3/6 0 93 8/9 0 103 2-2 pikes 2, es 1, 0.5, TM 13,	Mesko R. Allen TEAM OPPONENTS * PUNT RETURNS Washington Edelman TEAM OPPONENTS * KICKOFF RETURNS Boyce Washington J. Green Slater Blount Edelman Haggerty TEAM OPPONENTS * FIELD GOALS Gostkowski TEAM OPPONENTS Gostkowski: (44N,3	15 678 45.2 38.1 0 3 57 0 8 360 45.0 32.5 1 3 56 0 23 1038 45.1 36.2 1 6 57 0 22 1026 46.6 40.9 1 6 61 0 Ret FC Yds Avg Long TD 10 2 75 7.5 43 0 4 2 32 8.0 22 0 14 4 107 7.6 43 0 16 2 186 11.6 62 0 No. Yds Avg Long TD 3 73 24.3 33 0 3 66 22.0 27 0 2 52 26.0 31 0 2 35 17.5 19 0 1 27 27.0 27 0 1 4 4.0 4 0 1 22 22.0 22 0 13 279 21.5 33 0 10 297 29.7 63 0 1-19 20-29 30-39 40-49 50+ 0/ 0 0/ 0 3/ 3 0/ 1 0/2 0/ 0 2/ 2 3/ 4 3/ 3 0/ 046,53N) (39G,50N) (31G) ()
OPPONENTS * SCORING TO Gostkowski Blount Sims Sudfeld Amendola Boyce Develin Ridley Ryan Vereen Winn TEAM 1 OPPONENTS 1 2-Pt Conv: Sudfe SACKS: Buchanan Kelly 1.5, Ninko Vallone 1, Vella OPP 10 FUM/LOST: Edelma	17 33 20 D-Ru-Pa-Rt K-PAT 0 0 0 0 10/10 2 2 0 0 2 0 2 0 1 0 1 0 1 0 1 0 1 0 1 0 1 1 0 0 1 0 1 0 1 1 0 0 1 0 1 0 1 1 0 0 2 4 7 1 10/10 1 2 9 0 9/9 1d, TM 1-2, OPP 2.5, Benard 2, Sivich 1.5, C. Jonno 1, Tarpinian n 2/0, Bolden 1/	33 0 103 FG S PTS 3/6 0 19 0 12 0 12 0 8 0 6 0 6 0 6 0 6 3/6 0 93 8/9 0 103 2-2 pikes 2, es 1, 0.5, TM 13,	Mesko R. Allen TEAM OPPONENTS * PUNT RETURNS Washington Edelman TEAM OPPONENTS * KICKOFF RETURNS Boyce Washington J. Green Slater Blount Edelman Haggerty TEAM OPPONENTS * FIELD GOALS Gostkowski TEAM OPPONENTS Gostkowski: (44N,3 TM: (44N,34G,53N)(15 678 45.2 38.1 0 3 57 0 8 360 45.0 32.5 1 3 56 0 23 1038 45.1 36.2 1 6 57 0 22 1026 46.6 40.9 1 6 61 0 Ret FC Yds Avg Long TD 10 2 75 7.5 43 0 4 2 32 8.0 22 0 14 4 107 7.6 43 0 16 2 186 11.6 62 0 No. Yds Avg Long TD 3 73 24.3 33 0 3 66 22.0 27 0 2 52 26.0 31 0 2 35 17.5 19 0 1 27 27.0 27 0 1 4 4.0 4 0 1 22 22.0 22 0 13 279 21.5 33 0 10 297 29.7 63 0 1-19 20-29 30-39 40-49 50+ 0/ 0 0/ 0 3/ 3 0/ 1 0/2 0/ 0 2/ 2 3/ 4 3/ 3 0/0 24G,53N) (39G,50N) (31G) ()
OPPONENTS * SCORING T Gostkowski Blount Sims Sudfeld Amendola Boyce Develin Ridley Ryan Vereen Winn TEAM 1 OPPONENTS 1 2-Pt Conv: Sudfe SACKS: Buchanan Kelly 1.5, Ninko Vallone 1, Vella OPP 10 FUM/LOST: Edelma Sudfeld 1/1, Ver	17 33 20 D-Ru-Pa-Rt K-PAT 0 0 0 0 10/10 2 2 0 0 2 0 2 0 1 0 1 0 1 0 1 0 1 0 1 0 1 1 0 0 1 1 0 0 1 0 1 0 1 0 1 0 1 1 0 0 2 4 7 1 10/10 1 2 9 0 9/9 1d, TM 1-2, OPP 2.5, Benard 2, Sivich 1.5, C. Jonno 1, Tarpinian n 2/0, Bolden 1/	33 0 103 FG S PTS 3/6 0 19 0 12 0 12 0 8 0 6 0 6 0 6 0 6 0 6 3/6 0 93 8/9 0 103 2-2 pikes 2, es 1, 0.5, TM 13, 1, ton 1/1	Mesko R. Allen TEAM OPPONENTS * PUNT RETURNS Washington Edelman TEAM OPPONENTS * KICKOFF RETURNS Boyce Washington J. Green Slater Blount Edelman Haggerty TEAM OPPONENTS * FIELD GOALS Gostkowski TEAM OPPONENTS Gostkowski: (44N,3 TM: (44N,34G,53N) (OPP: () (37G,23G) (2	15 678 45.2 38.1 0 3 57 0 8 360 45.0 32.5 1 3 56 0 23 1038 45.1 36.2 1 6 57 0 22 1026 46.6 40.9 1 6 61 0 Ret FC Yds Avg Long TD 10 2 75 7.5 43 0 4 2 32 8.0 22 0 14 4 107 7.6 43 0 16 2 186 11.6 62 0 No. Yds Avg Long TD 3 73 24.3 33 0 16 2 186 11.6 62 0 No. Yds Avg Long TD 2 52 26.0 31 0 2 35 17.5 19 0 1 27 27.0 27 0 1 4 4.0 4 0 1 22 22.0 22 0 13 279 21.5 33 0 10 297 29.7 63 0 1-19 20-29 30-39 40-49 50+ 0/ 0 0/ 0 3/ 3 0/ 1 0/2
OPPONENTS * SCORING TO Gostkowski Blount Sims Sudfeld Amendola Boyce Develin Ridley Ryan Vereen Winn TEAM 1 OPPONENTS 1 2-Pt Conv: Sudfe SACKS: Buchanan Kelly 1.5, Ninko Vallone 1, Vella OPP 10 FUM/LOST: Edelma Sudfeld 1/1, Ver	17 33 20 D-Ru-Pa-Rt K-PAT 0 0 0 0 10/10 2 2 0 0 2 0 2 0 1 0 1 0 1 0 1 0 1 0 1 0 1 1 0 0 1 1 0 0 1 0 0 1 1 0 0 0 1 1 0 0 2 4 7 1 10/10 1 2 9 0 9/9 1d, TM 1-2, OPP 2.5, Benard 2, Syich 1.5, C. John no 1, Tarpinian n 2/0, Bolden 1/een 1/1, Washing	33 0 103 FG S PTS 3/6 0 19 0 12 0 12 0 8 0 6 0 6 0 6 0 6 0 6 3/6 0 93 8/9 0 103 2-2 pikes 2, es 1, 0.5, TM 13, 1, ton 1/1	Mesko R. Allen TEAM OPPONENTS * PUNT RETURNS Washington Edelman TEAM OPPONENTS * KICKOFF RETURNS Boyce Washington J. Green Slater Blount Edelman Haggerty TEAM OPPONENTS * FIELD GOALS Gostkowski TEAM OPPONENTS Gostkowski TEAM OPPONENTS Gostkowski TEAM OPPONENTS Gostkowski TEAM OPPONENTS GOSTROWSKI: (44N,3 TM: (44N,34G,53N) (OPP: ()(37G,23G) (2) Yds/Att TD TD% I	15 678 45.2 38.1 0 3 57 0 8 360 45.0 32.5 1 3 56 0 23 1038 45.1 36.2 1 6 57 0 22 1026 46.6 40.9 1 6 61 0 Ret FC Yds Avg Long TD 10 2 75 7.5 43 0 4 2 32 8.0 22 0 14 4 107 7.6 43 0 16 2 186 11.6 62 0 No. Yds Avg Long TD 3 73 24.3 33 0 16 2 186 11.6 62 0 No. Yds Avg Long TD 2 52 26.0 31 0 2 35 17.5 19 0 1 27 27.0 27 0 1 24 4.0 4 0 1 22 22.0 22 0 13 279 21.5 33 0 10 297 29.7 63 0 1-19 20-29 30-39 40-49 50+ 0/ 0 0/ 0 3/ 3 0/ 1 0/2 0/ 0 0
OPPONENTS * SCORING TO Gostkowski Blount Sims Sudfeld Amendola Boyce Develin Ridley Ryan Vereen Winn TEAM 1 OPPONENTS 1 2-Pt Conv: Sudfe SACKS: Buchanan Kelly 1.5, Ninko Vallone 1, Vella OPP 10 FUM/LOST: Edelma Sudfeld 1/1, Ver	17 33 20 D-Ru-Pa-Rt K-PAT 0 0 0 0 10/10 2 2 0 0 2 0 2 0 1 0 1 0 1 0 1 0 1 0 1 0 1 1 0 0 1 0 0 1 1 0 0 1 1 0 0 1 1 0 0 0 1 1 0 0 1 1 0 0 1 2 9 0 9/9 1d, TM 1-2, OPP 2.5, Benard 2, Syvich 1.5, C. John no 1, Tarpinian n 2/0, Bolden 1/een 1/1, Washing	33 0 103 FG S PTS 3/ 6 0 19 0 12 0 12 0 8 0 6 0 6 0 6 0 6 0 6 3/ 6 0 93 8/ 9 0 103 2-2 pikes 2, es 1, 0.5, TM 13, 1, ton 1/1 P Yds Cmp% 42 447 55.3	Mesko R. Allen TEAM OPPONENTS * PUNT RETURNS Washington Edelman TEAM OPPONENTS * KICKOFF RETURNS Boyce Washington J. Green Slater Blount Edelman Haggerty TEAM OPPONENTS * FIELD GOALS Gostkowski TEAM OPPONENTS	15 678 45.2 38.1 0 3 57 0 8 360 45.0 32.5 1 3 56 0 23 1038 45.1 36.2 1 6 57 0 22 1026 46.6 40.9 1 6 61 0 Ret FC Yds Avg Long TD 10 2 75 7.5 43 0 4 2 32 8.0 22 0 14 4 107 7.6 43 0 16 2 186 11.6 62 0 No. Yds Avg Long TD 3 73 24.3 33 0 3 66 22.0 27 0 2 52 26.0 31 0 2 35 17.5 19 0 1 27 27.0 27 0 1 27 27.0 27 0 1 27 27.0 27 0 1 27 27.0 27 0 1 24 4.0 4 0 1 22 22.0 22 0 13 279 21.5 33 0 10 297 29.7 63 0 1-19 20-29 30-39 40-49 50+ 0/ 0 0/ 0 3/ 3 0/ 1 0/2 0/ 0 0/ 0 3/ 3 0/ 1 0/2 0/ 0 0/ 0 3/ 3 0/ 1 0/2 0/ 0 0/ 0 3/ 3 0/ 1 0/2 0/ 0 0/ 0 3/ 3 0/ 1 0/2 0/ 0 0/ 0 3/ 3 0/ 1 0/2 0/ 0 0/ 0 3/ 3 0/ 1 0/2 0/ 0 0/ 0 3/ 3 0/ 1 0/2 0/ 0 0/ 0 3/ 3 0/ 1 0/2 0/ 0 0/ 0 3/ 3 0/ 1 0/2 0/ 0 0/ 0 3/ 3 0/ 1 0/2 0/ 0 0/ 0 3/ 3 0/ 1 0/2 0/ 0 0/ 0 3/ 3 0/ 1 0/2 0/ 0 0/ 0 3/ 3 0/ 1 0/2 0/ 0 0/ 0 3/ 3 0/ 1 0/2 0/ 0 2/ 2 3/ 4 3/ 3 0/ 34G,53N) (31G) () 33G,31N,31G,49G,47G) (35G,48G) Cht Int% Long Sack/Lost Rating 1 1.3 40t 1/ 10 80.3
OPPONENTS * SCORING T Gostkowski Blount Sims Sudfeld Amendola Boyce Develin Ridley Ryan Vereen Winn TEAM 1 OPPONENTS 1 2-Pt Conv: Sudfe SACKS: Buchanan Kelly 1.5, Ninko Vallone 1, Vella OPP 10 FUM/LOST: Edelma Sudfeld 1/1, Ver	17 33 20 D-Ru-Pa-Rt K-PAT 0 0 0 0 10/10 2 2 0 0 2 0 2 0 1 0 1 0 1 0 1 0 1 0 1 0 1 1 0 0 1 0 0 1 1 0 0 0 1 1 0 0 1 1 0 0 1 1 0 0 1 1 0 0 1 2 9 0 9/9 1d, TM 1-2, OPP 2.5, Benard 2, Syich 1.5, C. John no 1, Tarpinian n 2/0, Bolden 1/een 1/1, Washing Att Cm 76 44	33 0 103 FG S PTS 3/ 6 0 19 0 12 0 12 0 8 0 6 0 6 0 6 0 6 0 6 3/ 6 0 93 8/ 9 0 103 2-2 pikes 2, es 1, 0.5, TM 13, 1, ton 1/1 P Yds Cmp% 42 447 55.3 34 357 77.3	Mesko R. Allen TEAM OPPONENTS * PUNT RETURNS Washington Edelman TEAM OPPONENTS * KICKOFF RETURNS Boyce Washington J. Green Slater Blount Edelman Haggerty TEAM OPPONENTS * FIELD GOALS Gostkowski TEAM OPPONENTS Gostkowski: (44N,3 TEAM OPPONENTS Gostkowski: (44N,3 TM: (44N,34G,53N) (0 PP: () (37G,23G) (2 Yds/Att TD TD* I 3 5.88 3 3.9 3 8.11 2 4.5	15 678 45.2 38.1 0 3 57 0 8 360 45.0 32.5 1 3 56 0 23 1038 45.1 36.2 1 6 57 0 22 1026 46.6 40.9 1 6 61 0 Ret FC Yds Avg Long TD 10 2 75 7.5 43 0 4 2 32 8.0 22 0 14 4 107 7.6 43 0 16 2 186 11.6 62 0 No. Yds Avg Long TD 3 73 24.3 33 0 3 66 22.0 27 0 2 52 26.0 31 0 2 35 17.5 19 0 1 27 27.0 27 0 1 4 4.0 4 0 1 22 22.0 22 0 13 279 21.5 33 0 10 297 29.7 63 0 10 297 29.7 63 0 1-19 20-29 30-39 40-49 50+ 0/ 0 0/ 0 3/ 3 0/ 1 0/2 0/ 0 0/ 0 3/ 3 0/ 1 0/2 0/ 0 0/ 0 3/ 3 0/ 1 0/2 0/ 0 0/ 0 3/ 3 0/ 1 0/2 0/ 0 0/ 0 3/ 3 0/ 1 0/2 0/ 0 0/ 0 3/ 3 0/ 1 0/2 0/ 0 0/ 0 3/ 3 0/ 1 0/2 0/ 0 0/ 0 3/ 3 0/ 1 0/2 0/ 0 0/ 0 3/ 3 0/ 1 0/2 0/ 0 0/ 0 3/ 3 0/ 1 0/2 0/ 0 0/ 0 3/ 3 0/ 1 0/2 0/ 0 0/ 0 3/ 3 0/ 1 0/2 0/ 0 0/ 0 3/ 3 0/ 1 0/2 0/ 0 0/ 0 3/ 3 0/ 1 0/2 0/ 0 0/ 0 3/ 3 0/ 1 0/2 0/ 0 0/ 0 3/ 3 0/ 1 0/2 0/ 0 3/ 3
OPPONENTS * SCORING T Gostkowski Blount Sims Sudfeld Amendola Boyce Develin Ridley Ryan Vereen Winn TEAM 1 OPPONENTS 1 2-Pt Conv: Sudfe SACKS: Buchanan Kelly 1.5, Ninko Vallone 1, Vella OPP 10 FUM/LOST: Edelma Sudfeld 1/1, Ver * PASSING Mallett Brady Tebow	17 33 20 D-Ru-Pa-Rt K-PAT 0 0 0 0 10/10 2 2 0 0 2 0 2 0 1 0 1 0 1 0 1 0 1 0 1 0 1 0 1 0 1 1 0 0 1 1 0 0 1 1 0 0 1 1 0 0 1 1 0 0 1 1 0 0 2 4 7 1 10/10 1 2 9 0 9/9 1d, TM 1-2, OPP 2.5, Benard 2, Syich 1.5, C. Johno 1, Tarpinian n 2/0, Bolden 1/een 1/1, Washing Att Cm 76 44 30	33 0 103 FG S PTS 3/ 6 0 19 0 12 0 12 0 8 0 6 0 6 0 6 0 6 0 6 3/ 6 0 93 8/ 9 0 103 2-2 pikes 2, es 1, 0.5, TM 13, 1, ton 1/1 p Yds Cmp% 42 447 55. 34 357 77. 11 145 36.	Mesko R. Allen TEAM OPPONENTS * PUNT RETURNS Washington Edelman TEAM OPPONENTS * KICKOFF RETURNS Boyce Washington J. Green Slater Blount Edelman Haggerty TEAM OPPONENTS * FIELD GOALS Gostkowski TEAM OPPONENTS Gostkowski: (44N,3 TM: (44N,34G,53N) (0PP: () (37G,23G) (2 Yds/Att TD TD* I 3 5.88 3 3.9 3 8.11 2 4.5 7 4.83 2 6.7	15 678 45.2 38.1 0 3 57 0 8 360 45.0 32.5 1 3 56 0 23 1038 45.1 36.2 1 6 57 0 22 1026 46.6 40.9 1 6 61 0 Ret FC Yds Avg Long TD 10 2 75 7.5 43 0 4 2 32 8.0 22 0 14 4 107 7.6 43 0 16 2 186 11.6 62 0 No. Yds Avg Long TD 3 73 24.3 33 0 3 66 22.0 27 0 2 52 26.0 31 0 2 35 17.5 19 0 1 27 27.0 27 0 1 4 4.0 4 0 1 22 22.0 22 0 13 279 21.5 33 0 10 297 29.7 63 0 1-19 20-29 30-39 40-49 50+ 0/ 0 0/ 0 3/ 3 0/ 1 0/2 0/ 0 0/ 0 3/ 3 0/ 1 0/2 0/ 0 0/ 0 3/ 3 0/ 1 0/2 0/ 0 0/ 0 3/ 3 0/ 1 0/2 0/ 0 0/ 0 3/ 3 0/ 1 0/2 0/ 0 0/ 0 3/ 3 0/ 1 0/2 0/ 0 0/ 0 3/ 3 0/ 1 0/2 0/ 0 0/ 0 3/ 3 0/ 1 0/2 0/ 0 0/ 0 3/ 3 0/ 1 0/2 0/ 0 0/ 0 3/ 3 0/ 1 0/2 0/ 0 0/ 0 3/ 3 0/ 1 0/2 0/ 0 0/ 0 3/ 3 0/ 1 0/2 0/ 0 0/ 0 3/ 3 0/ 1 0/2 0/ 0 0/ 0 3/ 3 0/ 1 0/2 0/ 0 0/ 0 3/ 3 0/ 1 0/2 0/ 0 1 0/ 0 3/ 3 0/ 1 0/2 0/ 0
OPPONENTS * SCORING T Gostkowski Blount Sims Sudfeld Amendola Boyce Develin Ridley Ryan Vereen Winn TEAM 1 OPPONENTS 1 2-Pt Conv: Sudfe SACKS: Buchanan Kelly 1.5, Ninko Vallone 1, Vella OPP 10 FUM/LOST: Edelma Sudfeld 1/1, Ver	17 33 20 D-Ru-Pa-Rt K-PAT 0 0 0 0 10/10 2 2 0 0 2 0 2 0 1 0 1 0 1 0 1 0 1 0 1 0 1 0 1 0 1 1 0 0 1 0 1 0 1 1 0 0 1 0 1 0 1 1 0 0 2 4 7 1 10/10 1 2 9 0 9/9 1d, TM 1-2, OPP 2.5, Benard 2, Syvich 1.5, C. Jonno 1, Tarpinian n 2/0, Bolden 1/een 1/1, Washing Att Cm 76 44 30 150	33 0 103 FG S PTS 3/ 6 0 19 0 12 0 12 0 8 0 6 0 6 0 6 0 6 0 6 3/ 6 0 93 8/ 9 0 103 2-2 pikes 2, es 1, 0.5, TM 13, 1, ton 1/1 P Yds Cmp% 42 447 55.3 34 357 77.3	Mesko R. Allen TEAM OPPONENTS * PUNT RETURNS Washington Edelman TEAM OPPONENTS * KICKOFF RETURNS Boyce Washington J. Green Slater Blount Edelman Haggerty TEAM OPPONENTS * FIELD GOALS Gostkowski TEAM OPPONENTS Gostkowski: (44N,3 TM: (44N,34G,53N) (0PP) (1) (37G,23G) (2 Yds/Att TD TD* I 3 5.88 3 3.9 3 8.11 2 4.5 7 4.83 2 6.7 10 6.33 7 4.7	15 678 45.2 38.1 0 3 57 0 8 360 45.0 32.5 1 3 56 0 23 1038 45.1 36.2 1 6 57 0 22 1026 46.6 40.9 1 6 61 0 Ret FC Yds Avg Long TD 10 2 75 7.5 43 0 4 2 32 8.0 22 0 14 4 107 7.6 43 0 16 2 186 11.6 62 0 No. Yds Avg Long TD 3 73 24.3 33 0 3 66 22.0 27 0 2 52 26.0 31 0 2 35 17.5 19 0 1 27 27.0 27 0 1 4 4.0 4 0 1 22 22.0 22 0 13 279 21.5 33 0 10 297 29.7 63 0 10 297 29.7 63 0 1-19 20-29 30-39 40-49 50+ 0/ 0 0/ 0 3/ 3 0/ 1 0/2 0/ 0 0/ 0 3/ 3 0/ 1 0/2 0/ 0 0/ 0 3/ 3 0/ 1 0/2 0/ 0 0/ 0 3/ 3 0/ 1 0/2 0/ 0 0/ 0 3/ 3 0/ 1 0/2 0/ 0 0/ 0 3/ 3 0/ 1 0/2 0/ 0 0/ 0 3/ 3 0/ 1 0/2 0/ 0 0/ 0 3/ 3 0/ 1 0/2 0/ 0 0/ 0 3/ 3 0/ 1 0/2 0/ 0 0/ 0 3/ 3 0/ 1 0/2 0/ 0 0/ 0 3/ 3 0/ 1 0/2 0/ 0 0/ 0 3/ 3 0/ 1 0/2 0/ 0 0/ 0 3/ 3 0/ 1 0/2 0/ 0 0/ 0 3/ 3 0/ 1 0/2 0/ 0 0/ 0 3/ 3 0/ 1 0/2 0/ 0 0/ 0 3/ 3 0/ 1 0/2 0/ 0 3/ 3



2013 Preseason Defensive Statistics

Tackle Statistics based on Play-by-Play

PLAYER	T/	ACKLES	5		SACKS		IN	TERCE	PTIO	NS		FUM	BLES			SP	. TEA	MS	
Name	п	UT	Α	S	Yds	QH	Int	Yds	TD	PD	FF	FR	Yds	TD	TT	UT.	Α	FF	FR
Logan Ryan	18	14	4	0.0	0.0	0	1	53	1	4	0	0	0	0	0	0	0	0	0
Steve Beauharnais	17	7	10	0.0	0.0	0	0	0	0	0	0	1	0	0	0	0	0	0	0
Duron Harmon	16	12	4	0.0	0.0	0	0	0	0	0	0	0	0	0	2	2	0	0	0
Dane Fletcher	16	8	8	0.0	0.0	2	0	0	0	1	0	0	0	0	3	3	0	0	0
Jamie Collins	16	6	10	0.0	0.0	0	0	0	0	0	0	0	0	0	0	0	0	0	0
Marquice Cole	15	12	3	0.0	0.0	0	0	0	0	1	0	0	0	0	1	1	0	0	0
Tavon Wilson	13	11	2	0.0	0.0	0	0	0	0	0	0	0	0	0	0	0	0	0	0
Brandon Spikes	11	7	4	2.0	11.0	2	0	0	0	0	0	1	0	0	0	0	0	0	0
Jeff Tarpinian	11	10	1	0.5	3.5	1	0	0	0	0	0	0	0	0	2	2	0	0	0
•	11		3	2.0	3.5 17.0		0	0	0	0	0	0	0	0	1	1	0	0	0
Marcus Benard		<u>8</u> 8	3		11.5	2	0	0	0		_	0	0				0	0	_
Michael Buchanan	11			2.5		3	-			1	1			0	1	1		-	0
Marcus Forston	10	7	3	0.0	0.0	1	0	0	0	0	0	0	0	0	0	0	0	0	0
Jake Bequette	8	6	2	0.0	0.0	0	0	0	0	0	0	0	0	0	0	0	0	0	0
Rob Ninkovich	7	4	3	1.5	9.5	2	0	0	0	0	0	0	0	0	0	0	0	0	0
Mike Rivera	7	4	3	0.0	0.0	0	0	0	0	0	0	0	0	0	0	0	0	0	0
Justin Green	7	7	0	0.0	0.0	0	0	0	0	1	0	0	0	0	0	0	0	0	0
Dont'a Hightower	6	3	3	0.0	0.0	0	0	0	0	0	0	0	0	0	1	0	1	0	0
Joe Vellano	6	4	2	1.0	7.0	1	0	0	0	0	0	0	0	0	0	0	0	0	0
Adrian Wilson	6	5	1	0.0	0.0	0	0	0	0	0	0	0	0	0	3	2	1	0	0
Cory Grissom	5	3	2	0.0	0.0	0	0	0	0	0	0	0	0	0	0	0	0	0	0
A.J. Edds	4	3	1	0.0	0.0	0	0	0	0	0	0	0	0	0	1	1	0	0	0
Aqib Talib	4	4	0	0.0	0.0	0	0	0	0	1	0	0	0	0	0	0	0	0	0
Kyle Arrington	4	2	2	0.0	0.0	0	0	0	0	0	0	0	0	0	1	1	0	0	0
Chandler Jones	4	3	1	1.0	4.0	3	0	0	0	0	0	0	0	0	0	0	0	0	0
Justin Francis	3	3	0	0.0	0.0	1	0	0	0	0	0	0	0	0	0	0	0	0	0
Jason Vega	3	2	1	0.0	0.0	0	0	0	0	0	0	0	0	0	0	0	0	0	0
Tommy Kelly	3	2	1	1.5	9.5	1	0	0	0	0	1	0	0	0	0	0	0	0	0
Vince Wilfork	2	2	0	0.0	0.0	0	0	0	0	0	0	0	0	0	0	0	0	0	0
Jerod Mayo	2	1	1	0.0	0.0	0	0	0	0	0	0	0	0	0	0	0	0	0	0
A. White	2	2	0	0.0	0.0	0	0	0	0	0	0	0	0	0	0	0	0	0	0
Devin McCourty	1	1	0	0.0	0.0	0	0	0	0	0	0	0	0	0	0	0	0	0	0
Brandon Jones	1	1	0	0.0	0.0	0	0	0	0	0	0	0	0	0	0	0	0	0	0
Scott Vallone	1	1	0	1.0	9.0	1	0	0	0	0	0	0	0	0	0	0	0	0	0
Zach Sudfeld	0	0	0	0.0	0.0	0	0	0	0	0	0	0	0	0	1	1	0	0	0
Danny Aiken	0	0	0	0.0	0.0	0	0	0	0	0	0	0	0	0	1	0	1	0	0
Kamar Aiken	0	0	0	0.0	0.0	0	0	0	0	0	0	0	0	0	1	1	0	0	0
Kanorris Davis	0	0	0	0.0	0.0	0	0	0	0	0	0	0	0	0	2	2	0	0	0
Matthew Slater	0	0	0	0.0	0.0	0	0	0	0	0	0	0	0	0	1	1	0	0	0
Ja'Garad Davis	0	0	0	0.0	0.0	0	0	0	0	0	0	0	0	0	1	1	0	0	0
Ryan Allen	0	0	0	0.0	0.0	0	0	0	0	0	0	0	0	0	1	1	0	0	0
Quentin Sims	0	0	0	0.0	0.0	0	0	0	0	0	0	0	0	0	1	1	0	0	0
Leon Washington	0	0	0	0.0	0.0	0	0	0	0	0	0	0	0	0	2	2	0	0	0
Julian Edelman	0	0	0	0.0	0.0	0	0	0	0	0	0	0	0	0	0	0	0	0	1
	251	173	78	13.0	82.0	20	1	53	1	9	2	2	Õ	Ŏ	27	24	3	Ŏ	1
										_							_		_

FUMBLES - LOST (5-3)							
			Own				
	No.	Lost	Rec	O.B.			
Brandon Bolden	1	1	0	0			
Zach Sudfeld	1	1	0	0			
Shane Vereen	1	1	0	0			
Julian Edelman	2	0	2	0			
	5	3	2	0			

MISC. OF	MISC. OFFENSIVE STATS										
	Tkl	Ast	FF	FR							
Aaron Dobson	1	0	0	0							
Julian Edelman	0	0	0	1							
Stevan Ridley	1	0	0	0							
Shane Vereen	1	0	0	0							
Sebastian Vollmer	1	0	0	0							
Kenbrell Thompkins	1	0	0	0							
A. Rashad White	1	0	0	0							
	6	0	0	1							

	KEY
TT-Total Tackles	Int/Yds-Interceptions/Yards Returned
UT-Unassisted Tackles	PD-Passes Defensed
A-Assisted Tackles	FF-Forced Fumbles

	BLOCKED KICK	S	
	ХÞ	FG	P
Takala		_	
Totals	0	0	0



2013 NEW ENGLAND PATRIOTS ROSTER AS OF SEPTEMBER 3, 2013

	•						AS OF SE	PTEMBER 3, 2013			
				ALPH	IABETICAL	ROS	TER			NUMERICAL ROST	ER
#	NAME	POS	HT	WT	BORN	ΥR	COLLEGE	H.S. HOMETOWN	#	NAME	
48	Aiken, Danny	LS	6-4	255	8/28/1988	3	Virginia	Roanoke, Va.	3	Stephen Gostkowski	
6	Allen, Ryan	Р	6-2	215	2/28/1990	R	Louisiana Tech	Salem, Ore.	6	Ryan Allen	
80	Amendola, Danny	WR	5-11	195	11/2/1985	5	Texas Tech	The Woodlands, Texas	11	Julian Edelman	
25	Arrington, Kyle	CB	5-10	190	8/12/1986	5	Hofstra	Accokeek, Md.	12	Tom Brady	
64	Barker, Chris	OL	6-2	310	8/3/1990	R	Nevada	Etiwanda, Calif.	15	Ryan Mallett	
58	Beauharnais, Steve	LB	6-2	230	5/2/1990	R	Rutgers	Saddle Brook, N.J.	17	Aaron Dobson	
92	Bequette, Jake	DE	6-5	265	2/21/1989	2	Arkansas	Little Rock, Ark.	18	Matthew Slater	
29	Blount, LeGarrette	RB	6-0	250	12/5/1986	4	Oregon	Perry, Fla.	22	Stevan Ridley	
38	Bolden, Brandon	RB	5-11	220	1/26/1990	2	Mississippi	Baton Rouge, La.	23	Marquice Cole	
82	Boyce, Josh	WR	5-11	205	5/6/1991	R	Texas Christian	Copperas Cove, Texas	25	Kyle Arrington	
12	Brady, Tom	QB	6-4	225	8/3/1977	14	Michigan	San Mateo, Calif.	26	Logan Ryan	
99	Buchanan, Michael	DL	6-6	255	1/24/1991	R	Illinois	Homewood, Ill.	27	Tavon Wilson	
61	Cannon, Marcus	OL	6-5	335	5/6/1988	3	Texas Christian	Odessa, Texas	28	Steve Gregory	
68	Cave, Braxston	OL	6-3	305	7/29/1989	R	Notre Dame	Mishawaka, Ind.	29	LeGarrette Blount	
23	Cole, Marquice	CB	5-10	195	11/1/1983	5	Northwestern	Hazel Crest, Ill.	30	Duron Harmon	
91	Collins, Jamie	LB	6-3	250	10/20/1989	R	Southern Mississippi	McCall Creek, Miss.	31	Aqib Talib	
63	Connolly, Dan	OL	6-4	305	9/2/1982	8	Southeast Missouri St.	St. Louis, Mo.	32	Devin McCourty	
37	Dennard, Alfonzo	CB	5-10	200	9/9/1989	2	Nebraska	Rochelle, Ga.	34	Shane Vereen	
17	Dobson, Aaron	WR	6-3	200	7/23/1991	R	Marshall	Dunbar, W.V.	37	Alfonzo Dennard	
43	Ebner, Nate	DB	6-0	210	12/14/1988	2	Ohio State	Dublin, Ohio	38	Brandon Bolden	
11	Edelman, Julian	WR	5-10	198	5/22/1986	5	Kent State	Redwood City, Calif.	43	Nate Ebner	
52	Fletcher, Dane	LB	6-2	245	9/14/1986	4	Montana State	Bozeman, Mont.	44	Zach Sudfeld	
69	Francis, A.J.	DL	6-0	316	5/7/1990	R	Maryland	Washington, D.C.	47	Michael Hoomanawanui	
3	Gostkowski, Stephen	K	6-1	215	1/28/1984	8	Memphis	Madison, Miss.	48	Danny Aiken	
28	Gregory, Steve	S	5-11	200	1/8/1983	8	Syracuse	Staten Island, N.Y.	50	Rob Ninkovich	
87	Gronkowski, Rob	TE	6-6	265	5/14/1989	4	Arizona	Pittsburgh, Pa.	51	Jerod Mayo	
30	Harmon, Duron	DB	6-1	205	1/24/1991	R	Rutgers	Magnolia, Del.	52	Dane Fletcher	
54	Hightower, Dont'a	LB	6-3	270	3/12/1990	2	Alabama	Lewisburg, Tenn.	54	Dont'a Hightower	
47	Hoomanawanui, Michael	TE	6-4	260	7/4/1988	4	Illinois	Bloomington, Ill.	55	Brandon Spikes	
95	Jones, Chandler	DE	6-5	265	2/27/1990	2	Syracuse	Endicott, N.Y.	58	Steve Beauharnais	
93	Kelly, Tommy	DL	6-6	310	12/27/1980	10	Mississippi State	Jackson, Miss.	59	Chris White	
15	Mallett, Ryan	QB	6-6	245	6/5/1988	3	Arkansas	Texarkana, Texas	61	Marcus Cannon	
70	Mankins, Logan	G	6-4	308	3/10/1982	9	Fresno State	Catheys Valley, Calif.	62	Ryan Wendell	
51	Mayo, Jerod	LB	6-1	250	2/23/1986	6	Tennessee	Hampton, Va.	63	Dan Connolly	
32	McCourty, Devin	DB	5-10	195	8/13/1987	4	Rutgers	Montvale, N.J.	64	Chris Barker	
50	Ninkovich, Rob	DL	6-2	260	2/1/1984	8	Purdue	Blue Island, Ill.	68	Braxston Cave	
22	Ridley, Stevan	RB	5-11	220	1/27/1989	3	Louisiana State	Natchez, Miss.	69	A.J. Francis	
26	Ryan, Logan	CB	5-11	195	2/9/1991	R	Rutgers	Voorhees, N.J.	70	Logan Mankins	
18	Slater, Matthew	WR	6-0	210	9/9/1985	6	UCLA	Anaheim, Calif.	72	Joe Vellano	
77	Solder, Nate	Т	6-8	320	4/12/1988	3	Colorado	Buena Vista, Colo.	74	Will Svitek	
55	Spikes, Brandon	LB	6-2	255	9/3/1987	4	Florida	Shelby, N.C.	75	Vince Wilfork	
44	Sudfeld, Zach	TE	6-7	260	4/17/1989	R	Nevada	Modesto, Calif.	76	Sebastian Vollmer	
74	Svitek, Will	OL	6-6	310	1/8/1982	8	Stanford	Newbury Park, Calif.	77	Nate Solder	
31	Talib, Aqib	CB	6-1	205	2/13/1986	6	Kansas	Richardson, Texas	80	Danny Amendola	
85	Thompkins, Kenbrell	WR	6-1	195	7/29/1988	R	Cincinnati	Miami, Fla.	82	Josh Boyce	
72	Vellano, Joe	DL	6-2	300	10/30/1988	R	Maryland	Rexford, N.Y.	85	Kenbrell Thompkins	
34	Vereen, Shane	RB	5-10	205	5/2/1989	3	California	Valencia, Calif.	87	Rob Gronkowski	
76	Vollmer, Sebastian	Т	6-8	320	7/10/1984	5	Houston	Kaarst, Germany	91	Jamie Collins	
62	Wendell, Ryan	OL	6-2	300	3/4/1986	5	Fresno State	Diamond Bar, Calif.	92	Jake Bequette	
59	White, Chris	LB	6-3	238	1/15/1989	3	Mississippi State	Vancleave, Miss.	93	Tommy Kelly	
75	Wilfork, Vince	DL	6-2	325	11/4/1981	10	Miami (Fla.)	Boynton Beach, Fla.	95	Chandler Jones	
27	Wilson, Tavon	DB	6-0	215	3/19/1990	2	Illinois	Washington, D.C.	99	Michael Buchanan	

PRACTICE	SQUAD

#	NAME	POS	HT	WT	BORN	ΥR	COLLEGE	H.S. HOMETOWN	
49	Davis, Ja'Gared	LB	6-0	238	9/11/1990	R	Southern Methodist	Crockett, Texas	
36	Davis, Kanorris	S	5-10	207	1/21/1990	R	Troy	Perry, Ga,	
98	Forston, Marcus	DL	6-3	305	9/28/1989	1	Miami (Fla.)	Miami, Fla.	
41	Green, Justin	DB	5-11	195	2/26/1991	R	Illinois	Louisville, Ky.	
84	Sims, Quentin	WR	6-3	202	7/11/1990	R	Tennessee-Martin	Cincinnati, Ohio	
53	Tarpinian, Jeff	LB	6-3	240	10/16/1987	2	Iowa	Omaha, Neb.	

RESERVE	/INJURED	LIST

	#	NAME	POS	HT	WT	BORN	ΥR	COLLEGE	H.S. HOMETOWN
6	58	Green, Tyronne	OL	6-2	316	4/6/1986	5	Auburn	Pensacola, Fla.
6	57	Grissom, Cory	DL	6-2	316	6/9/1990	R	South Florida	LaGrange, Ga.
8	34	Moe, TJ	WR	6-0	200	10/14/1990	R	Missouri	O'Fallon, Mo.
2	24	Wilson, Adrian	S	6-3	230	10/12/1979	13	North Carolina State	High Point, N.C.
6	56	Zusevics, Markus	OL	6-5	300	4/25/1989	2	Iowa	Arlington Heights, Ill.

RESERVE/N F T LIST

	(1021(V2) (III 12 12 1											
#	NAME	POS	HT	WT	BORN	YR	COLLEGE	H.S. HOMETOWN				
97	Armstead, Armond	DL	6-5	305	8/3/1990	1	Southern California	Elk Grove, Calif.				
13	Harrison, Mark	WR	6-3	230	12/11/1990	R	Rutgers	Stratford, Conn.				

PRACTICE SQUAD

K P WR

QB QB WR WR RB CB CB

S RB

DB CB DB

RB CB

DB TE TE LS

DL LB

LB LB LB

LB

OL
OL
OL
OL
DL
G

OL DL T T

WR WR WR TE

DE DF

DL

#	NAME	POS
36	Kanorris Davis	S
41	Justin Green	DB
49	Ja'Gared Davis	LB
53	Jeff Tarpinian	LB
84	Quentin Sims	WR
98	Marcus Forston	DL

RESERVE/INJURED LIST

#	NAME	POS
24	Adrian Wilson	S
66	Markus Zusevics	OL
67	Cory Grissom	DL
68	Tyronne Green	OL
84	TJ Moe	WR

RESERVE/N.F.I LIST

#	NAME	POS
13	Mark Harrison	WR
97	Armond Armstead	DL

HEAD COACH: BILL BELICHICK

ASSISTANTS: Josh Boyer, Cornerbacks; Moses Cabrera, Assistant Strength and Conditioning; Brian Daboll, offensive assistant, Ivan Fears, Running Backs; Brian Flores, Safeties; George Godsey, Tight Ends; Patrick Graham, Defensive Line; Pepper Johnson, Linebackers; Joe Judge, Special Teams Assistant; Josh McDaniels, Offensive Coordinator/Quarterbacks; Harold Nash, Head Strength and Conditioning; Scott O'Brien, Special Teams; Chad O'Shea, Receivers; Matt Patricia, Defensive Coordinator; Dante Scarnecchia, Assistant Head Coach/Offensive Line

				Se	ptember	3, 2013		
3	Stephen Gostkowski	K	6-1	215	29	8	Memphis	D4b-06
6	Ryan Allen	Р	6-2	215	23	R	Louisiana Tech	FA-13
11	Julian Edelman	WR	5-10	198	27	5	Kent State	D7a-09
12	Tom Brady	QB	6-4	225	36	14	Michigan	D6b-00
15	Ryan Mallett	QB	6-6	245	25	3	Arkansas	D3b-11
17	Aaron Dobson	WR	6-3	200	22	R	Marshall	D2b-13
18	Matthew Slater	WR	6-0	210	27	6	UCLA	D5-08
22	Stevan Ridley	RB	5-11	220	24	3	Louisiana State	D3a-11
23	Marquice Cole	СВ	5-10	195	29	5	Northwestern	FA-12
25	Kyle Arrington	CB	5-10	190	27	5	Hofstra	FA-09
26	Logan Ryan	СВ	5-11	195	22	R	Rutgers	D3a-13
27	Tavon Wilson	DB	6-0	215	23	2	Illinois	D2-12
28	Steve Gregory	S	5-11	200	30	8	Syracuse	UFA(SD)-12
29	LeGarrette Blount	RB	6-0	250	26	4	Oregon	TR(TB)-13
30	Duron Harmon	DB	6-1	205	22	R	Rutgers	D3b-13
			6-1 6-1			6	-	
31	Aqib Talib	CB		205	27 26		Kansas	TR(TB)-12
32	Devin McCourty	DB	5-10	195	26	4	Rutgers	D1-10
34	Shane Vereen	RB	5-10	205	24	3	California	D2b-11
37	Alfonzo Dennard	DB	5-10	200	23	2	Nebraska	D7a-12
38	Brandon Bolden	RB	5-11	220	23	2	Mississippi	FA-12
43	Nate Ebner	DB 	6-0	210	24	2	Ohio State	D6-12
44	Zach Sudfeld	TE	6-7	260	24	R	Nevada	FA-13
47	Michael Hoomanawanui	TE	6-4	260	25	4	Illinois	FA-12
48	Danny Aiken	LS	6-4	255	25	3	Virginia	CW(BUF)-11
50	Rob Ninkovich	DL	6-2	260	29	8	Purdue	FA-09
51	Jerod Mayo	LB	6-1	250	27	6	Tennessee	D1-08
52	Dane Fletcher	LB	6-2	245	26	4	Montana State	FA-10
54	Dont'a Hightower	LB	6-3	270	23	2	Alabama	D1b-12
55	Brandon Spikes	LB	6-2	255	26	4	Florida	D2c-10
58	Steve Beauharnais`	LB	6-2	230	23	R	Rutgers	D7b-13
59	Chris White	LB	6-3	238	24	3	Mississippi State	CW(DET)-13
61	Marcus Cannon	OL	6-5	335	25	3	Texas Christian	D5a-11
62	Ryan Wendell	OL	6-2	300	27	5	Fresno State	FA-08
63	Dan Connolly	OL	6-4	305	31	8	Southeast Missouri St.	FA-08
64	Chris Barker	OL	6-2	310	23	R	Nevada	CW(MIA)-13
68	Braxston Cave	OL	6-3	305	24	R	Notre Dame	CW(CLE)-13
69	A.J. Francis	DL	6-0	316	23	R	Maryland	CW(MIA)-13
70	Logan Mankins	G	6-4	308	31	9	Fresno State	D1-05
72	Joe Vellano	DL	6-2	300	24	R	Maryland	FA-13
74	Will Svitek	OL	6-6	310	31	8	Stanford	FA-13
75	Vince Wilfork	DL	6-2	325	31	10	Miami (Fla.)	D1a-04
76	Sebastian Vollmer	T	6-8	320	29	5	Houston	D2d-09
77	Nate Solder	T.	6-8	320	25	3	Colorado	D1-11
80	Danny Amendola	WR	5-11	195	27	5	Texas Tech	UFA(STL)-13
82	Josh Boyce	WR	5-11	205	22	R	Texas Christian	D4-13
85	Kenbrell Thompkins	WR	6-1	195	25	R	Cincinnati	FA-13
87	Rob Gronkowski	TE	6-6	265	23 24	4	Arizona	D2a-10
91	Jamie Collins	LB	6-3	250	23		Southern Mississippi	D2a-10 D2a-13
91	Jake Bequette	DE	6-5	265	23 24	R 2	Arkansas	D3-12
	Tommy Kelly							
93		DL	6-6	310	32	10	Mississippi State	FA-13
95	Chandler Jones	DE	6-5	265	23	2	Syracuse	D1a-12
99	Michael Buchanan	DL	6-6	255	22	R	Illinois	D7a-13

PRACTICE SQUAD

#	NAME	POS	HT	WT	AGE	YR	COLLEGE	ACQ.
36	Kanorris Davis	S	5-10	207	23	R	Troy	FA-13
41	Justin Green	DB	5-11	195	22	R	Illinois	FA-13
49	Ja'Gared Davis	LB	6-0	238	22	R	Southern Methodist	CW(HOU)-13
53	Jeff Tarpinian	LB	6-3	240	25	2	Iowa	FA-11
84	Quentin Sims	WR	6-3	202	23	R	Tennessee-Martin	FA-13
98	Marcus Forston	DL	6-3	305	23	1	Miami	FA-12

RESERVE/INJURED LIST

	KESERVE / INSURED EIST											
#	NAME	POS	HT	WT	AGE	YR	COLLEGE	(IR date)				
24	Adrian Wilson	S	6-3	230	33	13	North Carolina State	(8/31/13)				
66	Markus Zusevics	OL	6-5	300	24	2	Iowa	(8/26/13)				
67	Cory Grissom	DT	6-2	316	23	R	South Florida	(8/26/13)				
68	Tyronne Green	OL	6-2	316	27	5	Auburn	(8/15/13)				
84	TJ Moe	WR	6-0	200	22	R	Missouri	(6/3/13)				

RESERVE/N.F.I. LIST

#	NAME	POS	HT	WT	AGE	YR	COLLEGE	DATE
97	Armond Armstead	DL	6-5	305	23	1	Southern California	(8/26/13)
13	Mark Harrison	WR	6-3	230	22	R	Rutgers	(8/26/13)



2013 POSITIONAL ROSTER September 3, 2013

	September 3, 2013											
#	NAME	POS	нт	WT	DEFENSE (2 BORN	25) YR	COLLEGE	H.S. HOMETOWN				
	SIVE LINE (8)	705		VV	DOKIN	TR	COLLEGE	HISTHOMETOWN				
92	Bequette, Jake	DE	6-5	265	2/21/1989	2	Arkansas	Little Rock, Ark.				
99	Buchanan, Michael	DL	6-6	255	1/24/1991	R	Illinois	Homewood, Ill.				
69 05	Francis, A.J.	DL	6-0	316	5/7/1990	R	Maryland	Washington, D.C.				
95 93	Jones, Chandler Kelly, Tommy	DE DL	6-5 6-6	265 310	2/27/1990 12/27/1980	2 10	Syracuse Mississippi State	Endicott, N.Y. Jackson, Miss.				
50	Ninkovich, Rob	DL	6-2	260	2/1/1984	8	Purdue	Blue Island, Ill.				
72	Vellano, Joe	DL	6-2	300	10/30/1988	R	Maryland	Rexford, N.Y.				
75	Wilfork, Vince	DL	6-2	325	11/4/1981	10	Miami (Fla.)	Boynton Beach, Fla.				
LINEB	ACKER (7)											
58	Beauharnais, Steve	LB	6-2	230	5/2/1990	R	Rutgers	Saddle Brook, N.J.				
91	Collins, Jamie	LB	6-3	250	10/20/1989	R	Southern Mississippi	McCall Creek, Miss.				
52 54	Fletcher, Dane	LB LB	6-2 6-3	245	9/14/1986	4	Montana State	Bozeman, Mont. Lewisburg, Tenn.				
5 1	Hightower, Dont'a Mayo, Jerod	LB	6-3 6-1	270 250	3/12/1990 2/23/1986	2 6	Alabama Tennessee	Hampton, Va.				
55	Spikes, Brandon	LB	6-2	255	9/3/1987	4	Florida	Shelby, N.C.				
59	White, Chris	LB	6-3	238	1/15/1989	3	Mississippi State	Vancleave, Miss.				
DEFEN	SIVE BACK (10)											
25	Arrington, Kyle	CB	5-10	190	8/12/1986	5	Hofstra	Accokeek, Md.				
23	Cole, Marquice	СВ	5-10	195	11/13/1983	5	Northwestern	Hazel Crest, Ill.				
37 43	Dennard, Alfonzo	CB DB	5-10 6-0	200	9/9/1989	2	Nebraska Obje State	Rochelle, Ga. Dublin, Ohio				
43 28	Ebner, Nate Gregory, Steve	S	6-0 5-11	210 200	12/14/1988 1/8/1983	2 8	Ohio State Syracuse	Staten Island, N.Y.				
30	Harmon., Duron	DB	6-1	205	1/24/1991	R	Rutgers	Magnolia, Del.				
32	McCourty, Devin	DB	5-10	195	8/13/1987	4	Rutgers	Montvale, N.J.				
26	Ryan, Logan	СВ	5-11	195	2/9/1991	R	Rutgers	Voorhees, N.J.				
31	Talib, Aqib	CB	6-1	205	2/13/1986	6	Kansas	Richardson, Texas				
27	Wilson, Tavon	DB	6-0	215	3/19/1990	2	Illinois	Washington, D.C.				
	NAME	DOC		MACT	OFFENSE (2		COLLECE	U.S. HOMETOWN				
#	NAME SIVE LINE (9)	POS	НТ	WT	BORN	YR	COLLEGE	H.S. HOMETOWN				
64	Barker, Chris	OL	6-2	310	8/3/1990	R	Nevada	Etiwanda, Calif.				
61	Cannon, Marcus	OL	6-5	335	5/6/1988	3	Texas Christian	Odessa, Texas				
68	Cave, Braxston	OL	6-3	305	7/29/1989	R	Notre Dame	Mishawaka, Inda.				
63	Connolly, Dan	OL	6-4	305	9/2/1982	8	Southeast Missouri St.	St. Louis, Mo.				
70	Mankins, Logan	G	6-4	308	3/10/1982	9	Fresno State	Catheys Valley, Calif.				
77	Solder, Nate	Т	6-8	320	4/12/1988	3	Colorado	Buena Vista, Co.				
74	Svitek, Will	OL	6-6	310	1/8/1992	8	Stanford	Newbury Park, Calif.				
76 62	Vollmer, Sebastian	T OL	6-8 6-2	320 300	7/10/1984	5 5	Houston Fraces State	Kaarst, Germany Diamond Bar, Calif.				
	Wendell, Ryan FERBACK (2)	OL	0-2	300	3/4/1986	5	Fresno State	Diamond Bar, Cain.				
12	Brady, Tom	QB	6-4	225	8/3/1977	14	Michigan	San Mateo, Calif.				
15	Mallett, Ryan	QВ	6-6	245	6/5/1988	3	Arkansas	Texarkana, Texas				
WIDE	RECEIVER (6)											
80	Amendola, Danny	WR	5-11	195	11/2/1985	5	Texas Tech	The Woodlands, Texas				
82	Boyce, Josh	WR	5-11	205	5/6/1991	R	Texas Christian	Copperas Cove, Texas				
17	Dobson, Aaron Edelman, Julian	WR	6-3 5-10	200 198	7/23/1991	R	Marshall	Dunbar, W.V.				
11 18	Slater, Matthew	WR WR	6-0	210	5/22/1986 9/9/1985	5 6	Kent State UCLA	Redwood City, Calif. Anaheim, Calif.				
85	Thompkins, Kenbrell	WR	6-1	195	7/29/1988	R	Cincinnati	Miami, Fla.				
	ING BACK (4)				1,-2,-22	• •		,				
29	Blount, LeGarrette	RB	6-0	250	12/5/1986	4	Oregon	Perry, Fla.				
38	Bolden, Brandon	RB	5-11	220	1/26/1990	2	Mississippi	Baton Rouge, La.				
22	Ridley, Stevan	RB	5-11	220	1/27/1989	3	Louisiana State	Natchez, Miss.				
34 TTCUT	Vereen, Shane	RB	5-10	205	5/2/1989	3	California	Valencia, Calif.				
TIGHT 87	END (3) Gronkowski, Rob	TE	6-6	265	5/14/1000	1	Arizona	Ditteburgh Po				
87 47	Hoomanawanui, Michael	TE	6-6 6-4	265 260	5/14/1989 7/4/1988	4 4	Arizona Illinois	Pittsburgh, Pa. Bloomington, Ill.				
44	Sudfeld, Zach	TE	6-7	260	4/17/1989	R	Nevada	Modesto, Calif.				
					SPECIALISTS			,				
#	NAME	POS	HT	WT	BORN	YR	COLLEGE	H.S. HOMETOWN				
SPECI	ALISTS (3)											
48	Aiken, Danny	LS	6-4	255	8/28/1988	3	Virginia	Roanoke, Va.				
6	Allen, Ryan	P	6-2	215	2/28/1990	R	Louisiana Tech	Salem, Ore.				
3	Gostkowski, Stephen	K	6-1	215	1/28/1984	8 DED (E)	Memphis	Madison, Miss.				
#	NAME	POS	нт	R WT	ESERVE/INJUI BORN) COLLEGE	H.S. HOMETOWN				
	NAME VE/INJURED (5)	PUS	111	W	BORN	YR	COLITEGE	H.S. HOMETOWN				
68	Green, Tyronne	OL	6-2	316	4/6/1986	5	Auburn	Pensacola, Fla.				
67	Grissom, Cory	DL	6-2	316	6/9/1990	R	South Florida	LaGrange, Ga.				
84	Moe, TJ	WR	6-0	200	10/14/1990	R	Missouri	O'Fallon, Mo.				
24	Wilson, Adrian	S	6-3	230	10/12/1979	13	North Carolina State	High Point, N.C.				
66	Zusevics, Markus	OL	6-5	300	4/25/1989	2	Iowa	Arlington Heights, Ill.				
	NAME	200	11=		ESERVE/N.F.I.			II C HOMETOWN				
#	NAME	POS	НТ	WT	BORN	YR	COLLEGE	H.S. HOMETOWN				
97	VE/N.F.I. (2) Armstead, Armond	DL	6-5	305	8/3/1990	1	Southern California	Elk Grove, Calif.				
13	Harrison, Mark	WR	6-3	230	12/11/1990	R	Rutgers	Stratford, Conn.				
					,,,							



How The Patriots Were Built

IPDATED	: September 3, 2013		WATVEDC (E) /	ROOKIE AND FIRST-YEAR
<u>YEAR</u> 2000	DRAFTEES (29) Tom Brady (6b)	VETERAN FREE AGENTS (8)	WAIVERS (5) / TRADES (2)	FREE AGENTS (8)
2004	Vince Wilfork (1a)			
2005	Logan Mankins (1)			
2006	Stephen Gostkowski (4b)			
2008	Jerod Mayo (1) Matthew Slater (5)	Dan Connolly (fa)(JAX)		Ryan Wendell (fa)
2009	Sebastian Vollmer (2d) Julian Edelman (7a)	Rob Ninkovich (5)(NO)		Kyle Arrington (fa) (PHI)
2010	Devin McCourty (1) Rob Gronkowski (2a) Brandon Spikes (2c)			Dane Fletcher (fa)
2011	Nate Solder (1) Shane Vereen (2b) Stevan Ridley (3a) Ryan Mallett (3b) Marcus Cannon (5a)		Danny Aiken (fa) CW (BUF)	
2012	Chandler Jones (1a) Dont'a Hightower (1b) Tavon Wilson (2) Jake Bequette (3) Nate Ebner (6) Alfonzo Dennard (7a)	Marquice Cole (fa)(OAK) Steve Gregory (fa)(SD) Michael Hoomanawanui (5)(STL)	Aqib Talib (1) (tr-TB)	Brandon Bolden (fa)
2013	Jamie Collins (2a) Aaron Dobson (2b) Logan Ryan (3a) Duron Harmon (3b) Josh Boyce (4) Michael Buchanan (7a) Steve Beauharnais (7b)	Danny Amendola (fa)(DAL) Tommy Kelly (fa)(OAK) Will Svitek (6)(KC)	LeGarrette Blount (fa) (tr-TB) Chris Barker (fa) CW (MIA) Braxston Cave (fa) CW (CLE) A.J. Francis (fa) CW (MIA) Chris White (4) (BUF) CW (DET)	Ryan Allen (fa) Zach Sudfeld (fa) Kenbrell Thompkins (fa) Joe Vellano (fa)
#) – indica	am in parenthesis is the play ates round drafted ates non-drafted free agents		Reserve/Injured (5) Tyronne Green (4)(SD) Cory Grissom (fa) TJ Moe (fa) Adrian Wilson (3)(ARI)	Reserve/N.F.I List 2) Armond Armstead (fa) Mark Harrison (fa)

Markus Zusevics (fa)



2013 TRANSACTIONS

UPDATED: September 3, 2013

	-,				
JANUARY, 20	13		MAY, 2013	(continued)	
1/24/2013	Benard, Marcus	Signed a future contract	5/22/2013	Haslam, Kevin	Claimed off Waivers (SD)
1/24/2013	Develin, James	Signed a future contract	5/22/2013	Mattes, R.J.	Released
1/24/2013	Ebert, Jeremy	Signed a future contract	5/28/2013	Boyce, Josh	Signed/Draft Choice
1/24/2013	Holmes, Andre	Signed a future contract	5/28/2013	Buchanan, Michael	Signed/Draft Choice
1/24/2013	Kafka, Mike	Signed a future contract	5/31/2013	Green, Tyronne	Released
1/24/2013	Robertson, Tracy	Signed a future contract	5/31/2013	Moe, TJ	Released
1/24/2013	Tarpinian, Jeff	Signed a future contract		•	
		-	JUNE, 2013	}	
FEBRUARY, 2	013		6/3/2013	Mattes, R.J.	Signed
2/1/2013	Armstead, Armond	Signed	6/3/2013	Moe, TJ	Placed on Reserve/Injured (Achilles)
2/19/2013	Vega, Jason	Signed	6/5/2013	Shavers, Akeem	Released
			6/6/2013	Edds, A.J.	Signed
MARCH, 2013			6/10/2013	Cherrington, Dewayne	Released
3/4/2013		Released	6/10/2013	Kafka, Mike	Released
3/4/2013	Larsen, Spencer	Released	6/11/2013	Tebow, Tim	Signed
3/14/2013	Amendola, Danny	Signed	6/14/2013	Ruffer, David	Released
3/14/2013	Washington, Leon	Signed	6/17/2013	Winn, George	Signed
3/15/2013	Jones, Donald	Signed	6/20/2013	Dobson, Aaron	Signed/Draft Choice
3/16/2013	Arrington, Kyle	Re-signed	6/26/2013	Hernandez, Aaron	Released
3/16/2013	Talib, Aqib	Re-signed	7111 V 2012		
3/16/2013	Wilson, Adrian	Signed	JULY, 2013		Dalancad
3/16/2013	Lloyd, Brandon	Released	7/19/2013	Jones, Donald	Released
3/18/2013	Svitek, Will	Signed Reinstated to the 53-man roster	7/19/2013	Ashford, Perez	Signed
3/18/2013	Fiammetta, Tony		7/19/2013 7/21/2013	Sims, Quentin	Signed Signed
3/20/2013 3/20/2013	Cole, Marquice Koutouvides, Niko	Re-signed Re-signed	7/21/2013	Green, Justin White, Anthony Rashad	Signed
3/26/2013	Vollmer, Sebastian	Re-signed	7/25/2013	Stankiewitch, Matt	Released
3/28/2013	Jenkins, Michael	Signed	7/25/2013	Green, Tyronne	Signed
3/28/2013	White, Shun	Released from Millitary/Reserve	7/23/2013	Ashford, Perez	Released
3/20/2013	write, Shun	Released from Pillinary/Reserve	7/31/2013	Hawkins, Lavelle	Released
APRIL, 2013			7/31/2013	McDonald, Nick	Released
4/10/2013	Kelly, Tommy	Signed	7/51/2015	ricbondia, mick	Released
4/11/2013	Edelman, Julian	Re-signed	AUGUST, 20	013	
4/15/2013	Hoomanawanui, M.	Re-signed	8/1/2013	Chappelear, Tarvis	Signed
4/18/2013	Pryor, Myron	Released	8/1/2013	Haggerty, Johnathan	Signed
4/26/2013	Collins, Jamie	Drafted	8/1/2013	Tuinei, Lavasier	Signed
4/26/2013	Dobson, Aaron	Drafted	8/1/2013	Vallone, Scott	Signed
4/26/2013	Ryan, Logan	Drafted	8/1/2013	Morris, Stephon	Released
4/26/2013	Harmon, Duron	Drafted	8/2/2013	Patterson, Luke	Signed
4/27/2013	Boyce, Josh	Drafted	8/2/2013	Schwab, Brice	Signed
4/27/2013	Buchanan, Michael	Drafted	8/2/2013	Chappelear, Tarvis	Released
4/27/2013	Beauharnais, Steve	Drafted	8/2/2013	Zupancic, Mike	Released
4/27/2013	Blount, LeGarrette	Acquired via trade (TB)	8/3/2013	Fisher, Elvis	Released
4/27/2013	Demps, Jeff	Traded to Tampa Bay	8/3/2013	Tuinei, Lavasier	Released
4/29/2013	Ebert, Jeremy	Released	8/5/2013	Stankiewitch, Matt	Signed
4/29/2013	Fiammetta, Tony	Released	8/5/2013	Zupancic, Mike	Signed
4/29/2013	Herman, Brad	Released	8/12/2013	Lewis, LeQuan	Signed
4/29/2013	Robertson, Tracy	Released	8/12/2013	Ford, Brandon	Released
4/29/2013	Williams, Malcolm	Released	8/13/2013	Landi, Evan	Signed
MAY 2012			8/13/2013	Vega, Jason	Released
MAY, 2013 5/3/2013	Allon Dyon	Signed	8/15/2013	Green, Tyronne Haslam, Kevin	Placed on Reserve/Injured Released
5/3/2013	Allen, Ryan Bartholomew, Ben	Signed	8/15/.2013 8/15/2013	Jenkins, Michael	Released
5/3/2013	Cherrington, Dewayne	Signed	8/19/2013	Edds, A.J.	Released
5/3/2013	Davis, Kanorris	Signed	8/19/2013	Mattes, R.J.	Released
5/3/2013	Fisher, Elvis	Signed	8/19/2013	Vallone, Scott	Released
5/3/2013	Ford, Brandon	Signed	8/26/2013	Morris, Stephon	Signed
5/3/2013	Grissom, Cory	Signed	8/26/2013	Vallone, Scott	Signed
5/3/2013	Hines, Quentin	Signed	8/26/2013	Grissom, Cory	Placed on Reserve/Injured
5/3/2013	Jones, Brandon	Signed	8/26/2013	Zusevics, Markus	Placed on Reserve/Injured
5/3/2013	Kline, Josh	Signed	8/26/2013	Armstead, Armond	Placed on Reserve/NFI List
5/3/2013	McDonald, Chris	Signed	8/26/2013	Harrison, Mark	Placed on Reserve/NFI List
5/3/2013	Moe, TJ	Signed	8/26/2013	Aiken, Kamar	Released
5/3/2013	Morris, Stephon	Signed	8/26/2013	Jones, Brandon	Released
5/3/2013	Sluss, Ian	Signed	8/26/2013	Koutouvides, Niko	Released
5/3/2013	Stankiewitch, Matt	Signed	8/26/2013	Lewis, LeQuan	Released
5/3/2013	Sudfeld, Zach	Signed	8/26/2013	Zupancic, Mike	Released
5/3/2013	Thompkins, Kenbrell	Signed	8/27/2013	Landi, Evan	Released
5/3/2013	Vellano, Joe	Signed	8/27/2013	White, Anthony Rashad	Released
5/3/2013 5/6/2013	Zupancic, Mike Hines, Quentin	Signed Released	8/28/2013 8/28/2013	Peña, Gilbert Schwab, Brice	Claimed off Waivers (GB) Released
5/6/2013	Sluss, Ian	Released	8/28/2013	Davis, Ja'Gared	Claimed off Waivers (HOU)
5/7/2013	Shavers, Akeem	Claimed off Waivers (TB)	8/28/2013	Dowling, Ras-I	Released
5/9/2013	Hawkins, Lavelle	Signed	8/30/2013	Bartholomew, Ben	Released
5/13/2013	Green, Tyronne	Signed	8/30/2013	Ballard, Jake	Released
5/13/2013	Mattes, R.J.	Signed	8/30/2013	Benard, Marcus	Released
5/13/2013	Deaderick, Brandon	Released	8/30/2013	Fells, Daniel	Released
5/13/2013	Holmes, Andre	Released	8/30/2013	Haggerty, Johnathan	Released
5/14/2013	Harmon, Duron	Signed/Draft Choice	8/30/2013	Patterson, Luke	Released
5/15/2013	Love, Kyle	Released	8/30/2013	Peña, Gilbert	Released
5/16/2013	Ryan, Logan	Signed/Draft Choice	8/30/2013	Rivera, Mike	Released
5/17/2013	Collins, Jamie	Signed/Draft Choice	8/30/2013	Stankiewitch, Matt	Released
5/17/2013	Beauharnais, Steve	Signed/Draft Choice	8/30/2013	Vallone, Scott	Released
5/20/2013	Harrison, Mark	Signed	8/31/2013	Wilson, Adrian	Placed on Resevve/Injured
5/20/2013	Ruffer, David	Signed	8/31/2013	Cunningham, Jermaine	Released

2013 TRANSACTIONS

August, 2013	3 (continued)	
8/31/2013	Davis, Ja'Gared	Released
8/31/2013	Davis, Kanorris	Released
8/31/2013	Forston, Marcus	Released
8/31/2013	Francis, Justin	Released
8/31/2013	Green, Justin	Released
8/31/2013	McDonald, Chris	Released
8/31/2013	Mesko, Zoltan	Released
8/31/2013	Morris, Stephon	Released
8/31/2013	Sims, Quentin	Released
8/31/2013	Tarpinian, Jeff	Released
8/31/2013	Tebow, Tim	Released
8/31/2013	Winn George	Dalascad

SEF

EPTEMBER,	2013	
9/1/2013	Barker, Chris	Claimed off Waivers (MIA)
9/1/2013	Cave, Braxston	Claimed off Waivers (CLE)
9/1/2013	Francis, A.J.	Claimed off Waivers (MIA)
9/1/2013	White, Chris	Claimed off Waivers (DET)
9/1/2013	Cole, Marquice	Released
9/1/2013	Washington, Leon	Released
9/1/2013	Davis, Kanorris	Signed to the practice squad
9/1/2013	Davis Ja'Gared	Signed to the practice squad
9/1/2013	Forston, Marcus	Signed to the practice squad
9/1/2013	Green, Justin	Signed to the practice squad
9/1/2013	Tarpinian, Jeff	Signed to the practice squad
9/2/2013	Cole, Marquice	Signed
9/2/2013	Kline, Josh	Released
9/2/2013	Sims, Quentin	Signed to the practice squad
9/2/2013	Develin, James	Released



UNOFFICIAL DEPTH CHART

Unofficial depth chart compiled by Patriots media relations, September 3, 2013

OEFENSE						
	$\overline{}$					
			_	Ι,	- 1	

WR: 80 Danny Amendola 18 Matthew Slater 82 Josh Boyce

LT: 77 Nate Solder 61 Marcus Cannon

LG: 70 Logan Mankins 74 Will Svitek

C: 62 Ryan Wendell 68 Braxston Cave

74 Will Svitek RG: 63 Dan Connolly 64 Chris Barker

RT: 76 Sebastian Vollmer 74 Will Svitek

TE: 87 Rob Gronkowski 47 Michael Hoomanawanui 44 Zach Sudfeld

WR: 11 Julian Edelman 17 Aaron Dobson 85 Kenbrell Thompkins

15 Ryan Mallett QB: 12 Tom Brady RB: 22 Stevan Ridley 38 Brandon Bolden

RB: 34 Shane Vereen 29 LeGarrette Blount

DEFENSE

69 A.J. Francis

LE: 50 Rob Ninkovich 92 Jake Bequette 99 Michael Buchanan

72 Joe Vellano DT: 93 Tommy Kelly 72 Joe Vellano

RE: 95 Chandler Jones 99 Michael Buchanan

LB: 51 Jerod Mayo 58 Steve Beauharnais

59 Chris White LB: 55 Brandon Spikes 52 Dane Fletcher

LB: 54 Dont'a Hightower 91 Jamie Collins

LCB: 31 Aqib Talib 23 Marquice Cole 26 Logan Ryan

RCB: 37 Alfonzo Dennard 25 Kyle Arrington S: 28 Steve Gregory 30 Duron Harmon

S: 32 Devin McCourty 27 Tavon Wilson 43 Nate Ebner

TEAMS

3 Stephen Gostkowski K:

75 Vince Wilfork

DT:

P: 6 Ryan Allen 6 Ryan Allen

H: 6 Ryan Allen

PR: 11 Julian Edelman

32 Devin McCourty KR: 18 Matthew Slater

LS: 48 Danny Aiken

PRONUNCIATION GUIDE

Danny Amendola ah-men-DOLE-uh Michael Hoomanawanui HO-oh-mah-nah-wah-noo-wee Jake Bequette BECK-it Stevan Ridley STEE-ven Steve Beauharnais bo-HARR-ness Nate Solder SOLD-er LeGarrette Blount LUH-garrett blunt Will Svitek SVEE-teck Marquice Cole mar-KWEECE Agib Talib **UH-keeb Tuh-leeb** Alfonzo Dennard DENN-erd Shane Vereen vuh-REEN Ryan Wendell Stephen Gostkowski gust-OW-ski when-DELL Dont'a Hightower don-TAY Tavon Wilson TAY-von Jerod Mayo je-ROD