# PATRIOT NEW N



## REGULAR SEASON WEEK NEW ENGLAND PATRIOTS VS MIAMI DOLPHINS

## **MEDIA SCHEDULE**

#### WEDNESDAY, DECEMBER 10

8:30 a.m.	Media Check-In (Ticket Office)
9:00-9:15 a.m.	<b>Bill Belichick Press Conference</b>
10:00 a.m.	Tom Brady Press Conference
Approx. 11:00-11:10 a.m.	<b>Dolphins Head Coach Joe Philbin</b>
	Conference Call
	(Coming off buses before practice)
Approx. 11:45 a.m.	Media Access at Practice
Approx. 2:00-2:45 p.m.	Patriots Player Availability
	(Open Locker Room)
Approx. 2:25-2:35 p.m.	Dolphins Player TBD
	Conference Call

#### THURSDAY, DECEMBER 11

11:15 a.m. Approx. 11:45 a.m.

Media Check-In (Ticket Office) Media Access at Practice Approx. 2:00-2:45 p.m. Patriots Player Availability (Open Locker Room)

Bill Belichick Press Conference

Media Access at Practice

#### FRIDAY, DECEMBER 12 Media Check-In (Ticket Office)

8:30 a.m. 9:00-9:15 a.m. Approx. 11:15 a.m. Approx. 1:15-2:00 p.m. Patriots Player Availability

#### SATURDAY, DECEMBER 12

No Media Availability Scheduled

#### SUNDAY, DECEMBER 7 1:00 p.m.

Patriots vs. Dolphins

(Open Locker Room)

## 2014 PATRIOTS SCHEDULE

REG	REGULAR SEASON (10-3)												
Sun., Sept. 7	at Miami	L	20-33										
Sun., Sept. 14	at Minnesota	W	30-7										
Sun., Sept. 21	Oakland	W	16-9										
Mon., Sept. 29	at Kansas City	L	14-41										
Sun., Oct. 5	Cincinnati	W	43-17										
Sun., Oct. 12	at Buffalo	W	37-22										
Thurs., Oct. 16	N.Y. Jets	W	27-25										
Sun., Oct. 26	Chicago	w	51-23										
Sun., Nov. 2	Denver	W	43-21										
Sun., Nov. 9	BYE WEEK												
Sun., Nov. 16	at Indianapolis	W	42-20										
Sun., Nov. 23	Detroit	W	34-9										
Sun., Nov. 30	at Green Bay	L	21-26										
Sun., Dec. 7	at San Diego	W	23-14										
Sun., Dec. 14	Miami	1:00 p.m.	CBS										
Sun., Dec. 21	at N.Y. Jets	1:00 p.m.	CBS*										
Sun., Dec. 28	Buffalo	1:00 p.m.	CBS*										
*Game time and network	subject to possible flex	ible scheduling a	diustment.										

## 2014 AFC EAST STANDINGS

TEAM	w	L	Т	PCT.	PF	PA
NEW ENGLAND	10	3	0	.769	401	267
Miami Dolphins	7	6	0	.538	314	260
Buffalo Bills	7	6	0	.538	281	241
New York Jets	2	11	0	.154	214	349

#### GAME SUMMARY

#### NEW ENGLAND PATRIOTS (10-3) vs. MIAMI DOLPHINS(7-6) Sunday, Dec. 14, 2014 • Gillette Stadium (68,756) • 1:00 p.m. ET

The New England Patriots got back on the winning track with a 23-14 victory over the San Diego Chargers at Qualcomm Stadium to improve to a 10-3 record. The Patriots have now reached at least 10 regular-season wins for 12 consecutive years. Only the San Francisco 49ers (1983-1998) have a longer streak with 16 consecutive 10-win seasons

A win or tie over Miami this week will give the Patriots their sixth straight AFC East Tittle and their 14th division crown since Robert Kraft purchased the team in 1994.

If the Patriots win the division, they will join the Los Angeles Rams (7; 1973-79), Pittsburgh Steelers (6; 1974-79) and the Minnesota Vikings (6; 1973-78) as the only teams since the merger with at least six straight division titles.

The Patriots dropped the season opener at Miami, 33-20, on Sept. 7. New England has not been swept in their season series with a divisional opponent since 2000, when they lost both games to Miami and to the New York Jets.

Since 2001, the Patriots are 65-18 (.783) against AFC East opponents, compiling the best intra-division record of any team in the NFL. The Patriots have won 16 straight home games against AFC East opponents and are now 32-5 against the AFC East at Gillette Stadium.

#### **BROADCAST INFORMATION**

TELEVISION: This week's game will be broadcast by CBS and can be seen locally on WBZ-TV Channel 4 in Boston. Ian Eagle will handle play-by-play duties with Dan Fouts as the color analyst. Jenny Dell will work from the sidelines. The game will be produced by Mark Wolff and directed by Bob Fishman.

NATIONAL RADIO: This week's game will be broadcast to a national audience on ESPN Radio. Marc Kestecher and Bill Polian will call the game. Ian Fitzsimmons will report from the sidelines

LOCAL\_RADIO: 98.5 FM, The Sports Hub, is the flagship station for the Patriots Radio Network. Play-by-play broadcaster Bob Socci will call the action along with former Patriots quarterback Scott Zolak, who will provide color analysis.

#### PATRIOTS LOOK TO LOCK UP AFC EAST

With a win or tie this week, New England will earn its 14th AFC East title since Robert Kraft purchased the team in 1994 and 12th since Bill Belichick took over as head coach in 2000. Over the past 20 years, no other NFL team has won as many division crowns as the Patriots. **DIVISION CHAMPIONSHIPS SINCE 1994** 

New England Patriots
Pittsburgh Steelers
Green Bay Packers10
Indianapolis Colts

## WEEK 15 HIGHLIGHTS

<u>PAGE 16:</u>	Relive the 1982 "Snow Plow" game between the Dolphins and Patriots.
<b>PAGE 25:</b>	The Patriots have not lost to a division opponent at Gillette
	Stadium in over six years.
<b>PAGE 29:</b>	With one more victory, Bill Belichick will pass Curly
	Lambeau on the all-time wins list.
<b>PAGE 36:</b>	Belichick can pass Don Shula with a win over Miami.
<b>PAGE 40:</b>	Tom Brady can add to his division title record this week.

#### MEDIA CONTACTS

PATRIOTS MEDIA RELATIONS OFFICE: 508-384-4203 Stacey James, Vice President of Media Relations, staceyj@patriots.com, 508-326-6868 Aaron Salkin, Director of Media Relations, aarons@patriots.com, 508-326-6870 Christy Berkery, Social Media Manager, christyb@patriots.com, 508-549-0518 Michael Jurovaty, Asst. Director of Media Relations, mjurovaty@patriots.com, 508-326-6187 Cecily Faenza, Media Relations Coordinator, cecilyf@patriots.com, 774-254-7917 Jeremie Smith, Corporate Communications Coor., jeremies@patriots.com, 508-549-0492

GILLETTE STADIUM • ONE PATRIOT PLACE • FOXBOROUGH, MA 02035 TEL: 508-384-9105 • FAX: 508-543-9053 PATRIOTS.COM • HTTP://MEDIA.PATRIOTS.COM





# **2014 OFFENSIVE STATISTICS**

WON 10, LOST 3			* RUSHING	No. Yds Avg Long T	D
09/07 L 20-33	at Miami	70,630	Blount LG	107 468 4.4 50	4
09/14 W 30- 7	at Minnesota	52,350	Blount TM	42 202 4.8 33	2
09/21 W 16- 9	Oakland		Vereen		1
09/29 L 14-41	at Kansas City	76,613			4
10/05 W 43-17	Cincinnati		Ridley		2
10/12 W 37-22	at Buffalo		Edelman		0
	New York Jets		Bolden		1
10/16 W 27-25					
10/26 W 51-23	Chicago		J. White		0
11/02 W 43-21	Denver	68,756	-		0
11/16 W 42-20	at Indianapolis		Develin		0
11/23 W 34- 9	Detroit		Wright		0
11/30 L 21-26	at Green Bay	78,431	Garoppolo		0
12/07 W 23-14	at San Diego	68,815	TEAM	360 1418 3.9 43 1	0
12/14	Miami		OPPONENTS	331 1373 4.1 48	5
12/21	at New York Jets		* RECEIVING	No. Yds Avg Long T	D
12/28	Buffalo		Edelman		3
12,20	N.E.	Opp.	Gronkowski	73 997 13.7 46t 1	
TOTAL FIRST DOWN		274	LaFell		7
	3 303 77	74			3
Rushing			Vereen		
Passing	196	160	Wright		6
Penalty	32	40	Amendola		1
3rd Down: Made		71/169	Blount LG		0
3rd Down Pct.	43.9	42.0	Blount TM		0
4th Down: Made	/Att 6/10	5/18	Thompkins TM		0
4th Down Pct.	60.0	27.8	Develin	6 43 7.2 13 0	0
POSSESSION AVG.	29:55	30:05	Ridley	4 20 5.0 7 0	0
TOTAL NET YARDS	4962	4547	Hoomanawanui	3 44 14.7 23	0
Avg. Per Game	381.7	349.8	Dobson	3 38 12.7 16	0
Total Plays	884	840	J. White		0
Avg. Per Play	5.6	5.4	Bolden	2 8 4.0 4	0
NET YARDS RUSHIN		1373	Tyms		1
Avg. Per Game	109.1	105.6	TEAM	330 3652 11.1 69t 3	
Total Rushes	360	331	OPPONENTS	280 3387 12.1 46 23	
NET YARDS PASSIN		3174			-
			* INTERCEPTIONS		
Avg. Per Game	272.6	244.2	McCourty		0
Sacked/Yards L		32/213	Revis		0
Gross Yards	3652	3387	Ryan		0
Att./Completio		477/280	Browner		0
Completion Pct		58.7	Ninkovich		0
TT T t	1 7	1 0			
Had Intercepte	d 7	13	Wilfork	1 1 1.0 1	0
PUNTS/AVERAGE	a / 55/45.2	13 52/44.5	Ayers LG		0 0
-				1 0 0.0 0 0	
PUNTS/AVERAGE	55/45.2	52/44.5	Ayers LG	1 0 0.0 0 0 1 0 0.0 0 0	0
PUNTS/AVERAGE NET PUNTING AVG. PENALTIES/YARDS	55/45.2 55/39.8 105/936	52/44.5 52/37.8 80/659	Ayers LG Ayers TM Collins	$\begin{array}{cccccccccccccccccccccccccccccccccccc$	0 0 0
PUNTS/AVERAGE NET PUNTING AVG. PENALTIES/YARDS FUMBLES/BALL LOS	55/45.2 55/39.8 105/936 I 12/4	52/44.5 52/37.8 80/659 15/8	Ayers LG Ayers TM Collins Dennard	$\begin{array}{cccccccccccccccccccccccccccccccccccc$	0 0 0 0
PUNTS/AVERAGE NET PUNTING AVG. PENALTIES/YARDS FUMBLES/BALL LOS' TOUCHDOWNS	55/45.2 55/39.8 105/936 I 12/4 45	52/44.5 52/37.8 80/659 15/8 28	Ayers LG Ayers TM Collins Dennard Easley	$\begin{array}{cccccccccccccccccccccccccccccccccccc$	0 0 0 0
PUNTS/AVERAGE NET PUNTING AVG. PENALTIES/YARDS FUMBLES/BALL LOS' TOUCHDOWNS Rushing	55/45.2 55/39.8 105/936 T 12/4 45 10	52/44.5 52/37.8 80/659 15/8 28 5	Ayers LG Ayers TM Collins Dennard Easley TEAM	$\begin{array}{cccccccccccccccccccccccccccccccccccc$	0 0 0 0
PUNTS/AVERAGE NET PUNTING AVG. PENALTIES/YARDS FUMBLES/BALL LOS TOUCHDOWNS Rushing Passing	55/45.2 55/39.8 105/936 T 12/4 45 10 31	52/44.5 52/37.8 80/659 15/8 28 5 21	Ayers LG Ayers TM Collins Dennard Easley TEAM OPPONENTS	1 0 0.0 0 0 1 0 0.0 0 1 3 112 8.6 60 7 88 12.6 39t	0 0 0 0 0 1
PUNTS/AVERAGE NET PUNTING AVG. PENALTIES/YARDS FUMBLES/BALL LOS' TOUCHDOWNS Rushing Passing Returns	55/45.2 55/39.8 105/936 T 12/4 45 10 31 4	52/44.5 52/37.8 80/659 15/8 28 5 21 2	Ayers LG Ayers TM Collins Dennard Easley TEAM OPPONENTS * PUNTING	1 0 0.0 0 0 1 0 0.0 0 1 3 112 8.6 60 7 88 12.6 39t 3 No. Yds Avg Net TB In Lg	0 0 0 0 0 1 <b>B</b>
PUNTS/AVERAGE NET PUNTING AVG. PENALTIES/YARDS FUMBLES/BALL LOS' TOUCHDOWNS Rushing Passing Returns * SCORE BY PERIO	55/45.2 55/39.8 105/936 T 12/4 45 10 31 4 DS Q1 Q2 Q3	52/44.5 52/37.8 80/659 15/8 28 5 21 2 2 <b>Q4 OT PTS</b>	Ayers LG Ayers TM Collins Dennard Easley TEAM OPPONENTS * PUNTING Allen	1 0 0.0 0 0 1 0 0.0 0 1 12 8.6 60 7 88 12.6 39t No. Yds Avg Net TB In Lg 54 2485 46.0 39.8 6 20 67	0 0 0 0 0 1 <b>B</b> 1
PUNTS/AVERAGE NET PUNTING AVG. PENALTIES/YARDS FUMBLES/BALL LOS' TOUCHDOWNS Rushing Passing Returns	55/45.2 55/39.8 105/936 T 12/4 45 10 31 4	52/44.5 52/37.8 80/659 15/8 28 5 21 2	Ayers LG Ayers TM Collins Dennard Easley TEAM OPPONENTS * PUNTING	1 0 0.0 0 0 1 0 0.0 0 1 3 112 8.6 60 7 88 12.6 39t 3 No. Yds Avg Net TB In Lg	0 0 0 0 0 1 <b>B</b> 1
PUNTS/AVERAGE NET PUNTING AVG. PENALTIES/YARDS FUMBLES/BALL LOS' TOUCHDOWNS Rushing Passing Returns * SCORE BY PERIO	55/45.2 55/39.8 105/936 T 12/4 45 10 31 4 DS Q1 Q2 Q3	52/44.5 52/37.8 80/659 15/8 28 5 21 2 2 <b>Q4 OT PTS</b>	Ayers LG Ayers TM Collins Dennard Easley TEAM OPPONENTS * PUNTING Allen	1       0       0.0       0       0         1       0       0.0       0       0         1       0       0.0       0       0         1       0       0.0       0       0         1       0       0.0       0       0         1       0       0.0       0       0         13       112       8.6       60       0         7       88       12.6       39t       39t         No.       Yds       Avg       Net TB       In       Lg         54       2485       46.0       39.8       6       20       67         55       2485       45.2       39.8       6       20       67	0 0 0 0 0 1 <b>B</b> 1
PUNTS/AVERAGE NET PUNTING AVG. PENALTIES/YARDS FUMBLES/BALL LOS' TOUCHDOWNS Rushing Passing Returns * SCORE BY PERIO TEAM OPPONENTS	55/45.2 55/39.8 105/936 F 12/4 45 10 31 4 DS Q1 Q2 Q3 68 166 71	52/44.5 52/37.8 80/659 15/8 28 5 21 2 <b>Q4 OT PTS</b> 96 0 401 59 0 267	Ayers LG Ayers TM Collins Dennard Easley TEAM OPPONENTS * PUNTING Allen TEAM	1       0       0.0       0       0         1       0       0.0       0       0         1       0       0.0       0       0         1       0       0.0       0       0         1       0       0.0       0       0         1       0       0.0       0       0         13       112       8.6       60       0         7       88       12.6       39t       39t         No.       Yds       Avg       Net TB       In       Lg         54       2485       46.0       39.8       6       20       67         55       2485       45.2       39.8       6       20       67	0 0 0 0 1 1 1 1
PUNTS/AVERAGE NET PUNTING AVG. PENALTIES/YARDS FUMBLES/BALL LOS' TOUCHDOWNS Rushing Passing Returns * SCORE BY PERIO TEAM OPPONENTS * SCORING T	55/45.2 55/39.8 105/936 F 12/4 45 10 31 4 DS <u>Q1 Q2 Q3</u> 68 166 71 56 70 82 D-Ru-Pa-Rt K-PAT	52/44.5 52/37.8 80/659 15/8 28 5 21 2 <b>Q4 OT PTS</b> 96 0 401 59 0 267	Ayers LG Ayers TM Collins Dennard	1       0       0.0       0       0         1       0       0.0       0       0         1       0       0.0       0       0         1       0       0.0       0       0         1       0       0.0       0       0         1       0       0.0       0       0         13       112       8.6       60       0         7       88       12.6       39t       39t         No.       Yds       Avg       Net TB       In Ig         54       2485       46.0       39.8       6       20       67         55       2485       45.2       39.8       6       20       67       35         52       2316       44.5       37.8       2       14       61	0 0 0 0 0 1 <b>B</b> 1 1 1
PUNTS/AVERAGE NET PUNTING AVG. PENALTIES/YARDS FUMBLES/BALL LOS' TOUCHDOWNS Rushing Passing Returns * SCORE BY PERIO TEAM OPPONENTS * SCORING T	$\begin{array}{cccccccccccccccccccccccccccccccccccc$	52/44.5 52/37.8 80/659 15/8 28 5 21 2 <b>Q4 OT PTS</b> 96 0 401 59 0 267 <b>FG S PTS</b> 29/31 0 131	Ayers LG Ayers TM Collins Dennard	1       0       0.0       0       0         1       0       0.0       0       0         1       0       0.0       0       0         1       0       0.0       0       0         1       0       0.0       0       0         1       0       0.0       0       0         1       0       0.0       0       0         13       112       8.6       60       0         7       88       12.6       39t       3         No.       Yds       Avg       Net TB       In Lg       3         54       2485       45.2       39.8       6       20       67         55       2485       45.2       39.8       6       20       67         55       2485       45.2       39.8       6       20       67         52       2316       44.5       37.8       2       14       61         Ret FC       Yds       Avg       Long T         22       5       277       12.6       844       54	0 0 0 0 0 1 <b>B</b> 1 1 1
PUNTS/AVERAGE NET PUNTING AVG. PENALTIES/YARDS FUMBLES/BALL LOS TOUCHDOWNS Rushing Passing Returns * SCORE BY PERIO TEAM OPPONENTS * SCORING T Gostkowski	$\begin{array}{cccccccccccccccccccccccccccccccccccc$	52/44.5 52/37.8 80/559 15/8 28 5 21 2 <b>Q4 OT PTS</b> 96 0 401 59 0 267 <b>FG S PTS</b> 29/31 0 131 0 60	Ayers LG Ayers TM Collins TM Easley TEAM OPPONENTS ★ PUNTING Allen TEAM OPPONENTS ★ PUNT RETURNS Edelman Amendola	$\begin{array}{cccccccccccccccccccccccccccccccccccc$	0 0 0 0 0 0 1 <b>B</b> 1 1 1 1 1 0
PUNTS/AVERAGE NET PUNTING AVG. PENALTIES/YARDS FUMBLES/BALL LOS' TOUCHDOWNS Rushing Passing Returns * SCORE BY PERIO TEAM OPPONENTS * SCORING T Gostkowski Gronkowski 1 LaFell	$\begin{array}{c ccccccccccccccccccccccccccccccccccc$	52/44.5 52/37.8 80/559 15/8 28 5 21 2 <b>Q4 OT PTS</b> 96 0 401 59 0 267 <b>FG S PTS</b> 29/31 0 131 0 60 0 60 0 42	Ayers LG Ayers TM Collins TM Easley TEAM OPPONENTS <b>* PUNTING</b> Allen TEAM OPPONENTS <b>* PUNT RETURNS</b> Edelman Amendola TEAM	1       0       0.0       0       0         1       0       0.0       0       0         1       0       0.0       0       0         1       0       0.0       0       0         1       0       0.0       0       0         1       0       0.0       0       0         1       0       0.0       0       0         13       112       8.6       60       0         7       88       12.6       39t       3         No.       Yds       Avg       Net TB       In       Ig         54       2485       46.0       39.8       6       20       67         55       2485       45.2       39.8       6       20       67       3         52       2316       44.5       37.8       2       14       61       3         Ret F< Yds Avg Long T	0 0 0 0 0 1 <b>B</b> 1 1 1 1 1 0 1
PUNTS/AVERAGE NET PUNTING AVG. PENALTIES/YARDS FUMBLES/BALL LOS TOUCHDOWNS Rushing Passing Returns <b>* SCORE BY PERIO</b> TEAM OPPONENTS <b>* SCORING T</b> Gostkowski 1 LaFell Wright	$\begin{array}{cccccccccccccccccccccccccccccccccccc$	52/44.5 52/37.8 80/559 15/8 28 5 21 2 <b>Q4 OT PTS</b> 96 0 401 59 0 267 <b>FG S PTS</b> 29/31 0 131 0 60 0 42 0 36	Ayers LG Ayers TM Collins Dennard Easley TEAM OPPONENTS * PUNTING Allen TEAM OPPONENTS Edelman Amendola TEAM	$\begin{array}{c ccccccccccccccccccccccccccccccccccc$	0 0 0 0 0 0 1 <b>B</b> 1 1 1 1 0 1 0
PUNTS/AVERAGE NET PUNTING AVG. PENALTIES/YARDS FUMBLES/BALL LOS' TOUCHDOWNS Rushing Passing Returns <b>* SCORE BY PERIO</b> TEAM OPPONENTS <b>* SCORING T</b> Gostkowski 1 Gronkowski 1 LaFell Wright Blount LG	$\begin{array}{c} 55/45.2\\ 55/39.8\\ 105/936\\ T 12/4\\ 45\\ 10\\ 31\\ 4\\ \hline \\ \textbf{DS} \  \  \  \  \  \  \  \  \  \  \  \  \ $	52/44.5 52/37.8 80/659 15/8 28 5 21 2 <b>24 07 PTS</b> 96 0 401 59 0 267 <b>FG S PTS</b> 29/31 0 131 0 60 0 42 0 36 0 24	Ayers         LG           Ayers         TM           Collins         TM           Collins         TM           Dennard         S           Easley         TEAM           OPPONENTS         Allen           TEAM         OPPONENTS           OPPONENTS         Edelman           Amendola         TEAM           OPPONENTS         KICKOFF	1       0       0.0       0       0         1       0       0.0       0       0         1       0       0.0       0       0         1       0       0.0       0       0         1       0       0.0       0       0         1       0       0.0       0       0         1       0       0.0       0       0         13       112       8.6       60       0         7       88       12.6       39t       12         54       2485       46.0       39.8       6       20       67         55       2485       45.2       39.8       6       20       67       15         52       2316       44.5       37.8       2       14       61       14         Ret FC Yds Avg Long T         22       5       277       12.6       84t       10         32       9       310       9.7       84t       22       12       178       8.1       47       0         No. Yds Avg Long T	0 0 0 0 0 0 1 <b>B</b> 1 1 1 <b>D</b> 1 0 <b>D</b> 1 0 <b>D</b>
PUNTS/AVERAGE NET PUNTING AVG. PENALTIES/YARDS FUMBLES/BALL LOS TOUCHDOWNS Rushing Passing Returns * SCORE BY PERIO TEAM OPPONENTS * SCORING T Gostkowski Gronkowski 1 LaFell Wright Blount LG Blount TM	$\begin{array}{c ccccccccccccccccccccccccccccccccccc$	52/44.5 52/37.8 80/659 15/8 28 5 21 2 96 0 <b>PTS</b> 96 0 401 59 0 267 <b>FG S PTS</b> 29/31 0 131 0 60 0 42 0 366 0 24 0 324	Ayers LG Ayers TM Collins Dennard Easley TEAM OPPONENTS * PUNT ING OPPONENTS Edelman Amendola TEAM OPPONENTS * KICKOFF RETURNS Amendola	1       0       0.0       0       0         1       0       0.0       0       0         1       0       0.0       0       0         1       0       0.0       0       0         1       0       0.0       0       0         1       0       0.0       0       0         1       0       0.0       0       0         13       112       8.6       60       0         7       88       12.6       39t       3         No.       Yds       Avg       Net TB       In Ig         54       2485       45.2       39.8       6       20       67         52       2316       44.5       37.8       2       14       61         52       2316       44.5       37.8       2       14       61         22       5       277       12.6       84t       1         10       4       33       3.3       11       1         32       9       310       9.7       84t       2         12       178       8.1       47       0	0 0 0 0 0 1 <b>B</b> 1 1 1 1 0 1 0 0 0 0 0 0 0 0 0 0 0 0 0
PUNTS/AVERAGE NET PUNTING AVG. PENALTIES/YARDS FUMBLES/BALL LOS' TOUCHDOWNS Rushing Passing Returns * SCORE BY PERIO TEAM OPPONENTS * SCORING T Gostkowski 1 Gronkowski 1 LaFell Wright Blount LG Blount TM Edelman	$\begin{array}{cccccccccccccccccccccccccccccccccccc$	52/44.5 52/37.8 80/559 15/8 28 5 21 2 <b>Q4 OT PTS</b> 96 0 401 59 0 267 <b>FG S PTS</b> 29/31 0 131 0 60 0 42 0 36 0 24 0 12 0 24	Ayers LG Ayers TM Collins Dennard	$\begin{array}{c ccccccccccccccccccccccccccccccccccc$	0 0 0 0 0 0 0 0 0 0 0 0 0 0 0 0 0 0 0
PUNTS/AVERAGE NET PUNTING AVG. PENALTIES/YARDS FUMBLES/BALL LOS' TOUCHDOWNS Rushing Passing Returns * SCORE BY PERIO TEAM OPPONENTS * SCORING T Gostkowski 1 LaFell Wright Blount LG Blount TM Edelman Gray	$\begin{array}{c ccccccccccccccccccccccccccccccccccc$	52/44.5 52/37.8 80/559 15/8 28 5 21 2 96 0 401 59 0 267 <b>FG S PTS</b> 29/31 0 131 0 60 0 42 0 36 0 24 0 24	Ayers LG Ayers TM Collins TM Collins Dennard S Easley S TEAM OPPONENTS Allen S Allen S COPPONENTS Edelman S Amendola S TEAM OPPONENTS S K KICKOFF RETURNS Amendola Chung LG	$\begin{array}{c ccccccccccccccccccccccccccccccccccc$	0 0 0 0 0 0 0 1 1 1 1 0 1 0 0 0 0 0 0 0
PUNTS/AVERAGE NET PUNTING AVG. PENALTIES/YARDS FUMBLES/BALL LOS' TOUCHDOWNS Rushing Passing Returns * SCORE BY PERIO TEAM OPPONENTS * SCORING T Gostkowski Gronkowski LaFell Wright Blount LG Blount LG Blount TM Edelman Gray Vereen	$\begin{array}{c ccccccccccccccccccccccccccccccccccc$	52/44.5 52/37.8 80/559 15/8 28 5 21 2 <b>Q4 OT PTS</b> 96 0 401 59 0 267 <b>FG S PTS</b> 29/31 0 131 0 60 0 42 0 36 0 24 0 24 0 24 0 24	Ayers LG Ayers TM Collins TM Collins Dennard S Easley TEAM OPPONENTS <b>PUNTING</b> Allen TEAM OPPONENTS <b>PUNT RETURNS</b> Edelman Amendola TEAM OPPONENTS <b>KICKOFF RETURNS</b> Amendola Chung Blount LG Slater	$\begin{array}{c ccccccccccccccccccccccccccccccccccc$	0 0 0 0 0 0 0 0 0 0 0 0 0 0 0 0 0 0 0
PUNTS/AVERAGE NET PUNTING AVG. PENALTIES/YARDS FUMBLES/BALL LOS' TOUCHDOWNS Rushing Passing Returns * SCORE BY PERIO TEAM OPPONENTS * SCORING T Gostkowski 1 LaFell Wright Blount LG Blount TM Edelman Gray Vereen Ridley	$\begin{array}{c ccccccccccccccccccccccccccccccccccc$	52/44.5 52/37.8 80/559 15/8 28 5 21 2 <b>Q4 OT PTS</b> 96 0 401 59 0 267 <b>FG S PTS</b> 29/31 0 131 0 60 0 42 0 36 0 24 0 12 0 24 0 24 0 24 0 24 0 24 0 24 0 24 0 12	Ayers LG Ayers TM Collins TM Collins Dennard S Easley TEAM OPPONENTS <b>PUNTING</b> Allen TEAM OPPONENTS <b>PUNT RETURNS</b> Edelman Amendola TEAM OPPONENTS <b>KICKOFF RETURNS</b> Amendola Chung Blount LG Slater MCCourty	$\begin{array}{c ccccccccccccccccccccccccccccccccccc$	0 0 0 0 0 0 0 0 0 0 0 0 0 0 0 0 0 0 0
PUNTS/AVERAGE NET PUNTING AVG. PENALTIES/YARDS FUMBLES/BALL LOS' TOUCHDOWNS Rushing Passing Returns * SCORE BY PERIO TEAM OPPONENTS * SCORING T Gostkowski 1 LaFell Wright Blount LG Blount LG Blount TM Edelman Gray Vereen Ridley Amendola	$\begin{array}{c ccccccccccccccccccccccccccccccccccc$	52/44.5 52/37.8 80/659 15/8 28 5 21 2 96 0 401 59 0 267 <b>FG S PTS</b> 29/31 0 131 0 60 0 42 0 366 0 24 0 324 0 24 0 24 0 24 0 12 0 24	Ayers LG Ayers TM Collins Dennard Easley TEAM OPPONENTS <b>PUNTING</b> Allen TEAM OPPONENTS <b>PUNT RETURNS</b> Edelman Amendola TEAM OPPONENTS <b>* KICKOFF RETURNS</b> Amendola Chung Blount LG Slater MCCourty TEAM	$\begin{array}{c ccccccccccccccccccccccccccccccccccc$	0 0 0 0 0 0 0 0 0 0 0 0 0 0 0 0 0 0 0
PUNTS/AVERAGE NET PUNTING AVG. PENALTIES/YARDS FUMBLES/BALL LOS' TOUCHDOWNS Rushing Passing Returns * SCORE BY PERIO TEAM OPPONENTS * SCORING T Gostkowski 1 LaFell Wright Blount LG Blount LG Blount TM Edelman Gray Vereen Ridley Amendola	$\begin{array}{c ccccccccccccccccccccccccccccccccccc$	52/44.5 52/37.8 80/659 15/8 28 5 21 2 96 0 401 59 0 267 <b>FG S PTS</b> 29/31 0 131 0 60 0 42 0 366 0 24 0 324 0 24 0 24 0 24 0 12 0 24	Ayers LG Ayers TM Collins TM Collins Dennard S Easley TEAM OPPONENTS <b>PUNTING</b> Allen TEAM OPPONENTS <b>PUNT RETURNS</b> Edelman Amendola TEAM OPPONENTS <b>KICKOFF RETURNS</b> Amendola Chung Blount LG Slater MCCourty	$\begin{array}{c ccccccccccccccccccccccccccccccccccc$	0 0 0 0 0 0 0 0 0 0 0 0 0 0 0 0 0 0 0
PUNTS/AVERAGE NET PUNTING AVG. PENALTIES/YARDS FUMBLES/BALL LOS TOUCHDOWNS Rushing Passing Returns * SCORE BY PERIO TEAM OPPONENTS * SCORING T Gostkowski 1 LaFell Wright Blount LG Blount LG Blount TM Edelman Gray Vereen Ridley Amendola Arrington	$\begin{array}{c ccccccccccccccccccccccccccccccccccc$	$\begin{array}{c} 52/44.5\\ 52/37.8\\ 80/659\\ 15/8\\ 28\\ 5\\ 21\\ 2\\ \hline \\ \\ 96& 0\\ 40\\ \hline \\ 59& 0\\ 267\\ \hline \\ \\ 96& 0\\ \hline \\ \hline \\ \hline \\ \hline \\ \hline \\ \\ 96& 0\\ \hline \\ \hline \\ \hline \\ \hline \\ \\ 96& 0\\ \hline \\ $	Ayers LG Ayers TM Collins Dennard Easley TEAM OPPONENTS <b>PUNTING</b> Allen TEAM OPPONENTS <b>PUNT RETURNS</b> Edelman Amendola TEAM OPPONENTS <b>* KICKOFF RETURNS</b> Amendola Chung Blount LG Slater MCCourty TEAM	$\begin{array}{c ccccccccccccccccccccccccccccccccccc$	
PUNTS/AVERAGE NET PUNTING AVG. PENALTIES/YARDS FUMBLES/BALL LOS' TOUCHDOWNS Rushing Passing Returns * SCORE BY PERIO TEAM OPPONENTS * SCORING T Gostkowski 1 LaFell Wright Blount LG Blount LG Blount TM Edelman Gray Vereen Ridley Amendola Arrington Bolden	$\begin{array}{c ccccccccccccccccccccccccccccccccccc$	$\begin{array}{c} 52/44.5\\ 52/37.8\\ 80/559\\ 15/8\\ 28\\ 5\\ 21\\ 2\\ \hline \\ 2\\ \hline \\ \hline \\ 96& 0& 401\\ 59& 0& 267\\ \hline \\ \hline \\ FG& S& PTS\\ 29/31& 0& 131\\ 0& 60\\ 0& 42\\ 0& 36\\ 0& 24\\ 0& 24\\ 0& 24\\ 0& 24\\ 0& 24\\ 0& 24\\ 0& 24\\ 0& 24\\ 0& 6\\ \hline \\ 0& 6\\ 0& 6\\ \hline \\ \end{array}$	Ayers LG Ayers TM Collins Dennard T Easley TEAM OPPONENTS * PUNTING Allen TEAM OPPONENTS Edelman Amendola TEAM OPPONENTS * KICKOFF RETURNS Amendola Chung Blount LG Slater MCCOURTY TEAM OPPONENTS * FIELD GOALS	$\begin{array}{c ccccccccccccccccccccccccccccccccccc$	
PUNTS/AVERAGE NET PUNTING AVG. PENALTIES/YARDS FUMBLES/BALL LOS' TOUCHDOWNS Rushing Passing Returns * SCORE BY PERIO TEAM OPPONENTS * SCORING T Gostkowski 1 LaFell Wright Blount LG Blount TM Edelman Gray Vereen Ridley Amendola Arrington Bolden Cha. Jones	$\begin{array}{c ccccccccccccccccccccccccccccccccccc$	52/44.5 52/37.8 80/559 15/8 28 5 21 2 96 0 401 59 0 267 <b>FG S PTS</b> 29/31 0 131 0 600 0 422 0 366 0 244 0 122 0 64 0 24 0 25 0 24 0 26 0 24 0 24 0 24 0 26 0 24 0 26 0 24 0 24 0 24 0 26 0 24 0 26 0 24 0 26 0 24 0 26 0 24 0 26 0 24 0 26 0 6 0 6 0 6 0 6 0 6 0 6 0 6 0	Ayers LG Ayers TM Collins Dennard TEAM OPPONENTS <b>* PUNTING</b> Allen TEAM OPPONENTS <b>* PUNT RETURNS</b> Edelman Amendola TEAM OPPONENTS <b>* KICKOFF RETURNS</b> Amendola Chung Blount LG Slater McCourty TEAM OPPONENTS	$\begin{array}{c ccccccccccccccccccccccccccccccccccc$	0000001 <b>m</b> 111 <b>0</b> 10 <b>0</b> 00000 <b>+</b> 1
PUNTS/AVERAGE NET PUNTING AVG. PENALTIES/YARDS FUMBLES/BALL LOS' TOUCHDOWNS Rushing Passing Returns * SCORE BY PERIO TEAM OPPONENTS * SCORING T Gostkowski 1 LaFell Wright Blount LG Blount LG Blount LG Blount TM Edelman Gray Vereen Ridley Amendola Arrington Bolden Cha. Jones Ninkovich	$\begin{array}{c ccccccccccccccccccccccccccccccccccc$	52/44.5 52/37.8 80/559 15/8 28 5 21 2 96 0 401 59 0 267 <b>FG S PTS</b> 96 0 411 59 0 267 <b>FG S PTS</b> 0 60 0 42 0 36 0 24 0 25 0 26 0 24 0 25 0 26 0 24 0 25 0 26 0 24 0 26 0 24 0 26 0 60 0 70 0 70	Ayers LG Ayers TM Collins TM Collins Dennard S Easley TEAM OPPONENTS <b>* PUNTING</b> Allen TEAM OPPONENTS <b>* PUNT RETURNS</b> Edelman Amendola TEAM OPPONENTS <b>* KICKOFF RETURNS</b> Amendola Chung LG Slater McCourty TEAM OPPONENTS <b>* FIELD GOALS</b> Gostkowski TEAM	$\begin{array}{c ccccccccccccccccccccccccccccccccccc$	0000001 <b>B</b> 111 <b>D</b> 100100000000 <b>+</b> 111
PUNTS/AVERAGE NET PUNTING AVG. PENALTIES/YARDS FUMBLES/BALL LOS TOUCHDOWNS Rushing Passing Returns * SCORE BY PERIO TEAM OPPONENTS * SCORING T Gostkowski 1 LaFell Wright Blount LG Blount LG Blount LG Blount LG Cray Vereen Ridley Amendola Arrington Bolden Cha. Jones Ninkovich Tyms	$\begin{array}{c ccccccccccccccccccccccccccccccccccc$	52/44.5 52/37.8 80/559 15/8 28 5 21 2 <b>Q4 OT PTS</b> 96 0 401 59 0 267 <b>FG S PTS</b> 29/31 0 131 0 60 0 42 0 36 0 24 0 12 0 24 0 24 0 24 0 24 0 24 0 24 0 24 0 24 0 24 0 6 0 6 0 6 0 6 0 6 0 6 0 6 0 6	Ayers     LG       Ayers     TM       Collins     TM       Collins     TM       Collins     TM       Collins     TM       Callen     TEAM       OPPONENTS     TEAM       OPPONENTS     Edelman       Amendola     TEAM       CPEONENTS     *       *     KICKOFF RETURNS       Amendola     Chung       Blount     LG       Slater     Genuty       TEAM     OPPONENTS	$\begin{array}{c ccccccccccccccccccccccccccccccccccc$	0000001 <b>B</b> 111 <b>D</b> 100100000000 <b>+</b> 111
PUNTS/AVERAGE NET PUNTING AVG. PENALTIES/YARDS FUMBLES/BALL LOS TOUCHDOWNS Rushing Passing Returns * SCORE BY PERIO TEAM OPPONENTS * SCORING T Gostkowski 1 LaFell Wright Blount LG Blount LG Blount LG Blount TM Edelman Gray Vereen Ridley Amendola Arrington Bolden Cha. Jones Ninkovich Tyms TEAM 4	$\begin{array}{c ccccccccccccccccccccccccccccccccccc$	52/44.5 52/37.8 80/659 15/8 28 5 21 2 96 0 401 59 0 267 <b>FG S PTS</b> 29/31 0 131 0 60 0 42 0 36 0 42 0 24 0 24 0 24 0 24 0 24 0 24 0 66 0 66 0 6 0 6 0 6 0 6 0 6 0	Ayers LG Ayers TM Collins TM Collins Dennard S Easley TEAM OPPONENTS <b>* PUNTING</b> Allen TEAM OPPONENTS <b>* PUNT RETURNS</b> Edelman Amendola TEAM OPPONENTS <b>* KICKOFF RETURNS</b> Amendola Chung LG Slater McCourty TEAM OPPONENTS <b>* FIELD GOALS</b> Gostkowski TEAM	$\begin{array}{c ccccccccccccccccccccccccccccccccccc$	0000001 <b>B</b> 111 <b>D</b> 100100000000 <b>+</b> 111
PUNTS/AVERAGE NET PUNTING AVG. PENALTIES/YARDS FUMBLES/BALL LOS TOUCHDOWNS Rushing Passing Returns * SCORE BY PERIO TEAM OPPONENTS * SCORING T Gostkowski 10 LaFell Wright Blount LG Blount LG Blount LG Blount TM Edelman Gray Vereen Ridley Amendola Arrington Bolden Cha. Jones Ninkovich Tyms TEAM 4 OPPONENTS 2	$\begin{array}{c ccccccccccccccccccccccccccccccccccc$	$\begin{array}{c} 52/44.5\\ 52/37.8\\ 80/559\\ 15/8\\ 28\\ 28\\ 5\\ 21\\ 2\\ \end{array}\\ \begin{array}{c} \\ \\ \\ \\ \\ \\ \\ \\ \\ \\ \\ \\ \\ \\ \\ \\ \\ \\ \\$	Ayers LG Ayers TM Collins Dennard T Easley TEAM OPPONENTS * PUNT ING Allen TEAM OPPONENTS Edelman Amendola TEAM OPPONENTS * KICKOFF RETURNS Amendola Chung Blount LG Slater McCourty TEAM OPPONENTS * FIELD GOALS Gostkowski TEAM OPPONENTS	$\begin{array}{c ccccccccccccccccccccccccccccccccccc$	000001 <b>B</b> 1111 <b>D</b> 1010 <b>D</b> 000000 <b>+</b> 1114
PUNTS/AVERAGE NET PUNTING AVG. PENALTIES/YARDS FUMBLES/BALL LOS' TOUCHDOWNS Rushing Passing Returns * SCORE BY PERIO TEAM OPPONENTS * SCORING T Gostkowski 1 LaFell Wright Blount LG Blount LG Blount LG Blount TM Edelman Gray Vereen Ridley Amendola Arrington Bolden Cha. Jones Ninkovich Tyms TEAM 4 OPPONENTS 2	$\begin{array}{c ccccccccccccccccccccccccccccccccccc$	52/44.5 52/37.8 80/559 15/8 28 5 21 2 <b>Q4 OT PTS</b> 96 0 401 59 0 267 <b>FG S PTS</b> 29/31 0 131 0 60 0 42 0 36 0 24 0 26 0 26	Ayers LG Ayers TM Collins Dennard Easley TEAM OPPONENTS <b>* PUNT ING</b> Allen TEAM OPPONENTS Edelman Amendola TEAM OPPONENTS <b>* KICKOFF RETURNS</b> Amendola Chung Blount LG Slater MCCOurty TEAM OPPONENTS <b>* FIELD GOALS</b> Gostkowski TEAM OPPONENTS * FIELD GOALS	1 0 0.0 0 0 1 0 0.0 0 1 1 1 12 8.6 60 7 88 12.6 39t 7 54 2485 46.0 39.8 6 20 67 55 2485 45.2 39.8 6 20 67 52 2316 44.5 37.8 2 14 61 <b>Ret FC Yds Avg Long T</b> 22 5 277 12.6 84t 7 10 4 33 3.3 11 32 9 310 9.7 84t 7 22 12 178 8.1 47 0 <b>No. Yds Avg Long T</b> 13 348 26.8 81 0 7 140 20.0 30 5 103 20.6 29 0 2 44 22.0 26 0 1 27 27.0 27 23 559 24.3 81 0 39 811 20.8 62 0 <b>1-19 20-29 30-39 40-49 50</b> 1/ 1 9/ 9 7/ 8 11/12 1/2 1/ 1 9/ 9 7/ 8 11/12 1/2 0/ 0 9/ 9 7/ 7 6/ 9 1/2	
PUNTS/AVERAGE NET PUNTING AVG. PENALTIES/YARDS FUMBLES/BALL LOS' TOUCHDOWNS Rushing Passing Returns * SCORE BY PERIO TEAM OPPONENTS * SCORING T Gostkowski 1 LaFell Wright Blount LG Blount TM Edelman Gray Vereen Ridley Amendola Arrington Bolden Cha. Jones Ninkovich Tyms TEAM 4 OPPONENTS 2 * PASSING Brady	$\begin{array}{c ccccccccccccccccccccccccccccccccccc$	52/44.5 52/37.8 80/559 15/8 28 5 21 2 96 0 401 59 0 267 <b>FG S PTS</b> 29/31 0 131 0 60 0 42 0 36 0 24 0 26 0 60 0 60	Ayers LG Ayers TM Collins Dennard Easley TEAM OPPONENTS PUNTING Allen TEAM OPPONENTS PUNT RETURNS Edelman Amendola TEAM OPPONENTS KICKOFF RETURNS Amendola Chung Blount LG Slater MCCourty TEAM OPPONENTS FIELD GOALS Gostkowski TEAM OPPONENTS FIELD GOALS Gostkowski TEAM OPPONENTS	1 0 0.0 0 0 1 0 0.0 0 1 1 0 0.0 0 1 1 0 0.0 0 1 1 12 8.6 60 7 88 12.6 39t 7 54 2485 46.0 39.8 6 20 67 55 2485 45.2 39.8 6 20 67 52 2316 44.5 37.8 2 14 61 <b>Ret FC Vds Avg Long T</b> 22 5 277 12.6 84t 7 10 4 33 3.3 11 32 9 310 9.7 84t 7 22 12 178 8.1 47 0 <b>No. Yds Avg Long T</b> 13 348 26.8 81 0 7 140 20.0 30 5 103 20.6 29 0 2 44 22.0 26 1 27 27.0 27 23 559 24.3 81 39 811 20.8 62 <b>1-19 20-29 30-39 40-49 50</b> 1/ 1 9/ 9 7/ 8 11/12 1/2 1/ 1 9/ 9 7/ 7 6/ 9 1/2	
PUNTS/AVERAGE NET PUNTING AVG. PENALTIES/YARDS FUMBLES/BALL LOS' TOUCHDOWNS Rushing Passing Returns * SCORE BY PERIO TEAM OPPONENTS * SCORING T Gostkowski 1 LaFell Wright Blount LG Blount LG Blount LG Blount TM Edelman Gray Vereen Ridley Amendola Arrington Bolden Cha. Jones Ninkovich Tyms TEAM 4 OPPONENTS 2 * PASSING Brady Garoppolo	$\begin{array}{c ccccccccccccccccccccccccccccccccccc$	52/44.5 52/37.8 80/559 15/8 28 5 21 2 96 0 401 59 0 267 <b>FG S PTS</b> 96 0 401 59 0 267 <b>FG S PTS</b> 29/31 0 131 0 60 0 42 0 36 0 24 0 26 0 60 0 99 0 90 0 90	Ayers LG Ayers TM Collins TM Collins Dennard Easley TEAM OPPONENTS <b>* PUNTING</b> Allen TEAM OPPONENTS <b>* PUNT RETURNS</b> Edelman Amendola TEAM OPPONENTS <b>* KICKOFF RETURNS</b> Amendola Chung Blount LG Slater McCourty TEAM OPPONENTS <b>* FIELD GOALS</b> Gostkowski TEAM OPPONENTS * <b>FIELD GOALS</b> Gostkowski TEAM OPPONENTS	1       0       0.0       0       0         1       0       0.0       0       0         1       0       0.0       0       0         1       0       0.0       0       0         1       0       0.0       0       0         1       0       0.0       0       0         1       0       0.0       0       0         1       0       0.0       0       0         1       0       0.0       0       0         1       0       0.0       0       0         13       112       8.6       60       0         54       2485       46.0       39.8       6       20       67         55       2485       45.2       39.8       6       20       67       52         2316       44.5       37.8       2       14       61       1         122       5       277       12.6       84t       2       10       4       33       3.3       11       0         32       9       310       9.7       84t       2       2       14	
PUNTS/AVERAGE NET PUNTING AVG. PENALTIES/YARDS FUMBLES/BALL LOS TOUCHDOWNS Rushing Passing Returns * SCORE BY PERIO TEAM OPPONENTS * SCORING T Gostkowski 1 LaFell Wright Blount LG Blount LG Blount LG Blount LG Blount LG Blount TM Edelman Gray Vereen Ridley Amendola Arrington Bolden Cha. Jones Ninkovich Tyms TEAM 4 OPPONENTS 2 * PASSING Brady Garoppolo TEAM	$\begin{array}{c ccccccccccccccccccccccccccccccccccc$	52/44.5 52/37.8 80/659 15/8 28 5 21 2 96 0 401 59 0 267 <b>FG S PTS</b> 29/31 0 131 0 60 0 42 0 366 0 60 0 42 0 366 0 24 0 26 0 6 0 6 0 6 0 6 0 6 0 6 0 6 0	Ayers LG Ayers TM Collins Dennard Easley TEAM OPPONENTS * PUNT ING Allen TEAM OPPONENTS * PUNT RETURNS Edelman Amendola TEAM OPPONENTS * KICKOFF RETURNS Amendola Chung Blount LG Slater McCourty TEAM OPPONENTS * FIELD GOALS Gostkowski TEAM OPPONENTS * FIELD GOALS Gostkowski TEAM OPPONENTS * FIELD GOALS Gostkowski TEAM OPPONENTS	1 0 0.0 0 0 1 0 0.0 0 1 1 0 0.0 0 1 0 0.0 0 1 1 12 8.6 60 7 88 12.6 39t <b>No. Yds Avg Net TB In Lg</b> 54 2485 46.0 39.8 6 20 67 55 2485 45.2 39.8 6 20 67 52 2316 44.5 37.8 2 14 61 <b>Ret FC Yds Avg Long T</b> 22 5 277 12.6 84t 10 4 33 3.3 11 32 9 310 9.7 84t 22 12 178 8.1 47 <b>No. Yds Avg Long T</b> 13 348 26.8 81 7 140 20.0 30 5 103 20.6 29 0 2 44 22.0 26 0 1 27 27.0 27 23 559 24.3 81 39 811 20.8 62 <b>1-19 20-29 30-39 40-49 50</b> 1/ 1 9/ 9 7/ 8 11/12 1/1 1/ 1 9/ 9 7/ 8 1/	
PUNTS/AVERAGE NET PUNTING AVG. PENALTIES/YARDS FUMBLES/BALL LOS' TOUCHDOWNS Rushing Passing Returns * SCORE BY PERIO TEAM OPPONENTS * SCORING T Gostkowski 1 LaFell Wright Blount LG Blount LG Blount LG Blount TM Edelman Gray Vereen Ridley Amendola Arrington Bolden Cha. Jones Ninkovich Tyms TEAM 4 OPPONENTS 2 * PASSING Brady Garoppolo	$\begin{array}{c ccccccccccccccccccccccccccccccccccc$	52/44.5 52/37.8 80/559 15/8 28 5 21 2 96 0 401 59 0 267 <b>FG S PTS</b> 96 0 401 59 0 267 <b>FG S PTS</b> 29/31 0 131 0 60 0 42 0 36 0 24 0 26 0 60 0 99 0 90 0 90	Ayers LG Ayers TM Collins Dennard Easley TEAM OPPONENTS * PUNT ING Allen TEAM OPPONENTS * PUNT RETURNS Edelman Amendola TEAM OPPONENTS * KICKOFF RETURNS Amendola Chung Blount LG Slater McCourty TEAM OPPONENTS * FIELD GOALS Gostkowski TEAM OPPONENTS * Stater MCCOURTY TEAM OPPONENTS * TEAM OPPONENTS * TEAM OPPONENTS * TEAM OPPONENTS * TEAM OPPONENTS * TEAM OPPONENTS * TEAM OPPONENTS	1       0       0.0       0       0         1       0       0.0       0       0         1       0       0.0       0       0         1       0       0.0       0       0         1       0       0.0       0       0         1       0       0.0       0       0         1       0       0.0       0       0         1       0       0.0       0       0         1       0       0.0       0       0         1       0       0.0       0       0         13       112       8.6       60       7         54       2485       45.2       39.8       6       20       67         55       2485       45.2       39.8       6       20       67         52       2316       44.5       37.8       2.14       61         7       14       33       3.3       11       6         22       12       178 <b>Avg Long T</b> 7         10       4       33       3.3       11       7         12       17       8 </td <td></td>	



2014 DEFENSIVE STATISTICS

PLAYER	PLAYER TACKLES			SACKS INTE					PTIC	DNS	FUMBLES				SP. TEAMS				
Name	TT	UT	Α	S	Yds	QH	Int	Yds	TD	PD	FF	FR	Yds	TD	Π	UT	Α	FF	FR
Jamie Collins	94	64	30	3.0	24.0	5	1	0	0	2	3	1	0	0	1	1	0	0	0
Dont'a Hightower	73	56	17	4.5	34.5	9	0	0	0	2	0	0	0	0	0	0	0	0	0
Patrick Chung	72	45	27	0.0	0.0	1	0	0	0	5	0	0	0	0	0	0	0	0	0
Devin McCourty	55	44	11	0.0	0.0	0	2	70	0	5	1	0	0	0	2	1	1	0	0
Jerod Mayo	52	40	12	1.0	9.0	2	0	0	0	0	0	1	0	0	0	0	0	0	0
Rob Ninkovich	47	39	8	7.0	45.0	13	1	11	0	1	0	1	15	1	1	1	0	0	0
Darrelle Revis	43	36	7	0.0	0.0	0	2	0	0	14	1	1	0	0	0	0	0	0	0
Vince Wilfork	32	18	14	0.0	0.0	1	1	1	0	1	0	0	0	0	0	0	0	0	0
Kyle Arrington	32	27	5	1.0	0.0	0	0	0	0	4	2	0	0	0	7	5	2	0	1
Chandler Jones	28	18	10	4.5	28.0	7	0	0	0	2	1	1	0	0	0	0	0	0	0
Logan Ryan	25	18	7	0.0	0.0	0	2	0	0	6	1	0	0	0	8	5	3	0	0
Chris Jones	23	13	10	3.0	17.5	7	0	0	0	0	0	0	0	0	0	0	0	0	0
Brandon Browner	17	14	3	0.0	0.0	0	1	30	0	5	0	0	0	0	0	0	0	0	0
Alfonzo Dennard	15	13	2	0.0	0.0	0	1	0	0	1	0	1	0	0	0	0	0	0	0
Tavon Wilson	13	12	1	0.0	0.0	1	0	0	0	1	0	0	0	0	6	5	1	0	0
Akeem Ayers	13	10	3	3.0	29.0	4	1	0	0	1	0	0	0	0	1	1	0	0	0
Sealver Siliga	11	4	7	0.5	0.5	1	0	0	0	0	0	0	0	0	0	0	0	0	0
Jonathan Casillas	11	8	3	0.0	0.0	1	0	0	0	0	1	0	0	0	4	4	0	0	0
Casey Walker	10	8	2	1.0	5.0	1	0	0	0	0	0	0	0	0	0	0	0	0	0
Deontae Skinner	10	3	7	1.0	10.0	1	0	0	0	0	0	0	0	0	5	4	1	0	0
Duron Harmon	10	7	3	0.0	0.0	0	0	0	0	0	0	1	0	0	1	0	1	0	0
Dominique Easley	9	6	3	1.0	4.0	3	1	0	0	1	0	0	0	0	0	0	0	0	0
Malcolm Butler	8	8	0	0.0	0.0	0	0	0	0	4	0	0	0	0	0	0	0	0	0
Alan Branch	7	3	4	0.0	0.0	1	0	0	0	1	0	0	0	0	0	0	0	0	0
Joe Vellano	6	5	1	1.0	4.0	1	0	0	0	0	0	0	0	0	0	0	0	0	0
Nate Ebner	4	4	0	0.0	0.0	0	0	0	0	0	0	0	0	0	8	5	3	0	0
Michael Buchanan	1	0	1	0.0	0.0	0	0	0	0	0	0	0	0	0	1	1	0	0	0
Don Jones	1	0	1	0.0	0.0	0	0	0	0	0	0	0	0	0	8	7	1	0	0
Zach Moore	1	0	1	0.5	2.5	0	0	0	0	0	1	1	0	0	0	0	0	0	0
Brandon Bolden	0	0	0	0.0	0.0	0	0	0	0	0	0	0	0	0	5	4	1	0	0
Matthew Slater	0	0	0	0.0	0.0	0	0	0	0	0	0	0	0	0	12	9	3	0	0
Stephen Gostkowski	0	0	0	0.0	0.0	0	0	0	0	0	0	0	0	0	1	0	1	0	0
Ja'Gared Davis	0	0	0	0.0	0.0	0	0	0	0	0	0	0	0	0	1	0	1	0	0
Brian Tyms	0	0	0	0.0	0.0	0	0	0	0	0	0	0	0	0	1	1	0	0	0
Brandon LaFell	0	0	0	0.0	0.0	0	0	0	0	0	0	0	0	0	1	1	0	0	0
Chris White	0	0	0	0.0	0.0	0	0	0	0	0	0	0	0	0	9	5	4	0	0
	723	523	200	32.0	213.0	59	13	112	0	56	11	8	15	1	83	60	23	0	1

FUMBLES	FUMBLES - LOST (12-4)													
			Own											
	No.	Lost	Rec	<b>O.B.</b>										
Danny Aiken	1	0	0	0										
Ryan Allen	0	0	1	0										
Tom Brady	6	3	1	0										
Dan Connolly	0	0	1	0										
Jamie Collins	1	0	0	0										
Alfonzo Dennard	0	0	1	0										
James Develin	1	0	1	0										
Julian Edelman	2	0	1	0										
Brandon LaFell	1	1	0	0										
Nate Solder	0	0	1	0										
James White	0	0	1	0										
05022559255	12	4	8	0										

KEY									
TT-Total Tackles	Int/Yds-Interceptions/Yards Returned								
UT-Unassisted Tackles	PD-Passes Defensed								
A-Assisted Tackles	FF-Forced Fumbles								

BLOCKED KICKS												
	ХР	FG	Р									
Brandon Bolden	0	0	1									
Chandler Jones	0	1	0									
Chris Jones	0	1	0									
Totals	0	2	1									

MISC. OFFENSIVE STATS													
2020233333	Tkl	Ast	FF	FR									
Tom Brady	1	0	0	0									
Jordan Devev	1	0	0	0									
Julian Edelman	4	0	0	0									
Nate Solder	1	0	0	0									
Brian Tyms	1	0	0	0									
Shane Vereen	1	0	0	0									
251100000000	9	0	0	0									

STATISTICS



RTICIPATION

### **NEW ENGLAND PATRIOTS 2014 STATS PACK**

#### PATRIOTS PARTICIPATION

BERRE CA		gular			AIR I						101	586	828							
0 7 7 7 6 X 6 7 6 7 6 8 9 X 7 7 7 6 6 7 6 7 6 7 6 7 6 7 6		0.07	1.0.0		-	7	¥			ш			7					-	-	ш
Player	GP	GS	DNP	INA	at MIA	at MIN	OAK	at KC	CIN	at BUF	CÁN	E	DEN	at IND	DET	at GB	at SD	MIA	at NYJ	BUF
Aiken, Danny	12	0	0	1	sub	sub	sub	sub		sub	sub	sub	sub	sub	sub	Х	sub			
Allen, Ryan	13	0	0	0	sub	sub	sub	sub		sub	sub	sub	sub	sub	sub		sub			
Amendola, Danny	13 13	2	0	0	sub sub	sub sub	sub	WR		sub	sub	WR	sub DB	sub RCB	Sub		sub DB			
Arrington, Kyle Ayers, Akeem	6	4	0	0	Sub	Sub	sub	sub	sub	sub	sub	sub sub	LB	sub	DB LB	sub LB	LB			
Barker, Chris	1	4	0	1			PS				sub	X	LD	Sub	PS	LD				
Blount, LeGarrette	3	1	0	0			P3	5			Sub	^			sub	sub	RB			
Bolden, Brandon	13	1	0	0	sub	sub	sub	sub	sub	sub	sub	sub	sub	sub	sub	RB	sub			
Brady, Tom	13	13	0	0	QB	QB	QB	QB	QB	QB	QB	QB	QB	QB	QB	QB	QB			
Branch, Alan	5	0	0	0	QD	QD	QD	QD	QD	QD	QD	QD	sub	sub	sub		sub			
Browner, Brandon	7	7	5	1	dnp	dnp	dnp	dnp	dnp	Х	RCB	RCB			RCB	-	RCB			<u> </u>
Buchanan, Michael	3	0	0	2	X	X	sub	sub	sub					R	1					
Butler, Malcolm	8	0	1	4	sub	sub	sub	sub	X	dnp	Х	sub	sub	sub	X	Х	sub			
Cannon, Marcus	13	3	0	0	LG	LG	LG	sub	-	sub	sub	sub	sub	sub	sub	sub	sub			
Casillas, Jonathan	5	1	0	0			-						sub	sub	sub		LB			(
Chung, Patrick	13	13	0	0	S	S	S	S	S	S	S	S	S	S	S	S	S			
Collins, Jamie	12	12	0	1	LB	X	LB	LB	LB	LB	LB	LB	LB	LB	LB	LB	LB			
Connolly, Dan	12	12	0	1	С	С	С	LG	LG	LG	Х	LG	LG	LG	LG	LG	LG			
Davis, Ja'Gared	3	0	0	0		P	S	•	sub	sub	sub		PS							
Dennard, Alfonzo	6	4	0	7	RCB	Х	X	X	RCB	RCB	DB	Х	Х	Х	sub	sub	Х			(
Develin, James	13	4	0	0	FB	sub	FB	sub	FB	sub	FB	sub	sub	sub	sub	sub	sub			
Devey, Jordan	6	4	0	7	RG	RG	RG	Х	sub	sub	LG	Х	Х	Х	Х	Х	Х			í
Dobson, Aaron	4	1	0	8	Х	WR	Х	Х	sub	sub	Х	Х	Х	Х	Х	sub	IR			
Easley, Dominique	11	2	0	2	sub	sub	sub	sub	RE	Х	sub	RE	sub	sub	Х	sub	sub			
Ebner, Nate	9	0	0	4	sub	sub	sub	sub	Х	Х	Х	Х	sub	sub	sub	sub	sub			í – – – – – – – – – – – – – – – – – – –
Edelman, Julian	13	12	0	0	WR	WR	WR	WR	WR	WR	WR	WR	WR	WR	WR	WR	sub			1
Fleming, Cameron	5	2	0	8	sub	TE	sub	TE	Х	Х	Х	Х	Х	sub	Х	Х	Х			
Fleming, Darius	2	0	0	1	Х						PS					sub	sub			
Garoppolo, Jimmy	4	0	9	0	dnp	dnp	dnp	sub	sub	dnp	dnp	sub	dnp	sub	dnp	dnp	dnp			
Gostkowski, Stephen	13	0	0	0	sub	sub	sub	sub	sub	sub	sub	sub	sub	sub	sub	sub	sub			1
Gray, Jonas	6	2	1	0			PS	S			sub	sub	RB	RB	dnp	sub	sub			
Gronkowski, Rob	13	8	0	0	sub	sub	TE	TE	sub	TE	sub	sub	TE	TE	TE	TE	TE			[
Harmon, Duron	13	0	0	0	sub	sub	sub	sub	sub	sub	sub	sub	sub	sub	sub	sub	sub			ĺ
Hightower, Dont'a	10	10	0	3	LB	LB	LB	LB	Х	Х	LB	LB	LB	LB	LB	LB	Х			
Hoomanawanui, Michael	13	9	0	0	TE	TE	sub	sub	TE	TE	TE	TE	TE	TE	sub	sub	TE			
Jones, Chandler	7	6	0	6	RE	RE	RE	RE	sub	RE	RE	Х	Х	Х	Х	Х	Х			<u> </u>
Jones, Chris	12	11	0	1	Х	DT	sub	DT	DT	DT	DT	DT	RE	DT	RE	RE	RE			
Jones, Don	9	0	0	2	sub	sub	Х	sub	sub	sub	sub	sub	sub	Х	sub		1			<u> </u>
LaFell, Brandon	13	10	0	0	sub	sub	WR	WR	WR	WR	WR	WR	WR	sub	WR	WR	WR			
Kline, Josh	9	2	0	4	Х	sub	Х	Х	Х	RG	RG	sub	sub	sub	sub	sub	sub			<u> </u>
Mayo, Jerod	6	6	0	0	LB	LB	LB	LB	LB	LB		1		IR	1	1	1			<u> </u>
McCourty, Devin	13	13	0	0	S	S	S	S	S	S	S	S	S	S	S	S	S			
Moore, Zach	7	1	1	5	sub	Х	Х	Х	Х	sub	sub	sub	Х	RE	sub	sub	dnp			
Ninkovich, Rob	13	13	0	0	LE	LE	LE	LE				LE				LE				
Revis, Darrelle	13	13	0	0	LCB	LCB	LCB		-		LCB	LCB	LCB		LCB	RCB	LCB			
Ridley, Stevan	6	5	0	0	RB	RB	RB	sub		RB		1		IR	1 .	1				
Ryan, Logan	13	5	0	0	sub	RCB		RCB	sub						sub	DB	sub			
Siliga, Sealver	3	2	0	0	sub	DT	DT		1			Reser	ve (D	PFR)			sub			
Skinner, Deontae	7	1	0	0	PS	sub	sub	sub	-	sub		sub		I .	PS					<b> </b>
Slater, Matthew	13	0	0	0	sub	sub	sub	sub		sub	sub		sub				sub			
Solder, Nate	13	13	0	0	LT	LT	LT	LT	LT	LT	LT	LT	LT	LT	LT	LT	LT			<u> </u>
Stork, Bryan	10	8	0	3	Х	sub	sub	С	С	Х	Х	С	С	С	С	С	С			
Thompkins, Kenbrell	2	1	0	2	WR	Х	sub	Х				1		1	1		1			
Tyms, Bryan	8	1	5	0	dnp	dnp	dnp		dnp	sub	sub	sub			sub	sub	sub			
Vellano, Joe	5	1	0	0	DT	sub	sub	sub	-		1	1		rS	1		1			
Vereen, Shane	13	5	0	0	sub	sub	sub	RB	sub		RB	RB		sub		RB	sub			
Vollmer, Sebastian	13	13	0	0	RT	RT	RT	RT	RT	RT	RT	RT	RT	RT	RT	RT	RT			
Walker, Casey	5	1	0	2				X	sub	DT	sub	sub		Х		PS				
Wendell, Ryan	11	9	0	2	sub	Х	Х	sub		С	С	RG	RG	RG	RG					
White, Chris	11	0	0	2	sub	sub	sub	sub			sub						Х			
White, James	2	0	0	11	Х	Х	Х	sub	Х	Х	Х	sub	Х	Х	Х	Х	Х			<u> </u>
Wilfork, Vince	13	13	0	0	DT	DT	DT	DT	DT	DT	DT	DT	DT	DT	DT	DT	DT			<u> </u>
Wilson, Tavon	13	0	0	0	sub	sub	sub		sub	sub	sub									$\vdash$
Wright, Tim	13	2	0	0	sub	sub	sub	sub	sub	sub	sub	sub	sub	sub	TE	sub	WR			
Totals	585	286	22	91	23	833	188	8.00	1999	13/45	688	3.5	325	33.	15 3	8308	268	05	180	3.25

X - inactive / CAPS - starters / sub - played / dnp - did not play / PS - Practice Squad KEY:

Not on active roster



#### NEW ENGLAND PATRIOTS 2014 STATS PACK GAME-BY-GAME STARTERS

				2014	OFFENSIVE ST	ARTERS BY O	SAME				
Date Opponent	WR	LT	LG	62 C C C C C C	RG	RT	TE COS	WR	QB	RB	VACUO TECO VA
09/07 at Miami	K. Thompkins	N. Solder	M. Cannon	D. Connolly	J. Devey	S. Vollmer	M. Hoomanawanui	J. Edelman	T. Brady	S. Ridley	J. Develin (FB)
09/14 at Minnesota	A. Dobson	N. Solder	M. Cannon	D. Connolly	J. Devey	S. Vollmer	M. Hoomanawanui	J. Edelman	T. Brady	S. Ridley	C. Fleming
09/21 Oakland	B. LaFell	N. Solder	M. Cannon	D. Connolly	J. Devey	S. Vollmer	R. Gronkowski	J. Edelman	T. Brady	S. Ridley	J. Develin (FB)
09/29 at Kansas City	B. LaFell	N. Solder	D. Connolly	B. Stork	C. Fleming	S. Vollmer	R. Gronkowski	J. Edelman	T. Brady	S. Vereen	D. Amendola (WR)
10/05 Cincinnati	B. LaFell	N. Solder	D. Connolly	B. Stork	R. Wendell	S. Vollmer	M. Hoomanawanui	J. Edelman	T. Brady	S. Ridley	J. Develin (FB)
10/12 at Buffalo	B. LaFell	N. Solder	D. Connolly	R. Wendell	J. Kline	S. Vollmer	R. Gronkowski	J. Edelman	T. Brady	S. Ridley	M. Hoomanawanui
10/16 N.Y. Jets	B. LaFell	N. Solder	J. Devey	R. Wendell	J. Kline	S. Vollmer	M. Hoomanawanui	J. Edelman	T. Brady	S. Vereen	J. Develin (FB)
10/26 Chicago	B. LaFell	N. Solder	D. Connolly	B. Stork	R. Wendell	S. Vollmer	M. Hoomanawanui	J. Edelman	T. Brady	S. Vereen	D. Amendola (WR)
11/02 Denver	B. LaFell	N. Solder	D. Connolly	B. Stork	R. Wendell	S. Vollmer	R. Gronkowski	J. Edelman	T. Brady	J. Gray	M. Hoomanawanui
11/16 at Indianapolis	B. Tyms	N. Solder	D. Connolly	B. Stork	R. Wendell	S. Vollmer	R. Gronkowski	J. Edelman	T. Brady	J. Gray	M. Hoomanawanui
11/23 Detroit	B. LaFell	N. Solder	D. Connolly	B. Stork	R. Wendell	S. Vollmer	R. Gronkowski	J. Edelman	T. Brady	S. Vereen	T. Wright
11/30 at Green Bay	B. LaFell	N. Solder	D. Connolly	B. Stork	R. Wendell	S. Vollmer	R. Gronkowski	J. Edelman	T. Brady	S. Vereen	B. Bolden (RB)
12/07 at San Diego	B. LaFell	N. Solder	D. Connolly	B. Stork	R. Wendell	S. Vollmer	R. Gronkowski	T. Wright	T. Brady	L. Blount	M. Hoomanawanui
12/14 Miami											
12/21 at N.Y. Jets											
12/28 Buffalo											
					DEFENSIVE ST						
Date Opponent	LE	DT	DT	RE	LB	LB	LB	LCB	RCB	S	S
09/07 at Miami	R. Ninkovich	V. Wilfork	J. Vellano	Cha. Jones	J. Collins	J. Mayo	D. Hightower	D. Revis	A. Dennard	P. Chung	D. McCourty
09/14 at Minnesota	R. Ninkovich	V. Wilfork	S. Siliga	Chr. Jones (DT)	Cha. Jones (RE)	J. Mayo	D. Hightower	D. Revis	L. Ryan	P. Chung	D. McCourty
09/21 Oakland	R. Ninkovich	V. Wilfork	S. Siliga	Cha. Jones	J. Collins	J. Mayo	D. Hightower	D. Revis	L. Ryan	P. Chung	D. McCourty
09/29 at Kansas City	R. Ninkovich	V. Wilfork	Chr. Jones	Cha. Jones	J. Collins	J. Mayo	D. Hightower	D. Revis	L. Ryan	P. Chung	D. McCourty
10/05 Cincinnati	R. Ninkovich	V. Wilfork	Chr. Jones	D. Easley	J. Collins	J. Mayo	D. Skinner	D. Revis	A. Dennard	P. Chung	D. McCourty
10/12 at Buffalo	R. Ninkovich	V. Wilfork	Chr. Jones	C. Walker (DT)	Cha. Jones (RE)	J. Mayo	J. Collins	D. Revis	A. Dennard	P. Chung	D. McCourty
10/16 N.Y. Jets	R. Ninkovich	V. Wilfork	Chr. Jones	Cha. Jones	J. Collins	D. Hightower	A. Dennard (DB)	D. Revis	B. Browner	P. Chung	D. McCourty
10/26 Chicago	R. Ninkovich	V. Wilfork	Chr. Jones	D. Easley	J. Collins	D. Hightower	L. Ryan (DB)	D. Revis	B. Browner	P. Chung	D. McCourty
	R. Ninkovich	V. Wilfork	Chr. Jones (RE)	A. Ayers (LB)	J. Collins	D. Hightower	K. Arrington (DB)	D. Revis	B. Browner	P. Chung	D. McCourty
11/02 Denver	IX. INTROVICT					D. Hightower	B. Browner (DB)	D. Revis	K. Arrington	P. Chung	D. McCourty
11/16 at Indianapolis	R. Ninkovich	V. Wilfork	Chr. Jones	Z. Moore	J. Collins	D. Hightower	D. Drowner (DD)	D. Revis	R. Anington		
11/16 at Indianapolis 11/23 Detroit	R. Ninkovich R. Ninkovich	V. Wilfork V. Wilfork	Chr. Jones Chr. Jones (RE)	Z. Moore A. Ayers (LB)	J. Collins	D. Hightower	K. Arrington (DB)	D. Revis	B. Browner	P. Chung	D. McCourty
11/16 atIndianapolis11/23Detroit11/30 atGreen Bay	R. Ninkovich										
11/16 at Indianapolis 11/23 Detroit	R. Ninkovich R. Ninkovich	V. Wilfork	Chr. Jones (RE)	A. Ayers (LB)	J. Collins	D. Hightower	K. Arrington (DB)	D. Revis	B. Browner	P. Chung	D. McCourty
1/16 atIndianapolis11/23Detroit11/30 atGreen Bay12/07 atSan Diego12/14Miami	R. Ninkovich R. Ninkovich R. Ninkovich	V. Wilfork V. Wilfork	Chr. Jones (RE) Chr. Jones (RE)	A. Ayers (LB) A. Ayers (LB)	J. Collins J. Collins	D. Hightower D. Hightower	K. Arrington (DB) L. Ryan (DB)	D. Revis B. Browner	B. Browner D. Revis	P. Chung P. Chung	D. McCourty D. McCourty
11/16 atIndianapolis11/23Detroit11/30 atGreen Bay12/07 atSan Diego	R. Ninkovich R. Ninkovich R. Ninkovich	V. Wilfork V. Wilfork	Chr. Jones (RE) Chr. Jones (RE)	A. Ayers (LB) A. Ayers (LB)	J. Collins J. Collins	D. Hightower D. Hightower	K. Arrington (DB) L. Ryan (DB)	D. Revis B. Browner	B. Browner D. Revis	P. Chung P. Chung	D. McCourty D. McCourty







## **2014 NEW ENGLAND PATRIOTS ROSTER** AS OF DECEMBER 9, 2014

ISTERS & DEPTH

48         Aii           6         All           80         Ar           25         Ar           55         Ay           29         Blk           38         Bd           39         Br           21         Bd           61         C2           23         CH           91         CC           63         CC           37         De           66         De           65         De           64         De           63         CC	AME kiken, Danny kiken, Danny mendola, Danny mendola, Danny mrington, Kyle yers, Akeem lount, LeGarrette olden, Brandon rady, Tom ranch, Alan rowner, Brandon utler, Malcolm annon, Marcus asillas, Jonathan hung, Patrick ollins, Jamie onnolly, Dan ennard, Alfonzo evelin, James evey, Jordan asley, Dominique bner, Nate	POS LS P WR CB LB RB RB RB CB CB CB CB CB CB CB CB CB CB CB CB CB	HT 6-4 6-2 5-11 5-10 6-3 6-0 5-11 6-4 6-6 6-4 5-11 6-5 6-1 5-11 6-3 6-4 5-10 6-3	WT 255 215 195 250 220 225 325 221 190 335 227 210 250 305	<b>BORN</b> 8/28/1988 2/28/1990 11/2/1985 8/12/1986 7/10/1989 12/5/1986 1/26/1990 8/3/1977 12/29/1984 8/2/1984 3/2/1990 5/6/1988 6/3/1987 8/19/1887 10/20/1989	YR 4 2 6 4 5 3 15 8 5 R 4 6 6	COLLEGE Virginia Louisiana Tech Texas Tech Hofstra UCLA Oregon Mississippi Michigan Michigan Oregon State West Alabama Texas Christian Wisconsin Oregon	H.S. HOMETOWN Roanoke, Va. Salem, Ore. The Woodlands, Texas Accokeek, Md. Los Angeles, Calif. Perry, Fla. Baton Rouge, La. San Mateo, Calif. Rio Ranch. N.M. Sylmar, Calif. Vicksburg, Miss. Odessa, Texas New Brunswick, N.J.	# 3 6 10 11 12 18 19 21 23 24 25 26 27	NAME Stephen Gostkowski Ryan Allen Jimmy Garoppolo Julian Edelman Tom Brady Matthew Slater Brandon LaFell Malcolm Butler Patrick Chung Darrelle Revis Kyle Arrington Logan Ryan Tavon Wilson	
6         All           80         Ar           25         Ar           55         Ay           29         Bl           38         Bd           12         Br           97         Br           39         Br           21         Bl           61         Ca           22         Ca           39         Br           61         Ca           52         Ca           23         Ch           91         Ca           63         Ca           64         Da           65         Da           674         Ed           43         Et	llen, Ryan mendola, Danny rrington, Kyle yers, Akeem loount, LeGarrette olden, Brandon rady, Tom ranch, Alan rowner, Brandon utler, Malcolm annon, Marcus asillas, Jonathan hung, Patrick onnolly, Dan ennard, Alfonzo evelin, James evey, Jordan asley, Dominique bner, Nate	P WR CB LB RB RB QB DL CB CB CB CB CB CB CB CB CB T	6-2 5-11 5-10 6-3 6-0 5-11 6-4 6-6 6-4 5-11 6-5 6-1 5-11 6-3 6-4 5-10	215 195 190 255 250 220 225 325 221 190 335 227 210 250 305	2/28/1990 11/2/1985 8/12/1986 7/10/1989 12/5/1986 1/26/1990 8/3/1977 12/29/1984 8/2/1984 3/2/1990 5/6/1988 6/3/1987 8/19/1987 10/20/1989	2 6 4 5 3 15 8 5 R 4 6 6	Louisiana Tech Texas Tech Hofstra UCLA Oregon Mississippi Michigan Michigan Oregon State West Alabama Texas Christian Wisconsin	Salem, Ore. The Woodlands, Texas Accokeek, Md. Los Angeles, Calif. Perry, Fla. Baton Rouge, La. San Mateo, Calif. Rio Ranch. N.M. Sylmar, Calif. Vicksburg, Miss. Odessa, Texas New Brunswick, N.J.	6 10 11 12 18 19 21 23 24 25 26 27	Ryan Allen Jimmy Garoppolo Julian Edelman Tom Brady Matthew Slater Brandon LaFell Malcolm Butler Patrick Chung Darrelle Revis Kyle Arrington Logan Ryan	
80         Ar           25         Ar           55         Ay           29         Bil           38         Bd           12         Br           97         Br           39         Bd           21         Bc           61         Ca           52         Ca           33         Bd           61         Ca           63         Ca           64         Dd           65         Dd           74         Ed           43         Et	mendola, Danny rrington, Kyle yers, Akeem lount, LeGarrette olden, Brandon rady, Tom ranch, Alan rowner, Brandon utler, Malcolm annon, Marcus asillas, Jonathan hung, Patrick ollins, Jamie onnolly, Dan ennard, Alfonzo evelin, James evey, Jordan asley, Dominique bner, Nate	WR CB LB RB QB DL CB CB CB CB CB CB CB CB CB CB CB CB CB	5-11 5-10 6-3 6-0 5-11 6-4 6-6 6-4 5-11 6-5 6-1 5-11 6-3 6-4 5-10	195 190 255 250 220 225 325 221 190 335 227 210 250 305	11/2/1985 8/12/1986 7/10/1889 12/5/1986 1/26/1990 8/3/1977 12/29/1984 8/2/1984 3/2/1990 5/6/1988 6/3/1987 8/19/1987 10/20/1989	6 4 5 3 15 8 5 R 4 6 6	Texas Tech Hofstra UCLA Oregon Mississippi Michigan Michigan Oregon State West Alabama Texas Christian Wisconsin	The Woodlands, Texas Accokeek, Md. Los Angeles, Calif. Perry, Fla. Baton Rouge, La. San Mateo, Calif. Rio Ranch. N.M. Sylmar, Calif. Vicksburg, Miss. Odessa, Texas New Brunswick, N.J.	10 11 12 18 19 21 23 24 25 26 27	Jimmy Garoppolo Julian Edelman Tom Brady Matthew Slater Brandon LaFell Malcolm Butler Patrick Chung Darrelle Revis Kyle Arrington Logan Ryan	
25         Ar           55         Ay           29         Bl           38         Bc           12         Br           97         Br           39         Br           21         Bc           23         Cc           23         Cc           23         Cc           37         De           61         Cc           63         Cc           37         De           65         De           65         De           64         DE           65         DE           66         DE           67         DE           68         DE           67         <	rrington, Kyle yers, Akeem lount, LeGarrette olden, Brandon rady, Tom ranch, Alan rowner, Brandon utler, Malcolm annon, Marcus asillas, Jonathan hung, Patrick oollins, Jamie oonnolly, Dan ennard, Alfonzo evelin, James evey, Jordan asley, Dominique bner, Nate	CB LB RB QB DL CB CB CB LB S LB OL CB FB T	5-10 6-3 6-0 5-11 6-4 6-6 6-4 5-11 6-5 6-1 5-11 6-3 6-4 5-10	190 255 250 220 225 325 221 190 335 227 210 250 305	8/12/1986 7/10/1989 12/5/1986 1/26/1990 8/3/1977 12/29/1984 8/2/1984 3/2/1990 5/6/1988 6/3/1987 8/19/1987 10/20/1989	6 4 5 3 15 8 5 R 4 6 6	Hofstra UCLA Oregon Mississippi Michigan Michigan Oregon State West Alabama Texas Christian Wisconsin	Accokeek, Md. Los Angeles, Calif. Perry, Fla. Baton Rouge, La. San Mateo, Calif. Rio Ranch. N.M. Sylmar, Calif. Vicksburg, Miss. Odessa, Texas New Brunswick, N.J.	11 12 18 19 21 23 24 25 26 27	Julian Edelman Tom Brady Matthew Slater Brandon LaFell Malcolm Butler Patrick Chung Darrelle Revis Kyle Arrington Logan Ryan	
55         Ay           29         Bit           38         Bd           38         Bd           12         Br           97         Br           39         Br           21         Bu           61         Ca           23         CI           91         Ca           37         Du           46         Du           65         Du           46         Du           47         Et	yers, Akeem lount, LeGarrette olden, Brandon rady, Tom ranch, Alan rowner, Brandon utler, Malcolm annon, Marcus asillas, Jonathan hung, Patrick ollins, Jamie onnolly, Dan ennard, Alfonzo evelin, James evey, Jordan asley, Dominique bner, Nate	LB RB QB DL CB CB CB LB S LB OL CB FB T	6-3 6-0 5-11 6-4 6-6 6-4 5-11 6-5 6-1 5-11 6-3 6-4 5-10	255 250 220 225 325 221 190 335 227 210 250 305	7/10/1989 12/5/1986 1/26/1990 8/3/1977 12/29/1984 8/2/1984 3/2/1990 5/6/1988 6/3/1987 8/19/1987 10/20/1989	4 5 3 15 8 5 R 4 6 6	UCLA Oregon Mississippi Michigan Michigan Oregon State West Alabama Texas Christian Wisconsin	Los Angeles, Calif. Perry, Fla. Baton Rouge, La. San Mateo, Calif. Rio Ranch. N.M. Sylmar, Calif. Vicksburg, Miss. Odessa, Texas New Brunswick, N.J.	12 18 19 21 23 24 25 26 27	Tom Brady Matthew Slater Brandon LaFell Malcolm Butler Patrick Chung Darrelle Revis Kyle Arrington Logan Ryan	
29         Bil           38         Ba           12         Br           97         Br           39         Br           21         Bu           61         Ca           22         Ca           33         Ch           91         Ca           63         Ca           37         Da           46         Da           65         Da           64         Ca           65         Da           74         Ea	ount, LeGarrette olden, Brandon rady, Tom ranch, Alan rowner, Brandon utler, Malcolm annon, Marcus asillas, Jonathan hung, Patrick ollins, Jamie onnolly, Dan ennard, Alfonzo evelin, James evey, Jordan asley, Dominique bner, Nate	RB RB QB DL CB CB CB S LB CL CB FB T	6-0 5-11 6-4 6-6 6-4 5-11 6-5 6-1 5-11 6-3 6-4 5-10	250 220 225 325 221 190 335 227 210 250 305	12/5/1986 1/26/1990 8/3/1977 12/29/1984 8/2/1984 3/2/1990 5/6/1988 6/3/1987 8/19/1987 10/20/1989	5 3 15 8 5 R 4 6 6	Oregon Mississippi Michigan Michigan Oregon State West Alabama Texas Christian Wisconsin	Perry, Fla. Baton Rouge, La. San Mateo, Calif. Rio Ranch. N.M. Sylmar, Calif. Vicksburg, Miss. Odessa, Texas New Brunswick, N.J.	18 19 21 23 24 25 26 27	Matthew Slater Brandon LaFell Malcolm Butler Patrick Chung Darrelle Revis Kyle Arrington Logan Ryan	
38         Bd           12         Br           97         Br           39         Br           21         Bu           61         Ca           52         Ca           63         Ca           37         De           46         De           65         Da           64         Da           65         Da           43         Ett	olden, Brandon rady, Tom ranch, Alan rowner, Brandon utler, Malcolm annon, Marcus asillas, Jonathan hung, Patrick ollins, Jamie onnolly, Dan ennard, Alfonzo evelin, James evey, Jordan asley, Dominique bner, Nate	RB QB DL CB OL LB S LB OL CB FB T	5-11 6-4 6-6 6-4 5-11 6-5 6-1 5-11 6-3 6-4 5-10	220 225 325 221 190 335 227 210 250 305	1/26/1990 8/3/1977 12/29/1984 8/2/1984 3/2/1980 5/6/1988 6/3/1987 8/19/1987 10/20/1989	3 15 8 5 R 4 6 6	Mississippi Michigan Michigan Oregon State West Alabama Texas Christian Wisconsin	Baton Rouge, La. San Mateo, Calif. Rio Ranch. N.M. Sylmar, Calif. Vicksburg, Miss. Odessa, Texas New Brunswick, N.J.	19 21 23 24 25 26 27	Brandon LaFell Malcolm Butler Patrick Chung Darrelle Revis Kyle Arrington Logan Ryan	
12         Br           97         Br           39         Br           21         Bu           61         Ca           52         Ca           23         Ch           91         Ca           63         Ca           37         Da           46         Da           65         Da           74         Ea	rady, Tom ranch, Alan rowner, Brandon utler, Malcolm annon, Marcus asailas, Jonathan hung, Patrick ollins, Jamie onnolly, Dan ennard, Alfonzo evelin, James evey, Jordan asley, Dominique bner, Nate	QB DL CB OL LB S LB OL CB FB T	6-4 6-6 6-4 5-11 6-5 6-1 5-11 6-3 6-4 5-10	225 325 221 190 335 227 210 250 305	8/3/1977 12/29/1984 8/2/1984 3/2/1990 5/6/1988 6/3/1987 8/19/1987 10/20/1989	15 8 5 R 4 6 6	Michigan Michigan Oregon State West Alabama Texas Christian Wisconsin	San Mateo, Calif. Rio Ranch. N.M. Sylmar, Calif. Vicksburg, Miss. Odessa, Texas New Brunswick, N.J.	21 23 24 25 26 27	Malcolm Butler Patrick Chung Darrelle Revis Kyle Arrington Logan Ryan	
97         Br           39         Br           21         Bu           61         Ca           52         Ca           23         Cl           91         Cc           63         Cc           37         De           46         De           65         De           74         Ea           43         Eb	ranch, Alan rowner, Brandon utler, Malcolm annon, Marcus asilas, Jonathan hung, Patrick ollins, Jamie onnolly, Dan ennard, Alfonzo evela, Jordan asley, Dorminique bner, Nate	DL CB OL LB S LB OL CB FB T	6-6 6-4 5-11 6-5 6-1 5-11 6-3 6-4 5-10	325 221 190 335 227 210 250 305	12/29/1984 8/2/1984 3/2/1990 5/6/1988 6/3/1987 8/19/1987 10/20/1989	8 5 R 4 6 6	Michigan Oregon State West Alabama Texas Christian Wisconsin	Rio Ranch. N.M. Sylmar, Calif. Vicksburg, Miss. Odessa, Texas New Brunswick, N.J.	23 24 25 26 27	Patrick Chung Darrelle Revis Kyle Arrington Logan Ryan	
97         Br           39         Br           21         Bu           61         Ca           52         Ca           23         Cl           91         Cc           63         Cc           37         De           46         De           65         De           74         Ea           43         Eb	ranch, Alan rowner, Brandon utler, Malcolm annon, Marcus asilas, Jonathan hung, Patrick ollins, Jamie onnolly, Dan ennard, Alfonzo evela, Jordan asley, Dorminique bner, Nate	DL CB OL LB S LB OL CB FB T	6-4 5-11 6-5 6-1 5-11 6-3 6-4 5-10	221 190 335 227 210 250 305	8/2/1984 3/2/1990 5/6/1988 6/3/1987 8/19/1987 10/20/1989	5 R 4 6	Oregon State West Alabama Texas Christian Wisconsin	Sylmar, Calif. Vicksburg, Miss. Odessa, Texas New Brunswick, N.J.	24 25 26 27	Darrelle Revis Kyle Arrington Logan Ryan	
39         Br           21         Bu           61         Ca           52         Ca           23         Cl           91         Cc           63         Cc           37         Da           46         Da           65         Da           74         Ea           43         Eb	rowner, Brandon utler, Malcolm annon, Marcus asillas, Jonathan hung, Patrick ollins, Jamie onnolly, Dan ennard, Alfonzo evelin, James evey, Jordan asley, Dominique bner, Nate	CB OL LB S LB OL CB FB T	5-11 6-5 6-1 5-11 6-3 6-4 5-10	190 335 227 210 250 305	8/2/1984 3/2/1990 5/6/1988 6/3/1987 8/19/1987 10/20/1989	5 R 4 6	Oregon State West Alabama Texas Christian Wisconsin	Vicksburg, Miss. Odessa, Texas New Brunswick, N.J.	25 26 27	Kyle Arrington Logan Ryan	
21         Bu           61         Ca           52         Ca           23         Cl           91         Cc           63         Cc           37         Da           46         Da           65         Da           74         Ea           43         Eb	utler, Malcolm annon, Marcus asillas, Jonathan hung, Patrick ollins, Jamie onnolly, Dan ennard, Alfonzo evelin, James evey, Jordan asley, Dorminique bner, Nate	OL LB S LB OL CB FB T	6-5 6-1 5-11 6-3 6-4 5-10	335 227 210 250 305	3/2/1990 5/6/1988 6/3/1987 8/19/1987 10/20/1989	4 6 6	West Alabama Texas Christian Wisconsin	Vicksburg, Miss. Odessa, Texas New Brunswick, N.J.	26 27	Logan Ryan	
52         Ca           23         Cl           91         Cc           63         Cc           37         De           46         De           65         De           74         Ea           43         Eb	asillas, Jonathan hung, Patrick ollins, Jamie onnolly, Dan ennard, Alfonzo evelin, James evey, Jordan asley, Dominique bner, Nate	LB S LB OL CB FB T	6-1 5-11 6-3 6-4 5-10	227 210 250 305	6/3/1987 8/19/1987 10/20/1989	6 6	Wisconsin	New Brunswick, N.J.	26 27	Logan Ryan	
52         Ca           23         Cl           91         Cc           63         Cc           37         De           46         De           65         De           74         Ea           43         Eb	asillas, Jonathan hung, Patrick ollins, Jamie onnolly, Dan ennard, Alfonzo evelin, James evey, Jordan asley, Dominique bner, Nate	S LB OL CB FB T	5-11 6-3 6-4 5-10	210 250 305	6/3/1987 8/19/1987 10/20/1989	6		New Brunswick, N.J.		Tavon Wilson	
91         Co           63         Co           37         De           46         De           65         De           74         Ea           43         Eb	ollins, Jamie onnolly, Dan ennard, Alfonzo evelin, James evey, Jordan asley, Dominique bner, Nate	LB OL CB FB T	6-3 6-4 5-10	250 305	10/20/1989		Oregon				
91         Co           63         Co           37         De           46         De           65         De           74         Ea           43         Eb	ollins, Jamie onnolly, Dan ennard, Alfonzo evelin, James evey, Jordan asley, Dominique bner, Nate	OL CB FB T	6-4 5-10	305	10/20/1989		UICYUII	Racho Cucamonga, Calif.	28	James White	
<ul> <li>63 Co</li> <li>37 De</li> <li>46 De</li> <li>65 De</li> <li>74 Ea</li> <li>43 Eb</li> </ul>	onnolly, Dan ennard, Alfonzo evelin, James evey, Jordan asley, Dominique bner, Nate	OL CB FB T	5-10	305		2	Southern Mississippi	McCall Creek, Miss.	29	LeGarrette Blount	
<ul> <li>37 De</li> <li>46 De</li> <li>65 De</li> <li>74 Ea</li> <li>43 Eb</li> </ul>	ennard, Alfonzo evelin, James evey, Jordan asley, Dominique bner, Nate	CB FB T	5-10		9/2/1982	9	Southeast Missouri St.	St. Louis, Mo.	30	Duron Harmon	
46 De 65 De 74 Ea 43 Eb	evelin, James evey, Jordan asley, Dominique bner, Nate	FB T		200	9/9/1989	3	Nebraska	Rochelle, Ga.	32	Devin McCourty	
65 De 74 Ea 43 Eb	evey, Jordan asley, Dominique bner, Nate	Т		255	7/23/1988	2	Brown	Gilbertsville, Pa.	34	Shane Vereen	
74 Ea 43 Eb	asley, Dominique bner, Nate		6-6	317	1/11/1988	1	Memphis	American Fork, Utah	35	Jonas Gray	
43 Eb	bner, Nate	DL	6-2	290	4/28/1992	R	Florida	Staten Island, N.Y.	37	Alfonzo Dennard	
		DB	6-0	210	12/14/1988	3	Ohio State	Dublin, Ohio	38	Brandon Bolden	
	delman, Julian	WR	5-10	200	5/22/1986	6	Kent State	Redwood City, Calif.	39	Brandon Browner	
	eming, Cameron	OL	6-6	325	9/3/1992	R	Stanford	Houston, Texas	43	Nate Ebner	
	eming, Darius	LB	6-2	255	7/19/1989	3	Notre Dame	Chicago, Ill.	46	James Develin	
	aroppolo, Jimmy	QB	6-2	225	11/2/1991	R	Eastern Illinois	Arlington, III.	40	Michael Hoomanawanui	
	ostkowski, Stephen	K	6-1	215	1/28/1984	9	Memphis	Madison, Miss.	48	Danny Aiken	
	ray, Jonas	RB	5-10	230	6/27/1990	1	Notre Dame	Pontiac, Mich.	50	Rob Ninkovich	
	ronkowski, Rob	TE	6-6	265	5/14/1989	5	Arizona	Pittsburgh, Pa.	50	Jonathan Casillas	
	armon, Duron	DB	6-1	205	1/24/1991	2	Rutgers	Magnolia, Del.	54	Dont'a Hightower	
	ightower, Dont'a	LB	6-3	205	3/12/1990	3	Alabama	Lewisburg, Tenn.	55	Akeem Ayers	
	oomanawanui, Michael	TE	6-4	260	7/4/1988	5	Illinois	Bloomington, Ill.	58	Darius Fleming	
	ones, Chandler	DE	6-5	265	2/27/1990	3	Syracuse	Endicott, N.Y.	59	Chris White	
	ones, Chris	DT	6-1	309	7/12/1990	2	Bowling Green	Brownsburg, Ind.	61	Marcus Cannon	
	line, Josh	OL	6-3	295	12/29/1989	2	Kent State	Mason, Ohio	62	Ryan Wendell	
	aFell, Brandon	WR	6-3	210	11/4/1986	5	Louisiana State	Houston, Texas	63	Dan Connolly	
	IcCourty, Devin	DB	5-10	195	8/13/1987	5	Rutgers	Montvale, N.J.	65	Jordan Devey	
	loore, Zach	DL	6-6	275	9/5/1990	R	Concordia-St. Paul	Chicago, Ill.	66	Bryan Stork	
	inkovich, Rob	DE	6-2	260	2/1/1984	9	Purdue	Blue Island, Ill.	67	Josh Kline	
	evis, Darrelle	CB	5-11	198	7/14/1985	8	Pittsburgh	Aliquippa, Pa.	71	Cameron Fleming	
	yan, Logan	CB	5-11	195	2/9/1991	2	Rutgers	Voorhees, N.J.	74	Dominique Easley	
	iliga, Sealver	DL	6-2	325	4/26/1990	3	Utah	West Jordan, Utah	75	Vince Wilfork	
	later, Matthew	WR	6-0	210	9/9/1985	7	UCLA	Anaheim, Calif.	76	Sebastian Vollmer	
	older, Nate	T	6-8	320	4/12/1988	4	Colorado	Buena Vista, Colo.	70	Nate Solder	
	tork, Bryan	OL	6-4	310	11/15/1990	R	Florida State	Vero Beach, Fla.	80	Danny Amendola	
	yms, Brian	WR	6-3	204	2/21/1989	2	Florida A&M	Ft. Lauderdale,, Fla.	81	Tim Wright	
	ereen, Shane	RB	5-10	204	3/2/1989	4	California	Valencia, Calif.	84	Brian Tyms	
-	ollmer, Sebastian	Т	5-10 6-8	205 320	3/2/1989 7/10/1984	4 6	Houston	Kaarst, Germany	87	Rob Gronkowski	
	,	OL	6-8 6-2	320 300					90	Zach Moore	
	/endell, Ryan /bita_Chric				3/4/1986	6	Fresno State	Pomona, Calif.	90 91		
	/hite, Chris	LB RB	6-3 5-10	238 205	1/15/189 2/3/1992	4 R	Mississippi State Wisconsin	Vancleave, Miss.	91 94	Jamie Collins Chris Jones	
	/hite, James							Ft. Lauderdale, Fla.	94 95	Chandler Jones	
	/ilfork, Vince	DL	6-2	325	11/4/1981	11	Miami (Fla.)	Boynton Beach, Fla.			
	/ilson, Tavon	DB TE	6-0 6-4	215	3/19/1990	3	Illinois	Washington, D.C.	96 97	Sealver Siliga	
81 W	/right, Tim	IE	v-4	235	4/7/1990	2	Rutgers	Wall Township, N.J.	97	Alan Branch	

/	Michael Hoomanawanul	IE
8	Danny Aiken	LS
D	Rob Ninkovich	DE
2	Jonathan Casillas	LB
4	Dont'a Hightower	LB
5 8	Akeem Ayers	LB
	Darius Fleming	LB
Э	Chris White	LB
1	Marcus Cannon	OL
2	Ryan Wendell	OL
3	Dan Connolly	OL
5	Jordan Devey	Т
6	Bryan Stork	OL
7	Josh Kline	OL
1	Cameron Fleming	OL
4	Dominique Easley	DL
5	Vince Wilfork	DL
6	Sebastian Vollmer	Т
7	Nate Solder	Т
D	Danny Amendola	WR
1	Tim Wright	TE
4	Brian Tyms	WR
7	Rob Gronkowski	TE
C	Zach Moore	DL
1	Jamie Collins	LB
4	Chris Jones	DT
5	Chandler Jones	DE
6	Sealver Siliga	DL
7	Alan Branch	DL
	PRACTICE SQUAD	
#	NAME	POS
6	Jonathan Krause	WR
1	Justin Green	DB
1	Daxton Swanson	DB
4	Deontae Skinner	LB
4	Chris Barker	OL
~		~

POS

Ρ

QB

WR

QB WR

WR

CB

S СВ

CB

СВ

DB

RB

RB

DB

DB RB

RB

СВ

RB

CB

DB

FB

TE

NAME	POS	HT	WТ	BORN	YR	COLLEGE	H.S. HOMETOWN
Barker, Chris	OL	6-2	310	8/3/1990	2	Nevada	Etiwanda, Calif.
Bequette, Jake	DE	6-5	265	2/21/1989	3	Arkansas	Little Rock, Ark.
Boyce, Josh	WR	5-11	205	5/6/1991	2	Texas Christian	Copperas Cove, Texas
Green, Justin	DB	5-11	195	2/26/1991	2	Illinois	Louisville, Ky.
Hauptmann, Caylin	OL	6-3	300	7/10/1991	2	Florida International	Los Angeles, Calif.
Krause, Jonathan	WR	5-11	190	1/18/1992	R	Vanderbilt	Snellville, Ga.
Skinner, Deontae	LB	6-2	250	12/18/1990	R	Mississippi State	Macon, Miss.
Swanson, Daxton	DB	5-11	191	3/21/1991	1	Sam Houston State	Waco, Texas
Vellano, Joe	DL	6-2	300	10/30/1988	2	Maryland	Rexford, N.Y.
Walker, Casey	DL	6-1	340	12/6/1989	1	Oklahoma	Garland, Texas

	PRACTICE SQUAD									
#	NAME	POS								
16	Jonathan Krause	WR								
31	Justin Green	DB								
41	Daxton Swanson	DB								
44	Deontae Skinner	LB								
64	Chris Barker	OL								
68	Caylin Hauptmann	OL								
72	Joe Vellano	DL								
82	Josh Boyce	WR								
92	Jake Bequette	DE								
98	Casey Walker	DL								

POS

WR

RB

RB LB

LB

LB

RESERVE/INJURED I	IST					*******		R	ESERVE/INJURED	LIST
NAME	POS	НТ	WT	BORN	YR	COLLEGE	H.S. HOMETOWN	#	NAME	PO
Buchanan, Michael	DL	6-6	255	1/24/1991	2	Illinois	Homewood, Ill.	16	Greg Orton	WF
Dobson, Aaron	WR	6-3	200	7/23/1991	2	Marshall	Dunbar, W.V.	17	Aaron Dobson	WF
Gaffney, Tyler	RB	6-0	220	4/20/1991	R	Stanford	San Diego, Calif.	22	Stevan Ridley	RE
Gordon, Cameron	LB	6-3	240	6/5/1991	R	Michigan	Detroit, Mich.	31	Tyler Gaffney	RE
Mayo, Jerod	LB	6-1	250	2/23/1986	7	Tennessee	Hampton, Va.	45	Cameron Gordon	LB
Morris, James	LB	6-2	240	11/20/1991	R	lowa	Solon, Iowa	49	James Morris	LB
Orton, Greg	WR	6-3	199	12/17/1986	1	Purdue	Huber Heights, Ohio	51	Jerod Mayo	LE
Ridley, Stevan	RB	5-11	220	1/27/1989	4	Louisiana State	Natchez, Miss.	99	Michael Buchanan	DL

#### HEAD COACH: BILL BELICHICK

PRACTICE SQUAD

99

17

31

45 51

49

16

22

ASSISTANTS: Josh Boyer, Cornerbacks; Moses Cabrera, Assistant Strength and Conditioning; Brian Daboll, Tight Ends; Brendan Daly, Defensive Assistant; Dave DeGuglielmo, Offensive Line; Ivan Fears, Running Backs; Brian Flores, Safeties; Patrick Graham, Linebackers; Joe Judge, Asst. Special Teams; Josh McDaniels, Offensive Coordinator/Quarterbacks; Harold Nash, Head Strength and Conditioning; Scott O'Brien, Special Teams; Chad O'Shea, Receivers; Matt Patricia, Defensive Coordinator.

# 2014 NUMERICAL ROSTER

December 9, 2014											
3	Stephen Gostkowski	K	6-1	215	30	9	Memphis	D4b-06			
6	Ryan Allen	Р	6-2	215	24	2	Louisiana Tech	FA-13			
10	Jimmy Garoppolo	QB	6-2	225	23	R	Eastern Illinois	D2-14			
11	Julian Edelman	WR	5-10	200	28	6	Kent State	D7a-09			
12	Tom Brady	QB	6-4	225	37	15	Michigan	D6b-00			
18	Matthew Slater	WR	6-0	210	29	7	UCLA	D5-08			
19	Brandon LaFell	WR	6-3	210	28	5	Louisiana State	UFA(CAR)-14			
21	Malcolm Butler	СВ	5-11	190	24	R	West Alabama	FA-14			
23	Patrick Chung	S	5-11	210	27	6	Oregon	FA-13			
24	Darrelle Revis	CB	5-11	198	29	8	Pittsburgh	FA-14			
25	Kyle Arrington	CB	5-10	190	28	6	Hofstra	FA-09			
26	Logan Ryan	CB	5-11	195	23	2	Rutgers	D3a-13			
27	Tavon Wilson	DB	6-0	215	24	3	Illinois	D2-12			
28	James White	RB	5-10	205	22	R	Wisconsin	D4b-14			
29	LeGarrette Blount	RB	6-0	250	28	5	Oregon	FA-14			
30	Duron Harmon	DB	6-1	205	23	2	Rutgers	D3b-13			
32	Devin McCourty	DB	5-10	195	27	5	Rutgers	D1-10			
34	Shane Vereen	RB	5-10	205	25	4	California	D2b-11			
35	Jonas Gray	RB	5-10	230	24	1	Notre Dame	FA-14			
37	Alfonzo Dennard	CB	5-10	200	25	3	Nebraska	D7a-12			
38	Brandon Bolden	RB	5-11	220	24	3	Mississippi	FA-12			
39	Brandon Browner	CB	6-4	221	30	5	Oregon State	UFA(SEA)-14			
43	Nate Ebner	DB	6-0	210	25	3	Ohio State	D6-12			
46	James Develin	FB	6-3	255	26	2	Brown	FA-12			
47	Michael Hoomanawanui	TE	6-4	260	26	5	Illinois	FA-12			
48	Danny Aiken	LS	6-4	255	26	4	Virginia	CW(BUF)-11			
50	Rob Ninkovich	DE	6-2	255	30	9	Purdue	FA-09			
52	Jonathan Casillas	LB	6-1	200	27	6	Wisconsin	TR(TB)-14			
54	Dont'a Hightower	LB	6-3	270	27	3	Alabama	D1b-12			
55	Akeem Ayers	LB	6-3	255	24	4	UCLA	TR(TEN)-14			
55 58	Darius Fleming	LB	6-2	255	25	3	Notre Dame	FA-14			
59	Chris White	LB	6-3	233	25	4	Mississippi State	CW(DET)-13			
61	Marcus Cannon	OL	6-5	335	25	4	Texas Christian	D5a-11			
62		OL	6-2	300	20	6	Fresno State	FA-08			
62 63	Ryan Wendell	OL	6-2 6-4	305	28 32	9	Southeast Missouri St.	FA-08			
65	Dan Connolly	T				1					
66	Jordan Devey	OL	6-6 6-4	317 310	26 24	R	Memphis Florida State	FA-13 D4a-14			
	Bryan Stork					к 2					
67 71	Josh Kline	OL OL	6-3 6-6	295 325	24 22	Z R	Kent State Stanford	FA-13			
	Cameron Fleming							D4c-14			
74	Dominique Easley	DL	6-2	290	22	R	Florida	D1-14			
75	Vince Wilfork	DL	6-2	325	33	11	Miami (Fla.)	D1a-04			
76	Sebastian Vollmer	Т	6-8	320	30	6	Houston	D2d-09			
77	Nate Solder	Т	6-8	320	26	4	Colorado	D1-11			
80	Danny Amendola	WR	5-11	195	29	6	Texas Tech	UFA(STL)-13			
81	Tim Wright	TE	6-4	235	24	2	Rutgers	TR(TB)-14			
84	Brian Tyms	WR	6-3	204	25	2	Florida A&M	FA-14			
87	Rob Gronkowski	TE	6-6	265	25	5	Arizona	D2a-10			
90	Zach Moore	DL	6-6	275	24	R	Concordia-St. Paul	D6b-14			
91	Jamie Collins	LB	6-3	250	25	2	Southern Mississippi	D2a-13			
94	Chris Jones	DT	6-1	309	24	2	Bowling Green	CW(TB)-13			
95	Chandler Jones	DE	6-5	265	24	3	Syracuse	D1a-12			
96	Sealver Siliga	DT	6-2	325	24	3	Utah	9/27/2014			
97	Alan Branch	DL	6-6	325	29	8	Mihicgan	FA-14			

#### PRACTICE SQUAD

#	NAME	POS	HT	WT	AGE	YR	COLLEGE	ACQ.	
16	Jonathan Krause	WR	5-11	190	22	R	Vanderbilt	FA-14	
31	Justin Green	DB	5-11	195	23	2	Illinois	FA-14	
41	Daxton Swanson	DB	5-11	191	23	1	Sam Houston State	FA-14	
44	Skinner, Deontae	LB	6-2	250	23	R	Mississippi State	FA-14	
64	Chris Barker	OL	6-2	310	24	2	Nevada	CW(MIA)-13	
68	Caylin Hauptmann	OL	6-3	300	23	2	Florida International	FA-14	
72	Joe Vellano	DL	6-2	300	26	2	Maryland	FA-13	
82	Josh Boyce	WR	5-11	205	23	2	Texas Christian	D4-13	
92	Jake Bequette	DE	6-5	265	25	3	Arkansas	D3-12	
98	Casey Walker	DL	6-1	340	25	1	Oklahoma	FA-14	

#### RESERVE/INJURED LIST

#	NAME	POS	HT	WT	AGE	YR	COLLEGE	(IR date)
16	Greg Orton	WR	6-3	199	27	1	Purdue	7/28/2014
17	Aaron Dobson	WR	6-3	200	23	2	Marchasll	12/4/2014
22	Stevan Ridley	RB	5-11	220	25	4	Louisiana State	10/16/2014
31	Tyler Gaffney	RB	6-0	220	23	R	Stanford	8/26/2014
45	Cameron Gordon	LB	6-3	240	23	R	Michigan	8/26/2014
49	James Morris	LB	6-2	240	23	R	Iowa	8/30/2014
51	Jerod Mayo	LB	6-1	250	28	7	Tennessee	10/16/2014
99	Michael Buchanan	DL	6-12	255	23	2	Illinois	10/7/2014



## **2014 POSITIONAL ROSTER**

E	
Ξ	
ß	
S	
2	

203	201200 <b>*</b> 0200	263	8938	635	December 9, 2			
#	NAME	POS	нт	wт	DEFENSE (2 BORN	25) YR	COLLEGE	H.S. HOMETOWN
DEFEN	ISIVE LINE (8)	99990	99399	1888	500005600	688	969236666666	599,000,000,000,000
97	Branch, Alan	DL	6-6	325	12/29/1984	8	Michigan	Rio Rancho, N.M.
74	Easley, Dominique	DL	6-2	290	4/28/1992	R	Florida	Staten Island, N.Y.
95	Jones, Chandler	DE	6-5	265	2/27/1990	3	Syracuse	Endicott, N.Y.
94	Jones, Chris	DT	6-1	309	7/12/1990	2	Bowling Green	Brownsburg, Ind.
90	Moore, Zach	DL	6-6	275	9/5/1990	R	Concordia-St. Paul	Chicago, Ill.
50	Ninkovich, Rob	DE	6-2	260	2/1/1984	9	Purdue	Blue Island, Ill.
96	Siliga, Sealver	DT	6-2	325	4/26/1990	3	Utah	West Jordan, Utah
75	Wilfork, Vince ACKER (6)	DL	6-2	325	11/4/1981	11	Miami (Fla.)	Boynton Beach, Fla.
55		LB	6-3	255	7/10/1000	4	UCLA	Les Angeles Calif
55 52	Ayers, Akeem Casillas, Jonathan	LB	6-1	255	7/10/1989 6/3/1987	6	Wisconsin	Los Angeles, Calif. New Brunswick, N.J.
91	Collins, Jamie	LB	6-3	250	10/20/1989	2	Southern Mississippi	McCall Creek, Miss.
58	Fleming, Darius	LB	6-2	255	7/19/1989	3	Notre Dame	Chicago, Ill.
50 54	Hightower, Dont'a	LB	6-3	270	3/12/1990	3	Alabama	Lewisburg, Tenn.
59	White, Chris	LB	6-3	238	1/15/1989	4	Mississippi State	Vancleave, Miss.
	ISIVE BACK (11)	LD	05	250	1,13,1909		1 iiiiiiiiiiiiiiiiiiiiiiiiiiiiiiiiiiii	vancicave, mos.
25	Arrington, Kyle	CB	5-10	190	8/12/1986	6	Hofstra	Accokeek, Md.
39	Browner, Brandon	CB	6-4	221	8/2/1984	5	Oregon State	Sylmar, Calif.
21	Butler, Malcolm	CB	5-11	190	3/2/1990	R	West Alabama	Vicksburg, Miss.
23	Chung, Patrick	S	5-11	210	8/19/1987	6	Oregon	Rancho Cucamonga, Calif.
37	Dennard, Alfonzo	CB	5-10	200	9/9/1989	3	Nebraska	Rochelle, Ga.
43	Ebner, Nate	DB	6-0	210	12/14/1988	3	Ohio State	Dublin, Ohio
30	Harmon, Duron	DB	6-1	205	1/24/1991	2	Rutgers	Magnolia, Del.
32	McCourty, Devin	DB	5-10	195	8/13/1987	5	Rutgers	Montvale, N.J.
24	Revis, Darrelle	CB	5-11	198	7/14/1985	8	Pittsburgh	Aliquippa, Pa.
26	Ryan, Logan	CB	5-11	195	2/9/1991	2	Rutgers	Voorhees, N.J.
27	Wilson, Tavon	DB	6-0	215	3/19/1990	3	Illinois	Washington, D.C.
					OFFENSE (2	25)		
#		POS	HT	WТ	BORN	YR	COLLEGE	H.S. HOMETOWN
	ISIVE LINE (9)		0.5	005	5/0/4000		Taura Obsistian	Odara Tarra
61	Cannon, Marcus	OL	6-5	335	5/6/1988	4	Texas Christian	Odessa, Texas
63 (F	Connolly, Dan	OL	6-4	305	9/2/1982	9	Southeast Missouri St.	St. Louis, Mo.
65	Devey, Jordan	Т	6-6	317	1/11/1988	1	Memphis	American Fork, Utah
71 67	Fleming, Cameron	OL OL	6-6	325	9/3/1992	R 2	Stanford Kont State	Houston, Texas
67 77	Kline, Josh	T	6-3 6-8	295	12/29/1989	2 4	Kent State Colorado	Mason, Ohio Buena Vista, Co.
66	Solder, Nate Stork, Bryan	OL	6-8 6-4	320 310	4/12/1988 11/15/1990	R	Florida State	Vero Beach, Fla.
76	Vollmer, Sebastian	T	6-8	320	7/10/1984	6	Houston	Kaarst, Germany
62	Wendell, Ryan	OL .	6-2	300	3/4/1986	6	Fresno State	Pomona, Calif.
	TERBACK (2)	02	02	500	3/ 1/ 2500	•		
12	Brady, Tom	QB	6-4	225	8/3/1977	15	Michigan	San Mateo, Calif.
10	Garoppolo, Jimmy	QB	6-2	225	11/2/1991	R	Eastern Illinois	Arlington Heights, Ill.
NIDE	RECEIVER (5)							5 5 ,
80	Amendola, Danny	WR	5-11	195	11/2/1985	6	Texas Tech	The Woodlands, Texas
11	Edelman, Julian	WR	5-10	198	5/22/1986	6	Kent State	Redwood City, Calif.
19	LaFell, Brandon	WR	6-3	210	11/4/1986	5	Louisiana State	Houston, Texas
18	Slater, Matthew	WR	6-0	210	9/9/1985	7	UCLA	Anaheim, Calif.
84	Tyms, Brian	WR	6-3	204	2/21/1989	2	Florida A&M	Ft. Lauderdale, Fla.
RUNN	ING BACK (6)							
29	Blount, LeGarrette	RB	6-0	250	12/5/1986	5	Oregon	Perry, Fla.
38	Bolden, Brandon	RB	5-11	220	1/26/1990	3	Mississippi	Baton Rouge, La.
46	Develin, James	FB	6-3	255	7/23/1988	2	Brown	Gilbertsville, Pa.
35	Gray, Jonas	RB	5-10	230	6/27/1990	1	Notre Dame	Pontiac, Mich.
34	Vereen, Shane	RB	5-10	205	3/2/1989	4	California	Valencia, Calif.
28	White, James	RB	5-10	205	2/3/1992	R	Wisconsin	Ft. Lauderdale, Fla.
	END (3)					_		
87	Gronkowski, Rob	TE	6-6	265	5/14/1989	5	Arizona	Pittsburgh, Pa.
47	Hoomanawanui, Michael	TE	6-4	260	7/4/1988	5	Illinois	Bloomington, Ill.
81	Wright, Tim	TE	6-4	235	4/7/1990	2	Rutgers	Wall Township, N.J.
#		DOC	UT	WT	SPECIALISTS			
	NAME ALISTS (3)	POS	HT	WT	BORN	YR	COLLEGE	H.S. HOMETOWN
48	Aiken, Danny	LS	6-4	255	8/28/1988	4	Virginia	Roanoke, Va.
6	Allen, Ryan	P	6-2	215	2/28/1990	2	Louisiana Tech	Salem, Ore.
3	Gostkowski, Stephen	ĸ	6-1	215	1/28/1984	9	Memphis	Madison, Miss.
					ESERVE/INJU			
#	NAME	POS	HT	WT	BORN	YR	COLLEGE	H.S. HOMETOWN
	VE/INJURED (8)	50.00	5.933	10000	03330351	10.05	\$33535352011	0.
99	Buchanan, Michael	DL	6-6	255	1/24/1991	2	Illinois	Homewood, Ill.
17	Dobson, Aaron	WR	6-3	200	7/23/1991	2	Marshall	Dunbar, W.V.
31	Gaffney, Tyler	RB	6-0	220	4/20/1991	R	Stanford	San Diego, Calif.
45	Gordon, Cameron	LB	6-3	240	6/5/1991	R	Michigan	Detroit, Mich.
51	Mayo, Jerod	LB	6-1	250	2/23/1986	7	Tennessee	Hampton, Va.
		LB	6-2	240	11/20/1991	R	Iowa	Solon, Iowa
49	Morris, James	LD						
	Orton, Greg	WR	6-3	199	12/17/1986	1	Purdue	Huber Heights, Ohio



# How THE PATRIOTS WERE BUILT

#### UPDATED: December 9, 2014

			WAIVERS (3) /	<b>ROOKIE AND FIRST-YEAR</b>
<u>YEAR</u> 2000	DRAFTEES (25) Tom Brady (6b)	VETERAN FREE AGENTS (13)	<u>TRADES (3)</u>	<u>FREE AGENTS (9)</u>
2004	Vince Wilfork (1a)	EPERSON STOPS STOP STO		
2006	Stephen Gostkowski (4b)			
2008	Matthew Slater (5)	Dan Connolly (fa) (JAX)		Ryan Wendell (fa)
2009	Sebastian Vollmer (2d) Julian Edelman (7a)	Rob Ninkovich (5) (NO)		Kyle Arrington (fa) (PHI)
2010	Devin McCourty (1) Rob Gronkowski (2a)			
2011	Nate Solder (1) Shane Vereen (2b) Marcus Cannon (5a)		Danny Aiken (fa) CW (BUF)	
2012	Chandler Jones (1a) Dont'a Hightower (1b) Tavon Wilson (2) Nate Ebner (6) Alfonzo Dennard (7a)	Michael Hoomanawanui (5) (STL	)	Brandon Bolden (fa) James Develin (fa) (CIN)
2013	Jamie Collins (2a) Logan Ryan (3a) Duron Harmon (3b)	Danny Amendola (fa) (DAL) Sealver Siliga (fa) (SF)	Chris Jones (6) (HOU) CW (TB) Chris White (4) (BUF) CW (DET)	Ryan Allen (fa) Jordan Devey (fa) (BAL) Josh Kline (fa)
2014	Dominique Easley (1) Jimmy Garoppolo (2) Bryan Stork (4a) James White (4b) Cameron Fleming (4c) Zach Moore (6b)	LeGarrette Blount (fa) (TEN) Alan Branch (2) (ARI) Brandon Browner (fa) (DEN) Patrick Chung (2) (NE) Darius Fleming (5) (SF) Brandon LaFell (3) (CAR) Darrelle Revis (1) (NYJ) Brian Tyms (fa) (SF)	Akeem Ayers (2) (tr-TEN) Jonathan Casillas (fa) (tr-TB) Tim Wright (fa) (tr-TB)	Malcolm Butler (fa) Jonas Gray fa (MIA)
) – indica	am in parenthesis is the pla ates round drafted ates non-drafted free ageni		Reserve/Injured (8) Michael Buchanan (7a) Aaron Dobson (2b) Tyler Gaffney (6) CW (CAR) Cameron Gordon (fa) Jerod Mayo 1) James Morris (fa)	

Greg Orton (fa) (CIN) Stevan Ridley (3a)



## **2014 TRANSACTIONS**

#### UPDATED: December 9, 2014

#### J

JANUARY, 20	14	
1/8/2014	Gray, Jonas	Signed to a fut
1/20/2014	Cave, Braxston	Signed to a fut
1/20/2014	Devey, Jordan	Signed to a fut
1/20/2014	Dunn, Reggie	Signed to a fut
1/20/2014	Mattes, R.J.	Signed to a fut
1/20/2014	McGuffie, Sam	Signed to a fut
1/20/2014	Orton, Greg	Signed to a fut
1/20/2014	Reed, Taylor	Signed to a fut
1/21/2014	Forston, Marcus	Signed to a fut
FEBRUARY, 2 2/28/2014	<b>C014</b> Gregory, Steve	Released
MARCH, 2014	4	
3/10/2014	Grissom, Corry	Released
3/10/2014	McGuffie, Sam	Released
3/10/2014	Moe, TJ	Released
3/10/2014	Reed, Taylor	Released
3/12/2014	Hoomanawanui, Michael	Re-signed
3/12/2014	Sopoaga, Isaac	Released
3/12/2014	Zusevics, Markus	Released
3/15/2014	Browner, Brandon	Signed
3/17/2014	Revis, Darrelle LaFell, Brandon	Signed
3/17/2014 3/18/2014		Signed Re-signed
3/19/2014	Edelman, Julian Hughlett, Charley	Signed
3/31/2014	Wendell, Ryan	Re-signed
5/51/2011	Wenden, Rydri	Ne signed
APRIL, 2014		<u>.</u>
4/3/2014	Chung, Patrick	Signed
4/4/2014	Wilson, Adrian	Released
4/24/2014	Hull, Josh	Signed
MAY, 2014		
5/5/2014	Smith, Will	Signed
5/8/2014	Easley, Dominique	Drafted
5/9/2014	Garoppolo, Jimmy	Drafted
5/10/2014	Stork, Bryan	Drafted
5/10/2014	White, James	Drafted
5/10/2014	Fleming, Cameron	Drafted Drafted
5/10/2014 5/10/2014	Halapio, Jon Moore, Zach	Drafted
5/10/2014	Thomas, Jemea	Drafted
5/10/2014	Gallon, Jeremy	Drafted
5/12/2014	Beck, Tyler	Signed
5/12/2014	Finch, Roy	Signed
5/12/2014	Gary, Shamiel	Signed
5/12/2014	Gordon, Cameron	Signed
5/12/2014	Hawkins, Travis	Signed
5/12/2014	Houston, Stephen	Signed
5/12/2014	Jones, Justin	Signed
5/12/2014	Skinner, Deontae	Signed
5/12/2014	Watson, Asa	Signed
5/15/2014	Beck, Tyler	Released
5/15/2014 5/16/2014	Hughlett, Charley	Released
	Fleming, Cameron	Signed/Draft Cl Signed/Draft Cl
5/16/2014 5/16/2014	Gallon, Jeremy Moore, Zach	Signed/Draft Cl
5/16/2014	White, James	Signed/Draft Cl
5/16/2014	Deering, Jeremy	Signed
5/16/2014	Fleming, Darius	Signed
5/16/2014	Morris, James	Signed
5/16/2014	Ott, Tyler	Signed
5/19/2014	Halapio, Jon	Signed/Draft Cl
5/19/2014	Stork, Bryan	Signed/Draft Cl
5/19/2014	Thomas, Jemea	Signed/Draft Cl
5/19/2014	Butler, Malcolm	Signed
5/19/2014	Johnson, Derrick	Signed
5/19/2014	McCuller, Taylor	Signed
5/20/2014	Morris, James	Released
5/22/2014 5/22/2014	Swanson, Daxton Tuipulotu, L.T.	Signed Signed
5/22/2014	Deering, Jeremy	Released
5/22/2014	Orton, Greg	Released
5/27/2014	Van Hooser, Wilson	Signed
5/27/2014	Wiggins, Reese	Signed
JUNE, 2014 6/2/2014	Garoppolo, Jimmy	Signed/Draft Cl
6/4/2014	Anderson, James	Signed
6/4/2014	Harrison, Mark	Released
6/9/2014	Auffray, Kyle	Signed
6/9/2014	Johnson, Derrick	Released
6/11/2014	Mattes, R.J.	Released
6/12/2014	Johnson, Jeremy	Signed

ure contract ture contract Choice hoice Choice Choice Choice Choice Choice hoice

Released

Signed

828838		
JUNE, 2014	(continued)	
6/19/2014	Dunn, Reggie	R
6/23/2014	Easley, Dominique	S
6/23/2014	Martin, Chris	S
JULY, 2014		
7/16/2014	Armstead, Armond	R
7/17/2014	Johnson, Jeremy Wiggins, Reese	R
7/17/2014 7/18/2014	Johnson, Derrick	R
7/18/2014	McDonald, Tyler	S
7/20/2014	Byham, Nate	S
7/21/2014	Manumaleuna, Eathyn	S
7/21/2014	Epenesa, Seali'i	R
7/23/2014 7/23/2014	Orton, Greg McDonald, Tyler	S
7/25/2014	Byham, Nate	R
7/27/2014	Orton, Greg	R
7/27/2014	Stanford, Cole	S
7/27/2014 7/28/2014	Tyms, Brian	S
7/28/2014	Gaffney, Tyler Hull, Josh	R
7/28/2014	Orton, Greg	Ρ
AUGUST, 20 8/2/2014	1 <b>14</b> Stanford, Cole	R
8/3/2014	Morris, James	S
8/10/2014	Hartsock, Ben	S
8/10/2014	Maneri, Steve	S
8/10/2014	Miller, Terrence	S
8/10/2014 8/10/2014	Houston, Stephen Jones, Justin	R
8/10/2014	Watson, Asi	R
8/13/2014	Bass, Ben	A
8/13/2014	Green, Justin	T
8/13/2014	Worthy, Jerel Millor, Torronco	R
8/13/2014 8/14/2014	Miller, Terrence Hartsock, Ben	R
8/18/2014	Jones, Justin	S
8/18/2014	Ott, Tyler	R
8/21/2014	Forston, Marcus	R
8/21/2014 8/25/2014	Williams, D.J. Anderson, James	R
8/25/2014	Kelly, Tommy	R
8/25/2014	Smith, Will Jones, Justin	R
8/25/2014		R
8/26/2014 8/26/2014	Wright, Tim Manking, Logan	A T
8/26/2014	Mankins, Logan Bass, Ben	R
8/26/2014	Hawkins, Travis	R
8/26/2014	Johnson, Derrick	R
8/26/2014	Skinner, Deontae	R
8/26/2014 8/26/2014	Thomas, Jemea Van Hooser, Wilson	R
8/26/2014	Gaffney, Tyler	P
8/26/2014	Gordon, Cameron	Ρ
8/30/2014	Aiken, Danny	R
8/30/2014 8/30/2014	Beauharnais, Steve Bequette, Jake	R
8/30/2014	Boyce, Josh	R
8/30/2014	Cave, Braxston	R
8/30/2014	Davis, Ja'Gared	R
8/30/2014 8/30/2014	Davis, Kanorris Finch, Roy	R
8/30/2014	Gallon, Jeremy	R
8/30/2014	Gary, Shamiel	R
8/30/2014	Gray, Jonas	R
8/30/2014	Halapio, Jon Maneri, Steve	R
8/30/2014 8/30/2014	Martin, Chris	R
8/30/2014	Manumaleuna, Eathyn	R
8/30/2014	McCuller, Taylor	R
8/30/2014	Swanson, Daxton	R
8/30/2014 8/30/2014	Tuipulotu, L.T. Worthy, Jerel	R
8/30/2014	Morris, James	P
8/31/2014	Gaston, Bruce	C
8/31/2014	Quarles, Kelcy	C
8/31/2014	Mallett, Ryan White, Chris	T R
8/31/2014	white, chins	R
SEPTEMBER		8
9/1/2014	Bethel Thompson, M.	S
9/1/2014 9/1/2014	Bequette, Jake Boyce, Josh	S
9/1/2014	Davis, Ja'Gared	S
9/1/2014	Davis, Ja'Gared Davis, Kanorris	S S S S S S
9/1/2014	Gray, Jonas	S
9/1/2014	Hughlett, Charley	S

Martin, Chris

9/1/2014

Released Signed/Draft Choice Signed

Reserve/Retired Released Released Signed Signed Signed Signed Released Sianed Released Released Released Signed Signed Claimed off Waivers (CAR) Released Placed on Reserve/Injured

Released Signed Signed Signed Signed Released Released Released Acquired Via Trade (DAL) Fraded to Dallas Acquired Via Trade (GB) . Released Released Signed Released Released Released Released Released Released Released Acquired Via Trade (TB) Traded to Tampa Bay Released Released Released Released Released Released Placed on Reserve/Injured Placed on Reserve/Injured Released Placed on Reserve/Injured Claimed off Waivers (ARI) Claimed off Waivers (NYG) Fraded to Houston Released

Signed to the practice squad Signed to the practice squad

6/16/2014 Auffray, Kyle

6/17/2014 Epenesa, Seali'i



# **2014 TRANSACTIONS**

#### SEPTEMBER, 2014 (continued)

I TEMPERY	zort (continued)
9/1/2014	Skinner, Deontae
9/1/2014	Swanson, Daxton
9/1/2014	Jones, Don
9/1/2014	Barker, Chris
9/3/2014	Barker, Chris
9/3/2014	Reisner, Allen
9/3/2014	Thigpen, Marcus
9/3/2014	Bethel-Thompson, M.
9/3/2014	Davis, Kanorris
9/3/2014	Swanson, Daxton
9/3/2014	Gaston, Bruce
9/3/2014	Quarles, Kelcy
9/3/2014	Hughlett, Charley
9/4/2014	Aiken, Danny
9/4/2014	White, Chris
9/4/2014	Bethel-Thompson, M.
9/5/2014	Quarles, Kelcy
9/5/2014	Reisner, Allen
9/9/2014	Bethel-Thompson, M.
9/9/2014	Henderson, Cam
9/13/2014	Skinner, Deontae
9/13/2014	Fleming, Darius
9/16/2014	Fleming, Darius
9/16/2014	Hauptmann, Caylin
9/16/2014	Schwenke, Kona
9/16/2014	Henderson, Cam
9/16/2014	Thigpen, Marcus
9/17/2014	Swanson, Daxton
9/26/2014	Bass, Ben
9/26/2014	Martin, Chris
9/27/2014	Walker, Casey
9/27/2014	Siliga, Sealver

#### OCTOBER, 2014

10/4/2014 10/4/2014	Davis, Ja'Gared Thompkins, Kenbrell
10/7/2014	Vellano, Joe
10/7/2014	Buchanan, Michael
10/8/2014	Martin, Chris
10/8/2014	Vellano, Joe
10/8/2014	Hauptmann, Caylin
10/13/2014	Hauptmann, Caylin
10/13/2014	Martin, Chris
10/16/2014	Mayo, Jerod
10/16/2014	Ridley, Stevan
10/16/2014	Barker, Chris
10/16/2014	Gray, Jonas
10/22/2014	Ayers, Akeem
10/22/2014	Davis, Ja'Gared
10/24/2014	Davis, Ja'Gared
10/24/2014	Krause, Jonathan
10/28/2014	Casillas, Jonathan
10/28/2014	Barker, Chris
10/29/2014	Branch, Alan
10/29/2014	Skinner, Deontae
10/30/2014	Barker, Chris
10/30/2014	Bass, Ben
10/31/2014	Skinner, Deontae
10/31/2014	Krause, Jonathan

#### NOVEMBER, 2014

11/5/2014	Krause, Jonathan
11/5/2014	Schwenke, Kona
11/20/2014	Blount, LeGarrette
11/20/2014	Walker, Casey
11/22/2014	Walker, Casey
11/22/2014	Davis, Ja'Gared
11/26/2014	Grimble, Xavier
11/26/2014	Hughlett, Charley
11/26/2014	Skinner, Deontae
11/26/2014	Swanson, Daxton
11/28/2014	Jones, Don
11/28/2014	Grimble, Xavier
11/28/2014	Hughlett, Charley
11/29/2014	Fleming, Darius

#### DECEMBER, 2014

12/3/2014	Green Justin
12/3/2014	Skinner, Deontae
12/3/2014	Swanson, Daxton
12/4/2014	Dobson, Aaron
12/4/2014	Siliga, Sealver

Signed to the practice squad Signed to the practice squad Claimed off Waivers (MIA) Released

Signed to the practice squad Signed to the practice squad Signed to the practice squad Released from the practice squad Released from the practice squad Released from the practice squad Released

#### Released Released Signed Signed

Signed to the practice squad Signed to the practice squad Released from the practice squad Released from the practice squad Signed to the practice squad Released from the practice squad Released from the practice squad Signed to the practice squad Released from the practice squad Signed to the practice squad Released from the practice squad Signed of Carolina practice squad Placed on Reseve/Injured (designated to return)

Signed from the practice squad Released Released Placed on Reserve/Injured Signed to the practice squad Signed to the practice squad Released from the practice squad Signed to the practice squad Released from the practice squad Placed on Reserve/Injured Placed on Reserve/Injured Signed from the practice squad Signed from the practice squad Acquired Via Trade (TEN) Released Signed to the practice squad Signed to the practice squad Acquired Via Trade (TB) Released Sianed Released Signed to the practice squad Released from the practice squad Signed to the practice squad Released from the practice squad

Signed to the practice squad Released from the practice squad Signed Released Signed to the practice squad Released from the practice squad Signed to the practice squad Released from the practice squad Signed from the practice squad

Signed to the practice squad Signed to the practice squad Signed to the practice squad Placed on Reserve/Injured Activated to the 53-man roster



# **UNDFFICIAL DEPTH CHART**

#### Unofficial depth chart compiled by Patriots media relations, December 9, 2014

		OFFE	NSE	
WR:	19 Brandon LaFell	80 Danny Amendola	18 Matthew Slater	
LT:	77 Nate Solder	61 Marcus Cannon	65 Jordan Devey	
LG:	63 Dan Connolly	61 Marcus Cannon	65 Jordan Devey	
C:	66 Bryan Stork	62 Ryan Wendell		
RG:	62 Ryan Wendell	67 Josh Kline		
RT:	76 Sebastian Vollmer	61 Marcus Cannon	71 Cameron Fleming	
TE:	87 Rob Gronkowski	47 Michael Hoomanawanui	81 Tim Wright	
WR:	11 Julian Edelman	84 Brian Tyms		
QB:	12 Tom Brady	10 Jimmy Garoppolo		
RB:	46 James Develin	35 Jonas Gray	38 Brandon Bolden	
RB:	34 Shane Vereen	29 LeGarrette Blount	28 James White	
LE:	50 Rob Ninkovich	DEFEI	NSE	
DT:	75 Vince Wilfork	97 Alan Branch	96 Sealver Siliga	
DT:	94 Chris Jones	74 Dominique Easley	97 Alan Branch	
RE:	95 Chandler Jones	<u>90</u> Zach Moore		
LB:	91 Jamie Collins	52 Jonathan Casillas	58 Darius Fleming	
LB:	55 Akeem Ayers	59 Chris White	-	
LB:	54 Dont'a Hightower	52 Jonathan Casillas		
LCB:	24 Darrelle Revis	26 Logan Ryan	21 Malcolm Butler	
RCB:	39 Brandon Browner	25 Kyle Arrington	37 Alfonzo Dennard	
S:	23 Patrick Chung	30 Duron Harmon	43 Nate Ebner	
S:	32 Devin McCourty	27 Tavon Wilson		
K:	3 Stephen Gostkowski	SPECIAL	TEAMS	
к. Р:	6 Ryan Allen			
H:	6 Ryan Allen			
PR:	11 Julian Edelman	80 Danny Amendola		
KR:	80 Danny Amendola	19 Brandon LaFell		
LS:	48 Danny Aiken			
	to Barniy Anton	PRONUNCIAT	ION GUIDE	
	y Amendola	am-men-DOLE-uh	Michael Hoomanawanui	HO-oh-mah-nah-wah-noo-wee
	rette Blount nan Casillas	LUH-garrett blunt cah-SEE-us	Sealver Siliga Nate Solder	SIL-ver SEE-ling-gah SOLD-er
	o Dennard	DENN-erd	Brian Tyms	TIMS
	n Devey	DEH-vee	Shane Vereen	vuh-REEN
	nique Easley	DAW-min-eek	Ryan Wendell	when-DELL
	en Gostkowski a Hightower	gost-COW-ski don-TAY	Tavon Wilson	TAY-von





#### SERIES HISTORY



The New England Patriots and Miami Dolphins will square off for the 99th time, including three playoff games, in their 49th year as division foes and for the second of two meetings in 2014.

Miami snapped the Patriots 10-game winning streak on kickoff weekend after overcoming a 20-10 halftime deficit to win 33-20 at SunLife Stadium on Sept. 7, 2014.

The Patriots will attempt to avoid a series sweep by Miami for the first time since the 2000 season. The Patriots have not been swept in their season series with a division opponent since being swept by the Dolphins and the Jets in 2000.

The Patriots also enter this week's game with 16 straight home wins against AFC East opponents, second in NFL history to 18 by Green Bay (1994-98) and 17 by Buffalo (1988-92).

The teams split the annual series in 2013. The Patriots extended their streak to seven straight wins over Miami after a 27-17 victory at Gillette Stadium in the first meeting on Oct. 27, 2013 but dropped the rematch in Miami on Dec. 15, 2013 with a 24-20 loss.

The Dolphins and Patriots met for the first time in 1966 and began playing twice a year during the regular season in 1967, except in 1982 during the strike year. The Patriots swept the series nine times.

The Patriots have had the upper hand at home against Miami, holding a 30-17 record in games played in New England in the regular-season, including a 10-2 record at Gillette Stadium. But the Patriots are only 15-34 all-time in Miami, including two postseason games.

The two have played three times in the postseason with New England holding a 2-1 advantage.

#### SERIES BREAKDOWN

#### MIAMI 52, NEW ENGLAND 46

(Including New England 2, Miami 1 in Playoffs)

\*-A Miami home game was played in Tampa in 1969

Record in New England	31-17 (Incl. 1-0 in playoffs)
Record in Foxborough	
Record in Boston	2-2
Record in Miami	15-35 (Incl. 1-1 in playoffs)
Record at Dolphins / Pro Player / Joe Robbie/	Sun Life 11-17
Record at Orange Bowl	3-18 (1-1)
Record in Tampa*	
Seasonal Sweeps	Patriots 9, Dolphins 13
Seasonal Splits	24 (Most recent 2013)
Bill Belichick vs. Miami	3 (18-11 with New England)

#### **QUICK HITS**

★ Since Bill Belichick became Patriots head coach in 2000, New England is 18-11 (.621) against the Miami Dolphins.

★ Since 2000, the Patriots are 67-24 (.736) against AFC East opponents. The Patriots are 18-11 against the Dolphins over that span and are 20-9 against the New York Jets and 26-3 against the Buffalo Bills in that time. The Patriots were 3-1 against Indianapolis from 2000 through 2001 when they were in the AFC East.

★ The Patriots have not been swept in their season series with a divisional opponent since 2000, when they lost both games to Miami and also to the New York Jets.

★ Tom Brady owns a 17-8 record when playing against Miami. While he is 11-1 against Miami in home games, including wins in the last seven games, Brady is just 6-7 in games played in Miami.

★ Brady's only home loss to Miami was on Jan. 1, 2006 in the final game of the 2005 season when the Patriots had already locked up the AFC East Title and Brady played in the first quarter before being relieved by backup Matt Cassel.

#### PASSING PERFORMANCES

Tom Brady is scheduled to start at quarterback against Miami for the 26th time and has compiled a 17-8 record in his previous 25 starts against the Dolphins. Brady is 61-15 in his career as a starter in the regular-season against AFC East opponents, with eight of the 15 losses coming to the Dolphins. One of those losses was in the final game of the 2005 season when Brady was pulled after the first quarter.

TOM BRADY VS. MIAMI DOLPHINS (17-8)

(REGULAR SEASON)										
Date	<u> H/ A</u>	Α	С	Yd	%	TD	1	Rating	W/L	<u>Score</u>
10/07/01	А	24	12	86	.500	0	0	58.7	L	10-30
12/22/01	Н	19	11	108	.579	1	0	91.6	W	20-13
10/06/02	А	31	17	240	.548	2	2	74.7	L	13-26
12/29/02	Н	44	25	221	.568	1	1	68.5	W	27-24
10/19/03	А	34	24	283	.706	2	Ο	115.2	W	19-13
12/07/03	Н	31	16	163	.516	0	Ο	67.0	W	12-0
10/10/04	Н	19	7	76	.368	2	1	62.6	W	24-10
12/20/04	А	29	18	171	.621	З	4	73.3	L	28-29
11/13/05	А	36	21	275	.583	2	2	77.9	W	23-16
01/01/06	* Н	8	3	37	.375	1	1	52.6	L	26-28
10/08/06	Н	29	16	140	.552	2	0	91.2	W	20-10
12/10/06	А	25	12	78	.480	0	Ο	55.1	L	0-21
10/21/07	А	25	21	354	.840	6	0	158.3	W	49-28
12/23/07	Н	33	18	215	.545	З	2	79.7	W	28-7
11/08/09	Н	37	25	332	.676	1	1	93.5	W	27-17
12/06/09	А	29	19	352	65.5	2	2	101.5	L	21-22
10/04/10	А	24	19	153	.792	1	Ο	107.1	W	41-14
01/02/11	Н	16	10	199	.625	2	0	145.6	W	38-7
09/12/11	А	48	32	517	.667	4	1	121.6	W	38-24
12/24/11	Н	46	27	304	.587	1	Ο	85.8	W	27-24
12/02/12	А	40	24	238	.600	1	1	74.8	W	23-16
12/30/12	Н	36	22	284	.611	2	Ο	104.4	W	28-0
10/27/13	Н	22	13	116	.591	1	1	69.5	W	27-17
12/14/13	А	55	34	364	.618	2	1	85.7	L	20-24
09/07/14	Α	56	29	249	.518	1	0	69.7	L	20-33
<b>Totals</b>		796	475	5555	.597	43	20	88.4		<b>17-8</b>

\*-Played only the first quarter

TALE OF	ТНЕ ТАРЕ	
2014 Regular Season	New England	Miami
Record	10-3	7-6
Divisional Standings	1st	2ndT
Total Yards Gained	4,962	4,337
Total Offense (Rank)	381.7 (7)	3336.6 (21)
Rush Offense	109.1 (19t)	115.9 (12)
Pass Offense	272.6 (7)	217.7 (23)
Points Per Game	30.8 (3)	24.1 (12t)
Total Yards Allowed	4,547	4,248
Total Defense (Rank)	349.8 (13)	326.8 (6)
Rush Defense	105.6 (12)	123.5 (22)
Pass Defense	244.2 (17)	203.2 (3)
Points Allowed/Game	20.5 (9)	20.0 (7t)
Possession Avg.	29:55	29:44
Sacks Allowed/Yards Lost	18/108	34/235
Sacks Made/Yards	32/213	34/184
Total Touchdowns Scored	45	33
Penalties Against/Yards	105/936	64/506
Punts/Avg.	55/45.2	48/45.9
Turnover Differential	+10 (3t)	+4 (10t)





#### MIAMI 33, PATRIOTS 20

September 7, 2014 ★ SunLife Stadium					
	1	2	3	4	Final
New England Patriots	10	10	0	0	- 20
Miami Dolphins	7	З	13	10	- 33

The New England Patriots lost on kickoff weekend for the first time in 10 years after squandering a 20-10 halftime lead in a 33-20 loss at Miami. The Miami Dolphins scored 23 unanswered points in the second half, forced two fumbles on sacks of QB Tom Brady by DE Cameron Wake to lead to 10 points, and limited the Patriots to just five first downs and 67 total yards. Miami outgained New England 222-67 in the second half. Brady was 19-of-29 for 187 yards in the first half, and he was limited to just 10 completions on 27 attempts for 62 yards in the second half, including 6-of-20 for 31 yards in the fourth quarter.

After scoring on four-of-six drives in the first half, the Patriots had just one of their six second half drives go longer than four plays. Miami initially jumped to a 7-0 lead after a bad snap led to a blocked punt on the game's opening drive, allowing the Dolphins to start a drive at the New England 15-yard line. Three plays later, QB Ryan Tannehill threw a 4-yard touchdown pass to RB Lamar Miller for a 7-0 lead.

New England responded with scoring drives on their next three series to take a 17-7 lead. Brady led the Patriots on a 13-play, 80-yard drive that ended with a 2-yard touchdown run by RB Shane Vereen to tie the game at seven.

The Patriots defense ended the next three Miami drives with forced turnovers, leading to 10 points. Following a short pass from Tannehill to WR Mike Wallace across the middle, LB Jamie Collins laid a hit that forced a fumble that was recovered by LB Jerod Mayo to give the Patriots a first down at the Miami 35-yard line. That drive stalled at the 29-yard line, where K Stephen Gostkowski drilled a 47-yard field goal for a 10-7 lead. Miami's ensuing drive ended when Tannehill was intercepted by CB Alfonzo Dennard at the New England 6-yard line on a deep pass. A 44-yard completion from Brady to WR Julian Edelman helped set up a 6-yard touchdown pass from Brady to TE Rob Gronkowski for a 17-7 lead.

Miami's next drive ended when DB Logan Ryan forced a fumble on a hit to RB Lamar Miller, allowing CB Darrelle Revis to recover at the Miami 47-yard line. The Patriots failed to take advantage of that turnover and were forced to punt.

A 15-yard roughing the passer penalty on the next series helped aid an 11-play, 55-yard Miami drive that ended in a field goal to close the gap to 17-10.

The Patriots got the ball back with 1:59 to play in the half and a 21-yard pass play from Brady to Edelman helped get the Patriots in position for a 45-yard field goal by Gostkowski with 6 seconds to play for a 20-10 first half lead. Miami scored on three straight third-quarter drives and limited the Patriots to just seven total plays to take a 23-20 lead. After taking the second half kickoff 66 yards and scoring on a field goal, the Dolphins forced and recovered a fumble on a 3-yard sack by Wake at the New England 34-yard line. Three plays later, Tannehill connected with Wallace on a 14-yard touchdown pass to tie the game at 20.

The Miami defense stopped the Patriots on three-straight plays and engineered a drive to the New England 3-yard line to set up a field goal and a 23-20 lead heading into the fourth quarter.

Miami RB Knowshon Moreno, who gained 134 yards on 24 carries for a 5.6yard average, led a Dolphins rushing attack that gained 191 yards. He scored on a 4-yard run late fourth quarter to culminate a 12-play, 85-yard drive that pushed Miami to a 30-20 lead.

Brady lost his second fumble on a sack by Wake on a fourth-down play from the New England 18-yard line with 3:10 to play, leading to a Miami field goal and a 33-20 lead.

#### SEASON OPENER STREAK ENDS

The Patriots ended a 10-game winning streak on kickoff weekend. It was their first loss in the opener since a 31-0 loss at Buffalo on Sept. 7, 2003.

	<u>Nost Consecutive</u>	
Team	Opening Day Wins	Years
Dallas	17	(1965-1981)
Miami	11	(1992-2002)
New England	10	(2004-2013)
Portsmouth/D	etroit 10	(1930-1939)
Chicago	9	(1984-1992)

#### TAKEAWAY STREAK OVER

The Patriots ended a streak of 61 straight wins when they force at least three turnovers in a game.

#### **BRADY DROPS JUST SECOND OPENER**

Tom Brady fell to 11-2 on opening day as a starter. NFL QUARTERBACKS WITH THE BEST RECORD IN SEASON-OPENING GAMES

<u>Player</u>	Season Opening Record	Win Pct.
Tom Brady	11-2	.846
John Elway	12-4	.750
Dan Fouts	9-3	.750
Peyton Man	ning 11-4	.733

#### **BRADY PASSES MOON; AIMS FOR STARS**

Tom Brady (49,398) entered the Miami game needing 177 yards to move past Warren Moon into sixth place on the NFL's all-time passing yards list and moved past him with an 18-yard completion to TE Rob Gronkowski in the second quarter.

#### **GRONKOWSKI CATCHES ON AGAIN**

Rob Gronkowski extended his streak to 51 straight regular-season games with a reception after a 9-yard reception in the first quarter.

#### **GRONKOWSKI PASSES THE DUKE**

Gronkowski's 6-yard touchdown in the second quarter was his 43rd career touchdown reception. He passed Gino Cappelletti (42) for the fourth-most touchdown receptions in team history.

#### EDELMAN STARTS STRONG

Julian Edelman finished the first half at Miami with 95 receiving yards, a personal best for the first half. His previous best was 64 yards in the first half at the New York Jets on Nov. 22, 2012. His best in a half overall was 118 yards in the second half at Atlanta on Sept. 29, 2013.

#### EDELMAN GOOD FOR SIX

Julian Edelman closed out the 2013 season with six straight games with at least six catches and extended his streak to seven with six receptions against Miami.





#### GOSTKOWSKI MOVING ON UP

Stephen Gostkowski moved up to fourth in the NFL for most consecutive extra points in NFL history.

Most Consecutive (Kicking) Points After Touchdown

422	Matt Stover, Baltimore, 1996-2008; Indianapolis, 2009
371	Jason Elam, Denver, 1993-2002

371 Jeff Wilkins, St. Louis, 1999-2007

#### 361 Stephen Gostkowski, New England, 2006-present

359 Jay Feely, Atlanta, 2002-04; N.Y. Giants, 2005-06; Miami, 2007; N.Y. Jets, 2008-09; Arizona, 2010-2013

#### **KEY VETS RETURN TO ACTION**

TE Rob Gronkowski, LB Jerod Mayo, OL Sebastian Vollmer and DL Vince Wilfork all made a successful return to regular-season action after missing significant time last year. Gronkowski and Mayo did not see action during the 2014 preseason. Mayo led the team with 12 total tackles against Miami.

#### CONNOLLY STARTS AT CENTER

Dan Connolly started at center against Miami. He started 11 games at center in 2011 and then started at right guard in 2012 and 2013.

#### CHUNG BACK IN THE FOLD

Patrick Chung made his return to the Patriots with a start at safety. Chung played four seasons (2009-12) with the Patriots after joining the team as a second-round pick and then spent the 2013 season with Philadelphia before returning. Chung also lined up to return kicks for the first time in his NFL career and totaled 50 yards on two returns.

#### A FIRST FOR CANNON

Marcus Cannon made the start at left guard. It was his first NFL start at left guard. He started one game in 2012 at right tackle and had six starts in 2013 at right tackle.

#### **NEW FACES**

The Patriots had 14 players on the opening day roster that were not with the team in 2013. Of that group, 10 saw action in the game against the Dolphins. 2014 Draft Picks - DL Dominque Easley, OL Cameron Fleming and DL Zack Moore.

(OL Bryan Stork and RB James White were inactive, while QB Jimmy Garoppolo did not play)

2014 rookie free agents - DB Malcolm Butler

#### First-Year - OL Jordan Devey

Veteran free agents - S Patrick Chung, S Don Jones, WR Brandon LaFell, CB Darrelle Revis (LB Darius Fleming was inactive)

Acquired via trade - TE Tim Wright

#### **DEVEY STARTS IN FIRST NFL GAME**

OL Jordan Devey, who spent the 2013 season on the New England practice squad, made his first NFL start and played in his first NFL regular-season game, when he started at right guard.

#### CONNECTIONS

#### NEW ENGLAND TIES

★ Dolphins head coach Joe Philbin was born in Springfield, Mass. and be-gan his coaching career as the offensive line coach at Worcester Tech from 1986-87. Philbin later served as offensive coordinator/offensive line coach at

Northeastern University (1995-96) and Harvard University (1997-98). Dolphins defensive coordinator Kevin Coyle was an assistant coach at Holy Cross from 1982-90, including five years (1986-90) as the team's defen-sive coordinator. Linebackers coach Mark Duffner served as the Crusaders' defensive coordinator from 1981-86 before being promoted to head coach (1996-91) (1986-91

Dolphins assistant offensive line coach Jack Bicknell Jr. played collegiate-ly for his father at Boston College from 1981-85, where he was the center for 1984 Heisman Trophy winner Doug Flutie. Upon graduation, Bicknell Jr. served

#### CONNECTIONS (CONT.)

as a graduate assistant for Boston College before moving on to New Hampshire, where he coached the defensive (1987-92) and offensive (1993-96) lines. He returned to Boston College to become the Eagles' offensive line coach in 2007.

returned to Boston College to become the Eagles' offensive line coach in 2007. ★ Dolphins assistant quarterbacks coach Ben Johnson was a graduate assistant (2009-10) and tight ends coach (2011) at Boston College. ★ Dolphins wide receivers coach Ken O'Keefe started his coaching career as an assistant coach at the University of New Haven from 1976-77. He then spent seven seasons (1978-84) as head coach at Worcester Academy, where he led the team to three New England Class A prep championships. ★ Dolphins secondary coach Lou Anarumo astrong from 1995-2000. ★ Dolphins defensive assistant Jeff Burrie

Dolphins defensive assistant Jeff Burris spent the 2012 season as the

 University of Massachusetts' cornerbacks coach.
 Dolphins assistant linebackers coach David Corrao served as tight ends coach at Northeastern in 2004.

#### Miami Ties

Patriots DL Vince Wilfork attended Santaluces HS in Boynton Beach, Fla., where his jersey is now retired. He was named one of the 100 greatest players in the history of Florida high school football by the Florida High School Athletic As-sociation in 2007 and also holds the Florida state high school record in the shot put with a 68-foot throw. Wilfork played three years (2001-03) at Miami (Fla.), where he helped lead the Hurricanes to the 2001 BCS National Championship

Patriots RB LeGarrette Blount recorded three straight 1,000-yard rushing seasons at Taylor County HS in Perry, Fla., where he was a four-year starter and was named second-team all-state as a senior.
 Patriots RB James White attended St. Thomas Aquinas HS in Fort Lau-

derdale, Fla., where he was named first-team all-county as a senior in 2009 after

A patriots WR Brian Tyms attended Dillard HS in Fort Lauderdale, Fla. and went on to play college football at Florida A&M University.
 Patriots C Bryan Stork attended Vero Beach (Fla.) HS, where he was primarily used as a blocking tight end.

Former Dolphins
 ▶ Patriots DE Rob Ninkovich appeared in five games for the Dolphins from 2007-08 and recorded two special teams tackles.
 ★ Patriots RB Jonas Gray was originally signed by Miami as a rookie free agent in 2012, but spent the entire season on the PUP list.
 ★ Patriots tight ends coach Brian Dabol served as Miami's offensive coordivative of 2014

nator in 2011, where he oversaw an offense that produced a 1,000-yard rusher and 1,000-yard receiver for the first time in franchise history. Offensive line **coach Dave DeGuglielmo** coached the Dolphins' offensive line from 2009-11, with LT Jake Long earning Pro Bowl nods each season. Special teams coach Scott O'Brien spent two seasons as Miami's coordinator of football operations/ assistant to the head coach.

#### Former Patriots

★ Dolphins S Don Jones was claimed off waivers from Miami and awarded to New England on Sept. 1, 2014. He appeared in nine games for the Patri-ots, posting one defensive tackle and eight special teams tackles. Jones was released by New England on Nov. 27, 2014 and then claimed off waivers by Miami the following day.

#### Hometown Ties

 Patriots offensive coordinator Josh McDaniels and Dolphins WR Brian Hartline
 both grew up in Canton, Ohio, though they attended different high schools.

#### Former NFL Teammates

★ Patriots LB Akeem Ayers and Dolphins CB Cortland Finnegan were de-fensive teammates on the Tennessee Titans in 2011. Patriots RB LeGarrette Blount also attended training camp with the Tennessee Titans in 2010, while Finnegan was with the team.

Patriots <mark>TE Michael Hoomanawanul</mark> (2010-11), <mark>WR Danny Amendola</mark> (2009-12) and Dolphins <mark>WR Brandon Gibson</mark> (2009-12) were offensive teammates on the St. Louis Rams. Patriots offensive coordinator/quarterbacks Josh Mc. Daniels also served as the Rams' offensive coordinator/quarterbacks coach in 2011

Patriots CB Darrelle Revis and Dolphins LB Jason Trusnik were defensive teammates on the New York Jets from 2007-09.

#### Former College Teammates

Dolphins LB Jonathan Freeny (2007-10), Patriots DB Devin McCourty (2006-09), DB Duron Harmon (2009-12) and DB Logan Ryan (2009-12) were

(2005-09), DB Duron Harmon (2005-12) and DB Logan Hyan (2005-12) were defensive teammates at Rutgers.
 Patriots DL Dominique Easley, Dolphins K Caleb Sturgis and LB Jelani Jenkins were teammates at Florida from 2010-12.
 Patriots DT Sealver Siliga, Dolphins LB Koa Misi and DE Derrick Shelby were defensive teammates at Utah from 2008-09.
 Patriots RB Brandon Bolden and Dolphins WR Mike Wallace were offensive teammates at Mississippi in 2008.



## DOLPHING AT PATRIOTS SNOWPLOW GAME DEC. 12, 1982

Before the Pats-Dolphins game on Dec. 12, 1982, a nor'easter dumped so much snow on Schaefer Stadium in Foxborough that the Patriots offered \$10 and a free ticket to those willing to shovel out the seats. The inclement weather and field conditions led to a scoreless game through 3½ quarters. With just under five minutes to play, New England was in position for a 33-yard field-goal attempt, when head coach Ron Meyer motioned for snowplow operator Mark Henderson to go out and clear a spot for the kicker. Henderson, who was working his first game on work release for a burglary charge, hopped on a John Deere tractor and cleared the 20-yard line, veering left at midfield around the 23-yard line, where the hold and kick would be taken. Patriots K John Smith split the uprights, and New England held on for an improbable - and controversial - 3-0 win. Henderson's midfield maneuver drew the ire of Dolphins coaches and players, but in doing so, he also cemented his place in Patriots lore.

16



Above is one of the more iconic images taken by the Associated Press of Mark Henderson on his makeshift snowplow at Schaefer Stadium. The "snowplow" was actually a tractor with a rotating brush attachment on the front.

To the right is a rare photo of Mark Henderson plowing the field prior to the game-winning field goal. Offensive lineman Darryl Haley (68) and placeholder Matt Cavanaugh (12) are pictured, as Cavanaugh tries to protect his face from the cloud of snow.

The actual John Deere Model 314 tractor that Mark Henderson used to clear the field is currently on display in The Hall at Patriot Place presented by Raytheon. It can be seen in the picture below hanging from the ceiling above the second-floor exhibit commemorating the game.



## LET IT SNOW LET IT SNOW LET IT SNOW

While the "Snowplow" game against Miami in 1982 and the "Tuck Rule" game against Oakland in the 2001 playoffs are certainly the most famous Patriot wins in the snow, New England has been historically great in wintry conditions. In addition the two aformentioned wins, the Patriots are undefeated at home when it snows, compiling an 11-O all-time record. Bill Belichick has also been unbeatable in the snow as Patriots head coach, as he is 12-O all-time in snow games.



## **IN THEIR WORDS**

"I wanted to go out there and punch [Henderson] out ... I should have gone out and thrown myself in front of the snowplow ... I later petitioned the commissioner that it was the most unfair act that's ever been perpetrated in the history of the National Football League, and I wanted the score changed."

\* Miami Dolphins Head Coach Don Shula

"That kind of thing should not occur as a result of somebody putting a snowplow run by a convict with a day off from prison."

★ Miami Dolphins Owner Joe Robbie

"I say the Dolphins would've done it if they thought of it, but if Shula had looked for me, I would've been hiding in the ticket booth. They wouldn't have found me til' Tuesday morning."

Snowplow operator Mark Henderson





#### PATRIOTS 23, CHARGERS 14

December 7, 2014 ★ Qualcomm Stadium					
1 2 3 4 Final					
New England Patriots	З	10	0	10	- 23
San Diego Chargers	0	14	0	0	- 14

The New England Patriots clinched their 12th straight 10-win season for the second-longest streak in NFL history following a 23-14 victory over the San Diego Chargers at Qualcomm Stadium to improve to 10-3 for the season.

The Patriots spent the entire week in San Diego following a loss at Green Bay in the previous game and the work week turned out quite well for the Patriots, who overcame a 14-13 deficit heading into the final guarter with a 10-point fourth quarter.

The Patriots defense gave up just one touchdown and held the Chargers to just 13 first downs and only 216 total yards of offense. San Diego QB Philip Rivers was limited to just 189 yards. San Diego scored one of their touchdowns on a 53-yard fumble return following a reception by WR Brandon LaFell. The Patriots defense held San Diego scoreless in the second half.

Tom Brady continued his stellar play in the month of December, improving to a 46-7 (.868) December record, the best record in December among quarterbacks with at least 25 starts.

Brady completed 28-of-44 passes for 317 yards with two touchdown passes, a 14-yarder to TE Rob Gronkowski in the second guarter and a 69-yarder to WR Julian Edelman in the fourth guarter.

The game had many momentum shifts with fumbles returned for a touchdown, interceptions and a blocked punt.

After the Patriots took a 3-0 lead on a 22-yard field goal by K Stephen Gostkowski on their first drive of the game, San Diego scored 14 points in two minutes and 33 seconds to take a 14-3 lead. Rivers culminated an 11-play, 80-yard drive with a 15-yard touchdown pass to WR Malcom Floyd early in the second guarter. On the Patriots ensuing drive, Brady completed a pass to LaFell but S Jahleel Addae forced a fumble that was recovered by S Darrell Stuckey, who raced 53 yards for a touchdown and a 14-3 lead.

After Gostkowski drilled his second 22-yard field goal in the second quarter to make it 14-6, RB Brandon Bolden blocked a San Diego punt on the next series that gave the Patriots a first down at the San Diego 25-yard line. That helped set up a 14-yard touchdown pass from Brady to Gronkowski to close to within 14-13. It was Gronkowski's 10th touchdown of the 2014 season as he became the first NFL tight end with four seasons of 10 or more touchdown receptions.

New England got the ball back with 1:32 to play and moved to the San Diego 18-yard line with a chance to take a lead heading into halftime. However, Brady's pass intended to Gronkowski in the end zone was intercepted by the Chargers at the 4-yard line.

After a scoreless third quarter, the Patriots opened the fourth quarter by moving to the San Diego 20-yard line, where Gostkowski drilled a 38-yard field goal to give New England a 16-14 lead.

Midway through the fourth quarter, Brady hit Edelman on a short pass over the middle. Edelman broke a tackle and raced 69 yards for a touchdown. Edelman finished with eight receptions for 141 yards and one touchdown.



#### WINS FOR 12TH STRAIGHT 10

New England has reached at least 10 regular-season wins for the 12th consecutive season after the win against San Diego. The Patriots and the San Francisco 49ers (16) are the only teams to have at least 10 straight seasons with 10 or more wins.

Team	Years	Consecutive Seasons with 10+ Wins
San Francisco	1983-1998	16
New England	2002-2014	12
Indianapolis	2002-2010	9
Dallas	1975-81	7

#### PATRIOTS FINISH SEASON STRONG

Since 2001, the Patriots have done a remarkable job of finishing the season strong, compiling an NFL-best 81-21 (.794) record in games on or after Thanksgiving

#### PATRIOTS BEFORE AND AFTER THANKSGIVING SINCE 2001

Season	Pre-Thanksgiving	Post-Thanksgiving	<u>Overall</u>
2001	5-5 (.500)	9-0 (1.000)	14-5*
2002	6-5 (.545)	3-2 (.600)^	9-7
2003	9-2 (818)	8-0 (1.000)	17-2*
2004	9-1 (.900)	8-1 (.889)	17-2*
2005	6-4 (.600)	5-3 (.625)	11-7*
2006	7-3 (.700)	7-2 (.777)	14-5*
2007	10-0 (1.000)	8-1 (.889)	18-1*
2008	7-4 (.636)	4-1 (.800)	11-5
2009	7-3 (.700)	3-4 (.429)	10-7*
2010	8-2 (.800)	6-1 (.857)^	14-3*
2011	7-3 (.700)	8-1 (.889)	15-4*
2012	7-3 (.700)	6-2 (.750)^	13-5*
2013	8-3 (.727)	5-2 (.833)	13-5*
<u>2014</u>	9-2 (.818)	1-1 (.500	????
Totals	105-40 (.724)	81-21 (.794)	176-58

\* Includes playoffs ^Includes games played on Thanksgiving

#### BEST RECORDS IN GAMES PLAYED ON OR AFTER THANKSIVING SINCE 2001

(Includes regular-season and playoff games)			nes)	
Team	W	L	Т	Pct.
New England	81	21	0	.794
Pittsburgh	64	31	0	.674
San Diego	54	32	0	.628
Green Bay	59	35	0	.628
Philadelphia	58	36	0	.617

#### **FAVORABLE FINAL FOUR**

With the win over San Diego, the Patriots now have the best record of any NFL team in the last four games of the season since 2009 with an 18-3 (.857) record. The Patriots entered the game tied with the Chargers with 17-3 records in the final four games since 2009.

#### BEST RECORD IN THE FINAL FOUR GAMES OF THE SEASON SINCE 2009 CT.

leam	VV-L Record	
New England	18-3	.857
San Diego	17-4	.809
San Francisco	15-6	.714
Indianapolis	15-6	.714
Green Bay	15-6	.714





#### **BOUNCING BACK**

Since the beginning of 2003, the Patriots are 37-4 (.902) in regular-season games following a loss, including 10 straight wins following a defeat since 2012. The Patriots have dropped back-to-back regular season games just four times since 2003. As a starter in his career, Tom Brady is 38-8 in games following a loss.

DECEMBER REIGN				
NEW ENGLAND HAS	THE BEST DECEN	IBER RECO	RD IN THE NFL S	<b>NCE 2000</b>
Team	W	L	Pct.	
New England	52	9	.852	
Green Bay	43	18	.705	
Indianapolis	43	20	.683	
Pittsburgh	43	19	.694	
Philadelphia	42	19	.689	

	ROAD W	ARRIC
The Patriots have t	he best road record	l since 2000
Team	Record	PCT.
New England	77-42	.647
Philadelphia	73-44-1	.623
Indianapolis	72-46	.610
Pittsburgh	68-51	.571

#### IMPRESSIVE DEFENSIVE STRETCH

In their last five games, the Patriots have faced Denver's Peyton Manning, Indianapolis' Andrew Luck, Detroit's Matthew Stafford, Green Bay's Aaron Rodgers and San Diego's Philip Rivers and the defense has held those teams to an average of 16.6 points per game (San Diego scored one touchdown on a fumble return).



#### BELICHICK ADDS TO RECORD

Bill Belichick has coached the Patriots to 12 straight seasons with 10 or more wins after reaching his 10th win of the 2014 season with the win over San Diego, adding to his NFL record streak. In 2011, Belichick became the first coach in NFL history with nine straight seasons with at least 10 victories. George Seifert has the second most consecutive 10-win seasons with eight from 1989-1996 for San Francisco.

#### **IMPRESSIVE DECEMBER RECORD**

Bill Belichick is 52-9 (.852) in December with New England, the best record in December among head coaches with one team in NFL history (min. 25 games). George Seifert is second (27-6, .818).

#### **GRONKOWSKI SETS NFL RECORD**

TE Rob Gronkowski became the first tight end in NFL history to have four 10-plus touchdown seasons (10 in 2010, 18 in 2011, 11 in 2012 and 10 in 2014) with his 14-yard touchdown reception from QB Tom Brady in the second quarter. Gronkowski entered the game with nine touchdowns for the season and tied with Tony Gonzales (3) and Antonio Gates (3) for the most seasons with 10 or more touchdowns by a tight end.

NFL TIGHT ENDS WITH MOST 10-PLUS TOUCHDOWN SEASONS		
Rob Gronkowski	4 10 in 2010, 18 in 2011 and 11 in 2012 – 10 in 2014)	
Antonio Gates	3 (13 in 2004, 10 in 2005 and 10 in 2010 - 9 in 2014)	
Tony Gonzalez	3 (11 in 1999, 10 in 2003 and 10 in 2008)	
Dallas Clark	2	
Vernon Davis	2	
Jimmy Graham	2	
Shannon Sharp	2	
Wesley Walls	2	
Julius Thomas	2	

#### MOST 10-PLUS TD SEASONS IN TEAM HISTORY

Gronkowski's four 10-plus touchdown seasons are the most in New England Patriots team history. Gronkowski moved past Randy Moss (2007, 2008 and 2009) and Corey Dillon (2004, 2005, 2006) for the most 10-touchdown seasons in Patriots history.

#### MOST 10-PLUS TOUCHDOWN SEASONS / PATRIOTS HISTORY

- <mark>4 Rob Gronkowski 2010, 2011, 2012, 2014</mark>
- 3 Randy Moss 2007, 2008, 2009
- 3 Corey Dillon 2004, 2005, 2006
- 2 BenJarvus Green-Ellis 2010, 2011
- 2 Curtis Martin 1995, 1996
- 2 Stanley Morgan 1979, 1986

#### COLLINS RECORDS FIRST TWO-SACK GAME

LB Jamie Collins registered his first NFL two-sack game with a 9-yard sack in the first quarter and a 9-yard sack in the second quarter. It was the fourth time in 2014 that a Patriots player had a multiple sack game. LB Dont'a Hightower had two sacks at Minnesota (9/14), DE Chandler Jones had two sacks at Minnesota (9/14) and DL Rob Ninkovich had three sacks at Buffalo (10/12).

#### EDELMAN GOES LONG

WR Julian Edelman set a career-high with a 69-yard touchdown in the fourth quarter. His previous best was a 56-yard touchdown at the New York Jets on Nov. 22, 2012. Edelman's 69-yard touchdown is the longest of the season for the Patriots. Tom Brady threw a 56-yard touchdown pass to WR Brandon LaFell at Buffalo on Oct. 12.

#### **EDELMAN GOES OVER 100**

Edelman finished with eight receptions for 141 yards for his fifth career 100yard game and his first of the 2014 season.





#### **BRADY BIG IN DECEMBER**

Tom Brady is 46-7 (.867) in December, the best record in December among quarterbacks with at least 20 starts. Roger Staubach is second (17-3, .850). Among active quarterbacks, Philip Rivers is second with a 30-7 (.811) record.

#### LATE SEASON SUCCESS

Brady has a 41-8 record in the final four games of the season, including five 4-0 records in the final four games (2001, 2003, 2007, 2010 and 2011).

QUARTERBACK Philip Rivers	<b>W-L RECORD</b> 29-4	<b>WIN PCT</b> . .878
Tom Brady	41-8	.837
Roger Staubach	24-6	.800
Joe Montana	35-12	.745
Steve McNair	28-10	.737

#### **GRONKOWSKI APPROACHING 1,000 YARDS**

Ron Gronkowski entered the San Diego game with 910 yards and finished the game with 87 yards for 997 yards. He needs three yards for his second career 1,000-yard season. He had an NFL record of 1,327 yards in 2011. Gronkowski can become the first New England tight end to record two 1,000-yard seasons. Ben Coates had the Patriots only other 1,000-yard season by a tight end when he had 1,174 yards in 1994.

#### **BRADY PASSES MARINO**

Brady had his 64th career 300-yard game and the fifth of the season after finishing with 317 passing yards. He moved out of a tie with Dan Marino (63) and is not third all-time for most 300-yard games.

#### NFL QUARTERBACK 300-YARD GAMES (\* ACTIVE)

<u>Player</u>	300-Yard Games
Peyton Mannir	ig* 90
Drew Brees*	84
Tom Brady*	64
Dan Marino	63
Brett Favre	62
Kurt Warner	52
Dan Fouts	51
Warren Moon	49
Tony Romo*	45

#### BRADY REACHES 30 TDS

Tom Brady threw a 14-yard touchdown pass to TE Rob Gronkowski in the second quarter and a 69-yard touchdown pass to WR Julian Edelman in the fourth quarter and now has 30 touchdowns on the season to become just the fourth player in NFL history with at least 30 or more touchdown passes in five seasons.

#### MOST SEASONS WITH 30-PLUS TOUCHDOWN PASSES

Brett Favre	9
Peyton Manning	9
Drew Brees	6
Tom Brady	5
Dan Marino	4
Aaron Rodgers	4

#### BOLDEN BLOCK PARTY

Brandon Bolden blocked his first NFL punt in the second quarter to give the Patriots a first down at the San Diego 25-yard line. It was the Patriots first blocked punt since Patrick Chung blocked a punt at Miami on Oct. 4, 2010.

#### NINKOVICH ON GOOD PACE

DL Rob Ninkovich recorded a 7-yard sack on a third-down play in the third quarter to increase his 2014 totals to a team-leading seven sacks. If he gets to eight sacks in 2014, he'll be the first Patriots player with eight sacks in three straight seasons since LB Andre Tippett (1985, 16  $\frac{1}{2}$ , 1986, 9  $\frac{1}{2}$  and 1987, 12  $\frac{1}{2}$ ).


#### STARTING BLOCKS

★ **DL Sealver Siliga** made his return to action after being activated from injured/reserve with a designation to return after sustaining an injury in the win vs. Oakland on Sept. 21.

★ **LB Jonathan Casillas** made his first start as a Patriot after filling in at linebacker for the injured Dont'a Hightower. It was Casillas' fourth start of the season overall – he made three starts for Tampa Bay before being traded to New England.

★ **RB LeGarrette Blount** made his first start of the season for the Patriots since rejoining the team. He started in seven games for New England in 2013. It was also his first start overall of the 2014 season. He played in 11 games with no starts with Pittsburgh.

 $\star$  **LS Danny Aiken** returned to action after missing the Green Bay game due to injury.



# INDIVIDUAL

# TEAN NOTES





Since Robert Kraft purchased the team in 1994, the Patriots have experienced one of the most dramatic turnarounds in the history of sports. Now in his 21st season of ownership, Kraft has transformed one of the league's least successful clubs into what observers view as a model NFL franchise. In the five seasons immediately preceding his purchase (1989-93), the Patriots were a moribund team, winning just 19 of 80 games [.238 pct.] and logging the worst record in the NFL over that span. When he bought the franchise on Jan. 21, 1994,



News

ROBERT

& Notes

Kraft announced his intention to bring a championship to New England, a tall order considering the team's previous success rate. But under Kraft's leadership, the Patriots have won more division titles (13), conference crowns (6) and Super Bowl championships (3) than any other NFL team. The Patriots have made six Super Bowl appearances since Kraft purchased the team, a period during which no other team has earned more than four berths. In Kraft's 20 seasons, the Patriots have qualified for the playoffs 15 times, more than doubling the franchise's accomplishments during its first 34 seasons.

	Pre-Kraft		Kraft Era
	1960-93	1989-93	1994-13
Overall Record	225-276-9	19-61	248-118
Winning Pct.	.450	.238	.678
Super Bowl Titles	0	0	3
Conference Titles	1	0	6
Division Titles	3	0	13
Playoff Seasons	6	0	15
Playoff Record	4-6	-	21-12
Home Playoff Games	1	0	18
Home Playoff Record	0-1	-	15-3

#### A CHAMPIONSHIP TRADITION

#### **MULTIPLE LEAGUE CHAMPIONSHIPS SINCE 2001**

TEAM	LEAGUE	TITLES
Los Angeles Galaxy	MLS	
Los Angeles Lakers	NBA	
San Antonio Spurs	NBA	
New England Patriots	NFL	
Boston Red Sox		
San Francisco Giants HIGHEST WINNING P	MLB	
HIGHEST WINNING P	ERCENTAGE IN MA	JOR PROFESSIONAL
SPORTS S	INCE 1994 (Regular	r Season)
	LEAGUE	PCT
San Antonio Spurs	NBA	
New England Patriots	NFL	
Detroit Red Wings	NHL	
Detroit Red Wings	NHL	

#### 224 GAME SELLOUT STREAK

In the early 1990's, the Patriots seemed destined for relocation until Robert Kraft's purchase of the team rejuvenated local interest. In 1991, the season ticket base was just 17,635, barely enough to support the club. Now, the season tickets are capped and more than 50,000 fans are on a season ticket waiting list. The Patriots have sold out 224 consecutive home games, including playoff and preseason games (dating back to the 1994 season opener).

#### SINCE ROBERT KRAFT PURCHASED **THE TEAM IN 1994**

#### TOTAL VICTORIES SINCE 1994 (Regular Season)

Indianapolis Colts.....

Denver Broncos .

Philadelphia Eagles .....

New England Patriots	
Green Bay Packers	
Pittsburgh Steelers	
Indianapolis Colts	
TOTAL VICTORIES SINCE 1994 (Incl. Postseason)	83553585
New England Patriots	
Green Bay Packers	
Pittsburgh Steelers	
	046

215

212

196

WINNING PERCENTAGE SINCE 1994 (Incl. Postseaso	V	VINNING PERCENTAGE SINCE 1994	l (Incl. Postseasor
--	---	-------------------------------	---------------------

WINNING PERCENT	AGE SINC	E 1994 L	I (Incl. Po	stseason) PC
New England Patriots	248	L 118	0	.67
Green Bay Packers	230	131	1	.63
Pittsburgh Steelers	225	134	1	.62
Denver Broncos	212	140	Ō	.60
Indianapolis Colts	215	144	0	.59
Baltimore Ravens	180	141	1	.56
Philadelphia Eagles	196	158	2	.55
SUPER BOWL C			—	
New England Patriot				
Baltimore Ravens				
Green Bay Packers				
Pittsburgh Steelers .				
Denver Broncos				
N.Y. Giants				
CONFERENCE C				
New England Patriot				
Pittsburgh Steelers				
Denver Broncos				
Green Bay Packers				
N.Y. Giants				
DIVISION CHA				
New England Patriot				
Pittsburgh Steelers				
Green Bay Packers				
Indianapolis Colts				
PLAYOFF				
New England Patriot				21
Pittsburgh Steelers .				
Green Bay Packers				
Baltimore Ravens				
Indianapolis Colts				
San Francisco 49ers				
PLAYOFF GA				
New England Patriot				
Green Bay Packers				
Pittsburgh Steelers .				
Indianapolis Colts				
Philadelphia Eagles				
Baltimore Ravens				
San Francisco 49ers				
PLAYOFF				
				15
<b>New England Patriot</b> Indianapolis Colts				
Green Bay Packers Pittsburgh Steelers .				
0				
Philadelphia Eagles				IC

#### PLAYOFF WINNING PERCENTAGE SINCE 1994

TEAM	W	L	PCT.
Baltimore Ravens	14	7	
New England Patriots	21	12	636
Pittsburgh Steelers	17	10	
N.Y. Giants	10	6	
Arizona Cardinals			
St. Louis Rams	6	4	
New Orleans Saints		5	

#### **KRAFT PRODUCES MORE WINS THAN EVERY** OTHER PATRIOTS OWNER COMBINED

The Patriots have 248 wins overall under Robert Kraft. He has produced more victories than every other Patriots owner combined. Under Kraft, the Patriots are 248-118 overall since he purchased the team in 1994. Kraft's predecessors in the owner's office went 225-276-9 in the 34 years prior to his purchase of the team.



#### ESTABLISHING A WINNING TRADITION

Kraft's winning percentage with the Patriots (.678) since taking over the team in 1994 is the highest among all owners/ownership groups with at least 200 wins (regular and postseason). He is just one of four owners with at least 200 wins and a winning percentage over .600.

OWNER	TEAM	YEARS	WINNING PCT.
Robert Kraft	Patriots	1994-present	.677
Eddie DeBartalo, Jr.	49ers	1977-1999	.636
Clint Murchison, Jr.	Cowboys	1960-1983	.634
Joe Robbie	Dolphins	1966-1989	.609
Pat Bowlen	Denver	1984-2014	.606

#### ALL-TIME POSTSEASON WINS BY AN OWNER

Robert Kraft has 21 career postseason wins, tied for the fifth-most in NFL history.

WINS	OWNERSHIP
33	The Rooney Family, Pittsburgh (1933-present)
30	Green Bay Packers (1919-present)
24	the Mara Family, N.Y. Giants (1925-present)
22	Eddie DeBartalo, Jr., San Francisco (1977-1999)
21	Robert Kraft, New England (1994-present)
21	Al Davis, Oakland/Los Angeles (1972-2011)

#### QB STABILITY

Since 1994, the Patriots have had 15 quarterbacks on their active roster. Of this group, only four quarterbacks have started a regular-season or postseason game for the club, the fewest total of any team in the NFL. Only Drew Bledsoe and Tom Brady - have started on Opening Weekend for New England.

TEAM	STARTING QBs SINCE 1994	OPENING DAY QBs SINCE 1994
New England	4	2 2 3
Green Bay	5	2
Houston * *	9	
N.Y. Giants	8	6
Pittsburgh	10	6
Indianapolis	11	4
San Diego	12	6
Cincinnati	12	8
New Orleans	13	7
Carolina	15	9
Kansas City	15	5
Seattle	15	6
Tennessee	15	7
Buffalo	16	9
Jacksonville	16	5
San Francisco	16	6
Philadelphia	16	8
Baltimore*	16	8
Tampa Bay	17	10
Denver	17	7
N.Y. Jets	17	8
Dallas	18	5
Detroit	18	5
Atlanta	18	6
Minnesota	19	9
Miami	20	9
St. Louis	21	6
Washington	21	13
Chicago	22	9
Arizona	23	11
Cleveland	23	12
Oakland	24	11
* Since 1996		
** ** ***		

\* \* Since 2002

#### A MODEL OF CONSISTENCY

With Belichick in his 15th season as head coach, the Patriots have had just three head coaches since 1994, the fewest number by far of any AFC East team.

AFC EAST TEAM	HEAD COACHES SINCE 1994	
New England	3	
Buffalo	7	
N.Y. Jets	7	
Miami	9	

#### COACHING CONSISTENCY

Since Kraft took ownership of the team in 1994, the Patriots have had just three head coaches - Bill Parcells (1994-1996), Pete Carroll (1997-1999) and current head coach Bill Belichick (2000-present). The only team with fewer head coaches since 1994 is the Pittsburgh Steelers, who have had two - Bill Cowher (199-2006) and Mike Tomlin (2007-present).

#### TEAM HEAD COACHES SINCE 1994

Pittsburgh	2
New England	3
Baltimore Ravens*	3
Houston Texans * *	3
N.Y. Giants	3
* Since 1996	
* * Since 2002	

In fact, there have been a total of 187 head coaches in the NFL since 1994, an average of 5.8 coaches per team, which is about double New England's three:

Total Head Coaches	NFL Average	Patriots
187	5.8	3

#### SECOND-FASTEST TO 200 WINS

Robert Kraft reached 200 career wins on Oct. 2, 2011, in the Patriots 31-19 win at Oakland. Kraft currently has 247 wins.

(Among privately owned teams)

OWNER	TEAM	GAMES TO 200 WINS
Halas Family	Chicago	295
Robert Kraft	New England	302
Jack Kent Cook	Washington	307
Davis Family	Oakland	307

# Patriots' La V



Kraft's success as an owner has brought the Patriots a great increase in national recognition. Prior to Kraft's ownership, the Patriots had been featured on the cover of just four issues of *Sports Illustrated* (1966, 1977, 1981 and 1986). Since 1994, New England has graced the cover a total of 29 times, including 17 that feature Tom Brady alone.





PATRIOTS

Home Dominance

Since the Patriots opened Gillette Stadium in 2002, they have celebrated more regular and postseason wins than any other team in the NFL. The Patriots have the highest point differential at home, rank first in points scored and second in points allowed at Gillette Stadium.

5

	REGULAR SEASON	HOME RECO	RD SINCE	2002	
RANK	TEAM	W	L	Т	PCT.
1	New England	87	15	0	0.853
2	Baltimore	77	25	0	0.755
3	Indianapolis	77	26	0	0.748
4	Green Bay	73	29	1	0.714
5	Pittsburgh	72	29	1	0.711

#### HOME PLAYOFF RECORD SINCE 2002 (MIN. 5 GAMES)

RANK	TEAM	W	Ĺ	PCT.
1	Seattle	7	1	0.875
2	New England	11	3	0.786
3	Pittsburgh	6	2	0.750
4	Indianapolis	7	3	0.700
5	Philadelphia	5	4	0.556

#### HOME RECORD SINCE 2002 (INCLUDING PLAYOFFS)

RANK	TEAM	Ŵ	L	Т	PCT.
1	New England	98	18	0	0.845
2	Baltimore	79	27	0	0.745
3	Indianapolis	84	29	0	0.743
4	Pittsburgh	79	30	1	0.723
5	Seattle	78	32	0	0.709

#### HOME RECORD AFTER HALLOWEEN SINCE 2002 (INCLUDING PLAYOFFS)

RANK	TEAM	W	Ĺ	Т	PCT.
1	New England	56	12	0	0.824
2	Indianapolis	53	19	0	0.736
3	Green Bay	46	18	0	0.719
4	Baltimore	45	18	0	0.714
5	San Diego	41	24	П	0631

HOME RECORD VS. NFC SINCE 2002					
RANK	TEAM	W	C L C	Т	PCT.
1t	New England	22	4	0	0.846
1t	Baltimore	22	4	0	0.846
3	Pittsburgh	20	5	1	0.788
4	Indianapolis	18	8	0	0.692
5	Jacksonville	16	12	D	0.571

#### HOME RECORD VS. DIVISIONAL OPPONENTS SINCE 2002

RANK	TEAM	W	L	Т	PCT.
1	New England	32	5	0	0.865
2	Indianapolis	32	6	0	0.842
3	Green Bay	29	8	0	0.784
4	Seattle	28	9	0	0.757
5	Pittsburgh	28	10	0	0.737

#### POINT DIFFERENTIAL AT HOME SINCE 2002 RANK POINT DIFFERENTIAL TEAM **New England** 1115 <mark>1</mark> 2 3 4 5 916 Green Bay Baltimore 864 Seattle 735 Pittsburgh 728

	POINTS ALLOWED PER G	AME AT HOME SINCE 2002
RANK	TEAM	POINTS ALLOWED
1	Baltimore	16.2
2t	New England	17.4
2t	Pittsburgh	17.7
Λ	Soattla	170

#### 19.1 Green Bay POINTS SCORED PER GAME AT HOME SINCE 2002

RANK	TEAM	POINTS SCORED
1	New England	28.4
2	Green Bay	28.0
3	New Orleans	26.7
4	San Diego	26.6
5	Indianapolis	26.0





#### HOME IS WHERE THE WINS ARE

New England has now won 34 straight games at home against AFC opponents, the longest in NFL history (following the 1970 merger). The Miami Dolphins are second in NFL history with 21 straight home conference wins (1971-1974). The Patriots last loss at home against an AFC opponent was a 33-10 loss vs. Pittsburgh on Nov. 30, 2008.

#### HOME COOKIN'

The Patriots won their 15th consecutive regular-season home game vs. Detroit (11/23), extending the longest current home winning streak in the NFL. The Patriots have not lost a regular-season home game since Dec. 16, 2012, when San Francisco left Foxborough with a 41-34 win.

#### MOST CONSECUTIVE HOME VICTORIES (CURRENT STREAKS)

New England	15
Arizona	7
Denver	7
Green Bay	7

#### LONGEST HOME WINNING STREAK/PATRIOTS HISTORY (REG. SEASON)

<u>Streak</u>	First Win	Last Win
20	Dec. 12, 2008	Oct. 16, 2011
18	Dec. 29, 2002	Sept. 8, 2005
15	Dec. 30, 2012	present
12	Nov. 26, 2006	Sept. 7, 2008
10	Sept. 18, 1976	Oct. 30, 1977

#### AFC EAST HOME WIN STREAK

The Patriots have won 16 consecutive home games against AFC East opposition. The last time the Patriots lost a home game against a division foe was on Nov. 13, 2008, when the New York Jets left Gillette Stadium with a 34-31 overtime win. The Patriots are now 32-5 against the AFC East in the regular season since Gillette Stadium opened in 2002.

#### THE MOST CONSECUTIVE HOME WINS AGAINST DIVISION OPPONENTS SINCE 1970:

Years	<u>Streak</u>
1994-98	18
1988-92	17
2009-present	16
1991-95	16
1971-75	16
	1994-98 1988-92 <b>2009-present</b> 1991-95

#### DIVISIONAL DOMINANCE

The New England Patriots own a 65-18 (.783) record in regular-season AFC East games since the beginning of the 2001 season, compiling the best intra-division record of any team in the NFL.

#### NFL'S TOP DIVISIONAL RECORDS SINCE 2001

Team	W	L	Т	Pct.
New England	65	18	0	.783
Indianapolis	61	23	0	.726
Green Bay	60	24	1	.712
Pittsburgh	60	27	0	.690
	000000		1004	6.005

#### AFC EAST DIVISIONAL RECORDS SINCE 2001

Team	<u></u> W	<u> </u>	<u> </u>	Pct.	Div. Titles	Years
New England	65	18	0	783	11	2001, 03-07, 09-13
N.Y. Jets	39	45	0.	464	1	2002
Miami	36	48	0.	429	16031	2008
Buffalo	29	56	0	341	0	199333333999

## **ROAD WARRIORS**

Since the start of the 2000 season, the Patriots have the best regular-season road record in the NFL.

TEAM	RECORD	PCT.
New England	77-42	.647
Philadelphia	73-44-1	.623
Indianapolis	72-46	.610
Pittsburgh	68-51	.571

#### PATS MAKING A POINT

The Patriots have scored 40 or more points four times in 2014, tying the 2007 and 2008 teams for the second most games with 40 or more points in a single season. New England set a franchise mark with five games of 40+ points in 2012.

#### PATRIOTS HISTORY / MOST GAMES WITH 40+ POINTS IN A SEASON

2012	5
2014	4
2008	4
2007	4
2010	3
1996	3
1963	3
1961	3

#### **OFFENSE SCORING AT HISTORIC CLIP**

The Patriots had a historic scoring output over a three-game span in October and November 2014. New England tied a team record by scoring 40 or more points in three consecutive games from Oct. 26 to Nov. 16. The Patriots also scored 40 or more in three straight games in 2007. The Patriots have scored 40 or more points 59 times in team history. They have achieved the feat 32 times since Bill Belichick became head coach in 2000, and have done it 16 times since 2010.

#### PATRIOTS HISTORY / MOST CONSECUTIVE GAMES WITH 40+ POINTS

<u>Gm</u>	Year	Game 1	Game 2	Game 3
3	2014	10/26/14 (51-23 v. CHI)	11/02/14 (43-21 v. DEN)	11/16/14 (42-20 @ IND)
3	2007	10/14/07 (48-27 @ DAL)	10/21/07 (49-28 @ MIA)	10/28/07 (52-7 v. WAS)
2	1962	09/21/62 (41-16 v. DEN)	10/06/62 (43-14 @ NYT)	
2	2002	09/15/02 (44-7 @ NYJ)	09/22/02 (41-38 v. KC)	
2	2008	12/14/08 [49-26 @ OAK]	12/21/08 (47-7 v. ARZ)	
2	2010	11/25/10 (45-24 @ DET)	12/06/10 (45-3 v. NYJ)	
2	2012	11/18/12 (59-24 v. IND)	11/22/12 (49-19 @ NYJ)	

#### SECOND-HALF LOCKDOWN

The Patriots have now won 73 straight home games when leading at halftime, adding to their NFL record. The last Patriots loss at home after leading at halftime was on Dec. 24, 2000 (vs. Miami), when the Patriots lost 27-24 after leading 21-17 at halftime. New England has never lost a game at Gillette Stadium when trailing at halftime, going 65-0 since 2002.





#### DECADE OF DOMINANCE

The Patriots record of 134-39 (.775) over the past 10 seasons is the best in the NFL. Over the past 10 years, only five NFL teams have posted a winning percentage of .600 or better, including the Patriots as the only team over .700.

BEST RECORDS SINCE 2004						
W	L	Т	Pct.			
133	39	0	.773			
120	53	0	.694			
113	60	0	.653			
108	65	0	.624			
106	66	1	.616			
	W 133 120 113 108	W         L           133         39           120         53           113         60           108         65	133         39         0           120         53         0           113         60         0           108         65         0	W         L         T         Pct.           133         39         0         .773           120         53         0         .694           113         60         0         .653           108         65         0         .624		

#### THE GREAT EIGHT

The Patriots have the most overall wins among the original eight AFL teams.

#### OVERALL VICTORY TOTAL OF ORIGINAL AFL TEAMS

(REGULAR AND POSTSEASON)					
TEAM	W	L	<u> </u>		
New England Patriots	473	394	9		
Denver Broncos	462	399	10		
Oakland Raiders	461	404	11		

#### TAKING CARE OF BALL PAYS OFF

The Patriots have thrown just seven interceptions in the first 13 games of 2014. Since 2002, the Patriots are an NFL-best 94-12 when throwing no interceptions.

TEAM GAMES W	ITH O INTS	W-L-T	WIN PCT.
New England	106	94-12-0	.887
Kansas City	94	58-36-0	.617
Jacksonville	94	57-37-0	.606
Indianapolis	91	77-14-0	.846
Philadelphia	91	66-25-0	.725
San Francisco	89	69-19-1	.781
San Diego	87	68-19-0	.782
Baltimore	87	73-14-0	.839
Denver	86	68-18-0	.791
Tennessee	83	63-20-0	.759

#### SUFFOCATING SECOND QUARTER

The Patriots offense has made a habit of closing the first half with points. Through 13 games, the Patriots have scored 73 points (seven touchdowns, eight field goals) after the first-half two-minute warning while allowing only 70 points in the entire quarter.

## **PLAYING KEEP AWAY**

The Patriots are tied for third in the NFL with a +10 turnover differential, Additionally, the 88 points scored off turnovers leads the league.

NFL LEADERS – TURNOVER DIFFERENTIAL TAKE-AWAYS GIVE-AWAYS								NET
Rank	Team	Int	Fum	Total	Int	Fum	Total	Diff
1]	Green Bay	15	8	23	4	4	8	= +15
2)	Houston	16	13	29	10	7	17	= +12
3t)	New England	13	8	21	7	4	11	= +10
3t)	Arizona	17	6	23	8	5	13	=+10

#### **TURNOVERS A PLUS**

The Patriots led the AFC in turnover ratio and total takeaways for three straight seasons (2010-12). The Patriots led the NFL in turnover ratio in 2010 and 2012 and finished second in the NFL in total takeaways in 2012 and 2010. The Patriots finished third in the AFC with +9 turnover ratio in 2013 and enter this week's game tied with Arizona for third with a +10 turnover ratio.

Year	Turnover Ratio	Total Takeaways
2012	+28	38
2011	+17	34
2010	+25	41

#### PICKS & SACKS

The Patriots defense forced four interceptions and registered six sacks at Minnesota (09/14/14). It is the fifth time in team history that the team has achieved that feat.

DATE	GAME	SACKS	INTERCEPTIONS
09/14/14	at Minnesota	6.0	4
12/01/96	at San Diego	6.0	4
12/04/77	at Atlanta	8.0	4
11/29/64	at Houston	7.0	4



Since 2000, New England is 40-1 when a Patriot eclipses 100 yards rushing after Jonas Gray had his first career 100-yard rushing performance, gaining 201 yards at Indianapolis. The

only loss during the Bill Belichick era came at Miami on Dec. 20, 2004, when Corey Dillon rushed for 121 yards on 26 carries and the Patriots lost to the Dolphins, 29-28. Since then, New England is 27-0 with a 100-yard rusher.

#### GROUND CONTROL

The Patriots have rushed for 200 yards in a game two times in 2014 with 220-yards in the win vs. Cincinnati on Oct. 5 and 246 yards in the win at Indianapolis on Nov. 16. The Patriots are 65-7 all-time when rushing for 200 yards or more and are 12-0 under Bill Belihcick when rushing for 200 yards or more.

#### SEASON-HIGH OUTPUT

The Patriots scored a season-high 51 points vs. Chicago on Oct. 26, 2014. It is the seventh time the Patriots have scored at least 50 points in the last eight seasons (2007-14). In that span, no other team has more than three games with 50 points.

#### RED HOT IN THE RED ZONE

New England is enjoying success in the red zone this season. Entering Week 15, New England's offense is first in the NFL with 285 points scored (34 TDs, 16 FG) in their 54 trips to the red zone.





#### NOTES OF INTEREST

#### 2014 HONORS AND AWARDS

QB Tom Brady

- AFC Offensive Player of the Month (October) DE Chandler Jones
- AFC Defensive Player of the Week (Week 2) DL Chris Jones
- AFC Special Teams Player of the Week (Week 7) WR Julian Edelman
- AFC Special Teams Player of the Week (Week 9) RB Jonas Gray
- AFC Offensive Player of the Week (Week 11)

#### **BILL BELICHICK**

★ Bill Belichick (228) is in fifth place all time on the NFL wins list. He needs one more wins to tie Curly Lambeau (229) for fourth place.

★ Belichick (19) needs one more postseason victory to break a tie with Don Shula (19) for second place in postseason wins, behind Tom Landry (20) for most playoff wins by a head coach.

★ Belichick has five conference titles and needs one more to match Don Shula, who led his teams to six Super Bowls.

★ Belichick has led the Patriots to 14 consecutive winning records (2001-14), tied with Curly Lambeau (1934-47) for second all-time, behind 20 by Tom Landry (1966-85).

#### TOM BRADY

★ Tom Brady has 64 career 300-yard games and is third all-time for most 300 yard games and third among all active players. He is one of five players with at least 60 300-yard passing games.

★ Brady (4,343) reached 4,000 passing yards in 2013 for the sixth time in his career. He joins Dan Marino (6), Brett Favre (6), Drew Brees (8) and Peyton Manning (13) as the only players to have at least five seasons with 4,000 passing yards. Brady has 3,560 passing yards so far in 2014 and is on pace to finish with 4,382 yards passing.

★ Brady (158) led the Patriots to his 150th career regular-season win, joining Brett Favre (186) and Peyton Manning (177) as the only NFL quarterbacks with at least 150 career wins as a starter.

★ Brady is one of eight NFL quarterbacks with 200 career starts. His 155 wins in his first 200 starts is the most in NFL history. Peyton Manning is second with 136 wins in his first 200 starts.

#### JULIAN EDELMAN

★ Julian Edelman finished with 105 receptions in 2013 to join Wes Welker (2007-09, 11-12) and Troy Brown (2001) as the only Patriots players to reach 100 receptions in a season. Edelman averaged 6.4 receptions per game in 2013. Edelman leads the team with 85 receptions and needs to average five receptions in the final three games for his second straight 100-catch season ★ Edelman finished with 1,056 receiving yards in 2013 to become the 10th Patriots player to register a 1,000-yard season. He has 884 yards in 2014 and needs to average 39 yards in the final three games to reach 1000 yards. ★ Edelman returned a second quarter punt 84 yards for a touchdown vs. Denver Nov. 2 and now has a franchise-best four punt returns for a touchdown.

#### **ROB NINKOVICH**

 $\star$  Rob Ninkovich has 13 fumble recoveries since 2010, the most of any player in the NFL over that time. J.J. Watt is second with 11.

★ Ninkovich is the first Patriots player with back-to-back seasons with at least eight sacks [8 in 2012 and 8 in 2013] since Willie McGinest in 1995 [11] and 1996 [9½]. He is the only player to accomplish the feat during Belichick's tenure as head coach in New England. He leads the team with seven sacks in 2014.

#### STEPHEN GOSTKOWSKI

 $\star$  Stephen Gostkowski set the franchise record for most points in a season with 158 total points in 2013. He has 131 points after 13 games in 2014 and is on pace to finish with 161 points,

★ Gostkowski broke his own franchise record with 38 field goals in 2013. He originally set the record with 36 field goals in 2008. He has 29 field goals so far in 2014 and is on pace to finish with 36 field goals again in 2014.

#### PATRIOTS 2014 CAPTAINS

The Patriots 2014 team captains were elected by their teammates.

#### OFFENSE

★ QB Tom Brady and C Dan Connolly

#### DEFENSE

★ DL Vince Wilfork, LB Jerod Mayo and S Devin McCourty

#### SPECIAL TEAMS

★ Matthew Slater

Brady has been chosen as a captain for the 13th straight season. Wilfork is a captain for the seventh straight season, Mayo is in his sixth season serving as a captain. McCourty and Slater are captains for a fourth time, and Connolly is a captain for the first time.

#### AIRING IT OUT

The Patriots extended their streak to 47 straight home games with at least one touchdown pass in the win vs. Detroit, the longest streak in post-merger NFL history. The last time the Patriots did not have a touchdown pass in a home game was in a 33-10 loss vs. Pittsburgh on Nov. 30, 2008.

#### MOST CONSECUTIVE HOME GAMES WITH A TOUCHDOWN PASS SINCE 1970

Team	Gm	Start	End	Record			
New England Patriots	47	12/21/08	Current	44-3			
New Orleans Saints	45	10/18/09	Current	32-13			
Green Bay Packers	36	10/05/08	12/02/12	29-7			
Miami Dolphins	32	09/11/83	12/22/86	26-6			
Green Bay Packers	29	11/03/96	09/03/00	24-5			



Rob Gronkowski and Tom Brady have connected on 51 touchdown passes, for the second-most touchdown connections between a quarterback and a tight end in NFL history.

Quarterback	Tight End Team	nTD Connections	
Philip Rivers	Antonio Gates	San Diego	69
Tom Brady	Rob Gronkowski	New England	51
Drew Brees	Jimmy Graham	New Orleans	50
Drew Bledsoe	Ben Coates	New England	45
Peyton Manning	Dallas Clark	Indianapolis	44
Sonny Jurgensen	Jerry Smith	Washington	43
Dan Fouts	Kellen Winslow	San Diego	41
John Elway	Shannon Sharpe	Denver	41





#### **OFFENSIVE RESURGENCE**

The Patriots entered Week 5 with a 2-2 record and the 29th-ranked offense in the NFL that was averaging only 20.0 points per game. Since then, New England has gone 8-1, jumped 23 spots to the sixth-ranked offense in the league and averaged 30.8 points per game over that stretch.

#### **BOUNCE BACK PATS**

Since the beginning of 2003, the Patriots are 37-4 (.902) in regular-season games following a loss, including 10 straight wins following a defeat since 2012. The Patriots have dropped back-to-back regular season games just four times since 2003 (2006, 2009, 2011 and 2012). As a starter in his career, Tom Brady is 38-8 in games following a loss.

28

#### PATS TAME LIONS TOP-RANKED DEFENSE

The Patriots scored 34 points against a Lions defense which entered the game allowing an NFL-low 15.6 points per game. Prior to the Patriots-Lions game, the highest point total allowed by the Lions was 24 points to the Carolina Panthers on Sept. 14. Entering the game, Detroit also allowed an NFL-low 290.3 yards per game, and New England totaled 439 yards in the victory.

#### **DEFENSE STIFLES COLTS RUSH ATTACK**

The Patriots held Indianapolis (11/16) to just 19 yards rushing, tied for the fourth fewest in team history and the second lowest since Bill Belichick became head coach of the Patriots. The Patriots held Buffalo to 14 yards rushing on Dec. 11, 2005.

FEWST RUSHING YARDS ALLOWED IN A GAME/PATRIOTS

2 at San Diego, Dec. 17, 1961 14 vs. Kansas City, Oct. 11, 1998

14 at Buffalo, Dec. 11, 2005

#### <mark>19 at Indianapolis, Nov. 16, 2014</mark>

19 vs. Houston, Nov. 1, 1963 20 at Tennessee, Sept. 9, 2012 20 vs. Seattle, Dec. 4, 1998.

#### HALFTIME HELP

The Patriots have been very successful in the final two minutes of the first half in 2014. In 10 of the first 13 games this season, New England has scored in the final two minutes of the first half, including four field goals as time has expired. The Patriots have scored 66 points in the final two minutes of the first half in 2014, the most in the NFL.

#### 2014 PATRIOTS SCORING PLAYS IN THE FINAL TWO MINUTES OF THE FIRST HALF Date Opponent Time Remaining Scoring Play

	Date	Opponent	Time nemaining	<u>ocornig Flay</u>
	09/07	at Miami	:06	S. Gostkowski 45-yd FG
	09/14	at Minnesota	:09	Cha. Jones 58-yd return of blocked FG
	09/21	Oakland	:00	S. Gostkowski 21-yd FG
	10/05	Cincinnati	1:12	S. Gostkowski 48-yd FG
	10/05	Cincinnati	:09	S. Gostkowski 19-yd FG
	10/12	at Buffalo	1:43	S. Gostkowski 42-yd FG
	10/12	at Buffalo	:00	S. Gostkowski 53-yd FG
	10/16	N.Y. Jets	:00	S. Gostkowski 39-yd FG
	10/26	Chicago	1:52	R. Gronkowski 2-yard touchdown pass
	10/26	Chicago	1:07	B. LaFell 4-yard touchdown pass
	10/26	Chicago	0:55	R. Ninkovich 15 yd fumble return
	11/02	Denver	:08	S. Vreen 5-yard touchdown pass
	11/23	Detroit	;00;	S. Gostkowski 35-yd FG
ŝ	11/30	at Green Bay	1:09	B.LaFell 2-yard touchdown

#### SCORING FLURRY

The Patriots scored three touchdowns in a 57-second span during the final two minutes of the first half against Chicago on Oct. 26 to turn a 17-7 lead into a 38-7 cushion. It was the fastest three-touchdown flurry in the NFL since the Patriots had three touchdowns in 52 seconds against the New York Jets on Nov. 22, 2012. The Patriots are one of three teams to score three touchdowns in under a minute since the 1970 merger, and are the only team to have achieved the feat twice.

#### NFL TEAMS TO SCORE THREE TDS IN LESS THAN 1 MINUTE

2014 New England Patriots vs. Chicago Bears (10-26-14) 2012 New England Patriots at New York Jets (11-22-12) 2002 Seattle Seahawks vs. Minnesota Vikings (9-29-02) 1998 Atlanta Falcons vs. Carolina Panthers (10-4-98)

#### HOW THE PATRIOTS SCORED THREE TOUCHDOWNS IN 57 SECONDS:

★ Rob Gronkowski got the scoring started by hauling in a 2-yard touchdown pass from Tom Brady with 1:57 left in the first half to make the score 24-7 and cap off a 10-play, 80-yard drive.

★ After the Patriots defense forced a quick three-and-out, a 42-yard Julian Edelman punt return gave New England possession at the Chicago 9-yard line, and Brady found Brandon LaFell for a 9-yard touchdown on the next play to give the Patriots a 31-7 lead with 1:07 left in the first half.

★ On the Bears' first play following the LaFell touchdown, Zach Moore forced a Jay Cutler fumble that was recovered by Rob Ninkovich and returned for a 15-yard touchdown and a 38-7 Patriots lead with 55 seconds left in the first half.

#### HALF-CENTURY CLUB

The Patriots scored 51 points against the Bears (10/26), marking the 13th time in franchise history that they have broken the 50-point barrier. New England has topped 50 points eight times since 2007. The Patriots' franchise record for most points in a game is 59, achieved twice – on Nov. 18, 2012 against Indianapolis (59-24) and on Oct. 16, 2009 vs. Tennessee (59-0).

#### PILING UP THE RECEIVING YARDS

Rob Gronkowski and Brandon LaFell each broke the 100-yard receiving mark in the win vs. Chicago (10/26). It was the first time this season that the Patriots have had two 100-yard receivers and the 34th time in team history that the feat has occurred. The last time the Patriots had two 100-yard receivers in a game was on Dec. 15, 2013, at Miami, when Julian Edelman (139) and Danny Amendola (131) each broke the 100-yard mark.

## **RED HOT RED ZONE**

New England is enjoying success in the red zone this season. Entering Week 15, New England's offense is first in the NFL with 285 points scored (34 TDs, 16 FG) in their 54 trips to the red zone.

	NFL TEAM	OFFENSE	INSIDE TH	E 20
Team	Poss.	TD	FG	Pts.
New England	54	34	16	285
Denver	49	33	12	268
New Orleans	52	31	14	258
Miami	58	29	17	255
Baltimore	53	29	16	251



### **BILL BELICHICK**

#### WINNING SEASONS

Belichick (14 straight winning seasons) tied Curly Lambeau (14) for the second-most consecutive winning seasons all time, trailing only Tom Landry with 20.

#### MOVING ON UP

Belichick (228 overall career wins) needs one more victory to tie Curly Lambeau (229) for fourth place on the NFL's all-time list.

#### POSTSEASON SUCCESS

Belichick (19 playoff wins) needs one more playoff win as a head coach to break a tie with Don Shula (19) and move into a first-place tie with Tom Landry (20) for most postseason wins as a head coach.

#### SUPER STATUS

Bill Belichick needs to reach one more Super Bowl as a head coach to tie Don Shula for the most conference titles with six.

#### CAREER WINS

Bill Belichick now has 209 career regular-season wins, fifth all-time in NFL history.

HEAD COACH	CAREER WINS
Don Shula	328
George Halas	318
Tom Landry	250
Curly Lambeau	226
Bill Belichick	209

## TOM BRADY

#### TOUCHDOWN TOM

Brady currently is fifth all-time with 389 career touchdowns and is one of five NFL players with at least 380 career touchdown passes.

#### **300-YARD GAMES**

Brady is third all-time with 64 career 300-yard passing games. Drew Brees [84] and Peyton Manning (90) are the only quarterbacks in front of him.

#### **30 TD PASSES**

Brady reached 30 touchdowns passes in 2014 and is just the fourth player in NFL history with at least 30 or more touchdown passes in five seasons.

#### 4,000-YARD PASSING SEASON

If Brady reaches 4,000 passing yards in 2014, he will be just the third player in NFL history with at least seven 4,000-yard passing seasons. Brady has 3,560 yards so far in 2014 and is on pace to finish 4,382 passing yards.

#### PLAYER OF THE WEEK

Brady (24) needs three more AFC Offensive Player of the Week honors to tie Peyton Manning (27) for the most player of the week honors in NFL history.

#### LEAGUE LEADER

Brady has led the league in touchdown passes three times in his career and can tie Drew Brees, Len Dawson, Brett Favre, Johnny Unitas and Steve Young [4] for the most seasons leading the league in touchdown passes.

#### 42nd STRAIGHT W AT HOME VS. AFC

Tom Brady won his 42nd straight regular-season home game as a starting quarterback against an AFC opponent in the win vs. Denver (11/2). Brady is now 68-8 in his career as a starting quarterback against AFC teams at home. The last time Brady lost a home regular season game to an AFC opponent was on Nov. 12, 2006, when the Patriots lost to the New York Jets, 17-14.



## **STEPHEN GOSTKOWSKI**

#### NFL SCORING LEADER #1

Stephen Gostkowski has led the NFL in scoring in each of the last two seasons (2012-13). He can become just the fifth NFL player to lead the NFL in scoring in at least three consecutive seasons, joining Don Hutson (1940-44), and Gino Cappelletti (1963-66), Pat Harder (1947-49) and Paul Hornung (1959-61). Gostkowski leads the NFL with 131 total points.

#### NFL SCORING LEADER #2

If Stephen Gostkowski leads the NFL in scoring in 2014, he will join Don Hutson (5) and Gino Cappelletti (5) as the only NFL players to lead the NFL in scoring in at least four seasons. Gostkowski has led the NFL in scoring in 2008, 2012 and 2013.

#### KICKING INTO THE RECORD BOOKS

Gostkowski (1,154) needs five points to move past Adam Vinatieri (1,158) and become the Patriots all-time leading scorer.

#### PATRIOTS ALL-TIME LEADING SCORERS

1. Adam Vinatieri	1,158
2. Stephen Gostkowski	<mark>1,154</mark>
3. Gino Cappelletti	1,130
4. John Smith	692
5. Tony Franklin	442

## ROB GRONKOWSKI

#### CLOSING IN ON 1,0000

Gronkowski leads the Patriots with 997 yards receiving and needs three yards to reach 1,000 yards for the second time in his career. He had an NFL record of 1,327 yards in 2011.

#### ALL-TIME TDS

Gronkowski now has 53 total touchdowns (52 receiving and 1 rushing) and ranks second in team history to the 68 total touchdowns by Stanley Morgan.

## **END ZONE MILTIA** Gronkowski became the first tight end in NFL history to have three con-

Gronkowski became the first tight end in NFL history to have three consecutive 10-plus touchdown seasons (10 in 2010, 18 in 2011 and 11 in 2012). He became the first tight end in NFL history with four seasons of double-digit touchdowns when he scored his 10th touchdown in the win at San Diego (12/7).

<u>NFL TIGHT END</u>	DS WITH MOST 10-PLUS TOUCHDOWN SEASONS
Rob Gronkowski	4 (10 in 2010, 18 in 2011, 11 in 2012 and 10 in 2014)
Antonio Gates	3 (13 in 2004, 10 in 2005 and 10 in 2010 - 9 in 2014)
Tony Gonzalez	3 (11 in 1999, 10 in 2003 and 10 in 2008)
Dallas Clark	2
Vernon Davis	2
Jimmy Graham	2
Shannon Sharpe	2
Wesley Walls	2
Julius Thomas	2

#### 2 FAST 2 FIFTY

Rob Gronkowski reached 50 career touchdown receptions in his 59th NFL game vs. Denver on Nov. 2 to tie Randy Moss for the second-fastest player in NFL history to reach 50 touchdown receptions. Pro Football Hall of Famer Lance Alworth (54 games) is the only NFL player to reach the milestone in fewer games.

PLAYER	GAMES	TO REACH	50 TD RECEPTIONS
Lance Alworth		54	
Rob Gronkows	ski	59	
Randy Moss		59	
Jerry Rice		61	
Tommy McDo	nald	63	
Bob Hayes		66	

#### RECEPTIONS STREAK

Gronkowski enters this week with a streak of 63 consecutive regular-season games with a reception - every regular season game of his career since 2010. LONGEST CURRENT STREAKS OF CONSECUTIVE GAMES WITH A RECEP-TION BY TIGHT ENDS

100 Jason Witten (Dallas) 100 Owen Daniels (Houston/Baltimore) 94 Heath Miller (Pittsburgh) <mark>63 Rob Gronkowski</mark>

## What To Watch For

## TEAM

### SEEKING A SIXTH

The Patriots have won five straight AFC East titles. If they win the division for the sixth straight season in 2014, they will join the Los Angeles Rams (7-1973-79), Pittsburgh Steelers (6-1974-79) and the Minnesota Vikings (6-1973-78) as the only teams since the merger with at least six straight division titles.

#### MOST CONSECUTIVE DIVISION TITLES

Team	Division	Titles	Years
Los Angeles Rams	NFC West	7	1973-79
Pittsburgh Steelers	AFC Central	6	1974-79
Minnesota Vikings	NFC Central	6	1973-78
Dallas Cowboys	NFL Capitol/NFC East	6	1966-71
Cleveland Browns	American/Eastern Conf.	6	1950-55
New England Patriots	AFC East	5	2009-13
New England Patriots	AFC East	5	2003-07
Indianapolis Colts	AFC South	5	2003-07
Dallas Cowboys	NFC East	5	1992-96
San Francisco 49ers	NFC West	5	1986-90
Chicago Bears	NFC Central	5	1984-88
Oakland Raiders	AFC West	5	1972-76

#### **PRO BOWL BALLOTTING**

NFL Pro Bowl balloting has begun with fans voting to select players for the 2015 Pro Bowl. Voting is available online and on web-enabled mobile phones by going to www. NFL.com/probowl/ballot until Monday, Dec. 15. The Pro Bowl players will be announced on Tuesday, Dec. 23, on NFL Network's "Total Access." Players will be assigned to a team through the Pro Bowl Draft during the week lead-



ing up to the game, which will also air on NFL Network. The 2015 Pro Bowl will be played on Sun., Jan. 25, 2015 and televised live on ESPN at 8:00 p.m. ET from University of Phoenix Stadium in Glendale, Ariz., site of Super Bowl XLIX.

#### 2014 PRO BOWL - PATRIOTS PLAYER RANKINGS

The New England Patriots have 15 players in the top 10 in Pro Bowl votes in their respective positions, including K Stephen Gostkowski, Rob Gronkowski, Darrelle Revis and Matthew Slater, who lead the fan voting at their positions.

P Ryan Allen	(5th in Voting – 43,638)
QB Tom Brady	(4th in Voting – 461,043)
S Patrick Chung	(9th in Voting - 28,575)
FB James Develin	(6th in Voting – 58,660)
PR Julian Edelman	(7th in Voting – 40,248)
K Stephen Gostkowski	(1st in Voting – 122,438)
TE Rob Gronkowski	(1st in Voting – 302,878)
DE Chandler Jones	(9th in Voting – 64,547)
S Devin McCourty	(9th in Voting – 35,793)
DE Rob Ninkovich	(8th in Voting – 66,653)
CB Darrelle Revis	(1st in Voting – 142,876)
ST Matthew Slater	(1st in Voting – 63,126)
T Nate Solder	(10th in Voting – 59,815)
C Bryan Stork	(9th in Voting – 58,794)
DT Vince Wilfork	



#### PATRIOTS ARE MOST FREQUENT SUPER BOWL TEAM OVER LAST 30 YEARS

The Patriots have won seven conference championships since the 1985 season and have more conference titles than any other team over the last 30 years (since 1983). Additionally, the Patriots' six conference titles over the last 25 years are two more than the next closest team and New England's six conference championships in the last 20 years are also more than any other team. New England also has more conference titles over the last 15 years (5) than any other team and is tied with Pittsburgh (3) for the most conference titles over the last 10 years of any NFL team.

#### Most Conference Championships

in Last 7 Years (2007-2013) ່					
New England					
Pittsburgh					
N.Y. Giants					
8 Other Teams					
Most Conference Championships in Last 10 Years (2004-2013)					
New England					
Pittsburgh					

Pittsburgh	·									.3
Indianapolis										.2
N.Y. Giants										.2
Seattle										.2
8 Other Teams										. 1

## Most Conference Championships in Last 15 Years (1999-2013) New England 5 Pittsburgh 3 N.Y. Giants 3 Seattle 2 Indianapolis 2

#### Most Conference Championships

#### 

#### Most Conference Championships

in Last 25 Years (1989-2013)								
New England 6								
Buffalo								
N.Y. Giants								
Pittsburgh								
San Francisco								
Dallas								
Green Bay								

#### Most Conference Championships

in Last 30 Years (1984-2013)																			
																			. 7
																			.6
																			.5
).																			.5
																			.4
																			.4
																			.З
		•						•					•						.З
	• • • • •	••• ••• ••• ••• •••	· · · · · · · · · · · · · · · ·	· · · · · · · · · · · · · · · · · · ·	· · · · · · · · · · · · · · · · · · ·	· · · · · · · · · · · · · · · · · · ·	· · · · · · · · · · · · · · · · · · ·	· · · · · · · · · · · · · · · · · · ·	· · · · · · · · · · · · · · · · · · ·	· · · · · · · · · · · · · · · · · · ·	· · · · · · · · · · · · · · · · · · ·	· · · · · · · · · · · · · · · · · · ·	· · · · · · · · · · · · · · · · · · ·	· · · · · · · · · · · · · · · · · · ·	· · · · · · · · · · · · · · · · · · ·	· · · · · · · · · · · · · · · · · · ·	· · · · · · · · · · · · · · · · · · ·	· · · · · · · · · · · · · · · · · · ·	ars (1984-2013)

# וררבככ

#### WHAT HAVE YOU DONE FOR ME LATELY?

Since the 2011 season, the Patriots have maintained their spot atop the NFL in terms of regular season winning percentage and regular season points scored. Since the beginning of the 2011 season, the Patriots have the NFL's highest winning percentage and have scored the most points in the NFL. The Patriots also are tied for the NFL's second-highest winning percentage since 2013 and have scored the second-most points since 2012 and since 2013.

HIGHEST WINNING PERCENTAGE SINCE 2011										
TEAM	W	L	Т	PCT.	PF	PA				
New England	47	14	0	.770	1915	<u>1278</u>				
Green Bay	44	16	1	.730	1833	1427				
Denver	44	17	0	.721	1781	1371				
San Francisco	43	17	1	.713	1427	1042				
Seattle	40	21	0	.656	1472	1026				
Cincinnati	38	22	1	.631	1446	1237				
Baltimore	38	23	0	.623	1452	1217				
New Orleans	36	25	0	.590	1755	1456				

#### HIGHEST WINNING PERCENTAGE SINCE 2012

TEAM	W	L	Т	PCT.	PF	PA
Denver	36	9	0	.800	1472	981
New England	34	11	0	.756	1402	<u>936</u>
Seattle	33	12	0	.733	1151	711
Indianapolis	31	14	0	.689	1155	1030
San Francisco	30	14	1	.678	1047	813
Cincinnati	29	15	1	.656	1102	914
Green Bay	29	15	1	.656	1273	1068
Baltimore	26	19	0	.578	1074	951
Arizona	25	20	0	.556	904	919

#### HIGHEST WINNING PERCENTAGE SINCE 2013

TEAM	W	L	Т	PCT.	PF	PA
Denver	23	6	0	.793	991	692
New England	22	7	0	.759	845	<u>605</u>
Seattle	22	7	0	.759	739	466
Arizona	20	9	0	.690	654	562
Indianapolis	20	9	0	.690	798	643
Cincinnati	19	9	1	.672	711	594
San Francisco	19	10	0	.655	650	540
Philadelphia	19	10	0	.655	831	691
Green Bay	18	10	1	.638	840	732

#### MOST POINTS SCORED SINCE 2011

Team	Points
New England	<mark> 1915</mark>
Green Bay	1833
Denver	
New Orleans	
Dallas	
Philadelphia	
Detroit	
Atlanta	
Seattle	1472

#### MOST POINTS SCORED SINCE 2012

Team Denver	
New England	. 1402
Green Bay	
New Orleans.	
Indianapolis	
Seattle	
Philadelphia	.1111
	. 1102

#### MOST POINTS SCORED SINCE 2013

Team Denver															P	<b>oints</b> .991
New England																
Green Bay												,				.840
Philadelphia Indianapolis																
Dallas																
New Orleans. Pittsburgh																





## BY THE NUMBERS

Stephen Gostkowski executed a successful onside kick in a victory vs. Cleveland (12/8/13) for only the second time in team history. The first came when Jim Lee Hunt recovered a Gino Cappelletti kick at the end of the first half in a 26-10 win vs. the NY Jets (9/27/64.

The Patriots have gone three staright games without allowing a second half touchdown. The Patriots have allowed six total points in the second half in the ast three games.

Jonas Gray is the third player in NFL history to have at least 37 carries, 200 yards rushing and four rushing touchdowns in a single game, joining Mike Anderson of Denver in 2000 and Corey Dillon of Cincinnati in 1997. Gray gained 201 yards rushing on 37 carries with four touchdowns in the win at Indianapolis on Nov. 16.

The Patriots have three players who have brothers that also play in the NFL - Chandler Jones (Arthur Jones/Indianapolis), Devin McCourty (Jason McCourty/Tennessee) and Shane Vereen (Brock Vereen/Chicago).

The Patriots scored three touchdowns in a 57-second span vs. Chicago on Oct. 26. The Patriots are one of three teams to score three touchdowns in under a minute since the 1970 merger, and are the only team to have achieved the feat twice.

 $\underline{4}$ The Patriots scored 31 points in the second quarter of the 51-23 win vs. Chicago (10/26/14), marking the fourth time in team history that the team has scored 30 or more points in a quarter.

The number of consecutive home wins against AFC East opponents after a 27-25 win vs. NY Jets (10/16/13).

#### <u>34</u>

The number of consecutive home wins against AFC opponents in the regular season. The Patriots last home loss against the AFC was a 33-10 loss vs. Pittsburgh on Nov. 30, 2008.

#### <u>40-1</u>

Since 2000, the Patriots are 40-1 when a Patriots player eclipses 100 yards rushing. The only loss during the Bill Belichick era was on Dec. 20, 2004 in a 29-28 Miami win. Since then, the Patriots are 27-0 with a 100-yard rusher. **42-10** 

Since realignment in 2002, the Patriots have the best inter-conference record in the NFL.

#### <u>51</u>

Rob Gronkowski and Tom Brady have connected on 51 touchdown passes. It is the second-most connections between a quarterback and a tight end in NFL history.

#### <u>66</u>

In 10 of the first 13 games this season, New England has scored in the final two minutes of the first half, including four field goals as time has expired. The Patriots have scored 66 points in the final two minutes of the first half in 2014, the most in the NFL.

#### <u>73</u>

The Patriots have won 73 straight home games when leading at halftime, adding to their NFL record. The last time the Patriots lost at home after leading at halftime was on Dec. 24, 2000, vs. Miami when they lost 27-24 after leading 21-17 at halftime.

#### <u>500</u>

The Patriots have scored 401 points in 2014 and need to average 33 points in the final three games to reach 500. It would be the fifth season in team history with more than 500 points. The Patriots are the only team in NFL history to score 500 or more points in four seasons (2007-589, 2010-518, 2011-513 and 2012-557).

#### TOM BRADY BY THE NUMBERS

5 Brady is tied with John Elway as the only quarterback to lead his team to five conference titles. Brady needs to play in one more Super Bowl to match DL Mike Lodish for the most Super Bowls played. Lodish played in six (four with Buffalo and two with Denver).

## TOM BRADY BY THE NUMBERS (continued)

Brady tied an NFL record with his eighth start in a Conference Championship Game in 2013, joining Charlie Waters and Jack Reynolds.

The number of division championships by Tom Brady, the most division titles ever by a quarterback. Peyton Manning is second with 10.

<u>14</u> The longest streak of consecutive pass completions by Brady in a regular season game (Dec. 27, 2009 vs. Jacksonville).

<u>16</u> Brady set a Super Bowl record with 16 straight pass completions in Super Bowl XLVI vs. the New York Giants.

#### <u>42</u>

Tom Brady has won 42 straight regular season home games as a starting quarterback against AFC opponents. 44

The number of times Brady has led his team to victory following a fourth-quarter deficit or tie after overcoming a 14-13 deficit with 10 points in the win at San Diego.

#### <u>86.8</u>

Brady is 46-7 in his career in December and has the best win percentage in December for any quarterback since the merger in 1970.

#### <u>92.2</u>

The percent of quarterback keepers converted by Brady (94 of 102) for first downs (69-of-73 on third-and-2 or less and 25 of 29 on fourth-and-2 or less).

#### THE KRAFT ERA

#### <u>3</u>

The number of Super Bowl championships the Patriots have won since Robert Kraft purchased the team in 1994. That mark is the highest total in the NFL over that span.

#### <u>6</u>

The number of conference championships the Patriots have won since Robert Kraft purchased the team in 1994. That mark is the highest total in the NFL over that span. Pittsburgh is second with four conference titles since 1994.

#### <u>13</u>

The number of division championships won by the Patriots since Kraft purchased the team in 1994.

#### <u>15</u>

The number of playoff seasons earned by the Patriots in the 20 seasons since Robert Kraft purchased the team.

#### <u>33</u>

The number of playoff games the Patriots have appeared in since 1994, the most in the NFL. Green Bay has the second most with 29.

#### <u>224</u>

The number of consecutive home games that have been sold out, including all playoff and preseason games dating back to the 1994 season opener.

#### <u>248</u>

The number of games the Patriots have won since Robert Kraft purchased the franchise in 1994. Prior to Kraft's ownership, the team had won 225 total games in its entire history from 1960-93.

#### THE BELICHICK ERA

<u>4</u> Bill Belichick is the first coach to lead his team to four 500-point seasons (2007, 2010, 2011, 2012).

<u>5</u> Bill Belichick is fifth all-time in wins with 228. Curly Lambeau is fourth with 229 career wins.

<u>6</u> Bill Belichick (209) is one of six NFL coaches with at least 200 regular season wins.

Belichick has been a part of eight Super Bowls overall, including five as a head coach and three as an assistant coach.




## BILL BELICHICK News & Notes

#### 20<sup>TH</sup> SEASON AS HEAD COACH • 40<sup>TH</sup> NFL SEASON

Overall Record: 228-117 (.661) • Regular Season: 209-108 (.659) • Postseason: 19-9 (.679) With Patriots overall (2000-14): 191-72 (.726)

**Super Bowl Titles:** 5 (86, 90, 01, 03, 04) • **Conf. Titles:** 8 (86, 90, 96, 01, 03, 04, 07, 11) **Division Titles:** 18 (75, 78, 86, 89, 90, 96, 98, 01, 03, 04, 05, 06, 07, 09, 10, 11, 12, 13)



Bill Belichick is the only head coach in NFL history to win three Super Bowl titles in a four-year span. He has won more regular season games (123) and more games overall (136) during a 10-year stretch (2002-2011) than any other coach in NFL history. In the 2007 season, Belichick led the Patriots to the fourth undefeated and untied regular season in NFL history and the first since the NFL established a 16-game schedule in 1978. His 40 consecutive years as an NFL coach are second in NFL history to 42 by Pittsburgh defensive coordinator Dick LeBeau.



# BELICHCK

#### AMONG THE GREAT

Bill Belichick has recorded 228 career wins, which is fifth all-time in NFL history. Belichick owns a career winning percentage of .661, which is third all-time, behind George Halas (.682) and Don Shula (.667).

#### TOP WINNING PERCENTAGE AMONG HEAD COACHES WITH AT LEAST 160 WINS (INCL. POSTSEASON)

HEAD COACH	TEAM(S)	YEARS	W	L	T PCT.
George Halas	CHI	1920-29,33-41,46-55,58-67	324	151	31 .682
Don Shula	BAL/MIA	1963-95	347	173	6 .667
BILL BELICHICK	CLE/NE	1991-95,00-14	228	117	0.661
Curly Lambeau	GB/CHI/WAS	1921-53	229	134	22 .630
	anaantaan eeleuletu	ad using sument NEL sulss as unting	a tia an a	holfui	, holf less

NOTE: Winning percentage calculated using current NFL rules, counting a tie as a half-win, half-loss

#### MOVING ON UP

Bill Belichick is in fifth place on the NFL wins list with 227 career wins.

MOST WINS NFL COACHES									
HEAD COACH	TEAM(S)	YEARS	W	L	Т				
Don Shula	BAL/MIA	1963-95	347	173	6				
George Halas	CHI	1920-29, 33-41, 46-55, 58-67	324	151	31				
Tom Landry	DAL	1960-88	270	178	6				
Curly Lambeau	GB/CHI/WA	S1921-53	229	134	22				
BILL BELICHICK	CLE/NE	1991-95,00-14	228	117	0				
NOTE: Main and		and only a supervise NEL and a supervise		- In - Marchine In	- 16 1				

NOTE: Winning percentage calculated using current NFL rules, counting a tie as a half-win, half-loss.

#### A WINNING EXTENSION

Bill Belichick has led the Patriots to a winning record for 14 consecutive seasons (2001-2014). The only other NFL coach to have at least 10 consecutive winning seasons with one team since the 1970 merger was Tom Landry, who led the Dallas Cowboys to 16 consecutive winning seasons (1970-1985).

#### **BETTER THAN AVERAGE**

Bill Belichick has led the Patriots to 14 straight winning seasons (2001-2014). Belichick's 14 straight winning seasons are tied for second all-time with Curly Lambeau (1934-47), behind 20 by Tom Landry (1966-85).

#### MOST CONSECUTIVE SEASONS WITH A WINNING RECORD

HEAD COACH	TEAM	YEARS
Tom Landry	Dallas	20 - 1966-1985
Bill Belichick	New England	14 - 2001-2013
Curly Lambeau	Green Bay	14 - 1934-1947
Curly Lambeau	Green Bay	12 - 1921-1932
George Halas	Chicago	10 - 1933-1942
John Madden	Oakland	10 - 1969-1978

#### CAREER MILESTONE FOR BELICHICK

Belichick (209) reached 200 career regular-season wins with the victory over Minnesota (9/14/14) to become just the sixth NFL head coach to achieve that feat, joining Don Shula (328), George Halas (318), Tom Landry (250), Curly Lambeau (226) and Marty Schottenheimer (200).

#### NUMBER OF GAMES TO 200 WINS

282 Don Shula 288 George Halas 300 Curly Lambeau **306 Bill Belichick** 319 Tom Landry

327 Marty Schottenheimer

Head Coach	Teams	W-L-T (regular season)
Don Shula	Colts/Dolphins	328-156-6
George Halas	Bears	318-148-6
Tom Landry	Cowboys	250-162-6
Curly Lambeau	Packers/Cardinals/Red	skins 226-132-22
Bill Belichick	Browns/Patriots	209-108-0





#### MANNING ON BELICHICK

#### Peyton Manning on Bill Belichick

"Coach Belichick is the best coach that I've ever competed against. I think it's safe to say he'll go down as the greatest NFL coach of all-time. His teams are always well-coached, always well-disciplined, and you know it's going to be a 60-minute fight. To me, that speaks to his coaching."

#### ELITE COMPANY

Bill Belichick is one of nine NFL head coaches to win three or more championships since the league began postseason play in 1933, but the only one to win three in four years. Belichick joined an exclusive club in which each of the eight other members has been enshrined in the Pro Football Hall of Fame.

#### HEAD COACHES WITH THREE OR MORE NFL TITLES (Listed alphabetically) HEAD COACH CHAMPIONSHIP TEAM(S)

Bill Belichick
Paul Brown
Weeb Ewbank
Joe Gibbs
George Halas
Curly Lambeau
Vince Lombardi
Chuck Noll
Bill Walsh

Patriots (SB XXXVI, XXXVIII, XXXIX) Cleveland Browns (1950, 54, 55) Baltimore Colts, N.Y. Jets (1958, 59, SB III) Washington Redskins (SB XVII, XXII, XXVI) Chicago Bears (1921, 33, 40, 41, 46, 63) Green Bay Packers (1929, 30, 31, 36, 39, 44) Green Bay Packers (1961, 62, 65, SB I, II) Pittsburgh Steelers (SB IX, X, XIII, XIV) San Francisco 49ers (SB XVI, XIX, XXIII)

#### **BELICHICK'S PATRIOTS RENAISSANCE**

Once head coach Bill Belichick implemented his coaching design on the Patriots, his approach has given him the best record of any NFL head coach who has coached over 40 games since 2001 (including the postseason).

#### NFL COACHES' RECORDS SINCE 2001

_	
<u> </u>	PCT.
0	.753
0	.711
1	.706
1	.665
1	.648
0	.648
0	.632
0	.622
	0 1 1 1 0 0

#### ABOVE THE CENTURY MARK

Bill Belichick has an overall record of 228-117. He joins Don Shula and George Halas as the only coaches with 100 more wins than losses.

	MOST WINS NFL COACHES	
HEAD COACH	TEAM(S)	RECORD
Don Shula	BAL, MIA	347-173-6
George Halas	Chicago	324-151-31
Bill Belichick	CLE, NE	228-117-0

#### **500+ FOR THREE STRAIGHT YEARS**

Bill Belichick is the first head coach in NFL history to lead a team to three straight 500-point seasons (2010-2012). The Patriots are the first franchise in NFL history to score 500 or more points in four seasons (2007-589, 2010-518, 2011-513 and 2012-557). St. Louis is the only other team to have done it three times (1999-526, 2000-540, 2001-503).

#### SUPER SUCCESS

Bill Belichick is one of just four head coaches to win three Super Bowl championships and the only coach to win three Super Bowls in the post-1993 salary cap era.

MOST SUPER BOWL VICTORIES				
	HEAD COACH	TEAM	TITLES	SEASONS
	Chuck Noll	Pittsburgh	4	1974, 1975, 1978, 1979
	Bill Belichick	New England	3	2001, 2003, 2004
	Joe Gibbs	Washington	3	1982, 1987, 1991
	Bill Walsh	San Francisco	n 3	1981, 1984, 1988

NOTE: Sorted by most recent championship. Super Bowls have determined NFL champion since 1966.

#### PLAYOFF SUCCESS

MOST	PLAYOFF WINS BY AN NFL HEA	D СОАСН
HEAD COACH	TEAM(S)	WINS
	. Dallas Cowboys	20
Bill Belichick	Cleveland Browns, NE Patriots.	<mark>19</mark>
Don Shula	. Baltimore Colts, Miami Dolphins .	19
Joe Gibbs	. Washington Redskins	17
Chuck Noll	. Pittsburgh Steelers	16

#### 11 ON 11

Bill Belichick now has eleven 11-win seasons, including 10 with the Patriots. He moved out of a tie with Tom Landry for sole possession of second place, behind Don Shula, who had thirteen 11-win seasons.

#### NFL HEAD COACHES WITH THE MOST 11-WIN SEASONS

Don Shula	13
Bill Belichick	11
Tom Landry	10



# BILL BELICHICK

#### **POSTSEASON PROWESS**

BEST POSTSEASON RECORDS IN NFL HISTORY (minimum of 10 games)				
COACH	TEAM(S)	W	L	PCT.
Vince Lombardi	GB/WAS	9	1	.900
Tom Flores	Oakland	8	З	.727
Bill Walsh	San Francisco	10	4	.714
Joe Gibbs	Washington	17	7	.708
Jimmy Johnson	DAL/MIA	9	4	.692
John Harbaugh	Baltimore	9	4	.692
Bill Belichick	CLE/NE	19	9	.678

# MOST POSTSEASON GAMES AS A HEAD COACH HEAD COACH GAMES Tom Landry (Dallas) 36 Don Shula (Baltimore/Miami) 36

Bill Belichick (Cleveland/New England) 28

#### **3X COACH OF THE YEAR**

The Associated Press named Bill Belichick the NFL's Coach of the Year in 2010, the third time that Belichick earned the honor. He was also named Coach of the Year following the 2003 and 2007 seasons, joining Don Shula (4-time winner) and Chuck Knox as the only three-time winners.

#### **BELICHICK ADDED TO HIS RECORD IN 2014**

Bill Belichick has coached the Patriots to 12 straight seasons with 10 or more wins after reaching his 10th win of the 2014 season at San Diego (12/7/14), adding to his NFL record streak. In 2011, Belichick became the first coach in NFL history with nine straight seasons with at least 10 victories. George Seifert has the second most consecutive 10-win seasons with eight from 1989-1996 for San Francisco.

#### **DIVISION TITLES RECORD**

Bill Belichick's 11 division titles are tied with Don Shula for the most since the 1970 NFL merger. If the Patriots win this week, Belichick will have sole possession of most division championships since the AFL/NFL merger.

#### FIRST WITH 14 WINS IN 4 SEASONS

Bill Belichick guided the Patriots to an NFL-best 14-2 record in 2010, becoming the first head coach ever to win at least 14 regular-season games in four separate seasons. Only four other coaches — San Francisco's George Seifert (3), Washington's Joe Gibbs (2), Chicago's Mike Ditka (2) and Miami's Don Shula (2) — have more than one 14-win season.

#### EIGHT SB APPEARANCES ARE A RECORD

Belichick has been a part of eight Super Bowls during his coaching career, the most in NFL history.

#### MOST SUPER BOWL APPEARANCES AS A HEAD COACH OR ASSISTANT

HEAD COACH	SUPER BOWLS
Bill Belichick	8 (five as a head coach)
Dan Reeves	7 (four as a head coach)
Don Shula	6 (six as head coach)
Tom Landry	5 (five as a head coach)
Chuck Noll	5 (four as a head coach)
Marv Levy	5 (four as a head coach)

#### **GOOD IN DECEMBER**

Bill Belichick is 52-9 (.852) in December with New England, the best record in December among head coaches with one team in NFL history (min. 25 games). George Seifert is second (27-6, .818).

#### **8 CONFERENCE CHAMPIONSHIP GAMES**

Bill Belichick reached his eighth conference championship game as a head coach in 2013, second to the 10 by Tom Landry.

Head Coach	Conference Championships
Tom Landry	10
Bill Belichick	8
Don Shula	7
Chuck Noll	7
John Madden	6
Bill Cowher	6








### CAREER NOTES

Tom Brady has quarterbacked the Patriots to victories in 158 of his 204 career regular season starts, compiling a .775 winning percentage and giving him the best record of any quarterback in the Super Bowl era (since 1966). Brady's 155 career wins in his first 200 starts are the most in NFL history. Peyton Manning is second with 136 wins in his first 200 career starts.





### **RECORDING SUCCESS**

TOP WINNING PERCENTAGE IN SUPER BOWL ERA

(Since 1966, Minimum 50 Starts, Regular Season Only)						
PLAYER	TEAM(S)	YEARS	W	L	Т	PCT.
TOM BRADY	NE	2000-14	158	46	0	.775
Roger Staubach	DAL	1969-79	85	29	0	.746
Joe Montana	SF/KC	1979-94	117	47	0	.713

#### ACTIVE QUARTERBACKS WINNING PERCENTAGE Minimum 32 Starts (two full seasons), Regular Season Only

QUARTERBACK	TEAM(S)	W	L	Т	PCT.
TOM BRADY	NE	158	46	0	.775
Russell Wilson	SEA	33	12	0	.733
Peyton Manning	IND/DEN	177	76	0	.700
Andrew Luck	IND	31	14	0	.689
Aaron Rodgers	GB	68	32	0	.680
Ben Roethlisberger	PIT	103	52	0	.665
Joe Flacco	BAL	70	39	0	.642
Andy Dalton	CIN	38	22	1	.631
Matt Ryan	ATL	65	42	0	.607

### EIGHT AFC CHAMPIONSHIP GAME APPEARANCES

The Patriots secured their eighth conference championship appearance in the Tom Brady-Bill Belichick era (since 2001 with Brady starting at QB) in 2013. By omitting the season Brady missed due to injury in 2008, the Patriots have made eight title games in 12 seasons with Brady as the starter.

### FIVE 30-TD SEASONS

Brady has five 30-touchdown seasons overall. The only other Patriots quarterback to have a 30-touchdown season was Vito "Babe" Parilli in 1964 when he led the AFL with 31. Brady is the fourth quarterback in NFL history to have 30 or more touchdown passes in at least five seasons and the fifth quarterback in NFL history with three or more straight seasons with 30 or more touchdowns.

### MOST SEASONS WITH 30-PLUS

TOUCHDOWN PASSES		
Brett Favre9		
Peyton Manning9		
Drew Brees6		
TOM BRADY5		
Dan Marino4		
Aaron Rodgers4		
Kurt Warner		
Tony Romo		
Philip Rivers		

### THREE OR MORE STRAIGHT 30

IOUCHDOWN SEASONS		
Drew Brees		
Brett Favre 5 (1994-98)		
Peyton Manning5 (2009-10, 12-14)		
TOM BRADY 3 (2010-2012)		
Dan Marino		

### 300-YARD AVG. IN THREE SEASONS

Brady averaged 301.7 yards per game in 2012. Brady (300.4 in 2007 and 327.2 in 2011) joins Drew Brees as the first NFL players to average 300 yards per game in at least three seasons.

MOST SEASONS AVERAGING 300 OR MORE YARDS PER GAME • 4 Drew Brees (2013, 2012, 2011, 2008) • 3 Tom Brady (2012, 2011,

2007] • 2 Dan Fouts (1982, 1981)

### PILING UP THE WINS

Brady earned his 150th career win vs. Oakland (09/21/14) and is one of three NFL quarterbacks with at least 150 wins as a starter. MOST CAREER WINS AS A STARTER

#### (Reaular season onlv)

RK	NAME	<u></u> W	L	Т	PCT.
1.	Brett Favre	186	112	Ο	.624
2.	Peyton Manning	177	76	0	.700
З.	Tom Brady	158	46	0	.775
4.	John Elway	148	82	1	.643
5.	Dan Marino	147	93	Ο.	613
6.	Fran Tarkenton	124	109	6	.531
7.	Johnny Unitas	119	64	4	.647
8.	Joe Montana	117	47	0	.713
9.	Drew Brees	115	83	0	.581
10.	Terry Bradshaw	107	51	0	.677
11.	Ben Roethlisberger	103	51	0	.669
12.	Warren Moon	102	101	0	.510

### BRADY ONE OF SEVEN

### NFL RECORD FOR MOST PASSING YARDS PER GAME

PLAYER	TEAM	YARDS/GAME
Drew Brees		
Peyton Manning	IND/ DEN	
Kurt Warner	STL/ARI	
Aaron Rodgers	GB	
Tom Brady	NE	<mark>255.9</mark> 🗸
Matt Ryan	ATL	
Dan Marino	Miami	





### THREE 35-TD SEASONS

Brady is one of four NFL players to have at least 35 touchdown passes in three different seasons. Brady is on pace in 2014 to finish with 38 touchdowns.

QBS WITH THE MOST 35+ PASSING TOUCHDOWNS IN NFL HISTORY		
PLAYER	35+ TD SEASONS	
Peyton Manning	4 (49 in 2004, 37 in 2012, 55 in 2013, 36 in 2014)	
Tom Brady	3 (50 in 2007, 36 in 2010 and 39 in 2011)	
Brett Favre	3 (38 in 1995, 39 in 1996 and 35 in 1997)	
Drew Brees	3 (46 in 2011, 43 in 2012 and 39 in 2013)	

### ECLIPSING 3K

Brady reached 3,000 yards in 2014 and enters this week with 3,560 yards. for his 12th 3,000-yard season.

### NFL RECORD FOR MOST 3,000-YARD SEASONS

- 18 Brett Favre16 Peyton Manning
- 13 Dan Marino
- 12 John Elway
- 12 Drew Brees
- 12 Tom Brady

### SIXTH 4,000-YARD SEASON

Brady finished the 2013 season with 4,343 passing yards, marking the sixth time in his career that he has reached 4,000 passing yards. Brady has 3,560 passing yards through 13 games and is on pace to finish with 4,381 yards. ALL-TIME 4,000 YARD PASSING SEASONS

4,000	TAND FAJOING JLA
13	Peyton Manning
8	Drew Brees
6	Tom Brady
6	Dan Marino
6	Brett Favre
5	Philip Rivers
4	Warren Moon
4	Tony Romo
1	Aaron Rodgers

4 Aaron Rodgers

### 22 CAREER 4-TD GAMES

Brady has thrown four or more touchdowns in a game 22 times with  $1\overline{7}$  four-touchdown games, three five-touchdown games and two six-touchdown games. The Patriots are 21-1 when Brady throws four or more TD passes.

PLAYER	4+ TD GAMES
1. Peyton Manning	35
2. Drew Brees	26
3. Brett Favre	23
4. Tom Brady	<mark>22</mark>
5. Dan Marino	21
6. Johnny Unitas	17

MOST GAMES WITH 4+ TDS AND NO INTERCEPTION	JS
--	----

PLAYER	GAMES
1. Peyton Manning	18
2. Drew Brees	18
3. Tom Brady	17
4. Brett Favre	12

### SIX FOR SIX-PLUS

Brady has thrown six touchdowns in a game two times and is one of six NFL players to have thrown at least six touchdowns in a game two times. Brady threw six touchdowns at Miami (10/21/07) and vs. Tennessee (10/18/09).

NFL PLAYERS WITH AT LEAST TWO 6+TD GAMES				
PLAYER	6+ TD GAMES			
Peyton Manning	3 (2 6 TD games and 1 7 TD Game)			
George Blanda	2 games with 7 touchdowns			
Y.A. Tittle 2 [1 game with 7 and 1 with 6 TDs]				
Tom Brady	2 games with 6 touchdowns			
Charley Johnson	2 games with 6 touchdowns			
Ben Roethlisberger	2 games with 6 touchdowns			
Aaron Rodgers	2 games with 6 touchdowns			



### **50,000 YARDS**

Tom Brady (52,709) became the sixth NFL quarterback to reach 50,000 passing yards in the win vs. Cincinnati on Oct. 5, 2014. He moved past John Elway into fifth place all-time in the win vs. Denver on Nov. 2.

Player	Passing yards
1. Brett Favre	71,838
2. Peyton Manning	68,874
3. Dan Marino	61,361
4. Drew Brees	55,064
5. Tom Brady	52,709
6. John Elway	51,475
7. Warren Moon	49,325
8. Fran Tarkenton	47,003
9. Vinny Testaverde	46,233
10.Drew Bledsoe	44,611

### FRANCHISE LEADING PASSER

	PATRIOTS ALL-TIME LEADING PASSERS			
PLAYER	YEARS	ATT	COMP	YARDS
Tom Brady	2000-14	7.082	4,499	52,709
Drew Bledsoe	1993-01	4,518	2,544	29,657
Steve Grogan	1975-90	3,593	1,879	26,886

### MOST CAREER TOUCHDOWN PASSES

Brady is one of five NFL players with at least 380 career touchdowns. MOST CAREER TOUCHDOWN PASSES

	(regular season only) Bol	d indicates active players
RANK	NAME	TOUCHDOWNS
1.	Peyton Manning	527
2.	Brett Favre	508
3.	Dan Marino	420
4.	Drew Brees	391
5.	Tom Brady	<mark>389</mark>
6.	Fran Tarkenton	342
7.	John Elway	300
8.	Warren Moon	291
9.	Johnny Unitas	290
10.	Vinny Testaverde	275





### **BRADY RACKS UP PASSING YARDS**

Brady has 64 NFL games with 300 or more yards passing and the Patriots are 53-11 in those games. He is one of five players with 60 300-yard games. NFL QUARTERBACK 300-YARD GAMES (\*ACTIVE)

NEL GOANTENDAGK	JOO-TAND GAMILD [
PLAYER	300-YARD GAMES
Peyton Manning*	90
Drew Brees*	84
Tom Brady*	<mark>64</mark>
Dan Marino	63
Brett Favre	62
Kurt Warner	52
Dan Fouts	51
Warren Moon	49
Tony Romo*	45

Brady had a career-best 11 300-yard games in the 2011 season, tied for third in NFL history behind Drew Brees (13 in 2011) and Peyton Manning (12 in 2013).

### TOM BRADY'S RECORD AS A STARTER

	REG. SEASON	PLAYOFFS	TOTAL
Overall	158-46	18-8	176-54
Home:			101-16
Road:		6-5*	75-38
By Yardage Tota	l		
Less than 200:			38-15
200-299:			81-26
300 or more:			57-13
Other Records			
On Artificial Turf:			102-18
Temp Below 40:			
Thanksgiving or la	ater: 59-12		77-20
Leading at Halftir	ne: 121-14	13-4	134-18
Leading after 3 G	trs:130-8		142-11
Overtime:			
	00.0: 88-6 Bowls at neutral sites	8-0	

TOP QB HC SINCE	ME STA 1970 M					(RTS)
PLAYER	TEAM(S)	W	L	Т	PCT.	
Tom Brady	NE	101	16	0	.863	
Terry Bradshaw	PIT	75	14	0	.843	
John Elway	DEN	104	25	0	.806	

### **35 GAME-WINNING DRIVES**

Brady has 35 game-winning drives in the fourth quarter or overtime in the regular season.

MOST GAME WINNING DRIVES IN THE FOURTH QUARTER OR OVERTIME (Regular Season)

PLAYER	TEAMS	4TH QTR GAME-WINNING DRIVES
1. Peyton Manning	IND/DEN	50
2. Dan Marino	Miami	47
3. Brett Favre	GB/NYJ/MIN	43
4. John Elway	Denver	40
5t. Tom Brady	New England	<mark>35</mark>
5t. Warren Moon	HOU/MIN/SE	A/KC 35

			TIME F	REMAINI	NG	PAS	SING S	STAT	es in 1 ISTIC	S
DATE		OPP.	SCORE	IN REG.		CMP	YDS	TD	INT	FINAL
12/07/14	at	SD	13-14	15:00	8	7	112	1	0	23-14
12/08/13		CLE	3-19	15:00	20	16	142	2	0	27-26
12/01/13	at	HOU	21-24	15:00	12	8	87	0	0	34-31
11/24/13		DEN	21-24	15:00	19	12	100	1	0	(ot) 34-31
10/13/13		NO	23-27	1:13	5	7	70	1	Ō	30-27
09/08/13	at	BUF	20-21	4:31	7	7	36	Ó	Ō	23-21
10/21/12		NYJ	23-26	1:37	9	13	95	Ō	Ō	(ot) 29-26
09/30/12	at	BUF	21-21	15:00	7	4	78	2	Ō	52-28
01/22/12	uv	BAL*	16-20	15:00	6	3	20	Ō	1	23-20
12/24/11		MIA	17-17	15:00	11	8	120	Ō	Ó	27-24
10/16/11		DAL	13-16	5:13	9	11	87	1	0	20-16
12/19/10		GB	21-27	13:49	6	5	82	1	0	31-27
11/25/10	ot		24-24	15:00	5	5	86	2	0	45-24
10/17/10	at	BAL	10-20	14:53	24	16	156	1	1	(ot) 23-20
		BUF	13-24	5:32	13	10	112	2	0	25-24
09/14/09	- 1								-	
12/29/07		NYG	23-28	15:00	12	8	130	1	0	38-35
12/03/07	at	BAL	17-24	14:25	17	7	113	1	0	27-24
11/25/07		PHI	24-28	15:00	16	11	109	0	0	31-28
11/04/07		IND .	10-20	9:42	10	8	144	2	0	24-20
01/14/07	at	SD*	13-21	8:35	14	9	122	1	1	24-21
12/03/06		DET	13-21	13:07	15	14	101	0	0	28-21
11/26/06		CHI	10-10	14:46	7	6	98	1	0	17-13
09/10/06		BUF	14-17	15:00	6	3	58	0	1	19-17
11/13/05	at	MIA	15-16	2:53	2	2	76	1	0	23-16
10/30/05		BUF	7-16	10:07	4	4	69	0	0	21-16
10/09/05	at	ATL	28-28	3:52	2	2	17	0	0	31-28
39/25/05	at	PIT	10-13	14:19	12	12	167	0	0	23-20
02/06/05		PHI**	14-14	15:00	4	2	33	0	0	24-21
10/03/04	at	BUF	17-17	15:00	4	2	8	1	0	31-17
02/01/04		CAR**	29-29	1:08	5	4	47	0	0	32-29
01/10/04		TEN*	14-14	15:00	11	6	27	0	0	17-14
11/30/03	at	IND	31-31	10:21	6	3	31	1	0	38-34
11/23/03	at	HST	13-20	3:11	14	10	133	1	0	(ot) 23-20
11/03/03	at	DEN	23-26	2:51	4	5	58	1	0	30-26
10/19/03		MIA	13-13	15:00	10	7	147	1	0	(ot) 19-13
10/05/03		TEN	24-27	4:40	1	1	15	0	0	38-30
12/29/02		MIA	13-24	4:59	13	8	69	1	Ō	(ot) 27-24
11/10/02	at	CHI	19-30	5:16	14	9	116	2	Ō	33-30
09/22/02		KC	38-38	0:00	5	4	46	Ō	Ō	(ot) 41-38
02/03/02		STL**	17-17	1:21	8	5	53	Ō	0	20-17
01/19/02		OAK*	3-13	15:00	27	20	138	Ö	0	(ot) 16-13
12/16/01	at	BUF	6-9	5:57	13	9	116	Ö	0	(ot) 12-9
12/02/01		NYJ	14-16	15:00	7	6	56	0	0	17-16
10/14/01	đ٤	SD	16-26	8:48	18	13	130	1	0	(ot) 29-26
10/19/01		JU		0.40	10	10	100	1	U	

**BRADY'S COMEBACKS** Brady has engineered 44 career game-winning performances to lead his team

^-Statistics are from	the time noted until th	e end of the game * Divisional Playoffs ** Super Bowl
E	BRADY II	N POSTSEASON
NFL ALL-TIM	E LEADERS/PLAY	OFF VICTORIES AS STARTING QUARTERBACK
PLAYER	TEAM(S)	PLAYOFF WINS
Tom Brady	New England	18
Joe Montana	S.F./K.C.	16
Terry Bradshav	v Pittsburgh	14
John Elway	Denver	14
Brett Favre	GB/MIN	13
QBs WITH 3 0	R MORE SUPER	BOWL VICTORIES
PLAYER	TEAM	WINS
Terry Bradshav	v PIT	4
Joe Montana	SF	4
Trov Aikman	DAL	3

3

Tom Brady	NE	3
PLAYERS WIT	H MULTIPLE	SUPER BOWL MVP AWARDS
PLAYER	TEAM	MVPS
Joe Montana	SF	3.55
Terry Bradsha	N PIT	States 2 - 3
Tom Brady	NE	2
Bart Starr	GB	77925353553552 <u>2</u> 5555
Eli Manning	NYG	SSSS256.5SS2663





### LATE GAME WINNER

Brady now has six career games in which he threw a game-winning touchdown pass in the final minute of the game to turn a Patriots deficit into a Patriots win.

### <u>11/10/02 at Chicago\* W 33-30</u>

The Patriots trailed 30-25 when Brady threw a 20-yard touchdown to David Patten with 21 seconds left to give the Patriots a 33-30 win. \*-Champaign, III.

### 11/3/03 at Denver W 30-26

The Patriots trailed 26-23 when Brady threw an 18-yard touchdown to David Givens with 30 seconds left to give the Patriots a 30-26 win.

### <u>12/3/07 at Baltimore W 27-24</u>

The Patriots trailed 24-20 when Brady threw an 8-yard touchdown to Jabar Gaffney with 44 seconds left to give the Patriots a 27-24 win.

### <u>10/16/11 vs. Dallas W 20-16</u>

The Patriots trailed 16-13 when Brady threw an 8-yard touchdown pass to Aaron Hernandez with 22 seconds left to give the Patriots a 20-16 win.

### <u>10/13/13 vs. New Orleans W 30-27</u>

The Patriots trailed 27-23 when Brady threw a 17-yard touchdown pass to Kenbrell Thompkins with five seconds left to give the Patriots a 30-27 win.

### 12/08/13 vs. Cleveland W 27-26

The Patriots trailed 26-21 when Brady threw a 1-yard touchdown pass to Danny Amendola with 31 seconds left to give the Patriots a 27-26 win.

### **RECORD TITLE HOLDER**

Tom Brady earned his NFL record 11th division championship in 2013.			
QUARTERBACK CAREER DIVISION TITLES			
Tom Brady	11		
Peyton Manning	10		
Joe Montana	9		

### **12-WIN SEASONS**

Since entering the NFL in 2000, Tom Brady's teams have reached 12 regular-season wins in eight different seasons, second all-time, behind Peyton Manning.

STARTING Q	S WITH THE MOST 12-WIN REGULAR SEASONS IN NFL HISTORY
PLAYER	SEASONS

Peyton Manning	10
Tom Brady	8
Brett Favre	6
John Elway	4
Jim Kelly	4

### MOST WINS IN 200 STARTS

Brady has 155 career regular-season wins in his first 200 regular-season starts (155-45, .775). Brady has more wins than any other quarterback in his first 200 regular-season starts. Peyton Manning is second with 136 victories in his first 200 starts.

#### MOST WINS BY A STARTING QB THROUGH 200 REGULAR SEASON STARTS

Quarterback	Wins Through 200 Starts
Tom Brady	155
Peyton Manning	136
Dan Marino	125
John Elway	124

### SIXTH TO REACH 4,000 COMPLETIONS

Tom Brady (4,499) is one of six players in NFL history to reach 4,000 completions.

### MOST PASS COMPLETIONS IN NFL HISTORY

1. Brett Favre	6,300
2. Peyton Manning	5,864
3. Dan Marino	4,967
4. Drew Brees	4,854
5. Tom Brady	<mark>4,499</mark>
6. John Elway	4,123
7. Warren Moon	3,988

### THIRD FASTEST TO 4,000 COMPLETIONS

Tom Brady has now completed 4,499 passes over his career in the regular season, becoming just the sixth player (third fastest) in NFL history to achieve the feat.

### GAMES PLAYED TO 4,000 CAREER COMPLETIONS

Drew Brees	169
Peyton Manning	183
Tom Brady	187
Dan Marino	193
Brett Favre	196
John Elway	227

### BRADY HAS SIXTH-BEST QB RATING

PLAYER	YEARS	TEAM	RATING
Aaron Rodgers	2005-14	Green Bay	106.7
Peyton Manning	1998-14	IND/DEN	97.7
Tony Romo	2004-14	Dallas	96.9
Steve Young	1985-99	TB/SF	96.8
Philip Rivers	2004-14	San Diego	96.4
Tom Brady	2000-14	Patriots	96.0

### MOST TD THROWS COACH/QB TANDEM

Tom Brady has thrown 389 career touchdowns under head coach Bill Belichick, the most touchdowns among any head coach/starting quarterback tandem.

### BRADY BEATS EVERYBODY

Since the win vs. Denver on Nov. 2, no NFL team can claim a winning record against Tom Brady. Conversely, Peyton Manning has a losing record against five teams and Brett Favre had a losing record against seven teams in his career. Brady has a career .500 record against five teams and a winning regular-season record against 26 teams.

He is undefeated against eight teams – Atlanta (4-0), Chicago (4-0), Dallas (3-0), Detroit (4-0), Jacksonville (4-0), Minnesota (4-0), Philadelphia (3-0) and Tampa Bay (3-0). Brady is most successful against Buffalo, with a 23-2 career record and the non-divisional team he has beaten the most is Indianapolis (9-3).





### **NO PLACE LIKE HOME**

Tom Brady made his 100th home start against Chicago on Oct. 26. The win over Chicago gave Brady an 87-13 home record in his first 100 home starts, the best in NFL history since the merger among a quarterback with at least 50 starts.

BEST HOME REGULAR SEASON STARTING RECORDS
(MINIMUM 40 STARTS)

	· · · · · · · · · · · · · · · · · · ·
<u>Player</u>	Record
Tom Brady	89-13 (.873)
Terry Bradshaw	67-12 (.848)
Roger Staubach	49-10 (.831)
Aaron Rodgers	41-9 (.820)
John Elway	92-23 (.805)
Joe Flacco	43-11 (.796)

### BEST HOME REGULAR SEASON STARTING RECORD IN FIRST 100 STARTS Player Record

Tom Brady	87-13 (.870) in his first 100 starts at home
Brett Favre	82-18 (.820) in his first 100 starts at home
John Elway	77-23 (.770) in his first 100 starts at home
Peyton Manning	74-26 (.740) in his first 100 starts at home

### WINNINGEST COACH/QB TANDEM

Bill Belichick and Tom Brady have the best winning percentage among a head coach/starting quarterback tandem since the 1970 merger. The tandem's 158 wins are the most wins by any coach-QB tandem since the 1970 AFL-NFL merger.

### WINNINGEST COACH/QB TANDEMS SINCE 1970

(Regular Season	Only - by	winning	percentage)	

Quarterback/Head Coach	Team	W	L	Т	Pct.
Tom Brady/Bill Belichick	NE	158	46	0	.775
Ken Stabler/John Madden	OAK	60	19	1	.756
Jim McMahon/Mike Ditka	CHI	46	15	0	.754
Peyton Manning/Tony Dungy	IND	73	24	0	.753
WINNINGEST COACH/QB TANDEMS SINCE 1970					
(Regular Season Only - by victories)					
Quarterback/Head Coach	Team	W	L	Т	Pct.
Tom Brady/Bill Belichick	NE	158	46	0	.775
Dan Marino/Don Shula	MIA	116	68	0	.630
Terry Bradshaw/Chuck Noll	PIT	107	51	0	.601

### MOST STARTS UNDER ONE HC

Tom Brady made his 185th career start at Carolina on Nov. 18, 2013, all under Bill Belichick. It is the most starts by a quarterback under one head coach in NFL history. Brady surpassed Dan Marino, who had 184 career starts under head coach Don Shula. Brady now has 204 career starts under Belichick.

### NFL RECORD FOR ATTEMPTS BETWEEN INTS

Tom Brady attempted 358 consecutive regular season passes without an interception, a streak spanning from Oct. 17, 2010-Sept. 1, 2011. Brady eclipsed Bernie Kosar's record of 308 pass attempts on Dec. 26, 2010 at Buffalo.

MOST C	ONSECUTIVE PASS ATTEMPTS V	VITHOUT AN
358	Tom Brady (Patriots)	2010-11
308	Bernie Kosar (Cleveland)	1990-91
294	Bart Starr (Green Bay)	1964-65
279	Jeff George (IND/ATL)	1993-94
277	Rich Gannon (Oakland)	2001
271	Jason Campbell (Washingto	n) 2007-08

### 12 GAMES WITH 300 YARDS, 4 TDS & 0 INTS

Tom Brady had his 12th NFL game with 300 yards, four touchdowns and no interceptions vs. Chicago (10/26/14), second in NFL history to the 15 such games by Drew Brees.

### SECOND IN DISTINCT HONOR

Tom Brady has earned 24 AFC Player of the Week honors, second in NFL history Peyton Manning's 27 honors. Brady was named AFC Offensive Player of the Month for October in 2014. It was his seventh AFC Player of the Month honor, second to Manning's eight.

### CAREER PLAYER OF THE WEEK AWARDS

	ANCENTERIEN		100
Player	Career	Team I	POW Awards
Peyton Manning	1998-present	Colts/Broncos	27
Tom Brady	2000-present	Patriots	24
Dan Marino	1983-1999	Dolphins	18
Brett Favre	1991-2010	Packers, Jets, Vikin	gs 16
John Elway	1983-1998	Broncos	15

### **BRADY SHINES ON MONDAY NIGHT**

Brady has thrown 43 touchdown passes on Monday Night Football, the thirdmost in NFL history.

### CAREER TOUCHDOWN PASSES ON MONDAY NIGHT FOOTBALL

CAREER TOUCHDOWN PASSES ON WONDAT NIGHT FOUTBALL				
<u>Player</u>	TD Passes on MNF	Games		
Dan Marino	74	38		
Brett Favre	69	38		
Tom Brady	43	19		
Steve Young	42	25		
Peyton Manning	36	17		
Joe Montana	36	20		





### THREE TD; NO INT

Tom Brady is second in NFL history with 41 games with three or more touchdowns and no interceptions. The Patriots are 40-1 (.976) in such games.

### PLAYER MOST GAMES WITH 3+ TD PASSES AND 0 INT.

Peyton Manning	51
Tom Brady	41
Brett Favre	36
Drew Brees	34
Aaron Rodgers	30

### **GREAT WHEN IT'S LATE**

Tom Brady has the most wins of any starting quarterback in the final four games of the regular season since the 1970 merger.

QUARTERBACK	W-L RECORD	WIN PCT.
Philip Rivers	29-4	.879
Tom Brady	41-8	.837
Roger Staubach	24-6	.800
Joe Montana	35-12	.745
Steve McNair	28-10	.737

### 200 GAME CLUB

Tom Brady played in his 200th NFL game for the Patriots in the win vs. the N.Y. Jets (10/16) and is one of three Patriots with 200 games played.

<u>Player</u>	Games Played
Bruce Armstrong	212
Tom Brady	206
Julius Adams	206

### SECOND PATRIOT WITH 200 STARTS

Tom Brady (204) is the second New England Patriots player to start in at least 200 games. Patriots Hall of Fame OL Bruce Armstrong started in 212 games during his career.

### **ELITE COMPANY**

Tom Brady (204 starts in the regular season and 26 postseason starts) and Pro Football Hall of Famer Jerry Rice (284 regular season starts and 29 postseason starts) are the only NFL players with at least 200 regular-season starts and at least 25 postseason starts.

### MANNING ON BRADY

#### Peyton Manning on Tom Brady

"I think the one thing that jumps out about Tom is just his consistency. I feel like he's been a better player each year than he was the year before, and that, to me speaks to his work ethic in the offseason, his refusal to be complacent or satisfied. He always feels like he can step his game up one level higher, which in some if the seasons he's had you say, 'How can you get better than that?' But I think he has done that."

### STELLAR IN NOVEMBER

QUATERBACKS WITH THE BEST RECORDS IN NOVEMBER IN SUPER BOWL ERA (MIN. 20 STARTS)			
<u>Player</u>	Record in November	Win PCT.	
Daryle Lamonica	a 19-4-2	.826	
Tony Romo	26-6	.813	
Jim McMahon	18-5	.783	
Tom Brady	38-12	.760	
Joe Flacco	22-9	710	



### **BRADY GOES LONG**

2013 marked Tom Brady's third straight 4,000-yard season and the sixth of his career. Brady owns six of the eight 4,000-yard passing seasons in Patriots history. Brady is on pace for 4,381 passing yards in 2014.

### PATRIOTS TOP PASSING YARDS/SEASON

YARDS	PLAYER	YEAR
5,235	Tom Brady	2011
4,827	Tom Brady	2012
4,806	Tom Brady	2007
4,555	Drew Bledsoe	1994
4,398	Tom Brady	2009
4,343	Tom Brady	2013
4,110	Tom Brady	2005
4,086	Drew Bledsoe	1996







### BRADY THROWS FOR THIRD-HIGHEST TOTAL

Tom Brady threw for 432 yards vs. Pittsburgh (11/03/13), marking the fifth time in Brady's career that he has eclipsed the 400-yard mark, the third-highest single-game mark of his career.

### MOST PASSING YARDS IN A GAME IN PATRIOTS HISTORY

<u>Player</u>	Date	Орр	Att	Cmp	Yds	TD	Int
Tom Brady	9/12/11	MIA	48	32	517	4	1
Tom Brady	12/16/12	SF	65	36	443	1	2
Tom Brady	11/03/13	PITT	33	23	432	4	0
Drew Bledsoe	11/13/94	MIN	70	45	426	З	0
Drew Bledsoe	11/23/98	MIA	54	28	423	2	2
Tom Brady	9/18/11	SD	40	31	423	З	0

### **50-YARD DOUBLE DOWN**

Brady has thrown at least two 50-yard passes in the same game eight times in his career. His career best came in 2009 with three 50-yard strikes in one game.

### BRADY'S GAMES WITH AT LEAST TWO 50-YARD PASSES

### 10/9/05 @ Atlanta

- -55t (3Q) Bethel Johnson -51 (1Q) Deion Branch
- 1/14/06 @ Denver \*AFC Divisional Playoff Round
  - -73 (4Q) Deion Branch -51 (2Q) Andre' Davis

#### 12/31/06 @ Tennessee

-62t (3Q) Reche Caldwell -52 (1Q) Corey Dillon

### 12/9/07 vs. Pittsburgh

-63t (2Q) Randy Moss -56t (3Q) Jabar Gaffney >Flea-flicker w/R. Moss

### 11/15/09 @ Indianapolis

-63t (2Q) Randy Moss -55 (1Q) Randy Moss

### 12/06/09 @ Miami

-58t (1Q) Randy Moss -58 (2Q) Wes Welker -81t (3Q) Sam Aiken

11/22/12 @ NY Jets -83t (2Q) Shane Vereen -56t (2Q) Julian Edelman

#### 11/03/13 vs. Pittsburgh -57 (2Q) Danny Amendola -81t(4Q) Aaron Dobson

### THE BRADY SIX

Tom Brady was the seventh quarterback selected in the 2000 NFL Draft QUARTERBACKS TAKEN IN THE 2000 NFL DRAFT

Rd	Pick	Player	Taken By
1	18	Chad Pennington	NY Jets
3	65	Giovanni Carmazzi	San Francisco
3	75	Chris Redman	Baltimore
5	163	Tee Martin	Pittsburgh
6	168	Marc Bulger	New Orleans
6	183	Spergon Wynn	Cleveland
6	199	Tom Brady	New England

### **BRADY HANGS 50**

Brady and the Patriots knocked off Chicago, 51-23, on Oct 26, 2014, the seventh time that New England scored at least 50 points in a game started by Brady, moving past Pro Football Hall of Famer Len Dawson (6) for the most in NFL history.

Date	Opponent	Score
10/28/07	vs. Washington	52-7
11/18/07	at Buffalo	56-10
10/18/09	vs. Tennessee	59-0
9/30/12	at Buffalo	52-28
11/18/12	vs. Indianapolis	59-24
11/03/13	vs. Pittsburgh	55-31
10/26/14	vs. Chicago	51-23

### SPREADING THE WEALTH

Brady completed passes to 10 different receivers in the win at Buffalo (10/12/14). It was the 10th time in his career he has completed passes to 10 different receivers in a game and the first time since 12/8/13 vs. Cleveland.

### 300 IN A HALF

Brady had his fourth 300-yard half and his third 300-yard second half after throwing for 323 yards in the second half vs. Cleveland on Dec. 8, 2013.

YARDS	GAME	HALF
367	vs. San Francisco (12-16-12)	2nd half
345	vs. Tennessee (10-18-09)	1st half
323	vs. Cleveland (12-08-13)	2nd half
306	at Miami (9-12-11)	2nd half



## OFFENSIVE Notes



### WEARING TROY BROWN'S #80 JERSEY

When Danny Amendola joined the Patriots in the 2013 offseason, he was assigned jersey #80, the same number worn by Patriots' Hall of Famer Troy Brown, who finished his career as the team's all-time leading receiver and is punt returner.

Said Amendola on wearing Brown's jersey #80: "I talked to (Troy Brown) a little bit before I came here. I told him he's one of the greatest ever, and it's an honor to wear No. 80. I'm going to try to represent it the best I can."



### **BETTER THAN AVERAGE**

RB Brandon Bolden's 8.6-yard average at Buffalo (9/30/12) is tied for the third highest ever in a single game for the Patriots among running backs with at least 15 rushing attempts. Bolden earned the FedEx Ground Player of the Week for his performance.

#### HIGHEST RUSHING AVERAGE/SINGLE GAME (MIN: 15 RUSHING ATTEMPTS)

]

### FOOTBALL FAMILY TRADITION

Bolden's grandfather, Frank Pitts, played 10 years in the NFL (1965-74) as a receiver for Kansas City, Cleveland and Oakland. He was with Kansas City for two Super Bowls, losing Super Bowl I and winning Super Bowl IV. Said Bolden about his grandfather, "I remember being 6 years old, him popping in a highlight film of Super Bowl I and IV. I've seen that tape at least 500 times."



### CONNOLLY SETS NFL RECORD

Dan Connolly was named AFC Special Teams Player of the Week after he returned a kickoff 71 yards to the 4-yard line in the second quarter of the Patriots win vs. Green Bay (12/19/10) According to the Elias Sports Bureau, it is the longest kickoff return by an offensive lineman in NFL history. The run by Connolly topped the 48-yard touchdown return by Atlanta's Mal Snider in 1969. Previously, the longest kickoff return for a Patriots offensive lineman was a 27-yard return by G Stephen Neal vs. Pittsburgh (11/30/08). Connolly's previous best was a 16-yard return vs. Miami (11/8/09).



### IVY LEAGUE JOURNEY

An lvy League defensive lineman standout at Brown, James Develin graduated in 2010 with a degree in chemical engineering and began lining up interviews with companies he felt might be best suited for the technical skills. However, Develin wanted to give football one last shot, and play in the NFL.


"Football is something that is not around your entire life," Develin told *The Boston Globe.* "I knew if I didn't give it my best shot to play football as a career, that I'd always regret it." Develin made the most of his opportunity by switching positions to fullback. Following stints in the Arena Football League and the now defunct United Football League, Develin caught on with the Cincinnati Bengals practice squad and eventually worked his way to the Patriots 53-man roster full-time in 2013.





### RECORD RETURNER

WR Julian Edelman set a franchise record with his fourth career punt returned for a touchdown when he returned a punt 84 yards for a touchdown vs. Denver on Nov. 2. He set a franchise record with a 94-yard punt return touchdown vs. Miami (1/2/11). The previous longest punt return was an 89-yard touchdown return by Mike Haynes vs. Buffalo (11/7/76). He also returned punts for touchdowns vs. Kansas City (11/21/11 - 72 yards) and vs. Indianapolis (11/18/12 - 68 yards). Edelman is now tied for second-most punt return touchdowns in the NFL since 2010.



#### <u>Most Punt Return Touchdowns/Patriots Career</u> **4 Julian Edelman**

3 Troy Brown 3 Irving Fryar 2 Mike Haynes

### MOST PUNT RETURN TOUCHDOWNS IN THE

NFL SINCE 2010			
Devin Hester	CHI/ATL	7	
Julian Edelman	NE	4	
Patrick Peterson	ARZ	4	
Ted Ginn, Jr.	SF/CAR/ARZ	З	
Dexter McCluster	TEN	3	
Leodis McKelvin	BUF	3	
Darren Sproles	SD/NO/PHI	3	

### NOT YOUR AVERAGE RETURNER

Edelman has returned 129 punts for 1,594 yards during his career and is first in team history and tied for fourth in NFL history with a 12.4 average. Edelman has a 12.6 punt return average in 2014, third in the NFL and first in the AFC.

### HIGHEST PUNT RETURN AVERAGE, PATRIOTS CAREER

(20 Returns)			
<u>Player</u>	Punt Rt Avg.	Year	
Julian Edelman	12.4	2009-14 (129-1,594)	
Mack Herron	12.0	1973-75 (74-888)	
Carl Garrett	11.3	1969-72 (43-487)	
Wes Welker	10.4	2007-12 (114-1,185)	
HIGHEST PUN	<b>FRETURN AVER</b>	GE IN THE NFL	
(75 Returns)			
Player	Punt Rt Avg.	Year	
George McAfee (Chicago)	12.8 (112-1,43	1) (1940-41, 1945-1950)	
Jack Christiansen (Detroit)	12.8 (85-1,084	) (1951-58)	
Claude Gibson (SD/OAK)	12.6 (110-1,38	1) (1961-65)	
Julian Edelman (NE)	12.4 (129-1,59	14) (2009-présent)	
Devin Hester (Chicago/Atlanta)	12.4 (279-3,47	2) (2006-present)	
Bill Dudley (PITT/DEN/WAS)	12.2 (124-1,51	5) (1942-53)	
Rick Upchurch (DEN)	12.1 (248-3,00	8) (1975-83)	
Desmond Howard (WAS/JAC/GB/OAK/DE	1) 11.9 (244-2,89	5) (1992-2002)	
Billy Johnson (HOU/ATL/WAS	11.8 (282-3,31	7) (1974-88)	
		ACT TO THE TO BE TO BE THE STORE	

### ANOTHER TEAM RECORD

Edelman had a 47-yard run in the fourth quarter vs. Indianapolis (11/18/12). It is the longest run ever by a Patriots receiver, topping Troy Brown's 35-yard run vs. Tampa Bay on (9/3/00).

### FROM STANDOUT QB TO WR

Edelman began his college football career with a year at the College of San Mateo (Calif.) before transferring to Kent State where as a senior he completed 56 percent of his passes (153 of 275 passes for 1,820 yards) with 13 touchdowns. He was also the leading rusher, gaining 1,551 yards on 215 attempts (an average of 7.5 yards per carry) and scoring 13 touchdowns. His offensive numbers broke Kent State's single-season record for total offense set by Joshua Cribbs in 2003. Said head coach Bill Belichick on the versatility of Edelman: "He played the quarterback position in college at Kent State and all the positions really that he's played in the NFL – covering kicks, returning kicks, slot receiver, outside receiver, slot defender – he didn't do any of those things in college. I think that really speaks to his versatility and how much he's grown as a player and how many things he's learned how to do that he really didn't have much experience with in college. I'd say that's pretty unusual, especially to be as competent in them as he is."

### **RETURNS PILING UP**

Julian Edelman is in fourth place in team history with 129 punt returns.

### MOST PUNT RETURNS IN PATRIOTS HISTORY

NOOT FORT ALTONIO IN FATHOTO HIGTO		
Player	Punt Returns	
1. Troy Brown	252	
2. Irving Fryar	206	
3. David Meggett	142	
4. Julian Edelman	<mark>129</mark>	
5. Wes Welker	114	
6. Mike Haynes	111	

Edelman is in third place in team history with 1,594 punt return yards.

### MOST PUNT RETURN YARDS IN PATRIOTS HISTORY





### BEST PUNT RETURN AVERAGE IN A SEASON

Edelman has the two best punt return averages in a single season in New England history. In 2010, Edelman led the AFC and finished second in the NFL with a 15.3 punt return average. Chicago's Devin Hester led the NFL with a 17.1-yard average. He is currently third in the NFL to Devin Hester (15.4) and Darren Sproles (14.1) in 2014 with a 12.6 average.

### PATRIOTS BEST PUNT RETURN AVERAGE/SEASON

(MIN. 15 RETURNS)		
PLAYER	PR AVG.	YEAR
Julian Edelman	15.5	2012
Julian Edelman	15.3	2010
Mack Herron	14.8	1974
Troy Brown	14.2	2001

### **EDELMAN'S BIG RETURN**

Julian Edelman had an 84-yard punt return for a touchdown in the second quarter vs. Denver on Nov. 2, 2014. It was Edelman's 13th career punt return of 30 yards or more.

### MOST 30-YARD PUNT RETURNS IN PATRIOTS HISTORY

<u>Player</u>	30-yard returns
Troy Brown	14
<mark>Julian Edelman</mark>	13
Irving Fryar	13
Mike Haynes	13

### EDELMAN TAKES HIS FATHER'S ADVICE

If there is one thing Julian Edelman has never lacked, it's athletic ability. A dual-threat quarterback at Kent State and former baseball standout in high school, Edelman once wowed Toronto Blue Jays players with his impressive footwork while fielding ground balls in an appearance at batting practice in 2011.

This natural ability may have been overlooked by NFL scouts, who let him fall to the Patriots in the seventh round of the 2009 NFL Draft. Edelman remains focused on the lessons his father, Frank Edelman, taught him at a young age. "I'm still constantly trying to learn," Edelman told the *Boston Herald*. "My dad always put it in my head, when you're green, you're growing, when you're ripe, you're lost. When you're done learning, you're done."

### EDELMAN VERY RECEPTIVE

Julian Edelman has 190 receptions over the last two seasons (2013-14), the second most in the NFL over that time frame.

Player	Receptions
Antonio Brown (Pittsburgh)	215
Julian Edelman (Patriots)	<mark>190</mark>
Demaryius Thomas (Denver)	182
Andre Johnson (Houston	178

### EDELMAN ECLIPSES 1,000-YARDS

Edelman finished the 2013 season with 1,056 receiving yards to become the 10th Patriots player to register a 1,000-yard season.

1,000-YARD RECEIVING SEASONS IN PATRIOTS HIST			
Player	Yards	Season	
Wes Welker	1,569	2011	
Randy Moss	1,493	2007	
Stanley Morgan	1,491	1986	
Wes Welker	1,354	2012	
Wes Welker	1,348	2009	
Rob Gronkowski	1,327	2011	
Randy Moss	1,264	2009	
Troy Brown	1,199	2001	
Wes Welker	1,175	2007	
Ben Coates	1,174	1994	
Wes Welker	1,165	2008	
Terry Glenn	1,147	1999	
Terry Glenn	1,132	1996	
Julian Edelman	1,056	2013	
Stanley Morgan	1,029	1981	
Irving Fryar	1,014	1991	
Harold Jackson	1,013	1979	
Randy Moss	1,008	2008	
Stanley Morgan	1,002	1979	

### EDELMAN HITS THE CENTURY MARK

Edelman finished the 2013 season fourth in the NFL with 105 receptions to join Wes Welker (2007-09, 11-12) and Troy Brown (2001) as the only Patriots to reach 100 receptions in a season. Edelman averaged 6.4 receptions per game in 2013.

PATRIOTS PLAYERS WITH 100 RECEPTIONS		
Player	Receptions	Season
Wes Welker	123	2009
Wes Welker	122	2011
Wes Welker	118	2012
Wes Welker	112	2007
Wes Welker	111	2008
Julian Edelman	105	2013
Troy Brown	101	2001



### **GAROPPOLO FIRSTS**

Jimmy Garoppolo saw his first game action at Kansas City (9/29/14) and engineered a 7-play, 81-yard drive that included a 37-yard pass to WR Brandon LaFell before he culminated the drive with a 13-yard touchdown pass to TE Rob Gronkowski.





### **GRAY MATTERS**

RB Jonas Gray set a team record with four rushing touchdowns at Indianapolis (11/16), his first touchdowns of his career, in his second NFL start. LeGarrette Blount set a Patriots postseason record with four rushing touchdowns vs. Indianapolis in the 2013 AFC Divisional Playoff game.

### Most Rushing TDs in a regular Season Game/Patriots

### 4 Jonas Gray at Indianapolis, Nov. 16, 2014

- 3 Corey Dillon vs. Detroit, Dec. 3, 2006
- 3 Curtis Martin vs. Miami, Nov. 3, 1996
- 3 Mosi Tatupu at LA Rams, Dec. 11, 1983
- 3 Tony Collins vs. NY Jets, Sept. 18, 1983
- 3 Sam Cunningham at Buffalo, Oct. 20, 1974

Additionally, Gray tied the team record for most overall TDs in a single game in team history.

### Most Touchdowns in a Game/Patriots History

4 Jonas Gray at Indianapolis, Nov. 16, 2014 (4-rush)

- 4 Randy Moss at Buffalo, Nov. 18, 2007 (4-receiving)
- 3 25 times in team history

### GRAY CAREER DAY

Gray had his first 100-yard day in the NFL after gaining 201 yards on 37 carries for a 5.4-yard average at Indianapolis (11/16). He had 14 carries for 100 yards and two touchdowns in the first half alone. Gray is the third Patriots player to reach 200 yards rushing in a game.

### MOST RUSHING YARDS IN A GAME/PATRIOTS

212 Tony Collins vs. NY Jets, Sept. 18, 1983

- 208 Jim Nance vs. Oakland, Oct. 30, 1966
- 201 Jonas Gray at Indianapolis, Nov. 16, 2014

### 199 Curtis Martin vs. NY Jets, Sept. 14, 1997

- 196 Robert Edwards at St. Louis, Dec. 13, 1998
- 189 LeGarrette Blount vs. Buffalo, Dec. 29, 2013
- 185 Jim Nancy vs. Buffalo, Sept. 24, 1967
- 177 Don Calhoun vs. Denver, Nov. 28, 1976

### **GRAY IN THE (END) ZONE**

RB Jonas Gray capped an 11-play, 89-yard drive with his first NFL touchdown on a 4-yard run on the Patriots first offensive drive of the game at Indianapolis (11/16). He scored his second touchdown on a 2-yard run in the second quarter. He scored his third touchdown on a 2-yard run in the third quarter and added his fourth touchdown on a 1-yard run in the fourth quarter.

### **100 YARDS IN EACH HALF**

Jonas Gray became the first Patriots player to ever have at least 100 yards rushing in each half at Indianapolis (11/21). He gained 100 yards in the first half and 101 yards in the second half. The Patriots have had two other players with 200 yard games - Tony Collins 212 (128 first half, 84 second half) on Sept. 18, 1983 vs. NY Jets and Jim Nance 208 (159 first half, 49 second half) on Oct. 30, 1966 vs. Oakland.

### **GRAY MAKES HISTORY**

Jonas Gray is the first NFL player to score his first four career rushing touchdowns in one game since Herb Henderson of the Evansville Crimson Giants in 1921.

### **MOVING THE CHAINS**

Jonas Gray had 15 rushing first downs at Indianapolis (11/21) to tie an NFL single-game record. Corey Dillon in 1997 with Cincinnati and Edgerrin James in 2000 with Indianapolis also had 15 rushing first downs in a game. Gray set the Patriots team mark, besting 10 rushing first downs by Curtis Martin (two times) and Stevan Ridley (two times).



### **RECEIVING YARDS RECORD**


Rob Gronkowski finished the 2011 season with 1,327 receiving yards, surpassing San Diego's Kellen Winslow's 1980 record of 1,290 receiving yards for most receiving yards in a season by a tight end.

### MOST RECEIVING YARDS BY TIGHT END IN THE NFL

<u>Player</u>	Yards	Year
Rob Gronkowski	1,327	2011
Jimmy Graham (NO)	1,310	2011
Kellen Winslow (SD)	1,290	1980
Tony Gonzalez (KC)	1,258	2004
Todd Christensen (Rai	iders)1,247	1983
Jimmy Graham (NO)	1,215	2013
Jackie Smith (STL)	1,205	1967
Tony Gonzalez (KC)	1,203	2000
Pete Retzlaff (PHI)	1,190	1965
Ben Coates (NE)	1,174	1994

MOST RECEIVING YARDS BY A PATRIOTS TIGHT END

Player	Yards	Year	
Rob Gronkowski	1,327	2011	
Ben Coates	1,174	1994	
Ben Coates	915	1995	
Aaron Hernandez	910	2011	
Marv Cook	808	1991	
Don Hasselbeck	808	1981	
MOST RECEPTIONS BY A PATRIOTS TIGHT END			
<u>Player</u>	Yards	Year	
Ben Coates	96	1994	
Rob Gronkowski	90	2011	
Ben Coates	84	1995	
Marv Cook	82	1991	
Aaron Hernandez	79	2011	





### BRADY TO GRONK ON REPEAT

### THE MOST TD CONNECTIONS BETWEEN A QB AND A TE IN NFL HISTORY

Quarterback	Tight End	Team	TD Connections
Phillip Rivers	Antonio Gates	San Diego	69
Tom Brady	Rob Gronkowski	New Englan	id 51
Drew Brees	Jimmy Graham	New Orlean	s 50
Drew Bledsoe	Ben Coates	New Englan	d 45
Peyton Manning	Dallas Clark	Indianapolis	44
Sonny Jurgensen	Jerry Smith	Washington	43
Dan Fouts	Kellen Winslow	San Diego	41
John Elway	Shannon Sharpe	Denver	41

### SPECIAL CONNECTION

Rob Gronkowski and Tom Brady have connected on 51 touchdown passes, for the most touchdown connections in Patriots history.

### THE MOST TD CONNECTIONS IN PATRIOTS HISTORY

<u>Quarterback</u>	Player	TD Connections
Tom Brady	Rob Gronkowski	<mark>51</mark>
Drew Bledsoe	Ben Coates	45
Tom Brady	Randy Moss	39
Steve Grogan	Stanley Morgan	39

### GRONKOWSKI IS STREAKING

Gronkowski has caught at least one pass in all 63 regular season-games that he has played in his career. The only game that Gronkowski has played in at the NFL level where he did not have at least one reception was the 2012 AFC Divisional Playoff game vs. Houston when he left the game in the first quarter with an injury.

### LONGEST CURRENT STREAKS OF CONSECUTIVE GAMES WITH A RECEPTION BY TIGHT ENDS

100 Jason Witten (Dallas) 100 Owen Daniels (Houston/Baltimore) 94 Heath Miller (Pittsburgh)

### 63 Rob Gronkowski (New England)

### TIGHT END TD RECORD I

Gronkowski set an NFL record for most touchdowns by a tight end with 18 overall touchdowns in 2011 (17 receiving and 1 rushing). In addition to his 17 touchdown receptions, Gronkowski scored on a lateral in the third quarter vs. Indianapolis (12/4/11), credited as his first career rushing play.

### MOST TOTAL TDs BY A TIGHT END IN A SINGLE NFL SEASON

18	Rob Gronkowski	NE	2011 (17 pass, 1 rush
16	Jimmy Graham	NO	2013 (16 pass)
13	Vernon Davis	SF	2013 (13 pass)
13	Vernon Davis	SF	2009 (13 pass)
13	Antonio Gates	SD	2004 (13 pass)
MO	ST TD RECEPTIONS BY	A TIGHT	END IN A SINGLE NFL SEASO
17	Rob Gronkowski	NE	2011
<b>17</b> 16	<b>Rob Gronkowski</b> Jimmy Graham	NE NO	<mark>2011</mark> 2013
16	Jimmy Graham	NO	2013
16 13	Jimmy Graham Vernon Davis	NO SF	2013 2013

### FIRST TIGHT END TO SCORE A RUSH TD

Gronkowski scored a 2-yard touchdown on a lateral from Tom Brady in the third quarter vs. Indianapolis (12/4/11), becoming the first tight end in Patriots history to score a rushing touchdown. Gronkowski is the first NFL tight end to score a rushing touchdown since Tennessee's Bo Scaife had a 31-yard scoring run against Baltimore on Nov. 12, 2006. He is the first tight end since the 1970 merger to have two receiving touchdowns and a rushing touchdown in the same game.

### DIVIDE AND GRONK-ER

Rob Gronkowski now has 53 career touchdowns overall (52 receiving, 1 rushing), which ranks second in team history to the 68 total touchdowns by Stanley Morgan. He now stands alone with the most TDs by a Patriots tight end.

### MOST CAREER TOUCHDOWNS BY A PATRIOTS PLAYER

<u>Player</u>	<b>Touchdowns</b>
1. Stanley Morgan	68
2. Rob Gronkowski	53
3. Ben Coates	50
4. Randy Moss	50
5. Sam Cunningham	า 49
6. Jim Nance	46
<ol><li>Tony Collins</li></ol>	44
,	

### MOST TOUCHDOWN RECEPTIONS BY A PATRIOTS PLAYER

<u>Player</u>	Touchdowns
1. Stanley Morgan	67
2. Rob Gronkowski	52
2. Ben Coates	50
2. Randy Moss	50

### MOST RECEIVING TOUCHDOWNS BY A PATRIOTS TIGHT END

<u>Player</u>	TD	Years
Rob Gronkowski	52	2010-Present
Ben Coates	50	1991-99
Russ Francis	28	1975-80, 87-88
Ben Watson	20	2004-09

### TIGHT END TD RECORD II

Gronkowski became the first tight end in NFL history to have three consecutive 10-plus touchdown seasons (10 in 2010, 18 in 2011 and 11 in 2012). He also become the first tight end in NFL history with four seasons of 10 touchdowns after catching his 10th touchdown pass of the 2014 season at San Diego on Dec. 7.

### NFL TIGHT ENDS WITH MOST 10-PLUS TOUCHDOWN SEASONS

Rob Gronkowski	4 10 in 2010, 18 in 2011, 11 in 2012 and 10 in 2014]
Antonio Gates	3 (13 in 2004, 10 in 2005 and 10 in 2010 - 9 in 2014)
Tony Gonzalez	3 (11 in 1999, 10 in 2003 and 10 in 2008)
Dallas Clark	2
Vernon Davis	2
Jimmy Graham	2
Shannon Sharp	2
Wesley Walls	2
Julius Thomas	2

### **GRONKOWSKI REACHES CAREER MILESTONE**

Rob Gronkowski reached 50 career touchdowns receptions in his 59th career regular-season game to tie Randy Moss for the second-fastest player in NFL history to reach 50 touchdown receptions. Pro Football Hall of Famer Lance Alworth (54 games) is the fastest player in NFL annals to reach the milestone. Gronkowski also surpassed the record for fewest games by a tight end to reach 50 career touchdown catches.

### NFL RECORD / FEWEST GAMES TO REACH 50 TOUCHDOWN CATCHES

<u>Player</u>	Games to reach 50 TD Rec.
Lance Alworth	54
Rob Gronkowski	59
Randy Moss	59
Jerry Rice	61
Tommy McDonald	63
Bob Hayes	66

### MOST RECEIVING TOUCHDOWNS BY A PATRIOTS TIGHT END

Player	TD	Years
Rob Gronkowski	52	2010-Present
Ben Coates	50	1991-99
Russ Francis	28	1975-80, 87-88
Ben Watson	20	2004-09



### PATRIOTS $\mathbf{N}$ NNTFS

### FASTEST TE TO 50 TD

Gronkowski recorded his 50th career touchdown reception in his 59th career game - 33 games (or two full seasons) earlier than the next fastest tight end. Antonio Gates reached 50 touchdown receptions in 92 games. Additionally, Gronkowski is the fifth player in NFL history to have 50 or more touchdown catches in his first five seasons, joining Jerry Rice, Randy Moss, Lance Alworth and Andre Rison.

### THREE STRAIGHT 10-TD SEASONS

Gronkowski had three straight 10-touchdown seasons (10 in 2010, 18 in 2011 and 11 in 2012). Gronkowski joins Randy Moss (2007, 2008 and 2009) and Corey Dillon (2004, 2005, 2006) as the only Patriots with three straight 10-plus touchdown seasons. He is the first Patriots with four 10-plus touchdown seasons overall

#### CONSECUTIVE 10-PLUS TD SEASONS / PATRIOTS HISTORY

3 Rob Gronkowski - 2010, 2011, 2012

3 Randy Moss - 2007, 2008, 2009 3 Corey Dillon - 2004, 2005, 2006 2 BenJarvus Green-Ellis - 2010, 2011 2 Curtis Martin - 1995. 1996 MOST 10-PLUS TOUCHDOWN SEASONS / PATRIOTS HISTORY 4 Rob Gronkowski - 2010, 2011, 2012 and 2014 3 Randy Moss - 2007, 2008, 2009

3 Corey Dillon - 2004, 2005, 2006 2 BenJarvus Green-Ellis - 2010, 2011

2 Curtis Martin - 1995, 1996

Antonio Gates

2 Stanley Morgan - 1979, 1986

### **DOUBLE-DIGIT TD SEASONS**

Gronkowski is the first tight end in NFL history to have three straight 10-plus touchdown seasons.

CONSECUTIVE 10-PLUS TD SEASON BY A TE/NFL HISTORY 3 Rob Gronkowski 10 in 2010, 18 in 2011, 11 in 2012 13 in 2004 and 10 in 2005 2 Antonio Gates

### FASTEST TO 20 TDS

Gronkowski reached the 20-touchdown mark in just 26 career games, the fewest games among tight ends in NFL history. 

37

IES IO RE	ACH 20 ID	REC. IN THE FEWEST GAMES
<u>Player</u>	Team	Games to 20 TD catches
Rob Gronkowski	Patriots	26
Mike Ditka	Chicago	31
Kellen Winslow	San Diego	35

San Diego

### PATRIOTS TOUCHDOWN LIST

Rob Gronkowski has 53 total touchdowns and is second on the Patriots list to Stanley Morgan, who had 68 total touchdowns. MOST CAREER TOUCHDOWNS IN PATRIOTS HISTORY

MOOT GARLER TOOOT DOWNS IN FATHOTS		
<u>Player</u>	<b>Touchdowns</b>	
Stanley Morgan	68 (67 rec, 1 ret.)	
Rob Gronkowski	53 (52 rec, 1 rush)	
Ben Coates	50 (50 rec.)	
Randy Moss	50 (50 rec.)	
Sam Cunningham	49 (43 rush, 6 rec.)	

### MOST TOUCHDOWN RECEPTIONS BY A PATRIOTS PLAYER

<u>Player</u>	<b>Touchdowns</b>
1. Stanley Morgan	67
<mark>2. Rob Gronkowski</mark>	52
3. Ben Coates	50
3. Randy Moss	50

MOST TD	CATCHES	BYAP	ATS TE

MOST TD CATCHES IN A SEASON BY A PATRIOTS TE						
<u>Player</u>	Year	Rec	Yds	Avg	Lg	TD
Rob Gronkowski	2011	90	1327	14.7	52t	17
Rob Gronkowski	2010	42	546	13	28	10
Ben Coates	1996	62	682	11	84t	9

Gronkowski finished the 2011 season with 90 receptions, posting the 15th season with 90 or more receptions by a tight end in NFI history

### SECOND TO ONE

Gronkowski finished the 2011 season with 18 overall touchdowns (17 receiving, 1 rushing), passing Curtis Martin (17 overall in 1996) for the second high-

FATHIOTO RECORD BOOK/ MICOT TOCOTID				
Season	TDs			
2007	23			
2011	<mark>18</mark>			
1996	17			
	Season 2007 2011			

est single-season total in Patriots history. PATRIOTS RECORD BOOK / MOST TOUCHDOWNS IN A SEASON

PATRICIST			N A SEASU
Dlaver	Season	TDs	

<u>Player</u>	Season	IDS
Randy Moss	2007	23
Rob Gronkowski	2011	<mark>18</mark>
Curtis Martin	1996	17

### FINDING A WAY TO SCORE

Rob Gronkowski has the highest touchdown per reception percenatge in NFL history among players with at least 200 receptions and 50 touchdowns since the 1970 merger.

Rec	TD	Pct
299	52	17.4
334	57	17.1
363	61	16.8
438	71	16.2
	<b>299</b> 334 363	299         52           334         57           363         61



## OFFENSIVE Notes

### SCORING EARLY AND OFTEN

Gronkowski has 53 touchdowns in 63 career games through four-plus seasons, averaging 0.841 touchdowns per game, which is good for the eighth highest touchdown per game rate in NFL history.

MOST TDS PER GAME (MIN: 50 GAMES)				
<u>Player</u>	TDs	Games	Rate	
Arian Foster	64	69	1.078	
Jim Brown	126	118	1.068	
LaDainian Tomlinson	162	170	0.953	
Steve Van Buren	77	83	0.928	
Shaun Alexander	112	123	0.911	
Don Hutson	105	116	0.905	
Adrian Peterson	91	104	0.875	
Rob Gronkowski	53	63	0.841	

### ALL-PURPOSE PLAYER

In 2011, Gronkowski became the second tight end in NFL history to rush for a touchdown, catch a touchdown, record a tackle and return a kickoff in the same season. Bo Scaife was the first to accomplish the feat in 2006 with Tennessee.

### FASTEST TO 40 TOUCHDOWNS

Gronkowski scored his 40th touchdown reception on a 9-yard pass from Tom Brady at Carolina on Nov. 18, 2013 in his 47th NFL game, becoming the fastest tight end to reach 40 touchdowns.

#### FASTEST TO 40 TOUCHDOWNS RECEIVING/ TIGHT END Player Games to 40 touchdown receptions

<u>Player</u>	Games to 40 touchdown
Rob Gronkowski (NE)	47 Games
Jimmy Graham (NO)	61 Games
Antonio Gates (SD)	71 Games
Jerry Smith (WAS)	76 Games
Kellen Winslow SR. (SD)	92 Games
Dallas Clark (IND)	96 Games
Tony Gonzalez (KC)	101 Games

### END ZONE DOUBLE DOWN

Gronkowski's seven games with two or more touchdowns in 2011 are an NFL record for a tight end. Antonio Gates (San Diego in 2004) and Jerry Smith (Washington in 1967) each had four two-touchdown games. Gronkowski has 12 such games in his NFL career.

### MOST GAMES WITH 2+ TD RECEPTIONS/SEASON

8	Randy Moss (Patriots)	2007
7	Rob Gronkowski (Patriots)	2011
7	Cris Carter (Minnesota)	1995
7	Jerry Rice (San Francisco)	1987

### MOST TDS SINCE 2010

Gronkowski's 52 touchdown receptions since the start of the 2010 season are most in the NFL. Gronkowski's 53 overall touchdowns are third since 2010, behind Arian Foster (61) and Marshawn Lynch (58).

MOST TOUCH	HDOWN RECEPTIONS SINCE 2010
<u>Player</u>	Touchdowns
Rob Gronkowski	<mark>52</mark>
Calvin Johnson	51
Dez Bryant	50
Jimmy Graham	50

### MOST TOUCHDOWNS RECEPTIONS BY A TIGHT END SINCE 2010

<u>Player</u>	<u>Touchdowns</u>
Rob Gronkowski	52
Jimmy Graham	50
Antonio Gates	37
Vernon Davis	33
Tony Gonzalez	29
Jason Witten	29
Greg Olsen	27

### GRONKOWSKI HAS 15 CAREER 100-YARD GAMES

Gronkowski registered his 15th career 100-yard game and his third of the 2014 season in the win vs. Denver (11/02/14). He has the team mark for the most 100-yard games by a tight end.

	MUST 100-YARD GAMES BY A PATRIOTS TIGHT	END
ver	100-Yard Games	

<u>Player</u>	TOU-Tara Games
Rob Gronkowski	15
Ben Coates	9

### ALL IN THE FAMILY

Gronkowski grew up playing football against his brothers in the backyard. Two of his brothers have NFL playing experience. Dan Gronkowski, finished the 2011 season with Cleveland after spending part of the season with the Patriots. He also spent time with Detroit (2009) and Denver (2010). Chris was with San Diego in 2013 after spending 2012 with Denver, 2010 with Dallas and 2011 with Indianapolis. The Gronkowskis are among 23 different sets of three brothers to have played in the NFL and join nine other families with at least three brothers in the NFL playing at the same time.

Family	Brothers	Yr. in NFL at Same Time
Gronkowski	Rob, Dan, Chris	2010-2011
Baldinger	Brian, Gary, Rich	1986-88, 90-92
Browner	Joey, Keith, Ross	1984-87
Olsen	Merlin, Phil, Orrin	1976
Saul	Rich, Bill, Ron	1970
Richardson	Gloster, Tom, Willie	1969
Rooney	Bill, Cobb, Joe	1924-27
Kinderdine	Hobby, Shine, Walt	1924
Nesser	Al, Frank, Fred, John	, Phil, Ted 1921



### IN GOOD COMPANY

In 2011, Rob Gronkowski joined Dallas Clark, Jimmy Graham, Tony Gonzalez and Todd Christiansen, as the only tight ends in NFL history with 90-plus receptions, 1,000-plus yards and 10-plus touchdown receptions in a single season. **TIGHT ENDS WITH 90-PLUS RECEPTIONS, 1000-PLUS YARDS AND 10-**

PLUS TOUCHDOWINS IN A SEASON				
Player	Rec.	Yards	TDs	Year
Rob Gronkowski (NE	90 (	1,327	17	2011
Jimmy Graham (NO)	99	1,310	11	2011
Dallas Clark (IND)	100	1,106	10	2009
Tony Gonzalez (KC)	96	1,058	10	2008
Todd Christensen (LA	R) 92	1,247	12	1983



### LAFELL FINDS THE END ZONE

WR Brandon LaFell scored his first touchdown with the Patriots on a 44-yard touchdown pass from Tom Brady in the third quarter at Kansas City [9/29/14].

### HITTING THE CENTURY MARK

LaFell finished the game against Kansas City (9/29) with six receptions for 119 yards for his first 100-yard day as a Patriot and the third 100-yard day of his career. He had his fourth career 100-yard day vs. Chicago (10/26), setting a career-high with 11 receptions for 124 yards.

### TWICE AS NICE

WR Brandon LaFell scored two touchdowns on an 18-yard pass and a 56yard pass in the fourth quarter at Buffalo on Oct. 12, 2014. It was his second two-touchdown game of his career. He had two touchdowns with Carolina vs. the New York Giants on Sept. 22, 2013. He added his third two-touchdown game at Green Bay on Nov. 30

### CAREER DAY FOR LAFELL

Brandon LaFell had 11 receptions for 124 yards, setting career highs in each category. LaFell's 11 topped his previous career high of seven receptions last season for Carolina when they played New England on Nov. 18, 2013. His 124 yards topped his previous career high of 119 yards, set at Kansas City on Sept. 29, 2014.

### LAFELL REWRITES PERSONAL RECORD BOOK

Brandon LaFell set career high season marks in receptions, yards and touchdowns in 2014. He now has 57 receptions for 753 yards and seven touchdowns. LaFell's previous high in receptions was 49 in 2013, his previous best in yards was 677 in 2012 and his previous best in touchdowns was five in 2013.



### LIKE FATHER LIKE SON

Matthew Slater is one of 10 sons of Hall of Fame members to be drafted in NFL history.

HALL OF FAME FATHERS WITH SONS DRAFTED IN THE NFL Jackie Slater (class of 2001) - son, Matthew Slater (NE)

Bobby Bell (class of 1983) – son, Bobby Bell (NYJ) Tony Dorsett (class of 1994) – son, Anthony Dorsett (HOU) Bob Griese (class of 1990) – son, Brian Griese (DEN) Russ Grimm (class of 2010) – son, Cody Grimm (TB) Howie Long (class of 2000) – son, Chris Long (STL) son, Kyle Long (CHI)

Bruce Matthews (class of 2007) – son, Jake Matthews (ATL) Don Shula (class of 1997) – son, Mike Shula (TB) Kellen Winslow (class of 1995) – son, Kellen Winslow (CLE)

### ALL-STAR COMBINATION

Matthew Slater was voted to his third straight Pro Bowl in 2013. His father, Jackie Slater, went to seven Pro Bowls. The Slater family's 10 combined Pro Bowls are the second most among father-son contingents to have been voted to at least one Pro Bowl each.

MOST FATHER AND SON PRO E	BOWL SELECTIONS
<u>Players</u>	Pro Bowls
Archie (2), Peyton (13) and Eli Manning (3)	18
Jackie (7) and Matthew Slater (3)	10

### SLATER'S EMERGENCE WAS SPECIAL

Bill Belichick acknowledged Matthew Slater's role as a gunner on special teams: "Matt is one of the best in the league," Belichick said. "Any time the punt return team has to double somebody, that makes it one less guy they can use somewhere else in the return. He almost always draws two guys out there unless they're in an eight-man rush. Most of the time, there's two guys out there — fourth-and-short, where they're trying to protect the box — but he draws a lot of double teams, and deservedly so. He does an outstanding job of covering punts."

51



### ELECTED TEAM LEADER

Patriots wide receiver Matthew Slater has been named to three straight Pro Bowls (2011-13) for his special teams work, but perhaps more revealing of his value to New England is the fact that he has been elected a captain by his teammates for the fourth straight season in 2014.

The special teams ace was willing to share his advice on being a great captain with high school football players in a story published by *The Boston Globe*. "I think first and foremost, you have to be able to put others before yourself. Being a captain and leadership is about serving, and to me, that means a great deal of sacrifice – putting aside personal agendas for the greater common goal. Leadership is equated with sacrifice. I think you have to be willing to do whatever it takes for the unit to succeed. I think you need to lead by example. A lot of times, it's about what you do, not what you say."

### SLATER ON BILL BELICHICK

"Guys have really bought into what we're trying to do here and believing in the goals that we've set to accomplish. We try not to acknowledge all the noise and hype surrounding ballgames. We prepare ourselves to have success by the way we work day-in and day-out on the field and in the meeting room, but it definitely starts with our leadership on this team."



### FIRST NFL TD

WR Brian Tyms scored his first NFL touchdown on a 43-yard reception from Tom Brady in the win at Buffalo (10/12). He entered the game with two career receptions for 12 yards in seven games.



### 2011 FIRST ROUND PICK NATE SOLDER

It only took a day for Nate Solder to decide to change from his lifelong position of tight end to tackle after playing his freshman year at Colorado as a tight end. "My coaches came to me and said, 'You'd be an all right tight end, but you'd be an even better tackle," he told the *Boston Globe.* "I've always wanted to be great, so that's why I moved to tackle."

He added over 30 pounds after his redshirt freshman season and was named the team's starting left tackle. He played in 2,540 of 2,542 offensive plays over the next three seasons at Colorado and became an immediate contributor on the Patriots offensive line at right tackle as a rookie before moving to left tackle.



### VEREEN SETS TWO RECORDS IN ONE GAME

Shane Vereen had 12 receptions for 153 yards vs. Cleveland on Dec. 8, 2013, setting a single-game franchise record for most receptions and most receiving yards by a running back.

### MOST RECEIVING YARDS BY A PATRIOTS RUNNING BACK/SINGLE GAME

Player	Game	Yards
Shane Vereen	vs. Cleveland (12/08/13)	<mark>153</mark>
Dick Christy	vs. Oakland (11/04/60)	124
Joe Johnson	vs. Houston (11/25/60)	123
MOST RECEPTI	ONS BY A PATRIOTS RUNNING	BACK/ SINGLE GAME
<u>Player</u>	Game	Rec.
Shane Vereen		
	vs. Cleveland (12/08/13)	<mark>12</mark>
Kevin Faulk	vs. Tampa Bay (09/03/00)	12 11

### SEVENTH NFL RUNNING BACK TO POST 150 YARDS RE-CEIVING IN A SINGLE GAME IN THE LAST 10 SEASONS

Player	Team	Yards
Jamaal Charles (2013)	Kansas City	195
LeVeon Bell (2014)	Pittsburgh	159
Brain Westbrook (2004)	Philadelphia	156
Jahvid Best (2010)	Detroit	154
Shane Vereen (2013)	Patriots	153
Darren Sproles (2014)	Philadelphia	152
Matt Forte (2010)	Chicago	151



### RYAN WENDELL LEADS THE NFL IN PLAY SNAPS IN 2012

Ryan Wendell played a league-high 1,249 snaps in 2012 and it helped earn him a spot on the *USA Today* All-Joe team. Said Wendell: "I think first it says a lot about the organization, our training staff and our strength training coaches, that they do everything they can all season and all off-season and during the spring to keep us healthy throughout the whole season. I think it says more about them than it does about me individually."





### WHAT'S IN A NUMBER?

When Arrington was first making the transition from Hofstra to the NFL in 2008, he was assigned jersey No. 42. At that point in his career, he was cut by both the Eagles and Buccaneers. When Arrington first arrived in New England as a practice squad player in 2009, he initially donned No. 27. But when No. 24 became available, a result of Jonathan Wilhite leaving in free agency after the 2010 season, Arrington pounced on it.

The reason is that it reflects how he's flipped his NFL fortunes – from a No. 42 struggling to hang on to a No. 24 who has carved out a role on a winning team. Arrington moved from 24 to 25 in an agreement with Adrian Wilson in 2013 to accommodate the veteran's desire to keep the same jersey he had worn during his 12-year NFL career.

### ARRINGTON SCORES AGAIN

DB Kyle Arrington returned a Cincinnati (10/5/14) fumble forced by Brandon Bolden on a third-quarter kickoff 9 yards for a touchdown. It marked his third career touchdown. He returned a blocked field goal 35 yards for a touchdown at Miami (10/4/10) and returned his first career interception 36 yards for a touchdown vs. Green Bay (12/19/10).



### **JAMIE COLLINS' JOURNEY**

The road to the NFL has been anything but easy for linebacker and 2013 second-round draft pick Jamie Collins. The youngest of five siblings growing up in Meadville, Miss., Collins lost both of his parents when he was six years old and was raised by one of his sisters, who was in her mid 20s.

Collins turned to football as an outlet to help him through the tough times. "It means a lot. It's my living," Collins told *The Boston Herald.* "It kept me on track." Collins' resiliency in dealing with adversity has made a lasting impact on fellow Mississippi native Stevan Ridley, who grew up 30 miles west of Meadville in Natchez, Miss., and got to know Collins through a family friend. "What I've known about him, he really has been a strong person," Ridley told the Herald. "Anybody that's gone through the things that he's gone through and can still find a way to be successful on the football field, you have to be mentally tough. That's what he's kind of done as a teammate here. He's come in here and accepted his role and did a pretty good job as a rookie."

### COLLINS RECORDS FIRST INT

LB Jamie Collins intercepted a Kyle Orton pass in the win at Buffalo (10/12), marking his first regular-season interception. His first career pick came last year in the AFC Divisional Playoff vs. Indianapolis (1/11/14).



### EASLEY REGISTERS FIRST INT

2014 first round draft pick Dominique Easley registered his first NFL interception in the fourth quarter off QB Matt Cassel at Minnesota (09/14/14). It was his first interception since high school.



### WEARING BRUSCHI'S JERSEY #54

As a first round draft pick, Dont'a Hightower is used to high expectations. Hightower went to training camp with jersey #45 but was switched to jersey #54 prior to the start of his rookie year in 2012. Former LB Tedy Bruschi wore #54 for 13 seasons.

Hightower understands the importance of the number and hopes to live up to its legacy. "I definitely feel honored to be able to wear this number," Hightower said. "I've read that Tedy didn't want it to be retired and he hoped another linebacker would come in and be able to wear this number and be able to play as well. I feel honored. Tedy was a great player, and he means a lot to this organization. I'm definitely proud to be able to wear this number."

### **HIGHTOWER HAS A CAREER FIRST**

LB Dont'a Hightower registered his first career two-sack game at Minnesota [09/14/14].

### HIGHTOWER SETS CAREER HIGH

LB Dont'a Hightower registered a 9-yard sack of Green BayQB Aaron Rodgers in the second quarter and now has 4.5 sacks in 2014, a career-high. His previous best was 4.0 sacks as a rookie in 2012.





### FOLLOWING IN BROTHERS' FOOTSTEPS

Chandler Jones has two brothers, Arthur, a fifth-round NFL Draft selection by the Baltimore Ravens in 2010 (currently with the Indianapolis Colts), who was a Syracuse defensive tackle, and Jon "Bones" Jones, a UFC fighter and the reigning Lightweight Champion.

### RACKING UP SACKS

Chandler Jones reached a career high with 11½ sacks in 2013. He had six sacks as a rookie in 2012 and has 4  $\,\%$  sacks so far in 2014.

### MOST SACKS IN THE FIRST THREE SEASONS/PATRIOTS HISTORY

Player	Seasons	Sacks
Garin Veris	1985-87	28.0 (10.0,11.0, 7.0)
Andre Tippett	1982-84	27 (0, 8.5, 18.5)
Willie McGinest	1994-96	25 (4.5, 11, 9.5)
Chris Slade	1993-95	22.5 (9.0, 9.5, 4.0)
Chandler Jones	2012-14	22 (6.0, 11.5, 4.5)
Brent Williams	1993-95	20 (7.0, 5.0, 8.0)

### JONES PILED UP SACKS IN 2013

Jones finished the 2013 season with  $11\frac{1}{2}$  sacks on the year. The Patriots have now had a player finish with 10 or more sacks in a season 15 times in team history.

	PATRIOTS 10	PLUS SACK SEASONS
<u>Sacks</u>	Player	Year
12.0	Tony McGee	1977
10.0	Bobby Hamilton	1977
11.5	Tony McGee	1978
10.5	Tony McGee	1979
18.5	Andre Tippett	1984
16.5	Andre Tippett	1985
10.0	Garin Veris	1985
11.0	Garin Veris	1986
12.5	Andre Tippett	1987
11.0	Willie McGinest	1995
12.5	Mike Vrabel	2007
10.0	Tully Banta-Cain	2009
10.0	Mark Anderson	2011
10.0	Andre Carter	2011
<mark>11.5</mark>	Chandler Jones	2013

### DEFENSIVE PLAYER OF THE WEEK

Chandler Jones was named AFC Defensive Player of the Week for his performance in the Patriots' 30-7 victory at Minnesota on Sept. 14, 2014. It is the first time in Jones' career that he has received an AFC Player of the Week honor. He was named AFC Defensive Player of the Month for November last season and NFL Defensive Rookie of the Month in September 2012.

Jones blocked a 48-yard field goal attempt and returned it 58 yards for a touchdown to give New England a 24-7 halftime lead at Minnesota (9/14). He also finished the game with eight total tackles and his fifth career two-sack game.

The last time the Patriots earned an AFC Defensive Player of the Week honor was Week 10 of the 2011 season when Andre Carter tied a team record with four sacks at N.Y. Jets (11/13/11).

### JONES ACHIEVES TRIFECTA

DL Chandler Jones blocked a second-quarter Minnesota 48-yard field goal attempt, recovered the loose ball and returned it 58 yards for a touchdown. It is the fifth blocked field goal returned for a touchdown in Patriots history and the first returned for a touchdown since S Patrick Chung blocked a field goal attempt that was returned 35 yards for a touchdown by DB Kyle Arrington at Miami on Oct. 4, 2010. It is the second field goal block by Jones. He blocked a 39-yard attempt vs. Miami on Oct. 27, 2013. It is Jones' second career touchdown. He recovered an errant shotgun snap squibbed into the end zone at Baltimore on Dec. 22, 2013.

### **MULTIPLE SACKS FOR JONES**

Jones finished with his fifth career two-sack game at Minnesota (09/14/14). He had three two-sack games in 2013.



### THIRD TEAM'S A CHARM

Chris Jones had an early introduction to failure in the NFL. Taken behind 37 other defensive linemen in the 2013 NFL Draft, the defensive tackle was cut by two teams over a span of just 11 days. After selecting him in the sixth round with the 198th overall pick, the Houston Texans cut Jones on Aug. 31. Jones signed with the Tampa Bay Buccaneers on Sept. 1, but lasted only 10 days, as the Buccaneers released him on Sept., 10. Rather than be deterred by these early disappointments, however, Jones maintained a positive outlook when he signed with the Patriots on Sept. 11, and it has paid off in a big way. Thrust into a starting role after key injuries to the defensive line, Jones finished his rookie season with six sacks.

Jones' sudden success may have come as a surprise to some, but not to Dave Clawson, Jones' college coach at Bowling Green. Jones was part of Clawson's first recruiting class and blossomed into an All-American and two-two time captain for the Falcons. "It's hard to talk about Chris without getting a little bit emotional," Clawson told the *The Boston Herald*, "because he was that special of a player and person in our program."

### JONES SAVES THE DAY; EARNS AFC HONORS

Chris Jones blocked a 58-yard field goal attempt by the Jets on the final play of the game to preserve New England's 27-25 win. It was the first blocked field goal for the Patriots since Chandler Jones blocked a 48-yard try by Minnesota's Blair Walsh earlier this season. He was named AFC Special Teams Player of the Week for his performance in the victory.







### DOUBLE TROUBLE: DB DEVIN McCOURTY

After being selected by the Patriots in the first round of the 2010 NFL Draft, DB Devin McCourty became part of a select group in league history. McCourty's identical twin brother, Jason, is a cornerback with Tennessee, selected in the sixth round of the 2009 NFL Draft. The two are the 12th set of twins to play in the NFL. Devin redshirted for the 2005 season and therefore was a year behind his brother in eligibility. McCourty is the second twin to suit up for the Patriots, after CB Kato Serwanga was a member of the team from 1998-2000. His twin brother, Wasswa, played for San Francisco and Minnesota from 1999-2001. According to McCourty's mother, the two can only be told apart by tiny scars on their faces left by chickenpox. The McCourty twins are one of two active sets of twins playing in the NFL.

#### <u>Current Twins Playing in the NFL</u> Devin (NE) and Jason McCourty (TEN) Maurkice (PIT) and Mike Pouncey (MIA)

### McCOURTY GOES LONG

Devin McCourty had a 104-yard kickoff return for a touchdown vs. N.Y. Jets (10/21/12), the second longest kickoff return in team history. Ellis Hobbs has the longest in team history with a 108-yard return for a touchdown at N.Y. Jets on Sept. 9, 2007. He was named AFC Special Teams Player of the Week for his performance.

### Longest Kickoff return in Patriots History

Ellis Hobbs	108TD at New York Jets (9-9-07)
Devin McCourty	104TD vs. New York Jets (10-21-12)

### IN GOOD COMPANY

Devin McCourty earned Associated Press All-Pro Second Team honors at safety in 2013. He also earned Second Team All-Pro Honors as a rookie in 2010 when he played cornerback. McCourty joins Pro Football Hall of Famers Rod Woodson and Ronnie Lott as the only NFL players to earn All-Pro honors at both safety and cornerback.

### McCOURTY REGISTERS CAREER LONG

DB Devin McCourty returned a first quarter interception 60 yards to the Minnesota (09/14/14) 1-yard line to set up a Patriots touchdown. It is the longest interception return of his career. He had a 50-yard return as a rookie in 2010 at Detroit (11/25) on Thanksgiving Day.



### A NOSE FOR THE FOOTBALL

Ninkovich has more opponent fumble recoveries (13) over the last five seasons (2010-2014) than any other NFL player. J.J. Watt is second during that time with 11 opponent fumble recoveries.



### CAREER DAY IN BUFFALO

Ninkovich finished with a three-sack game for the first time in his career in the win at Buffalo (10/12), to add to two two-sack performances vs. Miami (1/2/11) and at Carolina (11/18/13).

### WHERE DID HE COME FROM?

Rob Ninkovich's journey to the Patriots was not easy. He entered the league as a fifth-round pick by the Saints in 2006 and was waived four times by New Orleans and Miami before landing in New England on Aug. 2, 2009. He spent the 2009 offseason trying to make the New Orleans team as a long snapper. Before coming to the Patriots, he had appeared in just eight games over three seasons. He doubled that total in his first year in New England, appearing in 15 games in 2009 and his role on the team has grown since, earning a starting role at linebacker in 2010 and 2011 before moving to a starting role on the defensive line in 2011.

### CRAZY EIGHTS

Ninkovich tied a career-high with eight sacks in 2013. He also had eight sacks in 2012. Ninkovich is the first Patriots player with back-to-back seasons with at least eight sacks since Willie McGinest in 1995 (11) and 1996 (9.5). He is the only player to accomplish the feat during Belichick's tenure as head coach in New England. He is leading the team with six sacks in 2014.

### NINKOVICH SCORED AS A TE IN COLLEGE

Ninkovich played some at tight end in college at Purdue and caught two touchdown passes with a 2-yard touchdown pass from Buffalo QB Kyle Orton and a 1-yard touchdown pass from former New York Giants and Indianapolis QB Curtis Painter.





### HOMETOWN PATRIOTS CONNECTION

Darrelle Revis and former Patriots CB Ty Law are close friends, having both grown up in Aliquippa, Pa., Revis considers Law a close family friend. He sees Law as somewhat of an adviser.

"Ty has been a mentor through my whole life. He's a very close friend to my family. I talk to Ty all the time – about life and football. I'm just happy he's on my side and I can bounce questions off of him and ask him certain things because he has a lot of experience. Ty's always there in my corner to help me whether it's football or life. I thank Ty for that."

### LEAGUE LEADER

Darrelle Revis leads the NFL in passes defensed since entering the league in 2007.

RANK	PLAYER	PD
1	Darrelle Revis	123
2	Tramon Williams	112
3	Dominique Rodgers-Cromartie	108
4	DeAngelo Hall	105
5	Jonathan Joseph	105

### **GAME CHANGER**

Darrelle Revis has 23 career regular-season interceptions - four of which have either sealed a win or led to a game-winning score.

### GAME SAVING INTERCEPTIONS

### <u>9/7/08 at Miami W 20-14</u>

The Dolphins were driving deep into Jets territory late in the fourth quarter when Revis intercepted Miami QB Chad Pennington in the end zone with :10 left to secure the win.

### 12/3/09 at Buffalo W

The Bills had possession down by six points with 2:32 left when Revis picked off Bills QB Ryan Fitzpatrick on a deep pass intended for WR Terrell Owens. New York ran out the clock with four kneel downs.

19-13

### <u>9/11/11 Dallas W 27-24</u>

With the score tied at 24 with under one minute in the fourth quarter, Revis intercepted a Tony Romo pass intended for Dez Bryant and returned the pick 20 yards into Dallas territory to set up the game-winning field goal.

### 11/11/13 vs. Miami W 22-19

With 1:44 remaining, Dolphins QB Ryan Tannehill threw a deep pass intended for WR Mike Wallace that was picked off by Revis in Buccaneers territory. Tampa Bay took possession and ran out the clock for the victory.

### DB LOGAN RYAN AND DB DURON HARMON

### CLASSMATES REUNITE IN NEW ENGLAND

Defensive backs Logan Ryan and Duron Harmon are used to working together. Ryan and Harmon began their college football careers together as members of the same recruiting class at Rutgers University and developed a close friendship during their four years in Piscataway, N.J. As fate would have it, Ryan and Harmon would begin their NFL journeys together as well when the Patriots selected the two defensive backs just eight picks apart in the third round of the 2013 NFL Draft.

Reunited once again, the former Scarlet Knights are excited and eager to make their mark, just as they did at Rutgers. "We talked before the draft and said how good it would be to play on the same team again, and for it to happen again, it's exciting and it's a blessing," Harmon told *The Boston Globe.* "It's great [we're contributing], because at the end of the day you want to play, and to contribute to a team like this, it's fun."

### RYAN'S FIRST PICK FOR SIX

Ryan returned his first NFL interception 79 yards for a touchdown N.Y. Jets on Oct. 20, 2013. The last Patriots player to return their first career interception for a touchdown was Kyle Arrington in 2010. The last rookie Patriots player to return their first career interception for a touchdown was James Sanders in 2005:

### PATRIOTS PLAYERS TO RETURN THEIR FIRST CAREER INT FOR A TD

Season	Player	INT TD Yds
2013	Logan Ryan	<mark>79</mark>
2010	Gary Guyton	59
2010	Kyle Arrington	36
2005	James Sanders	39
2003	Asante Samuel	55
1999	Andy Katzenmoyer	59
1996	Willie McGinest	46
1992	Chris Singleton	82
1967	John Charles	35
1963	Jim Hunt	78
1961	Don Webb	27

### **RYAN RETURNS... TO SCHOOL**

When Logan Ryan decided to leave Rutgers and enter the NFL Draft after his redshirt junior season in 2012, he made a promise to his parents that after his rookie year, he would return to school and earn his degree.

Ryan kept his promise and graduated in the spring of 2014 with a degree in labor relations and a minor in psychology.

"I committed to Rutgers, not only as a football player, but as a student, so I was going to make sure I finished that end too," Ryan told NJ.com.

"It's a big accomplishment in my life. I held my word to my parents and stuck with it and I'm fortunate. It took a lot of work, but I was able to go back and finish and walk in graduation."



### FIRST NFL SACK RESULTS IN TURNOVER

Ryan forced a fumble on his first NFL sack vs. Miami (10/27/13), a week after returning his first career interception for a touchdown. Ryan strip-sacked Ryan Tannehill, forcing a fumble recovered by Rob Ninkovich that led in to a touchdown. The play marked the second time in as many weeks that a Ryan turnover led to Patriots points.

### SEALED WITH A PICK

Vince Wilfork notched his third career interception (second vs. Oakland on Sept. 21) when he snared a pass that had been deflected in the final minute of the game. The play came with the Raiders having gained a first-and-goal and with Oakland trailing by seven points. Wilfork's last interception was also against Oakland, coming in a 31-19 New England victory in Oakland on Oct. 2, 2011.

### THIRD TIME'S A CHARM

Vince Wilfork became the franchise's all-time leader in interceptions by a defensive lineman following his INT vs. Oakland. Wilfork became the first Patriots defensive lineman to have three interceptions.

### PATRIOTS RECORD BOOK / MOST INTERCEPTIONS BY A DEFENSIVE LINEMAN

<u>Player</u>	Yrs	Int	Yds
Vince Wilfork	2004-2014	3	48
Anthony Pleasant	2001-2003	2	0
Richard Seymour	2001-2008	2	6
Henry Thomas	1997-2000	2	40

# DL VINCE WILFORK

### **REASONS FOR TEAM SUCCESS**

Patriots Pro Bowl DL Vince Wilfork, who has served as a defensive captain for the Patriots for seven straight seasons, says the team's continued success is a result of the entire organization working towards one common goal: "The Patriots are all about team, family and smart football players. They try to get good people here from coaches to guys who work in the front office to guys who put on this uniform. I think everybody has to have one goal in mind, and that's to be together. When you get an organization together that is seeking one goal, you can be pretty successful."



# SPECIAL TEAMS



### NFL POINTS LEADER IN 2013

Stephen Gostkowski finished first in the NFL in 2013 with 158 total points, a single-season career-high and a Patriots team record. His previous best was 153 points in 2012. Gostkowski surpassed the 155 total points scored by Gino Cappelletti in 1964. He has 131 points in 2014 and is on pace to finish with 161 total points.

Patriots Record for Most Points in a Season 158 Stephen Gostkowski, 2013

- 155 Gino Cappelletti, 1964 (includes 7 TDs)
- 153 Stephen Gostkowski, 2012
- 148 Stephen Gostkowski, 2008
- 147 Gino Cappelletti, 1961
- 143 Stephen Gostkowski, 2011

### NFL Record for Most Points by a Kicker

- 166 David Akers (SF) in 2011
- 164 Gary Anderson (MIN) in 1998
- 163 Jeff Wilkins (STL in 2003
- 161 Mark Moseley (WAS) in 1983
- 158 Stephen Gostkowski (NE) in 2013
- 157 Mike Vanderjagt (Indianapolis) in 2003
- 153 Stephen Gostkowski (NE) in 2012

### THREE-TIME LEAGUE LEADER

Gostkowski led the NFL with 158 total points in 2013, 153 points in 2012 and 148 points in 2008. He is one of six players to lead the NFL in scoring for at least three seasons. He enters this week first in the NFL wth 131 points. in 2014.

NFL Record for Most Seasons Leading the League in Scoring

- 5 Don Hutson Green Bay (1940-44)
- 5 Gino Cappelletti Patriots (1961, 1963-66)

### <mark>3 Stephen Gostkowski (2008, 2012, 2013)</mark>

- 3 Earl Clark, Portsmouth (1932), Detroit (1935-36)
- 3 Pat Harder, Chicago Cardinals (1947-49)
- 3 Paul Hornung, Green Bay (1959-61)

ECIAL TEAMS

### GOSTKOWSKI BREAKS HIS OWN TEAM RECORD

Gostkowski tied for the NFL lead with Baltimore's Justin Tucker with 38 field goals in 2013, breaking his own franchise record for most field goals in a season. He originally set the franchise record with 36 field goals in 2008. Gostkowski has kicked and NFL-leading 29 field goals in 2014 and is on pace to finish with 36 field goals.

MOST FIELD GOALS MADE IN A SEASON/PATRIOTS

Player	Field Goals	Year
Stephen Gostkowski	38	2013
Stephen Gostkowski	36	2008
Tony Franklin	32	1986
Adam Vinatieri	31	2004
Adam Vinatieri	31	1998

### ON THE MARK IN 2013

Gostkowski made 38-of-41 field goal attempts for a 92.7 field goal percentage in 2013, the second-best percentage for a single season in team history. Gostkowski is 29-of-31 in 2014 for a 93.5 percentage, which would be the second best in team history.

### PATRIOTS BEST FIELD GOAL PCT./SEASON

	(Minimum 3	O Attempts)		
Player	Years	FGM	FGA	Pct.
Adam Vinatieri	2004	31	33	.939
Stephen Gostkowski	2013	38	41	.927
Stephen Gostkowski	2008	36	40	.900
Adam Vinatieri	2002	27	30	.900

### FIFTH-MOST FGS IN A SEASON

MOST FIELD GO	ALS MADE IN	A SEASON/NFL
Player	Field Goals	Year
David Akers (San Francisco)	44	2011
Neil Rackers (Arizona)	40	2005
Olindo Mare (Miami)	39	1999
Jeff Wilkins (St. Louis)	39	2003
Stephen Gostkowski (Patriots)	38	2013
Justin Tucker (Baltimore)	38	2013

### **EVEN STEPHEN**

Since joining the Patriots as a fourth-round draft choice in 2006, Gostkowski has connected on 86.5 percent of his regular-season field goal attempts, the best field goal percentage in Patriots history.

### PATRIOTS ALL-TIME LEADERS / FIELD GOAL PCT.

	(Minimum 5	O Attempts)		
<u>Player</u>	Years	FGM	FGA	Pct.
Stephen Gostkowski	2006-14	237	274	.865
Adam Vinatieri	1996-05	263	321	.819
Matt Bahr	1993-95	55	72	.764

### THIRD PATRIOT TO REACH 1,000

Gostkowski became the third Patriots player to reach 1,000 points when he reached the milestone at Baltimore on Dec. 22, 2013. He enters this week in second in Patriots history with 1,154 total points and needs five points to become tha all-time team leader.

	MOST POINTS	s/ Patriots His	STORY
<u>Player</u>		Points	
Adam Vinatieri (19	96-05)	1,158	
Stephen Gostkows	ki (2006-14)	<mark>1,154</mark>	
Gino Cappelletti (19	160-70)	1,130	
John Smith (1974-	83)	692	

### 1,000-POINT BENCHMARK

Stephen Gostkowski (1,154) reached the 1,000 point mark in only his 119th career game. He is the only kicker in NFL history to reach 1,000 career points in less than 120 career games played.

<b>KICKERS TO REACH 1,0</b>	<b>OO POINTS IN</b>	I FEWEST GAM	ES
Player	Points	Games	
Stephen Gostkowski	1.009	119	

oucprich dostkowski	1,000	110
Mike Vanderjagt	1,004	126
Jason Elam	1,003	132
Ryan Longwell	1,002	136
Jan Stenerud	1,002	136



333333333333333



# SPECIAL TEAMS

### **ON THE MARK**

Stephen Gostkowski's 86.5 field goal percentage is tied for the third-best among NFL kickers all-time.

J				
<u>Player</u>	Years	FGM	FGA	Pct.
Dan Bailey	2011-14	110	122	90.2
Steven Hauschka	2008-14	126	145	86.9
Stephen Gostkowski	2006-14	237	274	86.5
Mike Vanderjagt	1998-06	230	266	86.5
Nate Kaeding	2004-12	181	210	86.2
Shayne Graham	2001-14	265	309	85.8
Rob Bironas	2005-13	239	279	85.7
Robbie Gould	2005-14	243	284	85.6
Matt Bryant	2002-14	279	327	85.3
Connor Bath	2008-14	107	126	84.9

### MOST 50-YARD FIELD GOALS IN TEAM HISTORY

Gostkowski is 13-of-17 from 50 yards or more as a member of the Patriots and has the most 50-yard field goals in New England history.

PATRIO	TS RECORD FOR	MOST 50 Y	YARD FIEL	D GOALS
<u>Player</u>	Years	FGM	FGA	Pct.
Stephen Gostkow	ski 2006-14	13	17	76.5
Adam Vinatieri	1996-2005	8	17	47.1
Tony Franklin	1984-87	3	6	50.0

### TWO FROM 50-PLUS

Gostkowski drilled a 51-yard field goal and a 53-yarder vs. Arizona (9/16/12) and connected on two 53-yard field goals at Houston on (12/1/13). He is the first Patriots player to have two 50-yard field goals in the same game.

### GOSTKOWSKI KICKS CAREER-LONG FG

Gostkowski connected on a career-long 54-yard field goal vs. New Orleans (10/13/13). His previous long was a 53-yard field goal, which he has done six times – at Buffalo (10/12/14), vs. Tampa Bay (9/22/13), vs. Arizona (9/16/12), at Denver (10/11/09) and twice at Houston (12/01/13).

### MOST 50-YARD FGS IN A SEASON

Gostkowski was 5-of-6 on 50 yard field goals in 2013, the most by a Patriots player in a single season. Matt Bahr (2 in 1995), Greg Davis (2 in 1989), Tony Franklin (2 in 1985), Adam Vinatieri (2 in 1998) and Gostkowski (2 in 2009 and 2012) had two in a season. The NFL record for most successful 50-yard field goals in a season is 10 by Blair Walsh in 2012 with Minnesota.

### 200 FIELD GOAL PLATEAU

Stephen Gostkowski's 50-yard field goal in the fourth quarter vs. Cleveland (12/8/13) was his 200th field goal for the Patriots, joining Adam Vinatieri (262) as the only players in Patriots history with 200 or more field goals. Gost-kowski now has 237 career field goals.

### AFC SPECIAL TEAMS PLAYER OF THE MONTH

Gostkowski was named AFC Special Teams Player of the Month for October by the National Football League in 2013. It is the second time in his career that he has received the AFC Special Teams Player of the Month honor, including October 2008. Gostkowski was a perfect 9-of-9 on field goal attempts in the month of October, including a career-long of 54 yarder in the 30-27 win vs. New Orleans (10/13/13) He totaled 36 of the Patriots' 90 points for the month.

### GOSTKOWSKI EXTENDS TEAM MARK

Gostkowski has now scored at least one point in 120 games, a franchise record. He broke a tie with Adam Vinatieri and John Smith for the all-time lead with 102 consecutive games scoring in the win vs. Denver on Nov. 24, 2013.

### Patriots Record for Most Consecutive Games Scored 120 Stephen Gostkowski (12/17/06- present)

 101
 Adam Vinatieri (11/24/96-12/29/02)

 101
 John Smith (09/28/75-10/02/80)

### GOSTKOWSKI GAME WINNERS

Gostkowski has four career regular-season game-winning kicks and one in the playoffs.

GOSTKOWSKI'S CAREER GAME-WINNING FIELD GO	JALS
---	------

TIME LEFT	DISTANCE	FINAL SCORE	OPP	DATE
3:12 4th	53	34-31	HOU	12/01/2013
1:56, OT	31	34-31	DEN	11/24/2013
0:05, 4th	35	23-21	BUF	09/08/2013
1:56, OT	35	23-20	BAL	10/17/2010
1:10, 4th	31	24-21	SD	01/14/2007*
*Postseason				

### KICKING A CAREER HIGH

Stephen Gostkowski made five field goals vs. Cincinnati (10/5/14), setting a new career high for most field goals in a game. His previous career high was four field goals, achieved on Sept. 16, 2012, vs. Arizona. Gostkowski's five field goals tie the second highest single-game total in Patriots history, trailing only Gino Cappelletti's six successful field goals on Oct. 4, 1964. The last time a Patriots player had five field goals in a game was on Nov.14, 2004, when Adam Vinatieri had five field goals vs. Buffalo.

### CONSECUTIVE EXTRA POINTS

Stephen Gostkowski is second in NFL history for most consecutive extra points made.

Most Consecutive (Kicking) Points After Touchdown

422	Matt Stover, Baltimore, 1996-2008; Indianapolis, 2009
<mark>404</mark>	Stephen Gostkowski, New England, 2006-present
371	Jason Elam, Denver, 1993-2002
371	Jeff Wilkins, St. Louis, 1999-2007
359	Jay Feely Atlanta 2002-04: N.Y. Giants 2005-06: Miami 2

359 Jay Feely, Atlanta, 2002-04; N.Y. Giants, 2005-06; Miami, 2007; N.Y. Jets, 2008-09; Arizona, 2010-2013



### PATRIOTS REFERENCE NOTES

### IN A RUSH FOR THE END ZONE

Since 2003, the Patriots are one of only three teams (San Diego and Kansas City) to average more than one rushing touchdown per game, with 208 scores in 189 games. The ground game kept up its torrid pace in 2013, finishing first in the AFC with 19 rushing touchdowns in 16 games.

RUSHING TOUCHDOWNS SINCE 2003 (REGULAR SEASON)				
New England	208			
San Diego	195			
Kansas City	190			
Minnesota	183			
N.Y. Giants	177			
Philadelphia	176			
Carolina	174			

### **ANNUAL ACHIEVEMENT**

The Patriots won more than half of their games for the 14th straight year after improving to a 9-2 record with the win vs. Detroit on Nov. 23. They are the first team to win more than half of their games in 14 straight seasons since free agency began in 1993.

MOST CONSECUTIVE WINNING SEASONS (since 1970 merger)

San Francisco (1983-98)	16
Dallas (1970-85)	16
New England (2001-14)	14
Oakland (1970-80)	11

### MOST CONSECUTIVE WINNING SEASONS ALL-TIME

Dallas (1966-85)	20
San Francisco (1983-98)	16
Oakland (1965-80)	16
Chicago (1930-44)	15
New England (2001-14)	14
Green Bay (1934-47)	14
Cleveland (1957-69)	13

### **TO THE NINES**

The Patriots are the only team in the NFL to have recorded nine or more wins in each of the last 14 seasons.

MOST SEASONS OF 9+ WINS SINCE 2001

New England	14
Indianapolis	12
Green Bay	10
Philadelphia	10
Baltimore	9
Pittsburgh	9

PATRIOTS WIN 10 AGAIN IN 2014
-------------------------------

New England has reached at least 10 regular-season wins for 12 consecutive seasons, joining San Francisco (16) as the only teams to accomplish the feat. <u>Team Years Consecutive Seasons with 10+ Wins</u>

	leam	Years	Consecutive	Seasons Wit	<u>:n 10+ v</u>
	San Francisco	1983-19	98	16	
3	New England	2003-pr	esent	12	13323
	Indianapolis	5005-50	10	9	3333

### FORCING THE ISSUE

The Patriots lead the NFL with a +167 turnover margin since the 1994 season.

	NFL TURNOVER MARGIN SINCE 1994					
Rank	Team Turnover Margin					
<mark>1.</mark>	New England	+167				
2.	Kansas City	+91				
З.	Green Bay	+90				

### WHAT'S THE POINT?

During the past 15 seasons, the Patriots defense has always ranked higher in points allowed than in yards allowed except for 2007 when both ranked fourth.

	Avg. Points Allowed	Avg. Yds Allowed
<mark>2014</mark>	20.5 (9)	349.8 (13)
2013	21.1 (10)	373.1 (26)
2012	20.7 (9t)	373.3 (25)
2011	21.4 (15)	411.1 (31)
2010	19.6 (8)	365.5 (25)
2009	17.8 (5)	320.2 (11)
2008	19.3 (8)	309.0 (10)
2007	17.1 (4)	288.3 (4)
2006	14.8 (2)	294.4 (6)
2005	21.1 (17)	330.2 (26)
2004	16.3 (2t)	310.6 (9)
2003	14.9 (1)	291.6 (7)
2002	21.6 (17)	336.1 (23)
2001	17.0 (6)	334.5 (24)
2000	21.1 (17)	334.6 (20)

### NFL'S ROAD WARRIORS

Since the start of the 2000 season, the Patriots have the best regular-season road record.

TEAM	RECORD	PCT.
New England	77-42	.647
Philadelphia	73-44-1	.623
Indianapolis	72-46	.610
Pittsburgh	68-51	.571

### **DIVISIONAL DOMINANCE I**

The Patriots have the highest winning percentage vs. division opponents from November until the end of the season since 2002.

0110 0114 01	0.10 000001		02.
W	L	Т	Pct.
32	8	0	.800
34	10	0	.773
32	11	0	.744
34	13	1	.719
35	15	D	.694
	<b>32</b> 34 32 34	32         8           34         10           32         11           34         13	32         8         0           34         10         0           32         11         0           34         13         1



### PATRIOTS REFERENCE NOTES

### **DIVISIONAL DOMINANCE II**

The New England Patriots own a 65-18 (.783) record in regular season AFC East games since the beginning of the 2001 season, compiling the best intra-division record of any team in the NFL.

NFL'S TOP DIVISIONAL RECORDS SINCE 2001						
Team		W	L	Т	Pct.	
New England Pa	triots	65	18	0	.783	
Indianapolis Colts	6	61	23	0	.726	
Green Bay Packe	rs	60	24	1	.712	
Pittsburgh Steele	ers	60	27	Ο	.690	
AFC EAST DIVISIONAL RECORDS SINCE 2001						
<u>Team</u>	W	L	Т	Pct.	Div. Titles	Years
New England	65	18	0	.783	11	2001, 03-07, 09-13
New York Jets	39	45	0	.464	1	2002
Miami	36	48	Ο	.429	1	2008
	00	40	0		•	2000

NOTES: The Indianapolis Colts were members of the AFC East in 2001 and compiled a 3-5 divisional record that season. In 2002, the Patriots and Jets both finished with a 9-7 overall record and a 4-2 divisional record, but the Jets claimed the division title by virtue of having a better record against common opponents. In 2008, the Patriots and Dolphins both finished with an 11-5 overall record and a 4-2 divisional record, but Miami qualified for the playoffs due to a better conference record (8-4 to 7-5).

### STRONG IN THE SECOND HALF

Since 2001, the Patriots have done a remarkable job of finishing the season strong, compiling an NFL-best 81-21 (.794) record in games on or after Thanksgiving.

### PATRIOTS BEFORE AND AFTER THANKSGIVING SINCE 2001

Season	Pre-Thanksgiving	Post-Thanksgiving	Overall		
2001	5-5 (.500)	9-0 (1.000)	14-5*		
2002	6-5 (.545)	3-2 (.600)^	9-7		
2003	9-2 (818)	8-0 (1.000)	17-2*		
2004	9-1 (.900)	8-1 (.889)	17-2*		
2005	6-4 (.600)	5-3 (.625)	11-7*		
2006	7-3 (.700)	7-2 (.777)	14-5*		
2007	10-0 (1.000)	8-1 (.889)	18-1*		
2008	7-4 (.636)	4-1 (.800)	11-5		
2009	7-3 (.700)	3-4 (.429)	10-7*		
2010	8-2 (.800)	6-1 (.857)^	14-3*		
2011	7-3 (.700)	8-1 (.889)	15-4*		
2012	7-3 (.700)	6-2 (.750)^	13-5*		
2013	8-3 (.727)	5-2 (.833)	13-5*		
2014	9-2 ((.818)	1-1 (.500)	?????		
Totals	105-40 (.724)	81-21 (.794)	176-59		
*-Includes playoffs Apoludes games played on Thanksgiving					

\*-Includes playoffs ^Includes games played on Thanksgiving

### BEST RECORDS IN GAMES PLAYED ON OR AFTER THANKSGIVING SINCE 2001

(Includes regular-season and playoff games)

		แก่งเฉนบง	regulai	30030	n ana piayoi	1
<u>Tea</u>	m	W	L	Т	Pct.	
<mark>Nev</mark>	v England	81	21	0	.794	
Pitts	sburgh	64	31	0	.674	
San	Diego	54	32	0	.628	
Gre	en Bay	59	35	0	.628	
Phila	adelphia	58	36	0	.617	

### NFL'S BEST AT HOME

Since their state-of-the-art facility opened at the beginning of the 2002 season, the Patriots own the NFL's best record at home overall. The Patriots own an overall record of 87-15 (.853) at Gillette Stadium in regular season games and a 98-18 (.845) record including playoffs.

	BEST HOME RECORDS SINCE 2002												
		(includin	g playoff:	5)									
Team	W	L	Т	Pct.									
New England	98	18	0	.845									
Indianapolis	84	29	0	.743									
Baltimore	79	27	0	.745									
Pittsburgh	78	31	1	.716									
Seattle	78	32	0	.709									
Green Bay	76	34	1	.689									
Denver	73	36	0	.670									
San Diego	70	38	0	.648									
Philadelphia	67	45	0	.598									

### SHARP AT GILLETTE

The Patriots concluded a 20-game home winning streak with a 24-20 loss to the New York Giants on Nov. 6, 2011. It was the longest home win streak in team history. The Patriots own an overall record of 87-15 (.853) at Gillette Stadium in regular season games. The NFL record for most consecutive home victories is 27, achieved by Miami from 1971-74.

NNING PCT. SIN	ICE 1970 (M	INIMUM 25	GAMES):
dium	W-L-T	WIN PCT.	
tte Stadium	87-15-0	.853	
nge Bowl	101-22-1	.819	
ropolitan Stadiun	n 64-23-1	.733	
norial Coliseum	53-20-2	.726	
ız Field	79-30-1	.723	
INING STREAK/	<b>PATRIOTS H</b>	ISTORY (REG	SEASON)
irst Win	Last Wir	<u>1</u>	
ec. 12, 2008)	Oct. 16, 2	2011	
ec. 29, 2002)	Sept. 8, 2	2005	
lec. 30, 2012	Present		
lov. 26, 2006	Sept. 7, 2	2008	
ept. 18, 1976	Oct. 30,	1977	
	tium tte Stadium ropolitan Stadiur norial Coliseum z Field INING STREAK/ irst Win lec. 12, 2008 lec. 29, 2002 lec. 30, 2012 lov. 26, 2006	tium         W-L-T           tte Stadium         87-15-0           nge Bowl         101-22-1           ropolitan Stadium         64-23-1           norial Coliseum         53-20-2           z Field         79-30-1           INING STREAK/PATRIOTS H           irst Win         Last Wir           lec. 29, 2002         Sept. 8, 2           lec. 30, 2012         Present           lov. 26, 2006         Sept. 7, 2	Ite Stadium         87-15-0         .853           1ge Bowl         101-22-1         .819           ropolitan Stadium         64-23-1         .733           norial Coliseum         53-20-2         .726           z Field         79-30-1         .723           INING STREAK/PATRIOTS HISTORY (REG irst Win         Last Win           lec. 12, 2008         Oct. 16, 2011           lec. 29, 2002         Sept. 8, 2005           lec. 30, 2012         Present           lov. 26, 2006         Sept. 7, 2008



### PATRIOTS REFERENCE NOTES

### **TOP 10 OFFENSE IN 2013**

The Patriots offense finished seventh in the NFL with 384.5 yards per game in 2013. The Patriots offense has finished in the top 10 for seven straight seasons. Since the 1970 merger, the Patriots offense has finished in the top 10 a total of 17 times, including eight times under Bill Belichick.

Year	Rank
2014	6 (381.7)
2013	7 (384.5)
2012	1 (427.9)
2011	2 (428.0)
2010	8 (363.8)
2009	3 (397.3)
2008	5 (365.4)
2007	1 (411.3)

### **TOP OFFENSE**

The Patriots have finished in the top-10 in offense for seven straight seasons (2007-13), second only to the eight straight by New Orleans (2006-13). The last team to finish in the top-10 for nine straight seasons was Indianapolis (1999-2007).

The NFL record for the most consecutive seasons finishing in the top-10 in offense since the merger in 1970 is the San Francisco 49ers with 15 (1982-96).

### MODEL OF CONSISTENCY

The Patriots have 29 winning seasons since the 1970 merger. MOST WINNING SEASONS SINCE THE 1970 MERGER

IVIUSI	VVIININING
1. Pittsburgh	31
2. Dallas	30
3. New England	29
3. Miami	29
5. Minnesota	27
5. Denver	27
7. San Francisco	26

### PATRIOTS REACH 6,000 TOTAL YARDS

The Patriots finished seventh in the NFL with 6,152 total yards in 2013. It is the fifth time in team history and third straight season that the Patriots reached 6,000 yards in a season. The Patriots offense has 4,962 yards in 2014 and is on pace for 6,107 total tards.

### Patriots Most Total Net Yards/Season

6,848 in 2011 6,846 in 2012 6,580 in 2007 6,357 in 2009 6,152 in 2013

### A COMEBACK FOR THE AGES

The Patriots came back from a 24-point deficit to defeat the Broncos, 34-31, in overtime in a Sunday Night Football matchup on Nov. 24, 2013, marking the largest comeback win in team history, after trailing 24-0 at halftime.

New England's previous best comeback win was from a 23-0 deficit to win, 38-23, vs. Seattle (9/16/84). The Patriots also came back from 22 points down to win at the New York Giants, 23-22 (12/21/96). The Patriots have come from 21 points down to win four times, most recently vs. Buffalo (1/1/12).



EFERENCE



## PATRIOTS

### PATRIOTS CLINCH PLAYOFF SPOT FOR 15th TIME IN KRAFT'S 20 YEARS OF OWNERSHIP

New England has qualified for the playoffs 21 times in its 54-year history. The Patriots have earned 15 of those playoff berths in the 20 seasons since Robert Kraft purchased the team in 1994. New England has won 13 AFC East crowns under Kraft's leadership. The franchise has 16 division crowns overall (15 AFC East crowns) and has qualified as a Wild Card team on four occasions (1998, 1994, 1985 and 1976). The Patriots also qualified for the playoffs in 1982 as part of a 16-team tournament following a players' strike.



### PATRIOTS PLAYOFF TRENDS

Patriots Playoff Trends (Since NFL Merger in 1970)

All Time (24-17)	
vs. AFC	
vs. NFC	
Home	
Away	
Leading at Halftime	
Trailing at Halftime	
Tied at Halftime	
Leading After 3 Quarters	
Tied After 3 Quarters	
Trailing After 3 Quarters	
Decided by 7 Points or Less	
Decided By 3 Points or Less	
When Scoring First	
When Not Scoring First	
Positive Turnover Ratio	
Even Turnover Ratio	
Negative Turnover Ratio	
Winning or Even Penalty Ratio	
Losing Penalty Ratio	
With a 100-Yard Rusher	
Without a 100-Yard Rusher	
With a 100-Yard Receiver	
Without a 100-Yard Receiver	
When Allowing a 100-Yard Rusher	
When Not Allowing a 100-Yard Rusher	
When Allowing a 100-Yard Receiver 6-8	
When Not Allowing a 100-Yard Receiver	
With a 300-Yard Passer	
Without a 300-Yard Passer	
Allowing a 300-Yard (net) Passer 6-2	
Not Allowing a 300-Yard (net) Passer 18-15	

### ANNUAL ACHIEVEMENTS

The Patriots won more than half of their games for the 14th straight year after improving to a 9-2 record with the win vs. Detroit on Nov. 23. They are the first team to win more than half of their games in 14 straight seasons since free agency began in 1993.

The Patriots are the third team to win more than half of their games in 14 straight seasons since the 1970 AFL-NFL merger, joining the 49ers (16 straight from 1983-1998) and the Cowboys (16 straight from 1970-85).

The Patriots have now won nine or more games in 18 of the 21 seasons Robert Kraft has owned the team.

Dallas (1970-85)	16
New England (2001-14)	
Oakland (1970-80)	11

### **MOST 9-WIN SEASONS SINCE 2001**

The Patriots are the only team in the NFL to have recorded nine or more wins in each of the last 14 seasons.

#### MOST SEASONS OF 9+ WINS SINCE 2001

New Englan																									
Indianapolis																									.12
Green Bay .																									.10
Philadelphia																									
Baltimore																									
Pittsburgh .	·	·	·	·	·	·	·	·	·	·	·	·	·	·	·	·	·	·	·	·	·	·	·	·	. 9

### PATRIOTS WIN 10+ FOR THE 12th STRAIGHT YEAR

New England reached at least 10 regular-season wins for the 12th consecutive season in 2014. San Francisco (16) is the only other team to accomplish the feat.

### MOST SEASONS OF 10+ WINS SINCE1970

Team	Years	Consecutive Seasons With 10+ Wi	ns
San Francisco	1983-19	998 16	
New England	2003-14	4 12	

### PATRIOTS NEAR THE TOP WITH 29 WINNING SEASONS SINCE THE NFL MERGER

The Patriots have 29 winning seasons since the 1970 merger.

MOST WINNING SEASONS THE 1970 MERGER
Pittshurgh 31

Pittsburgh	اد
Dallas	30
New England	29
Miami	29
Minnesota	27
Denver	27
San Francisco	26

### PATRIOTS EARN THE TWO SEED IN AFC

With the New England Patriots' 34-20 victory over Buffalo (12/29/13) in the 2013 season finale, the Patriots earned the number two seed in the AFC playoff field. The Patriots have advanced to the Super Bowl in four of the six seasons (1978, <u>1996</u>, <u>2001</u>, <u>2004</u>, <u>2011</u> and 2013) that they have earned the two seed, winning in two (2001 and 2004) of those three appearances.

### NFL MARK FOR MOST FIRST-ROUND BYES

The Patriots earned a first-round bye in the 2013 NFL playoffs and lead the NFL with nine first-round byes since the current NFL playoff format was instituted in 1990. The Patriots earned a first-round bye for the fourth consecutive season, becoming the third NFL team to record four straight byes and the first AFC team to do so, joining Dallas and San Francisco, who did so from 1992 through 1995.

### MOST SEASONS EARNING A BYE SINCE 12-TEAM PLAYOFF FORMAT IN 1990

New England
Pittsburgh
San Francisco
Denver

### PATRIOTS EARNED ANOTHER BYE

The Patriots secured a first round playoff bye for the eighth time since 2001—a quantity unmatched by any team in the NFL in the last 13 years. During that time, the Chicago Bears and Pittsburgh Steelers have locked up a bye four times and the Indianapolis Colts and Philadelphia Eagles have earned a first-round pass three times.

MOS	Т	S	E	A	S	0	N	IS	E	E/	٩F	R	VI	N	IC	3 /	A	В	Y	Έ	5	51	N	С	Е	2001
<b>New Englan</b>	d.																									.8 🖓
Chicago																										
Pittsburgh .																										
Atlanta																										
Indianapolis																										
Philadelphia			2	ς.	2	2	4	1			0	9				2			2			Q	9	4		3

PLAYOFFS



## PATRIOTS Network

The Patriots Football Network (PFN) is the full portfolio of media offerings from the three-time Super Bowl Champion New England Patriots. PFN provides Patriots content produced both in-house and with media partners spanning print, television, radio and the Internet.

### PATRIOTS ALL ACCESS

The Emmy-Award winning "Patriots All Access" airs weekly throughout the season on WBZ, Channel 4 in Boston and regional affiliates. Patriots All Access features exclusive, behind-the-scenes access and in-depth weekly features on Patriots players and personnel. Hosted by WBZ's Steve Burton, the show features weekly sit-downs with Coach Bill Belichick, including the popular "Belestrator" segment where the coach breaks down upcoming opponents

Patriots All-Access airs Fridays from 7:00 - 8:00 p.m. on WBZ-TV and Sunday from 9:00 a.m. - 10:00 a.m. on TV 38 - Boston, MA; WWLP in Springfield, MA; WCAX in Burlington, VT; WVII in Bangor, ME; WMTW in Portland, ME; WCTX in Hartford, CT and WPRI in Providence, RI. Check your local listings for airtime.



### TOTALLY PATRIOTS



Totally Patriots is a unique, one of a kind Patriots show aimed for the next generation of Patriots fans. This weekly, youth oriented football show allows school aged fans unprecedented access to their favorite players, enabling them to ask questions in a relaxed, informal setting. It airs on TV-38 on Saturday at morning 10 a.m.

### PATRIOTS TODAY AND PATRIOTS THIS WEEK

### PATRIOTS TODAY: Available daily at Patriots.com.

PATRIOTS THIS WEEK: Saturdays 10:30 p.m. on Comcast Sports Net.

Patriots Today gives fans a daily, in-depth look at the club that is unmatched by any other outlet. Hosted by Jackie Brittain with daily reports from Brian Lowe and twice-weekly analysis from PFW's Paul Perillo. Patriots Today produces multiple segments each day during the season, with upwards of 45 minutes of up-tothe minute Patriots news, information and analysis throughout the day. Patriots Today is the only place fans can watch complete broadcasts of full-length press conferences on a daily basis, plus daily locker room uncut segments. Every Saturday at 10:30 p.m. on Comcast Sports Net, Scott Zolak will bring you Patriots This Week, providing a thorough recap of each week's developments.

### PATRIOTS.COM

#### NEWS

Patriots.com features daily updates and exclusive content from the writers of Patriots Football Weekly, offering everything from breaking news to player features and the popular "Ask PFW" postings.

### VIDEO

The first professional sports team website to offer streaming video provides Patriots fans with a variety of exclusive video content. Visitors can choose their channel and watch exclusive video from news to cheerleaders. Patriots.com also features video of every Patriots press conference, including postgame press conferences and Coach Belichick's weekday media updates.

#### AUDIO

Patriots Web Radio programming is available exclusively on Patriots.com beginning at noon each day, Monday through Friday. Kicking off the programming lineup is PFW In Progress, a daily online program that features candid commentary from the writers of Patriots Football Weekly. Following PFW In Progress is Patriots Playbook, hosted by John Rooke, featuring items from around the NFL. Fantasy Football Champs and Football Nation round out the Patriots.com radio lineup. Patriots.com also offers streaming audio of every Patriots press conference, as well as archives of Patriots.com Radio shows and exclusive podcasts.

### WEEI

WEEI Sports Radio broadcasts Patriots Monday each week, offering fans unique insight and analysis from Coach Belichick and Tom Brady in addition to other Patriots players. WEEI will broadcast Patriots Monday live from Gillette Stadium each Monday, kicking off with Dennis & Callahan at 6:00 a.m.

### PATRIOTS FRIDAY ON WAAF

WAAF broadcasts Patriots Friday each week, offering fans a look ahead at the weekend's game, match ups and rivalries. Various Patriots players will be featured on air.WAAF will broadcast Patriots Fridays each week throughout the season with Greg Hill from the Hill-Man Morning Radio Show.

### 98.5 THE SPORTS HUB PATRIOTS **RADIO NETWORK**

A new era in Patriots Radio history began in 2009, with the move of the game broadcasts to 98.5 FM, Boston's Sports Hub. The transition to Boston's new all-sports radio station insures that Patriots fans will continue to hear every kick, block and tackle in stereo, and without static, in crystal-clear FM quality. Fans all over New England will be able to listen in to any of 37 stations on the Safety Insurance 98.5 The Sports Hub Patriots Radio Network, starting with Patriots Preview three hours before kickoff, and capped off with Patriots Postgame for three hours after the final gun. FLAGSHIP STATION

98.5 FM

98.5 FM

102.1 FM

1420 AM

1280 AM

1230 AM

1420 AM 95.3 FM 1480 AM

100.1 FM

1490 AM

102.9 FM 98.5 FM

92.9 FM

1390 AM

1080 AM

1350 AM

102.3 FM

1490 AM

940 AM

95.1 FM

WBZ-FM. .Boston

WB7-FM

WAQY. WBEC

**WPKZ** 

WNAW

WBSM

WPVQ

WSAR

**WWFX** 

WXTK

WMRC

WBLM

**WEBB** 

WEZQ

WEGP

WTIC

WINY

WMOS

WGCH

WINE

Massachusetts

.Boston .Springfield

Pittsfield

Fitchburg

Greenfield

Worcester

.Fall River

Hyannis

.Portland

Augusta

Bangor Presque Isle

Hartford

Putnam

.Milford

North Adams.

New Bedford

Maine

Connecticut

New London

Greenwich

Brookfield



WPKQ	New Hampshi Nashua North Conway Hampton Portsmouth/	106.3 FM /103.7 FM
WNNH WLNH WEMJ WINQ WXXK	.Laconia .Laconia .Keene	99.1 FM 98.3 FM 1490 AM 98.7 FM 100.5 FM
WDVT WIKE WKVT WRFK FM	Vermont Burlington Rutland Newport Brattleboro Barre/Montp .St. Johnsbury	
	Rhode Island Providence Providence	630 AM 99.7 FM
WUSP WUSP WRCK WPUT	Ultica	95.5 FM 1550 AM 1480 AM 1510 AM

SECOND WINNINGEST PRO SPORTS TEAM SINCE 1994



### PATRIOTS ARE SECOND WINNINGEST PRO SPORTS FRANCHISE SINCE 1994

Since the 1994 season, the Patriots have won 68.2 percent of their regular season games (227-106), compiling the second-highest winning percentage in major American professional sports over that period. Since 1994, there have been 143 franchises that have fielded teams in the five major American sports leagues (NFL, MLB, NBA, NHL and MLS).

### HIGHEST WINNING PERCENTAGE IN MAJOR AMERICAN PROFESSIONAL SPORTS, 1994-PRESENT

(Regular Season – Includes National Football League, Major League Baseball, National Basketball Association, National Hockey League and Major League Soccer) Records updated through games of December 8, 2014

1         San Antonio Spurs         NBA         1106         505         0         0.667           2         New England Patriots         NFL         227         106         0         0.6687           3         Detroit Red Wings         NFL         214         118         1         0.640           4         Green Bay Packers         NFL         214         118         1         0.640           4         Los Angeles Lakers         NRL         208         124         1         0.647           7         Indianapolis Colts         NFL         201         132         0         0.640           9         New Jersey Devils         NHL         813         499         206         0.603           10         Denner Broncos         NFL         201         132         0         0.644           10         New Jersey Devils         NHL         813         499         206         0.603           11         Palas Stars         NHL         763         513         227         0.583           12         Dallas Stars         NBA         940         673         0         0.582           13         Colorado Avalanche/Quebec Nordiques	Rk	Team	Lg	w	L	T/OTL	Pct.
3         Detroit Red Wings         NHL         896         409         213         0.664           4         Green Bay Packers         NFL         214         118         1         0.644           Los Angeles Lakers         NBA         1011         602         0         0.627           6         Pittsburgh Steelers         NFL         203         130         0         0.610           8         Derver Broncos         NFL         201         132         0         0.604           9         New Jersey Devils         NHL         813         499         206         0.603           10         Seattle Sounders FC         MLS         94         54         48         0.602           11         New York Vankees         MLB         1970         1361         0         0.583           12         Dalas Stars         NHL         763         513         227         0.583           12         Dalas Mavericks         NBA         940         673         0         0.582           16         Dalas Mavericks         NBA         926         688         0         0.574           18         Atlanta Braves         MLB         190 <th>1</th> <th>San Antonio Spurs</th> <th>NBA</th> <th>1106</th> <th>505</th> <th>0</th> <th>0.687</th>	1	San Antonio Spurs	NBA	1106	505	0	0.687
4         Green Bay Packers         NFL         214         118         0.6427           6         Pittsburgh Steelers         NFL         208         124         1         0.6267           7         Indianapolis Colts         NFL         203         130         0         0.610           8         Denver Broncos         NFL         201         132         0         0.604           9         New Jersey Devils         NHL         813         499         206         0.603           10         Seattle Sounders FC         MLS         94         54         48         0.602           11         New Vork Vankees         MLB         1970         1361         0         0.591           12         Dallas Stars         NHL         763         513         212         0.583           14         Utal Jazz         NBA         940         673         0         0.583           14         Dallas Mavericks         NBA         929         685         0         0.576           17         Phoenk Suns         NBA         921         691         0         0.571           18         Atlanta Braves         MLB         1905	2	New England Patriots	NFL	227	106	0	0.682
5         Los Angeles Lakers         NBA         1011         602         0         0.627           6         Pittsburgh Steelers         NFL         203         130         0         0.627           7         Indianapolis Colts         NFL         201         132         0         0.604           8         Derver Broncos         NFL         201         132         0         0.603           10         Seattle Sounders FC         MLS         94         54         48         0.602           11         New York Vankees         MLB         1970         1361         0         0.591           12         Dalas Stars         NHL         763         513         227         0.583           14         Utah Jazz         NBA         940         6473         0         0.582           16         Dalas Mavericks         NBA         929         685         0         0.576           17         Phoenix Suns         NBA         921         648         0         0.571           18         Miami Heat         NBA         921         691         0         0.571           18         Miami Heat         NBA         921	3	Detroit Red Wings	NHL	896	409	213	0.660
6         Pittsburgh Steelers         NFL         208         124         1         0.626           7         Indianapolis Colts         NFL         203         130         0         0.610           8         Denver Broncos         NFL         201         132         0         0.603           9         New Jersey Devils         NHL         813         499         206         0.603           10         Seattle Sounders FC         MLB         1970         1361         0         0.591           11         New York Yankees         NHL         763         513         227         0.583           11         Utah Jazz         NBA         940         673         0         0.582           14         Utah Jazz         NBA         940         673         0         0.582           15         Colorado Avalanche/Quebec Nordiques         NHL         784         534         199         0.5571           18         Miami Heat         NBA         926         688         0         0.571           18         Miami Heat         NBA         914         698         0         0.567           10         Khangeles Galaxy         MLS <td>4</td> <td>Green Bay Packers</td> <td>NFL</td> <td>214</td> <td>118</td> <td>1</td> <td>0.644</td>	4	Green Bay Packers	NFL	214	118	1	0.644
7       Indianapolis Colts       NFL       203       130       0       0.610         8       Denver Broncos       NFL       201       132       0       0.604         9       New Jersey Devils       NHL       813       499       206       0.603         10       Seattle Sounders FC       MLS       94       54       48       0.602         11       New York Yankees       MLB       1970       1361       0       0.591         12       Dallas Stars       NHL       763       513       227       0.583         14       Utah Jazz       NBA       940       673       0       0.583         15       Colorado Avalanche/Quebec Nordiques       NBA       929       688       0       0.576         17       Phoenix Suns       NBA       921       691       0       0.571         18       Miami Heat       NBA       921       691       0       0.571         10       Los Angeles Galaxy       MLS       281       199       114       0.562         21       Oklahoma City/Seattle Thunder       NBA       914       698       0       0.567         22       St. Loui	5	Los Angeles Lakers	NBA	1011	602	0	0.627
8         Denver Broncos         NFL         201         132         0         0.604           9         New Jersey Devils         NHL         813         499         206         0.603           10         Seattle Sounders FC         MLS         94         54         48         0.602           11         New York Yankees         MLB         1970         1361         0         0.591           12         Dallas Stars         NHL         763         513         227         0.583           14         Utah Jazz         NBA         940         673         0         0.582           16         Dallas Mavericks         NBA         926         688         0         0.574           17         Phoenix Suns         NBA         926         688         0         0.571           18         Atlanta Braves         MLB         1905         1429         0         0.571           18         Miami Heat         NBA         924         688         0         0.562           21         Oklahoma City/Seattle Thunder         NBA         914         698         0         0.567           221         Oklahoma City/Seattle Thunder	6	Pittsburgh Steelers	NFL	208	124	1	0.626
9         New Jersey Devils         NHL         813         499         206         0.603           10         Seattle Sounders FC         MLS         94         54         48         0.602           11         New York Yankees         MLB         1970         1361         0         0.591           12         Dallas Stars         NHL         782         523         212         0.585           13         Philadelphia Flyers         NHL         782         534         199         0.582           14         Utah Jazz         NBA         940         673         0         0.582           16         Dallas Mavericks         NBA         929         685         0         0.576           17         Phoenix Suns         NBA         921         691         0         0.571           18         Miami Heat         NBA         914         698         0         0.567           212         St. Louis Blues         NHL         750         557         212         0.564           23         San Jose Sharks         NHL         750         549         218         0.563           24         Botton Bruins         NHL <t< td=""><td>7</td><td>Indianapolis Colts</td><td>NFL</td><td>203</td><td>130</td><td>0</td><td>0.610</td></t<>	7	Indianapolis Colts	NFL	203	130	0	0.610
10         Seattle Sounders FC         MLS         94         54         48         0.602           11         New York Yankees         MLB         1970         1361         0         0.591           12         Dallas Stars         NHL         763         513         227         0.583           13         Philadelphia Flyers         NHL         763         513         227         0.583           14         Utah Jazz         NBA         940         673         0         0.582           16         Dallas Mavericks         NBA         929         685         0         0.576           17         Phoenix Suns         NBA         926         688         0         0.571           18         Miami Heat         NBA         921         691         0         0.571           10         Los Angeles Galaxy         MLS         281         199         114         0.569           21         Oklahoma City/Seattle Thunder         NBA         941         698         0         0.567           22         St. Louis Blues         NHL         750         557         212         0.564           23         San Jose Sharks         NHL<	8	Denver Broncos	NFL	201	132	0	0.604
11         New York Yankees         MLB         1970         1361         0         0.591           12         Dallas Stars         NHL         782         523         212         0.583           14         Utah Jazz         NBA         940         673         0         0.583           14         Utah Jazz         NBA         940         673         0         0.583           15         Colorado Avalanche/Quebec Nordiques         NHL         784         534         199         0.582           16         Dallas Mavericks         NBA         920         685         0         0.576           17         Phoenix Suns         NBA         926         688         0         0.571           18         Miani Heat         NBA         921         691         0         0.571           10         Los Angeles Galaxy         MLS         281         199         114         0.569           21         Oklahoma City/Seattle Thunder         NBA         914         698         0         0.567           23         San Jose Sharks         NHL         750         557         212         0.564           24         Pittsburgh Penguins	9	New Jersey Devils	NHL	813	499	206	0.603
12       Dallas Stars       NHL       782       523       212       0.585         13       Philadelphia Flyers       NHL       763       513       227       0.583         14       Utah Jazz       NBA       940       673       0       0.583         15       Colorado Avalanche/Quebec Nordiques       NHL       784       534       199       0.582         16       Dallas Mavericks       NBA       929       685       0       0.574         17       Phoenix Suns       NBA       926       688       0       0.571         18       Atlanta Braves       MLB       1905       1429       0       0.571         18       Miami Heat       NBA       921       691       0       0.567         21       Oklahoma City/Seattle Thunder       NBA       914       698       0       0.567         21       Oklahoma City/Seattle Thunder       NBA       914       698       0       0.563         23       San Jose Sharks       NHL       750       557       212       0.564         21       Oklahoma City/Seattle Thunder       NBA       898       714       0       0.557	10	Seattle Sounders FC	MLS	94	54	48	0.602
13       Philadelphia Flyers       NHL       763       513       227       0.583         14       Utah Jazz       NBA       940       673       0       0.583         15       Colorado Avalanche/Quebec Nordiques       NHL       784       534       199       0.582         16       Dallas Mavericks       NBA       929       685       0       0.576         17       Phoenix Suns       NBA       926       688       0       0.571         18       Miami Heat       NBA       921       691       0       0.571         18       Miami Heat       NBA       921       691       0       0.567         10       Los Angeles Galaxy       MLS       281       199       114       0.569         21       Oklahoma City/Seattle Thunder       NBA       914       698       0       0.567         22       St. Louis Blues       NHL       750       549       218       0.564         23       San Jose Sharks       NHL       763       571       182       0.563         24       Boston Bruins       NHL       740       548       230       0.563         24       Boston R		New York Yankees	MLB	1970			0.591
14       Utah Jazz       NBA       940       673       0       0.583         15       Colorado Avalanche/Quebec Nordiques       NHL       784       534       199       0.582         16       Dallas Mavericks       NBA       929       685       0       0.576         17       Phoenix Suns       NBA       926       688       0       0.571         18       Atlanta Braves       MLB       1905       1429       0       0.571         18       Miami Heat       NBA       921       691       0       0.571         10       Los Angeles Galaxy       MLS       281       199       114       0.569         21       Oklahoma City/Seattle Thunder       NBA       914       698       0       0.567         22       St. Louis Blues       NHL       750       549       218       0.563         23       San Jose Sharks       NHL       740       548       230       0.553         24       Boston Bruins       NHL       740       548       230       0.553         27       Vancouver Canucks       NHL       738       562       218       0.556         27       Indi	12	Dallas Stars	NHL	782	523	212	0.585
15       Colorado Avalanche/Quebec Nordiques       NHL       784       534       199       0.582         16       Dallas Mavericks       NBA       929       685       0       0.576         17       Phoenix Suns       NBA       926       688       0       0.571         18       Atlanta Braves       MLB       1905       1429       0       0.571         18       Miami Heat       NBA       921       691       0       0.571         10       Los Angeles Galaxy       MLS       281       199       114       0.569         21       Oklahoma City/Seattle Thunder       NBA       914       698       0       0.557         22       St. Louis Blues       NHL       750       549       218       0.566         23       San Jose Sharks       NHL       740       548       230       0.563         24       Boston Bruins       NHL       740       548       230       0.563         24       Boston Regins       NFL       185       146       1       0.557         27       Vancouver Canucks       NBA       897       715       0       0.556         30       Ba	13	Philadelphia Flyers	NHL	763	513	227	0.583
16         Dallas Mavericks         NBA         929         685         0         0.576           17         Phoenix Suns         NBA         926         688         0         0.574           18         Atlanta Braves         MLB         1905         1429         0         0.571           18         Miami Heat         NBA         921         691         0         0.571           20         Los Angeles Galaxy         MLS         281         199         114         0.569           21         Oklahoma City/Seattle Thunder         NBA         914         698         0         0.557           22         St. Louis Blues         NHL         750         557         212         0.564           23         San Jose Sharks         NHL         763         571         182         0.563           24         Pittsburgh Penguins         NHL         740         548         200         0.563           27         Vancouver Canucks         NHL         738         562         218         0.555           28         Houston Rockets         NBA         897         715         0         0.556           31         Ottawa Senators	14	Utah Jazz	NBA	940	673	0	0.583
17       Phoenix Suns       NBA       926       688       0       0.574         18       Atlanta Braves       MLB       1905       1429       0       0.571         18       Miami Heat       NBA       921       691       0       0.571         10       Los Angeles Galaxy       MLS       281       199       114       0.569         21       Oklahoma City/Seattle Thunder       NBA       914       698       0       0.567         22       St. Louis Blues       NHL       750       557       212       0.564         23       San Jose Sharks       NHL       740       548       230       0.563         24       Boston Bruins       NHL       740       548       230       0.563         24       Boston Bruins       NHL       740       548       230       0.558         25       Vancouver Canucks       NHL       738       562       218       0.557         27       Vancouver Canucks       NBA       897       715       0       0.556         30       Baltimore Ravens       NFL       186       134       1       0.553         31       Ottawa Senators <td>15</td> <td>Colorado Avalanche/Quebec Nordiques</td> <td>NHL</td> <td>784</td> <td>534</td> <td>199</td> <td>0.582</td>	15	Colorado Avalanche/Quebec Nordiques	NHL	784	534	199	0.582
18       Atlanta Braves       MLB       1905       1429       0       0.571         18       Miami Heat       NBA       921       691       0       0.571         20       Los Angeles Galaxy       MLS       281       199       114       0.569         21       Oklahoma City/Seattle Thunder       NBA       914       698       0       0.567         22       St. Louis Blues       NHL       750       549       218       0.563         23       San Jose Sharks       NHL       750       557       212       0.564         24       Pottsburgh Penguins       NHL       740       548       230       0.563         24       Boston Bruins       NHL       740       548       230       0.563         25       Vancouver Canucks       NHL       738       562       218       0.557         29       Indiana Pacers       NBA       897       715       0       0.556         30       Baltimore Ravens       NFL       166       134       1       0.553         31       Ottawa Senators       NHL       728       579       210       0.544         33       Boston Red	16	Dallas Mavericks	NBA	929	685	0	0.576
18       Miami Heat       NBA       921       691       0       0.571         20       Los Angeles Galaxy       MLS       281       199       114       0.569         21       Oklahoma City/Seattle Thunder       NBA       914       698       0       0.567         22       St. Louis Blues       NHL       750       557       212       0.564         23       San Jose Sharks       NHL       750       557       212       0.563         24       Pittsburgh Penguins       NHL       763       571       182       0.563         24       Boston Bruins       NHL       740       548       230       0.563         26       Philadelphia Eagles       NFL       185       146       1       0.559         27       Vancouver Canucks       NBA       898       714       0       0.557         29       Indiana Pacers       NBA       897       715       0       0.554         31       Ottawa Senators       NFL       166       134       1       0.553         31       Ottawa Senators       NHL       719       577       209       0.544         32       San Franci	17	Phoenix Suns	NBA	926	688	0	0.574
20         Los Angeles Galaxy         MLS         281         199         114         0.569           21         Oklahoma City/Seattle Thunder         NBA         914         698         0         0.567           22         St. Louis Blues         NHL         750         549         218         0.566           23         San Jose Sharks         NHL         750         557         212         0.563           24         Boston Bruins         NHL         740         548         230         0.563           24         Boston Bruins         NHL         740         548         230         0.553           26         Philadelphia Eagles         NFL         185         146         1         0.557           27         Vancouver Canucks         NBA         898         714         0         0.557           29         Indiana Pacers         NBA         897         715         0         0.556           31         Ottawa Senators         NFL         182         150         1         0.544           33         Boston Red Sox         MLB         1825         1511         0         0.547           34         Washington Capitals	18	Atlanta Braves	MLB	1905	1429	0	0.571
21       Oklahoma City/Seattle Thunder       NBA       914       698       0       0.567         22       St. Louis Blues       NHL       750       549       218       0.566         23       San Jose Sharks       NHL       750       557       212       0.564         24       Pittsburgh Penguins       NHL       740       548       230       0.563         24       Boston Bruins       NHL       740       548       230       0.563         26       Philadelphia Eagles       NFL       185       146       1       0.557         27       Vancouver Canucks       NHL       738       562       218       0.558         28       Houston Rockets       NBA       897       715       0       0.556         29       Indiana Pacers       NBA       897       715       0       0.553         31       Ottawa Senators       NFL       182       150       1       0.544         33       Boston Red Sox       MLB       1825       1511       0       0.547         34       Washington Capitals       NHL       719       587       209       0.544         35       Nas	18	Miami Heat	NBA	921	691	0	0.571
22       St. Louis Blues       NHL       750       549       218       0.566         23       San Jose Sharks       NHL       750       557       212       0.564         24       Pittsburgh Penguins       NHL       763       571       182       0.563         24       Boston Bruins       NHL       740       548       230       0.563         26       Philadelphia Eagles       NFL       185       146       1       0.557         27       Vancouver Canucks       NHL       738       562       218       0.558         28       Houston Rockets       NBA       898       714       0       0.557         29       Indiana Pacers       NBA       897       715       0       0.556         30       Baltimore Ravens       NFL       182       150       1       0.549         31       Ottawa Senators       NFL       182       150       1       0.548         33       Boston Red Sox       MLB       1825       1511       0       0.547         34       Washington Capitals       NHL       719       587       209       0.544         35       Nashville Predat	20	Los Angeles Galaxy	MLS	281	199	114	0.569
23       San Jose Sharks       NHL       750       557       212       0.564         24       Pittsburgh Penguins       NHL       763       571       182       0.563         24       Boston Bruins       NHL       740       548       230       0.563         26       Philadelphia Eagles       NFL       185       146       1       0.559         27       Vancouver Canucks       NHL       738       562       218       0.556         28       Houston Rockets       NBA       898       714       0       0.557         29       Indiana Pacers       NBA       897       715       0       0.556         30       Baltimore Ravens       NFL       166       134       1       0.553         31       Ottawa Senators       NFL       182       150       1       0.549         32       San Francisco 49ers       NFL       182       1511       0       0.547         34       Washington Capitals       NHL       719       587       209       0.544         35       Nashville Predators       NHL       574       476       162       0.540         35       Portland	21	Oklahoma City/Seattle Thunder	NBA	914	698	0	0.567
24       Pittsburgh Penguins       NHL       763       571       182       0.563         24       Boston Bruins       NHL       740       548       230       0.563         26       Philadelphia Eagles       NFL       185       146       1       0.559         27       Vancouver Canucks       NHL       738       562       218       0.558         28       Houston Rockets       NBA       897       715       0       0.557         29       Indiana Pacers       NBA       897       715       0       0.556         30       Baltimore Ravens       NFL       166       134       1       0.553         31       Ottawa Senators       NFL       182       150       1       0.549         32       San Francisco 49ers       NFL       182       150       1       0.548         33       Boston Red Sox       MLB       1825       1511       0       0.547         34       Washington Capitals       NHL       574       476       162       0.540         35       Portland TrailBlazers       NBA       871       741       0       0.540         35       Chicago Fi	22	St. Louis Blues	NHL	750	549	218	0.566
24         Boston Bruins         NHL         740         548         230         0.563           26         Philadelphia Eagles         NFL         185         146         1         0.559           27         Vancouver Canucks         NHL         738         562         218         0.558           28         Houston Rockets         NBA         898         714         0         0.557           29         Indiana Pacers         NBA         897         715         0         0.556           30         Baltimore Ravens         NFL         166         134         1         0.553           31         Ottawa Senators         NFL         182         150         1         0.547           32         San Francisco 49ers         NFL         182         1511         0         0.547           33         Boston Red Sox         MLB         1825         1511         0         0.547           34         Washington Capitals         NHL         574         476         162         0.540           35         Portland TrailBlazers         NBA         871         741         0         0.540           35         Chicago Fire	23	San Jose Sharks	NHL	750	557	212	0.564
26       Philadelphia Eagles       NFL       185       146       1       0.559         27       Vancouver Canucks       NHL       738       562       218       0.558         28       Houston Rockets       NBA       898       714       0       0.557         29       Indiana Pacers       NBA       897       715       0       0.556         30       Baltimore Ravens       NFL       166       134       1       0.553         31       Ottawa Senators       NFL       182       150       1       0.549         32       San Francisco 49ers       NFL       182       1511       0       0.547         34       Washington Capitals       NHL       719       587       209       0.544         35       Nashville Predators       NHL       719       587       209       0.544         35       Nashville Predators       NHL       719       587       209       0.544         36       Chicago Fire       MLS       222       180       129       0.540         37       Houston Dynamo       MLS       112       90       86       0.538         39       Dallas Cowbo	24	Pittsburgh Penguins	NHL	763	571	182	0.563
27       Vancouver Canucks       NHL       738       562       218       0.558         28       Houston Rockets       NBA       898       714       0       0.557         29       Indiana Pacers       NBA       897       715       0       0.556         30       Baltimore Ravens       NFL       166       134       1       0.553         31       Ottawa Senators       NHL       728       579       210       0.549         32       San Francisco 49ers       NFL       182       150       1       0.548         33       Boston Red Sox       MLB       1825       1511       0       0.544         34       Washington Capitals       NHL       719       587       209       0.544         35       Nashville Predators       NHL       574       476       162       0.540         35       Portland TrailBlazers       NBA       871       741       0       0.544         36       Chicago Fire       MLS       222       180       129       0.540         37       Pate       Moston Dynamo       MLS       112       90       86       0.538         39	24	Boston Bruins	NHL	740	548	230	0.563
28         Houston Rockets         NBA         898         714         0         0.557           29         Indiana Pacers         NBA         897         715         0         0.556           30         Baltimore Ravens         NFL         166         134         1         0.553           31         Ottawa Senators         NHL         728         579         210         0.549           32         San Francisco 49ers         NFL         182         150         1         0.548           33         Boston Red Sox         MLB         1825         1511         0         0.547           34         Washington Capitals         NHL         719         587         209         0.544           35         Nashville Predators         NHL         574         476         162         0.540           35         Portland TrailBlazers         NBA         871         741         0         0.540           36         St. Louis Cardinals         MLS         222         180         129         0.540           379         Houston Dynamo         MLS         112         90         86         0.538           39         Dallas Cowboys	26	Philadelphia Eagles	NFL	185	146	1	0.559
29       Indiana Pacers       NBA       897       715       0       0.556         30       Baltimore Ravens       NFL       166       134       1       0.553         31       Ottawa Senators       NHL       728       579       210       0.549         32       San Francisco 49ers       NFL       182       150       1       0.548         33       Boston Red Sox       MLB       1825       1511       0       0.547         34       Washington Capitals       NHL       719       587       209       0.544         35       Nashville Predators       NHL       574       476       162       0.540         35       Portland TrailBlazers       NBA       871       741       0       0.540         36       St. Louis Cardinals       MLS       222       180       129       0.540         37       Portland TrailBlazers       NBA       871       741       0       0.540         37       Portland TrailBlazers       NBA       871       741       0       0.540         38       St. Louis Cardinals       MLS       112       90       86       0.538         39	27	Vancouver Canucks	NHL	738	562	218	0.558
30       Baltimore Ravens       NFL       166       134       1       0.553         31       Ottawa Senators       NHL       728       579       210       0.549         32       San Francisco 49ers       NFL       182       150       1       0.548         33       Boston Red Sox       MLB       1825       1511       0       0.547         34       Washington Capitals       NHL       719       587       209       0.544         35       Nashville Predators       NHL       574       476       162       0.540         35       Portland TrailBlazers       NBA       871       741       0       0.540         35       Chicago Fire       MLS       222       180       129       0.540         36       St. Louis Cardinals       MLB       1798       1535       0       0.539         39       Houston Dynamo       MLS       112       90       86       0.538         39       Dallas Cowboys       NFL       179       154       0       0.536         41       Anaheim Ducks       NHL       707       597       215       0.536         43       Chicago Blac	28	Houston Rockets	NBA	898	714	0	0.557
31       Ottawa Senators       NHL       728       579       210       0.549         32       San Francisco 49ers       NFL       182       150       1       0.548         33       Boston Red Sox       MLB       1825       1511       0       0.547         34       Washington Capitals       NHL       719       587       209       0.544         35       Nashville Predators       NHL       574       476       162       0.540         35       Portland TrailBlazers       NBA       871       741       0       0.540         35       Chicago Fire       MLS       222       180       129       0.540         36       St. Louis Cardinals       MLB       1798       1535       0       0.539         39       Houston Dynamo       MLS       112       90       86       0.538         39       Dallas Cowboys       NFL       179       154       0       0.538         41       Buffalo Sabres       NHL       711       601       205       0.536         41       Anaheim Ducks       NHL       707       597       215       0.536         43       Chicago Blac	29	Indiana Pacers	NBA	897	715	0	0.556
32       San Francisco 49ers       NFL       182       150       1       0.548         33       Boston Red Sox       MLB       1825       1511       0       0.547         34       Washington Capitals       NHL       719       587       209       0.544         35       Nashville Predators       NHL       574       476       162       0.540         35       Portland TrailBlazers       NBA       871       741       0       0.540         35       Chicago Fire       MLS       222       180       129       0.540         38       St. Louis Cardinals       MLB       1798       1535       0       0.539         39       Houston Dynamo       MLS       112       90       86       0.538         39       Dallas Cowboys       NFL       179       154       0       0.538         41       Buffalo Sabres       NHL       711       601       205       0.536         43       Chicago Blackhawks       NHL       707       597       215       0.536         43       Chicago Blackhawks       NHL       706       602       211       0.534         45       Minn	30	Baltimore Ravens	NFL	166	134	1	0.553
33       Boston Red Sox       MLB       1825       1511       0       0.547         34       Washington Capitals       NHL       719       587       209       0.544         35       Nashville Predators       NHL       574       476       162       0.540         35       Portland TrailBlazers       NBA       871       741       0       0.540         35       Chicago Fire       MLS       222       180       129       0.540         38       St. Louis Cardinals       MLB       1798       1535       0       0.539         39       Houston Dynamo       MLS       112       90       86       0.538         39       Dallas Cowboys       NFL       179       154       0       0.538         39       Dallas Cowboys       NFL       179       154       0       0.538         39       Dallas Cowboys       NFL       179       154       0       0.538         341       Buffalo Sabres       NHL       701       601       205       0.536         41       Anaheim Ducks       NHL       707       597       215       0.536         43       Chicago Blackhawks<	31	Ottawa Senators	NHL	728	579	210	0.549
34       Washington Capitals       NHL       719       587       209       0.544         35       Nashville Predators       NHL       574       476       162       0.540         35       Portland TrailBlazers       NBA       871       741       0       0.540         35       Chicago Fire       MLS       222       180       129       0.540         38       St. Louis Cardinals       MLB       1798       1535       0       0.539         39       Houston Dynamo       MLS       112       90       86       0.538         39       Dallas Cowboys       NFL       179       154       0       0.536         41       Buffalo Sabres       NHL       701       601       205       0.536         41       Anaheim Ducks       NHL       707       597       215       0.536         43       Chicago Blackhawks       NHL       706       602       211       0.534         445       Minnesota Wild       NHL       488       418       151       0.533         46       Toronto Maple Leafs       NHL       705       610       201       0.531         46       Los An	32	San Francisco 49ers	NFL	182	150	1	0.548
35         Nashville Predators         NHL         574         476         162         0.540           35         Portland TrailBlazers         NBA         871         741         0         0.540           35         Chicago Fire         MLS         222         180         129         0.540           38         St. Louis Cardinals         MLB         1798         1535         0         0.539           39         Houston Dynamo         MLS         112         90         86         0.538           39         Dallas Cowboys         NFL         179         154         0         0.538           41         Buffalo Sabres         NHL         711         601         205         0.536           41         Anaheim Ducks         NHL         707         597         215         0.536           43         Chicago Blackhawks         NHL         694         589         225         0.535           44         Montreal Canadiens         NHL         706         602         211         0.534           45         Minnesota Wild         NHL         488         418         151         0.533           46         Toronto Maple Leafs	33	Boston Red Sox	MLB	1825	1511	0	0.547
35       Portland TrailBlazers       NBA       871       741       0       0.540         35       Chicago Fire       MLS       222       180       129       0.540         38       St. Louis Cardinals       MLB       1798       1535       0       0.539         39       Houston Dynamo       MLS       112       90       86       0.538         39       Dallas Cowboys       NFL       179       154       0       0.538         41       Buffalo Sabres       NHL       711       601       205       0.536         41       Anaheim Ducks       NHL       707       597       215       0.536         43       Chicago Blackhawks       NHL       694       589       225       0.535         44       Montreal Canadiens       NHL       706       602       211       0.534         45       Minnesota Wild       NHL       488       418       151       0.533         46       Toronto Maple Leafs       NHL       705       610       201       0.531         46       Los Angeles Dodgers       MLB       1770       1565       0       0.531         48       Los Ange	34	Washington Capitals	NHL	719	587	209	0.544
35       Chicago Fire       MLS       222       180       129       0.540         38       St. Louis Cardinals       MLB       1798       1535       0       0.539         39       Houston Dynamo       MLS       112       90       86       0.538         39       Dallas Cowboys       NFL       179       154       0       0.538         41       Buffalo Sabres       NHL       711       601       205       0.536         41       Anaheim Ducks       NHL       707       597       215       0.536         43       Chicago Blackhawks       NHL       694       589       225       0.535         44       Montreal Canadiens       NHL       706       602       211       0.534         45       Minnesota Wild       NHL       488       418       151       0.533         46       Toronto Maple Leafs       NHL       705       610       201       0.531         46       Los Angeles Dodgers       MLB       1770       1565       0       0.531         48       Los Angeles/Anaheim/CA Angels       MLB       1765       1572       0       0.529         49 <t< td=""><td>35</td><td>Nashville Predators</td><td>NHL</td><td>574</td><td>476</td><td>162</td><td>0.540</td></t<>	35	Nashville Predators	NHL	574	476	162	0.540
38         St. Louis Cardinals         MLB         1798         1535         0         0.539           39         Houston Dynamo         MLS         112         90         86         0.538           39         Dallas Cowboys         NFL         179         154         0         0.538           41         Buffalo Sabres         NHL         711         601         205         0.536           41         Anaheim Ducks         NHL         707         597         215         0.536           43         Chicago Blackhawks         NHL         694         589         225         0.533           44         Montreal Canadiens         NHL         706         602         211         0.533           45         Minnesota Wild         NHL         488         418         151         0.533           46         Toronto Maple Leafs         NHL         705         610         201         0.531           46         Los Angeles Dodgers         MLB         1770         1565         0         0.531           48         Los Angeles/Anaheim/CA Angels         MLB         1765         1572         0         0.529           49         New York Ran	35	Portland TrailBlazers	NBA	871	741	0	0.540
39         Houston Dynamo         MLS         112         90         86         0.538           39         Dallas Cowboys         NFL         179         154         0         0.538           41         Buffalo Sabres         NHL         711         601         205         0.536           41         Anaheim Ducks         NHL         707         597         215         0.536           43         Chicago Blackhawks         NHL         707         597         215         0.536           43         Chicago Blackhawks         NHL         694         589         225         0.533           44         Montreal Canadiens         NHL         706         602         211         0.533           45         Minnesota Wild         NHL         488         418         151         0.533           46         Toronto Maple Leafs         NHL         705         610         201         0.531           46         Los Angeles Dodgers         MLB         1770         1565         0         0.529           49         New York Rangers         NHL         703         618         195         0.528	35	Chicago Fire	MLS	222	180	129	0.540
39         Dallas Cowboys         NFL         179         154         0         0.538           41         Buffalo Sabres         NHL         711         601         205         0.536           41         Anaheim Ducks         NHL         707         597         215         0.536           41         Anaheim Ducks         NHL         707         597         215         0.536           43         Chicago Blackhawks         NHL         694         589         225         0.535           44         Montreal Canadiens         NHL         706         602         211         0.533           45         Minnesota Wild         NHL         488         418         151         0.533           46         Toronto Maple Leafs         NHL         705         610         201         0.531           46         Los Angeles Dodgers         MLB         1770         1565         0         0.531           48         Los Angeles/Anaheim/CA Angels         MLB         1765         1572         0         0.529           49         New York Rangers         NHL         703         618         195         0.528	38	St. Louis Cardinals	MLB	1798	1535	0	0.539
41Buffalo SabresNHL7116012050.53641Anaheim DucksNHL7075972150.53643Chicago BlackhawksNHL6945892250.53544Montreal CanadiensNHL7066022110.53445Minnesota WildNHL4884181510.53346Toronto Maple LeafsNHL7056102010.53146Los Angeles DodgersMLB1770156500.53148Los Angeles/Anaheim/CA AngelsMLB1765157200.52949New York RangersNHL7036181950.528	39	Houston Dynamo	MLS	112	90	86	0.538
41Anaheim DucksNHL7075972150.53643Chicago BlackhawksNHL6945892250.53544Montreal CanadiensNHL7066022110.53445Minnesota WildNHL4884181510.53346Toronto Maple LeafsNHL7056102010.53146Los Angeles DodgersMLB1770156500.53148Los Angeles/Anaheim/CA AngelsMLB1765157200.52949New York RangersNHL7036181950.528	39	Dallas Cowboys	NFL	179	154	0	0.538
43         Chicago Blackhawks         NHL         694         589         225         0.535           44         Montreal Canadiens         NHL         706         602         211         0.534           45         Minnesota Wild         NHL         488         418         151         0.533           46         Toronto Maple Leafs         NHL         705         610         201         0.531           46         Los Angeles Dodgers         MLB         1770         1565         0         0.531           48         Los Angeles/Anaheim/CA Angels         MLB         1765         1572         0         0.529           49         New York Rangers         NHL         703         618         195         0.528	41	Buffalo Sabres	NHL	711	601	205	0.536
44Montreal CanadiensNHL7066022110.53445Minnesota WildNHL4884181510.53346Toronto Maple LeafsNHL7056102010.53146Los Angeles DodgersMLB1770156500.53148Los Angeles/Anaheim/CA AngelsMLB1765157200.52949New York RangersNHL7036181950.528	41	Anaheim Ducks	NHL	707	597	215	0.536
45         Minnesota Wild         NHL         488         418         151         0.533           46         Toronto Maple Leafs         NHL         705         610         201         0.531           46         Los Angeles Dodgers         MLB         1770         1565         0         0.531           48         Los Angeles/Anaheim/CA Angels         MLB         1765         1572         0         0.529           49         New York Rangers         NHL         703         618         195         0.528	43	Chicago Blackhawks	NHL	694	589	225	0.535
46         Toronto Maple Leafs         NHL         705         610         201         0.531           46         Los Angeles Dodgers         MLB         1770         1565         0         0.531           48         Los Angeles/Anaheim/CA Angels         MLB         1765         1572         0         0.529           49         New York Rangers         NHL         703         618         195         0.528		Montreal Canadiens					0.534
46         Los Angeles Dodgers         MLB         1770         1565         0         0.531           48         Los Angeles/Anaheim/CA Angels         MLB         1765         1572         0         0.529           49         New York Rangers         NHL         703         618         195         0.528	45	Minnesota Wild	NHL	488	418		0.533
48         Los Angeles/Anaheim/CA Angels         MLB         1765         1572         0         0.529           49         New York Rangers         NHL         703         618         195         0.528	46	Toronto Maple Leafs	NHL	705	610	201	0.531
49 New York Rangers NHL 703 618 195 0.528		8 8			1565		
50 Minnesota Vikings NFL 175 157 1 0.527		0					
	50	Minnesota Vikings	NFL	175	157	1	0.527

**NOTES:** This analysis uses NFL rules when calculating winning percentage, counting ties as a half-win and a half-loss. For NHL teams, overtime losses (OTL) and ties from 2001-2004 (the NHL abolished ties in 2005-2006 and instituted a shootout system) are counted as ties when calculating winning percentage.

### HIGHEST WINNING PERCENTAGE AMONG BOSTON-AREA MAJOR PROFESSIONAL SPORTS TEAMS, 1994-PRESENT

(Rankings listed below are each team's overall ranking among the 143 major American pro sports teams) Records updated through games of December 8, 2014

Rank	Team	Lg.	w	L	T/OTL	Pct.
2	New England Patriots	NFL	227	106	0	0.682
24	Boston Bruins	NHL	740	548	230	0.563
33	Boston Red Sox	MLB	1825	1511	0	0.547
87	Boston Celtics	NBA	786	824	0	0.488
97	New England Revolution	MLS	225	255	115	0.475

# KEY CONTRIBUTORS

### **GB TOM BRADY**

Brady passed Dan Marino for third in NFL history with his 64th 300-yard game in the win at San Diego [12/7] ... Passed for 333 yards and four touchdowns in the win vs. Denver [11/2] ... Earned AFC Offensive Player of the Week honors after completing 30-of-35 passes for 354 yards and a season-high five touchdowns in the win vs. Chicago [10/26] ... His 85.7% completion rate was the second highest in franchise history and his five touchdown passes were his most since 2009 ... He became just the sixth player in NFL history to eclipse 50,000 career passing yards in the win vs. Cincinnati [10/5] ... He has thrown a touchdown pass in each of the first 13 games of the season and now has 389 for his career.

BEST WINNING	PERCENTAGES OF	ACTIVE NFL	QUARTERBACKS

Rank	Player	W-L	Pct.
1	Tom Brady	158-46	.775
2	Russell Wilson	33-12	.733
3	Peyton Manning	177-76	.700
4	Andrew Luck	31-14	.689
5	Colin Kaepernick	24-12	.667
OL NATE SOLDER			

Solder started the first 13 games of the season at left tackle ... Part of an offensive line that is tied for third in the NFL with 18 sacks allowed.



### OL SEBASTIAN VOLLMER

Vollmer constitutes the right side of New England's 6-8 tackle bookends (along with LT Nate Solder) and has started at right tackle in the first 13 games of the 2014 season.

### **OL DAN CONNOLLY**

Connolly has been one of the most versatile Patriots over the past six seasons, having started at center and both guard positions ... He has started 12 of 13 games this season - three at center and nine at left guard.

### **OL BRYAN STORK**

.Stork has started eight games at center, and with his start at Kansas City (9/29), he became the first Patriots rookie to start at center since Dan Koppen in 2003.

### OL RYAN WENDELL

Wendell has started the past eight games - two at center and six at right guard - and is a key part of an offensive line that is tied for third in the NFL with 18 sacks allowed.

### **TE TIM WRIGHT**

Wright posted his first two-touchdown game in the win vs. Detroit (11/23), setting a career high with six touchdowns on the season ... He caught his first touchdown as a Patriot vs. Cincinnati (10/5), finishing with five catches for a season-high 85 yards and a touchdown.

### **TE ROB GRONKOWSKI**

Gronkowski became the first tight end in NFL history to have four 10-plus touchdown seasons with his 14-yard touchdown catch at San Diego (12/7) ... Became the fastest tight end in NFL history to catch 50 touchdown passes after posting nine receptions for 105 yards and a score in the win vs. Denver (11/2) ... Exploded for nine catches for 149 yards and three touchdowns in the win vs. Chicago (10/26) ... He has the second most touchdown receptions in Patriots history with 51 career scores ... He has caught a touchdown pass in seven of the first 12 games of the season and has caught a pass in all 62 games he's played.





### WR BRANDON LaFELL

LaFell set career-high season marks in receptions, yards and touchdowns after catching five passes for 38 yards and two touchdowns at Green Bay (11/30)

... Set career highs with 11 receptions for 124 yards, including a 19-yard touchdown, in the win vs. Chicago (10/26) ... He caught four passes for 94 yards and two touchdowns in the win at Buffalo (10/12) ... Had his first 100-yard receiving game and his first touchdown as a Patriot at Kansas City (9/29), finishing with six receptions for 119 yards and one touchdown.

### **RB SHANE VEREEN**

Vereen had 67 yards of total offense and a receiving touchdown in the win vs. Denver (11/2) ... Exploded for a team-high 114 yards of total offense and two receiving touchdowns in the win vs. N.Y. Jets (10/16), including a 49-yard touchdown catch on the fourth play of the game to open up the scoring ... Racked up a season-high 90 rushing yards on only nine carries in the win vs. Cincinnati (10/5).

### WR JULIAN EDELMAN

Edelman leads the Patriots with 85 receptions for 884 yards and three touchdowns ... Caught eight passes for a career-high 141 yards, including a career-long 69-yard touchdown at San Diego (12/7) ... Became the Patriots all-time leader in punt return average (12.5) and punt return touchdowns (4) after his 84-yard punt return touchdown in the win vs. Denver (11/2) ... Returned a punt 42 yards in the second quarter to set up a touchdown in the win vs. Chicago (10/26) ... Has caught five or more passes in nine of the first 12 games of the season.





# KEY CONTRIBUTORS

### DE ROB NINKOVICH

Ninkovich leads the Patriots with seven sacks ... Handled long snapping duties at Green Bay (11/30) ... Registered his fifth career interception and first of the season when he picked off a Peyton Manning pass in the second quarter of the win vs. Denver (11/2) ... Scored his second NFL touchdown when he recovered a fumble on a strip sack by Zach Moore and returned it 15 yards for a score in the second quarter of the win vs. Chicago (10/26) ... Recorded his first career three-sack game in the win at Buffalo (10/12), taking down his college teammate Kyle Orton for a loss of 19 yards.



### DT VINCE WILFORK

Wilfork was named a defensive co-captain for the seventh straight season in 2014, and he has started up front in the first 13 games ... Sealed the win vs. Oakland (9/21) by intercepting a deflected Derek Carr pass on the Patriots 12-yard line with less than a minute to play.

	FEWEST POINTS ALLOWED SINCE 2004	
Rank	Team	Pts/G
1	Pittsburgh Steelers	17.9
2	Baltimore Ravens	18.2
3	New England Patriots	19.0
4	Seattle Seahawks	20.2
5	San Diego Chargers	20.5

### DT CHRIS JONES

Jones blocked a 58-yard field goal attempt on the final play of the game to preserve the 27-25 win vs. N.Y. Jets (10/16) ... Has started 11 of the first 12 games of the season at defensive tackle ... Recorded the first sack of Bengals quarterback Andy Dalton in the win vs. Cincinnati (10/5).

### **CB BRANDON BROWNER**

Browner has started the past seven games at right cornerback opposite Darrelle Revis ... Broke up two passes in the win vs. Detroit (11/23) ... Recorded his first interception as a Patriot in the win vs. Denver (11/2), picking off a Peyton Manning pass in the third quarter and returning it 30 yards to the 10-yard line to set up a touchdown pass from Tom Brady to Brandon LaFell.





### LB JAMIE COLLINS

Collins registered his first career two-sack game at San Diego (12/7) ... Had a gamehigh 13 tackles, one sack and one forced fumble at Green Bay (11/30) ... Posted a game-high eight tackles and a forced fumble in the win at Indianapolis (11/16) ... Had 10 tackles in the win vs. Denver (11/2) ... Had a game-high 13 tackles in the win vs. N.Y. Jets (10/16) ... Recorded his first regular season interception off Kyle Orton in the win at Buffalo (10/12) ... Started at linebacker in 11 of the first 12 games.

### **S PATRICK CHUNG**

Chung has started at safety opposite Devin McCourty in the first 13 games of the season ... Led the team with nine tackles in the win at Buffalo [10/12] ... Also has returned five kickoffs for 111 yards.

### S DEVIN MCCOURTY

McCourty intercepted an Andrew Luck second-quarter pass at the Patriots 22-yard line and returned it 10 yards in the win at Indianapolis (11/16) ... He returned a first-quarter interception 60 yards to the 1-yard line to set up a Patriots touchdown in the win at Minnesota (9/14) ... Started at safety in Week 1 at Miami, posting a season-high seven tackles ... For his NFL career, he has started every game he has played in.



### **CB DARRELLE REVIS**

Revis limited Keenan Allen to three yards on two catches at San Diego (12/7) ... Kept the Colts receiving corps in check by defensing two passes, including one that he popped up and into the hands of Devin McCourty for an interception in the win at Indianapolis (11/16) ... Intercepted Jay Cutler and helped limit Brandon Marshall to three catches for 35 yards on 10 targets in the win vs. Chicago (10/26) ... Recorded his first interception as a Patriot in the win at Minnesota (9/14), picking off Matt Cassel in the second quarter, and also limiting Greg Jennings to just one catch for four yards ... Made his Patriots debut Week 1 at Miami, recording two passes defensed and also recovering a fumble.

Since entering the NFL in 2007, Revis has 23 interceptions and leads the league with 123 passes defensed.

PASSES DEFENSED SINCE 2007

Rank	Player	PD
1	Darrelle Revis	123
2	Tramon WIlliams	112
3	Dominique Rodgers-Cromartie	108
4t	DeAngelo Hall	105
4t	Johnathan Joseph	105

### LB DONT'A HIGHTOWER

Hightower started at linebacker in 10 of the first 13 games ... Posted 10 tackles and one sack at Green Bay (11/30) ... Tallied eight tackles and a half-sack in the win vs. Chicago (10/26) ... Had a game-high 13 tackles and one sack in the win vs. N.Y. Jets (10/16) ... Posted his first career two-sack game at Minnesota (9/14).