# NEW ENGLAND PATRIOTS PRESCRIPTIONS



#### REGULAR SEASON WEEK 14



## **NEW ENGLAND PATRIOTS AT SAN DIEGO CHARGERS**

#### **MEDIA SCHEDULE**

#### WEDNESDAY, DECEMBER 3

11:45 a.m. Bill Belichick Press Conference

(Watch live on Patriots.com)

12:00-12:45 p.m. Patriots Player Availability

(Coming off buses before practice)

Approx. 12:45 p.m. Media Access at Practice

TBD San Diego Chargers Conference Calls

#### THURSDAY, DECEMBER 4

Approx. 12:00 p.m. QB Tom Brady Press Conference

(Watch live on Patriots.com)

12:00-12:45 p.m. Patriots Player Availability

(Coming off buses before practice)

Approx. 12:45 p.m. Media Access at Practice

#### FRIDAY, DECEMBER 5

TBD Bill Belichick Press Conference

(Watch live on Patriots.com) Patriots Player Availability

TBD Patriots Player Availability
[Coming off buses before practice]

TBD Media Access at Practice

#### SATURDAY, DECEMBER 6

Walkthrough - No Media Availability Scheduled

#### SUNAY, DECEMBER 7

5:30 p.m. Patriots at Chargers

\*All times are local (Pacific Standard Time)

#### **2014 PATRIOTS SCHEDULE**

REC	GULAR SEASON (9	1-3)	
Sun., Sept. 7	at Miami	L	20-33
Sun., Sept. 14	at Minnesota	W	30-7
Sun., Sept. 21	Oakland	W	16-9
Mon., Sept. 29	at Kansas City	L	14-41
Sun., Oct. 5	Cincinnati	W	43-17
Sun., Oct. 12	at Buffalo	W	37-22
Thurs., Oct. 16	N.Y. Jets	W	27-25
Sun., Oct. 26	Chicago	W	51-23
Sun., Nov. 2	Denver	W	43-21
Sun., Nov. 9	BYE WEEK		
Sun., Nov. 16	at Indianapolis	W	42-20
Sun., Nov. 23	Detroit	W	34-9
Sun., Nov. 30	at Green Bay	L	21-26
Sun., Dec. 7	at San Diego	8:30 p.m.	NBC
Sun., Dec. 14	Miami	1:00 p.m.	CBS*
Sun., Dec. 21	at N.Y. Jets	1:00 p.m.	CBS*
Sun., Dec. 28	Buffalo	1:00 p.m.	CBS*
*Game time and networ	k subject to possible flex	cible scheduling a	diustment.

#### **2014 AFC EAST STANDINGS**

TEAM	W	L	T	PCT.	PF	PA
NEW ENGLAND	9	3	0	.750	378	253
Miami Dolphins	7	5	0	.583	281	232
Buffalo Bills	7	5	0	.583	264	217
New York Jets	2	10	0	.166	190	320

#### **GAME SUMMARY**

#### NEW ENGLAND PATRIOTS (9-3) at SAN DIEGO CHARGERS(8-4)

Sunday, Dec. 7, 2014 • Qualcomm Stadium (71,294) • 8:30 p.m. ET

The New England Patriots snapped a seven-game winning streak with a 26-21 loss last week at Green Bay. Following the game, the Patriots traveled to San Diego to spend the week on the West Coast preparing for a Week 14 game against the San Diego Chargers.

Since the beginning of 2003, the Patriots are 36-4 (.900) in regular-season games following a loss, including nine straight wins following a defeat since 2012. The Patriots have dropped back-to-back regular season games just four times since 2003. As a starter in his career, Tom Brady is 37-8 in games following a loss.

This week's matchup showcases the top two quarterbacks in the final four games of the season since the merger. Brady has a 40-8 record in the final four games, including five 4-0 records in the final four games (2001, 2003, 2007, 2010 and 2011). San Diego's Philip Rivers is second with a 29-3 record in the last four games.

Patriots head coach Bill Belichick is 51-9 (.850) in December with New England, the best record in December among head coaches with one team in NFL history (min. 25 games). George Seifert is second (27-6, .818). Tom Brady is 45-7 (.865) in December, the best record in December among quarterbacks with at least 20 starts. Roger Staubach is second (17-3, .850). (17-3, .850).

#### **BROADCAST INFORMATION**

TELEVISION: This week's game will be broadcast by NBC and can be seen locally on WHDH Channel 7 in Boston. Al Michaels will handle play-by-play duties with Cris Collinsworth as the color analyst. Michael Tafoya will work from the sidelines. The game will be produced by Fred Gaudelli and directed by Drew Esocoff.

<u>NATIONAL RADIO:</u> This week's game will be broadcast to a national audience on **Westwood One**. **Kevin Kugler** and **James LOfton** will call the game. **Scott Kaplan** will report from the sidelines.

LOCAL RADIO: 98.5 FM, The Sports Hub, is the flagship station for the **Patriots Radio Network**. Play-by-play broadcaster **Bob Socci** will call the action along with former Patriots quarterback **Scott Zolak**, who will provide color analysis.

#### PATRIOTS AIM FOR 10th WIN

This week, New England seeks its 10th win for the 12th consecutive season, looking to build on the second-longest streak in NFL history. San Francisco set the record with 16 consecutive 10-plus win seasons from 1983-98.

Team	Years	Consecutive Seasons with 10+ Wins
San Francisco	1983-199	98 16
New England	2003-pre	sent 11
Indianapolio	יחכ כחחכ	10 0

#### WEEK 14 HIGHLIGHTS

PAGE 16: A look back to the 1963 AFL Championship Game

PAGE 23: The Patriots are true road warriors.

PAGE 28: Rob Gronkowski is looking to become the first tight end in

NFL history with four double-digit TD seasons.

PAGE 40: Tom Brady and Philip Rivers are great when it's late.

#### MEDIA CONTACTS

#### PATRIOTS MEDIA RELATIONS OFFICE: 508-384-4203

Stacey James, Vice President of Media Relations, staceyj@patriots.com, 508-326-6868

Aaron Salkin, Director of Media Relations, aarons@patriots.com, 508-326-6870

Christy Berkery, Social Media Manager, christyb@patriots.com, 508-549-0518

Michael Jurovaty, Asst. Director of Media Relations, mjurovaty@patriots.com, 508-326-6187

Cecily Faenza, Media Relations Coordinator, cecilyf@patriots.com, 774-254-7917

Jeremie Smith, Corporate Communications Coor., jeremies@patriots.com, 508-549-0492







## 2014 OFFENSIVE STATISTICS

WON 9, LOST 3			* RUSHING	No. Yds Avg Long TD
09/07 L 20-33	at Miami	CONTRACTOR AND ADMINISTRATION OF	Blount LG	87 402 4.6 50 4
09/14 W 30- 7 09/21 W 16- 9	at Minnesota Oakland		Blount TM Vereen	22 136 6.2 33 2 81 346 4.3 19 1
09/21 W 10- 9 09/29 L 14-41	at Kansas City		Ridley	94 340 3.6 43 2
10/05 W 43-17	Cincinnati	68,756		70 336 4.8 20 4
10/12 W 37-22	at Buffalo		Edelman	8 84 10.5 25 0
10/16 W 27-25	New York Jets		Bolden	18 42 2.3 12 1
10/26 W 51-23 11/02 W 43-21	Chicago	68,756 68,756	James White	9 38 4.2 11 0 20 13 0.7 6 0
11/02 W 43-21 11/16 W 42-20	Denver at Indianapolis		Develin	3 5 1.7 5 0
11/23 W 34- 9	Detroit		Wright	1 -2 -2.0 -2 0
11/30 L 21-26	at Green Bay	78,431	Garoppolo	6 -7 -1.2 -1 0
12/07	at San Diego		TEAM	332 1331 4.0 43 10
12/14	Miami	_	OPPONENTS	314 1320 4.2 48 5
12/21 12/28	at New York Jet. Buffalo	5	* RECEIVING Edelman	No. Yds Avg Long TD 77 743 9.6 44 2
12/20	N.E.	Opp.	Gronkowski	65 910 14.0 46t 9
TOTAL FIRST DOWN		261	LaFell	53 712 13.4 56t 7
Rushing	71	72	Vereen	44 379 8.6 49t 3
Passing	183	152	Wright	24 232 9.7 30 6
Penalty	27 /Att 72/164	37 67/156	Amendola Thompkins TM	11 95 8.6 21 1 6 53 8.8 16 0
3rd Down: Made, 3rd Down Pct.	43.9	42.9	Develin	6 43 7.2 13 0
4th Down: Made		5/17	Blount LG	6 36 6.0 13 0
4th Down Pct.	60.0	29.4	Ridley	4 20 5.0 7 0
POSSESSION AVG.	29:32	30:28	Hoomanawanui	3 44 14.7 23 0
TOTAL NET YARDS Avg. Per Game	4565 380.4	4331 360.9	Dobson James White	3 38 12.7 16 0 3 15 5.0 11 0
Total Plays	811	786	Bolden	2 8 4.0 4 0
Avg. Per Play	5.6	5.5	Tyms	1 43 43.0 43t 1
NET YARDS RUSHIN	G 1331	1320	TEAM	302 3335 11.0 56t 29
Avg. Per Game	110.9	110.0	OPPONENTS	260 3198 12.3 46 20
Total Rushes	332 3234	314 3011	* INTERCEPTIONS	No. Yds Avg Long TD 2 70 35.0 60 0
NET YARDS PASSING Avg. Per Game	269.5	250.9	McCourty Revis	2 0 0.0 0 0
Sacked/Yards L		28/187	Ryan	2 0 0.0 0 0
Gross Yards	3335	3198	Browner	1 30 30.0 30 0
Att./Completio		444/260	Ninkovich	1 11 11.0 11 0
Completion Pct		58.6 12	Wilfork Collins	$\begin{array}{cccccccccccccccccccccccccccccccccccc$
Had Intercepted PUNTS/AVERAGE	50/44.8	44/46.1	Dennard	1 0 0.0 0 0
NET PUNTING AVG.	50/39.3	44/38.6	Easley	1 0 0.0 0 0
PENALTIES/YARDS	99/866	72/598	TEAM	12 112 9.3 60 0
FUMBLES/BALL LOS'		15/8	OPPONENTS	6 88 14.7 39t 1
TOUCHDOWNS	43 10	26 5	* PUNTING Allen	No. Yds Avg Net TB In Lg B 49 2238 45.7 39.3 5 16 67 1
Rushing Passing	29	20	TEAM	50 2238 44.8 39.3 5 16 67 1
Returns	4	1	OPPONENTS	44 2030 46.1 38.6 2 12 61 0
* SCORE BY PERIO	DS Q1 Q2 Q3	Q4 OT PTS	* PUNT RETURNS	Ret FC Yds Avg Long TD
TEAM	65 156 71		Edelman	19 5 257 13.5 84t 1
OPPONENTS	56 56 82 D-Ru-Pa-Rt K-PAT	59 0 253 <b>FG S PTS</b>	Amendola TEAM	9 2 33 3.7 11 0 28 7 290 10.4 84t 1
		26/28 0 120		21 11 171 8.1 47 0
	9 0 9 0	0 54	* KICKOFF RETURNS	No. Yds Avg Long TD
LaFell	7 0 7 0	0 42	Amendola	11 305 27.7 81 0
	6 0 6 0		Chung	7 140 20.0 30 0
	4 4 0 0 2 2 0 0		Blount LG	5 103 20.6 29 0 1 27 27.0 27 0
	2 2 0 0 4 4 0 0		McCourty Slater	1 27 27.0 27 0 1 26 26.0 26 0
2	4 1 3 0		TEAM	20 498 24.9 81 0
Edelman	3 0 2 1	0 18	OPPONENTS	37 778 21.0 62 0
4	2 2 0 0	0 12		1-19 20-29 30-39 40-49 50+
	1 0 1 0	0 6		1/ 1 7/ 7 6/ 7 11/12 1/1
-	1 0 0 1 1 1 0 0		TEAM OPPONENTS	1/ 1 7/ 7 6/ 7 11/12 1/1 0/ 0 9/ 9 7/ 7 6/ 9 1/4
	1 0 0 1			5G) (48G, 47G, 27G) (21G, 20G, 36G)
	1 0 0 1	0 6		35G) (36N, 42G, 53G, 40G) (39G,
-	1 0 1 0			49G, 29G, 45G) () (35G, 43G) (47N)
				27G) (48B) (49G, 37G, 47G) (22G,
OPPONENTS 2 2-Pt Conv: TM 0-		23/29 0 253		G,47G,46G,27G,58B)()(41N)(31G, 9G)(32G,35G,33G,40N,28G)
		Ayers LG 3, Ayer	rs TM 3, Chr. Jones 2.5, Arrin	ord) (226,336,336,400,206) ngton 1, Collins 1, Easley 1, Mayo 1, Skinner 1, Vellano 1, Walker LG ) 1/1, Collins 1/0, Develin 1/0
* PASSING	5, TM 28, OPP 17 FUM/LOS			) 1/1, Collins 1/0, Develin 1/0 nt Int% Long Sack/Lost Rating
Brady		93 3243 64.8		N. 4 F D T OF A T OF B
Garoppolo	10	9 92 90.0	0 9.20 1 10.0 0	0 0.0 37 2/ 17 138.3
TEAM		02 3335 65.4		
OPPONENTS	444 2	60 3198 58.	6 7.20 20 4.5 12	2 2.7 46 28/187 84.6



## **2014 DEFENSIVE STATISTICS**

PLAYER	TACKLES				SACKS	INTERCEPTIONS				FUMBLES				SP. TEAMS					
Name	TT	UT	Α	S	Yds	QH	Int	Yds	TD	PD	FF	FR	Yds	TD	TT	UT	Α	FF	FR
Jamie Collins	85	56	29	1.0	6.0	3	1	0	0	2	3	1	0	0	1	1	0	0	0
Dont'a Hightower	73	56	17	4.5	34.5	9	0	0	0	2	0	0	0	0	0	0	0	0	0
Patrick Chung	71	44	27	0.0	0.0	1	0	0	0	5	0	0	0	0	0	0	0	0	0
Jerod Mayo	52	40	12	1.0	9.0	2	0	0	0	0	0	1	0	0	0	0	0	0	0
Devin McCourty	51	40	11	0.0	0.0	0	2	70	0	4	1	0	0	0	2	1	1	0	0
Rob Ninkovich	42	34	8	6.0	38.0	12	1	11	0	1	0	1	15	1	1	1	0	0	0
Darelle Revis	40	33	7	0.0	0.0	0	2	0	0	14	1	1	0	0	0	0	0	0	0
Vince Wilfork	31	18	13	0.0	0.0	1	1	1	0	1	0	0	0	0	0	0	0	0	0
Kyle Arrington	29	24	5	1.0	0.0	0	0	0	0	4	2	0	0	0	7	5	2	0	1
Chandler Jones	28	18	10	4.5	28.0	7	0	0	0	2	1	1	0	0	0	0	0	0	0
Logan Ryan	25	18	7	0.0	0.0	0	2	0	0	6	1	0	0	0	7	4	3	0	0
Chris Jones	20	11	9	2.5	17.0	6	0	0	0	0	0	0	0	0	0	0	0	0	0
Alfonzo Dennard	15	13	2	0.0	0.0	0	1	0	0	1	0	1	0	0	0	0	0	0	0
Brandon Bowner	13	11	2	0.0	0.0	0	1	30	0	5	0	0	0	0	0	0	0	0	0
Tavon Wilson	11	10	1	0.0	0.0	1	0	0	0	1	0	0	0	0	5	4	1	0	0
Akeem Ayers	11	9	2	3.0	29.0	3	0	0	0	0	0	0	0	0	1	1	0	0	0
Casey Walker	10	8	2	1.0	5.0	1	0	0	0	0	0	0	0	0	0	0	0	0	0
Deontae Skinner	10	3	7	1.0	10.0	1	0	0	0	0	0	0	0	0	5	4	1	0	0
Duron Harmon	9	6	3	0.0	0.0	0	0	0	0	0	0	1	0	0	1	0	1	0	0
Dominique Easley	9	6	3	1.0	4.0	2	1	0	0	1	0	0	0	0	0	0	0	0	0
Sealver Siliga	8	4	4	0.0	0.0	0	0	0	0	0	0	0	0	0	0	0	0	0	0
Malcolm Butler	8	8	0	0.0	0.0	0	0	0	0	4	0	0	0	0	0	0	0	0	0
Joe Vellano	6	5	1	1.0	4.0	1	0	0	0	0	0	0	0	0	0	0	0	0	0
Jonathan Casillas	6	4	2	0.0	0.0	1	0	0	0	0	0	0	0	0	4	4	0	0	0
Alan Branch	5	2	3	0.0	0.0	1	0	0	0	1	0	0	0	0	0	0	0	0	0
Nate Ebner	3	3	0	0.0	0.0	0	0	0	0	0	0	0	0	0	8	5	3	0	0
Michael Buchanan	1	0	1	0.0	0.0	0	0	0	0	0	0	0	0	0	1	1	0	0	0
Don Jones	1	0	1	0.0	0.0	0	0	0	0	0	0	0	0	0	8	7	1	0	0
Zach Moore	1	0	1	0.5	2.5	0	0	0	0	0	1	1	0	0	0	0	0	0	0
Brandon Bolden	0	0	0	0.0	0.0	0	0	0	0	0	0	0	0	0	5	4	1	0	0
Matthew Slater	0	0	0	0.0	0.0	0	0	0	0	0	0	0	0	0	11	8	3	0	0
Stephen Gostkowski	0	0	0	0.0	0.0	0	0	0	0	0	0	0	0	0	1	0	1	0	0
Ja'Gared Davis	0	0	0	0.0	0.0	0	0	0	0	0	0	0	0	0	1	0	1	0	0
Brandon LaFell	0	0	0	0.0	0.0	0	0	0	0	0	0	0	0	0	1	1	0	0	0
Chris White	0	0	0	0.0	0.0	0	0	0	0	0	0	0	0	0	9	5	4	0	0
	674	484	190	28.0	187.0	52	12	112	0	54	10	8	15	1	79	56	23	0	1

FUMBLES	- LOST	(11-3)		
			Own	
	No.	Lost	Rec	O.B.
Danny Aiken	1	0	0	0
Ryan Allen	0	0	1	0
Tom Brady	6	3	1	0
Dan Connolly	0	0	1	0
Jamie Collins	1	0	0	0
Alfonzo Dennard	0	0	1	0
James Develin	1	0	1	0
Julian Edelman	2	0	1	0
Nate Solder	0	0	1	0
James White	0	0	1	0
	11	3	8	0

MISC. OFFENSIVE STATS												
	Tkl	Ast	FF	FR								
Tom Brady	1	0	0	0								
Jordan Devey	1	0	0	0								
Julian Edelman	4	0	0	0								
Nate Solder	1	0	0	0								
Brian Tyms	1	0	0	0								
520028773377	8	0	0	0								

	KEY
TT-Total Tackles	Int/Yds-Interceptions/Yards Returned
UT-Unassisted Tackles	PD-Passes Defensed
A-Assisted Tackles	FF-Forced Fumbles

BLOCKED KICKS											
	ΧP	FG	Р								
Chandler Jones	0	1	0								
Chis Jones	0	1	0								
Totals	0	2	0								



	Red	gular	Seas	son																
Player	ď	SS	DNP	INA	at MIA	at MIN	OAK	at KC	CIN	at BUF	CYN	H	DEN	at IND	DET	at GB	at SD	MIA	at NYJ	BUF
Aiken, Danny	11	0	0	1	sub	sub	sub	sub	sub	sub	sub	sub	sub	sub	sub	X	·			
Allen, Ryan	12	0	0	0	sub	sub	sub	sub	sub	sub	_	sub	sub	sub	sub	sub				
Amendola, Danny Arrington, Kyle	12 12	3	0	0	sub	sub sub	sub	WR sub	sub	_		WR sub	sub DB	sub RCB	_	sub				
Ayers, Akeem	5	3	0	0	Sub	Sub	Sub	Sub	Sub	Sub	Sub	sub	LB	sub	LB	LB				
Barker, Chris	1	0	0	1			PS				sub	Х	LD		PS	LU				
Blount, LeGarrette	2	0	0	0			- 1 \	<u>,                                     </u>			Jub		<u> </u>	<u> </u>	sub	sub				
Bolden, Brandon	12	1	0	0	sub	sub	sub	sub	sub	sub	sub	sub	sub	sub	sub	RB				
Brady, Tom	12	12	0	0	QB	QB	QB	QB	QB	QB	QB	QB	QB	QB	QB	QB				
Branch, Alan	4	0	0	0									sub	sub		sub				
Browner, Brandon	6	6	5	1	dnp	dnp	dnp	dnp	dnp	Х	RCB	RCB	RCB	DB	RCB	LCB				
Buchanan, Michael	3	0	0	2	Χ	Х	sub	sub	sub		•		IR							
Butler, Malcolm	7	0	1	4	sub	sub	sub	sub	Χ	dnp	Х	sub	sub	sub	Χ	Χ				
Cannon, Marcus	12	3	0	0	LG	LG	LG	sub	sub	sub	sub	sub	sub	sub	sub	sub				
Chung, Patrick	12	12	0	0	S	S	S	S	S	S	S	S	S	S	S	S				
Collins, Jamie	11	11	0	1	LB	Χ	LB	LB	LB	LB	LB	LB	LB	LB	LB	LB				
Connolly, Dan	11	11	0	1	С	С	С	LG	LG	LG	Х	LG	LG	LG	LG	LG				
Davis, Ja'Gared	3	0	0	0		Р			sub	sub	sub		PS							
Dennard, Alfonzo	6	4	0	6	RCB	X	X	X	RCB	RCB	DB	X	X	X	sub	sub				
Develin, James	12	4	0	0	FB	sub	FB	sub	FB	sub	FB	sub	sub	sub	sub	sub				
Devey, Jordan	6	4	0	6	RG	RG	RG	X	sub	sub	LG	X	X	X	X	X				
Dobson, Aaron	4	1	0	8	X	WR	X	X	sub	sub	X	X	X	X	X	sub				
Easley, Dominique	10	2	0	2	sub	sub	sub	sub	RE	X	sub	RE	sub		X	sub				
Ebner, Nate	8	0	0	4	sub	sub	sub	sub	X	X	X	X	sub	sub	sub	sub				
Edelman, Julian	12	12	0	0	WR	WR	WR	WR	WR	WR	WR	WR	WR	WR	WR	WR				
Fleming, Cameron	5	2	0	7	sub	TE	sub	TE	Х	Х	X	Х	Х	sub	Х	X				
Fleming, Darius	1	0	0	1	X	4	al as as	ماريم	ماريم	4	PS	ماريما	4	ماريم	4	sub				
Garoppolo, Jimmy	4	0	8	0	dnp	dnp	dnp	sub		-	<del></del>	sub	dnp			dnp				
Gostkowski, Stephen	12	0	0	0	sub	sub	sub	sub	sub	sub	sub	sub	sub	sub	sub	sub				
Gray, Jonas	5	2	1	0	- de	l-	PS		d-		sub	sub	RB	RB	dnp	sub				
Gronkowski, Rob	12	7	0	0	sub	sub	TE	TE	sub	TE	sub	sub	TE	TE	TE	TE				
Harmon, Duron	12	10	0	2	sub LB	sub LB	sub	sub LB	sub	sub X	sub	sub	sub LB	sub LB	sub	sub				
Hightower, Dont'a Hoomanawanui, Michael	12	8	0	0	TE	TE	sub	sub	TE	TE	TE	TE	TE	TE	sub	sub				
Jones, Chandler	7	6	0	5	RE	RE	RE	RE	sub	RE	RE	X	X	X	X	Х				
Jones, Chris	11	10	0	1	X	DT	sub	DT	DT	DT	DT	DT	RE	DT	RE	RE				
Jones, Don	9	0	0	2	sub	sub	X	sub	sub	sub	sub	sub	sub	X	sub					
LaFell, Brandon	12	9	0	0	sub	sub	WR	WR	WR	WR	WR	WR	WR	sub	WR	WR				
Kline, Josh	8	2	0	4	Х	sub	Х	Х	Х	RG	RG	sub	sub	sub		sub				
Mayo, Jerod	6	6	0	0	LB	LB	LB	LB	LB	LB				R						
McCourty, Devin	12	12	0	0	S	S	S	S	S	S	S	S	S	S	S	S				
Moore, Zach	7	1	0	5	sub	Х	Х	Χ	Х	sub	sub	sub	Х	RE	sub	sub				
Ninkovich, Rob	12	12	0	0	LE	LE	LE	LE	LE	LE	LE	LE	LE	LE	LE	LE				
Revis, Darrelle	12	12	0	0	LCB	LCB	LCB	LCB	LCB	LCB	LCB	LCB	LCB	LCB	LCB	RCB				
Ridley, Stevan	6	5	0	0	RB	RB	RB	sub		_				R						
Ryan, Logan	12	5	0	0	sub	RCB	RCB	RCB	sub	sub	sub	DB	sub	sub	sub	DB				
Siliga, Sealver	3	2	0	0	sub	DT	DT			Inj	ured F	Reser	ve (D	FR)						
Skinner, Deontae	7	1	0	0	PS	sub	sub	sub	LB	sub	sub	sub		F	S					
Slater, Matthew	12	0	0	0	sub	sub	sub	sub	sub	sub	sub	sub	sub	sub	sub	sub				
Solder, Nate	12	12	0	0	LT	LT	LT	LT	LT	LT	LT	LT	LT	LT	LT	LT				
Stork, Bryan	9	7	0	3	Χ	sub	sub	С	С	Χ	Χ	С	С	С	С	С				
Thompkins, Kenbrell	2	1	0	2	WR	Х	sub	Χ												
Tyms, Bryan	7	1	5	0	dnp	dnp	dnp	dnp	dnp	sub	sub	sub	sub	WR	sub	sub				
Vellano, Joe	5	1	0	0	DT	sub	sub	sub	sub				PS							
Vereen, Shane	12	5	0	0	sub	sub	sub	RB	sub	sub	RB	RB	sub	sub	RB	RB				
Vollmer, Sebastian	12	12	0	0	RT	RT	RT	RT	RT	RT	RT	RT	RT	RT	RT	RT				
Walker, Casey	5	1	0	2				Χ	sub	DT	sub	sub	sub	Χ	P	S				
Wendell, Ryan	10	8	0	2	sub	Χ	Χ	sub	RG	С	С	RG	RG	RG	RG	RG				
White, Chris	11	0	0	1	sub	sub	sub	sub				sub	sub		sub					
White, James	2	0	0	10	Χ	Χ	Χ	sub	Χ	Х	Х	sub	Х	Χ	Χ	Χ				
Wilfork, Vince	12	12	0	0	DT	DT	DT	DT	DT	DT	DT	DT	NT	DT	DT	DT				
Wilson, Tavon	12	0	0	0	sub	sub	sub	sub		sub	_			sub						
Wright, Tim Totals	12	1	0	0	sub	sub	sub	sub	sub	sub	sub	sub	sub	sub	TE	sub				
	538	264	20	84	Married Work Williams															

X - inactive / CAPS - starters / sub - played / dnp - did not play / PS - Practice Squad KEY:



## NEW ENGLAND PATRIOTS 2014 STATS PACK GAME-BY-GAME STARTERS

				2014	OFFENSIVE ST	ARTERS BY	SAME				
Date Opponent	WR	Y LT	LG	() ( C C ( ) )	RG	RT	TE ( )	WR	QB	RB	TE SO
09/07 at Miami	K. Thompkins	N. Solder	M. Cannon	D. Connolly	J. Devey	S. Vollmer	M. Hoomanawanui	J. Edelman	T. Brady	S. Ridley	J. Develin (FB)
09/14 at Minnesota	A. Dobson	N. Solder	M. Cannon	D. Connolly	J. Devey	S. Vollmer	M. Hoomanawanui	J. Edelman	T. Brady	S. Ridley	C. Fleming
09/21 Oakland	B. LaFell	N. Solder	M. Cannon	D. Connolly	J. Devey	S. Vollmer	R. Gronkowski	J. Edelman	T. Brady	S. Ridley	J. Develin (FB)
09/29 at Kansas City	B. LaFell	N. Solder	D. Connolly	B. Stork	C. Fleming	S. Vollmer	R. Gronkowski	J. Edelman	T. Brady	S. Vereen	D. Amendola (WR)
10/05 Cincinnati	B. LaFell	N. Solder	D. Connolly	B. Stork	R. Wendell	S. Vollmer	M. Hoomanawanui	J. Edelman	T. Brady	S. Ridley	J. Develin (FB)
10/12 at Buffalo	B. LaFell	N. Solder	D. Connolly	R. Wendell	J. Kline	S. Vollmer	R. Gronkowski	J. Edelman	T. Brady	S. Ridley	M. Hoomanawanui (TE
10/16 N.Y. Jets	B. LaFell	N. Solder	J. Devey	R. Wendell	J. Kline	S. Vollmer	M. Hoomanawanui	J. Edelman	T. Brady	S. Vereen	J. Develin (FB)
10/26 Chicago	B. LaFell	N. Solder	D. Connolly	B. Stork	R. Wendell	S. Vollmer	M. Hoomanawanui	J. Edelman	T. Brady	S. Vereen	D. Amendola (WR)
11/02 Denver	B. LaFell	N. Solder	D. Connolly	B. Stork	R. Wendell	S. Vollmer	R. Gronkowski	J. Edelman	T. Brady	J. Gray	M. Hoomanawanui (TE
11/16 at Indianapolis	B. Tyms	N. Solder	D. Connolly	B. Stork	R. Wendell	S. Vollmer	R. Gronkowski	J. Edelman	T. Brady	J. Gray	M. Hoomanawanui (TE
11/23 Detroit	B. LaFell	N. Solder	D. Connolly	B. Stork	R. Wendell	S. Vollmer	R. Gronkowski	J. Edelman	T. Brady	S. Vereen	T. Wright (TE)
11/30 at Green Bay	B. LaFell	N. Solder	D. Connolly	B. Stork	R. Wendell	S. Vollmer	R. Gronkowski	J. Edelman	T. Brady	S. Vereen	B. Bolden (RB)
12/07 at San Diego											
12/14 Miami											
12/21 at N.Y. Jets											
12/28 Buffalo											
					DEFENSIVE ST						
Date Opponent	LE	DT	DT	RE	LB	LB	LB	LCB	RCB	S	S
09/07 at Miami	R. Ninkovich	V. Wilfork	J. Vellano	Cha. Jones	J. Collins	J. Mayo	D. Hightower	D. Revis	A. Dennard	P. Chung	D. McCourty
09/14 at Minnesota	R. Ninkovich	V. Wilfork	S. Siliga	Chr. Jones (DT)	Cha. Jones (RE)	J. Mayo	D. Hightower	D. Revis	L. Ryan	P. Chung	D. McCourty
09/21 Oakland	R. Ninkovich	V. Wilfork	S. Siliga	Cha. Jones	J. Collins	J. Mayo	D. Hightower	D. Revis	L. Ryan	P. Chung	D. McCourty
09/29 at Kansas City	R. Ninkovich	V. Wilfork	Chr. Jones	Cha. Jones	J. Collins	J. Mayo	D. Hightower	D. Revis	L. Ryan	P. Chung	D. McCourty
10/05 Cincinnati	R. Ninkovich	V. Wilfork	Chr. Jones	D. Easley	J. Collins	J. Mayo	D. Skinner	D. Revis	A. Dennard	P. Chung	D. McCourty
10/12 at Buffalo	R. Ninkovich	V. Wilfork	Chr. Jones	C. Walker (DT)	Cha. Jones (RE)	J. Mayo	J. Collins	D. Revis	A. Dennard	P. Chung	D. McCourty
10/16 N.Y. Jets	R. Ninkovich	V. Wilfork	Chr. Jones	Cha. Jones	J. Collins	D. Hightower	A. Dennard (DB)	D. Revis	B. Browner	P. Chung	D. McCourty
10/26 Chicago	R. Ninkovich	V. Wilfork	Chr. Jones	D. Easley	J. Collins	D. Hightower	L. Ryan (DB)	D. Revis	B. Browner	P. Chung	D. McCourty
11/02 Denver	R. Ninkovich	V. Wilfork (NT)	Chr. Jones (RE)	A. Ayers (LB)	J. Collins	D. Hightower	K. Arrington (DB)	D. Revis	B. Browner	P. Chung	D. McCourty
11/16 at Indianapolis	R. Ninkovich	V. Wilfork	Chr. Jones	Z. Moore	J. Collins	D. Hightower	B. Browner (DB)	D. Revis	K. Arrington	P. Chung	D. McCourty
11/23 Detroit	R. Ninkovich	V. Wilfork	Chr. Jones (RE)	A. Ayers (LB)	J. Collins	D. Hightower	K. Arrington (DB)	D. Revis	B. Browner	P. Chung	D. McCourty
11/23 Detroit	R. Ninkovich	V. Wilfork	Chr. Jones (RE)	A. Ayers (LB)	J. Collins	D. Hightower	L. Ryan (DB)	B. Browner	D. Revis	P. Chung	D. McCourty
,	IX. IVIIIKOVICII										
11/30 at Green Bay 12/07 at San Diego	IC. WILIKOVICII										
11/30 at Green Bay	it. Milkovich										
11/30 at Green Bay 12/07 at San Diego	N. Hillicovicii										



## **2014 NEW ENGLAND PATRIOTS ROSTER**

#### AS OF DECEMBER 2, 2014

	3212090000000000000000000000000000000000	<i>88998</i>	3200	ALPH	IABETICAL	ROS	STER	60619776668
#	NAME	POS	HT	WT	BORN	YR	COLLEGE	H.S. HOMETOWN
18	Aiken, Danny	LS	6-4	255	8/28/1988	4	Virginia	Roanoke, Va.
5	Allen, Ryan	P	6-2	215	2/28/1990	2	Louisiana Tech	Salem, Ore.
0	Amendola, Danny	WR	5-11	195	11/2/1985	6	Texas Tech	The Woodlands, Texas
.5	Arrington, Kyle	СВ	5-10	190	8/12/1986	6	Hofstra	Accokeek, Md.
55	Ayers, Akeem	LB	6-3	255	7/10/1989	4	UCLA	Los Angeles, Calif.
29	Blount, LeGarrette	RB	6-0	250	12/5/1986	5	Oregon	Perry, Fla.
38	Bolden, Brandon	RB	5-11	220	1/26/1990	3	Mississippi	Baton Rouge, La.
12	Brady, Tom	QB	6-4	225	8/3/1977	15	Michigan	San Mateo, Calif.
97	Branch, Alan	DL	6-6	325	12/29/1984	8	Michigan	Rio Ranch. N.M.
39	Browner, Brandon	СВ	6-4	221	8/2/1984	5	Oregon State	Sylmar, Calif.
21	Butler, Malcolm	CB	5-11	190	3/2/1990	R	West Alabama	Vicksburg, Miss.
51	Cannon, Marcus	OL	6-5	335	5/6/1988	4	Texas Christian	Odessa, Texas
2	Casillas, Jonathan	LB	6-1	227	6/3/1987	6	Wisconsin	New Brunswick, N.J.
3	Chung, Patrick	S	5-11	210	8/19/1987	6	Oregon	Racho Cucamonga, Calif.
.5	Collins, Jamie	LB	6-3	250	10/20/1989	2	Southern Mississippi	McCall Creek, Miss.
;1 53	Connolly, Dan	OL	6-4	305	9/2/1982	9	Southeast Missouri St.	St. Louis, Mo.
37	**	CB	5-10			3	Nebraska	•
	Dennard, Alfonzo			200	9/9/1989			Rochelle, Ga.
16 35	Develin, James	FB T	6-3 6-6	255	7/23/1988	2 1	Brown	Gilbertsville, Pa.
	Devey, Jordan			317	1/11/1988		Memphis	American Fork, Utah
17	Dobson, Aaron	WR	6-3	200	7/23/1991	2	Marshall	Dunbar, W.V.
4	Easley, Dominique	DL	6-2	290	4/28/1992	R	Florida	Staten Island, N.Y.
13	Ebner, Nate	DB	6-0	210	12/14/1988	3	Ohio State	Dublin, Ohio
11	Edelman, Julian	WR	5-10	200	5/22/1986	6	Kent State	Redwood City, Calif.
1	Fleming, Cameron	OL	6-6	325	9/3/1992	R	Stanford	Houston, Texas
8	Fleming, Darius	LB	6-2	255	7/19/1989	3	Notre Dame	Chicago, Ill.
10	Garoppolo, Jimmy	QB	6-2	225	11/2/1991	R	Eastern Illinois	Arlington, III.
3	Gostkowski, Stephen	K	6-1	215	1/28/1984	9	Memphis	Madison, Miss.
35	Gray, Jonas	RB	5-10	230	6/27/1990	1	Notre Dame	Pontiac, Mich.
37	Gronkowski, Rob	TE	6-6	265	5/14/1989	5	Arizona	Pittsburgh, Pa.
30	Harmon, Duron	DB	6-1	205	1/24/1991	2	Rutgers	Magnolia, Del.
54	Hightower, Dont'a	LB	6-3	270	3/12/1990	3	Alabama	Lewisburg, Tenn.
17	Hoomanawanui, Michael	TE	6-4	260	7/4/1988	5	Illinois	Bloomington, Ill.
95	Jones, Chandler	DE	6-5	265	2/27/1990	3	Syracuse	Endicott, N.Y.
94	Jones, Chris	DT	6-1	309	7/12/1990	2	Bowling Green	Brownsburg, Ind.
67	Kline, Josh	OL	6-3	295	12/29/1989	2	Kent State	Mason, Ohio
19	LaFell, Brandon	WR	6-3	210	11/4/1986	5	Louisiana State	Houston, Texas
32	McCourty, Devin	DB	5-10	195	8/13/1987	5	Rutgers	Montvale, N.J.
90	Moore, Zach	DL	6-6	275	9/5/1990	R	Concordia-St. Paul	Chicago, Ill.
50	Ninkovich, Rob	DE	6-2	260	2/1/1984	9	Purdue	Blue Island, Ill.
24	Revis, Darrelle	CB	5-11	198	7/14/1985	8	Pittsburgh	Aliquippa, Pa.
26	Ryan, Logan	CB	5-11	195	2/9/1991	2	Rutgers	Voorhees, N.J.
.8	Slater, Matthew	WR	6-0	210	9/9/1985	7	UCLA	Anaheim, Calif.
77	Solder, Nate	T	6-8	320	4/12/1988	4	Colorado	Buena Vista, Colo.
6	Stork, Bryan	OL	6-4	310	11/15/1990	R	Florida State	Vero Beach, Fla.
4		WR	6-3	204		2	Florida A&M	
	Tyms, Brian				2/21/1989	4		Ft. Lauderdale,, Fla.
4	Vereen, Shane	RB -	5-10	205	3/2/1989		California	Valencia, Calif.
6	Vollmer, Sebastian	T	6-8	320	7/10/1984	6	Houston	Kaarst, Germany
52	Wendell, Ryan	OL	6-2	300	3/4/1986	6	Fresno State	Pomona, Calif.
9	White, Chris	LB	6-3	238	1/15/189	4	Mississippi State	Vancleave, Miss.
28	White, James	RB	5-10	205	2/3/1992	R	Wisconsin	Ft. Lauderdale, Fla.
75	Wilfork, Vince	DL	6-2	325	11/4/1981	11	Miami (Fla.)	Boynton Beach, Fla.
17	MCI T		<i>c</i> 0	245	2424222	_	THE PARTY OF THE P	W I: 1 D.C

3	Stephen Gostkowski	K
6	Ryan Allen	Р
10	Jimmy Garoppolo	QB
11	Julian Edelman	WR
12	Tom Brady	QB
17	Aaron Dobson	WR
18	Matthew Slater	WR
19	Brandon LaFell	WR
21	Malcolm Butler	СВ
23	Patrick Chung	S
24	Darrelle Revis	СВ
25	Kyle Arrington	СВ
26	Logan Ryan	СВ
27	Tavon Wilson	DB
28	James White	RB
29	LeGarrette Blount	RB
30	Duron Harmon	DB
32	Devin McCourty	DB
34	Shane Vereen	RB
35	Jonas Gray	RB
37	Alfonzo Dennard	CB
38	Brandon Bolden	RB
39	Brandon Browner	CB
43	Nate Ebner	DB
46	James Develin	FB
47	Michael Hoomanawanui	TE
48	Danny Aiken	LS
50	Rob Ninkovich	DE
52	Jonathan Casillas	LB
54	Dont'a Hightower	LB
55	Akeem Ayers	LB
58	Darius Fleming	LB
59	Chris White	LB
61	Marcus Cannon	OL
62	Ryan Wendell	OL
63	Dan Connolly	OL
	,	
65	Jordan Devey	T
66	Bryan Stork	OL
67	Josh Kline	OL
71	Cameron Fleming	OL
74	Dominique Easley	DL
75	Vince Wilfork	DL
76	Sebastian Vollmer	T
77	Nate Solder	T
80	Danny Amendola	WR
81	Tim Wright	TE
84	Brian Tyms	WR
87	Rob Gronkowski	TE
90	Zach Moore	DL
91	Jamie Collins	LB
94	Chris Jones	DT
95	Chandler Jones	DE
97	Alan Branch	DL

**NUMERICAL ROSTER** 

NAME

#### PRACTICE SQUAD

DB

TE

6-0

Wilson, Tavon

Wright, Tim

27

	I IUIGITOE OQUAD							
#	NAME	POS	HT	WT	BORN	YR	COLLEGE	H.S. HOMETOWN
64	Barker, Chris	OL	6-2	310	8/3/1990	2	Nevada	Etiwanda, Calif.
92	Bequette, Jake	DE	6-5	265	2/21/1989	3	Arkansas	Little Rock, Ark.
82	Boyce, Josh	WR	5-11	205	5/6/1991	2	Texas Christian	Copperas Cove, Texas
68	Hauptmann, Caylin	OL	6-3	300	7/10/1991	2	Florida International	Los Angeles, Calif.
16	Krause, Jonathan	WR	5-11	190	1/18/1992	R	Vanderbilt	Snellville, Ga.
72	Vellano, Joe	DL	6-2	300	10/30/1988	2	Maryland	Rexford, N.Y.
98	Walker, Casey	DL	6-1	340	12/6/1989	1	Oklahoma	Garland, Texas

3 Illinois

Rutgers

Washington, D.C.

Wall Township, N.J.

215 3/19/1990

235

4/7/1990

#### RESERVE/INJURED LIST

#	NAME	POS	HT	WT	BORN	YR	COLLEGE	H.S. HOMETOWN
99	Buchanan, Michael	DL	6-6	255	1/24/1991	2	Illinois	Homewood, Ill.
31	Gaffney, Tyler	RB	6-0	220	4/20/1991	R	Stanford	San Diego, Calif.
45	Gordon, Cameron	LB	6-3	240	6/5/1991	R	Michigan	Detroit, Mich.
51	Mayo, Jerod	LB	6-1	250	2/23/1986	7	Tennessee	Hampton, Va.
49	Morris, James	LB	6-2	240	11/20/1991	R	lowa	Solon, Iowa
16	Orton, Greg	WR	6-3	199	12/17/1986	1	Purdue	Huber Heights, Ohio
22	Ridley, Stevan	RB	5-11	220	1/27/1989	4	Louisiana State	Natchez, Miss.
*96	Siliga, Sealver	DT	6-2	325	4/26/1990	3	Utah	West Jordan, Utah
000	*Designated to return	18 N	OBETS	NAME OF	O RESTRICTED TO	576W		ZO POD KONTO KUKO PAD KADA

#### PRACTICE SQUAD

	FRACTICE SQUAD	
#	NAME	POS
16	Jonathan Krause	WR
64	Chris Barker	OL
68	Caylin Hauptmann	OL
72	Joe Vellano	DL
82	Josh Boyce	WR
92	Jake Bequette	DE
98	Casey Walker	DL

#### RESERVE/INJURED LIST

RESERVE/ INSURED EIST								
NAME	POS							
Greg Orton	WR							
Stevan Ridley	RB							
Tyler Gaffney	RB							
Cameron Gordon	LB							
James Morris	LB							
Jerod Mayo	LB							
Sealver Siliga	DT							
Michael Buchanan	DL							
	Greg Orton Stevan Ridley Tyler Gaffney Cameron Gordon James Morris Jerod Mayo Sealver Siliga							

Designated to return

HEAD COACH: BILL BELICHICK

## 2014 NUMERICAL ROSTER

903	December 2, 2014								
3	Stephen Gostkowski	K	6-1	215	30	9	Memphis	D4b-06	
6	Ryan Allen	P	6-2	215	24	2	Louisiana Tech	FA-13	
10	Jimmy Garoppolo	QB	6-2	225	23	R	Eastern Illinois	D2-14	
11	Julian Edelman	WR	5-10	200	28	6	Kent State	D7a-09	
12	Tom Brady	QB	6-4	225	37	15	Michigan	D6b-00	
17	Aaron Dobson	WR	6-3	200	23	2	Marshall	D2b-13	
18	Matthew Slater	WR	6-0	210	29	7	UCLA	D5-08	
19	Brandon LaFell	WR	6-3	210	28	5	Louisiana State	UFA(CAR)-14	
21	Malcolm Butler	СВ	5-11	190	24	R	West Alabama	FA-14	
23	Patrick Chung	S	5-11	210	27	6	Oregon	FA-13	
24	Darrelle Revis	СВ	5-11	198	29	8	Pittsburgh	FA-14	
25	Kyle Arrington	СВ	5-10	190	28	6	Hofstra	FA-09	
26	Logan Ryan	СВ	5-11	195	23	2	Rutgers	D3a-13	
27	Tavon Wilson	DB	6-0	215	24	3	Illinois	D2-12	
28	James White	RB	5-10	205	22	R	Wisconsin	D4b-14	
29	LeGarrette Blount	RB	6-0	250	27	5	Oregon	FA-14	
30	Duron Harmon	DB	6-1	205	23	2	Rutgers	D3b-13	
32	Devin McCourty	DB	5-10	195	27	5	Rutgers	D1-10	
34	Shane Vereen	RB	5-10	205	25	4	California	D2b-11	
35	Jonas Gray	RB	5-10 5-10	230	24	1	Notre Dame	FA-14	
37	Alfonzo Dennard	CB	5-10	200	25	3	Nebraska	D7a-12	
38	Brandon Bolden	RB	5-10 5-11	220	24	3	Mississippi	FA-12	
39	Brandon Browner	CB	6-4	221	30	5	Oregon State	UFA(SEA)-14	
43	Nate Ebner	DB	6-4 6-0	210	25	3	Ohio State	D6-12	
		FB		255		2			
46	James Develin		6-3		26		Brown	FA-12	
47	Michael Hoomanawanui	TE	6-4	260	26	5	Illinois	FA-12	
48	Danny Aiken	LS	6-4	255	26	4	Virginia	CW(BUF)-11	
50	Rob Ninkovich	DE	6-2	260	30	9	Purdue	FA-09	
52	Jonathan Casillas	LB	6-1	227	27	6	Wisconsin	TR(TB)-14	
54	Dont'a Hightower	LB	6-3	270	24	3	Alabama	D1b-12	
55	Akeem Ayers	LB	6-3	255	25	4	UCLA	TR(TEN)-14	
58	Darius Fleming	LB	6-2	255	25	3	Notre Dame	FA-14	
59	Chris White	LB	6-3	238	25	4	Mississippi State	CW(DET)-13	
61	Marcus Cannon	OL	6-5	335	26	4	Texas Christian	D5a-11	
62	Ryan Wendell	OL	6-2	300	28	6	Fresno State	FA-08	
63	Dan Connolly	OL	6-4	305	32	9	Southeast Missouri St.	FA-08	
65	Jordan Devey	T	6-6	317	26	1	Memphis	FA-13	
66	Bryan Stork	OL	6-4	310	24	R	Florida State	D4a-14	
67	Josh Kline	OL	6-3	295	24	2	Kent State	FA-13	
71	Cameron Fleming	OL	6-6	325	22	R	Stanford	D4c-14	
74	Dominique Easley	DL	6-2	290	22	R	Florida	D1-14	
75	Vince Wilfork	DL	6-2	325	33	11	Miami (Fla.)	D1a-04	
76	Sebastian Vollmer	T	6-8	320	30	6	Houston	D2d-09	
77	Nate Solder	Т	6-8	320	26	4	Colorado	D1-11	
80	Danny Amendola	WR	5-11	195	29	6	Texas Tech	UFA(STL)-13	
81	Tim Wright	TE	6-4	235	24	2	Rutgers	TR(TB)-14	
84	Brian Tyms	WR	6-3	204	25	2	Florida A&M	FA-14	
87	Rob Gronkowski	TE	6-6	265	25	5	Arizona	D2a-10	
90	Zach Moore	DL	6-6	275	24	R	Concordia-St. Paul	D6b-14	
91	Jamie Collins	LB	6-3	250	25	2	Southern Mississippi	D2a-13	
94	Chris Jones	DT	6-1	309	24	2	Bowling Green	CW(TB)-13	
95	Chandler Jones	DE	6-5	265	24	3	Syracuse	D1a-12	
97	Alan Branch	DL	6-6	325	29	8	Mihicgan	FA-14	
_		_			_	_			

#### PRACTICE SQUAD

	o= o &ove								
#	NAME	POS	HT	WT	AGE	YR	COLLEGE	ACQ.	
16	Jonathan Krause	WR	5-11	190	22	R	Vanderbilt	FA-14	
64	Chris Barker	OL	6-2	310	24	2	Nevada	CW(MIA)-13	
68	Caylin Hauptmann	OL	6-3	300	23	2	Florida International	FA-14	
72	Joe Vellano	DL	6-2	300	26	2	Maryland	FA-13	
82	Josh Boyce	WR	5-11	205	23	2	Texas Christian	D4-13	
92	Jake Bequette	DE	6-5	265	25	3	Arkansas	D3-12	
98	Casey Walker	DL	6-1	340	24	1	Oklahoma	FA-14	

#### RESERVE/INJURED LIST

#	NAME	POS	HT	WT	AGE	YR	COLLEGE	(IR date)
16	Greg Orton	WR	6-3	199	27	1	Purdue	7/28/2014
22	Stevan Ridley	RB	5-11	220	25	4	Louisiana State	10/16/2014
31	Tyler Gaffney	RB	6-0	220	23	R	Stanford	8/26/2014
45	Cameron Gordon	LB	6-3	240	23	R	Michigan	8/26/2014
49	James Morris	LB	6-2	240	23	R	Iowa	8/30/2014
51	Jerod Mayo	LB	6-1	250	28	7	Tennessee	10/16/2014
*96	Sealver Siliga	DT	6-2	325	24	3	Utah	9/27/2014
99	Michael Buchanan	DL	6-12	255	23	2	Illinois	10/7/2014

<sup>\*</sup>Designated to return



## 2014 Positional Roster

	73	OUD!	28 20	0.00	(1075) 15 EV	74.474		
866		देशक	1888	1535	December 2,			
#	NAME	POS	нт	WT	DEFENSE (2 BORN	24) YR	COLLEGE	H.S. HOMETOWN
	ISIVE LINE (7)	CC ! CS	3.56	9 9 0 0 8	2010 C200	47.907	0.000	TISTIONIETOWN
97	Branch, Alan	DL	6-6	325	12/29/1984	8	Michigan	Rio Rancho, N.M.
74	Easley, Dominique	DL	6-2	290	4/28/1992	R	Florida	Staten Island, N.Y.
95	Jones, Chandler	DE	6-5	265	2/27/1990	3	Syracuse	Endicott, N.Y.
94	Jones, Chris	DT	6-1	309	7/12/1990	2	Bowling Green	Brownsburg, Ind.
90	Moore, Zach	DL	6-6	275	9/5/1990	R	Concordia-St. Paul	Chicago, Ill.
50	Ninkovich, Rob	DE	6-2	260	2/1/1984	9	Purdue	Blue Island, Ill.
75	Wilfork, Vince	DL	6-2	325	11/4/1981	11	Miami (Fla.)	Boynton Beach, Fla.
	ACKER (6)							
55	Ayers, Akeem	LB	6-3	255	7/10/1989	4	UCLA	Los Angeles, Calif.
52	Casillas, Jonathan	LB	6-1	227	6/3/1987	6	Wisconsin	New Brunswick, N.J.
91	Collins, Jamie	LB	6-3	250	10/20/1989	2	Southern Mississippi	McCall Creek, Miss.
58 E4	Fleming, Darius	LB	6-2	255	7/19/1989	3	Notre Dame	Chicago, Ill.
54 50	Hightower, Dont'a	LB	6-3	270	3/12/1990	3	Alabama Mississippi State	Lewisburg, Tenn.
59 FEFN	White, Chris ISIVE BACK (11)	LB	6-3	238	1/15/1989	4	Mississippi State	Vancleave, Miss.
		СВ	5-10	100	0/12/1096	5	Hafatua	Assalvadir Mid
25 39	Arrington, Kyle	CB	5-10 6-4	190 221	8/12/1986 8/2/1984	6 5	Hofstra Oregon State	Accokeek, Md.
39 21	Browner, Brandon Butler, Malcolm	CB	5-4 5-11	190	8/2/1984 3/2/1990	S R	Oregon State West Alabama	Sylmar, Calif.
23	Butler, Malcolm	S	5-11 5-11		3/2/1990	к 6		Vicksburg, Miss.
23 37	Chung, Patrick	CB	5-11 5-10	210	8/19/1987	3	Oregon Nebraska	Rancho Cucamonga, Calif. Rochelle, Ga.
	Dennard, Alfonzo	DB		200	9/9/1989		Nebraska Objectate	
43 20	Ebner, Nate		6-0	210	12/14/1988	3	Ohio State	Dublin, Ohio
30	Harmon, Duron	DB	6-1	205	1/24/1991	2	Rutgers	Magnolia, Del.
32	McCourty, Devin	DB CB	5-10 5-11	195	8/13/1987	5	Rutgers	Montvale, N.J.
24	Revis, Darrelle	CB	5-11	198	7/14/1985	8	Pittsburgh	Aliquippa, Pa.
26	Ryan, Logan	CB DB	5-11	195	2/9/1991	2	Rutgers	Voorhees, N.J.
27	Wilson, Tavon	DΒ	6-0	215	3/19/1990 OFFENSE (2		Illinois	Washington, D.C.
#	NAME	POS	нт	WT	BORN	20) YR	COLLEGE	H.S. HOMETOWN
	ISIVE LINE (9)	700		-	DOKK	111	COLLEGE	H.S. HOMETOWN
61	Cannon, Marcus	OL	6-5	335	5/6/1988	4	Texas Christian	Odessa, Texas
		OL OL						
63 65	Connolly, Dan Devey, Jordan	OL T	6-4 6-6	305 317	9/2/1982 1/11/1988	9 1	Southeast Missouri St. Memphis	St. Louis, Mo. American Fork, Utah
	**	OL				I R	•	
71 67	Fleming, Cameron	OL OL	6-6 6-3	325	9/3/1992	к 2	Stanford Kent State	Houston, Texas
67 77	Kline, Josh	OL T	6-3 6-8	295 330	12/29/1989	4		Mason, Ohio
	Solder, Nate			320 310	4/12/1988		Colorado Elorida State	Buena Vista, Co.
66 76	Stork, Bryan Vollmer, Sebastian	OL T	6-4 6-8	310 320	11/15/1990 7/10/1984	R 6	Florida State	Vero Beach, Fla. Kaarst Germany
76 62	Vollmer, Sebastian	T OL	6-8 6-2	320 300	7/10/1984 3/4/1986	6 6	Houston Fresno State	Kaarst, Germany
	Wendell, Ryan TERBACK (2)	OL	0-2	300	3/4/1986	U	Fresio State	Pomona, Calif.
12		OR	6-4	225	0/2/1077	15	Michigan	Can Maton Calif
10	Brady, Tom	QB OB	6-4 6-2	225 225	8/3/1977	R R	Michigan Eastern Illinois	San Mateo, Calif. Arlington Heights, Ill.
	Garoppolo, Jimmy RECEIVER (6)	QB	0-2	223	11/2/1991	K	Eastern minois	Affington neights, in.
80		\A/D	5-11	105	11/2/1085	6	Texas Tech	The Woodlands, Texas
80 17	Amendola, Danny	WR	5-11 6-3	195 200	11/2/1985	2	Marshall	•
	Dobson, Aaron	WR			7/23/1991	6		Dunbar, W.V. Redwood City, Calif.
11	Edelman, Julian	WR	5-10 6-3	198 210	5/22/1986	6 5	Kent State	**
19 18	LaFell, Brandon Slater, Matthew	WR WR	6-3 6-0	210	11/4/1986 9/9/1985	5 7	Louisiana State UCLA	Houston, Texas Anaheim, Calif.
84	Tyms, Brian	WR	6-3	210		2	Florida A&M	Ft. Lauderdale, Fla.
	ING BACK (6)	VVIC	0-0	204	2/21/1989	2	Floriua Axim	Ft. Lauderdale, Fla.
29		DR	5-0	250	12/5/1986	5	Orogon	Perry, Fla.
29 38	Blount, LeGarrette	RB DD	6-0 5.11	250		3	Oregon Mississippi	**
36 46	Bolden, Brandon Develin, James	RB FB	5-11 6-3	220 255	1/26/1990 7/23/1988	2	Mississippi Brown	Baton Rouge, La. Gilbertsville, Pa.
	Gray, Jonas				7/23/1988	1	Notre Dame	
35	• .	RB	5-10	230	6/27/1990			Pontiac, Mich.
34	Vereen, Shane	RB	5-10	205	3/2/1989	4 D	California	Valencia, Calif.
28 Г <b>ТСНТ</b>	White, James FEND (3)	RB	5-10	205	2/3/1992	R	Wisconsin	Ft. Lauderdale, Fla.
		70		265	F/14/1000	e	*t	Ditt-lela Da
87	Gronkowski, Rob	TE	6-6	265	5/14/1989	5	Arizona	Pittsburgh, Pa.
47	Hoomanawanui, Michael	TE	6-4	260	7/4/1988	5	Illinois	Bloomington, Ill.
81	Wright, Tim	TE	6-4	235	4/7/1990	2 (2)	Rutgers	Wall Township, N.J.
		POC	шт	WT	SPECIALISTS		2011-05	
#	NAME	POS	НТ	WT	BORN	YR	COLLEGE	H.S. HOMETOWN
	ALISTS (3)	10	c 1	255	0/20/1000	1	\ e	2
48	Allen Burn	LS	6-4	255	8/28/1988	4	Virginia	Roanoke, Va.
6	Allen, Ryan	P	6-2	215	2/28/1990	2	Louisiana Tech	Salem, Ore.
3	Gostkowski, Stephen	K	6-1	215	1/28/1984	9 <b>PED (9</b>	Memphis	Madison, Miss.
,,	NAME	POS	шт		RESERVE/INJUI			U.C. HOMETOWN
#	NAME	POS	нт	WT	BORN	YR	COLLEGE	H.S. HOMETOWN
	RVE/INJURED (8)	51		255	1/24/1001	6888		
99	Buchanan, Michael	DL	6-6	255	1/24/1991	2	Illinois	Homewood, Ill.
31	Gaffney, Tyler	RB	6-0	220	4/20/1991	R	Stanford	San Diego, Calif.
45	Gordon, Cameron	LB	6-3	240	6/5/1991	R	Michigan	Detroit, Mich
51	Mayo, Jerod	LB	6-1	250	2/23/1986	7	Tennessee	Hampton, Va.
49	Morris, James	LB	6-2	240	11/20/1991	R	Iowa	Solon, Iowa
16	Orton, Greg	WR	6-3	199	12/17/1986	1	Purdue	Huber Heights, Ohio
22	Ridley, Stevan	RB	5-11	220	1/27/1989	4	Louisiana State	Natchez, Miss.
*96	Siliga, Sealver	DT	6-2	325	4/26/1990	3	Utah	West Jordan, Utah
1000	*Designated to return	D.D.R.R.G.T	47.76 B.V	DOMEST OF STREET	15955549540	100000	[#####################################	



## How The Patriots Were Built

UPDATED:	December 2, 2014			
<u>YEAR</u> 2000	DRAFTEES (26) Tom Brady (6b)	VETERAN FREE AGENTS (12)	WAIVERS (3) / TRADES (3)	ROOKIE AND FIRST-YEAR FREE AGENTS (9)
2004	Vince Wilfork (1a)			
2006	Stephen Gostkowski (4b)			
2008	Matthew Slater (5)	Dan Connolly (fa) (JAX)		Ryan Wendell (fa)
2009	Sebastian Vollmer (2d) Julian Edelman (7a)	Rob Ninkovich (5) (NO)		Kyle Arrington (fa) (PHI)
2010	Devin McCourty (1) Rob Gronkowski (2a)			
2011	Nate Solder (1) Shane Vereen (2b) Marcus Cannon (5a)		Danny Aiken (fa) CW (BUF)	
2012	Chandler Jones (1a) Dont'a Hightower (1b) Tavon Wilson (2) Nate Ebner (6) Alfonzo Dennard (7a)	Michael Hoomanawanui (5) (STL	)	Brandon Bolden (fa) James Develin (fa) (CIN)
2013	Jamie Collins (2a) Aaron Dobson (2b) Logan Ryan (3a) Duron Harmon (3b)	Danny Amendola (fa) (DAL)	Chris Jones (6) (HOU) CW (TB) Chris White (4) (BUF) CW (DET)	Ryan Allen (fa) Jordan Devey (fa) (BAL) Josh Kline (fa)
2014	Dominique Easley (1)	LeGarrette Blount (fa) (TEN)	Akeem Ayers (2) (tr-TEN)	Malcolm Butler (fa)
	Jimmy Garoppolo (2) Bryan Stork (4a) James White (4b) Cameron Fleming (4c) Zach Moore (6b)	Alan Branch (2) (ARI) Brandon Browner (fa) (DEN) Patrick Chung (2) (NE) Darius Fleming (5) (SF) Brandon LaFell (3) (CAR) Darrelle Revis (1) (NYJ) Brian Tyms (fa) (SF)	Jonathan Casillas (fa) (tr-TB) Tim Wright (fa) (tr-TB)	Jonas Gray fa (MIA)

 $\ensuremath{\textbf{NOTE:}}$  Team in parenthesis is the player's prior team

- (#) indicates round drafted
- (fa) indicates non-drafted free agents

#### Reserve/Injured (8)

Michael Buchanan (7a)
Tyler Gaffney (6) CW (CAR)
Cameron Gordon (fa)
Jerod Mayo 1)
James Morris (fa)
Greg Orton (fa) (CIN)
Stevan Ridley (3a)

\* Sealver Siliga (fa) (SF) (Designated to return)



## **2014 TRANSACTIONS**

UPDATED: D	ecember 2, 2014	
JANUARY, 20:	14	
1/8/2014	Gray, Jonas	Signed to a future contract
1/20/2014	Cave, Braxston	Signed to a future contract
1/20/2014	Devey, Jordan	Signed to a future contract
1/20/2014	Dunn, Reggie	Signed to a future contract
1/20/2014	Mattes, R.J.	Signed to a future contract
1/20/2014	McGuffie, Sam	Signed to a future contract
1/20/2014	Orton, Greg	Signed to a future contract
1/20/2014	Reed, Taylor	Signed to a future contract
1/21/2014	Forston, Marcus	Signed to a future contract
FEBRUARY, 20	014	
2/28/2014	Gregory, Steve	Released
MARCH, 2014 3/10/2014	Grissom, Corry	Released
3/10/2014	McGuffie, Sam	Released
3/10/2014	Moe, TJ	Released
3/10/2014	Reed, Taylor	Released
3/12/2014	Hoomanawanui, Michael	Re-signed
3/12/2014	Sopoaga, Isaac	Released
3/12/2014	Zusevics, Markus	Released
3/15/2014	Browner, Brandon	Signed
3/17/2014	Revis, Darrelle	Signed
3/17/2014	LaFell, Brandon	Signed
3/18/2014	Edelman, Julian	Re-signed
3/19/2014	Hughlett, Charley	Signed
3/31/2014	Wendell, Ryan	Re-signed
APRIL, 2014		
4/3/2014	Chung, Patrick	Signed
4/4/2014	Wilson, Adrian	Released
4/24/2014	Hull, Josh	Signed
MAY, 2014		
5/5/2014	Smith, Will	Signed
5/8/2014	Easley, Dominique	Drafted
5/9/2014	Garoppolo, Jimmy	Drafted
5/10/2014	Stork, Bryan	Drafted
5/10/2014	White, James	Drafted
5/10/2014	Fleming, Cameron	Drafted
5/10/2014	Halapio, Jon	Drafted
5/10/2014	Moore, Zach	Drafted
5/10/2014	Thomas, Jemea	Drafted
5/10/2014	Gallon, Jeremy	Drafted
5/12/2014	Beck, Tyler	Signed
5/12/2014	Finch, Roy	Signed
5/12/2014	Gary, Shamiel	Signed
5/12/2014 5/12/2014	Gordon, Cameron Hawkins, Travis	Signed Signed
5/12/2014	Houston, Stephen	Signed
5/12/2014	Jones, Justin	Signed
5/12/2014	Skinner, Deontae	Signed
5/12/2014	Watson, Asa	Signed
5/15/2014	Beck, Tyler	Released
5/15/2014	Hughlett, Charley	Released
5/16/2014	Fleming, Cameron	Signed/Draft Choice
5/16/2014	Gallon, Jeremy	Signed/Draft Choice
5/16/2014	Moore, Zach	Signed/Draft Choice
5/16/2014	White, James	Signed/Draft Choice
5/16/2014	Deering, Jeremy	Signed
5/16/2014	Fleming, Darius	Signed
5/16/2014 5/16/2014	Morris, James Ott, Tyler	Signed Signed
5/19/2014	Halapio, Jon	Signed/Draft Choice
5/19/2014	Stork, Bryan	Signed/Draft Choice
5/19/2014	Thomas, Jemea	Signed/Draft Choice
5/19/2014	Butler, Malcolm	Signed
5/19/2014	Johnson, Derrick	Signed
5/19/2014	McCuller, Taylor	Signed
5/20/2014	Morris, James	Released
5/22/2014	Swanson, Daxton	Signed
5/22/2014	Tuipulotu, L.T.	Signed
5/22/2014	Deering, Jeremy	Released
5/22/2014	Orton, Greg	Released
5/27/2014	Van Hooser, Wilson	Signed
5/27/2014	Wiggins, Reese	Signed
JUNE, 2014		C: 1/D 0 C:
6/2/2014	Garoppolo, Jimmy	Signed/Draft Choice
6/4/2014	Anderson, James	Signed
6/4/2014	Harrison, Mark	Released
6/9/2014	Auffray, Kyle	Signed
6/9/2014 6/11/2014	Johnson, Derrick Mattes, R.J.	Released Released
6/12/2014	Johnson, Jeremy	Signed
6/16/2014	Auffray, Kyle	Released
6/17/2014	Epenesa, Seali'i	Signed

JUNE. 2014	(continued)	
6/19/2014	Dunn, Reggie	Released
6/23/2014	Easley, Dominique	Signed/Draft Choice
6/23/2014	Martin, Chris	Signed
JULY, 2014		
7/16/2014	Armstead, Armond	Reserve/Retired
7/17/2014	Johnson, Jeremy	Released
7/17/2014 7/18/2014	Wiggins, Reese Johnson, Derrick	Released Signed
7/18/2014	McDonald, Tyler	Signed
7/20/2014	Byham, Nate	Signed
7/21/2014	Manumaleuna, Eathyn	Signed
7/21/2014	Epenesa, Seali'i	Released
7/23/2014	Orton, Greg	Signed
7/23/2014	McDonald, Tyler	Released
7/25/2014	Byham, Nate	Released
7/27/2014 7/27/2014	Orton, Greg Stanford, Cole	Released Signed
7/27/2014	Tyms, Brian	Signed
7/28/2014	Gaffney, Tyler	Claimed off Waivers (CAR)
7/28/2014	Hull, Josh	Released
7/28/2014	Orton, Greg	Placed on Reserve/Injured
AUGUST, 20		Delegand
8/2/2014	Stanford, Cole	Released
8/3/2014 8/10/2014	Morris, James Hartsock, Ben	Signed Signed
8/10/2014 8/10/2014	Hartsock, Ben Maneri, Steve	Signed Signed
8/10/2014	Miller, Terrence	Signed
8/10/2014	Houston, Stephen	Released
8/10/2014	Jones, Justin	Released
8/10/2014	Watson, Asi	Released
8/13/2014	Bass, Ben	Acquired Via Trade (DAL)
8/13/2014	Green, Justin	Traded to Dallas
8/13/2014 8/13/2014	Worthy, Jerel Miller, Terrence	Acquired Via Trade (GB) Released
8/14/2014	Hartsock, Ben	Released
8/18/2014	Jones, Justin	Signed
8/18/2014	Ott, Tyler	Released
8/21/2014	Forston, Marcus	Released
8/21/2014	Williams, D.J.	Released
8/25/2014	Anderson, James	Released
8/25/2014	Kelly, Tommy	Released
8/25/2014 8/25/2014	Smith, Will Jones, Justin	Released Released
8/26/2014	Wright, Tim	Acquired Via Trade (TB)
8/26/2014	Mankins, Logan	Traded to Tampa Bay
8/26/2014	Bass, Ben	Released
8/26/2014	Hawkins, Travis	Released
8/26/2014	Johnson, Derrick	Released
8/26/2014	Skinner, Deontae	Released
8/26/2014	Thomas, Jemea	Released Released
8/26/2014 8/26/2014	Van Hooser, Wilson Gaffney, Tyler	Placed on Reserve/Injured
8/26/2014	Gordon, Cameron	Placed on Reserve/Injured
8/30/2014	Aiken, Danny	Released
8/30/2014	Beauharnais, Steve	Released
8/30/2014	Bequette, Jake	Released
8/30/2014	Boyce, Josh	Released
8/30/2014	Cave, Braxston Davis, Ja'Gared	Released
8/30/2014 8/30/2014	Davis, Kanorris	Released Released
8/30/2014	Finch, Roy	Released
8/30/2014	Gallon, Jeremy	Released
8/30/2014	Gary, Shamiel	Released
8/30/2014	Gray, Jonas	Released
8/30/2014	Halapio, Jon	Released
8/30/2014	Maneri, Steve	Released
8/30/2014	Martin, Chris	Released
8/30/2014 8/30/2014	Manumaleuna, Eathyn McCuller, Taylor	Released Released
8/30/2014	Swanson, Daxton	Released
8/30/2014	Tuipulotu, L.T.	Released
8/30/2014	Worthy, Jerel	Released
8/30/2014	Morris, James	Placed on Reserve/Injured
8/31/2014	Gaston, Bruce	Claimed off Waivers (ARI)
8/31/2014	Quarles, Kelcy	Claimed off Waivers (NYG)
8/31/2014	Mallett, Ryan	Traded to Houston Released
8/31/2014	White, Chris	Released
SEPTEMBER	2, 2014	
9/1/2014	Bethel Thompson, M.	Signed to the practice squad
9/1/2014	Bequette, Jake	Signed to the practice squad
9/1/2014	Boyce, Josh	Signed to the practice squad
9/1/2014	Davis, Ja'Gared	Signed to the practice squad
9/1/2014	Davis, Kanorris	Signed to the practice squad
9/1/2014 9/1/2014	Gray, Jonas Hughlett, Charley	Signed to the practice squad Signed to the practice squad
9/1/2014	Martin, Chris	Signed to the practice squad
	44488888	g II are practice squad
SATISFACE SERVICES AND ADMINISTRATION OF THE PARTY OF THE	いっとう はんかん はい はいはい はんかん かんしん かんかん はんかん はんかん はんかん はんかん はんかん	

6/17/2014 Epenesa, Seali'i

Signed



## 2014 TRANSACTIONS

#### SEPTEMBER, 2014 (continued)

ILITIDLIS	ZOIT (CONCINGED)	
9/1/2014 9/1/2014 9/1/2014 9/1/2014 9/3/2014 9/3/2014 9/3/2014 9/3/2014 9/3/2014 9/3/2014 9/3/2014 9/3/2014 9/4/2014 9/4/2014 9/4/2014 9/5/2014 9/9/2014 9/13/2014 9/9/2014 9/15/2014 9/16/2014	Skinner, Deontae Swanson, Daxton Jones, Don Barker, Chris Barker, Chris Reisner, Allen Thigpen, Marcus Bethel-Thompson, M. Davis, Kanorris Swanson, Daxton Gaston, Bruce Quarles, Kelcy Hughlett, Charley Aiken, Danny White, Chris Bethel-Thompson, M. Quarles, Kelcy Reisner, Allen Bethel-Thompson, M. Henderson, Cam Skinner, Deontae Fleming, Darius Fleming, Darius Fleming, Darius Hauptmann, Caylin Schwenke, Kona Henderson, Cam Thigpen, Marcus Swanson, Daxton Bass, Ben Martin, Chris Walker, Casey Silina Sealver	Signed to the practice squad Signed to the practice squad Claimed off Waivers (MIA) Released Signed to the practice squad Signed to the practice squad Signed to the practice squad Released from the practice squad Released from the practice squad Released from the practice squad Released Released Released Signed Signed Signed Signed Signed to the practice squad Released from the practice squad Released from the practice squad Signed to the practice squad Signed form the practice squad Signed from the practice squad Signed from the practice squad Signed from the practice squad Signed to the practice squad Released from the practice squad Released from the practice squad Signed to the practice squad Released from the practice squad
9/27/2014 9/27/2014	Walker, Casey Siliga, Sealver	Signed off Carolina practice squad Placed on Reseve/Injured (designated to return)

#### OCTOBER, 2014

10/4/2014	Davis, Ja'Gared	Signed from the practice squad
10/4/2014	Thompkins, Kenbrell	Released
10/7/2014	Vellano, Joe	Released
10/7/2014	Buchanan, Michael	Placed on Reserve/Injured
10/8/2014	Martin, Chris	Signed to the practice squad
10/8/2014	Vellano, Joe	Signed to the practice squad
10/8/2014	Hauptmann, Caylin	Released from the practice squad
10/13/2014	Hauptmann, Caylin	Signed to the practice squad
10/13/2014	Martin, Chris	Released from the practice squad
10/16/2014	Mayo, Jerod	Placed on Reserve/Injured
10/16/2014	Ridley, Stevan	Placed on Reserve/Injured
10/16/2014	Barker, Chris	Signed from the practice squad
10/16/2014	Gray, Jonas	Signed from the practice squad
10/22/2014	Ayers, Akeem	Acquired Via Trade (TEN)
10/22/2014	Davis, Ja'Gared	Released
10/24/2014	Davis, Ja'Gared	Signed to the practice squad
10/24/2014	Krause, Jonathan	Signed to the practice squad
10/28/2014	Casillas, Jonathan	Acquired Via Trade (TB)
10/28/2014	Barker, Chris	Released
10/29/2014	Branch, Alan	Signed
10/29/2014	Skinner, Deontae	Released
10/30/2014	Barker, Chris	Signed to the practice squad
10/30/2014	Bass, Ben	Released from the practice squad
10/31/2014	Skinner, Deontae	Signed to the practice squad
10/31/2014	Krause, Jonathan	Released from the practice squad

#### NOVEMBER, 2014

11/5/2014	Krause, Jonathan	Signed to the practice squad
11/5/2014	Schwenke, Kona	Released from the practice squad
11/20/2014	Blount, LeGarrette	Signed
11/20/2014	Walker, Casey	Released
11/22/2014	Walker, Casey	Signed to the practice squad
11/22/2014	Davis, Ja'Gared	Released from the practice squad
11/26/2014	Grimble, Xavier	Signed to the practice squad
11/26/2014	Hughlett, Charley	Signed to the practice squad
11/26/2014	Skinner, Deontae	Released from the practice squad
11/26/2014	Swanson, Daxton	Released from the practice squad
11/28/2014	Jones, Don	Released
11/28/2014	Grimble, Xavier	Released from the practice squad
11/28/2014	Hughlett, Charley	Released from the practice squad
11/29/2014	Fleming, Darius	Signed from the practice squad

11



## **UNOFFICIAL DEPTH CHART**

Unofficial depth chart compiled by Patriots media relations, December 2, 2014

	Onomicial depth chi	OFFEI	NSE
WR:	19 Brandon LaFell	80 Danny Amendola	18 Matthew Slater
LT:	77 Nate Solder	61 Marcus Cannon	65 Jordan Devey
LG:	63 Dan Connolly	61 Marcus Cannon	65 Jordan Devey
C:	66 Bryan Stork	62 Ryan Wendell	
RG:	62 Ryan Wendell	67 Josh Kline	
RT:	76 Sebastian Vollmer	61 Marcus Cannon	71 Cameron Fleming
TE:	87 Rob Gronkowski	47 Michael Hoomanawanui	81 Tim Wright
WR:	11 Julian Edelman	17 Aaron Dobson	84 Brian Tyms
QB:	12 Tom Brady	10 Jimmy Garoppolo	
RB:	46 James Develin	35 Jonas Gray	38 Brandon Bolden
RB:	34 Shane Vereen	29 LeGarrette Blount	28 James White
LE:	50 Rob Ninkovich	74 Dominique Easley	NSE
DT:	75 Vince Wilfork	97 Alan Branch	
DT:	94 Chris Jones	74 Dominique Easley	97 Alan Branch
RE:	95 Chandler Jones	90 Zach Moore	o. Alan Bransin
LB:	91 Jamie Collins	52 Jonathan Casillas	58 Darius Fleming
LB:	55 Akeem Ayers	59 Chris White	oo banaa namiig
LB:	54 Dont'a Hightower	52 Jonathan Casillas	
	24 Darrelle Revis	26 Logan Ryan	21 Malcolm Butler
	39 Brandon Browner	25 Kyle Arrington	37 Alfonzo Dennard
S:	23 Patrick Chung	30 Duron Harmon	43 Nate Ebner
S:	32 Devin McCourty	27 Tavon Wilson	
	, in the second	SPECIAL	TEAMS
K:	3 Stephen Gostkowski		
P:	6 Ryan Allen		
H:	6 Ryan Allen		
PR:	11 Julian Edelman	80 Danny Amendola	
KR:	80 Danny Amendola	19 Brandon LaFell	
LS:	48 Danny Aiken		

PR	OI	NUI	NCI	ATT	<b>01</b>	$\mathbf{I}$	ता	ΙD	
----	----	-----	-----	-----	-----------	--------------	----	----	--

Danny Amendola	am-men-DOLE-uh	Dont'a Hightower	don-TAY
LeGarrette Blount	LUH-garrett blunt	Michael Hoomanawanui	HO-oh-mah-nah-wah-noo-wee
Jonathan Casillas	cah-SEE-us	Nate Solder	SOLD-er
Alfonzo Dennard	DENN-erd	Brian Tyms	TIMS
Jordan Devey	DEH-vee	Shane Vereen	vuh-REEN
Dominique Easley	DAW-min-eek	Ryan Wendell	when-DELL
Stephen Gostkowski	gost-COW-ski	Tavon Wilson	TAY-von
	A. A	RATE BE TO THE STATE OF THE STA	



## PATRIITS vs. Chargers

#### SERIES HISTORY





The New England Patriots and the San Diego Chargers will meet in an old AFL rivalry game when they play for the 40th time overall, including three postseason meetings, and for the first time since the Patriots' 35-21 win over Chargers at Gillette Stadium on Sept. 18, 2011.

The Patriots will travel to San Diego for the first time since a 23-20 win at Qualcomm Stadium on Oct. 24, 2010.

The Patriots and Chargers have met three times in the postseason, including the 1964 AFL Championship game and the 2007 AFC Championship game. The Patriots, who are 2-1 against the Chargers in the postseason, won the 2007 AFC Championship Game, 21-12, against the Chargers at Gillette Stadium on Jan. 20, 2008.

The Patriots lead the regular-season series with a 20-14-2 record and are 22-15-2 overall against the Chargers.

The series dates back to 1960, the inaugural season for each team. Bill Belichick is 5-5 in his career against the Chargers in the regular season with a 4-3 record while the Patriots head coach. He is 2-0 against the Chargers in the postseason.

#### **REGULAR SEASON - PATRIOTS 20, CHARGERS 14, 2 TIES**

<u>Date</u>	Result	Score	H/A	<u>Stadium</u>
10/08/60	W	35-0	Α	L.A. Coliseum
10/28/60	L	16-45	Н	BU Field
10/07/61	L	27-38	Н	BU Field
12/17/61	W	41-0	Α	Balboa Stadium
10/19/62	W	24-20	Н	BU Field
12/09/62	W	20-14	Α	Balboa Stadium
09/14/63	L	13-17	Α	Balboa Stadium
11/10/63	L	6-7	Н	Fenway Park
09/20/64	W	33-28	Α	Balboa Stadium
10/09/64	L	17-26	Н	Fenway Park
10/17/65	T	13-13	Н	Fenway Park
10/31/65	W	22-6	Α	Balboa Stadium
09/10/66	L	0-24	Α	Balboa Stadium
10/23/66	W	35-17	Н	Fenway Park
09/09/67	L	14-28	Α	San Diego Stadium
10/08/67	100 T	31-31	Α	San Diego Stadium
11/10/68	L	17-27	Н	Fenway Park
10/19/69	ON LONG	10-13	Н	B.C. Alumni Stadium
12/07/69	}}} \ L \ \	18-28	Α	San Diego Stadium
11/15/70	L	14-16	Н	Harvard Stadium
12/02/73	W	30-14	Н	Schaefer Stadium
11/09/75	W	33-19	Α	San Diego Stadium
10/16/77	W	24-20	Α	San Diego Stadium
10/01/78	W	28-23	Н	Schaefer Stadium
09/23/79	W	27-21	Н	Schaefer Stadium
10/16/83	W	37-21	Н	Sullivan Stadium

11/20/94	W	23-17	Н	Foxboro Stadium
12/01/96	W	45-7	Α	Jack Murphy Stadium
08/31/97	W	41-7	Н	Foxboro Stadium
10/14/01	W	29-26 OT	Н	Foxboro Stadium
09/29/02	L	14-21	Α	Qualcomm Stadium

SERIES HISTORY (CONT'D)

10/ 09/ 10/02/05 17-41 Gillette Stadium 09/16/07 38-14 Gillette Stadium W Н 10/12/08 L 10-30 Α Qualcomm Stadium 10/24/10 W 23-20 Α Qualcomm Stadium 09/18/11 Gillette Stadium W 35-21 Н

#### **PLAYOFFS - PATRIOTS 2, CHARGERS 1**

<u>Date</u>	Result	Score	H/A	<u>Stadium</u>
01/05/64*	L	10-51	A	Balboa Stadium
01/14/07	W	24-21	Α	Qualcomm Stadium
01/20/08	W	21-12	Н	Gillette Stadium
*-1963 American Fo	otball League Ch	ampionship Gam	е	

#### SERIES BREAKDOWN

(Includes	Postseason)
Overall Record	22-15-2
Home Record	12-8-1
Boston	2-7-1
Foxborough	10-1-0
Away Record	10-7-1
Los Angeles	1-0-0
San Diego	8-7-1
Longest winning streak	10 games (12/02/73-10/14/01)
Longest losing streak	4 games (11/10/68-11/15/70)
Bill Belichick vs. San Diego	5-5 (1-2 with Cleveland)
Mike McCoy vs. New England	First Meeting

TALE OF	THE TAPE	
2014 Regular Season	New England	San Diego
Record	9-3	8-4
Divisional Standings	1st	2nd
Total Yards Gained	4,245	4,057
Total Offense (Rank)	385.9 (7)	368.8 (9)
Rush Offense	113.4 (15)	107.0 (18)
Pass Offense	272.5 (6)	261.8 (8)
Points Per Game	32.4 (1)	32.2 (2)
Total Yards Allowed	3,853	4,082
Total Defense (Rank)	350.3 (14)	371.1 (23)
Rush Defense	108.2 (14)	136.7 (30)
Pass Defense	242.1 (17)	234.4 (13)
Points Allowed/Game	20.6 (12)	22.4 (16)
Possession Avg.	30:05	29:00
Sacks Allowed/Yards Lost	16/92	23/137
Sacks Made/Yards	25/167	27/164
Total Touchdowns Scored	40	44
Penalties Against/Yards	95/836	64/563
Punts/Avg.	46/45.4	38/43.3
Turnover Differential	+11 (2)	+15 (1)





#### PASSING PERFORMANCES

Tom Brady has played against San Diego six times in the regular-season and twice in the postseason. Brady is 2-0 in the postseason against the Chargers, following an AFC Divisional win in 2006 and a win in the 2007 AFC Championship Game and owns a 4-2 record against the Chargers in regular-season

Philip Rivers has started against the Patriots six times, including twice in the

#### TOM BRADY VS. SAN DIEGO CHARGERS (4-2) (REGULAR SEASON)

Date	Α	С	Ϋ́d	%	TD	- 1	Rating	W/L	Score
10/14/01	54	33	364	61.1	2	0	93.4	Ŵ	29-26
09/29/02	53	36	353	66.6	2	2	83.3	L	14-21
10/02/05	32	19	224	59.4	1	1	78.1	L	17-41
09/16/07	31	25	279	80.6	3	1	123.0	W	38-14
10/24/10	32	19	159	59.4	1	0	82.7	W	23-20
09/18/11	40	31	423	77.5	3	0	135.7	W	35-21
Totals	242	163	1802	67.4	12	4	98.9		4-2

#### TOM BRADY VS. SAN DIEGO CHARGERS (2-0)

(PUSTSEASUN)									
Date	Α	С	Ϋ́d	%	TD	1	Rating	W/L	Score
01/14/07	51	27	280	52.9	2	3	57.6	Ŵ	24-21
01/20/08	33	22	209	66.7	2	3	66.4	W	21-12
Totals	84	49	489	58.3	4	6	61.1		2-0

#### PHILIP RIVERS VS. NEW ENGLAND PATRIOTS (1-3) (REGULAR SEASON)

Date	Α	С	Yd	%	TD	-1	Rating	W/L	Score
09/16/07	30	19	179	63.3	2	2	74.2	Ĺ	14-38
10/12/08	27	18	306	66.7	3	0	141.9	W	30-10
10/24/10	50	34	336	68.0	1	1	85.1	L	20-23
09/18/11	40	29	378	72.5	2	2	97.7	L	21-35
Totals	147	100	1199	68.0	8	5	96.7		1-3

#### PHILIP RIVERS VS. NEW ENGLAND PATRIOTS (0-2) (POSTSEASON)

Date	Α	С	Yd	%	TD I	Rating	W/L	Score
01/14/07	32	14	230	43.8	0 1	55.5	Ĺ	21-24
01/20/08	37	19	211	51.4	0 2	46.1	L	12-21
Totals	69	33	441	47.8	0 3	50.5		1-1

#### **QUICK HITS**

- The Patriots won 10 straight games against the Chargers from Dec. 2, 1973 through Oct. 14, 2001.
- ★ The Patriots first championship game was played at San Diego on Jan. 5, 1964, in the AFL Championship game. San Diego beat the Patriots in that game, 51-10.
- Tom Brady's first 300-yard game was on Oct. 14, 2001 when he completed 33-of-54 passes for 364 yards in a 29-26 overtime win. Brady threw his first two NFL touchdowns in that game with a 21-yarder to WR Terry Glenn in the second quarter and a 3-yarder to TE Jermaine Wiggins in the fourth quarter.

#### PATRIOTS ON SUNDAY NIGHT

The Patriots are 22-16 all-time on Sunday Night Football, including 2-0 in 2014 after a 43-17 win vs. Cincinnati on Oct. 5, 2014 at Gillette Stadium and a 42-20 win at Indianapolis on Nov. 16. The Patriots were 2-0 on Sunday Night Football in 2013 after a 30-23 win at Atlanta on Sept. 29 and a 34-31 come-from-behind overtime win vs. Denver on Nov. 24.

NBC [10-7]		
DATE	OPPONENT	SCORE
09/24/06	vs. DEN	7-17 L
11/07/06	vs. IND	20-27 L
09/16/07	vs. SD	38-14 W
11/18/07	at BUF	56-10 W
11/25/07	vs. PHI	31-28 W
10/12/08	at SD	10-30 L
11/02/08	at IND	15-18 L
11/15/09	at IND	34-35 L
11/14/10	at PIT	39-26 W
12/19/10	vs. GB	31-27 W
11/13/11	at NYJ	37-16 W

#### PATRIOTS ON SUNDAY NIGHT (CONT.)

09/23/12 12/16/12 09/29/13 11/25/13 10/05/14 11/16/14	at BAL vs. SF at ATL vs. DEN vs. CIN at INDI	30-31 L 34-41 L 30-23 W 34-31 W (OT) 43-17 W 42-20 W
11/10/91 11/27/94 12/01/96 09/13/98 09/26/99 12/05/99 11/18/01 11/17/02 12/22/02 11/16/03	OPPONENT at NYG at MIA at MIA at MIA at IND at SD vs. IND vs. NYG vs. DAL vs. STL at OAK vs. NYJ vs. DAL vs. BUF vs. BUF	10-17 L 6-3 W 10-31 L 20-30 L 12-10 W 45-7 W 29-6 W 16-14 W
10/18/95	OPPONENT at NYJ at NYJ vs. DEN vs. BUF vs. NYJ	SCORE 21-30 L 7-45 L 3-37 L 28-25 W 27-24 W ot
ABC (1-0) DATE 09/24/78	<b>OPPONENT</b> at OAK	SCORE 21-14 W

#### **PASSING PERFORMANCES**

QB Tom Brady owns a 14-8 record in 22 games playing on Sunday Night Football, including a 2-0 record in 2014 following the Patriots' 43-17 victory over the Cincinnati Bengals on Oct. 5, 2014 at Gillette Stadium and the 42-20 win

the Cincinnati Bengals on Oct. 5, 2014 at Gillette Stadium and the 42-20 win at Indianapolis on Nov. 16. His best statistical performance on Sunday Night Football came in Week 10 of the 2007 season when he completed 31-of-39 pass attempts for 373 yards and five touchdowns, including four to wide receiver Randy Moss, in a 56-10 rout of the Buffalo Bills at Ralph Wilson Stadium (11/18). Brady has thrown for over 300 yards ten times in Sunday Night Football

gamés.

Date	OPP.	ATT	CMP	YDS	TD	INT	LG	W/L	SCORE
11/18/01	StL	27	19	185	1	2	27	Ĺ	17-24
11/17/02	@Oak	30	18	172	0	Ō	33	Ļ	20-27
12/22/02	NYJ	37	19	133	1	1	15	L	17-30
11/16/03	Dal	34	15	212	0	0	57	W	12-0
12/20/03	@NYJ	25	15	138	2	0	35t	W	21-16
11/14/04	Buf	35	19 14	233 199	2	1	47 37	W	29-6
10/30/05 09/24/06	Buf Den	21 55	31	320	1	0	31	W L	21-16 7-17
11/05/06	Ind	35	20	201	Ó	4	39	- Ē	20-27
09/16/07	SD	31	25	279	3	1	34	w	38-14
11/18/07	@Buf	39	31	373	5	Ó	43t	W	56-10
11/25/07	Phi	54	34	380	1	0	42	W	31-28
11/15/09	@Ind	42	29	375	3	1	63t	L	34-35
11/14/10	@Pit	43	30	350	3	0	45	W	39-26
12/19/10	GB	24	15	163	2	0	35	W	31-27
11/13/11	@NYJ	39	26	329	3	0	53	W	37-16
09/23/12	@Bal SF	41 65	28 36	335 443	1	0	59 53	Ŀ	30-31 34-41
12/16/12 09/29/13	@Atl	31	20	316	2	0	49	W	30-23
11/24/13	DEN	50	34	364	3	Ö	43		1-31 (OT)
10/05/14	CIN	35	23	292	2	Ö	30	W	43-17
11/16/14	@IND	30	19	257	2	2	39	W	42-20
Totals		823	520	6049	39	14	63t		14-8





#### LAST MEETING: PATRIOTS 35, SAN DIEGO 21

September 18, 2011 ★ Gillette Stadium 1 2 3

 San Diego Chargers
 7
 0
 0
 14
 - 21

 New England Patriots
 7
 13
 0
 15
 - 35

Tom Brady followed a 517-yard, four-touchdown game in Week 1 with a 423-yard effort with three touchdowns to help lead the Patriots to a 35-21 victory over the visiting San Diego Chargers in the 2011 home opener.

The Chargers turned the ball over three times inside the New England 35-yard line, with the Patriots able to convert those turnovers into 17 points. The Chargers were also stopped on a fourth-and-1 from the 1-yard line with a big stop by LB Jerod Mayo in the second quarter. After that stop, the Patriots went on a 99-yard drive that ended with a 10-yard touchdown pass from Brady to TE Rob Gronkowski for a 17-7 second quarter lead.

Rob Gronkowski for a 17-7 second quarter lead.

The Chargers had four turnovers in a game against the Patriots for the second straight year. In addition, San Diego drove into New England territory

eight times and came out with just 21 points.

With the Patriots in front 17-7, San Diego had a promising drive to the New England 29-yard line stopped when 325-pound DT Vince Wilfork registered his first career interception and returned the pick 28 yards to get inside San Diego territory and set up a 47-yard field goal by K Stephen Gostkowski for a 20-7 halftime lead.

After a scoreless third quarter, San Diego made it 20-14 early in the fourth quarter when QB Philip Rivers completed a 3-yard touchdown pass to WR Vincent Jackson. San Diego had a chance to score in the third quarter after reaching the New England 17-yard line, but S Sergio Brown picked off a Rivers pass to end the scoring threat.

On the ensuing drive after the Chargers score, New England faced a fourthand-4 from the San Diego 49-yard line. Due partly to an injury to P Zoltan Mesko, the Patriots were forced to go for it and were stopped. San Diego took over on downs. The Patriots defense came through three plays later when Mayo forced a fumble that was recovered by LB Rob Ninkovich at the New England 39-yard line. That takeaway helped set up a 17-yard touchdown pass from Brady to Gronkowski for a 28-14 lead following a 2-point conversion by RB Danny Woodhead.

The Chargers came back with a 26-yard touchdown from Rivers to Jackson, but RB BenJarvus Green-Ellis capped a nine play, 80-yard drive with a 16-yard touchdown for a 35-21 final.

The Patriots scored on their first three drives with the first two drives sandwiched between a Chargers score for a 17-7 lead in the second quarter. Brady had first half touchdowns with a 14-yarder to TE Aaron Hernandez on the first drive and the previously mentioned 10-yarder to Gronkowski midway through the second quarter.

#### CONNECTIONS

#### **NEW ENGLAND TIES**

- Thangers DE Kendall Reyes attended Nashua North HS in Nashua, N.H., where he was a two-time all-state and all-conference wide receiver and defensive end, and was also the team captain of the football, basketball and track teams. In 2012, he became the first player from Nashua North HS to be drafted and the first Nashua native to be drafted since 1988, when the Cincinnati Bengals selected Herb Webster in the fifth round. In 2013, Reyes was inducted into the Boys and Girls Club of Greater Nashua's Hall of Fame. He played collegiately at Connecticut from 2008-11, where he was a team captain and first-team All-Big East selection as a junior and senior.
- ★ Chargers OLB Dwight Freeney attended Bloomfield (Conn.) HS, where he lettered in football, basketball, baseball and soccer and had his No. 44 jersey retired in 2007. Freeney led the Warhawks to a state title in football in 1997.
- ★ Chargers RB Donald Brown played at Connecticut from 2006-08 and was the Big East and ECAC Player of the Year in 2008 after leading the nation and setting school and conference records with 2,083 rushing yards. Brown was also a first-team All-America selection by Sporting News and second-team All-American by Associated Press.
- Chargers special teams coach Kevin Spencer played football and lacrosse at Springfield (Mass.) College, earning his bachelor's degree in 1975. He also spent five years [1987-91] as the head coach at Wesleyan [Conn.] University.
- ★ Chargers running backs coach Ollie Wilson is a native of Worcester, Mass., who competed in football, basketball, baseball and track at Doherty HS. He played collegiate football at Springfield (Mass.) College, where he was an honorable mention All-America wide receiver.

#### SO CAL TIES

★ Patriots WR Matthew Slater lettered in football for two seasons at Servite HS in Anaheim, Calif., where he was also a standout performer in track finishing tied for second at the CIF State meet in the 100m (10.67) and fourth in the 200m (21.39). Slater played collegiately at UCLA from 2004-07, earning first-team All-Pac 10 honors as a senior in 2007 after tying for the national lead with three

#### CONNECTIONS (CONT.)

kickoff return touchdowns.

- ★ Patriots LB Akeem Ayers lettered three seasons at Verbum Dei HS in Los Angeles, Calif., playing defensive end, linebacker and wide receiver. Ayers played collegiately at UCLA from 2007-10, appearing in 37 games with 28 starts and recording 183 tackles, 14 sacks, seven forced fumbles, four fumble recoveries, six interceptions and two touchdowns. He earned All-America honors in his final two seasons and was one of five finalists for the 2010 Butkus Award.
- ★ Patriots RB Shane Vereen attended Valencia (Calif.) HS, where he accounted for over 6,000 scrimmage yards and 89 touchdowns over his three-year varsity career. He also was a top sprinter, recording the fastest 100m dash time (10.6) of any junior in Southern California during the 2006 track and field season.
- ★ Patriots S Patrick Chung was born in Kingston, Jamaica and moved to California at age 10 and started playing football as a freshman at Rancho Cucamonga [Calif.] HS, where he excelled as a wide receiver and free safety.
- ★ Patriots OL Ryan Wendell attended Diamond Bar (Calif.) HS, where he had his jersey retired and was named to the school's hall of fame. He was also named the Sierra League's Most Valuable Player and won the California Governor's Scholar Share Award.
- ★ Patriots CB Brandon Browner attended Sylmar and Monroe High Schools in San Fernando Valley, Calif., and was a Prep Star West All-Region and All-Valley Mission League selection as a senior playing cornerback and receiver.

#### FORMER PATRIOTS

★ Chargers assistant strength and conditioning coach Rick Lyle played for the Patriots from 2002-03, winning a Super Bowl championship in his final season as a player.

#### FORMER NFL TEAMMATES

- ★ Chargers WR/KR Eddie Royal finished seventh in the NFL in kickoff return average (26.1) as a rookie with the Denver Broncos in 2008, when Patriots special teams coach Scott O'Brien was serving as Denver's special teams coach. Patriots offensive coordinator/quarterbacks Josh McDaniels then tutored Royal from 2009-10, when he was the Denver's head coach.
- ★ Chargers head coach Mike McCoy served as offensive coordinator under Patriots offensive coordinator/quarterbacks Josh McDaniels from 2009-10, when McDaniels was then the head coach of the Denver Broncos.

Chargers special teams coach Kevin Spencer began his NFL coaching career as an assistant with the Browns in 1991, which was Patriots head coach Bill Belichick's first season as Cleveland's head coach.

- ★ Chargers assistant strength and conditioning coach Rick Lyle played for Patriots head coach Bill Belichick for several seasons: Cleveland Browns (1994-95), N.Y. Jets (1997-99) and New England Patriots (2002-03).
- ★ Chargers GB Kellen Clemens, Patriots TE Michael Hoomanawanui and WR Danny Amendola were teammates on the St. Louis Rams from 2010-11. Amendola and Clemens also played together on the Rams in 2012. Patriots offensive coordinator/quarterbacks Josh McDaniels tutored Clemens in 2011, when he was serving as the Rams' offensive coordinator/quarterbacks.
- ★ Patriots tight ends coach Brian Daboll worked with Chargers QB Kellen Clemens from 2007-08, when he was the quarterbacks coach for the New York Jets. Patriots CB Darrelle Revis was also teammates with Clemens on the Jets from 2007-10.
- ★ Patriots tight ends coach Brian Daboll was offensive coordinator of Kansas City in 2012, when Chargers CB Brandon Flowers was playing for the Chiefs.
- ★ Patriots offensive line coach Dave DeGuglielmo and Chargers RB Ronnie Brown worked together on the Miami Dolphins from 2009-10.

#### FORMER COLLEGE TEAMMATES

- ★ Patriots offensive coordinator/quarterbacks Josh McDaniels, director of player personnel Nick Caserio and Chargers general manager Tom Telesco were college teammates at John Carroll University.
- ★ Patriots RB Jonas Gray, LB Darius Fleming and Chargers C Trevor Robinson were teammates at Notre Dame from 2008-11. Chargers LB Manti Te'o (2009-12) and G Chris Watt (2010-13) also played for the Fighting Irish.
- \* Patriots LB Dont'a Hightower, Chargers T D.J. Fluker and DT Damion Square played together at Alabama from 2009-11.
- ★ Patriots RB Shane Vereen, Chargers WR Keenan Allen and CB Steve Williams were teammates at California in 2010.
- ★ Patriots LB Jamie Collins and Chargers LB Cordarro Law constituted a key part of the linebacker corps at Southern Mississippi from 2009-11
- ★ Patriots TE Michael Hoomanawanui (2007-09), S Tavon Wilson (2008-11) and Chargers DT Corey Liuget (2008-10) were teammates at Illinois.
- Patriots OL Ryan Wendell and Chargers WR Seyi Ajirotutu were teammates at Fresno State from 2005-07. Chargers RB Ryan Matthews also played for the Bulldogs in 2007, when he led all freshmen with 14 touchdowns.

## PATRIOTS AT CHARGERS

## 1963 AFL CHAMPIONSHIP GAME

JAN. 5, 1964

The first and only championship for the San Diego Chargers came in 1963, when they crushed the Boston Patriots 51-10 to win the AFL title.




Chargers running back Keith Lincoln (No. 22) torched the Patriots for 206 rushing yards, 123 receiving yards and two total touchdowns.

# CHARGERS


#### **KEY STATS**



			-
SAN DIEGO CHARGERS		<b>BOSTON PATE</b>	RIOTS
610 <b>★ T</b>	OTAL NET YARDS 🛨		261
318 <b>★ N</b> E	T RUSHING YARDS	*	75
292 <b>★ N</b> E	T PASSING YARDS	*	186
1	<b>★</b> TURNOVERS <b>★</b>		2
21 *	FIRST DOWNS 🛨		14
2 (44)	★ PUNTS (AVG) ★	-	7 (47)
6 (30) <b>★ P</b> E	ENALTIES (YARDS) 🛪	·	1 (18)
51	★ FINAL SCORE ★		10



Chargers and Pro Football Hall of Fame wide receiver Lance Alworth caught four passes for 77 yards and one touchdown in the AFL title game.



#### **NOT SO SUPER CHARGERS**

Since cruising past the Patriots for their first championship, San Diego has yet to claim a Super Bowl title, while New England ranks sixth in both playoff and Super Bowl wins since 1964.

#### **PLAYOFF SUCCESS SINCE 1964**

CHARGERS	(NFL RANK)	<b>PATRIOTS</b>
15 (18t)	Playoff Appearances	20 (9t)
10 (20t)	Playoff Wins	24 (6)
.400 (25)	Playoff Win Percentage	.585 (7)
1 (21t)	Super Bowl Appearances	7 (3t)
0 (20t)	Super Bowl Wins	3 (6t)

	SCORING SUMWARY								
<b>TEAM</b>	QTR	TIME	SCORING PLAY	SCORE					
Chargers	1	13:31	Rote 2-yard run (Blair kick)	7-0					
Chargers	1	10:48	Lincoln 67-yard run (Blair kick)	14-0					
Patriots	1	7:01	Garron 7-yard run (Cappelletti kick)	14-7					
Chargers	1	4:44	Lowe 58-yard run (Blair kick)	21-7					
Chargers	2	7:05	Blair 11-yard field goal	24-7					
Patriots	2	2:41	Cappelletti 15-yard field goal	24-10					
Chargers	2	0:48	Norton 14-yard pass from Rote (Blair kick)	31-10					
Chargers	3	9:14	Alworth 48-yard pass from Rote (Blair kick)	38-10					
Chargers	4	6:47	Lincoln 25-yard pass from Hadl (Pass failed)	44-10					
Chargers	4	1:19	Hadl 1-yard run (Blair kick)	51-10					





#### PATRIOTS 21, PACKERS 26

#### November 30, 2014 ★ Lambeau Field

	1	2	3	4	Final
New England Patriots	0	14	0	7	- 21
Green Bay Packers	13	10	0	3	- 26

The Green Bay Packers ended the New England Patriots seven-game winning streak as well as snapping a streak of 14 straight wins over the NFC North by fending off the Patriots in a 26-21 victory at Lambeau Field.

After jumping out to a 13-0 lead and a 23-14 halftime lead, the Green Bay defense came up big to stop a potential game-winning drive with under three minutes to play. Down 26-21, QB Tom Brady drove the Patriots to the 20-yard line where he just missed on a touchdown pass to TE Rob Gronkowski. On the next play, the Patriots faced a third-down-and 9, but Brady was sacked to force a fourth down. K Stephen Gostkowski ended a streak of 32 straight fourth-quarter field goals when his 47-yard attempt sailed wide right. Green bay took over with 2:40 left to play and ran off the remaining time to secure the victory.

Green Bay QB Aaron Rodgers finished 24-of-38 for 368 yards and two touchdowns and helped the Packers convert 10-of-17 third downs for a 59 percent conversion rate. Green Bay's lead could have been even wider if not for the Patriots holding the Packers no touchdowns on four trips to the red zone.

New England punched back after falling behind 13-0 in the first quarter when RB Brandon Bolden scored on a 6-yard touchdown run to culminate a five-play, 73-yard drive. Green Bay answered with a field goal for a 16-7 lead midway through the second quarter.

The Patriots engineered a 12-play, 80-yard drive that was highlighted by a 26-yard pass from Brady to RB Shane Vereen to reach the Green Bay 20-yard line. The Patriots drove to the 2-yard line, where Brady connected with WR Brandon LaFell for a touchdown pass to narrow the Packers lead to 16-14 with 1:09 left to play in the first half.

Green Bay's quick-strike offense hit on all cylinders on the ensuing drive when Rodgers connected with WR Jordy Nelson on a 45-yard touchdown pass for 23-14 halftime lead.

After a scoreless third quarter, Brady opened the fourth quarter by connecting on his second touchdown pass to LaFell, a 15-yarder to finish a 9-play, 78-yard drive to make it 23-21. Green Bay answered again with a field goal drive to make it 26-21 midway through the final quarter.

The Patriots final offensive drive that put them into position for a potential game-tying drive was kept alive when Brady completed a 5-yard pass to WR Julian Edelman to convert a fourth-and 3 from the New England 49-yard line.



#### HALFTIME HELP

The Patriots have been very successful in the final two minutes of the first half in 2014. In ten of the first 12 games this season, New England has scored in the final two minutes of the first half, including four field goals as time has expired. The Patriots have scored 66 points in the final two minutes of the first half in 2014, the most in the NFL.

#### 2014 PATRIOTS SCORING PLAYS IN THE FINAL TWO MINUTES OF THE FIRST HALF

<u>Date</u>	Upponent	<u> Time Remaining</u>	Scoring Play
09/07	at Miami	:06	S. Gostkowski 45-yd FG
09/14	at Minnesota	:09	Cha. Jones 58-yd return of blocked FG
09/21	Oakland	:00	S. Gostkowski 21-yd FG
10/05	Cincinnati	1:12	S. Gostkowski 48-yd FG
10/05	Cincinnati	:09	S. Gostkowski 19-yd FG
10/12	at Buffalo	1:43	S. Gostkowski 42-yd FG
10/12	at Buffalo	:00	S. Gostkowski 53-yd FG
10/16	N.Y. Jets	:00	S. Gostkowski 39-yd FG
10/26	Chicago	1:52	R. Gronkowski 2-yard touchdown pass
10/26	Chicago	1:07	B. LaFell 4-yard touchdown pass
10/26	Chicago	0:55	R. Ninkovich 15 yd fumble return
11/02	Denver	:08	S. Vreen 5-yard touchdown pass
11/23	Detroit	;00	S. Gostkowski 35-yd FG
11/30	at Green Bay	1:09	B.LaFell 2-yard touchdown

#### PATS ON PACE FOR 500

The Patriots offense has 378 points so far in 2014 and is on pace to finish with 504 points. The Patriots are the only team in NFL history to score 500 or more points in four seasons (2007-589, 2010-518, 2011-513 and 2012-557).

#### MOST 500-POINT SEASONS

New England	4
St. Louis	3
Denver	2
New Orleans	2

#### **WIN STREAK HALTED VS. NFC NORTH**

The Patriots snapped their streak at 14 against NFC North teams. Since realignment in 2002, the Patriots only losses against the current NFC North were to Green Bay - on Oct. 13, 2002 when the Patriots dropped a 28-10 decision at home against the Green Bay Packers in their very first game against the reconfigured division and today's loss.







#### **GRONKOWSKI EXTENDS STREAK**

Rob Gronkowski caught a 5-yard pass in the first quarter and has caught at least one pass in all 62 regular season games that he has played.

#### **BRADY REACHES 3K**

Tom Brady reached 3,000 passing yards for the 12th time in his career. He entered the Green Bay game with 2,998 yards and needed two yards to reach the milestone and reached 3,000 on a 12-yard pass to WR Brandon LaFell on the Patriots first offensive

#### NFL RECORD FOR MOST 3.000-YARD SEASONS

18	Brett Favre
16	Peyton Manning
13	Dan Marino
12	John Elway
12	Drew Brees
12	Tom Brady

#### **BRADY APPROACHING 30 TD**

Tom Brady threw two touchdowns against Green bay and now has 28 touchdown passes on the year. If Brady reaches 30 or more touchdowns passes in 2014, he will become just the fourth player in NFL history with at least 30 or more touchdown passes in five seasons.

#### Most Seasons with 30-Plus Touchdown Passes

Brett Favre	9
Peyton Manning	9
Drew Brees	6
Tom Brady	4
Dan Marino	4
Aaron Rodgers	1

#### **BOLDEN HITS PAYDIRT**

RB Brandon Bolden scored New England's first points of the day when he scored on a 6-yard touchdown run in the second quarter. It is his 6th career touchdown run and his first of 2014.

#### **EDELMAN ON GOOD PACE**

Julian Edelman finished with seven receptions for 48 yards to increase his 2014 totals to 77 receptions for 743 yards and is on pace for 103 receptions and

Patriots Players with 100 Reception s in a Season

Wes Welker	123 in 2009
Wes Welker	122 in 2011
Wes Welker	118 in 2012
Wes Welker	112 in 2007
Wes Welker	111 in 2008
Julian Edelman	105 in 2013
Troy Brown	101 in 2001

#### HIGHTOWER SETS CAREER HIGH

LB Dont'a Hightower registered a 9-yard sack of Green Bay QB Aaron Rodgers in the second quarter and now has 4.5 sacks in 2014, a career-high. His previous best was 4.0 sacks as a rookie in 2012.

#### LAFELL REWRITES PERSONAL RECORD BOOK

Brandon LaFell set career high season marks in receptions, yards and touchdowns. He entered the game needing two receptions, four yards and one touchdown to set career highs. He now has 53 receptions for 712 yards and seven touchdowns. LaFell's previous high in receptions was 49 in 2013, his previous best in yards was 677 in 2012 and his previous best in touchdowns was five in 2013.

#### LAFELL WITH ANOTHER MULTI-TD GAME

Brandon LaFell scored two touchdowns with a 2-yard score in the second quarter and a 15-yard touchdown in the fourth quarter. It is his third career game with two touchdowns and the second of the 2014 season. He had two touchdowns in the win at Buffalo on Oct. 12, 2014 and two touchdowns with Carolina vs. the New York Giants on Sept. 22, 2013.

#### **GRONKOWSKI ON PACE FOR 1,000**

Rob Gronkowski finished with 98 yards against Green Bay to increase his season totals to 910 yards. He needs 90 yards to reach 1,000 yards for the season and become the first New England tight end with two 1,000 yard seasons. He had an NFL record of 1,327 yards in 2011. He is on pace for 1,213 yards in 2014.

#### STARTING BLOCKS

- \* Rob Ninkovich handled long snap duties in place of Danny Aiken. It was the first time he has been utilized as a long snapper in a regular season game for the Patriots.
- ★ LB Darius Fleming made his NFL debut after being signed to the 53-man roster from the practice squad the day before the game. Fleming was on injured reserve with the San Francisco 49ers in 2012 and 2013 and was inactive in the Patriots season-opener at Miami on Sept. 7 when he was originally on the New England 53-man roster.
- \* RB Brandon Bolden made his first start of the season and the third start of his career.

# INDIVIDUAL

S

# TEAM NOTES





## KRAFT

#### News & Notes

Since Robert Kraft purchased the team in 1994, the Patriots have experienced one of the most dramatic turnarounds in the history of sports. Now in his 21st season of ownership, Kraft has transformed one of the league's least successful clubs into what observers view as a model NFL franchise. In the five seasons immediately preceding his purchase (1989-93), the Patriots were a moribund team, winning just 19 of 80 games (.238 pct.) and logging the worst record in the NFL over that span. When he bought the franchise on Jan. 21, 1994,



Kraft announced his intention to bring a championship to New England, a tall order considering the team's previous success rate. But under Kraft's leadership, the Patriots have won more division titles (13), conference crowns (6) and Super Bowl championships (3) than any other NFL team. The Patriots have made six Super Bowl appearances since Kraft purchased the team, a period during which no other team has earned more than four berths. In Kraft's 20 seasons, the Patriots have qualified for the playoffs 15 times, more than doubling the franchise's accomplishments during its first 34 seasons.

	Pre-Kraft 1960-93	1989-93	Kraft Era 1994-13
Overall Record	225-276-9	19-61	247-118
Winning Pct.	.450	.238	.677
Super Bowl Titles	0	0	3
Conference Titles	1	0	6
Division Titles	3	0	13
Playoff Seasons	6	0	15
Playoff Record	4-6	-	21-12
Home Playoff Games	1	0	18
Home Playoff Record	0-1	_	15-3

#### A CHAMPIONSHIP TRADITION

#### **MULTIPLE LEAGUE CHAMPIONSHIPS SINCE 2001**

	LEAGUE	TITLES
Los Angeles Lakers	NBA	4
San Antonio Spurs	NBA	4
Los Angeles Galaxy	MLS	4
New England Patriots	NFL	
Boston Red Sox	MLB	
LICHEST WINDING	DEDCENITAGE IN N	IV IUD DDUEEGGIUNIVI

HIGHEST WINNING PERCENTAGE IN MAJOR PROFESSIONAL SPORTS SINCE 1994 (Regular Season)

LEAGUE	PCT
NBA	686
NFL	681
NHL	
NFL	643
NBA	628
NFL	
	NHL NFL NBA

#### **224 GAME SELLOUT STREAK**

In the early 1990's, the Patriots seemed destined for relocation until Robert Kraft's purchase of the team rejuvenated local interest. In 1991, the season ticket base was just 17,635, barely enough to support the club. Now, the season tickets are capped and more than 50,000 fans are on a season ticket waiting list. The Patriots have sold out 224 consecutive home games, including playoff and preseason games (dating back to the 1994 season opener).

## SINCE ROBERT KRAFT PURCHASED THE TEAM IN 1994

#### TOTAL VICTORIES SINCE 1994 (Regular Season)

New England Patriots	
Green Bay Packers	213
Pittsburgh Steelers	207
Indianapolis Colts	202
OTAL VICTORIES SINCE 1994 (Incl. Postseason)	23/25/25/25
New England Detricts	047

#### 

 Green Bay Packers
 229

 Pittsburgh Steelers
 224

 Indianapolis Colts
 214

 Denver Broncos
 211

 Philadelphia Eagles
 196

#### WINNING PERCENTAGE SINCE 1994 (Incl. Postseason)

TEAM	W	L	T	PCT.
New England Patriots	247	118	0	.677
Green Bay Packers	229	131	1	.636
Pittsburgh Steelers	224	134	1	.625
Denver Broncos	211	140	0	.601
Indianapolis Colts	214	144	0	.598
Baltimore Ravens	179	141	1	.559
Philadelphia Eagles	196	157	2	.555

#### **SUPER BOWL CHAMPIONSHIPS SINCE 1994**

New England Patriots3
Baltimore Ravens
Green Bay Packers2
Pittsburgh Steelers2
Denver Broncos
N.Y. Giants

#### **CONFERENCE CHAMPIONSHIPS SINCE 1994**

New England Patriots	3
Pittsburgh Steelers	1
Denver Broncos	3
Green Bay Packers	3
N.Y. Giants	3

#### **DIVISION CHAMPIONSHIPS SINCE 1994**

New England Patriots	13
Pittsburgh Steelers	10
Green Bay Packers	10
Indianapolis Colts	9

#### PLAYOFF VICTORIES SINCE 1994

New England Patriots	21
Pittsburgh Steelers	17
Green Bay Packers	16
Baltimore Ravens	14
Indianapolis Colts	12
San Francisco 49ers	12

#### PLAYOFF GAMES PLAYED SINCE 1994

New England Patriots	33
Green Bay Packers	
Pittsburgh Steelers	27
Indianapolis Colts	26
Philadelphia Eagles	23
Baltimore Ravens	21
San Francisco 49ers	21

#### **PLAYOFF SEASONS SINCE 1994**

New England Patriots	15
Indianapolis Colts	15
Green Bay Packers	15
Pittsburgh Steelers	12
Philadelphia Eagles	12

#### **PLAYOFF WINNING PERCENTAGE SINCE 1994**

TEAM	W	L	PCT.
Baltimore Ravens	14	7 .	667
New England Patriots	21	12	636
Pittsburgh Steelers	17		
N.Y. Giants	10	6 .	625
Arizona Cardinals	5	3 .	
St. Louis Rams	6	4 .	600
New Orleans Saints	7	5 .	583

## KRAFT PRODUCES MORE WINS THAN EVERY OTHER PATRIOTS OWNER COMBINED

The Patriots have 247 wins overall under Robert Kraft. He has produced more victories than every other Patriots owner combined. Under Kraft, the Patriots are 247-118 overall since he purchased the team in 1994. Kraft's predecessors in the owner's office went 225-276-9 in the 34 years prior to his purchase of the team.





#### Years of Ownership

#### ESTABLISHING A WINNING TRADITION

Kraft's winning percentage with the Patriots (.677) since taking over the team in 1994 is the highest among all owners/ownership groups with at least 200 wins (regular and postseason). He is just one of four owners with at least 200 wins and a winning percentage over .600.

OWNER	TEAM	YEARS	WINNING PCT		
Robert Kraft	Patriots	1994-present	.677		
Eddie DeBartalo, Jr.	49ers	1977-1999	.636		
Clint Murchison, Jr.	Cowboys	1960-1983	.634		
Joe Robbie	Dolphins	1966-1989	.609		
Pat Bowlen	Denver	1984-2014	.604		

#### **ALL-TIME POSTSEASON WINS BY AN OWNER**

Robert Kraft has 21 career postseason wins, tied for the fifth-most in NFL history

WINS	OWNERSHIP
33	The Rooney Family, Pittsburgh (1933-present)
30	Green Bay Packers (1919-present)
24	the Mara Family, N.Y. Giants (1925-present)
22	Eddie DeBartalo, Jr., San Francisco (1977-1999)
21	Robert Kraft, New England (1994-present)
21	Al Davis, Oakland/Los Angeles (1972-2011)

#### QB STABILITY

Since 1994, the Patriots have had 15 quarterbacks on their active roster. Of this group, only four quarterbacks have started a regular-season or post-season game for the club, the fewest total of any team in the NFL. Only Drew Bledsoe and Tom Brady - have started on Opening Weekend for New England.

TEAM	STARTING QBs SINCE 1994	OPENING DAY QBs SINCE 1994
New England	4	<b>2</b> 2
Green Bay	5	2
Houston * *	9	3
N.Y. Giants	8	6
Pittsburgh	10	6
Indianapolis	11	4
San Diego	12	6
Cincinnati	12	8
New Orleans	13	7
Carolina	15	9
Kansas City	15	5
Seattle	15	6
Tennessee	15	7
Buffalo	16	9
Jacksonville	16	5
San Francisco	16	6
Philadelphia	16	8
Baltimore*	16	8
Tampa Bay	17	10
Denver	17	7
N.Y. Jets	17	8
Dallas	18	5
Detroit	18	5
Atlanta	18	6
Minnesota	19	9
Miami	20	9
St. Louis	21	6
Washington	21	13
Chicago	22	9
Arizona	23	11
Cleveland	23	12
Oakland	24	11
* Cinco 100C		

<sup>\*</sup> Since 1996 \*\* Since 2002

#### A MODEL OF CONSISTENCY

With Belichick in his 15th season as head coach, the Patriots have had just three head coaches since 1994, the fewest number by far of any AFC East team

ccurr.		
AFC EAST TEAM	HEAD COACHES SINCE 1994	
New England	3	
Buffalo	7	
N.Y. Jets	7	
Miami	9	

#### **COACHING CONSISTENCY**

Since Kraft took ownership of the team in 1994, the Patriots have had just three head coaches - Bill Parcells (1994-1996), Pete Carroll (1997-1999) and current head coach Bill Belichick (2000-present). The only team with fewer head coaches since 1994 is the Pittsburgh Steelers, who have had two - Bill Cowher (199-2006) and Mike Tomlin (2007-present).

Cowner (188 2886) and white Formin (2887 present).				
TEAM	HEAD COACHES SINCE 1994			
Pittsburgh	2			
New England	3			
Baltimore Ravens*	3			
Houston Texans * *	3			
N.Y. Giants	3			
* Since 1996				
* * Since 2002				

In fact, there have been a total of 187 head coaches in the NFL since 1994, an average of 5.8 coaches per team, which is about double New England's three:

Total Head Coaches	NFL Average	Patriots Patriots
187	58	3

#### **SECOND-FASTEST TO 200 WINS**

Robert Kraft reached 200 career wins on Oct. 2, 2011, in the Patriots 31-19 win at Oakland. Kraft currently has 247 wins.

(Among privately owned teams)

OWNER	TEAM	GAMES TO 200 WINS
Halas Family	Chicago	295
Robert Kraft	New England	302
Jack Kent Cook	Washington	307
Davis Family	Oakland	307

#### **COVER BOYS**





Kraft's success as an owner has brought the Patriots a great increase in national recognition. Prior to Kraft's ownership, the Patriots had been featured on the cover of just four issues of *Sports Illustrated* (1966, 1977, 1981 and 1986). Since 1994, New England has graced the cover a total of 29 times, including 17 that feature Tom Brady alone.

RANK



## PATRIOTS Home Dominance



Since the Patriots opened Gillette Stadium in 2002, they have celebrated more regular and postseason wins than any other team in the NFL. The Patriots have the highest point differential at home, rank first in points scored and second in points allowed at Gillette Stadium.

PCT.

REGULAR SEASON HOME RECURD SINCE 2002				
TEAM	W	L	T	
New England	87	15	0	

1	New England	87	15	0	0.853
2	Baltimore	77	25	0	0.755
3	Indianapolis	77	26	0	0.748
4t	Pittsburgh	72	29	1	0.711
4t	Green Bay	72	29	1	0.711

#### HOME PLAYOFF RECORD SINCE 2002 (MIN. 5 GAMES)

<u>RANK</u>	TEAM	<u> </u>	L	PCT.
1	Seattle	7	1	0.875
2	New England	11	3	0.786
3	Pittsburgh	6	2	0.750
4	Indianapolis	7	3	0.700
5	Philadelphia	5	4	0.556

#### HOME RECORD SINCE 2002 (INCLUDING PLAYOFFS)

RANK	TEAM	W	L	T	PCT.
1	New England	98	18	0	0.845
2	Baltimore	79	27	0	0.745
3	Indianapolis	84	29	0	0.743
4	Pittsburgh	79	30	1	0.723
5	Seattle	78	32	0	0.709

### HOME RECORD AFTER HALLOWEEN SINCE 2002 (INCLUDING PLAYOFFS) RANK TEAM W L T PCT.

MAININ	ICAIVI	v	L		<u> </u>	
1	New England	56	12	0	0.824	
2	Indianapolis	53	19	0	0.736	
3t	Baltimore	45	18	0	0.714	
3t	Green Bay	45	18	0	0.714	
5	San Diego	41	23	0	0.641	

#### HOME RECORD VS. NFC SINCE 2002

RANK	TEAM	W	L	T	PCT.
1t	New England	22	4	0	0.846
1t	Baltimore	22	4	0	0.846
3	Pittsburgh	20	5	1	0.788
4	Indianapolis	18	8	0	0.692
5	Jacksonville	16	11	0	0.593

#### HOME RECORD VS. DIVISIONAL OPPONENTS SINCE 2002

<u>RANK</u>	TEAM	W	L	T	PCT.
1	New England	32	5	0	0.865
2	Indianapolis	32	6	0	0.842
3	Green Bay	29	8	0	0.784
4	Seattle	28	9	0	0.757
5	Pittsburgh	28	10	0	0.737

#### POINT DIFFERENTIAL AT HOME SINCE 2002

TEAM	POINT DIFFERENTIAL
New England	1115
Green Bay	910
Baltimore	864
Seattle	<i>7</i> 35
Pittsburgh	<i>728</i>
	<b>New England</b> Green Bay Baltimore Seattle

#### POINTS ALLOWED PER GAME AT HOME SINCE 2002

RANK	TEAM	POINTS ALLOWED
1	Baltimore	16.2
<mark>2t</mark> 2t	New England	17.4
2t	Pittsburgh	17.7
4	Seattle	17.9
5	Green Bay	18.9

#### POINTS SCORED PER GAME AT HOME SINCE 2002

RANK	TEAM	POINTS SCORED
1	New England	28.4
2	Green Bay	27.8
3	New Orleans	26.9
4	San Diego	26.8
5	Indiananolis	26.0





#### HOME IS WHERE THE WINS ARE

New England has now won 34 straight games at home against AFC opponents, the longest in NFL history (following the 1970 merger). The Miami Dolphins are second in NFL history with 21 straight home conference wins (1971-1974). The Patriots last loss at home against an AFC opponent was a 33-10 loss vs. Pittsburgh on Nov. 30, 2008.

#### HOME COOKIN'

The Patriots won their 15th consecutive regular-season home game vs. Detroit (11/23), extending the longest current home winning streak in the NFL. The Patriots have not lost a regular-season home game since Dec. 16, 2012, when San Francisco left Foxborough with a 41-34 win.

#### MOST CONSECUTIVE HOME VICTORIES (CURRENT STREAKS

New England	15
Philadelphia	10

#### LONGEST HOME WINNING STREAK/PATRIOTS HISTORY (REG. SEASON)

<u>Streak</u>	First Win	<u>Last Win</u>
20	Dec. 12, 2008	Oct. 16, 2011
18	Dec. 29, 2002	Sept. 8, 2005
15	Dec. 30, 2012	present
12	Nov. 26, 2006	Sept. 7, 2008
10	Sept. 18, 1976	Oct. 30, 1977

#### **NFC SUCCESS**

Since realignment in 2002, the Patriots are now 42-10 vs. NFC clubs, the best inter-conference record in the NFL.

<u>Team</u>	Record
New England	42-10
Pittsburgh	34-16-1
Indianapolis	33-17
Baltimore	33-19
Cincinnati	31-19
Denver	30-22

#### **WIN STREAK VS. NFC NORTH ROLLS ON**

The Patriots ended their winning streak against the NFC North at 14 after a loss at Green Bay on Nov. 30. It was the longest winning streak ever against the NFC North. Since realignment in 2002, their only losses against the current NFC North were to Green Bay - on Oct. 13, 2002, when they dropped a 28-10 decision at home to the Green Bay Packers in their very first game against the reconfigured division and the 26-21 loss at Lambeau Field on Nov. 30, 2014. the NFC West until losing at San Francisco earlier this year.

#### **DIVISIONAL DOMINANCE**

The Patriots improved to a 65-18 (.783) record in regular season AFC East games since the beginning of the 2001 season with the win over New York (10/16). That is the best intra-division record in the NFL over that span (Indianapolis, 61-23).

### ROAD WARRIORS

Since the start of the 2000 season, the Patriots have the best regular-season road record in the NFL.

TEAM	RECORD	PCT.
New England	76-42	.644
Philadelphia	73-44-1	.623
Indianapolis	71-46	.607
Pittsburgh	67-51	.568

#### PATS MAKING A POINT

The Patriots have scored 40 or more points four times in 2014, tying the 2007 and 2008 teams for the second most games with 40 or more points in a single season. New England set a franchise mark with five games of 40+ points in 2012.

#### PATRIOTS HISTORY / MOST GAMES WITH 40+ POINTS IN A SEASON

2012	5
2014	4
2008	4
2007	4
2010	3
1996	3
1963	3
1961	3

#### OFFENSE SCORING AT HISTORIC CLIP

The Patriots had a historic scoring output over a three-game span in October and November 2014. New England tied a team record by scoring 40 or more points in three consecutive games from Oct. 26 to Nov. 16. The Patriots also scored 40 or more in three straight games in 2007. The Patriots have scored 40 or more points 59 times in team history. They have achieved the feat 32 times since Bill Belichick became head coach in 2000, and have done it 16 times since 2010.

#### PATRIOTS HISTORY / MOST CONSECUTIVE GAMES WITH 40+ POINTS

<u>Gm</u>	Year	Game 1	Game 2	Game 3
3	2014	10/26/14 (51-23 v. CHI)	11/02/14 (43-21 v. DEN)	11/16/14 (42-20 @ IND)
3	2007	10/14/07 (48-27 @ DAL)	10/21/07 (49-28 @ MIA)	10/28/07 (52-7 v. WAS)
2	1962	09/21/62 (41-16 v. DEN)	10/06/62 (43-14 @ NYT)	
2	2002	09/15/02 (44-7 @ NYJ)	09/22/02 [41-38 v. KC]	
2	2008	12/14/08 (49-26 @ OAK)	12/21/08 (47-7 v. ARZ)	
2	2010	11/25/10 (45-24 @ DET)	12/06/10 (45-3 v. NYJ)	
2	2012	11/18/12 (59-24 v. IND)	11/22/12 (49-19 @ NYJ)	

#### **SECOND-HALF LOCKDOWN**

The Patriots have now won 73 straight home games when leading at halftime, adding to their NFL record. The last Patriots loss at home after leading at halftime was on Dec. 24, 2000 (vs. Miami), when the Patriots lost 27-24 after leading 21-17 at halftime. New England has never lost a game at Gillette Stadium when trailing at halftime, going 65-0 since 2002.





#### **DECADE OF DOMINANCE**

The Patriots record of 133-39 (.773) over the past 10 seasons is the best in the NFL. Over the past 10 years, only five NFL teams have posted a winning percentage of .600 or better, including the Patriots as the only team over .700.

	BEST RECORDS SINCE 2004				
<u>Team</u>	W	L	Т	Pct.	
New England	133	39	0	.773	
Indianapolis	119	53	0	.692	
Pittsburgh	112	60	0	.651	
San Diego	108	64	0	.628	
Green Bay	105	66	1	.610	

#### THE GREAT EIGHT

The Patriots have the most overall wins among the original eight AFL teams.

#### OVERALL VICTORY TOTAL OF ORIGINAL AFL TEAMS (REGULAR AND POSTSEASON)

TEAM	W	L	T
New England Patriots	472	394	9
Denver Broncos	461	399	10
Oakland Raiders	460	404	11

#### TAKING CARE OF BALL PAYS OFF

The Patriots have thrown just six interceptions in the first 12 games of 2014. Since 2002, the Patriots are an NFL-best 94-12 when throwing no interceptions.

TEAM GAMES W	ITH 0 INTS	W-L-T	WIN PCT.
New England	106	94-12-0	.887
Kansas City	94	58-36-0	.617
Jacksonville	94	57-37-0	.606
Indianapolis	91	77-14-0	.846
Philadelphia	91	66-25-0	.725
San Francisco	89	69-19-1	.781
San Diego	87	68-19-0	.782
Baltimore	87	73-14-0	.839
Denver	86	68-18-0	.791
Tennessee	83	63-20-0	.759

#### SUFFOCATING SECOND QUARTER

The Patriots offense has made a habit of closing the first half with points. Through 12 games, the Patriots have scored 73 points (seven touchdowns, eight field goals) after the first-half two-minute warning while allowing only 56 points in the entire quarter.



#### PLAYING KEEP AWAY

The Patriots are tied for second in the NFL with a +11 turnover differential, Additionally, the 88 points scored off turnovers leads the league.

#### NFL LEADERS – TURNOVER DIFFERENTIAL TAKE-AWAYS GIVE-AWAYS

NET

Rank	Team	Int	Fum	Total	Int	Fum	Total	Diff
1]	Green Bay	15	8	23	4	4	8	= +15
2)	New England	12	8	20	6	3	9	= +11
2)	Houston	15	13	28	10	7	17	= +11

#### **TURNOVERS A PLUS**

The Patriots led the AFC in turnover ratio and total takeaways for three straight seasons (2010-12). The Patriots led the NFL in turnover ratio in 2010 and 2012 and finished second in the NFL in total takeaways in 2012 and 2010. The Patriots finished third in the AFC with +9 turnover ratio in 2013 and enter this week's game second with a turnover ratio of +11.

Year	Turnover Ratio	Total Takeaways
2012	+28	38
2011	+17	34
2010	+25	41

#### PICKS & SACKS

The Patriots defense forced four interceptions and registered six sacks at Minnesota (09/14/14). It is the fifth time in team history that the team has achieved that feat.

DATE	GAME	SACKS	INTERCEPTIONS
09/14/14	at Minnesota	6.0	4
12/01/96	at San Diego	6.0	4
12/04/77	at Atlanta	8.0	4
11/29/64	at Houston	7.0	4

## RUSH TO



Since 2000, New England is 40-1 when a Patriot eclipses 100 yards rushing after Jonas Gray had his first career 100-yard rushing performance, gaining 201 yards at Indianapolis. The

only loss during the Bill Belichick era came at Miami on Dec. 20, 2004, when Corey Dillon rushed for 121 yards on 26 carries and the Patriots lost to the Dolphins, 29-28. Since then, New England is 27-0 with a 100-yard rusher.

#### **GROUND CONTROL**

The Patriots have rushed for 200 yards in a game two times in 2014 with 220-yards in the win vs. Cincinnati on Oct. 5 and 246 yards in the win at Indianapolis on Nov. 16. The Patriots are 65-7 all-time when rushing for 200 yards or more and are 12-0 under Bill Belihcick when rushing for 200 yards or more.

#### **SEASON-HIGH OUTPUT**

The Patriots scored a season-high 51 points vs. Chicago on Oct. 26, 2014. It is the seventh time the Patriots have scored at least 50 points in the last eight seasons (2007-14). In that span, no other team has more than three games with 50 points.

#### RED HOT IN THE RED ZONE

New England is enjoying success in the red zone this season. Entering Week 13, New England's offense is first in the NFL with 272 points scored (33 TDs, 14 FG) in their 50 trips to the red zone. this week's opponent, New Orleans is second in the league with 248 points scored in the red zone.





#### NOTES OF INTEREST

#### 2014 HONORS AND AWARDS

**QB** Tom Brady

AFC Offensive Player of the Month (October)

**DE Chandler Jones** 

AFC Defensive Player of the Week (Week 2)

**DL Chris Jones** 

AFC Special Teams Player of the Week (Week 7)

WR Julian Edelman

AFC Special Teams Player of the Week (Week 9)

**RB Jonas Gray** 

AFC Offensive Player of the Week (Week 11)

#### **BILL BELICHICK**

- ★ Bill Belichick (227) is in fifth place all time on the NFL wins list. He needs three more wins to move past Curly Lambeau (229) into fourth place.
- ★ Belichick (19) needs one more postseason victory to break a tie with Don Shula (19) for second place in postseason wins, behind Tom Landry (20) for most playoff wins by a head coach.
- ★ Belichick has five conference titles and needs one more to match Don Shula, who led his teams to six Super Bowls.
- ★ Belichick has led the Patriots to 14 consecutive winning records (2001-14), tied with Curly Lambeau (1934-47) for second all-time, behind 20 by Tom Landry (1966-85).

#### TOM BRADY

- ★ Tom Brady has 63 career 300-yard games and is tied with Dan Marino [63] for third all-time for most 300 yard games and third among all active players. He is one of five players with at least 60 300-yard passing games.
- ★ Brady (4,343) reached 4,000 passing yards in 2013 for the sixth time in his career. He joins Dan Marino (6), Brett Favre (6), Drew Brees (8) and Peyton Manning (13) as the only players to have at least five seasons with 4,000 passing yards. Brady has 3,243 passing yards so far in 2014 and is on pace to finish with 4,324 yards passing.
- ★ Brady (157) led the Patriots to his 150th career regular-season win, joining Brett Favre (186) and Peyton Manning (176) as the only NFL quarterbacks with at least 150 career wins as a starter.
- ★ Brady is one of eight NFL quarterbacks with 200 career starts. His 155 wins in his first 200 starts is the most in NFL history. Peyton Manning is second with 136 wins in his first 200 starts.

#### **JULIAN EDELMAN**

- ★ Julian Edelman finished with 105 receptions in 2013 to join Wes Welker (2007-09, 11-12) and Troy Brown (2001) as the only Patriots players to reach 100 receptions in a season. Edelman averaged 6.4 receptions per game in 2013. Edelman leads the team with 77 receptions and is on pace to finish with 103 receptions.
- ★ Edelman finished with 1,056 receiving yards in 2013 to become the 10th Patriots player to register a 1,000-yard season. He has 743 yards in 2014 and is on pace to finish with 991 yards.
- ★ Edelman returned a second quarter punt 84 yards for a touchdown vs. Denver Nov. 2 and now has a franchise-best four punt returns for a touchdown.

#### **ROB NINKOVICH**

- \* Rob Ninkovich has 13 fumble recoveries since 2010, the most of any player in the NFL over that time. J.J. Watt is second with 11.
- ★ Ninkovich is the first Patriots player with back-to-back seasons with at least eight sacks (8 in 2012 and 8 in 2013) since Willie McGinest in 1995 (11) and 1996 (9½). He is the only player to accomplish the feat during Belichick's tenure as head coach in New England. He leads the team with six sacks in 2014.

#### STEPHEN GOSTKOWSKI

- ★ Stephen Gostkowski set the franchise record for most points in a season with 158 total points in 2013. He has 120 points after 12 games in 2014 and is on pace to finish with 160 points,
- ★ Gostkowski broke his own franchise record with 38 field goals in 2013. He originally set the record with 36 field goals in 2008. He has 26 field goals so far in 2014 and is on pace to finish with 35 field goals again in 2014.

#### PATRIOTS 2014 CAPTAINS

The Patriots 2014 team captains were elected by their teammates.

#### **OFFENSE**

★ QB Tom Brady and C Dan Connolly

#### DEFENSE

★ DL Vince Wilfork, LB Jerod Mayo and S Devin McCourty

#### SPECIAL TEAMS

★ Matthew Slater

Brady has been chosen as a captain for the 13th straight season. Wilfork is a captain for the seventh straight season, Mayo is in his sixth season serving as a captain. McCourty and Slater are captains for a fourth time, and Connolly is a captain for the first time.

#### AIRING IT OUT

The Patriots extended their streak to 47 straight home games with at least one touchdown pass in the win vs. Detroit, the longest streak in post-merger NFL history. The last time the Patriots did not have a touchdown pass in a home game was in a 33-10 loss vs. Pittsburgh on Nov. 30, 2008.

#### MOST CONSECUTIVE HOME GAMES WITH A TOUCHDOWN PASS SINCE 1970

Team	Gm	Start	End	Record
New England Patriots	47	12/21/08	Current	44-3
New Orleans Saints	44	10/18/09	Current	32-12
Green Bay Packers	36	10/05/08	12/02/12	29-7
Miami Dolphins	32	09/11/83	12/22/86	26-6
Green Bay Packers	29	11/03/96	09/03/00	24-5

## PROLIFIC

#### COMBINIATION



Rob Gronkowski and Tom Brady have connected on 50 touchdown passes, tied for the second-most touchdown connections between a quarterback and a tight end in NFL history.

Quarterback	llight End llear	nIID Connections	
Philip Rivers	Antonio Gates	San Diego	69
Tom Brady	Rob Gronkowski	New England	50
Drew Brees	Jimmy Graham	New Orleans	50
Drew Bledsoe	Ben Coates	New England	45
Peyton Manning	Dallas Clark	Indianapolis	44
Sonny Jurgensen	Jerry Smith	Washington	43
Dan Fouts	Kellen Winslow	San Diego	41
John Elway	Shannon Sharpe	Denver	41





#### OFFENSIVE RESURGENCE

The Patriots entered Week 5 with a 2-2 record and the 29th-ranked offense in the NFL that was averaging only 20.0 points per game. Since then, New England has gone 7-1, jumped 23 spots to the sixth-ranked offense in the league and averaged 37.3 points per game over that stretch.

#### **BOUNCE BACK PATS**

Since the beginning of 2003, the Patriots are 36-4 (.900) in regular-season games following a loss, including nine straight wins following a defeat since 2012. The Patriots have dropped back-to-back regular season games just four times since 2003 (2006, 2009, 2011 and 2012). As a starter in his career, Tom Brady is 37-8 in games following a loss.

#### PATS TAME LIONS TOP-RANKED DEFENSE

The Patriots scored 34 points against a Lions defense which entered the game allowing an NFL-low 15.6 points per game. Prior to the Patriots-Lions game, the highest point total allowed by the Lions was 24 points to the Carolina Panthers on Sept. 14. Entering the game, Detroit also allowed an NFL-low 290.3 yards per game, and New England totaled 439 yards in the victory.

#### **ANOTHER DIVISION LEADER FELLED**

The Patriots beat a division leader for the third straight week after the 34-9 win vs. Detroit, preceded by a 43-21 win vs. Denver on Nov. 2 and a 42-20 win at Indianapolis on Nov. 16. New England became the first team in NFL history to win three straight games by 20 or more points, each against an opponent with a record of at least three games above the .500 mark.

#### **DEFENSE STIFLES COLTS RUSH ATTACK**

The Patriots held Indianapolis (11/16) to just 19 yards rushing, tied for the fourth fewest in team history and the second lowest since Bill Belichick became head coach of the Patriots. The Patriots held Buffalo to 14 yards rushing on Dec. 11, 2005.

#### FEWST RUSHING YARDS ALLOWED IN A GAME/PATRIOTS

2 at San Diego, Dec. 17, 1961 14 vs. Kansas City, Oct. 11, 1998 14 at Buffalo, Dec. 11, 2005

19 at Indianapolis, Nov. 16, 2014

19 vs. Houston, Nov. 1, 1963 20 at Tennessee, Sept. 9, 2012 20 vs. Seattle, Dec. 4, 1998.

#### SCORING FLURRY

The Patriots scored three touchdowns in a 57-second span during the final two minutes of the first half against Chicago on Oct. 26 to turn a 17-7 lead into a 38-7 cushion. It was the fastest three-touchdown flurry in the NFL since the Patriots had three touchdowns in 52 seconds against the New York Jets on Nov. 22, 2012. The Patriots are one of three teams to score three touchdowns in under a minute since the 1970 merger, and are the only team to have achieved the feat twice.

#### NFL TEAMS TO SCORE THREE TDS IN LESS THAN 1 MINUTE

2014 New England Patriots vs. Chicago Bears (10-26-14) 2012 New England Patriots at New York Jets (11-22-12) 2002 Seattle Seahawks vs. Minnesota Vikings (9-29-02) 1998 Atlanta Falcons vs. Carolina Panthers (10-4-98)

#### HOW THE PATRIOTS SCORED THREE TOUCHDOWNS IN 57 SECONDS:

- ★ Rob Gronkowski got the scoring started by hauling in a 2-yard touchdown pass from Tom Brady with 1:57 left in the first half to make the score 24-7 and cap off a 10-play, 80-yard drive.
- ★ After the Patriots defense forced a quick three-and-out, a 42-yard Julian Edelman punt return gave New England possession at the Chicago 9-yard line, and Brady found Brandon LaFell for a 9-yard touchdown on the next play to give the Patriots a 31-7 lead with 1:07 left in the first half.
- ★ On the Bears' first play following the LaFell touchdown, Zach Moore forced a Jay Cutler fumble that was recovered by Rob Ninkovich and returned for a 15-yard touchdown and a 38-7 Patriots lead with 55 seconds left in the first half.

#### HALF-CENTURY CLUB

The Patriots scored 51 points against the Bears (10/26), marking the 13th time in franchise history that they have broken the 50-point barrier. New England has topped 50 points eight times since 2007. The Patriots' franchise record for most points in a game is 59, achieved twice – on Nov. 18, 2012 against Indianapolis (59-24) and on Oct. 16, 2009 vs. Tennessee (59-0).

#### PILING UP THE RECEIVING YARDS

Rob Gronkowski and Brandon LaFell each broke the 100-yard receiving mark in the win vs. Chicago [10/26]. It was the first time this season that the Patriots have had two 100-yard receivers and the 34th time in team history that the feat has occurred. The last time the Patriots had two 100-yard receivers in a game was on Dec. 15, 2013, at Miami, when Julian Edelman [139] and Danny Amendola [131] each broke the 100-yard mark.

#### BILL BELICHICK

#### WINNING SEASONS

Belichick (14 straight winning seasons) tied Curly Lambeau (14) for the second-most consecutive winning seasons all time, trailing only Tom Landry with 20.

#### **MOVING ON UP**

Belichick (227 overall career wins) needs three wins to move pass Curly Lambeau (229) and move into fourth place on the NFL's all-time list.

#### **POSTSEASON SUCCESS**

Belichick (19 playoff wins) needs one more playoff win as a head coach to break a tie with Don Shula (19) and move into a first-place tie with Tom Landry (20) for most postseason wins as a head coach.

#### SUPER STATUS

Bill Belichick needs to reach one more Super Bowl as a head coach to tie Don Shula for the most conference titles with six.

#### **CAREER WINS**

 $\mbox{\sc Bill}$  Belichick now has 208 career regular-season wins, fifth all-time in NFL history.

HEAD COACH	CAREER WINS
Don Shula	328
George Halas	318
Tom Landry	250
Curly Lambeau	226
Bill Belichick	208

#### TOM BRADY

#### TOUCHDOWN TOM

Brady currently is fifth all-time with 387 career touchdowns and is one of five NFL players with at least 380 career touchdown passes.

#### **300-YARD GAMES**

Brady currently is tied with Dan Marino for third with 63 career 300-yard passing games. Drew Brees [84] and Peyton Manning [90] are the only quarterbacks in front of him.

#### 30 TD PASSES

If Brady reaches 30 or more touchdowns passes in 2014, he will become just the fourth player in NFL history with at least 30 or more touchdown passes in five seasons. Brady has 28 touchdowns so far and is on pace for 38 in 2014.

#### 4,000-YARD PASSING SEASON

If Brady reaches 4,000 passing yards in 2014, he will be just the third player in NFL history with at least seven 4,000-yard passing seasons. Brady has 3,243 yards so far in 2014 and is on pace to finish with 4,324 passing yards.

#### **PLAYER OF THE WEEK**

Brady (24) needs three more AFC Offensive Player of the Week honors to tie Peyton Manning (27) for the most player of the week honors in NFL history.

#### **LEAGUE LEADER**

Brady has led the league in touchdown passes three times in his career and can tie Drew Brees, Len Dawson, Brett Favre, Johnny Unitas and Steve Young [4] for the most seasons leading the league in touchdown passes.

#### 42nd STRAIGHT W AT HOME VS. AFC

Tom Brady won his 42nd straight regular-season home game as a starting quarterback against an AFC opponent in the win vs. Denver (11/2). Brady is now 68-8 in his career as a starting quarterback against AFC teams at home. The last time Brady lost a home regular season game to an AFC opponent was on Nov. 12, 2006, when the Patriots lost to the New York Jets, 17-14.



#### STEPHEN GOSTKOWSKI

#### NFL SCORING LEADER #1

Stephen Gostkowski has led the NFL in scoring in each of the last two seasons (2012-13). He can become just the fifth NFL player to lead the NFL in scoring in at least three consecutive seasons, joining Don Hutson (1940-44), and Gino Cappelletti (1963-66), Pat Harder (1947-49) and Paul Hornung (1959-61). Gostkowski leads the AFC with 120 total points and is second in the NFL in points to Philadelphia's Cody Pankey (123).

#### **NFL SCORING LEADER #2**

If Stephen Gostkowski leads the NFL in scoring in 2014, he will join Don Hutson (5) and Gino Cappelletti (5) as the only NFL players to lead the NFL in scoring in at least four seasons. Gostkowski has led the NFL in scoring in 2008, 2012 and 2013.

#### **KICKING INTO THE RECORD BOOKS**

Gostkowski (1,143) needs 16 point to become the Patriots all-time leader and move past Adam Vinatieri (1,158).

#### **ROB GRONKOWSKI**

#### **CLOSING IN TO 1,0000**

Gronkowski leads the Patriots with 910 yards receiving and needs 90 yards to reach 1,000 yards for the second time in his career. He had an NFL record of 1,327 yards in 2011.

#### **ALL-TIME TDS**

Gronkowski now has 52 total touchdowns [51 receiving and 1 rushing] and ranks second in team history to the 68 total touchdowns by Stanley Morgan.

### END ZONE MILITIA

Gronkowski became the first tight end in NFL history to have three consecutive 10-plus touchdown seasons (10 in 2010, 18 in 2011 and 11 in 2012). He now has nine touchdowns in 2014 and can become the first tight end in NFL history with four seasons of double-digit touchdowns. San Diego's Antonio Gates also enters this week with nine touchdowns in 2014 and three previous seasons of 10 or more TDs.

#### NFL TIGHT ENDS WITH MOST 10-PLUS TOUCHDOWN SEASONS

Rob Gronkowski	3 (10 in 2010, 18 in 2011 and 11 in 2012 – 9 in 2014)
Antonio Gates	3 (13 in 2004, 10 in 2005 and 10 in 2010 - 9 in 2014)
Tony Gonzalez	3 (11 in 1999, 10 in 2003 and 10 in 2008)
Dallas Clark	2
Vernon Davis	2
Jimmy Graham	2
Shannon Sharpe	2
Wesley Walls	2
Julius Thomas	9

#### 2 FAST 2 FIFTY

Rob Gronkowski reached 50 career touchdown receptions in his 59th NFL game vs. Denver on Nov. 2 to tie Randy Moss for the second-fastest player in NFL history to reach 50 touchdown receptions. Pro Football Hall of Famer Lance Alworth (54 games) is the only NFL player to reach the milestone in fewer games.

#### PLAYER GAMES TO REACH 50 TD RECEPTIONS

Lance Alworth	54
Rob Gronkowski	59
Randy Moss	59
Jerry Rice	61
Tommy McDonald	63
Bob Hayes	66

#### RECEPTIONS STREAK

Gronkowski enters this week with a streak of 62 consecutive regular-season games with a reception - every regular season game of his career since 2010.

LONGEST CURRENT STREAKS OF CONSECUTIVE GAMES WITH A RECEPTION BY TIGHT ENDS

99 Jason Witten (Dallas)

99 Owen Daniels (Houston/Baltimore)

93 Heath Miller (Pittsburgh)

62 Rob Gronkowski





#### TEAM

#### **SEEKING A SIXTH**

The Patriots have won five straight AFC East titles. If they win the division for the sixth straight season in 2014, they will join the Los Angeles Rams (7-1973-79), Pittsburgh Steelers (6-1974-79) and the Minnesota Vikings (6-1973-78) as the only teams since the merger with at least six straight division titles.

#### MOST CONSECUTIVE DIVISION TITLES

<u>Team</u>	Division	Titles	Years
Los Angeles Rams	NFC West	7	1973-79
Pittsburgh Steelers	AFC Central	6	1974-79
Minnesota Vikings	NFC Central	6	1973-78
Dallas Cowboys	NFL Capitol/NFC East	6	1966-71
Cleveland Browns	American/Eastern Conf.	6	1950-55
New England Patriots	AFC East	5	2009-13
New England Patriots	AFC East	5	2003-07
Indianapolis Colts	AFC South	5	2003-07
Dallas Cowboys	NFC East	5	1992-96
San Francisco 49ers	NFC West	5	1986-90
Chicago Bears	NFC Central	5	1984-88
Oakland Raiders	AFC West	5	1972-76

#### PRO BOWL BALLOTTING

NFL Pro Bowl balloting has begun with fans voting to select players for the 2015 Pro Bowl. Voting is available online and on web-enabled mobile phones by going to www. NFL.com/probowl/ballot until Monday, Dec. 15. The Pro Bowl players will be announced on Tuesday, Dec. 23, on NFL Network's "Total Access." Players will be assigned to a team through the Pro Bowl Draft during the week lead-



ing up to the game, which will also air on NFL Network. The 2015 Pro Bowl will be played on Sun., Jan. 25, 2015 and televised live on ESPN at 8:00 p.m. ET from University of Phoenix Stadium in Glendale, Ariz., site of Super Bowl XLIX.

#### 2014 PRO BOWL - PATRIOTS PLAYER RANKINGS

The New England Patriots have 15 players in the top 10 in Pro Bowl votes in their respective positions, including K Stephen Gostkowski, Rob Gronkowski, Darrelle Revis and Matthew Slater, who lead the fan voting at their positions.

P Ryan Allen.  GB Tom Brady.  S Patrick Chung.  FB James Develin.  PR Julian Edelman.  K Stephen Gostkowski.  TE Rob Gronkowski  DE Chandler Jones  S Devin McCourty.  DE Rob Ninkovich.  CB Darrelle Revis.  ST Matthew Slater.	(4th in Voting – 461,043)(9th in Voting - 28,575)(6th in Voting - 58,660)(7th in Voting – 40,248)(1st in Voting – 122,438)(1st in Voting – 302,878)(9th in Voting – 64,547)(9th in Voting – 35,793)(8th in Voting – 66,653)(1st in Voting – 142,876)(1st in Voting – 63,126)
T Nate Solder C Bryan Stork DT Vince Wilfork	(10th in Voting – 59,815) (9th in Voting – 58,794)



#### PATRIOTS ARE MOST FREQUENT SUPER BOWL TEAM OVER LAST 30 YEARS

The Patriots have won seven conference championships since the 1985 season and have more conference titles than any other team over the last 30 years (since 1983). Additionally, the Patriots' six conference titles over the last 25 years are two more than the next closest team and New England's six conference championships in the last 20 years are also more than any other team. New England also has more conference titles over the last 15 years (5) than any other team and is tied with Pittsburgh (3) for the most conference titles over the last 10 years of any NFL team.

Most Conference Championships in Last 7 Years (2007-2013)	
New England	2
Pittsburgh	2
N.Y. Giants	2
8 Other Teams	1
Most Conference Championships in Last 10 Years (2004-2013)  New England	3
in Last 10 Years (2004-2013)	
in Last 10 Years (2004-2013) New England	3
in Last 10 Years (2004-2013) New England Pittsburgh	3
in Last 10 Years (2004-2013)  New England  Pittsburgh	3 2 2
in Last 10 Years (2004-2013)  New England  Pittsburgh  Indianapolis  N.Y. Giants	3 2 2

Most Conference Championships in Last 15 Years (1999-2013)														
New England														
Pittsburgh														
N.Y. Giants														
Seattle														
Indianapolis														
St. Louis Rams														
Baltimore														
Most Conference Championships in Last 20 Years (1994-2013)														
New England														
Pittsburgh														
Green Bay														
N.Y. Giants														
5 Other Teams														

Most Conference Championships
in Last 25 Years (1989-2013)
New England
Buffalo
N.Y. Giants
Pittsburgh
San Francisco
Dallas
Green Bay
•
Most Conference Championships in Last 30 Years (1984-2013)
Most Conference Championships in Last 30 Years (1984-2013) New England
in Last 30 Years (1984 <sup>-</sup> 2013) <mark>New England                                    </mark>
in Last 30 Years (1984 <sup>;</sup> 2013) New England
in Last 30 Years (1984-2013)  New England
in Last 30 Years (1984-2013)  New England
in Last 30 Years (1984-2013)  New England
in Last 30 Years (1984-2013)  New England

#### WHAT HAVE YOU DONE FOR ME LATELY?

Since the 2011 season, the Patriots have maintained their spot atop the NFL in terms of regular season winning percentage and regular season points scored. Since the beginning of the 2011 season, the Patriots have the NFL's highest winning percentage and have scored the most points in the NFL. The Patriots also are tied for the NFL's second-highest winning percentage since 2013 and have scored the second-most points since 2012 and since 2013.

#### HIGHEST WINNING PERCENTAGE SINCE 2011

TEAM	W	L	Т	PCT.	PF	PA
New England	46	14	0	.767	1892	1264
San Francisco	43	16	1	.725	1414	1018
Green Bay	43	16	1	.725	1790	1390
Denver	43	17	0	.717	1 <i>7</i> 57	1354
Seattle	39	21	0	.650	1448	1012
Cincinnati	38	21	1	.642	1425	1195
Baltimore	37	23	0	.617	1424	1204
New Orleans	36	24	0	.600	1745	1415

#### HIGHEST WINNING PERCENTAGE SINCE 2012

TEAM	W	L	<u> </u>	PCT.	PF	<u>PA</u>
Denver	35	9	0	.795	1448	964
New England	33	11	0	.750	1379	922
Seattle	32	12	0	.727	1127	697
San Francisco	30	13	1	.693	1034	789
Indianapolis	30	14	0	.682	1130	1006
Cincinnati	29	14	1	.670	1081	872
Green Bay	28	15	1	.648	1230	1031
Baltimore	25	19	0	.568	1046	938
Arizona	24	20	0	.545	887	905

#### **HIGHEST WINNING PERCENTAGE SINCE 2013**

TEAM	W	L	T	PCT.	PF	PA
Denver	22	6	0	.786	967	675
New England	21	7	0	.750	822	591
Seattle	21	7	0	.750	715	452
Cincinnati	19	8	1	.696	690	552
Arizona	19	9	0	.679	637	548
San Francisco	19	9	0	.679	637	516
Indianapolis	19	9	0	.679	773	619
Philadelphia	19	9	0	.679	817	667
Kansas City	18	10	0	.643	707	529

#### **MOST POINTS SCORED SINCE 2011**

Team														P	oints
New England						 									<mark>1892</mark>
Green Bay															1790
Denver															
New Orleans.															1745
Philadelphia .															
Dallas															
Detroit															
Atlanta															
Seattle															1448

#### **MOST POINTS SCORED SINCE 2012**

<b>Team</b> Denver														P	oii 14	1 <b>ts</b>	3
New England																	
Green Bay															12	30	j
New Orleans.															11	98	3
Indianapolis .															11	30	)
Seattle															11	27	7
Dallas															11	17	7
Philadelphia .															10	97	7
Cincinnati															1C	18	

#### MOST POINTS SCORED SINCE 2013

<b>Team</b> Denver																							P	oint .96	<b>s</b>
New England																								. 82	2
Philadelphia .		١.	ς.						7	L	٠.	ļ	Ţ	Ţ	1	7	ļ	5	į	١.		J		.81	7
Green Bay																									
Indianapolis .		١.			, 2	١.		ò		ľ	ł			٠							٠			.77	3
Dallas																									
New Orleans.																									
Seattle	Ų.		١.	8	4		y,		P	ě	9									9	٧,		0	.71	5



#### THE NUMBERS

Stephen Gostkowski executed a successful onside kick in a victory vs. Cleveland [12/8/13] for only the second time in team history. The first came when Jim Lee Hunt recovered a Gino Cappelletti kick at the end of the first half in a 26-10 win vs. the NY Jets [9/27/64.]

Jonas Gray is the third player in NFL history to have at least 37 carries, 200 yards rushing and four rushing touchdowns in a single game, joining Mike Anderson of Denver in 2000 and Corey Dillon of Cincinnati in 1997. Gray gained 201 yards rushing on 37 carries with four touchdowns in the win at Indianapolis on Nov. 16.

The Patriots have three players who have brothers that also play in the NFL - Chandler Jones (Arthur Jones/Indianapolis), Devin McCourty (Jason Mc-Courty/Tennessee) and Shane Vereen (Brock Vereen/Chicago).

The Patriots scored three touchdowns in a 57-second span vs. Chicago on Oct. 26. The Patriots are one of three teams to score three touchdowns in under a minute since the 1970 merger, and are the only team to have achieved the feat twice.

The Patriots scored 31 points in the second quarter of the 51-23 win vs. Chicago (10/26/14), marking the fourth time in team history that the team has scored 30 or more points in a quarter.

Vince Wilfork is in his 11th season with the Patriots under Bill Belichick. It is the longest a defensive player has played under Belichick in New England. Tedy Bruschi played nine seasons under Belichick.

The number of consecutive home wins against AFC East opponents after a 27-25 win vs. NY Jets (10/16/13).

Stevan Ridley (113 rushing) and Rob Gronkowski (100 receiving) each went over 100 yards in the win vs. Cincinnati (10/05/14), marking the 31st time in team history that the team had a 100-yard rusher and receiver in the same aame.

34

The number of consecutive home wins against AFC opponents in the regular season. The Patriots last home loss against the AFC was a 33-10 loss vs. Pittsburgh on Nov. 30, 2008.

<u>40-1</u>

Since 2000, the Patriots are 40-1 when a Patriots player eclipses 100 yards rushing. The only loss during the Bill Belichick era was on Dec. 20, 2004 in a 29-28 Miami win. Since then, the Patriots are 27-0 with a 100-yard rusher.

42-10

Since realignment in 2002, the Patriots have the best inter-conference record in the NFL.

<u>50</u>

Rob Gronkowski and Tom Brady have connected on 50 touchdown passes. It is the second-most connections between a quarterback and a tight end in NFL history.

In ten of the first 12 games this season, New England has scored in the final two minutes of the first half, including four field goals as time has expired. The Patriots have scored 66 points in the final two minutes of the first half in 2014, the most in the NFL.

The Patriots have won 73 straight home games when leading at halftime, adding to their NFL record. The last time the Patriots lost at home after leading at halftime was on Dec. 24, 2000, vs. Miami when they lost 27-24 after leading 21-17 at halftime.

500

The Patriots scored 378 points in 2014 and are on pace to finish with 504. It would be the fifth season in team history with more than 500 points. The Patriots are the only team in NFL history to score 500 or more points in four seasons (2007-589, 2010-518, 2011-513 and 2012-557).

#### TOM BRADY BY THE NUMBERS

5

Brady is tied with John Elway as the only quarterback to lead his team to five conference titles. Brady needs to play in one more Super Bowl to match DL Mike Lodish for the most Super Bowls played. Lodish played in six (four with Buffalo and two with Denver).

#### TOM BRADY BY THE NUMBERS (continued)

Brady tied an NFL record with his eighth start in a Conference Championship Game in 2013, joining Charlie Waters and Jack Reynolds.

11

The number of division championships by Tom Brady, the most division titles ever by a quarterback. Peyton Manning is second with 10.

<u>14</u>

The longest streak of consecutive pass completions by Brady in a regular season game (Dec. 27, 2009 vs. Jacksonville).

Brady set a Super Bowl record with 16 straight pass completions in Super Bowl XLVI vs. the New York Giants.

Tom Brady has won 42 straight regular season home games as a starting quarterback against AFC opponents.

43

The number of times Brady has led his team to victory following a fourth-quarter deficit or tie, including five times in 2013 when he led the team to a win at Buffalo, vs. New Orleans, vs. Denver, at Houston and vs. Cleveland.

86.5

Brady is 45-7 in his career in December and has the best win percentage in December for any quarterback since the merger in 1970.

<u>92.1</u>

The percent of quarterback keepers converted by Brady (93 of 101) for first downs (68-of-72 on third-and-2 or less and 25 of 29 on fourth-and-2 or less).

#### THE KRAFT ERA

<u>3</u>

The number of Super Bowl championships the Patriots have won since Robert Kraft purchased the team in 1994. That mark is the highest total in the NFL over that span.

The number of conference championships the Patriots have won since Robert Kraft purchased the team in 1994. That mark is the highest total in the NFL over that span. Pittsburgh is second with four conference titles since 1994.

<u>13</u>

The number of division championships won by the Patriots since Kraft purchased the team in 1994.

The number of playoff seasons earned by the Patriots in the 20 seasons since Robert Kraft purchased the team.

The number of playoff games the Patriots have appeared in since 1994, the most in the NFL. Green Bay has the second most with 29.

224

The number of consecutive home games that have been sold out, including all playoff and preseason games dating back to the 1994 season opener.

<u> 247</u>

The number of games the Patriots have won since Robert Kraft purchased the franchise in 1994. Prior to Kraft's ownership, the team had won 225 total games in its entire history from 1960-93.

#### THE BELICHICK ERA

Bill Belichick is the first coach to lead his team to four 500-point seasons [2007, 2010, 2011, 2012].

Bill Belichick is fifth all-time in wins with 227. Curly Lambeau is fourth with 229 career wins.

Bill Belichick (208) is one of six NFL coaches with at least 200 regular season wins.

Belichick has been a part of eight Super Bowls overall, including five as a head coach and three as an assistant coach.

11

The number of 11-win seasons by Bill Belichick, second to Don Shula's 13.




## BELICHICK NEWS & NOTES

#### 20TH SEASON AS HEAD COACH • 40TH NFL SEASON

Overall Record: 227-117 (.660) • Regular Season: 208-108 (.658) • Postseason: 19-9 (.679)

With Patriots overall (2000-14): 190-72 (.725)

**Super Bowl Titles:** 5 [86, 90, 01, 03, 04] • **Conf. Titles:** 8 [86, 90, 96, 01, 03, 04, 07, 11] **Division Titles:** 18 [75, 78, 86, 89, 90, 96, 98, 01, 03, 04, 05, 06, 07, 09, 10, 11, 12, 13]



Bill Belichick is the only head coach in NFL history to win three Super Bowl titles in a four-year span. He has won more regular season games (123) and more games overall (136) during a 10-year stretch (2002-2011) than any other coach in NFL history. In the 2007 season, Belichick led the Patriots to the fourth undefeated and untied regular season in NFL history and the first since the NFL established a 16-game schedule in 1978. His 40 consecutive years as an NFL coach are second in NFL history to 42 by Pittsburgh defensive coordinator Dick LeBeau.



#### **AMONG THE GREAT**

Bill Belichick has recorded 227 career wins, which is fifth all-time in NFL history. Belichick owns a career winning percentage of .660, which is third all-time, behind George Halas (.682) and Don Shula (.667).

#### TOP WINNING PERCENTAGE AMONG HEAD COACHES WITH AT LEAST 160 WINS (INCL. POSTSEASON)

HEAD COACH	TEAM(S)	YEARS	W	L	T	PCT.
George Halas	CHI	1920-29,33-41,46-55,58-67	324	151	31	.682
Don Shula	BAL/MIA	1963-95	347	173	6	.667
BILL BELICHICK	CLE/NE	1991-95,00-14	227	117	0	.660
Curly Lambeau	GB/CHI/WAS	1921-53	229	134	22	.630

NOTE: Winning percentage calculated using current NFL rules, counting a tie as a half-win, half-loss.

#### MOVING ON UP

Bill Belichick is in fifth place on the NFL wins list with 227 career wins.

#### MOST WINS NFL COACHES

HEAD COACH	TEAM(S)	YEARS	W	L	T
Don Shula	BAL/MIA	1963-95	347	173	6
George Halas	CHI	1920-29, 33-41, 46-55, 58-67	324	151	31
Tom Landry	DAL	1960-88	270	178	6
Curly Lambeau	GB/CHI/WA	AS1921-53	229	134	22
<b>BILL BELICHICK</b>	CLE/NE	1991-95,00-14	227	117	0

NOTE: Winning percentage calculated using current NFL rules, counting a tie as a half-win, half-loss.

#### A WINNING EXTENSION

Bill Belichick has led the Patriots to a winning record for 14 consecutive seasons (2001-2014). The only other NFL coach to have at least 10 consecutive winning seasons with one team since the 1970 merger was Tom Landry, who led the Dallas Cowboys to 16 consecutive winning seasons (1970-1985).

#### **BETTER THAN AVERAGE**

Bill Belichick has led the Patriots to 14 straight winning seasons (2001-2014). Belichick's 14 straight winning seasons are tied for second all-time with Curly Lambeau (1934-47), behind 20 by Tom Landry (1966-85).

MOST CONSECUTIVE SEASONS WITH A WINNING RECORD

HEAD COACH TEAM YEARS Tom Landry 20 - 1966-1985 Dallas <u>14 - 2001-2013</u> **Bill Belichick** New England 14 - 1934-1947 Curly Lambeau Green Bay Curly Lambeau Green Bay 12 - 1921-1932 George Halas Chicago 10 - 1933-1942 John Madden Oakland 10 - 1969-1978

#### CAREER MILESTONE FOR BELICHICK

Belichick (208) reached 200 career regular-season wins with the victory over Minnesota (9/14/14) to become just the sixth NFL head coach to achieve that feat, joining Don Shula (328), George Halas (318), Tom Landry (250), Curly Lambeau (226) and Marty Schottenheimer (200).

#### NUMBER OF GAMES TO 200 WINS

282 Don Shula

288 George Halas

300 Curly Lambeau

#### 306 Bill Belichick

319 Tom Landry

327 Marty Schottenheimer

Head Coach	Teams W-L	-T (regular season)
Don Shula	Colts/Dolphins	328-156-6
George Halas	Bears	318-148-6
Tom Landry	Cowboys	250-162-6
Curly Lambeau	Packers/Cardinals/Redskins	226-132-22
Bill Belichick	Browns/Patriots	208-108-0





#### MANNING ON BELICHICK

#### Peyton Manning on Bill Belichick

"Coach Belichick is the best coach that I've ever competed against. I think it's safe to say he'll go down as the greatest NFL coach of all-time. His teams are always well-coached, always well-disciplined, and you know it's going to be a 60-minute fight. To me, that speaks to his coaching."

#### **ELITE COMPANY**

Bill Belichick is one of nine NFL head coaches to win three or more championships since the league began postseason play in 1933, but the only one to win three in four years. Belichick joined an exclusive club in which each of the eight other members has been enshrined in the Pro Football Hall of Fame.

#### HEAD COACHES WITH THREE OR MORE NFL TITLES (Listed alphabetically)

HEAD COACH	CHAMPIONSHIP TEAM(S)
Bill Belichick	Patriots (SB XXXVI, XXXVIII, XXXIX)
Paul Brown	Cleveland Browns (1950, 54, 55)
Weeb Ewbank	Baltimore Colts, N.Y. Jets (1958, 59, SB III)
Joe Gibbs	Washington Redskins (SB XVII, XXII, XXVI)
George Halas	Chicago Bears (1921, 33, 40, 41, 46, 63)
Curly Lambeau	Green Bay Packers (1929, 30, 31, 36, 39, 44)
Vince Lombardi	Green Bay Packers (1961, 62, 65, SB I, II)
Chuck Noll	Pittsburgh Steelers (SB IX, X, XIII, XIV)
Rill Walsh	San Francisco 49ers (SB XVI XIX XXIII)

#### BELICHICK'S PATRIOTS RENAISSANCE

Once head coach Bill Belichick implemented his coaching design on the Patriots, his approach has given him the best record of any NFL head coach who has coached over 40 games since 2001 (including the postseason).

#### **NFL COACHES' RECORDS SINCE 2001**

COACH	TEAM	W	L	Т	PCT.
Bill Belichick	New England	185	61	0	.752
Jim Harbaugh	San Francisco	48	19	1	.713
Tony Dungy	Tampa Bay/Indianapolis	101	41	0	.711
Bill Cowher	Pittsburgh	70	35	1	.665
Mike McCarthy	Green Bay	97	53	1	.646
John Harbaugh	Baltimore	78	43	0	.645
Mike Tomlin	Pittsburgh	83	49	0	.629
Sean Payton	New Orleans	84	50	0	.627

#### **ABOVE THE CENTURY MARK**

Bill Belichick has an overall record of 227-117. He joins Don Shula and George Halas as the only coaches with 100 more wins than losses.

#### MOST WINS NFL COACHES

HEAD COACH	TEAM(S)	RECORD
Don Shula	BAL, MIA	347-173-6
George Halas	Chicago	324-151-31
Bill Belichick	CLE, NE	227-117-0

#### 500+ FOR THREE STRAIGHT YEARS

Bill Belichick is the first head coach in NFL history to lead a team to three straight 500-point seasons (2010-2012). The Patriots are the first franchise in NFL history to score 500 or more points in four seasons (2007-589, 2010-518, 2011-513 and 2012-557). St. Louis is the only other team to have done it three times (1999-526, 2000-540, 2001-503).

#### SUPER SUCCESS

Bill Belichick is one of just four head coaches to win three Super Bowl championships and the only coach to win three Super Bowls in the post-1993 salary cap era.

#### MOST SUPER BOWL VICTORIES

TEAM	TITLES	<u>SEASONS</u>
Pittsburgh	4	1974, 1975, 1978, 1979
New England	3	2001, 2003, 2004
Washington	3	1982, 1987, 1991
San Francisco	3	1981, 1984, 1988
	Pittsburgh  New England  Washington	Pittsburgh 4  New England 3  Washington 3

NOTE: Sorted by most recent championship. Super Bowls have determined NFL champion since 1966

#### **PLAYOFF SUCCESS**

#### MOST PLAYOFF WINS BY AN NFL HEAD COACH

HEAD COACH	TEAM(S)	WINS
Tom Landry	Dallas Cowboys	20
Bill Belichick	Cleveland Browns, NE Patriots	19
Don Shula	Baltimore Colts, Miami Dolphins	19
Joe Gibbs	Washington Redskins	17
Chuck Noll	Pittsburgh Steelers	16

#### 11 ON 11

Bill Belichick now has eleven 11-win seasons, including 10 with the Patriots. He moved out of a tie with Tom Landry for sole possession of second place, behind Don Shula, who had thirteen 11-win seasons.

#### NFL HEAD COACHES WITH THE MOST 11-WIN SEASONS

Don Shula	13
Bill Belichick	11
Tom Landry	10





#### POSTSEASON PROWESS

#### BEST POSTSEASON RECORDS IN NFL HISTORY

(minimum of 10 games)

COACH	TEAM(S)	W	L	PCT.
Vince Lombardi	GB/WAS	9	1	.900
Tom Flores	Oakland	8	3	.727
Bill Walsh	San Francisco	10	4	.714
Joe Gibbs	Washington	17	7	.708
Jimmy Johnson	DAL/MIA	9	4	.692
John Harbaugh	Baltimore	9	4	.692
Bill Belichick	CLE/NE	19	9	.678

#### MOST POSTSEASON GAMES AS A HEAD COACH

HEAD COACHGAMESTom Landry (Dallas)36Don Shula (Baltimore/Miami)36Bill Belichick (Cleveland/New England)28

#### **3X COACH OF THE YEAR**

The Associated Press named Bill Belichick the NFL's Coach of the Year in 2010, the third time that Belichick earned the honor. He was also named Coach of the Year following the 2003 and 2007 seasons, joining Don Shula [4-time winner] and Chuck Knox as the only three-time winners.

#### **BELICHICK ADDED TO HIS RECORD IN 2013**

Bill Belichick has coached the Patriots to 11 straight seasons with 10 or more wins after reaching his 10th win of the 2013 season vs. Cleveland on Dec. 8, adding to his NFL record streak. In 2011, Belichick became the first coach in NFL history with nine straight seasons with at least 10 victories. George Seifert has the second most consecutive 10-win seasons with eight from 1989-1996 for San Francisco.

#### **DIVISION TITLES RECORD**

Belichick guided the Patriots to the AFC East Title in 2013. It is the 11th division title of his career, tying him with Don Shula for the most division titles since the 1970 NFL merger.

#### **FIRST WITH 14 WINS IN 4 SEASONS**

Bill Belichick guided the Patriots to an NFL-best 14-2 record in 2010, becoming the first head coach ever to win at least 14 regular-season games in four separate seasons. Only four other coaches — San Francisco's George Seifert [3], Washington's Joe Gibbs [2], Chicago's Mike Ditka [2] and Miami's Don Shula [2] — have more than one 14-win season.

#### **EIGHT SB APPEARANCES ARE A RECORD**

Belichick has been a part of eight Super Bowls during his coaching career, the most in NFL history.

#### MOST SUPER BOWL APPEARANCES AS A HEAD COACH OR ASSISTANT

HEAD COACH	SUPER BOWLS
Bill Belichick	8 (five as a head coach)
Dan Reeves	7 (four as a head coach)
Don Shula	6 (six as head coach)
Tom Landry	5 (five as a head coach)
Chuck Noll	5 (four as a head coach)
Marv Levy	5 (four as a head coach)

#### **GOOD IN DECEMBER**

Bill Belichick is 51-9 (.850) in December with New England, the best record in December among head coaches with one team in NFL history (min. 25 games). George Seifert is second (27-6, .818).

#### **8 CONFERENCE CHAMPIOSNHIP GAMES**

Bill Belichick reached his eighth conference championship game as a head coach in 2013, second to the 10 by Tom Landry.

Head Coach	Conference Championships
Tom Landry	10
Bill Belichick	8
Don Shula	7
Chuck Noll	7
John Madden	6
Bill Cowher	6






# BRADY NEWS & NOTES

#### CAREER NOTES

Tom Brady has quarterbacked the Patriots to victories in 157 of his 203 career regular season starts, compiling a .773 winning percentage and giving him the best record of any quarterback in the Super Bowl era (since 1966). Brady's 155 career wins in his first 200 starts are the most in NFL history. Peyton Manning is second with 136 wins in his first 200 career starts.





#### RECORDING SUCCESS

#### TOP WINNING PERCENTAGE IN SUPER BOWL ERA (Since 1966, Minimum 50 Starts, Regular Season Only)

PLAYER	TEAM(S)	YEARS	W	L	T	PCT.
TOM BRADY	NE	2000-14	157	46	0	.773
Roger Staubach	DAL	1969-79	85	29	0	.746
Joe Montana	SF/KC	1979-94	117	47	0	.713

#### **ACTIVE QUARTERBACKS WINNING PERCENTAGE**

Minimum 32 Starts (two full seasons), Regular Season Only

		, ,		,	
QUARTERBACK	TEAM(S)	W	L	T	PCT.
TOM BRADY	NE	157	46	0	.773
Russell Wilson	SEA	32	12	0	.727
Peyton Manning	IND/DEN	176	76	0	.698
Andrew Luck	IND	30	14	0	.682
Aaron Rodgers	GB	67	32	0	.677
Ben Roethlisberger	PIT	102	52	0	.662
Andy Dalton	CIN	38	21	1	.642
Joe Flacco	BAL	69	39	0	.639
Matt Ryan	ATL	65	41	0	.612

#### EIGHT AFC CHAMPIONSHIP GAME APPEARANCES

The Patriots secured their eighth conference championship appearance in the Tom Brady - Bill Belichick era (since 2001 with Brady starting at QB) in 2013. By omitting the season Brady missed due to injury in 2008, the Patriots have made eight title games in 12 seasons with Brady as the starter.

#### **FOUR 30-TD SEASONS**

Brady has four 30-touchdown seasons overall after throwing for 34 in 2012, an NFL-leading 36 in 2010, 39 in 2011 and a then NFL-record 50 in 2007. The only other Patriots quarterback to have a 30-touchdown season was Vito "Babe" Parilli in 1964 when he led the AFL with 31. Brady is the fifth quarterback in NFL history to have 30 or more touchdown passes in at least four seasons and the fifth quarterback in NFL history with three or more straight seasons with 30 or more touchdowns. He has 28 touchdowns so far in 2014 and is on pace for 37.

#### MOST SEASONS WITH 30-PLUS TOUCHDOWN PASSES

Brett Favre	9
Peyton Manning	9
Drew Brees	6
TOM BRADY	4
Dan Marino	4
Aaron Rodgers	4
Kurt Warner	3
Tony Romo	3
Philip Rivers	

#### THREE OR MORE STRAIGHT 30 TOUCHDOWN SEASONS

10001100	VVIVOLAGOING
Drew Brees	6 (2008-2013)
Brett Favre	5 (1994-98)
Peyton Manning	5 (2009-10, 12-14)
TOM BRADY	<u> 3 (2010-2012)</u>
Dan Marino	3 (1984-86)

#### 300-YARD AVG. IN THREE SEASONS

Brady averaged 301.7 yards per game in 2012. Brady (300.4 in 2007 and 327.2 in 2011) joins Drew Brees as the first NFL players to average 300 yards per game in at least three seasons.

#### MOST SEASONS AVERAGING 300 OR MORE YARDS PER GAME

• 4 Drew Brees (2013, 2012, 2011, 2008) • 3 Tom Brady (2012, 2011, 2007) • 2 Dan Fouts (1982, 1981)

#### PILING UP THE WINS

Brady earned his 150th career win vs. Oakland (09/21/14) and is one of three NFL quarterbacks with at least 150 wins as a starter.

#### MOST CAREER WINS AS A STARTER

(Regular season only)

RK	NAME	W	L	T	PCT.
1.	Brett Favre	186	112	0	.624
2.	Peyton Manning	176	76	0	.698
3.	Tom Brady	157	46	0	.773
4.	John Elway	148	82	1	.643
5.	Dan Marino	147	93	0.	613
6.	Fran Tarkenton	124	109	6	.531
7.	Johnny Unitas	119	64	4	.647
8.	Joe Montana	117	47	0	.713
9.	Drew Brees	115	82	0	.584
10.	Terry Bradshaw	107	51	0	.677
11.	Warren Moon	102	101	0	.510
11.	Ben Roethlisberger	102	51	0	.667

#### **BRADY ONE OF SEVEN**

#### NFL RECORD FOR MOST PASSING YARDS PER GAME

PLAYER	TEAM	YARDS/GAME
Drew Brees	SD/NO	276.9
Peyton Manning	IND/DEN	272.6
Kurt Warner	STL/ARI	260.8
Aaron Rodgers	GB	259.6
Tom Brady		
Matt Ryan	ATL	253.8
Dan Marino	Miami	253.6





#### THREE 35-TD SEASONS

Brady is one of four NFL players to have at least 35 touchdown passes in three different seasons. Brady is on pace in 2014 to finish with 38 touchdowns.

#### QBS WITH THE MOST 35+ PASSING TOUCHDOWNS IN NFL HISTORY

35+ TD SEASONS

Peyton Manning 4 (49 in 2004, 37 in 2012, 55 in 2013, 36 in 2014)

3 (50 in 2007, 36 in 2010 and 39 in 2011) Tom Brady Brett Favre 3 (38 in 1995, 39 in 1996 and 35 in 1997)

Drew Brees 3 (46 in 2011, 43 in 2012 and 39 in 2013)

#### **ECLIPSING 3K**

Brady reached 3,000 yards in 2014 and enters this week with 3,243 yards. for his 12th 3,000-yard season.

#### NFL RECORD FOR MOST 3,000-YARD SEASONS

18 Brett Favre

16 Peyton Manning

13 Dan Marino

12 John Elway

Drew Brees 12

Tom Brady

#### SIXTH 4,000-YARD SEASON

Brady finished the 2013 season with 4,343 passing yards, marking the sixth time in his career that he has reached 4,000 passing yards. Brady has 3,243 passing yards through 12 games and is on pace to finish with 4,324

#### ALL-TIME 4,000 YARD PASSING SEASONS

13 Peyton Manning Drew Brees 8

Tom Brady

Dan Marino 6

Brett Favre

6

5 Philip Rivers

4 Warren Moon

Tony Romo

Aaron Rodgers

#### 22 CAREER 4-TD GAMES

Brady has thrown four or more touchdowns in a game 22 times with 17 four-touchdown games, three five-touchdown games and two six-touchdown games. The Patriots are 21-1 when Brady throws four or more TD passes.

#### **MOST GAMES WITH 4+ TOUCHDOWN PASSES**

PLAYER	4+ TD GAMES
1. Peyton Manning	35
2. Drew Brees	26
3. Brett Favre	23
4. Tom Brady	22
5. Dan Marino	21

17

#### **MOST GAMES WITH 4+ TDS AND NO INTERCEPTIONS**

PLAYER	GAM
1. Peyton Manning	18
2. Drew Brees	18
3. Tom Brady	17
4 Brett Favre	12

6. Johnny Unitas

#### SIX FOR SIX-PLUS

Brady has thrown six touchdowns in a game two times and is one of six NFL players to have thrown at least six touchdowns in a game two times. Brady threw six touchdowns at Miami (10/21/07) and vs. Tennessee (10/18/09).

#### NFL PLAYERS WITH AT LEAST TWO 6+TD GAMES

2 games with 6 touchdowns

6+ TD GAMES **PLAYER** Peyton Manning 3 (2 6 TD games and 1 7 TD Game) George Blanda 2 games with 7 touchdowns 2 (1 game with 7 and 1 with 6 TDs) Y.A. Tittle Tom Brady 2 games with 6 touchdowns Charley Johnson 2 games with 6 touchdowns Ben Roethlisberger 2 games with 6 touchdowns



Aaron Rodgers

## **50,000 YARDS**

Tom Brady (52,392) became the sixth NFL quarterback to reach 50,000 passing yards in the win vs. Cincinnati on Oct. 5, 2014. He moved past John Elway into fifth place all-time in the win vs. Denver on Nov. 2.

<u>Player</u>	Passing yards		
1. Brett Favre	71,838		
2. Peyton Manning	68,701		
3. Dan Marino	61,361		
4. Drew Brees	54,829		
5. Tom Brady	52,392		
6. John Elway	51,475		
7. Warren Moon	49,325		
8. Fran Tarkenton	47,003		
9. Vinny Testaverde	46,233		
10.Drew Bledsoe	44,611		

#### FRANCHISE LEADING PASSER

#### PATRIOTS ALL-TIME LEADING PASSERS

PLAYER	YEARS	ATT	COMP	YARDS
Tom Brady	2000-14	7.038	4,471	52,392
Drew Bledsoe	1993-01	4,518	2,544	29,657
Steve Grogan	1975-90	3.593	1.879	26.886

#### **MOST CAREER TOUCHDOWN PASSES**

Brady is one of five NFL players with at least 380 career touchdowns. MOST CAREER TOUCHDOWN PASSES

(regular season only) Bold indicates active players

TOUGH IDOLATE
TOUCHDOWNS
527
508
420
390
387
342
300
291
290
275





#### **BRADY RACKS UP PASSING YARDS**

Brady has  $63~\rm NFL$  games with  $300~\rm cm$  more yards passing and the Patriots are  $52\text{-}11~\rm in$  those games. He is one of five players with  $60~\rm 300$ -yard games.

#### NFL QUARTERBACK 300-YARD GAMES (\*ACTIVE)

PLAYER	300-YARD GAMES
Peyton Manning*	90
Drew Brees*	84
Tom Brady*	63
Dan Marino	63
Brett Favre	62
Kurt Warner	52
Dan Fouts	51
Warren Moon	49
Tony Romo*	45

Brady had a career-best 11 300-yard games in the 2011 season, tied for third in NFL history behind Drew Brees (13 in 2011) and Peyton Manning (12 in 2013).

#### TOM BRADY'S RECORD AS A STARTER

	REG. SEASON	PLAYOFFS	TOTAL
Overall	157-46	18-8	175-54
Home:	89-13.	12-3.	101-16
Road:	68-33.	6-5*.	74-38
By Yardage Tota	1		
Less than 200:	34-14.	4-1 .	38-15
200-299:	71-21.	10-5.	81-26
300 or more:	52-11.	4-2.	56-13
Other Records			
On Artificial Turf:.	94-13.	8-5.	102-18
Temp Below 40:.		10-2.	
Thanksgiving or la	ter: 58-12.		76-20
Leading at Halftin	ne: 121-14.	13-4.	134-18
Leading after 3 Q	trs:130-8.	12-3.	142-11
Overtime:	9-2.	1-0.	
Passer rating >10		8-0.	96-6

## \*-Includes five Super Bowls at neutral sites

## TOP QB HOME STARTING RECORDS (MIN. 50 STARTS) SINCE 1970 MERGER (INCLUDES POSTSEASON)

PLAYER	TEAM(S)	W	L	Т	PCT.
Tom Brady	NE	101	16	0	.863
Terry Bradshaw	PIT	<i>7</i> 5	14	0	.843
John Elway	DEN	104	25	0	.806

#### 35 GAME-WINNING DRIVES

Brady has 35 game-winning drives in the fourth quarter or overtime in the regular season.

## MOST GAME WINNING DRIVES IN THE FOURTH QUARTER OR OVERTIME (Regular Season)

PLAYER	TEAMS	4TH QTR GAME-WINNING DRIVES
1. Peyton Manning	IND/DEN	50
2. Dan Marino	Miami	47
3. Brett Favre	GB/NYJ/MIN	43
4. John Elway	Denver	40
5t. Tom Brady	New England	<b>35</b>
5t. Warren Moon	HOU/MIN/SE	A/KC 35

#### **BRADY'S COMEBACKS**

Brady has engineered 43 career game-winning performances to lead his team to a victory from a fourth-quarter deficit or tie, including five times in 2013.

00 u 1.000.	,	J G .		REMAININ			SING			
DATE		OPP.	SCORE	IN REG.	ATT	CMP	YDS	TD	INT	FINAL
12/08/13		CLE	3-19	15:00	20	16	142	2	0	27-26
12/01/13	at	HOU	21-24	15:00	12	8	87	0	0	34-31
11/24/13		DEN	21-24	15:00	19	12	100	1	0	(ot) 34-31
10/13/13		NO	23-27	1:13	5	7	70	1	0	30-27
09/08/13	at	BUF	20-21	4:31	7	7	36	0	0	23-21
10/21/12		NYJ	23-26	1:37	9	13	95	0	0	(ot) 29-26
09/30/12	at	BUF	21-21	15:00	7	4	78	2	0	52-28
01/22/12		BAL*	16-20	15:00	6	3	20	0	1	23-20
12/24/11		MIA	17-17	15:00	11	8	120	0	0	27-24
10/16/11		DAL	13-16	5:13	9	11	87	1	0	20-16
12/19/10		GB	21-27	13:49	6	5	82	1	0	31-27
11/25/10	at	DET	24-24	15:00	5	5	86	2	0	45-24
10/17/10		BAL	10-20	14:53	24	16	156	1	1	(ot) 23-20
09/14/09		BUF	13-24	5:32	13	11	112	2	0	25-24
12/29/07		NYG	23-28	15:00	12	8	130	1	0	38-35
12/03/07	at	BAL	17-24	14:25	17	7	113	1	0	27-24
11/25/07		PHI	24-28	15:00	16	11	109	0	0	31-28
11/04/07	at	IND	10-20	9:42	10	8	144	2	0	24-20
01/14/07	at	SD*	13-21	8:35	14	9	122	1	1	24-21
12/03/06		DET	13-21	13:07	15	14	101	0	0	28-21
11/26/06		CHI	10-10	14:46	7	6	98	1	0	17-13
09/10/06		BUF	14-17	15:00	6	3	58	0	1	19-17
11/13/05	at	MIA	15-16	2:53	2	2	76	1	0	23-16
10/30/05		BUF	7-16	10:07	4	4	69	0	0	21-16
10/09/05	at	ATL	28-28	3:52	2	2	17	0	0	31-28
09/25/05	at	PIT	10-13	14:19	12	12	167	0	0	23-20
02/06/05		PHI**	14-14 17-17	15:00 15:00	4	2 2	33	0	0	24-21 31-17
10/03/04	at	BUF CAR**			4 5	4	8 47	1 0	0	
02/01/04			29-29	1:08		-		-	0	32-29
01/10/04		TEN*	14-14	15:00	11	6	27	0 1	0	17-14
11/30/03	at	IND HST	31-31 13-20	10:21 3:11	6 14	3 10	31 133	1	_	38-34
11/23/03	at	DEN	23-26	2:51	4	5	58	1	0	(ot) 23-20 30-26
11/03/03	at	MIA	23-20 13-13	2:51 15:00	10	7	147	1	0	(ot) 19-13
10/19/03 10/05/03	at	TEN	24-27	4:40	1	1	15	Ö	0	38-30
12/29/02		MIA	13-24	4:59	13	8	69	1	0	(ot) 27-24
11/10/02	o+	CHI	19-30	5:16	14	9	116	2	0	33-30
09/22/02	аl	KC	38-38	0:00	5	4	46	0	0	(ot) 41-38
02/03/02		STL**	17-17	1:21	8	5	53	0	0	20-17
01/19/02		OAK*	3-13	15:00	27	20	138	0	0	(ot) 16-13
12/16/01	at	BUF	6-9	5:57	13	20 9	116	0	0	(ot) 12-13
12/02/01		NYJ	14-16	15:00	7	6	56	0	0	17-16
10/14/01	аı	SD	16-26	8:48	18	13	130	1		(ot) 29-26
^Statistics as	no fr									. ,

 $^{\sim}$ Statistics are from the time noted until the end of the game  $^{*}$  Divisional Playoffs  $^{**}$  Super Bowl

#### **BRADY IN POSTSEASON**

NFL ALL-TIME LEADERS/PLAYOFF VICTORIES AS STARTING QUARTERBACK

<u>PLAYER</u>	TEAM[S]	PLAYUFF W
Tom Brady	New England	18
Joe Montana	S.F./K.C.	16
Terry Bradshaw	Pittsburgh	14
John Elway	Denver	14
Brett Favre	GB/MIN	13

#### QBs WITH 3 OR MORE SUPER BOWL VICTORIES

PLAYER	TEAM	WINS
Terry Bradsha	w PIT	4
Joe Montana	SF	4
Troy Aikman	DAL	3
Tom Brady	NE	3

#### PLAYERS WITH MULTIPLE SUPER BOWL MVP AWARDS

PLAYERS WITH	I MULTIPLE SUPER BUVVL IVIV	PAVVARUS
PLAYER	TEAM	MVPS
Joe Montana	SF	3
Terry Bradshaw	PIT	2
Tom Brady	NE	2
Bart Starr	GB (SY)	2
Eli Manning	NYG	2





#### LATE GAME WINNER

Brady now has six career games in which he threw a game-winning touchdown pass in the final minute of the game to turn a Patriots deficit into a Patriots win.

#### 11/10/02 at Chicago\* W 33-30

The Patriots trailed 30-25 when Brady threw a 20-yard touchdown to David Patten with 21 seconds left to give the Patriots a 33-30 win.

\*-Champaign, III.

#### 11/3/03 at Denver W 30-26

The Patriots trailed 26-23 when Brady threw an 18-yard touchdown to David Givens with 30 seconds left to give the Patriots a 30-26 win.

#### 12/3/07 at Baltimore W 27-24

The Patriots trailed 24-20 when Brady threw an 8-yard touchdown to Jabar Gaffney with 44 seconds left to give the Patriots a 27-24 win.

#### 10/16/11 vs. Dallas W 20-16

The Patriots trailed 16-13 when Brady threw an 8-yard touchdown pass to Aaron Hernandez with 22 seconds left to give the Patriots a 20-16 win.

#### 10/13/13 vs. New Orleans W 30-27

The Patriots trailed 27-23 when Brady threw a 17-yard touchdown pass to Kenbrell Thompkins with five seconds left to give the Patriots a 30-27 win.

#### 12/08/13 vs. Cleveland W 27-26

The Patriots trailed 26-21 when Brady threw a 1-yard touchdown pass to Danny Amendola with 31 seconds left to give the Patriots a 27-26 win.

#### RECORD TITLE HOLDER

Tom Brady earned his NFL record 11th division championship in 2013.

RI IARTERBACK

CAREER DIVISION TITLES

GUARTERDAUN	CAREER DIVISION
Tom Brady	11
Peyton Manning	10

Peyton Manning 10
Joe Montana 9

#### 12-WIN SEASONS

Since entering the NFL in 2000, Tom Brady's teams have reached 12 regular-season wins in eight different seasons, second all-time, behind Peyton Manning

#### STARTING QBS WITH THE MOST 12-WIN REGULAR SEASONS IN NFL HISTORY

PLAYER	SEASONS
Peyton Manning	10
Tom Brady	8
Brett Favre	6
John Elway	4
Jim Kelly	4

#### **MOST WINS IN 200 STARTS**

Brady has 155 career regular-season wins in his first 200 regular-season starts (155-45, .775). Brady has more wins than any other quarterback in his first 200 regular-season starts. Peyton Manning is second with 136 victories in his first 200 starts.

#### MOST WINS BY A STARTING QB THROUGH 200 REGULAR SEASON STARTS

Wins Through 200 Starts
155
136
125
124

#### SIXTH TO REACH 4,000 COMPLETIONS

Tom Brady [4,411] is one of six players in NFL history to reach 4,000 completions.

#### MOST PASS COMPLETIONS IN NFL HISTORY

1. Brett Favre	6,300
2. Peyton Manning	5,850
3. Dan Marino	4,967
4. Drew Brees	4,825
5. Tom Brady	4,471
6. John Elway	4,123
7. Warren Moon	3,988

#### THIRD FASTEST TO 4,000 COMPLETIONS

Tom Brady has now completed 4,449 passes over his career in the regular season, becoming just the sixth player (third fastest) in NFL history to achieve the feat.

#### **GAMES PLAYED TO 4,000 CAREER COMPLETIONS**

Drew Brees	169
Peyton Manning	183
Tom Brady	187
Dan Marino	193
Brett Favre	196
John Elway	227

#### BRADY HAS SIXTH-BEST QB RATING

PLAYER	YEARS	TEAM	RATING
Aaron Rodgers	2005-14	Green Bay	106.5
Peyton Manning	1998-14	IND/DEN	97.8
Steve Young	1985-99	TB/SF	96.8
Philip Rivers	2004-14	San Diego	96.6
Tony Romo	2004-14	Dallas	96.6
Tom Brady	2000-14	Patriots	96.1

#### MOST TD THROWS COACH/QB TANDEM

Tom Brady has thrown 387 career touchdowns under head coach Bill Belichick, the most touchdowns among any head coach/starting quarterback tandem.

#### MOST TDS/QB TANDEMS

(Regular Season Only)

<u>Guarterback/ Head Coach</u> <u>leam</u>	<u>I ouchdowns</u>
Tom Brady/Bill Belichick NE	<b>387</b>
Dan Marino/Don Shula MIA	352
Drew Brees/Sean Payton NO	267
Len Dawson/Hank Stram KC	232

#### **BRADY BEATS EVERYBODY**

Since the win vs. Denver on Nov. 2, no NFL team can claim a winning record against Tom Brady. Conversely, Peyton Manning has a losing record against five teams and Brett Favre had a losing record against seven teams in his career. Brady has a career .500 record against five teams and a winning regular-season record against 26 teams.

He is undefeated against eight teams – Atlanta (4-0), Chicago (4-0), Dallas (3-0), Detroit (4-0), Jacksonville (4-0), Minnesota (4-0), Philadelphia (3-0) and Tampa Bay (3-0). Brady is most successful against Buffalo, with a 23-2 career record and the non-divisional team he has beaten the most is Indianapolis (9-3).





#### NO PLACE LIKE HOME

Tom Brady made his 100th home start against Chicago on Oct. 26. The win over Chicago gave Brady an 87-13 home record in his first 100 home starts, the best in NFL history since the merger among a quarterback with at least 50 starts.

## BEST HOME REGULAR SEASON STARTING RECORDS [MINIMUM 40 STARTS]

<u>Player</u>	Record
Tom Brady	89-13 (.873)
Terry Bradshaw	67-12 (.848)
Roger Staubach	49-10 (.831)
John Elway	92-23 (.805
Joe Flacco	43-11 (.796)

#### BEST HOME REGULAR SEASON STARTING RECORD IN FIRST 100 STARTS

<u>Player</u>	Record
Tom Brady	87-13 (.870) in his first 100 starts at home
Brett Favre	82-18 (.820) in his first 100 starts at home
John Elway	77-23 (.770) in his first 100 starts at home
Peyton Manning	74-26 (.740) in his first 100 starts at home

#### WINNINGEST COACH/QB TANDEM

Bill Belichick and Tom Brady have the best winning percentage among a head coach/starting quarterback tandem since the 1970 merger. The tandem's 156 wins are the most wins by any coach-QB tandem since the 1970 AFL-NFL merger.

#### WINNINGEST COACH/QB TANDEMS SINCE 1970

(Regular Season Only - by winning percentage)

Quarterback/Head Coach	Team	W	L	T	Pct.
Tom Brady/Bill Belichick	NE	157	46	0	.773
Ken Stabler/John Madden	OAK	60	19	1	.756
Jim McMahon/Mike Ditka	CHI	46	15	0	.754
Peyton Manning/Tony Dungy	IND	73	24	0	.753
WINNINGEST COACH/QB TANDEMS SINCE 1970					
(Regular Season Only - by victories)					
Quarterback/Head Coach	Team	W	L	T	Pct.

Quarterback/Head Coach	Team	W_	L	<u>T</u>	Pct.
Tom Brady/Bill Belichick	NE	157	46	0	.773
Dan Marino/Don Shula	MIA	116	68	0	.630
Terry Bradshaw/Chuck Noll	PIT	107	51	0	.601

#### **MOST STARTS UNDER ONE HC**

Tom Brady made his 185th career start at Carolina on Nov. 18, 2013, all under Bill Belichick. It is the most starts by a quarterback under one head coach in NFL history. Brady surpassed Dan Marino, who had 184 career starts under head coach Don Shula. Brady now has 203 career starts under Belichick.

#### **NFL RECORD FOR ATTEMPTS BETWEEN INTS**

Tom Brady attempted 358 consecutive regular season passes without an interception, a streak spanning from Oct. 17, 2010-Sept. 1, 2011. Brady eclipsed Bernie Kosar's record of 308 pass attempts on Dec. 26, 2010 at Buffalo

#### MOST CONSECUTIVE PASS ATTEMPTS WITHOUT AN INTERCEPTION

358	Tom Brady (Patriots)	2010-11
308	Bernie Kosar (Cleveland)	1990-91
294	Bart Starr (Green Bay)	1964-65
279	Jeff George (IND/ATL)	1993-94
277	Rich Gannon (Oakland)	2001
271	Jason Campbell (Washingto	n) 2007-08

#### 12 GAMES WITH 300 YARDS, 4 TDS & 0 INTS

Tom Brady had his 12th NFL game with 300 yards, four touchdowns and no interceptions vs. Chicago (10/26/14), second in NFL history to the 15 such games by Drew Brees.

#### SECOND IN DISTINCT HONOR

Tom Brady has earned 24 AFC Player of the Week honors, second in NFL history Peyton Manning's 27 honors. Brady was named AFC Offensive Player of the Month for October in 2014. It was his seventh AFC Player of the Month honor, second to Manning's eight.

#### **CAREER PLAYER OF THE WEEK AWARDS**

<i>N</i> Awards
27
24
18
16
15

#### **BRADY SHINES ON MONDAY NIGHT**

Brady has thrown 43 touchdown passes on Monday Night Football, the third-most in NFL history.

#### CAREER TOUCHDOWN PASSES ON MONDAY NIGHT FOOTBALL

CARLLA 10001100VVIV PASSES ON WORDAT MIGHT FOOTBALL			
<u>Player</u>	TD Passes on MNF	Games	
Dan Marino	74	38	
Brett Favre	69	38	
Tom Brady	43	19	
Steve Young	42	25	
Peyton Manning	36	17	
Joe Montana	36	20	





#### THREE TD; NO INT

Tom Brady is second in NFL history with 41 games with three or more touchdowns and no interceptions. The Patriots are 40-1 (.976) in such games.

#### PLAYER MOST GAMES WITH 3+ TD PASSES AND 0 INT.

Peyton Manning	51
Tom Brady	41
Brett Favre	36
Drew Brees	34
Aaron Rodgers	29

#### **GREAT WHEN IT'S LATE**

Tom Brady has the most wins of any starting quarterback in the final four games of the regular season since the 1970 merger.

QUARTERBACK	W-L RECORD	WIN PCT.
Philip Rivers	29-3	.906
Tom Brady	40-8	.833
Roger Staubach	24-6	.800
Joe Montana	35-12	.745
Steve McNair	28-10	.737

#### **200 GAME CLUB**

Tom Brady played in 200 NFL game for the Patriots in the win vs. the N.Y. Jets  $\{10/16\}$  and is one of three Patriots with 200 games played.

<u>Player</u>	Games Played
Bruce Armstrong	212
Julius Adams	206
Tom Brady	205

#### SECOND PATRIOT WITH 200 STARTS

Tom Brady (203) is the second New England Patriots player to start in at least 200 games. Patriots Hall of Fame OL Bruce Armstrong started in 212 games during his career.

#### **ELITE COMPANY**

Tom Brady (203 starts in the regular season and 26 postseason starts) and Pro Football Hall of Famer Jerry Rice (284 regular season starts and 29 postseason starts) are the only NFL players with at least 200 regular-season starts and at least 25 postseason starts.

#### **MANNING ON BRADY**

#### Peyton Manning on Tom Brady

"I think the one thing that jumps out about Tom is just his consistency. I feel like he's been a better player each year than he was the year before, and that, to me speaks to his work ethic in the offseason, his refusal to be complacent or satisfied. He always feels like he can step his game up one level higher, which in some if the seasons he's had you say, 'How can you get better than that?' But I think he has done that."

#### STELLAR IN NOVEMBER

#### QUATERBACKS WITH THE BEST RECORDS IN NOVEMBER IN SUPER BOWL ERA (MIN. 20 STARTS)

Dlovon	Record in November	Win PCT.
<u>Player</u>	Record III November	VVIII PC1.
Daryle Lamonic	a 19-4-2	.826
Tony Romo	26-6	.813
Jim McMahon	18-5	.783
Tom Brady	38-12	.760
Joe Flacco	22-9	.710



#### **BRADY GOES LONG**

2013 marked Tom Brady's third straight 4,000-yard season and the sixth of his career. Brady owns six of the eight 4,000-yard passing seasons in Patriots history. Brady is on pace for 4,324 passing yards in 2014.

#### PATRIOTS TOP PASSING YARDS/SEASON

I ATTRIOTO TO	TACCING TATION	DEADOR
YARDS	PLAYER	YEAR
5,235	Tom Brady	2011
4,827	Tom Brady	2012
4,806	Tom Brady	2007
4,555	Drew Bledsoe	1994
4,398	Tom Brady	2009
4,343	Tom Brady	2013
4,110	Tom Brady	2005
4,086	Drew Bledsoe	1996







#### **BRADY THROWS FOR THIRD-HIGHEST TOTAL**

Tom Brady threw for 432 yards vs. Pittsburgh (11/03/13), marking the fifth time in Brady's career that he has eclipsed the 400-yard mark, the third-highest single-game mark of his career.

#### MOST PASSING YARDS IN A GAME IN PATRIOTS HISTORY

<u>Player</u>	Date	Орр	Att	Cmp	Yds	TD	Int
Tom Brady	9/12/11	MIA	48	32	517	4	1
Tom Brady	12/16/12	SF	65	36	443	1	2
Tom Brady	11/03/13	PITT	33	23	432	4	0
Drew Bledsoe	11/13/94	MIN	70	45	426	3	0
Drew Bledsoe	11/23/98	MIA	54	28	423	2	2
Tom Brady	9/18/11	SD	40	31	423	3	0

#### **50-YARD DOUBLE DOWN**

Brady has thrown at least two 50-yard passes in the same game eight times in his career. His career best came in 2009 with three 50-yard strikes in one game.

#### BRADY'S GAMES WITH AT LEAST TWO 50-YARD PASSES

#### 10/9/05 @ Atlanta

.-55t (3Q) Bethel Johnson -51 (1Q) Deion Branch

#### 1/14/06 @ Denver \*AFC Divisional Playoff Round

-73 (4Q) Deion Branch -51 (2Q) Andre' Davis

#### 12/31/06 @ Tennessee

-62t (3Q) Reche Caldwell -52 (1Q) Corey Dillon

#### 12/9/07 vs. Pittsburgh

-63t (2Q) Randy Moss -56t (3Q) Jabar Gaffney >Flea-flicker w/R. Moss

Coo (Co) cabar Camiley Trica monor w/ Ti. Wie

#### 11/15/09 @ Indianapolis

-63t (2Q) Randy Moss -55 (1Q) Randy Moss

#### 12/06/09 @ Miami

-58t (1Q) Randy Moss -58 (2Q) Wes Welker -81t (3Q) Sam Aiken

#### 11/22/12 @ NY Jets

-83t (2Q) Shane Vereen -56t (2Q) Julian Edelman

#### 11/03/13 vs. Pittsburgh

-57 (2Q) Danny Amendola -81t(4Q) Aaron Dobson

#### THE BRADY SIX

Tom Brady was the seventh quarterback selected in the 2000 NFL Draft

QUARTERBACKS TAKEN IN THE 2000 NFL DRAFT

	COATTE IBACKS TAKES IN THE 2000 IN 2 BILAT		
Rd	Pick	Player	Taken By
1	18	Chad Pennington	NY Jets
3	65	Giovanni Carmazzi	San Francisco
3	75	Chris Redman	Baltimore
5	163	Tee Martin	Pittsburgh
6	168	Marc Bulger	New Orleans
6	183	Spergon Wynn	Cleveland
6	199	Tom Brady	New England

#### **BRADY HANGS 50**

Brady and the Patriots knocked off Chicago, 51-23, on Oct 26, 2014, the seventh time that New England scored at least 50 points in a game started by Brady, moving past Pro Football Hall of Famer Len Dawson [6] for the most in NFL history.

<u>Date</u>	Opponent	Score
10/28/07	vs. Washington	52-7
11/18/07	at Buffalo	56-10
10/18/09	vs. Tennessee	59-0
9/30/12	at Buffalo	52-28
11/18/12	vs. Indianapolis	59-24
11/03/13	vs. Pittsburgh	55-31
10/26/14	vs. Chicago	51-23

#### SPREADING THE WEALTH

Brady completed passes to 10 different receivers in the win at Buffalo [10/12/14]. It was the 10th time in his career he has completed passes to 10 different receivers in a game and the first time since 12/8/13 vs. Cleveland.

#### 300 IN A HALF

Brady had his fourth 300-yard half and his third 300-yard second half after throwing for 323 yards in the second half vs. Cleveland on Dec. 8, 2013.

YARDS	GAME	HALF
367	vs. San Francisco (12-16-12)	2nd half
345	vs. Tennessee (10-18-09)	1st half
323	vs. Cleveland (12-08-13)	2nd half
306	at Miami (9-12-11)	2nd half







#### **WEARING TROY BROWN'S #80 JERSEY**

When Danny Amendola joined the Patriots in the 2013 offseason, he was assigned jersey #80, the same number worn by Patriots' Hall of Famer Troy Brown, who finished his career as the team's all-time leading receiver and is punt returner.

Said Amendola on wearing Brown's jersey #80: "I talked to (Troy Brown) a little bit before I came here. I told him he's one of the greatest ever, and it's an honor to wear No. 80. I'm going to try to represent it the best I can."



#### **BETTER THAN AVERAGE**

RB Brandon Bolden's 8.6-yard average at Buffalo (9/30/12) is tied for the third highest ever in a single game for the Patriots among running backs with at least 15 rushing attempts. Bolden earned the FedEx Ground Player of the Week for his performance.

## HIGHEST RUSHING AVERAGE/SINGLE GAME (MIN. 15 RUSHING ATTEMPTS)

<u>Player</u>	<u>Average</u>
Curtis Martin	9.6 (17-164 vs. Washington, Oct. 13, 1996)
Tony Collins	9.2 (23-212 vs. N.Y. Jets, Sept. 18, 1983)
Sammy Morris	8.6 (16-138 vs. Denver, Oct. 20, 2008)
Jim Nance	8.6 (17-146 at Houston, Dec. 11, 1966)
Brandon Bolden	8.6 (16-137 at Buffalo, Sept. 30, 2012)
Stevan Ridley	8.5 (15-127 at St. Louis, Oct. 28, 2012)

#### **FOOTBALL FAMILY TRADITION**

Bolden's grandfather, Frank Pitts, played 10 years in the NFL [1965-74] as a receiver for Kansas City, Cleveland and Oakland. He was with Kansas City for two Super Bowls, losing Super Bowl I and winning Super Bowl IV. Said Bolden about his grandfather, "I remember being 6 years old, him popping in a highlight film of Super Bowl I and IV. I've seen that tape at least 500 times."



#### **CONNOLLY SETS NFL RECORD**

Dan Connolly was named AFC Special Teams Player of the Week after he returned a kickoff 71 yards to the 4-yard line in the second quarter of the Patriots win vs. Green Bay [12/19/10] According to the Elias Sports Bureau, it is the longest kickoff return by an offensive lineman in NFL history. The run by Connolly topped the 48-yard touchdown return by Atlanta's Mal Snider in 1969. Previously, the longest kickoff return for a Patriots offensive lineman was a 27-yard return by G Stephen Neal vs. Pittsburgh [11/30/08]. Connolly's previous best was a 16-yard return vs. Miami [11/8/09].



#### **IVY LEAGUE JOURNEY**

An ly League defensive lineman standout at Brown, James Develin graduated in 2010 with a degree in chemical engineering and began lining up interviews with companies he felt might be best suited for the technical skills. However, Develin wanted to give football one last shot, and play in the NFL.

"Football is something that is not around your entire life," Develin told *The Boston Globe.* "I knew if I didn't give it my best shot to play football as a career, that I'd always regret it." Develin made the most of his opportunity by switching positions to fullback. Following stints in the Arena Football League and the now defunct United Football League, Develin caught on with the Cincinnati Bengals practice squad and eventually worked his way to the Patriots 53-man roster full-time in 2013.








#### RECORD RETURNER

WR Julian Edelman set a franchise record with his fourth career punt returned for a touchdown when he returned a punt 84 yards for a touchdown vs. Denver on Nov. 2. He set a franchise record with a 94-yard punt return touchdown vs. Miami (1/2/11). The previous longest punt return was an 89-yard touchdown return by Mike Haynes vs. Buffalo (11/7/76). He also returned punts for touchdowns vs. Kansas City (11/21/11 - 72 yards) and vs. Indianapolis (11/18/12 - 68 yards). Edelman is now tied for second-most punt return touchdowns in the NFL since 2010.



## Most Punt Return Touchdowns/Patriots Career 4 Julian Edelman

3 Troy Brown

3 Irving Fryar

2 Mike Haynes

## MOST PUNT RETURN TOUCHDOWNS IN THE NFL SINCE 2010

Devin Hester	CHI/ATL	7
Julian Edelman	NE	4
Patrick Peterson	ARZ	4
Ted Ginn, Jr.	SF/CAR/ARZ	3
Dexter McCluster	TEN	3
Leodis McKelvin	BUF	3
Darren Sproles	SD/NO/PHI	3

#### **NOT YOUR AVERAGE RETURNER**

Edelman has returned 126 punts for 1,574 yards during his career and is first in team history and fourth in NFL history with a 12.5 average.

#### HIGHEST PUNT RETURN AVERAGE, PATRIOTS CAREER

	(20 Returns)	
Player	Punt Rt Avg.	<u>Year</u>
Julian Edelman	12.5	2009-14 (126-1,574)
Mack Herron	12.0	1973-75 (74-888)
Carl Garrett	11.3	1969-72 (43-487)
Wes Welker	10.4	2007-12 (114-1,185)
HIGHEST PUNT RETURN AVERAGE IN THE NFL		

	(75 Returns)	
<u>Player</u>	Punt Rt Avg.	Year
George McAfee (Chicago)	12.8 (112-1,431)	[1940-41, 1945-1950]
Jack Christiansen (Detroit)	12.8 (85-1,084)	(1951-58)
Claude Gibson (SD/OAK)	12.6 (110-1,381)	(1961-65)
Julian Edelman (NE)	12.5 (126-1,574)	(2009-present)
Devin Hester (Chicago/Atlanta)	12.4 (279-3,472)	(2006-present)
Bill Dudley (PITT/DEN/WAS)	12.2 (124-1,515)	[1942-53]
Rick Upchurch (DEN)	12.1 (248-3,008)	(1975-83)
Desmond Howard [WAS/JAC/GB/OAK/DET]	11.9 (244-2,895)	[1992-2002]
Billy Johnson (HOU/ATL/WAS)	11.8 (282-3,317)	[1974-88]

#### **ANOTHER TEAM RECORD**

Edelman had a 47-yard run in the fourth quarter vs. Indianapolis [11/18/12]. It is the longest run ever by a Patriots receiver, topping Troy Brown's 35-yard run vs. Tampa Bay on [9/3/00].

#### FROM STANDOUT QB TO WR

Edelman began his college football career with a year at the College of San Mateo (Calif.) before transferring to Kent State where as a senior he completed 56 percent of his passes (153 of 275 passes for 1,820 yards) with 13 touchdowns. He was also the leading rusher, gaining 1,551 yards on 215 attempts (an average of 7.5 yards per carry) and scoring 13 touchdowns. His offensive numbers broke Kent State's single-season record for total offense set by Joshua Cribbs in 2003. Said head coach Bill Belichick on the versatility of Edelman: "He played the quarterback position in college at Kent State and all the positions really that he's played in the NFL – covering kicks, returning kicks, slot receiver, outside receiver, slot defender – he didn't do any of those things in college. I think that really speaks to his versatility and how much he's grown as a player and how many things he's learned how to do that he really didn't have much experience with in college. I'd say that's pretty unusual, especially to be as competent in them as he is."

#### RETURNS PILING UP

Julian Edelman is in fourth place in team history with 126 punt returns.

#### MOST PUNT RETURNS IN PATRIOTS HISTORY

Player	Punt Returns
1. Troy Brown	252
2. Irving Fryar	206
3. David Meggett	142
4. Julian Edelman	126
5. Wes Welker	114
6. Mike Haynes	111

Edelman is in third place in team history with 1,568 punt return yards.

#### MOST PUNT RETURN YARDS IN PATRIOTS HISTORY

<u>Player</u>	Punt Return Yards
1. Troy Brown	2,625
2. Irving Fryar	2,055
3. Julian Edelman	1,574
3. David Meggett	1,438
5. Wes Welker	1,185





#### BEST PUNT RETURN AVERAGE IN A SEASON

Edelman has the two best punt return averages in a single season in New England history. In 2010, Edelman led the AFC and finished second in the NFL with a 15.3 punt return average. Chicago's Devin Hester led the NFL with a 17.1-yard average. He is currently third in the NFL to Darren Sproles [14.5] and Devin Hester [15.4] in 2014 with a 13.5 average.

### PATRIOTS BEST PUNT RETURN AVERAGE/SEASON

#### [MIN. 15 RETURNS]

PLAYER	PR AVG.	YEAR
Julian Edelman	15.5	2012
Julian Edelman	15.3	2010
Mack Herron	14.8	1974
Troy Brown	14.2	2001

#### **EDELMAN'S BIG RETURN**

Julian Edelman had an 84-yard punt return for a touchdown in the second quarter vs. Denver on Nov. 2, 2014. It was Edelman's 13th career punt return of 30 yards or more.

#### MOST 30-YARD PUNT RETURNS IN PATRIOTS HISTORY

Player	30-yard returns
Troy Brown	14
Irving Fryar	13
Mike Haynes	13
Julian Edelman	13

#### **EDELMAN TAKES HIS FATHER'S ADVICE**

If there is one thing Julian Edelman has never lacked, it's athletic ability. A dual-threat quarterback at Kent State and former baseball standout in high school, Edelman once wowed Toronto Blue Jays players with his impressive footwork while fielding ground balls in an appearance at batting practice in 2011.

This natural ability may have been overlooked by NFL scouts, who let him fall to the Patriots in the seventh round of the 2009 NFL Draft. Edelman remains focused on the lessons his father, Frank Edelman, taught him at a young age. "I'm still constantly trying to learn," Edelman told the *Boston Herald*. "My dad always put it in my head, when you're green, you're growing, when you're ripe, you're lost. When you're done learning, you're done."

#### **EDELMAN ECLIPSES 1,000-YARDS**

Edelman finished the 2013 season with 1,056 receiving yards to become the 10th Patriots player to register a 1,000-yard season.

#### 1,000-YARD RECEIVING SEASONS IN PATRIOTS HISTORY

Player	Yards	Seaso
Wes Welker	1,569	2011
Randy Moss	1,493	2007
Stanley Morgan	1,491	1986
Wes Welker	1,354	2012
Wes Welker	1,348	2009
Rob Gronkowski	1,327	2011
Randy Moss	1,264	2009
Troy Brown	1,199	2001
Wes Welker	1,175	2007
Ben Coates	1,174	1994
Wes Welker	1,165	2008
Terry Glenn	1,147	1999
Terry Glenn	1,132	1996
Julian Edelman	1,056	2013
Stanley Morgan	1,029	1981
Irving Fryar	1,014	1991
Harold Jackson	1,013	1979
Randy Moss	1,008	2008
Stanley Morgan	1,002	1979

#### **EDELMAN HITS THE CENTURY MARK**

Edelman finished the 2013 season fourth in the NFL with 105 receptions to join Wes Welker (2007-09, 11-12) and Troy Brown (2001) as the only Patriots to reach 100 receptions in a season. Edelman averaged 6.4 receptions per game in 2013.

#### **PATRIOTS PLAYERS WITH 100 RECEPTIONS**

Player	Receptions	Season
Wes Welker	123	2009
Wes Welker	122	2011
Wes Welker	118	2012
Wes Welker	112	2007
Wes Welker	111	2008
Julian Edelman	105	2013
Troy Brown	101	2001



#### **GAROPPOLO FIRSTS**

Jimmy Garoppolo saw his first game action at Kansas City (9/29/14) and engineered a 7-play, 81-yard drive that included a 37-yard pass to WR Brandon LaFell before he culminated the drive with a 13-yard touchdown pass to TE Rob Gronkowski.







#### **GRAY MATTERS**

RB Jonas Gray set a team record with four rushing touchdowns at Indianapolis [11/16], his first touchdowns of his career, in his second NFL start. LeGarrette Blount set a Patriots postseason record with four rushing touchdowns vs. Indianapolis in the 2013 AFC Divisional Playoff game.

Most Rushing TDs in a regular Season Game/Patriots

#### 4 Jonas Gray at Indianapolis, Nov. 16, 2014

- 3 Corey Dillon vs. Detroit, Dec. 3, 2006
- 3 Curtis Martin vs. Miami, Nov. 3, 1996
- 3 Mosi Tatupu at LA Rams, Dec. 11, 1983
- 3 Tony Collins vs. NY Jets, Sept. 18, 1983
- 3 Sam Cunningham at Buffalo, Oct. 20, 1974

Additionally, Gray tied the team record for most overall TDs in a single game in team history.

Most Touchdowns in a Game/Patriots History

#### 4 Jonas Gray at Indianapolis, Nov. 16, 2014 (4-rush)

- 4 Randy Moss at Buffalo, Nov. 18, 2007 (4-receiving)
- 3 25 times in team history

#### GRAY CAREER DAY

Gray had his first 100-yard day in the NFL after gaining 201 yards on 37 carries for a 5.4-yard average at Indianapolis (11/16). He had 14 carries for 100 yards and two touchdowns in the first half alone. Gray is the third Patriots player to reach 200 yards rushing in a game.

#### MOST RUSHING YARDS IN A GAME/PATRIOTS

212 Tony Collins vs. NY Jets, Sept. 18, 1983

208 Jim Nance vs. Oakland, Oct. 30, 1966

#### 201 Jonas Gray at Indianapolis, Nov. 16, 2014

199 Curtis Martin vs. NY Jets, Sept. 14, 1997

196 Robert Edwards at St. Louis, Dec. 13, 1998

189 LeGarrette Blount vs. Buffalo, Dec. 29, 2013

185 Jim Nancy vs. Buffalo, Sept. 24, 1967

177 Don Calhoun vs. Denver, Nov. 28, 1976

#### **GRAY IN THE (END) ZONE**

RB Jonas Gray capped an 11-play, 89-yard drive with his first NFL touchdown on a 4-yard run on the Patriots first offensive drive of the game at Indianapolis (11/16). He scored his second touchdown on a 2-yard run in the second quarter. He scored his third touchdown on a 2-yard run in the third quarter and added his fourth touchdown on a 1-yard run in the fourth quarter.

#### 100 YARDS IN EACH HALF

Jonas Gray became the first Patriots player to ever have at least 100 yards rushing in each half at Indianapolis (11/21). He gained 100 yards in the first half and 101 yards in the second half. The Patriots have had two other players with 200 yard games - Tony Collins 212 (128 first half, 84 second half) on Sept. 18, 1983 vs. NY Jets and Jim Nance 208 (159 first half, 49 second half) on Oct. 30, 1966 vs. Oakland.

#### **GRAY MAKES HISTORY**

Jonas Gray is the first NFL player to score his first four career rushing touchdowns in one game since Herb Henderson of the Evansville Crimson Giants in

#### **MOVING THE CHAINS**

Jonas Gray had 15 rushing first downs at Indianapolis (11/21) to tie an NFL single-game record. Corey Dillon in 1997 with Cincinnati and Edgerrin James in 2000 with Indianapolis also had 15 rushing first downs in a game. Gray set the Patriots team mark, besting 10 rushing first downs by Curtis Martin (two times) and Stevan Ridley (two times).




#### RECEIVING YARDS RECORD

Rob Gronkowski finished the 2011 season with 1,327 receiving yards, surpassing San Diego's Kellen Winslow's 1980 record of 1,290 receiving yards for most receiving yards in a season by a tight end.



MOOT TIEGETTING TAIL	50 51 110111	
<u>Player</u>	Yards	Year
Rob Gronkowski	1,327	2011
Jimmy Graham (NO)	1,310	2011
Kellen Winslow (SD)	1,290	1980
Tony Gonzalez (KC)	1,258	2004
Todd Christensen (Ra	iders)1,247	1983
Jimmy Graham (NO)	1,215	2013
Jackie Smith (STL)	1,205	1967
Tony Gonzalez (KC)	1,203	2000
Pete Retzlaff (PHI)	1,190	1965
Ben Coates (NE)	1,174	1994



#### MOST RECEIVING YARDS BY A PATRIOTS TIGHT END

84

82

79

1995

1991

2011

<u>Player</u>	Yards	Year
Rob Gronkowski	1,327	2011
Ben Coates	1,174	1994
Ben Coates	915	1995
Aaron Hernandez	910	2011
Marv Cook	808	1991
Don Hasselbeck	808	1981
MOST RECEPTIONS	S BY A PATRIOT	S TIGHT END
Player	Yards	Year
Ben Coates	96	1994
Rob Gronkowski	90	2011

Ben Coates

Mary Cook

Aaron Hernandez

45





#### **BRADY TO GRONK ON REPEAT**

#### THE MOST TD CONNECTIONS BETWEEN A QB AND A TE IN NFL HISTORY

Quarterback	Tight End	Team	TD Connections
Phillip Rivers	Antonio Gates	San Diego	69
Tom Brady	Rob Gronkowski	New Englan	id 50
Drew Brees	Jimmy Graham	New Orleans	s 50
Drew Bledsoe	Ben Coates	New Englan	d 45
Peyton Manning	Dallas Clark	Indianapolis	44
Sonny Jurgensen	Jerry Smith	Washington	43
Dan Fouts	Kellen Winslow	San Diego	41
John Elway	Shannon Sharpe	Denver	41

#### SPECIAL CONNECTION

Rob Gronkowski and Tom Brady have connected on 50 touchdown passes, for the most touchdown connections in Patriots history.

#### THE MOST TD CONNECTIONS IN PATRIOTS HISTORY

<u>Quarterback</u>	Player	TD Connections
Tom Brady	Rob Gronkowski	<mark>50</mark>
Drew Bledsoe	Ben Coates	45
Tom Brady	Randy Moss	39
Steve Grogan	Stanley Morgan	39

#### **GRONKOWSKI IS STREAKING**

Gronkowski has caught at least one pass in all 62 regular season-games that he has played in his career. The only game that Gronkowski has played in at the NFL level where he did not have at least one reception was the 2012 AFC Divisional Playoff game vs. Houston when he left the game in the first quarter with an injury.

#### LONGEST CURRENT STREAKS OF CONSECUTIVE GAMES WITH A RECEPTION BY TIGHT ENDS

99 Jason Witten (Dallas)

99 Owen Daniels (Houston/Baltimore)

93 Heath Miller (Pittsburgh)

62 Rob Gronkowski (New England)

#### TIGHT END TD RECORD I

Gronkowski set an NFL record for most touchdowns by a tight end with 18 overall touchdowns in 2011 (17 receiving and 1 rushing). In addition to his 17 touchdown receptions, Gronkowski scored on a lateral in the third quarter vs. Indianapolis [12/4/11], credited as his first career rushing play.

#### MOST TOTAL TDs BY A TIGHT END IN A SINGLE NFL SEASON

18	Rob Gronko	wski <b>N</b> E	2011	(17 pass, 1 rush)
16	3 Jimmy Grah	nam NO	2013	(16 pass)
13	3 Vernon Dav	is SF	2013	(13 pass)
13	3 Vernon Dav	is SF	2009	(13 pass)
13	3 Antonio Gat	es SD	2004	(13 pass)
	MOST TD RECEPT	IONS BY A TIGI	T END IN A S	INGLE NFL SEASON

17	Rob Gronkowski	NE	2011
16	Jimmy Graham	NO	2013
13	Vernon Davis	SF	2013
13	Vernon Davis	SF	2009
13	Antonio Gates	SD	2004

#### FIRST TIGHT END TO SCORE A RUSH TD

Gronkowski scored a 2-yard touchdown on a lateral from Tom Brady in the third quarter vs. Indianapolis (12/4/11), becoming the first tight end in Patriots history to score a rushing touchdown. Gronkowski is the first NFL tight end to score a rushing touchdown since Tennessee's Bo Scaife had a 31-yard scoring run against Baltimore on Nov. 12, 2006. He is the first tight end since the 1970 merger to have two receiving touchdowns and a rushing touchdown in the same game.

#### **DIVIDE AND GRONK-ER**

Rob Gronkowski now has 52 career touchdowns overall [51 receiving, 1 rushing], which ranks second in team history to the 68 total touchdowns by Stanley Morgan. He now stands alone with the most TDs by a Patriots tight end.

#### MOST CAREER TOUCHDOWNS BY A PATRIOTS PLAYER

<u>Player</u>	Touchdowns
1. Stanley Morgan	68
2. Rob Gronkowski	52
3. Ben Coates	50
4. Randy Moss	50
5. Sam Cunningham	n 49
6. Jim Nance	46
7. Tony Collins	44

#### MOST TOUCHDOWN RECEPTIONS BY A PATRIOTS PLAYER

Player	<b>Touchdowns</b>
1. Stanley Morgan	67
2. Rob Gronkowski	51
2. Ben Coates	50
2. Randy Moss	50

#### MOST RECEIVING TOUCHDOWNS BY A PATRIOTS TIGHT END

Player	TD	<u>Years</u>
Rob Gronkowski	51	2010-Present
Ben Coates	50	1991-99
Russ Francis	28	1975-80, 87-88
Ben Watson	20	2004-09

#### TIGHT END TD RECORD II

Gronkowski became the first tight end in NFL history to have three consecutive 10-plus touchdown seasons (10 in 2010, 18 in 2011 and 11 in 2012). He now has nine touchdowns in 2014 and can become the first tight end in NFL history with four seasons of three touchdowns. San Diego's Antonio Gates enters this week with nine touchdowns in 2014.

#### NFL TIGHT ENDS WITH MOST 10-PLUS TOUCHDOWN SEASONS

 Rob Gronkowski
 3 10 in 2010, 18 in 2011 and 11 in 2012 - 9 in 2014]

 Antonio Gates
 3 (13 in 2004, 10 in 2005 and 10 in 2010 - 9 in 2014)

 Tony Gonzalez
 3 (11 in 1999, 10 in 2003 and 10 in 2008)

 Dallas Clark
 2

 Vernon Davis
 2

 Jimmy Graham
 2

 Shannon Sharp
 2

 Wesley Walls
 2

 Julius Thomas
 2

#### **GRONKOWSKI REACHES CAREER MILESTONE**

Rob Gronkowski reached 50 career touchdowns receptions in his 59th career regular-season game to tie Randy Moss for the second-fastest player in NFL history to reach 50 touchdown receptions. Pro Football Hall of Famer Lance Alworth (54 games) is the fastest player in NFL annals to reach the milestone. Gronkowski also surpassed the record for fewest games by a tight end to reach 50 career touchdown catches.

#### NFL RECORD / FEWEST GAMES TO REACH 50 TOUCHDOWN CATCHES

<u>Player</u>	Games to reach 50 TD Rec.
Lance Alworth	54
Rob Gronkowski	59
Randy Moss	59
Jerry Rice	61
Tommy McDonald	63
Bob Hayes	66

#### MOST RECEIVING TOUCHDOWNS BY A PATRIOTS TIGHT END

MOOT TIEDERTING TOOGTIBOTTION BY AT A				
Player	TD	Years		
Rob Gronkowski	51	2010-Present		
Ben Coates	50	1991-99		
Russ Francis	28	1975-80, 87-88		
Ben Watson	20	2004-09		





#### **FASTEST TE TO 50 TD**

Gronkowski recorded his 50th career touchdown reception in his 59th career game - 33 games (or two full seasons) earlier than the next fastest tight end. Antonio Gates reached 50 touchdown receptions in 92 games. Additionally, Gronkowski is the fifth player in NFL history to have 50 or more touchdown catches in his first five seasons, joining Jerry Rice, Randy Moss, Lance Alworth and Andre Rison.

#### THREE STRAIGHT 10-TD SEASONS

Gronkowski had three straight 10-touchdown seasons (10 in 2010, 18 in 2011 and 11 in 2012). Gronkowski joins Randy Moss (2007, 2008 and 2009) and Corey Dillon (2004, 2005, 2006) as the only Patriots with three straight 10-plus touchdown seasons and three 10-plus touchdown seasons overall

#### **CONSECUTIVE 10-PLUS TD SEASONS / PATRIOTS HISTORY**

#### 3 Rob Gronkowski - 2010, 2011, 2012

- 3 Randy Moss 2007, 2008, 2009
- 3 Corey Dillon 2004, 2005, 2006
- 2 BenJarvus Green-Ellis 2010, 2011
- 2 Curtis Martin 1995, 1996

MOST 10-PLUS TOUCHDOWN SEASONS / PATRIOTS HISTORY

#### 3 Rob Gronkowski - 2010, 2011, 2012

- 3 Randy Moss 2007, 2008, 2009
- 3 Corey Dillon 2004, 2005, 2006
- 2 BenJarvus Green-Ellis 2010. 2011
- 2 Curtis Martin 1995, 1996
- 2 Stanley Morgan 1979, 1986

#### **DOUBLE-DIGIT TD SEASONS**

Gronkowski is the first tight end in NFL history to have three straight 10-plus touchdown seasons.

CONSECUTIVE 10-PLUS TD SEASON BY A TE/NFL HISTORY

3 Rob Gronkowski 10 in 2010, 18 in 2011, 11 in 2012

13 in 2004 and 10 in 2005 2 Antonio Gates

#### **FASTEST TO 20 TDS**

Gronkowski reached the 20-touchdown mark in just 26 career games, the fewest games among tight ends in NFL history.

#### TEs TO REACH 20 TD REC. IN THE FEWEST GAMES

Player	Team	Games to 20 TD catches
Rob Gronkowski	Patriots	26
Mike Ditka	Chicago	31
Kellen Winslow	San Diego	35
Antonio Gates	San Diego	37

#### MOST TDS BY A PATS TE

#### MOST RECEIVING TOUCHDOWNS BY A PATRIOTS TIGHT END

Player	TD	Years Years
Rob Gronkowski	51	2010-Present
Ben Coates	50	1991-99
Russ Francis	28	1975-80, 87-88
Ben Watson	20	2004-09

#### PATRIOTS TOUCHDOWN LIST

Rob Gronkowski has 52 total touchdowns and is second on the Patriots list to Stanley Morgan, who had 68 total touchdowns.

#### MOST CAREER TOUCHDOWNS IN PATRIOTS HISTORY

<u>Player</u>	<u>Touchdowns</u>
Stanley Morgan	68 (67 rec, 1 ret.)
Rob Gronkowski	52 (51 rec, 1 rush)
Ben Coates	50 (50 rec.)
Randy Moss	50 (50 rec.)
Sam Cunningham	49 (43 rush, 6 rec.)

#### MOST TOUCHDOWN RECEPTIONS BY A PATRIOTS PLAYER

<u>Player</u>	Touchdowns
1. Stanley Morgan	67
2. Rob Gronkowski	51
3. Ben Coates	50
3. Randy Moss	50

#### MOST TD CATCHES BY A PATS TE

#### MOST TO CATCHES IN A SEASON BY A PATRIOTS TE

<u>Player</u>	Year	Rec	Yds	Avg	Lg	TD
Rob Gronkowski	2011	90	1327	14.7	52t	<b>17</b>
Rob Gronkowski	2010	42	546	13	28	10
Ben Coates	1996	62	682	11	84t	9

Gronkowski finished the 2011 season with 90 receptions, posting the 15th season with 90 or more receptions by a tight end.

#### SECOND TO ONE

Gronkowski finished the 2011 season with 18 overall touchdowns [17 receiving, 1 rushing), passing Curtis Martin (17 overall in 1996) for the second highing, 1 rushing), passing colors.
est single-season total in Patriots history.
est single-season total in Patriots history.

PATRIOTO RECORD BOOK / IVIOOT I		
Player	Season	TDs
Randy Moss	2007	23
Rob Gronkowski	2011	18
Curtis Martin	1996	17





#### FINDING A WAY TO SCORE

Rob Gronkowski has the highest touchdown per reception percenatge in NFL history among players with at least 200 receptions and 50 touchdowns since the 1970 merger.

Player, Team	Rec	TD	Pct
Rob Gronkowski, New England	291	51	17.5
Gene Washington, SF/DET	334	57	17.1
Mike Quick, Philadelphia	363	61	16.8
Wesley Walker, New York Jets	438	71	16.2

#### **SCORING EARLY AND OFTEN**

Gronkowski has 52 touchdowns in 62 career games through four-plus seasons, averaging 0.838 touchdowns per game, which is good for the eighth highest touchdown per game rate in NFL history.

#### MOST TDS PER GAME (MIN: 50 GAMES)

<u>Player</u>	TDs	Games	Rate
Jim Brown	126	118	1.068
LaDainian Tomlinson	162	170	0.953
Steve Van Buren	77	83	0.928
Arian Foster	63	68	0.926
Shaun Alexander	112	123	0.911
Don Hutson	105	116	0.905
Adrian Peterson	91	104	0.875
Rob Gronkowski	52	62	0.838

#### **ALL-PURPOSE PLAYER**

In 2011, Gronkowski became the second tight end in NFL history to rush for a touchdown, catch a touchdown, record a tackle and return a kickoff in the same season. Bo Scaife was the first to accomplish the feat in 2006 with Tennessee.

#### **FASTEST TO 40 TOUCHDOWNS**

Gronkowski scored his 40th touchdown reception on a 9-yard pass from Tom Brady at Carolina on Nov. 18, 2013 in his 47th NFL game, becoming the fastest tight end to reach 40 touchdowns.

## FASTEST TO 40 TOUCHDOWNS RECEIVING/ TIGHT END Player Games to 40 touchdown receptions

riayci	Carries to To touchuowin i et
Rob Gronkowski (NE)	47 Games
Jimmy Graham (NO)	61 Games
Antonio Gates (SD)	71 Games
Jerry Smith (WAS)	76 Games
Kellen Winslow SR. (SD)	92 Games
Dallas Clark (IND)	96 Games
Tony Gonzalez (KC)	101 Games

#### **END ZONE DOUBLE DOWN**

Gronkowski's seven games with two or more touchdowns in 2011 are an NFL record for a tight end. Antonio Gates (San Diego in 2004) and Jerry Smith (Washington in 1967) each had four two-touchdown games. Gronkowski has 12 such games in his NFL career.

#### MOST GAMES WITH 2+ TD RECEPTIONS/SEASON

8	Randy Moss (Patriots)	2007
7	Rob Gronkowski (Patriots)	2011
7	Cris Carter (Minnesota)	1995
7	Jerry Rice (San Francisco)	1987

#### **MOST TDS SINCE 2010**

Gronkowski's 51 touchdown receptions since the start of the 2010 season are most in the NFL. Gronkowski's 52 overall touchdowns are tied for third with Dez Bryant since 2010, behind Arian Foster (60) and Marshawn Lynch [57].

#### MOST TOUCHDOWN RECEPTIONS SINCE 2010

Player	Touchdown		
Rob Gronkowski	51		
Dez Bryant	50		
Jimmy Graham	50		
Calvin Johnson	50		

#### MOST TOUCHDOWNS RECEPTIONS BY A TIGHT END SINCE 2010

<u>Player</u>	Touchdowns
Rob Gronkowski	<b>51</b>
Jimmy Graham	50
Antonio Gates	37
Vernon Davis	33
Tony Gonzalez	29
Jason Witten	29
Greg Olsen	26

#### GRONKOWSKI HAS 15 CAREER 100-YARD GAMES

Gronkowski registered his 15th career 100-yard game and his third of the 2014 season in the win vs. Denver (11/02/14). He has the team mark for the most 100-yard games by a tight end.

#### MOST 100-YARD GAMES BY A PATRIOTS TIGHT END

<u> Player                                    </u>	<u> 100-Yard Games</u>
Rob Gronkowski	15
Ben Coates	9

#### **ALL IN THE FAMILY**

Gronkowski grew up playing football against his brothers in the backyard. Two of his brothers have NFL playing experience. Dan Gronkowski, finished the 2011 season with Cleveland after spending part of the season with the Patriots. He also spent time with Detroit (2009) and Denver (2010). Chris was with San Diego in 2013 after spending 2012 with Denver, 2010 with Dallas and 2011 with Indianapolis. The Gronkowskis are among 23 different sets of three brothers to have played in the NFL and join nine other families with at least three brothers in the NFL playing at the same time.

Family	Brothers	Yr. in NFL at Same Time
Gronkowski	Rob, Dan, Chris	2010- 2011
Baldinger	Brian, Gary, Rich	1986-88, 90-92
Browner	Joey, Keith, Ross	1984-87
Olsen	Merlin, Phil, Orrin	1976
Saul	Rich, Bill, Ron	1970
Richardson	Gloster, Tom, Willie	1969
Rooney	Bill, Cobb, Joe	1924-27
Kinderdine	Hobby, Shine, Walt	1924
Nesser	Al, Frank, Fred, John, F	Phil, Ted 1921





#### IN GOOD COMPANY

In 2011, Rob Gronkowski joined Dallas Clark, Jimmy Graham, Tony Gonzalez and Todd Christiansen, as the only tight ends in NFL history with 90-plus receptions, 1,000-plus yards and 10-plus touchdown receptions in a single season. TIGHT ENDS WITH 90-PLUS RECEPTIONS, 1000-PLUS YARDS AND 10-

#### PLUS TOUCHDOWNS IN A SEASON

Player	Rec.	Yards	TDs	Year
Rob Gronkowski (NE)	90	1,327	17	2011
Jimmy Graham (NO)	99	1,310	11	2011
Dallas Clark (IND)	100	1,106	10	2009
Tony Gonzalez (KC)	96	1,058	10	2008
Todd Christensen (LAF	R) 92	1,247	12	1983

#### MOVING ON UP

Gronkowski has 51 touchdown receptions, good for second all-time on the Patriots list, behind team-leader Stanley Morgan (67).

#### MOST PATRIOTS TOUCHDOWN RECEPTIONS/CAREER

67	Stanley Morgan
51	Rob Gronkowski
50	Ben Coates
50	Randy Moss
42	Gino Cappelletti
39	Jim Colclough
38	Irving Fryar



#### LAFELL FINDS THE END ZONE

WR Brandon LaFell scored his first touchdown with the Patriots on a 44-yard touchdown pass from Tom Brady in the third quarter at Kansas City [9/29/14].

#### HITTING THE CENTURY MARK

LaFell finished the game against Kansas City (9/29) with six receptions for 119 yards for his first 100-yard day as a Patriot and the third 100-yard day of his career. He had his fourth career 100-yard day vs. Chicago (10/26), setting a career-high with 11 receptions for 124 yards.

#### TWICE AS NICE

WR Brandon LaFell scored two touchdowns on a 18-yard pass and a 56-yard pass in the fourth quarter at Buffalo on Oct. 12, 2014. It was his second two-touchdown game of his career. He had two touchdowns with Carolina vs. the New York Giants on Sept. 22, 2013. He added his third two-touchdown game at Green Bay on Nov. 30

#### CAREER DAY FOR LAFELL

Brandon LaFell had 11 receptions for 124 yards, setting career highs in each category. LaFell's 11 topped his previous career high of seven receptions last season for Carolina when they played New England on Nov. 18, 2013. His 124 yards topped his previous career high of 119 yards, set at Kansas City on Sept. 29, 2014.



#### LIKE FATHER LIKE SON

Matthew Slater is one of 10 sons of Hall of Fame members to be drafted in NFL history.

#### HALL OF FAME FATHERS WITH SONS DRAFTED IN THE NFL

#### Jackie Slater (class of 2001) - son, Matthew Slater (NE)

Bobby Bell (class of 1983) - son, Bobby Bell (NYJ)

Tony Dorsett (class of 1994) - son, Anthony Dorsett (HOU)

Bob Griese (class of 1990) - son, Brian Griese (DEN)

Russ Grimm (class of 2010) - son, Cody Grimm (TB)

Howie Long (class of 2000) - son, Chris Long (STL)

son, Kyle Long (CHI)

Bruce Matthews (class of 2007) - son, Jake Matthews (ATL)

Don Shula (class of 1997) - son, Mike Shula (TB)

Kellen Winslow (class of 1995) - son, Kellen Winslow (CLE)

#### **ALL-STAR COMBINATION**

Matthew Slater was voted to his third straight Pro Bowl in 2013. His father, Jackie Slater, went to seven Pro Bowls. The Slater family's 10 combined Pro Bowls are the second most among father-son contingents to have been voted to at least one Pro Bowl each.

#### MOST FATHER AND SON PRO BOWL SELECTIONS

Players	Pro Bowls
Archie (2), Peyton (13) and Eli Manning (3)	18
Jackie (7) and Matthew Slater (3)	10

#### SLATER'S EMERGENCE WAS SPECIAL

Bill Belichick acknowledged Matthew Slater's role as a gunner on special teams: "Matt is one of the best in the league," Belichick said. "Any time the punt return team has to double somebody, that makes it one less guy they can use somewhere else in the return. He almost always draws two guys out there unless they're in an eight-man rush. Most of the time, there's two guys out there — fourth-and-short, where they're trying to protect the box — but he draws a lot of double teams, and deservedly so. He does an outstanding job of covering punts."





#### ELECTED TEAM LEADER

Patriots wide receiver Matthew Slater has been named to three straight Pro Bowls (2011-13) for his special teams work, but perhaps more revealing of his value to New England is the fact that he has been elected a captain by his teammates for the fourth straight season in 2014.

The special teams ace was willing to share his advice on being a great captain with high school football players in a story published by *The Boston Globe*. "I think first and foremost, you have to be able to put others before yourself. Being a captain and leadership is about serving, and to me, that means a great deal of sacrifice – putting aside personal agendas for the greater common goal. Leadership is equated with sacrifice. I think you have to be willing to do whatever it takes for the unit to succeed. I think you need to lead by example. A lot of times, it's about what you do, not what you say."

#### **SLATER ON BILL BELICHICK**

"Guys have really bought into what we're trying to do here and believing in the goals that we've set to accomplish. We try not to acknowledge all the noise and hype surrounding ballgames. We prepare ourselves to have success by the way we work day-in and day-out on the field and in the meeting room, but it definitely starts with our leadership on this team."



#### FIRST NFL TD

WR Brian Tyms scored his first NFL touchdown on a 43-yard reception from Tom Brady in the win at Buffalo [10/12]. He entered the game with two career receptions for 12 yards in seven games.



#### 2011 FIRST ROUND PICK NATE SOLDER

It only took a day for Nate Solder to decide to change from his lifelong position of tight end to tackle after playing his freshman year at Colorado as a tight end. "My coaches came to me and said, 'You'd be an all right tight end, but you'd be an even better tackle," he told the *Boston Globe*. "I've always wanted to be great, so that's why I moved to tackle."

He added over 30 pounds after his redshirt freshman season and was named the team's starting left tackle. He played in 2,540 of 2,542 offensive plays over the next three seasons at Colorado and became an immediate contributor on the Patriots offensive line at right tackle as a rookie before moving to left tackle.



#### **VEREEN SETS TWO RECORDS IN ONE GAME**

Shane Vereen had 12 receptions for 153 yards vs. Cleveland on Dec. 8, 2013, setting a single-game franchise record for most receptions and most receiving yards by a running back.

#### MOST RECEIVING YARDS BY A PATRIOTS RUNNING BACK/SINGLE GAME

<u>Player</u>	Game	Yards
Shane Vereen	vs. Cleveland (12/08/13)	153
Dick Christy	vs. Oakland (11/04/60)	124
Joe Johnson	vs. Houston (11/25/60)	123

MOST RECEPTIONS BY A PATRIOTS RUNNING BACK/ SINGLE GAME

<u>Player</u>	Game	Rec.
Shane Vereen	vs. Cleveland (12/08/13)	12
Kevin Faulk	vs. Tampa Bay (09/03/00)	11
Leroy Thompson	vs. Minnesota (11/13/94)	11
Tony Collins	vs. Philadelphia (11/29/87)	11

#### SEVENTH NFL RUNNING BACK TO POST 150 YARDS RE-CEIVING IN A SINGLE GAME IN THE LAST 10 SEASONS

Player	Team	Yards
Jamaal Charles (2013)	Kansas City	195
LeVeon Bell (2014)	Pittsburgh	159
Brain Westbrook (2004)	Philadelphia	156
Jahvid Best (2010)	Detroit	154
Shane Vereen (2013)	Patriots	153
Darren Sproles (2014)	Philadelphia	152
Matt Forte (2010)	Chicago	151



#### RYAN WENDELL LEADS THE NFL IN PLAY SNAPS IN 2012

Ryan Wendell played a league-high 1,249 snaps in 2012 and it helped earn him a spot on the *USA Today* All-Joe team. Said Wendell: "I think first it says a lot about the organization, our training staff and our strength training coaches, that they do everything they can all season and all off-season and during the spring to keep us healthy throughout the whole season. I think it says more about them than it does about me individually."







#### WHAT'S IN A NUMBER?

When Arrington was first making the transition from Hofstra to the NFL in 2008, he was assigned jersey No. 42. At that point in his career, he was cut by both the Eagles and Buccaneers. When Arrington first arrived in New England as a practice squad player in 2009, he initially donned No. 27. But when No. 24 became available, a result of Jonathan Wilhite leaving in free agency after the 2010 season, Arrington pounced on it.

The reason is that it reflects how he's flipped his NFL fortunes – from a No. 42 struggling to hang on to a No. 24 who has carved out a role on a winning team. Arrington moved from 24 to 25 in an agreement with Adrian Wilson in 2013 to accommodate the veteran's desire to keep the same jersey he had worn during his 12-year NFL career.

#### ARRINGTON SCORES AGAIN

DB Kyle Arrington returned a Cincinnati (10/5/14) fumble forced by Brandon Bolden on a third-quarter kickoff 9 yards for a touchdown. It marked his third career touchdown. He returned a blocked field goal 35 yards for a touchdown at Miami (10/4/10) and returned his first career interception 36 yards for a touchdown vs. Green Bay (12/19/10).



#### **JAMIE COLLINS' JOURNEY**

The road to the NFL has been anything but easy for linebacker and 2013 second-round draft pick Jamie Collins. The youngest of five siblings growing up in Meadville, Miss., Collins lost both of his parents when he was six years old and was raised by one of his sisters, who was in her mid 20s.

Collins turned to football as an outlet to help him through the tough times. "It means a lot. It's my living," Collins told *The Boston Herald.* "It kept me on track." Collins' resiliency in dealing with adversity has made a lasting impact on fellow Mississippi native Stevan Ridley, who grew up 30 miles west of Meadville in Natchez, Miss., and got to know Collins through a family friend. "What I've known about him, he really has been a strong person," Ridley told the Herald. "Anybody that's gone through the things that he's gone through and can still find a way to be successful on the football field, you have to be mentally tough. That's what he's kind of done as a teammate here. He's come in here and accepted his role and did a pretty good job as a rookie."

#### COLLINS RECORDS FIRST INT

LB Jamie Collins intercepted a Kyle Orton pass in the win at Buffalo (10/12), marking his first regular-season interception. His first career pick came last year in the AFC Divisional Playoff vs. Indianapolis (1/11/14).



#### EASLEY REGISTERS FIRST INT

2014 first round draft pick Dominique Easley registered his first NFL interception in the fourth quarter off QB Matt Cassel at Minnesota (09/14/14). It was his first interception since high school.



#### **WEARING BRUSCHI'S JERSEY #54**

As a first round draft pick, Dont'a Hightower is used to high expectations. Hightower went to training camp with jersey #45 but was switched to jersey #54 prior to the start of his rookie year in 2012. Former LB Tedy Bruschi wore #54 for 13 seasons

Hightower understands the importance of the number and hopes to live up to its legacy. "I definitely feel honored to be able to wear this number," Hightower said. "I've read that Tedy didn't want it to be retired and he hoped another linebacker would come in and be able to wear this number and be able to play as well. I feel honored. Tedy was a great player, and he means a lot to this organization. I'm definitely proud to be able to wear this number."

#### **HIGHTOWER HAS A CAREER FIRST**

LB Dont'a Hightower registered his first career two-sack game at Minnesota [09/14/14].







#### **FOLLOWING IN BROTHERS' FOOTSTEPS**

Chandler Jones has two brothers, Arthur, a fifth-round NFL Draft selection by the Baltimore Ravens in 2010 (currently with the Indianapolis Colts), who was a Syracuse defensive tackle, and Jon "Bones" Jones, a UFC fighter and the reigning Lightweight Champion.

#### RACKING UP SACKS

Chandler Jones reached a career high with 11% sacks in 2013. He had six sacks as a rookie in 2012 and has 4 % sacks so far in 2014.

#### MOST SACKS IN THE FIRST THREE SEASONS/PATRIOTS HISTORY

<u>Player</u>	Seasons	<u>Sacks</u>
Garin Veris	1985-87	28.0 (10.0,11.0, 7.0)
Andre Tippett	1982-84	27 (0, 8.5, 18.5)
Willie McGinest	1994-96	25 (4.5, 11, 9.5)
Chris Slade	1993-95	22.5 (9.0, 9.5, 4.0)
Chandler Jones	2012-14	22 (6.0, 11.5, 4.5)
Brent Williams	1993-95	20 (7.0, 5.0, 8.0)

## JONES PILED UP SACKS IN 2013

Jones finished the 2013 season with  $11\frac{1}{2}$  sacks on the year. The Patriots have now had a player finish with 10 or more sacks in a season 15 times in team history.

#### **PATRIOTS 10-PLUS SACK SEASONS**

Player	Year
Tony McGee	1977
<b>Bobby Hamilton</b>	1977
Tony McGee	1978
Tony McGee	1979
Andre Tippett	1984
Andre Tippett	1985
Garin Veris	1985
Garin Veris	1986
Andre Tippett	1987
Willie McGinest	1995
Mike Vrabel	2007
Tully Banta-Cain	2009
Mark Anderson	2011
Andre Carter	2011
Chandler Jones	2013
	Tony McGee Bobby Hamilton Tony McGee Tony McGee Andre Tippett Andre Tippett Garin Veris Garin Veris Andre Tippett Willie McGinest Mike Vrabel Tully Banta-Cain Mark Anderson Andre Carter

#### **DEFENSIVE PLAYER OF THE WEEK**

Chandler Jones was named AFC Defensive Player of the Week for his performance in the Patriots' 30-7 victory at Minnesota on Sept. 14, 2014. It is the first time in Jones' career that he has received an AFC Player of the Week honor. He was named AFC Defensive Player of the Month for November last season and NFL Defensive Rookie of the Month in September 2012.

Jones blocked a 48-yard field goal attempt and returned it 58 yards for a touchdown to give New England a 24-7 halftime lead at Minnesota (9/14). He also finished the game with eight total tackles and his fifth career two-sack game.

The last time the Patriots earned an AFC Defensive Player of the Week honor was Week 10 of the 2011 season when Andre Carter tied a team record with four sacks at N.Y. Jets (11/13/11).

#### **JONES ACHIEVES TRIFECTA**

DL Chandler Jones blocked a second-quarter Minnesota 48-yard field goal attempt, recovered the loose ball and returned it 58 yards for a touchdown. It is the fifth blocked field goal returned for a touchdown in Patriots history and the first returned for a touchdown since S Patrick Chung blocked a field goal attempt that was returned 35 yards for a touchdown by DB Kyle Arrington at Miami on Oct. 4, 2010. It is the second field goal block by Jones. He blocked a 39-yard attempt vs. Miami on Oct. 27, 2013. It is Jones' second career touchdown. He recovered an errant shotgun snap squibbed into the end zone at Baltimore on Dec. 22, 2013.

#### MULTIPLE SACKS FOR JONES

Jones finished with his fifth career two-sack game at Minnesota (09/14/14). He had three two-sack games in 2013.



#### THIRD TEAM'S A CHARM

Chris Jones had an early introduction to failure in the NFL. Taken behind 37 other defensive linemen in the 2013 NFL Draft, the defensive tackle was cut by two teams over a span of just 11 days. After selecting him in the sixth round with the 198th overall pick, the Houston Texans cut Jones on Aug. 31. Jones signed with the Tampa Bay Buccaneers on Sept. 1, but lasted only 10 days, as the Buccaneers released him on Sept., 10. Rather than be deterred by these early disappointments, however, Jones maintained a positive outlook when he signed with the Patriots on Sept. 11, and it has paid off in a big way. Thrust into a starting role after key injuries to the defensive line, Jones finished his rookie season with six sacks.

Jones' sudden success may have come as a surprise to some, but not to Dave Clawson, Jones' college coach at Bowling Green. Jones was part of Clawson's first recruiting class and blossomed into an All-American and two-two time captain for the Falcons. "It's hard to talk about Chris without getting a little bit emotional," Clawson told the *The Boston Herald*, "because he was that special of a player and person in our program."

#### JONES SAVES THE DAY; EARNS AFC HONORS

Chris Jones blocked a 58-yard field goal attempt by the Jets on the final play of the game to preserve New England's 27-25 win. It was the first blocked field goal for the Patriots since Chandler Jones blocked a 48-yard try by Minnesota's Blair Walsh earlier this season. He was named AFC Special Teams Player of the Week for his performance in the victory.







#### DOUBLE TROUBLE: DB DEVIN McCOURTY

After being selected by the Patriots in the first round of the 2010 NFL Draft, DB Devin McCourty became part of a select group in league history. McCourty's identical twin brother, Jason, is a cornerback with Tennessee, selected in the sixth round of the 2009 NFL Draft. The two are the 12th set of twins to play in the NFL. Devin redshirted for the 2005 season and therefore was a year behind his brother in eligibility. McCourty is the second twin to suit up for the Patriots, after CB Kato Serwanga was a member of the team from 1998-2000. His twin brother, Wasswa, played for San Francisco and Minnesota from 1999-2001. According to McCourty's mother, the two can only be told apart by tiny scars on their faces left by chickenpox. The McCourty twins are one of two active sets of twins playing in the NFL.

Current Twins Playing in the NFL

Devin (NE) and Jason McCourty (TEN)

Maurkice (PIT) and Mike Pouncey (MIA)

#### McCOURTY GOES LONG

Devin McCourty had a 104-yard kickoff return for a touchdown vs. N.Y. Jets (10/21/12), the second longest kickoff return in team history. Ellis Hobbs has the longest in team history with a 108-yard return for a touchdown at N.Y. Jets on Sept. 9, 2007. He was named AFC Special Teams Player of the Week for his performance.

Longest Kickoff return in Patriots History

 Ellis Hobbs
 108TD at New York Jets [9-9-07]

 Devin McCourty
 104TD vs. New York Jets [10-21-12]

#### IN GOOD COMPANY

Devin McCourty earned Associated Press All-Pro Second Team honors at safety in 2013. He also earned Second Team All-Pro Honors as a rookie in 2010 when he played cornerback. McCourty joins Pro Football Hall of Famers Rod Woodson and Ronnie Lott as the only NFL players to earn All-Pro honors at both safety and cornerback.

#### McCOURTY REGISTERS CAREER LONG

DB Devin McCourty returned a first quarter interception 60 yards to the Minnesota [09/14/14] 1-yard line to set up a Patriots touchdown. It is the longest interception return of his career. He had a 50-yard return as a rookie in 2010 at Detroit [11/25] on Thanksgiving Day.



#### A NOSE FOR THE FOOTBALL

Ninkovich has more opponent fumble recoveries [13] over the last five seasons [2010-2014] than any other NFL player. J.J. Watt are second during that time with 11 opponent fumble recoveries.



#### CAREER DAY IN BUFFALO

Ninkovich finished with a three-sack game for the first time in his career in the win at Buffalo (10/12), to add to two two-sack performances vs. Miami (1/2/11) and at Carolina (11/18/13).

#### WHERE DID HE COME FROM?

Rob Ninkovich's journey to the Patriots was not easy. He entered the league as a fifth-round pick by the Saints in 2006 and was waived four times by New Orleans and Miami before landing in New England on Aug. 2, 2009. He spent the 2009 offseason trying to make the New Orleans team as a long snapper. Before coming to the Patriots, he had appeared in just eight games over three seasons. He doubled that total in his first year in New England, appearing in 15 games in 2009 and his role on the team has grown since, earning a starting role at linebacker in 2010 and 2011 before moving to a starting role on the defensive line in 2011.

#### **CRAZY EIGHTS**

Ninkovich tied a career-high with eight sacks in 2013. He also had eight sacks in 2012. Ninkovich is the first Patriots player with back-to-back seasons with at least eight sacks since Willie McGinest in 1995 [11] and 1996 [9.5]. He is the only player to accomplish the feat during Belichick's tenure as head coach in New England. He is leading the team with six sacks in 2014.

#### NINKOVICH SCORED AS A TE IN COLLEGE

Ninkovich played some at tight end in college at Purdue and caught two touchdown passes with a 2-yard touchdown pass from Buffalo QB Kyle Orton and a 1-yard touchdown pass from former New York Giants and Indianapolis QB Curtis Painter.







#### **HOMETOWN PATRIOTS CONNECTION**

Darrelle Revis and former Patriots CB Ty Law are close friends, having both grown up in Aliquippa, Pa., Revis considers Law a close family friend. He sees Law as somewhat of an adviser.

"Ty has been a mentor through my whole life. He's a very close friend to my family. I talk to Ty all the time – about life and football. I'm just happy he's on my side and I can bounce questions off of him and ask him certain things because he has a lot of experience. Ty's always there in my corner to help me whether it's football or life. I thank Ty for that."

#### **LEAGUE LEADER**

Darrelle Revis leads the NFL in passes defensed since entering the league in 2007.

RANK	PLAYER	PD
1	Darrelle Revis	123
2	Tramon Williams	112
3	Dominique Rodgers-Cromartie	107
4	DeAngelo Hall	105

#### **GAME CHANGER**

Darrelle Revis has 23 career regular-season interceptions - four of which have either sealed a win or led to a game-winning score.

#### **GAME SAVING INTERCEPTIONS**

9	<b>/7</b>	/08	at Miami	W	20-14

The Dolphins were driving deep into Jets territory late in the fourth quarter when Revis intercepted Miami QB Chad Pennington in the end zone with :10 left to secure the win.

#### 12/3/09 at Buffalo W 19-13

The Bills had possession down by six points with 2:32 left when Revis picked off Bills QB Ryan Fitzpatrick on a deep pass intended for WR Terrell Owens. New York ran out the clock with four kneel downs.

#### 9/11/11 Dallas W 27-24

With the score tied at 24 with under one minute in the fourth quarter, Revis intercepted a Tony Romo pass intended for Dez Bryant and returned the pick 20 yards into Dallas territory to set up the game-winning field goal.

#### 11/11/13 vs. Miami W 22-19

With 1:44 remaining, Dolphins QB Ryan Tannehill threw a deep pass intended for WR Mike Wallace that was picked off by Revis in Buccaneers territory. Tampa Bay took possession and ran out the clock for the victory.

# DB LOGAN RYAN AND DB DURON HARMON

#### **CLASSMATES REUNITE IN NEW ENGLAND**

Defensive backs Logan Ryan and Duron Harmon are used to working together. Ryan and Harmon began their college football careers together as members of the same recruiting class at Rutgers University and developed a close friendship during their four years in Piscataway, N.J. As fate would have it, Ryan and Harmon would begin their NFL journeys together as well when the Patriots selected the two defensive backs just eight picks apart in the third round of the 2013 NFL Draft.

Reunited once again, the former Scarlet Knights are excited and eager to make their mark, just as they did at Rutgers. "We talked before the draft and said how good it would be to play on the same team again, and for it to happen again, it's exciting and it's a blessing," Harmon told *The Boston Globe.* "It's great [we're contributing], because at the end of the day you want to play, and to contribute to a team like this, it's fun."

#### RYAN'S FIRST PICK FOR SIX

Ryan returned his first NFL interception 79 yards for a touchdown N.Y. Jets on Oct. 20, 2013. The last Patriots player to return their first career interception for a touchdown was Kyle Arrington in 2010. The last rookie Patriots player to return their first career interception for a touchdown was James Sanders in 2005:

#### PATRIOTS PLAYERS TO RETURN THEIR FIRST CAREER INT FOR A TD

Player	INT TD Y
Logan Ryan	<mark>79</mark>
Gary Guyton	59
Kyle Arrington	36
James Sanders	39
Asante Samuel	55
Andy Katzenmoyer	59
Willie McGinest	46
Chris Singleton	82
John Charles	35
Jim Hunt	78
Don Webb	27
	Logan Ryan Gary Guyton Kyle Arrington James Sanders Asante Samuel Andy Katzenmoyer Willie McGinest Chris Singleton John Charles Jim Hunt

#### **RYAN RETURNS... TO SCHOOL**

When Logan Ryan decided to leave Rutgers and enter the NFL Draft after his redshirt junior season in 2012, he made a promise to his parents that after his rookie year, he would return to school and earn his degree.

Ryan kept his promise and graduated in the spring of 2014 with a degree in labor relations and a minor in psychology.

"I committed to Rutgers, not only as a football player, but as a student, so I was going to make sure I finished that end too," Ryan told NJ.com.

"It's a big accomplishment in my life. I held my word to my parents and stuck with it and I'm fortunate. It took a lot of work, but I was able to go back and finish and walk in graduation."





#### FIRST NFL SACK RESULTS IN TURNOVER

Ryan forced a fumble on his first NFL sack vs. Miami (10/27/13), a week after returning his first career interception for a touchdown. Ryan strip-sacked Ryan Tannehill, forcing a fumble recovered by Rob Ninkovich that led in to a touchdown. The play marked the second time in as many weeks that a Ryan turnover led to Patriots points.



#### **REASONS FOR TEAM SUCCESS**

Patriots Pro Bowl DL Vince Wilfork, who has served as a defensive captain for the Patriots for seven straight seasons, says the team's continued success is a result of the entire organization working towards one common goal:

"The Patriots are all about team, family and smart football players. They try to get good people here from coaches to guys who work in the front office to guys who put on this uniform. I think everybody has to have one goal in mind, and that's to be together. When you get an organization together that is seeking one goal, you can be pretty successful."

#### SEALED WITH A PICK

Vince Wilfork notched his third career interception (second vs. Oakland on Sept. 21) when he snared a pass that had been deflected in the final minute of the game. The play came with the Raiders having gained a first-and-goal and with Oakland trailing by seven points. Wilfork's last interception was also against Oakland, coming in a 31-19 New England victory in Oakland on Oct. 2, 2011.

#### THIRD TIME'S A CHARM

Vince Wilfork became the franchise's all-time leader in interceptions by a defensive lineman following his INT vs. Oakland. Wilfork became the first Patriots defensive lineman to have three interceptions.

#### PATRIOTS RECORD BOOK / MOST INTERCEPTIONS BY A DEFENSIVE LINEMAN

Player	Yrs	Int	Yds
Vince Wilfork	2004-2014	3	48
Anthony Pleasant	2001-2003	2	0
Richard Seymour	2001-2008	2	6
Henry Thomas	1997-2000	2	40







#### **NFL POINTS LEADER IN 2013**

Stephen Gostkowski finished first in the NFL in 2013 with 158 total points, a single-season career-high and a Patriots team record. His previous best was 153 points in 2012. Gostkowski surpassed the 155 total points scored by Gino Cappelletti in 1964. He has 120 points in 2014 and is on pace to finish with 160 total points.



#### Patriots Record for Most Points in a Season

#### 158 Stephen Gostkowski, 2013

155 Gino Cappelletti, 1964 (includes 7 TDs)

153 Stephen Gostkowski, 2012

148 Stephen Gostkowski, 2008

Gino Cappelletti, 1961 147

143 Stephen Gostkowski, 2011

#### NFL Record for Most Points by a Kicker

166 David Akers (SF) in 2011

164 Gary Anderson (MIN) in 1998

163 Jeff Wilkins (STL in 2003

161 Mark Moseley (WAS) in 1983

158 Stephen Gostkowski (NE) in 2013

157 Mike Vanderjagt (Indianapolis) in 2003

Stephen Gostkowski (NE) in 2012

#### THREE-TIME LEAGUE LEADER

Gostkowski led the NFL with 158 total points in 2013, 153 points in 2012 and 148 points in 2008. He is one of six players to lead the NFL in scoring for at least three seasons. He enters this week second int he NFL wth 120 points. in 2014

#### NFL Record for Most Seasons Leading the League in Scoring

5 Don Hutson Green Bay (1940-44)

5 Gino Cappelletti Patriots (1961, 1963-66)

#### 3 Stephen Gostkowski (2008, 2012, 2013)

- 3 Earl Clark, Portsmouth (1932), Detroit (1935-36)
- 3 Pat Harder, Chicago Cardinals (1947-49)
- 3 Paul Hornung, Green Bay (1959-61)

#### GOSTKOWSKI BREAKS HIS OWN TEAM RECORD

Gostkowski tied for the NFL lead with Baltimore's Justin Tucker with 38 field goals in 2013, breaking his own franchise record for most field goals in a season. He originally set the franchise record with 36 field goals in 2008. Gostkowski has kicked 26 field goals in 2014 and is on pace to finish with 35 field goals. MOST FIELD GOALS MADE IN A SEASON/PATRIOTS

Player	Field Goals	Year
Stephen Gostkowski	38	2013
Stephen Gostkowski	36	2008
Tony Franklin	32	1986
Adam Vinatieri	31	2004
Adam Vinatieri	31	1998

#### ON THE MARK IN 2013

Gostkowski made 38-of-41 field goal attempts for a 92.7 field goal percentage in 2013, the second-best percentage for a single season in team history. Gostkowski is 26-of-28 in 2014 for a 92.8 percentage, which would be the second best in team history.

#### PATRIOTS BEST FIELD GOAL PCT./SEASON

(Minimum 30 Attempts)		
Years	FGM	FC
0004	0.4	0.

<u>Player</u>	Years	FGM	FGA	Pct.
Adam Vinatieri	2004	31	33	.939
Stephen Gostkowski	2013	38	41	.927
Stephen Gostkowski	2008	36	40	.900
Adam Vinatieri	2002	27	30	.900

#### FIFTH-MOST FGS IN A SEASON

#### MOST FIELD GOALS MADE IN A SEASON/NFL

Player	Field Goals	Year
David Akers (San Francisco)	44	2011
Neil Rackers (Arizona)	40	2005
Olindo Mare (Miami)	39	1999
Jeff Wilkins (St. Louis)	39	2003
Stephen Gostkowski (Patriots)	38	2013
Justin Tucker (Baltimore)	38	2013

#### **EVEN STEPHEN**

Since joining the Patriots as a fourth-round draft choice in 2006, Gostkowski has connected on 86.3 percent of his regular-season field goal attempts, the best field goal percentage in Patriots history.

#### PATRIOTS ALL-TIME LEADERS / FIELD GOAL PCT.

#### (Minimum 50 Attempts)

<u>Player</u>	Years	FGM	FGA	Pct.
Stephen Gostkowski	2006-14	234	271	.863
Adam Vinatieri	1996-05	263	321	.819
Matt Bahr	1993-95	55	72	.764

#### THIRD PATRIOT TO REACH 1,000

Gostkowski became the third Patriots player to reach 1,000 points when he reached the milestone at Baltimore on Dec. 22, 2013. He enters this week in second in Patriits histiory with 1,143 total points.

#### MOST POINTS/ PATRIOTS HISTORY

<u>Player</u>	Points 2 4 1
Adam Vinatieri (1996-05)	1,158
Stephen Gostkowski (2006-14)	1,143
Gino Cappelletti (1960-70)	1,130
John Smith (1974-83)	692

#### 1.000-POINT BENCHMARK

Stephen Gostkowski (1,143) reached the 1,000 point mark in only his 119th career game. He is the only kicker in NFL history to reach 1,000 career points in less than 120 career games played.

#### KICKERS TO REACH 1.000 POINTS IN FEWEST GAMES:

RICKERS TO REACT 1,000 POINTS IN PEVILST		
Player	Points	Games
Stephen Gostkowski	1,009	119
Mike Vanderjagt	1,004	126
Jason Elam	1,003	132
Ryan Longwell	1,002	136
Jan Stenerud	1.002	136



#### ON THE MARK

Stephen Gostkowski's 86.3 field goal percentage is fourth-best among NFL kickers all-time

Player	Years	FGM	FGA	Pct.
Dan Bailey	2011-14	108	120	90.0
Steven Hauschka	2008-14	125	144	86.8
Mike Vanderjagt	1998-06	230	266	86.5
Stephen Gostkowski	2006-14	234	271	86.3
Nate Kaeding	2004-12	181	210	86.2
Shayne Graham	2001-14	264	307	86.0
Rob Bironas	2005-13	239	279	85.7
Robbie Gould	2005-14	243	284	85.6
Matt Bryant	2002-14	279	327	85.3
Connor Bath	2008-14	106	125	84.8

#### **MOST 50-YARD FIELD GOALS IN TEAM HISTORY**

Gostkowski is 13-of-17 from 50 yards or more as a member of the Patriots and has the most 50-yard field goals in New England history.

#### PATRIOTS RECORD FOR MOST 50 YARD FIELD GOALS

Player	Years	FGM	FGA	Pct.
Stephen Gostkov	vski 2006-14	13	17	76.5
Adam Vinatieri	1996-2005	8	17	47.1
Tony Franklin	1984-87	3	6	50.0

#### TWO FROM 50-PLUS

Gostkowski drilled a 51-yard field goal and a 53-yarder vs. Arizona (9/16/12) and connected on two 53-yard field goals at Houston on [12/1/13]. He is the first Patriots player to have two 50-yard field goals in the same game.

#### **GOSTKOWSKI KICKS CAREER-LONG FG**

Gostkowski connected on a career-long 54-yard field goal vs. New Orleans (10/13/13). His previous long was a 53-yard field goal, which he has done six times - at Buffalo (10/12/14), vs. Tampa Bay (9/22/13), vs. Arizona (9/16/12), at Denver (10/11/09) and twice at Houston (12/01/13).

#### MOST 50-YARD FGS IN A SEASON

Gostkowski was 5-of-6 on 50 yard field goals in 2013, the most by a Patriots player in a single season. Matt Bahr (2 in 1995), Greg Davis (2 in 1989), Tony Franklin (2 in 1985), Adam Vinatieri (2 in 1998) and Gostkowski (2 in 2009 and 2012) had two in a season. The NFL record for most successful 50-yard field goals in a season is 10 by Blair Walsh in 2012 with Minnesota.

#### 200 FIELD GOAL PLATEAU

Stephen Gostkowski's 50-yard field goal in the fourth quarter vs. Cleveland [12/8/13] was his 200th field goal for the Patriots, joining Adam Vinatieri (262) as the only players in Patriots history with 200 or more field goals. Gostkowski now has 234 career field goals.

#### AFC SPECIAL TEAMS PLAYER OF THE MONTH

Gostkowski was named AFC Special Teams Player of the Month for October by the National Football League in 2013. It is the second time in his career that he has received the AFC Special Teams Player of the Month honor, including October 2008. Gostkowski was a perfect 9-of-9 on field goal attempts in the month of October, including a career-long of 54 yarder in the 30-27 win vs. New Orleans [10/13/13] He totaled 36 of the Patriots' 90 points for the month.

#### **GOSTKOWSKI EXTENDS TEAM MARK**

Gostkowski has now scored at least one point in 119 games, a franchise record. He broke a tie with Adam Vinatieri and John Smith for the all-time lead with 102 consecutive games scoring in the win vs. Denver on Nov. 24, 2013.

Patriots Record for Most Consecutive Games Scored

#### 119 Stephen Gostkowski (12/17/06- present) 101 Adam Vinatieri (11/24/96-12/29/02) 101 John Smith (09/28/75-10/02/80)

## GOSTKOWSKI GAME WINNERS

Gostkowski has four career regular-season game-winning kicks and one in the playoffs.

#### GOSTKOWSKI'S CAREER GAME-WINNING FIELD GOALS

TIME LEFT	DISTANCE	FINAL SCORE	OPP	DATE
3:12 4th	53	34-31	HOU	12/01/2013
1:56, OT	31	34-31	DEN	11/24/2013
0:05, 4th	35	23-21	BUF	09/08/2013
1:56, OT	35	23-20	BAL	10/17/2010
1:10, 4th	31	24-21	SD	01/14/2007*
*Postseason				

#### KICKING A CAREER HIGH

Stephen Gostkowski made five field goals vs. Cincinnati [10/5/14], setting a new career high for most field goals in a game. His previous career high was four field goals, achieved on Sept. 16, 2012, vs. Arizona. Gostkowski's five field goals tie the second highest single-game total in Patriots history, trailing only Gino Cappelletti's six successful field goals on Oct. 4, 1964. The last time a Patriots player had five field goals in a game was on Nov.14, 2004, when Adam Vinatieri had five field goals vs. Buffalo.

#### CONSECUTIVE EXTRA POINTS

Stephen Gostkowski is second in NFL history for most consecutive extra points made

Most Consecutive (Kicking) Points After Touchdown

422 Matt Stover, Baltimore, 1996-2008; Indianapolis, 2009 402 Stephen Gostkowski, New England, 2006-present 371 Jason Elam, Denver, 1993-2002 371 Jeff Wilkins, St. Louis, 1999-2007

Jay Feely, Atlanta, 2002-04; N.Y. Giants, 2005-06; Miami, 2007; 359

N.Y. Jets. 2008-09: Arizona. 2010-2013







Since 2003, the Patriots are one of only three teams (San Diego and Kansas City) to average more than one rushing touchdown per game, with 208 scores in 188 games. The ground game kept up its torrid pace in 2013, finishing first in the AFC with 19 rushing touchdowns in 16 games.

## **RUSHING TOUCHDOWNS SINCE 2003**

(REGULAR SEASON)

208
195
189
183
176
176
172

#### **ANNUAL ACHIEVEMENT**

The Patriots won more than half of their games for the 14th straight year after improving to a 9-2 record with the win vs. Detroit on Nov. 23. They are the first team to win more than half of their games in 14 straight seasons since free agency began in 1993.

#### MOST CONSECUTIVE WINNING SEASONS (since 1970 merger)

San Francisco (1983-98)	16
Dallas (1970-85)	16
New England (2001-14)	14
Oakland (1970-80)	11

#### MOST CONSECUTIVE WINNING SEASONS ALL-TIME

Dallas (1966-85)	20
San Francisco (1983-98)	16
Oakland (1965-80)	16
Chicago (1930-44)	15
New England (2001-14)	14
Green Bay (1934-47)	14
Cleveland (1957-69)	13

#### TO THE NINES

The Patriots are the only team in the NFL to have recorded nine or more wins in each of the last 14 seasons.

#### MOST SEASONS OF 9+ WINS SINCE 2001

New England	14
Indianapolis	11
Green Bay	10
Philadelphia	10
Baltimore	9
Pittsburgh	9

#### **PATRIOTS WIN 10 AGAIN**

New England has reached at least 10 regular-season wins for 11 consecutive seasons, joining San Francisco (16) as the only teams to accomplish the feat.

Team	Years	Consecutive Seasons with 10+ Wins
San Francisco	1983-19	98 16
New England	2003-pre	esent 11
Indianapolis	2002-20	10 9

The Patriots lead the NFL with a +168 turnover margin since the 1994 season.

#### **NFL TURNOVER MARGIN SINCE 1994**

Rank	Team	Turnover Margin
1.	New England	+168
2.	Kansas City	+93
3.	Green Bay	+89

#### WHAT'S THE POINT?

During the past 14 seasons, the Patriots defense has always ranked higher in points allowed than in yards allowed except for 2007 when both ranked fourth.

	Avg. Points Allowed	Avg. Yds Allowed
2014	21.0 (13)	360.9 (19)
2013	21.1 (10)	373.1 (26)
2012	20.7 (9t)	373.3 (25)
2011	21.4 (15)	411.1 (31)
2010	19.6 (8)	365.5 (25)
2009	17.8 (5)	320.2 (11)
2008	19.3 (8)	309.0 (10)
2007	17.1 (4)	288.3 (4)
2006	14.8 (2)	294.4 (6)
2005	21.1 (17)	330.2 (26)
2004	16.3 (2t)	310.6 (9)
2003	14.9 (1)	291.6 (7)
2002	21.6 (17)	336.1 (23)
2001	17.0 (6)	334.5 (24)
2000	21.1 (17)	334.6 (20)

#### NFL'S ROAD WARRIORS

Since the start of the 2000 season, the Patriots have the best regular-season road record.

RECORD	PCT.
76-42	.644
73-44-1	.623
71-46	.607
67-51	.568
	<b>76-42</b> 73-44-1 71-46

#### **DIVISIONAL DOMINANCE I**

The Patriots have the highest winning percentage vs. division opponents from November until the end of the season since 2002.

<u>Team</u>	W	L	T	Pct.
New England	32	8	0	.800
Indianapolis	34	10	0	.773
San Diego	32	11	0	.744
Pittsburgh	34	14	0	.708
Green Bay	34	14	1	.704



# REFERENCE

The New England Patriots own a 65-18 (.783) record in regular season AFC East games since the beginning of the 2001 season, compiling the best intra-division record of any team in the NFL.

#### NFL'S TOP DIVISIONAL RECORDS SINCE 2001

<u>Team</u>	W	L	T	Pct.
New England Patriots	65	18	0	.783
Indianapolis Colts	61	23	0	.726
Green Bay Packers	60	24	1	.712
Pittsburgh Steelers	59	27	0	.686

#### **AFC EAST DIVISIONAL RECORDS SINCE 2001**

<u>Team</u>	W	L	T	Pct.	Div. Titles	Years Years
New England	65	18	0	.783	11	2001, 03-07, 09-13
New York Jets	39	44	0	.470	1	2002
Miami	35	48	0	.421	1	2008
Buffalo	29	56	0	.341	0	_

NOTES: The Indianapolis Colts were members of the AFC East in 2001 and compiled a 3-5 divisional record that season. In 2002, the Patriots and Jets both finished with a 9-7 overall record and a 4-2 divisional record, but the Jets claimed the division title by virtue of having a better record against common opponents. In 2008, the Patriots and Dolphins both finished with an 11-5 overall record and a 4-2 divisional record, but Miami qualified for the playoffs due to a better conference record (8-4 to 7-5).

#### STRONG IN THE SECOND HALF

Since 2001, the Patriots have done a remarkable job of finishing the season strong, compiling an NFL-best 80-21 (.792) record in games on or after Thanksqiving.

#### PATRIOTS BEFORE AND AFTER THANKSGIVING SINCE 2001

Season	Pre-Thanksgiving	Post-Thanksgiving	Overall
2001	5-5 (.500)	9-0 (1.000)	14-5*
2002	6-5 (.545)	3-2 (.600)^	9-7
2003	9-2 (818)	8-0 (1.000)	17-2*
2004	9-1 (.900)	8-1 (.889)	17-2*
2005	6-4 (.600)	5-3 (.625)	11-7*
2006	7-3 (.700)	7-2 (.777)	14-5*
2007	10-0 (1.000)	8-1 (.889)	18-1*
2008	7-4 (.636)	4-1 (.800)	11-5
2009	7-3 (.700)	3-4 (.429)	10-7*
2010	8-2 (.800)	6-1 (.857)^	14-3*
2011	7-3 (.700)	8-1 (.889)	15-4*
2012	7-3 (.700)	6-2 (.750)^	13-5*
2013	8-3 (.727)	5-2 (.833)	13-5*
2014	9-2 ([.818]	0-1	????? <u>?</u>
Totals	105-40 (.724)	80-21 (.792)	176-59

<sup>\*-</sup>Includes playoffs ^Includes games played on Thanksgiving

## BEST RECORDS IN GAMES PLAYED ON OR AFTER THANKSGIVING SINCE 2001

#### (Includes regular-season and playoff games)

W	L	T	Pct.
80	21	0	.792
63	31	0	.670
54	31	0	.635
58	35	0	.624
58	35	0	.624
	<b>80</b> 63 54 58	80 21 63 31 54 31 58 35	80         21         0           63         31         0           54         31         0           58         35         0

Since their state-of-the-art facility opened at the beginning of the 2002 season, the Patriots own the NFL's best record at home overall. The Patriots own an overall record of 87-15 (.853) at Gillette Stadium in regular season games and a 98-18 (.845) record including playoffs.

#### **BEST HOME RECORDS SINCE 2002**

		(including playoffs)			
<u>Team</u>	W	L	T	Pct.	
New England	98	18	0	.845	
Indianapolis	84	29	0	.743	
Baltimore	79	27	0	.745	
Pittsburgh	78	31	1	.716	
Seattle	78	32	0	.709	
Green Bay	75	34	1	.686	
Denver	72	36	0	.667	
San Diego	70	37	0	.654	
Philadelphia	67	44	0	.604	

#### SHARP AT GILLETTE

The Patriots concluded a 20-game home winning streak with a 24-20 loss to the New York Giants on Nov. 6, 2011. It was the longest home win streak in team history. The Patriots own an overall record of 87-15 (.853) at Gillette Stadium in regular season games. The NFL record for most consecutive home victories is 27, achieved by Miami from 1971-74.

#### HIGHEST HOME WINNING PCT. SINCE 1970 (MINIMUM 25 GAMES):

<u>Team</u>	Stadium	W-L-T	WIN PCT.
New England	Gillette Stadium	87-15-0	.853
Miami	Orange Bowl	101-22-1	.819
Minnesota	Metropolitan Stadium	64-23-1	.733
LA Rams	Memorial Coliseum	53-20-2	.726
Pittsburgh	Heinz Field	79-30-1	.723

#### LONGEST HOME WINNING STREAK/PATRIOTS HISTORY (REG. SEASON)

Streak	First Win	Last Win
20	Dec. 12, 2008	Oct. 16, 2011
18	Dec. 29, 2002	Sept. 8, 2005
15	Dec. 30, 2012	Present
12	Nov. 26, 2006	Sept. 7, 2008
10	Sept. 18, 1976	Oct. 30, 1977







The Patriots offense finished seventh in the NFL with 384.5 yards per game in 2013. The Patriots offense has finished in the top 10 for seven straight seasons. Since the 1970 merger, the Patriots offense has finished in the top 10 a total of 17 times, including eight times under Bill Belichick.

Year	Rank
2014	6 (380.4)
2013	7 (384.5)
2012	1 (427.9)
2011	2 (428.0)
2010	8 (363.8)
2009	3 (397.3)
2008	5 (365.4)
2007	1 (411.3)

#### **TOP OFFENSE**

The Patriots have finished in the top-10 in offense for seven straight seasons (2007-13), second only to the eight straight by New Orleans (2006-13). The last team to finish in the top-10 for nine straight seasons was Indianapolis (1999-2007).

The NFL record for the most consecutive seasons finishing in the top-10 in offense since the merger in 1970 is the San Francisco 49ers with 15 (1982-96).

#### **MODEL OF CONSISTENCY**

The Patriots have 29 winning seasons since the 1970 merger.

MOST WINNING SEASONS SINCE THE 1970 MERGER

IVICO	VVIIIAIIAIIAC
1. Pittsburgh	31
2. New England	l 29
2. Dallas	29
2. Miami	29
<ol><li>Minnesota</li></ol>	27
5. Denver	27
6. San Francisco	26

The Patriots finished seventh in the NFL with 6,152 total yards in 2013. It is the fifth time in team history and third straight season that the Patriots reached 6,000 yards in a season. The Patriots offense has 4,565 yards in 2014 and is on pace to for 6,087 total tards.

#### Patriots Most Total Net Yards/Season

6,848 in 2011 6,846 in 2012 6,580 in 2007 6,357 in 2009 **6,152 in 2013** 

## A COMEBACK FOR THE AGES

The Patriots came back from a 24-point deficit to defeat the Broncos, 34-31, in overtime in a Sunday Night Football matchup on Nov. 24, 2013, marking the largest comeback win in team history, after trailing 24-0 at halftime.

New England's previous best comeback win was from a 23-0 deficit to win, 38-23, vs. Seattle (9/16/84). The Patriots also came back from 22 points down to win at the New York Giants, 23-22 (12/21/96). The Patriots have come from 21 points down to win four times, most recently vs. Buffalo (1/1/12).





# PATRIOTS In The Playoffs

New England has qualified for the playoffs 21 times in its 54-year history. The Patriots have earned 15 of those playoff berths in the 20 seasons since Robert Kraft purchased the team in 1994. New England has won 13 AFC East crowns under Kraft's leadership. The franchise has 16 division crowns overall (15 AFC East crowns) and has qualified as a Wild Card team on four occasions (1998, 1994, 1985 and 1976). The Patriots also qualified for the playoffs in 1982 as part of a 16-team tournament following a players' strike.



#### PATRIOTS PLAYOFF TRENDS

Patriots Playoff Trends (Since NFL Merger in 1970)

All Time (24-17)
vs. AFC
vs. NFC
Home
Away
Leading at Halftime
Trailing at Halftime
Tied at Halftime
Leading After 3 Quarters
Tied After 3 Quarters 2-0
Trailing After 3 Quarters
Decided by 7 Points or Less
Decided By 3 Points or Less
When Scoring First
When Not Scoring First 6-10
Positive Turnover Ratio
Even Turnover Ratio
Negative Turnover Ratio
Winning or Even Penalty Ratio
Losing Penalty Ratio
With a 100-Yard Rusher 8-0
Without a 100-Yard Rusher 16-17
With a 100-Yard Receiver
Without a 100-Yard Receiver 14-12
When Allowing a 100-Yard Rusher 2-5
When Not Allowing a 100-Yard Rusher 22-12
When Allowing a 100-Yard Receiver 6-8
When Not Allowing a 100-Yard Receiver 18-9
With a 300-Yard Passer 4-2
Without a 300-Yard Passer 20-15
Allowing a 300-Yard (net) Passer 6-2
Not Allowing a 300-Yard (net) Passer 18-15

#### **ANNUAL ACHIEVEMENTS**

The Patriots won more than half of their games for the 14th straight year after improving to a 9-2 record with the win vs. Detroit on Nov. 23. They are the first team to win more than half of their games in 14 straight seasons since free agency began in 1993.

The Patriots are the third team to win more than half of their games in 14 straight seasons since the 1970 AFL-NFL merger, joining the 49ers (16 straight from 1983-1998) and the Cowboys (16 straight from 1970-85).

The Patriots have now won nine or more games in 18 of the 21 seasons Robert Kraft has owned the team.

M	OST CONSECUTIVE WINNING SEASONS	(Since 1970 merg	er)
	San Francisco 49ers (1983-98)	16	100
	Dallas (1970-85)	16	
	New England (2001-14)		
	Oakland (1970-80)		
		P. S. S. S. S. S. S. S. S. S. T. T. P. J. T.	

#### **MOST 9-WIN SEASONS SINCE 2001**

The Patriots are the only team in the NFL to have recorded nine or more wins in each of the last 14 seasons.

#### **MOST SEASONS OF 9+ WINS SINCE 2001**

New Englan	d.												.14
Indianapolis													.11
Green Bay .													.10
Philadelphia													.10
Baltimore													. 9
Pittsburgh .													. 9

#### PATRIOTS WIN 10+ FOR THE 11th STRAIGHT YEAR

New England reached at least 10 regular-season wins for the 11th consecutive season in 2013. San Francisco (16) is the only other team to accomplish the feat.

#### MOST SEASONS OF 10+ WINS SINCE 2001

Team	Years	Consecutive Sea	sons With	10+ Wins
San Francisco	1983-19	98	16	
New England	2003-13		11	

## PATRIOTS NEAR THE TOP WITH 28 WINNING SEASONS SINCE THE NFL MERGER

The Patriots have 29 winning seasons since the 1970 merger.

#### MOST WINNING SEASONS THE 1970 MERGER

Pittsburgh	31
New England	29
Dallas	29
Miami	29
Minnesota	27
Denver	27
San Francisco	26

#### PATRIOTS EARN THE TWO SEED IN AFC

With the New England Patriots' 34-20 victory over Buffalo (12/29/13) in the 2013 season finale, the Patriots earned the number two seed in the AFC playoff field. The Patriots have advanced to the Super Bowl in four of the six seasons (1978, 1996, 2001, 2004, 2011 and 2013) that they have earned the two seed, winning in two (2001 and 2004) of those three appearances.

#### NFL MARK FOR MOST FIRST-ROUND BYES

The Patriots earned a first-round bye in the 2013 NFL playoffs and lead the NFL with nine first-round byes since the current NFL playoff format was instituted in 1990. The Patriots earned a first-round bye for the fourth consecutive season, becoming the third NFL team to record four straight byes and the first AFC team to do so, joining Dallas and San Francisco, who did so from 1992 through 1995.

## MOST SEASONS EARNING A BYE SINCE 12-TEAM PLAYOFF FORMAT IN 1990

New England	9
Pittsburgh	8
San Francisco	8
Denver	6

#### PATRIOTS EARNED ANOTHER BYE

The Patriots secured a first round playoff bye for the eighth time since 2001—a quantity unmatched by any team in the NFL in the last 13 years. During that time, the Chicago Bears and Pittsburgh Steelers have locked up a bye four times and the Indianapolis Colts and Philadelphia Eagles have earned a first-round pass three times.

#### MOST SEASONS FARNING A RYF SINCE 2001

IVIOS	<b>(</b> )	u	-	~	J	u	1,4	-	d.		v	"	u	ш,	•	7	-	-	"	-		711	V	u	-	
New Englan	d.																									.8
Chicago																										
Pittsburgh .																										
Atlanta			19		6	٦	Ø	H	F			8	ì,	19	å	ě	S	9	1	ē	i	8	7	Ĺ	Ÿ	3
Indianapolis																										
Philadelphia	ķ.	1	8		S.	3	6	Ø,	B	H	6	90	9	1	E.	8			ď,	N	3		þ	S	39	3





The Patriots Football Network (PFN) is the full portfolio of media offerings from the three-time Super Bowl Champion New England Patriots. PFN provides Patriots content produced both in-house and with media partners spanning print, television, radio and the Internet.

#### PATRIOTS ALL ACCESS

The Emmy-Award winning "Patriots All Access" airs weekly throughout the season on WBZ, Channel 4 in Boston and regional affiliates. Patriots All Access features exclusive, behind-the-scenes access and in-depth weekly features on Patriots players and personnel. Hosted by WBZ's Steve Burton, the show features weekly sit-downs with Coach Bill Belichick, including the popular "Belestrator" segment where the coach breaks down upcoming opponents.

Patriots All-Access airs Fridays from 7:00 - 8:00 p.m. on WBZ-TV and Sunday from 9:00 a.m. - 10:00 a.m. on TV 38 - Boston, MA; WWLP in Springfield, MA; WCAX in Burlington, VT; WVII in Bangor, ME; WMTW in Portland, ME; WCTX in Hartford, CT and WPRI in Providence, RI. Check your local listings for airtime.



#### TOTALLY PATRIOTS



Totally Patriots is a unique, one of a kind Patriots show aimed for the next generation of Patriots fans. This weekly, youth oriented football show allows school aged fans unprecedented access to their favorite players, enabling them to ask questions in a relaxed, informal setting. It airs on TV-38 on Saturday at morning 10 a.m.

#### PATRIOTS TODAY AND PATRIOTS THIS WEEK

PATRIOTS TODAY: Available daily at Patriots.com.

PATRIOTS THIS WEEK: Saturdays 10:30 p.m. on Comcast Sports Net.

Patriots Today gives fans a daily, in-depth look at the club that is unmatched by any other outlet. Hosted by Jackie Brittain with daily reports from Brian Lowe and twice-weekly analysis from PFW's Paul Perillo. Patriots Today produces multiple segments each day during the season, with upwards of 45 minutes of up-tothe minute Patriots news, information and analysis throughout the day. Patriots Today is the only place fans can watch complete broadcasts of full-length press conferences on a daily basis, plus daily locker room uncut segments. Every Saturday at 10:30 p.m. on Comcast Sports Net, Scott Zolak will bring you Patriots This Week, providing a thorough recap of each week's developments.

#### PATRIOTS.COM

#### NEWS

Patriots.com features daily updates and exclusive content from the writers of Patriots Football Weekly, offering everything from breaking news to player features and the popular "Ask PFW" postings.

#### VIDEO

The first professional sports team website to offer streaming video provides Patriots fans with a variety of exclusive video content. Visitors can choose their channel and watch exclusive video from news to cheerleaders. Patriots.com also features video of every Patriots press conference, including postgame press conferences and Coach Belichick's weekday media updates.

#### **AUDIO**

Patriots Web Radio programming is available exclusively on Patriots.com beginning at noon each day, Monday through Friday. Kicking off the programming lineup is PFW In Progress, a daily online program that features candid commentary from the writers of Patriots Football Weekly. Following PFW In Progress is Patriots Playbook, hosted by John Rooke, featuring items from around the NFL. Fantasy Football Champs and Football Nation round out the Patriots.com radio lineup. Patriots.com also offers streaming audio of every Patriots press conference, as well as archives of Patriots.com Radio shows and exclusive podcasts.

WEEl Sports Radio broadcasts Patriots Monday each week, offering fans unique insight and analysis from Coach Belichick and Tom Brady in addition to other Patriots players. WEEI will broadcast Patriots Monday live from Gillette Stadium each Monday, kicking off with Dennis & Callahan at 6:00 a.m.

#### PATRIOTS FRIDAY ON WAAF

WAAF broadcasts Patriots Friday each week, offering fans a look ahead at the weekend's game, match ups and rivalries. Various Patriots players will be featured on air.WAAF will broadcast Patriots Fridays each week throughout the season with Greg Hill from the Hill-Man Morning Radio Show.

#### 98.5 THE SPORTS HUB PATRIOTS **RADIO NETWORK**

A new era in Patriots Radio history began in 2009, with the move of the game broadcasts to 98.5 FM, Boston's Sports Hub. The transition to Boston's new all-sports radio station insures that Patriots fans will continue to hear every kick, block and tackle in stereo, and without static, in crystal-clear FM quality. Fans all over New England will be able to listen in to any of 37 stations on the Safety Insurance 98.5 The Sports Hub Patriots Radio Network, starting with Patriots Preview three hours before kickoff, and capped off with Patriots Postgame for three hours after



## the final gun. FLAGSHIP STATION

WBZ-FMBoston	98.5 FM
Massachuset	
WBZ-FMBoston	98.5 FM
WAQYSpringfield	102.1 FM
WBEC Pittsfield	1420 AM
WPKZFitchburg	1280 AM
WNAWNorth Adams	1230 AM
WBSM New Bedford	1420 AM
WPVQGreenfield	95.3 FM
WSARFall River	1480 AM
WWFX Worcester	100.1 FM
WXTK Hyannis	95.1 FM
WMRC Milford	1490 AM
Maine	
WRI M Portland	102.9 FM

#### .Augusta 98.5 FM Bangor

940 AM

Presque Isle 1390 AM Connecticut Hartford 1080 AM WTIC 1350 AM WINY Putnam 102.3 FM New London WGCH 1490 AM Greenwich

Brookfield

**WEBB** WEZQ

WINE

WFNQ WPKQ WSAK	New Hampshi .Nashua .North Conway .Hampton .Portsmouth/I	106.3 F 103.7 F 102.1 F	М
WNNH WLNH WEMJ WINQ WXXK	.Laconia .Laconia .Keene	99.1 F 98.3 F 1490 A 98.7 F 100.5 F	M
WDVT WIKE WKVT WRFK FM			M M M 7.1
WPRO	Rhode Island Providence Providence		М
WUSP WUSP WRCK WPUT	.Utica	95.5 F 1550 A 1480 A 1510 A	M



# SECOND WINNINGEST PRO SPORTS TEAM SINCE 1994

#### PATRIOTS ARE SECOND WINNINGEST PRO SPORTS FRANCHISE SINCE 1994

Since the 1994 season, the Patriots have won 68.1 percent of their regular season games (226-106), compiling the second-highest winning percentage in major American professional sports over that period. Since 1994, there have been 143 franchises that have fielded teams in the five major American sports leagues (NFL, MLB, NBA, NHL and MLS).

#### HIGHEST WINNING PERCENTAGE IN MAJOR AMERICAN PROFESSIONAL SPORTS, 1994-PRESENT

(Regular Season – Includes National Football League, Major League Baseball, National Basketball Association, National Hockey League and Major League Soccer)

Records updated through games of November 30, 2014

Rk	Team	Lg	w	L	T/OTL	Pct.
1	San Antonio Spurs	NBA	1103	504	0	0.686
2	New England Patriots	NFL	226	106	0	0.681
3	Detroit Red Wings	NHL	893	408	213	0.660
4	Green Bay Packers	NFL	213	118	1	0.643
5	Los Angeles Lakers	NBA	1010	599	0	0.628
6	Pittsburgh Steelers	NFL	207	124	1	0.625
7	Indianapolis Colts	NFL	202	130	0	0.608
8	New Jersey Devils	NHL	811	497	206	0.604
9	Denver Broncos	NFL	200	132	0	0.602
9	Seattle Sounders FC	MLS	94	54	48	0.602
11	New York Yankees	MLB	1970	1361	0	0.591
12	Dallas Stars	NHL	781	521	212	0.586
13	Utah Jazz	NBA	940	669	0	0.584
14	Philadelphia Flyers	NHL	762	512	226	0.583
14	Colorado Avalanche/Quebec Nordiques	NHL	784	532	198	0.583
16	Dallas Mavericks	NBA	926	684	0	0.575
17	Phoenix Suns	NBA	924	686	0	0.574
18	Miami Heat	NBA	921	687	0	0.573
19	Atlanta Braves	MLB	1905	1429	0	0.571
20	Los Angeles Galaxy	MLS	281	199	114	0.569
21	Oklahoma City/Seattle Thunder	NBA	912	697	0	0.567
22	St. Louis Blues	NHL	748	547	218	0.566
23	Boston Bruins	NHL	739	545	230	0.564
24	Pittsburgh Penguins	NHL	761	570	181	0.563
24	San Jose Sharks	NHL	747	556	212	0.563
26	Philadelphia Eagles	NFL	185	145	1	0.560
27	Indiana Pacers	NBA	897	711	0	0.558
27	Vancouver Canucks	NHL	736	561	217	0.558
29	Houston Rockets	NBA	895	714	0	0.556
30	Baltimore Ravens	NFL	165	134	1	0.552
31	San Francisco 49ers	NFL	182	149	1	0.550
31	Ottawa Senators	NHL	727	577	209	0.550
33	Boston Red Sox	MLB	1825	1511	0	0.547
34	Washington Capitals	NHL	717	586	209	0.543
35	Nashville Predators	NHL	573	474	162	0.541
36	Chicago Fire	MLS	222	180	129	0.540
37	Portland TrailBlazers	NBA	868	741	0	0.539
37	St. Louis Cardinals	MLB	1798	1535	0	0.539
39	Houston Dynamo	MLS	112	90	86	0.538
40	Buffalo Sabres	NHL	710	599	205	0.537
41	Dallas Cowboys	NFL	178	154	0	0.536
42	Anaheim Ducks	NHL	703	597	215	0.535
42	Montreal Canadiens	NHL	705	599	211	0.535
44	Chicago Blackhawks	NHL	691	589	225	0.534
45	Minnesota Wild	NHL	487	417	151	0.533
46	Toronto Maple Leafs	NHL	703	609	201	0.531
46	Los Angeles Dodgers	MLB	1770	1565	0	0.531
48	Los Angeles/Anaheim/CA Angels	MLB	1765	1572	0	0.529
49	New York Rangers	NHL	702	616	195	0.528
50	Orlando Magic	NBA	848	763	0	0.526
50	Minnesota Vikings	NFL	174	157	1	0.526
				'	•	

**NOTES:** This analysis uses NFL rules when calculating winning percentage, counting ties as a half-win and a half-loss. For NHL teams, overtime losses (OTL) and ties from 2001-2004 (the NHL abolished ties in 2005-2006 and instituted a shootout system) are counted as ties when calculating winning percentage.

#### HIGHEST WINNING PERCENTAGE AMONG BOSTON-AREA MAJOR PROFESSIONAL SPORTS TEAMS, 1994-PRESENT

(Rankings listed below are each team's overall ranking among the 143 major American pro sports teams)

Records updated through games of November 30, 2014

Rank	Team	Lg.	W	L	T/OTL	Pct.
2	New England Patriots	NFL	226	106	0	0.681
23	Boston Bruins	NHL	739	545	230	0.564
33	Boston Red Sox	MLB	1825	1511	0	0.547
87	Boston Celtics	NBA	783	822	0	0.488
96	New England Revolution	MLS	225	255	115	0.475

#### **QB TOM BRADY**

Brady tied Dan Marino for third in NFL history with his 63rd 300-yard game in the win vs. Detroit (11/23) ... Passed for 333 yards and four touchdowns in the win vs. Denver (11/2) ... Earned AFC Offensive Player of the Week honors after completing 30-of-35 passes for 354 yards and a season-high five touchdowns in the win vs. Chicago (10/26) ... His 85.7% completion rate was the second highest in franchise history and his five touchdown passes were his most since 2009 ... He became just the sixth player in NFL history to eclipse 50,000 career passing yards in the win vs. Cincinnati (10/5) ... He has thrown a touchdown pass in each of the first 12 games of the season and now has 387 for his career.

#### BEST WINNING PERCENTAGES OF ACTIVE NFL QUARTERBACKS

Rank	Player	W-L	Pct.
1	Tom Brady	157-46	.773
2	Russell Wilson	32-12	.727
3	Peyton Manning	176-76	.698
4	Colin Kaepernick	24-11	.686
5	Andrew Luck	30-14	.682

#### **OL NATE SOLDER**

Solder started the first 12 games of the season at left tackle ... Part of an offensive line that is fourth in the NFL with 17 sacks allowed.





#### **OL SEBASTIAN VOLLMER**

Vollmer constitutes the right side of New England's 6-8 tackle bookends (along with LT Nate Solder) and has started at right tackle in the first 12 games of the 2014 season.

#### OL DAN CONNOLLY

Connolly has been one of the most versatile Patriots over the past six seasons, having started at center and both guard positions ... He has started 11 of 12 games this season - three at center and eight at left guard.

#### **OL BRYAN STORK**

.Stork has started seven games at center, and with his start at Kansas City (9/29), he became the first Patriots rookie to start at center since Dan Koppen in 2003.

#### **OL RYAN WENDELL**

Wendell has started the past seven games - two at center and five at right guard - and is a key part of an offensive line that is fourth in the NFL with 17 sacks allowed.

#### **TE TIM WRIGHT**

Wright posted his first two-touchdown game in the win vs. Detroit (11/23), setting a career high with six touchdowns on the season ... He caught his first touchdown as a Patriot vs. Cincinnati (10/5), finishing with five catches for a season-high 85 yards and a touchdown.

#### TE ROB GRONKOWSKI

Gronkowski became the fastest tight end in NFL history to catch 50 touchdown passes after posting nine receptions for 105 yards and a score in the win vs. Denver [11/2] ... Exploded for nine catches for 149 yards and three touchdowns in the win vs. Chicago [10/26] ... He has the second most touchdown receptions in Patriots history with 51 career scores ... He has caught a touchdown pass in seven of the first 12 games of the season and has caught a pass in all 62 games he's played.





#### WR BRANDON LaFELL

LaFell set career-high season marks in receptions, yards and touchdowns after catching five passes for 38 yards and two touchdowns at Green Bay (11/30) ... Set career highs with 11 receptions for 124 yards, including a 19-yard touchdown, in the win vs. Chicago (10/26) ... He caught four passes for 94 yards and two touchdowns in the win at Buffalo (10/12) ... Had his first 100-yard receiving game and his first touchdown as a Patriot at Kansas City (9/29), finishing with six receptions for 119 yards and one touchdown.

#### **RB SHANE VEREEN**

Vereen had 67 yards of total offense and a receiving touchdown in the win vs. Denver [11/2] ... Exploded for a team-high 114 yards of total offense and two receiving touchdowns in the win vs. N.Y. Jets [10/16], including a 49-yard touchdown catch on the fourth play of the game to open up the scoring ... Racked up a season-high 90 rushing yards on only nine carries in the win vs. Cincinnati [10/5].

#### **WR JULIAN EDELMAN**

Edelman leads the Patriots with 77 receptions for 743 yards and two touchdowns ... Became the Patriots all-time leader in punt return average [12.5] and punt return touchdowns [4] after his 84-yard punt return touchdown in the win vs. Denver [11/2] ... Returned a punt 42 yards in the second quarter to set up a touchdown in the win vs. Chicago [10/26] ... Has caught five or more passes in nine of the first 12 games of the season.





#### **DE ROB NINKOVICH**

Ninkovich handled long snapping duties at Green Bay (11/30) ... Registered his fifth career interception and first of the season when he picked off a Peyton Manning pass in the second quarter of the win vs. Denver (11/2) ... Scored his second NFL touchdown when he recovered a fumble on a strip sack by Zach Moore and returned it 15 yards for a score in the second quarter of the win vs. Chicago (10/26) ... Recorded his first career three-sack game in the win at Buffalo (10/12), taking down his college teammate Kyle Orton for a loss of 19 yards.





#### DT VINCE WILFORK

Wilfork was named a defensive co-captain for the seventh straight season in 2014, and he has started up front in the first 12 games ... Sealed the win vs. Oakland [9/21] by intercepting a deflected Derek Carr pass on the Patriots 12-yard line with less than a minute to play.

#### **FEWEST POINTS ALLOWED SINCE 2004**


Rank	Team	Pts/G
1	Pittsburgh Steelers	17.8
2	Baltimore Ravens	18.1
3	New England Patriots	19.0
4	Seattle Seahawks	20.3
5	San Diego Chargers	20.4

#### **DT CHRIS JONES**

Jones blocked a 58-yard field goal attempt on the final play of the game to preserve the 27-25 win vs. N.Y. Jets (10/16) ... Has started 11 of the first 12 games of the season at defensive tackle ... Recorded the first sack of Bengals quarterback Andy Dalton in the win vs. Cincinnati (10/5).

#### **CB BRANDON BROWNER**

Browner has started the past six games at right cornerback opposite Darrelle Revis ... Broke up two passes in the win vs. Detroit  $\{11/23\}$  ... Recorded his first interception as a Patriot in the win vs. Denver  $\{11/2\}$ , picking off a Peyton Manning pass in the third quarter and returning it 30 yards to the 10-yard line to set up a touchdown pass from Tom Brady to Brandon LaFell.





#### LB JAMIE COLLINS

Collins had a game-high 13 tackles, one sack and one forced fumble at Green Bay (11/30) ... Posted a game-high eight tackles and a forced fumble in the win at Indianapolis (11/16) ... Had 10 tackles in the win vs. Denver (11/2) ... Had a game-high 13 tackles in the win vs. N.Y. Jets (10/16) ... Recorded his first regular season interception off Kyle Orton in the win at Buffalo (10/12) ... Started at linebacker in 11 of the first 12 games.

#### S PATRICK CHUNG

Chung has started at safety opposite Devin McCourty in the first 12 games of the season  $\,$  ... Led the team with nine tackles in the win at Buffalo [10/12]  $\,$  ... Also has returned five kickoffs for 111 yards.

#### S DEVIN MCCOURTY

McCourty intercepted an Andrew Luck second-quarter pass at the Patriots 22-yard line and returned it 10 yards in the win at Indianapolis (11/16) ... He returned a first-quarter interception 60 yards to the 1-yard line to set up a Patriots touchdown in the win at Minnesota (9/14) ... Started at safety in Week 1 at Miami, posting a season-high seven tackles ... For his NFL career, he has started every game he has played in.





#### **CB DARRELLE REVIS**

Revis kept the Colts receiving corps in check by defensing two passes, including one that he popped up and into the hands of Devin McCourty for an interception in the win at Indianapolis (11/16) ... Intercepted Jay Cutler and helped limit Brandon Marshall to three catches for 35 yards on 10 targets in the win vs. Chicago (10/26) ... Recorded his first interception as a Patriot in the win at Minnesota (9/14), picking off Matt Cassel in the second quarter, and also limiting Greg Jennings to just one catch for four yards ... Made his Patriots debut Week 1 at Miami, recording two passes defensed and also recovering a fumble.

Since entering the NFL in 2007, Revis has 23 interceptions and leads the league with 123 passes defensed.

#### **PASSES DEFENSED SINCE 2007**

Rank	Player	PD
1	Darrelle Revis	123
2	Tramon WIlliams	112
3	Dominique Rodgers-Cromartie	107
4	DeAngelo Hall	105
5	Johnathan Joseph	103

#### LB DONT'A HIGHTOWER

Hightower started at linebacker in 10 of the first 12 games ... Posted 10 tackles and one sack at Green Bay (11/30) ... Tallied eight tackles and a half-sack in the win vs. Chicago (10/26) ... Had a game-high 13 tackles and one sack in the win vs. N.Y. Jets (10/16) ... Posted his first career two-sack game at Minnesota (9/14).