NEW ENGLAND PATRIOTS





REGULAR SEASON WEEK 11

NEW ENGLAND PATRIOTS AT INDIANAPOLIS COLTS

MEDIA SCHEDULE

WEDNESDAY, NOVEMBER 12

8:30 a.m. Media Check-In (Ticket Office)
9:00-9:15 a.m. Bill Belichick Press Conference

[Media Workroom]

10:00 a.m. Tom Brady Media Availability

11:45 a.m. Media Access at Practice

11:45 a.m. Media Access at Practice
Approx. 2:00-2:45 p.m. Patriots Media Availability
[Open Locker Room]

1:30 p.m. Colts Wide Receiver Reggie Wayne Conference Call

1:45 p.m. Colts Head Coach Chuck Pagano

Conference Call

THURSDAY, NOVEMBER 13

11:15 a.m. Media Check-In (Ticket Office)
11:45 a.m. Media Access at Practice
Approx. 2:00-2:45 p.m. Patriots Media Availability
[Open Locker Room]

FRIDAY, NOVEMBER 14

8:30 a.m. Media Check-In (Ticket Office)
9:00-9:15 a.m. Bill Belichick Press Conference
11:15 a.m. Media Access at Practice
Approx. 1:15-2:00 p.m. Patriots Media Availability

(Open Locker Room)

SATURDAY, NOVEMBER 15 No Media Availability

SUNDAY, NOVEMBER 16

8:30 p.m. Patriots at Colts

2014 PATRIOTS SCHEDULE

REGULAR SEASON (7	7-2)		
Sun., Sept. 7	at Miami	L	20-33
Sun., Sept. 14	at Minnesota	W	30-7
Sun., Sept. 21	Oakland	W	16-9
Mon., Sept. 29	at Kansas City	L	14-41
Sun., Oct. 5	Cincinnati	W	43-17
Sun., Oct. 12	at Buffalo	W	37-22
Thurs., Oct. 16	N.Y. Jets	W	27-25
Sun., Oct. 26	Chicago	W	51-23
Sun., Nov. 2	Denver	W	43-21
Sun., Nov. 9	BYE WEEK		
Sun., Nov. 16	at Indianapolis	8:30 p.m.	NBC
Sun., Nov. 23	Detroit	1:00 p.m.	FOX*
Sun., Nov. 30	at Green Bay	4:25 p.m.	CBS*
Sun., Dec. 7	at San Diego	8:30 p.m.	NBC*
Sun., Dec. 14	Miami	1:00 p.m.	CBS*
Sun., Dec. 21	at N.Y. Jets	1:00 p.m.	CBS*
Sun., Dec. 28	Buffalo	1:00 p.m.	CBS*

*Game time and network subject to possible flexible scheduling adjustment.

2014 AFC EAST STANDINGS

TEAM	W	L	Т	PCT.	PF	PA
NEW ENGLAND	7	2	0	.778	281	198
Buffalo Bills	5	4	0	.556	191	182
Miami Dolphins	5	4	0	.556	227	171
New York Jets	2	8	0	.200	174	265

GAME SUMMARY

NEW ENGLAND PATRIOTS (7-2) at INDIANAPOLIS COLTS (6-3)

Sunday, Nov. 16, 2014 • Lucas Oil Stadium (67,000) • 8:30 p.m. ET

The New England Patriots return from their bye week to face the Indianapolis Colts at Lucas Oil Stadium in a Sunday Night Football game on NBC.

The Patriots opened the second half of the 2014 season with a 43-21 victory over the Denver Broncos on Nov. 2 to improve to 7-2, the best overall record in the AFC. The game marked New England's fifth straight win and 14th straight home victory. Over their fivegame winning streak, the Patriots have averaged 40.2 points per game.

Since 2010, the Patriots are now a combined 30-3 in the second half of the regular season. In both 2010 and 2011, the Patriots were 8-0 in the second half of the year. New England was 7-1 in 2012 and 6-2 in 2013. Since Bill Belichick became Patriots head coach in 2000, New England is 90-23 in the second half of the season, and has gone 8-0 in the second half four times in Belichick's tenure and 7-1 three times.

The Patriots need one more victory to guarantee a finish of .500 or better for the 14th consecutive season. Since 2001, the Patriots are the only team to finish with a record above .500 in each of those seasons. Every other NFL team has had at least one losing season between 2001 and 2013.

BROADCAST INFORMATION

<u>TELEVISION:</u> This week's game will be broadcast by **NBC** and can be seen locally on **WHDH** Channel 7 in Boston. Al Michaels will handle play-by-play duties with Cris Collinsworth as the color analyst. Michael Tafoya will work from the sidelines. The game will be produced by Fred Gaudelli and directed by Drew Esocoff

Fred Gaudelli and directed by Drew Esocoff.

NATIONAL RADIO: This week's game will be broadcast to a national audience by Westwood One Sports. Kevin Kugler and James Lofton will call the game with Tony Boselli providing sideline analysis.

LOCAL RADIO: 98.5 FM, The Sports Hub, is the flagship station for the **Patriots Radio Network**. Play-by-play broadcaster **Bob Socci** will call the action along with former Patriots quarterback **Scott Zolak**, who will provide color analysis.

NOVEMBER REIGN

The New England Patriots own an NFL-best 38-14 (.731) record in the month of November since 2001. During that time, the Patriots have had four undefeated Novembers (2003, 2004, 2007 and 2012). This week's game features a matchup of the NFL's best November records since 2001.

NFL'S TOP NOVEMBER RECORDS SINCE 2001

Team	W	L	T	Pct.
New England Patriots	38	14	0	.731
Indianapolis Colts	38	18	0	.679
Baltimore Ravens	37	22	0	.627
Dallas Cowbovs	35	21	0	.625

WEEK 11 HIGHLIGHTS

PAGE 5: Tom Brady's first career start came against the Colts.

PAGE 14: The Patriots and Colts own the NFL's best records over the past decade.

PAGE 19: Rob Gronkowski is looking to become the first tight end in NFL history with four double-digit TD seasons.

PAGE 19: Stephen Gostkowski is closing in on the team scoring record.

MEDIA CONTACTS

PATRIOTS MEDIA RELATIONS OFFICE: 508-384-4203

Stacey James, Vice President of Media Relations, staceyj@patriots.com, 508-326-6868

Aaron Salkin, Director of Media Relations, aarons@patriots.com, 508-326-6870

Christy Berkery, Social Media Manager, christyb@patriots.com, 508-549-0518

Michael Jurovaty, Asst. Director of Media Relations, mjurovaty@patriots.com, 508-326-6187

Cecily Faenza, Media Relations Coordinator, cecilyf@patriots.com, 774-254-7917

Jeremie Smith, Corporate Communications Coor., jeremies@patriots.com, 508-549-0492

GILLETTE STADIUM • ONE PATRIOT PLACE • FOXBOROUGH, MA 02035 TEL: 508-384-9105 • FAX: 508-543-9053 PATRIOTS.COM • HTTP://MEDIA.PATRIOTS.COM





KRAFT

News & Notes

Since Robert Kraft purchased the team in 1994, the Patriots have experienced one of the most dramatic turnarounds in the history of sports. Now in his 21st season of ownership, Kraft has transformed one of the league's least successful clubs into what observers view as a model NFL franchise. In the five seasons immediately preceding his purchase (1989-93), the Patriots were a moribund team, winning just 19 of 80 games (.238 pct.) and logging the worst record in the NFL over that span. When he bought the franchise on Jan. 21, 1994,



Kraft announced his intention to bring a championship to New England, a tall order considering the team's previous success rate. But under Kraft's leadership, the Patriots have won more division titles [13], conference crowns [6] and Super Bowl championships [3] than any other NFL team. The Patriots have made six Super Bowl appearances since Kraft purchased the team, a period during which no other team has earned more than four berths. In Kraft's 20 seasons, the Patriots have qualified for the playoffs 15 times, more than doubling the franchise's accomplishments during its first 34 seasons.

Pre-Kraft 1960-93	1989-93	Kraft Era 1994-13
225-276-9	19-61	245-117
.450	.238	.677
0	0	3
1	0	6
3	0	13
6	0	15
4-6	_	21-12
1	0	18
0-1	_	15-3
	1960-93 225-276-9 .450 0 1 3 6 4-6 1	1960-93 1989-93 225-276-9 19-61 .450 .238 0 0 1 0 3 0 6 0 4-6 - 1 0

A CHAMPIONSHIP TRADITION

MULTIPLE LEAGUE CHAMPIONSHIPS SINCE 2001

	LEAGUE	TITLES
Los Angeles Lakers	NBA	4
San Antonio Spurs	NBA	4
Los Angeles Galaxy	MLS	4
New England Patriots	NFL	<mark> </mark>
Boston Red Sox	MLB	
San Francisco Giants	MLB	
HIGHEST WINNING	PERCENTAGE IN MA	AJOR PROFFSSIONAL

HIGHEST WINNING PERCENTAGE IN MAJOR PROFESSIONAL SPORTS SINCE 1994 (Regular Season)

TEAM		PCT
San Antonio Spurs	NBA	 685
New England Patriots	NFL	 681
Detroit Red Wings	NHL	 659
Green Bay Packers	NFL	 640
Los Angeles Lakers	NBA	 630
Pittsburgh Steelers		

223 GAME SELLOUT STREAK

In the early 1990's, the Patriots seemed destined for relocation until Robert Kraft's purchase of the team rejuvenated local interest. In 1991, the season ticket base was just 17,635, barely enough to support the club. Now, the season tickets are capped and more than 50,000 fans are on a season ticket waiting list. The Patriots have sold out 223 consecutive home games, including playoff and preseason games (dating back to the 1994 season opener).

SINCE ROBERT KRAFT PURCHASED THE TEAM IN 1994

TOTAL VICTORIES SINCE 1994 (Regular Season)

Denver Broncos . . Philadelphia Eagles

New England Patriots	224
Green Bay Packers	211
Pittsburgh Steelers	206
Indianapolis Colts	200
OTAL VICTORIES SINCE 1994 (Incl. Postseason)	300035030
New England Patriots	245
Green Bay Packers	226
Pittsburgh Steelers	223
Indianapolis Colts	212
	000

WINNING PERCENTAGE SINCE 1994 (Incl. Postseason)

TEAM	W	L	T	PCT.
New England Patriots	245	117	0	.677
Green Bay Packers	226	131	1	.633
Pittsburgh Steelers	223	133	1	.626
Denver Broncos	209	139	0	.601
Indianapolis Colts	212	143	0	.597
Philadelphia Eagles	194	156	2	.554
N.Y. Giants	181	163	1	.526

SUPER BOWL CHAMPIONSHIPS SINCE 1994

New England Patriots3
Baltimore Ravens
Green Bay Packers2
Pittsburgh Steelers2
Denver Broncos
N.Y. Giants

CONFERENCE CHAMPIONSHIPS SINCE 1994

New England Patriots6
Pittsburgh Steelers4
Denver Broncos
Green Bay Packers3
N.Y. Giants

DIVISION CHAMPIONSHIPS SINCE 1994

New England Patriots13
Pittsburgh Steelers
Green Bay Packers
Indianapolis Colts9

PLAYOFF VICTORIES SINCE 1994

New England Patriots	
Pittsburgh Steelers	17
Green Bay Packers	16
Baltimore Ravens	14
Indianapolis Colts	12
San Francisco 49ers	12

PLAYOFF GAMES PLAYED SINCE 1994

New England Patriots	. 33
Green Bay Packers	. 29
Pittsburgh Steelers	. 27
Indianapolis Colts	. 26
Philadelphia Eagles	. 23
Baltimore Ravens	. 21
San Francisco 49ers	. 21

PLAYOFF SEASONS SINCE 1994

New England Patriots	. 15
Indianapolis Colts	. 15
Green Bay Packers	. 15
Pittsburgh Steelers	. 12
Philadelphia Eagles	. 12

PLAYOFF WINNING PERCENTAGE SINCE 1994

TEAM	W	L	PCT.
Baltimore Ravens	14	7	
New England Patriots	21	12	636
Pittsburgh Steelers	17	10	630
N.Y. Giants	10	6	625
Arizona Cardinals			625
Denver Broncos	11	8	579
San Francisco 49ers	12	9	571

KRAFT PRODUCES MORE WINS THAN EVERY OTHER PATRIOTS OWNER COMBINED

The Patriots have 245 wins overall under Robert Kraft. He has produced more victories than every other Patriots owner combined. Under Kraft, the Patriots are 245-117 overall since he purchased the team in 1994. Kraft's predecessors in the owner's office went 225-276-9 in the 34 years prior to his purchase of the team.





Years of Ownership

ESTABLISHING A WINNING TRADITION

Kraft's winning percentage with the Patriots (.677) since taking over the team in 1994 is the highest among all owners/ownership groups with at least 200 wins (regular and postseason). He is just one of four owners with at least 200 wins and a winning percentage over .600.

OWNER	TEAM	YEARS	WINNING PCT.
Robert Kraft	Patriots	1994-present	.676
Eddie DeBartalo, Jr.	49ers	1977-1999	.636
Clint Murchison, Jr.	Cowboys	1960-1983	.634
Joe Robbie	Dolphins	1966-1989	.609
Pat Bowlen	Denver	1984-2014	.601

ALL-TIME POSTSEASON WINS BY AN OWNER

Robert Kraft has 21 career postseason wins, tied for the fifth-most in NFL history.

WINS	OWNERSHIP
33	The Rooney Family, Pittsburgh (1933-present)
30	Green Bay Packers (1919-present)
24	the Mara Family, N.Y. Giants (1925-present)
22	Eddie DeBartalo, Jr., San Francisco (1977-1999)
21	Robert Kraft, New England (1994-present)
21	Al Davis, Oakland/Los Angeles (1972-2011)

QB STABILITY

Since 1994, the Patriots have had 15 quarterbacks on their active roster. Of this group, only four quarterbacks have started a regular-season or post-season game for the club, the fewest total of any team in the NFL. Only Drew Bledsoe and Tom Brady - have started on Opening Weekend for New England.

TEAM	STARTING QBs SINCE 1994	OPENING DAY QBs SINCE 199
New England	4	
Green Bay	5	2 2 3
Houston**	9	
N.Y. Giants	8	6
Pittsburgh	10	6
Indianapolis	11	4
San Diego	12	6
Cincinnati	12	8 7
New Orleans	13	7
Carolina	15	9
Kansas City	15	5
Seattle	15	5 6 7
Tennessee	15	
Buffalo	16	9
Jacksonville	16	5
San Francisco	16	6
Philadelphia	16	8
Baltimore*	16	8
Tampa Bay	17	10
Denver	17	7
N.Y. Jets	17	8
Dallas	18	5
Detroit	18	5
Atlanta	18	6
Minnesota	19	9
Miami	20	9
St. Louis	21	6
Washington	21	13
Chicago	22	9
Arizona	23	11
Cleveland	23	12
Oakland	24	11

^{*} Since 1996

A MODEL OF CONSISTENCY

With Belichick in his 15th season as head coach, the Patriots have had just three head coaches since 1994, the fewest number by far of any AFC East team.

AFC EAST TEAM	HEAD COACHES SINCE 1994	
New England	3	
Buffalo	7	
N.Y. Jets	7	
Miami	9	

COACHING CONSISTENCY

Since Kraft took ownership of the team in 1994, the Patriots have had just three head coaches - Bill Parcells (1994-1996), Pete Carroll (1997-1999) and current head coach Bill Belichick (2000-present). The only team with fewer head coaches since 1994 is the Pittsburgh Steelers, who have had two - Bill Cowher (199-2006) and Mike Tomlin (2007-present).

dewriter (100 2000) and trimer (2007 processor).				
TEAM	HEAD COACHES SINCE 1994			
Pittsburgh	2			
New England	3			
Baltimore Ravens*	3			
Houston Texans * *	3			
N.Y. Giants	3			

- * Since 1996
- * * Since 2002

In fact, there have been a total of 187 head coaches in the NFL since 1994, an average of 5.8 coaches per team, which is about double New England's three:

Total Head Coaches	NFL Average	Patriots
187	5.8	3

SECOND-FASTEST TO 200 WINS

Robert Kraft reached 200 career wins on Oct. 2, 2011, in the Patriots 31-19 win at Oakland. Kraft currently has 245 wins.

OWNER	TEAM	GAMES TO 200 WINS
Halas Family	Chicago	295
Robert Kraft	New England	302
Green Bay Packers, Inc.	Green Bay	302
Jack Kent Cook	Washington	307
Davis Family	Oakland	307

COVER BOYS





Kraft's success as an owner has brought the Patriots a great increase in national recognition. Prior to Kraft's ownership, the Patriots had been featured on the cover of just four issues of *Sports Illustrated* (1966, 1977, 1981 and 1986). Since 1994, New England has graced the cover a total of 28 times, including 17 that feature Tom Brady alone.

^{* *} Since 2002



PATRIOTS Home Dominance



Since the Patriots opened Gillette Stadium in 2002, they have celebrated more regular and postseason wins than any other team in the NFL. The Patriots have the highest point differential at home, rank first in points scored and second in points allowed at Gillette Stadium.

PCT.

	RD SINCE	2002		
RANK	TEAM	W	L	T
1	New England	86	15	0

1	New England	86	15	0	0.851
2	Baltimore	77	24	0	0.762
3	Indianapolis	75	25	0	0.750
4	Pittsburgh	72	28	1	0.718
5	Green Bay	70	29	1	0.705

HOME PLAYOFF RECORD SINCE 2002 (MIN. 5 GAMES)

RANK	TEAM	W	L	PCT.
1	Seattle	7	1	0.875
2	New England	11	3	0.786
3	Pittsburgh	6	2	0.750
4	Indianapolis	7	3	0.700
5	Philadelphia	5	4	0.556

HOME RECORD SINCE 2002 (INCLUDING PLAYOFFS)

RANK	TEAM	W	L	T	PCT.
1	New England	97	18	0	0.843
2	Baltimore	79	26	0	0.752
3	Indianapolis	82	28	0	0.745
4	Pittsburgh	79	29	1	0.729
5	Seattle	77	32	0	0.706

HOME RECORD AFTER HALLOWEEN SINCE 2002 (INCLUDING PLAYOFFS)

RANK	TEAM	W	L	T_	PCT.	
1	New England	55	12	0	0.821	
2	Indianapolis	51	18	0	0.739	
3	Baltimore	45	17	0	0.726	
4	Green Bay	43	18	0	0.705	
5	San Diego	39	23	0	0.629	

HOME RECORD VS. NFC SINCE 2002

RANK	TEAM	W	L	T	PCT.
1	Baltimore	22	4	0	0.846
2	New England	21	4	0	0.840
3	Pittsburgh	20	4	1	0.800
4	Indianapolis	17	8	0	0.680
5	Jacksonville	15	11	0	0.577

HOME RECORD VS. DIVISIONAL OPPONENTS SINCE 2002

RANK	TEAM	W	L	T_	PCT.
1	New England	32	5	0	0.865
2	Indianapolis	31	6	0	0.838
3	Green Bay	29	8	0	0.784
4	Seattle	27	9	0	0.750
5	Pittsburgh	28	10	0	0.737

POINT DIFFERENTIAL AT HOME SINCE 2002

RANK	TEAM	POINT DIFFERENTIAL
1	New England	1090
2	Green Bay	872
3	Baltimore	865
4	Pittsburgh	731
5	Seattle	719

POINTS ALLOWED PER GAME AT HOME SINCE 2002

RANK	TEAM	POINTS ALLOWED
1	Baltimore	16.0
2t	New England	17.5
2t	Pittsburgh	17.5
4	Seattle	18.0
5	Green Bay	18.9

POINTS SCORED PER GAME AT HOME SINCE 2002

RANK	TEAM	POINTS SCORE
1	New England	28.3
2	Green Bay	27.6
3	New Orleans	27.0
4	San Diego	26.9
5	Indianapolis	25.9

COLTS AT PATRIOTS



TOM BRADY'S 1ST START

SEPT. 30, 2001

In his first career start, filling in for an injured Drew Bledsoe, second-year QB Tom Brady led the Patriots to a 44-13 win over the Colts in Foxborough.

In Week 3 of the 2001 NFL regular season, the 2-0 Indianapolis Colts visited Foxborough to take on the 0-2 New England Patriots in an AFC East divisional matchup. The Colts were an offensive juggernaut, led by quarterback Peyton Manning, running back Edgerrin James (who was the AFC's leading rusher) and wide receiver Marvin Harrison. The Patriots, meanwhile, were without starting quarterback Drew Bledsoe, who was inactive due to a hit to the chest in a Week 2 loss to the Jets. His replacement - a 2000 sixth-round pick from Michigan named Tom Brady, who had only thrown 13 career passes in two appearances as a substitute to that point. Despite being the road team, Indianapolis was favored by as many as 13 points. However, this game served as yet another reminder that anything can happen on any given Sunday in the National Football League. The Patriots jumped out to an early 10-0 lead on a touchdown run from Antowain Smith (who finished with 152 scrimmage yards and two scores) and an Adam Vinatieri field goal. Then, after a long drive by Manning and the Colts, Otis Smith picked off an errant pass by No. 18 and returned it 78 yards for a touchdown to extend the Patriots lead to 17-0. The Patriots would tack on two more field goals to make it 23-0 in the third quarter before the Colts finally got on the board with a 10-yard scamper from Manning. But any sliver of hope remaining for Indianapolis was lost early in the fourth quarter. Kevin Faulk found pay dirt on an 8-yard run, and on the ensuing possession, Ty Law intercepted Manning and took it 23 yards to the end zone to make it 37-7 and essentially seal the Patriots first win of the season. As for Brady, both the start and win proved to be the first of many, as he never relinquished the starting job, leading the Patriots all the way to a Super Bowl XXXVI victory that February.



KEY STATISTICS



	INDIANAPOLIS COLTS	NEW ENGLAN	D PATRIOTS
	20	★ FIRST DOWNS ★	19
	322	★ TOTAL NET YARDS ★	336
	82	★ NET YARDS RUSHING ★	177
	240	★ NET YARDS PASSING ★	159
	25-43	COMPLETIONS-ATTEMPTS ★	13-23
!	3 ★1	NTERCEPTIONS THROWN ★	0
	1 [1]	★ FUMBLES (LOST) ★	0 (0)
	5-60	★ PENALTIES-YARDS ★	7-65
	6-45.8	★ PUNTS-AVERAGE ★	5-35.0
•	0 *[DEFENSIVE TOUCHDOWNS *	2
	13	★ FINAL SCORE ★	44









	<u>Scoring Summary</u>						
<u>TEAM</u>	PERIOD	TIME	SCORING PLAY	SCORE			
Patriots	1	4:23	A. Smith 4-yard run (Vinatieri kick)	0-7			
Patriots	2	5:50	Vinatieri 47-yard field goal	0-10			
Patriots	2	1:42	O. Smith 78-yard INT return (Vinatieri kick)	0-17			
Patriots	2	0:00	Vinatieri 48-yard field goal	0-20			
Patriots	3	9:37	Vinatieri 35-yard field goal	0-23			
Colts	3	0:53	Manning 10-yard run (Vanderjagt kick)	7-23			
Patriots	4	13:24	Faulk 8-yard run (Vinatieri kick)	7-30			
Patriots	4	12:24	Law 23-yard INT return (Vinatieri kick)	7-37			
Colts	4	8:51	Pollard 17-yard pass from Manning (pass failed)	13-37			
Patriots	4	3:39	A. Smith 2-yard run (Vinatieri kick)	13-44			





SERIES HISTORY





The New England Patriots and Indianapolis Colts will meet this week in a rematch of last season's AFC Divisional Playoff game, a 43-22 Patriots victory.

The two teams share a long-time rivalry, as the Patriots and the Baltimore/Indianapolis Colts played twice each year from 1970 to 2001 as members of the AFC East, with the exception of the 1982 strike season.

Since realignment in 2002 with the Colts moving to the AFC South, the two teams played in the regular season in every season for 10 straight seasons from 2003 through 2012 with New England winning six of the 10 games. While they did not play in the 2013 regular season, breaking a streak of 10 regular season meetings, they did face each other in the postseason with the Patriots claiming a 43-22 win at Gillette Stadium on Jan. 11, 2014.

This week's game will be the 78th meeting between the two teams overall. The Patriots lead the series with a 45-28 record in the regular season and a 3-1 record in the postseason.

The clubs have clashed in the playoffs following the 2003, 2004, 2006 and 2013 seasons. The Patriots beat the Colts in the 2003 AFC Championship game, 24-14, at Gillette Stadium on Jan. 18, 2004, won 20-3 against the Colts on Jan. 16, 2005 at Gillette Stadium in an AFC Divisional game, lost in the 2006 AFC Championship Game, 38-34, on Jan. 21, 2007 at Indianapolis, and won in the AFC Divisional meeting last year.

The Patriots and Colts last in the regular season on Nov. 18, 2012 at Gillette Stadium with the Patriots pulling away with a 59-24 victory.

New England holds an overall record of 28-12 when playing at home against the Colts.

SERIES BREAKDOWN

(INCLUDES POSTSEASON)

Overall Record	48-29
Home Record	28-12
In Foxborough	28-11
In Boston	0-1
Away Record	20-17
In Indianapolis	14-9
In Baltimore	6-8
Largest Victory	39 points (10/06/74)
Largest Defeat	31 points (11/26/72)
Longest Winning Streak	7 (1996-99)
Longest Losing Streak	3 (1970-71, 2005-07)
Seasonal Sweeps of 2 or more wins	Patriots 12, Colts 5

PATRIOTS - COLTS QUICK HITS

- ★ The Patriots and Colts both surpassed the 1990s San Francisco 49ers for the all-time best mark for a decade in NFL history. New England had 126 wins in the decade from 2000-2009, while Indianapolis had 124 wins. San Francisco had 122 wins in the 1990s.
- ★ Patriots head coach Bill Belichick is 12-6 against the Colts as the head coach of the Patriots and is 14-8 against Indianapolis as a head coach overall.
- \star Despite not being in the same division, the Patriots and Colts played each other for the 10 straight seasons from 2003 to 2012.

LAST REGULAR SEASON MEETING: PATRIOTS 59, INDIANAPOLIS 24

November 18, 2012 ★ Gillette Stadium

	1	2	3	4	Final
Indianapolis Colts	14	3	0	7	- 24
New England Patriots	7	17	14	21	- 59

The New England Patriots scored on three passes from QB Tom Brady, two touchdowns on interception returns and another on a punt return to match the team's single-game scoring record in a 59-24 win over the visiting Indianapolis Colts.

The Patriots improved to a 7-3 record, winning their fourth straight game and extending their lead in the AFC East to three games over the other three teams.

The 59 points equaled the team mark set in a 59-0 win over the Tennessee Titans on Oct. 18, 2009.

The Patriots scored on a 68-yard punt return by WR Julian Edelman and on interception returns of 59 yards by newly acquired CB Aqib Talib and 87 yards by rookie CB Alfonzo Dennard. LB Rob Ninkovich's third strip sack of the season and fifth forced fumble of the season helped set up TE Rob Gronkowski's second touchdown pass of the game, a 24-yard reception in the third quarter.

Brady completed 24-of-35 passes for 331 yards and no interceptions. Indianapolis rookie QB Andrew Luck was 27 for 50 for two touchdowns and 334 yards, but he also threw three interceptions.

It was a competitive first half with New England heading into the break with a 24-17 lead. Then the Patriots scored on two of three possessions in the third quarter with Brady connecting with Edelman on a 2-yard pass and then a 24-yarder to Gronkowski before Dennard's 87-yard return in the fourth quarter gave the Patriots a 45-17 lead. Luck hit rookie WR T.Y. Hilton on a 43-yard touchdown in the fourth quarter before RB Stevan Ridley scored on a 3-yard run and RB Shave Vereen on a 4-yard run for a 59-24 win.

The game began with touchdowns on the first three series. The Colts opened the game with a 1-yard touchdown run by RB Delone Carter. The Patriots responded with a drive that ended with a 4-yard pass from Brady to Gronkowski before Indianapolis answered with a 14-yard pass from Luck to Hilton for a 14-7 lead.

The Patriots missed a field goal on their next possession, but their fortunes changed four plays later when Edelman brought a punt back for a touchdown for the third time in his career after the defense forced Luck into a three-and-out. And just three plays and 61 seconds after that, the Patriots scored again on Talib's touchdown as the Patriots took the lead for good 21-14 with 10:59 left in the second quarter.





2013 AFC DIVISIONAL PLAYOFF GAME PATRIOTS 43, INDIANAPOLIS 22

January 11, 2014 ★ Gillette Stadium

	1	2	3	4	Final
Indianapolis Colts	7	5	10	0	- 22
New England Patriots	14	7	8	14	- 43

The New England Patriots scored on three passes from QB Tom Brady, two touchdowns on interception returns and another on a punt return to match the team's single-game scoring record in a 59-24 win over the visiting Indianapolis Colts.

The Patriots improved to a 7-3 record, winning their fourth straight game and extending their lead in the AFC East to three games over the other three teams.

The 59 points equaled the team mark set in a 59-0 win over the Tennessee Titans on Oct. 18, 2009.

The Patriots scored on a 68-yard punt return by WR Julian Edelman and on interception returns of 59 yards by newly acquired CB Aqib Talib and 87 yards by rookie CB Alfonzo Dennard. LB Rob Ninkovich's third strip sack of the season and fifth forced fumble of the season helped set up TE Rob Gronkowski's second touchdown pass of the game, a 24-yard reception in the third quarter.

Brady completed 24-of-35 passes for 331 yards and no interceptions. Indianapolis rookie QB Andrew Luck was 27 for 50 for two touchdowns and 334 yards, but he also threw three interceptions.

It was a competitive first half with New England heading into the break with a 24-17 lead. Then the Patriots scored on two of three possessions in the third quarter with Brady connecting with Edelman on a 2-yard pass and then a 24-yarder to Gronkowski before Dennard's 87-yard return in the fourth quarter gave the Patriots a 45-17 lead. Luck hit rookie WR T.Y. Hilton on a 43-yard touchdown in the fourth quarter before RB Stevan Ridley scored on a 3-yard run and RB Shave Vereen on a 4-yard run for a 59-24 win.

The game began with touchdowns on the first three series. The Colts opened the game with a 1-yard touchdown run by RB Delone Carter. The Patriots responded with a drive that ended with a 4-yard pass from Brady to Gronkowski before Indianapolis answered with a 14-yard pass from Luck to Hilton for a 14-7 lead.

The Patriots missed a field goal on their next possession, but their fortunes changed four plays later when Edelman brought a punt back for a touchdown for the third time in his career after the defense forced Luck into a three-and-out. And just three plays and 61 seconds after that, the Patriots scored again on Talib's touchdown as the Patriots took the lead for good 21-14 with 10:59 left in the second quarter.

TALE OF THE TAPE

2014 Regular Season	New England	Indianapolis
Record	7-2	6-3
Divisional Standings	1st	1st
Total Yards Gained	3,303	4,061
Total Offense (Rank)	367.0 (9)	451.2 (1)
Rush Offense	101.2 (19)	113.8 (14)
Pass Offense	265.8 (8)	337.4 (1)
Points Per Game	31.2 (3)	32.2 (1)
Total Yards Allowed	3,196	3,255
Total Defense (Rank)	355.1 (16)	361.7 (18)
Rush Defense	120.0 (22)	98.1 (9)
Pass Defense	235.1 (14)	263.6 (27)
Points Allowed/Game	22.0 (12t)	23.4 (18t)
Possession Avg.	29:39	34:39
Sacks Allowed/Yards Lost	16/92	14/68
Sacks Made/Yards	22/147	24/132
Total Touchdowns Scored	30	33
Penalties Against/Yards	79/699	60/513
Punts/Avg.	40/44.8	36/46.6
Turnover Differential	+12 (1st)	O (14t)

RECENT PATRIOTS-COLTS GAMES

The Patriots have won 19 of the last 26 games between the clubs, dating back to the 1996 season.

Last 25 Games: New England 19, Indianapolis 7

Date	Result	Score	H/A	Stadium
01/11/14*	W	43-22	Н	Gillette Stadium
11/18/12	W	59-24	Н	Gillette Stadium
12/04/11	W	31-24	Н	Gillette Stadium
11/21/10	W	31-28	Н	Gillette Stadium
11/15/09	L	34-35	Α	Lucas Oil Stadium
11/02/08	L	15-18	Α	Lucas Oil Stadium
11/04/07	W	24-20	Α	RCA Dome
01/21/07*	L	34-38	Α	RCA Dome
11/05/06	L	20-27	Н	Gillette Stadium
11/07/05	L	21-40	Н	Gillette Stadium
01/16/05*	W	20-3	Н	Gillette Stadium
09/09/04	W	27-24	Н	Gillette Stadium
01/18/04*	W	24-14	Н	Gillette Stadium
11/30/03	W	38-34	Α	RCA Dome
10/21/01	W	38-17	Α	RCA Dome
09/30/01	W	44-13	Н	Foxboro
10/22/00	L	23-30	Α	RCA Dome
10/08/00	W	24-16	Н	Foxboro
12/12/99	L	15-20	Α	RCA Dome
09/19/99	W	31-28	Н	Foxboro
11/01/98	W	21-16	Α	RCA Dome
09/13/98	W	29-6	Н	Foxboro
11/30/97	W	20-17	Н	Foxboro
09/07/97	W	31-6	Α	RCA Dome
11/24/96	W	27-13	H	Foxboro
10/20/96 *-Playoffs	W	27-9	Α	RCA Dome





PASSING PERFORMANCES

Tom Brady's very first NFL start was against the Colts on Sept. 30, 2001, at Foxboro Stadium. He finished 13-of-23 for 168 yards in a 44-13 Patriots win. Brady owns a 8-3 record in the regular season against Indianapolis and 3-1 record in the postseason. He has thrown three touchdowns against the Colts in six of those games. He is 5-2 in the regular season in home games and 3-0 at home in the postseason.

TOM BRADY VS. INDIANAPOLIS (8-3) (REGULAR SEASON)

		(HEODEAN DEADON)							
Date	Α	С	Yd	%	TD	- 1	RT	W/L	Score
09/30/01	23	13	168	56.5	0	0	79.6	W	44-13
10/21/01	20	16	202	80.0	3	0	148.3	W	38-17
11/30/03	35	26	236	74.3	2	2	87.3	W	38-34
09/09/04	38	26	335	68.4	3	1	111.2	W	27-24
11/07/05	33	22	265	66.7	3	0	121.4	L	21-40
11/05/06	35	20	201	57.1	0	4	34.0	L	20-27
11/04/07	32	21	255	65.6	3	2	95.2	W	24-20
11/15/09	42	29	375	69.0	3	1	110.7	L	34-35
11/21/10	25	19	186	76.0	2	0	123.1	W	31-28
12/04/11	38	29	289	76.3	2	0	114.9	W	31-24
11/18/12	35	24	331	68.6	3	0	127.2	W	<u>59-24</u>
Totals	356	245	2843	68.8	24	10	103.5		8-3

TOM BRADY VS. INDIANAPOLIS (3-1) (POSTSEASON)

<u>Date</u>	Α	С	Yd	%	TD	- 1	RT	W/L	Score
01/18/04	37	22	237	59.5	1	1	76.1	Ŵ	24-14
01/16/05	27	18	144	66.7	1	0	92.2	W	20-3
01/21/07	34	21	232	61.8	1	1	79.5	L	34-38
01/11/14	25	13	198	52.0	0	0	78.4	W	43-22
Totals	123	74	613	60.2	3	2	81.0		3-1

PATRIOTS ON SUNDAY NIGHT

The Patriots are 21-16 all-time on Sunday Night Football, including 1-0 in 2014 after a 43-17 win vs. Cincinnati on Oct. 5, 2014 at Gillette Stadium. New England is 13-6 at home and 8-4 at Gillette Stadium on Sunday Night Football. The Patriots were 2-0 on Sunday Night Football in 2013 after a 30-23 win at Atlanta on Sept. 29 and a 34-31 come-from-behind overtime win vs. Denver on Nov. 24.

NBC (9-7)

DATE	OPPONENT	SCORE
09/24/06	vs. DEN	7-17 L
11/05/06	vs. IND	20-27 L
09/16/07	vs. SD	38-14 W
11/18/07	at BUF	56-10 W
11/25/07	vs. PHI	31-28 W
10/12/08	at SD	10-30 L
11/02/08	at IND	15-18 L
11/15/09	at IND	34-35 L
11/14/10	at PIT	39-26 W
12/19/10	vs. GB	31-27 W
11/13/11	at NYJ	37-16 W
09/23/12	at BAL	30-31 L
12/16/12	vs. SF	34-41 L
09/29/13	at ATL	30-23 W
11/25/13	vs. DEN	34-31 W (OT)
10/05/14	vs. CIN	43-17 W

ESPN (9-6)

DATE	OPPONENT	SCORE
11/08/87	at NYG	10-17 L
11/20/88	at MIA	6-3 W
12/10/89	at MIA	10-31 L

PATRIOTS ON SUNDAY NIGHT (CONT.)

11/10/91	at MIA	20-30 L
11/27/94	at IND	12-10 W
12/01/96	at SD	45-7 W
09/13/98	vs. IND	29-6 W
09/26/99	vs. NYG	16-14 W
12/05/99	vs. DAL	13-6 W
11/18/01	vs. STL	17-24 L
11/17/02	at OAK	20-27 L
12/22/02	vs. NYJ	17-30 L
11/16/03	vs. DAL	12-0 W
11/14/04	vs. BUF	29-6 W
10/30/05	vs. BUF	21-16 W

TNT (2-3)

DATE	OPPONENT	SCORE
10/04/92	at NYJ	21-30 L
09/26/93	at NYJ	7-45 L
10/18/95	vs. DEN	3-37 L
10/27/96	vs. BUF	28-25 W
09/14/97	vs. NYJ	27-24 W (OT)

ABC (1-0)

DATE	<u>OPPONEN I</u>	SCORE
09/24/78	at OAK	21-14 W

BRADY ON SNF

QB Tom Brady owns a 13-8 record in 21 games playing on Sunday Night Football, including a 1-0 record in 2014 following the Patriots' 43-17 victory over the Cincinnati Bengals on Oct. 5, 2014 at Gillette Stadium. His best statistical performance on Sunday Night Football came in Week 10 of the 2007 season when he completed 31-of-39 pass attempts for 373 yards and five touchdowns, including four to wide receiver Randy Moss, in a 56-10 rout of the Buffalo Bills at Ralph Wilson Stadium [11/18].

Brady has thrown for over 300 yards ten times in Sunday Night Football games, including his last five games. Brady threw for over 300 yards in both Sunday night games in 2013 with 316 yards at Atlanta and 364 yards vs. Denver.

<u>Date</u>	OPP.	ATT	CMP	YDS	TD	INT	LG	W/L	SCORE
11/18/01	StL	27	19	185	1	2	27	Ĺ	17-24
11/17/02	@Oak	30	18	172	0	0	33	L	20-27
12/22/02	NYJ	37	19	133	1	1	15	L	17-30
11/16/03	Dal	34	15	212	0	0	57	W	12-0
12/20/03	@NYJ	25	15	138	2	0	35t	W	21-16
11/14/04	Buf	35	19	233	2	1	47	W	29-6
10/30/05	Buf	21	14	199	1	0	37	W	21-16
09/24/06	Den	55	31	320	1	0	31	L	7-17
11/05/06	Ind	35	20	201	0	4	39	L	20-27
09/16/07	SD	31	25	279	3	1	34	W	38-14
11/18/07	@Buf	39	31	373	5	0	43t	W	56-10
11/25/07	Phi	54	34	380	1	0	42	W	31-28
11/15/09	@lnd	42	29	375	3	1	63t	L	34-35
11/14/10	@Pit	43	30	350	3	0	45	W	39-26
12/19/10	GB	24	15	163	2	0	35	W	31-27
11/13/11	@NYJ	39	26	329	3	0	53	W	37-16
09/23/12	@Bal	41	28	335	1	0	59	\L\	30-31
12/16/12	SF	65	36	443	1	2	53	L'	34-41
09/29/13	@Atl	31	20	316	2	0	49	W	30-23
11/24/13	DEN	50	34	364	3	0	43		4-31 (OT)
10/05/14	CIN	35	23	292	2	0	30	W	43-17
Totals Totals		793	501	5792	37		12	63t	13-8





CONNECTIONS

NEW ENGLAND TIES

- Colts QB Matt Hasselbeck was an honorable mention All-America selection by USA Today as a senior at Xaverian Brothers HS in Westwood, Mass. after completing 90-of-120 passes for 1,490 yards and seven touchdowns. He also earned three letters in basketball and two in baseball. Hasselbeck played collegiately at Boston College, where he played in 37 games with 21 starts, finishing fifth on the Eagles' career passing list with 4,548 yards. His father, Don, played tight end for the Patriots from 1977-83, while his younger brothers, Tim and Nathaniel, also played college football at Boston College. In 1992, Hasselbeck served as a ball boy for the Patriots.
- Colts OL Gosder Cherilus attended Somerville (Mass.) HS, where he played tackle on both sides of the ball and was an All-Scholastic selection as a senior by both the Boston Globe and Boston Herald. He also played on the basketball team and competed in the shot put for the track team. Cherilus played collegiately at Boston College, where he started 51 consecutive games (37 at right tackle and 14 at left tackle) and was a team captain and second-team All-ACC selection as a senior in 2007.
- Colts CB Darius Butler attended the University of Connecticut from 2004-08, where he started all 45 games he appeared in, tallying 180 tackles, three forced fumbles, 10 interceptions, 26 passes defensed and two touchdowns.
- Colts OL Anthony Castonzo attended Boston College, where he set a school record with 54 career starts. He was a team captain as a senior in 2010, giving up only one sack and collecting first-team All-ACC and third-team All-America honors.
- Colts quarterbacks coach Clyde Christensen served on the Holy Cross coaching staff in 1989 as the receivers/tight ends coach and in 1990 as the offensive coordinator.
- ★ Colts defensive line coach Gary Emanuel began his coaching career as an assistant offensive line coach at Plymouth (N.H.) State University in 1981 before serving as the school's offensive coordinator/offensive line coach from 1982-84. Emanuel later coached linebackers at Massachusetts from 1986-88 before serving as the defensive line coach at Dartmouth from 1988-91.
- Colts linebackers coach Jeff Fitzgerald began his coaching career as a graduate assistant at the University of Connecticut in 1985.
- Colts offensive line coach Joe Gilbert served as the offensive line coach/ recruiting coordinator at Northeastern from 1991-93 before leaving for Maine, where he was the offensive line coach from 1994-95 and the offensive coordinator
- Colts offensive quality control coach Frank Giufre coached the offensive line at Sacred Heart University from 2004-06 before serving as the run game coordinator/offensive line/tight ends coach at Maine from 2007-11.
- Colts strength and conditioning coach Roger Marandino began his coaching career as a graduate assistant strength and conditioning coach at the University of Connecticut from 1993-95 before serving as the director of strength and conditioning at Brown from 1995-2011.

INDIANAPOLIS TIES

- Patriots DE Rob Ninkovich was a two-year letterman at Purdue, where he appeared in 23 games with five starts from 2004-05. He amassed 71 career tackles, two interceptions, two forced fumbles, one fumble recovery and one touchdown reception. Ninkovich earned second-team All-Big Ten honors as a senior in 2005 after registering 48 tackles, eight sacks, two interceptions, two forced fumbles and one fumble recovery.
- Patriots DT Chris Jones attended Brownsburg (Ind.) HS, where he earned all-state honors as a senior in 2008 after recording seven sacks. He played collegiately at Bowling Green, where he appeared in 50 games with 43 consecutive starts, posting 157 tackles, 28 sacks, six forced fumbles and five fumble recoveries. Jones was a team captain in 2011 and 2012, was named to three straight All-MAC teams and earned MAC Defensive Player of the Year honors as a senior in 2012 after finishing third in the nation with 121/2 sacks.
- The Transmission of the Patriots RB Jonas Gray was a four-year letterman at Notre Dame, where he appeared in 34 games with five starts from 2008-11. For his career, Gray rushed 189 times for 1,100 yards and 12 touchdowns.
- Patriots head coach Bill Belichick began his NFL coaching career with the Baltimore Colts as an assistant to Head Coach Ted Marchibroda in 1975.
- Patriots linebackers coach Patrick Graham was a graduate assistant at Notre Dame from 2007-08.

FORMER PATRIOTS

- ★ Colts K Adam Vinatieri began his NFL career with New England after signing as a free agent on June 28, 1996. He played 10 seasons with the Patriots from 1996-2005, appearing in all 16 games each season. Vinatieri was selected to the Pro Bowl in 2002 and 2004, and he is the Patriots all-time leading scorer with 1,158 career points. He hit a last-minute game-winning field goal in the Patriots Super Bowl victories against the St. Louis Rams in 2002 and against the Carolina Panthers in 2004.
- ★ Colts CB Darius Butler was originally drafted by New England in the second round [41st overall] of the 2009 NFL Draft. He played in 29 games with eight starts from 2009-10, totaling 58 tackles, 14 passes defensed, one fumble recovery and three interceptions – one of which he returned 91 yards for a touchdown. Butler was waived by the Patriots on Sept. 7, 2011.

CONNECTIONS (CONT'D)

- Colts S Sergio Brown was originally signed by New England as a rookie free agent on April 29, 2010. He played in 26 games with three starts from 2010-11, totaling 48 tackles, one pass defensed, one interception and one fumble recovery before eventually being waived on Aug. 31, 2012.
- ★ Colts DL Kelcy Quarles was claimed off waivers by New England from N.Y. Giants on Aug. 31, 2014 before being waived and signed to the practice squad on \$1,000 to \$1.000 to \$ Sept. 6, 2014. Quarles was then signed by the Colts from the Patriots practice squad on Sept. 16, 2014.

* Patriots DE Chandler Jones [24] is the younger brother of Colts DL Arthur Jones [28]. Both attended Union-Endicott [N.Y.] HS and played collegiately at Syracuse University. Their brother, Jon (27), is the current UFC Light Heavyweight Champion and is considered one of the greatest pound-for-pound fighters in the

FORMER COLLEGE TEAMMATES

- Patriots CB Darrelle Revis and Colts S Laron Landry were teammates in the secondary for the New York Jets in 2012.
- Patriots S Patrick Chung and Colts S Colt Anderson were teammates in the secondary for the Philadelphia Eagles in 2013.
- Colts general manager Ryan Grigson was serving as the Philadelphia Eagles director of college scouting when the team signed Patriots CB Kyle Arrington as a rookie free agent on April 28, 2008 and Patriots WR Danny Amendola to the practice squad on Jan. 7, 2009.
- Patriots tight ends coach Brian Daboll was in his first year as the Cleveland Browns offensive coordinator in 2009, when Colts assistant special teams coach Brant Boyer got his first NFL coaching job as a training camp coaching intern with the club.
- Patriots RB Jonas Gray (practice squad) and Colts DL Arthur Jones were teammates on the Baltimore Ravens in 2013.

FORMER COLLEGE TEAMMATES

- * Patriots OL Cameron Fleming (2010-13) played for Colts offensive coordinator Pep Hamilton at Stanford from 2011-12, when Hamilton was the offensive coordinator/ quarterbacks coach for the team. Colts TE Coby Fleener (2008-11), WR Griff Whalen (2008-11) and QB Andrew Luck (2009-11) were also teammates of Fleming at Stanford.
- ↑ Patriots LB Dont's Hightower and Colts RB Trent Richardson were teammates at Alabama from 2009-11.
- * Patriots WR Brandon LaFell (2005-09), RB Stevan Ridley (2007-10), Colts DT Ricky Jean Francois (2006-08) and S Laron Landry (2003-06) were teammates at Louisiana State.
- ★ Patriots DL Dominique Easley (2010-13), Colts C Jonotthan Harrison (2010-13), T Xavier Nixon (2009-12) and CB Loucheiz Purifoy (2011-13) were teammates at Florida.
- ★ Patriots TE Michael Hoomanawanui (2007-09), DB Tavon Wilson (2008-11), Colts CB Vontae Davis (2006-08) and G Hugh Thornton (2009-12) were teammates at Illinois.
- Patriots DE Rob Ninkovich played his junior season at Purdue in 2004 under Colts defensive line coach Gary Emanuel, who was then serving as the school's assistant head coach/defensive ends.
- * Patriots OL Sebastian Vollmer played his senior season in 2008 at Houston under Colts offensive line coach Joe Gilbert, who was then serving as the school's offensive line coach. Vollmer earned first-team All-Conference USA honors that season after starting all 13 games and allowing only one sack in 610 passing
- Patriots RB Brandon Bolden and Colts WR Donte Moncrief were offensive teammates at Mississippi in 2011.
- Patriots C Bryan Stork and Colts OLB Bjoern Werner were teammates at Florida State from 2010-12.
- Colts special teams coordinator Tom McMahon (special teams coordinator, 2009-11), Patriots WR Danny Amendola (2009-12), TE Michael Hoomanawanui [2010-11], offensive coordinator/quarterbacks Josh McDaniels (offensive coordinator/quarterbacks, 2011) and defensive assistant Brendan Daly (defensive line, 2009-11) formerly played or coached for the St. Louis Rams.
- Patriots DB Tavon Wilson played his senior season in 2011 at Illinois under Colts secondary coach Mike Gillhamer, who was then serving as the school's sec-
- ondary coach. ★ Patriots **FB James Develin** spent his entire four-year college career (2006-09) at Brown under the guidance of Colts strength and conditioning coach Roger Marandino, who was the school's director of strength and conditioning from 1995-2011.
- Patriots defensive coordinator Matt Patricia was a graduate assistant at Syracuse from 2001-03, when Colts running backs coach David Walker was serving as the running backs coach for the Orange.

 ★ Patriots linebackers coach Patrick Graham was a graduate assistant at
- Notre Dame from 2007-08, during the sophomore and junior seasons of Colts Sergio Brown's collegiate career. In 2008, Patriots RB Jonas Gray also joined the Fighting Irish as a freshman tailback.





PATRIOTS 43, BRONCOS 21

November 2, 2014 ★ Gillette Stadium

	1	2	3	4	Final
Denver Broncos	7	0	14	0	- 21
New England Patriots	3	24	10	6	- 43

The New England Patriots and Tom Brady out-dueled the Denver Broncos and Peyton Manning in the 16th meeting of the quarterbacks. Brady is now 11-5 when facing a Manning-led team.

It marked the 200th career start for Brady, who has more wins (155) in his first 200 starts than any other NFL quarterback. Manning is second with 136 wins in his first 200 starts.

Brady finished 33-of-53 for 333 yards and four touchdown passes. His 333 yards moved him past Pro Football Hall of Famer John Elway for the fifth-most passing yards in NFL history.

WR Julian Edelman returned a second-quarter punt 84 yards for a team record fourth career punt returned for a touchdown. TE Rob Gronkowski caught nine passes for 105 yards and a touchdown, and DE Rob Ninkovich and CB Brandon Browner both had interceptions that helped lead to touchdowns.

The game was not too competitive after the first quarter. Denver took a 7-3 first-quarter lead, but New England scored 24 points in the second frame to take a 27-7 halftime lead.

After a 29-yard field goal early in the second quarter closed the gap to 7-6, Ninkovich picked off a Manning pass deep in Denver territory for a Patriots first down at the Denver 34-yard line. The Patriots converted the turnover into a 5-yard touchdown pass from Brady to Edelman for a 13-7 lead. After forcing Denver to punt on the next series, Edelman raced 84 yards for a touchdown to put the Patriots in front, 20-7.

The Patriots got the ball back with 2:05 to play in the first half and for the eighth time in nine games, New England scored in the final two minutes of the first half. Brady engineered a 9-play, 57-yard drive that was highlighted by a 26-yard pass to Edelman for a first down at the Denver 23-yard line. Brady finished the drive with a 5-yard touchdown pass to RB Shane Vereen for a 27-7 lead heading into halftime.

Denver tried to get back into the game in the third quarter. The Patriots first drive ended in an interception that led to a Denver touchdown to close the gap to 27-14. However, New England scored on their next two drives to take a 37-14 lead. First, K Stephen Gostkowski drilled a 45-yard field goal. On the next series, Browner picked off Manning and returned the ball 30 yards to the Denver 20-yard line. On the very next play, Brady connected with WR Brandon LaFell for a 10-yard touchdown and a 37-14 lead.

The Broncos added a touchdown on the ensuing drive, but New England responded with a 14-play, 80-yard drive that ended with a 1-yard touchdown pass to TE Rob Gronkowski early in the fourth quarter for a 43-14 Patriots lead. It marked Gronkowski's 50th career touchdown reception in just his 59th NFL game. He tied Randy Moss for the second-fastest to reach 50 touchdown receptions.

PATRIOTS WIN STREAK ROLLS ON

The Patriots won their fifth consecutive game, the longest current winning streak in the NFL. New England and Denver entered the game tied for the league's longest winning streak (4). The Patriots have not lost since a 41-14 defeat at Kansas City on Sept. 29. Over their five-game winning streak, the Patriots have averaged 40.2 points per game.



HOME IS WHERE THE WINS ARE

With the win over the Broncos, New England has now won 34 straight games at home against AFC opponents. The 34 straight home wins against a conference is the longest in NFL history (following the 1970 merger). The Miami Dolphins are second in NFL history with 21 straight home conference wins [1971-1974]. The Patriots last loss at home against an AFC opponent was a 33-10 loss vs. Pittsburgh on Nov. 30, 2008.

HALFTIME HELP

The Patriots have been very successful in the final two minutes of the first half in 2014. New England has scored in the final two minutes of the game in eight of the first nine games this season, including three field goals as time has expired. Against Denver, Tom Brady found Shane Vereen on a 5-yard TD strike with eight seconds remaining. Overall, through nine games this season, New England has scored 12 times after the first-half two-minute warning, good for 56 total points.

2014 PATRIOTS SCORING PLAYS IN THE FINAL TWO MINUTES OF THE FIRST HALF

Date	Opponent	Time Remaining	Scoring Play
09/07	at Miami	:06	S. Gostkowski 45-yd FG
09/14	at Minnesota	:09	Cha. Jones 58-yd return of blocked FG
09/21	Oakland	:00	S. Gostkowski 21-yd FG
10/05	Cincinnati	1:12	S. Gostkowski 48-yd FG
10/05	Cincinnati	:09	S. Gostkowski 19-yd FG
10/12	at Buffalo	1:43	S. Gostkowski 42-yd FG
10/12	at Buffalo	:00	S. Gostkowski 53-yd FG
10/16	N.Y. Jets	:00	S. Gostkowski 39-yd FG
10/26	Chicago	1:52	R. Gronkowski 2-yard touchdown pass
10/26	Chicago	1:07	B. LaFell 4-yard touchdown pass
10/26	Chicago	0:55	R. Ninkovich 15 yd fumble return
11/02	Denver	:08	S.Vereen 5-yard touchdown pass

PICKS FOR POINTS

Patriots scored 14 points off of turnovers against the Broncos, and now have scored 74 points off of takeaways in 2014. Against Denver, Rob Ninkovich intercepted a Peyton Manning pass in the second quarter, setting up a 4-play, 34-yard drive that ended in the Patriots' first touchdown of the afternoon and. Brandon Browner intercepted a Manning pass in the third quarter and returned the pick 30 yards to the Broncos' 10-yard line. Tom Brady hit Brandon LaFell for a 10-yard scoring pass on the next play to give the Patriots a 37-14 lead.

PATS SCORE FIRST AND WIN AGAIN

The Patriots scored first on a 49-yard field goal by Stephen Gostkowski in the first quarter. It is the fifth straight game that the Patriots have scored first (all victories).





SUCCESSFUL STARTS

The Patriots are off to a 7-2 record or better for the eighth time in team history and for the second season in a row. The Patriots also started the year with a 7-2 or better record in 2013, 2010, 2007, 2004, 2003, 1980 and 1978.

SWAT TEAM IN EFFECT

The Patriots had eight passes defensed vs. Denver, setting a season-high in that category. The previous season-best was seven passes defensed at Minnesota on Sept. 14. Patrick Chung led the way for the Patriots with a career-high three passes defensed.

HOT WHEN IT'S COLD

The game time temperature was 35 degrees and Tom Brady improved his career regular-season record as a starter to 33-4 in games where the temperature at kickoff was under 40 degrees. In his last 15 such games, Brady is 14-1 and has thrown 36 touchdowns and just six interceptions. In his career as a starter in home games where the temperature is under 40 degrees at kickoff, Brady is 23-3 with 46 touchdowns and 14 interceptions. Including playoffs, he is 43-6 overall in such games.



BRADY MAKES 200TH START

Tom Brady made his 200th career regular-season start against Denver and is now one of eight NFL quarterbacks to start at least 200 games. The other quarterbacks with 200 starts are Brett Favre (298), Peyton Manning (247), Dan Marino (240), Fran Tarkenton (239), John Elway (231), Vinny Testaverde (214) and Warren Moon (203).

MOST WINS IN 200 STARTS

Brady has 155 career regular-season wins in his first 200 regular-season starts (155-45, .775). Brady has more wins than any other quarterback in his first 200 regular-season starts. Peyton Manning is second with 136 victories in his first 200 starts.

MOST WINS BY A STARTING QB THROUGH 200 REGULAR SEASON STARTS

Quarterback	Wins Through 200 Starts
Tom Brady	155
Peyton Manning	136
Dan Marino	125
John Elway	124

BRADY TIES FAVRE

Brady had his 62nd career 300-yard game and the third of the season after finishing with 333 passing yards. He tied Brett Favre for the fourth-most 300-yard games in NFL history and is third among active NFL quarterbacks, behind NFL-leader Peyton Manning (89) and Drew Brees (83).

NFL QUARTERBACK 300-YARD GAMES (*ACTIVE)

<u>Player</u>	300-Yard Games
Peyton Manning*	89
Drew Brees*	83
Dan Marino	63
Tom Brady*	62
Brett Favre	62
Kurt Warner	52
Dan Fouts	51
Warren Moon	49
Tony Romo*	45

BRADY PASSES ELWAY

Tom Brady moved past Pro Football Hall of Famer John Elway (51,475) for fifth all-time on the NFL list on a 6-yard completion to WR Julian Edelman in the third quarter. He entered the Denver game needing 268 yards to move past Elway. Brady now has 51,541 career passing yards.

MOST PASSING YARDS IN NFL HISTORY (*ACTIVE)

Passing Yards
71,838
67,536
61,361
53,605
51,541
51,475
49,325

BRADY BEATS EVERYBODY

Tom Brady entered the Denver game with a 4-5 record against the Broncos, the only team he had a losing record against in the regular season. With the win, Brady now has a record of .500 or better against every NFL team.

FOUR STRAIGHT WITH AT LEAST 3 TDS

Tom Brady threw for four touchdowns against the Broncos, marking his fourth consecutive game with three or more touchdowns and the third time in the last four games that he has had four or more touchdowns. Brady had four touchdowns at Buffalo (10/12), three vs. N.Y. Jets (10/16) and five vs. Chicago (10/26).





BRADY HAS 22 FOUR-TD GAMES

Tom Brady had his 22nd game with four or more touchdowns and moved out of a fourth-place tie with Dan Marino.

MOST GAMES WITH 4+ TD

Peyton Manning	33
Orew Brees	25
Brett Favre	23
Гот Brady	22
Dan Marino	21
Johnny Unitas	17

EDELMAN SETS PUNT RETURN MARK

Julian Edelman returned a second-quarter punt 84 yards for a touchdown and now has a franchise-best four punt returns for a touchdown. Edelman had a franchise record 94-yard touchdown return vs. Miami [11/2/11], a 72-yard return for a touchdown vs. Kansas City [11/21/11] and a 68-yard return for a touchdown 11/18/12 vs. Indianapolis.

MOST PUNT RETURN TOUCHDOWNS/PATRIOTS CAREER 4 Julian Edelman

- 3 Troy Brown 3 Irving Fryar
- 2 Mike Haynes

PATRIOTS MOST PUNT RETURNS OF 30 OR MORE YARDS

Troy Brown	14
Julian Edelman	13
Irving Fryar	13
Mike Haynes	13

BETTER THAN AVERAGE

HIGHEST PUNT RETURN AVERAGE IN NFL HISTORY (MIN. 75 PUNT RETURNS)

<u>Player</u>	Punt RT Avg.	<u>Year</u>
George McAfee (Chicago)	12.8 (112-1,431)	(1940-41, 1945-1950)
Jack Christiansen (Detroit)	12.8 (85-1,084)	(1951-58)
Claude Gibson (SD/OAK)	12.6 (110-1,381)	(1961-65)
Julian Edelman (NE)	12.5 (125-1,568)	(2009-present)
Devin Hester (CHI/ATL)	12.3 (276-3,392)	(2006-present)

DIVIDE AND GRONK-ER

Rob Gronkowski now has 51 career touchdowns overall (50 receiving, 1 rushing), which ranks second in team history to the 68 total touchdowns by Stanley Morgan.

MOST CAREER TOUCHDOWNS BY A PATRIOTS PLAYER

<u>Player</u>	Touchdowns
1. Stanley Morgan	68
2. Rob Gronkowski	51
3. Ben Coates	50
4. Randy Moss	50
5. Sam Cunningham	n 49
6. Jim Nance	46
7. Tony Collins	44

MOST TOUCHDOWN RECEPTIONS BY A PATRIOTS PLAYER

Player	Touchdowns
1. Stanley Morgan	67
2. Rob Gronkowski	50
2. Ben Coates	50
2. Randy Moss	50

BROWNER HAS FIRST PICK

Brandon Browner picked off a Peyton Manning pass in the third quarter and returned it 30 yards to the 10-yard line to set up a 10-yard touchdown pass from Tom Brady to Brandon LaFell. The interception was Browner's first as a Patriot. Browner also had some key defensive plays, notably with tight coverage on Demaryius Thomas on third down on the Broncos' second offensive possession of the game to complete the Patriots defense's second straight three-andout to begin the game. Browner also provided tight coverage on Thomas in the second quarter, helping to force an incompletion on second-and-20, setting up a third-and long that the Broncos did not convert, and Julian Edelman returned the ensuing punt 84 yards for a touchdown and a 20-7 Patriots lead in the second quarter.

GRONKOWSKI HEATING UP

Gronkowski finished with 105 yards on nine receptions for his 15th career game with 100 or more receiving yards and his second consecutive game having broken the mark. He has done it three times so far in 2014. Gronkowski's 15 100-yard games extended his team record for most 100-yard receiving games by a tight end.





ALLEN GOES LONG

Ryan Allen had a career-long 67-yard punt in the fourth quarter. His previous best was a 65-yarder in his first NFL game at Buffalo on Sept. 8, 2013. The punt was the longest for the Patriots since Chris Hanson had a 70-yard punt in the 2008 season opener vs. Kansas City on Sept. 8, 2008.

GOSTKOWSKI ON GOOD PACE

Stephen Gostkowski has 24 field goals so far in 2014, putting him on pace to finish with 43 field goals, which would be the second highest single-season total in NFL history.

MOST FIELD GOALS MADE IN A SEASON/NFL

<u>Player</u>	Field Goals	Year
David Akers (San Francisco)	44	2011
Neil Rackers (Arizona)	40	2005
Olindo Mare (Miami)	39	1999
Jeff Wilkins (St. Louis)	39	2003
Stephen Gostkowski (Patriots	38	2013
Justin Tucker (Baltimore)	38	2013

GOSTKOWSKI SHARP AT THE RAZOR

Stephen Gostkowski has made 34 consecutive field goals at Gillette Stadium, including 3-for-3 in windy conditions against Denver. Gostkowski's last miss at home was a 43-yard field goal that sailed wide left vs. the New York Jets on Sept. 12, 2013.

LAFELL TIES A CAREER HIGH

Brandon LaFell had a 10-yard touchdown reception from Tom Brady in the third quarter, marking LaFell's fifth touchdown reception of the season, tying his career high. LaFell also caught five touchdown passes last year for Carolina.

NINKOVICH PICKS PEYTON

Rob Ninkovich registered his fifth NFL interception and first of the season when he picked off a QB Peyton Manning pass in the second quarter. The turnover led to a 5-yard touchdown pass from Tom Brady to Julian Edelman.

STARTING BLOCKS

- ★ DB Nate Ebner returned to action after missing the last four games due to injury.
- ★ LB Akeem Ayers made his first start as a member of the Patriots. He had a 9-yard sack of QB Peyton Manning on a fourth-down play with just over two minutes left in the second quarter.
- ★ RB Jonas Gray made his first NFL start against Denver.
- ★ Newly acquired LB Jonathan Casillas and DL Alan Branch played in their first game with the Patriots against Denver.





HOME COOKIN'

The Patriots won their 14th consecutive home game in the win vs. Denver [11/2], extending the longest current home winning streak in the NFL. The Patriots have not lost a regular-season home game since Dec. 16, 2012, when San Francisco left Foxborough with a 41-34 win.

MOST CONSECUTIVE HOME VICTORIES (CURRENT STREAKS)

New England	14
Philadelphia	9

AFC EAST HOME WIN STREAK

The Patriots have won 16 consecutive home games against AFC East opposition. The last time the Patriots lost a home game against an AFC East opponent was on Nov. 13, 2008, when the New York Jets left Gillette Stadium with a 34-31 overtime win. The Patriots are now 32-5 against the AFC East in the regular season since Gillette Stadium opened in 2002.

THE MOST CONSECUTIVE HOME WINS AGAINST DIVISION OPPONENTS SINCE 1970:

<u>Team</u>	Years	Streak
Green Bay	1994-98	18
Buffalo	1988-92	17
New England	2009-present	16
Dallas	1991-95	16
Miami	1971-75	16

DIVISIONAL DOMINANCE

The New England Patriots own a 65-18 (.783) record in regular-season AFC East games since the beginning of the 2001 season, compiling the best intra-division record of any team in the NFL.

NFL'S TOP DIVISIONAL RECORDS SINCE 2001

<u>Team</u>	W	L	T	Pct.
New England	65	18	0	.783
Indianapolis	60	23	0	.723
Green Bay	59	24	1	.708
Pittsburgh	59	27	0	.686

AFC EAST DIVISIONAL RECORDS SINCE 2001

Team	W	L	Т	Pct.	Div. Titles	Years
New England	65	18	0	.783	11	2001, 03-07, 09-13
N.Y. Jets	39	43	0	.476	1	2002
Miami	34	48	0	.415	1	2008
Buffalo	28	55	0	.337	0	_

DIVISIONAL DOMINANCE

The Patriots improved to a 65-18 (.783) record in regular season AFC East games since the beginning of the 2001 season with the win over New York (10/16). That is the best intra-division record in the NFL over that span (Indianapolis, 60-23).

42nd STRAIGHT W AT HOME VS. AFC

Tom Brady won his 42nd straight regular-season home game as a starting quarterback against an AFC opponent in the win vs. Denver (11/2). Brady is now 68-8 in his career as a starting quarterback against AFC teams at home. The last time Brady lost a home regular season game to an AFC opponent was on Nov. 12, 2006, when the Patriots lost to the New York Jets, 17-14.

DECADE OF DOMINANCE

The Patriots record of 131-38 (.775) over the past 10 seasons is the best in the NFL. Over the past 10 years, only five NFL teams have posted a winning percentage of .600 or better, including the Patriots as the only team over .700.

BEST RECORDS SINCE 2004

Team W New England 131 38 0 .775 Indianapolis 52 0 .692 117 Pittsburgh 111 59 0 .694 San Diego 105 64 0 .621 Green Bay 102 66 .607

THE GREAT EIGHT

The Patriots have the most overall wins among the original eight AFL teams.

OVERALL VICTORY TOTAL OF ORIGINAL AFL TEAMS (REGULAR AND POSTSEASON)

TEAM	W	Ĺ	T
New England Patriots	470	393	9
Oakland Raiders	459	402	11
Denver Broncos	459	398	10





WIN STREAK VS. NFC NORTH ROLLS ON

The Patriots extended their streak to 13 straight wins against NFC North teams with the win over Chicago. Since realignment in 2002, their only loss against the current NFC North was on Oct. 13, 2002, when they dropped a 28-10 decision at home against the Green Bay Packers in their very first game against the reconfigured division. The Patriots streak is the longest current streak any NFL team has against another division. Kansas City had the second longest streak at 10 straight wins against the NFC West until losing at San Francisco earlier this year.

BEST INTERCONFERENCE RECORD

Since realignment in 2002, the Patriots are now 41-9 vs. NFC clubs, the best inter-conference record in the NFL.

Team	Record
New England	41-9
Pittsburgh	34-15-1
Indianapolis	33-17
Baltimore	32-19
Tennessee	30-20
Atlanta	29-20-1

TAKING CARE OF BALL PAYS OFF

The Patriots have thrown just three interceptions in the first nine games of 2014. Since 2002, the Patriots are an NFL-best 94-11 when throwing no interceptions.

TEAM	GAMES WITH	10 INTS	W-L-T	WIN PCT.
New Eng	land	105	94-11-0	.895
Jacksonv	ille	93	56-37-0	.602
Kansas C	City	92	57-35-0	.619
Indianapo	olis	90	76-14-0	.844
Philadelpl	hia	90	65-25-0	.722
San Fran	cisco	88	68-19-1	.778
San Dieg	D	86	67-19-0	.780
Baltimore	e	85	72-13-0	.847
Denver		84	66-18-0	.786
Tennesse	ee	83	63-20-0	.759



PLAYING KEEP AWAY

The Patriots are tied for first in the NFL with Arizona with a +12 turnover differential, tied for fifth with 18 takeaways and first for fewest giveaways (6). Additionally, the 74 points scored off turnovers leads the league.

NFL LEADERS - TURNOVER	DIFFERENTIAL
TAVE AMAVO	CIVE AVAAVE

		IA	KE-AV	VAYS	G۱۱	/E-AVV	AYS	INE
Rank	Team	Int	Fum	Total	Int	Fum	Total	Diff
1t)	New England	10	8	18	3	3	6	= +12
1t)	Arizona	14	5	19	3	4	7	= +12
3)	Green Bay	12	6	18	4	4	8	= +10
4)	Cleveland	13	4	17	4	4	8	= +9
5)	Houston	10	11	21	8	6	14	+7

TURNOVERS A PLUS

The Patriots led the AFC in turnover ratio and total takeaways for three straight seasons (2010-12). The Patriots led the NFL in turnover ratio in 2010 and 2012 and finished second in the NFL in total takeaways in 2012 and 2010. The Patriots finished third in the AFC with +9 turnover ratio in 2013 and enter this week's game tied with Arizona for first with a turnover ratio of +12 and tied for fifth in the NFL with 18 total takeaways.

Year	Turnover Ratio	Total Takeaways
2012	+28	38
2011	+17	34
2010	+25	41

PICKS & SACKS

The Patriots defense forced four interceptions and registered six sacks at Minnesota (09/14/14). It is the fifth time in team history that the team has achieved that feat.

DATE	GAME	SACKS	INTERCEPTIONS
09/14/14	at Minnesota	6.0	4
12/01/96	at San Diego	6.0	4
12/04/77	at Atlanta	8.0	4
11/29/64	at Houston	7.0	4





RUSH TO



Since 2000, New England is 39-1 when a Patriot eclipses 100 yards rushing after Stevan Ridley gained 113 yards rushing vs. Cincinnati (10/05/14). The only loss during the Bill Belichick

era came at Miami on Dec. 20, 2004, when Corey Dillon rushed for 121 yards on 26 carries and the Patriots lost to the Dolphins, 29-28. Since then, New England is 26-0 with a 100-yard rusher.

SECOND-HALF LOCKDOWN

The Patriots have now won 72 straight home games when leading at halftime, adding to their NFL record. The last Patriots loss at home after leading at halftime was on Dec. 24, 2000 (vs. Miami), when the Patriots lost 27-24 after leading 21-17 at halftime. New England has never lost a game at Gillette Stadium when trailing at halftime, going 64-0 since 2002.

GROUND CONTROL

The Patriots had 220 rushing yards as a team against Cincinnati on Oct. 5, 2014. Stevan Ridley led the way with 113 rushing yards, while Shane Vereen added 90 rushing yards. It was the first time this season the Patriots broke the 200-yard rushing mark. In 2013, the Patriots achieved the feat once, totaling 267 rushing yards in the regular-season finale against Buffalo [12/29/13]. The Patriots improved to 64-7 all-time when rushing for 200 or more yards in a game.

SEASON-HIGH OUTPUT

The Patriots scored a season-high 51 points vs. Chicago on Oct. 26, 2014. It is the seventh time the Patriots have scored at least 50 points in the last eight seasons (2007-14). In that span, no other team has more than three games with 50 points.

RED HOT IN THE RED ZONE

New England is enjoying success in the red zone this season. Entering Week 11, New England's offense is second in the NFL with 185 points scored (21 TD, 3 FG) in their 36 trips to the red zone.

SUFFOCATING SECOND QUARTER

The Patriots offense has made a habit of closing the first half with points. Through nine games so far, the Patriots have scored 56 points (5 touchdowns, 7 field goals) after the first-half two-minute warning while allowing only 36 points in the entire quarter.

NOTES OF INTEREST

2014 HONORS AND AWARDS

QB Tom Brady

AFC Offensive Player of the Month (October)

DE Chandler Jones

• AFC Defensive Player of the Week (Week 2)

DL Chris Jones

AFC Special Teams Player of the Week (Week 7)

WR Julian Edelman

AFC Special Teams Player of the Week (Week 9)

BILL BELICHICK

- ★ Bill Belichick (225) is in fifth place all time on the NFL wins list. He needs five more wins to move past Curly Lambeau (229) into fourth place.
- ★ Belichick (19) needs one more postseason victory to break a tie with Don Shula (19) for second place in postseason wins, behind Tom Landry (20) for most playoff wins by a head coach.
- ★ Belichick has five conference titles and needs one more to match Don Shula, who led his teams to six Super Bowls.
- ★ Belichick has led the Patriots to 13 consecutive winning records (2001-13), third all time behind 20 by Tom Landry (1966-85) followed by 14 by Curly Lambeau (1934-47).

TOM BRADY

- \star Tom Brady has 62 career 300-yard games and is tied with Brett Favre (62) for fourth all-time for most 300 yard games and third among all active players. He is one of five players with at least 60 300-yard passing games.
- ★ Brady (4,343) reached 4,000 passing yards in 2013 for the sixth time in his career. He joins Dan Marino (6), Brett Favre (6), Drew Brees (8) and Peyton Manning (13) as the only players to have at least five seasons with 4,000 passing yards. Brady has 2,392 passing yards so far in 2014 and is on pace to finish with 4,252 yards passing.
- ★ Brady (155) led the Patriots to his 150th career regular-season win, joining Brett Favre (186) and Peyton Manning (174) as the only NFL quarterbacks with at least 150 career wins as a starter.
- ★ Brady is one of eight NFL quarterbacks with 200 career starts. His 155 wins in his first 200 starts is the most in NFL history. Peyton Manning is second with 136 wins in his first 200 starts.

JULIAN EDELMAN

- ★ Julian Edelman finished with 105 receptions in 2013 to join Wes Welker (2007-09, 11-12) and Troy Brown (2001) as the only Patriots players to reach 100 receptions in a season. Edelman averaged 6.4 receptions per game in 2013.
- ★ Edelman finished with 1,056 receiving yards in 2013 to become the 10th Patriots player to register a 1,000-yard season.
- ★ Edelman returned a second quarter punt 84 yards for a touchdown vs. Denver Nov. 2 and now has a franchise-best four punt returns for a touchdown.

ROB NINKOVICH

- * Rob Ninkovich has 13 fumble recoveries since 2010, the most of any player in the NFL over that time. Julius Peppers is second with 10.
- ★ Ninkovich is the first Patriots player with back-to-back seasons with at least eight sacks [8 in 2012 and 8 in 2013] since Willie McGinest in 1995 [11] and 1996 [9½]. He is the only player to accomplish the feat during Belichick's tenure as head coach in New England.

STEPHEN GOSTKOWSKI

- ★ Stephen Gostkowski set the franchise record for most points in a season with 158 total points in 2013. He has 101 points after nine games in 2014 and is on pace to finish with 179 points, which would be the most in NFL history. David Akers has the NFL record with 166 total points with San Francisco in 2011.
- ★ Gostkowski broke his own franchise record with 38 field goals in 2013. He originally set the record with 36 field goals in 2008. He has 24 field goals so far in 2014 and is on pace to finish with 43 field goals, which would be second all-time in NFL history. Akers has the NFL record with 44 field goals with San Francisco in 2011.





PATRIOTS 2014 CAPTAINS

The Patriots 2014 team captains were elected by their teammates.

OFFENSE

★ QB Tom Brady and C Dan Connolly

DEFENSE

★ DL Vince Wilfork, LB Jerod Mayo and S Devin McCourty

SPECIAL TEAMS

* Matthew Slater

Brady has been chosen as a captain for the 13th straight season. Wilfork is a captain for the seventh straight season, Mayo is in his sixth season serving as a captain. McCourty and Slater are captains for a fourth time, and Connolly is a captain for the first time.

BOUNCE BACK PATS

Since the beginning of 2003, the Patriots are 36-4 (.900) in regular-season games following a loss, including nine straight wins following a defeat since 2012. The Patriots have dropped back-to-back regular season games just four times since 2003 (2006, 2009, 2011 and 2012). As a starter in his career, Tom Brady is 37-8 in games following a loss.

AIRING IT OUT

The Patriots extended their streak to 46 straight home games with at least one touchdown pass in the win vs. Denver, the longest streak in post-merger NFL history. The last time the Patriots did not have a touchdown pass in a home game was in a 33-10 loss vs. Pittsburgh on Nov. 30, 2008.

MOST CONSECUTIVE HOME GAMES WITH A TOUCHDOWN PASS SINCE 1970

<u>Team</u>	Gm	Start	End	Record
New England Patriots	46	12/21/08	Current	43-3
New Orleans Saints	42	10/18/09	Current	32-10
Green Bay Packers	36	10/05/08	12/02/12	29-7
Miami Dolphins	32	09/11/83	12/22/86	26-6
Green Bay Packers	29	11/03/96	09/03/00	24-5

PROLIFIC

COMBINATION

49

Rob Gronkowski and Tom Brady have connected on 49 touchdown passes, the second-most touchdown connections between a quarterback and a tight end in NFL history.

Quarterback	Tight End Tear	nTID Connections	
Philip Rivers	Antonio Gates	San Diego	69
Tom Brady	Rob Gronkowski	New England	49
Drew Brees	Jimmy Graham	New Orleans	48
Drew Bledsoe	Ben Coates	New England	45
Peyton Manning	Dallas Clark	Indianapolis	44
Sonny Jurgensen	Jerry Smith	Washington	43
Dan Fouts	Kellen Winslow	San Diego	41
John Elway	Shannon Sharpe	Denver	41

OFFENSIVE RESURGENCE

The Patriots entered Week 5 with a 2-2 record and the 29th ranked offense in the NFL that was averaging only 20.0 points per game. Since then, New England has reeled off five straight wins, jumped 19 to spots the 9th ranked offense in the league and averaged 40.2 points per game over that stretch.

SCORING FLURRY

The Patriots scored three touchdowns in a 57-second span during the final two minutes of the first half against Chicago on Oct. 26 to turn a 17-7 lead into a 38-7 cushion. It was the fastest three-touchdown flurry in the NFL since the Patriots had three touchdowns in 52 seconds against the New York Jets on Nov. 22, 2012. The Patriots are one of three teams to score three touchdowns in under a minute since the 1970 merger, and are the only team to have achieved the feat twice.

NFL TEAMS TO SCORE THREE TDS IN LESS THAN 1 MINUTE

2014 New England Patriots vs. Chicago Bears (10-26-14) 2012 New England Patriots at New York Jets (11-22-12) 2002 Seattle Seahawks vs. Minnesota Vikings (9-29-02) 1998 Atlanta Falcons vs. Carolina Panthers (10-4-98)

HOW THE PATRIOTS SCORED THREE TOUCHDOWNS IN 57 SECONDS:

- ★ Rob Gronkowski got the scoring started by hauling in a 2-yard touchdown pass from Tom Brady with 1:57 left in the first half to make the score 24-7 and cap off a 10-play, 80-yard drive.
- ★ After the Patriots defense forced a quick three-and-out, a 42-yard Julian Edelman punt return gave New England possession at the Chicago 9-yard line, and Brady found Brandon LaFell for a 9-yard touchdown on the next play to give the Patriots a 31-7 lead with 1:07 left in the first half.
- ★ On the Bears' first play following the LaFell touchdown, Zach Moore forced a Jay Cutler fumble that was recovered by Rob Ninkovich and returned for a 15-yard touchdown and a 38-7 Patriots lead with 55 seconds left in the first half.

HALF-CENTURY CLUB

The Patriots scored 51 points against the Bears, marking the 13th time in franchise history that they have broken the 50-point barrier. New England has topped 50 points eight times since 2007. The last time the Patriots broke the 50-point mark was on Nov. 3, 2013, in a 55-31 win over Pittsburgh. The Patriots' franchise record for most points in a game is 59, achieved twice – on Nov, 18, 2012 against Indianapolis (59-24) and on Oct. 16, 2009 vs. Tennessee (59-0).

PILING UP THE RECEIVING YARDS

Rob Gronkowski and Brandon LaFell each broke the 100-yard receiving mark in the win vs. Chicago (10/26). It was the first time this season that the Patriots have had two 100-yard receivers and the 34th time in team history that the feat has occurred. The last time the Patriots had two 100-yard receivers in a game was on Dec. 15, 2013, at Miami, when Julian Edelman (139) and Danny Amendola (131) each broke the 100-yard mark.



BILL BELICHICK

WINNING SEASONS

Belichick (13 straight winning seasons) needs one more winning season to tie Curly Lambeau (14) for the second-most consecutive winning seasons all time, trailing only Tom Landry with 20.

MOVING ON UP

Belichick (225 overall career wins) needs five wins to move past Curly Lambeau (229) and move into fourth place on the NFL's all-time list.

POSTSEASON SUCCESS

Belichick (19 playoff wins) needs one more playoff win as a head coach to break a tie with Don Shula (19) and move into a first-place tie with Tom Landry (20) for most postseason wins as a head coach.

SUPER STATUS

Bill Belichick needs to reach one more Super Bowl as a head coach to tie Don Shula for the most conference titles with six.

CAREER WINS

 $\mbox{\sc Bill}$ Belichick now has 206 career regular-season wins, fifth all-time in NFL history.

HEAD COACH	CAREER WINS
Don Shula	328
George Halas	318
Tom Landry	250
Curly Lambeau	226
Bill Belichick	206

TOM BRADY

TOUCHDOWN TOM

Brady currently is tied for fourth all-time with Drew Brees with 381 career touchdowns and is one of five NFL players with at least 380 career touchdown passes.

300-YARD GAMES

Brady currently is tied with Brett Favre for fourth with 62 career 300-yard passing games. Dan Marino (63), Drew Brees (83) and Peyton Manning (89) are the only quarterbacks in front of him.

30 TD PASSES

If Brady reaches 30 or more touchdowns passes in 2014, he will become just the fourth player in NFL history with at least 30 or more touchdown passes in five seasons. Brady has 22 touchdowns so far and is on pace for 39 in 2014.

4,000-YARD PASSING SEASON

If Brady reaches 4,000 passing yards in 2014, he will be just the third player in NFL history with at least seven 4,000-yard passing seasons. Brady has 2,392 yards so far in 2014 and is on pace to finish with 4,252 passing yards.

PLAYER OF THE WEEK

Brady (24) needs three more AFC Offensive Player of the Week honors to tie Peyton Manning (27) for the most player of the week honors in NFL history.

LEAGUE LEADER

Brady has led the league in touchdown passes three times in his career and can tie Drew Brees, Len Dawson, Brett Favre, Johnny Unitas and Steve Young [4] for the most seasons leading the league in touchdown passes.



STEPHEN GOSTKOWSKI

NFL SCORING LEADER #1

Stephen Gostkowski has led the NFL in scoring in each of the last two seasons (2012-13). He can become just the fifth NFL player to lead the NFL in scoring in at least three consecutive seasons, joining Don Hutson (1940-44), and Gino Cappelletti (1963-66), Pat Harder (1947-49) and Paul Hornung (1959-61). Gostkowski leads the NFL with 73 points so far in 2014. He enters this week first in the NFL with 101 total points.

NFL SCORING LEADER #2

If Stephen Gostkowski leads the NFL in scoring in 2014, he will join Don Hutson (5) and Gino Cappelletti (5) as the only NFL players to lead the NFL in scoring in at least four seasons. Gostkowski has led the NFL in scoring in 2008, 2012 and 2013.

KICKING INTO THE RECORD BOOKS

Gostkowski [1,124] needs 35 points to become the Patriots all-time leader and move past Adam Vinatieri [1,158] and seven points to pass Gino Cappelletti [1,130] for second all-time.

ROB GRONKOWSKI

TOP-10 IN POINTS SCORED

Gronkowski (306 points scored) moved past Randy Moss (302) into seventh place on the Patriots list for most points scored. Stanley Morgan is in sixth place with 408 points.

ALL-TIME TDS

Gronkowski scored his 51st overall touchdown (50 receiving, 1 rushing) on a 1-yard touchdown pass vs. Denver on Nov. 2. His 51 total touchdowns ranks second in team history to the 68 total touchdowns by Stanley Morgan.

TIGHT END TD RECORD

Gronkowski became the first tight end in NFL history to have three consecutive 10-plus touchdown seasons (10 in 2010, 18 in 2011 and 11 in 2012). He now has eight touchdowns in 2014 and can become the first tight end in NFL history with four seasons of three touchdowns. Gates enters this week with nine touchdowns in 2014.

NFL TIGHT ENDS WITH MOST 10-PLUS TOUCHDOWN SEASONS

INFL HORT E	INDS WITH MOST TO-PLOS TOOCHDOWN SEASONS
Rob Gronkowski	3 (10 in 2010, 18 in 2011 and 11 in 2012 - 8 in 2014)
Antonio Gates	3 (13 in 2004, 10 in 2005 and 10 in 2010 - 9 in 2014)
Tony Gonzalez	3 (11 in 1999, 10 in 2003 and 10 in 2008)
Dallas Clark	2
Vernon Davis	2
Jimmy Graham	2
Shannon Sharpe	2
Wesley Walls	2

Julius Thomas

2

2 FAST 2 FIFTY

Rob Gronkowski reached 50 career touchdown receptions in his 59th NFL game vs. Denver on Nov. 2 to tie Randy Moss for the second-fastest player in NFL history to reach 50 touchdown receptions. Pro Football Hall of Famer Lance Alworth (54 games) is the only NFL player to reach the milestone in fewer games.

PLAYER GAMES TO REACH 50 TD RECEPTIONS

Lance Alworth	54
Rob Gronkowski	59
Randy Moss	59
Jerry Rice	61
Tommy McDonald	63
Bob Hayes	66

RECEPTIONS STREAK

Gronkowski enters this week with a streak of 59 consecutive regular-season games with a reception - every regular season game of his career since 2010.

LONGEST CURRENT STREAKS OF CONSECUTIVE GAMES WITH A RECEPTION BY TIGHT ENDS

97 Owen Daniels (Houston/Baltimore)

97 Jason Witten (Dallas)

91 Heath Miller (Pittsburgh)

59 Rob Gronkowski

TEAM

SEEKING A SIXTH

The Patriots have won five straight AFC East titles. If they win the division for the sixth straight season in 2014, they will join the Los Angeles Rams (7-1973-79), Pittsburgh Steelers (6-1974-79) and the Minnesota Vikings (6-1973-78) as the only teams since the merger with at least six straight division titles.

MOST CONSECUTIVE DIVISION TITLES

111001 001102001112	ATIOIOIT TITLEO		
<u>Team</u>	Division	Titles	Years
Los Angeles Rams	NFC West	7	1973-79
Pittsburgh Steelers	AFC Central	6	1974-79
Minnesota Vikings	NFC Central	6	1973-78
Dallas Cowboys	NFL Capitol/NFC East	6	1966-71
Cleveland Browns	American/Eastern Conf.	6	1950-55
New England Patriots	AFC East	5	2009-13
New England Patriots	AFC East	5	2003-07
Indianapolis Colts	AFC South	5	2003-07
Dallas Cowboys	NFC East	5	1992-96
San Francisco 49ers	NFC West	5	1986-90
Chicago Bears	NFC Central	5	1984-88
Oakland Raiders	AFC West	5	1972-76



PATRIOTS ARE MOST FREQUENT SUPER BOWL TEAM OVER LAST 30 YEARS

The Patriots have won seven conference championships since the 1985 season and have more conference titles than any other team over the last 30 years (since 1983). Additionally, the Patriots' six conference titles over the last 25 years are two more than the next closest team and New England's six conference championships in the last 20 years are also more than any other team. New England also has more conference titles over the last 15 years (5) than any other team and is tied with Pittsburgh (3) for the most conference titles over the last 10 years of any NFL team.

Most Conference Championships in Last 7 Years (2007-2013)														
New England														
Pittsburgh														
N.Y. Giants														
8 Other Teams														
Most Conference Championships in Last 10 Years (2004-2013) New England														
in Last 10 Years (2004-2013) New England														
in Last 10 Years (2004-2013)														
in Last 10 Years (2004-2013) New England														
in Last 10 Years (2004-2013) New England														
in Last 10 Years (2004-2013) New England														

Most Conference Championships in Last 15 Years (1999-2013)
New England
Pittsburgh
N.Y. Giants
Seattle
Indianapolis
St. Louis Rams
Baltimore
Most Conference Championships in Last 20 Years (1994-2013) New England
Pittsburgh
Pittsburgh
Pittsburgh

Mark Carfanana Chamaianakina	
Most Conference Championships in Last 25 Years (1989-2013)	
New England	6
Buffalo	
N.Y. Giants	. 4
Pittsburgh	. 4
San Francisco	. 4
Dallas	. 3
Green Bay	. З
Most Conference Championships in Last 30 Years (1984-2013)	
	7
in Last 30 Years (1984-2013)	
in Last 30 Years (1984-2013) New England	. 6
in Last 30 Years (1984-2013) New England Denver Denver	. 6 . 5
in Last 30 Years (1984-2013) New England Denver N.Y. Giants San Francisco Buffalo	.6 .5 .5
in Last 30 Years (1984-2013) New England Denver N.Y. Giants San Francisco Buffalo Pittsburgh	.6 .5 .5 .4
in Last 30 Years (1984-2013) New England Denver N.Y. Giants San Francisco Buffalo Pittsburgh Dallas	.6 .5 .5 .4

WHAT HAVE YOU DONE FOR ME LATELY?

Since the 2011 season, the Patriots have maintained their spot atop the NFL in terms of regular season winning percentage and regular season points scored. Since the beginning of the 2011 season, the Patriots have the NFL's highest winning percentage and have scored the most points in the NFL. The Patriots also have the NFL's second highest winning percentage since 2012 and have scored the second-most points since 2012.

HIGHEST WINNING PERCENTAGE SINCE 2011

THOUSE THE THE						
TEAM	W	L	T	PCT.	PF	PA
New England	44	13	0	.772	1795	1209
San Francisco	41	15	1	.728	1378	976
Denver	41	16	0	.719	1682	1280
Green Bay	40	16	1	.711	1687	1328
Seattle	37	20	0	.649	1390	982
Cincinnati	35	21	1	.623	1362	1159
Baltimore	36	22	0	.621	1357	1143
New Orleans	35	22	0	.614	1673	1322

HIGHEST WINNING PERCENTAGE SINCE 2012

TEAM	<u>w</u>	L_	<u> </u>	PCT.	PF	<u> </u>
Denver	33	8	0	.805	1373	890
New England	31	10	0	.756	1282	867
Seattle	30	11	0	.732	1069	667
San Francisco	28	12	1	.695	998	747
Indianapolis	28	13	0	.683	1038	934
Cincinnati	26	14	1	.646	1018	836
Green Bay	25	15	1	.622	1127	969
Baltimore	24	18	0	.571	979	877
Arizona	23	18	0	.561	852	851

HIGHEST WINNING PERCENTAGE SINCE 2013

W	L	T	PCT.	PF	PA
20	5	0	.800	892	601
19	6	0	.760	725	536
19	6	0	.760	657	422
18	7	0	.720	602	494
17	8	0	.680	681	547
17	8	1	.680	647	456
17	8	0	.680	721	580
17	8	0	.680	601	474
16	8	1	.660	627	516
	20 19 19 18 17 17 17	20 5 19 6 19 6 18 7 17 8 17 8 17 8	20 5 0 19 6 0 19 6 0 18 7 0 17 8 0 17 8 1 17 8 0 17 8 0	20 5 0 .800 19 6 0 .760 19 6 0 .760 18 7 0 .720 17 8 0 .680 17 8 1 .680 17 8 0 .680 17 8 0 .680 17 8 0 .680	20 5 0 .800 892 19 6 0 .760 725 19 6 0 .760 657 18 7 0 .720 602 17 8 0 .680 681 17 8 1 .680 647 17 8 0 .680 721 17 8 0 .680 601

MOST POINTS SCORED SINCE 2011

Team	Points
Team New England	1795
Green Bay	1687
Denver	
New Orleans	
Dallas	
Detroit	
Philadelphia	
Atlanta	
Seattle	1390

MOST POINTS SCORED SINCE 2012

Team Denver															nt :	
New England														12	282	2
Green Bay														1′	12	7
New Orleans.														1′	126	3
Dallas																
Seattle														10	069	3
Indianapolis .																
Cincinnati																
Chicago														10	11	4

MOST POINTS SCORED SINCE 2013

																												oints
Denver																												
New England					٠.																							.725
Philadelphia .		٦.													ļ	Ļ			7									.721
Dallas													ì							1								.700
Green Bay					2	1			ò	,	ij	ï	ď		1	Ţ	٥			ı.				٠			ŀ	.694
Indianapolis .							Ţ		ï.	ŗ	Ţ,					١.,	1				Ī	ū	1					.681
New Orleans.	ě.	97	ũ		Ò	8	3	i	Ċ	ò		ē						1				ī						.665
Seattle	6.			8				y,			g	ĕ		0	ě	6							8	٧,	N	9	0	.657



THE NUMBERS

Stephen Gostkowski executed a successful onside kick in a victory vs. Cleveland [12/8/13] for only the second time in team history. The first came when Jim Lee Hunt recovered a Gino Cappelletti kick at the end of the first half in a 26-10 win vs. the NY Jets [9/27/64.]

Tom Brady, Rob Gronkowski and Stevan Ridley have produced three games with a 300+yard passing/100+yards rushing/100+receiving yards performance together, second in NFL history to the 4 produced by Peyton Manning/ Edgerrin James/Marvin Harrison, Jim Kelly/Thurman Thomas/Andre Reed and Kurt Warner/Marshall Faulk/Isaac Bruce.

The Patriots have three players who have brothers that also play in the NFL - Chandler Jones (Arthur Jones/Indianapolis), Devin McCourty (Jason Mc-Courty/Tennessee) and Shane Vereen (Brock Vereen/Chicago).

The Patriots scored three touchdowns in a 57-second span vs. Chicago on Oct. 26. The Patriots are one of three teams to score three touchdowns in under a minute since the 1970 merger, and are the only team to have achieved the feat twice.

The Patriots scored 31 points in the second quarter of the 51-23 win vs. Chicago (10/26/14), marking the fourth time in team history that the team has scored 30 or more points in a quarter.

Vince Wilfork is in his 11th season with the Patriots under Bill Belichick. It is the longest a defensive player has played under Belichick in New England. Tedy Bruschi played nine seasons under Belichick.

13

The Patriots have won 13 straight games against NFC North teams. It is the longest current streak any NFL team has against another division.

<u>16</u>

The number of consecutive home wins against AFC East opponents after a 27-25 win vs. NY Jets [10/16/13].

Stephen Gostkowski has converted 32 straight fourth-quarter field goals.

<u>31</u>

Stevan Ridley (113 rushing) and Rob Gronkowski (100 receiving) each went over 100 yards in the win vs. Cincinnati (10/05/14), marking the 31st time in team history that the team had a 100 yard rusher and receiver in the same game.

34

The number of consecutive home wins against AFC opponents in the regular season. The Patriots last home loss against the AFC was a 33-10 loss vs. Pittsburgh on Nov. 30, 2008..

Since 2000, the Patriots are 39-1 when a Patriots player eclipses 100 yards rushing. The only loss during the Bill Belichick era was on Dec. 20, 2004 in a 29-28 Miami win. Since then, the Patriots are 26-0 with a 100-yard rusher.

41<u>-9</u>

Since realignment in 2002, the Patriots have the best inter-conference record in the NFL.

46

The Patriots have thrown for at least one touchdown pass in 46 straight home games, the longest streak in post-merger NFL history. New Orleans is second with a current streak of 42 straight home games with at least one touchdown pass.

49

Rob Gronkowski and Tom Brady have connected on 49 touchdown passes. It is the second-most connections between a quarterback and a tight end in NFL

72

The Patriots have won 72 straight home games when leading at halftime, adding to their NFL record. The last time the Patriots lost at home after leading at halftime was on Dec. 24, 2000, vs. Miami when they lost 27-24 after leading 21-17 at halftime.

TOM BRADY BY THE NUMBERS

Brady is tied with John Elway as the only quarterback to lead his team to five conference titles. Brady needs to play in one more Super Bowl to match DL Mike Lodish for the most Super Bowls played. Lodish played in six (four with Buffalo and two with Denver).

TOM BRADY BY THE NUMBERS (continued)

Brady tied an NFL record with his eighth start in a Conference Championship Game in 2013, joining Charlie Waters and Jack Reynolds.

11

The number of division championships by Tom Brady, the most division titles ever by a quarterback. Peyton Manning is second with 10.

<u>14</u>

The longest streak of consecutive pass completions by Brady in a regular season game (Dec. 27, 2009 vs. Jacksonville).

Brady set a Super Bowl record with 16 straight pass completions in Super Bowl XLVI vs. the New York Giants.

Tom Brady has won 42 straight regular season home games as a starting quarterback against AFC opponents.

43

The number of times Brady has led his team to victory following a fourth-quarter deficit or tie, including five times in 2013 when he led the team to a win at Buffalo, vs. New Orleans, vs. Denver, at Houston and vs. Cleveland.

86.5

Brady is 45-7 in his career in December and has the best win percentage in December for any quarterback since the merger in 1970.

<u>92.1</u>

The percent of quarterback keepers converted by Brady (93 of 101) for first downs (68-of-72 on third-and-2 or less and 25 of 29 on fourth-and-2 or less).

THE KRAFT ERA

<u>3</u>

The number of Super Bowl championships the Patriots have won since Robert Kraft purchased the team in 1994. That mark is the highest total in the NFL over that span.

The number of conference championships the Patriots have won since Robert Kraft purchased the team in 1994. That mark is the highest total in the NFL over that span. Pittsburgh is second with four conference titles since 1994.

<u>13</u>

The number of division championships won by the Patriots since Kraft purchased the team in 1994.

The number of playoff seasons earned by the Patriots in the 20 seasons since Robert Kraft purchased the team.

The number of playoff games the Patriots have appeared in since 1994, the most in the NFL. Green Bay has the second most with 29.

223

The number of consecutive home games that have been sold out, including all playoff and preseason games dating back to the 1994 season opener.

<u> 245</u>

The number of games the Patriots have won since Robert Kraft purchased the franchise in 1994. Prior to Kraft's ownership, the team had won 225 total games in its entire history from 1960-93.

THE BELICHICK ERA

Bill Belichick is the first coach to lead his team to four 500-point seasons [2007, 2010, 2011, 2012].

Bill Belichick is fifth all-time in wins with 225. Curly Lambeau is fourth with 229 career wins.

Bill Belichick (206) is one of six NFL coaches with at least 200 regular season wins.

Belichick has been a part of eight Super Bowls overall, including five as a head coach and three as an assistant coach.

11

The number of 11-win seasons by Bill Belichick, second to Don Shula's 13.




BELICHICK NEWS & NOTES

20TH SEASON AS HEAD COACH • 40TH NFL SEASON

Overall Record: 225-116 (.660) • Regular Season: 206-107 (.658) • Postseason: 19-9 (.679)

With Patriots overall (2000-14): 188-71 (.726)

Super Bowl Titles: 5 [86, 90, 01, 03, 04] • **Conf. Titles:** 8 [86, 90, 96, 01, 03, 04, 07, 11] **Division Titles:** 18 [75, 78, 86, 89, 90, 96, 98, 01, 03, 04, 05, 06, 07, 09, 10, 11, 12, 13]



Bill Belichick is the only head coach in NFL history to win three Super Bowl titles in a four-year span. He has won more regular season games (123) and more games overall (136) during a 10-year stretch (2002-2011) than any other coach in NFL history. In the 2007 season, Belichick led the Patriots to the fourth undefeated and untied regular season in NFL history and the first since the NFL established a 16-game schedule in 1978. His 40 consecutive years as an NFL coach are second in NFL history to 42 by Pittsburgh defensive coordinator Dick LeBeau.



AMONG THE GREAT

Bill Belichick has recorded 225 career wins, which is fifth all-time in NFL history. Belichick owns a career winning percentage of .660, which is third all-time, behind George Halas (.682) and Don Shula (.667).

TOP WINNING PERCENTAGE AMONG HEAD COACHES WITH AT LEAST 160 WINS (INCL. POSTSEASON)

HEAD COACH	TEAM(S)	YEARS	W	L	Т	PCT.
George Halas	CHI	1920-29,33-41,46-55,58-67	324	151	31	.682
Don Shula	BAL/MIA	1963-95	347	173	6	.667
BILL BELICHICK	CLE/NE	1991-95,00-14	225	116	0	.660
Curly Lambeau	GB/CHI/WAS	1921-53	229	134	22	.630

NOTE: Winning percentage calculated using current NFL rules, counting a tie as a half-win, half-loss.

MOVING ON UP

Bill Belichick is in fifth place on the NFL wins list with 225 career wins.

MOST WINS NFL COACHES

HEAD COACH	TEAM(S)	YEARS	W	L	T
Don Shula	BAL/MIA	1963-95	347	173	6
George Halas	CHI	1920-29, 33-41, 46-55, 58-67	324	151	31
Tom Landry	DAL	1960-88	270	178	6
Curly Lambeau	GB/CHI/WA	AS1921-53	229	134	22
BILL BELICHICK	CLE/NE	1991-95,00-14	225	116	0

NOTE: Winning percentage calculated using current NFL rules, counting a tie as a half-win, half-loss.

A WINNING EXTENSION

Bill Belichick has led the Patriots to a winning record for 13 consecutive seasons (2001-2013). The only other NFL coach to have at least 10 consecutive winning seasons with one team since the 1970 merger was Tom Landry, who led the Dallas Cowboys to 16 consecutive winning seasons (1970-1985).

BETTER THAN AVERAGE

Bill Belichick has led the Patriots to 13 straight winning seasons (2001-2013). Belichick's 13 straight winning seasons are third all-time, behind 20 by Landry [1966-85] and 14 by Curly Lambeau with Green Bay [1934-47].

MOST CONSECUTIVE SEASONS WITH A WINNING RECORD

HEAD COACH	TEAM	YEARS
Tom Landry	Dallas	20 - 1966-1985
Curly Lambeau	Green Bay	14 - 1934-1947
Bill Belichick	New England	13 - 2001-2013
Curly Lambeau	Green Bay	12 - 1921-1932
George Halas	Chicago	10 - 1933-1942
John Madden	Oakland	10 - 1969-1978

CAREER MILESTONE FOR BELICHICK

Belichick (206) reached 200 career regular-season wins with the victory over Minnesota (9/14/14) to become just the sixth NFL head coach to achieve that feat, joining Don Shula (328), George Halas (318), Tom Landry (250), Curly Lambeau (226) and Marty Schottenheimer (200).

NUMBER OF GAMES TO 200 WINS

282 Don Shula

288 George Halas

300 Curly Lambeau

306 Bill Belichick

319 Tom Landry

327 Marty Schottenheimer

Head Coach	Teams	W-L-T (regular season)
Don Shula	Colts/Dolphins	328-156-6
George Halas	Bears	318-148-6
Tom Landry	Cowboys	250-162-6
Curly Lambeau	Packers/Cardinals/Reds	kins 226-132-22
Bill Belichick	Browns/Patriots	206-107-0





MANNING ON BELICHICK

Peyton Manning on Bill Belichick

"Coach Belichick is the best coach that I've ever competed against. I think it's safe to say he'll go down as the greatest NFL coach of all-time. His teams are always well-coached, always well-disciplined, and you know it's going to be a 60-minute fight. To me, that speaks to his coaching."

ELITE COMPANY

Bill Belichick is one of nine NFL head coaches to win three or more championships since the league began postseason play in 1933, but the only one to win three in four years. Belichick joined an exclusive club in which each of the eight other members has been enshrined in the Pro Football Hall of Fame.

HEAD COACHES WITH THREE OR MORE NFL TITLES (Listed alphabetically)

HEAD COACH	CHAMPIONSHIP TEAM(S)
Bill Belichick	Patriots (SB XXXVI, XXXVIII, XXXIX)
Paul Brown	Cleveland Browns (1950, 54, 55)
Weeb Ewbank	Baltimore Colts, N.Y. Jets (1958, 59, SB III)
Joe Gibbs	Washington Redskins (SB XVII, XXII, XXVI)
George Halas	Chicago Bears (1921, 33, 40, 41, 46, 63)
Curly Lambeau	Green Bay Packers (1929, 30, 31, 36, 39, 44)
Vince Lombardi	Green Bay Packers (1961, 62, 65, SB I, II)
Chuck Noll	Pittsburgh Steelers (SB IX, X, XIII, XIV)
Bill Walsh	San Francisco 49ers (SB XVI, XIX, XXIII)

BELICHICK'S PATRIOTS RENAISSANCE

Once head coach Bill Belichick implemented his coaching design on the Patriots, his approach has given him the best record of any NFL head coach who has coached over 40 games since 2001 (including the postseason).

NFL COACHES' RECORDS SINCE 2001

COACH	TEAM	W	L	Т	PCT.
Bill Belichick	New England	183	60	0	.753
Jim Harbaugh	San Francisco	46	18	1	.715
Tony Dungy	Tampa Bay/Indianapolis	101	41	0	.711
Bill Cowher	Pittsburgh	70	35	1	.665
John Harbaugh	Baltimore	77	42	0	.647
Mike McCarthy	Green Bay	94	53	1	.639
Sean Payton	New Orleans	83	48	0	.633
Mike Tomlin	Pittsburgh	82	48	0	.631

ABOVE THE CENTURY MARK

Bill Belichick has an overall record of 225-116. He joins Don Shula and George Halas as the only coaches with 100 more wins than losses.

MOST WINS NFL COACHES

HEAD COACH	TEAM(S)	RECORD
Don Shula	BAL, MIA	347-173-6
George Halas	Chicago	324-151-31
Bill Belichick	CLE, NE	225-116-0

500+ FOR THREE STRAIGHT YEARS

Bill Belichick is the first head coach in NFL history to lead a team to three straight 500-point seasons (2010-2012). The Patriots are the first franchise in NFL history to score 500 or more points in four seasons (2007-589, 2010-518, 2011-513 and 2012-557). St. Louis is the only other team to have done it three times (1999-526, 2000-540, 2001-503).

SUPER SUCCESS

Bill Belichick is one of just four head coaches to win three Super Bowl championships and the only coach to win three Super Bowls in the post-1993 salary cap era.

MOST SUPER BOWL VICTORIES

<u>S</u>
75, 1978, 1979
<mark>003, 2004</mark>
987, 1991
984, 1988

NOTE: Sorted by most recent championship. Super Bowls have determined NFL champion since 1966.

PLAYOFF SUCCESS

MOST PLAYOFF WINS BY AN NFL HEAD COACH

HEAD COACH	TEAM(S)	WINS
Tom Landry	Dallas Cowboys	20
Bill Belichick	Cleveland Browns, NE Patriots	19
Don Shula	Baltimore Colts, Miami Dolphins	19
Joe Gibbs	Washington Redskins	17
Chuck Noll	Pittsburgh Steelers	16

11 ON 11

Bill Belichick now has eleven 11-win seasons, including 10 with the Patriots. He moved out of a tie with Tom Landry for sole possession of second place, behind Don Shula, who had thirteen 11-win seasons.

NFL HEAD COACHES WITH THE MOST 11-WIN SEASONS

Don Shula	13
Bill Belichick	11
Tom Landry	10





POSTSEASON PROWESS

BEST POSTSEASON RECORDS IN NFL HISTORY

(minimum of 10 games)
M(S)
W

COACH	TEAM(S)	W	L	PCT.
Vince Lombardi	GB/WAS	9	1	.900
Tom Flores	Oakland	8	3	.727
Bill Walsh	San Francisco	10	4	.714
Joe Gibbs	Washington	17	7	.708
Jimmy Johnson	DAL/MIA	9	4	.692
John Harbaugh	Baltimore	9	4	.692
Bill Belichick	CLE/NE	19	9	.678

MOST POSTSEASON GAMES AS A HEAD COACH

HEAD COACHGAMESTom Landry (Dallas)36Don Shula (Baltimore/Miami)36Bill Belichick (Cleveland/New England)28

3X COACH OF THE YEAR

The Associated Press named Bill Belichick the NFL's Coach of the Year in 2010, the third time that Belichick earned the honor. He was also named Coach of the Year following the 2003 and 2007 seasons, joining Don Shula [4-time winner] and Chuck Knox as the only three-time winners.

BELICHICK ADDED TO HIS RECORD IN 2013

Bill Belichick has coached the Patriots to 11 straight seasons with 10 or more wins after reaching his 10th win of the 2013 season vs. Cleveland on Dec. 8, adding to his NFL record streak. In 2011, Belichick became the first coach in NFL history with nine straight seasons with at least 10 victories. George Seifert has the second most consecutive 10-win seasons with eight from 1989-1996 for San Francisco.

DIVISION TITLES RECORD

Belichick guided the Patriots to the AFC East Title in 2013. It is the 11th division title of his career, tying him with Don Shula for the most division titles since the 1970 NFL merger.

FIRST WITH 14 WINS IN 4 SEASONS

Bill Belichick guided the Patriots to an NFL-best 14-2 record in 2010, becoming the first head coach ever to win at least 14 regular-season games in four separate seasons. Only four other coaches — San Francisco's George Seifert [3], Washington's Joe Gibbs [2], Chicago's Mike Ditka [2] and Miami's Don Shula [2] — have more than one 14-win season.

EIGHT SB APPEARANCES ARE A RECORD

Belichick has been a part of eight Super Bowls during his coaching career, the most in NFL history.

MOST SUPER BOWL APPEARANCES AS A HEAD COACH OR ASSISTANT

HEAD COACH	SUPER BOWLS
Bill Belichick	8 (five as a head coach)
Dan Reeves	7 (four as a head coach)
Don Shula	6 (six as head coach)
Tom Landry	5 (five as a head coach)
Chuck Noll	5 (four as a head coach)
Marv Levy	5 (four as a head coach)

GOOD IN DECEMBER

Bill Belichick is 51-9 (.850) in December with New England, the best record in December among head coaches with one team in NFL history (min. 25 games). George Seifert is second (27-6, .818).

8 CONFERENCE CHAMPIOSNHIP GAMES

Bill Belichick reached his eighth conference championship game as a head coach in 2013, second to the 10 by Tom Landry.

Head Coach	Conference Championships
Tom Landry	10
Bill Belichick	8
Don Shula	7
Chuck Noll	7
John Madden	6
Bill Cowher	6






MOT NEWS

CAREER NOTES

Tom Brady has guarterbacked the Patriots to victories in 155 of his 205 career regular season starts, compiling a .775 winning percentage and giving him the best record of any quarterback in the Super Bowl era (since 1966). Brady's 155 career wins in his first 200 starts are the most in NFL history. Peyton Manning is second with 136 wins in his first 200 career starts.





RECORDING SUCCESS

TOP WINNING PERCENTAGE IN SUPER BOWL ERA (Since 1966, Minimum 50 Starts, Regular Season Only)

PLAYER	TEAM(S)	YEARS	W	L	T	PCT.
TOM BRADY	NE	2000-14	155	45	0	.775
Roger Staubach	DAL	1969-79	85	29	0	.746
Joe Montana	SF/KC	1979-94	117	47	0	.713

ACTIVE QUARTERBACKS WINNING PERCENTAGE

Minimum 32 Starts (two full seasons), Regular Season Only

		, ,		,	
QUARTERBACK	TEAM(S)	W	L	T	PCT.
TOM BRADY	NE	155	45	0	.775
Russell Wilson	SEA	30	11	0	.732
Peyton Manning	IND/DEN	174	75	0	.699
Andrew Luck	IND	28	13	0	.683
Aaron Rodgers	GB	64	32	0	.667
Ben Roethlisberger	PIT	101	51	0	.664
Joe Flacco	BAL	68	38	0	.642
Andy Dalton	CIN	35	21	1	.623
Matt Ryan	ATL	63	40	0	.612

EIGHT AFC CHAMPIONSHIP GAME APPEARANCES

The Patriots secured their eighth conference championship appearance in the Tom Brady - Bill Belichick era (since 2001 with Brady starting at QB) in 2013. By omitting the season Brady missed due to injury in 2008, the Patriots have made eight title games in 12 seasons with Brady as the starter.

FOUR 30-TD SEASONS

Brady has four 30-touchdown seasons overall after throwing for 34 in 2012, an NFL-leading 36 in 2010, 39 in 2011 and a then NFL-record 50 in 2007. The only other Patriots quarterback to have a 30-touchdown season was Vito "Babe" Parilli in 1964 when he led the AFL with 31. Brady is the fifth quarterback in NFL history to have 30 or more touchdown passes in at least four seasons and the fifth quarterback in NFL history with three or more straight seasons with 30 or more touchdowns. He has 22 touchdowns so far in 2014 and is on pace for 39.

MOST SEASONS WITH 30-PLUS TOUCHDOWN PASSES

Brett Favre	9
Peyton Manning	8
Drew Brees	6
TOM BRADY	4
Dan Marino	4
Aaron Rodgers	3
Kurt Warner	3
Tony Romo	3
Philip Rivers	

THREE OR MORE STRAIGHT 30 TOUCHDOWN SEASONS

1 CCC IDC	WIN OLACCING
	6 (2008-2013)
Brett Favre	5 (1994-98)
Peyton Manning	4 (2009-10, 12-13)
TOM BRADY	3 (2010-2012)
Dan Marino	3 (1984-86)

300-YARD AVG. IN THREE SEASONS

Brady averaged 301.7 yards per game in 2012. Brady (300.4 in 2007 and 327.2 in 2011) joins Drew Brees as the first NFL players to average 300 yards per game in at least three seasons.

MOST SEASONS AVERAGING 300 OR MORE YARDS PER GAME

• 4 Drew Brees (2013, 2012, 2011, 2008) • 3 Tom Brady (2012, 2011, 2007] • 2 Dan Fouts [1982, 1981]

PILING UP THE WINS

Brady earned his 150th career win vs. Oakland (09/21/14) and is one of three NFL quarterbacks with at least 150 wins as a starter.

MOST CAREER WINS AS A STARTER

(Regular season only)

<u>RK</u>	NAME	W	L	<u> </u>	PCT.
1.	Brett Favre	186	112	0	.624
2.	Peyton Manning	174	75	0	.699
3.	Tom Brady	155	45	0	.775
4.	John Elway	148	82	1	.643
5.	Dan Marino	147	93	0.	613
6.	Fran Tarkenton	124	109	6	.531
7.	Johnny Unitas	119	64	4	.647
8.	Joe Montana	117	47	0	.713
9.	Drew Brees	114	79	0	.591
10.	Terry Bradshaw	107	51	0	.677
11.	Warren Moon	102	101	0	.510

BRADY ONE OF SEVEN

NFL RECORD FOR MOST PASSING YARDS PER GAME

PLAYER	TEAM	YARDS/GAME
Drew Brees	SD/NO	276.4
Peyton Manning	IND/DEN	272.6
Kurt Warner	STL/ARI	260.8
Aaron Rodgers	GB	258.3
Tom Brady	NE	255.2
Dan Marino	Miami	253.6
Matt Ryan	ATL	252.4





THREE 35-TD SEASONS

Brady is one of four NFL players to have at least 35 touchdown passes in three different seasons. Brady is on pace in 2014 to finish with 39 touchdowns.

QBS WITH THE MOST 35+ PASSING TOUCHDOWNS IN NFL HISTORY

PLAYER	35+ TD SEASONS
Tom Brady	3 (50 in 2007, 36 in 2010 and 39 in 2011)
Brett Favre	3 (38 in 1995, 39 in 1996 and 35 in 1997)
Peyton Manning	3 (49 in 2004, 37 in 2012 and 55 in 2013)
Drew Brees	3 (46 in 2011, 43 in 2012 and 39 in 2013)

ECLIPSING 3K

Brady (4,343) reached 3,000 passing yards for the 11th time in his career in 2013 to become one of just six players with at least 11 3,000-yard seasons.

NFL RECORD FOR MOST 3,000-YARD SEASONS

- 18 Brett Favre
- 15 Peyton Manning
- 13 Dan Marino
- 12 John Elway
- 11 Tom Brady11 Drew Brees

SIXTH 4,000-YARD SEASON

Brady finished the 2013 season with 4,343 passing yards, marking the sixth time in his career that he has reached 4,000 passing yards. Brady has 2,392 passing yards through nine games and is on pace to finish with 4,252 yards.

ALL-TIME 4,000 YARD PASSING SEASONS

13	Peyton Manning
8	Drew Brees
6	Tom Brady
6	Dan Marino
6	Brett Favre
5	Philip Rivers
4	Warren Moon
4	Tony Romo
4	Aaron Rodgers

22 CAREER 4-TD GAMES

Brady has thrown four or more touchdowns in a game 22 times with 17 four-touchdown games, three five-touchdown games and two six-touchdown games. The Patriots are 21-1 when Brady throws four or more TD passes.

MOST GAMES WITH 4+ TOUCHDOWN PASSES

PLAYER	4+ TD GAMES
1. Peyton Manning	34
2. Drew Brees	25
3. Brett Favre	23
4. Tom Brady	22
5. Dan Marino	21
6. Johnny Unitas	17

MOST GAMES WITH 4+ TDS AND NO INTERCEPTIONS

PLAYER GAN	
1. Tom Brady 17	
1. Drew Brees 17	
1. Peyton Manning 17	
4. Brett Favre 12	

SIX FOR SIX-PLUS

Brady has thrown six touchdowns in a game two times and is one of six NFL players to have thrown at least six touchdowns in a game two times. Brady threw six touchdowns at Miami (10/21/07) and vs. Tennessee (10/18/09).

NFL PLAYERS WITH AT LEAST TWO 6+TD GAMES

<u>PLAYER</u>	6+ TD GAMES
Peyton Manning	3 (2 6 TD games and 1 7 TD Game)
George Blanda	2 games with 7 touchdowns
Y.A. Tittle	2 (1 game with 7 and 1 with 6 TDs)
Tom Brady	2 games with 6 touchdowns
Charley Johnson	2 games with 6 touchdowns
Ben Roethlisberger	2 games with 6 touchdowns
Aaron Rodger	2 games with 6 touchdowns



50,000 YARDS

Tom Brady (51,541) became the sixth NFL quarterback to reach 50,000 passing yards in the win vs. Cincinnati on Oct. 5, 2014. He moved past John Elway into fifth place all-time in the win vs. Denver on Nov. 2.

<u>Player</u>	Passing yards
1. Brett Favre	71,838
2. Peyton Manning	67,876
3. Dan Marino	61,361
4. Drew Brees	53,897
5. Tom Brady	51,541
6. John Elway	51,475
7. Warren Moon	49,325
8. Fran Tarkenton	47,003
9. Vinny Testaverde	46,233
10.Drew Bledsoe	44,611

FRANCHISE LEADING PASSER

	PATRIOTO ALL-TIME ELADINO PAGGENG				
PLAYER	YEARS	ATT	COMP	YARDS	
Tom Brady	2000-14	6,920	4,392	51,541	
Drew Bledsoe	1993-01	4,518	2,544	29,657	
Steve Grogan	1975-90	3,593	1,879	26,886	

MOST CAREER TOUCHDOWN PASSES

Brady is one of five NFL players with at least 380 career touchdowns.

MOST CAREER TOUCHDOWN PASSES

(regular season only) Bold indicates active players

	(9	
RANK	NAME	TOUCHDOWNS
1.	Peyton Manning	520
2.	Brett Favre	508
3.	Dan Marino	420
4.	Tom Brady	381
4.	Drew Brees	381
6.	Fran Tarkenton	342
7.	John Elway	300
8.	Warren Moon	291
9.	Johnny Unitas	290
10.	Vinny Testaverde	275





BRADY RACKS UP PASSING YARDS

Brady has 62 NFL games with 300 or more yards passing and the Patriots are 51-11 in those games. He is one of five players with 60 300-yard games.

NFL QUARTERBACK 300-YARD GAMES (*ACTIVE)

PLAYER	300-YARD GAMES
Peyton Manning*	89
Drew Brees*	83
Dan Marino	63
Tom Brady*	62
Brett Favre	62
Kurt Warner	52
Dan Fouts	51
Warren Moon	49
Tony Romo*	45

Brady had a career-best 11 300-yard games in the 2011 season, tied for third in NFL history behind Drew Brees (13 in 2011) and Peyton Manning (12 in 2013).

TOM BRADY'S RECORD AS A STARTER

	REG. SEASON	PLAYOFFS	TOTAL
Overall	155-45	18-8	173-53
Home:		12-3.	100-16
Road:	67-32	6-5*.	73-37
By Yardage Tota	I		
Less than 200:	34-14	4-1.	38-15
200-299:	70-20	10-5.	80-25
300 or more:	51-11	4-2.	55-13
Other Records			
On Artificial Turf:.	92-13	8-5.	100-18
Temp Below 40:.	33-4	10-2.	
Thanksgiving or la	ater: 58-11	18-8.	76-19
Leading at Halftin	ne: 119-14	13-4.	131-18
Leading after 3 Q	trs:128-8	12-3.	140-11
Overtime:	9-2	1-0.	10-2
Passer rating >10 *-Includes five Super E		8-0.	96-5

TOP QB HOME STARTING RECORDS (MIN. 50 STARTS) SINCE 1970 MERGER (INCLUDES POSTSEASON)

PLAYER	TEAM(S)	W	L	Т	PCT.
Tom Brady	NE	100	16	0	.862
Terry Bradshaw	PIT	<i>7</i> 5	14	0	.843
John Elway	DEN	104	25	0	.806

35 GAME-WINNING DRIVES

Brady has 35 game-winning drives in the fourth quarter or overtime in the regular season.

MOST GAME WINNING DRIVES IN THE FOURTH QUARTER OR OVERTIME (Regular Season)

PLAYER	TEAMS	4TH QTR GAME-WINNING DRIVES
1. Peyton Manning	IND/DEN	50
2. Dan Marino	Miami	47
3. Brett Favre	GB/NYJ/MIN	43
4. John Elway	Denver	40
5t. Tom Brady	New England	35
5t, Warren Moon	HOU/MIN/SE	A/KC 35

BRADY'S COMEBACKS

Brady has engineered 43 career game-winning performances to lead his team to a victory from a fourth-quarter deficit or tie, including five times in 2013.

TIME REMAINING PASSING STATISTICS										
DATE		OPP.	SCORE	IN REG.	ATT	CMP	YDS	TD	INT	FINAL
12/08/13		CLE	3-19	15:00	20	16	142	2	0	27-26
12/01/13	at	HOU	21-24	15:00	12	8	87	0	0	34-31
11/24/13		DEN	21-24	15:00	19	12	100	1	0	(ot) 34-31
10/13/13		NO	23-27	1:13	5	7	70	1	0	30-27
09/08/13	at	BUF	20-21	4:31	7	7	36	0	0	23-21
10/21/12		NYJ	23-26	1:37	9	13	95	0	0	(ot) 29-26
09/30/12	at	BUF	21-21	15:00	7	4	78	2	0	52-28
01/22/12		BAL*	16-20	15:00	6	3	20	0	1	23-20
12/24/11		MIA	17-17	15:00	11	8	120	0	0	27-24
10/16/11		DAL	13-16	5:13	9	11	87	1	0	20-16
12/19/10		GB	21-27	13:49	6	5	82	1	0	31-27
11/25/10	at	DET	24-24	15:00	5	5	86	2	0	45-24
10/17/10		BAL	10-20	14:53	24	16	156	1	1	(ot) 23-20
09/14/09		BUF	13-24	5:32	13	11	112	2	0	25-24
12/29/07	at	NYG	23-28	15:00	12	8	130	1	0	38-35
12/03/07	at	BAL	17-24	14:25	17	7	113	1	0	27-24
11/25/07		PHI	24-28	15:00	16	11	109	0	0	31-28
11/04/07	at	IND	10-20	9:42	10	8	144	2	0	24-20
01/14/07	at	SD*	13-21	8:35	14	9	122	1	1	24-21
12/03/06		DET	13-21	13:07	15	14	101	0	0	28-21
11/26/06		CHI	10-10	14:46	7	6	98	1	0	17-13
09/10/06		BUF	14-17	15:00	6	3	58	0	1	19-17
11/13/05	at	MIA	15-16	2:53	2	2	76	1	0	23-16
10/30/05		BUF	7-16	10:07	4	4	69	0	0	21-16
10/09/05	at	ATL	28-28	3:52	2	2	17	0	0	31-28
09/25/05	at	PIT	10-13	14:19	12	12	167	0	0	23-20
02/06/05		PHI**	14-14	15:00	4	2	33	0	0	24-21
10/03/04	at	BUF	17-17	15:00	4	2	8	1	0	31-17
02/01/04		CAR**	29-29	1:08	5	4	47	0	0	32-29
01/10/04		TEN*	14-14	15:00	11	6	27	0	0	17-14
11/30/03	at	IND	31-31	10:21	6	3	31	1	0	38-34
11/23/03	at	HST	13-20	3:11	14	10	133	1	0	(ot) 23-20
11/03/03	at	DEN	23-26	2:51	4	5	58	1	0	30-26
10/19/03	at	MIA	13-13	15:00	10	7	147	1	0	(ot) 19-13
10/05/03		TEN	24-27	4:40	1	1	15	0	0	38-30
12/29/02		MIA	13-24	4:59	13	8	69	1	0	(ot) 27-24
11/10/02	at	CHI	19-30	5:16	14	9	116	2	0	33-30
09/22/02		KC	38-38	0:00	5	4	46	0	0	(ot) 41-38
02/03/02		STL**	17-17	1:21	8	5	53	0	0	20-17
01/19/02		OAK*	3-13	15:00	27	20	138	0	0	(ot) 16-13
12/16/01	at	BUF	6-9	5:57	13	9	116	0	0	(ot) 12-9
12/02/01	at	NYJ	14-16	15:00	.7	6	56	0	0	17-16
10/14/01		SD	16-26	8:48	18	13	130	1	0	(ot) 29-26
^_Statistics at	na fri	nm tha ti	ma notad ur	ntil the end of	the nar	na * Nivic	innal Play	inffe *	* Cuna	r Rowl

 $^{\sim}$ Statistics are from the time noted until the end of the game * Divisional Playoffs ** Super Bowl

BRADY IN POSTSEASON

NFL ALL-TIME LEADERS/PLAYOFF VICTORIES AS STARTING QUARTERBACK

PLAYER	I EAIVI[5]	PLAYUFF V
Tom Brady	New England	18
Joe Montana	S.F./K.C.	16
Terry Bradshav	v Pittsburgh	14
John Elway	Denver	14
Brett Favre	GB/MIN	13

QBs WITH 3 OR MORE SUPER BOWL VICTORIES

PLAYER	TEAM	WINS
Terry Bradsha	w PIT	4
Joe Montana	SF	4
Troy Aikman	DAL	3
Tom Brady	NE	3

PLAYERS WITH MULTIPLE SUPER BOWL MVP AWARDS

PLAYERS WITH	1 MULTIPLE SUPER BUWL M	VP AVVARUS
PLAYER	TEAM	MVPS
Joe Montana	SF	3
Terry Bradshaw	PIT	2
Tom Brady	NE	2
Bart Starr	GB (SS) SS (SS)	2
Eli Manning	NYG	2





LATE GAME WINNER

Brady now has six career games in which he threw a game-winning touchdown pass in the final minute of the game to turn a Patriots deficit into a Patriots win.

11/10/02 at Chicago* W 33-30

The Patriots trailed 30-25 when Brady threw a 20-yard touchdown to David Patten with 21 seconds left to give the Patriots a 33-30 win.

*-Champaign, III.

11/3/03 at Denver W 30-26

The Patriots trailed 26-23 when Brady threw an 18-yard touchdown to David Givens with 30 seconds left to give the Patriots a 30-26 win.

12/3/07 at Baltimore W 27-24

The Patriots trailed 24-20 when Brady threw an 8-yard touchdown to Jabar Gaffney with 44 seconds left to give the Patriots a 27-24 win.

10/16/11 vs. Dallas W 20-16

The Patriots trailed 16-13 when Brady threw an 8-yard touchdown pass to Aaron Hernandez with 22 seconds left to give the Patriots a 20-16 win.

10/13/13 vs. New Orleans W 30-27

The Patriots trailed 27-23 when Brady threw a 17-yard touchdown pass to Kenbrell Thompkins with five seconds left to give the Patriots a 30-27 win.

12/08/13 vs. Cleveland W 27-26

The Patriots trailed 26-21 when Brady threw a 1-yard touchdown pass to Danny Amendola with 31 seconds left to give the Patriots a 27-26 win.

RECORD TITLE HOLDER

Tom Brady earned his NFL record 11th division championship in 2013.

QUARTERBACK	CAREER DIVISION TITL
Tom Brady	11

Tom Brady11Peyton Manning10Joe Montana9

12-WIN SEASONS

Since entering the NFL in 2000, Tom Brady's teams have reached 12 regular-season wins in eight different seasons, second all-time, behind Peyton Manning.

STARTING QBS WITH THE MOST 12-WIN REGULAR SEASONS IN NFL HISTORY

PLAYER	SEASONS
Peyton Manning	10
Tom Brady	8
Brett Favre	6
John Elway	4
Jim Kelly	4

MOST WINS IN 200 STARTS

Brady has 155 career regular-season wins in his first 200 regular-season starts (155-45, .775). Brady has more wins than any other quarterback in his first 200 regular-season starts. Peyton Manning is second with 136 victories in his first 200 starts.

MOST WINS BY A STARTING QB THROUGH 200 REGULAR SEASON STARTS

Wins Through 200 Starts		
155		
136		
125		
124		

SIXTH TO REACH 4,000 COMPLETIONS

Tom Brady (4,392) is one of six players in NFL history to reach 4,000 completions.

MOST PASS COMPLETIONS IN NFL HISTORY

1. Brett Favre	6,300
2. Peyton Manning	5,771
3. Dan Marino	4,967
4. Drew Brees	4,738
5. Tom Brady	4,392
6. John Elway	4,123
7. Warren Moon	3,988

THIRD FASTEST TO 4,000 COMPLETIONS

Tom Brady has now completed 4,392 passes over his career in the regular season, becoming just the sixth player (third fastest) in NFL history to achieve the feat.

GAMES PLAYED TO 4,000 CAREER COMPLETIONS

Drew Brees	169
Peyton Manning	183
Tom Brady	187
Dan Marino	193
Brett Favre	196
John Elway	227

BRADY HAS SIXTH-BEST QB RATING

PLAYER	YEARS	TEAM	RATING
Aaron Rodgers	2005-14	Green Bay	106.2
Peyton Manning	1998-14	IND/DEN	97.8
Steve Young	1985-99	TB/SF	96.8
Tony Romo	2004-14	Dallas	96.5
Philip Rivers	2004-14	San Diego	96.4
Tom Brady	2000-14	Patriots	96.1

MOST TD THROWS COACH/QB TANDEM

Tom Brady has thrown 381 career touchdowns under head coach Bill Belichick, the most touchdowns among any head coach/starting quarterback tandem.

MOST TDS/QB TANDEMS

(Regular Season Only)

<u> </u>	l eam 💮	<u>I ouchdowns</u>
Tom Brady/Bill Belichick	NE	381
Dan Marino/Don Shula	MIA	352
Drew Brees/Sean Payton	NO	258
Len Dawson/Hank Stram	KC	232

BRADY BEATS EVERYBODY

Since the win vs. Denver on Nov. 2, no NFL team can claim a winning record against Tom Brady. Conversely, Peyton Manning has a losing record against five teams and Brett Favre had a losing record against seven teams in his career. Brady has a career .500 record against five teams and a winning regular-season record over the over 26.

He is undefeated against four teams – Atlanta (4-0), Chicago (4-0), Dallas (3-0), Jacksonville (4-0), Minnesota (4-0), Philadelphia (3-0) and Tampa Bay (3-0). Brady is most successful against Buffalo, with a 23-2 career record and the non-divisional team he has beaten the most is Indianapolis (8-3).





NO PLACE LIKE HOME

Tom Brady made his 100th home start against Chicago on Oct. 26. The iwn over Chicago gave Brady an 87-13 home record in his first 100 home starts, the best in NFL history since the merger among a quarterback with at least 50 starts.

BEST HOME REGULAR SEASON STARTING RECORDS (MINIMUM 40 STARTS)

<u>Player</u>	Record
Tom Brady	87-13 (.870)
Terry Bradshaw	67-12 (.848)
Roger Staubach	49-10 (.831)
Joe Flacco	42-10 (.808)
John Elway	92-23 (.805

BEST HOME REGULAR SEASON STARTING RECORD IN FIRST 100 STARTS

<u>Player</u>	Record
Tom Brady	87-13 (.870) in his first 100 starts at home
Brett Favre	82-18 (.820) in his first 100 starts at home
John Elway	77-23 (.770) in his first 100 starts at home
Peyton Manning	74-26 (.740) in his first 100 starts at home

WINNINGEST COACH/QB TANDEM

Bill Belichick and Tom Brady have the best winning percentage among a head coach/starting quarterback tandem since the 1970 merger. The tandem's 154 wins are the most wins by any coach-QB tandem since the 1970 AFL-NFL merger.

WINNINGEST COACH/QB TANDEMS SINCE 1970

(Regular Season Only - by winning percentage)

Quarterback/Head Coach	l eam	<u> </u>	L_		Pct.
Tom Brady/Bill Belichick	NE	155	45	0	.775
Ken Stabler/John Madden	OAK	60	19	1	.756
Jim McMahon/Mike Ditka	CHI	46	15	0	.754
Peyton Manning/Tony Dungy	IND	73	24	0	.753
WINNINGEST COACH/QB TANDEMS SINCE 1970					
(Regular Season Only - by victories)					
Quarterback/Head Coach	Team	W	L	Т	Pct
T D 1 /DWD P 1 1 1 1	NIE	AFF	45	_	775

Quarterback/Head Coach	Team	W	L	Т	Pct.
Tom Brady/Bill Belichick	NE	155	45	0	.775
Dan Marino/Don Shula	MIA	116	68	0	.630
Terry Bradshaw/Chuck Noll	PIT	107	51	Ο	.601

MOST STARTS UNDER ONE HC

Tom Brady made his 185th career start at Carolina on Nov. 18, 2013, all under Bill Belichick. It is the most starts by a quarterback under one head coach in NFL history. Brady surpassed Dan Marino, who had 184 career starts under head coach Don Shula. Brady now has 200 career starts under Belichick.

NFL RECORD FOR ATTEMPTS BETWEEN INTS

Tom Brady attempted 358 consecutive regular season passes without an interception, a streak spanning from Oct. 17, 2010-Sept. 1, 2011. Brady eclipsed Bernie Kosar's record of 308 pass attempts on Dec. 26, 2010 at Buffalo

MOST CONSECUTIVE PASS ATTEMPTS WITHOUT AN INTERCEPTION

358	Tom Brady (Patriots)	2010-11
308	Bernie Kosar (Cleveland)	1990-91
294	Bart Starr (Green Bay)	1964-65
279	Jeff George (IND/ATL)	1993-94
277	Rich Gannon (Oakland)	2001
271	Jason Campbell (Washington)	2007-08

12 GAMES WITH 300 YARDS, 4 TDS & 0 INTS

Tom Brady had his 12th NFL game with 300 yards, four touchdowns and no interceptions vs. Chicago (10/26/14), second in NFL history to the 15 such games by Drew Brees.

SECOND IN DISTINCT HONOR

Tom Brady has earned 24 AFC Player of the Week honors, second in NFL history Peyton Manning's 27 honors. Brady was named AFC Offensive Player of the Month for October in 2014. It was his seventh AFC Player of the Month honor, second to Manning's eight.

CAREER PLAYER OF THE WEEK AWARDS

Career	Team F	<u>POW Awards</u>
1998-present	Colts/Broncos	27
2000-present	Patriots	24
1983-1999	Dolphins	18
1991-2010	Packers, Jets, Viking	gs 16
1983-1998	Broncos	15
	1998-present 2000-present 1983-1999 1991-2010	1998-present Colts/Broncos 2000-present Patriots 1983-1999 Dolphins 1991-2010 Packers, Jets, Viking

BRADY SHINES ON MONDAY NIGHT

Brady has thrown 43 touchdown passes on Monday Night Football, the third-most in NFL history.

CAREER TOUCHDOWN PASSES ON MONDAY NIGHT FOOTBALL

CARLER TOOCHDOWN PASSES ON WONDAT MIGHT FOOTBALL				
<u>Player</u>	TD Passes on MNF	Games		
Dan Marino	74	38		
Brett Favre	69	38		
Tom Brady	43	19		
Steve Young	42	25		
Peyton Manning	36	17		
Joe Montana	36	20		





THREE TD; NO INT.

Tom Brady is second in NFL history with 41 games with three or more touchdowns and no interceptions. The Patriots are 40-1 (.976) in such games.

PLAYER MOST GAMES WITH 3+ TD PASSES AND 0 INT.

Peyton Manning	50
Tom Brady	41
Brett Favre	36
Drew Brees	33
Aaron Rodgers	28

GREAT WHEN IT'S LATE

Tom Brady has the best record of any starting quarterback in the final four games of the regular season since the 1970 merger.

QUARTERBACK	W-L RECORD	WIN PCT.
Tom Brady	43-9	.827
Philip Rivers	30-6	.833
Roger Staubach	24-6	.800
Joe Montana	35-12	.745
Steve McNair	28-10	.737

200 GAME CLUB

Tom Brady played in 200 NFL game for the Patriots in the win vs. the N.Y. Jets $\{10/16\}$ and is one of three Patriots with 200 games played.

<u>Player</u>	Games Playe
Bruce Armstrong	212
Julius Adams	206
Tom Brady	202

SECOND PATRIOT WITH 200 STARTS

Tom Brady is the second New England Patriots player to start in at least 200 games. Patriots Hall of Fame OL Bruce Armstrong started in 212 games during his career.

MANNING ON BRADY

Peyton Manning on Tom Brady

"I think the one thing that jumps out about Tom is just his consistency. I feel like he's been a better player each year than he was the year before, and that, to me speaks to his work ethic in the offseason, his refusal to be complacent or satisfied. He always feels like he can step his game up one level higher, which in some if the seasons he's had you say, 'How can you get better than that?' But I think he has done that."

STELLAR IN NOVEMBER

QUATERBACKS WITH THE BEST RECORDS IN NOVEMBER IN SUPER BOWL ERA (MIN. 20 STARTS)

Player	Record in November	Win PCT.
Tony Romo	25-5	.833
Daryle Lamonica	19-4-2	.826
Jim McMahon	18-5	.783
Tom Brady	36-11	.766
Joe Flacco	21-8	.724



BRADY GOES LONG

2013 marked Tom Brady's third straight 4,000-yard season and the sixth of his career. Brady owns six of the eight 4,000-yard passing seasons in Patriots history. Brady is on pace for 4,252 passing yards in 2014.

PATRIOTS TOP PASSING YARDS/SEASON

I ATTRIOTO TO	TACCING TATION	DEADOR
YARDS	PLAYER	YEAR
5,235	Tom Brady	2011
4,827	Tom Brady	2012
4,806	Tom Brady	2007
4,555	Drew Bledsoe	1994
4,398	Tom Brady	2009
4,343	Tom Brady	2013
4,110	Tom Brady	2005
4,086	Drew Bledsoe	1996







BRADY THROWS FOR THIRD-HIGHEST TOTAL

Tom Brady threw for 432 yards vs. Pittsburgh (11/03/13), marking the fifth time in Brady's career that he has eclipsed the 400-yard mark, the third-highest single-game mark of his career.

MOST PASSING YARDS IN A GAME IN PATRIOTS HISTORY

<u>Player</u>	Date	Орр	Att	Cmp	Yds	TD	Int
Tom Brady	9/12/11	MIA	48	32	517	4	1
Tom Brady	12/16/12	SF	65	36	443	1	2
Tom Brady	11/03/13	PITT	33	23	432	4	0
Drew Bledsoe	11/13/94	MIN	70	45	426	3	0
Drew Bledsoe	11/23/98	MIA	54	28	423	2	2
Tom Brady	9/18/11	SD	40	31	423	3	0

50-YARD DOUBLE DOWN

Brady has thrown at least two 50-yard passes in the same game eight times in his career. His career best came in 2009 with three 50-yard strikes in one game.

BRADY'S GAMES WITH AT LEAST TWO 50-YARD PASSES

10/9/05 @ Atlanta

-55t (3Q) Bethel Johnson

-51 (1Q) Deion Branch

1/14/06 @ Denver *AFC Divisional Playoff Round

-73 (4Q) Deion Branch

-51 (2Q) Andre' Davis

12/31/06 @ Tennessee

-62t (3Q) Reche Caldwell

-52 (1Q) Corey Dillon

12/9/07 vs. Pittsburgh

-63t (2Q) Randy Moss

-56t (3Q) Jabar Gaffney >Flea-flicker w/R. Moss

11/15/09 @ Indianapolis

-63t (2Q) Randy Moss

-55 (1Q) Randy Moss

12/06/09 @ Miami

-58t (1Q) Randy Moss

-58 (2Q) Wes Welker

-81t (3Q) Sam Aiken

11/22/12 @ NY Jets

-83t (2Q) Shane Vereen

-56t (2Q) Julian Edelman

11/03/13 vs. Pittsburgh

-57 (2Q) Danny Amendola

-81t(4Q) Aaron Dobson

THE BRADY SIX

Tom Brady was the seventh quarterback selected in the 2000 NFL Draft

QUARTERBACKS TAKEN IN THE 2000 NFL DRAFT

GUANTENDACKS TAKEN IN THE 2000 NEE DRAFT				
Rd	Pick	Player	Taken By	
1	18	Chad Pennington	NY Jets	
3	65	Giovanni Carmazzi	San Francisco	
3	75	Chris Redman	Baltimore	
5	163	Tee Martin	Pittsburgh	
6	168	Marc Bulger	New Orleans	
6	183	Spergon Wynn	Cleveland	
6	199	Tom Brady	New England	

BRADY HANGS 50

Brady and the Patriots knocked off Chicago, 51-23, on Oct 26, 2014, the seventh time that New England scored at least 50 points in a game started by Brady, moving past Pro Football Hall of Famer Len Dawson [6] for the most in NFL history.

Date	Opponent	Score
10/28/07	vs. Washington	52-7
11/18/07	at Buffalo	56-10
10/18/09	vs. Tennessee	59-0
9/30/12	at Buffalo	52-28
11/18/12	vs. Indianapolis	59-24
11/03/13	vs. Pittsburgh	55-31
10/26/14	vs. Chicago	51-23

SPREADING THE WEALTH

Brady completed passes to 10 different receivers in the win at Buffalo (10/12/14). It was the 10th time in his career he has completed passes to 10 different receivers in a game and the first time since 12/8/13 vs. Cleveland.

300 IN A HALF

Brady had his fourth 300-yard half and his third 300-yard second half after throwing for 323 yards in the second half vs. Cleveland on Dec. 8, 2013.

YARDS	GAME	HALF
367	vs. San Francisco (12-16-12)	2nd half
345	vs. Tennessee (10-18-09)	1st half
323	vs. Cleveland (12-08-13)	2nd half
306	at Miami (9-12-11)	2nd half







WEARING TROY BROWN'S #80 JERSEY

When Danny Amendola joined the Patriots in the 2013 offseason, he was assigned jersey #80, the same number worn by Patriots' Hall of Famer Troy Brown, who finished his career as the team's all-time leading receiver and is punt returner.

Said Amendola on wearing Brown's jersey #80: "I talked to (Troy Brown) a little bit before I came here. I told him he's one of the greatest ever, and it's an honor to wear No. 80. I'm going to try to represent it the best I can."



BETTER THAN AVERAGE

RB Brandon Bolden's 8.6-yard average at Buffalo (9/30/12) is tied for the third highest ever in a single game for the Patriots among running backs with at least 15 rushing attempts. Bolden earned the FedEx Ground Player of the Week for his performance.

HIGHEST RUSHING AVERAGE/SINGLE GAME (MIN. 15 RUSHING ATTEMPTS)

<u>Player</u>	<u>Average</u>
Curtis Martin	9.6 (17-164 vs. Washington, Oct. 13, 1996)
Tony Collins	9.2 (23-212 vs. N.Y. Jets, Sept. 18, 1983)
Sammy Morris	8.6 (16-138 vs. Denver, Oct. 20, 2008)
Jim Nance	8.6 (17-146 at Houston, Dec. 11, 1966)
Brandon Bolden	8.6 (16-137 at Buffalo, Sept. 30, 2012)
Stevan Ridley	8.5 (15-127 at St. Louis, Oct. 28, 2012)

FOOTBALL FAMILY TRADITION

Bolden's grandfather, Frank Pitts, played 10 years in the NFL (1965-74) as a receiver for Kansas City, Cleveland and Oakland. He was with Kansas City for two Super Bowls, losing Super Bowl I and winning Super Bowl IV. Said Bolden about his grandfather, "I remember being 6 years old, him popping in a highlight film of Super Bowl I and IV. I've seen that tape at least 500 times."



CONNOLLY SETS NFL RECORD

Dan Connolly was named AFC Special Teams Player of the Week after he returned a kickoff 71 yards to the 4-yard line in the second quarter of the Patriots win vs. Green Bay [12/19/10] According to the Elias Sports Bureau, it is the longest kickoff return by an offensive lineman in NFL history. The run by Connolly topped the 48-yard touchdown return by Atlanta's Mal Snider in 1969. Previously, the longest kickoff return for a Patriots offensive lineman was a 27-yard return by G Stephen Neal vs. Pittsburgh [11/30/08]. Connolly's previous best was a 16-yard return vs. Miami [11/8/09].



IVY LEAGUE JOURNEY

An ly League defensive lineman standout at Brown, James Develin graduated in 2010 with a degree in chemical engineering and began lining up interviews with companies he felt might be best suited for the technical skills. However, Develin wanted to give football one last shot, and play in the NFL.

"Football is something that is not around your entire life," Develin told *The Boston Globe.* "I knew if I didn't give it my best shot to play football as a career, that I'd always regret it." Develin made the most of his opportunity by switching positions to fullback. Following stints in the Arena Football League and the now defunct United Football League, Develin caught on with the Cincinnati Bengals practice squad and eventually worked his way to the Patriots 53-man roster full-time in 2013.








RECORD RETURNER

WR Julian Edelman set a franchise record with his fourth career punt returned for a touchdown when he returned a punt 84 yards for a touchdown vs. Denver on Nov. 2. He set a franchise record with a 94-yard punt return touchdown vs. Miami [1/2/11]. The previous longest punt return was an 89-yard touchdown return by Mike Haynes vs. Buffalo [11/7/76]. He also returned punts for a touchdowns vs. Kansas City [11/21/11 - 72-yards and vs. Indianapolis [11/18/12] - 68-yards. Edelman is now tied for second-most punt return touchdowns in the NFL since 2010.



Most Punt Return Touchdowns/Patriots Career 4 Julian Edelman

3 Troy Brown

3 Irving Fryar

2 Mike Haynes

MOST PUNT RETURN TOUCHDOWNS IN THE NFL SINCE 2010

Devin Hester	CHI/ATL	7
Julian Edelman	NE	4
Patrick Peterson	ARZ	4
Ted Ginn, Jr.	SF/CAR/ARZ	3
Dexter McCluster	TEN	3
Leodis McKelvin	BUF	3

NOT YOUR AVERAGE RETURNER

Edelman has returned 125 punts for 1,568 yards during his career and is first in team history with an 12.5 average. and fourth in NFL history.

HIGHEST PUNT RETURN AVERAGE, PATRIOTS CAREER

	(20 Returns)		
<u>Player</u>	Punt Rt Avg.	<u>Year</u>	
Julian Edelman	12.5	2009-14 (125-1,568)	
Mack Herron	12.0	1973-75 (74-888)	
Carl Garrett	11.3	1969-72 (43-487)	
Wes Welker	10.4	2007-12 (114-1,185)	
HIGHEST PUNT RETURN AVERAGE IN THE NFL			

	(75 Returns)	
<u>Player</u>	Punt Rt Avg.	Year
George McAfee (Chicago)	12.8 (112-1,431)	[1940-41, 1945-1950]
Jack Christiansen (Detroit)	12.8 (85-1,084)	(1951-58)
Claude Gibson (SD/OAK)	12.6 (110-1,381)	(1961-65)
Julian Edelman (NE)	12.5 (125-1,568)	(2009-present)
Devin Hester (Chicago/Atlanta)	12.3 (276-3,392)	(2006-present)
Bill Dudley (PITT/DEN/WAS)	12.2 (124-1,515)	(1942-53)
Rick Upchurch (DEN)	12.1 (248-3,008)	(1975-83)
Desmond Howard [WAS/JAC/GB/OAK/DET]	11.9 (244-2,895)	[1992-2002]
Billy Johnson (HOU/ATL/WAS)	11.8 (282-3,317)	[1974-88]

ANOTHER TEAM RECORD

Edelman had a 47-yard run in the fourth quarter vs. Indianapolis [11/18/12]. It is the longest run ever by a Patriots receiver, topping Troy Brown's 35-yard run vs. Tampa Bay on [9/3/00].

FROM STANDOUT QB TO WR

Edelman began his college football career with a year at the College of San Mateo (Calif.) before transferring to Kent State where as a senior he completed 56 percent of his passes (153 of 275 passes for 1,820 yards) with 13 touchdowns. He was also the leading rusher, gaining 1,551 yards on 215 attempts (an average of 7.5 yards per carry) and scoring 13 touchdowns. His offensive numbers broke Kent State's single-season record for total offense set by Joshua Cribbs in 2003. Said head coach Bill Belichick on the versatility of Edelman: "He played the quarterback position in college at Kent State and all the positions really that he's played in the NFL – covering kicks, returning kicks, slot receiver, outside receiver, slot defender – he didn't do any of those things in college. I think that really speaks to his versatility and how much he's grown as a player and how many things he's learned how to do that he really didn't have much experience with in college. I'd say that's pretty unusual, especially to be as competent in them as he is."

RETURNS PILING UP

Julian Edelman is in fourth place in team history with 125 punt returns.

MOST PUNT RETURNS IN PATRIOTS HISTORY

<u>Player</u>	Punt Returns
1. Troy Brown	252
2. Irving Fryar	206
3. David Meggett	142
4. Julian Edelman	125
5. Wes Welker	114
6. Mike Haynes	111

Edelman is in third place in team history with 1,568 punt return yards.

MOST PUNT RETURN YARDS IN PATRIOTS HISTORY

<u>Player</u>	Punt Return Yards
1. Troy Brown	2,625
2. Irving Fryar	2,055
3. Julian Edelman	1,568
3. David Meggett	1,438
5. Wes Welker	1,185





BEST PUNT RETURN AVERAGE IN A SEASON

Edelman has the two best punt return averages in a single season in New England history. In 2010, Edelman led the AFC and finished second in the NFL with a 15.3 punt return average. Chicago's Devin Hester led the NFL with a 17.1-yard average. He is currently third in the NFL in 2014 with a 13.9 average.

PATRIOTS BEST PUNT RETURN AVERAGE/SEASON

(MIN. 15 RETURNS)

PLAYER	PR AVG.	YEAR
Julian Edelman	15.5	2012
Julian Edelman	15.3	2010
Mack Herron	14.8	1974
Troy Brown	14.2	2001

EDELMAN'S BIG RETURN

Julian Edelman had an 84-yard punt return for a touchdown in the second quarter vs. Denver on Nov. 2, 2014. It was Edelman's 13th career punt return of 30 yards or more.

MOST 30-YARD PUNT RETURNS IN PATRIOTS HISTORY

Player	<u>30-yard returns</u>
Troy Brown	14
rving Fryar	13
Mike Haynes	13
Julian Edelman	13

EDELMAN TAKES HIS FATHER'S ADVICE

If there is one thing Julian Edelman has never lacked, it's athletic ability. A dual-threat quarterback at Kent State and former baseball standout in high school, Edelman once wowed Toronto Blue Jays players with his impressive footwork while fielding ground balls in an appearance at batting practice in 2011.

This natural ability may have been overlooked by NFL scouts, who let him fall to the Patriots in the seventh round of the 2009 NFL Draft. Edelman remains focused on the lessons his father, Frank Edelman, taught him at a young age. "I'm still constantly trying to learn," Edelman told the *Boston Herald*. "My dad always put it in my head, when you're green, you're growing, when you're ripe, you're lost. When you're done learning, you're done."

EDELMAN ECLIPSES 1.000-YARDS

Edelman finished the 2013 season with 1,056 receiving yards to become the 10th Patriots player to register a 1,000-yard season.

1,000-YARD RECEIVING SEASONS IN PATRIOTS HISTORY

Player	Yards	Seaso
Wes Welker	1,569	2011
Randy Moss	1,493	2007
Stanley Morgan	1,491	1986
Wes Welker	1,354	2012
Wes Welker	1,348	2009
Rob Gronkowski	1,327	2011
Randy Moss	1,264	2009
Troy Brown	1,199	2001
Wes Welker	1,175	2007
Ben Coates	1,174	1994
Wes Welker	1,165	2008
Terry Glenn	1,147	1999
Terry Glenn	1,132	1996
Julian Edelman	1,056	2013
Stanley Morgan	1,029	1981
Irving Fryar	1,014	1991
Harold Jackson	1,013	1979
Randy Moss	1,008	2008
Stanley Morgan	1,002	1979

EDELMAN HITS THE CENTURY MARK

Edelman finished the 2013 season fourth in the NFL with 105 receptions to join Wes Welker (2007-09, 11-12) and Troy Brown (2001) as the only Patriots to reach 100 receptions in a season. Edelman averaged 6.4 receptions per game in 2013.

PATRIOTS PLAYERS WITH 100 RECEPTIONS

Player	Receptions	Season
Wes Welker	123	2009
Wes Welker	122	2011
Wes Welker	118	2012
Wes Welker	112	2007
Wes Welker	111	2008
Julian Edelman	105	2013
Troy Brown	101	2001



GAROPPOLO FIRSTS

Jimmy Garoppolo saw his first game action at Kansas City (9/29/14) and engineered a 7-play, 81-yard drive that included a 37-yard pass to WR Brandon LaFell before he culminated the drive with a 13-yard touchdown pass to TE Rob Gronkowski.








RECEIVING YARDS RECORD

Rob Gronkowski finished the 2011 season with 1,327 receiving yards, surpassing San Diego's Kellen Winslow's 1980 record of 1,290 receiving yards for most receiving yards in a season by a tight end.



MOST RECEIVING YARDS BY TIGHT END IN THE NFL

Di	VI-	V
<u>Player</u>	Yards	<u>Year</u>
Rob Gronkowski	1,327	2011
Jimmy Graham (NO)	1,310	2011
Kellen Winslow (SD)	1,290	1980
Tony Gonzalez (KC)	1,258	2004
Todd Christensen (Raid	ders)1,247	1983
Jimmy Graham (NO)	1,215	2013
Jackie Smith (STL)	1,205	1967
Tony Gonzalez (KC)	1,203	2000
Pete Retzlaff (PHI)	1,190	1965
Ben Coates (NE)	1,174	1994

MOST RECEIVING YARDS BY A PATRIOTS TIGHT END

<u>Player</u>	Yards	Year
Rob Gronkowski	1,327	2011
Ben Coates	1,174	1994
Ben Coates	915	1995
Aaron Hernandez	910	2011
Marv Cook	808	1991
Don Hasselbeck	808	1981
MOST RECEPTIONS	BY A PATRIOT	S TIGHT END
<u>Player</u>	Yards	Year
Ben Coates	96	1994
Rob Gronkowski	90	2011
Ben Coates	84	1995
Marv Cook	82	1991
Aaron Hernandez	79	2011

BRADY TO GRONK ON REPEAT

THE MOST TO CONNECTIONS BETWEEN A QB AND A TE IN NFL HISTORY

Quarterback	Tight End	Team	TD Connections
Phillip Rivers	Antonio Gates	San Diego	69
Tom Brady	Rob Gronkowski	New England	49
Drew Brees	Jimmy Graham	New Orleans	48
Drew Bledsoe	Ben Coates	New England	45
Peyton Manning	Dallas Clark	Indianapolis	44
Sonny Jurgensen	Jerry Smith	Washington	43
Dan Fouts	Kellen Winslow	San Diego	41
John Elway	Shannon Sharpe	Denver	41

SPECIAL CONNECTION

Rob Gronkowski and Tom Brady have connected on 49 touchdown passes, for the most touchdown connections in Patriots history.

THE MOST TO CONNECTIONS IN PATRIOTS HISTORY

Quarterback	Player	TD Connections
Tom Brady	Rob Gronkowski	49
Drew Bledsoe	Ben Coates	45
Tom Brady	Randy Moss	39
Steve Grogan	Stanley Morgan	39

GRONKOWSKI IS STREAKING

Gronkowski has caught at least one pass in all 59 regular season-games that he has played in his career. The only game that Gronkowski has played in at the NFL level where he did not have at least one reception was the 2012 AFC Divisional Playoff game vs. Houston when he left the game in the first quarter with an injury.

LONGEST CURRENT STREAKS OF CONSECUTIVE GAMES WITH A RECEPTION BY TIGHT ENDS

97 Owen Daniels (Houston/Baltimore)

97 Jason Witten (Dallas)

91 Heath Miller (Pittsburgh)

59 Rob Gronkowski (New England)

TIGHT END TD RECORD I

Gronkowski set an NFL record for most touchdowns by a tight end with 18 overall touchdowns in 2011 (17 receiving and 1 rushing). In addition to his 17 touchdown receptions, Gronkowski scored on a lateral in the third quarter vs. Indianapolis (12/4/11), credited as his first career rushing play.

MOST TOTAL TDs BY A TIGHT END IN A SINGLE NFL SEASON

18	Rob Gronkowski	NE	2011	(17 pass, 1	rush)
16	Jimmy Graham	NO	2013	(16 pass)	
13	Vernon Davis	SF	2013	(13 pass)	
13	Vernon Davis	SF	2009	(13 pass)	
13	Antonio Gates	SD	2004	(13 pass)	
	MOST TD RECEPTIONS B	Y A TIGHT I	END IN A SI	NGLE NFL SE	EASON

17	Rob Gronkowski	NE	2011
16	Jimmy Graham	NO	2013
13	Vernon Davis	SF	2013
13	Vernon Davis	SF	2009
13	Antonio Gates	SD	2004

TIGHT END TO RECORD II

Gronkowski became the first tight end in NFL history to have three consecutive 10-plus touchdown seasons (10 in 2010, 18 in 2011 and 11 in 2012). He now has eight touchdowns in 2014 and can become the first tight end in NFL history with four seasons of three touchdowns. Gates enters this week with nine touchdowns in 2014.

NFL TIGHT ENDS WITH MOST 10-PLUS TOUCHDOWN SEASONS

 Rob Gronkowski
 3 10 in 2010, 18 in 2011 and 11 in 2012 - 8 in 2014]

 Antonio Gates
 3 (13 in 2004, 10 in 2005 and 10 in 2010 - 9 in 2014)

 Tony Gonzalez
 3 (11 in 1999, 10 in 2003 and 10 in 2008)

 Dallas Clark
 2

 Vernon Davis
 2

 Jimmy Graham
 2

 Shannon Sharp
 2

 Wesley Walls
 2

 Julius Thomas
 2

FIRST TIGHT END TO SCORE A RUSH TD

Gronkowski scored a 2-yard touchdown on a lateral from Tom Brady in the third quarter vs. Indianapolis (12/4/11), becoming the first tight end in Patriots history to score a rushing touchdown. Gronkowski is the first NFL tight end to score a rushing touchdown since Tennessee's Bo Scaife had a 31-yard scoring run against Baltimore on Nov. 12, 2006. He is the first tight end since the 1970 merger to have two receiving touchdowns and a rushing touchdown in the same game.





GRONKOWSKI REACHES CAREER MILESTONE

Rob Gronkowski reached 50 career touchdowns receptions in his 59th career regular-season game to tie Randy Moss for the second-fastest player in NFL history to reach 50 touchdown receptions. Pro Football Hall of Famer Lance Alworth (54 games) is the fastest player in NFL annals to reach the milestone. Gronkowski also surpassed the record for fewest games by a tight end to reach 50 career touchdown catches.

NFL RECORD / FEWEST GAMES TO REACH 50 TOUCHDOWN CATCHES

Player	Games to reach 50 TD Rec.
Lance Alworth	54
Rob Gronkowski	59
Randy Moss	59
Jerry Rice	61
Tommy McDonald	63
Bob Hayes	66

MOST RECEIVING TOUCHDOWNS BY A PATRIOTS TIGHT END

<u> Player</u>	ID	<u>Years</u>
Rob Gronkowski	50	2010-Present
Ben Coates	50	1991-99
Russ Francis	28	1975-80, 87-88
Ben Watson	20	2004-09

FASTEST TE TO 50 TD

Gronkowski recorded his 50th career touchdown reception in his 59th career game - 33 games (or two full seasons) earlier than the next fastest tight end. Antonio Gates reached 50 touchdown receptions in 92 games. Additionally, Gronkowski is the fifth player in NFL history to have 50 or more touchdown catches in his first five seasons, joining Jerry Rice, Randy Moss, Lance Alworth and Andre Rison.

THREE STRAIGHT 10-TD SEASONS

Gronkowski had three straight 10 touchdown seasons [10 in 2010, 18 in 2011 and 11 in 2012]. Gronkowski joins Randy Moss (2007, 2008 and 2009) and Corey Dillon (2004, 2005, 2006) as the only Patriots with three straight 10-plus touchdown seasons and three 10-plus touchdown seasons overall.

CONSECUTIVE 10-PLUS TD SEASONS / PATRIOTS HISTORY

3 Rob Gronkowski - 2010, 2011, 2012

3 Randy Moss – 2007, 2008, 2009

3 Corey Dillon - 2004, 2005, 2006

2 BenJarvus Green-Ellis - 2010, 2011

2 Curtis Martin - 1995, 1996

MOST 10-PLUS TOUCHDOWN SEASONS / PATRIOTS HISTORY

3 Rob Gronkowski - 2010, 2011, 2012

3 Randy Moss - 2007, 2008, 2009

3 Corey Dillon - 2004, 2005, 2006

2 BenJarvus Green-Ellis - 2010, 2011

2 Curtis Martin - 1995, 1996

2 Stanley Morgan - 1979, 1986

DOUBLE-DIGIT TD SEASONS

Gronkowski is the first tight end in NFL history to have three straight 10-plus touchdown seasons.

CONSECUTIVE 10-PLUS TD SEASON BY A TE/NFL HISTORY

3 Rob Gronkowski 10 in 2010, 18 in 2011, 11 in 2012

2 Antonio Gates 13 in 2004 and 10 in 2005

FASTEST TO 20 TDS

Gronkowski reached the 20-touchdown mark in just 26 career games, the fewest games among tight ends in NFL history.

TEs TO REACH 20 TD REC. IN THE FEWEST GAMES

<u> Player </u>	l eam 💮	Games to 20 ID catches
Rob Gronkowski	Patriots	26
Mike Ditka	Chicago	31
Kellen Winslow	San Diego	35
Antonio Gates	San Diego	37

TIED FOR MOST TDS BY TE

MOST RECEIVING TOUCHDOWNS BY A PATRIOTS TIGHT END

<u>Player</u>	TD	<u>Years</u>
Rob Gronkowski	50	2010-Present
Ben Coates	50	1991-99
Russ Francis	28	1975-80, 87-88
Ben Watson	20	2004-09

PATRIOTS TOUCHDOWN LIST

Rob Gronkowski has 51 total touchdowns and is second on the Patriots list to StaNley Morgan, who had 68 total touchdowns.

MOST CAREER TOUCHDOWNS IN PATRIOTS HISTORY

<u>Player</u>	<u>Touchdowns</u>
Stanley Morgan	68 (67 rec, 1 ret.)
Rob Gronkowski	51 (50 rec, 1 rush)
Ben Coates	50 (50 rec.)
Randy Moss	50 (50 rec.)
Sam Cunningham	49 (43 rush, 6 rec.)

MOST TOUCHDOWN RECEPTIONS BY A PATRIOTS PLAYER

<u>Player</u>	Touchdowns
1. Stanley Morgan	67
2. Rob Gronkowski	50
2. Ben Coates	50
2. Randv Moss	50

MOST TD CATCHES BY A PATS TE

MOST TD CATCHES IN A SEASON BY A PATRIOTS TE

Player	Year	Rec	Yds	Avg	Lg	TD
Rob Gronkowski	2011	90	1327	14.7	52t	17
Rob Gronkowski	2010	42	546	13	28	10
Ben Coates	1996	62	682	11	84t	9

Gronkowski finished the 2011 season with 90 receptions, posting the 15th season with 90 or more receptions by a tight end.





SECOND TO ONE

Gronkowski finished the 2011 season with 18 overall touchdowns (17 receiving, 1 rushing), passing Curtis Martin (17 overall in 1996) for the second highest single-season total in Patriots history.

PATRIOTS RECORD BOOK / MOST TOUCHDOWNS IN A SEASON

Player	Season	TDs
Randy Moss	2007	23
Rob Gronkowski	2011	18
Curtis Martin	1996	17

FINDING A WAY TO SCORE

Rob Gronkowski has the highest touchdown per reception percenatge in NFL history among players with at least 200 receptions and 50 touchdowns since the 1970 merger.

Player, Team	Rec	TD	Pct
Rob Gronkowski, New England	275	50	18.2
Gene Washington, SF/DET	334	57	17.1
Mike Quick, Philadelphia	363	61	16.8
Wesley Walker, New York Jets	438	71	16.2

SCORING EARLY AND OFTEN

Gronkowski has 51 touchdowns in 59 career games through four-plus seasons, averaging 0.864 touchdowns per game, which is good for eighth highest touchdown per game rate in NFL history.

MOST TDS PER GAME (MIN: 50 GAMES)

Player	Games	TDs	Rate
Jim Brown	126	118	1.068
LaDainian Tomlinson	162	170	0.953
Steve Van Buren	77	83	0.928
Arian Foster	62	67	0.925
Shaun Alexander	112	123	0.911
Don Hutson	105	116	0.905
Adrian Peterson	91	104	0.875
Rob Gronkowski	51	59	0.864

ALL-PURPOSE PLAYER

In 2011, Gronkowski became the second tight end in NFL history to rush for a touchdown, catch a touchdown, record a tackle and return a kickoff in the same season. Bo Scaife was the first to accomplish the feat in 2006 with Tennessee.

FASTEST TO 40 TOUCHDOWNS

Gronkowski scored his 40th touchdown reception on a 9-yard pass from Tom Brady at Carolina on Nov. 18, 2013 in his 47th NFL game, becoming the fastest tight end to reach 40 touchdowns.

101 Games

FASTEST TO 40 TOUCHDOWNS RECEIVING/ TIGHT END

<u>Player</u>	Games to 40 touchdown reception
Rob Gronkowski (NE)	47 Games
Jimmy Graham (NO)	61 Games
Antonio Gates (SD)	71 Games
Jerry Smith (WAS)	76 Games
Kellen Winslow SR. (SD)	92 Games
Dallas Clark (IND)	96 Games

Tony Gonzalez (KC)

END ZONE DOUBLE DOWN

Gronkowski's seven games with two or more touchdowns in 2011 are an NFL record for a tight end. Antonio Gates (San Diego in 2004) and Jerry Smith (Washington in 1967) each had four two-touchdown games. Gronkowski has 12 such games in his NFL career.

MOST GAMES WITH 2+ TD RECEPTIONS/SEASON

8	Randy Moss (Patriots)	2007
7	Rob Gronkowski (Patriots)	2011
7	Cris Carter (Minnesota)	1995
7	Jerry Rice (San Francisco)	1987

MOST TDS SINCE 2010

Gronkowski's 50 touchdown receptions since the start of the 2010 season are most in the NFL. Gronkowski's 51 overall touchdowns are third since 2010, behind Arian Foster (59) and Marshawn Lynch (57).

MOST TOUCHDOWN RECEPTIONS SINCE 2010

<u>Player</u>	<u>Touchdowns</u>
Rob Gronkowski	50
Dez Bryant	48
Jimmy Graham	48
Calvin Johnson	48

MOST TOUCHDOWNS RECEPTIONS BY A TIGHT END SINCE 2010

Player	Touchdowns
Rob Gronkowski	<mark>50</mark>
Jimmy Graham	48
Antonio Gates	37
Vernon Davis	33
Tony Gonzalez	29
Jason Witten	28
Greg Olsen	26

GRONKOWSKI HAS 15 CAREER 100-YARD GAMES

Gronkowski registered his 15th career-100-yard game and his third of the 2014 season in the win vs. Denver [11/02/14]. He has the team mark for the most 100-yard games by a tight end.

MOST 100-YARD GAMES BY A PATRIOTS TIGHT END

<u>Player</u>	100-Yard Games
Rob Gronkowski	15
Ben Coates	9

ALL IN THE FAMILY

Gronkowski grew up playing football against his brothers in the backyard. Two of his brothers have NFL playing experience. Dan Gronkowski, finished the 2011 season with Cleveland after spending part of the season with the Patriots. He also spent time with Detroit (2009) and Denver (2010). Chris was with San Diego in 2013 after spending 2012 with Denver, 2010 with Dallas and 2011 with Indianapolis. The Gronkowskis are among 23 different sets of three brothers to have played in the NFL and join nine other families with at least three brothers in the NFL playing at the same time.

Family	Brothers	Yr. in NFL at Same Time
Gronkowski	Rob, Dan, Chris	2010- 2011
Baldinger	Brian, Gary, Rich	1986-88, 90-92
Browner	Joey, Keith, Ross	1984-87
Olsen	Merlin, Phil, Orrin	1976
Saul	Rich, Bill, Ron	1970
Richardson	Gloster, Tom, Willie	1969
Rooney	Bill, Cobb, Joe	1924-27
Kinderdine	Hobby, Shine, Walt	1924
Nesser	Al, Frank, Fred, John	, Phil, Ted 1921





IN GOOD COMPANY

In 2011, Rob Gronkowski joined Dallas Clark, Jimmy Graham, Tony Gonzalez and Todd Christiansen, as the only tight ends in NFL history with 90-plus receptions, 1,000-plus yards and 10-plus touchdown receptions in a single season. TIGHT ENDS WITH 90-PLUS RECEPTIONS, 1000-PLUS YARDS AND 10-

PLUS TOUCHDOWNS IN A SEASON

Player	Rec.	Yards	TDs	Year
Rob Gronkowski (NE)	90	1,327	17	2011
Jimmy Graham (NO)	99	1,310	11	2011
Dallas Clark (IND)	100	1,106	10	2009
Tony Gonzalez (KC)	96	1,058	10	2008
Todd Christensen (LAI	3) 92	1,247	12	1983

MOVING ON UP

Gronkowski has 50 touchdown receptions and needs one more to move out of a tie with Ben Coates and Randy Moss for second all-time on the Patriots list, behind team-leader Stanley Morgan [67].

MOST PATRIOTS TOUCHDOWN RECEPTIONS/CAREER

67	Stanley Morgan
50	Rob Gronkowski
50	Ben Coates
50	Randy Moss
42	Gino Cappelletti
39	Jim Colclough
38	Irving Fryar



LAFELL FINDS THE END ZONE

WR Brandon LaFell scored his first touchdown with the Patriots on a 44-yard touchdown pass from Tom Brady in the third quarter at Kansas City [9/29/14].

HITTING THE CENTURY MARK

LaFell finished the game against Kansas City (9/29) with six receptions for 119 yards for his first 100-yard day as a Patriot and the third 100-yard day of his career. He had his fourth career 100-yard day vs. Chicago (10/26), setting a career-high with 11 receptions for 124 yards.

TWICE AS NICE

WR Brandon LaFell scored two touchdowns on a 18-yard pass and a 56-yard pass in the fourth quarter at Buffalo on Oct. 12, 2014. It s his second two-touchdown game of his career. He had two touchdowns with Carolina vs. the New York Giants on Sept. 22, 2013.

CAREER DAY FOR LAFELL

Brandon LaFell had 11 receptions for 124 yards, setting career highs in each category. LaFell's 11 topped his previous career high of seven receptions last season for Carolina when they played New England on Nov. 18, 2013. His 124 yards topped his previous career high of 119 yards, set at Kansas City on Sept, 29, 2014.



LIKE FATHER LIKE SON

Matthew Slater is one of 10 sons of Hall of Fame members to be drafted in NFL history.

HALL OF FAME FATHERS WITH SONS DRAFTED IN THE NFL

Jackie Slater (class of 2001) - son, Matthew Slater (NE)

Bobby Bell (class of 1983) - son, Bobby Bell (NYJ)

Tony Dorsett (class of 1994) - son, Anthony Dorsett (HOU)

Bob Griese (class of 1990) - son, Brian Griese (DEN)

Russ Grimm (class of 2010) - son, Cody Grimm (TB)

Howie Long (class of 2000) - son, Chris Long (STL)

son, Kyle Long (CHI)

Bruce Matthews (class of 2007) - son, Jake Matthews (ATL)

Don Shula (class of 1997) - son, Mike Shula (TB)

Kellen Winslow (class of 1995) - son, Kellen Winslow (CLE)

ALL-STAR COMBINATION

Matthew Slater was voted to his third straight Pro Bowl in 2013. His father, Jackie Slater, went to seven Pro Bowls. The Slater family's 10 combined Pro Bowls are the second most among father-son contingents to have been voted to at least one Pro Bowl each.

MOST FATHER AND SON PRO BOWL SELECTIONS

<u>Players</u>	Pro Bowls
Archie (2), Peyton (13) and Eli Manning (3)	18
Jackie (7) and Matthew Slater (3)	10

SLATER'S EMERGENCE WAS SPECIAL

Bill Belichick acknowledged Matthew Slater's role as a gunner on special teams: "Matt is one of the best in the league," Belichick said. "Any time the punt return team has to double somebody, that makes it one less guy they can use somewhere else in the return. He almost always draws two guys out there unless they're in an eight-man rush. Most of the time, there's two guys out there — fourth-and-short, where they're trying to protect the box — but he draws a lot of double teams, and deservedly so. He does an outstanding job of covering punts."





ELECTED TEAM LEADER

Patriots wide receiver Matthew Slater has been named to three straight Pro Bowls (2011-13) for his special teams work, but perhaps more revealing of his value to New England is the fact that he has been elected a captain by his teammates for the fourth straight season in 2014.

The special teams ace was willing to share his advice on being a great captain with high school football players in a story published by *The Boston Globe*. "I think first and foremost, you have to be able to put others before yourself. Being a captain and leadership is about serving, and to me, that means a great deal of sacrifice – putting aside personal agendas for the greater common goal. Leadership is equated with sacrifice. I think you have to be willing to do whatever it takes for the unit to succeed. I think you need to lead by example. A lot of times, it's about what you do, not what you say."

SLATER ON BILL BELICHICK

"Guys have really bought into what we're trying to do here and believing in the goals that we've set to accomplish. We try not to acknowledge all the noise and hype surrounding ballgames. We prepare ourselves to have success by the way we work day-in and day-out on the field and in the meeting room, but it definitely starts with our leadership on this team."



FIRST NFL TD

WR Brian Tyms scored his first NFL toucdown on a 43-yard reception from Tom Brady in the win at Buffalo (10/12). He entered the game with two career receptions for 12 yards in seven games.



2011 FIRST ROUND PICK NATE SOLDER

It only took a day for Nate Solder to decide to change from his lifelong position of tight end to tackle after playing his freshman year at Colorado as a tight end. "My coaches came to me and said, 'You'd be an all right tight end, but you'd be an even better tackle," he told the *Boston Globe*. "I've always wanted to be great, so that's why I moved to tackle."

He added over 30 pounds after his redshirt freshman season and was named the team's starting left tackle. He played in 2,540 of 2,542 offensive plays over the next three seasons at Colorado and became an immediate contributor on the Patriots offensive line at right tackle as a rookie before moving to left tackle.



VEREEN SETS TWO RECORDS IN ONE GAME

Shane Vereen had 12 receptions for 153 yards vs. Cleveland on Dec. 8, 2013, setting a single-game franchise record for most receptions and most receiving yards by a running back.

MOST RECEIVING YARDS BY A PATRIOTS RUNNING BACK/SINGLE GAME

<u>Player</u>	Game	Yards
Shane Vereen	vs. Cleveland (12/08/13)	153
Dick Christy	vs. Oakland (11/04/60)	124
Joe Johnson	vs. Houston (11/25/60)	123

MOST RECEPTIONS BY A PATRIOTS RUNNING BACK/ SINGLE GAME

<u>Player</u>	Game	Rec.
Shane Vereen	vs. Cleveland (12/08/13)	12
Kevin Faulk	vs. Tampa Bay (09/03/00)	11
Leroy Thompson	vs. Minnesota (11/13/94)	11
Tony Collins	vs. Philadelphia (11/29/87)	11

SIXTH NFL RUNNING BACK TO POST 150 YARDS RE-CEIVING IN A SINGLE GAME IN THE LAST 10 SEASONS

<u>Player</u>	Team	Yards
Jamaal Charles (2013)	Kansas City	195
Brain Westbrook (2004)	Philadelphia	156
Jahvid Best (2010)	Detroit	154
Shane Vereen (2013)	Patriots	153
Darren Sproles (2014)	Philadelphia	152
Matt Forte (2010)	Chicago	151



RYAN WENDELL LEADS THE NFL IN PLAY SNAPS IN 2012

Ryan Wendell played a league-high 1,249 snaps in 2012 and it helped earn him a spot on the *USA Today* All-Joe team. Said Wendell: "I think first it says a lot about the organization, our training staff and our strength training coaches, that they do everything they can all season and all off-season and during the spring to keep us healthy throughout the whole season. I think it says more about them than it does about me individually."







WHAT'S IN A NUMBER?

When Arrington was first making the transition from Hofstra to the NFL in 2008, he was assigned jersey No. 42. At that point in his career, he was cut by both the Eagles and Buccaneers. When Arrington first arrived in New England as a practice squad player in 2009, he initially donned No. 27. But when No. 24 became available, a result of Jonathan Wilhite leaving in free agency after the 2010 season, Arrington pounced on it.

The reason is that it reflects how he's flipped his NFL fortunes – from a No. 42 struggling to hang on to a No. 24 who has carved out a role on a winning team. Arrington moved from 24 to 25 in an agreement with Adrian Wilson in 2013 to accommodate the veteran's desire to keep the same jersey he had worn during his 12-year NFL career.

ARRINGTON SCORES AGAIN

DB Kyle Arrington returned a Cincinnati (10/5/14) fumble forced by Brandon Bolden on a third-quarter kickoff 9 yards for a touchdown. It marked his third career touchdown. He returned a blocked field goal 35 yards for a touchdown at Miami (10/4/10) and returned his first career interception 36 yards for a touchdown vs. Green Bay (12/19/10).



JAMIE COLLINS' JOURNEY

The road to the NFL has been anything but easy for linebacker and 2013 second-round draft pick Jamie Collins. The youngest of five siblings growing up in Meadville, Miss., Collins lost both of his parents when he was six years old and was raised by one of his sisters, who was in her mid 20s.

Collins turned to football as an outlet to help him through the tough times. "It means a lot. It's my living," Collins told *The Boston Herald.* "It kept me on track." Collins' resiliency in dealing with adversity has made a lasting impact on fellow Mississippi native Stevan Ridley, who grew up 30 miles west of Meadville in Natchez, Miss., and got to know Collins through a family friend. "What I've known about him, he really has been a strong person," Ridley told the Herald. "Anybody that's gone through the things that he's gone through and can still find a way to be successful on the football field, you have to be mentally tough. That's what he's kind of done as a teammate here. He's come in here and accepted his role and did a pretty good job as a rookie."

COLLINS RECORDS FIRST INT

LB Jamie Collins intercepted a Kyle Orton pass in the win at Buffalo (10/12), marking his first regular-season interception. His first career pick came last year in the AFC Divisional Playoff vs. Indianapolis (1/11/14).



EASLEY REGISTERS FIRST INT

2014 first round draft pick Dominique Easley registered his first NFL interception in the fourth quarter off QB Matt Cassel at Minnesota (09/14/14). It was his first interception since high school.



WEARING BRUSCHI'S JERSEY #54

As a first round draft pick, Dont'a Hightower is used to high expectations. Hightower went to training camp with jersey #45 but was switched to jersey #54 prior to the start of his rookie year in 2012. Former LB Tedy Bruschi wore #54 for 13 seasons

Hightower understands the importance of the number and hopes to live up to its legacy. "I definitely feel honored to be able to wear this number," Hightower said. "I've read that Tedy didn't want it to be retired and he hoped another linebacker would come in and be able to wear this number and be able to play as well. I feel honored. Tedy was a great player, and he means a lot to this organization. I'm definitely proud to be able to wear this number."

HIGHTOWER HAS A CAREER FIRST

LB Dont'a Hightower registered his first career two-sack game at Minnesota [09/14/14].







FOLLOWING IN BROTHERS' FOOTSTEPS

Chandler Jones has two brothers, Arthur, a fifth-round NFL Draft selection by the Baltimore Ravens in 2010 (currently with the Indianapolis Colts), who was a Syracuse defensive tackle, and Jon "Bones" Jones, a UFC fighter and the reigning Lightweight Champion.

RACKING UP SACKS

Chandler Jones reached a career high with 11% sacks in 2013. He had six sacks as a rookie in 2012 and has 4% sacks so far in 2014.

MOST SACKS IN THE FIRST THREE SEASONS/PATRIOTS HISTORY

<u>Player</u>	Seasons	<u>Sacks</u>
Garin Veris	1985-87	28.0 (10.0,11.0, 7.0)
Andre Tippett	1982-84	27 (0, 8.5, 18.5)
Willie McGinest	1994-96	25 (4.5, 11, 9.5)
Chris Slade	1993-95	22.5 (9.0, 9.5, 4.0)
Chandler Jones	2012-14	22 (6.0, 11.5, 4.5)
Brent Williams	1993-95	20 (7.0, 5.0, 8.0)

JONES PILED UP SACKS IN 2013

Jones finished the 2013 season with $11\frac{1}{2}$ sacks on the year. The Patriots have now had a player finish with 10 or more sacks in a season 15 times in team history.

PATRIOTS 10-PLUS SACK SEASONS

12.0 Tony McGee 1977 10.0 Bobby Hamilton 1977 11.5 Tony McGee 1978 10.5 Tony McGee 1979 18.5 Andre Tippett 1984 16.5 Andre Tippett 1985 10.0 Garin Veris 1985 11.0 Garin Veris 1986 12.5 Andre Tippett 1987 11.0 Willie McGinest 1995 12.5 Mike Vrabel 2007 10.0 Tully Banta-Cain 2009 10.0 Mark Anderson 2011 10.0 Andre Carter 2011 11.5 Chandler Jones 2013	Sacks	Player	Year
11.5 Tony McGee 1978 10.5 Tony McGee 1979 18.5 Andre Tippett 1984 16.5 Andre Tippett 1985 10.0 Garin Veris 1985 11.0 Garin Veris 1986 12.5 Andre Tippett 1987 11.0 Willie McGinest 1995 12.5 Mike Vrabel 2007 10.0 Tully Banta-Cain 2009 10.0 Mark Anderson 2011 10.0 Andre Carter 2011	12.0	Tony McGee	1977
10.5 Tony McGee 1979 18.5 Andre Tippett 1984 16.5 Andre Tippett 1985 10.0 Garin Veris 1985 11.0 Garin Veris 1986 12.5 Andre Tippett 1987 11.0 Willie McGinest 1995 12.5 Mike Vrabel 2007 10.0 Tully Banta-Cain 2009 10.0 Mark Anderson 2011 10.0 Andre Carter 2011	10.0	Bobby Hamilton	1977
18.5 Andre Tippett 1984 16.5 Andre Tippett 1985 10.0 Garin Veris 1985 11.0 Garin Veris 1986 12.5 Andre Tippett 1987 11.0 Willie McGinest 1995 12.5 Mike Vrabel 2007 10.0 Tully Banta-Cain 2009 10.0 Mark Anderson 2011 10.0 Andre Carter 2011	11.5	Tony McGee	1978
16.5 Andre Tippett 1985 10.0 Garin Veris 1985 11.0 Garin Veris 1986 12.5 Andre Tippett 1987 11.0 Willie McGinest 1995 12.5 Mike Vrabel 2007 10.0 Tully Banta-Cain 2009 10.0 Mark Anderson 2011 10.0 Andre Carter 2011	10.5	Tony McGee	1979
10.0 Garin Veris 1985 11.0 Garin Veris 1986 12.5 Andre Tippett 1987 11.0 Willie McGinest 1995 12.5 Mike Vrabel 2007 10.0 Tully Banta-Cain 2009 10.0 Mark Anderson 2011 10.0 Andre Carter 2011	18.5	Andre Tippett	1984
11.0 Garin Veris 1986 12.5 Andre Tippett 1987 11.0 Willie McGinest 1995 12.5 Mike Vrabel 2007 10.0 Tully Banta-Cain 2009 10.0 Mark Anderson 2011 10.0 Andre Carter 2011	16.5	Andre Tippett	1985
12.5 Andre Tippett 1987 11.0 Willie McGinest 1995 12.5 Mike Vrabel 2007 10.0 Tully Banta-Cain 2009 10.0 Mark Anderson 2011 10.0 Andre Carter 2011	10.0	Garin Veris	1985
11.0 Willie McGinest 1995 12.5 Mike Vrabel 2007 10.0 Tully Banta-Cain 2009 10.0 Mark Anderson 2011 10.0 Andre Carter 2011	11.0	Garin Veris	1986
12.5 Mike Vrabel 2007 10.0 Tully Banta-Cain 2009 10.0 Mark Anderson 2011 10.0 Andre Carter 2011	12.5	Andre Tippett	1987
10.0 Tully Banta-Cain 2009 10.0 Mark Anderson 2011 10.0 Andre Carter 2011	11.0	Willie McGinest	1995
10.0 Mark Anderson 2011 10.0 Andre Carter 2011	12.5	Mike Vrabel	2007
10.0 Andre Carter 2011	10.0	Tully Banta-Cain	2009
	10.0	Mark Anderson	2011
11.5 Chandler Jones 2013	10.0	Andre Carter	2011
	11.5	Chandler Jones	2013

DEFENSIVE PLAYER OF THE WEEK

Chandler Jones was named AFC Defensive Player of the Week for his performance in the Patriots' 30-7 victory at Minnesota on Sept. 14, 2014. It is the first time in Jones' career that he has received an AFC Player of the Week honor. He was named AFC Defensive Player of the Month for November last season and NFL Defensive Rookie of the Month in September 2012.

Jones blocked a 48-yard field goal attempt and returned it 58 yards for a touchdown to give New England a 24-7 halftime lead at Minnesota (9/14). He also finished the game with eight total tackles and his fifth career two-sack game.

The last time the Patriots earned an AFC Defensive Player of the Week honor was Week 10 of the 2011 season when Andre Carter tied a team record with four sacks at N.Y. Jets [11/13/11].

JONES ACHIEVES TRIFECTA

DL Chandler Jones blocked a second-quarter Minnesota 48-yard field goal attempt, recovered the loose ball and returned it 58 yards for a touchdown. It is the fifth blocked field goal returned for a touchdown in Patriots history and the first returned for a touchdown since S Patrick Chung blocked a field goal attempt that was returned 35 yards for a touchdown by DB Kyle Arrington at Miami on Oct. 4, 2010. It is the second field goal block by Jones. He blocked a 39-yard attempt vs. Miami on Oct. 27, 2013. It is Jones' second career touchdown. He recovered an errant shotgun snap squibbed into the end zone at Baltimore on Dec. 22, 2013.

MULTIPLE SACKS FOR JONES

Jones finished with his fifth career two-sack game at Minnesota (09/14/14). He had three two-sack games in 2013.



THIRD TEAM'S A CHARM

Chris Jones had an early introduction to failure in the NFL. Taken behind 37 other defensive linemen in the 2013 NFL Draft, the defensive tackle was cut by two teams over a span of just 11 days. After selecting him in the sixth round with the 198th overall pick, the Houston Texans cut Jones on Aug. 31. Jones signed with the Tampa Bay Buccaneers on Sept. 1, but lasted only 10 days, as the Buccaneers released him on Sept., 10. Rather than be deterred by these early disappointments, however, Jones maintained a positive outlook when he signed with the Patriots on Sept. 11, and it has paid off in a big way. Thrust into a starting role after key injuries to the defensive line, Jones finished his rookie season with six sacks.

Jones' sudden success may have come as a surprise to some, but not to Dave Clawson, Jones' college coach at Bowling Green. Jones was part of Clawson's first recruiting class and blossomed into an All-American and two-two time captain for the Falcons. "It's hard to talk about Chris without getting a little bit emotional," Clawson told the *The Boston Herald*, "because he was that special of a player and person in our program."

JONES SAVES THE DAY; EARNS AFC HONORS

Chris Jones blocked a 58-yard field goal attempt by the Jets on the final play of the game to preserve New England's 27-25 win. It was the first blocked field goal for the Patriots since Chandler Jones blocked a 48-yard try by Minnesota's Blair Walsh earlier this season. He was named AFC Special Teams Player of the Week for his performance in the victory.







DOUBLE TROUBLE: DB DEVIN McCOURTY

After being selected by the Patriots in the first round of the 2010 NFL Draft, DB Devin McCourty became part of a select group in league history. McCourty's identical twin brother, Jason, is a cornerback with Tennessee, selected in the sixth round of the 2009 NFL Draft. The two are the 12th set of twins to play in the NFL. Devin redshirted for the 2005 season and therefore was a year behind his brother in eligibility. McCourty is the second twin to suit up for the Patriots, after CB Kato Serwanga was a member of the team from 1998-2000. His twin brother, Wasswa, played for San Francisco and Minnesota from 1999-2001. According to McCourty's mother, the two can only be told apart by tiny scars on their faces left by chickenpox. The McCourty twins are one of two active sets of twins playing in the NFL.

Current Twins Playing in the NFL

Devin (NE) and Jason McCourty (TEN)

Maurkice (PIT) and Mike Pouncey (MIA)

McCOURTY GOES LONG

Devin McCourty had a 104-yard kickoff return for a touchdown vs. N.Y. Jets (10/21/12), the second longest kickoff return in team history. Ellis Hobbs has the longest in team history with a 108-yard return for a touchdown at N.Y. Jets on Sept. 9, 2007. He was named AFC Special Teams Player of the Week for his performance.

Longest Kickoff return in Patriots History

Ellis Hobbs 108TD at New York Jets [9-9-07] **Devin McCourty** 104TD vs. New York Jets [10-21-12]

IN GOOD COMPANY

Devin McCourty earned Associated Press All-Pro Second Team honors at safety in 2013. He also earned Second Team All-Pro Honors as a rookie in 2010 when he played cornerback. McCourty joins Pro Football Hall of Famers Rod Woodson and Ronnie Lott as the only NFL players to earn All-Pro honors at both safety and cornerback.

McCOURTY REGISTERS CAREER LONG

DB Devin McCourty returned a first quarter interception 60 yards to the Minnesota (09/14/14) 1-yard line to set up a Patriots touchdown. It is the longest interception return of his career. He had a 50-yard return as a rookie in 2010 at Detroit (11/25) on Thanksgiving Day.



A NOSE FOR THE FOOTBALL

Ninkovich has more opponent fumble recoveries [13] over the last five seasons [2010-2014] than any other NFL player. Julius Peppers is second during that time with ten opponent fumble recoveries.



CAREER DAY IN BUFFALO

Ninkovich finished with a three-sack game for the first time in his career in the win at Buffalo (10/12), to add to two two-sack performances vs. Miami (1/2/11) and at Carolina (11/18/13).

WHERE DID HE COME FROM?

Rob Ninkovich's journey to the Patriots was not easy. He entered the league as a fifth-round pick by the Saints in 2006 and was waived four times by New Orleans and Miami before landing in New England on Aug. 2, 2009. He spent the 2009 offseason trying to make the New Orleans team as a long snapper. Before coming to the Patriots, he had appeared in just eight games over three seasons. He doubled that total in his first year in New England, appearing in 15 games in 2009 and his role on the team has grown since, earning a starting role at linebacker in 2010 and 2011 before moving to a starting role on the defensive line in 2011.

CRAZY EIGHTS

Ninkovich tied a career-high with eight sacks in 2013. He also had eight sacks in 2012. Ninkovich is the first Patriots player with back-to-back seasons with at least eight sacks since Willie McGinest in 1995 (11) and 1996 (9.5). He is the only player to accomplish the feat during Belichick's tenure as head coach in New England.

NINKOVICH SCORED AS A TE IN COLLEGE

Ninkovich played some at tight end in college at Purdue and caught two touchdown passes with a 2-yard touchdown pass from Buffalo QB Kyle Orton and a 1-yard touchdown pass from former New York Giants and Indianapolis QB Curtis Painter.







HOMETOWN PATRIOTS CONNECTION

Revis and former Patriots CB Ty Law are close friends, having both grown up in Aliquippa, Pa., Revis considers Law a close family friend. He sees Law as somewhat of an adviser.

"Ty has been a mentor through my whole life. He's a very close friend to my family. I talk to Ty all the time – about life and football. I'm just happy he's on my side and I can bounce questions off of him and ask him certain things because he has a lot of experience. Ty's always there in my corner to help me whether it's football or life. I thank Ty for that."

LEAGUE LEADER

Darrelle Revis leads the NFL in passes defensed since entering the league in 2007.

RANK	PLAYER	PD
1	Darrelle Revis	116
2	Tramon Williams	109
3	DeAngelo Hall	105
3	Dominique Rodgers-Cromartie	105

GAME CHANGER

Darrelle Revis has 23 career regular-season interceptions - four of which have either sealed a win or led to a game-winning score.

GAME SAVING INTERCEPTIONS

9/7/08 at Miami W 20-1	9/7	7/08 at Mia	ami W	20-14
------------------------	-----	-------------	-------	-------

The Dolphins were driving deep into Jets territory late in the fourth quarter when Revis intercepted Miami QB Chad Pennington in the end zone with :10 left to secure the win.

12/3/09 at Buffalo W 19-13

The Bills had possession down by six points with 2:32 left when Revis picked off Bills QB Ryan Fitzpatrick on a deep pass intended for WR Terrell Owens. New York ran out the clock with four kneel downs.

9/11/11 Dallas W 27-24

With the score tied at 24 with under one minute in the fourth quarter, Revis intercepted a Tony Romo pass intended for Dez Bryant and returned the pick 20 yards into Dallas territory to set up the game-winning field goal.

11/11/13 vs. Miami W 22-15

With 1:44 remaining, Dolphins QB Ryan Tannehill threw a deep pass intended for WR Mike Wallace that was picked off by Revis in Buccaneers territory. Tampa Bay took possession and ran out the clock for the victory.

DB LOGAN RYAN AND DB DURON HARMON

CLASSMATES REUNITE IN NEW ENGLAND

Defensive backs Logan Ryan and Duron Harmon are used to working together. Ryan and Harmon began their college football careers together as members of the same recruiting class at Rutgers University and developed a close friendship during their four years in Piscataway, N.J. As fate would have it, Ryan and Harmon would begin their NFL journeys together as well when the Patriots selected the two defensive backs just eight picks apart in the third round of the 2013 NFL Draft.

Reunited once again, the former Scarlet Knights are excited and eager to make their mark, just as they did at Rutgers. "We talked before the draft and said how good it would be to play on the same team again, and for it to happen again, it's exciting and it's a blessing," Harmon told *The Boston Globe.* "It's great [we're contributing], because at the end of the day you want to play, and to contribute to a team like this, it's fun."

RYAN'S FIRST PICK FOR SIX

Ryan returned his first NFL interception 79 yards for a touchdown N.Y. Jets on Oct. 20, 2013. The last Patriots player to return their first career interception for a touchdown was Kyle Arrington in 2010. The last rookie Patriots player to return their first career interception for a touchdown was James Sanders in 2005:

PATRIOTS PLAYERS TO RETURN THEIR FIRST CAREER INT FOR A TD

Player	INT TD Y
Logan Ryan	<mark>79</mark>
Gary Guyton	59
Kyle Arrington	36
James Sanders	39
Asante Samuel	55
Andy Katzenmoyer	59
Willie McGinest	46
Chris Singleton	82
John Charles	35
Jim Hunt	78
Don Webb	27
	Logan Ryan Gary Guyton Kyle Arrington James Sanders Asante Samuel Andy Katzenmoyer Willie McGinest Chris Singleton John Charles Jim Hunt

RYAN RETURNS... TO SCHOOL

When Logan Ryan decided to leave Rutgers and enter the NFL Draft after his redshirt junior season in 2012, he made a promise to his parents that after his rookie year, he would return to school and earn his degree.

Ryan kept his promise and graduated in the spring of 2014 with a degree in labor relations and a minor in psychology.

"I committed to Rutgers, not only as a football player, but as a student, so I was going to make sure I finished that end too," Ryan told NJ.com.

"It's a big accomplishment in my life. I held my word to my parents and stuck with it and I'm fortunate. It took a lot of work, but I was able to go back and finish and walk in graduation."





FIRST NFL SACK RESULTS IN TURNOVER

Ryan forced a fumble on his first NFL sack vs. Miami (10/27/13), a week after returning his first career interception for a touchdown. Ryan strip-sacked Ryan Tannehill, forcing a fumble recovered by Rob Ninkovich that led in to a touchdown. The play marked the second time in as many weeks that a Ryan turnover led to Patriots points.



REASONS FOR TEAM SUCCESS

Patriots Pro Bowl DL Vince Wilfork, who has served as a defensive captain for the Patriots for seven straight seasons, says the team's continued success is a result of the entire organization working towards one common goal:

"The Patriots are all about team, family and smart football players. They try to get good people here from coaches to guys who work in the front office to guys who put on this uniform. I think everybody has to have one goal in mind, and that's to be together. When you get an organization together that is seeking one goal, you can be pretty successful."

SEALED WITH A PICK

Vince Wilfork notched his third career interception (second vs. Oakland on Sept. 21) when he snared a pass that had been deflected in the final minute of the game. The play came with the Raiders having gained a first-and-goal and with Oakland trailing by seven points. Wilfork's last interception was also against Oakland, coming in a 31-19 New England victory in Oakland on Oct. 2, 2011.

THIRD TIME'S A CHARM

Vince Wilfork became the franchise's all-time leader in interceptions by a defensive lineman following his INT vs. Oakland. Wilfork became the first Patriots defensive lineman to have three interceptions.

PATRIOTS RECORD BOOK / MOST INTERCEPTIONS BY A DEFENSIVE LINEMAN

Player	Yrs	Int	Yds
Vince Wilfork	2004-2014	3	48
Anthony Pleasant	2001-2003	2	0
Richard Seymour	2001-2008	2	6
Henry Thomas	1997-2000	2	40








NFL POINTS LEADER IN 2013

Stephen Gostkowski finished first in the NFL in 2013 with 158 total points, a single-season career-high and a Patriots team record. His previous best was 153 points in 2012. Gostkowski surpassed the 155 total points scored by Gino Cappelletti in 1964. He has 101 points in 2014 and is on pace to finish with 179 total points.



Patriots Record for Most Points in a Season

158 Stephen Gostkowski, 2013

155 Gino Cappelletti, 1964 (includes 7 TDs)

153 Stephen Gostkowski, 2012

148 Stephen Gostkowski, 2008

147 Gino Cappelletti, 1961

143 Stephen Gostkowski, 2011

NFL Record for Most Points by a Kicker

166 David Akers (SF) in 2011

164 Gary Anderson (MIN) in 1998

163 Jeff Wilkins (STL in 2003

161 Mark Moseley (WAS) in 1983

158 Stephen Gostkowski (NE) in 2013

157 Mike Vanderjagt (Indianapolis) in 2003

153 Stephen Gostkowski (NE) in 2012

THREE-TIME LEAGUE LEADER

Gostkowski led the NFL with 158 total points in 2013, in 2008 with 148 points and in 2012 with 153 points. He is one of six players to lead the NFL in scoring for at least three seasons. He enters this week with an NFL-leading 101 points. in 2014

NFL Record for Most Seasons Leading the League in Scoring

5 Don Hutson Green Bay (1940-44)

5 Gino Cappelletti Patriots (1961, 1963-66)

3 Stephen Gostkowski (2008, 2012, 2013)

- 3 Earl Clark, Portsmouth (1932), Detroit (1935-36)
- 3 Pat Harder, Chicago Cardinals (1947-49)
- 3 Paul Hornung, Green Bay (1959-61)

GOSTKOWSKI BREAKS HIS OWN TEAM RECORD

Gostkowski tied for the NFL lead with Baltimore's Justin Tucker with 38 field goals in 2013, breaking his own franchise record for most field goals in a season. He originally set the franchise record with 36 field goals in 2008. Gostkowski has kicked 24 field goals in 2014 and is on pace to finish with 43 field goals.

WIGGI FILED GOALS WADE IN A SLASON/ FATRIOTS			
Player	Field Goals	Year	
Stephen Gostkowski	38	2013	
Stephen Gostkowski	36	2008	
Tony Franklin	32	1986	
Adam Vinatieri	31	2004	
Adam Vinatieri	31	1998	

ON THE MARK IN 2013

Gostkowski made 38-of-41 field goal attempts for a 92.7 field goal percentage in 2013, the second-best percentage for a single season in team history. Gostkowski is 24-of-25 in 2014 for a 96.0 percentage.

PATRIOTS BEST FIELD GOAL PCT./SEASON

	(Minimum 3	O Attempts)		
Player	Years	FGM	FGA	Pct.
Adam Vinatieri	2004	31	33	.939
Stephen Gostkowski	2013	38	41	.927
Stephen Gostkowski	2008	36	40	.900
Adam Vinatieri	2002	27	30	.900

FIFTH-MOST FGS IN A SEASON

MOST FIELD GOALS MADE IN A SEASON/NFL

Player	Field Goals	Year
David Akers (San Francisco)	44	2011
Neil Rackers (Arizona)	40	2005
Olindo Mare (Miami)	39	1999
Jeff Wilkins (St. Louis)	39	2003
Stephen Gostkowski (Patriots)	38	2013
Justin Tucker (Baltimore)	38	2013

EVEN STEPHEN

Since joining the Patriots as a fourth-round draft choice in 2006, Gostkowski has connected on 86.6 percent of his regular-season field goal attempts, the best field goal percentage in Patriots history.

PATRIOTS ALL-TIME LEADERS / FIELD GOAL PCT.

(Minimum 50 Attempts)

<u>Player</u>	Years	FGM	FGA	Pct.
Stephen Gostkowski	2006-14	232	268	.866
Adam Vinatieri	1996-05	263	321	.819
Matt Bahr	1993-95	55	72	.764

THIRD PATRIOT TO REACH 1,000

Gostkowski became the third Patriots player to reach 1,000 points when he reached the milestone at Baltimore on Dec. 22, 2013.

MOST POINTS/ PATRIOTS HISTORY

<u>Player</u>	Points
Adam Vinatieri (1996-05)	1,158
Gino Cappelletti (1960-70)	1,130
Stephen Gostkowski (2006-14)	1,124
John Smith (1974-83)	692

1.000-POINT BENCHMARK

Stephen Gostkowski (1,124) reached the 1,000 point mark in only his 119th career game. He is the only kicker in NFL history to reach 1,000 career points in less than 120 career games played.

KICKERS TO REACH 1,000 POINTS IN FEWEST GAMES:

RICKERS TO REACT 1,000 POINTS IN PEWEST			
Player	Points	Game	
Stephen Gostkowski	1,009	119	
Mike Vanderjagt	1,004	126	
Jason Elam	1,003	132	
Ryan Longwell	1,002	136	
Jan Stenerud	1.002	136	



ON THE MARK

Stephen Gostkowski's 86.6 field goal percentage is second-best among NFL kickers all-time.

<u>Player</u>	Years	FGM	FGA	Pct.
Dan Bailey	2011-14	106	118	89.8
Stephen Gostkowski	2006-14	232	268	86.6
Steven Hauschka	2008-14	115	133	86.5
Mike Vanderjagt	1998-06	230	266	86.5
Nate Kaeding	2004-12	181	210	86.2
Robbie Gould	2005-14	242	281	86.1
Shayne Graham	2001-14	261	304	85.9
Rob Bironas	2005-13	239	279	85.7
Matt Bryant	2002-14	269	317	84.9
Dan Carpenter	2008-14	179	212	84.4

MOST 50-YARD FIELD GOALS IN TEAM HISTORY

Gostkowski is 13-of-17 from 50 yards or more as a member of the Patriots and has the most 50-yard field goals in New England history.

PATRIOTS RECORD FOR MOST 50 YARD FIELD GOALS

Player	Years	FGM	FGA	Pct.
Stephen Gostkov	vski 2006-14	13	17	76.5
Adam Vinatieri	1996-2005	8	17	47.1
Tony Franklin	1984-87	3	6	50.0

TWO FROM 50-PLUS

Gostkowski drilled a 51-yard field goal and a 53-yarder vs. Arizona (9/16/12) and connected on two 53-yard field goals at Houston on [12/1/13]. He is the first Patriots player to have two 50-yard field goals in the same game.

GOSTKOWSKI KICKS CAREER-LONG FG

Gostkowski connected on a career-long 54-yard field goal vs. New Orleans (10/13/13). His previous long was a 53-yard field goal, which he has done six times - at Buffalo (10/12/14), vs. Tampa Bay (9/22/13), vs. Arizona (9/16/12), at Denver (10/11/09) and twice at Houston (12/01/13).

MOST 50-YARD FGS IN A SEASON

Gostkowski was 5-of-6 on 50 yard field goals in 2013, the most by a Patriots player in a single season. Matt Bahr (2 in 1995), Greg Davis (2 in 1989), Tony Franklin (2 in 1985), Adam Vinatieri (2 in 1998) and Gostkowski (2 in 2009 and 2012) had two in a season. The NFL record for most successful 50 yard field goals in a season is 10 by Blair Walsh in 2012 with Minnesota.

200 FIELD GOAL PLATEAU

Stephen Gostkowski's 50-yard field goal in the fourth quarter vs. Cleveland [12/8/13] was his 200th field goal for the Patriots, joining Adam Vinatieri (262) as the only players in Patriots history with 200 or more field goals. Gostkowski now has 232 career field goals.

AFC SPECIAL TEAMS PLAYER OF THE MONTH

Gostkowski was named AFC Special Teams Player of the Month for October by the National Football League in 2013. It is the second time in his career that he has received the AFC Special Teams Player of the Month honor, including October 2008. Gostkowski was a perfect 9-of-9 on field goal attempts in the month of October, including a career-long of 54 yarder in the 30-27 win vs. New Orleans (10/13/13) He totaled 36 of the Patriots' 90 points for the month.

CLUTCH IN THE FOURTH

Gostkowski has converted 32 straight fourth-quarter field goals. For his career. Gostkowski is 71-of-73 on field goals in the fourth quarter.

GOSTKOWSKI EXTENDS TEAM MARK

Gostkowski has now scored at least one point in 116 games, a franchise record. He broke a tie with Adam Vinatieri and John Smith for the all-time lead with 102 consecutive games scoring in the win vs. Denver on Nov. 24, 2013.

Patriots Record for Most Consecutive Games Scored

Stephen Gostkowski (12/17/06- present) 101 Adam Vinatieri (11/24/96-12/29/02) 101 John Smith (09/28/75-10/02/80)

GOSTKOWSKI GAME WINNERS

Gostkowski has four career regular-season game-winning kicks and one in the playoffs.

GOSTKOWSKI'S CAREER GAME-WINNING FIELD GOALS

TIME LEFT	DISTANCE	FINAL SCORE	OPP	DATE
3:12 4th	53	34-31	HOU	12/01/2013
1:56, OT	31	34-31	DEN	11/24/2013
0:05, 4th	35	23-21	BUF	09/08/2013
1:56, OT	35	23-20	BAL	10/17/2010
1:10, 4th	31	24-21	SD	01/14/2007*
*Postseason				

KICKING A CAREER HIGH

Stephen Gostkowski made five field goals vs. Cincinnati [10/5/14], setting a new career high for most field goals in a game. His previous career high was four field goals, achieved on Sept. 16, 2012, vs. Arizona. Gostkowski's five field goals tie the second highest single-game total in Patriots history, trailing only Gino Cappelletti's six successful field goals on Oct. 4, 1964. The last time a Patriots player had five field goals in a game was on Nov.14, 2004, when Adam Vinatieri had five field goals vs. Buffalo.

CONSECUTIVE EXTRA POINTS

Stephen Gostkowski is second in NFL history for most consecutive extra points made

Most Consecutive (Kicking) Points After Touchdown

422 Matt Stover, Baltimore, 1996-2008; Indianapolis, 2009 389 Stephen Gostkowski, New England, 2006-present 371 Jason Elam, Denver, 1993-2002

371 Jeff Wilkins, St. Louis, 1999-2007

Jay Feely, Atlanta, 2002-04; N.Y. Giants, 2005-06; Miami, 2007; 359

N.Y. Jets. 2008-09: Arizona. 2010-2013





IN A RUSH FOR THE END ZONE

Since 2003, the Patriots are one of only two teams (San Diego) to average more than one rushing touchdown per game, with 201 scores in 185 games. The ground game kept up its torrid pace in 2013, finishing first in the AFC with 19 rushing touchdowns in 16 games.

RUSHING TOUCHDOWNS SINCE 2003

(REGULAR SEASON)

•	•
New England	201
San Diego	193
Kansas City	186
Minnesota	183
N.Y. Giants	173
Carolina	172
Philadelphia	172

ANNUAL ACHIEVEMENT

The Patriots won more than half of their games for the 13th straight year in 2013. They are the first team to win more than half of their games in 13 straight seasons since free agency began in 1993.

MOST CONSECUTIVE WINNING SEASONS (since 1970 merger)

San Francisco (1983-98)	16
Dallas (1970-85)	16
New England (2001-13)	13
Oakland (1970-80)	11

MOST CONSECUTIVE WINNING SEASONS ALL-TIME

Dallas (1966-85)	20
San Francisco (1983-98)	16
Oakland (1965-80)	16
Chicago (1930-44)	15
Green Bay (1934-47)	14
New England (2001-13)	13
Cleveland (1957-69)	13

TO THE NINES

The Patriots are the only team in the NFL to have recorded nine or more wins in each of the last 13 seasons.

MOST SEASONS OF 9+ WINS SINCE 2001

New England	13
Indianapolis	11
Baltimore	9
Green Bay	9
Pittsburgh	9
Philadelphia	9

PATRIOTS WIN 10 AGAIN

New England has reached at least 10 regular-season wins for 11 consecutive seasons, joining San Francisco (16) as the only teams to accomplish the feat. Years Consecutive Seasons with 10+ Wins

Tourn	Tours Conscount	C OCCIONI
San Francisco	1983-1998	16
New England	2003-present	11
Indianapolis	2002-2010	9

FORCING THE ISSUE

The Patriots lead the NFL with a +169 turnover margin since the 1994 season.

NFL TURNOVER MARGIN SINCE 1994

Rank	Team	Turnover Margin
1.	New England	+169
2.	Kansas City	+96
3.	Green Bay	+84

WHAT'S THE POINT?

During the past 14 seasons, the Patriots defense has always ranked higher in points allowed than in yards allowed except for 2007 when both ranked fourth.

	Avg. Points Allowed	Avg. Yds Allowed
2014	22.0 (12)	355.1 (16)
2013	21.1 (10)	373.1 (26)
2012	20.7 (9t)	373.3 (25)
2011	21.4 (15)	411.1 (31)
2010	19.6 (8)	365.5 (25)
2009	17.8 (5)	320.2 (11)
2008	19.3 (8)	309.0 (10)
2007	17.1 (4)	288.3 (4)
2006	14.8 (2)	294.4 (6)
2005	21.1 (17)	330.2 (26)
2004	16.3 (2t)	310.6 (9)
2003	14.9 (1)	291.6 (7)
2002	21.6 (17)	336.1 (23)
2001	17.0 (6)	334.5 (24)
2000	21.1 (17)	334.6 (20)

NFL'S ROAD WARRIORS

Since the start of the 2000 season, the Patriots have the best regular-season road record

TEAM	RECORD	PCT.
New England	75-41	.647
Philadelphia	72-43-1	.625
Indianapolis	71-46	.607
Pittsburgh	66-51	.564

DIVISIONAL DOMINANCE I

The Patriots have the highest winning percentage vs. division opponents from November until the end of the season since 2002.

Team	W	L	Т	Pct.
New England	32	8	0	.800
Indianapolis	33	10	0	.767
San Diego	31	11	0	.738
Pittsburgh	34	14	0	.708
Green Bay	33	14	1	.698







DIVISIONAL DOMINANCE II

The New England Patriots own a 65-18 (.783) record in regular season AFC East games since the beginning of the 2001 season, compiling the best intra-division record of any team in the NFL.

NFL'S TOP DIVISIONAL RECORDS SINCE 2001

Team	W	L	T	Pct.
New England Patriots	65	18	0	.783
Indianapolis Colts	60	23	0	.723
Green Bay Packers	59	24	1	.711
Pittsburgh Steelers	59	27	0	.686

AFC EAST DIVISIONAL RECORDS SINCE 2001

<u>Team</u>	W	L	T	Pct.	Div. Titles	Years Years
New England	65	18	0	.783	11	2001, 03-07, 09-13
New York Jets	39	43	0	.476	1	2002
Miami	34	48	0	.415	1	2008
Buffalo	28	55	0	.337	0	_

NOTES: The Indianapolis Colts were members of the AFC East in 2001 and compiled a 3-5 divisional record that season. In 2002, the Patriots and Jets both finished with a 9-7 overall record and a 4-2 divisional record, but the Jets claimed the division title by virtue of having a better record against common opponents. In 2008, the Patriots and Dolphins both finished with an 11-5 overall record and a 4-2 divisional record, but Miami qualified for the playoffs due to a better conference record (8-4 to 7-5).

STRONG IN THE SECOND HALF

Since 2001, the Patriots have done a remarkable job of finishing the season strong, compiling an NFL-best 80-20 (.800) record in games on or after Thanksgiving.

PATRIOTS BEFORE AND AFTER THANKSGIVING SINCE 2001

Season	Pre-Thanksgiving	Post-Thanksgiving	Overall
2001	5-5 (.500)	9-0 (1.000)	14-5*
2002	6-5 (.545)	3-2 (.600)^	9-7
2003	9-2 (818)	8-0 (1.000)	17-2*
2004	9-1 (.900)	8-1 (.889)	17-2*
2005	6-4 (.600)	5-3 (.625)	11-7*
2006	7-3 (.700)	7-2 (.777)	14-5*
2007	10-0 (1.000)	8-1 (.889)	18-1*
2008	7-4 (.636)	4-1 (.800)	11-5
2009	7-3 (.700)	3-4 (.429)	10-7*
2010	8-2 (.800)	6-1 (.857)^	14-3*
2011	7-3 (.700)	8-1 (.889)	15-4*
2012	7-3 (.700)	6-2 (.750)^	13-5*
2013	8-3 (.727)	5-2 (.833)	13-5*
Totals	96-38 (.716)	80-20 (.800)	176-58

^{*-}Includes playoffs ^Includes games played on Thanksgiving

BEST RECORDS IN GAMES PLAYED ON OR AFTER THANKSGIVING SINCE 2001

(Includes regular-season and playoff games)

Team	W	L	<u> T</u>	Pct.
New England	80	20	0	.800
Pittsburgh	63	30	0	.677
San Diego	53	31	0	.631
Philadelphia	57	35	0	.619
Green Bay	57	35	0	.619

NFL'S BEST AT HOME

Since their state-of-the-art facility opened at the beginning of the 2002 season, the Patriots own the NFL's best record at home overall. The Patriots own an overall record of 85-15 (.850) at Gillette Stadium in regular season games and a 96-18 (.842) record including playoffs.

BEST HOME RECORDS SINCE 2002

	(including playoffs)				
<u>Team</u>	W	L	T	Pct.	
New England	97	18	0	.843	
Baltimore	79	26	0	.752	
Indianapolis	82	28	0	.745	
Pittsburgh	78	30	1	.720	
Seattle	77	32	0	.706	
Green Bay	73	34	1	.681	
Denver	71	36	0	.663	
San Diego	68	37	0	.648	
Atlanta	64	40	0	.615	

SHARP AT GILLETTE

The Patriots concluded a 20-game home winning streak with a 24-20 loss to the New York Giants on Nov. 6, 2011. It was the longest home win streak in team history. The Patriots own an overall record of 86-15 (.851) at Gillette Stadium in regular season games.

HIGHEST HOME WINNING PCT. SINCE 1970 (MINIMUM 25 GAMES):

<u>Team</u>	Stadium	W-L-T	WIN PCT.
New England	Gillette Stadium	86-15-0	.851
Miami	Orange Bowl	101-22-1	.819
Minnesota	Metropolitan Stadium	n 64-23-1	.733
Pittsburgh	Heinz Field	79-29-1	.729
LA Rams	Memorial Coliseum	53-20-2	.726
LONGEST HOME	WINNING STREAK/	PATRIOTS HI	STORY (REG. SEASON)
<u>Streak</u>	First Win	Last Win	
20	Dec. 12, 2008	Oct. 16, 2	011

OU CUK	I II JU VVIII	EGSU VVIII
20	Dec. 12, 2008	Oct. 16, 2011
18	Dec. 29, 2002	Sept. 8, 2005
14	Dec. 30, 2012	Present
12	Nov. 26, 2006	Sept. 7, 2008
10	Sept. 18, 1976	Oct. 30, 1977





TOP 10 OFFENSE IN 2013

The Patriots offense finished seventh in the NFL with 384.5 yards per game in 2013. The Patriots offense has finished in the top 10 for seven straight seasons. Since the 1970 merger, the Patriots offense has finished in the top 10 a total of 17 times, including eight times under Bill Belichick.

Year	Rank
2014	9 (367.0)
2013	7 (384.5)
2012	1 (427.9)
2011	2 (428.0)
2010	8 (363.8)
2009	3 (397.3)
2008	5 (365.4)
2007	1 (411.3)

TOP OFFENSE

The Patriots have finished in the top-10 in offense for seven straight seasons (2007-13), second only to the eight straight by New Orleans (2006-13). The last team to finish in the top-10 for nine straight seasons was Indianapolis (1999-2007).

The NFL record for the most consecutive seasons finishing in the top-10 in offense since the merger in 1970 is the San Francisco 49ers with 15 (1982-96).

MODEL OF CONSISTENCY

The Patriots have 28 winning seasons since the 1970 merger.

MOST WINNING SEASONS SINCE THE 1970 MERGER

1. Pittsburgh	31
2. Dallas	29
3. Miami	29
4. New England	28
5. Minnesota	27
6. Denver	26
San Francisco	26

PATRIOTS REACH 6,000 TOTAL YARDS

The Patriots finished seventh in the NFL with 6,152 total yards in 2013. It is the fifth time in team history and third straight season that the Patriots reached 6,000 yards in a season.

Patriots Most Total Net Yards/Season

6,848 in 2011 6,846 in 2012 6,580 in 2007 6,357 in 2009 **6,152 in 2013**

A COMEBACK FOR THE AGES

The Patriots came back from a 24-point deficit to defeat the Broncos, 34-31, in overtime in a Sunday Night Football matchup on Nov. 24, 2013, marking the largest comeback win in team history, after trailing 24-0 at halftime.

New England's previous best comeback win was from a 23-0 deficit to win, 38-23, vs. Seattle [9/16/84]. The Patriots also came back from 22 points down to win at the New York Giants, 23-22 [12/21/96]. The Patriots have come from 21 points down to win four times, most recently vs. Buffalo [1/1/12].





PATRIOTS In The Playoffs

PATRIOTS CLINCH PLAYOFF SPOT FOR 15th TIME IN KRAFT'S 20 YEARS OF OWNERSHIP

New England has qualified for the playoffs 21 times in its 54-year history. The Patriots have earned 15 of those playoff berths in the 20 seasons since Robert Kraft purchased the team in 1994. New England has won 13 AFC East crowns under Kraft's leadership. The franchise has 16 division crowns overall (15 AFC East crowns) and has qualified as a Wild Card team on four occasions (1998, 1994, 1985 and 1976). The Patriots also qualified for the playoffs in 1982 as part of a 16-team tournament following a players' strike.



PATRIOTS PLAYOFF TRENDS

Patriots Playoff Trends (Since NFL Merger in 1970)

ANNUAL ACHIEVEMENTS

The Patriots won more than half of their games for the 13th straight year with a 12-4 record in 2013. They are the first team to win more than half of their games in 13 straight seasons since free agency began in 1993.

The Patriots are the third team to win more than half of their games in 13 straight seasons since the 1970 AFL-NFL merger, joining the 49ers (16 straight from 1983-1998) and the Cowboys (16 straight from 1970-85).

The Patriots have now won nine or more games in 17 of the 20 seasons Robert Kraft has owned the team.

VIC	ST CONSECUTIVE WINNING SEASONS	(Since 1970 merger)
	San Francisco 49ers (1983-98)	16
	Dallas (1970-85)	16
	New England (2001-13)	13
8	Oakland (1970-80)	11

MOST 9-WIN SEASONS SINCE 2001

The Patriots are the only team in the NFL to have recorded nine or more wins in each of the last 13 seasons.

MOST SEASONS OF 9+ WINS SINCE 2001

New England
Indianapolis
Baltimore
Green Bay
Philadelphia
Pittsburgh

PATRIOTS WIN 10+ FOR THE 11th STRAIGHT YEAR

New England reached at least 10 regular-season wins for the 11th consecutive season in 2013. San Francisco [16] is the only other team to accomplish the feat.

MOST SEASONS OF 10+ WINS SINCE 2001

Team	Years	Consecutive Sea	sons With	10+ Wins
San Francisco	1983-19	98	16	
New England	2003-13		11	

PATRIOTS NEAR THE TOP WITH 28 WINNING SEASONS SINCE THE NFL MERGER

The Patriots have 28 winning seasons since the 1970 merger.

MOST WINNING SEASONS THE 1970 MERGER

1. Pittsburgh	31
2. Dallas	29
Miami	29
4. New England	28
5. Minnesota	27
6. Denver	26
San Francisco	26

PATRIOTS EARN THE TWO SEED IN AFC

With the New England Patriots' 34-20 victory over Buffalo (12/29/13) in the 2013 season finale, the Patriots earned the number two seed in the AFC playoff field. The Patriots have advanced to the Super Bowl in four of the six seasons (1978, 1996, 2001, 2004, 2011 and 2013) that they have earned the two seed, winning in two (2001 and 2004) of those three appearances.

NFL MARK FOR MOST FIRST-ROUND BYES

The Patriots earned a first-round bye in the 2013 NFL playoffs and lead the NFL with nine first-round byes since the current NFL playoff format was instituted in 1990. The Patriots earned a first-round bye for the fourth consecutive season, becoming the third NFL team to record four straight byes and the first AFC team to do so, joining Dallas and San Francisco, who did so from 1992 through 1995.

MOST SEASONS EARNING A BYE SINCE 12-TEAM PLAYOFF FORMAT IN 1990

New England	9
Pittsburgh	8
San Francisco	8
Denver	6

PATRIOTS EARNED ANOTHER BYE

The Patriots secured a first round playoff bye for the eighth time since 2001—a quantity unmatched by any team in the NFL in the last 13 years. During that time, the Chicago Bears and Pittsburgh Steelers have locked up a bye four times and the Indianapolis Colts and Philadelphia Eagles have earned a first-round pass three times.

MOST SEASONS FARNING A BYE SINCE 2001

WANT OF BUILDING	F.0		_		_	-				-		•	-					-	46	-		٠.		-		-
New Englan	d.																							ï		.8
Chicago	ä	更			ě	1	1	6	K	9			V	Ŷ.	1	Ģ.	8	63		'n.	9	6	4	į,		4
Pittsburgh .	ē	No.		É	ę	ĕ	ò		B		T.			Ñ	83		ě.	1		2	ū	ũ	ů.	i.		4
Atlanta			9	E	9	S	ø	H	6			8	E	9	8	ě	8		¥	ē	ō		3	8		3
Indianapolis	N.	ĸ	10	ě	8	B	8	K	k	y)	8	1		١,			9	le.	ĕ	8	B.	9)		ă	g j	3
Philadelphia	ij	9	ě		ö	H	ě	8	H	K		90	ij.	ě.					r	60		Ņ		e	H	3





The Patriots Football Network (PFN) is the full portfolio of media offerings from the three-time Super Bowl Champion New England Patriots. PFN provides Patriots content produced both in-house and with media partners spanning print, television, radio and the Internet.

PATRIOTS ALL ACCESS

The Emmy-Award winning "Patriots All Access" airs weekly throughout the season on WBZ, Channel 4 in Boston and regional affiliates. Patriots All Access features exclusive, behind-the-scenes access and in-depth weekly features on Patriots players and personnel. Hosted by WBZ's Steve Burton, the show features weekly sit-downs with Coach Bill Belichick, including the popular "Belestrator" segment where the coach breaks down upcoming onnonents

Patriots All-Access airs Fridays from 7:00 - 8:00 p.m. on WBZ-TV and Sunday from 9:00 a.m. - 10:00 a.m. on TV 38 - Boston, MA; WWLP in Springfield, MA; WCAX in Burlington, VT; WVII in Bangor, ME; WMTW in Portland, ME; WCTX in Hartford, CT and WPRI in Providence, RI. Check your local listings for airtime.



TOTALLY PATRIOTS



Totally Patriots is a unique, one of a kind Patriots show aimed for the next generation of Patriots fans. This weekly, youth oriented football show allows school aged fans unprecedented access to their favorite players, enabling them to ask questions in a relaxed, informal setting. It airs on TV-38 on Saturday at morning 10 a.m.

PATRIOTS TODAY AND PATRIOTS THIS WEEK

PATRIOTS TODAY: Available daily at Patriots.com.

PATRIOTS THIS WEEK: Saturdays 10:30 p.m. on Comcast Sports Net.

Patriots Today gives fans a daily, in-depth look at the club that is unmatched by any other outlet. Hosted by Jackie Brittain with daily reports from Brian Lowe and twice-weekly analysis from PFW's Paul Perillo. Patriots Today produces multiple segments each day during the season, with upwards of 45 minutes of up-tothe minute Patriots news, information and analysis throughout the day. Patriots Today is the only place fans can watch complete broadcasts of full-length press conferences on a daily basis, plus daily locker room uncut segments. Every Saturday at 10:30 p.m. on Comcast Sports Net, Scott Zolak will bring you Patriots This Week, providing a thorough recap of each week's developments.

PATRIOTS.COM

NEWS

Patriots.com features daily updates and exclusive content from the writers of Patriots Football Weekly, offering everything from breaking news to player features and the popular "Ask PFW" postings.

VIDEO

The first professional sports team website to offer streaming video provides Patriots fans with a variety of exclusive video content. Visitors can choose their channel and watch exclusive video from news to cheerleaders. Patriots.com also features video of every Patriots press conference, including postgame press conferences and Coach Belichick's weekday media updates.

AUDIO

Patriots Web Radio programming is available exclusively on Patriots.com beginning at noon each day, Monday through Friday. Kicking off the programming lineup is PFW In Progress, a daily online program that features candid commentary from the writers of Patriots Football Weekly. Following PFW In Progress is Patriots Playbook, hosted by John Rooke, featuring items from around the NFL. Fantasy Football Champs and Football Nation round out the Patriots.com radio lineup. Patriots.com also offers streaming audio of every Patriots press conference, as well as archives of Patriots.com Radio shows and exclusive podcasts.

WEEl Sports Radio broadcasts Patriots Monday each week, offering fans unique insight and analysis from Coach Belichick and Tom Brady in addition to other Patriots players. WEEI will broadcast Patriots Monday live from Gillette Stadium each Monday, kicking off with Dennis & Callahan at 6:00 a.m.

PATRIOTS FRIDAY ON WAAF

WAAF broadcasts Patriots Friday each week, offering fans a look ahead at the weekend's game, match ups and rivalries. Various Patriots players will be featured on air.WAAF will broadcast Patriots Fridays each week throughout the season with Greg Hill from the Hill-Man Morning Radio Show.

98.5 THE SPORTS HUB PATRIOTS **RADIO NETWORK**

A new era in Patriots Radio history began in 2009, with the move of the game broadcasts to 98.5 FM, Boston's Sports Hub. The transition to Boston's new all-sports radio station insures that Patriots fans will continue to hear every kick, block and tackle in stereo, and without static, in crystal-clear FM quality. Fans all over New England will be able to listen in to any of 37 stations on the Safety Insurance 98.5 The Sports Hub Patriots Radio Network, starting with Patriots Preview three hours before kickoff, and capped off with Patriots Postgame for three hours after



on with Fathlots Fusigan	16 101 1111 66
the final gun. FLAGSHIP STAT	ION
WBZ-FMBoston	98.5 FM
Massachuset	ts
WBZ-FMBoston	98.5 FM
WAQYSpringfield	
WBEC Pittsfield	1420 AM
WPKZFitchburg	1280 AM
WNAWNorth Adams	1230 AM
WBSM New Bedford	1420 AM
WPVQGreenfield	95.3 FM
WSARFall River	1480 AM
WWFX Worcester	100.1 FM
WXTK Hyannis	95.1 FM
WMRC Milford	1490 AM
Maine	
WBLMPortland	102.9 FM
WEBBAugusta	98.5 FM
WEZQBangor	92.9 FM

WEGP 1390 AM Presque Isle Connecticut Hartford WTIC 1080 AM 1350 AM WINY Putnam 102.3 FM New London 1490 AM WGCH Greenwich WINE Brookfield 940 AM



New Hampshire

	INCM Hampon	
	.Nashua	
	.North Conwa	
WSAK	.Hampton	102.1 FM
WSHK	.Portsmouth/	Dover105.3
FM	,	
WNNH	.Concord .Laconia	99.1 FM
WLNH	.Laconia	98.3 FM
WEMJ	.Laconia	1490 AM
WINQ	.Keene	98.7 FM
WXXK	.Lebanon	100.5 FM
	V	
MODM	Vermont	404 0 FM
	.Burlington	101.3 FM
	.Rutland	94.5 FM
WIKE	.Newport	1490 AM
	.Brattleboro	92.7 FM
	.Barre/Montp	pelier107.1
FM		
WSTJ	.St. Johnsbury	1340 AM
	Rhode Island	05/05/55
	milioue Islani	000 111

WPRO....Providence 630 AM WEAN. 99.7 FM ..Providence **New York** 95.5 FM WUSP Utica Utica 1550 AM WUSP Utica

1510 AM

Brewster

WPIJT

QB TOM BRADY

Brady passed for 333 yards and four touchdowns in the win vs. Denver [11/2] ... Earned AFC Offensive Player of the Week honors after completing 30-of-35 passes for 354 yards and a season-high five touchdowns in the win vs. Chicago [10/26] ... His 85.7% completion rate was the second highest in franchise history and his five touchdown passes were his most since 2009 ... He became just the sixth player in NFL history to eclipse 50,000 career passing yards in the win vs. Cincinnati [10/5] ... He has thrown a touchdown pass in each of the first nine games of the season and now has 381 for his career.

BEST WINNING PERCENTAGES OF ACTIVE NFL QUARTERBACKS

Rank	Player	W-L	Pct.
1	Tom Brady	155-45	.775
2	Russell Wilson	30-11	.732
3	Peyton Manning	174-75	.699
4	Colin Kaepernick	22-10	.688
5	Andrew Luck	28-13	.683

OL NATE SOLDER

Solder started the first nine games of the season at left tackle ... Started 15 regular season games and two playoff games at left tackle for New England in 2013.





OL DAN CONNOLLY

Connolly has been one of the most versatile Patriots over the past six seasons, having started at center and both guard positions ... He has started eight of nine games this season - three at center and five at left guard.

OL BRYAN STORK

.Stork has started four games at center, and with his start at Kansas City (9/29), he became the first Patriots rookie to start at center since Dan Koppen in 2003.

OL RYAN WENDELL

Wendell has started the past four games - two at center and two at right guard - and has helped limit the opposing pass rush to just one sack in each of those four games.

OL SEBASTIAN VOLLMER

Vollmer constitutes the right side of New England's 6-8 tackle bookends (along with LT Nate Solder) and has started at right tackle in the first nine games of the 2014 season.

TE TIM WRIGHT

Wright had his third touchdown grab in the last four weeks vs. Chicago (10/26), catching seven passes for 61 yards and a score ... He caught his first touchdown as a Patriot vs. Cincinnati (10/5), finishing with five catches for a season-high 85 yards and a touchdown.

TE ROB GRONKOWSKI

Gronkowski became the fastest tight end in NFL history to catch 50 touchdown passes after posting nine receptions for 105 yards and a score in the win vs. Denver (11/2) ... Exploded for nine catches for 149 yards and three touchdowns in the win vs. Chicago (10/26) ... He has the second most touchdowns in Patriots history with 51 career scores ... He has caught a touchdown pass in six of the first nine games of the season.





WR BRANDON LaFELL

LaFell tied a career high with his fifth touchdown catch in the win vs. Denver (11/2) ... Set career highs with 11 receptions for 124 yards, including a 19-yard touchdown, in the win vs. Chicago (10/26) ... He caught four passes for 94 yards and two touchdowns in the win at Buffalo (10/12) ... Had his first 100-yard receiving game and his first touchdown as a Patriot at Kansas City (9/29), finishing with six receptions for 119 yards and one touchdown.

RB SHANE VEREEN

Vereen had 67 yards of total offense and a receiving touchdown in the win vs. Denver (11/2) ... Exploded for a team-high 114 yards of total offense and two receiving touchdowns in the win vs. N.Y. Jets (10/16), including a 49-yard touchdown catch on the fourth play of the game to open up the scoring ... Racked up a season-high 90 rushing yards on only nine carries in the win vs. Cincinnati (10/5).

WR JULIAN EDELMAN

Edelman leads the Patriots with 54 receptions for 556 yards and two touchdowns ... Became the Patriots all-time leader in punt return average (12.5) and punt return touchdowns (4) after his 84-yard punt return touchdown in the win vs. Denver (11/2) ... Returned a punt 42 yards in the second quarter to set up a touchdown in the win vs. Chicago (10/26) ... Has caught six or more passes in five of the first nine games of the season.





DE ROB NINKOVICH

Ninkovich registered his fifth career interception and first of the season when he picked off a Peyton Manning pass in the second quarter of the win vs. Denver (11/2) ... Scored his second NFL touchdown when he recovered a fumble on a strip sack by Zach Moore and returned it 15 yards for a score in the second quarter of the win vs. Chicago (10/26) ... Recorded his first career three-sack game in the win at Buffalo (10/12), taking down his college teammate Kyle Orton for a loss of 19 yards.





DT VINCE WILFORK

Wilfork was named a defensive co-captain for the seventh straight season in 2014, and he has started up front in the first nine games ... Sealed the win vs. Oakland [9/21] by intercepting a deflected Derek Carr pass on the Patriots 12-yard line with less than a minute to play.

FEWEST POINTS ALLOWED SINCE 2004

Rank	Team	Pts/G
1	Pittsburgh Steelers	17.8
2	Baltimore Ravens	18.1
3	New England Patriots	19.1
4	Seattle Seahawks	20.4
5	San Diego Chargers	20.5

DT CHRIS JONES

Jones blocked a 58-yard field goal attempt on the final play of the game to preserve the 27-25 win vs. N.Y. Jets (10/16) ... Has started seven of the first eight games of the season at defensive tackle ... Recorded the first sack of Bengals quarterback Andy Dalton in the win vs. Cincinnati (10/5).

CB BRANDON BROWNER

Browner has started the past three games at right cornerback opposite Darrelle Revis ... Recorded his first interception as a Patriot in the win vs. Denver [11/2], picking off a Peyton Manning pass in the third quarter and returning it 30 yards to the 10-yard line to set up a touchdown pass from Tom Brady to Brandon LaFell.





LB JAMIE COLLINS

Collins had a game-high 10 tackles in the win vs. Denver [11/2] ... Had a game-high 13 tackles in the win vs. N.Y. Jets [10/16] ... Recorded his first regular season interception off Kyle Orton in the win at Buffalo [10/12] ... Started at linebacker in eight of the first nine games, totaling 60 tackles, two passes defensed, a forced fumble and an interception.

CB ALFONZO DENNARD

Has started three of the past five games at cornerback after missing three games due to injury ... Started in the season opener at Miami (9/7) and recorded two tackles, one pass defensed and an interception.

S PATRICK CHUNG

Chung has started at safety opposite Devin McCourty in the first nine games of the season $\,$... Led the team with nine tackles in the win at Buffalo [10/12] $\,$... Also has returned five kickoffs for 111 yards.

S DEVIN MCCOURTY

McCourty returned a first-quarter interception 60 yards to the 1-yard line to set up a Patriots touchdown in the win at Minnesota [9/14] ... Started at safety in Week 1 at Miami, posting a season-high seven tackles ... For his NFL career, he has started every game he has played in.





CB DARRELLE REVIS

Revis intercepted Jay Cutler and helped limit Brandon Marshall to three catches for 35 yards on 10 targets in the win vs. Chicago (10/26) ... Recorded his first interception as a Patriot in the win at Minnesota (9/14), picking off Matt Cassel in the second quarter, and also limiting Greg Jennings to just one catch for four yards ... Made his Patriots debut Week 1 at Miami, recording two passes defensed and also recovering a fumble.

Since entering the NFL in 2007, Revis has 23 interceptions and leads the league with 116 passes defensed.

PASSES DEFENSED SINCE 2007

Rank	Player	PD
1	Darrelle Revis	116
2	Tramon WIlliams	109
3t	DeAngelo Hall	105
3t	D. Rodgers-Cromartie	105
5	Asante Samuel	103

LB DONT'A HIGHTOWER

Hightower started at linebacker in seven of the first nine games ... Tallied eight tackles and a half-sack in the win vs. Chicago (10/26) ... Had a game-high 13 tackles and one sack in the win vs. N.Y. Jets [10/16] ... Posted his first career two-sack game at Minnesota [9/14].



SECOND WINNINGEST PRO SPORTS TEAM SINCE 1994

PATRIOTS ARE SECOND WINNINGEST PRO SPORTS FRANCHISE SINCE 1994

Since the 1994 season, the Patriots have won 68.1 percent of their regular season games (224-105), compiling the second-highest winning percentage in major American professional sports over that period. Since 1994, there have been 143 franchises that have fielded teams in the five major American sports leagues (NFL, MLB, NBA, NHL and MLS).

HIGHEST WINNING PERCENTAGE IN MAJOR AMERICAN PROFESSIONAL SPORTS, 1994-PRESENT

(Regular Season – Includes National Football League, Major League Baseball, National Basketball Association, National Hockey League and Major League Soccer)

Records updated through games of November 10, 2014

Rk	Team	Lg	w	L	T/OTL	Pct.
1	San Antonio Spurs	NBA	1094	503	0	0.685
2	New England Patriots	NFL	224	105	0	0.681
3	Detroit Red Wings	NHL	886	406	213	0.659
4	Green Bay Packers	NFL	210	118	1	0.640
5	Los Angeles Lakers	NBA	1007	591	0	0.630
6	Pittsburgh Steelers	NFL	206	123	1	0.626
7	Indianapolis Colts	NFL	200	129	0	0.608
8	New Jersey Devils	NHL	808	493	204	0.605
9	Seattle Sounders FC	MLS	94	54	48	0.602
9	Denver Broncos	NFL	198	131	0	0.602
11	New York Yankees	MLB	1970	1361	0	0.591
12	Utah Jazz	NBA	938	662	0	0.586
12	Dallas Stars	NHL	776	517	211	0.586
14	Philadelphia Flyers	NHL	761	505	225	0.586
15	Colorado Avalanche/Quebec Nordiques	NHL	779	529	198	0.583
16	Phoenix Suns	NBA	918	681	0	0.574
17	Dallas Mavericks	NBA	917	682	0	0.573
17	Miami Heat	NBA	917	682	0	0.573
19	Atlanta Braves	MLB	1905	1429	0	0.571
20	Los Angeles Galaxy	MLS	281	199	114	0.569
21	Oklahoma City/Seattle Thunder	NBA	909	690	0	0.568
22	St. Louis Blues	NHL	741	545	217	0.565
23	Boston Bruins	NHL	735	542	229	0.564
23	San Jose Sharks	NHL	744	552	210	0.564
25	Pittsburgh Penguins	NHL	755	567	180	0.563
26	Philadelphia Eagles	NFL	183	144	1	0.559
27	Indiana Pacers	NBA	892	707	0	0.558
28	Vancouver Canucks	NHL	731	559	216	0.557
29	Houston Rockets	NBA	888	711	0	0.555
30	Baltimore Ravens	NFL	164	133	1	0.552
31	Ottawa Senators	NHL	724	572	208	0.551
32	San Francisco 49ers	NFL	180	148	1	0.549
33	Boston Red Sox	MLB	1825	1511	0	0.547
34	Washington Capitals	NHL	713	582	208	0.544
35	Chicago Fire	MLS	222	180	129	0.540
36	St. Louis Cardinals	MLB	1798	1535	0	0.539
36	Nashville Predators	NHL	566	472	162	0.539
38	Houston Dynamo	MLS	112	90	86	0.538
39	Portland TrailBlazers	NBA	859	740	0	0.537
40	Dallas Cowboys	NFL	177	153	0	0.536
40	Buffalo Sabres	NHL	705	596	205	0.536
42	Anaheim Ducks	NHL	699	594	213	0.535
43	Montreal Canadiens	NHL	699	596	210	0.534
44	Chicago Blackhawks	NHL	684	587	225	0.532
44	Minnesota Wild	NHL	481	414	150	0.532
46	Toronto Maple Leafs	NHL	699	606	200	0.531
46	Los Angeles Dodgers	MLB	1770	1565	0	0.531
48	Los Angeles/Anaheim/CA Angels	MLB	1765	1572	102	0.529
49	New York Rangers	NHL	697 172	614	193	0.528
50 50	Minnesota Vikings	NFL NBA	173 843	155 756	1 0	0.527 0.527
50	Orlando Magic	INDA	043	750	U	0.327

NOTES: This analysis uses NFL rules when calculating winning percentage, counting ties as a half-win and a half-loss. For NHL teams, overtime losses (OTL) and ties from 2001-2004 (the NHL abolished ties in 2005-2006 and instituted a shootout system) are counted as ties when calculating winning percentage.

HIGHEST WINNING PERCENTAGE AMONG BOSTON-AREA MAJOR PROFESSIONAL SPORTS TEAMS, 1994-PRESENT

(Rankings listed below are each team's overall ranking among the 143 major American pro sports teams)

Records updated through games of November 10, 2014

Rank	Team	Lg.	W	L	T/OTL	Pct.
2	New England Patriots	NFL	224	105	0	0.681
23	Boston Bruins	NHL	735	542	229	0.564
33	Boston Red Sox	MLB	1825	1511	0	0.547
86	Boston Celtics	NBA	782	815	0	0.490
96	New England Revolution	MLS	225	255	115	0.475



OPPONENTS

2014 OFFENSIVE STATISTICS

MON 7 TOOM O			+ DUCUTNO	No. Volc. Acres Town MD
WON 7, LOST 2 09/07 L 20-33	at Miami	70 630	* RUSHING Ridlev	No. Yds Avg Long TD 94 340 3.6 43 2
09/07 L 20-33	at Minnesota		Vereen	69 310 4.5 19 1
09/21 W 16- 9	Oakland	68,756		32 131 4.1 19 0
09/29 L 14-41	at Kansas City		Edelman	6 53 8.8 17 0
10/05 W 43-17	Cincinnati		J. White	9 38 4.2 11 0
10/12 W 37-22	at Buffalo		Bolden	15 25 1.7 8 0
10/16 W 27-25	New York Jets	68,756		17 16 0.9 6 0
10/26 W 51-23	Chicago		Develin	3 5 1.7 5 0
11/02 W 43-21	Denver		Wright	1 -2 -2.0 -2 0
11/16	at Indianapolis		Garoppolo	4 -5 -1.3 -1 0
11/23	Detroit		TEAM	250 911 3.6 43 3
11/30	at Green Bay		OPPONENTS	244 1080 4.4 48 5
12/07	at San Diego		* RECEIVING	No. Yds Avg Long TD
12/14	Miami		Edelman	54 556 10.3 44 2
12/21	at New York Jet	q	Gronkowski	49 663 13.5 46t 8
12/28	Buffalo	J	LaFell	36 514 14.3 56t 5
12/20	N.E.	Opp.	Vereen	31 246 7.9 49t 3
TOTAL FIRST DOWNS		199	Wright	17 182 10.7 30 3
Rushing	45	60	Amendola	9 82 9.1 21 1
Passing	134	110	Thompkins TM	6 53 8.8 16 0
Penalty	20	29	Develin	6 43 7.2 13 0
3rd Down: Made		47/109	Ridley	4 20 5.0 7 0
3rd Down: Made,	41.1	47/109	Dobson	3 38 12.7 16 0
4th Down: Made		2/11	J. White	3 15 5.0 11 0
4th Down Pct.	50.0	18.2	Hoomanawanui	2 21 10.5 15 0
POSSESSION AVG.	29:39	30:21	Bolden	2 8 4.0 4 0
FOSSESSION AVG.	3303	3196	Tyms	1 43 43.0 43t 1
Avg. Per Game	367.0	355.1	TEAM	223 2484 11.1 56t 23
Total Plays	610	587	OPPONENTS	195 2263 11.6 41 16
Avg. Per Play	5.4	5.4	* INTERCEPTIONS	No. Yds Avg Long TD
NET YARDS RUSHING		1080	Revis	2 0 0.0 0 0
	101.2	120.0		1 60 60.0 60 0
Avg. Per Game	250	244	McCourty	1 30 30.0 30 0
Total Rushes NET YARDS PASSING		2116	Browner Ninkovich	1 11 11.0 11 0
		235.1	Wilfork	1 1 1.0 1 0
Avg. Per Game	265.8 ost 16/92	233.1		1 0 0.0 0 0
Sacked/Yards Lo Gross Yards		22/14/	Collins	1 0 0.0 0 0
	2484		Dennard	1 0 0.0 0 0
Att./Completion		321/195 60.7	Easley	1 0 0.0 0 0
Completion Pct.		10	Ryan TEAM	10 102 10.2 60 0
Had Intercepted PUNTS/AVERAGE	40/44.8	35/45.5	OPPONENTS	3 73 24.3 39t 1
			* PUNTING	
NET PUNTING AVG.	40/38.7	35/36.7		No. Yds Avg Net TB In Lg B
PENALTIES/YARDS	79/699	55/495	Allen	39 1793 46.0 38.7 4 13 67 1
FUMBLES/BALL LOST	- , -	12/8	TEAM	40 1793 44.8 38.7 4 13 67 1
TOUCHDOWNS	30	22	OPPONENTS	35 1591 45.5 36.7 2 8 61 0
Rushing	3	5	* PUNT RETURNS	Ret FC Yds Avg Long TD
Passing	23	16	Edelman	18 5 251 13.9 84t 1
Returns	4	1	Amendola	2 2 15 7.5 11 0
* SCORE BY PERIO				20 7 266 13.3 84t 1
ΓΕΑΜ	51 118 54	58 0 281		18 8 166 9.2 47 0
OPPONENTS	37 36 79			No. Yds Avg Long TD
SCORING TI	D-Ru-Pa-Rt K-PAT	FG S PTS	Chung	7 140 20.0 30 0
Gostkowski (0 0 0 29/29	24/25 0 101		5 127 25.4 31 0
Gronkowski 8	3 0 8 0	0 48	McCourty	1 27 27.0 27 0
LaFell 5	5 0 5 0	0 30	Slater	1 26 26.0 26 0
Jereen 4	4 1 3 0	0 24	TEAM	14 320 22.9 31 0
Edelman 3	3 0 2 1	0 18	OPPONENTS	30 608 20.3 62 0
∛right 3	3 0 3 0	0 18	* FIELD GOALS	1-19 20-29 30-39 40-49 50+
Ridley 2	2 2 0 0	0 12	Gostkowski	1/ 1 7/ 7 5/ 6 10/10 1/1
4	1 0 1 0		TEAM	1/ 1 7/ 7 5/ 6 10/10 1/1
Arrington 1			OPPONENTS	0/ 0 7/ 7 3/ 3 4/ 6 0/2
-	1 0 0 1			45G) (48G, 47G, 27G) (21G, 20G, 36G)
	1 0 0 1			G, 35G) (36N, 42G, 53G, 40G) (39G,
	1 0 1 0		36G) (23G, 27G, 39G)	
TEAM 30				,27G) (48B) (49G,37G,47G) (22G,
				2G,47G,46G,27G,58B)()(41N)
2-Pt Conv: TM 0-1		-, -: 0 100	, (, 200) () (22	-, -,, -, -, -, (, ()
		4, Hightower	3.5, Avers LG 2. A	Ayers TM 2,Chr. Jones 1.5, Arrington 1, Ea
				0.5, TM 22, OPP 16
FUM/LOST: Brady 6			-,	, , , , , , , , , , , , , , , , , , , ,
Collins 1/0, Deve		•		
* PASSING			374-/344 mp mp0	Int Int% Long Sack/Lost Rating

 Att Cmp
 Yds
 Cmp%
 Yds/Att
 TD
 TD%
 Int
 Int%
 Long
 Sack/Lost
 Rating

 334
 214
 2392
 64.1
 7.16
 22
 6.6
 3
 0.9
 56t
 14/
 75
 103.5
 * PASSING Brady 10 9 92 90.0 9.20 1 10.0 0 0.0 37 2/ 17 138.3 344 223 2484 64.8 7.22 23 6.7 3 0.9 56t 16/ 92 104.8 321 195 2263 60.7 7.05 16 5.0 10 3.1 41 22/ 147 85.7 Garoppolo TEAM



2014 DEFENSIVE STATISTICS

PLAYER	T/	ACKLES	6		SACKS		IN	ITERCE	PTIO	NS		FUM	BLES			SP	. TEA	SP. TEAMS			
Name	П	UT	Α	S	Yds	QH	Int	Yds	TD	PD	FF	FR	Yds	TD	П	UT	Α	FF	FR		
Jamie Collins	59	43	16	0.0	0.0	2	1	0	0	2	1	1	0	0	1	1	0	0	0		
Jerod Mayo	52	40	12	1.0	9.0	2	0	0	0	0	0	1	0	0	0	0	0	0	0		
Patrick Chung	52	31	21	0.0	0.0	1	0	0	0	4	0	0	0	0	0	0	0	0	0		
Dont'a Hightower	49	40	9	3.5	25.5	5	0	0	0	1	0	0	0	0	0	0	0	0	0		
Darelle Revis	34	28	6	0.0	0.0	0	2	0	0	7	1	1	0	0	0	0	0	0	0		
Devin McCourty	32	23	9	0.0	0.0	0	1	60	0	3	1	0	0	0	2	1	1	0	0		
Rob Ninkovich	30	24	6	4.0	29.0	8	1	11	0	1	0	1	15	1	1	1	0	0	0		
Chandler Jones	28	18	10	4.5	28.0	7	0	0	0	2	1	1	0	0	0	0	0	0	0		
Vince Wilfork	21	14	7	0.0	0.0	0	1	1	0	1	0	0	0	0	0	0	0	0	0		
Logan Ryan	18	14	4	0.0	0.0	0	1	0	0	3	1	0	0	0	7	4	3	0	0		
Chris Jones	17	8	9	1.5	12.0	4	0	0	0	0	0	0	0	0	0	0	0	0	0		
Kyle Arrington	17	14	3	1.0	0.0	0	0	0	0	2	2	0	0	0	4	3	1	0	1		
Alfonzo Dennard	15	13	2	0.0	0.0	0	1	0	0	1	0	1	0	0	0	0	0	0	0		
Tavon Wilson	11	10	1	0.0	0.0	0	0	0	0	1	0	0	0	0	5	4	1	0	0		
Casey Walker	10	8	2	1.0	5.0	1	0	0	0	0	0	0	0	0	0	0	0	0	0		
Deontae Skinner	10	3	7	1.0	10.0	1	0	0	0	0	0	0	0	0	5	4	1	0	0		
Duron Harmon	9	6	3	0.0	0.0	0	0	0	0	0	0	1	0	0	0	0	0	0	0		
Sealver Siliga	8	4	4	0.0	0.0	0	0	0	0	0	0	0	0	0	0	0	0	0	0		
Dominique Easley	8	5	3	1.0	4.0	1	1	0	0	1	0	0	0	0	0	0	0	0	0		
Malcolm Butler	8	8	0	0.0	0.0	0	0	0	0	4	0	0	0	0	0	0	0	0	0		
Akeem Ayers	7	6	1	2.0	18.0	2	0	0	0	0	0	0	0	0	1	1	0	0	0		
Joe Vellano	6	5	1	1.0	4.0	1	0	0	0	0	0	0	0	0	0	0	0	0	0		
Brandon Bowner	5	4	1	0.0	0.0	0	1	30	0	2	0	0	0	0	0	0	0	0	0		
Nate Ebner	2	2	0	0.0	0.0	0	0	0	0	0	0	0	0	0	6	3	3	0	0		
Michael Buchanan	1	0	1	0.0	0.0	0	0	0	0	0	0	0	0	0	1	1	0	0	0		
Don Jones	1	0	1	0.0	0.0	0	0	0	0	0	0	0	0	0	7	7	0	0	0		
Jonathan Casillas	0	0	0	0.0	0.0	0	0	0	0	0	0	0	0	0	3	3	0	0	0		
Brandon Bolden	0	0	0	0.0	0.0	0	0	0	0	0	0	0	0	0	5	4	1	0	0		
Matthew Slater	0	0	0	0.0	0.0	0	0	0	0	0	0	0	0	0	9	6	3	0	0		
Stephen Gostkowski	0	0	0	0.0	0.0	0	0	0	0	0	0	0	0	0	1	0	1	0	0		
Ja'Gared Davis	0	0	0	0.0	0.0	0	0	0	0	0	0	0	0	0	1	0	1	0	0		
Zach Moore	0	0	0	0.5	2.5	0	0	0	0	0	1	1	0	0	0	0	0	0	0		
Brandon LaFell	0	0	0	0.0	0.0	0	0	0	0	0	0	0	0	0	1	1	0	0	0		
Chris White	0	0	0	0.0	0.0	0	0	0	0	0	0	0	0	0	8	5	3	0	0		
	510	371	139	22.0	147.0	35	10	102	0	35	8	8	15	1	68	49	19	0	1		

FUMBLES -	· LOST	(10-3)						
		Own						
	No.	Lost	Rec	O.B.				
Tom Brady	6	3	1	0				
Dan Connolly	0	0	1	0				
Jamie Collins	1	0	0	0				
Alfonzo Dennard	0	0	1	0				
James Develin	1	0	1	0				
Julian Edelman	2	0	1	0				
Nate Solder	0	0	1	0				
James White	0	0	1	0				
	10	3	7	0				

MISC. OFFENSIVE STATS								
Tkl Ast FF FR								
Tom Brady	1	0	0	0				
Jordan Devey	1	0	0	0				
Julian Edelman	3	0	0	0				
	5	0	0	0				

	KEY
TT-Total Tackles	Int/Yds-Interceptions/Yards Returned
UT-Unassisted Tackles	PD-Passes Defensed
A-Assisted Tackles	FF-Forced Fumbles

BLOCKED KICKS									
	XP	FG	Р						
Chandler Jones	0	1	0						
Chis Jones	0	1	0						
Totals	0	2	0						



2014 NEW ENGLAND PATRIOTS ROSTER

AS OF NOVEMBER 11, 2014

Washington, D.C. Wall Township, N.J

ALPHABETICAL ROSTER

	ALPHABETICAL ROSTER							
#	NAME	POS	HT	WT	BORN	YR	COLLEGE	H.S. HOMETOWN
48	Aiken, Danny	LS	6-4	255	8/28/1988	4	Virginia	Roanoke, Va.
6	Allen, Ryan	P	6-2	215	2/28/1990	2	Louisiana Tech	Salem, Ore.
80	Amendola, Danny	WR	5-11	195	11/2/1985	6	Texas Tech	The Woodlands, Texas
25	Arrington, Kyle	CB	5-10	190	8/12/1986	6	Hofstra	Accokeek, Md.
55	Ayers, Akeem	LB	6-3	255	7/10/1989	4	UCLA	Los Angeles, Calif.
38	Bolden, Brandon	RB	5-11	220	1/26/1990	3	Mississippi	Baton Rouge, La.
12	Brady, Tom	QB	6-4	225	8/3/1977	15	Michigan	San Mateo, Calif.
97	Branch, Alan	DL	6-6	325	12/29/1984	8	Michigan	Rio Ranch. N.M.
39	Browner, Brandon	CB	6-4	221	8/2/1984	5	Oregon State	Sylmar, Calif.
21	Butler, Malcolm	СВ	5-11	190	3/2/1990	R	West Alabama	Vicksburg, Miss.
61	Cannon, Marcus	OL	6-5	335	5/6/1988	4	Texas Christian	Odessa, Texas
52	Casillas, Jonathan	LB	6-1	227	6/3/1987	6	Wisconsin	New Brunswick, N.J.
23	Chung, Patrick	S	5-11	210	8/19/1987	6	Oregon	Racho Cucamonga, Calif.
91	Collins, Jamie	LB	6-3	250	10/20/1989	2	Southern Mississippi	McCall Creek, Miss.
63	Connolly, Dan	OL	6-4	305	9/2/1982	9	Southeast Missouri St.	St. Louis, Mo.
37	Dennard, Alfonzo	CB	5-10	200	9/9/1989	3	Nebraska	Rochelle, Ga.
46	Develin, James	FB	6-3	255	7/23/1988	2	Brown	Gilbertsville, Pa.
65	Devey, Jordan	T	6-6	317	1/11/1988	1	Memphis	American Fork, Utah
17	Dobson, Aaron	WR	6-3	200	7/23/1991	2	Marshall	Dunbar, W.V.
74	Easley, Dominique	DL	6-2	290	4/28/1992	R	Florida	Staten Island, N.Y.
43	Ebner, Nate	DB	6-0	210	12/14/1988	3	Ohio State	Dublin, Ohio
11	Edelman, Julian	WR	5-10	200	5/22/1986	6	Kent State	Redwood City, Calif.
71	Fleming, Cameron	OL	6-6	325	9/3/1992	R	Stanford	Houston, Texas
10	Garoppolo, Jimmy	QB	6-2	225	11/2/1991	R	Eastern Illinois	Arlington, III.
3	Gostkowski, Stephen	K	6-1	215	1/28/1984	9	Memphis	Madison, Miss.
35	Gray, Jonas	RB	5-10	230	6/27/1990	1	Notre Dame	Pontiac, Mich.
87	Gronkowski, Rob	TE	6-6	265	5/14/1989	5	Arizona	Pittsburgh, Pa.
30	Harmon, Duron	DB	6-1	205	1/24/1991	2	Rutgers	Magnolia, Del.
54	Hightower, Dont'a	LB	6-3	270	3/12/1990	3	Alabama	Lewisburg, Tenn.
47	Hoomanawanui, Michael	TE	6-4	260	7/4/1988	5	Illinois	Bloomington, Ill.
95	Jones, Chandler	DE	6-5	265	2/27/1990	3	Syracuse	Endicott, N.Y.
94	Jones, Chris	DT	6-1	309	7/12/1990	2	Bowling Green	Brownsburg, Ind.
29	Jones, Don	S	5-11	205	5/14/1990	2	Arkansas State	Town Creek, Ala.
67	Kline, Josh	OL	6-3	295	12/29/1989	2	Kent State	Mason, Ohio
19	LaFell, Brandon	WR	6-3	210	11/4/1986	5	Louisiana State	Houston, Texas
32	McCourty, Devin	DB	5-10	195	8/13/1987	5	Rutgers	Montvale, N.J.
90	Moore, Zach	DL	6-6	275	9/5/1990	R	Concordia-St. Paul	Chicago, Ill.
50	Ninkovich, Rob	DE	6-2	260	2/1/1984	9	Purdue	Blue Island, Ill.
24	Revis, Darrelle	CB	5-11	198	7/14/1985	8	Pittsburgh	Aliquippa, Pa.
26	Ryan, Logan	CB	5-11	195	2/9/1991	2	Rutgers	Voorhees, N.J.
18	Slater, Matthew	WR	6-0	210	9/9/1985	7	UCLA Coloredo	Anaheim, Calif.
77 66	Solder, Nate	T OL	6-8 6-4	320 310	4/12/1988	4 R	Colorado	Buena Vista, Colo.
84	Stork, Bryan	WR	6-3	204	11/15/1990 2/21/1989	2	Florida State Florida A&M	Vero Beach, Fla. Ft. Lauderdale,, Fla.
34	Tyms, Brian	RB	5-10	204		4	California	Valencia, Calif.
76	Vereen, Shane Vollmer, Sebastian	T	6-8	320	3/2/1989 7/10/1984	6	Houston	Kaarst, Germany
98	Walker, Casey	DL	6-1	335	12/6/1989	1	Oklahoma	Garland, Texas
62	Wendell, Ryan	OL	6-2	300	3/4/1986	6	Fresno State	Pomona, Calif.
59	White, Chris	LB	6-3	238	1/15/189	4	Mississippi State	Vancleave, Miss.
28	White, James	RB	5-10	205	2/3/1992	R	Wisconsin	Ft. Lauderdale, Fla.
75	Wilfork, Vince	DL	6-2	325	11/4/1981	11	Miami (Fla.)	Boynton Beach, Fla.
27	Wilson, Tavon	DB	6-0	215	3/19/1990	3	Illinois	Washington, D.C.
	144 1 1 4 T				4/7/4000	-	5.	14/ U.T. 11: 11:

NUMERICAL ROSTER

#	NAME	POS
3	Stephen Gostkowski	K
6	Ryan Allen	Р
10	Jimmy Garoppolo	QB
11	Julian Edelman	WR
12	Tom Brady	QB
17	Aaron Dobson	WR
18	Matthew Slater	WR
19	Brandon LaFell	WR
21	Malcolm Butler	СВ
23	Patrick Chung	S
24	Darrelle Revis	СВ
25	Kyle Arrington	СВ
26	Logan Ryan	СВ
27	Tavon Wilson	DB
28	James White	RB
29	Don Jones	S
30	Duron Harmon	DB
32	Devin McCourty	DB
34	Shane Vereen	RB
35	Jonas Gray	RB
37	Alfonzo Dennard	СВ
38	Brandon Bolden	RB
39	Brandon Browner	СВ
43	Nate Ebner	DB
46	James Develin	FB
47	Michael Hoomanawanui	TE
48	Danny Aiken	LS
50	Rob Ninkovich	DE
52	Jonathan Casillas	LB
54	Dont'a Hightower	LB
55	Akeem Ayers	LB
59	Chris White	LB
61	Marcus Cannon	OL
62	Ryan Wendell	OL
63	Dan Connolly	OL
65	Jordan Devey	Т
66	Bryan Stork	OL
67	Josh Kline	OL
71	Cameron Fleming	OL
74	Dominique Easley	DL
75	Vince Wilfork	DL
76	Sebastian Vollmer	Т
77	Nate Solder	Т
80	Danny Amendola	WR
81	Tim Wright	TE
84	Brian Tyms	WR
87	Rob Gronkowski	TE
90	Zach Moore	DL
91	Jamie Collins	LB
94	Chris Jones	DT
95	Chandler Jones	DE
97	Alan Branch	DL
98	Casey Walker	DL
	<u> </u>	

PRACTICE SQUAD

Wilson, Tavon Wright, Tim

#	NAME	POS	HT	WT	BORN	YR	COLLEGE	H.S. HOMETOWN	
64	Barker, Chris	OL	6-2	310	8/3/1990	2	Nevada	Etiwanda, Calif.	
92	Bequette, Jake	DE	6-5	265	2/21/1989	3	Arkansas	Little Rock, Ark.	
82	Boyce, Josh	WR	5-11	205	5/6/1991	2	Texas Christian	Copperas Cove, Texas	
53	Davis, Ja'Gared	LB	6-0	238	9/11/1990	1	Southern Methodist	Crockett, Texas	
58	Fleming, Darius	LB	6-2	255	7/19/1989	3	Notre Dame	Chicago, Ill.	
68	Hauptmann, Caylin	OL	6-3	300	7/10/1991	2	Florida International	Los Angeles, Calif.	
16	Krause, Jonathan	WR	5-11	190	1/18/1992	R	Vanderbilt	Snellville, Ga.	
44	Skinner, Deontae	LB	6-2	250	12/18/1990	R	Mississippi State	Macon, Miss.	
41	Swanson, Daxton	DB	5-11	191	3/21/1991	1	Sam Houston State	Waco, Texas	
72	Vellano, Joe	DL	6-2	300	10/30/1988	2	Maryland	Rexford, N.Y.	

4/7/1990

235

	PRACTICE SQUAD	
#	NAME	POS
16	Jonathan Krause	WR
41	Daxton Swanson	DB
44	Deontae Skinner	LB
53	Ja'Gared Davis	LB
58	Darius Fleming	LB
64	Chris Barker	OL
68	Caylin Hauptmann	OL
72	Joe Vellano	DL
82	Josh Boyce	WR
92	lake Requette	DE

RESERVE/INJURED LIST

#	NAME	POS	HT	WT	BORN	YR	COLLEGE	H.S. HOMETOWN	
99	Buchanan, Michael	DL	6-6	255	1/24/1991	2	Illinois	Homewood, Ill.	
31	Gaffney, Tyler	RB	6-0	220	4/20/1991	R	Stanford	San Diego, Calif.	
45	Gordon, Cameron	LB	6-3	240	6/5/1991	R	Michigan	Detroit, Mich.	
51	Mayo, Jerod	LB	6-1	250	2/23/1986	7	Tennessee	Hampton, Va.	
49	Morris, James	LB	6-2	240	11/20/1991	R	lowa	Solon, Iowa	
16	Orton, Greg	WR	6-3	199	12/17/1986	1	Purdue	Huber Heights, Ohio	
22	Ridley, Stevan	RB	5-11	220	1/27/1989	4	Louisiana State	Natchez, Miss.	
*96	Siliga, Sealver	DT	6-2	325	4/26/1990	3	Utah	West Jordan, Utah	
	*Designated to return							·	

RESERVE/INJURED LIST

#	NAME	POS
16	Greg Orton	WR
22	Stevan Ridley	RB
31	Tyler Gaffney	RB
45	Cameron Gordon	LB
49	James Morris	LB
51	Jerod Mayo	LB
*96	Sealver Siliga	DT
99	Michael Buchanan	DL

HEAD COACH: BILL BELICHICK

ASSISTANTS: Josh Boyer, Cornerbacks; Moses Cabrera, Assistant Strength and Conditioning; Brian Daboll, Tight Ends; Brendan Daly, Defensive Assistant; Dave DeGuglielmo, Offenisve Line; Ivan Fears, Running Backs; Brian Flores, Safeties; Patrick Graham, Linebackers; Joe Judge, Asst. Special Teams; Josh McDaniels, Offensive Coordinator/Quarterbacks; Harold Nash, Head Strength and Conditioning; Scott O'Brien, Special Teams; Chad O'Shea, Receivers; Matt Patricia, Defensive Coordinator.



	November 11, 2014							
3	Stephen Gostkowski	K	6-1	215	30	9	Memphis	D4b-06
6	Ryan Allen	Р	6-2	215	24	2	Louisiana Tech	FA-13
10	Jimmy Garoppolo	QB	6-2	225	23	R	Eastern Illinois	D2-14
11	Julian Edelman	WR	5-10	200	28	6	Kent State	D7a-09
12	Tom Brady	QB	6-4	225	37	15	Michigan	D6b-00
17	Aaron Dobson	WR	6-3	200	23	2	Marshall	D2b-13
18	Matthew Slater	WR	6-0	210	29	7	UCLA	D5-08
19	Brandon LaFell	WR	6-3	210	28	5	Louisiana State	UFA(CAR)-14
21	Malcolm Butler	СВ	5-11	190	24	R	West Alabama	FA-14
23	Patrick Chung	S	5-11	210	27	6	Oregon	FA-13
24	Darrelle Revis	СВ	5-11	198	29	8	Pittsburgh	FA-14
25	Kyle Arrington	СВ	5-10	190	28	6	Hofstra	FA-09
26	Logan Ryan	СВ	5-11	195	23	2	Rutgers	D3a-13
27	Tavon Wilson	DB	6-0	215	24	3	Illinois	D2-12
28	James White	RB	5-10	205	22	R	Wisconsin	D4b-14
29	Don Jones	S	5-10 5-11	205	24	2	Arkansas State	
			5-11 6-1	205	24	2		CW(MIA)-14
30	Duron Harmon	DB					Rutgers	D3b-13 D1-10
32	Devin McCourty	DB	5-10 5-10	195	27	5	Rutgers California	
34	Shane Vereen	RB	5-10	205	25	4		D2b-11
35	Jonas Gray	RB	5-10	230	24	1	Notre Dame	FA-14
37	Alfonzo Dennard	СВ	5-10	200	25	3	Nebraska	D7a-12
38	Brandon Bolden	RB	5-11	220	24	3	Mississippi	FA-12
39	Brandon Browner	СВ	6-4	221	30	5	Oregon State	UFA(SEA)-14
43	Nate Ebner	DB	6-0	210	25	3	Ohio State	D6-12
46	James Develin	FB	6-3	255	26	2	Brown	FA-12
47	Michael Hoomanawanui	TE	6-4	260	26	5	Illinois	FA-12
48	Danny Aiken	LS	6-4	255	26	4	Virginia	CW(BUF)-11
50	Rob Ninkovich	DE	6-2	260	30	9	Purdue	FA-09
52	Jonathan Casillas	LB	6-1	227	27	6	Wisconsin	TR(TB)-14
54	Dont'a Hightower	LB	6-3	270	24	3	Alabama	D1b-12
55	Akeem Ayers	LB	6-3	255	25	4	UCLA	TR(TEN)-14
59	Chris White	LB	6-3	238	25	4	Mississippi State	CW(DET)-13
61	Marcus Cannon	OL	6-5	335	26	4	Texas Christian	D5a-11
62	Ryan Wendell	OL	6-2	300	28	6	Fresno State	FA-08
63	Dan Connolly	OL	6-4	305	32	9	Southeast Missouri St.	FA-08
65	Jordan Devey	Т	6-6	317	26	1	Memphis	FA-13
66	Bryan Stork	OL	6-4	310	23	R	Florida State	D4a-14
67	Josh Kline	OL	6-3	295	24	2	Kent State	FA-13
71	Cameron Fleming	OL	6-6	325	22	R	Stanford	D4c-14
74	Dominique Easley	DL	6-2	290	22	R	Florida	D1-14
75	Vince Wilfork	DL	6-2	325	33	11	Miami (Fla.)	D1a-04
76	Sebastian Vollmer	T	6-8	320	30	6	Houston	D2d-09
77	Nate Solder	T	6-8	320	26	4	Colorado	D1-11
80	Danny Amendola	WR	5-11	195	29	6	Texas Tech	UFA(STL)-13
81	Tim Wright	TE	6-4	235	24	2	Rutgers	TR(TB)-14
84	Brian Tyms	WR	6-3	204	25	2	Florida A&M	FA-14
87	Rob Gronkowski	TE	6-6	265	25	5	Arizona	D2a-10
90	Zach Moore	DL	6-6	275	24	R	Concordia-St. Paul	D6b-14
91	Jamie Collins	LB	6-3	250	25	2	Southern Mississippi	D2a-13
94	Chris Jones	DT	6-1	309	23 24	2	Bowling Green	CW(TB)-13
95	Chandler Jones	DE	6-5	265	24	3	Syracuse	D1a-12
95 97	Alan Branch		6-6	205 325		3 8	Mihicgan	FA-14
		DL			29 24		=	
98	Casey Walker	DL	6-1	335	24	1	Oklahoma	FA-14

PRACTICE SQUAD

#	NAME	POS	HT	WT	AGE	YR	COLLEGE	ACQ.
16	Jonathan Krause	WR	5-11	190	22	R	Vanderbilt	FA-14
41	Daxton Swanson	DB	5-11	191	23	1	Sam Houston State	FA-14
44	Deontae Skinner	LB	6-2	250	23	R	Mississippi State	FA-14
53	Ja'Gared Davis	LB	6-0	238	24	1	Southern Methodist	CW(HOU)-13
58	Darius Fleming	LB	6-2	255	25	3	Notre Dame	FA-14`
64	Chris barker	OL	6-2	310	24	2	Nevada	CW(MIA)-13
68	Caylin Hauptmann	OL	6-3	300	23	2	Florida International	FA-14
72	Joe Vellano	DL	6-2	300	26	2	Maryland	FA-13
82	Josh Boyce	WR	5-11	205	23	2	Texas Christian	D4-13
92	Jake Bequette	DE	6-5	265	25	3	Arkansas	D3-12

RESERVE/INJURED LIST

KLJL	KAL TIADOKED FTO							
#	NAME	POS	HT	WT	AGE	YR	COLLEGE	(IR date)
16	Greg Orton	WR	6-3	199	27	1	Purdue	7/28/2014
22	Stevan Ridley	RB	5-11	220	25	4	Louisiana State	10/16/2014
31	Tyler Gaffney	RB	6-0	220	23	R	Stanford	8/26/2014
45	Cameron Gordon	LB	6-3	240	23	R	Michigan	8/26/2014
49	James Morris	LB	6-2	240	22	R	Iowa	8/30/2014
51	Jerod Mayo	LB	6-1	250	28	7	Tennessee	10/16/2014
*96	Sealver Siliga	DT	6-2	325	24	3	Utah	9/27/2014
99	Michael Buchanan	DL	6-12	255	23	2	Illinois	10/7/2014

^{*}Designated to return



2014 Positional Roster

DEFENSIVE CASE COLLEGE H.S. HOMEDOWN DEFENSIVE CASE COLLEGE H.S. HOMEDOWN	November 11, 2014								
DEFENSIVE LINE (8) 97 Brotch, Alan									
97 Parice, Main Dil. 6-6 329 12/25/1994 8 Michigan No Rancho, N.M.			POS	НТ	WT	BORN	YR	COLLEGE	H.S. HOMETOWN
74 Enterly Development			DI	6.6	225	12/20/1004	0	Michigan	Rio Rancho, N.M.
99 Jones, Chinnellar DE 6-5 259 227,17990 3 Syracace Endoott, N.Y.		•						=	
94 Dones, Chris DT 6-1 309 7712/1990 2 Botroning Green Brownstaup, Ind. 50 Nimovich, Rob DE 6-2 200 21/1/1994 9 Parutos Dite Island, III. Dite Islan		• • • • • • • • • • • • • • • • • • • •							•
90 Notorce, Jack Del. 6-6 275 99/51990 R. Concordio St. Paul Ohicago, III.		•						•	•
So Nelszych, Roc DE G-2 250 27/17984 9 Purcher Bure Sand, II.		•						•	•
Section Common Section Secti		·							.
Type Wilfork Vincor Display Color Co		·							,
Interactive Ref (5)		, ,							
55 Cacelling, James 18 6-1 255 7/10/1989 4 UCLA Loc Angeles, Calif.						, -,		()	
Second		= =	LB	6-3	255	7/10/1989	4	UCLA	Los Angeles, Calif.
99 Kohle, Drinz Be 6-3 250 10/20/1989 2 Southern Mississippi McCall Creek, Mes. 546 Hightower, Drinz Be 6-3 280 11/5/1989 3 Alabama Leviseburg, Tenn. 59 White, Chris Be 6-3 280 11/5/1989 4 Mississippi State Vancéwer, Mes. DEFENSIVE BLOCK (12) 25 Arrington, Kyle CB 5-10 190 81/2/1980 6 Hofstra Accoket, Md. 59 11 20 30 Browner, Francison CB 6-4 221 87/2/1984 5 Creegor State Symmer, Call CB 5-11 190 37/2/1990 7 R West, Alabama Vicksburg, Miss. 23 Chung, Patrick S 5-11 200 87/9/1999 7 R West, Alabama Vicksburg, Miss. 23 Chung, Patrick S 5-11 200 18/19/1999 3 Nethranka Rochelle, Ga. 31 Ehrer, Nate Dis 6-0 210 12/14/1989 3 Nethranka Rochelle, Ga. 31 Ehrer, Nate Dis 6-0 210 12/14/1989 3 Nethranka Rochelle, Ga. 31 Ehrer, Nate Dis 6-0 210 12/14/1989 3 Nethranka Rochelle, Ga. 31 Ehrer, Nate Dis 6-0 210 12/14/1989 2 Rutgers Magnotis, Del. 100 100 12/14/1989 2 Rutgers Magnotis, Del. 100 12/14/1999 2 Rutge		• •							
54 Hightower, Donta La 6-3 270 342,1990 3 Aubama Lewisburg, Tern.		·							•
DEFENSIVE BACK (12)	54	·	LB						·
23	59	White, Chris	LB	6-3	238	1/15/1989	4	Mississippi State	Vancleave, Miss.
39 Browner, Brandon	DEFEN	SIVE BACK (12)							
22 Buller, Miscolm	25	Arrington, Kyle	CB	5-10	190	8/12/1986	6	Hofstra	Accokeek, Md.
23 Chung, Patrick S 5-11 210 8/19/1987 6 Oregon Rancho Cucamorga, Calif. 23 Denmard, Afforzo 200 99/1999 3 Methraska Rochalle, Chill.	39	Browner, Brandon	CB	6-4	221	8/2/1984	5	Oregon State	Sylmar, Calif.
37 Dennard, Alfonzo CB 5-10 200 9/9/1989 3 Nebraska Rochelle, Ga 43 Ebner, Nate DB 6-0 210 121/41/988 3 Ohis State Dublin, Ohio 13 Dublin, Ohio 13 Dublin, Ohio 14 Dublin, Ohio 14 Dublin, Ohio 14 Dublin, Ohio 14 Dublin, Ohio 15 Dublin, Ohio	21	Butler, Malcolm	CB	5-11	190	3/2/1990	R	West Alabama	Vicksburg, Miss.
### Ebner, Nate	23	Chung, Patrick	S	5-11	210	8/19/1987	6	Oregon	Rancho Cucamonga, Calif.
39 Isamon, Duron D8 6-1 205 1/24/1991 2 Rutgers Magnolia, Del. Town Creek, Alb. 29 Jones, Don S 5-11 295 5/14/1990 2 Archanas State Town Creek, Alb. 20 21 22 23 24 24 24 24 24 24	37	Dennard, Alfonzo	CB	5-10	200	9/9/1989	3	Nebraska	Rochelle, Ga.
29 Jones, Don	43	Ebner, Nate	DB	6-0	210	12/14/1988	3	Ohio State	Dublin, Ohio
McCourty, Devin DB 5-10 195 8/13/1987 5 Rutgers Montvale, N.J.	30	Harmon, Duron	DB	6-1	205	1/24/1991	2	Rutgers	Magnolia, Del.
12	29	Jones, Don	S	5-11	205	5/14/1990	2	Arkansas State	Town Creek, Ala.
25 Ryan, Logan	32	McCourty, Devin	DB	5-10	195	8/13/1987	5	Rutgers	Montvale, N.J.
# NAME POS HT WT BORN YR COLLEGE M.S. HOMETOWN	24	Revis, Darrelle	СВ	5-11	198		8	Pittsburgh	Aliquippa, Pa.
# NAME POS HIT WT BORN YR COLLEGE H.S. HOMETOWN OFFENSIVE LINE (9) 101 Carnnon, Marcus OL 6-5 335 5/6/1988 4 Texas Christian Odessa, Texas 6-2 Comolly, Dan OL 6-4 305 9/2/1982 9 Southeast Missouri St. Louis, Mo. 65 Devey, Jordan T 6-6 317 1/11/1988 1 Memphis American Fork, Utah 1/11/1988 1 Memphis Mason, Chio Stork, Bryan OL 6-3 295 12/29/1989 2 Kent State Mason, Chio Stork, Bryan OL 6-4 310 11/15/1999 R Florida State Vero Beach, Fla. 74 Vollmer, Sebastian T 6-8 320 11/15/1999 R Florida State Vero Beach, Fla. 74 Vollmer, Sebastian T 6-8 320 3/4/1986 6 Fresno State Pomona, Calif. OUARTERBACK (2) 12 Brady, Tom Q8 6-4 225 8/3/1977 15 Michigan San Mateo, Calif. 10 Garoppolo, Jimmy Q8 6-2 225 11/2/1991 R Eastern Illinois Arington Heights, Ill. WIDE RECEIVER (6) 80 Amendola, Dannry WR 5-11 1995 11/2/1985 6 Texas Tech The Woodlands, Texas Death 1/11/1996 American State Powon, Acan WR 6-3 200 17/2/3/1991 2 Marshall Dunbar, W.V. 11 Edelman, Julian WR 5-10 198 5/22/1986 6 Kent State Redwood City, Calif. 19 LaFell, Brandon WR 6-3 210 11/4/1986 5 Louislans State Houston, Texas 18 Stater, Matthew WR 6-0 210 9/9/1985 7 UCLA Anahem, Calif. 8 Tumbar, W.W. 6-3 200 1/2/1999 2 Florida A&M Ft. Lauderdale, Fla. Redwood City, Calif. 4 Develin, James RB 5-10 203 6/2/1989 1 Roter Dame Glibertsville, Pa. 8 Tumbar, Waller Brandon RB 5-11 220 1/2/1989 2 Florida A&M Ft. Lauderdale, Fla. 18 Wright, Tim TE 6-4 255 8/28/1988 4 Virginia Romanawanii, Michael TE 6-4 265 5/14/1989 5 Arzona Pittsburgh, Pa. 18 December White, James RB 5-10 205 2/3/1992 R Wisconsin Ft. Lauderdale, Fla. 18 Wright, Tim TE 6-4 255 8/28/1988 4 Virginia Romanawanii, Michael TE 6-4 260 7/4/1988 5 Illinois Bloomington, Ill. 8 Wright, Tim TE 6-8 200 4/2/1999 2 Rutgers Wall Township, N.J. SPECIALISTS (3) RESERVE/INJURED (8) 9 Buchana, Michael DL 6-6 255 1/2/2/1999 2 Louisian Tech Salem, Ore. Marship Machine Machin	26	Ryan, Logan	CB	5-11	195	2/9/1991	2	Rutgers	Voorhees, N.J.
## NAME	27	Wilson, Tavon	DB	6-0	215	3/19/1990	3	Illinois	Washington, D.C.
						OFFENSE (2	25)		
61 Cannon, Marcus			POS	HT	WT	BORN	YR	COLLEGE	H.S. HOMETOWN
63 Connolly, Dan Ol. 6-4 305 9/2/1982 9 Southeast Missouri St. St. Louis, Mo. 65 Devey, Jordan T G-6-6 317 1/11/1988 1 Memphis American Fork, Utah 17 1 Fleming, Cameron Ol. 6-6 325 9/3/1992 R Stanford Houston, Texas 67 Kline, Josh Ol. 6-3 295 12/29/1989 2 Kent State Mason, Ohio 17 Solder, Nate T G-8 320 4/12/1988 4 Colorado Buena Vista, Co. 66 Stork, Bryan Ol. 6-4 310 11/1/51/1990 R Florida State Vero Beach, Fla. Kent State Wendell, Ryan Ol. 6-2 300 3/4/1986 6 Fresno State Pomona, Calif. 62 Wendell, Ryan Ol. 6-2 300 3/4/1986 6 Fresno State Pomona, Calif. 7 Vollmer, Sebastian T G-8 320 3/4/1986 6 Fresno State Pomona, Calif. 7 Vollmer, Sebastian T G-8 320 11/2/1991 R Eastern Illinois Arlington Heights, Ill. 7 Vollmer (Secretary) R San Mateo, Calif. 8 Amendola, Danny QB 6-2 225 11/2/1991 R Eastern Illinois Arlington Heights, Ill. 7 Debson, Aaron WR 6-3 200 7/23/1991 2 Marshall Dunbar, W.V. 11 Edelman, Julian WR 5-10 198 5/22/1986 6 Kent State Redwood City, Calif. 19 LaFell, Brandon WR 6-3 200 17/33/1991 2 Marshall Dunbar, W.V. 18 Siater, Matthew WR 6-6 210 9/9/1985 7 UCLA Anaheim, Calif. 8 Tyms, Brian WR 6-3 204 2/2/1/1989 7 UCLA Anaheim, Calif. 8 Tyms, Brian WR 6-3 204 2/2/1/1989 1 Notre Dane Pontiac, Mich. Pcass All Purson, Brian R 8 5-10 205 3/2/1989 1 Notre Dane Pontiac, Mich. Pa. 3 Vereen, Shane R 8 5-10 205 3/2/1989 1 Notre Dane Pontiac, Mich. Pa. 3 Gray, Jonas R 8 5-10 205 3/2/1989 1 Notre Dane Pontiac, Mich. Pa. 3 Gorskowski, Rob TE 6-6 265 5/14/1989 5 Arizona Pittsburgh, Pa. 3 Gorskowski, Rob TE 6-6 255 5/24/1989 9 Memphis Madison, Miss. PECEALISTS (3) Wall Township, N.J. SPECIALISTS (3) Wall Township, N.J. SPECIALIS	OFFEN								
65 Devey, Jordan T G-66 317 J/J1/1988 1 Memphis American Fork, Utah 71 Fleming, Cameron OL 6-6 325 9/3/1992 R Stanford Houston, Texas 67 Kline, Josh OL 6-3 295 12/29/1988 2 Kent State Mason, Ohio 77 Solder, Nate T 6-8 320 4/12/1988 4 Colorado Buena Vista, Co. 78 Vollmer, Sebastian T 6-8 320 4/12/1988 1 Colorado Buena Vista, Co. 79 Vollmer, Sebastian T 6-8 320 7/10/1984 6 Houston Kaarst, Germany 70 Vollmer, Sebastian T 6-8 320 7/10/1984 6 Houston Kaarst, Germany 70 Vollmer, Sebastian T 6-8 320 7/10/1984 6 Houston Kaarst, Germany 70 Vollmer, Sebastian T 6-8 320 7/10/1984 6 Houston Kaarst, Germany 71 Polymer, Sebastian T 6-8 320 7/10/1984 6 Fresno State 71 Polymer RECEIVER (6) 72 Polymer RECEIVER (6) 73 Polymer RECEIVER (6) 74 Polymer Receiver Receiver Received Clip, Calif. 75 Polymer Receiver Receiver Received Clip, Calif. 76 Vollmer Receiver Receiver Received Received Clip, Calif. 77 Polymer Receiver Receiver Received Received Clip, Calif. 78 Polymer Receiver Receiver Received R									
Fleming, Cameron	63	• • • • • • • • • • • • • • • • • • • •			305		9	Southeast Missouri St.	•
67 Kline, Josh 77 Solder, Nate 78 Solder, Nate 78 Solder, Nate 79 Solder, Nate 70 Solder, Nate 70 Vollmer, Sebastian 71 6-8 320 4/12/1988 4 Colorado 70 Vollmer, Sebastian 71 6-8 320 7/10/1984 6 Houston 70 Vollmer, Sebastian 71 6-8 320 7/10/1984 6 Houston 70 Vollmer, Sebastian 71 6-8 320 7/10/1984 6 Houston 70 Vollmer, Sebastian 71 6-8 320 7/10/1984 6 Houston 70 Vollmer, Sebastian 71 6-8 320 7/10/1984 6 Houston 70 Vollmer, Sebastian 71 6-8 320 7/10/1984 6 Houston 70 Vollmer, Sebastian 71 6-8 320 7/10/1986 6 Fresn State 70 Vollmer 71 0 Garoppolo, Jimmy 71 0 Garoppolo, Jimmy 71 0 Garoppolo, Jimmy 71 0 Garoppolo, Jimmy 71 0 Caroppolo, Jimmy 72 0 Caroppolo, Jimmy 73 0 Caroppolo, Jimmy 74 0 Caroppolo, Jimmy 75 0 Caroppolo, Jimmy 76 0 Caroppolo, Jimmy 77 0 Caroppolo, Jimmy 78 0 Caroppolo, Jimmy 78 0 Caroppolo, Jimmy 79 0 Caroppolo, Jimmy 70 0 Caroppolo, Jimmy 71 0 Caroppolo, Jimmy 72 0 Caroppolo, Jimmy 73 0 Caroppolo, Jimmy 74 0 Caroppolo, Jimmy 75 0 Caroppolo, Jimmy 75 0 Caroppolo	65	Devey, Jordan	Т		317	1/11/1988		Memphis	,
77 Solder, Nate	71	•	OL					Stanford	Houston, Texas
66 Stork, Bryan OL 6-4 310 11/15/1990 R Florida State Vero Beach, Fla. 76 Vollmer, Sebastian T 6-8 320 7/10/1984 6 Houston Kaarst, Germany QUARTERBACK (2) 12 Brady, Tom 10 Garoppolo, Jimmy QB 6-2 225 8/3/1977 15 Michigan San Mateo, Calif. WIDE RECEIVER (6) 80 Amendola, Danny WR 5-11 195 11/2/1985 6 Texas Tech The Woodlands, Texas 17 Dobson, Aaron WR 6-3 200 7/23/1991 2 Marshall Dunbar, W.V. 11 Edelman, Julian WR 5-10 198 5/22/1986 6 Kent State Redwood City, Calif. 19 LaFell, Brandon WR 6-3 210 11/4/1985 1 Louisiana State Houston, Texas Anaheim, Calif. RUNDING BACK (5) 38 Bolden, Brandon RB 5-11 220 1/26/1990 3 Mississippi Baton Rouge, La. 34 Vereen, Shane RB 5-10 205 6/27/1990 1 Notre Dame Pontiac, Mich. 34 Vereen, Shane RB 5-10 205 2/3/1992 4 California Vereen, Shane RB 5-10 205 2/3/1992 4 California Vereen, Shane RB 5-10 205 2/3/1992 5 Arizona Pontiac, Calif. Pontiac, Calif. Pontiac, Germany RB 5-10 205 2/3/1992 2 Ruysonia #Wisconsin FL Lauderdale, Fla. TIGHT END (3) #Wisconsin FL Lauderdale, Fla. **RUNING BACK (5) **RUNING BACK (7) **RUNING BACK		Kline, Josh			295	12/29/1989	2	Kent State	•
76		Solder, Nate							•
Column								Florida State	•
QUARTERBACK (2) 12 Brady, Tom	76	Vollmer, Sebastian	Т	6-8	320	7/10/1984	6	Houston	Kaarst, Germany
12			OL	6-2	300	3/4/1986	6	Fresno State	Pomona, Calif.
MIDER RECEIVER (6)									
### NAME POST NA		• •	_					•	, , , , , , , , , , , , , , , , , , ,
80			QB	6-2	225	11/2/1991	R	Eastern Illinois	Arlington Heights, Ill.
17					40=	11/0/1005			
11 Edelman, Julian									· ·
19		•							•
18		•							• • • • • • • • • • • • • • • • • • • •
84 Tyms, Brian WR 6-3 204 2/21/1989 2 Florida A&M Ft. Lauderdale, Fla. RUNNING BACK (5) 38 Bolden, Brandon RB 5-11 220 1/26/1990 3 Mississippi Baton Rouge, La. 46 Develin, James FB 6-3 255 7/23/1988 2 Brown Gilbertsville, Pa. 35 Gray, Jonas RB 5-10 230 6/27/1990 1 Notre Dame Pontiac, Mich. 28 White, James RB 5-10 205 3/2/1989 4 California Valencia, Calif. 28 White, James RB 5-10 205 3/2/1989 4 California Valencia, Calif. 28 White, James RB 5-10 205 3/2/1989 4 California Valencia, Calif. 28 White, James RB 5-10 205 5/2/1989 5 Arizona Pittsburgh, Pa. TIGHT END (3) R									•
RUNNING BACK (5) 38 Bolden, Brandon RB 5-11 220 1/26/1990 3 Mississippi Baton Rouge, La.		•							•
Section		• •	WK	6-3	204	2/21/1989	2	FIORIDA AXIM	Ft. Lauderdale, Fla.
46 Develin, James FB 6-3 255 7/23/1988 2 Brown Gilbertsville, Pa.			DD	5 44	222	4/00/4000	2	Minningingi	Datas Davisa La
35 Gray, Jonas								• •	•
34 Vereen, Shane RB 5-10 205 3/2/1989 4 California Valencia, Calif. 28 White, James RB 5-10 205 2/3/1992 R Wisconsin Ft. Lauderdale, Fla. TIGHT END (3) 87 Gronkowski, Rob TE 6-6 265 5/14/1989 5 Arizona Pittsburgh, Pa. 47 Hoomanawanui, Michael TE 6-4 260 7/4/1988 5 Illinois Bloomington, Ill. 81 Wright, Tim TE 6-4 235 4/7/1990 2 Rutgers Wall Township, N.J. SPECIALISTS (3) # NAME POS HT WT BORN YR COLLEGE H.S. HOMETOWN SPECIALISTS (3) 48 Aiken, Danny LS 6-4 255 8/28/1988 4 Virginia Roanoke, Va. 5PECIALISTS (3) Arizona Roanoke, Va. Allen, Ryan P 6-2<									
28		•							
# NAME POS HT WT BORN YR COLLEGE H.S. HOMETOWN # NAME POS HT WT BORN YR COLLEGE H.S. HOMETOWN # NAME POS HT WT BORN YR COLLEGE H.S. HOMETOWN # NAME POS HT WT BORN YR COLLEGE H.S. HOMETOWN # NAME POS HT WT BORN YR COLLEGE H.S. HOMETOWN # NAME POS HT WT BORN YR COLLEGE H.S. HOMETOWN # NAME POS HT WT BORN YR COLLEGE H.S. HOMETOWN # NAME POS HT WT BORN YR COLLEGE H.S. HOMETOWN # NAME POS HT WT BORN YR COLLEGE H.S. HOMETOWN # NAME POS HT WT BORN YR COLLEGE H.S. HOMETOWN # NAME POS HT WT BORN YR COLLEGE H.S. HOMETOWN # NAME POS HT WT BORN YR COLLEGE H.S. HOMETOWN # NAME POS HT WT BORN YR COLLEGE H.S. HOMETOWN # NAME POS HT WT BORN YR COLLEGE H.S. HOMETOWN # SESERVE/INJURED (8) 99 Buchanan, Michael DL 6-6 255 1/24/1991 2 Illinois Homewood, Ill. 31 Gaffney, Tyler RB 6-0 220 4/20/1991 R Stanford San Diego, Calif. 45 Gordon, Cameron LB 6-3 240 6/5/1991 R Michigan Detroit, Mich. 51 Mayo, Jerod LB 6-1 250 2/23/1986 7 Tennessee Hampton, Va. 49 Morris, James LB 6-2 240 11/20/1991 R Iowa Solon, Iowa 16 Orton, Greg WR 6-3 199 12/17/1986 1 Purdue Huber Heights, Ohio 22 Ridley, Stevan RB 5-11 220 1/27/1989 4 Louisiana State Natchez, Miss. *96 Siliga, Sealver DT 6-2 325 4/26/1990 3 Utah West Jordan, Utah									·
87 Gronkowski, Rob TE 6-6 265 5/14/1989 5 Arizona Pittsburgh, Pa. 47 Hoomanawanui, Michael TE 6-4 260 7/4/1988 5 Illinois Bloomington, Ill. 81 Wright, Tim TE 6-4 235 4/7/1990 2 Rutgers Wall Township, N.J. **SPECIALISTS (3)** # NAME POS HT WT BORN YR COLLEGE H.S. HOMETOWN **SPECIALISTS (3)** 48 Aiken, Danny LS 6-4 255 8/28/1988 4 Virginia Roanoke, Va. 6 Allen, Ryan P 6-2 215 2/28/1990 2 Louisiana Tech Salem, Ore. 3 Gostkowski, Stephen K 6-1 215 1/28/1984 9 Memphis Madison, Miss. **RESERVE/INJURED (8)** # NAME POS HT WT BORN YR COLLEGE H.S. HOMETOWN **RESERVE/INJURED (8)** 99 Buchanan, Michael DL 6-6 255 1/24/1991 2 Illinois Homewood, Ill. 31 Gaffney, Tyler RB 6-0 220 4/20/1991 R Stanford San Diego, Calif. 45 Gordon, Cameron LB 6-3 240 6/5/1991 R Michigan Detroit, Mich. 51 Mayo, Jerod LB 6-1 250 2/23/1986 7 Tennessee Hampton, Va. 49 Morris, James LB 6-2 240 11/20/1991 R Iowa Solon, Iowa 16 Orton, Greg WR 6-3 199 12/17/1986 1 Purdue Huber Heights, Ohio 22 Ridley, Stevan RB 5-11 220 1/27/1989 4 Louisiana State Natchez, Miss. *96 Siliga, Sealver DT 6-2 325 4/26/1990 3 Utah West Jordan, Utah		•	עט	2-10	203	2 ₁ 3 ₁ 1332	IV.	**IOCOHOIH	i t. Lauderdale, i la.
47 Hoomanawanui, Michael TE 6-4 260 7/4/1988 5 Illinois Bloomington, Ill. 81 Wright, Tim TE 6-4 235 4/7/1990 2 Rutgers Wall Township, N.J. ***SPECIALISTS (3)** #** NAME POS HT WT BORN YR COLLEGE H.S. HOMETOWN **SPECIALISTS (3)** 48 Aiken, Danny LS 6-4 255 8/28/1988 4 Virginia Roanoke, Va. 6 Allen, Ryan P 6-2 215 2/28/1990 2 Louisiana Tech Salem, Ore. 3 Gostkowski, Stephen K 6-1 215 1/28/1984 9 Memphis Madison, Miss. **RESERVE/INJURED (8)** #**NAME POS HT WT BORN YR COLLEGE H.S. HOMETOWN **RESERVE/INJURED (8)** 99 Buchanan, Michael DL 6-6 255 1/24/1991 2 Illinois Homewood, Ill. 31 Gaffney, Tyler RB 6-0 220 4/20/1991 R Stanford San Diego, Calif. 45 Gordon, Cameron LB 6-3 240 6/5/1991 R Michigan Detroit, Mich. 51 Mayo, Jerod LB 6-1 250 2/23/1986 7 Tennessee Hampton, Va. 49 Morris, James LB 6-2 240 11/20/1991 R Iowa Solon, Iowa 16 Orton, Greg WR 6-3 199 12/17/1986 1 Purdue Huber Heights, Ohio 22 Ridley, Stevan RB 5-11 220 1/27/1989 4 Louisiana State Natchez, Miss. *96 Siliga, Sealver DT 6-2 325 4/26/1990 3 Utah West Jordan, Utah			TE	6-6	265	5/14/1090	5	Δrizona	Pittshurah Pa
# NAME POS HT WT BORN YR COLLEGE H.S. HOMETOWN SPECIALISTS (3) # NAME POS HT WT BORN YR COLLEGE H.S. HOMETOWN SPECIALISTS (3) 48 Aiken, Danny LS 6-4 255 8/28/1988 4 Virginia Roanoke, Va. 6 Allen, Ryan P 6-2 215 2/28/1990 2 Louisiana Tech Salem, Ore. 3 Gostkowski, Stephen K 6-1 215 1/28/1984 9 Memphis Madison, Miss. RESERVE/INJURED (8) # NAME POS HT WT BORN YR COLLEGE H.S. HOMETOWN RESERVE/INJURED (8) 99 Buchanan, Michael DL 6-6 255 1/24/1991 2 Illinois Homewood, Ill. 31 Gaffney, Tyler RB 6-0 220 4/20/1991 R Stanford San Diego, Calif. 45 Gordon, Cameron LB 6-3 240 6/5/1991 R Michigan Detroit, Mich. 51 Mayo, Jerod LB 6-1 250 2/23/1986 7 Tennessee Hampton, Va. 49 Morris, James LB 6-2 240 11/20/1991 R Iowa Solon, Iowa 16 Orton, Greg WR 6-3 199 12/17/1986 1 Purdue Huber Heights, Ohio 22 Ridley, Stevan RB 5-11 220 1/27/1989 4 Louisiana State Natchez, Miss. *96 Siliga, Sealver DT 6-2 325 4/26/1990 3 Utah West Jordan, Utah		·							• ,
# NAME POS HT WT BORN YR COLLEGE H.S. HOMETOWN SPECIALISTS (3) 48 Aiken, Danny LS 6-4 255 8/28/1988 4 Virginia Roanoke, Va. 6 Allen, Ryan P 6-2 215 2/28/1990 2 Louisiana Tech Salem, Ore. 3 Gostkowski, Stephen K 6-1 215 1/28/1984 9 Memphis Madison, Miss. **RESERVE/INJURED (8) # NAME POS HT WT BORN YR COLLEGE H.S. HOMETOWN **RESERVE/INJURED (8) 99 Buchanan, Michael DL 6-6 255 1/24/1991 2 Illinois Homewood, Ill. 31 Gaffney, Tyler RB 6-0 220 4/20/1991 R Stanford San Diego, Calif. 45 Gordon, Cameron LB 6-3 240 6/5/1991 R Michigan Detroit, Mich. 51 Mayo, Jerod LB 6-1 250 2/23/1986 7 Tennessee Hampton, Va. 49 Morris, James LB 6-2 240 11/20/1991 R Iowa Solon, Iowa 16 Orton, Greg WR 6-3 199 12/17/1986 1 Purdue Huber Heights, Ohio 22 Ridley, Stevan RB 5-11 220 1/27/1989 4 Louisiana State Natchez, Miss. *96 Siliga, Sealver DT 6-2 325 4/26/1990 3 Utah West Jordan, Utah		·							<u> </u>
# NAME POS HT WT BORN YR COLLEGE H.S. HOMETOWN SPECIALISTS (3) 48 Aiken, Danny LS 6-4 255 8/28/1988 4 Virginia Roanoke, Va. 6 Allen, Ryan P 6-2 215 2/28/1990 2 Louisiana Tech Salem, Ore. 3 Gostkowski, Stephen K 6-1 215 1/28/1984 9 Memphis Madison, Miss. **RESERVE/INJURED (8) # NAME POS HT WT BORN YR COLLEGE H.S. HOMETOWN RESERVE/INJURED (8) 99 Buchanan, Michael DL 6-6 255 1/24/1991 2 Illinois Homewood, Ill. 31 Gaffney, Tyler RB 6-0 220 4/20/1991 R Stanford San Diego, Calif. 45 Gordon, Cameron LB 6-3 240 6/5/1991 R Michigan Detroit, Mich. 51 Mayo, Jerod LB 6-1 250 2/23/1986 7 Tennessee Hampton, Va. 49 Morris, James LB 6-2 240 11/20/1991 R Iowa Solon, Iowa 16 Orton, Greg WR 6-3 199 12/17/1986 1 Purdue Huber Heights, Ohio 22 Ridley, Stevan RB 5-11 220 1/27/1989 4 Louisiana State Natchez, Miss. *96 Siliga, Sealver DT 6-2 325 4/26/1990 3 Utah West Jordan, Utah	OΙ	winging tilli	1 -	U .T	ررے			naigers	νταπ τονντιστιίρ, Νίο.
SPECIALISTS (3) 48 Aiken, Danny LS 6-4 255 8/28/1988 4 Virginia Roanoke, Va. 6 Allen, Ryan P 6-2 215 2/28/1990 2 Louisiana Tech Salem, Ore. Salem, Ore. 3 Gostkowski, Stephen K 6-1 215 1/28/1984 9 Memphis Madison, Miss. RESERVE/INJURED (8) ** NAME POS HT WT BORN YR COLLEGE H.S. HOMETOWN RESERVE/INJURED (8) *** NAME POS HT WT BORN YR COLLEGE H.S. HOMETOWN RESERVE/INJURED (8) *** NAME POS HT WT BORN YR COLLEGE H.S. HOMETOWN RESERVE/INJURED (8) *** NAME *** NAME H.S. HOMETOWN *** NAME ** NAME ** NAME <td< td=""><td>#</td><td>NAME</td><td>POS</td><td>HT</td><td>WT</td><td></td><td></td><td>COLLEGE</td><td>H.S. HOMETOWN</td></td<>	#	NAME	POS	HT	WT			COLLEGE	H.S. HOMETOWN
48 Aiken, Danny LS 6-4 255 8/28/1988 4 Virginia Roanoke, Va. 6 Allen, Ryan P 6-2 215 2/28/1990 2 Louisiana Tech Salem, Ore. 3 Gostkowski, Stephen K 6-1 215 1/28/1984 9 Memphis Madison, Miss. **RESERVE/INJURED (8)** # NAME POS HT WT BORN YR COLLEGE H.S. HOMETOWN **RESERVE/INJURED (8)** 99 Buchanan, Michael DL 6-6 255 1/24/1991 2 Illinois Homewood, Ill. 31 Gaffney, Tyler RB 6-0 220 4/20/1991 R Stanford San Diego, Calif. 45 Gordon, Cameron LB 6-3 240 6/5/1991 R Michigan Detroit, Mich. 51 Mayo, Jerod LB 6-1 250 2/23/1986 7 Tennessee Hampton, Va. 49 Morris, James LB 6-2 240 11/20/1991 R Iowa Solon, Iowa 16 Orton, Greg WR 6-3 199 12/17/1986 1 Purdue Huber Heights, Ohio 22 Ridley, Stevan RB 5-11 220 1/27/1989 4 Louisiana State Natchez, Miss. *96 Siliga, Sealver DT 6-2 325 4/26/1990 3 Utah West Jordan, Utah									
6 Allen, Ryan P 6-2 215 2/28/1990 2 Louisiana Tech Salem, Ore. 3 Gostkowski, Stephen K 6-1 215 1/28/1984 9 Memphis Madison, Miss. **RESERVE/INJURED (8)** #* NAME POS HT WT BORN YR COLLEGE H.S. HOMETOWN **RESERVE/INJURED (8)** 99 Buchanan, Michael DL 6-6 255 1/24/1991 2 Illinois Homewood, Ill. 31 Gaffney, Tyler RB 6-0 220 4/20/1991 R Stanford San Diego, Calif. 45 Gordon, Cameron LB 6-3 240 6/5/1991 R Michigan Detroit, Mich. 51 Mayo, Jerod LB 6-1 250 2/23/1986 7 Tennessee Hampton, Va. 49 Morris, James LB 6-2 240 11/20/1991 R Iowa Solon, Iowa 16 Orton, Greg WR 6-3 199 12/17/1986 1 Purdue Huber Heights, Ohio 22 Ridley, Stevan RB 5-11 220 1/27/1989 4 Louisiana State Natchez, Miss. *96 Siliga, Sealver DT 6-2 325 4/26/1990 3 Utah West Jordan, Utah			LS	6-4	255	8/28/1988	4	Virginia	Roanoke, Va.
3 Gostkowski, Stephen K 6-1 215 1/28/1984 9 Memphis Madison, Miss. **RESERVE/INJURED (8) #* NAME POS HT WT BORN YR COLLEGE H.S. HOMETOWN **RESERVE/INJURED (8) 99 Buchanan, Michael DL 6-6 255 1/24/1991 2 Illinois Homewood, Ill. 31 Gaffney, Tyler RB 6-0 220 4/20/1991 R Stanford San Diego, Calif. 45 Gordon, Cameron LB 6-3 240 6/5/1991 R Michigan Detroit, Mich. 51 Mayo, Jerod LB 6-1 250 2/23/1986 7 Tennessee Hampton, Va. 49 Morris, James LB 6-2 240 11/20/1991 R Iowa Solon, Iowa 16 Orton, Greg WR 6-3 199 12/17/1986 1 Purdue Huber Heights, Ohio 22 Ridley, Stevan RB 5-11 220 1/27/1989 4 Louisiana State Natchez, Miss. *96 Siliga, Sealver DT 6-2 325 4/26/1990 3 Utah West Jordan, Utah								•	•
# NAME POS HT WT BORN YR COLLEGE H.S. HOMETOWN RESERVE/INJURED (8) 99 Buchanan, Michael DL 6-6 255 1/24/1991 2 Illinois Homewood, Ill. 31 Gaffney, Tyler RB 6-0 220 4/20/1991 R Stanford San Diego, Calif. 45 Gordon, Cameron LB 6-3 240 6/5/1991 R Michigan Detroit, Mich. 51 Mayo, Jerod LB 6-1 250 2/23/1986 7 Tennessee Hampton, Va. 49 Morris, James LB 6-2 240 11/20/1991 R Iowa Solon, Iowa 16 Orton, Greg WR 6-3 199 12/17/1986 1 Purdue Huber Heights, Ohio 22 Ridley, Stevan RB 5-11 220 1/27/1989 4 Louisiana State Natchez, Miss. *96 Siliga, Sealver DT 6-2 325 4/26/1990 3 Utah West Jordan, Utah									•
# NAME POS HT WT BORN YR COLLEGE H.S. HOMETOWN RESERVE/INJURED (8) 99 Buchanan, Michael DL 6-6 255 1/24/1991 2 Illinois Homewood, Ill. 31 Gaffney, Tyler RB 6-0 220 4/20/1991 R Stanford San Diego, Calif. 45 Gordon, Cameron LB 6-3 240 6/5/1991 R Michigan Detroit, Mich. 51 Mayo, Jerod LB 6-1 250 2/23/1986 7 Tennessee Hampton, Va. 49 Morris, James LB 6-2 240 11/20/1991 R Iowa Solon, Iowa 16 Orton, Greg WR 6-3 199 12/17/1986 1 Purdue Huber Heights, Ohio 22 Ridley, Stevan RB 5-11 220 1/27/1989 4 Louisiana State Natchez, Miss. *96 Siliga, Sealver DT 6-2 325 4/26/1990 3 Utah West Jordan, Utah					R		RED (8)		
99 Buchanan, Michael DL 6-6 255 1/24/1991 2 Illinois Homewood, Ill. 31 Gaffney, Tyler RB 6-0 220 4/20/1991 R Stanford San Diego, Calif. 45 Gordon, Cameron LB 6-3 240 6/5/1991 R Michigan Detroit, Mich. 51 Mayo, Jerod LB 6-1 250 2/23/1986 7 Tennessee Hampton, Va. 49 Morris, James LB 6-2 240 11/20/1991 R Iowa Solon, Iowa 16 Orton, Greg WR 6-3 199 12/17/1986 1 Purdue Huber Heights, Ohio 22 Ridley, Stevan RB 5-11 220 1/27/1989 4 Louisiana State Natchez, Miss. *96 Siliga, Sealver DT 6-2 325 4/26/1990 3 Utah West Jordan, Utah			POS	HT					H.S. HOMETOWN
31 Gaffney, Tyler RB 6-0 220 4/20/1991 R Stanford San Diego, Calif. 45 Gordon, Cameron LB 6-3 240 6/5/1991 R Michigan Detroit, Mich. 51 Mayo, Jerod LB 6-1 250 2/23/1986 7 Tennessee Hampton, Va. 49 Morris, James LB 6-2 240 11/20/1991 R Iowa Solon, Iowa 16 Orton, Greg WR 6-3 199 12/17/1986 1 Purdue Huber Heights, Ohio 22 Ridley, Stevan RB 5-11 220 1/27/1989 4 Louisiana State Natchez, Miss. *96 Siliga, Sealver DT 6-2 325 4/26/1990 3 Utah West Jordan, Utah	RESER	• • •					· <u></u>		
45 Gordon, Cameron LB 6-3 240 6/5/1991 R Michigan Detroit, Mich. 51 Mayo, Jerod LB 6-1 250 2/23/1986 7 Tennessee Hampton, Va. 49 Morris, James LB 6-2 240 11/20/1991 R Iowa Solon, Iowa 16 Orton, Greg WR 6-3 199 12/17/1986 1 Purdue Huber Heights, Ohio 22 Ridley, Stevan RB 5-11 220 1/27/1989 4 Louisiana State Natchez, Miss. *96 Siliga, Sealver DT 6-2 325 4/26/1990 3 Utah West Jordan, Utah	99	Buchanan, Michael	DL	6-6	255	1/24/1991	2	Illinois	Homewood, Ill.
51 Mayo, Jerod LB 6-1 250 2/23/1986 7 Tennessee Hampton, Va. 49 Morris, James LB 6-2 240 11/20/1991 R Iowa Solon, Iowa 16 Orton, Greg WR 6-3 199 12/17/1986 1 Purdue Huber Heights, Ohio 22 Ridley, Stevan RB 5-11 220 1/27/1989 4 Louisiana State Natchez, Miss. *96 Siliga, Sealver DT 6-2 325 4/26/1990 3 Utah West Jordan, Utah	31	• •	RB	6-0	220		R	Stanford	_
49 Morris, James LB 6-2 240 11/20/1991 R Iowa Solon, Iowa 16 Orton, Greg WR 6-3 199 12/17/1986 1 Purdue Huber Heights, Ohio 22 Ridley, Stevan RB 5-11 220 1/27/1989 4 Louisiana State Natchez, Miss. *96 Siliga, Sealver DT 6-2 325 4/26/1990 3 Utah West Jordan, Utah	45	Gordon, Cameron	LB	6-3		6/5/1991	R	Michigan	•
16 Orton, Greg WR 6-3 199 12/17/1986 1 Purdue Huber Heights, Ohio 22 Ridley, Stevan RB 5-11 220 1/27/1989 4 Louisiana State Natchez, Miss. *96 Siliga, Sealver DT 6-2 325 4/26/1990 3 Utah West Jordan, Utah	51	, ,				2/23/1986	7	Tennessee	Hampton, Va.
22 Ridley, Stevan RB 5-11 220 1/27/1989 4 Louisiana State Natchez, Miss. *96 Siliga, Sealver DT 6-2 325 4/26/1990 3 Utah West Jordan, Utah		Morris, James	LB				R	Iowa	Solon, Iowa
*96 Siliga, Sealver DT 6-2 325 4/26/1990 3 Utah West Jordan, Utah		, -	WR	6-3	199			Purdue	<u> </u>
3.,		• • • • • • • • • • • • • • • • • • • •	RB			1/27/1989	4	Louisiana State	,
*Designated to return	*96	Siliga, Sealver	DT	6-2	325	4/26/1990	3	Utah	West Jordan, Utah
Designated to return		*Designated to return							



How The Patriots Were Built

UPDATED:	November 11, 2014			
<u>YEAR</u> 2000	DRAFTEES (26) Tom Brady (6b)	VETERAN FREE AGENTS (10)	WAIVERS (4) / <u>TRADES (3)</u>	ROOKIE AND FIRST-YEAR <u>FREE AGENTS (10)</u>
2004	Vince Wilfork (1a)			
2006	Chamban Canthannalii (4b)			
2006	Stephen Gostkowski (4b)			
2008	Matthew Slater (5)	Dan Connolly (fa) (JAX)		Ryan Wendell (fa)
		Tan Common, (Co) (Cras)		The state of the s
2009	Sebastian Vollmer (2d) Julian Edelman (7a)	Rob Ninkovich (5) (NO)		Kyle Arrington (fa) (PHI)
2010	Devin McCourty (1) Rob Gronkowski (2a)			
2011	Nate Solder (1) Shane Vereen (2b) Marcus Cannon (5a)		Danny Aiken (fa) CW (BUF)	
2012	Charalle Tana (1a)	Mishael Harrison and 1/EV/CTI	<u>, </u>	Decide Politica (Co.)
2012	Chandler Jones (1a) Dont'a Hightower (1b) Tavon Wilson (2) Nate Ebner (6) Alfonzo Dennard (7a)	Michael Hoomanawanui (5) (STL	-)	Brandon Bolden (fa) James Develin (fa) (CIN)
2013	Jamie Collins (2a) Aaron Dobson (2b) Logan Ryan (3a) Duron Harmon (3b)	Danny Amendola (fa) (DAL)	Chris Jones (6) (HOU) CW (TB) Chris White (4) (BUF) CW (DET)	Ryan Allen (fa) Jordan Devey (fa) (BAL) Josh Kline (fa)
2014	Dominique Easley (1) Jimmy Garoppolo (2) Bryan Stork (4a) James White (4b) Cameron Fleming (4c) Zach Moore (6b)	Alan Branch (2) (ARI) Brandon Browner (fa) (DEN) Patrick Chung (2) (NE) Brandon LaFell (3) (CAR) Darrelle Revis (1) (NYJ) Brian Tyms (fa) (SF)	Akeem Ayers (2) (tr-TEN) Jonathan Casillas (fa) (tr-TB) Don Jones (7) CW (MIA) Tim Wright (fa) (tr-TB)	Malcolm Butler (fa) Jonas Gray fa (MIA) Casey Walker (fa) (CAR)
NOTE, T	na in mananthasia is the sector	aula muiau tanna	December / Indicated (9)	
	m in parenthesis is the play tes round drafted	er's prior team	Reserve/Injured (8) Michael Buchanan (7a)	

(#) – indicates round drafted

(fa) – indicates non-drafted free agents

Michael Buchanan (7a)
Tyler Gaffney (6) CW (CAR)
Cameron Gordon (fa)
Jerod Mayo 1)
James Morris (fa)
Greg Orton (fa) (CIN)
Stevan Ridley (3a)

* Sealver Siliga (fa) (SF) (Designated to return)



6/17/2014

Johnson, Jeremy Auffray, Kyle

Epenesa, Seali'i

Signed Released

Signed

2014 TRANSACTIONS

JUNE, 2014 (continued) 6/19/2014 Dunn, Reggie 6/23/2014 Easley, Dominique 6/23/2014 Martin, Chris

Armstead, Armond Johnson, Jeremy Wiggins, Reese

Johnson, Derrick

McDonald, Tyler

Epenesa, Seali'i Orton, Greg McDonald, Tyler

Byham, Nate Manumaleuna, Eathyn

JULY, 2014

7/16/2014 7/17/2014 7/17/2014

7/18/2014

7/18/2014 7/18/2014 7/20/2014 7/21/2014

7/21/2014 7/23/2014

7/23/2014

Signed/Draft Choice

Reserve/Retired Released Released

Signed

Signed Signed

Signed Signed Signed Released Signed

Released

Signed to the practice squad Signed to the practice squad Signed to the practice squad

Signed to the practice squad

Gray, Jonas Hughlett, Charley

Martin, Chris

9/1/2014

UPDATED: November 11, 2014 JANUARY, 2014 1/8/2014 Gray, Jonas 1/20/2014 Cave, Braxston 1/20/2014 Devey, Jordan Signed to a future contract Signed to a future contract Signed to a future contract 1/20/2014 1/20/2014 1/20/2014 Dunn, Reggie Mattes, R.J. McGuffie, Sam Signed to a future contract Signed to a future contract Signed to a future contract Orton, Greg Reed, Taylor Forston, Marcus Signed to a future contract Signed to a future contract Signed to a future contract 1/20/2014 1/20/2014 1/20/2014 1/21/2014 FEBRUARY, 2014 2/28/2014 Gregory, Steve Released **MARCH, 2014**3/10/2014 Grissom, Corry 3/10/2014 McGuffie, Sam Deleased 3/1 3/1 3/1 3/1 3/1 3/1 3/1 3/1 3/1 3/1 3/3 APRIL 4/2

			7/23/2014	McDonald, Tyler	Released
MARCH, 2014			7/25/2014	Byham, Nate	Released
3/10/2014	Grissom, Corry	Released	7/27/2014	Orton, Greg	Released
3/10/2014	McGuffie, Sam	Released	7/27/2014	Stanford, Cole	Signed
3/10/2014	Moe, TJ	Released	7/27/2014	Tyms, Brian	Signed
3/10/2014	Reed, Taylor	Released	7/28/2014	Gaffney, Tyler	Claimed off Waivers (CAR)
3/12/2014	Hoomanawanui, Michael	Re-signed	7/28/2014	Hull, Josh	Released
3/12/2014	Sopoaga, Isaac	Released	7/28/2014	Orton, Greg	Placed on Reserve/Injured
3/12/2014	Zusevics, Markus	Released			-
3/15/2014	Browner, Brandon	Signed	AUGUST, 2	014	
3/17/2014	Revis, Darrelle	Signed	8/2/2014	Stanford, Cole	Released
3/17/2014	LaFell, Brandon	Signed	8/3/2014	Morris, James	Signed
3/18/2014	Edelman, Julian	Re-signed	8/10/2014	Hartsock, Ben	Signed
3/19/2014	Hughlett, Charley	Signed	8/10/2014	Maneri, Steve	Signed
3/31/2014	Wendell, Ryan	Re-signed	8/10/2014	Miller, Terrence	Signed
-,-,	, ,	3 3	8/10/2014	Houston, Stephen	Released
APRIL, 2014			8/10/2014	Jones, Justin	Released
4/3/2014	Chung, Patrick	Signed	8/10/2014	Watson, Asi	Released
4/4/2014	Wilson, Adrian	Released	8/13/2014	Bass, Ben	Acquired Via Trade (DAL)
4/24/2014	Hull, Josh	Signed	8/13/2014	Green, Justin	Traded to Dallas
.,,		5.964	8/13/2014	Worthy, Jerel	Acquired Via Trade (GB)
MAY, 2014			8/13/2014	Miller, Terrence	Released
5/5/2014	Smith, Will	Signed	8/14/2014	Hartsock, Ben	Released
5/8/2014	Easley, Dominique	Drafted	8/18/2014	Jones, Justin	Signed
5/9/2014	Garoppolo, Jimmy	Drafted	8/18/2014	Ott, Tyler	Released
5/10/2014	Stork, Bryan	Drafted	8/21/2014	Forston, Marcus	Released
5/10/2014	White, James	Drafted	8/21/2014	Williams, D.J.	Released
5/10/2014	Fleming, Cameron	Drafted	8/25/2014	Anderson, James	Released
5/10/2014	Halapio, Jon	Drafted	8/25/2014	Kelly, Tommy	Released
5/10/2014	Moore, Zach	Drafted	8/25/2014	Smith, Will	Released
5/10/2014	Thomas, Jemea	Drafted	8/25/2014	Jones, Justin	Released
5/10/2014	Gallon, Jeremy	Drafted	8/26/2014	Wright, Tim	Acquired Via Trade (TB)
5/12/2014	Beck, Tyler	Signed	8/26/2014	Mankins, Logan	Traded to Tampa Bay
5/12/2014	Finch, Roy	Signed	8/26/2014	Bass, Ben	Released
5/12/2014	Gary, Shamiel	Signed	8/26/2014	Hawkins, Travis	Released
5/12/2014	Gordon, Cameron	Signed	8/26/2014	Johnson, Derrick	Released
5/12/2014	Hawkins, Travis	Signed	8/26/2014	Skinner, Deontae	Released
5/12/2014	Houston, Stephen	Signed	8/26/2014	Thomas, Jemea	Released
5/12/2014		Signed			Released
	Jones, Justin		8/26/2014	Van Hooser, Wilson	
5/12/2014	Skinner, Deontae	Signed	8/26/2014	Gaffney, Tyler	Placed on Reserve/Injured
5/12/2014	Watson, Asa	Signed	8/26/2014	Gordon, Cameron	Placed on Reserve/Injured
5/15/2014	Beck, Tyler	Released	8/30/2014	Aiken, Danny	Released
5/15/2014	Hughlett, Charley	Released	8/30/2014	Beauharnais, Steve	Released
5/16/2014	Fleming, Cameron	Signed/Draft Choice	8/30/2014	Bequette, Jake	Released
5/16/2014	Gallon, Jeremy	Signed/Draft Choice	8/30/2014	Boyce, Josh	Released
5/16/2014	Moore, Zach	Signed/Draft Choice	8/30/2014	Cave, Braxston	Released
5/16/2014	White, James	Signed/Draft Choice	8/30/2014	Davis, Ja'Gared	Released
5/16/2014	Deering, Jeremy	Signed	8/30/2014	Davis, Kanorris	Released
5/16/2014	Fleming, Darius	Signed	8/30/2014	Finch, Roy	Released
5/16/2014	Morris, James	Signed	8/30/2014	Gallon, Jeremy Gary, Shamiel	Released Released
5/16/2014	Ott, Tyler	Signed	8/30/2014		
5/19/2014	Halapio, Jon	Signed/Draft Choice	8/30/2014	Gray, Jonas	Released Released
5/19/2014	Stork, Bryan	Signed/Draft Choice	8/30/2014	Halapio, Jon	
5/19/2014	Thomas, Jemea	Signed/Draft Choice	8/30/2014	Maneri, Steve	Released
5/19/2014	Butler, Malcolm	Signed	8/30/2014	Martin, Chris	Released
5/19/2014	Johnson, Derrick	Signed	8/30/2014	Manumaleuna, Eathyn	Released
5/19/2014	McCuller, Taylor	Signed	8/30/2014	McCuller, Taylor	Released
5/20/2014	Morris, James	Released	8/30/2014	Swanson, Daxton	Released
5/22/2014	Swanson, Daxton	Signed	8/30/2014	Tuipulotu, L.T.	Released
5/22/2014	Tuipulotu, L.T.	Signed	8/30/2014	Worthy, Jerel	Released
5/22/2014	Deering, Jeremy	Released	8/30/2014	Morris, James	Placed on Reserve/Injured
5/22/2014	Orton, Greg	Released	8/31/2014	Gaston, Bruce	Claimed off Waivers (ARI)
5/27/2014	Van Hooser, Wilson	Signed	8/31/2014	Quarles, Kelcy	Claimed off Waivers (NYG)
5/27/2014	Wiggins, Reese	Signed	8/31/2014	Mallett, Ryan	Traded to Houston
JUNE 2011			8/31/2014	White, Chris	Released
JUNE, 2014	Cavannala 1:	Cianad/Duaft Chaire	CERTELIE	D 2014	
6/2/2014	Garoppolo, Jimmy	Signed/Draft Choice	SEPTEMBE		Cinnad to the constitution of
6/4/2014	Anderson, James	Signed	9/1/2014	Bethel Thompson, M.	Signed to the practice squad
6/4/2014	Harrison, Mark	Released	9/1/2014	Bequette, Jake	Signed to the practice squad
6/9/2014	Auffray, Kyle	Signed	9/1/2014	Boyce, Josh	Signed to the practice squad
6/9/2014	Johnson, Derrick	Released	9/1/2014	Davis, Ja'Gared	Signed to the practice squad
6/11/2014	Mattes, R.J.	Released	9/1/2014	Davis, Kanorris	Signed to the practice squad
6/12/2014	Johnson, Jeremy	Signed	9/1/2014	Grav, Jonas	Signed to the practice squad



2014 TRANSACTIONS

SEPTEMBER, 2014 (continued)

	zoz i (continucu)
9/1/2014	Skinner, Deontae
9/1/2014	Swanson, Daxton
9/1/2014	Jones, Don
9/1/2014	Barker, Chris
9/3/2014	Barker, Chris
9/3/2014	Reisner, Allen
9/3/2014	Thigpen, Marcus
9/3/2014	Bethel-Thompson, M.
9/3/2014	Davis, Kanorris
9/3/2014	Swanson, Daxton
9/3/2014	Gaston, Bruce
9/3/2014	Quarles, Kelcy
9/3/2014	Hughlett, Charley
9/4/2014	Aiken, Danny
9/4/2014	White, Chris
9/4/2014	Bethel-Thompson, M.
9/5/2014	Quarles, Kelcy
9/5/2014	Reisner, Allen
9/9/2014	Bethel-Thompson, M.
9/9/2014	Henderson, Cam
9/13/2014	Skinner, Deontae
9/13/2014	Fleming, Darius
9/16/2014	Fleming, Darius
9/16/2014	Hauptmann, Caylin
9/16/2014	Schwenke, Kona
9/16/2014	Henderson, Cam
9/16/2014	Thigpen, Marcus
9/17/2014	Swanson, Daxton
9/26/2014	Bass, Ben
9/26/2014	Martin, Chris
9/27/2014	Walker, Casey
9/27/2014	Siliga, Sealver

Signed to the practice squad Signed to the practice squad Claimed off Waivers (MIA)

Released
Signed to the practice squad Signed to the practice squad Signed to the practice squad Released from the practice squad Released from the practice squad Released from the practice squad Released

Released

Released
Released
Signed
Signed
Signed to the practice squad
Signed to the practice squad
Released from the practice squad
Signed to the practice squad
Signed to the practice squad
Signed from the practice squad
Signed from the practice squad
Released
Signed to the practice squad

Signed to the practice squad Signed to the practice squad Signed to the practice squad Released from the practice squad Released from the practice squad Released from the practice squad Signed to the practice squad Signed to the practice squad Released from the practice squad Signed off Carolina practice squad Placed on Reseve/Injured (designated to return)

OCTOBER, 2014

CIODER, 20	17	
10/4/2014	Davis, Ja'Gared	Signed from the practice squad
10/4/2014	Thompkins, Kenbrell	Released
10/7/2014	Vellano, Joe	Released
10/7/2014	Buchanan, Michael	Placed on Reserve/Injured
10/8/2014	Martin, Chris	Signed to the practice squad
10/8/2014	Vellano, Joe	Signed to the practice squad
10/8/2014	Hauptmann, Caylin	Released from the practice squad
10/13/2014	Hauptmann, Caylin	Signed to the practice squad
10/13/2014	Martin, Chris	Released from the practice squad
10/16/2014	Mayo, Jerod	Placed on Reserve/Injured
10/16/2014	Ridley, Stevan	Placed on Reserve/Injured
10/16/2014	Barker, Chris	Signed from the practice squad
10/16/2014	Gray, Jonas	Signed from the practice squad
10/22/2014	Ayers, Akeem	Acquired Via Trade (TEN)
10/22/2014	Davis, Ja'Gared	Released
10/24/2014	Davis, Ja'Gared	Signed to the practice squad
10/24/2014	Krause, Jonathan	Signed to the practice squad
10/28/2014	Casillas, Jonathan	Acquired Via Trade (TB)
10/28/2014	Barker, Chris	Released
10/29/2014	Branch, Alan	Signed
10/29/2014	Skinner, Deontae	Released
10/30/2014	Barker, Chris	Signed to the practice squad
10/30/2014	Bass, Ben	Released from the practice squad
10/31/2014	Skinner, Deontae	Signed to the practice squad
10/31/2014	Krause, Jonathan	Released from the practice squad

NOVEMBER, 2014 11/5/2014 Krause, Jonathan 11/5/2014 Schwenke, Kona

Signed to the practice squad Released from the practice squad



UNOFFICIAL DEPTH CHART

Unofficial depth chart compiled by Patriots media relations, November 11, 2014

	Unofficial depth chart compiled by Patriots media relations, November 11, 2014						
WR:	19 Brandon LaFell	80 Danny Amendola	NSE 18 Matthew Slater				
		•					
LT:	77 Nate Solder	61 Marcus Cannon	65 Jordan Devey				
LG:	63 Dan Connolly	61 Marcus Cannon	65 Jordan Devey				
C:	66 Bryan Stork	62 Ryan Wendell					
RG:	62 Ryan Wendell	67 Josh Kline					
RT:	76 Sebastian Vollmer	61 Marcus Cannon	71 Cameron Fleming				
TE:	87 Rob Gronkowski	47 Michael Hoomanawanui	81 Tim Wright				
WR:	11 Julian Edelman	17 Aaron Dobson	84 Brian Tyms				
QB:	12 Tom Brady	10 Jimmy Garoppolo					
RB:	46 James Develin	38 Brandon Bolden	35 Jonas Gray				
RB:	34 Shane Vereen	28 James White					
	50 B N: '	DEFE	NSE				
LE:	50 Rob Ninkovich	74 Dominique Easley					
DT:	75 Vince Wilfork	98 Casey Walker	97 Alan Branch				
DT:	94 Chris Jones	74 Dominique Easley	97 Alan Branch				
RE:	95 Chandler Jones	90 Zach Moore					
LB:	91 Jamie Collins	52 Jonathan Casillas					
LB:	55 Akeem Ayers	59 Chris White					
LB:	54 Dont'a Hightower	52 Jonathan Casillas					
LCB:	24 Darrelle Revis	26 Logan Ryan	21 Malcolm Butler				
RCB:	39 Brandon Browner	37 Alfonzo Dennard	25 Kyle Arrington				
S:	23 Patrick Chung	30 Duron Harmon	43 Nate Ebner				
S:	32 Devin McCourty	27 Tavon Wilson	29 Don Jones				
K:	2 Chamban Cashkawaki	SPECIAL	TEAMS				
	3 Stephen Gostkowski						
P:	6 Ryan Allen						
H:	6 Ryan Allen						
PR:	11 Julian Edelman	80 Danny Amendola					

KR: 80 Danny Amendola 19 Brandon LaFell

LS: 48 Danny Aiken

PRONUNCIATION GUIDE

Danny Amendola am-men-DOLE-uh HO-oh-mah-nah-wah-noo-wee Michael Hoomanawanui Jonathan Casillas cah-SEE-us Nate Solder SOLD-er DENN-erd Alfonzo Dennard Brian Tyms TIMS Jordan Devey DEH-vee Shane Vereen vuh-REEN DAW-min-eek Ryan Wendell Dominique Easley when-DELL Stephen Gostkowski gost-COW-ski Tavon Wilson TAY-von . Dont'a Hightower don-TAY