# MEDIA INFORMATION

### GAME 07 / WEEK 07 / THURSDAY, OCTOBER 16, 2014 GILLETTE STADIUM 8:25 P.M. ET / CBS





#### WHAT'S INSIDE ..

2014 JETS SCHEDULE	2
GAME NOTES	3
PROBABLE STARTERS	4
GAME PREVIEW	5
JETS VS. PATRIOTS HISTORY	6
COACHING CAPSULES	7
CONNECTIONS	.11
DEFENSIVE PLAYER NOTES	.12
OFFENSIVE PLAYER NOTES	. 18
LAST TIME IT HAPPENED	.26
SUPPLEMENTAL STATS	.27

2014 PLAYER PARTICIPATION	35
2014 PERSONNEL MOVES	36
BUILDING THE JETS	38
ROSTER BREAKDOWN	39
ROSTER BY EXPERIENCE	40
ROSTER BY POSITION	41
DEPTH CHART	42
2014 DEFENSIVE STATISTICS	43
2014 OFFENSIVE STATISTICS	44
ALPHABETICAL ROSTER	45
NUMERICAL ROSTER	46

## **2014 JETS SCHEDULE**



			RESEASON (2-2)		
WEEK	DATE	DAY	OPPONENT	TIME	CH. / RESULT
1	Aug. 7	Thursday	COLTS	7:00pm	W, 13-10
2	Aug. 16	Saturday	BENGALS	7:00pm	W, 25-17
3	Aug. 22	Friday	<u>GIANTS</u>	7:30pm	L, 24-35
4	Aug. 28	Thursday	TABAR	7:00pm	L, 7-37
		REG	ULAR SEASON (1-5)		
WEEK	DATE	DAY	OPPONENT	TIME	CH. / RESULT
1	Sept. 7	Sunday	RAIDERS	1:00pm	W, 19-14
5	Sept. 14	Sunday	PACKERS	4:25pm	L, 24-31
3	Sept. 22	Monday	BEARS	8:30pm	L, 19-27
4	Sept. 28	Sunday	<b>I</b> INS	1:00pm	L, 17-24
5	Oct. 5	Sunday	CHARGERS	4:25pm	L, 0-31
6	Oct. 12	Sunday	BRONCOS	1:00pm	L, 17-31
7	Oct. 16	Thursday	PATRIOTS	8:25pm	CBS/NFLN
8	Oct. 26	Sunday	BILLS	1:00pm	CBS
9	Nov. 2	Sunday	CHIEFS	1:00pm	CBS
10	Nov. 9	Sunday	<b>Steelers</b>	1:00pm	CBS
			BYE WEEK		
12	Nov. 23	Sunday	BILLS	1:00pm*	CBS
13	Dec. 1	Monday	Dolphins	8:30pm	ESPN
14	Dec. 7	Sunday	VIKINGS	1:00pm*	CBS
15	Dec. 14	Sunday	TITANS	4:05pm*	CBS
16	Dec. 21	Sunday	PATRIOTS	1:00pm*	CBS
17	Dec. 28	Sunday	Dolphins	1:00pm*	CBS
				* SUBJECT TO FLE	X SCHEDULING

\_\_\_\_

HOME

2

AWAY





#### HEADLINES

The Jets travel to Foxborough to face NE, their first AFC East matchup of 2014, and the first of six division games over the season's final 11 weeks. Since the divisions realigned in 2002, the Jets have never faced their first AFC East opponent for the first time after Week Five, nor played all six games in fewer than 12 weeks. The Jets have typically played their first division game in Week One (four times) or Two (six times).

After logging 2.0 sacks against Peyton Manning last week, the Jets are tied for second in the league with 19 sacks on the season. Since the start of the 2013 season, their 60 sacks are the fifth-highest total, led by DL **Muhammad Wilkerson's** 14.5 sacks, tied for 10th in the NFL.

Rookie TE Jace Amaro registered 10 catches for 68 yards and a touchdown in Week Six vs. DEN, the first Jets TE to record 10+ catches in a game since Johnny Mitchell logged 11 at MIN (11/20/94). This season, Amaro leads all rookie TEs in both receptions (24) and receiving yards (212).

#### Most Receptions by a Jets Tight End (Single Game)

Tight End	Opp.	Date	Rec.	Yds.	TDs
Mickey Shuler	KC	10/02/88	12	152	0
Johnny Mitchell	at MIN	11/20/94	11	120	0
Mickey Shuler	NYG	12/02/84	11	127	0
Jace Amaro	DEN	10/12/14	10	68	1

This season, K **Nick Folk** is a perfect nine-for-nine on FG attempts. Since the start of 2013, Folk has connected on 42-of-45 field goals (93.3%), tied for the second-best percentage in the league. Folk is also the most accurate kicker in Jets history (minimum 100 attempts), converting on 112-of-136 kicks (82.4%).

Highest FG Percentage since 2013							
Kicker	FGM	FGA	FG Pct.				
Nick Novak	46	49	93.9				
Nick Folk	42	45	93.3				
Steven Hauschka	42	45	93.3				
Dan Bailey	41	44	93.2				
Shaun Suisham	41	44	93.2				

After establishing a new team mark for net punting average in 2013, P **Ryan Quigley** ranks second in the NFL in net punt average this season (44.6) and has placed 11 kicks inside the 20-yard line, tied for the fifth-most in the league.

#### **NEW YORK JETS MEDIA CONTACTS**

bruce SPEIGHT	.bspeight@jets.nfl.com	973.549.4690
jared WINLEY	.jwinley@jets.nfl.com	973.549.4683
meghan GILMORE	.mgilmore@jets.nfl.com.	973.549.4684
nikolaos FILIS	.nfilis@jets.nfl.com	973.549.4857
stuart DEZENHALL	.sdezenhall@jets.nfl.com	973.549.4685
caitlin KASS	.ckass@jets.nfl.com	973.549.4685
samuel NADELL	.snadell@jets.nfl.com	973.549.4685
scott ROBERTS	.sroberts@jets.nfl.com	973.549.4685

#### **GAME AT A GLANCE**

All-Time Record vs. NE: 53-56-1 (1-2 Postseason) All-Time Road Record vs. NE: 25-30-1 (1-1 Postseason) Record vs. NE (Under Ryan): 4-7 (1-0 Postseason) Road Record vs. NE (Under Ryan): 1-5 (1-0 Postseason) Last time vs. NE: W, 30-27 OT at MetLife Stadium (10/20/13)

#### All-Time Thursday Record: 6-9 Thursday Record (Under Ryan): 2-3

Coach	<b>HC Experience</b>	Overall W/L	Postseason
Rex Ryan	6th (NYJ)	47-45	4-2
Bill Belichick	19th Year Overall	222-116	19-9
	NE (2000-)	185-71	18-8
	CLE (1991-95)	37-45	1-1

#### **BROADCAST COVERAGE**

TELEVISION: CBS

Play-by-play: Jim Nantz Analyst: Phil Simms Sideline: Tracy Wolfson Producer: Lance Barrow Director: Mike Arnold

JETS RADIO: 98.7 FM WEPN (ESPN Radio) Play-by-play: Bob Wischusen Analyst: Marty Lyons Producer: Joe Loughran Pre- and Post-Game: Greg Buttle, Don La Greca, Ray Lucas, Mike

Westhoff

JETS EN ESPAÑOL RADIO: 1050 AM (ESPN Deportes Radio NY) Play-by-play: Clemson Smith-Muñiz Analyst: Oscar Benitez

NATIONAL RADIO: Westwood One Radio Play-by-play: Ian Eagle Analyst: Boomer Esiason Producer: Howard Deneroff Sideline: Laura Okmin

JETS RADIO NETWORK: WLIX-FM - 93.3/94.7FM - Long Island, NY; WTMM-FM - 104.5FM - Albany, NY; WXHC-FM - 101.5FM - Cortland/Homer, NY

#### **PRONUNCIATION GUIDE**

ODAY ABOUSHI	•
Nick BELLORE	
Quinton COPLES	CO-pulls
DEMARIO Davis	duh-MAH-rio
LEGER DOUZABLE	leejAY DOO-zuh-bul
A.J. <b>EDDS</b>	eeds
KENRICK Ellis	KEN-rick
IKEMEFUNA ENEMKPALIee-KUH-	meh-FUH-nah EN-um-pa-LEE
D'BRICKASHAW Ferguson	duh-BRICK-a-shaw
BRENO GIACOMINI	bren-OH JAH-cuh-mee-nee
SAALIM HAKIM	suh-LEEM Ha-KEEM
Ben IJALANA	EYE-juh-lah-nuh
JAIQUAWN Jarrett	JAY-kwan
Dee MILLINER	MILL-in-ER
Chris OWUSU	UH-woo-sue
BILAL Powell	buh-LAHL
Tanner <b>PURDUM</b>	PER-dum

## **PROBABLE STARTERS**



#### OFFENSE

- WR Fric DFCKFR 5th Season 2014 UFA signing is one of only five players to record 80+ receptions, 1,000+ yards and 10+ touchdowns in each of the last two seasons. LT D'Brickashaw FERGUSON 60 9th Season Started all 134 games since being drafted by the Jets in 2006, behind only NYG QB Eli Manning for the most-consecutive starts in the league. G **Brian WINTERS** 67 2nd Season т Part of an offensive line that has paved the way for the league's 6th-ranked rushing offense. С 74 Nick MANGOLD 9th Season Former 2006 first-round pick who has appeared in all but 2 career games. RG 66 Willie COLON 9th Season Former Super Bowl Champion returns for his second season with the Jets after initially joining the team in 2013. Breno GIACOMINI RT 68 7th Season Joined the Jets as a UFA in the offseason from Super Bowl Champion SEA. TΕ 85 Jeff CUMBERLAND 5th Season Re-signed in the offseason after posting 55 receptions for 757 yards and seven touchdowns in his 2 seasons since returning from an Achilles injury that forced him to miss 13 games in 2011. WR Jeremy KERLEY 4th Season 11 Team leader in receptions each of the last 2 seasons, first WR to do so since Jerricho Cotchery did it from 2007-09. Led the team with 7 catches for 81 yards and a TD in Week Three. QB Geno SMITH 2nd Season Completed 82.1% of his passes (23 of 28) in the season opening CB win (9/7), tied for the 2nd highest completion percentage with at least 25 attempts in Jets history. **Chris IVORY** RB 33 5th Season Posted his 4th 100-yard rushing performance as a Jet, gaining 102 yards on 10 carries in Week One. Posted a career high in rec. (4) and rec. yards (52) in Week Three. Chris JOHNSON RR 21 7th Season Gained 91 all-purpose yards in his Jets debut (9/7 vs. OAK) and S went over 8,000 rushing yards and 10,000 combined yards for his career. S **KEY RESERVES** TE 88 Jace AMARO Rookie Registered a career high after leading the team with 10 catches in Week Six, becoming the first Jets TE with 10+ rec. in a game since Johnny Mitchell (11/20/94). Leads all rookie TEs in rec. and rec. yards through six games. WR 86 David NELSON 5th Season 2013 in-season signing who finished second on the team in receptions (36) and third in receiving yards (423). Missed the last game with an ankle injury. 29 **Bilal POWELL** RB 4th Season Posted career-bests in GP (16), GS (11), rush yards (697), carries (176), rec. yards (272) and rec. (36) in 2013.
- WR17Greg SALAS5th SeasonEarned his first career start in place of an injured Eric Decker at SD<br/>(10/5). Ranks fourth on the team in rec. yards (167) averaging a<br/>team high 20.9 yards per catch.

### KICKER

к

2 Nick FOLK 8th Season Has converted on 42-of-45 FG attempts (93.3%) since the start of 2013, the second-best FG percentage in the league. Has connected on all 9 attempts this season.

#### DEFENSE

FND 96 Muhammad WILKERSON 4th Season 2013 Curtis Martin Team MVP winner as voted by his teammates. Again leads the team with 4.0 sacks after his 9-yard sack of Peyton Manning last week. DT Damon "Snacks" HARRISON 94 3rd Season Has started every game since the 2013 season began, helping to hold opposing offenses to 3.39 yards per carry, the best in the league. 91 Sheldon RICHARDSON 2nd Season 2013 AP Defensive Rookie of the Year after a campaign that saw him place third on the team in tackles (101) and finished with 3.5 sacks. Recorded sacks in 3-consecutive games from Weeks 4 to 6. OLB 98 **Quinton COPLES 3rd Season** Moved to OLB in 2013 and responded with a team-best 50 QB hurries despite missing the first two games. Logged his first sack of 2014, bringing down Aaron Rodgers in Week Two. WILL 56 **Demario DAVIS** 3rd Season Received the Dennis Byrd Most Inspirational Award from his teammates in 2013. Recorded his first multi-sack performance, registering 2.0 sacks of Aaron Rodgers in Week Two. David HARRIS MIKE 52 8th Season Longest tenured defensive player, has led the team in tackles in all but one season (2008), producing a career-best 149 tackles last season. OLB 97 **Calvin PACE** 12th Season Posted a career-high 10.0 sacks in 2013. Since joining the Jets in 2008, has produced a team-best 41.5 sacks and 14 forced fumbles. Registered his 6th game with at least 2 sacks last week at SD and ranks second on the team with 3.5 this season. Dee MILLINER 2nd Season 27 Closed 2013 with Defensive Rookie of the Month honors. Tied for the team lead in INTs (3) and led the team in PDs (19). Returned to the starting lineup at SD and logged 2 passes defensed. СВ Antonio ALLEN 3rd Season Moved to corner during training camp and started in the season opening win for a passing defense that allowed 133 yards passing on 32 attempts. Started at safety in Week Five at SD. **Dawan LANDRY** 9th Season Logged the first Jets sack of the season. Ranks third on the team with 48 tackles. Calvin PRYOR 25 Rookie 2014 1st-round pick who earned first-team All-American honors after finishing his Louisville career with 7 INT, 218 tackles, 9 FF, 5 FR, 14 PD, and 2 sacks. **KEY RESERVES** LB 58 Jason BABIN 11th Season 2014 FA signing ranks 12th in sacks among active players since the start of the 2009 season (48.5). LB Nick BELLORE 54 4th Season Former undrafted FA has been the team leader in special teams tackles in each of his first 3 NFL seasons. СВ 30 Darrin WALLS 4th Season The 4th-year pro finished the preseason with an interception and team-leading 5 PDs. Earned starts in the first five weeks of 2014. СВ **Kvle WILSON** 20 5th Season Has seen action in all 70 games since joining the Jets in 2010.

#### PUNTER

4 Ryan QUIGLEY 2nd Season Established a new club record for net average (38.9) and registered the second-best average in team history in 2013. Ranks 2nd in the league with a 44.6 net punting average.

Ρ



### **2014 STATISTICAL SNAPSHOT**

Offense	Jets	Rank	Patriots	Rank
Total Yards per Game	303.3	30	349.2	17
Rush Yards per Game	121.2	12	110.0	18
Rush Yards per Attempt	4.5	10	3.7	25
Pass Yards per Game	182.2	32	239.2	15
Sacks	15	24t	13	19t
Sacks per Pass Play	6.6	22	5.7	16
Third Down Efficiency	37.6	24	38.2	22
Points per Game	16.0	30	26.7	11
Defense	Jets	Rank	Patriots	Rank
Total Yards per Game	327.2	6	319.5	5
Rush Yards per Game	92.2	8	111.0	14
Rush Yards per Attempt	3.5	6	4.2	18
Pass Yards per Game	235.0	15	208.5	4
Sacks	19	2t	15	7t
Sacks per Pass Play	8.4	3	7.1	8
Third Down Efficiency	46.7	24t	43.7	20
Points per Game	26.3	25	21.5	11

\*League Rankings thru 10/12

2014 STATISTICAL LEADERS							
Completion Percentage:	Smith	57.1	Brady	62.7			
Passing Yards:	Smith	1139	Brady	144			
Passer Rating:	Smith	69.7	Brady	95.1			
Rushing Yards:	lvory	325	Ridley	340			
Rushing Touchdowns:	lvory	2	Ridley	2			
Receptions:	Amaro	24	Edelman	40			
Yards Per Catch:	Salas	20.9	LaFell	18.8			
Yards from Scrimmage:	lvory	410	Edelman	454			
First Downs:	lvory	18	Edelman	23			
Tackles:	Harris	57	Mayo	53			
Sacks:	Wilkerson	4	Ninkovich	4			
Interceptions:	Adams	1	Seven Tied	1			
Forced Fumbles: Coples/Hai	rris/Richardson	1	Arrington	2			
Special Teams Tackles:	Sudfeld	7	Slater	9			
Punt Return Avg.:	Kerley	5.0	Edelman	8.1			
Kick Return Avg.:	W. Powell	25.5	McCourty	27.0			
Scoring/Non-Kicking:	Decker	18	Gronkowski	24			
Scoring:	Folk	36	Gostkowski	64			

## JETS VS. PATRIOTS HISTORY

52-54-1	Overall (Post	tseasor	י 1-2) /	28-25 Hor	ne (Postseaso	n 0	-1) / 24-29-	1 Away (	Postseason 1-	1)		(F	ormerly Bost	on P	atriots)
9/17/60	BOSTON	L	24-28	10/5/75	NEW ENGLAND	w	36-7	9/30/90	at New England	W	37-13	12/26/05	NEW ENGLAND	L	21-31
11/11/60	at Boston	L	21-38	12/7/75	at New England	w	30-28	12/23/90	NEW ENGLAND	W	42-7	9/17/06	NEW ENGLAND	L	17-24
9/09/61	at Boston	W	21-20	10/18/76	at New England	L	7-41	11/17/91	at New England	W	28-21	11/12/06	at New England	W	17-14
10/01/61	BOSTON	W	37-30	11/21/76	NEW ENGLAND	L	24-38	12/15/91	NEW ENGLAND	L	3-6	1/7/07	at New England	L	16-37
10/6/62	BOSTON	L	14-43	10/2/77	NEW ENGLAND	W	30-27	10/4/92	NEW ENGLAND	W	30-21		(AFC Wild Card P	layof	f)
11/30/62	at Boston	L	17-24	10/30/77	at New England	L	13-24	11/22/92	at New England	L	3-24	9/9/07	NEW ENGLAND	Ĺ	14-38
9/8/63	at Boston	L	14-38	10/21/78	at New England	L	21-55	9/26/93	NEW ENGLAND	W	45-7	12/16/07	at New England	L	10-20
10/5/63	BOSTON	W	31-24	11/19/78	NEW ENGLAND	L	17-19	11/28/93	at New England	W	6-0	9/14/08	NEW ENGLAND	L	10-19
9/27/64	at Boston	L	10-26	9/9/79	at New England	L	3-56	10/16/94	NEW ENGLAND	W	24-17	11/13/08	at New England	W	34-31 (OT)
10/31/64	BOSTON	W	35-14	12/9/79	NEW ENGLAND	W	27-26	12/4/94	at New England	L	13-24	9/20/09	NEW ENGLAND	W	16-9
11/14/65	at Boston	W	30-20	10/5/80	NEW ENGLAND	L	11-21	11/5/95	NEW ENGLAND	L	7-20	11/22/09	at New England	L	14-31
11/28/65	BOSTON	L	23-27	11/2/80	at New England	L	21-34	12/10/95	at New England	L	28-31	9/19/10	NEW ENGLAND	W	28-14
10/2/66	at Boston	Т	24-24	10/11/81	NEW ENGLAND	W	28-24	11/10/96	NEW ENGLAND	L	27-31	12/6/10	at New England	L	3-45
12/17/66	BOSTON	W	38-28	11/15/81	at New England	W	17-6	12/8/96	at New England	L	10-34	1/16/11	at New England	W	28-21
10/29/67	BOSTON	W	30-23	9/19/82	at New England	W	31-7	9/14/97	at New England	L	24-27 (OT)		(AFC Divisional P	layof	f)
11/19/67	at Boston	W	29-24	9/18/83	at New England	L	13-23	10/19/97	NEW ENGLAND	W	24-19	10/9/11	at New England	L	21-30
9/22/68	at Boston	W	47-31	11/27/83	NEW ENGLAND	W	26-3	10/19/98	at New England	W	24-14	11/13/11	NEW ENGLAND	L	16-37
	(at Birmingham,	AL)		9/30/84	NEW ENGLAND	L	21-28	12/27/98	NEW ENGLAND	W	31-10	10/21/12	at New England	L	26-29 (OT)
10/27/68	BOSTON	W	48-14	10/28/84	at New England	L	20-30	9/12/99	NEW ENGLAND	L	28-30	11/22/12	NEW ENGLAND	L	19-49
10/5/69	at Boston	W	23-14	10/20/85	at New England	L	13-20	11/15/99	at New England	W	24-17	09/17/13	at New England	L	10-13
10/26/69	BOSTON	W	23-17	11/24/85	NEW ENGLAND	W	16-13 (OT)	9/11/00	NEW ENGLAND	W	20-19	10/20/13	NEW ENGLAND	W	30-27 (OT)
9/27/70	at Boston	W	31-21	12/28/85	NEW ENGLAND	L	14-26	10/15/00	at New England	W	34-17				
11/22/70	BOSTON	W	17-3		(AFC Wild Card P	layo	ff)	9/23/01	at New England	W	10-3				
10/10/71	at New England	L	0-20	9/11/86	NEW ENGLAND	L	6-20	12/02/01	NEW ENGLAND	L	16-17				
12/12/71	NEW ENGLAND	W	13-6	10/12/86	at New England	W	31-24	9/15/02	NEW ENGLAND	L	7-44				
10/15/72	at New England	W	41-13	9/21/87	NEW ENGLAND	W	43-24	12/22/02	at New England	W	30-17				
10/29/72	NEW ENGLAND	W	34-10	12/13/87	at New England	L	20-42	9/21/03	at New England	L	16-23				
10/14/73	at New England	W	9-7	9/04/88	at New England	L	3-28	12/20/03	NEW ENGLAND	L	16-21				
11/11/73	NEW ENGLAND	W	33-13	11/13/88	NEW ENGLAND	L	13-14	10/24/04	at New England	L	7-13				
10/13/74	NEW ENGLAND	L	0-24	9/10/89	NEW ENGLAND	L	24-27	12/26/04	NEW ENGLAND	L	7-23				
11/17/74	at New England	W	21-16	11/5/89	at New England	W	27-26	12/4/05	at New England	L	3-16				

SINGLE-GAME RECORDS										
MOST RUSHING YARDS										
	Player Att	Yds	D	ate						
1	John Riggins 32	168	1	0/15/72						
2	John Riggins 20	152	1	2/7/75						
MOST RUSHING TOUCHDOWNS										
_	Player	TD	Date							
1.	Five Tied, Most Recently									
_	Curtis Martin	3	10/15/0	0						
	MOST	PASSING	YARDS							
	Player	Cmp/Att	Yds	Date						
1.	Ken O'Brien	22/29	386	11/5/89						
2.	Joe Namath	22/43	362	10/29/67						
	MOST TOU	JCHDOWN	N PASSE	S						
	Player	TD	Date							
1.	Three Tied, Most Recentl	у								
	Vinny Testaverde	4	12/27/9	8						
	MOST	T RECEPT	IONS							
	Player	Re	ec	Date						
1.	Bake Turner	11	L	10/31/64						
_	Art Powell	11		10/6/62						
	MOST R	ECEIVING	YARDS							
_	Player		Yds	Date						
1.	Keyshawn Johnson		194	11/23/97						
2.	Rob Moore		175	9/30/90						
MOST POINTS										
	Player	Pts	Date							
1.	Five Tied, Most Recently									
	Curtis Martin	18	10/15/0	0						

	MOST FIELD GOALS					
	Player		FG	Date		
1.	Four 7	Fied, Most Recent	ly			
_	Nick F	olk	4	11/22/1	2	
		LONGE	EST RUS	HING PLAY	,	
	Player		Yds	Date		
1.	Mark	Smolinski	56	9/8/63		
2.	Leon	Washington	49	12/16/0	7	
		LONG	EST PAS	SING PLAY		
	Player			Yds	Date	
1.	к. О'В	rien to W. Walke	r	88t	11/24/85	
2.	*C. Pe	ennington to J. Co	,	77t	1/7/07	
			THE LAST	TIME		
		100	-YARD I	RUSHER		
Ву	<b>Jets:</b> 104 (34 att. 0 TD), Chris Ivory, 10/20/13					
By	<b>NE:</b> 136 (27 att. 2 TD), BenJarvis Green-Ellis, 10/9/11					
	300-YARD PASSER					
By	Jets:	301 (26-36, 1 T	D, 1 INT),	Mark Sanche	z, 11/22/12	
By	<b>NE:</b> 323 (18-27, 3 TD, 0 INT), Tom Brady, 11/22/12					
		3-0R-	MORE 1	D PASSES		
By	Jets:	3 (21-30, 220,	0 INT), Ma	ark Sanchez, 9	/19/10	
•	NE:	323 (18-27, 3 T			• •	
100-YARD RECEIVING GAME						
Bv	Jets:	120 (7 rec. 0 Tl	D). Jerem	v Kerlev, 10/2	1/12	
•	NE:	114 (8 rec. 0 TI			•	
_			,,	- ,,	• -	
		KICKOFF RE	TURN F	OR TOUCHI	DOWN	
Ву	Jets:	92 yards, Leon	Washing	ton, 11/13/08		

**By NE:** 104 yards, Devin McCourty, 10/21/12 \*AFC Playoffs



## **COACHING CAPSULES**

#### REX RYAN

Head Coach Sixth Season with the Jets



- Entering his sixth season, trails only Weeb Ewbank (11) and Joe Walton (7) for most seasons as a Jets head coach.
- His 42 regular season wins rank as the third most in team history, behind Ewbank (71) and Walton (53). His .525 winning percentage stands as the second-best for a Jets head coach, trailing only the .595 winning percentage of Bill Parcells in his three seasons at the Jets helm.
- The Jets finished the season third in the NFL in rushing defense (1,412 yards allowed) while finishing first in opponents' per carry average (3.4), a season after allowing 2,138 yards and 4.3 yards per carry.

#### ANTHONY LYNN

Assistant Head Coach / Running Backs Sixth Season with the Jets



- In his first five years with the Jets, Lynn's runners gained 136.0 yards per game, the third best average in the NFL, trailing the Chiefs and Vikings by less than half-a-yard.
- In four of his five years, Lynn has guided a back to a career high in yards: Chris Ivory (833 in 2013), Shonn Greene (1,054 in 2011 and 1,062 in 2012) and Thomas Jones (1,402 in 2009).
- Last season, Lynn split time between two primary running backs, **Bilal Powell** and **Ivory**, who were separated by only six carries, the fewest carries separating the Jets top two runners since 1991 when Blair Thomas (189) and Brad Baxter (184) were separated by five.

Players w/ 1,000-yard Rushing Seasons under Lynn						
Player	Team	Year	Att	Yards	Avg.	TDs
Fred Taylor*	JAX	2003	345	1,572	4.6	6
Fred Taylor	JAX	2004	260	1,224	4.7	2
Julius Jones*	DAL	2006	267	1,084	4.1	4
Jamal Lewis	CLV	2007	298	1,304	4.4	9
Jamal Lewis	CLV	2008	279	1,002	3.6	4
Thomas Jones*	NYJ	2009	331	1,402	4.2	14
Shonn Greene	NYJ	2011	253	1,054	4.2	6
Shonn Greene*	NYJ	2012	276	1,063	3.9	8
*Represents play	er's single	-season c	areer hi	gh		

#### THOMAS MCGAUGHEY

Special Teams Coordinator First Season with the Jets



- Named the special teams coordinator on February 5, 2014, after serving the previous three seasons in the same position at LSU.
- Entering his eighth season in the NFL, he has served as a special teams coordinator or assistant special teams coach in both the NFL or with an FBS school since 2002, winning a Super Bowl in 2007 (NYG) and an SEC Championship in 2011 (LSU).
- In three seasons with LSU, McGaughey guided the Tigers' special teams to seven touchdowns, coaching future NFL Draft choices Odell Beckham, Jr., Morris Claiborne, Tyrann Mathieu and Patrick Peterson. Under his direction, Beckham, Jr. and Mathieu both earned All-America honors as returners, while Brad Wing received the recognition as a punter.

#### MARTY MORNHINWEG Offensive Coordinator Second Season with the Jets



- Broke camp with a rookie starting quarterback for the first time since 2002. Drafted in the second round in 2013, rookie quarterback **Geno Smith** started all 16 games for the Jets, the only rookie quarterback in team history to do so. He passed for 3,046 yards, making him the first quarterback in Jets history and 13th in NFL history to throw for more than 3,000 yards in his rookie season.
- The Jets fielded the NFL's sixth-ranked rushing offense, gaining 2,158 yards on the ground. Led by running backs Chris Ivory (team-leading 833 yards rushing) and Bilal Powell (697 yards), the pair combined for 1,530 yards, the most a duo of Jet runners has combined for since 2010.
- Over the last four games of the 2013 season, the Jets offense produced 25.3 points per game and 361.3 yards per game, while converting on 54.1% of their third down attempts (third best in the league). During that span, the ground game produced 165.5 yards per game (second most in the league), while all the numbers in the passing game improved from their season totals, including sacks allowed (five) and interceptions thrown (two), both of which were in the top five league-wide.

## **COACHING CAPSULES**



#### DENNIS THURMAN

Defensive Coordinator Sixth Season with the Jets



- Oversaw a transition on defense in 2013 as the club started seven new players. Despite that changeover, the group finished third in the league in rushing defense, allowing 88.3 yards per game and the fewest yards per carry, holding opponents to just 3.4 yards per rush.
- Among the players making contributions defensively last season were several players who entered 2013 with two years-or-less of NFL experience. Defensive linemen Damon Harrison, Sheldon Richardon, a 2013 first-round pick who earned Defensive Rookie of the Year honors, and Muhammad Wilkerson (career-best 10.5 sacks and second-team All-Pro recognition) joined linebackers Demario Davis, who posted his first 100-tackle season, and Quinton Coples, who made the transition from defensive lineman and registered a team-leading 50 quarterback hurries, were all key cogs in the front seven.
- Young players in the secondary included former 2012 seventh-round selection, **Antonio Allen**, who won the starting job in training camp and responded with a career season, and 2013 first-round selection, cornerback **Dee Milliner**, who finished his rookie season strong, capping it with Defensive Rookie of the Month honors.

#### LOUIE AGUIAR

Assistant Special Teams Second Season with the Jets

- In the 2013 season, primarily worked with the specialists, assisting both kicker Nick Folk and punter Ryan Quigley in their career years.
- Folk set career bests in both field goals made (33), finishing one short of Jim Turner's team record, and field goal percentage (91.7%), breaking Mike Nugent's 2006 team record. He also connected on three game-winning field goals, giving him eight as a Jet, tying Pat Leahy for most game-tying/winning field goals (last minute of the fourth quarter or overtime) in team history.
- After spending training camp with the team, Quigley was released on final cut downs before returning to the squad in Week Three following the release of Robert Malone. In 14 games, he established a new team mark for net punting average (38.9).

#### BOBBY APRIL III

Linebackers Second Season with the Jets



- Enters his second season with the Jets after being promoted to linebackers coach on January 18, 2014, replacing Brian VanGorder who departed to be the defensive coordinator at Notre Dame.
- In 2013, served as quality control coach assisting VanGorder with the linebackers. Last season, linebackers David Harris, Demario Davis and Calvin Pace, all set career numbers.
- Harris again led the team in tackles, posting a career-best 149. Davis stepped in as a starter at inside linebacker and registered the first 100-tackle effort of his young career. Pace, who returned to the team last offseason after his release, posted double-digit sacks, recording a career-best 10.0 on the season.

#### **MIKE DEVLIN** Offensive Line Ninth Season with the Jets



- Longest tenured Jets assistant, beginning his ninth year on the team's staff, and second consecutive season as the offensive line coach.
- The offensive line integrated two new starters last season for the first time since the 2008 campaign. Both guards were new as former Super Bowl winner **Willie Colon** took over at right guard and 2013 third-round selection **Brian Winters** took over at left guard. Despite the changes, the Jets finished 2013 sixth in the league in rushing, gaining 134.9 yards per game on the ground.
- The line put forth an impressive finish, helping lead the Jets to a 3-1 record over the final four games while allowing just five total sacks, tied for the third-fewest in the league over that span.



#### KARL DUNBAR

Defensive Line Third Season with the Jets



- The Jets finished 2013 ranked third in the league in rushing defense, holding opponents to 88.3 yards per game, over 40 yards less per contest than the 2012 season. The team allowed a league-low 3.4 yards per rush, the lowest average since the 2010 Steelers allowed 3.0 yards per rush.
- Has coached four of the ten best defensive lines against the run over the last ten years (per carry avg.).
- Defensive lineman **Muhammad Wilkerson** posted a teamleading and career-best 10.5 sacks, the most by a Jets defensive player since 2005. **Wilkerson** was named a second-team All-Pro by the *Associated Press* and a first alternate for the Pro Bowl in addition to being selected the Curtis Martin Team MVP by his teammates.
- Defensive tackle **Sheldon Richardson**, a 2013 first-round selection, earned Defensive Rookie of the Year honors by the *Associated Press*. **Richardson** registered 101 tackles, finishing fourth among all defensive linemen according to StatsPass. He recorded 3.5 sacks and 8.5 tackles for loss (also according to StatsPass), the most backfield stops of any rookie this season.



- In 2013, the tight ends combined for 63 receptions, 851 yards and six touchdowns.
- Oversaw a career season from tight end Jeff Cumberland who set personal bests in yards (398) and touchdown receptions (four) while finishing second on the team with 15.3 yards per catch.

**BON HELLER** Assistant Offensive Line Second Season with the Jets



- Teamed with Offensive Line Coach Mike Devlin to help an offensive line that saw two new starters for the first time since the 2008 campaign as the Jets finished 2013 sixth in the league in rushing, gaining 134.9 yards per game.
- Prior to joining the Jets, he served as the offensive line coach for the Omaha Nighthawks of the UFL. He had two seasons of NFL coaching experience as the Jaguars assistant offensive line coach (2010-11).



Wide Receivers Third Season with the Jets



- In 2013, the starting wide receivers dealt with injuries as Stephen Hill (four), Santonio Holmes (five) and Jeremy Kerley (four) each missed at least four games.
- Despite the injuries, **Kerley** again led the team in both receptions (43) and receiving yards (523).
- Helped in-season signing **David Nelson**, who joined the team in Week Five, finish second on the team in receptions (36) and third in receiving yards (423).
- In his first season with the Jets in 2012, Lal guided **Kerley** to his most productive season in which he led the team in receptions (56), receiving yards (827) and yards per catch (14.8). Lal also helped Holmes record 20 receptions in 3.5 games, putting him on pace for a 91-catch season before suffering a season-ending injury vs. San Francisco in Week Four.

#### DAVID LEE Quarterbacks Second Season with the Jets

- Directed rookie quarterback Geno Smith, who started all 16 games for the Jets, the only rookie quarterback in team history to do so. Smith passed for 3,046 yards, making him the first quarterback in Jets history and 13th in NFL history to throw for more than 3,000 yards in his rookie season.
- Aided Smith's rushing game, as the rookie ran for 366 yards, the second most in a single season by a Jets passer. His six rushing scores tied for the league lead amongst QBs and are tied for second most in a year by a Jets quarterback.
- Instrumental in the development of backup quarterback Matt
  Simms, who earned the second-string quarterback job a year after entering the league as an undrafted free agent. During the 2013 preseason, Simms finished with a 103.6 passer rating (second-best in the league) while passing for the thirdmost yards (478).

## **COACHING CAPSULES**




#### TIM MCDONALD

Defensive Backs Second Season with the Jets



- Aided in the development of first-round draft choice, cornerback **Dee Milliner**, who garnered Defensive Rookie of the Month honors after finishing December with 27 tackles, three interceptions and 13 passes defensed. Also coached safety **Antonio Allen**, who had a career season in 2013, starting nine-of-16 games and registering 69 tackles, one sack and an interception return for a touchdown.
- Inherited a secondary with one returning starter, cornerback Antonio Cromartie, who was selected to his second-consecutive Pro Bowl after tying for the team lead with three interceptions in 2013.
- Integrated veteran safety Ed Reed into the defense after he signed with the team in-season, helping reduce the passing touchdowns allowed to nine and the opponents' passer rating to 80.3, ranking in the top 10 league-wide over the final seven games in 2013.



- In his first season as assistant defensive backs coach, helped in the development of first-round draft choice, cornerback **Dee Milliner**, and second-year safety **Antonio Allen**.
- Milliner garnered Defensive Rookie of the Month honors after finishing December with 27 tackles, three interceptions and 13 passes defended. Allen appeared in all 16 games, making nine starts and finishing with 69 tackles, one sack, one interception and six passes defensed, the most of any Jets safety.
- Smith originally joined the Jets in 2007 as a quality control/ offense coach after seven seasons with the University of Massachusetts, where he was an assistant coach for three years. He coached the wide receivers his last two seasons at Massachusetts, working with future NFL Pro Bowler Victor Cruz. Smith joined the UMass staff in 2004 as the club's outside linebackers coach.

#### **TONY SPARANO, JR.** Offensive Assistant Third Season with the Jets



• Named offensive assistant on February 10, 2014, his third season with the team after initially joining the staff as a seasonal intern in 2012.

#### JEFF WEEKS

Defensive Assistant: Defensive Line/Linebackers Fifth Season with the Jets



- Last season, Weeks assisted defensive line coach Karl Dunbar and since-departed linebackers coach Brian VanGorder (Defensive Coordinator, Notre Dame) in career years for several defensive players. Defensive linemen **Muhammad Wilkerson** and **Damon Harrison** both registered career numbers, while first-round draft choice **Sheldon Richardson** garnered Defensive Rookie of the Year honors. Linebacker **Calvin Pace** registered a career-best 10.0 sacks, while second-year linebacker **Quinton Coples** made the transition from defensive end to outside linebacker last season and led the team with 50 quarterback hurries.
- In his second season (2010) on the Jets staff, Weeks worked under former assistant head coach/linebackers coach Bob Sutton with the specific task of tutoring the outside linebackers on their assignments and techniques.





#### **AREA CONNECTIONS**

Jets President Neil Glat received a J.D. from Harvard Law School.

Jets assistant defensive backs coach **Brian Smith** was a University of Massachusetts defensive back from 1997-2000 and served as a team captain earning All-Atlantic 10, All-New England and All-ECAC honors as a senior. He also coached linebackers (2004) and wide receivers (2005-06) at his alma mater.

NE Chairman and CEO **Robert Kraft** graduated from Columbia University in Manhattan, NY, and in 2012 was inducted into the school's athletic hall of fame.

NE running backs coach **Ivan Fears** coached receivers at Syracuse University from 1980-90.

NE safeties coach **Brian Flores** is a native of Brooklyn, NY, and he played running back and linebacker at Poly Prep.

NE defensive coordinator **Matt Patricia** coached at Syracuse University from 2001-03 as a graduate assistant.

NE coaching assistant **Steve Belichick** played lacrosse at Rutgers for four years and walked onto the football team as a long snapper.

Jets T **Breno Giacomini** is from Cambridge, MA, which is approximately 34 miles from Gillette Stadium in Foxborough, MA. As a senior at Malden High, he earned Greater Boston League all-star honors.

NE DL **Dominque Easley**'s hometown is Staten Island, NY, where he attended Curtis HS and was named the Most Valuable Player at the 2010 Under Armour All-American Game.

NE DB **Duron Harmon**, DB **Devin McCourty**, CB **Logan Ryan** and TE **Tim Wright** all played collegiately at Rutgers.

McCourty is from Montvale, NJ, which is about 21 miles from MetLife Stadium. He played high school football at Saint Joseph's and following his senior season played in the 2005 New York/New Jersey Governor's Bowl at Rutgers Stadium.

Ryan is a native of Voorhees, NJ, where he was a New Jersey All-State selection at both cornerback and quarterback for Eastern HS.

Wright grew up in Wall Township, NJ, which is approximately 59 miles from MetLife Stadium. He attended Wall HS where he was named first-team All-Shore by the *Star-Ledger*.

#### **COACHING CONNECTIONS**

Jets tight ends coach **Steve Hagen** was the offensive coordinator and quarterbacks coach at Fresno State in 2006 while NE assistant strength and conditioning coach **Moses Cabrera** was the assistant strength coach.

Hagen also coached alongside NE tight ends coach **Brian Daboll** from 2009-10 in CLV as a tight ends coach.

Jets defensive line coach **Karl Dunbar** coached with NE wide receivers coach **Chad O'Shea** for MIN from 2006-08.

#### **COLLEGE CONNECTIONS**

Jets WR Jeremy Kerley and NE OL Marcus Cannon played together at TCU from 2007-10.

NE TE Michael Hoomanawanui (2006-09) and S Tavon Wilson (2008-09) were teammates at Illinois with Jets TE Jeff Cumberland.

Jets CB **Dee Milliner** and NE LB **Dont'a Hightower** solidified the Alabama defense together from 2010-11 and helped the Crimson Tide win the 2012 BCS National Championship.

NE **S Don Jones** and Jets LB **Demario Davis** played together at Arkansas State for one season.

Jets G **Brian Winters** played alongside NE OL **Josh Kline** for his entire tenure at Kent State from 2009-13.

Jets LB **Ikemefuna Enemkpali** (2009-13) was teammates with NE P **Ryan Allen** for four seasons at Louisiana Tech.

#### **NFL CONNECTIONS**

Jets OL **Breno Giacomini** and NE CB **Brandon Brower** played in SEA together from the 2011-13 seasons.

Jets QB **Michael Vick** and NE S **Patrick Chung** both helped PHI to an NFC East Division title in 2013.

Jets WR **Chris Owusu** played with NE TE **Tim Wright**, as well as NE CB **Darrelle Revis** in TB for the 2013 season.

Jets WR Eric Decker was in DEN with NE DT Sealver Siliga in 2012.

Jets WR **David Nelson** spent two seasons (2011-12) in BUF with NE LB **Chris White**.

#### FORMER JETS

NE head coach **Bill Belichick** was a Jets assistant head coach/secondary from 1997-99. In 1998, he was part of a team that under Bill Parcells won a franchise-best 12-4 record, its first division title, and trip to the AFC Championship Game.

NE tight ends coach **Brian Daboll** was the Jets quarterbacks coach from 2007-08 and helped Brett Favre earn Pro Bowl recognition.

NE offensive line coach **Dave DeGuglielmo** was the Jets offensive line coach in 2012.

NE CB **Darrelle Revis** was the Jets first-round draft pick in 2007 and spent six seasons with the team. During his time with the Jets, he was a four time Pro-Bowler, as well as earning *Associated Press* All-Pro First-Team honors.

#### FORMER PATRIOTS

Jets CB **Phillip Adams** signed with NE in the middle of the 2011 season (9/21) and totaled eight tackles, one interception and one quarterback hit in six games.

Jets WR **Greg Salas** played in NE in 2012 and saw action in one game.

Jets TE **Zach Sudfeld** entered the NFL as an undrafted free agent with NE in 2013 and appeared in three games at the beginning of the season before being claimed by the Jets (10/04/13).



### Antonio ALLEN

Defensive Back

6-1 • 210 • 3rd Year Third Season w/ Jets



#### **PRO CAREER**

- Moved to cornerback in his third season after playing 24 games and making 11 starts at safety in his first two.
- Played in all 16 games for the first time in his career in 2013, earning nine starts at safety in his second season.
- Responsible for a number of impact plays in 2013 registering two blocked punts, two touchdowns (one on an interception return and the other after a blocked punt) and an interception while registering 69 tackles and six passes defensed.
- Earned a spot on the 53-man roster as a rookie in 2012 after brief stints on the practice squad and registered a sack and a fumble recovery on special teams while playing in seven games with one start.

#### **2014 SEASON HIGHLIGHTS**

(9/22 vs. CHI)...Posted 10 tackles (nine solo), the second highest total on the team, and two passes defensed which led the team.

(9/14 at GB)...Added three tackles (two solo) and two passes defensed.

**(9/7 vs. OAK)**...Recorded six tackles (five solo) and one pass defensed in his first career start at cornerback.

### **Jason BABIN**

Linebacker 6-3 • 267 • 11th Year First Season w/ Jets

#### **PRO CAREER**

- Earned two Pro Bowl appearances and started 90-of-130 games, recording 62.5 career sacks, 436 tackles, 14 forced fumbles and three fumble recoveries during his 10 NFL seasons prior to joining the Jets...Registered a career-best 18 sacks in 2011, the third-most in the league that season.
- Finished with at least seven sacks in each of the last four seasons and has 14 career multi-sack games, including three games with at least three sacks.

#### 2014 SEASON HIGHLIGHTS

(9/7 vs. OAK)...In the fourth quarter, sacked QB Derek Carr for a loss of seven yards, his fifth-consecutive sack in season openers.

#### PASS RUSH PRODUCTION

His 63.5 career sacks are the most of any active Jet defender since future Hall-of-Fame DE/LB Jason Taylor, who spent 2010 with the club. He also ranks tied for sixth in sacks among active players between 2010-14 (46.0).



### Nick BELLORE

Linebacker

6-1 • 250 • 4th Year

Fourth Season w/ Jets



#### **PRO CAREER**

• The only player to make the 2011 opening day roster as an undrafted free agent...Key special teams contributor who has led the team in special teams tackles in each of his three first seasons with the Jets.

#### **2014 SEASON HIGHLIGHTS**

(9/14 at GB)...Totaled two special teams tackles.

#### FROM THE BEGINNING

BELLORE'S SPECIAL TEAMS TACKLES TOTALS					
Year	GP	ST Tackles	Rank on Team		
2014	6	4	t-3rd		
2013	16	27	1st		
2012	16	17	1st		
2011	16	31	1st		
TOTALS	54	79			

### **Quinton COPLES**

Linebacker 6-6 • 290 • 3rd Year Third Season w/ Jets



#### **PRO CAREER**

- Has registered 86 quarterback hurries and 11 sacks while earning playing time at DE, DT and OLB in 35 career games.
- In 2013, started 13-of-14 games after missing the first two contests due to an ankle injury suffered in the preseason...
  Led the team with 50 quarterback hurries and ranked third with 4.5 sacks and 10 tackles for loss.
- Appeared in all 16 games of his rookie season and registered 26 tackles, 5.5 sacks, two passes defensed and one forced fumble. His 5.5 sacks were the most by a Jets rookie since former first-round DE Shaun Ellis registered 8.5 in 2000.

#### **2014 SEASON HIGHLIGHTS**

**(9/14 at GB)**...Registered his first sack of the season and 11th of his career, dropping Aaron Rodgers for a four-yard loss.

**(9/7 vs. OAK)**...Forced the first fumble by a Jets defender in 2014 and recorded a tackle for loss and two quarterback hurries.



### **Demario DAVIS**

Linebacker

6-2 • 239 • 3rd Year

Third Season w/ Jets



#### **PRO CAREER**

- In 2014, has notched two sacks, which is also a personal single-season career high, and is second on the team in tackles (53).
- Recognized by his teammates as the club's most inspirational player for the 2013 season when they voted him the Dennis Byrd Award winner.
- Started every game in his second NFL season and finished second on the team in tackles when he registered a career best 120.

### **2014 SEASON HIGHLIGHTS**

(10/5 at SD)...Tallied 10 tackles.

(9/28 vs. DET)...Finished with nine total tackles, including two tackles for loss.

**(9/22 vs. CHI)**...Led the team with 12 total tackles, and also recorded a half sack for a loss of 4.0 yards, recovered a fumble and broke up a pass.

**(9/14 at GB)**...Recorded his first-career multi-sack performance, finishing with two sacks for a loss of 22 yards...Also, totaled seven tackles, including two for a loss, three quarterback hits and one quarterback hurry.

### David HARRIS



#### **PRO CAREER**

- Voted by teammates as the Curtis Martin Team Most Valuable Player in 2010 and Dennis Byrd Award recipient, as the club's most inspirational player, in 2012.
- Currently sits fifth on the franchise's tackle list (926) after he finished the 2013 season with a career-high 149 stops and leading the team with 57 tackles in 2014.
- Has led the club in tackles in six of his seven seasons, failing to post more than 100 tackles in just the 2008 campaign due to missing five games.

#### **2014 SEASON HIGHLIGHTS**

(10/5 at SD)...Totaled 14 tackles, the most by a Jet in a single game this season.

(9/22 vs. CHI)...Forced a turnover after registering a strip-sack in the second quarter, dropping Jay Cutler for a loss of 10 yards...It was his first sack of 2014.

(9/14 at GB)...Finished with 10 total tackles, which led the team.

(9/7 vs. OAK)...Led the team with eight tackles and registered one tackle for loss and one quarterback hit.

#### **MORE THAN TACKLES**

Since 2009, Harris has the second-most sacks (19.5) of any inside linebacker in the NFL.

Player	Team	Sacks	
Lawrence Timmons	PIT	21.0	
David Harris	NYJ	19.5	
Daryl Washington	ARZ	18.0	
D.J. Williams	CHI	16.0	
Kevin Burnett	OAK	16.0	



### **Damon HARRISON**

**Defensive Tackle** 6-4 • 350 • 3rd Year Third Season w/ Jets



#### **PRO CAREER**

One year after earning a roster spot as an undrafted FA out of William Penn, Harrison won the starting job at NT and started all 16 games for the NFL's third-ranked rushing defense, registering 80 tackles, a sack and a pass defensed from his NT position.

#### **2014 SEASON HIGHLIGHTS**

(9/28 vs. DET)...Registered six tackles.

(9/14 at GB)...Tied a career single-game high with seven tackles.

## **Dawan LANDRY** Safetv 6-1 • 212 • 9th Year Second Season w/ Jets

#### **PRO CAREER**

- In eight NFL seasons, Landry started 118-of-120 games and has recorded 811 tackles, 13 interceptions, 8.0 sacks and three forced fumbles.
- Earned Baltimore's 2009 Ed Block Courage Award after returning to the starting lineup following a spinal cord concussion suffered in 2008.

#### 2014 SEASON HIGHLIGHTS

(10/12 vs. DEN)...Finished with a team-high 13 tackles.

(9/7 vs. OAK)...Posted five tackles (three solo), one QB hit and one sack of QB Derek Carr.

### **Dee MILLINER**

Cornerback



#### **PRO CAREER**

- Named Defensive Rookie of the Month for December after totaling 31 tackles, 15 passes defensed and three interceptions in five games.
- Earned AFC Defensive Player of the Week recognition for his two-interception performance at MIA (12/29) in his rookie season finale.
- Finished his rookie season with a team-high 19 passes defensed, while also tying for the team lead with three interceptions...Ranked second among all rookie corners with a burn percentage of 46.0. (stats according to StatsPass).

#### **2014 SEASON HIGHLIGHTS**

(10/5 at SD)...Returned to the lineup after suffering an ankle injury and recorded four tackles and two passes defensed.

(9/14 at GB)...Recorded four solo tackles in his first game back from an ankle injury.



### **Calvin PACE**

Linebacker

6-4 • 265 • 12th Year

Seventh Season w/ Jets



#### **PRO CAREER**

- Through Week Six of 2014, is second on the team in sacks (3.5).
- Has led the team in sacks (41.5) and forced fumbles (13) since joining the Jets as an unrestricted free agent in 2008...Finished in the top three on the team in sacks in five of his six seasons as a Jet.
- Set a career high with 10 sacks in his 11th season (2013)... He and **DL Muhammad Wilkerson** became the first Jets duo to record double-digit sacks in the same season since Joe Klecko (20.5) and Mark Gastineau (20) accomplished the feat in 1981...It also marked only the third time since 1971 that two Jets logged double-digit sacks in the same season...With the sack becoming an NFL statistic in 1982, Pace and Wilkerson officially stand as the only duo in team history to record double-digits sacks in the same season.
- In 2008, his first season with the Jets, set career single-season highs for forced fumbles (5) and fumble recoveries (4) which exceeded his career totals entering the season.

#### **2014 SEASON HIGHLIGHTS**

**(10/5 at SD)**...Notched two sacks, taking down Philip Rivers for losses of four and five yards...Also had six tackles, including two for a loss.

(9/14 at GB)...Tallied his first sack of 2014 and had five tackles, including one for a loss and one quarterback hit.

(9/7 vs. OAK)...Totaled five tackles, including one tackle for loss.

### **Calvin PRYOR**

Safety 5-11 • 207 • Rookie First Season w/ Jets

#### **PRO CAREER**

• The Jets first-round draft pick has started in five games, recording 27 tackles and two passes defensed.

#### **2014 SEASON HIGHLIGHTS**

(9/28 vs. DET)...Posted the first half-sack of his career, combining with DL Muhammad Wilkerson to bring down Matthew Stafford.

(9/7 vs. OAK)...Registered his first career start at safety, posting three tackles (two solo) and two passes defensed.



#### **PRO CAREER**

- Registered season career-highs in games played (16), starts (3), tackles (24) and passes defensed (6) in his first full season (2013) with the Jets.
- Has appeared in 33 career games, recording 43 career tackles, one interception and 16 passes defensed.

### **2014 SEASON HIGHLIGHTS**

(9/7 vs. OAK)...Recorded his first start of the season posting three tackles (two solo).



### Sheldon RICHARDSON

Defensive Tackle



6-3 • 294 • 2nd Year Second Season w/ Jets

#### **PRO CAREER**

- Named Defensive Rookie of the Year after starting 15-of-16 games, amassing 101 tackles, 3.5 sacks, one forced fumble, one pass defensed and two rushing touchdowns.
- Tied with DL William "The Refrigerator" Perry for the most rushing touchdowns in a season and career by a defensive lineman with two...Became the first defensive player in team history to score two offensive touchdowns in the same season.
- Recognized as Defensive Rookie of the Month for November of 2013, after totaling 23 tackles, including four for a loss, a half-sack and seven quarterback hurries in three contests.

#### **2014 SEASON HIGHLIGHTS**

(10/12 vs. DEN)...Made seven tackles, including one for a loss, and forced his first fumble of the season.

**(10/5 at SD)**...Had a sack for the third-straight game...Added six tackles and two quarterback hurries.

(9/28 vs. DET)...Recorded a sack for the second straight game and made six tackles.

**(9/22 vs. CHI)**...Registered first sack of the season, a six-yard loss... Added one pass defensed and two quarterback hurries.

**(9/14 at GB)**...Recovered first fumble of his career on the first play of the game...Added four tackles and four quarterback hurries.

### Muhammad WILKERSON

Defensive Line 6-4 • 315 • 4th Year Fourth Season w/ Jets



- In 2013, was voted the Curtis Martin Team MVP by his teammates after starting all 16 games and setting a new careerhigh with a team-leading 10.5 sacks...Also set a new career high in tackles (91) and notched two passes defensed, one forced fumble and his first-career interception.
- His 10.5 sacks were the most by a Jets defender since 2005, when DE John Abraham recorded 10.5 sacks. Along with LB Calvin Pace, the pair became the first Jets duo to record double-digit sacks in the same season since Joe Klecko (20.5) and Mark Gastineau (20) accomplished the feat in 1981. It also marked only the third time since 1971 that two Jets logged double-digit sacks in the same season.
- Became the first player to record a safety on his first sack in the NFL since LB Jameel McClain accomplished the feat for a then Ryan-led BLT defense vs. OAK (10/26/08).

#### 2014 SEASON HIGHLIGHTS

**(10/12 vs. DEN)**...Brought his season sack total to 4.0 after a nineyard sack of QB Peyton Manning...Added eight tackles and two quarterback hurries.

(10/5 at SD)...Had 10 tackles, three tackles for loss and one quarterback hurry.

**(9/28 vs. DET)...**Recorded 1.5 sacks for the second-consecutive game and made nine tackles, one tackle for loss and two quarterback hurries.

**(9/22 vs. CHI)**...Registered 1.5 sacks for a loss of eight yards. Added five tackles, two tackles for loss and three quarterback hurries.

**(9/7 vs. OAK)**...Recorded two tackles and two passes defensed, tying a career high.



### **Jace AMARO**

Tight End

6-5 • 265 • Rookie

First Season w/ Jets



#### **PRO CAREER**

- Selected by the Jets with the 17th pick in the second round (49th overall) of the 2014 NFL Draft.
- Leads all rookie tight ends in receptions (24) and yards (212) after setting new single game career highs on back-to-back weeks

### 2014 SEASON HIGHLIGHTS

(10/12 vs DEN)... Caught his first-career touchdown on an twoyard pass from QB Geno Smith ... Set new career highs in receptions (10), as well as yards (68)...His 10 receptions were the most by a Jets tight end since 1994.

(9/28 vs. DET)... Set new career highs in receptions (5) and yards (58).

(9/22 vs. CHI)...Registered a then career-best three receptions for 54 yards, including a long of 43 yards.

(9/7 vs. OAK)...Caught two passes on three targets and totaled four yards in his first NFL game...Made his first reception of his career in the second quarter.

### Willie COLON

Guard



#### **PRO CAREER**

- Has started all 84 games he has played in his career, including all 16 games with the Jets in 2013.
- In 2008, started every game at right tackle on PIT Super Bowl XLIII-winning team.

#### 2014 SEASON HIGHLIGHTS

(9/22 vs. CHI) ... Provided protection for QB Geno Smith to complete 26-of-43 passes for 316 yards with one touchdown.

(9/14 at GB)...Part of an offensive line that helped register 146 rushing yards (3.9 avg.) with two rushing touchdowns.

(9/7 vs. OAK)...Helped Jets offense register 212 rushing yards and a touchdown on 34 carries (6.2 avg.).



#### **PRO CAREER**

- Has caught 55 passes for 757 yards and seven touchdowns in his two seasons since returning from an achilles injury that forced him to miss 13 games in 2011...Led team with four touchdown receptions in 2013.
- Earned the 2012 Ed Block Courage Award for his perseverance and dedication recovering from a season-ending Achilles injury suffered in Week Three in 2011.

#### 2014 SEASON HIGHLIGHTS

(9/7 vs. OAK)...Grabbed four balls and totaled 50 yards receiving...Had a long of 26 yards, the longest passing play of the game for the Jets.



### **Eric DECKER**

Wide Receiver 6-3 • 214 • 5th Year First Season w/ Jets



### **PRO CAREER**

Joins Dez Bryant, A.J. Green, Brandon Marshall and Demaryius Thomas as the only five players to record 80+ receptions, 1,000+ yards and 10+ touchdowns in each of the last two seasons, despite averaging 61 fewer targets than the rest.

### **2014 SEASON HIGHLIGHTS**

(10/12 vs. DEN)...Caught six passes against his old team, including a two-yard touchdown catch from QB Geno Smith.

**(9/28 vs. DET)**...Caught four passes for 48 yards including an 11yard touchdown on third down to cap an 11-play, 74-yard drive.

(9/14 at GB)...Caught his first touchdown as a member of the Jets on a 29-yard pass from Smith.

**(9/7 vs. OAK)**...In his first game with the Jets he was targeted a team high six times and made five receptions. His 74 receiving yards were the most in the game for either team.

#### ROLLING IN THE RED ZONE

In the red zone, his 18 touchdowns are tied for the most in the last two seasons.

#### TOP RED ZONE RECEIVERS (2012-13):

•	•	
Player	Rec	TD
Eric Decker	29	18
Jimmy Graham	24	18
Brandon Marshall	25	17
Tony Gonzalez	27	15
Dez Bryant	22	14
Wes Welker	30	14

### **D'Brickashaw FERGUSON**

Tackle 6-6 • 310 • 9th



### 6-6 • 310 • 9th Year Ninth Season w/ Jets

#### **PRO CAREER**

- Three-time Pro Bowl selection (2009-11) that has started every game (141 including postseason) since being selected fourth overall in the 2006 NFL Draft...His 134 consecutive games started are the most of any current NFL offensive lineman.
- For the fifth-consecutive season, and seventh time in his eight-year career, did not miss a single snap...Has missed just one snap total in his career.
- Along with fellow 2006 first-round selection, Nick Mangold, became the only two players who entered the league together to start their team's first 75 regular-season games on the same offensive line since 1970...The pair went on to start 82 consecutive games...The duo was also the first pair of offensive linemen selected by the same team in the first round since Dennis Harrah and Doug France were selected by the Los Angeles Rams in 1975.
- Selected to the All-Rookie Team in 2006 as voted by Pro Football Weekly and the Pro Football Writers' Association.
- The first left tackle to start every game of his rookie season for the Jets since Chris Ward, also a first-round draft pick, in 1978.

#### **2014 SEASON HIGHLIGHTS**

(9/22 vs. CHI)...Provided protection for QB Geno Smith to complete 26-of-43 passes for 316 yards with one touchdown.

**(9/14 at GB)**...Part of an offensive line that helped register 146 rushing yards (3.9 avg.) and two rushing touchdowns.

**(9/7 vs. OAK)**...Helped block for 212 rushing yards and a touchdown on 34 carries (6.2 avg.) by the Jets ground attack.



### **Breno GIACOMINI**

Tackle

6-7 • 318 • 7th Year

First Season w/ Jets



#### **PRO CAREER**

- Originally drafted by the Green Bay Packers in the fifth round (150th overall) in the 2008 NFL Draft.
- Started all 16 games for first time in career in 2012, helping Marshawn Lynch to an All-Pro and Pro Bowl season with career highs in yards (1,590), avg. (5.0) and carries (315).
- Has seen action in 47 games (39 starts) and five starts in postseason contests including the Super Bowl XLVIII win vs. DEN.

#### **2014 SEASON HIGHLIGHTS**

**(9/22 vs. CHI)**...Part of an offensive line that helped protect for QB **Geno Smith** to complete 26-of-43 passes for 316 yards with one touchdown

(9/14 at GB)...Started at right tackle and helped register 146 rushing yards (3.9 avg.) with two rushing touchdowns.

**(9/7 vs. OAK)**...Helped block for 212 rushing yards and a touchdown on 34 carries (6.2 avg.) by the Jets ground attack.

### **Chris IVORY**

Running Back 6-0 • 222 • 5th Year Second Season w/ Jets



#### **PRO CAREER**

- Joined the Jets in a draft day trade (04/26/13) after he signed his restricted free agent tender with NO...In his first season as a Jet in 2013, set career highs in games played (15), starts (7), rushing yards (833), rushing attempts (182) and longest rush (69).
- In 2013, led all NFL running backs with at least 175 carries in average yards after contact, gaining 2.7 yards after the first hit...Also tied for sixth amongst all runners with carries of 20+ yards last season.
- Entered the NFL as an undrafted free agent with NO in 2010 and played in 12 games (four starts)...In his rookie season, Ivory averaged 5.2 yards on 137 carries (716 yards) and tallied five touchdowns for a Saints team that finished 11-5 and earned a playoff birth.

#### **2014 SEASON HIGHLIGHTS**

(9/28 vs. DET)...Gained 84 yards on 17 carries (4.9 avg.) and added two catches for 16 yards (8.0 avg.).

(9/22 vs. CHI)...Set career-highs with four receptions and 52 receiving yards...Added 44 rushing yards on 10 carries.

**(9/14 at GB)**...Scored his second touchdown of the season on a six-yard plunge into the end zone...Finished with 13 carries for 43 yards (3.3 avg.) on the day.

**(9/7 vs. OAK)**...Gained 102 yards on 10 carries (10.2 avg.), including a career-long 71-yard touchdown in the fourth quarter...Ivory's team are now 6-0 when he rushes for 100 yards.



### **Chris JOHNSON**

Running Back 5-11 • 196 • 7th Year First Season w/ Jets



#### **PRO CAREER**

- After rushing for 1,077 yards in 2013, Johnson became the sixth player in NFL history to reach the 1,000-yard mark in each of his first six seasons, joining Barry Sanders (1989-98), Corey Dillon (1997-02), Curtis Martin (1995-04), Eric Dickerson (1983-1989), and LaDainian Tomlinson (2001-08).
- Has run for an NFL record six touchdowns of at least 80 yards in his career.
- In 2009, rushed for a league-high 2,006 rushing yards, now the sixth-highest single-season total in NFL history. He to-taled 358 carries and 14 rushing touchdowns on the year...ls one of only seven players in NFL history to surpass the 2,000-yard mark on the ground in a single season.
- Since entering the league in 2008, ranks second among all NFL players with 8,132 rushing yards, 1,783 rushes, 10,175 scrimmage yards and 202 runs of 10-or-more yards. Johnson also ranks fourth with 51 rushing touchdowns and 60 total touchdowns.
- Among running backs, is tied for fourth in the league with 280 receptions and ranks eighth with 2,043 receiving yards since joining the NFL in 2008.
- His 94-yard touchdown run against the Jets in 2012 is tied for the 10th-longest run in NFL history.

#### **2014 SEASON HIGHLIGHTS**

(9/28 vs. DET)...Ran for a 35-yard touchdown, his first rushing score of the season, as part of his 44 yards on six carries (7.3 avg.).

**(9/7 vs. OAK)**...Made start, totaling 68 yards on 13 carries (5.2 avg.) and 23 yards on five receptions (4.6 avg.) and one receiving touchdown...With his 68 yards on the ground, Johnson became the 47th player in history to eclipse the 8,000 career rushing yards mark.

### Jeremy KERLEY

Wide Receiver 5-9 • 188 • 4th Year Fourth Season w/ Jets



#### **PRO CAREER**

- Led the team in both receptions (43) and receiving yards (523) for the second consecutive season...It marked the first time a Jets receiver has led the club in both categories in consecutive years since Jerricho Cotchery did it in 2008 and 2009.
- In 2012, established career highs as he led the team in both receptions (56) and receiving yards (739), the first WR since Cotchery in 2009 to do so.
- Became just the seventh player and only the third rookie in franchise history to record a rushing attempt, passing attempt, reception, punt return and kickoff return in the same season.
- Finished his rookie season (2011) averaging 10.9 yards a punt return, good for fourth in the AFC. It was the highest punt return average by a Jets rookie since RB Leon Johnson averaged 12.1 a return in 1997...Only two rookies in team history have ever averaged per return, Bruce Harper (12.5) in 1977 and Johnson (12.1) in 1997.
- Recorded the second-longest punt return for a touchdown in Jets history when he returned a punt 68 yards (vs. BUF, 09/09/12) and the first punt return for a touchdown for the Jets since 2002.

#### 2014 SEASON HIGHLIGHTS

(9/22 vs. CHI)...Registered his first touchdown of the season when he hauled in a 19-yard pass and finished with a team-high seven receptions for 81 yards.

**(9/14 at GB)**...Recorded the longest rush of his career when he took an option pitch from QB Geno Smith 37 yards to convert on third down.

(9/7 vs. OAK)...Caught all five passes (tied for the team high) he was targeted with for a total of 38 yards.



### Nick MANGOLD

Center 6-4 • 307 • 9th Year Ninth Season w/ Jets



#### **PRO CAREER**

- Earned four-consecutive Pro Bowl appearances from 2008-11 and garnered Associated Press All-Pro honors for his play in three-consecutive seasons from 2009-11.
- Missed the only two games of his NFL career in 2011 with an injury, appearing in 132 of a possible 134 games since being drafted in 2006.
- He and left tackle D'Brickashaw Ferguson are the only two players who entered the league together to start their team's first 75 regular-season games on the same offensive line since 1970...Since being selected in the first round of the 2006 NFL Draft, he and Ferguson started 82 consecutive games together before Mangold missed his first NFL game in Week Three at OAK (9/25)...The duo was also the first pair of offensive linemen selected by the same team in the first round since Dennis Harrah and Doug France were signed by the Los Angeles Rams in 1975.
- Selected to the All-Rookie Team in 2006 as voted by Pro Football Weekly and the Pro Football Writers' Association, also mentioned as an AFC Offensive Rookie of the Year candidate by several publications and analysts after becoming the first center in team history to start every game his rookie season.

### 2014 SEASON HIGHLIGHTS

(9/22 vs. CHI)...Protected for QB Geno Smith who completed 26of-43 passes for 316 yards with one touchdown.

**(9/14 at GB)**...Part of an offensive line that helped clear the way for 146 rushing yards (3.9 avg.) with two rushing touchdowns.

**(9/7 vs. OAK)**...Helped block for 212 rushing yards and a touch-down on 34 carries (6.2 avg.) by the Jets ground attack.

### David NELSON



#### **PRO CAREER**

Signed with the Jets last season (10/01/13), after spending the preseason with CLV...Saw action in 12 games, making starts in five and finished tied for second on the team in receptions (36) and third in receiving yards (423).

#### 2014 SEASON HIGHLIGHTS

(9/7 vs. OAK)...Started the first game of the season catching one pass for 17 yards.



#### **PRO CAREER**

- In 2013, established career bests in games played (16), starts (11), rushing yards (697), carries (176), long-rush (39), receiving yards (272), receptions (36), long-reception (36) and completed first-career pass attempt for 30 yards...His 36 receptions ranked second on the team.
- Teamed with RB Chris Ivory to spearhead a Jets rushing attack that gained 134.9 yards per game, the sixth-best total in the league...Both backs established career bests in 2013, while accounting for four 100-yard contests...He (176) and Ivory (182) were separated by only six carries, the fewest carries separating the Jets top two runners since 1991 when Blair Thomas (189) and Brad Baxter (184) were separated by five.



### Geno SMITH

Quarterback 6-3 • 221 • 2nd Year Second Season w/ Jets



#### **PRO CAREER**

- Finished his first NFL season with 3,046 passing yards, making him the 13th rookie quarterback in NFL history to throw for more than 3,000 yards...The total also places him fourth among rookies drafted in the second round or later in passing yards their rookie season.
- Over the last quarter of the season, led the Green & White to a 3-1 record, finishing with an 83.6 passer rating...During the last four weeks, scored three touchdowns on the ground, matching his rushing touchdown total of the first 12 games combined...His six rushing scores tied him with Cam Newton of CAR for the most rushing touchdowns by a quarterback in the NFL last season...Also during the 3-1 stretch, threw four touchdown passes with only two interceptions and did not fumble.
- After leading the Jets to a 30-27 victory vs. NE (10/20), Smith became the only quarterback since the 1970 merger to record four game-winning drives in the fourth quarter or overtime in his first seven career games.
- Became the first rookie in the Super Bowl era to go on the road and have a game in which he completed at least 80 percent of his passes, threw for at least three touchdowns and had no interceptions when the Jets earned a 30-28 victory at Atlanta (10/07)...He is the third quarterback in Jets history to complete 80 percent of his throws with at least three touchdown passes, joining Ken O'Brien (1986 against the Seahawks) and Chad Pennington (2002 against the Lions).
- Directed the first Jets offense to register a 100-yard rusher (Bilal Powell 27-149), two 100-yard receivers (Stephen HIII 3-108-1 & Santonio Holmes 5-154-1) and a 300-yard passer when he completed 16-of-26 passes for 331 yards, two touchdowns and two interceptions in his third professional game (vs. BUF, 9/22).
- His 366 rushing yards as a rookie is the second most in a single season by a Jets passer, while his six rushing scores are tied for second most in a year by a New York quarterback.

#### 2014 SEASON HIGHLIGHTS

(9/22 vs. CHI)...Set new career highs in completions (26) and pass attempts (43) and finished with 316 passing yards, the second 300-yard passing performance of his career...Also, threw one touchdown and two interceptions and rushed for 20 yards on the ground.

(9/14 at GB)...Recorded one passing and one rushing touchdown, the fifth time in his career he's had both a touchdown through the air and on the ground in the same game...Finished 16-of-32 for 176 yards, one touchdown and one interception and ran for 26 yards on seven carries and scored his first rushing touch-down of 2014...His rushing touchdown from one-yard out on the team's first drive marked the first time since 2003 that the Jets have scored on their opening possession in the first two games of the season...Led the Jets to touchdown drives on the team's first three possessions, the first Jets team to score on their three opening possessions since 1970.

(9/7 vs. OAK)...Improved to 2-0 in opening day games in his NFL career and completed 23-of-28 of his pass attempts for 221 yards, one touchdown and one interception...Finished with an 82.1 completion percentage, the highest of his career and only the third time in club history that a Jets quarterback completed more than 82% of his passes on at least 25 attempts...Completed 11 consecutive pass attempts, the longest such streak of his career, including a perfect eight-for-eight in the second half...The eight-straight completions matched Neil O'Donnell at SEA (08/31/97) and Chad Pennington vs. TEN (12/01/03) for the most second half completions without an incompletion in team history.



### **Michael VICK**

Quarterback

6-0 • 215 • 14th Year First Season w/ Jets



#### **PRO CAREER**

- Enters the 2014 season as the NFL's all-time leader in rushing yards by a quarterback (5,857), and is the only player in league history to eclipse 20,000 passing yards and 5,000 rushing yards.
- In 11 NFL seasons, has passed for 21,489 yards, scoring 164 total touchdowns (128 passing, 36 rushing) and averaged 7.1 yards per rush (827 attempts).
- Four-time Pro Bowler (2002, 2004, 2005, 2010) and No. 1 overall selection in the 2001 NFL Draft, holds quarterback rushing records for yards in a single game (173), yards in a playoff game (119 on 01/15/04 vs. SL), yards in a season (1,039 in 2006), highest yards per carry average in a season (8.45 in 2006), and most 100-yard rushing games (11).
- In 2010 in PHI, started 12 games and joined Steve Young as the only two quarterbacks to throw for 3,000 yards (3,018), rush for 500 yards (676), and accrue a 100.0 passer rating (100.2) in a season...Also that season, became the first player in history to throw for 3,000 yards, 20 touchdown passes (21), and rush for 5,000 yards and seven touchdowns (7) in a single season.

### **2014 SEASON HIGHLIGHTS**

(10/5 at SD)...Entered the game at the start of the second half and completed his first pass as a Jet, a seven-yard pass to TE Jace Amaro...Finished eight-of-19 for 47 passing yards and rushed twice for 14 yards.



Guard



#### **PRO CAREER**

Earned the starting nod at left guard for the final 11 games after serving in a reserve role for the first five games of the 2013 season.

#### **2014 SEASON HIGHLIGHTS**

(9/22 vs. CHI)...Part of an offensive line that allowed QB Geno Smith to complete 26-of-43 passes for 316 yards with one touchdown.

(9/14 at GB)...Helped the team register 146 rushing yards (3.9 avg.) and two rushing touchdowns.

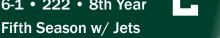
(9/7 vs. OAK)...Helped block for 212 rushing yards and a touchdown on 34 carries (6.2 avg.) by the Jets ground attack.



### **Nick FOLK**

**Kicker** 

6-1 • 222 • 8th Year





Has connected on seven game-winning field goals since joining the Jets, including three in 2013...Tied with Jets all-time leading scorer K Pat Leahy for the most game-winning/tying field goals (field goals in the last 1:00 of the fourth quarter or in overtime) in team history with eight.

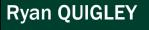
**PRO CAREER** 

- Twice earned AFC Special Teams Player of the Week honors as he registered one of the best kicking seasons in Jets history in 2013 when he established a franchise and personal best in field goal percentage (91.7), made the second-most field goals in club history (33) and scored the fourth-most points in team history (126)...Began the season 23-for-23 en route to establishing a new Jets mark for consecutive field goals made at home with 20.
- Ranks second (33 in 2013) and tied for fourth (30 in 2010) in Jets history for field goals made in a single season.
- Connected on a 56-yard field goal at DEN (10/17/10) the longest field goal of his career and the longest in Jets history.
- Named to the 2007 Pro Bowl team after his rookie season when he converted 26-of-31 field goals and all 53 PATs.
- Since entering the league in 2007, no kicker has a better percentage of field goals made on Monday Night Football than Folk (minimum 10 attempts). He has connected on 27-of-29 career Monday Night attempts, while his 27 made trails only CHI K Robbie Gould for the most in that span.
- Has the highest field goal percentage of any Jets kicker (minimum 100 attempts) converting 82.4% of his kicks since joining the club in 2010.

#### **2014 SEASON HIGHLIGHTS**

(9/22 vs. CHI)...Connected a season-high four field goals on Monday Night Football...Made from 43, 28, 22 and 42 yards, his fourth game with four-or-more field goals since joining the Jets in 2010.

(9/7 vs. OAK)...In the season debut, connected on both his field goal attempts, converting from 45 and 42 yards...As a Jet, he has converted all 12 of his opening game field goal attempts.



Punter

6-3 • 188 • 2nd Year Second Season w/ Jets



#### **PRO CAREER**

- Re-joined the Jets after Week Two of the 2013 season and punted in 14 games after competing for the team's punting job in training camp and established a new club record for net average and registered the second-best average in team history.
- Currently ranks second in net yards per punt (44.6) and tied for fifth in punts inside the 20 (11).

#### **2014 SEASON HIGHLIGHTS**

(10/5 at SD)... Set a new career high for net yards per punt (49.6) for the second straight week. Also set a career high for punts inside the 20 (4), as well as tying a career high with eight punts in a single game. Kicked a new season long punt (64).

(9/28 vs. DET)... Set what was a new career high in net yards per punt (49.3) and set a career high in average yards per punt with 51.7 as well as setting what was a season high long (61).

(9/7 vs. OAK)...In the season opener, he booted five punts for an average of 44.2 yards pinning two of them inside the 20... His longest punt of the game went for 56 yards.

#### JETS ALL-TIME NET AVERAGE LIST

Player	Season	G	Punt	Yds	Avg	Net
Ryan Quigley	2013	14	72	3278	45.5	38.9
T.J. Conley	2011	16	92	3926	42.7	38.8
Robert Malone	2012	16	84	3848	45.8	38.5
Tom Tupa	1999	16	81	3659	45.2	38.2
Steve Weatherfor	d 2010	16	84	3581	42.6	38.1

## LAST TIME IT HAPPENED



Intercepti	ion Returned for a TD	Shutout	
By Jets	Antonio Allen vs. NE (Brady), 23 yds, 10/20/13	By Jets	vs. CIN (37-0), 01/13/10
By Opp.	Aqib Talib, vs. DEN (Smith), 22 yds, 10/12/14	By Opp.	at SD (0-31), 10/05/14
Punt Retu	irned for a TD	Game wi	thout an Offensive Touchdown
By Jets	Jeremy Kerley vs. BUF, 68 yds, 09/09/12	By Jets	at SD (0-31), 10/05/14
By Opp.	Michael Spurlock, vs. SD, 63 yds, 12/23/12	Ву Орр.	vs. ARZ (7-6), 12/02/12
Kickoff Re	eturned for a TD	200-Yard	s Rushing in a Game (Team)
By Jets	Joe McKnight vs. HST, 100 yds, 10/08/12	By Jets	212 yds (34 att.) vs. OAK, 09/07/14
Ву Орр.	Devin McCourty at NE, 104 yds, 10/21/12	Ву Орр.	245 yds (44 att.), vs. SF, 09/30/12
Blocked a	Field Goal	300-Yard	s Rushing in a Game (Team)
By Jets	Muhammad Wilkerson at TEN, (Bironas) 46 yds, 12/17/12	By Jets	316 yds (54 att.) at OAK, 10/25/09
Ву Орр.	Janoris Jenkins, at SL (Folk) 26 yds, 11/18/12	Ву Орр.	328 yds (47 att.) at NE, 09/18/83
Blocked a	Punt	300-Yard	s Passing in a Game, Team (Net)
By Jets	Antonio Allen vs. OAK (Marquette), 12/01/13	By Jets	300 yds vs. CHI, 09/22/14
By Opp.	Jason Williams, at CAR (Quigley), 12/15/13	By Opp.	310 yds, at GB, 09/14/14
Blocked P	unt Returned for a Touchdown	400-Yard	s Passing in a Game, Team (Net)
By Jets	Antonio Allen (0 yards) vs. OAK (Marquette), 12/01/13	By Jets	473 yds at BLT, 12/24/00
By Opp.	Olivier Vernon (0 yards), vs. MIA (Wilson), 10/28/12	Ву Орр.	426 yds, vs. ARZ, 09/28/08
Fumble R	eturned for a TD	400 Total	Yards in a Game (Team)
By Jets	Muhammad Wilkerson at SEA, 21 yds, 11/11/12	By Jets	414 yds, (114 rushing, 300 passing) vs. CHI, 09/22/14
Ву Орр.	Karl Klug, at TEN, 0 yds, 09/29/13	By Opp.	439 yds, (162 rushing, 277 passing) at SD, 10/05/14
Safety		500 Total	Yards in a Game
By Jets	Aborted Snap (Sanchez) out back of end zone for a safety at NE, 10/21/12	By Jets	513 yds, (182 rushing, 331 passing) vs. BUF, 09/22/13
Ву Орр.	Aborted Snap (J. Freeman) out back of end zone for safety, vs. TB , 09/08/13	Ву Орр.	511 yds, (125 rushing, 386 passing), at NE, 11/13/08
100-Yard	Rushing Game By a Player	40 or Mo	re Total Points
By Jets	102 yds, Chris Ivory vs. OAK, 09/07/14	By Jets	48 vs. BUF, (48-28), 09/09/12
Ву Орр.	100 yds, Ronnie Hillman, vs. DEN, 10/12/14	Ву Орр.	49 at CIN, (49-9), 10/27/13
Consecuti	ive 100-Yard Rushers	50 or Mo	re Total Points
By Jets	210 yds, Thomas Jones vs. BUF, 10/18/09*	By Jets	56 vs. ARZ, (56-35), 09/28/08
	121 yds, Thomas Jones at OAK, 10/25/09	Ву Орр.	52 at MIA, (52-14), 09/03/95
	102 yds, Thomas Jones vs. MIA, 11/01/09	Under 50	) yards rushing
Ву Орр.	100 yds, Ronnie Hillman, vs. DEN, 10/12/14 114 yds, Brandon Oliver, at SD, 10/05/14	By Jets	31 vs. DEN, 10/12/14
		By Opp.	25, vs. OAK, 09/07/14
	Rushing Game By a Player	Under 10	0 yards passing (Net)
By Jets By Opp.	210 yds, Thomas Jones vs. BUF, 10/18/09* 214 yds, Thurman Thomas, vs. BUF, 09/24/90	By Jets	60 at SD, 10/05/14
		Ву Орр.	56 vs. ARZ, 12/02/12
	Passing Game By a Player	Under 20	0 Total Net Yards (Team)
By Jets By Opp.	316 yds, Geno Smith vs. CHI, 09/22/14 346 yds, Aaron Rodgers, at GB, 09/14/14	By Jets	151 at SD, 10/05/14
,		By Opp.	158 vs. OAK, 09/07/14
	Passing Game By a Player	6-or-Mor	e Sacks by defense
By Jets By Opp.	481 yds, Vinny Testaverde at BLT, 12/24/00 400 yds, Matt Cassel, at NE, 11/13/08	By Jets	8 vs. BUF, 09/22/13
		Ву Орр.	11 vs. SD, 12/23/12
	own Passes By a Player	3 INT by	defense
By Jets By Opp.	4, Mark Sanchez vs. BUF, 11/27/11 5, Andy Dalton, at CIN, 10/27/13	By Jets	3 vs. BUF, 09/09/12
		Ву Орр.	3 at BUF, 11/17/13
	own Passes By a Player	4 INT by	defense
By Jets By Opp.	6, Brett Favre vs. ARZ, 09/28/08* 5, Andy Dalton, at CIN, 10/27/13	By Jets	4 vs. JAX, 09/19/11
		Ву Орр.	4 at TEN, 12/17/12
	own Passes By a Player	5-or-mor	e INT by defense
By Jets By Opp.	6, Brett Favre vs. ARZ, 09/28/08* 6, Dan Marino, vs. MIA, 09/21/86	By Jets	5 at DEN, 10/03/99
		Ву Орр.	6 vs. BUF, 10/18/09
	Receiving Game By a Player	Two rece	ivers with 2 touchdowns in the same game
By Jets	154 yds, Santonio Holmes (5 rec.) vs. BUF, 09/22/13	By Jets	Coles (3 TD) and Cotchery (2 TD) vs. ARZ, 09/28/08
By Opp.	108 yds, Stephen Hill (3 rec.) vs. BUF, 09/22/13 124 yds, Demaryius Thomas (10 rec.), vs. DEN, 10/12/14	Ву Орр.	Reed and Tasker, 2 TD each, at BUF, 11/24/96
		Missed F	G Returned for a Touchdown
	Receiving Game By a Player	By Jets	Aaron Glenn, 104 yds at IND 11/15/98
By Jets <b>By Opp.</b>	204 yds, Richard Caster (6 rec.) at BAL, 09/24/72 209 yds, Jordy Nelson (9 rec.), at GB, 09/14/14		(Vanderjagt 63-yard FG attempt)
51 Obb.		Ву Орр.	Never

\*=Team Record

#### Bold=Happened in 2014 season

56



## **SUPPLEMENTAL STATS**

#### 2014 RECORDS

Overall Record	1-5
Home1	1-3
Away	)-2
When:	
Jets win coin toss	)-2
Jets lose coin toss	
Scoring first	1-2
Opponent scores first	
Leading at halftime	
Tied at halftime	0-0
Trailing at halftime	)-4
Leading after three quarters	1-0
Tied after three quarters	0-0
Trailing after three quarters	)-5
Overtime	
Scoring on first possession	1-2
Scoring touchdown on first possession	
Scoring field goal on first possession	
Scoring 10 or more points	
Scoring 20 or more points	
Scoring 30 or more points	
Allowing 10 or fewer points	
Allowing 20 or fewer points	1-0
Outcomes of 7 points or less	1-2
Outcomes of 3 points or less	
Rushing 20 or more times	
Rushing 30 or more times	
Rushing 40 or more times	
Time of possession 30:00 or more	1-2
Individual Jets 100-yard rusher 1	1-0
Individual Jets 100-yard receiver	
Individual Jets 300-yard passer	
Jets out-gain opposition	
Jets out-rush opposition 1	
Jets out-pass opposition	
Opponent individual 100-yard rusher	
Opponent individual 100-yard receiver	
Opponent individual 300-yard passer	)-1

Surfaces:		
On grass		
	turf	
Outdoors		
Indoors		
By Month:		
October		
December		

#### Against:

AFC Oppon	ents	
AFC East		0-0
AFC North		0-0
AFC South		
AFC West		
NFC Oppon	ents	
NFC North		0-3

#### Jersey Color:

Green Jerseys	)-3
White Jerseys 1	L-2

#### Time Of Game:

Day	. 1-4
Night	. 0-1

#### Turnover Differential:

Positive	0-0
Even	0-1
Negative	1-4

## **SUPPLEMENTAL STATS**



	AM HIGHS 8	& LOWS		OPPOI	NENTS SINGLE-GAME TEAM HIGHS & LOWS
	HIGH	I	LOW	HIGH	LOW
YARDS/FIRST DOWNS					
Total Net Yards	414	vs. CHI 9/22	.151at SD 1	.0/5 439	at SD 10/5 158 OAK 9/7
Total Plays	72	vs. CHI 9/22	54at SD 1	.0/5 71	
First Downs	21	vs. CHI 9/22	11at SD 1	.0/5 25	at GB 9/1411OAK 9/7
RUSHING					
Rushing Yards	212	vs. OAK 9/7	31vs DEN 10	/12 162	at SD 10/525OAK 9/7
Rushing Attempts	37	at GB 9/14	15vs DEN 10	/12 40	at SD 10/515OAK 9/7
Average Gain/Rush	6.2	vs. OAK 9/7	2.1vs DEN 10	/12 4.2	vs DEN 10/121.7OAK 9/7
PASSING					
Net Passing Yards	300	vs. CHI 9/22	60at SD 1	.0/5 310	at GB 9/14133OAK 9/7
Pass Attempts	43 twice	e, last vs DEN 10/12	29vs. OAK	9/7 42	at GB 9/1428at SD 10/5
Pass Completions	26	vs. CHI 9/22	12at SD 1	.0/5 25	at GB 9/1420 twice, last at SD 10/5
Average Gain/Pass	6.5	vs. CHI 9/22	1.8at SD 1	.0/5 8.9	at SD 10/5
Interceptions Thrown	2	vs. CHI 9/22	1five, last vs DEN 10	)/12 1	
Sacks Allowed					e, last vs DET 9/282 twice, last vs DEN 10/12
FUMBLES					
Fumbles Lost	1.five,	last vs DEN 10/12	0at GB 9	)/14 1t	wice, last CHI 9/22 0 twice, last at SD 10/5
PENALTIES					
Penalties	12	at SD 10/5	2vs DEN 10	)/12 11	
Yards Penalized	105	vs. OAK 9/7	9vs DEN 10	)/12 101	
POINTS/TIME OF POSSES					
Points		at GB 9/14	0at SD 1	.0/5 31.thre	e, last vs DEN 10/12
Touchdowns					re, last vs DEN 10/120AK 9/7
Time of Possession		-			
JETS SINGLE-GAME IN					NENTS SINGLE-GAME INDIVIDUAL BESTS
RUSHING					
	102		Chris Ivory vs. O	AK 9/7 114	Branden Oliver, at SD 10/5
Yards Rushing					Branden Oliver, at SD 10/5 
Yards Rushing Rushing Attempts	17		Chris Ivory vs DE	т 9/28 24	
Yards Rushing Rushing Attempts Longest Run	17 		Chris Ivory vs DE Chris Ivory vs. O	T 9/28 24 AK 9/7 52	
Yards Rushing Rushing Attempts Longest Run Longest TD Run	17 		Chris Ivory vs DE Chris Ivory vs. O	T 9/28 24 AK 9/7 52	
Yards Rushing Rushing Attempts Longest Run Longest TD Run PASSING	17 71 71		Chris Ivory vs DE Chris Ivory vs. O/ Chris Ivory vs. O/	T 9/28 24 AK 9/7 52 AK 9/7 15	Ronnie Hillman, DEN 10/12. Branden Oliver, at SD 10/5. Branden Oliver, at SD 10/5.
Yards Rushing Rushing Attempts Longest Run Longest TD Run PASSING Yards Passing (gross)			Chris Ivory vs DE Chris Ivory vs. O/ Chris Ivory vs. O/ Geno Smith vs. CH	T 9/28 24 AK 9/7 52 AK 9/7 15 II 9/22 346	Ronnie Hillman, DEN 10/12 Branden Oliver, at SD 10/5 Branden Oliver, at SD 10/5 Branden Oliver, at SD 10/5 Aaron Rodgers, at GB 9/14
Yards Rushing Rushing Attempts Longest Run Longest TD Run PASSING Yards Passing (gross) Passes Attempted			Chris Ivory vs DE Chris Ivory vs. O/ Chris Ivory vs. O/ Geno Smith vs. CH , last Geno Smith vs DEN	T 9/28 24 AK 9/7 52 AK 9/7 15 II 9/22 346 10/12 42	Ronnie Hillman, DEN 10/12 Branden Oliver, at SD 10/5 Branden Oliver, at SD 10/5 Aaron Rodgers, at GB 9/14 Aaron Rodgers, at GB 9/14
Yards Rushing Rushing Attempts Longest Run Dongest TD Run PASSING Yards Passing (gross) Passes Attempted Passes Completed		twice	Chris Ivory vs DE Chris Ivory vs. O/ Chris Ivory vs. O/ Geno Smith vs. CH Isst Geno Smith vs DEN Geno Smith vs. CH	T 9/28 24 AK 9/7 52 AK 9/7 15 II 9/22 346 10/12 42 II 9/22 25	Ronnie Hillman, DEN 10/12 Branden Oliver, at SD 10/5 Branden Oliver, at SD 10/5 Aaron Rodgers, at GB 9/14 Aaron Rodgers, at GB 9/14 Aaron Rodgers, at GB 9/14
Yards Rushing Rushing Attempts Longest Run Dongest TD Run PASSING Yards Passing (gross) Passes Attempted Passes Completed TD Passes		twice	Chris Ivory vs DE Chris Ivory vs. O/ Chris Ivory vs. O/ Geno Smith vs. CH Isst Geno Smith vs DEN Geno Smith vs. CH	T 9/28 24 AK 9/7 52 AK 9/7 15 II 9/22 346 10/12 42 II 9/22 25	Ronnie Hillman, DEN 10/12 Branden Oliver, at SD 10/5 Branden Oliver, at SD 10/5 Aaron Rodgers, at GB 9/14 Aaron Rodgers, at GB 9/14
Yards Rushing Rushing Attempts Longest Run Passes TD Run PASSING Yards Passing (gross) Passes Attempted Passes Completed TD Passes RECEIVING		twice	Chris Ivory vs DE Chris Ivory vs. O/ Chris Ivory vs. O/ Chris Ivory vs. O/ Geno Smith vs. CH I ast Geno Smith vs DEN Geno Smith vs. DEN	T 9/28    24      AK 9/7    52      AK 9/7    15      II 9/22    346      10/12    42      II 9/22    25      10/12    3	Ronnie Hillman, DEN 10/12 Branden Oliver, at SD 10/5 Branden Oliver, at SD 10/5 Aaron Rodgers, at GB 9/14 Aaron Rodgers, at GB 9/14 Aaron Rodgers, at GB 9/14 three, last Peyton Manning, DEN 10/12
Yards Rushing Rushing Attempts Longest Run PASSING Yards Passing (gross) Passes Attempted Passes Completed TD Passes RECEIVING Yards Receiving			Chris Ivory vs DE Chris Ivory vs. O/ Chris Ivory vs. O/ Geno Smith vs. CH I ast Geno Smith vs DEN Geno Smith vs. CH Geno Smith vs DEN Geno Smith vs DEN	T 9/28    24      AK 9/7    52      AK 9/7    15      II 9/22    346      10/12    42      II 9/22    25      10/12    3      II 9/22    25      II 9/22    209	Ronnie Hillman, DEN 10/12 Branden Oliver, at SD 10/5 Branden Oliver, at SD 10/5 Aaron Rodgers, at GB 9/14 Aaron Rodgers, at GB 9/14 Aaron Rodgers, at GB 9/14 three, last Peyton Manning, DEN 10/12 Jordy Nelson, at GB 9/14
Yards Rushing Rushing Attempts Longest Run <b>PASSING</b> Yards Passing (gross) Passes Attempted Passes Completed TD Passes <b>RECEIVING</b> Yards Receiving Receptions			Chris Ivory vs DE Chris Ivory vs. O/ Chris Ivory vs. O/ Geno Smith vs. CH Iast Geno Smith vs DEN Geno Smith vs. CH Geno Smith vs DEN Jeremy Kerley vs. CH Jace Amaro vs DEN	T 9/28    24      AK 9/7    52      AK 9/7    15      II 9/22    346      10/12    42      II 9/22    25      10/12    3      II 9/22    209      II 9/22    209	Ronnie Hillman, DEN 10/12 Branden Oliver, at SD 10/5 Branden Oliver, at SD 10/5 Aaron Rodgers, at GB 9/14 Aaron Rodgers, at GB 9/14 Aaron Rodgers, at GB 9/14 three, last Peyton Manning, DEN 10/12 Jordy Nelson, at GB 9/14 Demaryius Thomas, DEN 10/12
Yards Rushing Rushing Attempts Longest Run Passes TD Run PASSING Yards Passing (gross) Passes Attempted Passes Completed TD Passes RECEIVING Yards Receiving Receptions Longest Completion		twice	Chris Ivory vs DE Chris Ivory vs. O/ Chris Ivory vs. O/ Geno Smith vs. CH Iast Geno Smith vs DEN Geno Smith vs DEN Jeremy Kerley vs. CH Jace Amaro vs DEN mith to Greg Salas vs. CH	T 9/28    24      AK 9/7    52      AK 9/7    15      II 9/22    346      10/12    42      II 9/22    25      II 9/22    25      II 9/22    209      10/12    10      II 9/22    209      II 9/22    80	Ronnie Hillman, DEN 10/12 Branden Oliver, at SD 10/5 Branden Oliver, at SD 10/5 Aaron Rodgers, at GB 9/14 Aaron Rodgers, at GB 9/14 Aaron Rodgers, at GB 9/14 Aaron Rodgers, at GB 9/14 Line, last Peyton Manning, DEN 10/12 Jordy Nelson, at GB 9/14 Demaryius Thomas, DEN 10/12 Jordy Nelson, at GB 9/14
Yards Rushing Rushing Attempts Longest Run PASSING Yards Passing (gross) Passes Attempted Passes Completed TD Passes RECEIVING Yards Receiving Receptions Longest Completion Longest TD Pass	17 71 71 	twice	Chris Ivory vs DE Chris Ivory vs. O/ Chris Ivory vs. O/ Geno Smith vs. CH Iast Geno Smith vs DEN Geno Smith vs DEN Jeremy Kerley vs. CH Jace Amaro vs DEN mith to Greg Salas vs. CH	T 9/28    24      AK 9/7    52      AK 9/7    15      II 9/22    346      10/12    42      II 9/22    25      II 9/22    25      II 9/22    209      10/12    10      II 9/22    209      II 9/22    80	Ronnie Hillman, DEN 10/12 Branden Oliver, at SD 10/5 Branden Oliver, at SD 10/5 Aaron Rodgers, at GB 9/14 Aaron Rodgers, at GB 9/14 Aaron Rodgers, at GB 9/14 three, last Peyton Manning, DEN 10/12 Jordy Nelson, at GB 9/14 Demaryius Thomas, DEN 10/12
Yards Rushing Rushing Attempts Longest Run PASSING Yards Passing (gross) Passes Attempted Passes Completed TD Passes RECEIVING Yards Receiving Receptions Longest Completion Longest TD Pass SPECIAL TEAMS/DEFENS		twice, 	Chris Ivory vs DE Chris Ivory vs. O/ Chris Ivory vs. O/ Chris Ivory vs. O/ Geno Smith vs. CH Geno Smith vs. CH Geno Smith vs. CH Geno Smith vs. CH Geno Smith vs. CH Jace Amaro vs DEN Mith to Greg Salas vs. CH Gmith to Eric Decker at Gl	T 9/28    24      AK 9/7    52      AK 9/7    15      II 9/22    346      10/12    42      II 9/22    25      10/12    3      II 9/22    209      10/12    10      II 9/22    209      II 9/22    80      B 9/14    80	Ronnie Hillman, DEN 10/12 Branden Oliver, at SD 10/5 Branden Oliver, at SD 10/5 Aaron Rodgers, at GB 9/14 Aaron Rodgers, at GB 9/14 Aaron Rodgers, at GB 9/14 three, last Peyton Manning, DEN 10/12 Jordy Nelson, at GB 9/14 Demaryius Thomas, DEN 10/12 Jordy Nelson, at GB 9/14 Jordy Nelson, at GB 9/14
Yards Rushing Rushing Attempts Longest Run PASSING Yards Passing (gross) Passes Attempted Passes Completed TD Passes RECEIVING Yards Receiving Receptions Longest Completion Longest TD Pass SPECIAL TEAMS/DEFENS Longest Kick Return		twice	Chris Ivory vs DE Chris Ivory vs. O/ Chris Ivory vs. O/ Chris Ivory vs. O/ Chris Ivory vs. O/ Chris Ivory vs. Ch Iast Geno Smith vs DEN Geno Smith vs DEN Christian Geno Smith vs DEN Server Kerley vs. Ch Smith to Greg Salas vs. Ch Smith to Greg Salas vs. Ch Smith to Eric Decker at Gi	T 9/28    24      AK 9/7    52      AK 9/7    15      II 9/22    346      10/12    42      II 9/22    25      10/12    3      II 9/22    209      10/12    10      II 9/22    209      B 9/14    80      AK 9/7    41	Ronnie Hillman, DEN 10/12 Branden Oliver, at SD 10/5 Branden Oliver, at SD 10/5 Aaron Rodgers, at GB 9/14 Aaron Rodgers, at GB 9/14 Aaron Rodgers, at GB 9/14 three, last Peyton Manning, DEN 10/12 Jordy Nelson, at GB 9/14 Demaryius Thomas, DEN 10/12 Jordy Nelson, at GB 9/14 Jordy Nelson, at GB 9/14
Yards Rushing Rushing Attempts Longest Run PASSING Yards Passing (gross) Passes Attempted Passes Completed TD Passes RECEIVING Yards Receiving Receptions Longest Completion Longest TD Pass SPECIAL TEAMS/DEFENS Longest Kick Return Longest Punt			Chris Ivory vs DE Chris Ivory vs. O/ Chris Ivory vs. O/ Chris Ivory vs. O/ Geno Smith vs. CH Jast Geno Smith vs DEN Geno Smith vs DEN Geno Smith vs DEN Jeremy Kerley vs. CH Jace Amaro vs DEN mith to Greg Salas vs. CH Smith to Eric Decker at Gi Saalim Hakim vs. O/ Christian Saalim Hakim vs. O/ Christian Saalim Hakim vs. O/	T 9/28    24      AK 9/7    52      AK 9/7    15      II 9/22    346      10/12    42      II 9/22    25      II 9/22    25      I0/12    3      II 9/22    209      I0/12    10      II 9/22    209      B 9/14    80      AK 9/7    41      D 10/5    61	Ronnie Hillman, DEN 10/12 Branden Oliver, at SD 10/5 Branden Oliver, at SD 10/5 Aaron Rodgers, at GB 9/14 Aaron Rodgers, at GB 9/14 Aaron Rodgers, at GB 9/14 Aaron Rodgers, at GB 9/14 Demaryius Thomas, DEN 10/12 Jordy Nelson, at GB 9/14 Jordy Nelson, at GB 9/14 Jordy Nelson, at GB 9/14 Jordy Nelson, at GB 9/14 Jordy Nelson, at GB 9/14
Yards Rushing Rushing Attempts Longest Run PASSING Yards Passing (gross) Passes Attempted Passes Completed Passes Completed Passes Completed ReCEIVING Yards Receiving Receptions Longest Completion Longest TD Pass SPECIAL TEAMS/DEFENS Longest Kick Return Longest Punt Longest Punt Return			Chris Ivory vs DE Chris Ivory vs. O/ Chris Ivory vs. O/ Geno Smith vs. CH Iast Geno Smith vs DEN Geno Smith vs DEN Geno Smith vs DEN Jeremy Kerley vs. CH Jeremy Kerley vs. CH Mith to Greg Salas vs. CH Smith to Eric Decker at Gl Smith to Eric Decker at Gl Mith to Eric Decker at Gl Mith to Eric Decker at Gl Mith to Eric Decker at SI Mith to Eric Decker at SI Mith to Saalim Hakim vs. O/ Mith Powell vs DEN	T 9/28    24      AK 9/7    52      AK 9/7    15      10/12    346      10/12    42      10/12    25      10/12    3      10/12    3      10/12    10      10/12    10      19/22    209      10/12    10      19/22    80      8 9/14    80      AK 9/7    41      0.10/5    61      10/12    14	Ronnie Hillman, DEN 10/12 Branden Oliver, at SD 10/5 Branden Oliver, at SD 10/5 Aaron Rodgers, at GB 9/14 Aaron Rodgers, at GB 9/14 Aaron Rodgers, at GB 9/14 Aaron Rodgers, at GB 9/14 Demaryius Thomas, DEN 10/12 Jordy Nelson, at GB 9/14 Jordy Nelson, at GB 9/14 DuJuan Harris, at GB 9/14
Yards Rushing Rushing Attempts Longest Run PASSING Yards Passing (gross) Passes Attempted Passes Completed TD Passes RECEIVING Yards Receiving Receptions Longest Completion Longest TD Pass SPECIAL TEAMS/DEFENS Longest Kick Return Longest Punt Longest Punt Return Longest Field Goal			Chris Ivory vs DE Chris Ivory vs. O/ Chris Ivory vs. O/ Geno Smith vs. CH Jast Geno Smith vs DEN Geno Smith vs DEN Geno Smith vs DEN Jeremy Kerley vs. CH Jace Amaro vs DEN mith to Greg Salas vs. CH Smith to Eric Decker at Gl Smith to Eric Decker at Gl Mith Cowell vs DEN Mith Folk at Gl	T 9/28    24      AK 9/7    52      AK 9/7    15      II 9/22    346      10/12    42      II 9/22    25      II 9/22    25      II 9/22    209      10/12    10      II 9/22    209      10/12    10      II 9/22    80      B 9/14    80      AK 9/7    41      AK 9/7    41      D 10/5    61      10/12    14	Ronnie Hillman, DEN 10/12 Branden Oliver, at SD 10/5 Branden Oliver, at SD 10/5 Aaron Rodgers, at GB 9/14 Aaron Rodgers, at GB 9/14 Aaron Rodgers, at GB 9/14 three, last Peyton Manning, DEN 10/12 Jordy Nelson, at GB 9/14 Demaryius Thomas, DEN 10/12 Jordy Nelson, at GB 9/14 Jordy Nelson, at GB 9/14 Dordy Nelson, at GB 9/14 Jordy Nelson, at GB 9/14 Duluan Harris, at GB 9/14 Duluan Harris, at GB 9/14 Marquette King, OAK 9/7 Jeremy Ross, DET 9/28 Mason Crasby, at GB 9/14
Yards Rushing Rushing Attempts Longest Run PASSING Yards Passing (gross) Passes Attempted Passes Completed TD Passes RECEIVING Yards Receiving Receptions Longest Completion Longest TD Pass SPECIAL TEAMS/DEFENS Longest Kick Return Longest Punt Return Longest Punt Return Longest Punt Return Longest Field Goal Longest FG Att			Chris Ivory vs DE Chris Ivory vs. O/ Chris Ivory vs. O/ Geno Smith vs. CH Jast Geno Smith vs DEN Geno Smith vs DEN Geno Smith vs DEN Jeremy Kerley vs. CH Jace Amaro vs DEN mith to Greg Salas vs. CH Smith to Eric Decker at Gl Saalim Hakim vs. O/ Ryan Quigley at SI Walt Powell vs DEN Nick Folk at Gl Mick Folk at Gl	T 9/28    24      AK 9/7    52      AK 9/7    15      II 9/22    346      10/12    42      II 9/22    25      II 9/22    25      II 9/22    209      10/12    10      II 9/22    209      10/12    10      B 9/14    80      AK 9/7    41      D 10/5    61      D 10/5    61      B 9/14    55      B 9/14    55	Ronnie Hillman, DEN 10/12 Branden Oliver, at SD 10/5 Branden Oliver, at SD 10/5 Aaron Rodgers, at GB 9/14 Aaron Rodgers, at GB 9/14 Aaron Rodgers, at GB 9/14 three, last Peyton Manning, DEN 10/12 Jordy Nelson, at GB 9/14 Demaryius Thomas, DEN 10/12 Jordy Nelson, at GB 9/14 Jordy Nelson, at GB 9/14 Demaryius Thomas, DEN 10/12 Jordy Nelson, at GB 9/14 Demaryius Thomas, DEN 10/12 Jordy Nelson, at GB 9/14 Marquette King, OAK 9/7 Jeremy Ross, DET 9/28 Mason Crasby, at GB 9/14
Yards Rushing Rushing Attempts Longest Run PASSING Yards Passing (gross) Passes Attempted Passes Completed TD Passes RECEIVING Yards Receiving Receptions Longest Completion Longest Completion SPECIAL TEAMS/DEFENS Longest Kick Return Longest Punt Longest Punt Return Longest Punt Return Longest Field Goal Longest FG Att Most Tackles			Chris Ivory vs DE Chris Ivory vs. O/ Chris Ivory vs. CH Geno Smith vs DEN Christian Christian Geno Smith vs DEN Christian Geno Smith vs DEN Christian Geno Smith vs. CH Christian Geno Smith vs. CH Christian Geno Smith vs. CH Christian Christian Christian Geno Smith vs. CH Christian Christia	T 9/28    24      AK 9/7    52      AK 9/7    15      II 9/22    346      10/12    42      II 9/22    25      10/12    3      II 9/22    209      10/12    10      B 9/14    80      B 9/14    55      B 9/14    55      B 9/14    55      B 9/14    10	Ronnie Hillman, DEN 10/12 Branden Oliver, at SD 10/5 Branden Oliver, at SD 10/5 Aaron Rodgers, at GB 9/14 Aaron Rodgers, at GB 9/14 Aaron Rodgers, at GB 9/14 Aaron Rodgers, at GB 9/14 three, last Peyton Manning, DEN 10/12 Jordy Nelson, at GB 9/14 Demaryius Thomas, DEN 10/12 Jordy Nelson, at GB 9/14 Jordy Nelson, at GB 9/14 Jordy Nelson, at GB 9/14 DuJuan Harris, at GB 9/14 DuJuan Harris, at GB 9/14 Marquette King, OAK 9/7 Jeremy Ross, DET 9/28 Mason Crasby, at GB 9/14 twice, last Tahir Whitehead, DeAndre Levy, DET 9/28
Yards Rushing Rushing Attempts Longest Run PASSING Yards Passing (gross) Passes Attempted Passes Completed TD Passes RECEIVING Yards Receiving Receptions Longest Completion Longest TD Pass SPECIAL TEAMS/DEFENS Longest Kick Return Longest Punt Return Longest Punt Return Longest Punt Return Longest Field Goal Longest FG Att			Chris Ivory vs DE Chris Ivory vs. O/ Chris Ivory vs. CH Geno Smith vs DEN Geno Smith vs DEN Christian Geno Smith vs DEN Christian Geno Smith vs DEN Christian Geno Smith vs. CH Smith to Greg Salas vs. CH Smith to Greg Salas vs. CH Smith to Greg Salas vs. CH Smith to Eric Decker at Gi Christian Hakim vs. O/ Christian Christian Christian Saalim Hakim vs. O/ Christian Chr	T 9/28    24      AK 9/7    52      AK 9/7    15      II 9/22    346      10/12    42      II 9/22    25      II 9/22    209      10/12    10      II 9/22    209      II 9/22    209      II 9/22    80      B 9/14    80      B 9/14    80      B 9/14    55      B 9/14    55      B 9/14    55      D 10/5    2	Ronnie Hillman, DEN 10/12 Branden Oliver, at SD 10/5 Branden Oliver, at SD 10/5 Aaron Rodgers, at GB 9/14 Aaron Rodgers, at GB 9/14 Aaron Rodgers, at GB 9/14 three, last Peyton Manning, DEN 10/12 Jordy Nelson, at GB 9/14 Demaryius Thomas, DEN 10/12 Jordy Nelson, at GB 9/14 Jordy Nelson, at GB 9/14 Demaryius Thomas, DEN 10/12 Jordy Nelson, at GB 9/14 Demaryius Thomas, DEN 10/12 Jordy Nelson, at GB 9/14 Marquette King, OAK 9/7 Jeremy Ross, DET 9/28 Mason Crasby, at GB 9/14

<b>OPPONENTS SINGLE-GAM</b>	E TEAM HIGHS & LOWS
ligh	LOW
439 at SD 10/5	158OAK 9/7
71 at SD 10/5	49OAK 9/7
25at GB 9/14	11OAK 9/7
162 at SD 10/5	25OAK 9/7
40 at SD 10/5	15OAK 9/7
4.2 vs DEN 10/12	1.7OAK 9/7
310at GB 9/14	133OAK 9/7
42at GB 9/14	28 at SD 10/5
25at GB 9/14	20 twice, last at SD 10/5
8.9 at SD 10/5	3.9OAK 9/7
1 at SD 10/5	0 five, last vs DEN 10/12
4 three, last vs DET 9/28	2 twice, last vs DEN 10/12
1 twice, last CHI 9/22	0 twice, last at SD 10/5
11 vs DEN 10/12	3at GB 9/14
101 vs DEN 10/12	20OAK 9/7
	-
31. three, last vs DEN 10/12	14OAK 9/7
4 twice, last vs DEN 10/12	
	.25:10OAK 9/7
<b>OPPONENTS SINGLE-GAM</b>	
114	Branden Oliver, at SD 10/5
24	Ronnie Hillman, DEN 10/12
52	Branden Oliver, at SD 10/5
	Branden Oliver, at SD 10/5
346	Aaron Rodgers, at GB 9/14
42	Aaron Rodgers, at GB 9/14
25	Aaron Rodgers, at GB 9/14
3 three, la	ast Peyton Manning, DEN 10/12
209	Jordy Nelson, at GB 9/14
	Demaryius Thomas, DEN 10/12
80	Jordy Nelson, at GB 9/14
	Jordy Nelson, at GB 9/14
41	DuJuan Harris, at GB 9/14
	Jeremy Ross, DET 9/28
	Mason Crosby, at GB 9/14



#### TAKEAWAY-GIVEAWAY

TAKEAWAYS: 3 resulting in 1 TD, 0 FG, 0 MFG, 1 Punt, 0 Blk Punt, 0 INT, 1 Fumble, 0 Half, 0 Game, 0 Downs = **7 Points** GIVEAWAYS: 12 resulting in 5 TD, 0 FG, 1 MFG, 5 Punts, 0 Blk Punt, 0 INT, 0 Fumbles, 1 Half, 0 Games, 0 Downs = **35 Points** 

GAME-BY-GAME TAKEAWAYS/GIVEAWAY	ſS
---------------------------------	----

			TAKEAWAYS			GIVEAW	AYS		
DATE	OPP.	INT	Fumbles	Total	INT	Fumbles	Total	Differential	W/L
09/07	OAK	0	0	0	1	1	2	-2	W
09/14	at GB	0	1	1	1	0	1	0	L
09/22	CHI	0	1	1	2	1	3	-2	L
09/28	DET	0	0	0	1	1	2	-2	L
10/05	at SD	1	0	1	1	1	2	-1	L
10/12	DEN	0	0	0	1	1	2	-2	L
TOTAL		1	2	3	7	5	12	-9	1-5

	JETS (18)	OPPONENTS (16)
9/7 vs. OAK	10, Chris Johnson	12, Maurice Jones-Drew
	17, Geno Smith	
	11, Chris Ivory	
	12, Geno Smith	
9/14 at GB		11, Aaron Rodgers
	·	_
9/22 vs. CHI	11, Geno Smith	, 
	, ,	
10/12 vs. DEN		
•	·	
		· · · · ·
		,
BIG PASSING PLAYS (Passes of 20		22,

	JETS (13)	OPPONENTS (17)
9/7 vs. OAK	26, Jeff Cumberland	
	24, Eric Decker	
	21, Eric Decker	
9/14 at GB		23, Jordy Nelson
	20, Bilal Powell	24, Davante Adams
		33, Jordy Nelson
9/22 vs CHI	23, Chris Ivory	42, Alshon Jeffery
	43, Jace Amaro	
9/28 vs DET		35, Golden Tate

## **SUPPLEMENTAL STATS**



					2	8. Greg Sal	as						23. Gol	den Tate		
	SD													•		
•													,			
													32, Ede	, die Roval		
													,	,		
10/12 v	s. DEN				2	7, Greg Sal	las					54	, Demaryius	Thomas		
						-							-			
Bold in	dicates TD															
OFFENS	SIVE DRIVE EI	NGINEEF	RING													
	Drives	TD	FG M	FG BLK	FG Punt	BLK Pu	int FM	1BL INT	DWNS	SFTY	HLF (	GAME	END RG	PTS		
Jets	72	9	9	0	0 34		0	4 7	3	0	3	3	0	97		
Орр.	72	17	8	1	0 37		0	2 1	0	0	3	3	0	151*		
*GB rea	ached on two	-point co	onversio	n												
GOAL-T	O-GO SITUAT	TIONS														
	Drives	TD	FG	MFG	TD%	Score%	FMBL	INT	Downs	Punt	Half	Game	End RG	PTS		
Jets	9	5	1	0	55.5%	66.7%	1	0	2	0	0	0	0	38		
Opp.	10	8	2	0	80%	100%	0	0	0	0	0	0	0	62		
SCORIN	IG BY QUART	ER				TC					000	ONENTS				
Data	0		4.67	2110	JE	-	от т.	4-1	4.67	2010		ONENTS	07	<b>T</b> - 4 - 1		
Date	Opp.	W-L	1ST	2ND	3RD			otal	1ST	2ND	3RD	4TH	ОТ	Total		
09/07	vs. OAK	W	3	7	3	6	0	19	7	0	0	7	0	14		
09/14	at GB	L	14	7	3	0	0	24	3	13	15	0	0	31		
09/22	vs. CHI	L	3	10	3	3	0	19	14	3	7	3	0	27		
09/28	vs. DET	L	3	0	7	7	0	17	3	14	0	7	0	24		
10/05	at SD	L	0	0	0	0	0	0	7	14	7	3	0	31		
10/12	vs. DEN	L	7	0	3	7	0	17	3	14	7	7	0	31		
Totals		1-5	30	24	19	23	0	96	37	58	36	27	0	158		
	BY-GAME INA (09/07)		ш	McEadd	on	Millinor		Buch		Enomkn	ali	Dozi	or	lialana		
										•				•		
	)9/14) (00/22)															
	(09/22) (00/27)					•						•				
	(09/27) .0/05)											-				
	.0/05) (10/12)											-				
	ST DRIVES												-			
JETS			PLAYS					YARDS					TIME			
			17, at G	B 9/14 (TC	D)			84, at G	iв 9/14 (тс	D)			8:28, a	at GB 9/14 (TD)		
OPPON	ENT		PLAYS					YARDS					TIME			
			15 <i>,</i> vs. (	СНІ 9/22 (	FG)			97, at G	iв 9/14 (тс	D)			7:32, \	vs. DET 9/28 (TD)		
LONGE	ST SCORING I	DRIVES														
JETS			PLAYS					YARDS					TIME			
(FG)			14 vs. v	's DET 9/2	8			71, vs D	ET 9/28				6:24, v	/s DET 9/28		
(TD)			17, at G	GB 9/14				84, at G	iB 9/14				8:28, a	8:28, at GB 9/14		
OPPON	ENT		PLAYS					YARDS					TIME			
(FG)			15, vs.	CHI 9/22				74 <i>,</i> vs. (	CHI 9/22				4:55, a	at GB 9/14		
(TD)			14, vs D	DET 9/28				97, at G	iB 9/14				7:32, \	/s DET 9/28		



## **SUPPLEMENTAL STATS**

#### JETS DRIVES THAT PENETRATED THE OPPONENTS' 20-YARD LINE

•	<b>.</b> .	~	• • •										~	<b>-</b> · ·
Opp.	Drives	Scores	Scoring%	TD	TD%	FG	INT	FUM	Blk FG	Miss FG	DWN	Half	Game	Points
9/7 vs. OAK	4	3	75%	1	25%	2	0	1	0	0	0	0	0	13
9/14 at GB	2	2	100%	2	100%	0	0	0	0	0	0	0	0	14
9/22 vs. CHI	6	4	66.7%	1	16.7%	3	1	0	0	0	1	0	0	16
9/28 vs. DET	2	2	100%	1	50%	1	0	0	0	0	0	0	0	10
10/5 at SD	1	0	0%	0	0%	0	0	0	0	0	1	0	0	0
10/12 vs. Di	EN 3	3	100%	2	66.7%	1	0	0	0	0	0	0	0	17
Totals	18	14	77.8%	7	38.9%	7	1	1	0	0	2	0	0	70

#### **OPPONENTS' DRIVES THAT PENETRATED THE JETS' 20-YARD LINE**

Opp.	Drives	Scores	Scoring%	TD	TD%	FG	INT	Fumbles	Blk FG	Missed FG	Downs	Half	Game	Points
9/7 vs. OAK	1	1	100%	1	100%	0	0	0	0	0	0	0	0	7
9/14 at GB	4	4	100%	2	50%	2	0	0	0	0	0	0	0	20
9/22 vs. CHI	3	3	100%	2	66.7%	1	0	0	0	0	0	0	0	17
9/28 vs. DET	2	2	100%	2	100%	0	0	0	0	0	0	0	0	14
10/5 at SD	5	5	100%	4	80%	1	0	0	0	0	0	0	0	31
10/12 vs. DE	N 3	3	100%	2	66.7%	1	0	0	0	0	0	0	0	17
Totals	18	18	100%	13	72.2%	5	0	0	0	0	0	0	0	106

#### 2014 BALL POSSESSION AND DRIVE CHART

						KLAND RAD	IERS 14 at NEW	YORK JETS 1	9 (09/0	7/14)					
OA	KLAND	0 (25:10)	AVERA	GE—OA	AK 22					NEW YO	DRK (34	:50) AV	ERAGE-	-NYJ 28	
<b>BEGIN</b> OAK 20 <b>NYJ 28</b>	<b>TIME</b> 2:46 <b>3:17</b>	PLAYS 3 6	YDS 4 28	PEN -5 0	<b>NET</b> 9 <b>28</b>	LAST Oak 29 *Nyj 12	<b>RESULT</b> Punt <b>TD</b>	<b>BEGIN</b> NYJ 40 NYJ 30	<b>TIME</b> <b>5:44</b> 0:30	PLAYS 10 2	<b>YDS</b> 58 4	<b>PEN</b> - <b>25</b> -10	<b>NET</b> 33 -6	<b>LAST</b> * <b>OAK 27</b> NYJ 24	result <b>7 FG</b> INT
OAK 4 OAK 41 OAK 13	3:49 1:20 0:30	8 3 1	42 5 -1	5 0 0	47 5 -1	NYJ 49 OAK 46 OAK 13	Punt Punt End of Half	NYJ 15 NYJ 20 <b>NYJ 20</b>	6:39 1:24 <b>4:01</b>	12 3 <b>12</b>	86 3 <b>80</b>	-5 0 <b>0</b>	81 3 <b>80</b>	*OAK 3 NYJ 23 <b>*OAK 5</b>	FUM Punt <b>TD</b>
OAK 41 OAK 13 OAK 20	2:07 1:42 2:09	3 3 4	-10 -8 15	-5 0 0	-15 -8 15	OAK 26 OAK 5 OAK 35	Punt Punt Punt	NYJ 25 <b>NYJ 48</b>	3:47 <b>4:46</b>	6 <b>8</b>	28 <b>43</b>	-4 <b>-15</b>	24 <b>28</b>	NYJ 49 <b>*OAK 2</b> 4	Punt F <b>G</b>
OAK 6 OAK 20 OAK 17 <b>OAK 27</b>	0:58 1:34 3:40 <b>1:18</b>	3 3 6 <b>6</b>	1 7 2 <b>73</b>	0 0 21 <b>0</b>	1 7 23 <b>73</b>	oak 7 oak 27 oak 40 <b>Nyj 30</b>	Punt Punt Punt <b>TD</b>	NYJ 31 NYJ 44 <b>NYJ 29</b> NYJ 21 OAK 48	1:48 2:53 <b>0:13</b> 1:44 1:21	3 5 <b>1</b> 3 2	7 17 <b>71</b> 7 -2	0 0 0 0 0	7 17 <b>71</b> 7 -2	NYJ 38 OAK 39 <b>NYJ 29</b> NYJ 28 OAK 49	Punt Punt <b>TD</b> Punt End of Game

\*= inside opponent's 20

#### New York Jets 24 vs Green Bay Packers 31 (9/14/2014)

NE	EW YORK	(30:26	) AVER	AGE—N	YJ 30						BAY (29	):34) AV	ERAGE-	-GB 24	
BEGIN	TIME P	PLAYS	YDS	PEN	NET	LAST	RESULT	BEGIN	TIME	PLAYS	YDS	PEN	NET	LAST	Result
GB 16 NYJ 16	1:49 2:33	5 6	16 84	0 0	16 84	GB 1 GB 29	TD TD	GB 18 GB 20 <b>GB 20</b>	0:10 2:04 <b>4:18</b>	1 4 <b>11</b>	-2 -1 67	0 0 0	-2 -1 67	GB 18 GB 19 <b>*NYJ 13</b>	Fum Punt <b>FG</b>
NYJ 20 NYJ 20 NYJ 48 NYJ 20	8:28 1:19 1:20 :08	<b>17</b> 3 4 1	<b>80</b> 8 25 -1	<b>0</b> 0 0 0	<b>80</b> 8 25 -1	<b>GB 4*</b> NYJ 28 GB 27 NYJ 20	<b>TD</b> Punt Interception End of Half	GB 36 GB 45 GB 3	4:55 1:12 1:44	13 5 10	45 17 82	17 0 15	62 17 97	*NYJ 2 NYJ 38 *NYJ 6	FG FG TD
NYJ 5 NYJ 24 <b>NYJ 24</b> NYJ 35	2:04 1:24 <b>3:24</b> 1:04	5 3 <b>8</b> 4	16 3 <b>42</b> -7	0 -5 <b>0</b> 5	16 -2 <b>42</b> -2	NYJ 21 NYJ 22 <b>GB 34</b> NYJ 33	Punt Punt <b>FG</b> Punt	GB 36 GB 33 GB 20	2:07 <b>3:40</b> <b>0:13</b>	3 8 1	7 67 80	0 0 0	7 67 80	GB 43 *NYJ 1 GB 20	Punt TD TD
NYJ 36 NYJ 33	1:01 5:52	3 13	7 39	0 0	7 39	NYJ 43 GB 28	Punt Downs	GB 20 GB 3 GB 28	3:19 2:21 3:31	6 4 5	-12 18 20	5 0 0	-7 18 20	GB 13 GB 21 GB 49	Punt Punt End of Ga



\*= inside opponent's 20

#### CHICAGO BEARS 27 at NEW YORK JETS 19 (09/22/14)

С	HICAGO	(28:08)	AVERA	GE—CH	ll 21			·		NÉW YO	DRK (31	:52) AV	ERAGE-	-NYJ 19	
BEGIN Chi 17 Nyj 40	<b>TIME</b> 1:40 <b>0:21</b>	PLAYS 3 <b>3</b>	YDS -1 7	PEN -5 33	NET -6 40	LAST Chi 11 *Nyj 7	RESULT Punt TD	<b>BEGIN</b> Nyj 21 Nyj 11 <b>Nyj 20</b>	<b>TIME</b> 0:32 2:33 <b>6:12</b>	2	YDS 11 28 55	<b>PEN</b> 15 0 <b>0</b>	NET 26 28 55	<b>LAST</b> NYJ 47 NYJ 39 <b>*CHI 25</b>	RESULT INT Punt <b>FG</b>
CHI 15 CHI 18 CHI 20 CHI 20	<b>4:48</b> 2:36 2:15 0:40	<b>15</b> 5 8 1	<b>74</b> 18 26 3	<b>5</b> 0 0 0	<b>79</b> 18 26 3	* <b>NYJ 6</b> CHI 36 NYJ 44 CHI 20	<b>FG</b> Punt FUM End of Half	<b>NYJ 24</b> <b>NYJ 23</b> CHI 46	<b>3:57</b> <b>3:36</b> 0:50	-	66 62 -1	<b>0</b> 15 0	<b>66</b> 77 -1	*CHI 10 *CHI 19 CHI 47	-
<b>CHI 20</b> CHI 20 CHI 20	<b>3:32</b> 2:08 1:03	<b>6</b> 3 3	<b>90</b> -2 -6	<b>-10</b> 0 -5	<b>80</b> -2 -11	* <b>NYJ 13</b> CHI 18 CHI 9	<b>TD</b> Punt Punt	NYJ 19 NYJ 38 <b>CHI 28</b>	1:16 3:07 <b>3:27</b>	3 7 <b>6</b>	8 44 <b>24</b>	0 0 <b>0</b>	8 44 <b>24</b>	NYJ 27 *CHI 18 <b>*CHI 4</b>	Punt INT <b>FG</b>
CHI 25 <b>CHI 27</b> CHI 9	1:25 <b>6:42</b> 0:58	3 <b>12</b> 3	5 <b>46</b> -3	0 <b>0</b> 0	5 <b>46</b> -3	CHI 30 <b>NYJ 27</b> CHI 7	Punt <b>FG</b> End of Game	NYJ 35 NYJ 20	4:10 2:12	10 12	46 71	-5 0	41 71	CHI 24 *CHI 9	FG Downs

\*= inside opponent's 20

						TROIT LION	IS 24 at NEW YO	RK JETS 17 (	09/28/	14)					
D	ETROIT	(34:53)	AVERA	GE-DE	Т 16					NEW YC	DRK (25	:07) AV	ERAGE-	-NYJ 21	
BEGIN DET 20	TIME 3:32	PLAYS 7	YDS 47	PEN 0	NET 47	LAST NYJ 33	RESULT FG	<b>BEGIN</b> Nyj 20 Nyj 20	<b>TIME</b> 6:24 1:30	<b>PLAYS</b> 14 3	<b>YDS</b> 71 7	<b>PEN</b> <b>0</b> 0	NET 71 7	<b>LAST</b> * <b>DET 9</b> NYJ 27	result FG Punt
DET 29 DET 31 <b>DET 17</b> DET 31 <b>NYJ 47</b>	4:32 1:40 <b>2:59</b> 2:14 <b>0:46</b>	8 3 5 3 5	34 0 <b>83</b> 5 <b>47</b>	-18 0 0 0 0	16 0 <b>83</b> 5 <b>47</b>	DET 45 DET 31 <b>DET 41</b> DET 36 <b>*NYJ 16</b>	Punt Punt <b>TD</b> Punt <b>TD</b>	NYJ 20 NYJ 22 NYJ 20 NYJ 7 NYJ 24	1:23 1:41 1:50 1:07 0:22	3 3 3 3 4	4 9 -12 2 17	-5 0 0 0 0	-1 9 -12 2 17	NYJ 19 NYJ31 NYJ 8 NYJ 9 NYJ 41	Punt Punt Punt Punt End of Half
DET 15	2:55	5	10	0	10	DET 25	Punt	NYJ 26	4:39	11	74	0	74	*DET 11	TD
<b>DET 10</b> NYJ 34 DET 38 DET 20 DET 25	<b>7:32</b> 1:36 1:04 2:22 3:41	<b>14</b> 4 3 3 7	<b>90</b> 0 4 9 31	0 0 0 0 0	<b>90</b> 0 4 9 31	* <b>NYJ 1</b> NYJ 34 DET 42 DET 29 NYJ 43	<b>TD</b> Missed FG Punt Punt End of Game	NYJ 20 NYJ 42 <b>NYJ 25</b> NYJ 16	1:50 0:59 <b>2:27</b> 0:55	6 3 <b>7</b> 3	39 20 <b>80</b> 8	-5 0 <b>-5</b> 0	34 20 <b>75</b> 8	DET 46 DET 35 <b>DET 35</b> NYJ 24	INT FUM <b>TD</b> Punt

\*= inside opponent's 20

INE	W YOR	(21:06	) AVER/	AGE-N	YJ 19					SAN DI	-GO (38	5:54) AV	/ERAGE-	-SD 20	
<b>BEGIN</b> NYJ 16 NYJ 20 NYJ 18	<b>TIME</b> 1:51 2:14 1:59	<b>PLAYS</b> 4 5 3	<b>YDS</b> 8 14 7	<b>PEN</b> 15 -5 -5	NET 23 9 2	<b>LAST</b> NYJ 39 NYJ 29 NYJ 20	<b>RESULT</b> Punt Punt Punt	<b>BEGIN</b> S <b>D 10</b> SD 27	<b>TIME</b> <b>5:38</b> 3:06	<b>PLAYS</b> 11 7	<b>YDS</b> <b>85</b> 35	<b>PEN</b> 5 0	<b>NET</b> 90 35	<b>LAST</b> * <b>NYJ 8</b> NYJ 38	<b>Result</b> <b>TD</b> Punt
NYJ 20 NYJ 16 NYJ 26	:08 2:47 :41	1 5 3	0 22 9	0 -5 -10	0 17 -1	NYJ 20 NYJ 33 NYJ 25	FUM Punt INT	SD 9 <b>NYJ 20</b> <b>SD 9</b> SD 45	3:07 <b>1:42</b> <b>6:46</b> :01	7 3 12 1	69 <b>17</b> <b>101</b> -1	0 3 -10 0	69 <b>20</b> <b>91</b> -1	NYJ 22 * <b>NYJ 12</b> * <b>NYJ 15</b> SD 45	
NYJ 43 NYJ 13 NYJ 5	1:06 1:55 :53	3 5 3	-3 5 1	0 -9 0	-3 -4 1	NYJ 40 NYJ 9 NYJ 6	Punt Punt Punt	SD 20 <b>SD 10</b> NYJ 45	2:05 <b>5:05</b> 1:39	3 <b>9</b> 3	-4 <b>90</b> 4	0 0 0	-4 <b>90</b> 4	SD 16 <b>*NYJ 9</b> NYJ 41	Punt <b>TD</b> Punt
NYJ 23 NYJ 20 NYJ 24	1:11 4:14 2:07	3 11 8	2 48 38	-17 22 0	-15 70 38	NYJ 8 *SD 16 SD 36	Punt Downs End of Game	NYJ 38 SD 43 SD 10	<b>3:49</b> 3:30 2:26	<b>7</b> 6 3	<b>22</b> 17 4	<b>0</b> 0 0	<b>22</b> 17 4	* <b>NYJ 16</b> NYJ 40 SD 14	<b>FG</b> Punt Punt

\*= inside opponent's 20



## **SUPPLEMENTAL STATS**

#### DENVER BRONCOS 31 at NEW YORK JETS 17 (10/12/14)

D	ENVER	(33:34)	AVERAG	SE-DE	N 31					NEW YC	ORK (26	:26) AV	ERAGE-	-NYJ 17	
<b>BEGIN</b> <b>DEN 20</b> Den 10 DEN 20	<b>TIME</b> <b>2:07</b> 2:12 1:45	<b>PLAYS</b> 5 4 4	<b>YDS</b> 62 -1 15	<b>PEN</b> 0 0 0	<b>NET</b> 62 -1 15	LAST *NYJ 18 DEN 9 DEN 35	<b>RESULT FG</b> Punt Punt	<b>BEGIN</b> NYJ 25 <b>DEN 47</b> NYJ 34	<b>TIME</b> 3:04 <b>3:21</b> 2:03	<b>PLAYS</b> 5 <b>7</b> 3	<b>YDS</b> 19 <b>32</b> 0	<b>PEN</b> 0 <b>15</b> 0	<b>NET</b> 19 <b>47</b> 0	<b>LAST</b> NYJ 44 <b>*DEN 2</b> NYJ 34	RESULT Punt <b>TD</b> Punt
DEN 17 Nyj 43 <b>Nyj 43</b> <b>Den 20</b>	2:45 1:26 <b>4:35</b> 2:32	3 3 10 9	6 5 <b>43</b> 80	-10 -10 <b>0</b> <b>0</b>	-4 -5 <b>43</b> 80	DEN 13 NYJ 48 * <b>NYJ 1</b> <b>NYJ 22</b>	Punt Punt <b>TD</b> TD	NYJ 4 NYJ 25 NYJ 42	0:52 2:51 0:27	3 5 5	3 15 13	0 0 0	3 15 13	NYJ 7 NYJ 40 DEN 45	Punt Punt End of Half
<b>DEN 13</b> DEN 20	<b>4:54</b> 1:48	<b>10</b> 3	<b>83</b> 12	<b>4</b> -20	<b>87</b> -8	* <b>NYJ 4</b> DEN 12	<b>TD</b> Punt	NYJ 20 NYJ 32 <b>NYJ 47</b>	1:58 2:09 <b>3:35</b>	3 4 <b>12</b>	9 2 <b>41</b>	0 0 <b>0</b>	9 2 <b>41</b>	NYJ 29 NYJ 34 * <b>DEN 1</b> 2	Punt Punt <b>2 FG</b>
DEN 8 DEN 6 DEN 29	3:34 1:47 4:09	6 3 9	18 12 24	0 -3 5	18 9 29	DEN 26 DEN 15 NYJ 42	Punt Punt Punt	<b>NYJ 37</b> NYJ 33 NYJ 5 NYJ 18	<b>4:06</b> 1:04 0:41 0:15	<b>9</b> 3 3 1	<b>63</b> 4 -4 7	<b>0</b> 0 0 0	<b>63</b> 4 -4 7	* <b>DEN 2</b> NYJ 37 NYJ 1 NYJ 18	<b>TD</b> Punt INT EndofGame

\*= inside opponent's 20

#### GAME-BY-GAME THIRD DOWNS

			JETS			OPPONEN	ITS
DATE	OPPONENT	MADE	ATT.	PCT.	MADE	ATT.	PCT.
9/7	vs. OAK	5.	12				
9/14	at GB	8.	17	47%	7		
9/22	vs. CHI	6.	15	40%	7		47%
9/28	vs. DET	7.	15		6		40%
10/5	at SD	1.	12				67%
10/12	vs. DEN	5.			7		
Totals				37.6%		90 .	46.7%

#### **GAME-BY-GAME FOURTH DOWNS**

	JETS			OPPONENTS	
MADE	ATT.	PCT.	MADE	ATT.	PCT.
0	0	0%	0	0	0%
	3	67%	0	0	0%
	2	50%	0	0	0%
0	0	0%	0	0	0%
0	1	0%	0	0	0%
	0	000	0    0    0%      2    3    67%      1    2    50%      0    0    0%      0    1    0%      0    0    0%      0    0    0%      0    0%    0%	0    0    0%    0      2    3    67%    0      1    2    50%    0      0    0    0%    0      0    1    0%    0      0    0    0%    0      0    0    0%    0      0    0    0%    0	

#### **GAME-BY-GAME OFFENSIVE STARTERS**

Game 09/07 vs. OAK	<b>QB</b> Smith	<b>RB</b> Johnson	FB Amaro (TE)	TE Cumberland	WR Decker	WR Nelson	<b>LT</b> Ferguson	LG Winters	C Mangold	RG Colon	<b>RT</b> Giacomini
09/14 at GB 09/22 vs. CHI	Smith Smith	Johnson Johnson	Kerley (WR) Bohanon	Cumberland Kerley(WR)	Decker Decker	Nelson Nelson	Ferguson Ferguson	Winters Winters	Mangold Mangold	Colon Colon	Giacomini Giacomini
09/28 vs. DET 10/05 at SD	Smith Smith	lvory lvory	Bohanon Sudfeld (TE)	Cumberland Cumberland	Decker Amaro (TE)	Nelson Salas	Ferguson Ferguson	Winters Winters	Mangold Mangold	Colon Colon	Giacomini Giacomini
10/12 vs. DEN	Smith	lvory	Salas(WR)	Cumberland	Decker	Kerley	Ferguson	Winters	Mangold	Colon	Giacomini
GAME-BY-GAM	VE DEFENSI	/E STARTERS									
Game	END	NT	т	OLB	WILL	MIKE	OLB	CB	CB	S	S
09/07 vs. OAK	Wilkerson	Harrison	Richardson	Coples	Davis	Harris	Pace	Allen	Walls	Pryor	Landry
09/14 at GB	Wilkerson	Harrison	Richardson	Coples	Davis	Harris	Pace	Allen	Walls	Pryor	Landry
09/22 vs. CHI	Wilkerson	Harrison	Richardson	Coples	Davis	Harris	Pace	Allen	Walls	Pryor	Landry
09/28 vs. DET	Wilkerson	Harrison	Richardson	Coples	Davis	Harris	Pace	Allen	Walls	Pryor	Landry
10/05 at SD	Wilkerson	Harrison	Richardson	Coples	Davis	Harris	Pace	Milliner	Walls	Allen	Landry
10/12 vs. DEN	Wilkerson	Harrison	Richardson	Coples	Davis	Harris	Pace	Milliner	Adams	Pryor	Landry

## SUPPLEMENTAL STATS



#### GAME-BY-GAME STATISTICS

											JETS O	FFEN	ISE									
	Fi	irst D	owns			Offense				Net	Passing				Net Ru	shing		P	en	Fu	ım	T.O.P.
Game	т	R	Р	PN	AT	YDS	AVG.	Α	С	1	YDS	TD	SK	AT	YDS	AVĞ	TD	NO	YDS	NO	LST	
9/7 vs. OAK	20	10	9	1	65	402	6.2	29	23	1	190	1	2	34	212	6.2	1	11	105	2	1	34:50
9/14 at GB	19	7	11	1	71	313	4.4	32	16	1	166	1	2	37	147	4.0	2	7	82	1	0	30:26
9/22 vs. CHI	21	3	15	3	72	414	5.8	43	26	2	300	1	3	26	114	4.4	0	6	78	4	1	31:52
9/28 vs. DET	17	8	8	1	62	336	5.4	33	17	1	204	1	2	27	132	4.9	1	6	32	1	1	25:07
10/05 at SD	11	5	4	2	54	151	2.8	31	12	1	60	0	2	21	91	4.3	0	12	94	1	1	21:06
10/12 vs. DEN		1	13	1	62	204	3.3	43	23	1	173	2	4	15	31	2.1	0	2	9	2	1	26:26
Total	103	34	60	9	386	1,820	4.7	211	117	7	1093	6	15	160	727	4.5	4	44	400	12	5	28:18
											OPPO	NEN	TS									
	Fi	irst D	owns			Offense			I	Net	<b>OPPO</b> Passing		TS		Net Ru	shing		P	en	Fu	ım	т.о.р.
Game	Fi T	irst D R	owns P	PN	AT	Offense YDS	AVG.	А	с	Net I			тs sк	AT	Net Ru YDS	shing AVG	TD	Pe NO	en YDS	Fi NO	ım LST	т.о.р.
<b>Game</b> 9/7 vs. OAK	Fi T 11						<b>AVG.</b> 3.2	<b>A</b> 32		Net I 0	Passing		-				<b>TD</b> 0					<b>T.O.P.</b> 25:10
	т			PN	AT	YDS			С	Т	Passing YDS		SK	AT	YDS	AVĞ		NO	YDS		LST	
9/7 vs. OAK 9/14 at GB 9/22 vs. CHI	<b>T</b> 11 25 17	<b>R</b> 2 5 4	<b>P</b> 7 17 11	<b>PN</b> 2 3 2	<b>AT</b> 49 68 63	<b>YDS</b> 158 390 257	3.2 5.7 4.1	32 42 38	<b>C</b> 20 25 23	 0 0 0	Passing YDS 133 310 197	<b>TD</b> 2 3 2	<b>SK</b> 2 4 4	<b>AT</b> 15 22 21	<b>YDS</b> 25 80 60	AVG 1.7 3.6 2.9		<b>NO</b> 4	<b>YDS</b> 20 34 95	NO 1 3 1	LST	25:10 29:34 28:08
9/7 vs. OAK 9/14 at GB 9/22 vs. CHI 9/28 vs. DET	<b>T</b> 11 25 17 17	<b>R</b> 2 5 4 5	<b>P</b> 7 17 11 12	<b>PN</b> 2	<b>AT</b> 49 68 63 65	<b>YDS</b> 158 390 257 360	3.2 5.7 4.1 5.5	32 42 38 34	<b>C</b> 20 25 23 24	Т	Passing YDS 133 310 197 272	<b>TD</b> 2 3 2 2	<b>SK</b> 2 4	<b>AT</b> 15 22 21 27	<b>YDS</b> 25 80 60 88	AVG 1.7 3.6 2.9 3.3		<b>NO</b> 4 3	<b>YDS</b> 20 34 95 33	<b>NO</b> 1	LST	25:10 29:34 28:08 34:53
9/7 vs. OAK 9/14 at GB 9/22 vs. CHI 9/28 vs. DET 10/5 at SD	<b>T</b> 11 25 17 17 21	<b>R</b> 2 5 4	<b>P</b> 7 17 11 12 13	<b>PN</b> 2 3 2	<b>AT</b> 49 68 63 65 71	<b>YDS</b> 158 390 257 360 439	3.2 5.7 4.1 5.5 6.2	32 42 38 34 28	<b>C</b> 20 25 23 24 20	 0 0 0	Passing YDS 133 310 197 272 277	<b>TD</b> 2 3 2	<b>SK</b> 2 4 4 3	<b>AT</b> 15 22 21 27 40	<b>YDS</b> 25 80 60 88 162	AVG 1.7 3.6 2.9 3.3 4.1		<b>NO</b> 4 3 9 5 5 5	<b>YDS</b> 20 34 95 33 76	NO 1 3 1 0 0	LST 0 1 1 0 0	25:10 29:34 28:08 34:53 38:54
9/7 vs. OAK 9/14 at GB 9/22 vs. CHI 9/28 vs. DET	<b>T</b> 11 25 17 17 21	<b>R</b> 2 5 4 5	<b>P</b> 7 17 11 12	<b>PN</b> 2 3 2	<b>AT</b> 49 68 63 65	<b>YDS</b> 158 390 257 360	3.2 5.7 4.1 5.5	32 42 38 34	<b>C</b> 20 25 23 24	 0 0 0	Passing YDS 133 310 197 272	<b>TD</b> 2 3 2 2	<b>SK</b> 2 4 4	<b>AT</b> 15 22 21 27	<b>YDS</b> 25 80 60 88	AVG 1.7 3.6 2.9 3.3		<b>NO</b> 4 3	<b>YDS</b> 20 34 95 33	NO 1 3 1	LST	25:10 29:34 28:08 34:53

.----



## **2014 PLAYER PARTICIPATION**

PLAYER	ΟΑΚ	AT GB	СНІ	DET	AT SD	DEN	AT NE	BUF	AT KC	PIT	AT BUF	ΜΙΑ	AT MIN AT TEN	NE	AT MIA GP/GS/DNP/IA
ABOUSHI, ODAY	DNP	Х	Х	Х	Х	Х									5/0/1/0
ADAMS, PHILLIP	Х	Х	Х	Х	Х	CB									6/1/0/0
ALLEN, ANTONIO	CB	CB	CB	CB	S	Х									6/5/0/0
AMARO, JACE	TE	Х	Х	Х	TE	Х									6/2/0/0
BABIN, JASON	<u>X</u>	X	X	X	<u>X</u>	X									6/0/0/0
BARNES, T.J.	<u>X</u>	IA	IA	X	IA	IA									2/0/0/4
BELLORE, NICK	<u>X</u>	<u>X</u>	X	X	X	X									6/0/0/0
BOHANON, TOMMY	<u> </u>	<u>X</u>	FB	FB	IR	IR									4/2/0/0
BUSH, JOSH	IA	IA	<u>X</u>	<u>X</u>	<u>X</u>	IA									3/0/0/3
COLON, WILLIE	RG	RG	RG	RG	RG	RG									<u> </u>
CONNER, JOHN COPLES, QUINTON	NWT OLB	<u>NWT</u> OLB	<u>NWT</u> OLB	<u>NWT</u> OLB	X OLB	X OLB									6/6/0/0
CUMBERLAND, JEFF	TE	TE	X	TE	TE	TE									6/5/0/0
DAVIS, DEMARIO	WILL	WILL	WILL	WILL	WILL	WILL									6/6/0/0
DECKER, ERIC	WR	WR	WR	WR	IA	WR									5/5/0/1
DOUZABLE, LEGER	X	X	X	X	X	X									<u> </u>
DOZIER, DAKOTA	IA	IA	IA	IA	IA	IA									0/0/0/6
EDDS, A.J.	X	IA	IA	IA	IA	x									2/0/0/4
ELLIS, KENRICK	X	X	X	IA	IA	<u>х</u>									4/0/0/2
ENEMKPALI, IKEMEFUNA	IA	IA	IA	IA	X	IA									1/0/0/5
FERGUSON, D'BRICKASHAW	LT	LT	LT	LT	LT	LT									6/6/0/0
FOLK, NICK	х	х	х	х	Х	х									6/0/0/0
FREEMAN, DALTON	х	х	х	х	х	х									6/0/0/0
GIACOMINI, BRENO	RT	RT	RT	RT	RT	RT									6/6/0/0
<u>GRAHAM, T.J.</u>	NWT	NWT	NWT	NWT	Х	х									2/0/0/0
HAKIM, SAALIM	х	Х	х	х	Х	х									6/0/0/0
HARRIS, DAVID	MIKE	MIKE	MIKE	MIKE	MIKE	MIKE									6/6/0/0
HARRISON, DAMON	NT	NT	NT	NT	NT	NT									6/6/0/0
IJALANA, BEN	IA	IA	IA	IA	IA	IA									0/0/0/6
IVORY, CHRIS	Х	Х	Х	RB	RB	RB									6/3/0/0
JARRETT, JAIQUAWN	Х	Х	Х	Х	Х	Х									6/0/0/0
JOHNSON, CHRIS	RB	RB	RB	Х	Х	Х									6/3/0/0
KERLEY, JEREMY	Х	WR	WR	Х	Х	WR									6/3/0/0
LANDRY, DAWAN	S	S	S	S	S	S									6/6/0/0
<u>LANKSTER, ELLIS</u>	NWT	Х	Х	NWT	NWT	NWT									2/0/0/0
LEWIS, LEQUAN	PS	PS	PS	X	PS	NWT									1/0/0/0
MANGOLD, NICK	С	С	С	С	С	С									6/6/0/0
MCFADDEN, LEON	IA	NWT	NWT	NWT	NWT	NWT									0/0/0/1
MILLINER, DEE	IA	X	IA	IA	CB	CB									3/2/0/3
NELSON, DAVID	WR	WR	WR	WR	<u>X</u>	IA									5/4/0/1
OWUSU, CHRIS	NWT	NWT	NWT	NWT	IA	IA									0/0/0/2
PACE, CALVIN	OLB	OLB	OLB	OLB	OLB	OLB									6/6/0/0
<u>POWELL, BILAL</u> POWELL, WALTER	<u> </u>	<u>X</u>	X IA	X X	<u>x</u>	X X									<u> </u>
PRYOR, CALVIN	S	<u>IA</u> S	<u> </u>	<u> </u>	X	<u> </u>									6/5/0/0
PURDUM, TANNER	<u> </u>	<u> </u>	<u> </u>	<u> </u>	X	<u> </u>									6/0/0/0
QUIGLEY, RYAN	X	X	X	X	X	X									6/0/0/0
REILLY, TREVOR	X	X	X	X	X	X									6/0/0/0
RICHARDSON, SHELDON	 T	 T	 T	 T	 T	 T									6/6/0/0
SALAS, GREG	x	x	x	x	WR	WR									6/2/0/0
SAUNDERS, JALEN	<u>х</u>	<u>х</u>	<u>х</u>	IA	NWT	NWT									3/0/0/1
SMITH, GENO	QB	QB	QB	QB	QB	QB									6/6/0/0
SUDFELD, ZACH	X	X	X	X	TE	X									6/1/0/0
VICK, MICHAEL	x	<u>х</u>	x	DNP	X	DNP									4/0/2/0
WALLS, DARRIN	СВ	CB	СВ	CB	CB	X									6/5/0/0
WILKERSON, MUHAMMAD	DL	DL	DL	DL	DL	DL									6/6/0/0
WILSON, KYLE	X	X	X	X	X	X									6/0/0/0
WINTERS, BRIAN	LG	LG	LG	LG	LG	LG									6/6/0/0

#### ITALICS = NOT WITH TEAM

#### KEY:

X - PLAYED; DNP - DID NOT PLAY; IA - INACTIVE; IR - INJURED RESERVE; NWT - NOT WITH TEAM; PS - PRACTICE SQUAD; R/SUS - RESERVE/SUSPENDED; R/RET - RESERVE RETIRED; EXPT - ON EXEMPT LIST

## **2014 PERSONNEL MOVES**



		141	NUARY		TE	Terrence Miller	Signed, Undrafted Free Agent
6 8 14 15	DB	Ras-I Dowling Patrick Ford Lowell Rose Jacolby Ashworth Nick Taylor Brandon Hardin	Signed, Reserve/Future Contract Signed, Reserve/Future Contract Signed, Reserve/Future Contract Signed, Reserve/Future Contract Signed, Reserve/Future Contract Signed, Reserve/Future Contract	13 16 19	RB	Brent Qvale Zach Thompson Chad Young Nick Taylor Tevon Conrad Daryl Richardson Jacolby Ashworth Dwight Jones	Signed, Undrafted Free Agent Signed, Undrafted Free Agent Signed, Undrafted Free Agent Released Claimed off Waivers (SL) Released Released
		FEB	RUARY		LB OL	A.J. Edds Markus Zusevics	Signed, Free Agent Signed, Free Agent
5 10		Thomas McGaughey Tony Sparano, Jr.	Named Special Teams Coordinator Promoted to Offensive Assistant				UNE
28	К	Eric Smith Nick Folk	Named Seasonal Intern Designated with Franchise Tag	18 19	RB TF	Mike Goodson Terrence Miller	Released Released
		Μ	ARCH	15	K P	Andrew Furney Jacob Schum	Signed, Free Agent Signed, Free Agent
5	CB CB	Johnny Patrick Ellis Lankster	Claimed off of Waivers (SD) Re-signed		•		JULY
8 9 10 11 13	CB TE CB WR K	Darrin Walls Jeff Cumberland Antonio Cromartie Santonio Holmes Nick Folk Breno Giacomini	Re-Signed Re-Signed Released Released Signed, Multi-Year Agreement Signed, UFA (SEA)	23 24 27		Lowell Rose Antwan Barnes Willie Colon Jason Babin Willie Colon	Released Placed on Active/PUP Placed on Active/PUP Signed, Free Agent Removed from Active/PUP
	WR	Eric Decker	Signed, UFA (DEN)			AU	GUST
19 21	DL LB G QB QB CB	Leger Douzable Calvin Pace Willie Colon Mark Sanchez Michael Vick Jeremy Reeves	Re-Signed Re-Signed Released Signed, UFA (PHI) Signed, Free Agent	1 2 5 12		Brandon Hardin Michael Smith Bruce Campbell Jermaine Cunningham Tim Fugger	Released
		A	PRIL	13		LeQuan Lewis Tim Fugger	Signed, Free Agent Placed on IR
1 16	WR CB RB	Jacoby Ford Dimitri Patterson Chris Johnson	Signed, UFA (OAK) Signed, Free Agent Signed, Free Agent	20	WR CB TE T	Shaquelle Evans Dexter McDougle Colin Anderson Bruce Campbell	Placed on IR Placed on IR Released Released
			MAY		WR LB	Michael Campbell Steele Divitto	Released Released
8 9 10	S TE CB WR OL LB CB WR LB QB	Calvin Pryor Jace Amaro Dexter McDougle Jalen Saunders Shaquelle Evans Dakota Dozier Jeremiah George Brandon Dixon Quincy Enunwa Ikemefuna Enemkpal Tajh Boyd	Selected in the NFL Draft (1st) Selected in the NFL Draft (2nd) Selected in the NFL Draft (2nd) Selected in the NFL Draft (3rd) Selected in the NFL Draft (4th) Selected in the NFL Draft (4th) Selected in the NFL Draft (4th) Selected in the NFL Draft (5th) Selected in the NFL Draft (6th) Selected in the NFL Draft (6th) Selected in the NFL Draft (6th) Selected in the NFL Draft (6th)	30	CB WR OL K DE P RB FB OL QB G	Ras-I Dowling Jacoby Ford Patrick Ford Andrew Furney Anthony Grady Jacob Schum Michael Smith Chad Young Markus Zusevics Tajh Boyd Will Campbell	Released Released Released Released Released Released Released Released Released Released
11	LB T LB DE DL	Trevor Reilly Tevon Conrad Steele Divitto Anthony Grady Kerry Hyder	Selected in the NFL Draft (7th) Signed, Undrafted Free Agent Signed, Undrafted Free Agent Signed, Undrafted Free Agent Signed, Undrafted Free Agent		LB CB LB DT WR	Troy Davis Brandon Dixon A.J. Edds Tevita Finau Clyde Gates	Released Released Released Released



## **2014 PERSONNEL MOVES**

### AUGUST cont.

	RB	Alex Green	Released
	WR	Stephen Hill	Released
	DL	Kerry Hyder	Released
	LB	Garrett McIntyre	Released
	S	Rontez Miles	Released
	ΤE	Chris Pantale	Released
	CB	Johnny Patrick	Released
	CB	Dimitri Patterson	Released
	Т	Brent Qvale	Released
	CB	Jeremy Reeves	Released
	RB	Daryl Richardson	Released
	G	Caleb Schlauderaff	Released
30	QB	Matt Simms	Released
	DL	Zach Thompson	Released
	LB	Antwan Barnes	Placed on Reserve/PUP
31	CB	LeQuan Lewis	Released
	CB	Leon McFadden	Claimed Off Waivers (CLV)
	DT	Tevita Finau	Signed, Practice Squad
	DL	Kerry Hyder	Signed, Practice Squad
	S	Rontez Miles	Signed, Practice Squad
	ΤE	Chris Pantale	Signed, Practice Squad
	Т	Brent Qvale	Signed, Practice Squad
	RB	Daryl Richardson	Signed, Practice Squad
	QB	Matt Simms	Signed, Practice Squad

#### SEPTEMBER

1	CB LB WR LB	Philip Adams A.J. Edds Quincy Enunwa Jeremiah George	Signed, Free Agent Signed, Free Agent Released Released
	CB	Fllis Lankster	Released
		LeQuan Lewis	Signed, Practice Squad
	-	Walter Powell	Claimed Off Waivers (ARZ)
2	WR	Quincy Enunwa	Signed, Practice Squad
	LB	Jeremiah George	Signed, Practice Squad
11	СВ	Leon McFadden	Released
12	СВ	Ellis Lankster	Signed, Free Agent
23	LB	Jeremiah George	Signed from Practice Squad (JAX)
	СВ	Ellis Lankster	Released
	CB	Brandon Smith	Signed, Practice Squad
24	CB	Marcus Williams	Signed, Practice Squad
	CB	LeQuan Lewis	Signed from Practice Squad
29	WR	T.J. Graham	Signed, Free Agent
	WR	Jalen Saunders	Released
	CB	LeQuan Lewis	Released
	WR	Chris Owusu	Signed, Free Agent
30	FB	Tommy Bohanon	Placed on IR
	FB	John Conner	Signed, Free Agent
	CB	LeQuan Lewis	Signed, Practice Squad
	CB	Brandon Smith	Released, Practice Squad

### OCTOBER

7 CB LeQuan Lewis CB DeShaun Phillips Released Signed, Practice Squad

## **BUILDING THE JETS**



### NFL DRAFT (22)

Year	Player	Round
2006	D'Brickashaw Ferguson	(1a)
	Nick Mangold	(1b)
2007	David Harris	(2)
2010	Kyle Wilson	(1)
2011	Muhammad Wilkerson	(1)
	Kenrick Ellis	(3)
	Bilal Powell	(4)
	Jeremy Kerley	(5)
2012	Quinton Coples	(1)
	Demario Davis	(3)
	Josh Bush	(6a)
	Antonio Allen	(7a)
2013	Dee Milliner	(1a)
	Sheldon Richardson	(1b)
	Geno Smith	(2)
	Brian Winters	(3)
	Oday Aboushi	(5)
2014	Calvin Pryor	(1)
	Jace Amaro	(2)
	Dakota Dozier	(4c)
	Ikemefuna Enemkpali	(6c)
	Trevor Reilly	(7)

### **UNDRAFTED FREE AGENTS (4)**

#### Year Player

- 2010 Jeff Cumberland
- 2011 Nick Bellore
- 2012 Damon Harrison
- 2013 Dalton Freeman

### **TRADES/WAIVERS (4)**

**Previous Team** 

(W-IND)

(T-NO) (W-NE) (W-ARZ)

Year	Player
2013	Ben Ijalana
	Chris Ivory
	Zach Sudfeld
2014	Walter Powell

### FREE AGENTS (23)

Year	Player	How Acquired
2008	Calvin Pace	(UFA-ARZ)
2010	Nick Folk	(FA)
	Tanner Purdum	(Reserve/Future)
2012	Jaiquawn Jarrett	(Reserve/Future)
	Darrin Walls	(FA)
2013	T.J. Barnes	(FA)
	Willie Colon	(FA)
	Leger Douzable	(FA)
	Saalim Hakim	(FA)
	Dawan Landry	(FA)
	David Nelson	(FA)
	Ryan Quigley	(FA)
	Greg Salas	(FA)
2014	Phillip Adams	(FA)
	Jason Babin	(FA)
	John Conner	(FA)
	Eric Decker	(UFA-DEN)
	A.J. Edds	(FA)
	Breno Giacomini	(UFA-SEA)
	T.J. Graham	(FA)
	Chris Johnson	(FA)
	Charles Owusu	(FA)
	Michael Vick	(UFA-PHI)

#### **INJURED RESERVE (4)**

Player	How Acquired	Year	
Tommy Bohanon	Draft	2013	
Jermaine Cunningham	Free Agent	2013	
Shaquelle Evans	Draft	2014	
Dexter McDougle	Draft	2014	

### PHYSICALLY UNABLE TO PERFORM (1)

Player	How Acquired	Year
Antwan Barnes	UFA (SD)	2013

UFA=Unrestricted Free Agent RFA=Restricted Free Agent FA=Free Agent T=Trade W=Waivers D=Draft



## **ROSTER BREAKDOWN**

### **ROSTER COMPARISION:**

Here's how the Jets Opening Day Rosters under Coach Ryan compare:

	2009	2010	2011	2012	2013	2014
Rookies and first-year players	7	9	9	7	9	10
Players with three-years-or less of NFL experience	22	21	28	27	32	26
Players aged-30-or-older	12	12	11	6	5	9
Players drafted by the Jets	21	22	19	25	22	26
Average age of roster	26.9	27.0	26.7	26.2	25.6	25.9
Average years of NFL experience of roster	4.9	5.1	4.5	4.1	3.8	4.2

#### **ROSTER NOTABLES:**

#### No. of First-Round Draft Picks (Drafted By): 12

Jason Babin (HST), Quinton Coples (NYJ), D'Brickashaw Ferguson (NYJ), Chris Johnson (TEN), Nick Mangold (NYJ), Dee Milliner (NYJ), Calvin Pace (ARZ), Calvin Pryor (NYJ), Sheldon Richardson (NYJ), Muhammad Wilkerson (NYJ), Kyle Wilson (NYJ), Michael Vick (ATL)

#### No. of Undrafted Players (Original Team): 13

T.J. Barnes (JAX), Nick Bellore (NYJ), Jeff Cumberland (NYJ), Leger Douzable (MIN), Dalton Freeman (NYJ), Saalim Hakim (DAL), Damon Harrison (NYJ), Chris Ivory (NO), Chris Owusu (SF), Tanner Purdum (KC), Ryan Quigley (CHI), Zach Sudfeld (NE), Darrin Walls (ATL)

#### No. of Players from Non-FBS Schools (School): 7

Phillip Adams (South Carolina State), Dakota Dozier (Furman), Kenrick Ellis (Hampton), Saalim Hakim (Palomar College), Damon Harrison (William Penn), Chris Ivory (Tiffin), Tanner Purdum (Baker)

#### ROSTER SUPERLATIVES:

Longest Tenured Player	9	D'Brickashaw Ferguson, Nick Mangold
Youngest Player		Calvin Pryor
Oldest Player		Jason Babin
Most Experience		Michael Vick
Tallest Player	6-7	Breno Giacomini, Zach Sudfeld
Shortest Player	5-9	Jeremy Kerley
Furthest Away From Home (in miles)	2,950	Zach Sudfeld

#### **NOTABLE NUMBERS:**

States represented on roster 20	
State with most players on roster9	Florida
School with most players on roster	Louisville, Wake Forest
Players from New York on the roster4	Oday Aboushi, Willie Colon, D'Brickashaw Ferguson, Jaiquawn Jar- rett
Players from New Jersey on the roster	Ben Ijalana, Muhammad Wilkerson, Kyle Wilson
Coaches who played in the NFL99	Louie Aguiar, Mike Devlin, Karl Dunbar, Ron Heller, Sanjay Lal, An- thony Lynn, Tim McDonald, Eric Smith, Dennis Thurman
BCS National Champions on the roster	Nick Mangold, David Nelson, Dee Milliner

## **ROSTER BY EXPERIENCE**



		POS	нт	wт	AGE	EXP	COLLEGE	HOMETOWN	HOW ACQ.
FOURTEENTH YEAR (1) 1 VICK, MICHAEL		QB	6-0	215	34	14	VIRGINIA TECH	NEWPORT NEWS, VA	UFA-14 (PHI)
	ELTH YEAR (1)								
97	PACE, CALVIN	LB	6-4	265	33	12	WAKE FOREST	DOUGLASVILLE, GA	UFA-08 (ARZ)
	VENTH YEAR (1)								
58	BABIN, JASON	LB	6-3	267	34	11	WESTERN MICHIGAN	PAW PAW, MI	FA-14
		G	6.2	215	21	0			FA 12
66 60	COLON, WILLIE FERGUSON, D'BRICKASHAW		6-3 6-6	315 310	31 30	9 9	HOFSTRA VIRGINIA	BRONX, NY FREEPORT, NY	FA-13 D1A-06
26	LANDRY, DAWAN	S	6-1	212	31	9	GEORGIA TECH	AMA, LA	FA-13
74	MANGOLD, NICK	С	6-4	307	30	9	OHIO STATE	CENTERVILLE, OH	D1B-06
EIG	HTH YEAR (2)								
2	FOLK, NICK	К	6-1	222	29	8	ARIZONA	HOLLYWOOD, CA	FA-10
52	HARRIS, DAVID	LB	6-2	250	30	8	MICHIGAN	GRAND RAPIDS, MI	D2-07
SEV	'ENTH YEAR (3)								
78	DOUZABLE, LEGER	DL	6-4	284	28	7	CENTRAL FLORIDA	TAMPA, FL	FA-13
68	GIACOMINI, BRENO	Т	6-7	318	29	7	LOUISVILLE	CAMBRIDGE, MA	UFA-14 (SEA)
21	JOHNSON, CHRIS	RB	5-11	203	29	7	EAST CAROLINA	ORLANDO, FL	FA-14
	TH YEAR (8)			405		_			
24	ADAMS, PHILLIP	CB FB	5-11	195	26 27	5 5	SOUTH CAROLINA STATE	ROCK HILL, SC	FA-14
38 85	CONNER, JOHN CUMBERLAND, JEFF	гв ТЕ	5-11 6-4	245 260	27	5	KENTUCKY ILLINOIS	WEST CHESTER, OH COLUMBUS, OH	FA-14 FA-10
87	DECKER, ERIC	WR	6-3	200	27	5	MINNESOTA	COLD SPRING, MN	UFA-14 (DEN)
33	IVORY, CHRIS	RB	6-0	222	26	5	TIFFIN	LONGVIEW, TX	T-13 (NO)
86	NELSON, DAVID	WR	6-5	215	27	5	FLORIDA	WICHITA FALLS, TX	FA-13
46	PURDUM, TANNER	LS	6-3	270	30	5	BAKER	WACO, TX	FA-10
20	WILSON, KYLE	СВ	5-10	190	27	5	BOISE STATE	PISCATAWAY, NJ	D1-10
	JRTH YEAR (10)								
54	BELLORE, NICK	LB	6-1	250	25	4	CENTRAL MICHIGAN	WHITEFISH BAY, WI	FA-11
93 55	ELLIS, KENRICK	DT LB	6-4 6-4	346	26 27	4 4	HAMPTON IOWA	GREENACRES, FL	D3-11
55 10	EDDS, A.J. GRAHAM, T.J.	LB WR	6-4 5-11	256 188	27	4	NORTH CAROLINA STATE	MARION, IN RALEIGH, NC	FA-14 FA-14
71	IJALANA, BEN	Т	6-4	322	25	4	VILLANOVA		W-13 (IND)
11	KERLEY, JEREMY	WR	5-9	188	25	4	TCU	Ηυττο, τχ	D5-11
29	POWELL, BILAL	RB	5-10	204	25	4	LOUISVILLE	LAKELAND, FL	D4-11
17	SALAS, GREG	WR	6-2	210	26	4	HAWAII	CHINO, CA	FA-13
30	WALLS, DARRIN	CB	6-0	190	26	4		PITTSBURGH, PA	FA-12
96	WILKERSON, MUHAMMAD	DL	6-4	315	24	4	TEMPLE	LINDEN, NJ	D1-11
	RD YEAR (7)	<b>c</b>	<b>C A</b>	240	26	2		0.041.4.51	D74 43
39	ALLEN, ANTONIO BUSH, JOSH	S S	6-1 5-11	210 205	26 25	3 3	SOUTH CAROLINA WAKE FOREST	OCALA, FL LEXINGTON, NC	D7A-12 D6A-12
32 98	COPLES, QUINTON	LB	6-6	205	23	3	NORTH CAROLINA	KINSTON, NC	D1-12
56	DAVIS, DEMARIO	LB	6-2	239	25	3	ARKANSAS STATE	BRANDON, MS	D3-12
94	HARRISON, DAMON	DL	6-4	350	25	3	WILLIAM PENN	LAKE CHARLES, LA	FA-12
37	JARRETT, JAIQUAWN	S	6-0	196	25	3	TEMPLE	BROOKLYN, NY	FA-12
14	OWUSU, CHRIS	WR	6-2	200	24	3	STANFORD	WESTLAKE VILLAGE, CA	FA-14
SEC	OND YEAR (8)								
75	ABOUSHI, ODAY	OL	6-5	308	23	2	VIRGINIA	BROOKLYN, NY	D5-13
15	HAKIM, SAALIM	WR	5-11	188	24	2	PALOMAR COLLEGE	ATLANTA, GA	FA-13
27 4	MILLINER, DEE QUIGLEY, RYAN	CB P	6-0 6-3	201 188	23 24	2 2	ALABAMA BOSTON COLLEGE	MILLBROOK, AL LITTLE RIVER, SC	D1A-13 FA-13
4 91	RICHARDSON, SHELDON		6-3	294	23	2	MISSOURI	ST. LOUIS, MO	D1B-13
7	SMITH, GENO	QB	6-3	221	23	2	WEST VIRGINIA	MIAMI, FL	D2-13
44	SUDFELD, ZACH	TE	6-7	260	25	2	NEVADA	SANTA CRUZ, CA	W-13 (NE)
67	WINTERS, BRIAN	G	6-4	320	23	2	KENT STATE	HUDSON, OH	D3-13
ROO	OKIE/FIRST YEAR (8)								
88	AMARO, JACE	TE	6-5	265	22	R	TEXAS TECH	SAN ANTONIO, TX	D2-14
99	BARNES, T.J.	NT	6-7	364	24	1	GEORGIA TECH	ENTERPRISE, AL	FA-13
70 E 1	DOZIER, DAKOTA	OL	6-4 6-1	313	23	R		WEST COLUMBIA, SC	D4C-14
51 63	ENEMKPALI, IKEMEFUNA FREEMAN, DALTON	LB C	6-1 6-5	261 291	23 24	R 1	LOUISIANA TECH CLEMSON	PFLUGERVILLE, TX PELION, SC	D6C-14 FA-13
63 18	POWELL, WALTER	WR	6-0	189 189	24	R	MURRAY STATE	ST. LOUIS, MO	W-14 (ARZ)
25	PRYOR, CALVIN	S	5-11	207	22	R	LOUISVILLE	PORT ST. JOE, FL	D1-14
57	REILLY, TREVOR	LB	6-5	245	26	R	UTAH	VALLEY CENTER, CA	D7-14



## **ROSTER BY POSITION**

NO.	NAME	нт	WT	COLLEGE	NOTE
QUA	RTERBACKS (2)				
7	Smith, Geno	6-3	221	West Virginia	Against OAK, improved to 2-0 in season openers and completed a career best 82.1% of his passes (23-of-28) and
					threw for 221 yards and one touchdown for a 96.6 rating.
1	Vick, Michael	6-0	215	Virginia Tech	NFL's all-time leader in rushing yards by a QB (5,874), and only player ever to eclipse 20,000 yards passing and 5,000 yards rushing.
RUN	INING BACKS (4)				
38	Conner, John	5-11	245	Kentucky	In first stint with NYJ before resigning after Week Four (9/30), played in 35 games from 2010-12 and scored two TDs.
33	lvory, Chris	6-0	222	Tiffin	Recorded a 71-yard TD run, a new career-long rush, and finished with over 100 yards for the 6th time in his career. vs. OAK
21	Johnson, Chris	5-11	203	East Carolina	Gained 61 yards of total offense and scored his first rushing touchdown as a Jet vs. DET (9/28).
29	Powell, Bilal	5-10	204	Louisville	Had a career year in 2013 and gained 697 yards on 176 carries (4.0 avg.) and had 36 receptions for 272 yards (7.6 avg.).
	E RECEIVERS (8)	<b>C D</b>	244		
87	Decker, Eric	6-3	214	Minnesota	Scored his third TD of 2014 and caught six passes for 54 yards vs. DEN (10/12).
10 15	T.J. Graham Hakim, Saalim	5-11 5-11	188 188	N.C. State Palomar College	In-season signing (9/29) played in 31 games with BUF from 2012-13 and caught his first pass as a Jet vs. DEN (10/12). Returned two kickoffs for 65 yards, including a 44-yard long to begin the game vs. OAK, and saw action on defense.
11	Kerley, Jeremy	5-11 5-9	188	TCU	On MNF vs. CHI, scored his first touchdown of the season, a 19-yard reception, and totaled 7 receptions for 81 yards.
86	Nelson, David	6-5	215	Florida	Finished tied for second on the team in receptions (36) after signing prior to the fifth game of the season in 2013.
14	Owusu, Chris	6-2	200	Stanford	Saw action in 17 games for TB from 2012-14 and scored his first-career TD, a 19-yard rec. in Week One vs. CAR (9/7).
18	Powell, Walter	6-0	189	Murray State	2014 6th round pick (ARZ) returned six kickoffs vs. DEN (10/12), averaging 25.5 yards a return, including a 36-yard long.
17	Salas, Greg	6-2	210	Hawaii	Avg. 19.4 yards per rec. since signing with the team $(10/15/13)$ and finished with two catches for 60 yards vs. DET $(9/28)$ .
	,				
TIGH	HT ENDS (3)				
88	Amaro, Jace	6-5	265	Texas Tech	In Week Six vs. DEN, scored his first-career touchdown and set new career-bests in receptions (10) and yards (68).
85	Cumberland, Jeff	6-4	260	Illinois	In the Week One win vs. OAK (9/7), had a team-long 26-yard reception and totaled four receptions for 50 yards.
44	Sudfeld, Zach	6-7	260	Nevada	Logged two receptions for 46 yards, both of 20+ yards vs. NO last season (11/3/13).
	(-)				
	ENSIVE LINE (9)				
75	Aboushi, Oday	6-5	308	Virginia	Saw action at left guard last week vs. DEN after replacing an injured Brian Winters.
66 70	Colon, Willie	6-3 6-4	315	Hofstra	Has started all 84 games he has played during his career.
70 60	Dozier, Dakota Ferguson, D'Brickashaw		313 310	Furman Virginia	Selected in the fourth round (137th overall) in the 2014 NFL Draft. Only missed one play in his career, starting in 134 straight games, 2nd amongst active NFL players.
63	Freeman, Dalton	6-5	291	Clemson	In the 2014 season opening victory vs. OAK, made his NFL debut and appeared on special teams.
68	Giacomini, Breno	6-7	318	Louisville	Starter on the SEA Super Bowl XLVIII-winning team has started every game at right tackle for the Jets this season.
71	Ijalana, Ben	6-4	322	Villanova	Has spent all of the 2013 and 2014 seasons on the active roster.
74	Mangold, Nick	6-4	307	Ohio State	Appeared in 132 of a possible 134 games since being drafted in 2006.
67	Winters, Brian	6-4	320	Kent State	Helped block for the second 200-yard rushing performance of his NFL career in the home win vs. OAK (9/7).
	(-)				
	ENSIVE LINE (6)	c 7	264	Conversion To alt	Marda his NEL debut is Marda Oscara OAK (0/2) and listed up as the defension list
99 78	Barnes, T.J.	6-7 6-4	364	Georgia Tech Central Florida	Made his NFL debut in Week One vs. OAK (9/7) and lined up on the defensive line. In Week Six vs. DEN, recorded his first sack of the season, dropping Peyton Manning for a loss of seven yards.
93	Douzable, Leger Ellis, Kenrick	6-4 6-4	284 346	Hampton	Was a key cog in helping hold the OAK offense to 25 rushing yards in Week One.
93 94	Harrison, Damon	6-4 6-4	340	William Penn	Tied a career best with seven total tackles at GB.
91	Richardson, Sheldon	6-3	294	Missouri	Recorded his 3rd sack of 2014 at SD and registered a sack in three consecutive games for the first time in his career.
96	Wilkerson, Muhammad		315	Temple	Leads the team in sacks (4) and sack yards (28.5) after registering his fourth sack of the season last week vs. DEN.
				·	
	BACKERS (9)		267		
58	Babin, Jason	6-3	267	Western Michigan	In his first game as a Jet, recorded a sack for a loss of seven yards, his fifth-consecutive Week One sack.
54 08	Bellore, Nick	6-1 6-6	250	Central Michigan North Carolina	Led team in special teams tackles the last three years, finishing with 27 in 2013 and adding four more in 2014. In the first quarter at GB, registered his first sack of the season and 11th of his career.
98 56	Coples, Quinton Davis, Demario	6-6 6-2	290 239	Arkansas State	In the first quarter at GB, registered his first sack of the season and 11th of his career. Notched two sacks in 2014, a new personal single-season career high, and is second on the team with 53 tackles.
55	A.J. Edds	6-4	255	lowa	Made his Jets debut vs. OAK, his first NFL game since 2011 and saw action on special teams.
51	Enemkpali, Ikemefuna	6-1	261	Louisiana Tech	Appeared in his first NFL game at SD (10/5) and saw action on defense and special teams.
52	Harris, David	6-2	250	Michigan	Notched 14 tackles at SD, the most by a Jet in a game this season, and leads the team with 57 tackles.
97	Pace, Calvin	6-4	265	Wake Forest	Sacked Philip Rivers twice for losses of four and five yards and ranks second on the team in sacks (3.5) in 2014.
57	Reilly, Trevor	6-5	245	Utah	Tallied his first-career tackle on Monday Night Football vs. CHI (9/22).
	ENSIVE BACKS (9)	F 44	105	County Counting Chats	
24	Adams, Phillip	5-11 6 1	195	South Carolina State	In the second quarter at SD, picked off Philip Rivers for this first interception as a Jet.
39 32	Allen, Antonio Bush, Josh	6-1 5-11	210 205	South Carolina Wake Forest	Made the start vs. CHI and totaled 10 tackles and two passes defensed. Played in all 16 games for the second consecutive season in 2013.
32 37	Jarrett, Jaiquawn	5-11 6-0	205 196	Temple	Registered his 1st-career half-sack vs. DET, combining with Dawan Landry to sack Matthew Stafford for a one-yard loss.
26	Landry, Dawan	6-1	212	Georgia Tech	Totalled 10 tackles and recorded a half-sack for a half-yard loss vs. DET.
20	Milliner, Dee	6-0	201	Alabama	Returned from injury in Week Five and tallied four tackles, including one for a loss, and had two passes defensed.
25	Pryor, Calvin	5-11	207	Louisville	2014 first-round draft pick notched his first-career half-sack in Week Four vs. DET.
30	Walls, Darrin	6-0	190	Notre Dame	Last Week vs. DEN, totalled four tackles and had two passes defensed.
20	Wilson, Kyle	5-10	190	Boise State	Primary slot cornerback tallied four tackles at GB.
	CIALISTS (3)	6.1	222	Arizona	Mode four of four FC trice up CIII and has some studies 42 of 45 otherwise (62,260). It is the studies of the
2	Folk, Nick Burdum, Tanner	6-1 6-3	222 270	Arizona Baker	Made four-of-four FG tries vs. CHI and has connected on 42-of-45 attempts (93.3%) since the start of the 2013 season. Has served as the team's long snapper for every game for the last five seasons (70 consecutive games).
46 4	Purdum, Tanner Quigley, Ryan	6-3 6-3	188	Baker Boston College	Currently ranks second in the NFL in net yards per punt (44.6) and is tied for fifth in punts inside the 20-yard line (11).
4	Quigicy, Nyan	0.0	100	Doston Concee	contentry ranks second in the million net yards per pant (444.0) and is dealton inth in pants inside the 20-ydfu line (11).

## **DEPTH CHART**



WR	11 Jeremy Kerley	86 David Nelson	10 T.J. Graham <u>18 Walter Powell</u>
LT	60 D'Brickashaw Ferguson	71 Ben Ijalana	
LG	67 Brian Winters	75 Oday Aboushi	
С	74 Nick Mangold	63 Dalton Freeman	
RG	66 Willie Colon	<u>70 Dakota Dozier</u>	
RT	68 Breno Giacomini	71 Ben Ijalana	
ΤE	85 Jeff Cumberland	88 Jace Amaro	44 Zach Sudfeld
WR	87 Eric Decker	17 Greg Salas	15 Saalim Hakim
			14 Chris Owusu
QB	7 Geno Smith	1 Michael Vick	
FB	38 John Conner		
RB	33 Chris Ivory/21 Chris Johnson	29 Bilal Powell	
DEFEN	SE		
	06 Muhammad Wilkorson	79 Logor Douzabla	

#### C

OFFENSE

END	96 Muhammad Wilkerson	78 Leger Douzable	
NT	94 Damon Harrison	93 Kenrick Ellis	
Т	91 Sheldon Richardson	99 T.J. Barnes	
OLB	98 Quinton Coples	58 Jason Babin	5
WILL	56 Demario Davis	55 A.J. Edds	
MIKE	52 David Harris	54 Nick Bellore	
OLB	97 Calvin Pace	<u>57 Trevor Reilly</u>	
CB	39 Antonio Allen	20 Kyle Wilson	2
CB	27 Dee Milliner	30 Darrin Walls	
S	<u>25 Calvin Pryor</u>	37 Jaiquawn Jarrett	
S	26 Dawan Landry	32 Josh Bush	

### 51 Ikemefuna Enemkpali

24 Phillip Adams

#### **SPECIAL TEAMS**

- 2 Nick Folk К
- Ρ 4 Ryan Quigley
- 4 Ryan Quigley Н
- PR 18 Walter Powell
- KR 18 Walter Powell 15 Saalim Hakim
- LS 46 Tanner Purdum

**Rookies are Underlined** 

11 Jeremy Kerley



## **2014 DEFENSIVE STATISTICS**

Player	Totals	Tackles	Assists	TFL	Sacks/Yds	QH	INT/Yds	PD	FF	FR/Yds
David Harris	57	36	21	1	1.0/10.0	1	-	-	1	-
Demario Davis	53	32	21	4	2.0/22.0	5	-	1	-	1/0
Dawan Landry	48	32	16	-	1.5/11.5	2	-	1	-	-
Muhammad Wilkersor	า 37	29	8	6	4.0/28.5	14	-	2	-	-
Antonio Allen	28	22	6	1	-	-	-	6	-	-
Damon Harrison	28	17	11	-	-	1	-	-	-	-
Calvin Pryor	27	17	10	1	0.5/1.5	-	-	2	-	-
Sheldon Richardson	26	19	7	1	3.0/17.0	19	-	2	1	1/0
Calvin Pace	23	15	8	4	3.5/21.0	3	-	-	-	-
Darrin Walls	17	16	1	2	-	1	-	6	-	-
Leger Douzable	15	9	6	2	1.0/7	5	-	-	-	-
Kyle Wilson	9	9	0	1	-	-	-	1	-	-
Dee Milliner	8	6	2	1	-	-	-	2	-	-
Phillip Adams	8	5	3	-	-	-	1/0	2	-	-
Jaiquwan Jarrett	8	4	4	1	0.5/0.5	-	-	-	-	-
Jason Babin	8	4	4	-	1.0/7.0	3	-	-	-	-
Quinton Coples	7	3	4	1	1.0/4.0	8	-	1	1	-
Trevor Reilly	6	0	6	-	-	-	-	-	-	-
Kenrick Ellis	1	1	0	-	-	1	-	-	-	-
Nick Bellore	1	0	1	-	-	-	-	-	-	-
Ikemefuna Enemkpali	0	0	0	-	-	1	-	-	-	-
Totals	415	276	139	26	19.0/130.0	64	1/0	26	3	2/0

2014	SPECIAL	. TEAMS	STATIS	TICS

Player	Totals	Tackles	Assists
Zach Sudfeld	7	3	4
Jaiquawn Jarrett	5	4	1
Nick Bellore	4	2	2
Ellis Lankster	4	2	2
Greg Salas	3	1	2
Saalim Hakim	3	2	1
Trevor Reilly	3	1	2
Demario Davis	2	2	0
Bilal Powell	2	0	2
Calvin Pryor	1	1	0
Kyle Wilson	1	1	0
Josh Bush	1	1	0
Dawan Landry	1	0	1
Calvin Pryor	1	1	0
Totals	38	21	17

#### 2014 SPECIAL TEAMS BIG PLAYS

Touchdowns:	0
Blocked Punts:	0
Blocked Punt Returns:	0
Blocked Field Goals:	0
Blocked FG Returns:	0
Blocked Extra Point:	0
Forced Fumbles:	0
Fumble Recoveries:	0
Fumble Recoveries:	0

Notes: Nick Folk converted a season-long 52-yard field goal at GB (9/14).

**Key:** TFL = Tackles for Loss, QH = Quarterback Hurries; INT = Interception; FF = Forced Fumbles, FR = Fumble Recovery, PD = Pass Defensed; Italics = Player No Longer With Team, \* = Injured Reserve

## **2014 OFFENSIVE STATISTICS**

#### Won

Won 1, Lost 5									RUSHING			No.	Yds	Avg	Long	TD
	_				~			<b>.</b> .	C.lvory			67 51	325 200	4.9 3.9	71t 35t	2
Date	Re	sult			Score		C	Opponent	C.Johnson G.Smith			27	102	3.9	35L 17	1 1
Sept. 07, 2014 Sept. 14, 2014		W			19-14 24-31			Oakland Green Bay	B.Powell			11	43	3.9	11	0
Sept. 22, 2014		L			19-27		```	Chicago	J.Kerley			0	37	0	37	ő
Sept. 28, 2014		Ľ			17-24			Detroit	M.Vick			3	17	5.7	13	õ
Oct. 5, 2014		ī			0-31			San Diego	T.Bohanon			1	3	3.0	3	Ō
Oct. 12, 2014		ī			17-31			Denver	Team			160	727	4.5	71t	4
0000 12) 201 1		-							Opponents			158	553	3.5	52	2
Table States				New Yo			(	Opponent								
Total First Downs					103			112	RECEIVING			No.	Yds	Avg	Long	TD
Rushing					34 60			29 73	J.Amaro			24	212	8.8	43	1
Passing					9			10	E.Decker			20	258	12.9	29t	3
Penalty 3rd Down: Made/Att					32/85			42/90	J.Kerley			20	172	8.6	19t	1
3rd Down Pct.					37.6%			42/90	J.Cumberland			12	104	8.7	26	0
4th Down: Made/Att					3/6			0/0	C.Johnson			10	40	4.0	12	1
4th Down Pct.					50.0%			0.0	G.Salas			8	167	20.9	51	0
Possession Avg.					28:18			31:42	C.lvory			8	85	10.6	23	0
Total Net Yards					1820			1963	D.Nelson B.Powell			7 4	54 38	7.7 9.5	17 20	0 0
Avg. Per Game					303.3			327.2	T.Bohanon			4 2	38 30	9.5 15.0	20 16	0
Total Plays					386			384	Z.Sudfeld			1	30 15	15.0	10	0
Avg. Per Play					4.7			5.1	T.Graham			1	15	13.0	15	0
Net Yards Rushing					727			553	J.Conner			0	0	11.0	0	0
Avg. Per Game					121.2			92.2	Team			117	1186	10.1	51	6
Total Rushes					160			158	Opponents			134	1540	11.5	80t	15
Net Yards Passing					1093			1410	opponente							
Avg. Per Game					182.2			235.0	INTERCEPTIONS			No.	Yds	Avg	Long	TD
Sacked/Yards Lost					15/93			19/130	P.Adams			1	0	0.0	0	0
Gross Yards					1186			1540	Team			1	Ō	0.0	0	Ó
Attempts/Completions	5				1/117			207/134	Opponents			6	126	21.0	45t	1
Completion Pct.					55.5%			64.7%								
Had Intercepted				2	7			1	PUNTING	No	Yd		Net	тв	In La	
Punts/Average				34	44.6 V			37/45.2 41.5	R.Quigley	34	163		44.6	3	11 64	
Net Punting Avg. Penalties/Yards					44.6			41.5 37/359	Team	34	163		44.6	3	11 64	
Fumbles/Ball Lost				4	12/5			7/2	Opponents	37	1673	3 45.2	41.5	3	6 61	0
Touchdowns					10			19	PUNT RETURNS		Ret	FC	Yds	Avg	Long	TD
Rushing					4			2	W.Powell		10	2	40	4.0	15	0
Passing					6			15	J.Saunders		6	5	26	4.3	12	0
Returns					0			2	W.Powell		6	1	22	3.7	12	0
									J.Kerley		2	2	10	5.0	10	0
	Q1		Q2	Q3		Q4	ОТ	Pts	Team		18	9	76	4.2	15	0
	30		24	19		23	0	96	Opponents		8	12	59	7.4	14	0
Opponents	37		58	36	5	27	0	158		_						
SCORING TD I	Ru	Ра	Rt	PAT	FG	2pt	Sfty	Pts	KICKOFF RETURNS	S	No.	Yds	Avg	Long	TD	0
N.Folk 0	0	0	0	9/9	9/9	0	0	36	S.Hakim			13	279	21.5	44	0
E.Decker 3	Õ	3	Õ	0/0	0/0	Õ	Õ	18	W.Powell B.Powell			6 1	153 25	25.5 25.0	36 25	0 0
C.Johnson 2	1	1	Ō	0/0	0/0	Õ	Ō	12				1	25	8.0	23	0
C.lvory 2	2	ō	Õ	0/0	0/0	Õ	Õ	12	G.Salas <b>Team</b>			21	465	8.0 22.1	8 44	0
J.Kerley 1	0	1	0	0/0	0/0	0	0	6	Opponents			13	265	20.4	44	Ő
G.Smith 1	1	0	0	0/0	0/0	0	0	6								•
J.Amaro 1	0	1	0	0/0	0/0	0	0	6	FIELD GOALS			1-19	20-29	30-39	40-49	50+
Team 8	4	4	0	7/7	8/8	0	0	79	N.Folk			0/0	3/3	1/1	4/4	1/1
Opponents 15	2	12	1	14/14	7/8	1	0	127	Team			0/0	3/3	1/1	4/4	1/1
		_							Opponents			0/0	2/2	3/3	1/1	2/3
	2 Dt Conversions: Team 0/1 Oppenants: 1/1										Folk: (45G, 42G, 52G, 43G, 28G, 22G, 42G, 27G, 30G)					

2-Pt. Sacks: C.Pace 3.5, M.Wilkerson 4.0, S.Richardson 3.0, D.Davis 2.0, D.Landry 1.5, D.Harris 1.0, J.Babin 1.0, Q.Coples 1.0, L.Douzable 1.0, C.Pryor 0.5, J.Jarrett 0.5 Team: 19.0, Opponents: 15.0

Folk: (45G, 42G, 52G, 43G, 28G, 22G, 42G, 27G, 30G)

Fumbles Lost: G.Smith 2, J.Saunders 1, W.Powell 1, C.Johnson 1 Total: 5

Opponent Fumble Recoveries: D.Davis 1, S.Richardson 1 Total: 2

(Italics=No longer with team)

<b>PASSING</b>	<b>Att</b>	<b>Cmp</b>	<b>Yds</b>	<b>Cmp%</b>	Yds/Att	<b>TD</b>	<b>TD%</b>	Int	Int%	Long	Sack	Lost	Rating
G.Smith	191	109	1139	57.1%	6.0	6	3.1%	7	3.7%	51	12/	76	69.7
M.Vick	20	8	47	40.0%	2.4	Ō	0.0%	0	0.0%	11	3/	17	47.9
Team	211	117	1186	55.5%	5.6	6	2.8%	7	3.3%	51	15/	93	67.4
Opponents	207	134	1540	64.7%	7.4	15	7.2%	1	0.5%	80T	19/	130	109.2

## **ALPHABETICAL ROSTER**

NO.	NAME	POS	нт	wт	AGE	EXP	COLLEGE	HOMETOWN	HOW ACQ.
75	ABOUSHI, ODAY	OL	6-5	308	23	2	VIRGINIA	BROOKLYN, NY	D5-13
24	ADAMS, PHILLIP	СВ	5-11	195	26	5	SOUTH CAROLINA STATE	ROCK HILL, SC	FA-14
39	ALLEN, ANTONIO	S	6-1	210	26	3	SOUTH CAROLINA	OCALA, FL	D7A-12
88	AMARO, JACE	TE	6-5	265	22	R	TEXAS TECH	SAN ANTONIO, TX	D2-14
58 99	BABIN, JASON BARNES, T.J.	LB NT	6-3 6-7	267 364	34 24	11 1	WESTERN MICHIGAN GEORGIA TECH	PAW PAW, MI ENTERPRISE, AL	FA-14 FA-13
99 54	BARNES, 1.J. BELLORE, NICK	LB	6-7 6-1	250	25	4	CENTRAL MICHIGAN	WHITEFISH BAY, WI	FA-15 FA-11
32	BUSH, JOSH	S	5-11	205	25	3	WAKE FOREST	LEXINGTON, NC	D6A-12
66	COLON, WILLIE	G	6-3	315	31	9	HOFSTRA	BRONX, NY	FA-13
38	CONNER, JOHN	FB	5-11	245	27	5	KENTUCKY	WEST CHESTER, OH	FA-14
98	COPLES, QUINTON	LB	6-6	290	24	3	NORTH CAROLINA	KINSTON, NC	D1-12
85 50	CUMBERLAND, JEFF	TE	6-4	260	27	5		COLUMBUS, OH	FA-10
56 87	DAVIS, DEMARIO DECKER, ERIC	LB WR	6-2 6-3	239 214	25 27	3 5	ARKANSAS STATE MINNESOTA	BRANDON, MS COLD SPRING, MN	D3-12 UFA-14 (DEN)
78	DOUZABLE, LEGER	DL	6-4	284	28	7	CENTRAL FLORIDA	TAMPA, FL	FA-13
70	DOZIER, DAKOTA	OL	6-4	313	23	R	FURMAN	WEST COLUMBIA, SC	D4C-14
55	EDDS, A.J.	LB	6-4	256	27	4	IOWA	MARION, IN	FA-14
93	ELLIS, KENRICK	DT	6-4	346	26	4	HAMPTON	GREENACRES, FL	D3-11
51	ENEMKPALI, IKEMEFUNA		6-1	261	23	R		PFLUGERVILLE, TX	D6C-14
60 2	FERGUSON, D'BRICKASHAW		6-6 6-1	310 222	30 29	9 8		FREEPORT, NY	D1A-06
2 63	FOLK, NICK FREEMAN, DALTON	К С	6-1 6-5	222 291	29	8 1	ARIZONA CLEMSON	HOLLYWOOD, CA PELION, SC	FA-10 FA-13
68	GIACOMINI, BRENO	т	6-7	318	29	7	LOUISVILLE	CAMBRIDGE, MA	UFA-14 (SEA)
10	GRAHAM, T.J.	WR	5-11	188	25	4	NORTH CAROLINA STATE	RALEIGH, NC	FA-14
15	HAKIM, SAALIM	WR	5-11	188	24	2	PALOMAR COLLEGE	ATLANTA, GA	FA-13
52	HARRIS, DAVID	LB	6-2	250	30	8	MICHIGAN	GRAND RAPIDS, MI	D2-07
94	HARRISON, DAMON	DL	6-4	350	25	3	WILLIAM PENN	LAKE CHARLES, LA	FA-12
71	IJALANA, BEN	T RB	6-4	322	25 26	4 5		NORTH BRUNSWICK, NJ	W-13 (IND)
33 37	IVORY, CHRIS JARRETT, JAIQUAWN	кв S	6-0 6-0	222 196	26	5 3	TIFFIN TEMPLE	LONGVIEW, TX BROOKLYN, NY	T-13 (NO) FA-12
21	JOHNSON, CHRIS	RB	5-11	203	29	3 7	EAST CAROLINA	ORLANDO, FL	FA-14
11	KERLEY, JEREMY	WR	5-9	188	25	4	TCU	HUTTO, TX	D5-11
26	LANDRY, DAWAN	S	6-1	212	31	9	GEORGIA TECH	AMA, LA	FA-13
74	MANGOLD, NICK	С	6-4	307	30	9	OHIO STATE	CENTERVILLE, OH	D1B-06
27	MILLINER, DEE	СВ	6-0	201	23	2	ALABAMA	MILLBROOK, AL	D1A-13
86	NELSON, DAVID	WR	6-5	215	27	5	FLORIDA	WICHITA FALLS, TX	FA-13
14 97	OWUSU, CHRIS PACE, CALVIN	WR LB	6-2 6-4	200 265	24 33	3 12	STANFORD WAKE FOREST	WESTLAKE VILLAGE, CA DOUGLASVILLE, GA	FA-14 UFA-08 (ARZ)
29	POWELL, BILAL	RB	5-10	203	25	4	LOUISVILLE	LAKELAND, FL	D4-11
18	POWELL, WALTER	WR	6-0	189	22	R	MURRAY STATE	ST. LOUIS, MO	W-14 (ARZ)
25	PRYOR, CALVIN	S	5-11	207	22	R	LOUISVILLE	PORT ST. JOE, FL	D1-14
46	PURDUM, TANNER	LS	6-3	270	30	5	BAKER	WACO, TX	FA-10
4	QUIGLEY, RYAN	P	6-3	188	24	2	BOSTON COLLEGE	LITTLE RIVER, SC	FA-13
57	REILLY, TREVOR	LB	6-5	245	26	R 2	UTAH	VALLEY CENTER, CA	D7-14
91 17	RICHARDSON, SHELDON SALAS, GREG	WR	6-3 6-2	294 210	23 26	2 4	MISSOURI HAWAII	ST. LOUIS, MO CHINO, CA	D1B-13 FA-13
7	SMITH, GENO	QB	6-3	221	20	2	WEST VIRGINIA	MIAMI, FL	D2-13
44	SUDFELD, ZACH	TE	6-7	260	25	2	NEVADA	SANTA CRUZ, CA	W-13 (NE)
1	VICK, MICHAEL	QB	6-0	215	34	14	VIRGINIA TECH	NEWPORT NEWS, VA	UFA-14 (PHI)
30	WALLS, DARRIN	СВ	6-0	190	26	4	NOTRE DAME	PITTSBURGH, PA	FA-12
96	WILKERSON, MUHAMMAD		6-4	315	24	4	TEMPLE	LINDEN, NJ	D1-11
20 67	WILSON, KYLE WINTERS, BRIAN	CB G	5-10 6-4	190 320	27 23	5 2	BOISE STATE KENT STATE	PISCATAWAY, NJ HUDSON, OH	D1-10 D3-13
07	WINTERS, BRIAN	G	0-4	520	25	ROSTER - !			D2-12
PRA 82	CTICE SQUAD ENUNWA, QUINCY	WR	6-2	225	22	R	NEBRASKA	MORENO VALLEY, CA	D6B-14
82 92	FINAU, TEVITA	DT	6-2 6-5	225	22	1	UTAH	LAHAINA, HI	FA-12
62	HYDER, KERRY	DL	6-2	280	23	R	TEXAS TECH	AUSTIN, TX	FA-14
45	MILES, RONTEZ	S	6-0	203	25	1	CALIFORNIA (PA)	BRADDOCK, PA	FA-13
83	PANTALE, CHRIS	TE	6-5	254	24	1	BOSTON COLLEGE	WAYNE, NJ	FA-13
31	PHILLIPS, DASHAUN	СВ	5-11	182	23	R	TARLETON STATE	DUNCANVILLE, TX	FA-14
79 25	QVALE, BRENT	T	6-7	315	23	R		WILLISTON, ND	FA-14
35 5	RICHARDSON, DARYL	RB QB	5-10 6-3	196 210	24 26	3 2	ABILENE CHRISTIAN TENNESSEE	JACKSONVILLE, FL FRANKLIN LAKES, NJ	W-14 (SL) FA-12
22	SIMMS, MATT WILLIAMS, MARCUS	СВ	5-11	196	20	2 R	NORTH DAKOTA STATE	MINNEAPOLIS, MN	FA-12 FA-14
		CD	5 11	190	25	i.			
<b>RES</b> 95	ERVE/PUP BARNES, ANTWAN	LB	6-1	251	29	8	FLORIDA INTERNATIONAL	MIAMI, FL	UFA-13 (SD)
RFS	ERVE/INJURED								
40	BOHANON, TOMMY	FB	6-1	247	24	2	WAKE FOREST	NORTH FORT MYERS, FL	D7-13
55	CUNNINGHAM, JERMAINE		6-3	255	26	5	FLORIDA	STONE MOUNTAIN, GA	FA-13
81	EVANS, SHAQUELLE	WR	6-1	213	23	R	UCLA	INGLEWOOD, CA	D4B-14
23	MCDOUGLE, DEXTER	СВ	5-10	195	23	R	MARYLAND	FALMOUTH, VA	D3-14

NY



## NUMERICAL ROSTER

		POS	HT	WT	AGE	EXP			GP/GS/DNP/IA
1 2	MICHAEL VICK NICK FOLK	QB K	6-0 6-1	215 222	34 29	14 8	VIRGINIA TECH ARIZONA	NEWPORT NEWS, VA HOLLYWOOD, CA	4/0/2/0 6/0/0/0
4	RYAN QUIGLEY	P	6-3	188	29	2	BOSTON COLLEGE	LITTLE RIVER, SC	6/0/0/0
7	GENO SMITH	QB	6-3	221	24	2	WEST VIRGINIA	MIAMI, FL	6/6/0/0
10	T.J. GRAHAM	WR	5-11	188	25	4	NORTH CAROLINA STATE	RALEIGH, NC	2/0/0/0
11	JEREMY KERLEY	WR	5-9	188	34	4	тси	Ηυττο, τχ	6/3/0/0
14	CHRIS OWUSU	WR	6-2	200	24	3	STANFORD	WESTLAKE VILLAGE, CA	0/0/0/2
15	SAALIM HAKIM	WR	5-11	188	24	2	PALOMAR COLLEGE	ATLANTA, GA	6/0/0/0
17	GREG SALAS	WR	6-2	210	26	4	HAWAII	CHINO, CA	5/2/0/0
18	WALTER POWELL	WR	6-0	189	22	R	MURRAY STATE	ST. LOUIS, MO	3/0/0/3
20	KYLE WILSON	CB RB	5-10	190	27 29	5 7	BOISE STATE	PISCATAWAY, NJ	6/0/0/0
21 24	CHRIS JOHNSON PHILLIP ADAMS	СВ	5-11 5-11	203 195	29 26	7 5	EAST CAROLINA SOUTH CAROLINA STATE	ORLANDO, FL ROCK HILL, SC	6/3/0/0 6/1/0/0
24 25	CALVIN PRYOR	S	5-11	207	20	R	LOUISVILLE	PORT ST. JOE, FL	6/5/0/0
26	DAWAN LANDRY	S	6-1	212	31	9	GEORGIA TECH	AMA, LA	6/6/0/0
27	DEE MILLINER	СВ	6-0	201	23	2	ALABAMA	MILLBROOK, AL	3/2/0/3
29	BILAL POWELL	RB	5-10	204	25	4	LOUISVILLE	LAKELAND, FL	6/0/0/0
30	DARRIN WALLS	СВ	6-0	190	26	4	NOTRE DAME	PITTSBURGH, PA	6/5/0/0
32	JOSH BUSH	S	5-11	205	25	3	WAKE FOREST	LEXINGTON, NC	3/0/0/3
33	CHRIS IVORY	RB	6-0	222	26	5	TIFFIN	LONGVIEW, TX	6/3/0/0
37	JAIQUAWN JARRETT	S	6-0	196	25	3	TEMPLE	BROOKLYN, NY	6/0/0/0
38	JOHN CONNER	FB	5-11	245	27	5	KENTUCKY	WEST CHESTER, OH	2/0/0/0
39	ANTONIO ALLEN	S	6-1	210	23	3	SOUTH CAROLINA	OCALA, FL	6/5/0/0
44 46	ZACH SUDFELD TANNER PURDUM	TE LS	6-7 6-3	260 270	25 30	2 5	NEVADA BAKER	SANTA CRUZ, CA WACO, TX	6/1/0/0 6/0/0/0
40 51	IKEMEFUNA ENEMKPALI		6-3 6-1	270	23	R	LOUISIANA TECH	PFLUGERVILLE, TX	1/0/0/5
52	DAVID HARRIS	LB	6-2	250	30	8	MICHIGAN	GRAND RAPIDS, MI	6/6/0/0
54	NICK BELLORE	LB	6-1	250	25	4	CENTRAL MICHIGAN	WHITEFISH BAY, WI	6/0/0/0
55	A.J. EDDS	LB	6-4	256	27	4	IOWA	MARION, IN	2/0/0/4
56	DEMARIO DAVIS	LB	6-2	239	25	3	ARKANSAS STATE	BRANDON, MS	6/6/0/0
57	TREVOR REILLY	LB	6-5	245	26	R	UTAH	VALLEY CENTER, CA	6/0/0/0
58	JASON BABIN	LB	6-3	267	34	11	WESTERN MICHIGAN	PAW PAW, MI	6/0/0/0
60	D'BRICKASHAW FERGUSON		6-6	310	30	9	VIRGINIA	FREEPORT, NY	6/6/0/0
63	DALTON FREEMAN	С	6-5	291	24	1	CLEMSON	PELION, SC	6/0/0/0
66	WILLIE COLON	G	6-3	315	31	9	HOFSTRA	BRONX, NY	6/6/0/0
67	BRIAN WINTERS	G	6-4	320	23	2		HUDSON, OH	6/6/0/0
68 70	BRENO GIACOMINI DAKOTA DOZIER	T OL	6-7 6-4	318 313	29 23	7 R	LOUISVILLE FURMAN	CAMBRIDGE, MA WEST COLUMBIA, SC	6/6/0/0 0/0/0/6
70	BEN IJALANA	T	6-4	313	25	4	VILLANOVA	NORTH BRUNSWICK, NJ	0/0/0/6
74	NICK MANGOLD	c	6-4	307	30	9	OHIO STATE	CENTERVILLE, OH	6/6/0/0
75	ODAY ABOUSHI	OL	6-5	308	23	2	VIRGINIA	BROOKLYN, NY	5/0/1/0
78	LEGER DOUZABLE	DL	6-4	284	28	7	CENTRAL FLORIDA	TAMPA, FL	6/0/0/0
85	JEFF CUMBERLAND	TE	6-4	260	27	5	ILLINOIS	COLUMBUS, OH	6/5/0/0
86	DAVID NELSON	WR	6-5	215	27	5	FLORIDA	WICHITA FALLS, TX	5/4/0/1
87	ERIC DECKER	WR	6-3	214	27	5	MINNESOTA	COLD SPRING, MN	5/5/0/1
88	JACE AMARO	TE	6-5	265	22	R	TEXAS TECH	SAN ANTONIO, TX	6/2/0/0
91	SHELDON RICHARDSON	DL	6-3	294	23	2	MISSOURI	ST. LOUIS, MO	6/6/0/0
93	KENRICK ELLIS	DT DL	6-4 6-4	346	26 25	4 3		GREENACRES, FL	4/0/0/2
94 96	DAMON HARRISON MUHAMMAD WILKERSON		6-4 6-4	350 315	25 24	3 4	WILLIAM PENN TEMPLE	LAKE CHARLES, LA LINDEN, NJ	6/6/0/0 6/6/0/0
97	CALVIN PACE	LB	6-4	265	33	12	WAKE FOREST	DOUGLASVILLE, GA	6/6/0/0
98	QUINTON COPLES	LB	6-6	290	24	3	NORTH CAROLINA	KINSTON, NC	6/6/0/0
99	T.J. BARNES	NT	6-7	364	24	1	GEORGIA TECH	ENTERPRISE, AL	2/0/0/4
						ROSTER -	53		
PRA	ACTICE SQUAD								
5	MATT SIMMS	QB	6-3	210	26	2	TENNESSEE	FRANKLIN LAKES, NJ	0/0/0/0
22	MARCUS WILLIAMS	СВ	5-11	196	23	R	NORTH DAKOTA STATE	MINNEAPOLIS, MN	0/0/0/0
31	DASHAUN PHILLIPS	СВ	5-11	182	23	R	TARLETON STATE	DUNCANVILLE, TX	0/0/0/0
35	DARYL RICHARDSON	RB	5-10	196	24	3	ABILENE CHRISTIAN	JACKSONVILLE, FL	0/0/0/0
45	RONTEZ MILES	S	6-0	203	25	1	CALIFORNIA (PA)	BRADDOCK, PA	0/0/0/0
62	KERRY HYDER	DL	6-2	280	23	R	TEXAS TECH	AUSTIN, TX	0/0/0/0
79	BRENT QVALE	Т	6-7	315	23	R	NEBRASKA	WILLISTON, ND	0/0/0/0
83	CHRIS PANTALE	TE	6-5	254	24	1	BOSTON COLLEGE	WAYNE, NJ	0/0/0/0
82	QUINCY ENUNWA	WR	6-2	225	22	R 1	NEBRASKA	MORENO VALLEY, CA	0/0/0/0
92	TEVITA FINAU	DT	6-5	288	28	1	UTAH	LAHAINA, HI	0/0/0/0
	ERVE/PUP								
95	ANTWAN BARNES	LB	6-1	251	29	8	FLORIDA INTERNATIONAL	MIAMI, FL	0/0/0/0
	ERVE/INJURED								
23	DEXTER MCDOUGLE	СВ	5-10	195	26	R	MARYLAND	FALMOUTH, VA	0/0/0/0
40	TOMMY BOHANON	FB	6-1	247	24	2	WAKE FOREST	NORTH FORT MYERS, FL	
55 01	JERMAINE CUNNINGHAM		6-3 6-1	255	26	5 B	FLORIDA	STONE MOUNTAIN, GA	0/0/0/0
81	SHAQUELLE EVANS	WR	0-1	213	23	R	UCLA	INGLEWOOD, CA	0/0/0/0



