



MEDIA SCHEDULE

WEDNESDAY, SEPTEMBER 24

NFW

VIEDILEODAT, OET TEN	
8:30 a.m.	Media Check-In (Ticket office)
9:00-9:15 a.m.	Bill Belichick Press Conference
	[Media Workroom]
10:00 a.m.	Tom Brady Media Ávailability
	[Media Workroom]
11:45 a.m.	Media Access at Practice
1:00 p.m.	Chiefs Head Coach Andy Reid
	Conference Call
Approx. 2:00-2:45 p.m.	Patriots Media Availability
	(Open Locker Room)
4:30 p.m.	Chiefs QB Alex Smith Conference Call

THURSDAY, SEPTEMBER 25 11:15 a.m. Media

Media Check-In (Ticket office) 11:45 a.m. Media Access at Practice Approx. 2:00-2:45 p.m. Patriots Media Availability (Open Locker Room)

FRIDAY, SEPTEMBER 26

8:30 a.m.	Media Check-In (Ticket office)
9:00-9:15 a.m.	Bill Belichick Press Conference
	(Media Workroom)
11:15 a.m.	Media Access at Practice
Approx. 1:15-2:00 p.m.	Patriots Media Availability
	(Open Locker Room)

SATURDAY, SEPTEMBER 27 TBD

SUNDAY, SEPTEMBER 28

No Media Availability - travel to Kansas City

MONDAY, SEPTEMBER 29 8:30 p.m. kickoff - Patriots at Chiefs

2014 PATRIOTS SCHEDULE

REGULAR SEASON (2-1)

Sun., Sept. 7	at	Miami	L	20-33
Sun., Sept. 14	at	Minnesota	W	30-7
Sun., Sept. 21		Oakland	W	16-9
Mon., Sept. 29	at	Kansas City	8:30 p.m.	ESPN
Sun., Oct. 5		Cincinnati	8:30 p.m.	NBC*
Sun., Oct. 12	at	Buffalo	1:00 p.m.	CBS*
Thurs., Oct. 16		N.Y. Jets	8:25 p.m.	CBS/NFLN
Sun., Oct. 26		Chicago	1:00 p.m.	FOX*
Sun., Nov. 2		Denver	4:25 p.m.	CBS*
Sun., Nov. 9		BYE WEEK		
Sun., Nov. 16	at	Indianapolis	8:30 p.m.	NBC*
Sun., Nov. 23		Detroit	1:00 p.m.	FOX*
Sun., Nov. 30	at	Green Bay	4:25 p.m.	CBS*
Sun., Dec. 7	at	San Diego	8:30 p.m.	NBC*
Sun., Dec. 14		Miami	1:00 p.m.	CBS*
Sun., Dec. 21	at	N.Y. Jets	1:00 p.m.	CBS*
Sun., Dec. 28		Buffalo	1:00 p.m.	CBS*

*Game time and network subject to possible flexible scheduling adjustment

2014 AFC EAST STANDINGS

TEAM	W	L	Т	PCT.	PF	PA
Buffalo Bills	2	1	0	.667	62	52
NEW ENGLAND	2	1	0	.667	66	49
Miami Dolphins	1	2	0	.333	58	83
New York Jets	1	2	0	.333	62	72

GAME SUMMARY

PATRIOT

NEW ENGLAND PATRIOTS (2-1) at KANSAS CITY CHIEFS (1-2) Monday, Sept. 29, 2014 • Arrowhead Stadium (79,451) • 8:30 p.m. ET

The New England Patriots went over the .500 mark last week with a 16-9 win against the Oakland Raiders in the 2014 home-opener. The win was Brady's 150th career regular-season victory as a starting quarterback and he joined Brett Favre (186) and Peyton Manning (169) as the only quarterbacks to accomplish the feat. Brady (49,781) needs 219 passing yards to become the sixth NFL player with 50,000 passing yards.

This week, the Patriots will play against the AFC West for the second straight week when they travel to face the Kansas City Chiefs at Arrowhead Stadium on Monday Night Football.

The Patriots will play the Chiefs for the second straight time on Monday Night Football. The last time the two teams played was on Monday night on Nov. 21, 2011 at Gillette Stadium with the Patriots taking a 34-3 victory. It will be the fourth time overall that the Patriots and Chiefs will play on Monday Night Football.

The Patriots will travel to Kansas City for the first time since 2005 when the Chiefs pulled out a 26-16 win on Nov. 27, 2005.

BROADCAST INFORMATION

TELEVISION: This week's game will be broadcast by ESPN and can be seen locally on WCVB Channel 5 in Boston. Mike Tirico will handle play-by-play duties with Jon Gruden as the color analyst. Lisa Salters will work from the sidelines. The game will be produced by Jay Rothman and directed by Chip Dean.

NATIONAL RADIO: This week's game will be broadcast to a national audience by Westwood One Sports. Kevin Harlan and Kurt Warner will call the game. Laura Okmin will provide sideline analysis.

LOCAL RADIO: 98.5 FM, The Sports Hub, is the flagship station for the Patriots Radio Network. Play-by-play broadcaster Bob Socci will call the action along with former Patriots quarterback Scott Zolak, who will provide color analysis.

BRADY SHINES ON MONDAY NIGH

Brady is tied with Steve Young for third place with 42 touchdown passes on Monday Night Football, behind Brett Favre (69) and Dan Marino (74). Young threw 42 touchdown passes in 25 Monday night games, while Brady has 42 touchdowns in just 18 games.

MOST CAREER TOUCHDOWN PASSES ON MONDAY NIGHT FOOTBALL

<u>Player</u>	TD Passes on MNF	Games
Dan Marino	74	38
Brett Favre	69	38
Tom Brady	42	18
Steve Young	42	25
Peyton Manni	ng 36	17
Joe Montana	36	20

WEEK 4 HIGHLIGHTS

PAGE 5: Billy Sullivan and Lamar Hunt: The Foolish Club.

- **PAGE 12:** The Patriots are playing keep away with the opposition.
- **PAGE 13:** Brady looks to eclipse 50,000 career passing yards.
- PAGE 14: QB to TE for TD is prolific in Patriots history.
- **PAGE 39:** The Patriots look to improve upon their excellent road record.

MEDIA CONTACTS

PATRIOTS MEDIA RELATIONS OFFICE: 508-384-4203 Stacey James, Vice President of Media Relations, staceyj@patriots.com, 508-326-6868 Aaron Salkin, Director of Media Relations, aarons@patriots.com, 508-326-6870 Christy Berkery, Social Media Manager, christyb@patriots.com, 508-549-0518 Michael Jurovaty, Asst. Director of Media Relations, mjurovaty@patriots.com, 508-326-6187 Cecily Faenza, Media Relations Coordinator, cecilyf@patriots.com, 774-254-7917 Jeremie Smith, Corporate Communications Coor., jeremies@patriots.com, 508-549-0492

GILLETTE STADIUM • ONE PATRIOT PLACE • FOXBOROUGH, MA 02035 TEL: 508-384-9105 • FAX: 508-543-9053 PATRIOTS.COM • HTTP://MEDIA.PATRIOTS.COM





Since Robert Kraft purchased the team in 1994, the Patriots have experienced one of the most dramatic turnarounds in the history of sports. Now in his 21st season of ownership, Kraft has transformed one of the league's least successful clubs into what observers view as a model NFL franchise. In the five seasons immediately preceding his purchase (1989-93), the Patriots were a moribund team, winning just 19 of 80 games [.238 pct.] and logging the worst record in the NFL over that span. When he bought the franchise on Jan. 21, 1994,



News

BOBEBT

S

Kraft announced his intention to bring a championship to New England, a tall order considering the team's previous success rate. But under Kraft's leadership, the Patriots have won more division titles (13), conference crowns (6) and Super Bowl championships (3) than any other NFL team. The Patriots have made six Super Bowl appearances since Kraft purchased the team, a period during which no other team has earned more than four berths. In Kraft's 20 seasons, the Patriots have qualified for the playoffs 15 times, more than doubling the franchise's accomplishments during its first 34 seasons.

	Pre-Kraft		Kraft Era
	<u>1960-93</u>	<u>1989-93</u>	<u>1994-13</u>
Overall Record	225-276-9	19-61	240-116
Winning Pct.	.450	.238	.674
Super Bowl Titles	0	0	3
Conference Titles	1	0	6
Division Titles	3	0	13
Playoff Seasons	6	0	15
Playoff Record	4-6	-	21-12
Home Playoff Games	1	0	18
Home Playoff Record	D-1	-	15-3

A CHAMPIONSHIP TRADITION

MULTIPLE LEAGUE CHAMPIONSHIPS SINCE 2001

TEAM	LEAGUE	TITLES
Los Angeles Lakers	NBA	
San Antonio Spurs	NBA	
Los Angeles Galaxy	MLS	
New England Patriots	NFL	<mark>3</mark>
Boston Red Sox	MLB	
	PERCENTAGE IN MAJOF	
SPURIS	SINCE 1994 (Regular Se	easonj
TEAM	LEAGUE	PCT
TEAM	LEAGUE	PCT
TEAM San Antonio Spurs	LEAGUE	е РСТ 686
TEAM San Antonio Spurs New England Patriots	LEAGUE	<i>PCT</i> 686 678
TEAM San Antonio Spurs New England Patriots Detroit Red Wings	LEAGUE NBA NFL	<i>PCT</i>
TEAM San Antonio Spurs New England Patriots Detroit Red Wings Green Bay Packers Los Angeles Lakers	LEAGUE NBA NFL NHL	PCT

219 GAME SELLOUT STREAK

In the early 1990's, the Patriots seemed destined for relocation until Robert Kraft's purchase of the team rejuvenated local interest. In 1991, the season ticket base was just 17,635, barely enough to support the club. Now, the season tickets are capped and more than 50,000 fans are on a season ticket waiting list. The Patriots have sold out 219 consecutive home games, including playoff and preseason games (dating back to the 1994 season opener).

SINCE ROBERT KRAFT PURCHASED **THE TEAM IN 1994**

TOTAL VICTORIES SINCE 1994 (Regular Season)

New England Patriots	
Green Bay Packers	
Pittsburgh Steelers	
Indianapolis Colts	
TOTAL VICTORIES SINCE 1994 (Incl. Postseason)	888853805
New England Patriots	
Green Bay Packers	
Pittsburgh Steelers	
Indianapolis Colts.	
	004

204

190

WINNING PERCENTAGE SINCE 1994 (Incl. Postseason)

otes

WINNING PERCENTA	GE SINC	E 1994	l (Incl. P	ostseason)	
TEAM	W	L	Т		PCT
New England Patriots	240	116	0		.674
Green Bay Packers	221	130	1		.629
Pittsburgh Steelers	219	130	1		.627
Denver Broncos	204	138	0		.596
Indianapolis Colts	207	142	0		.593
Philadelphia Eagles	190	154	2		.552
N.Y. Giants	179	159	1		.529
SUPER BOWL CH					
New England Patriots					
Baltimore Ravens					
Green Bay Packers					
Pittsburgh Steelers					
Denver Broncos					
N.Y. Giants					
CONFERENCE CH	IAMPIO	NSHIPS	SINCE	1994	
New England Patriots					
Pittsburgh Steelers					
Denver Broncos					
Green Bay Packers					
N.Y. Giants					
DIVISION CHA					
New England Patriots				13	
Pittsburgh Steelers					
Green Bay Packers					
Indianapolis Colts				9	
PLAYOFF V					
New England Patriots				21	
Pittsburgh Steelers				17	
Green Bay Packers				16	
Baltimore Ravens					
Indianapolis Colts					
San Francisco 49ers .					
PLAYOFF GAN	/IES PL/	AYED SI	NCE 19	94	
New England Patriots				33	
Green Bay Packers				29	
Pittsburgh Steelers				27	
Indianapolis Colts					
Philadelphia Eagles					
Baltimore Ravens					
San Francisco 49ers .				21	
PLAYOFF S	SEASON	S SINC	E 1994		
New England Patriots				15	
Indianapolis Colts				15	
Green Bay Packers				15	
Pittsburgh Steelers				12	
Philadelphia Eagles				12	

PLAYOFF WINNING PERCENTAGE SINCE 1994

ТЕАМ	W	L	PCT.
Baltimore Ravens		7	
New England Patriots	21	12	636
Pittsburgh Steelers	17	10	
N.Y. Giants	10	6	
Arizona Cardinals			
Denver Broncos	11	8	
San Francisco 49ers	12	9	

KRAFT PRODUCES MORE WINS THAN EVERY OTHER PATRIOTS OWNER COMBINED

The Patriots have 240 wins overall under Robert Kraft. He has produced more victories than every other Patriots owner combined. Under Kraft, the Patriots are 240-116 overall since he purchased the team in 1994. Kraft's predecessors in the owner's office went 225-276-9 in the 34 years prior to his purchase of the team.

Denver Broncos . Philadelphia Eagles



ROBERT KRAFT Years of Ownership

istory.

OWNERSHIP

ESTABLISHING A WINNING TRADITION

Kraft's winning percentage with the Patriots (.674) since taking over the team in 1994 is the highest among all owners/ownership groups with at least 200 wins (regular and postseason). He is just one of four owners with at least 200 wins and a winning percentage over .600.

OWNER	TEAM	YEARS	WINNING PCT.
Robert Kraft	Patriots	1994-present	.674
Eddie DeBartalo, Jr.	49ers	1977-1999	.636
Clint Murchison, Jr.	Cowboys	1960-1983	.634
Joe Robbie	Dolphins	1966-1989	.609

ALL-TIME POSTSEASON WINS BY AN OWNER

Robert Kraft ha	as 21 career postseason wins, tied for the fifth-most in NFL hi
WINS	OWNERSHIP
33	The Rooney Family, Pittsburgh (1933-present)
30	Green Bay Packers (1919-present)
24	the Mara Family, N.Y. Giants (1925-present)
22	Eddie DeBartalo, Jr., San Francisco (1977-1999)
21	Robert Kraft, New England (1994-present)
21	Al Davis, Oakland/Los Angeles (1972-2011)

QB STABILITY

Since 1994, the Patriots have had 15 quarterbacks on their active roster. Of this group, only four quarterbacks have started a regular-season or post-season game for the club, the fewest total of any team in the NFL. Only Drew

	ie club, the rewest total of an rady - have started on Openin	g Day for New England.
TEAM	STARTING QBs SINCE 1994	OPENING DAY QBs SINCE 1994
New England	4	2
Green Bay	5	2 2 3
Houston * *	9	
N.Y. Giants	8	6
Pittsburgh	10	6
Indianapolis	11	4
San Diego	12	6
Cincinnati	12	8
New Orleans	13	7
Carolina	15	9
Kansas City	15	5
Seattle	15	6
Tennessee	15	7
Buffalo	15	9
Jacksonville	16	5
San Francisco	16	6
Philadelphia	16	8
Baltimore*	16	8
Tampa Bay	17	10
Denver N.Y. Jets	17 17	7 8
Dallas	17	5
Detroit	18	5
Atlanta	18	6
Minnesota	19	9
Miami	20	9
St. Louis	21	6
Washington	21	13
Chicago	22	9
Arizona	23	. 11
Cleveland	23	12
Oakland	24	11
* Since 1996		
* * Since 2002		

A MODEL OF CONSISTENCY

With Belichick in his 15th season as head coach, the Patriots have had just three head coaches since 1994, the fewest number by far of any AFC East team.

AFC EAST TEAM	HEAD COACHES SINCE 1994	
New England	3	
Buffalo	7	
N.Y. Jets	7	
Miami	9	

COACHING CONSISTENCY

Since Kraft took ownership of the team in 1994, the Patriots have had just three head coaches - Bill Parcells (1994-1996), Pete Carroll (1997-1999) and current head coach Bill Belichick (2000-present). The only team with fewer head coaches since 1994 is the Pittsburgh Steelers, who have had two - Bill Cowher (199-2006) and Mike Tomlin (2007-present).

TEAM	HEAD COACHES SINCE 1994
Pittsburgh	2
New England	3
Baltimore Ravens*	3
Houston Texans * *	3
N.Y. Giants	3
* Since 1996	
* * Since 2002	

In fact, there have been a total of 187 head coaches in the NFL since 1994, an average of 5.8 coaches per team, which is about double New England's three:

Total Head Coaches	NFL Average	Patriots
187	5.8	3

SECOND-FASTEST TO 200 WINS

Robert Kraft reached 200 career wins on Oct. 2, 2011, in the Patriots 31-19 win at Oakland. Kraft currently has 240 wins.

OWNER	TEAM	GAMES TO 200 WINS
Halas Family	Chicago	295
Robert Kraft	New England	302
Green Bay Packers, Inc.	Green Bay	302

COVER BOYS





Kraft's success as an owner has brought the Patriots a great increase in national recognition. Prior to Kraft's ownership, the Patriots had been featured on the cover of just four issues of *Sports Illustrated* (1966, 1977, 1981 and 1986). Since 1994, New England has graced the cover a total of 28 times, including 17 that feature Tom Brady alone.





PATRIOTS

Home Dominance

Since the Patriots opened Gillette Stadium in 2002, they have celebrated more regular and postseason wins than any other team in the NFL. The Patriots have the highest point differential at home, rank first in points scored and third in points allowed at Gillette Stadium.

	REGULAR SEASON	HOME RECO	RD SINCE	2002	
RANK	TEAM	W	L	Т	PCT.
1	New England	82	15	0	0.845
2	Baltimore	74	24	0	0.755
3	Indianapolis	72	25	0	0.742
4	Pittsburgh	69	27	1	0.716
5	Green Bay	67	29	1	0.696

HOME PLAYOFF RECORD SINCE 2002 (MIN. 5 GAMES)

RANK	TEAM	W	Ĺ	PCT.
1	Seattle	7	1	0.875
2	New England	11	3	0.786
3	Pittsburgh	6	2	0.750
4	Indianapolis	7	3	0.700
5	Philadelphia	5	4	0.556

HOME RECORD SINCE 2002 (INCLUDING PLAYOFFS)

RANK	TEAM	Ŵ	L	т	PCT.
1	New England	93	18	0	<u>0.838</u>
2	Baltimore	76	26	0	0.745
3	Indianapolis	79	28	0	0.738
4	Pittsburgh	76	28	1	0.729
5	Seattle	75	31	0	0.708

HOME RECORD AFTER HALLOWEEN SINCE 2002 (INCLUDING PLAYOFFS)

					LATOFFG	ij
RANK	TEAM	W	Ĺ	Т	PCT.	
1	New England	54	12	0	<u>0.818</u>	
2	Indianapolis	51	18	0	0.739	
3	Baltimore	44	17	0	0.721	
4	Green Bay	42	18	0	0.697	
5	San Diego	39	23	0	0.629	

	HOME RECOR	D VS. NFC SI	NCE 2002	653592	
RANK	TEAM	W	L	Т	PCT.
1	Pittsburgh	20	3	1	0.854
2	New England	20	4	0	0.833
3	Baltimore	20	4	0	0.833
4	Indianapolis	17	8	0	0.680
5	Jacksonville	15	10	D	0.600

HOME RECORD VS. DIVISIONAL OPPONENTS SINCE 2002

RANK	TEAM	W	L	Т	PCT.
1	New England	31	5	0	<u>0.861</u>
2	Indianapolis	30	6	0	0.833
3	Green Bay	27	8	0	0.764
4	Seattle	27	9	0	0.750
5	Pittsburgh	27	10	0	0.730

	POINT DIFFERENTIA	POINT DIFFERENTIAL AT HOME SINCE 2002			
RANK	TEAM	POINT DIFFERENTIAL			
1	New England	1012			
2	Baltimore	801			
3	Green Bay	778			
4	Seattle	699			
5	Pittsburgh	690			

POINTS ALLOWED PER GAME AT HOME SINCE 2002 RANK TEAM POINTS ALLOWED Baltimore 16.3 1 2 Pittsburgh 17.1 <mark>3</mark> 4 17.3 **New England** 17.9 Seattle 5 New York Jets 18.9

POINTS SCORED PER GAME AT HOME SINCE 2002

	FUINTS SCORED FER (
RANK	TEAM	POINTS SCORED
1	New England	27.8
2	Green Bay	27.0
Зt	New Orleans	26.8
Зt	San Diego	26.9
5	Indianapolis	25.8



BILLY SULLIVAN THE FOOLISH CLUB HUN LAMAR

Patriots founder Billy Sullivan and Chiefs founder Lamar Hunt were close friends who spearheaded the expansion and development of pro football.

When Lamar Hunt was denied in his bid to acquire an NFL expansion franchise in 1959, he embarked on a "foolish" endeavor - attempting to organize an independent professional football league that would compete directly with the NFL. Hunt contacted several other businessmen and was able to get commitments from seven other investors across the country - Bud Adams Jr. (Houston), Harry Wismer (New York), Bob Howsam (Denver), Barron Hilton (Los Angeles), Ralph Wilson Jr. (Buffalo), F. Wayne Valley (Oakland) and Billy Sullivan (Boston) - to form the American Football League (AFL). The original eight called themselves "The Foolish Club" because it seemed imprudent to take on the wildly successful NFL when several challengers had already failed. But Hunt's vision and leadership helped set the AFL apart from previous leagues. He sought to grow and market the game by sending scouts to historically black colleges, putting names on the backs of jerseys and securing lucrative television contracts for the AFL, among other innovations. After moving his team to Kansas City in 1963, Hunt, along with Sullivan and the other owners, helped negotiate a merger between the AFL and NFL in 1966 that established the foundation for the modern NFL. Hunt even offered a name for the championship game to be played between the winners of the two leagues - the "Super Bowl."



"Before there was a player, coach or a general manager in the league there was Lamar Hunt. Hunt was the cornerstone, the integrity of the league. Without him, there would have been no AFL."

BILLY SULLIVAN

★ Founded Boston Patriots in 1960 ★ Moved team to Foxborough in 1971 ★ Renamed New England Patriots ★ Sold club in 1988



Billy Sullivan and Lamar Hunt remained close friends throughout their lives. Sullivan presented Hunt at his Pro Football Hall of Fame induction in 1972, where both expressed their admiration and respect for one another (adjacent quotes). Later, following Sullivan's passing in 1998, Hunt was chosen to give one of the eulogies at his funeral.



Sullivan (standing far left) and Hunt (standing center) pose with the other six AFL owners and league commissioner Jim Foss (sitting right) in 1961.

"It has been my privilege to be associated in football with men such as Bill Sullivan, Wayne Valley, Bud Adams and Ralph Wilson. ... I consider them to be among my very closest friends on earth."



LAMAR HUNT

- ★ Founded Dallas Texans in 1960
- ★ Moved team to Kansas City in 1963
- ★ Renamed Kansas City Chiefs
- ★ Passed ownership to son, Clark, in 2006

"He was truly a gentleman, a smart guy and very respectful. I think he respected the game a lot, too. When he spoke in league meetings you always had the sense that he was speaking from the heart, Wellington Mara-ish, what was best for the game. It wasn't about was best for the Chiefs. It was about what was best for the game and I think that came across in a genuine, sincere manner, so I believed it."

-Bill Belichick on Lamar Hunt

"When you walked in a room and you saw him and saw he was a part of something, you knew it was something that was branded with integrity and solid and something you could stand behind." -Robert Kraft on Lamar Hunt

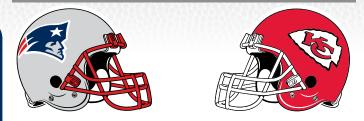


Robert Kraft embraces Dan Hunt, son of late Chiefs owner Lamar Hunt, before a Week 1 game in Foxborough, Mass. on Sept. 7, 2008.





SERIES HISTORY



The Patriots and Chiefs will renew acquaintances for the 33rd time overall and for the second straight time on Monday Night Football. The last time the two teams played was on Monday night on Nov. 21, 2011 at Gillette Stadium with the Patriots taking a 34-3 victory.

The Patriots will travel to Kansas City for the first time since 2005 when the Chiefs pulled out a 26-16 win on Nov. 27, 2005.

Kansas City holds a 16-13-3 edge against New England, including a 10-3-1 advantage in games played in Kansas City and a 4-1 record at Arrowhead Stadium.

The Patriots and Chiefs will meet on Monday Night Football for the fourth time. The Patriots are 3-0 against the Chiefs on Monday night with a 30-24 win on Dec. 4, 2000 at Foxboro Stadium, a 27-19 win on Nov. 22, 2004 at Arrowhead Stadium and the 34-3 win at Gillette in 2011.

The two teams played twice a year from 1960 until the 1970 merger and two of the original American Football League teams.

KC CHIEFS/DALLAS TEXANS 16, NEW ENGLAND 13 (3 TIES)

Date	Result	Score	H/A	Stadium
11/18/60	W	42-14	Ĥ	Boston University
12/11/60	L	0-34	А	Cotton Bowl
10/29/61	W	18-17	А	Cotton Bowl
11/03/61	W	28-21	Н	Boston University
09/08/62	L	28-42	А	Cotton Bowl
10/12/62	L	7-27	Н	Boston University
11/17/63	Т	24-24	Н	Fenway Park
12/14/63	L	3-35	А	Municipal Stadium
10/23/64	W	24-7	Н	Fenway Park
12/06/64	W	31-24	А	Municipal Stadium
10/03/65	L	17-27	А	Municipal Stadium
11/21/65	Т	10-10	Н	Fenway Park
09/25/66	L	24-43	Н	Fenway Park
11/20/66	Т	27-27	А	Municipal Stadium
11/12/67	L	10-33	Н	Fenway Park
11/17/68	L	17-31	A	Municipal Stadium
09/21/69	L	0-31	Н	B.C. Alumni Stadium
10/11/70	L	10-23	A	Municipal Stadium
09/23/73	L	7-10	Н	Schaefer Stadium
09/18/77	W	21-17	Н	Schaefer Stadium
10/04/81	W	33-17	Н	Schaefer Stadium
12/02/90	L	7-37	Н	Foxboro Stadium
12/13/92	L	20-27	А	Arrowhead Stadium
10/15/95	L	26-31	А	Arrowhead Stadium
10/11/98	W	40-10	Н	Foxboro Stadium
10/10/99	L	14-16	А	Arrowhead Stadium
12/04/00	W	30-24	Н	Foxboro Stadium
09/22/02	W	41-38*	Н	Gillette Stadium
11/22/04	W	27-19	Α	Arrowhead Stadium
11/27/05	L	16-26	А	Arrowhead Stadium
09/17/08	W	17-10	Н	Gillette Stadium
11/21/11	W	34-3	Н	Gillette Stadium
*-Overtime	Note: KC	Franchise locate	ed in Dallas	(as Dallas Texans) from 1960-62

PASSING PERFORMANCES

Tom Brady is slated to start against Kansas City for the sixth time in his career. He is 4-1 all-time against the Chiefs, including a 1-1 record at Kansas City. TOM BRADY VS. KANSAS CITY (4-1)

TOW BRADY VS. KANSAS CITY (4-1)									
Date	Α	С	Yds	%	TD	1	Rating	W/L	Score
09/22/02	54	39	410	.722	4	1	110.9	W	41-38ot
11/22/04	26	17	315	.654	1	0	119.9	W	27-19
11/27/05	40	22	248	.550	1	4	42.5	L	16-26
09/07/08	11	7	76	.636	0	0	83.9	W	17-10
<u>11/21/11</u>	27	15	234	.556	2	0	109.2	W	<u>34-2</u>
Totals	158	100	1283	.633	8	5	92.4		4-1

SERIES BREAKDOWN

KC Chiefs/16, New England 13 (3 Ties)

Home Record 10-6-2
Record in Foxborough
Schaefer/Sullivan/Foxboro Stadium
Gillette Stadium
Record in Boston
Away Record
Record in Kansas City 2-8-1
Municipal Stadium
Arrowhead Stadium
Record in Dallas (Cotton Bowl)
Patriots vs. Chiefs since 1970 AFL-NFL merger
Largest Margin of Victory
Largest Margin of Defeat

TALE OF	THE TAPE	
2014 Regular Season	New England	Kansas City
Record	2-1	1-2
Divisional Standings	1stT	Зrd
Total Yards Gained	904	967
Total Offense (Rank)	301.3 (26)	322.3 (23t)
Rush Offense	105.0 (22)	124.7 (13)
Pass Offense	196.3 (27)	197.7 (26)
Points Per Game	22.0 (14t)	20.3 (22t)
Total Yards Allowed	818	1,062
Total Defense	272.7(3)	354.0 (19)
Rush Defense	104.0 (11)	130.3 (23)
Pass Defense	168.7 (1)	223.7 (11t)
Points Allowed/Game	16.3 (4t)	21.7 (13t)
Possession Avg.	30:54	30:44
Sacks Allowed/Yards Lost	7/43	11/50
Sacks Made/Yards	7/48	9/42
Passing TD/Int (off.)	3/0	4/3
Passing TD/Int (def.)	3/6	6/0
Total Touchdowns	6	8
Penalties Against/Yards	30/322	14/110
Punts/Avg.	16/43.3	12/45.7
Field Goals Made/Att.	8/8	2/4
Takeaway/Giveaway Ratio	+6 (1t)	-5 (32)





LAST MEETING PATRIOTS 34, KANSAS CITY 3

November 21, 2011 ★ Gillette Stadium						
	1	2	3	4	Final	
Kansas City Chiefs	З	0	0	0	- 3	
New England Patriots	0	10	17	7	- 34	

The New England Patriots beat the Kansas City Chiefs, 34-3, in a Monday Night Football game at Gillette Stadium. The victory improved the Patriots to a 7-3 record to give them a share for the best record in the AFC and a two-game lead in the AFC East.

Tom Brady threw two touchdown passes to TE Rob Gronkowski, CB Kyle Arrington intercepted two passes and WR Julian Edelman returned a punt 72 yards for a touchdown.

The Patriots got off to a slow start with three punts and a fumble in their first four series. But after falling behind 3-0 in the first quarter, Brady led the Patriots on two scoring drives to end the first half with a 10-3 lead.

Brady connected with Gronkowski on a 52-yard score when the tight end caught the ball over the middle and scrambled the final 30 yards down the sideline. Arrington, who tied the NFL with seven interceptions, picked off his first pass of the night on the ensuing drive and returned it 28 yards to midfield to help set up a 21-yard field goal by K Stephen Gostkowski for a 10-3 halftime lead.

The Patriots got the ball to start the second half and went 85 yards on nine plays before Brady connected with Gronkowski on a 19-yard touchdown pass for a 17-3 lead. It was Gronkowski's 10th touchdown catch of the season to pull within three of the single-season tight end record of 13 touchdown receptions held by Antonio Gates of San Diego and Vernon Davis of San Francisco.

The Patriots defense forced Kansas City to punt on the next series and Edelman got his second punt return touchdown of his career as the Patriots jumped to a 24-3 lead with 9:24 left in the third quarter on a 72-yard touch down return.

Arrington picked off another pass on the following series and the Patriots converted the turnover into a 19-yard field goal for a 27-3 lead heading into the fourth quarter. The Patriots finished the scoring on rookie Shane Vereen's first NFL touchdown on a 4-yard run with 1:01 left.

RETURN TO ARROWHEAD

The Patriots haven't played in Kansas City since 2005. The Patriots have played in every NFL city over that time span, with the exception of St. Louis as the Patriots were the away team vs. the Rams in London in 2012. The Patriots last visit to St. Louis was in 2004.

PATRIOTS VS. CHIEFS ON MNF

This week's game will be the fourth time that the Patriots and Chiefs have played on Monday Night Football and their second straight meeting on Monday Night Football following a 34-3 Patriots in 2011 at Gillette stadium.

PATRIOTS VS. CHIEFS ON MONDAY NIGHT (3-0)

Date	Opponent	Score
12/4/00	vs. Kansas City	30-24 (W)
11/22/04	11/22at Kansas City	27-19 (W)
11/21/11	vs. Kansas City	34-3 (W)

BRADY ON MNF

QB Tom Brady owns a 13-5 record when playing on Monday Night Football. His best statistical performance on Monday Night Football was in the 2011 season-opener when he completed 32-of-48 pass attempts for 517 yards and four touchdowns, including a 99-yard touchdown pass to Wes Welker in the win at Miami (9/12).

Brady has thrown three or more touchdowns in a Monday Night game nine times, including four four-touchdown performances. He has thrown four touchdowns in three of his last four Monday Night games. He had four in a 42-14 win on Dec. 10, 2012 in the Patriots only Monday Night Football game last season.

Date	OPP.	ATT	CMP	YDS	TD	INT	LG	W/L	SCORE
09/09/02	PIT	43	29	294	З	0	40t	Ŵ	30-14
12/16/02	@TEN	29	14	134	0	1	35	L	7-24
11/03/03	@DEN	35	20	350	З	1	66t	W	30-26
11/22/04	@KC	26	17	315	1	0	48	W	27-19
12/20/04	@MIA	29	18	171	З	4	31t	L	28-29
11/07/05	IND	33	22	265	З	0	35	L	21-40
12/26/05	@NYJ	29	18	185	2	1	23	W	31-21
10/30/06	@MIN	43	29	372	4	1	45	W	31-7
10/01/07	@CIN	32	25	231	З	1	23	W	34-13
12/03/07	@BAL	38	18	257	2	1	43	W	27-24
09/14/09	BUF	53	39	378	2	1	31	W	25-24
11/30/09	@NO	36	21	237	0	2	47	L	17-38
10/04/10	@MIA	24	19	153	1	0	17	W	41-14
12/06/10	NYJ	29	21	326	4	0	50	W	45-3
09/12/11	@MIA	48	32	517	4	1	99t	W	38-24
11/21/11	KC	27	15	234	2	0	52t	W	34-3
12/10/12	HOU	35	21	296	4	0	63T	W	42-14
<u>11/18/13</u>	@CAR	40	29	296	1	1	37	L	20-24
Totals		629	407	5.011	42	15	99t	13-5	

PATRIOTS ON MNF

The New England Patriots are 22-23 all-time on Monday Night Football, including 15-6 under head coach Bill Belichick and 7-1 at home. The Patriots were 0-1 in 2013 on Monday Night Football, following a 24-20 loss at Carolina on Nov. 18, 2013. The Patriots are 11-15 in road games on Monday Night, including 8-5 under Belichick.

The Patriots are 11-8 in home Monday Night Football games and 6-1 on Monday Night at Gillette Stadium. Their only loss during that time frame was a 40-21 defeat vs. Indianapolis on Nov. 7, 2005.

BELICHICK ON MNF

Bill Belichick is 16-9 all-time on Monday Night Football, including 15-6 as head coach of the Patriots.

Belichick is 8-5 on the road on Monday and 7-1 at home as head coach of the Patriots.

GAME NOTE FROM LAST MATCHUP

Shane Vereen scored his first career touchdown on a 4-yard run in the fourth quarter that gave the Patriots a 34-3 lead.





CONNECTIONS

NEW ENGLAND TIES

★ Chiefs **FB Anthony Sherman** attended North Attleboro (Mass.) HS, where he was named 2006 Gatorade Player of the Year in Massachusetts in addition to earning first-team all-state and all-scholastic honors by *The Boston Globe* and *The Boston Herald*. He then played college football at the University of Connecticut, where he played in 51 games with 28 starts for the Huskies and was selected as team captain as a senior in 2010.

★ Chiefs **DE Mike DeVito** played tight end and defensive end at Nauset Regional HS in Eastham, Mass. He then attended the University of Maine, where he recorded 112 tackles and 16 sacks and earned All-Atlantic 10 honors twice in his four-year career.

★ Chiefs general manager John Dorsey played linebacker at the University of Connecticut from 1980-83, where he was named Defensive Player of the Year in the now-defunct Yankee Conference each of his final two collegiate seasons.

★ Chiefs special teams coordinator Dave Toub was an offensive lineman at Springfield (Mass.) College from 1980-81.

★ Chiefs quality control coach Mark DeLeone served as director of football operations∕ assistant offensive line coach at New Hampshire in 2009.

FORMER PATRIOTS

★ Chiefs assistant offensive line coach **Eugene Chung** was drafted by the Patriots in the first round (13th overall) of the 1992 NFL Draft and played for three seasons with the team, earning all-rookie honors in 1992.

★ Chiefs defensive line coach Tommy Brasher served in the same capacity for the Patriots from 1982-84.

FORMER CHIEFS

★ Patriots tight ends coach **Brian Daboll** served as the Chiefs offensive coordinator in 2012, helping them rank fifth in the NFL with 149.7 rushing yards per game.

★ Patriots wide receivers coach Chad O'Shea broke into the NFL as a volunteer special teams assistant with the Chiefs in 2003, when they led the NFL in kick return average, punt return average and special teams touchdowns. He then assisted with special teams and linebackers from 2004-05.

CONNECTIONS (CONT'D)

FORMER NFL TEAMMATES

★ Patriots tight ends coach Brian Daboll helped tutor Chiefs TE Anthony Fasano when Daboll was the offensive coordinator for the Miami Dolphins in 2011.

★ Chiefs T Ryan Harris played under Patriots offensive coordinator/quarterbacks Josh McDaniels from 2009-10, when McDaniels was head coach of the Denver Broncos.

FORMER COLLEGE TEAMMATES

★ Patriots LB Jerod Mayo and Chiefs S Eric Berry were defensive teammates at Tennessee in 2007.

★ Patriots WR Brandon LaFell and Chiefs WR Dwayne Bowe both played wide receiver at Louisiana State from 2005-06.

★ Patriots **T Sebastian Vollmer** and Chiefs **WR Donnie Avery** were offensive teammates at Houston from 2004-07.

★ Chiefs CB Marcus Cooper (2008-12), Patriots S Devin McCourty (2005-09), TE Tim Wright (2008-12), DB Logan Ryan (2009-12) and S Duron Harmon (2009-12) all played together at Rutgers.

★ Patriots DL Dominique Easley and Chiefs DT Jaye Howard played together along the defensive line at Florida from 2010-11.

Patriots TE Michael Hoomanawanui (2006-09), DE Michael Buchanan (2009-12), DB Tavon Wilson (2008-11) and Chiefs WR A.J. Jenkins (2008-11) were teammates at Illinois.

★ Patriots WR Kenbrell Thompkins and Chiefs TE Travis Kelce were offensive teammates at Cincinnati from 2011-12.

★ Chiefs S Kelcie McCray and Patriots S Don Jones played together in the secondary at Arkansas State in 2011.

★ Patriots CB Darrelle Revis and Chiefs G Mike McGlynn were teammates at Pittsburgh from 2004-06.

★ Patriots DT Sealver Siliga and Chiefs CB Sean Smith were defensive teammates at Utah in 2008.

★ Patriots **LB Dont'a Hightower** and Chiefs **DL Damion Square** were defensive teammates at Alabama from 2008-11.





PATRIOTS 16, RAIDERS 9

September 21, 2014 ★ Gillette Stadium						
1	2	3	4	Final		
З	O	6	0	- 9		
0	10	0	6	- 16		
	21, 2 1 3 0	1 2 3 0	1 2 3 3 0 6	1 2 3 4 3 0 6 0		

The New England Patriots needed a last minute defensive play to secure a 16-9 victory over the Oakland Raiders in the 2014 home-opener to improve to a 12-1 record in home openers at Gillette Stadium.

Defensive lineman Vince Wilfork intercepted a QB Derek Carr pass at the New England 10-yard line with 51 seconds to play to secure the win. The Raiders drove to the Patriots 6-yard line and had a game-tying touchdown run by RB Darren McFadden called back due to a holding penalty. On the next play, Wilfork recorded his third career interception and his second against the Raiders. DB Logan Ryan jarred the ball loose from the intended receiver WR Denarius Moore, allowing Wilfork to make the pick.

The Patriots reached the red zone four times in the game, but were held to just one touchdown. New England was held to field goals on two drives that ended at the Oakland 2-yard line. The Patriots defense held Oakland out of the end zone, limiting them to just three field goals.

Brady, who finished the game 24-of-37 for 234 yards with one touchdown, earned his 150th career win to become just the third NFL quarterback with at least 150 career wins, joining Brett Favre and Peyton Manning.

WR Julian Edelman led the team with 10 receptions for 84 yards, registering his fourth 10-reception game. He also extended his streak to nine games with at least six catches.

After Oakland took a 3-0 lead in the first quarter on a 49-yard field goal by K Sebastian Janikowski, New England scored 10 points in the last 4:14 of the second quarter to take a 10-3 halftime lead. QB Tom Brady engineered a 15-play, 84-yard drive that ended when he completed a 6-yard touchdown pass to TE Rob Gronkowski to take a 7-3 lead. After stopping the Raiders on three straight plays, the Patriots took advantage of a 22-yard punt and began a drive at the 50-yard line with 2:45 to play in the first half. A 16-yard pass from Brady to Gronkowski helped the Patriots on a drive that was stalled at the 2-yard line to set up a 21-yard field goal by K Stephen Gostkowski on the last play before the intermission.

Oakland scored field goals on their first two drives in the third quarter to close the gap to 10-9 heading into the final quarter.

Brady completed a 20-yard pass to TE Tim Wright and a 16-yard pass to WR Kenbrell Thompkins on a drive that ended with a field goal after failing to score a touchdown on a first-and-goal from the Raiders 2-yard line. The Patriots scored on their next drive with a 36-yard field goal for a 16-9 lead to close out the scoring.

WELCOME HOME COOKIN'

With the win over Oakland, the Patriots improved to 12-1 in home openers since Gillette Stadium opened in 2002. The Patriots won their first 10 openers at Gillette before suffering their first loss, a 20-18 defeat to the Arizona Cardinals on Sept. 16, 2012. Overall, the Patriots are 30-25 home openers.

PATRIOTS HOME OPENERS AT GILLETTE STADIUM

DATE	SCURE	W/L	OPPONENT
09/07/02	30-14	Ŵ	Pittsburgh
09/21/03	23-16	W	New York Jets
09/09/04	27-24	W	Indianapolis
09/08/05	30-20	W	Oakland
09/10/06	19-17	W	Buffalo
09/16/07	38-14	W	San Diego
09/07/08	17-10	W	Kansas City
09/14/09	25-24	W	Buffalo
09/12/10	38-24	W	Cincinnati
09/18/11	35-21	W	San Diego
09/16/12	18-20	L S	Arizona
09/12/13	13-10	W	New York Jets
09/21/14	16-9	W	Oakland

HOME SWEET HOME

The Patriots improved to 82-15 (.845) at Gillette Stadium in regular season games. With the victory over Oakland, New England has now won 31 straight games at home against AFC conference opponents. The Patriots last loss at home against an AFC opponent was a 33-10 loss vs. Pittsburgh on Nov. 30, 2008.

HIGHEST HOME WIN PCT. SINCE 1970 (MIN. 25 GAMES)

Team	Stadium	W-L-T	Win Pct.
New England	Gillette Stadium	82-15-0	.845
Miami	Orange Bowl	101-22-1	.819
Minnesota	Metropolitan Stadium	64-23-1	.733
Pittsburgh	Heinz Field	76-28-1	.729
LA Rams	Memorial Coliseum	53-20-2	.726

PATS KEEP OAKLAND OUT OF END ZONE

The Patriots held the Raiders without a touchdown in the game, marking the first time the Patriots kept their opponents from scoring a touchdown in a game since a 23-3 win vs. Tampa Bay on Sept. 22, 2013 at Gillette Stadium. The Patriots have now kept their opponents out of the end zone 15 times in the 97-game regular-season history of Gillette Stadium.

FINDING THE END ZONE THROUGH THE AIR

The Patriots extended their streak to 42 straight home games with at least one touchdown pass, the longest streak in post-merger NFL history. The last time the Patriots did not have a touchdown pass in a home game was in a 33-10 loss vs. Pittsburgh on Nov. 30, 2008.

MOST CONSECUTIVE HOME GAMES WITH A TOUCHDOWN PASS SINCE 1970

Team	Gm	Start	End	Record
New England Patriots	42	12/21/08	Current	<mark>39-3</mark>
New Orleans Saints	39	10/18/09	Current	30-9
Green Bay Packers	36	10/05/08	12/02/12	29-7
Miami Dolphins	32	09/11/83	12/22/86	26-6
Green Bay Packers	29	11/03/96	09/03/00	24-5

HOW THE WEST WAS WON

The Patriots won their 10th straight home game against AFC West opponents, including two playoff wins. The Patriots last loss at home against the AFC West was a 17-7 defeat to Denver on Sept. 24, 2006.

DEFENSE STOUT VS. GROUND GAME

The Patriots defense limited Oakland to 67 rushing yards (3.0 yards per carry) one week after holding Minnesota to 54 yards on the ground.

TAKEAWAYS PILING UP

The Patriots have now forced a turnover in each game so far in 2014, totaling eight takeaways. New England is on pace for 43 takeaways, which would be the most for the team since 47 in 1985. The Patriots defense had 29 turnovers in 2013. The team record was 50 in 1976.





BRADY REACHES WIN MILESTONE

Tom Brady led the Patriots to his 150th career regular-season win, becoming the third NFL quarterback to reach that milestone, joining Brett Favre and Peyton Manning.

MOST CAREER WINS AS A STARTING QB

(Regular season only) Bold Indicates active players

Rk	Name	Ŵ	í ,	т	Pct.
1	Brett Favre	186	112	0	624
1.		. – –	•••	0	
2.	Peyton Manning	169	74	U	.695
<mark>3.</mark>	Tom Brady	150	44	0	.773
4.	John Elway	148	82	1	.643
5.	Dan Marino	147	93	0	.613

BRADY INCHES CLOSER TO 50K

Tom Brady (49,781) needs 219 yards to become the sixth player to reach 50,000 passing yards.

, 1 57	
<u>Player</u>	Passing yards
1. Brett Favre	71,838
2. Peyton Manning	65,778
3. Dan Marino	61,361
4. Drew Brees	51,944
5. John Elway	51,475
6. Tom Brady	49,781
7. Warren Moon	49,325
8. Fran Tarkenton	47,003
9. Vinny Testaverde	46,233
10.Drew Bledsoe	44,611

SEALED WITH A PICK

Vince Wilfork notched his third career interception (second vs. Oakland) when he snared a pass that had been deflected in the final minute of the game. The play came with the Raiders having gained a first-and-goal and with Oakland trailing by seven points. Wilfork's last interception was also against Oakland, coming in a 31-19 New England victory in Oakland on Oct. 2, 2011.

THIRD TIME'S A CHARM

Vince Wilfork became the franchise's all-time leader in interceptions by a defensive lineman following his INT vs. Oakland. Wilfork became the first Patriots defensive lineman to have three interceptions.

PATRIOTS RECORD BOOK / MOST INTERCEPTIONS BY A DEFENSIVE LINEMAN

<u>Player</u>	Yrs	Int	Yds
Vince Wilfork	2004-2014	3	48
Anthony Pleasant	2001-2003	2	0
Richard Seymour	2001-2008	2	6
Henry Thomas	1997-2000	2	40

EDELMAN GOOD FOR A HALF DOZEN

Julian Edelman has at least six receptions in his last nine regular-season games. He closed out the 2013 season with six straight games with at least six catches and extended his streak to nine with at least six receptions in the first three games in 2014. It is the longest streak in the NFL and the longest streak for the Patriots since Wes Welker put together a team record streak of 12 (2007-08), 11 (2008-09) and 10 (2012) such games.

GOSTKOWSKI MONEY IN THE 4TH

Stephen Gostkowski has converted 27 consecutive fourth-quarter field goals, including a 20-yard and a 36-yard field goal against Oakland.

VERY RECEPTIVE

Julian Edelman caught 10 passes for 84 yards against Oakland, marking his fourth career regular season game with at least 10 receptions. He had 13 receptions at Miami (12/15/13) and vs. N.Y. Jets (9/12/13) and 10 receptions at Houston (1/3/10). He also had 10 receptions in the AFC Championship game at Denver (1/19/14).

STARTING OUT ON THE RIGHT FOOT

Stephen Gostkowski was three-for-three on field goals against the Raiders and has made all eight of his attempts in 2014. His first four field goals were all from greater than 40 yards. He drilled a 47 and 45-yard field goal in the season-opener at Miami and connected on a 48-yarder in the first quarter and a 47-yarder in the third guarter at Minnesota. Gostkowski added a 27-varder in the fourth quarter against Minnesota. Against the Raiders, Gostkowski was good from 21, 20, and 36 yards.

A PROLIFIC COMBINATION

Rob Gronkowski and Tom Brady connected on their 44th touchdown pass vs. Oakland. It is tied for the third-most connections between a guarterback and a tight end in NFL history.

THE MOST TD CONNECTIONS BETWEEN A QB AND A TE IN NFL HISTORY

THE WOST TO CONNECTIONS BETWEEN A GD AND A TE IN NFETT						
<u>Quarterback</u>	Tight End	Team	TD Connections			
Philip Rivers	Antonio Gates	San Diego	63			
Drew Bledsoe	Ben Coates	New Englar	nd 45			
Tom Brady	Rob Gronkowski	New Engla	nd 44			
Peyton Manning	Dallas Clark	Indianapoli	s 44			
Drew Brees	Jimmy Graham	New Orlear	าร 43			
Sonny Jurgensen	Jerry Smith	Washingto	n 43			
Dan Fouts	Kellen Winslow	San Diego	41			
John Elway	Shannon Sharpe	Denver	41			

STARTING BLOCKS

★ DL Michael Buchanan made his 2014 debut after missing the first two games due to injury.

- ★ TE Rob Gronkowski made his first start of the 2014 season.
- ★ WR Brandon LaFell made his first start as a member of the Patriots.



PATRIOTS Team Notes

BACK TO SCHOOL

Over the past 10 years, New England has amassed a league-best 25-9 September record. The Patriots are the only team in the NFL with a September winning percentage over .700 and the only NFL team with fewer than 10 September losses since 2004.

BEST SEPTEMBER RECORDS SINCE 2004

Team	Wins	Losses	Pct.
New England	25	9	.735
Seattle	24	12	.667
Indianapolis	23	12	.657
Baltimore	23	12	.657
Dallas	23	12	.657

PATRIOTS 2014 CAPTAINS

The Patriots 2014 team captains were elected by their teammates.

OFFENSE

★ QB Tom Brady and C Dan Connolly

DEFENSE

★ DL Vince Wilfork, LB Jerod Mayo and S Devin McCourty

SPECIAL TEAMS

★ Matthew Slater

Brady has been chosen as a captain for the 13th straight season. Wilfork is a captain for the seventh straight season, Mayo is in his sixth season serving as a captain. McCourty and Slater are captains for a fourth time, and Connolly is a captain for the first time.

DECADE OF DOMINANCE

The Patriots record of 126-37 (.773) over the past 10 seasons is the best in the NFL. Over the past 10 years, only three NFL teams have posted a winning percentage of .600 or better.

	BEST RECORDS SINCE 2004			
<u>Team</u>	W	L	Т	Pct.
New England	126	37	0	.773
Indianapolis	112	51	0	.687
Pittsburgh	107	56	0	.656
San Diego	102	61	0	.626
Green Bay	97	65	1	.598

BEST INTERCONFERENCE RECORD

Since realignment in 2002, the Patriots are now 40-9, the best inter-conference record in the NFL.

Team	Record
New England	40-9
Pittsburgh	34-14-1
Indianapolis	32-17
Tennessee	30-19
Baltimore	29-19
Atlanta	29-19-1

NOTES OF INTEREST

BILL BELICHICK

★ Bill Belichick (220) is in fifth place all time on the NFL wins list. He needs 10 more wins to move past Curly Lambeau (229) into fourth place.

★ Belichick (19) needs one more postseason victory to break a tie with Don Shula (19) for second place in postseason wins, behind Tom Landry (20) for most playoff wins by a head coach.

★ Belichick has five conference titles and needs one more to match Don Shula, who led his teams to six Super Bowls.

★ Belichick has led the Patriots to 13 consecutive winning records (2001-13), third all time behind 20 by Tom Landry (1966-85) followed by 14 by Curly Lambeau (1934-47).

TOM BRADY

★ Tom Brady has 59 career 300-yard games and ranks fifth all-time for most 300-yard games, third among active players.

★ Brady (4,343) reached 4,000 passing yards in 2013 for the sixth time in his career. He joins Dan Marino (6), Brett Favre (6), Drew Brees (8) and Peyton Manning (13) as the only players to have at least five seasons with 4,000 passing yards.

★ Brady led the Patriots to his 150th career regular-season win, joining Brett Favre (186) and Peyton Manning (169) as the only NFL quarterbacks with at least 150 career wins as a starter.

JULIAN EDELMAN

★ Julian Edelman finished with 105 receptions in 2013 to join Wes Welker (2007-09, 11-12) and Troy Brown (2001) as the only Patriots players to reach 100 receptions in a season. Edelman averaged 6.4 receptions per game in 2013.

★ Edelman finished with 1,056 receiving yards in 2013 to become the 10th Patriots player to register a 1,000-yard season.

ROB NINKOVICH

 \star Rob Ninkovich has 11 fumble recoveries since 2010, the most of any player in the NFL over that time. Vince Wilfork is second with seven.

★ Ninkovich is the first Patriots player with back-to-back seasons with at least eight sacks (8 in 2012 and 12 in 2013) since Willie McGinest in 1995 [11] and 1996 [9.5]. He is the only player to accomplish the feat during Belichick's tenure as head coach in New England.

STEPHEN GOSTKOWSKI

 \bigstar Stephen Gostkowski set the franchise record for most points in a season with 158 total points in 2013.

★ Gostkowski broke his own franchise record with 38 field goals in 2013. He originally set the record with 36 field goals in 2008.

THE GREAT EIGHT

The Patriots have the most overall wins among the original eight AFL teams.

OVERALL VICTORY TOTAL OF ORIGINAL AFL TEAMS (REGULAR AND POSTSEASON) TEAM W Т 465 New England Patriots 392 9 Oakland Raiders 459 396 11 Denver Broncos 454 397 10





BOUNCE BACK PATS

Since the beginning of 2003, the Patriots are 35-4 (.897) in regular-season games following a loss. The Patriots have dropped back-to-back regular season games just four times since 2003. (2006, 2009, 2011 and 2012). As a starter, Tom Brady is 36-8 in games following a loss.



PLAYING KEEP AWAY

The Patriots have forced a league-high eight takeaways and are tied for the NFL lead with a +6 turnover differential. The defense is currently on pace to force 43 turnovers.

		TA	KE-AV	VAYS	GI	VE-AV	/AYS	NET
<u>Rank</u>	Team	Int	Fum	Total	Int	Fum	Total	Diff
1t)	New England	6	2	8	0	2	2	= +6
1t)	Cincinnati	6	1	7	1	0	1	= +6
3t)	Buffalo	З	2	5	1	0	1	= +4
3t)	Cleveland	З	1	4	0	Ο	0	= +4
3t)	Carolina	З	З	6	Ο	2	2	= +4

PICKS & SACKS

The Patriots defense forced four interceptions and registered six sacks. It is the fifth time in team history that the team has achieved that feat.

DATE	GAME	SACKS	INTERCEPTIONS
09/14/14	at Minnesota	6.0	4
12/01/96	at San Diego	6.0	4
12/04/77	at Atlanta	8.0	4
11/29/64	at Houston	7.0	4

BRADY UNBEATEN VS. 8 TEAMS

Tom Brady improved to a 4-0 record against the Vikings (09/14/14) and is undefeated against eight NFL teams: Minnesota (4-0), Atlanta (4-0), Chicago (3-0), Dallas (3-0), Detroit (3-0), Jacksonville (4-0), Philadelphia (3-0) and Tampa Bay (3-0).

McCOURTY REGISTERS CAREER LONG

DB Devin McCourty returned a first quarter interception 60 yards to the Minnesota (09/14/14) 1-yard line to set up a Patriots touchdown. It is the longest interception return of his career. He had a 50-yard return as a rookie in 2010 at Detroit (11/25) on Thanksgiving Day.

USH TO

38-1

Since 2000, New England is 38-1 when a Patriot eclipses 100 yards rushing after Stevan Ridley gained 101 yards rushing at Minnesota (09/14/14). The only loss during the Bill Belichick

era came at Miami on Dec. 20, 2004, when Corey Dillon rushed for 121 yards on 26 carries and the Patriots lost to the Dolphins, 29-28. Since then, New England is 25-0 with a 100-yard rusher.

JONES ACHIEVES TRIFECTA

DL Chandler Jones blocked a second quarter Minnesota (09/14/14) 48yard field goal attempt, recovered the loose ball and returned it 58 yards for a touchdown. It is the fifth blocked field goal returned for a touchdown in Patriots history and the first returned for a touchdown since S Patrick Chung blocked a field goal attempt that was returned 35 yards for a touchdown by DB Kyle Arrington at Miami on Oct. 4, 2010. It is the second field goal block by Jones. He blocked a 39-yard attempt vs. Miami on Oct. 27, 2013. It is Jones' second career touchdown. He recovered an errant shotgun snap squibbed into the end zone at Baltimore on Dec. 22, 2013.

MULTIPLE SACKS FOR JONES

Jones finished with his fifth career two-sack game at Minnesota (09/14/14). He had three two-sack games in 2013.

HIGHTOWER HAS A CAREER FIRST

LB Dont'a Hightower registered his first career two-sack game at Minnesota $\left[09/14/14\right]$

EASLEY REGISTERS FIRST INT

2014 first round draft pick Dominique Easley registered his first NFL interception in the fourth quarter off QB Matt Cassel at Minnesota (09/14/14). It was his first interception since high school.



BILL BELICHICK

WINNING SEASONS

Belichick (13 straight winning seasons) needs one more winning season to tie Curly Lambeau (14) for the second-most consecutive winning seasons all time, trailing only Tom Landry with 20.

MOVING ON UP

Belichick (220 overall career wins) needs 10 wins to move past Curly Lambeau (229) and move into fourth place on the NFL's all-time list.

POSTSEASON SUCCESS

Belichick (19 playoff wins) needs one more playoff win as a head coach to break a tie with Don Shula (19) and move into a first-place tie with Tom Landry (20) for most postseason wins as a head coach.

SUPER STATUS

Bill Belichick needs to reach one more Super Bowl as a head coach to tie Don Shula for the most conference title, with six.

CAREER WINS

Bill Belichick now has 201 career regular season wins, fifth all-time in NFL history.

CAREER WINS
328
318
250
226
201

TOM BRADY

TOUCHDOWN TOM

Brady currently sits in fifth place for most career touchdown passes with 362 and needs seven more TD passes to move past Drew Brees (368) into fourth place all time.

300-YARD GAMES

Brady currently sits in fifth place all-time with 59 career 300-yard passing games. Brett Fave (62), Dan Marino (63), Drew Brees (79) and Peyton Manning (85) are the only quarterbacks in front of him.

30 TD PASSES

If Brady reaches 30 or more touchdowns passes in 2014, he will become just the fourth player in NFL history with at least 30 or more touchdown passes in five seasons.

4,000-YARD PASSING SEASON

If Brady reaches 4,000 passing yards in 2014, he will be just the third player in NFL history with at least seven 4,000-yard passing seasons.



<mark>50,000 YAR</mark>DS

Tom Brady (49,781) needs 219 more passing yards to become the sixth player in NFL history to reach 50,000 passing yards.

Plana I

<u>Player</u>	Passing yards
1. Brett Favre	71,838
2. Peyton Manning	65,778
3. Dan Marino	61,361
4. Drew Brees	51,944
5. John Elway	51,475
6. Tom Brady	49,781
7. Warren Moon	49,325
8. Fran Tarkenton	47,003
9. Vinny Testaverde	46,233
10.Drew Bledsoe	44,611

PLAYER OF THE WEEK

Brady (24) needs two more AFC Offensive Player of the Week honors to tie Peyton Manning (26) for the most player of the week honors in NFL history.

LEAGUE LEADER

Brady has led the league in touchdown passes three times in his career and can tie Drew Brees, Len Dawson, Brett Favre, Johnny Unitas and Steve Young [4] for the most seasons leading the league in touchdown passes.



JULIAN EDELMAN

TOP-FLIGHT RETURNER

Edelman has returned 114 punts for 1,405 yards during his career. He is first in team history and tied for fourth in NFL history with a 12.3 average.

HIGHEST PUNT RETURN AVERAGE IN THE NFL

	(75 Returns)	
<u>Player</u>	Punt Rt Avg.	Year
George McAfee (Chicago)	12.8 (112-1,431)	(1940-41, 45-50)
Jack Christiansen (Detroit)	12.8 (85-1,084)	(1951-58)
Claude Gibson (SD, OAK)	12.6 (110-1,381)	(1961-65)
Julian Edelman (NE)	12.3 (114-1,405)	(2009-present)
Devin Hester (CHI, ATL)	12.3 (269-3,317	(2006-present)
Bill Dudley (PITT, DEN, WAS)	12.2 (124-1,515)	(1942-53)
Rick Upchurch (DEN)	12.1 (248-3,008)	(1975-83)

STEPHEN GOSTKOWSKI

NFL SCORING LEADER #1

Stephen Gostkowski has led the NFL in scoring in each of the last two seasons (2012-13). He can become just the fifth NFL player to lead the NFL in scoring in at least three consecutive seasons, joining Don Hutson (1940-44), and Gino Cappelletti (1963-66), Pat Harder (1947-49) and Paul Hornung (1959-61).

NFL SCORING LEADER #2

If Stephen Gostkowski leads the NFL in scoring in 2014, he will join Don Hutson (5) and Gino Cappelletti (5) as the only NFL players to lead the NFL in scoring in at least four seasons. Gostkowski has led the NFL in scoring in 2008, 2012 and 2013.

KICKING INTO THE RECORD BOOKS

Gostkowski [1,053] needs 106 points to become the Patriots all-time leader and move past Adam Vinatieri (1,158). He needs 78 points to pass Gino Cappelletti (1,130) for second all-time.

ROB GRONKOWSKI

TOP-10 IN POINTS SCORED

Gronkowski (270 points scored) needs seven points to move into the top-10 in points scored in Patriots history.

ALL-TIME TDS

Gronkowski (45 touchdowns) is sixth all-time in Patriots touchdowns and needs two more TDs to move past Jim Nance (46) into fifth place all-time in team history.

PROLIFIC



The next TD pass Tom Brady throws to Rob Gronkowski will tie former Patriots Drew Bledsoe and Ben Coates for the second-most QB to TE touchdowns in NFL history.

TightEnd	Team TD Con	nections
Antonio Gates	San Diego	63
Ben Coates	New England	45
Rob Gronkowski	New England	44
Dallas Clark	Indianapolis	44
Jimmy Graham	New Orleans	43
Jerry Smith	Washington	43
Kellen Winslow	San Diego	41
Shannon Sharpe	Denver	41
	Ben Coates Rob Gronkowski Dallas Clark Jimmy Graham Jerry Smith Kellen Winslow	Antonio GatesSan DiegoBen CoatesNew EnglandRob GronkowskiNew EnglandDallas ClarkIndianapolisJimmy GrahamNew OrleansJerry SmithWashingtonKellen WinslowSan Diego

RECEPTIONS STREAK

Gronkowski enters this week with a streak of 53 consecutive regular-season games with a reception - every regular season game of his career since 2010. LONGEST CURRENT STREAKS OF CONSECUTIVE GAMES WITH A RECEPTION BY

TIGHT ENDS 91 Owen Daniels (Houston/Baltimore) 90 Jason Witten (Dallas) 84 Heath Miller (Pittsburgh)

53 Rob Gronkowski

JEROD MAYO

LEADING TACKLER

Jerod Mayo is currently tied with Vincent Brown at five years leading the team in tackles. He needs one more 100-tackle season to tie Fred Marion (6) for the all-time lead.

TEAM

SEEKING A SIXTH

The Patriots have won five straight AFC East titles. If they win the division for the sixth straight season in 2014, they will join the Los Angeles Rams (7-1973-79), Pittsburgh Steelers (6-1974-79) and the Minnesota Vikings (6-1973-78) as the only teams since the merger with at least six straight division titles.

MOST CONSECUTIVE DIVISION TITLES

Team	Division	Titles	Years
Los Angeles Rams	NFC West	7	1973-79
Pittsburgh Steelers	AFC Central	6	1974-79
Minnesota Vikings	NFC Central	6	1973-78
Dallas Cowboys	NFL Capitol/NFC East	6	1966-71
Cleveland Browns	American/Eastern Conf.	6	1950-55
New England Patriots	AFC East	5	2009-13
New England Patriots	AFC East	5	2003-07
Indianapolis Colts	AFC South	5	2003-07
Dallas Cowboys	NFC East	5	1992-96
San Francisco 49ers	NFC West	5	1986-90
Chicago Bears	NFC Central	5	1984-88
Oakland Raiders	AFC West	5	1972-76



PATRIOTS ARE MOST FREQUENT SUPER BOWL TEAM OVER LAST 30 YEARS

The Patriots have won seven conference championships since the 1985 season and have more conference titles than any other team over the last 30 years (since 1983). Additionally, the Patriots' six conference titles over the last 25 years are two more than the next closest team and New England's six conference championships in the last 20 years are also more than any other team. New England also has more conference titles over the last 15 years (5) than any other team and trails only Pittsburgh (3) for the most conference titles over the last 10 years (2) of any NFL team.

Most Conference Championships in Last 7 Years (2007-2013)
New England
Pittsburgh
N.Y. Giants
8 Other Teams
Most Conference Championships in Last 10 Years (2004-2013)
in Last 10 Years (2004-2013)
in Last 10 Years (2004-2013) Pittsburgh
in Last 10 Years (2004-2013) Pittsburgh

Most Conference Championships in Last 15 Years (1999-2013)
New England
Pittsburgh
N.Y. Giants
Seattle
Indianapolis
St. Louis Rams
Baltimore

Most Conference Championships in Last 20 Years (1994-2013)

New England 6
Pittsburgh
Green Bay
N.Y. Giants
5 Other Teams

Most Conference Championships in Last 25 Years (1989-2013)

li Last 25 Tears (1505-2015)
New England 6
Buffalo
N.Y. Giants
Pittsburgh
San Francisco
Dallas
Green Bay

Most Conference Championships in Last 30 Years (1984-2013)

New England
Denver
N.Y. Giants
San Francisco
Buffalo
Pittsburgh
Dallas
Green Bay

WHAT HAVE YOU DONE FOR ME LATELY?

Since the 2011 season, the Patriots have maintained their spot atop the NFL in terms of regular season winning percentage and regular season points scored. Since the beginning of the 2011 season, the Patriots have the NFL's highest winning percentage and have scored the most points in the NFL. The Patriots also have the NFL's second highest winning percentage since 2012 and have scored the second-most points since 2012.

HIGHEST WINNING PERCENTAGE SINCE 2011						
TEAM	W	L	Т	PCT.	PF	PA
New England	39	12	0	.765	1580	1060
San Francisco	37	13	1	.735	1245	842
Denver	36	15	0	.706	1471	1145
Green Bay	35	15	1	.696	1464	1192
Seattle	33	18	0	.647	1223	857
Cincinnati	33	18	0	.647	1245	981
New Orleans	32	19	0	.627	1500	1169
Baltimore	32	19	0	.627	1161	1012

HIGHEST WINNING PERCENTAGE SINCE 2012

TEAM	W	L	Т	PCT.	PF	PA
Denver	28	7	0	.800	1162	755
New England	26	9	0	.743	1067	718
Seattle	26	9	0	.743	902	542
San Francisco	24	10	1	.700	865	613
Cincinnati	24	11	0	.686	901	658
Indianapolis	23	12	0	.657	843	801
Carolina	21	14	0	.600	786	662
Green Bay	20	14	1	.586	904	833
Baltimore	20	15	0	.571	783	746

HIGHEST WINNING PERCENTAGE SINCE 2013

TEAM	W	L	Т	PCT.	PF	PA
Denver	15	4	0	.789	681	466
Seattle	15	4	0	.789	490	297
New England	14	5	0	.737	510	387
Carolina	14	5	0	.737	429	299
Cincinnati	14	5	0	.737	510	338
San Francisco	13	6	0	.684	468	340
Arizona	13	6	0	.684	445	369
Philadelphia	13	6	0	.684	543	460
Indianapolis	12	7	0	.632	486	414

MOST POINTS SCORED SINCE 2011

NIOST POINTS SCORED SINCE 2011	
Team	Points
New England	<mark> 1580</mark>
New Orleans	1500
Denver	
Green Bay	1464
Detroit	1302
Atlanta	
Dallas	1261
San Francisco	1245
Cincinnati	1245

MOST POINTS SCORED SINCE 2012

Team Denver	
New England	1067
New Orleans	953
Green Bay	904
Seattle	902
Cincinnati	901
Dallas	892
Chicago	885
Atlanta	875

MOST POINTS SCORED SINCE 2013

		_	_	-	-		-	_			 _	_												
Team																							Ρ	oints
Denver																								.681
Philadelphia .																								.543
Dallas																								
New England																								<mark>. 510</mark>
Chicago					•					2			ł,								1	1		.510
Cincinnati									÷	2	2			1	÷	1		١.						.510
New Orleans.			÷.		\mathcal{L}		1		1	1	1								5		1			.492
Seattle	2					ł	•		-		i.		2	2		ł,	÷	1	ł					.490





BY THE NUMBERS

<u>1:56</u>

Stephen Gostkowski has two game-winning field goals in overtime, (vs. Denver (11/14/13) and vs. Baltimore, (10/17/10), with both coming with 1:56 remaining in overtime.

<u>2</u> Stephen Gostkowski kicked two 53-yard field goals in the win at Houston on Dec. 1, 2013. He is the only Patriots player to kick two 50-yard field goals in the same game. He also had two 50-yard field goals vs. Arizona on Sept. 16, 2012.

Stephen Gostkowski executed a successful onside kick in a victory vs. Cleveland (12/8/13) for only the second time in team history. The first came when Jim Lee Hunt recovered a Gino Cappelletti kick at the end of the first half in a 26-10 win vs. the NY Jets (9/27/64.)

<u>3</u> The Patriots have three players who have brothers that also play in the NFL - Chandler Jones (Arthur Jones/Indianapolis), Devin McCourty (Jason Mc-Courty/Tennessee) and Shane Vereen (Brock Vereen/Chicago).

4

Julian Edelman (13) and Danny Amendola (10) each had 10 or more receptions at Miami on Dec. 15, 2013. It is the fourth time in team history that the Patriots had at least two players finish with at least 10 receptions in the same game.

5 The Patriots recorded four interceptions and six sacks at Minnesota (09/14/14). It is the fifth time in team history and the first time since a 1996 game at San Diego (12/1) that the team has had at least six sacks and four interceptions in a single game.

<u>B</u> Tim Wright is one of just eight NFL tight ends to reach 50 receptions in their rookie season after he registered 54 receptions as a rookie in Tampa Bay in 2013.

11 Vince Wilfork is in his 11th season with the Patriots under Bill Belichick. It is the longest a defensive player has played under Belichick in New England. Tedy Bruschi played nine seasons under Belichick.

<u>12</u>

The Patriots have won 12 straight games against NFC North teams. It is the longest current streak any NFL team has against another division.

<u>15</u>

The number of consecutive home wins against AFC East opponents after a 34-20 win vs. Buffalo (12/29/13).

<u>31</u>

The number of consecutive home wins against AFC opponents in the regular season. The Patriots last home loss against the AFC was a 33-10 loss vs. Pittsburgh on Nov. 30, 2008. Cincinnati has the second longest streak in the NFL with nine wins against the AFC.

<u>27</u>

Stephen Gostkowski has kicked 27 straight fourth-quarter field goals. 35-4

Since the beginning of 2003, the Patriots are 35-4 (.897) in regular season games following a loss, dropping back-to-back games just four times. 38-1

Since 2000, the Patriots are 38-1 when a Patriots player eclipses 100 yards rushing. The only loss during the Bill Belichick era was on Dec. 20, 2004 in a 29-28 Miami win. Since then, the Patriots are 24-0 with a 100-yard rusher. **40-9**

Since realignment in 2002, the Patriots have the best inter-conference record in the NFL.

<u>42</u>

The Patriots have thrown for at least one touchdown pass in 42 straight home games, the longest streak in post-merger NFL history. New Orleans is second with a current streak of 39 straight home games with at least one touchdown pass.

44

Rob Gronkowski and Tom Brady have connected on 44 touchdown passes. It is tied for the third-most connections between a quarterback and a tight end in NFL history.

TOM BRADY BY THE NUMBERS

5 Brady is tied with John Elway as the only quarterback to lead his team to five conference titles. Brady needs to play in one more Super Bowl to match DL Mike Lodish for the most Super Bowls played. Lodish played in six (four with Buffalo and two with Denver).

TOM BRADY BY THE NUMBERS (continued)

<u>8</u> Brady tied an NFL record with his eighth start in a Conference Championship Game in 2013, joining Charlie Waters and Jack Reynolds.

<u>11</u> The number of division championships by Tom Brady, the most division titles ever by a quarterback. Peyton Manning is second with 10.

<u>14</u> The longest streak of consecutive pass completions by Brady in a regular season game (Dec. 27, 2009 vs. Jacksonville).

<u>16</u> Brady set a Super Bowl record with 16 straight pass completions in Super Bowl XLVI vs. the New York Giants.

<u>43</u>

The number of times Brady has led his team to victory following a fourth-quarter deficit or tie, including five times in 2013 when he led the team to a win at Buffalo, vs. New Orleans, vs. Denver, at Houston and vs. Cleveland.

<u>86.5</u>

Brady is 45-7 in his career in December and has the best win percentage in December for any quarterback since the merger in 1970.

93.8 The percent of quarterback keepers converted by Brady (91 of 97) for first downs (67-of-70 on third-and-2 or less and 24 of 27 on fourth-and-2 or less).

<u>6,424</u>

Tom Brady is second in NFL history with 6,424 passing yards in the postseason, behind just Peyton Manning (6,589).

THE KRAFT ERA

The number of Super Bowl championships the Patriots have won since Robert Kraft purchased the team in 1994. That mark is the highest total in the NFL over that span.

<u>6</u>

The number of conference championships the Patriots have won since Robert Kraft purchased the team in 1994. That mark is the highest total in the NFL over that span. Pittsburgh is second with four conference titles since 1994.

<u>13</u>

The number of division championships won by the Patriots since Kraft purchased the team in $1994. \end{tabular}$

<u>15</u>

The number of playoff seasons earned by the Patriots in the 20 seasons since Robert Kraft purchased the team.

<u>33</u>

The number of playoff games the Patriots have appeared in since 1994, the most in the NFL. Green Bay has the second most with 29.

219

The number of consecutive home games that have been sold out, including all playoff and preseason games dating back to the 1994 season opener.

<u>240</u>

The number of games the Patriots have won since Robert Kraft purchased the franchise in 1994. Prior to Kraft's ownership, the team had won 225 total games in its entire history from 1960-93.

HE BELICHICK ERA

<u>4</u> Bill Belichick is the first coach to lead his team to four 500-point seasons (2007, 2010, 2011, 2012). 5

Bill Belichick is fifth all-time in wins with 220. Curly Lambeau is fourth with 229 career wins.

<u>6</u> Bill Belichick (201) is one of six NFL coaches with at least 200 regular season wins.

Belichick has been a part of eight Super Bowls overall, including five as a head coach and three as an assistant coach.

<u>11</u>

The number of 11-win seasons by Bill Belichick, second to Don Shula's 13.

16




BILL BELICH NEWS

20TH SEASON AS HEAD COACH • 40TH NFL SEASON

Overall Record: 220-115 (.657) • Regular Season: 201-106 (.655) • Postseason: 19-9 (.679) With Patriots overall (2000-14): 183-70 [.723]

Super Bowl Titles: 5 [86, 90, 01, 03, 04] • Conf. Titles: 8 [86, 90, 96, 01, 03, 04, 07, 11] Division Titles: 18 (75, 78, 86, 89, 90, 96, 98, 01, 03, 04, 05, 06, 07, 09, 10, 11, 12, 13)



Bill Belichick is the only head coach in NFL history to win three Super Bowl titles in a four-year span. He has won more regular season games (123) and more games overall (136) during a 10-year stretch (2002-2011) than any other coach in NFL history. In the 2007 season, Belichick led the Patriots to the fourth undefeated and untied regular season in NFL history and the first since the NFL established a 16-game schedule in 1978.



A WINNING EXTENSION

Bill Belichick has led the Patriots to a winning record for 13 consecutive seasons (2001-2013). The only other NFL coach to have at least 10 consecutive winning seasons with one team since the 1970 merger was Tom Landry, who led the Dallas Cowboys to 16 consecutive winning seasons (1970-1985).

BETTER THAN AVERAGE

Bill Belichick has led the Patriots to 13 straight winning seasons (2001-2013). Belichick's 13 straight winning seasons are third all-time, behind 20 by Landry (1966-85) and 14 by Curly Lambeau with Green Bay (1934-47).

MOST CONSECUTIVE SEASONS WITH A WINNING RECORD

HEAD COACH	TEAM	YEARS
Tom Landry	Dallas	20 - 1966-1985
Curly Lambeau	Green Bay	14 - 1934-1947
Bill Belichick	New England	<u>13 - 2001-2013</u>
Curly Lambeau	Green Bay	12 - 1921-1932
George Halas	Chicago	10 - 1933-1942
John Madden	Oakland	10 - 1969-1978

AMONG THE GREATS

Bill Belichick has recorded 220 career wins, which is fifth all-time in NFL history. Belichick owns a career winning percentage of .657, which is third all-time, behind George Halas (.682) and Don Shula (.667).

TOP WINNING PERCENTAGE AMONG HEAD COACHES WITH AT LEAST 160 WINS (INCL. POSTSEASON)

HEAD COACH	TEAM(S)	YEARS	W	L	Т	PCT.
George Halas	CHI	1920-29,33-41,46-55,58-67	324	151	31	.682
Don Shula	BAL/MIA	1963-95	347	173	6	.667
BILL BELICHICK	CLE/NE	1991-95,00-14	220	115	0	.657
Curly Lambeau	GB/CHI/WAS	1921-53	229	134	22	.630
				-		

NOTE: Winning percentage calculated using current NFL rules, counting a tie as a half-win, half-loss.

MOVING ON UP

Bill Belichick is in fifth place on the NFL wins list with 220 career wins.

MOST WINS NFL COACHES								
HEAD COACH	TEAM(S)	YEARS	W	L	Т			
Don Shula	BAL/MIA	1963-95	347	173	6			
George Halas	CHI	1920-29, 33-41, 46-55, 58-67	324	151	31			
Tom Landry	DAL	1960-88	270	178	6			
Curly Lambeau	GB/CHI/WAS	1921-53	229	134	22			
BILL BELICHICK	CLE/NE	1991-95,00-14	220	115	0			
NOTE: Winning percentage calculated using current NFL rules, counting a tie as a half-win, half-loss.								

CAREER MILESTONE FOR BELICHICK

Belichick (201) reached 200 career regular-season wins with the victory over Minnesota (09/14/14) to become just the sixth NFL head coach to achieve that feat, joining Don Shula (328), George Halas (318), Tom Landry (250) Curly Lambeau (226) and Marty Schottenheimer (200).

NUMBER OF GAMES TO 200 WINS

- 282 Don Shula
- 288 George Halas 300 Curly Lambeau

306 Bill Belichick

319 Tom Landry 327 Marty Schottenheimer

Head Coach Teams W-L-T (regular season) Don Shula Colts/Dolphins 328-156-6 George Halas Bears 318-148-6 250-162-6 Tom Landry Cowboys Curly Lambeau Packers/Cardinals/Redskins 226-132-22 **Bill Belichick** Browns/Patriots 201-106-0





MANNING ON BELICHICK

Peyton Manning on Bill Belichick

"Coach Belichick is the best coach that I've ever competed against. "I think it's safe to say he'll go down as the greatest NFL coach of all-time. His teams are always wellcoached, always well-disciplined, and you know it's going to be a 60-minute fight. To me, that speaks to his coaching."

ELITE COMPANY

Bill Belichick is one of nine NFL head coaches to win three or more championships since the league began postseason play in 1933, but the only one to win three in four years. Belichick joined an exclusive club in which each of the eight other members has been enshrined in the Pro Football Hall of Fame.

HEAD COACHES WITH THREE OR MORE NFL TITLES (Listed alphabetically) HEAD COACH CHAMPIONSHIP TEAM(S)

HEAD ODAON
Bill Belichick
Paul Brown
Weeb Ewbank
Joe Gibbs
George Halas
Curly Lambeau
Vince Lombardi
Chuck Noll
Bill Walsh

Patriots (SB XXXVI, XXXVIII, XXXIX) Cleveland Browns (1950, 54, 55) Baltimore Colts, N.Y. Jets (1958, 59, SB III) Washington Redskins (SB XVII, XXII, XXVI) Chicago Bears (1921, 33, 40, 41, 46, 63) Green Bay Packers (1929, 30, 31, 36, 39, 44) Green Bay Packers (1961, 62, 65, SB I, II) Pittsburgh Steelers (SB IX, X, XIII, XIV) San Francisco 49ers (SB XVI, XIX, XXIII)

BELICHICK'S PATRIOTS RENAISSANCE

Once head coach Bill Belichick implemented his coaching design on the Patriots, his approach has given him the best record of any NFL head coach who has coached over 40 games since 2001 (including the postseason).

NFL COACHES' RECORDS SINCE 2001

COACH	TEAM	W	L	Т	PCT.
Bill Belichick	New England	178	59	0	.751
Jim Harbaugh	San Francisco	42	16	1	.720
Tony Dungy	Tampa Bay/Indianapolis	101	41	0	.711
Bill Cowher	Pittsburgh	70	35	1	.665
John Harbaugh	Baltimore	73	39	0	.652
Sean Payton	New Orleans	80	45	0	.640
Mike Tomlin	Pittsburgh	78	45	0	.634
Mike McCarthy	Green Bay	89	52	1	.630

ABOVE THE CENTURY MARK

Bill Belichick has an overall record of 220-115. He joins Don Shula and George Halas as the only coaches with 100 more wins than losses.

	MOST WINS NFL COACHES	
HEAD COACH	TEAM(S)	RECORD
Don Shula	BAL, MIA	347-173-6
George Halas	Chicago	324-151-31
Bill Belichick	CLE, NE	220-115-0

500+ FOR THREE STRAIGHT YEARS

Bill Belichick is the first head coach in NFL history to lead a team to three straight 500-point seasons (2010-2012). The Patriots are the first franchise in NFL history to score 500 or more points in four seasons (2007-589, 2010-518, 2011-513 and 2012-557). St. Louis is the only other team to have done it three times (1999-526, 2000-540, 2001-503).

SUPER SUCCESS

Bill Belichick is one of just four head coaches to win three Super Bowl championships and the only coach to win three Super Bowls in the post-1993 salary cap era.

MOST SUPER BOWL VICTORIES									
HEAD COACH	TEAM	TITLES	SEASONS						
Chuck Noll	Pittsburgh	4	1974, 1975, 1978, 1979						
Bill Belichick	New England	3	2001, 2003, 2004						
Joe Gibbs	Washington	3	1982, 1987, 1991						
Bill Walsh	San Francisco	3	1981, 1984, 1988						
			1 INEL 1						

NOTE: Sorted by most recent championship. Super Bowls have determined NFL champion since 1966.

PLAYOFF SUCCESS

	MOST PLAYOFF WINS BY AN NF	L HEAD COACH
HEAD COACH	TEAM(S)	WINS
	Dallas Cowboys	
Bill Belichick .	Cleveland Browns, NE Patr	iots19
Don Shula		olphins19
Joe Gibbs	Washington Redskins	17
Chuck Noll	Pittsburgh Steelers	16

11 ON 11

Bill Belichick now has eleven 11-win seasons, including 10 with the Patriots. He moved out of a tie with Tom Landry for sole possession of second place, behind Don Shula, who had 13 11-win seasons.

NFL HEAD COACHES WITH THE MOST 11-WIN SEASONS

Don Shula	13
Bill Belichick	11
Tom Landry	10





POSTSEASON PROWESS

BEST POSTSEASON RECORDS IN NFL HISTORY (minimum of 10 games)								
COACH	TEAM(S)	W	L	PCT.				
Vince Lombardi	GB/WAS	9	1	.900				
Tom Flores	Oakland	8	З	.727				
Bill Walsh	San Francisco	10	4	.714				
Joe Gibbs	Washington	17	7	.708				
Jimmy Johnson	DAL/MIA	9	4	.692				
John Harbaugh	Baltimore	9	4	.692				
Bill Belichick	CLE/NE	19	9	.678				

MOST POSTSEASON GAMES AS A HEAD COACH HEAD COACH GAMES Tom Landry (Dallas) 36 Don Shula (Baltimore/Miami) 36 Bill Belichick (Cleveland/New England) 28

3X COACH OF THE YEAR

The Associated Press named Bill Belichick the NFL's Coach of the Year in 2010, the third time that Belichick earned the honor. He was also named Coach of the Year following the 2003 and 2007 seasons, joining Don Shula (4-time winner) and Chuck Knox as the only three-time winners.

BELICHICK ADDED TO HIS RECORD IN 2013

Bill Belichick has coached the Patriots to 11 straight seasons with 10 or more wins after reaching his 10th win of the 2013 season vs. Cleveland on Dec. 8, adding to his NFL record streak. In 2011, Belichick became the first coach in NFL history with nine straight seasons with at least 10 victories. George Seifert has the second most consecutive 10-win seasons with eight from 1989-1996 for San Francisco.

DIVISION TITLES RECORD

Belichick guided the Patriots to the AFC East Title in 2013. It is the 11th division title of his career, tying him with Don Shula for the most division titles since the 1970 NFL merger.

FIRST WITH 14 WINS IN 4 SEASONS

Bill Belichick guided the Patriots to an NFL-best 14-2 record in 2010, becoming the first head coach ever to win at least 14 regular-season games in four separate seasons. Only four other coaches — San Francisco's George Seifert (3), Washington's Joe Gibbs (2), Chicago's Mike Ditka (2) and Miami's Don Shula (2) — have more than one 14-win season.

EIGHT SB APPEARANCES ARE A RECORD

Belichick has been a part of eight Super Bowls during his coaching career, the most in NFL history.

MOST SUPER BOWL APPEARANCES AS A HEAD COACH OR ASSISTANT

HEAD COACH	SUPER BOWLS
Bill Belichick	8 (five as a head coach)
Dan Reeves	7 (four as a head coach)
Don Shula	6 (six as head coach)
Tom Landry	5 (five as a head coach)
Chuck Noll	5 (four as a head coach)
Marv Levy	5 (four as a head coach)

GOOD IN DECEMBER

Bill Belichick is 51-9 (.850) in December with New England, the best record in December among head coaches with one team in NFL history (min. 25 games). George Seifert is second (27-6, .818).

8 CONFERENCE CHAMPIOSNHIP GAMES

Bill Belichick reached his eighth conference championship game as a head coach IN 2013, second to the 10 by Tom Landry.

	ne re sy rem Lanary.
Head Coach	Conference Championships
Tom Landry	10
Bill Belichick	8
Don Shula	7
Chuck Noll	7
John Madden	6
Bill Cowher	6






TOM BRADY NEWS & NOTES

CAREER NOTES

Tom Brady has quarterbacked the Patriots to victories in 150 of his 194 career regular season starts, compiling a .773 winning percentage and giving him the best record of any quarterback in the Super Bowl era (since 1966). Brady reached 125 career wins in the fewest starts among quarterbacks in NFL history.



RECORDING SUCCESS

TOP WINNING PERCENTAGE IN SUPER BOWL ERA

(Since 1966, Minimum 50 Starts, Regular Season Only)						
PLAYER	TEAM(S)	YEARS	W	L	Т	PCT.
TOM BRADY	NE	2000-14	150	44	0	.773
Roger Staubach	DAL	1969-79	85	29	0	.746
Joe Montana	SF/KC	1979-94	117	47	0	.713

ACTIVE QUARTERBACKS WINNING PERCENTAGE Minimum 32 Starts (two full seasons), Regular Season Only

QUARTERBACK	TEAM(S)	W	L	Т	PCT.
TOM BRADY	NE	150	44	0	.773
Russell Wilson	SEA	26	9	0	.743
Peyton Manning	IND/DEN	169	74	0	.695
Ben Roethlisberger	PIT	97	48	0	.669
Andrew Luck	IND	23	12	0	.657
Aaron Rodgers	GB	59	31	0	.656
Andy Dalton	CIN	33	18	0	.647
Joe Flacco	BAL	64	35	0	.646
Matt Ryan	ATL	62	35	0	.639

EIGHT AFC CHAMPIONSHIP GAME APPEARANCES

The Patriots secured their eighth conference championship appearance in the Tom Brady-Bill Belichick era (since 2001 with Brady starting at QB) in 2013. By omitting the season Brady missed due to injury in 2008, the Patriots have made eight title games in 12 seasons with Brady as the starter.

FOUR 30-TD SEASONS

Brady has four 30-touchdown seasons overall after throwing for 34 in 2012, an NFL-leading 36 in 2010, 39 in 2011 and a then NFL-record 50 in 2007. The only other Patriots quarterback to have a 30-touchdown season was Vito "Babe" Parilli in 1964 when he led the AFL with 31. Brady is the fifth quarterback in NFL history to have 30 or more touchdown passes in at least four seasons and the fifth quarterback in NFL history with three or more straight seasons with 30 or more touchdowns.

MOST SEASONS WITH 30-PLUS

TOOGHDOWN PASSES	
Brett Favre	9
Peyton Manning	8
Drew Brees	
TOM BRADY	<mark>4</mark>
Dan Marino	4
Aaron Rodgers	3
Kurt Warner	3
Tony Romo	3
Philip Rivers	3

THREE OR MORE STRAIGHT 30 TOUCHDOWN SEASONS

Drew Brees	6 (2008-2013)			
Brett Favre	5 (1994-98)			
Peyton Manning	4 (2009-10, 12-13)			
TOM BRADY	<mark> 3 (2010-2012)</mark>			
Dan Marino	3 (1984-86)			

300-YARD AVG. IN THREE SEASONS

Brady averaged 301.7 yards per game in 2012. Brady (300.4 in 2007 and 327.2 in 2011) joins Drew Brees as the first NFL players to average 300 yards per game in at least three seasons.

MOST SEASONS AVERAGING 300 OR MORE YARDS PER GAME • 4 Drew Brees (2013, 2012, 2011, 2008) • 3 Tom Br (2012, 2011, 2007) • 2 Dan Fouts (1982, 1981)

PILING UP THE WINS

Brady earned his 150th career win vs. Oakland (09/21/14) and is one of three NFL quarterbacks with at least 150 wins as a starter.

MOST CAREER WINS AS A STARTER

RK	NAME	W	L	Т	PCT.
1.	Brett Favre	186	112	0	.624
2.	Peyton Manning	169	74	0	.695
<u>3.</u>	Tom Brady	150	44	0	.773
4.	John Elway	148	82	1	.643
5.	Dan Marino	147	93	Ο.	613
6.	Fran Tarkenton	124	109	6	.531
7.	Johnny Unitas	119	64	4	.647
8.	Joe Montana	117	47	0	.713
9.	Drew Brees	111	77	0	.590
10.	Terry Bradshaw	107	51	0	.677
11.	Warren Moon	102	101	0	.510

BRADY ONE OF FIVE

Brady is one of five NFL quarterbacks to average 250 or more yards per game for his career.

NFL RECORD FOR MOST PASSING YARDS PER GAME

PLAYER	TEAM	YARDS/GAME
Drew Brees	SD/NO	
Peyton Manning	IND/DEN	
Kurt Warner		
Tom Brady	NE	
Dan Marino	Miami	





THREE 35-TD SEASONS

Brady is one of four NFL players to have at least 35 touchdown passes in three different seasons. v

QBS WITH THE N	IOST 35+ PASSING TOUCHDOWNS IN NFL HISTOR
PLAYER	35+ TD SEASONS
Tom Brady	3 (50 in 2007, 36 in 2010 and 39 in 2011)
Brett Favre	3 (38 in 1995, 39 in 1996 and 35 in 1997)
Peyton Manning	3 (49 in 2004, 37 in 2012 and 55 in 2013)
Drew Brees	3 (46 in 2011, 43 in 2012 and 39 in 2013)

ECLIPSING 3K

Brady (4,343) reached 3,000 passing yards for the 11th time in his career in 2013 to become one of just six players with at least 11 3,000-yard seasons. NFL RECORD FOR MOST 3,000-YARD SEASONS

- 18 Brett Favre 15 Peyton Manning
- 13 Dan Marino
- 12 John Elway
- 11 Tom Brady
- 11 Drew Brees

SIXTH 4,000-YARD SEASON

Brady finished the 2013 season with 4,343 passing yards, marking the sixth time in his career that he has reached 4,000 passing yards.

ALL-TIME 4.000 YARD PASSING SEASONS

13	Peyton Manning
8	Drew Brees
6	Tom Brady
6	Dan Marino
6	Brett Favre
5	Philip Rivers
4	Warren Moon
4	Tony Romo
4	Aaron Rodgers

19 CAREER 4-TD GAMES

Brady has thrown four or more touchdowns in a game 19 times with 15 four-touchdown games, two five-touchdown games and two six-touchdown games.

MOST GAMES WITH 4+ TOUCHDOWN PASSES

PLAYER	4+ TD GAMES
1. Peyton Manning	31
2. Drew Brees	25
3. Brett Favre	23
4. Dan Marino	21
5. Tom Brady	<mark>19</mark>
6. Johnny Unitas	17

	MOST GA	MES WITH	4+ TDS AND NO INTERCEPTIONS
PLAYER	13832	GAMES	
	100C	17	

1. Drew Brees	17
2. Peyton Manning	16
3. Tom Brady	<mark>15</mark>
4. Brett Favre	12

SIX FOR SIX-PLUS

Brady has thrown six touchdowns in a game two times and is one of five NFL players to have thrown at least six touchdowns in a game two times. Brady threw six touchdowns at Miami (10/21/07) and vs. Tennessee (10/18/09).

NFL PL	AYERS WITH AT LEAST TWO 6+TD GAMES
PLAYER	6+ TD GAMES
Peyton Manning	3 (2 6 TD games and 1 7 TD Game)
George Blanda	2 games with 7 touchdowns
Y.A. Tittle	2 (1 game with 7 and 1 with 6 TDs)
Tom Brady	2 games with 6 touchdowns
Charley Johnson	2 games with 6 touchdowns



Tom Brady (49,781) needs 219 passing yards to become just the sixth quarterback in NFL history to surpass 50,000 yards passing in his career.

FRANCHISE LEADING PASSER

	PATRIOTS A	LL-TIME LEADIN	G PASSERS	
PLAYER	YEARS	ATT	COMP	YARDS
Tom Brady	2000-13	6,700	4,245	49,781
Drew Bledsoe	1993-01	4,518	2,544	29,657
Steve Grogan	1975-90	3,593	1,879	26,886

MOST CAREER TOUCHDOWN PASSES

Brady is one of five NFL players with at least 360 career touchdowns. MOST CAREER TOUCHDOWN PASSES

	(regular season only) Bol	d indicates active players
RANK	NAME	TOUCHDOWNS
1.	Brett Favre	508
2.	Peyton Manning	499
З.	Dan Marino	420
4.	Drew Brees	368
5.	Tom Brady	362
6.	Fran Tarkenton	342
7.	John Elway	300
8.	Warren Moon	291
9.	Johnny Unitas	290
10.	Vinny Testaverde	275

MANNING ON BRADY

Peyton Manning on Tom Brady

"I think the one thing that jumps out about Tom is just his consistency. I feel like he's been a better player each year than he was the year before, and that, to me speaks to his work ethic in the offseason, his refusal to be complacent or satisfied. He always feels like he can step his game up one level higher, which in some if the seasons he's had you say, 'How can you get better than that?' But I think he has done that.'





BRADY RACKS UP PASSING YARDS

Brady has 59 NFL games with 300 or more yards passing and the Patriots are 48-11 in those games.

NFL QUARTERBACK 300-YARD GAMES (*ACTIVE)				
PLAYER	300-YARD GAMES			
Peyton Manning*	85			
Drew Brees*	79			
Dan Marino	63			
Brett Favre	62			
Tom Brady*	59			
Kurt Warner	52			
Dan Fouts	51			
Warren Moon	49			
Tony Romo*	44			

Brady had a career-best 11 300-yard games in the 2011 season, tied for third in NFL history behind Drew Brees (13 in 2011) and Peyton Manning (12 in 2013).

TOM BRADY'S RECORD AS A STARTER

	REG. SEASON	PLAYOFFS	TOTAL
Overall	150-44	18-8	168-52
Home:			
Road:		6-5*.	72-36
By Yardage Total			
Less than 200:			
200-299:			78-24
300 or more:		4-2.	
Other Records			
On Artificial Turf:			
Temp Below 40:		10-2.	
Thanksgiving or lat	er:58-11.		
Leading at Halftim	e: 114-14.	13-4.	127-18
Leading after 3 Qt	rs:123-8.		135-11
Overtime:		1-0.	
Passer rating >10 *-Includes five Super Bo			

TOP QB HO SINCE	DME STA E 1970 M					(RTS)
PLAYER	TEAM(S)	W	L	Т	PCT.	
Tom Brady	NE	96	16	0	.857	
Terry Bradshaw	PIT	75	14	0	.843	
John Elway	DEN	104	25	0	.806	

35 GAME-WINNING DRIVES

Brady has 35 game-winning drives in the fourth quarter or overtime in the regular season.

 MOST GAME WINNING DRIVES IN THE FOURTH QUARTER OR OVERTIME (Regular Season)

 PLAYER
 TEAMS
 4TH QTR GAME-WINNING DRIVES

PLAYER	TEAMS	4TH QTR GAME-WINNING DRIVE
1. Peyton Manning	IND/DEN	50
2. Dan Marino	Miami	47
3. Brett Favre	GB/NYJ/MIN	43
4. John Elway	Denver	40
5t. Tom Brady	New England	35
5t. Warren Moon	HOU/MIN/SEA/	KC 35

Brady has										
to a victory from a fourth-quarter deficit or tie, including five times TIME REMAINING PASSING STATIS										
DATE		OPP.	SCORE	IN REG.		CMP	YDS	TD	INT	FINAL
12/08/13		CLE	3-19	15:00	20	16	142	2	0	27-26
12/01/13	ət	HOU	21-24	15:00	12	8	87	Ō	0	34-31
11/24/13	uu	DEN	21-24	15:00	19	12	100	1	Ö	(ot) 34-31
10/13/13		NO	23-27	1:13	5	7	70	1	0	30-27
09/08/13	at	BUF	20-21	4:31	7	7	36	Ó	0	23-21
10/21/12	au	NYJ	23-26	1:37	9	13	95	0	0	(ot) 29-26
09/30/12	at		23-20	15:00	7	4	78	2	0	52-28
03/30/12	au	BAL*	16-20	15:00	6	3	20	Ō	1	23-20
12/24/11		MIA	17-17	15:00	11	8	120	Ö	Ó	27-24
10/16/11		DAL	13-16	5:13	9	11	87	1	Ö	20-16
12/19/10		GB	21-27	13:49	6	5	82	1	Ö	31-27
11/25/10	at	DET	24-24	15:00	5	5	86	2	Ö	45-24
10/17/10	uu	BAL	10-20	14:53	24	16	156	1	1	(ot) 23-20
09/14/09		BUF	13-24	5:32	13	11	112	2	Ó	25-24
12/29/07	at	NYG	23-28	15:00	12	8	130	1	Ō	38-35
12/03/07	at	BAL	17-24	14:25	17	7	113	1	Ō	27-24
11/25/07	au	PHI	24-28	15:00	16	11	109	Ó	Ő	31-28
11/04/07	at	IND	10-20	9:42	10	8	144	2	Ō	24-20
01/14/07	at	SD*	13-21	8:35	14	9	122	1	1	24-21
12/03/06		DET	13-21	13:07	15	14	101	Ó	Ó	28-21
11/26/06		CHI	10-10	14:46	7	6	98	1	0	17-13
09/10/06		BUF	14-17	15:00	6	3	58	0	1	19-17
11/13/05	at	MIA	15-16	2:53	2	2	76	1	0	23-16
10/30/05		BUF	7-16	10:07	4	4	69	0	0	21-16
10/09/05	at	ATL	28-28	3:52	2	2	17	0	0	31-28
09/25/05	at	PIT	10-13	14:19	12	12	167	0	0	23-20
02/06/05		PHI**	14-14	15:00	4	2	33	0	0	24-21
10/03/04	at	BUF	17-17	15:00	4	2	8	1	0	31-17
02/01/04		CAR**	29-29	1:08	5	4	47	0	0	32-29
01/10/04		TEN*	14-14	15:00	11	6	27	0	0	17-14
11/30/03	at	IND	31-31	10:21	6	3	31	1	0	38-34
11/23/03	at	HST	13-20	3:11	14	10	133	1	0	(ot) 23-20
11/03/03	at	DEN	23-26	2:51	4	5	58	1	0	30-26
10/19/03	at	MIA	13-13	15:00	10	7	147	1	0	(ot) 19-13
10/05/03		TEN	24-27	4:40	1	1	15	0	0	38-30
12/29/02		MIA	13-24	4:59	13	8	69	1		(ot) 27-24
11/10/02	at	CHI	19-30	5:16	14	9	116	2	0	33-30
09/22/02		KC	38-38	0:00	5	4	46	0	0	(ot) 41-38
02/03/02		STL**	17-17	1:21	8	5	53	0	0	20-17
01/19/02		OAK*	3-13	15:00	27	20	138	0	0	(ot) 16-13
12/16/01	at	BUF	6-9	5:57	13	9	116	0	0	(ot) 12-9
12/02/01	at		14-16	15:00	7	6	56	0	0	17-16
10/14/01	,	SD	16-26	8:48	18	13	130	1		(ot) 29-26
^-Statistics ar	re fri	om the ti	me noted u	ntil the end o	r the gan	ne * Divis	ional Pla	yotts *	^ Super	L ROMI

BRADY'S COMEBACKS Brady has engineered 43 career game-winning performances to lead his team

BRADY IN POSTSEASON

NFL ALL-TIME I	EADERS/PLAYOFF VICTO TEAM(S)	RIES AS STARTING QUARTERBACK PLAYOFF WINS
Tom Brady	New England	<mark>18</mark>
Joe Montana	S.F./K.C.	16
Terry Bradshaw	Pittsburgh	14
John Elway	Denver	14
Brett Favre	GB/MIN	13
QBs WITH 3 OR	MORE SUPER BOWL VICTOR	RIES
PLAYER	TEAM(S)	WINS
Terry Bradshaw	PIT	4
Joe Montana	SF	4
Troy Aikman	DAL	3
T D (AIT	

TUILI Drauy		
PLAYERS WITH	MULTIPLE SUPER BO	WL MVP AWARDS
PLAYER	TEAM(S)	MVPS
Joe Montana	SF	3
Terry Bradshaw	PIT	2.5
Tom Brady	NE	2
Bart Starr	GB	5533325522
Eli Manning	NYG	2833233223

BRADY





LATE GAME WINNER

Brady now has six career games in which he threw a game-winning touchdown pass in the final minute of the game to turn a Patriots deficit into a Patriots win.

<u>11/10/02 at Chicago* W 33-30</u>

The Patriots trailed 30-25 when Brady threw a 20-yard touchdown to David Patten with 21 seconds left to give the Patriots a 33-30 win. *-Champaign, III.

<u>11/3/03 at Denver W 30-26</u>

The Patriots trailed 26-23 when Brady threw an 18-yard touchdown to David Givens with 30 seconds left to give the Patriots a 30-26 win.

<u>12/3/07 at Baltimore W 27-24</u>

The Patriots trailed 24-20 when Brady threw an 8-yard touchdown to Jabar Gaffney with 44 seconds left to give the Patriots a 27-24 win.

<u>10/16/11 vs. Dallas W 20-16</u>

The Patriots trailed 16-13 when Brady threw an 8-yard touchdown pass to Aaron Hernandez with 22 seconds left to give the Patriots a 20-16 win.

<u>10/13/13 vs. New Orleans W 30-27</u>

The Patriots trailed 27-23 when Brady threw a 17-yard touchdown pass to Kenbrell Thompkins with five seconds left to give the Patriots a 30-27 win.

12/08/13 vs. Cleveland W 27-26

The Patriots trailed 26-21 when Brady threw a 1-yard touchdown pass to Danny Amendola with 31 seconds left to give the Patriots a 27-26 win.

RECORD TITLE HOLDER

 Tom Brady earned his NFL record 11th division championship in 2013.

 QUARTERBACK
 CAREER DIVISION TITLES

 Tom Brady
 11

 Peyton Manning
 10

 Joe Montana
 9

12-WIN SEASONS

Since entering the NFL in 2000, Tom Brady's teams have reached 12 regular-season wins in eight different seasons, second all-time, behind Peyton Manning.

STARTING QBS WITH THE MOST 12-WIN REGULAR SEASONS IN NFL HISTORY
PLAYER SEASONS

Peyton Manning	10
Tom Brady	8
Brett Favre	6
John Elway	4
Jim Kelly	4

APPROACHING 50K

Tom Brady passed Pro Football Hall of Famer Warren Moon into sixth place all-time at Miami (09/07/14) and now has 49,781 passing yards, 219 yards away from becoming the sixth NFL player with 50,000 passing yards. PLAYER PASSING YARDS

PLAYER	PASSING
1. Brett Favre	71,838
2. Peyton Manning	65,778
3. Dan Marino	61,361
4. Drew Brees	51,944
5. John Elway	51,475
6. Tom Brady	49,781
7. Warren Moon	49,325
8. Fran Tarkenton	47,003
9. Vinny Testaverde	46,233
10. Drew Bledsoe	44,611
	STORE DESCRIPTION

SIXTH TO REACH 4,000 COMPLETIONS

Tom Brady (4,245) is one of six players in NFL history to reach 4,000 completions.

MOST PASS COMPLETIONS IN NFL HISTORY

1. Brett Favre	6,300
2. Peyton Manning	5,606
3. Dan Marino	4,967
4. Drew Brees	4,564
5. Tom Brady	4,245
6. John Elway	4,123
7. Warren Moon	3,988

THIRD FASTEST TO 4,000 COMPLETIONS

Tom Brady has now completed 4,245 passes over his career in the regular season, becoming just the sixth player (third fastest) in NFL history to achieve the feat.

GAMES PLAYED TO 4,000 CAREER COMPLETIONS

Drew Brees	169
Peyton Manning	183
Tom Brady	<mark>187</mark>
Dan Marino	193
Brett Favre	196
John Elway	227

BRADY HAS SIXTH-BEST QB RATING

PLAYER	YEARS	TEAM	RATING
Aaron Rodgers	2005-14	Green Bay	104.7
Peyton Manning	1998-14	IND/DEN	97.4
Steve Young	1985-99	TB/SF	96.8
Philip Rivers	2004-14	San Diego	96.1
Tony Romo	2004-14	Dallas	95.6
Tom Brady	2000-14	Patriots	<u>95.5</u>

MOST TD THROWS COACH/QB TANDEM

Tom Brady has thrown 362 career touchdowns under head coach Bill Belichick, the most touchdowns among any head coach/starting quarterback tandem. MOST TDS/GB TANDEMS

	(Regular Season Only)			
<u>Quarterback/Head Coach</u>	Team	Touchdowns		
Tom Brady/Bill Belichick	NE	<mark>362</mark>		
Dan Marino/Don Shula	MIA	352		
Drew Brees/Sean Payton	NO	241		
Len Dawson/Hank Stram	KC	232		





WINNINGEST COACH/QB TANDEM

Bill Belichick and Tom Brady have the best winning percentage among a head coach/starting quarterback tandem since the 1970 merger. The tandem's 150 wins are the most wins by any coach-QB tandem since the 1970 AFL-NFL merger. WINNINGEST COACH/QB TANDEMS SINCE 1970

Regular Season Only - by winning percentage)

(Regular Season Unly – by winning perc	entage]				
<u>Quarterback/Head Coach</u>	Team	W	L	Т	Pct.
Tom Brady/Bill Belichick	NE	150	44	0	.773
Ken Stabler/John Madden	OAK	60	19	1	.756
Jim McMahon/Mike Ditka	CHI	46	15	0	.754
Peyton Manning/Tony Dungy	IND	73	24	0	.753
WINNINGEST COACH/QB TANDEMS SINCE 1970					
(Regular Season Only – by victories)					
Quarterback/Head Coach	Team	W	L	Т	Pct.
Tom Brady/Bill Belichick	NE	150	44	0	.773
Dan Marino/Don Shula	MIA	116	68	0	.630
Terry Bradshaw/Chuck Noll	PIT	107	51	0	.601

MOST STARTS UNDER ONE HC

Tom Brady made his 185th career start at Carolina on Nov. 18, 2013, all under Bill Belichick. It is the most starts by a quarterback under one head coach in NFL history. Brady surpassed Dan Marino, who had 184 career starts under head coach Don Shula. Brady now has 194 career starts under Belichick.

NFL RECORD FOR ATTEMPTS BETWEEN INTS

Tom Brady attempted 358 consecutive regular season passes without an interception, a streak spanning from Oct. 17, 2010-Sept. 1, 2011. Brady eclipsed Bernie Kosar's record of 308 pass attempts on Dec. 26, 2010 at

Buffalo. MOST CONSECUTIVE PASS ATTEMPTS WITHOUT AN INTERCEPTION

358	Tom Brady (Patriots)	2010-11
308	Bernie Kosar (Cleveland)	1990-91
294	Bart Starr (Green Bay)	1964-65
279	Jeff George (IND/ATL)	1993-94
277	Rich Gannon (Oakland)	2001
271	Jason Campbell (Washington)	2007-08

10 GAMES WITH 300 YARDS, 4 TDS & 0 INTS

Tom Brady had his 10th NFL game with 300 yards, four touchdowns and no interceptions vs. Pittsburgh (11/03/13), second in NFL history to the 15 such games by Drew Brees.

SECOND IN DISTINCT HONOR

Tom Brady was named AFC Offensive Player of the Week by the National Football League for his performance in the Patriots' come-from-behind 34-31 overtime victory vs. Denver on Nov. 24, 2013. It is the 24th time in Brady's career that he has received the AFC Offensive Player of the Week honor.

CAREER PLAYER OF THE WEEK AWARDS				
Player	Career	Team I	POW Awards	
Peyton Manning	1998-present	Colts/Broncos	26	
Tom Brady	2000-present	Patriots	24	
Dan Marino	1983-1999	Dolphins	18	
Brett Favre	1991-2010	Packers, Jets, Vikin	gs 16	
John Elway	1983-1998	Broncos	15	

BRADY SHINES ON MONDAY NIGHT

Brady has thrown 42 touchdown passes on Monday Night Football, tying him for third all-time in that category.

CAREER TOUCHDO	WN PASSES ON MONDAY NIG	HT FOOTBALL
<u>Player</u>	TD Passes on MNF	Games
Dan Marino	74	38
Brett Favre	69	38
Tom Brady	42	18
Steve Young	42	25
Peyton Manning	36	17
Joe Montana	36	20

THREE TD; NO INT.

Tom Brady is second in NFL history with 38 games with three or more touchdowns and no interceptions. The Patriots are 37-1 (.974) in such games. PLAYER MOST GAMES WITH 3+ TD PASSES AND 0 INT.

PLAYER	MOST GAN	<u>1ES WITH 3+ TD PAS</u>	<u>ISES AND</u>
Peyton Ma	anning	47	
Tom Brad	у	38	
Brett Favr	е	36	
Drew Bree	es	32	
Aaron Roo	lgers	23	

GREAT WHEN IT'S LATE

Tom Brady has the best record among any starting quarterback in the final four games of the regular season since the 1970 merger.

QUARTERBACK	W-L RECORD	WIN PCT.
Tom Brady	43-9	.827
Philip Rivers	30-6	.833
Roger Staubach	24-6	.800
Joe Montana	35-12	.745
Steve McNair	28-10	.737

APPROACHING ANOTHER RECORD

Tom Brady played in his 196th NFL game for the Patriots and is now third alltime in most games played as a Patriots player.

<u>Player</u>	Games Played
Bruce Armstrong	212
Julias Adams	206
Tom Brady	196

BRADY PERFECT VS. 8 TEAMS

Tom Brady improved to a 4-0 record against the Vikings with the win on Sept. 14, 2014 and is undefeated against eight NFL teams: Minnesota (4-0), Atlanta (4-0), Chicago (3-0), Dallas (3-0), Detroit (3-0), Jacksonville (4-0), Philadelphia (3-0) and Tampa Bay (3-0).

24







BRADY GOES LONG

2013 marked Tom Brady's third straight 4,000-yard season and the sixth of his career. Brady owns six of the eight 4,000-yard passing seasons in Patriots history.

PATRIOTS TOP PASSING YARDS/SEASON

YARDS	PLAYER	YEAR
5,235	Tom Brady	2011
4,827	Tom Brady	2012
4,806	Tom Brady	2007
4,555	Drew Bledsoe	1994
4,398	Tom Brady	2009
<mark>4,343</mark>	Tom Brady	2013
4,110	Tom Brady	2005
4.086	Drew Bledsoe	1996



BRADY THROWS FOR THIRD-HIGHEST TOTAL

Tom Brady threw for 432 yards vs. Pittsburgh (11/03/13), marking the fifth time in Brady's career that he has eclipsed the 400-yard mark, the third-highest single-game mark of his career.

MOST PASSING YARDS IN A GAME IN PATRIOTS HISTORY

<u>Player</u>	Date	Орр	Att	Cmp	Yds	TD	Int
Tom Brady	9/12/11	MIA	48	32	517	4	1
Tom Brady	12/16/12	SF	65	36	443	1	2
Tom Brady	11/03/13	PITT	33	23	432	4	0
Drew Bledsoe	11/13/94	MIN	70	45	426	3	0
Drew Bledsoe	11/23/98	MIA	54	28	423	2	2
Tom Brady	9/18/11	SD	40	31	423	З	0

300 IN A HALF

Brady had his fourth 300-yard half and his third 300-yard second half after throwing for 323 yards in the second half vs. Cleveland on Dec. 8, 2013.

YARDS	GAME	HALF
367	vs. San Francisco (12-16-12)	2nd half
345	vs. Tennessee (10-18-09)	1st half
323	vs. Cleveland (12-08-13)	2nd half
306	at Miami (9-12-11)	2nd half

THE BRADY SIX

Tom Brady was the seventh quarterback selected in the 2000 NFL Draft QUARTERBACKS TAKEN IN THE 2000 NFL DRAFT

Rd	Pick	Player	<u>Taken By</u>
1	18	Chad Pennington	NY Jets
3	65	Giovanni Carmazzi	San Francisco
3	75	Chris Redman	Baltimore
5	163	Tee Martin	Pittsburgh
6	168	Marc Bulger	New Orleans
6	183	Spergon Wynn	Cleveland
6	199	Tom Brady	New England

BRADY HANGS 50

Brady and the Patriots knocked off Pittsburgh, 55-31 on Nov. 3, 2013, the sixth time that New England scored at least 50 points in a game started by Brady, tying Pro Football Hall of Famer Len Dawson.

Date Opponent Sc	ore
10/28/07 vs. Washington 52	-7
11/18/07 at Buffalo 56	-10
10/18/09 vs. Tennessee 59	-0
9/30/12 at Buffalo 52	-28
11/18/12 vs. Indianapolis 59	-24
11/03/13 vs. Pittsburgh 55	-31

50-YARD DOUBLE DOWN

Brady has thrown at least two 50-yard passes in the same game eight times in his career. His career best came in 2009 with three 50-yard strikes in one game.

BRADY'S GAMES WITH AT LEAST TWO 50-YARD PASSES

10/9/05 @ Atlanta

- -55t (3Q) Bethel Johnson -51 (1Q) Deion Branch
- 1/14/06 @ Denver *AFC Divisional Playoff Round
 - -73 (4Q) Deion Branch -51 (2Q) Andre' Davis
- 12/31/06 @ Tennessee

-62t (3Q) Reche Caldwell -52 (1Q) Corey Dillon

12/9/07 vs. Pittsburgh

-63t (2Q) Randy Moss -56t (3Q) Jabar Gaffney >Flea-flicker w/ R. Moss

11/15/09 @ Indianapolis

-63t (2Q) Randy Moss -55 (1Q) Randy Moss

12/06/09 @ Miami

-58t (1Q) Randy Moss -58 (2Q) Wes Welker -81t (3Q) Sam Aiken

- 11/22/12 @ NY Jets -83t (2Q) Shane Vereen -56t (2Q) Julian Edelman
- 11/03/13 vs. Pittsburgh -57 (2Q) Danny Amendola -81t(4Q) Aaron Dobson



OFFENSIVE Notes



WEARING TROY BROWN'S #80 JERSEY

When Danny Amendola joined the Patriots in the 2013 offseason, he was assigned jersey #80, the same number worn by Patriots' Hall of Famer Troy Brown, who finished his career as the team's all-time leading receiver and is punt returner.

Said Amendola on wearing Brown's jersey #80: "I talked to (Troy Brown) a little bit before I came here. I told him he's one of the greatest ever, and it's an honor to wear No. 80. I'm going to try to represent it the best I can."



BETTER THAN AVERAGE

RB Brandon Bolden's 8.6-yard average at Buffalo (9/30/12) is tied for the third highest ever in a single game for the Patriots among running backs with at least 15 rushing attempts. Bolden earned the FedEx Ground Player of the Week for his performance. HIGHEST RUSHING AVERAGE/SINGLE GAME

(MIN. 15 RUSHING ATTEMPTS)

	(IVIIIV. 15 RUSHING ATTEIVIPTS)
<u>Player</u>	Average
Curtis Martin	9.6 (17-164 vs. Washington, Oct. 13, 1996)
Tony Collins	9.2 (23-212 vs. N.Y. Jets, Sept. 18, 1983)
Sammy Morris	8.6 (16-138 vs. Denver, Oct. 20, 2008)
Jim Nance	8.6 (17-146 at Houston, Dec. 11, 1966)
Brandon Bolden	8.6 (16-137 at Buffalo, Sept. 30, 2012)
Stevan Ridley	8.5 (15-127 at St. Louis, Oct. 28, 2012)

FOOTBALL FAMILY TRADITION

Bolden's grandfather, Frank Pitts, played 10 years in the NFL [1965-74] as a receiver for Kansas City, Cleveland and Oakland. He was with Kansas City for two Super Bowls, losing Super Bowl I and winning Super Bowl IV. Said Bolden about his grandfather, "I remember being 6 years old, him popping in a highlight film of Super Bowl I and IV. I've seen that tape at least 500 times."




CONNOLLY SETS NFL RECORD

Dan Connolly was named AFC Special Teams Player of the Week after he returned a kickoff 71 yards to the 4-yard line in the second quarter of the Patriots win vs. Green Bay (12/19/10) According to the Elias Sports Bureau, it is the longest kickoff return by an offensive lineman in NFL history. The run by Connolly topped the 48-yard touchdown return by Atlanta's Mal Snider in 1969. Previously, the longest kickoff return for a Patriots offensive lineman was a 27-yard return by G Stephen Neal vs. Pittsburgh (11/30/08). Connolly's previous best was a 16-yard return vs. Miami (11/8/09).



RECORD RETURNER

WR Julian Edelman set a franchise record with a 94yard punt return touchdown vs. Miami (1/2/11). The previous longest punt return was an 89-yard touchdown return by Mike Haynes vs. Buffalo (11/7/76). Edelman returned his second career punt for a touchdown vs. Kansas City (11/21/11) with a 72-yard return. He was named AFC Special Teams Player of the Week for his efforts. He scored his third punt return for a touchdown with a 68-yarder vs. Indianapolis (11/18/12) to tie a franchise record.



Most Punt Return Touchdowns/Patriots Career

<mark>3 Julian Edelman</mark> 3 Troy Brown 3 Irving Fryar 2 Mike Haynes

NOT YOUR AVERAGE RETURNER

Edelman has returned 114 punts for 1,405 yards during his career and is first in team history and fourth in NFL history with a 12.3 average.

HIGHEST PUNT RETURN AVERAGE, PATRIOTS CAREER

	(20 Returns)	
<u>Player</u>	Punt Rt Avg.	Year
Julian Edelman	12.3	2009-14 (114-1,405)
Mack Herron	12.0	1973-75 (74-888)
Carl Garrett	11.3	1969-72 (43-487)
Wes Welker	10.4	2007-12 (114-1,185)

HIGHEST PUNT RETURN AVERAGE IN THE NFL

(75 Returns)	
Punt Rt Avg.	Year
2.8 (112-1,431)	(1940-41, 1945-1950)
2.8 (85-1,084)	(1951-58)
2.6 (110-1,381)	(1961-65)
2.3 (114-1,405)	(2009-present)
2.3 (269-3,317)	(2006-present)
2.2 (124-1,515)	(1942-53)
2.1 (248-3,008)	(1975-83)
	Junt Rt Avg. 2.8 (112-1,431) 2.8 (85-1,084) 2.6 (110-1,381) 2.3 (114-1,405) 2.3 (269-3,317) 2.2 (124-1,515)



ANOTHER TEAM RECORD

Edelman had a 47-yard run in the fourth quarter vs. Indianapolis (11/18/12). It is the longest run ever by a Patriots receiver, topping Troy Brown's 35-yard run vs. Tampa Bay on (9/3/00).

FROM STANDOUT QB TO WR

Edelman began his college football career with a year at the College of San Mateo (Calif.) before transferring to Kent State where as a senior he completed 56 percent of his passes (153 of 275 passes for 1,820 yards) with 13 touchdowns. He was also the leading rusher, gaining 1,551 yards on 215 attempts (an average of 7.5 yards per carry) and scoring 13 touchdowns. His offensive numbers broke Kent State's single-season record for total offense set by Joshua Cribbs in 2003. Said head coach Bill Belichick on the versatility of Edelman: "He played the quarterback position in college at Kent State and all the positions really that he's played in the NFL – covering kicks, returning kicks, slot receiver, outside receiver, slot defender – he din't do any of those things in college. I think that really speaks to his versatility and how much he's grown as a player and how many things he's learned how to do that he really didn't have much experience with in college. I'd say that's pretty unusual, especially to be as competent in them as he is."

RETURNS PILING UP

Julian Edelman is tied with We Welker for fourth place in team history with 114 punt returns and needs one more to move past him into sole possession of fourth place.

MOST PUNT RETURNS IN PATRIOTS HISTORY

Punt Returns
252
206
142
<mark>114</mark>
114
111

Edelman is in fourth place in team history with 1,405 punt return yards and needs 34 punt return yards to move past David Meggett [1,438] into third place in team history.

MOST PUNT RETURN YARDS IN PATRIOTS HISTORY

<u>Player</u>	Punt Return Yards
1. Troy Brown	2,625
2. Irving Fryar	2,055
David Meggett	1,438
4. Julian Edelman	<mark>1,405</mark>
5. Wes Welker	1,185

BEST PUNT RETURN AVERAGE IN A SEASON

Edelman has the two best punt return averages in a single season in New England history. In 2010, Edelman led the AFC and finished second in the NFL with a 15.3 punt return average. Chicago's Devin Hester led the NFL with a 17.1-yard average.

PATRIOTS BEST PUNT RETURN AVERAGE/SEAS	ON
(MIN. 15 RETURNS)	

PLAYER	PR AVG.	YEAR
Julian Edelman	15.5	2012
Julian Edelman	15.3	2010
Mack Herron	14.8	1974
Troy Brown	14.2	2001

EDELMAN TAKES HIS FATHER'S ADVICE

If there is one thing Julian Edelman has never lacked, it's athletic ability. A dual-threat quarterback at Kent State and former baseball standout in high school, Edelman once wowed Toronto Blue Jays players with his impressive footwork while fielding ground balls in an appearance at batting practice in 2011.

This natural ability may have been overlooked by NFL scouts, who let him fall to the Patriots in the seventh round of the 2009 NFL Draft. Edelman remains focused on the lessons his father, Frank Edelman, taught him at a young age. "I'm still constantly trying to learn," Edelman told the *Boston Herald.* "My dad always put it in my head, when you're green, you're growing, when you're ripe, you're lost. When you're done learning, you're done."

EDELMAN ECLIPSES 1,000-YARDS

Edelman finished the 2013 season with 1,056 receiving yards to become the 10th Patriots player to register a 1,000-yard season.

1,000-YARE) RECEIVING SEASONS II	N PATRIOTS HISTORY
<u>Player</u>	Yards	Season
Wes Welker	1,569	2011
Randy Moss	1,493	2007
Stanley Morgan	1,491	1986
Wes Welker	1,354	2012
Wes Welker	1,348	2009
Rob Gronkowski	1,327	2011
Randy Moss	1,264	2009
Troy Brown	1,199	2001
Wes Welker	1,175	2007
Ben Coates	1,174	1994
Wes Welker	1,165	2008
Terry Glenn	1,147	1999
Terry Glenn	1,132	1996
Julian Edelman	1,056	2013
Stanley Morgan	1,029	1981
Irving Fryar	1,014	1991
Harold Jackson	1,013	1979
Randy Moss	1,008	2008
Stanley Morgan	1,002	1979

EDELMAN HITS THE CENTURY MARK

Edelman finished the 2013 season fourth in the NFL with 105 receptions to join Wes Welker (2007-09, 11-12) and Troy Brown (2001) as the only Patriots to reach 100 receptions in a season. Edelman averaged 6.4 receptions per game in 2013. PATRIOTS PLAYERS WITH 100 RECEPTIONS

	PATRIOTS PLAYERS WITH 100	
<u> Player</u>	Receptions	Season
Wes Welker	123	2009
Wes Welker	122	2011
Wes Welker	118	2012
Wes Welker	112	2007
Wes Welker	111	2008
Julian Edelman	105	2013
Troy Brown	101	2001





RECEIVING YARDS RECORD

Year

2011

1994

1995

2011

1991

1981

Year

1994

2011

1995

1991

2011

Rob Gronkowski finished the 2011 season with 1,327 receiving yards, surpassing San Diego's Kellen Winslow's 1980 record of 1,290 receiving yards for most receiving yards in a season by a tight end.

MOST RECEIVING YARDS BY TIGHT END IN THE NFL

<u>Player</u>	Yards	Year	
Rob Gronkowski	1,327	2011	
Jimmy Graham (NO)	1,310	2011	
Kellen Winslow (SD)	1,290	1980	
Tony Gonzalez (KC)	1,258	2004	
Todd Christensen (Raiders)	1,247	1983	
Jimmy Graham (NO)	1,215	2013	
Jackie Smith (STL)	1,205	1967	
Tony Gonzalez (KC)	1,203	2000	
Pete Retzlaff (PHI)	1,190	1965	
Ben Coates (NE)	1,174	1994	
MOST RECEIVING YARDS BY A PATRIOTS TIGHT END			

Yards

1,327

1.174

915

910

808

808

Yards

96

90


84

82

79

Houston when he left the game in the first quarter with an injury.

MOST RECEPTIONS BY A PATRIOTS TIGHT END



TIGHT END TD RECORD

Gronkowski set an NFL record for most touchdowns by a tight end with 18 overall touchdowns in 2011 (17 receiving and 1 rushing). In addition to his 17 touchdown receptions, Gronkowski scored on a lateral in the third quarter vs. Indianapolis (12/4/11), credited as his first career rushing play.

MOST TOTAL TDs BY A TIGHT END IN A SINGLE NFL SEASON				
18	Rob Gronkowski	NE	2011	(17 pass, 1 rush)
16	Jimmy Graham	NO	2013	(16 pass)
13	Vernon Davis	SF	2013	(13 pass)
13	Vernon Davis	SF	2009	(13 pass)
13	Antonio Gates	SD	2004	(13 pass)
	MOST TD RECEPTIONS	BY A TIGHT	END IN A SII	NGLE NFL SEASON
17	Rob Gronkowski	NE	2011	
16	Jimmy Graham	SF	2013	
13	Vernon Davis	NO	2013	
13	Vernon Davis	SF	2009	
13	Antonio Gates	SD	2004	

FIRST TIGHT END TO SCORE A RUSH TD

Gronkowski scored a 2-yard touchdown on a lateral from Tom Brady in the third quarter vs. Indianapolis (12/4/11), becoming the first tight end in Patriots history to score a rushing touchdown. Gronkowski is the first NFL tight end to score a rushing touchdown since Tennessee's Bo Scaife had a 31-yard scoring run against Baltimore on Nov. 12, 2006. He is the first tight end since the 1970 merger to have two receiving touchdowns and a rushing touchdown in the same game.

GRONKOWSKI HAD THREE STRAIGHT 10-TD SEASONS

Gronkowski had three straight 10 touchdown seasons (10 in 2010, 18 in 2011 and 11 in 2012). Gronkowski joins Randy Moss (2007, 2008 and 2009) and Corey Dillon (2004, 2005, 2006) as the only Patriots with three straight 10-plus touchdown seasons and three 10-plus touchdown seasons overall.

CONSECUTIVE 10-PLUS TD SEASONS / PATRIOTS HISTORY

- <mark>3 Rob Gronkowski 2010, 2011, 2012</mark>
- 3 Randy Moss 2007, 2008, 2009 3 Corey Dillon – 2004, 2005, 2006
- 2 BenJarvus Green-Ellis 2010, 2011
- 2 Curtis Martin 1995, 1996

MOST 10-PLUS TOUCHDOWN SEASONS / PATRIOTS HISTORY 3 Rob Gronkowski - 2001, 2011, 2012

- 3 Randy Moss 2007, 2008, 2009
- 3 Corey Dillon 2004, 2005, 2006
- 2 BenJarvus Green-Ellis 2010, 2011
- 2 Curtis Martin 1995, 1996

Pla

2 Stanley Morgan - 1979, 1986

90 Jason Witten (Dallas)
84 Heath Miller (Pittsburgh)

91 Owen Daniels (Houston/Baltimore)

53 Rob Gronkowski (New Éngland)

BRADY TO GRONK ON REPEAT

GRONKOWSKI IS STREAKING

Gronkowski has caught at least one pass in all 53 regular season games that he has

played in his career. The only game that Gronkowski has played in at the NFL level where

he did not have at least one reception was the 2012 AFC Divisional playoff game vs.

LONGEST CURRENT STREAKS OF CONSECUTIVE GAMES WITH A RECEPTION BY TIGHT ENDS

	INECTIONS BETWEE		
<u>Quarterback</u>	Tight End	Team	TD Connections
Phillip Rivers	Antonio Gates	San Diego	63
Drew Bledsoe	Ben Coates	New England	45
Tom Brady	Rob Gronkowski	New England	44
Peyton Manning	Dallas Clark	Indianapolis	44
Drew Brees	Jimmy Graham	New Orleans	43
Sonny Jurgensen	Jerry Smith	Washington	43
Dan Fouts	Kellen Winslow	San Diego	41
John Elway	Shannon Sharpe	Denver	41

FASTEST TO 20 TDS

Gronkowski reached the 20-touchdown mark in just 26 career games, the fewest games among tight ends in NFL history.

ayer	Team	Games to 20 TD catches
	TEs TO REACH 20 T	D REC. IN THE FEWEST GAMES

Patriots	26
Chicago	31
San Diego	35
San Diego	37
	Chicago San Diego

28

<u>Player</u>

Rob Gronkowski

Aaron Hernandez

Don Hasselbeck

Rob Gronkowski

Aaron Hernandez

Ben Coates

Ben Coates

Marv Cook

Plaver

Ben Coates

Ben Coates

Marv Cook



OFFENSIVE NOTES

NFL TOUCHDOWN RECORD

Gronkowski had 11 touchdowns in 2012 and is the first tight end in NFL history to have three straight 10-plus touchdown seasons.

CONSECUTIVE 10-PLUS TD SEASON BY A TE/NFL HISTORY
3 Rob Gronkowski 10 in 2010, 18 in 2011, 11 in 2012

2 Antonio Gates

13 in 2004 and 10 in 2005

SECOND ON PATRIOTS LIST TEAM LIST

MOST RECEIVING TOUCHDOWNS BY A PATRIOTS TIGHT END TD Years <u>Player</u> **Ben** Coates 50 1991-99 Rob Gronkowski 44 2010-Present 1975-80, 87-88 **Russ Francis** 28 Ben Watson 20 2004-09

MOST TD CATCHES BY A PATS TIGHT END

MOST TD CATCHES IN A SEASON BY A PATRIOTS TE						
Player	Year	Rec	Yds	Avg	Lg	TD
Rob Gronkowski	2011	90	1327	14.7	52t	17
Ben Coates	1996	62	682	11	84t	9
Rob Gronkowski	2010	42	546	13	28	10
0 1 110 11		5.1				

Gronkowski finished the 2011 season with 90 receptions, posting the 15th season with 90 or more receptions by a tight end.

SECOND TO ONE

Gronkowski finished the 2011 season with 18 overall touchdowns (17 receiving, 1 rushing), passing Curtis Martin (17 overall in 1996) for the second highest single-season total in Patriots history.

PATRIOTS RECORD BOOK / MOST TOUCHDOWNS IN A SEASON

Player	Season	TDs
Randy Moss	2007	23
Rob Gronkowski	2011	<mark>18</mark>
Curtis Martin	1996	17

FINDING A WAY TO SCORE

Since Rob Gronkowski entered the league in 2010, he has the highest touchdown reception per game percentage among players with at least 100 receptions and 15 touchdowns.

Player, Current Team	Rec	TD	Pct
Rob Gronkowski, New England	237	44	18.6
Vernon Davis, San Francisco	223	33	14.8
Eric Decker, Denver/N.Y. Jets	232	34	14.7

ALL-PURPOSE PLAYER

In 2011, Gronkowski became the second tight end in NFL history to rush for a touchdown, catch a touchdown, record a tackle and return a kickoff in the same season. Bo Scaife was the first to accomplish the feat in 2006 with Tennessee.

FASTEST TIGHT END TO 40 TOUCHDOWNS

Gronkowski scored his 40th touchdown reception on a 9-yard pass from Tom Brady at Carolina on Nov. 18, 2013 in his 47th NFL game, becoming the fastest tight end to reach 40 touchdowns.

FASTEST TO 40 TOUCHDOWNS RECEIVING/ TIGHT END

Player Games to 40 touchdown rece	otions
-----------------------------------	--------

Rob Gronkowski (NE)	47 Games
Jimmy Graham (NO)	61 Games
Antonio Gates (SD)	71 Games
Jerry Smith (WAS)	76 Games
Kellen Winslow SR. (SD)	92 Games
Dallas Clark (IND)	96 Games
Tony Gonzalez (KC)	101 Games

END ZONE DOUBLE DOWN

Gronkowski's seven games with two or more touchdowns in 2011 are an NFL record for a tight end. Antonio Gates (San Diego in 2004) and Jerry Smith (Washington in 1967) each had four two-touchdown games. Gronkowski has 12 such games in his NFL career,

MOST GAMES WITH 2+ TD RECEPTIONS/SEASON

8	Randy Moss (Patriots)	2007
7	Rob Gronkowski (Patriots)	2011
7	Cris Carter (Minnesota)	1995
7	Jerry Rice (San Francisco)	1987

SECOND-MOST TDS BY A TE SINCE 2010

Gronkowski's 44 touchdown receptions since the start of the 2010 season are second , behind Calvin Johnson's 47. Gronkowski's 45 overall touchdowns are sixth, behind Adrian Peterson (50), Arian Foster (50), Marshawn Lynch (50), Calvin Johnson (47) and LeSean McCoy (46).

MOST TOUCHDOWNS RECEPTIONS BY A TIGHT END SINCE 2010

MUSTIU	UCHDOWNS RECEPTIONS BY A TIGHT END S		
<u>Player</u>	Touchdowns		
Rob Gronkowski	44		
Jimmy Graham	43		
Vernon Davis	33		
Antonio Gates	31		
Tony Gonzalez	29		
Jason Witten	25		

MOST TOUCHDOWN RECEPTIONS SINCE 2010

<u>Touchdowns</u>
47
<mark>44</mark>
43
42



PATRIOTS

GRONKOWSKI HAS 12 CAREER 100-YARD GAMES

Gronkowski registered his 12th career-100-yard game in Week 13 at Houston last season, compiling 127 yards on six receptions. He has the team mark for the most 100vard games by a tight end.

MOST 100-YARD GAMES BY A PATRIOTS TIGHT END			
<u> Player</u>	100-Yard Games		
Rob Gronkows	<mark>(i 12</mark>		
Ben Coates	9		

ALL IN THE FAMILY

Gronkowski grew up playing football against his brothers in the backyard. Two of his brothers have NFL playing experience. Dan Gronkowski, finished the 2011 season with Cleveland after spending part of the season with the Patriots. He also spent time with Detroit (2009) and Denver (2010). Chris was with San Diego in 2013 after spending 2012 with Denver, 2010 with Dallas and 2011 with Indianapolis. The Gronkowskis are among 23 different sets of three brothers to have played in the NFL and join nine other families with at least three brothers in the NFL playing at the same time.

Family	Brothers	Yr. in NFL at Same Time
<mark>Gronkowski</mark>	Rob, Dan, Chris	2010-2011
Baldinger	Brian, Gary, Rich	1986-88, 90-92
Browner	Joey, Keith, Ross	1984-87
Olsen	Merlin, Phil, Orrin	1976
Saul	Rich, Bill, Ron	1970
Richardson	Gloster, Tom, Willie	1969
Rooney	Bill, Cobb, Joe	1924-27
Kinderdine	Hobby, Shine, Walt	1924
Nesser	Al, Frank, Fred, John, P	hil, Ted 1921

IN GOOD COMPANY

In 2011, Rob Gronkowski joined Dallas Clark, Jimmy Graham, Tony Gonzalez and Todd Christiansen, as the only tight ends in NFL history with 90-plus receptions, 1,000-plus yards and 10-plus touchdown receptions in a single season.

TIGHT ENDS WITH 90-PLUS RECEPTIONS, 1000-PLUS YARDS AND 10-PLUS

	TOUCHDOWNS IN A SEASON			
<u>Player</u>	Rec.	Yards	TDs	Year
Rob Gronkowski (NE)	90	1,327	17	2011
Jimmy Graham (NO)	99	1,310	11	2011
Dallas Clark (IND)	100	1,106	10	2009
Tony Gonzalez (KC)	96	1,058	10	2008
Todd Christensen (LAR)	92	1,247	12	1983

MOVING ON UP

Gronkowski's 6-yard touchdown in the second quarter at Miami on Sept. 7, 2014 was his 43rd career touchdown reception. He moved out of a tie with Gino Cappelletti [42] for the fourth-most touchdown receptions in team history. He now has 44 career touchdowns

MOST PATRIOTS TOUCHDOWN RECEPTIONS/CAREER

67	Stanley Morgan	
50	Ben Coates	
	Randy Moss	
<mark>44</mark>	Rob Gronkowski	
42	Gino Cappelletti	
39	Jim Colclough	
38	Irving Fryar	



AVERAGE AT BEST

Ridley has 607 rushing attempts for 2,653 yards for a 4.37- yard average to qualify for the team lead in rushing average.

HIGHEST AVERAGE RUSHING GAIN (CAREER)

(450 ATTEMPTS) <u>Player</u> <u>Average</u> **Stevan Ridley** Corey Dillon Craig James Kevin Faulk Laurence Maroney

4.37, 2011-2014 (607-2,653) 4.22, 2004-06 (753-3,180) 4.22, 1984-88 (585-2,469) 4.17, 1999-11 (864-3,607) 4.17, 2006-09 (582-2,430)

A NOSE FOR THE END ZONE

Since 2012, Stevan Ridley ranks fourth in the NFL and leads the AFC with 20 rushing touchdowns

MOST RUSHING TOUCHDOWNS SINCE 2012			
<u>Player</u>	Team	Rushing Touchdowns	
Marshawn Lynch	Seattle	26	
Adrian Peterson	Minnesota	22	
Alfred Morris	Washington	22	
Stevan Ridley	New England	20	
Frank Gore	San Francisco	18	

1,000-YARD CLUB

Stevan Ridley reached 1,000 yards in 2012 to give New England its 15th 1,000-yard rushing season. He is the 12th Patriots player to reach 1,000 yards and his 1,263 yards was the fourth-most in franchise history.

PATRIOTS W	<u>/ITH 1,000 YARD</u>	S RUSHING IN A SEASON
<u>Player</u>	Yards	Year
Stevan Ridley	1,263	2012
BenJarvus Green-Ellis	1,008	2010
Corey Dillon	1,635	2004
Antowain Smith	1,157	2001
Robert Edwards	1,115	1998
Curtis Martin	1,160	1997
Curtis Martin	1,152	1996
Curtis Martin	1,487	1995
Leonard Russell	1,088	1993
John Stephens	1,168	1988
Craig James	1,227	1985
Tony Collins	1,049	1983
Sam Cunningham	1,015	1977
Jim Nance	1,216	1967
Jim Nance	1,458	1966



OFFENSIVE Notes



LIKE FATHER LIKE SON

Matthew Slater is one of 10 sons of Hall of Fame members to be drafted in NFL history. HALL OF FAME FATHERS WITH SONS DRAFTED IN THE NFL

Jackie Slater (class of 2001) – son, Matthew Slater (NE) Bobby Bell (class of 1983) – son, Bobby Bell (NYJ)

Bobby Bell (class of 1993) – son, Bobby Bell (NTJ) Tony Dorsett (class of 1994) – son, Anthony Dorsett (HOU) Bob Griese (class of 1990) – son, Brian Griese (DEN) Russ Grimm (class of 2010) – son, Cody Grimm (TB) Howie Long (class of 2000) – son, Chris Long (STL) son, Kyle Long (CHI)

Bruce Matthews (class of 2007) – son, Jake Matthews (ATL) Don Shula (class of 1997) – son, Mike Shula (TB) Kellen Winslow (class of 1995) – son, Kellen Winslow (CLE)

ALL-STAR COMBINATION

Matthew Slater was voted to his third straight Pro Bowl in 2013. His father, Jackie Slater, went to seven Pro Bowls. The Slater family's 10 combined Pro Bowls are the second most among father-son contingents to have been voted to at least one Pro Bowl each.

MUST FATHER AND SUN PRO BOWL SELECTION		
Players	Pro Bowls	
Archie (2), Peyton (13) and Eli Manning (3)	18	
Jackie (7) and Matthew Slater (3)	10	

SLATER'S EMERGENCE WAS SPECIAL

Bill Belichick acknowledged Matthew Slater's role as a gunner on special teams: "Matt is one of the best in the league," Belichick said. "Any time the punt return team has to double somebody, that makes it one less guy they can use somewhere else in the return. He almost always draws two guys out there unless they're in an eight-man rush. Most of the time, there's two guys out there — fourth-and-short, where they're trying to protect the box — but he draws a lot of double teams, and deservedly so. He does an outstanding job of covering punts."

ELECTED TEAM LEADER

Patriots wide receiver Matthew Slater has been named to three straight Pro Bowls (2011-13) for his special teams work, but perhaps more revealing of his value to New England is the fact that he has been elected a captain by his teammates for the fourth straight season in 2014.

The special teams ace was willing to share his advice on being a great captain with high school football players in a story published by *The Boston Globe.* "I think first and foremost, you have to be able to put others before yourself. Being a captain and leadership is about serving, and to me, that means a great deal of sacrifice – putting aside personal agendas for the greater common goal. Leadership is equated with sacrifice. I think you have to be willing to do whatever it takes for the unit to succeed. I think you need to lead by example. A lot of times, it's about what you do, not what you say."

SLATER ON BILL BELICHICK

"Guys have really bought into what we're trying to do here and believing in the goals that we've set to accomplish. We try not to acknowledge all the noise and hype surrounding ballgames. We prepare ourselves to have success by the way we work day in and day-out on the field and in the meeting room, but it definitely starts with our leadership on this team."



2011 FIRST ROUND PICK NATE SOLDER

It only took a day for Nate Solder to decide to change from his lifelong position of tight end to tackle after playing his freshman year at Colorado as a tight end. "My coaches came to me and said, 'You'd be an all right tight end, but you'd be an even better tackle," he told the *Boston Globe.* "I've always wanted to be great, so that's why I moved to tackle."

He added over 30 pounds after his redshirt freshman season and was named the team's starting left tackle. He played in 2,540 of 2,542 offensive plays over the next three seasons at Colorado and became an immediate contributor on the Patriots offensive line at right tackle as a rookie before moving to left tackle.



THOMPKINS' SPECIAL CONNECTION

Florida judge Dennis Murphy will never forget Kenbrell Thompkins. This is especially true now, as Murphy keeps an autographed picture of Thompkins on his desk from Thompkins' playing days at El Camino Community College. The picture was a gift from Thompkins, who has Murphy to thank for granting him special probation conditions after a drug charge in 2007 that allowed Thompkins to leave his crime-riddled neighborhood in Miami, Fla. and attend El Camino. "I'm a firm believer in giving youth a chance to try and turn it around," Murphy told *The Boston Globe*.

After being arrested seven times between the ages of 15 and 18, Thompkins excelled at El Camino and went on to play at the University of Cincinnati en route to fulfilling his NFL dream. Thompkins earned his degree from Cincinnati in criminal justice.



VEREEN SETS TWO RECORDS IN ONE GAME

Shane Vereen had 12 receptions for 153 yards vs. Cleveland on Dec. 8, 2013, setting a single-game franchise record for most receptions and most receiving yards by a running back

MOST RECEIVING YARDS BY A PATRIOTS RUNNING BACK/SINGLE GAME		
<u>Player</u>	Game	Yards
Shane Vereen	vs. Cleveland (12/08/13)	<mark>153</mark>
Dick Christy	vs. Oakland (11/04/60)	124
Joe Johnson	vs. Houston (11/25/60)	123
MOST RECE	PTIONS BY A PATRIOTS RUNNING	BACK/ SINGLE GAME
<u>Player</u>	Game	Rec.
Shane Vereen	vs. Cleveland (12/08/13)	12
Kevin Faulk		
Revin Faulk	vs. Tampa Bay (09/03/00)	11
Leroy Thompson	vs. Tampa Bay (09/03/00) vs. Minnesota (11/13/94)	11 11



SIXTH NFL RUNNING BACK TO POST 150 YARDS RE-CEIVING IN A SINGLE GAME IN THE LAST 10 SEASONS

Player	Team	Yards	
Jamaal Charles (2013)	Kansas City	195	
Brain Westbrook (2004)	Philadelphia	156	
Jahvid Best (2010)	Detroit	154	
Shane Vereen (2013)	Patriots	153	
Darren Sproles (2014)	Philadelphia	152	
Matt Forte (2010)	Chicago	151	
C DUAN WENDEL I			

C RYAN WENDELL

RYAN WENDELL LEADS THE NFL IN PLAY SNAPS IN 2012

Ryan Wendell played a league-high 1,249 snaps in 2012 and it helped earn him a spot on the USA Today All-Joe team. Said Wendell: "I think first it says a lot about the organization, our training staff and our strength training coaches, that they do everything they can all season and all off-season and during the spring to keep us healthy throughout the whole season. I think it says more about them than it does about me individually."



WHAT'S IN A NUMBER?

When Arrington was first making the transition from Hofstra to the NFL in 2008, he was assigned jersey No. 42. At that point in his career, he was cut by both the Eagles and Buccaneers. When Arrington first arrived in New England as a practice squad player in 2009, he initially donned No. 27. But when No. 24 became available, a result of Jonathan Wilhite leaving in free agency after the 2010 season, Arrington pounced on it.

The reason is that it reflects how he's flipped his NFL fortunes – from a No. 42 struggling to hang on to a No. 24 who has carved out a role on a winning team. Arrington moved from 24 to 25 in an agreement with Adrian Wilson in 2013 to accommodate the veteran's desire to keep the same jersey he had worn during his 12-year NFL career.



JAMIE COLLINS' JOURNEY

The road to the NFL has been anything but easy for linebacker and 2013 second-round draft pick Jamie Collins. The youngest of five siblings growing up in Meadville, Miss., Collins lost both of his parents when he was six years old and was raised by one of his sisters, who was in her mid 20s.

Collins turned to football as an outlet to help him through the tough times. "It means a lot. It's my living," Collins told the *Boston Herald.* "It kept me on track." Collins' resiliency in dealing with adversity has made a lasting impact on fellow Mississippi native Stevan Ridley, who grew up 30 miles west of Meadville in Natchez, Miss., and got to know Collins through a family friend. "What I've known about him, he really has been a strong person," Ridley told the Herald. "Anybody that's gone through the thing that he's gone through and a successful on the football field, you have to be mentally tough. That's what he's kind of done as a teammate here. He's come in here and accepted his role and did a pretty good job as a rookie."



WEARING BRUSCHI'S JERSEY #54

As a first round draft pick, Dont'a Hightower is used to high expectations. Hightower went to training camp with jersey #45 but was switched to jersey #54 prior to the start of his rookie year in 2012. Former LB Tedy Bruschi wore #54 for 13 seasons.

Hightower understands the importance of the number and hopes to live up to its legacy. "I definitely feel honored to be able to wear this number," Hightower said. "I've read that Tedy didn't want it to be retired and he hoped another linebacker would come in and be able to wear this number and be able to play as well. I feel honored. Tedy was a great player, and he means a lot to this organization. I'm definitely proud to be able to wear this number."



FOLLOWING IN BROTHERS' FOOTSTEPS

Chandler Jones has two brothers, Arthur, a fifth-round NFL Draft selection by the Baltimore Ravens in 2010 (currently with the Indianapolis Colts), who was a Syracuse defensive tackle, and Jon "Bones" Jones, a UFC fighter and the reigning Lightweight Champion.

JONES PILED UP SACKS IN 2013

Jones finished the 2013 season with $11\frac{1}{2}$ sacks on the year. The Patriots have now had a player finish with 10 or more sacks in a season 15 times in team history.

	PATRIOTS 1	0-PLUS SACK SEASONS
<u>Sacks</u>	Player	Year
12.0	Tony McGee	1977
10.0	Bobby Hamilton	1977
11.5	Tony McGee	1978
10.5	Tony McGee	1979
18.5	Andre Tippett	1984
16.5	Andre Tippett	1985
10.0	Garin Veris	1985
11.0	Garin Veris	1986
12.5	Andre Tippett	1987
11.0	Willie McGinest	1995
12.5	Mike Vrabel	2007
10.0	Tully Banta-Cain	2009
10.0	Mark Anderson	2011
10.0	Andre Carter	2011
<mark>11.5</mark>	Chandler Jones	2013



RACKING UP SACKS

Chandler Jones reached a career high with 11½ sacks in 2013. He had $\,$ six sacks as a rookie in 2012 and has two sacks so far in 2014.

MOST SACKS IN THE FIRST THREE SEASONS/PATRIOTS HISTORY
--

	n
Garin Veris 1985-87 28.0 (10.0,11.0, 7.0	J I
Andre Tippett 1982-84 27 (0, 8.5, 18.5)	
Willie McGinest 1994-96 25 (4.5, 11, 9.5)	
Chris Slade 1993-95 22.5 (9.0, 9.5, 4.0)	
Brent Williams 1993-95 20 (7.0, 5.0, 8.0)	
Chandler Jones 2012-14 19.5 (6.0, 11.5, 2.0	J

DEFENSIVE PLAYER OF THE WEEK

Chandler Jones was named AFC Defensive Player of the Week for his performance in the Patriots' 30-7 victory at Minnesota on Sept. 14. It is the first time in Jones' career that he has received an AFC Player of the Week honor. He was named AFC Defensive Player of the Month for November last season and NFL Defensive Rookie of the Month in September 2012.

Jones blocked a 48-yard field goal attempt and returned it 58 yards for a touchdown to give New England a 24-7 halftime lead. He also finished the game with eight total tackles and his fifth career two-sack game.

The last time the Patriots earned an AFC Defensive Player of the Week honor was Week 10 of the 2011 season when Andre Carter tied a team record with four sacks at N.Y. Jets (11/13/11).

JONES ACHIEVES TRIFECTA

DL Chandler Jones blocked a second-quarter Minnesota 48-yard field goal attempt, recovered the loose ball and returned it 58 yards for a touchdown. It is the fifth blocked field goal returned for a touchdown in Patriots history and the first returned for a touchdown since S Patrick Chung blocked a field goal attempt that was returned 35 yards for a touchdown by DB Kyle Arrington at Miami on Oct. 4, 2010. It is the second field goal block by Jones. He blocked a 39-yard attempt vs. Miami on Oct. 27, 2013. It is Jones' second career touchdown. He recovered an errant shotgun snap squibbed into the end zone at Baltimore on Dec. 22, 2013.



THIRD TEAM'S A CHARM

Chris Jones had an early introduction to failure in the NFL. Taken behind 37 other defensive linemen in the 2013 NFL Draft, the defensive tackle was cut by two teams over a span of just 11 days. After selecting him in the sixth round with the 198th overall pick, the Houston Texans cut Jones on Aug. 31. Jones signed with the Tampa Bay Buccaneers on Sept. 1, but lasted only 10 days, as the Buccaneers released him on Sept., 10. Rather than be deterred by these early disappointments, however, Jones maintained a positive outlook when he signed with the Patriots on Sept. 11, and it has paid off in a big way. Thrust into a starting role after key injuries to the defensive line, Jones finished his rookie season with six sacks.

Jones' sudden success may have come as a surprise to some, but not to Dave Clawson, Jones' college coach at Bowling Green. Jones was part of Clawson's first recruiting class and blossomed into an All-American and two-two time captain for the Falcons. "It's hard to talk about Chris without getting a little bit emotional," Clawson told the *The Boston Herald*, "because he was that special of a player and person in our program."



MAYO A TACKLING MACHINE

Jerod Mayo had his fifth straight 100-tackle season and his second season with over 180 total tackles after finishing the 2012 season with 184 tackles, the fifth-highest single season tackle total in franchise history. Mayo registered at least 10 tackles in 10 games, including a season-high of 20 vs. the New York Jets (10/28/12). He matched his career-best with 10 games with 10 tackles.



PATRIOTS SINGLE SEASON TACKLE LEADERS ALL-TIME

Year	Player	Tackles
1983	LB Clayton Weishuhn	229
1984	LB Steve Nelson	207
2010	LB Jerod Mayo	193
1980	LB Steve Nelson	186
2012	LB Jerod Mayo	184

MAYO TIES TEAM MARK

Jerod Mayo has led the Patriots in tackles for five straight seasons (2008-12), joining Vincent Brown and Steve Nelson as the only Patriots players to lead the team in tackles for five straight seasons.

Most years Leading the Patriots in Tackles

5 Jerod Mayo (2008, 2009, 2010, 2011, 2012) 5 Vincent Brown (1991, 1992, 1993, 1994, 1995) 5 Steve Nelson (1979, 1980, 1982, 1984, 1985)

YOUNG LEADER

Jerod Mayo learned knowledge and discipline are the keys to success while spending afternoons with his three brothers under the supervision of their grandfather, Walter Johnson, a retired Air Force veteran of 30 years. While Mayo's mother worked two jobs, Johnson taught the boys discipline, responsibility and the value of life. Those lessons helped Mayo develop a work ethic and demeanor that has earned him the nickname of "Old Soul" from his teammates. His leadership skills and talent helped him become only the second Patriot to be named AFC Rookie of the Year, earning that title in 2008 to join Michael Haynes (1976).

MAYO ON TEAM SUCCESS

Mayo, who serves as a defensive co-captain for New England, says the team's continued success is a result of the entire organization working towards one common goal.

"If you want to be a good football team, you'll never be stuck in rush-hour traffic," says Mayo. "You are the first one here and the last one to leave. I think guys really buy into that, guys that come from other teams, I think they follow the lead of the bulk of this team."







DOUBLE TROUBLE: DB DEVIN McCOURTY

After being selected by the Patriots in the first round of the 2010 NFL Draft, DB Devin McCourty became part of a select group in league history. McCourty's identical twin brother, Jason, is a cornerback with Tennessee, selected in the sixth round of the 2009 NFL Draft. The two are the 12th set of twins to play in the NFL. Devin redshirted for the 2005 season and therefore was a year behind his brother in eligibility. McCourty is the second twin to suit up for the Patriots, after CB Kato Serwanga was a member of the team from 1998-2000. His twin brother, Wasswa, played for San Francisco and Minnesota from 1999-2001. According to McCourty's mother, the two can only be told apart by tiny scars on their faces left by chickenpox. The McCourty twins are one of two active sets of twins playing in the NFL.

Current Twins Playing in the NFL Devin (NE) and Jason McCourty (TEN) Maurking (DIT) and Mile Paupagy (MA)

Maurkice (PIT) and Mike Pouncey (MIA)

McCOURTY GOES LONG

Devin McCourty had a 104-yard kickoff return for a touchdown vs. N.Y. Jets (10/21/12), the second longest kickoff return in team history. Ellis Hobbs has the longest in team history with a 108-yard return for a touchdown at N.Y. Jets on Sept. 9, 2007. He was named AFC Special Teams Player of the Week for his performance. Longest Kickoff return in Patriots History

Ellis Hobbs Devin McCourty 108TD at New York Jets (09-09-07) 104TD vs. New York Jets (10-21-12)

IN GOOD COMPANY

Devin McCourty earned Associated Press All-Pro Second Team honors at safety in 2013. He also earned Second Team All-Pro Honors as a rookie in 2010 when he played cornerback. McCourty joins Pro Football Hall of Famers Rod Woodson and Ronnie Lott as the only NFL players to earn All-Pro honors at both safety and cornerback.



A NOSE FOR THE FOOTBALL

Ninkovich has more opponent fumble recoveries (11) over the last five seasons (2010-2014) than any other NFL player. Chicago's Brian Urlacher (retired) and Vince Wilfork are second during that time with seven opponent fumble recoveries.



WHERE DID HE COME FROM?

Rob Ninkovich's journey to the Patriots was not easy. He entered the league as a fifthround pick by the Saints in 2006 and was waived four times by New Orleans and Miami before landing in New England on Aug. 2, 2009. He spent the 2009 offseason trying to make the New Orleans team as a long snapper. Before coming to the Patriots, he had appeared in just eight games over three seasons. He doubled that total in his first year in New England, appearing in 15 games in 2009 and his role on the team has grown since, earning a starting role at linebacker in 2010 and 2011 before moving to a starting role on the defensive line in 2011.

CRAZY EIGHTS

Ninkovich tied a career-high with eight sacks in 2013. He also had eight sacks in 2012. Ninkovich is the first Patriots player with back-to-back seasons with at least eight sacks since Willie McGinest in 1995 [11] and 1996 [9.5]. He is the only player to accomplish the feat during Belichick's tenure as head coach in New England.

NINKOVICH SCORED AS A TE IN COLLEGE

Ninkovich played some at tight end in college at Purdue and caught two touchdown passes with a 2-yard touchdown pass from Buffalo QB Kyle Orton and a 1-yard touchdown pass from former New York Giants and Indianapolis QB Curtis Painter.





HOMETOWN PATRIOTS CONNECTION

Revis and former Patriots CB Ty Law are close friends, having both grown up in Aliquippa, Pa., Revis considers Law a close family friend. He sees Law as somewhat of an adviser.

"Ty has been a mentor through my whole life. He's a very close friend to my family. I talk to Ty all the time – about life and football. I'm just happy he's on my side and I can bounce questions off of him and ask him certain things because he has a lot of experience. Ty's always there in my corner to help me whether it's football or life. I thank Ty for that."

LEAGUE LEADER

Darrelle Revis leads the NFL in passes defensed since entering the league in 2007.

RANK	PLAYER	PD
1	Darrelle Revis	112
2	Tramon Williams	106
2	Deangelo Hall	105
4	Asante Samuel	103

GAME CHANGER

Darrelle Revis has 22 career regular-season interceptions - four of which have either sealed a win or led to a game-winning score.

GAME SAVING INTERCEPTIONS

<u>9/7/08 at Miami W 20-14</u>

The Dolphins were driving deep into Jets territory late in the fourth quarter when Revis intercepted Miami QB Chad Pennington in the end zone with :10 left to secure the win.

<u>12/3/09 at Buffalo W 19-13</u>

The Bills had possession down by six points with 2:32 left when Revis picked off Bills QB Ryan Fitzpatrick on a deep pass intended for WR Terrell Owens. New York ran out the clock with four kneel downs.

<u>9/11/11 Dallas W 27-24</u>

With the score tied at 24 with under one minute in the fourth quarter, Revis intercepted a Tony Romo pass intended for Dez Bryant and returned the pick 20 yards into Dallas territory to set up the game-winning field goal.

<u>11/11/13 vs. Miami W 22-19</u>

With 1:44 remaining, Dolphins QB Ryan Tannehill threw a deep pass intended for WR Mike Wallace that was picked off by Revis in Buccaneers territory. Tampa Bay took possession and ran out the clock for the victory.

DB LOGAN RYAN AND DB DURON HARMON

CLASSMATES REUNITE IN NEW ENGLAND

Defensive backs Logan Ryan and Duron Harmon are used to working together. Ryan and Harmon began their college football careers together as members of the same recruiting class at Rutgers University and developed a close friendship during their four years in Piscataway, N.J. As fate would have it, Ryan and Harmon would begin their NFL journeys together as well when the Patriots selected the two defensive backs just eight picks apart in the third round of the 2013 NFL Draft.

Reunited once again, the former Scarlet Knights are excited and eager to make their mark, just as they did at Rutgers. "We talked before the draft and said how good it would be to play on the same team again, and for it to happen again, it's exciting and it's a blessing." Harmon told *The Boston Globe.* "It's great [we're contributing], because at the end of the day you want to play, and to contribute to a team like this, it's fun."

RYAN'S FIRST PICK FOR SIX

Ryan returned his first NFL interception 79 yards for a touchdown N.Y. Jets on Oct. 20, 2013. The last Patriots player to return their first career interception for a touchdown was Kyle Arrington in 2010. The last rookie Patriots player to return their first career interception for a touchdown was James Sanders in 2005:

PATRIOTS PLAYERS TO RETURN THEIR FIRST CAREER INT FOR A TD

Season	Player	INT TD Yds
2013	Logan Ryan	<mark>79</mark>
2010	Gary Guyton	59
2010	Kyle Arrington	36
2005	James Sanders	39
2003	Asante Samuel	55
1999	Andy Katzenmoyer	59
1996	Willie McGinest	46
1992	Chris Singleton	82
1967	John Charles	35
1963	Jim Hunt	78
1961	Don Webb	27

RYAN RETURNS... TO SCHOOL

When Logan Ryan decided to leave Rutgers and enter the NFL Draft after his redshirt junior season in 2012, he made a promise to his parents that after his rookie year, he would return to school and earn his degree.

Ryan kept his promise and graduated in the spring of 2014 with a degree in labor relations and a minor in psychology.

"I committed to Rutgers, not only as a football player, but as a student, so I was going to make sure I finished that end too," Ryan told NJ.com.

"It's a big accomplishment in my life. I held my word to my parents and stuck with it and I'm fortunate. It took a lot of work, but I was able to go back and finish and walk in graduation."



RYAN'S FIRST NFL SACK RESULTS IN A FORCED FUMBLE

Ryan forced a fumble on his first NFL sack vs. Miami on Oct. 27, 2013, a week after returning his first career interception for a touchdown. Ryan strip-sacked Ryan Tannehill, forcing a fumble on a 10-yard sack that was recovered by Rob Ninkovich to give the Patriots possession at the Dolphins' 13-yard line in the third quarter. The play set up a 3-play, 13-yard drive that ended in Brandon Bolden's 2-yard touchdown run that tied the game at 17 in the third quarter. The play marked the second time in as many weeks that a Ryan turnover led to Patriots points. The previous week against the New York Jets, Ryan scored on a 79-yard interception return for a touchdown.



JOE VELLANO IS ONE OF FOUR FATHER-SON DUOS TO BE NAMED ALL-AMERICANS AT THE SAME DIVISION I SCHOOL

Joe Vellano and his father, Paul, are one of only four father-son duos to be named All-Americans at the same Division 1 school. Paul Vellano was drafted in the 14th round of the 1974 NFL Draft by the Chicago Bears and played in the World League in 1974 and 1975 for the Florida Blazers in 1974 and then with the San Antonio Wings in 1975 when the franchise relocated there.

Father/Son Duo	<u>School</u>
Paul and Joe Vellano	Maryland
Eli and Archie Manning	Mississippi
Kevin and Drew Butler	Georgia
Lee and Travis McGriff	Florida



WILFORK: REASONS FOR TEAM SUCCESS

Patriots Pro Bowl DL Vince Wilfork, who has served as a defensive captain for the Patriots for seven straight seasons, says the team's continued success is a result of the entire organization working towards one common goal: "The Patriots are all about team, family and smart football players. They try to get good people here from coaches to guys who work in the front office to guys who put on this uniform. I think everybody has to have one goal in mind, and that's to be together. When you get an organization together that is seeking one goal, you can be pretty successful."



PATRIOTS **SPECIAL TEAMS** NOTES



GOSTKOWSKI LED NFL IN 2013 WITH 158 POINTS

Stephen Gostkowski finished first in the NFL in 2013 with 158 total points, a single-season career-high and a Patriots team record. His previous best was 153 points in 2012. Gostkowski surpassed the 155 total points scored by Gino Cappelletti in 1964.

Patriots Record for Most Points in a Season

158 Stephen Gostkowski, 2013 155 Gino Cappelletti, 1964 (includes 7 TDs)

153 Stephen Gostkowski, 2012

- 148 Stephen Gostkowski, 2008
- 147 Gino Cappelletti, 1961
- 143 Stephen Gostkowski, 2011

NFL Record for Most Points by a Kicker

166 David Akers (San Francisco) in 2011

- 164 Gary Anderson (Minnesota) in 1998
- 163 Jeff Wilkins (St. Louis) in 2003

5 Don Hutson Green Bay (1940-44)

5 Gino Cappelletti Patriots (1961, 1963-66) 3 Stephen Gostkowski (2008, 2012, 2013)

3 Pat Harder, Chicago Cardinals (1947-49)

3 Paul Hornung, Green Bay (1959-61)

3 Earl Clark, Portsmouth (1932), Detroit (1935-36)

seasons.

161 Mark Moseley (Washington) in 1983 158 Stephen Gostkowski (New England) in 2013

- 157 Mike Vanderjagt (Indianapolis) in 2003
- 153 Stephen Gostkowski (New England) in 2012

NFL Record for Most Seasons Leading the League in Scoring

GOSTKOWSKI HAD SECOND BEST FIELD GOAL PERCENTAGE IN A SEASON IN 2013

Gostkowski made 38-of-41 field goal attempts for a 92.7 field goal percentage in 2013, the second-best percentage for a single season in team history. PATRIOTS BEST FIELD GOAL PCT./SEASON

TATILOTO BEOTTIEED COAET OT./ BEAGON					
	(Minimum 30 Attempts)				
<u>Player</u>	Years	FGM	FGA	Pct.	
Adam Vinatieri	2004	31	33	.939	
Stephen Gostkowski	2013	38	41	.927	
Stephen Gostkowski	2008	36	40	.900	
Adam Vinatieri	2002	27	30	.900	

GOSTKOWSKI'S 38 FIELD GOALS IN 2013 ARE TIED FOR THE 5TH MOST EVER IN A SEASON

MOST FIELD GOALS MADE IN A SEASON/NFL

<u>Player</u>	Field Goals	Year
David Akers (San Francisco)	44	2011
Neil Rackers (Arizona)	40	2005
Olindo Mare (Miami)	39	1999
Jeff Wilkins (St. Louis)	39	2003
Stephen Gostkowski (Patriots)	38	2013
Justin Tucker (Baltimore)	38	2013

EVEN STEPHEN

Since joining the Patriots as a fourth-round draft choice in 2006, Gostkowski has connected on 86.1 percent of his regular-season field goal attempts (216-for-251), achieving the best field goal percentage in Patriots history.

PATRIOTS ALL-TIME LEADERS / FIELD GOAL PCT.

(Minimum 50 Attempts)					
<u>Player</u>	Years	FGM	FGA	Pct.	
Stephen Gostkowski	2006-14	216	251	.861	
Adam Vinatieri	1996-05	263	321	.819	
Matt Bahr	1993-95	55	72	.764	

GOSTKOWSKI BECOMES THIRD PATRIOTS PLAYER TO REACH 1,000 POINTS

Gostkowski became the third Patriots player to reach 1,000 points when he reached the milestone at Baltimore on Dec. 22, 2013. ST POINTS / PATRIOTS HISTORY

MUST PUINTS/ PA	
<u>Player</u>	Points
Adam Vinatieri (1996-05)	1,158
Gino Cappelletti (1960-70)	1,130
Stephen Gostkowski (2006-14	4) 1,053
John Smith (1974-83)	692

GOSTKOWSKI REACHES 1,000 POINTS IN HIS 119TH GAME

Stephen Gostkowski (1,053) reached the 1,000 point mark in only his 119th career game. He is the only kicker in NFL history to reach 1,000 career points in less than 120 career games played. The kickers who needed the next fewest games to reach the century mark are Mike Vanderjagt (126), Jason Elam (132), Ryan Longwell (136) and Jan Stenerud (136): KICKERS TO REACH 1 000 POINTS IN FEWEST GAMES

THURLING TO	112/10/11 1,000 1	On the net Let	
Player	Points	Games	
Stephen Gostkowski	1,009	119	
Mike Vanderjagt	1,004	126	
Jason Elam	1,003	132	68
Ryan Longwell	1,002	136	$\mathbf{Q}_{\mathbf{Q}}$
Jan Stenerud	1,002	136	33
17,25555555557772235		6 Y 2 Y 2 Y 2 Y 2 Y 2 Y 2 Y 2 Y 2 Y 2 Y	6560

Special tean

GOSTKOWSKI BREAKS HIS OWN TEAM RECORD FOR MOST FIELD GOALS IN A SEASON IN 2013

GOSTKOWSKI IS ONE OF JUST SIX PLAYERS TO LEAD LEAGUE IN SCORING FOR AT LEAST THREE SEASONS Gostkowski led the NFL with 158 total points in 2013,. Gostkowski led the NFL in scoring in 2008 with 148 points and in 2012 with 153 points and with his NFL-leading 158 points in 2013 he is one of six players to lead the NFL in scoring for at least three

Gostkowski tied for the NFL lead with Baltimore's Justin Tucker with 38 field goals in 2013. Gostkowski 38 field goals broke his own franchise record for most field goals in a season. He originally set the franchise record with 38 field goals in 2008. TS

MOST FIELD GO	ALS MADE IN A	SEASON/PATRIOT
---------------	---------------	----------------

Player	Field Goals	Year
Stephen Gostkowski	38	2013
Stephen Gostkowski	36	2008
Tony Franklin	32	1986
Adam Vinatieri	31	2004
Adam Vinatieri	31	1998

37

PATRIOTS SPECIAL TEAMS

GOSTKOWSKI ON THE MARK

Stephen Gostkowski's	35.6 field goal	percentage is fo	urth-best	among NFL kickers all-tin
Player	Years	FGM	FGA	Pct.
Mike Vanderjagt	1998-06	230	266	86.5
Robbie Gould	2005-14	238	276	86.2
Nate Kaeding	2004-12	181	210	86.2
Stephen Gostkowski	2006-14	216	251	86.1
Steven Hauschka	2008-14	102	119	85.7
Rob Bironas	2005-13	239	279	85.7
Shayne Graham	2001-14	250	292	85.6
Matt Bryant	2002-14	261	308	84.7
Phil Dawson	1999-13	231	337	84.5

GOSTKOWSKI HAS MOST 50-YARD FIELD GOALS IN TEAM HISTORY

Gostkowski is 12-of-16 from 50 yards or more as a member of the Patriots and has the most 50-yard field goals in New England history.

PATRIOTS RECORD FOR MOST 50 YARD FIELD GOALS						
<u> Player</u>	Years	FGM	FGA	Pct.		
Stephen Gostkowski	2006-13	12	16	75.0		
Adam Vinatieri	1996-2005	8	17	47.1		
Tony Franklin	1984-87	3	6	50.0		

GOSTKOWSKI IS FIRST PATRIOTS PLAYER TO KICK TWO 50-YARD FIELD GOALS IN THE SAME GAME

Gostkowski drilled a 51-vard field goal in the third guarter and a 53-varder in the fourth quarter vs. Arizona on Sept. 16, 2012 and then connected on two 53-yard field goals at Houston on Dec. 1, 2013. He is the first Patriots player to have two 50-yard field goals in the same game.

GOSTKOWSKI KICKS A CAREER-LONG 54-YARD FIELD GOAL VS. NEW ORLEANS IN 2013

Gostkowski connected on a career-long 54-yard field goal in the third quarter vs. New Orleans (10/13/13). His previous long was a 53-yard field goal, which he has done five times - vs. Tampa Bay (9/22/13), vs. Arizona (9/16/12), at Denver (10/11/09) and two times at Houston (12/01/13).

GOSTKOWSKI HAS MOST 50-YARD FIELD **GOALS MADE IN A SEASON FOR THE PATRIOTS**

Gostkowski was 5-of-6 on 50 yard field goals in 2013. The five field goals of 50 or more yards are the most by a Patriots player in a single season. Matt Bahr (2 in 1995), Greg Davis (2 in 1989), Tony Franklin (2 in 1985), Adam Vinatieri (2 in 1998) and Gostkowski (2 in 2009 and 2012) had two in a season. The NFL record for most successful 50 yard field goals in a season is 10 by Blair Walsh in 2012 with Minnesota.

GOSTKOWSKI REACHED 200 FIELD GOALS

Stephen Gostkowski's 50-yard field goal in the fourth quarter vs. Cleveland on Dec. 8, 2013 was his 200th field goal for the Patriots, joining Adam Vinatieri (262) as the only players in Patriots history with 200 or more field goals. Gostkowski now has 216 career field goals.

GOSTKOWSKI NAMED AFC SPECIAL TEAMS PLAYER OF THE MONTH FOR OCTOBER IN 2013

Gostkowski was named AFC Special Teams Player of the Month for October by the National Football League in 2013. It is the second time in his career that he has received the AFC Special Teams Player of the Month honor. He received the award for the first time for the month of October in 2008. Gostkowski was a perfect 9-of-9 on field goal attempts in the month of October, including a career-long of 54 yards in the 30-27 win vs. New Orleans on Oct. 13. He totaled 36 of the Patriots' 90 points for the month.

GOSTKOWSKI CLUTCH IN FOURTH QUARTER

Gostkowski extended his streak to 27 straight fourth guarter field goals. For his career, Gostkowski is 66-of-68 on field goals in the fourth quarter.

GOSTKOWSKI EXTENDS TEAM MARK BY SCORING IN HIS 110th CONSECUTIVE GAME

Gostkowski has now scored at least one point in 110 games, a franchise record. He broke a tie with Adam Vinatieri and John Smith for the all-time lead with 102 consecutive games scoring in the win vs. Denver on Nov. 24, 2013.

Patriots Record for Most Consecutive Games Scored

110	Stephen Gostkowski (12/17/06- present)
101	

101 Adam Vinatieri (11/24/96-12/29/02) 101

John Smith (09/28/75-10/02/80)

GOSTKOWSKI HAS FIVE CAREER GAME-WINNING FIELD GOALS

Stephen Gostkowski hit a game-winning 53-yard field goal with 3:12 remaining in regulation to cap the Patriots' 34-31 comeback win at Houston on Dec. 1, 2013. The game-winner was the fourth of Gostkowski's regular-season career (he has one in the playoffs). The game-winner vs. Denver on Nov. 24, 2013 was Gostkowski's second career overtime game winner, joining his winning boot against Baltimore at Gillette Stadium on Oct. 17, 2010 (which also came with 1:56 remaining in overtime).

GOSTKOWSKI'S CAREER GAME-WINNING FIELD GOALS				
TIME LEFT	DISTANCE	FINAL SCORE	OPP	DATE
3:12 4th	53	34-31	HOU	12/01/2013
1:56, OT	31	34-31	DEN	11/24/2013
0:05, 4th	35	23-21	BUF	09/08/2013
1:56, OT	35	23-20	BAL	10/17/2010
1:10, 4th	31	24-21	SD	01/14/2007*
*Postseason				

GOSTKOWSKI IS FOURTH IN NFL HISTORY FOR MOST CONSECUTIVE EXTRA POINTS

Stephen Gostkowski is fourth in the NFL for most consecutive extra points in NFL history. Most Consecutive (Kicking) Points After Touchdown

- Matt Stover, Baltimore, 1996-2008; Indianapolis, 2009 422
- 371 Jason Elam, Denver, 1993-2002
- 371 Jeff Wilkins, St. Louis, 1999-2007
- Stephen Gostkowski, New England, 2006-present 366

Jay Feely, Atlanta, 2002-04; N.Y. Giants, 2005-06; Miami, 2007; N.Y. Jets, 359 2008-09; Arizona, 2010-2013



PATRIOTS REFERENCE NOTES

PATRIOTS HAVE THE MOST RUSHING TOUCHDOWNS IN THE NFL SINCE 2003

Since 2003, the Patriots are one of only two teams [San Diego Chargers] to average more than one rushing touchdown per game, with 200 scores in 179 games. The ground game kept up its torrid pace in 2013, finishing first in the AFC with 19 rushing touchdowns in 16 games.

RUSHING TOUCHDOWNS SINCE 2003

(REGULAR SEASON)	
New England	200
San Diego	191
Kansas City	177
Minnesota	175
Philadelphia	168
N.Y. Giants	168
Carolina	167

ANNUAL ACHIEVEMENT

The Patriots won more than half of their games for the 13th straight year in 2013. They are the first team to win more than half of their games in 13 straight seasons since free agency began in 1993. The Patriots are the third team to win more than half of their games in 13 straight seasons since the 1970 AFL-NFL merger, joining the 49ers (16 straight from 1983-1998) and the Cowboys (16 straight from 1970-1985). MOST CONSECUTIVE WINNING SEASONS (since 1970 merger)

NG SEASUNS	SINC
16	
16	
13	
11	
	16 13

MOST CONSECUTIVE WINNING SEASONS ALL-TIME

Dallas (1966-85)	20
San Francisco (1983-98)	16
Oakland (1965-80)	16
Chicago (1930-44)	15
Green Bay (1934-47)	14
New England (2001-13)	13
Cleveland (1957-69)	13

PATRIOTS HAVE THE MOST 9+ WIN SEASONS SINCE 2001

The Patriots are the only team in the NFL to have recorded nine or more wins in each of the last 13 seasons.

MOST SEASONS OF 9+ WINS SINCE 2001

New England	13	
Indianapolis	11	
Baltimore	9	
Green Bay	9	
Pittsburgh	9	
Philadelphia	9	

PATRIOTS WIN 10 FOR THE 11th STRAIGHT YEAR

New England has reached at least 10 regular-season wins for 11 consecutive seasons, joining San Francisco (16) as the only teams to accomplish the feat.

Team	Years	Consecutive Seasons with 10+ Wins
San Francisco	1983-1998	16
New England	2003-prese	nt 11 <mark>3,553,633,633,633,633,633,633,633,633,63</mark>
Indianapolis	2002-2010	838333009833333833

PATRIOTS FORCE TURNOVERS

The Patriots lead the NFL with a +163 turnover margin since the 1994 season. The Patriots finished first in the NFL with a +25 turnover margin in 2012.

	NFL TURNOVER MARGIN SINCE 199		
Rank	Team	Turnover Margin	
1.	New England	+163	
2.	Kansas City	+91	
З.	Green Bay	+76	

WHAT'S THE POINT?

During the past 14 seasons, the Patriots defense has always ranked higher in fewest points allowed than in yards allowed except for 2007 when both ranked fourth. The Patriots finished 10th in the NFL with 22.1 points allowed per game in 2013.

	Avg. Points Allowed	Avg. Yds Allowed
<mark>2013</mark>	21.1 (10)	373.1. (26)
2012	20.7 (9t)	373.3 (25)
2011	21.4 (15)	411.1 (31)
2010	19.6 (8)	365.5 (25)
2009	17.8 (5)	320.2 (11)
2008	19.3 (8)	309.0 (10)
2007	17.1 (4)	288.3 (4)
2006	14.8 (2)	294.4 (6)
2005	21.1 (17)	330.2 (26)
2004	16.3 (2t)	310.6 (9)
2003	14.9 (1)	291.6 (7)
2002	21.6 (17)	336.1 (23)
2001	17.0 (6)	334.5 (24)
2000	21.1 (17)	334.6 (20)

NFL'S BEST ROAD WARRIORS

Since the start of the 2000 season, the Patriots have the best regular-season road record at 74-40 [.649].

TEAM	RECORD	PCT.
New England	74-40	.649
Philadelphia	71-41-1	.633
Indianapolis	69-45	.605
Pittsburgh	65-49	.570

DIVISIONAL DOMINANCE I

The Patriots have the highest winning percentage in division games from November until the end of the season since 2002

Team	W	L	Т	Pct.	
New England	32	8	0	<mark>.800</mark>	
Indianapolis	33	10	0	.767	
San Diego	31	11	0	.738	
Pittsburgh	33	14	0	.702	
Green Bay	32	14	1	.691	



PATRIOTS REFERENCE NOTES

DIVISIONAL DOMINANCE II

The New England Patriots own a 63-18 (.778) record in regular season AFC East games since the beginning of the 2001 season, compiling the best intra-division record of any team in the NFL.

	NFL'S	TOP D	IVISIONA	L RECC	RDS SINCE	2001	
<u>Team</u>		W	L	Т	Pct.		
New England Patr	iots	63	18	0	.778		
Indianapolis Colts		58	23	0	.716		
Green Bay Packers	6	56	24	1	.698		
Pittsburgh Steelers	5	58	26	0	.690		
	AFC EAST DIVISIONAL RECORDS SINCE 2001						
Team	W	L	Т	Pct.	Div. Titles	Years	
New England	63	18	0	.778	11	2001, 03-07, 09-13	
New York Jets	39	41	0	.488	1	2002	
Miami	34	48	0	.415	1	2008	

NOTES: The Indianapolis Colts were members of the AFC East in 2001 and compiled a 3-5 divisional record that season. In 2002, the Patriots and Jets both finished with a 9-7 overall record and a 4-2 divsional record, but the Jets claimed the division title by virtue of having a better record against common opponents. In 2008, the Patriots and Dolphins both finished with an 11-5 overall record and a 4-2 divvisional record, but Miami qualified for the playoffs due to a better conference record (8-4 to 7-5).

STRONG IN THE SECOND HALF

Since 2001, the Patriots have done a remarkable job of finishing the season strong, compiling an NFL-best 80-20 $\left(.800\right)$ record in games on or after Thanksgiving.

PATRIOTS BEFORE AND AFTER THANKSGIVING SINCE 2001

<u></u>			2001	
Season	Pre-Thanksgiving	Post-Thanksgiving	Overall	
2001	5-5 (.500)	9-0 (1.000)	14-5*	
2002	6-5 (.545)	3-2 (.600)^	9-7	
2003	9-2 (818)	8-0 (1.000)	17-2*	
2004	9-1 (.900)	8-1 (.889)	17-2*	
2005	6-4 (.600)	5-3 (.625)	11-7*	
2006	7-3 (.700)	7-2 (.777)	14-5*	
2007	10-0 (1.000)	8-1 (.889)	18-1*	
2008	7-4 (.636)	4-1 (.800)	11-5	
2009	7-3 (.700)	3-4 (.429)	10-7*	
2010	8-2 (.800)	6-1 [.857]^	14-3*	
2011	7-3 (.700)	8-1 (.889)	15-4*	
2012	7-3 (.700)	6-2 (.750)^	13-5*	
2013	8-3 (.727)	5-2 (.833)	13-5*	
Totals	96-38 (.716)	80-20 (.800)	176-58	
*-Includes playoffs ^Includes games played on Thanksgiving				

^t-Includes playoffs ^Includes games played on Thanksgiving BEST RECORDS IN GAMES PLAYED ON OR AFTER THANKSGIVING SINCE 2001 (Includes regular-season and playoff games)

	lungianon	roguiui	0000011	and playe
Team	W	L	Т	Pct.
New England	80	20	0	.800
Pittsburgh	63	30	0	.677
San Diego	53	31	0	.631
Philadelphia	57	35	0	.619
Green Bay	57	35	0	.619

NFL'S BEST AT HOME

Since their state-of-the-art facility opened at the beginning of the 2002 season, the Patriots ownthe NFL's bestrecord at home overall. The Patriots own an overall record of 82-15 (.845) at Gillette Stadium in regular season games and a 93-18 (.838) record including playoffs. BEST HOME RECORDS SINCE 2002

BEST HOME RECORDS SINCE 200									
(including playoffs)									
W	L	Т	Pct.						
93	18	0	.838						
79	28	0	.738						
76	26	0	.745						
75	29	1	.719						
75	31	0	.708						
70	34	1	.671						
68	36	0	.654						
66	36	0	.647						
64	38	0	.627						
	W 93 79 76 75 75 70 68 68 66	(includi W L 93 18 79 28 76 26 75 29 75 31 70 34 68 36 66 36	Kincluding playoffs W L T 93 18 0 79 28 0 76 26 0 75 29 1 75 31 0 70 34 1 68 36 0 66 36 0						

PATRIOTS ARE SHARP AT GILLETTE

The Patriots concluded a 20-game home winning streak with a 24-20 loss to the New York Giants on Nov. 6, 2011. It was the longest home win streak in team history. The Patriots own an overall record of 82-15 [.845] at Gillette Stadium in regular season games. Teams with the highest winning percentage at a stadium since 1970 (minimum 25 games):

Teams with the hig	phest winning percentage at	t a stadium since	e 1970 (minimum 25 games
Team	Stadium	W-L-T	WIN PCT.
New England	Gillette Stadium	82-15-0	.845
Miami	Orange Bowl	101-22-1	.819
Minnesota	Metropolitan Stadium	64-23-1	.733
Pittsburgh	Heinz Field	76-28-1	.729
LA Rams	Memorial Coliseum	53-20-2	.726
LONGEST HO	OME WINNING STREAK /	PATRIOTS HIS	STORY (REG. SEASON)
Streak	First Win	Last Win	
20	Dec. 12, 2008	Oct. 16, 20)11
18	Dec. 29, 2002	Sept. 8, 20	05
12	Nov. 26, 2006	Sept. 7, 20	08
10	Sept. 18, 1976	Oct. 30, 19	177



PATRIOTS REFERENCE NOTES

TOP 10 OFFENSE IN 2013

The Patriots offense finished seventh in the NFL with 384.5 yards per game in 2013. The Patriots offense has finished in the top 10 for seven straight seasons. Since the 1970 merger, the Patriots offense has finished in the top 10 a total of 17 times, including eight times under Bill Belichick.

Year	Rank
2013	7 (384.5)
2012	1 (427.9)
2011	2 (428.0)
2010	8 (363.8)
2009	3 (397.3)
2008	5 (365.4)
2007	1 (411.3)

TOP OFFENSE

The Patriots have finished in the top-10 in offense for seven straight seasons (2007-13), second only to the eight straight by New Orleans (2006-13). The last team to finish in the top-10 for nine straight seasons was Indianapolis (1999-2007).

The NFL record for the most seasons finishing in the top-10 in offense since the merger in 1970 is the San Francisco 49ers with 15 (1982-96).

PATRIOTS NEAR THE TOP WITH 28 WINNING SEASONS SINCE THE NFL MERGER

The Patriots have 28 winning seasons since the 1970 merger. MOST WINNING SEASONS SINCE THE 1970 MERGER

1. Pittsburgh	31
2. Dallas	29
3. Miami	29
4. New England	28
5. Minnesota	27
6. Denver	26
San Francisco	26

PATRIOTS REACH 6,000 TOTAL YARDS FOR FIFTH TIME IN TEAM HISTORY IN 2013

The Patriots finished seventh in the NFL with 6,152 total yards in 2013. It is the fifth time in team history and third straight season that the Patriots reached 6,000 yards in a season.

Patriots Most Total Net Yards/Season

6,848 in 2011 6,846 in 2012 6,580 in 2007 6,357 in 2009 6,152 in 2013

PATRIOTS COMPLETE BIGGEST COMEBACK IN TEAM HISTORY

The Patriots came back from a 24-point deficit to defeat the Broncos 34-31 in overtime in a Sunday Night Football matchup on Nov. 24, 2013, marking the largest comeback win in team history. The Patriots trailed the Broncos 24-0 at halftime. New England's previous best comeback win was from 23 points down on Sept. 16, 1984, when the Patriots came back from a 23-0 deficit to win 38-23 vs. Seattle on Sept. 16, 1984. The Patriots came back from 22 points down to win at the New York Giants, 23-22, on Dec, 21, 1996. The Patriots have come from 21 points down to win four times, most recently on Jan. 1, 2012 against Buffalo.







PATRIOTS CLINCH PLAYOFF SPOT FOR 15th TIME IN KRAFT'S 20 YEARS OF OWNERSHIP

New England has qualified for the playoffs 21 times in its 54-year history. The Patriots have earned 15 of those playoff berths in the 20 seasons since Robert Kraft purchased the team in 1994. New England has won 13 AFC East crowns under Kraft's leadership. The franchise has 16 division crowns overall (15 AFC East crowns) and has qualified as a Wild Card team on four occasions (1998, 1994, 1985 and 1976). The Patriots also qualified for the playoffs in 1982 as part of a 16-team tournament following a players' strike.



PATRIOTS PLAYOFF TRENDS

(since the 1970 merger) Patriots Playoff Trends (Since NFL Merger in 1970)

All Time (24-17)

ANNUAL ACHIEVEMENTS

PLAYOFFS

MOST 9-WIN SEASONS SINCE 2001

The Patriots are the only team in the NFL to have recorded nine or more wins in each of the last 13 seasons.

MOST SEASONS OF 9+ WINS SINCE 2001

New England	d.														2	13
Indianapolis															. '	11
Baltimore																9
Green Bay .																
Philadelphia																
Pittsburgh .		·	·			·		·	·	·					·	9

PATRIOTS WIN 10+ FOR THE 11th STRAIGHT YEAR

New England reached at least 10 regular-season wins for the 11th consecutive season in 2013. San Francisco (16) is the only other team to accomplish the feat. MOST SEASONS OF 10+ WINS SINCE 2001

Team	Years	Consecut	ive Seasons Wi	<u>th 10+ Wins</u>						
San Francisco	1983-19	998	16							
New England	2003-1	3	11							

PATRIOTS NEAR THE TOP WITH 28 WINNING

SEASONS SINCE THE NFL MERGER

The Patriots have 28 winning seasons since the 1970 merger.

IVIUSI	WINNING SEASONS	THE 1970 WERGE
1. Pittsburgh		31
2. Dallas		29
Miami		29
4. New England		28
5. Minnesota		27
6. Denver		26
San Francisco		26

PATRIOTS EARN NUMBER TWO SEED IN AFC

PLAYOFF FIELD IN 2013

With the New England Patriots' 34-20 victory over Buffalo (12/29/13) in the 2013 season finale, the Patriots earned the number two seed in the AFC playoff field. The Patriots have advanced to the Super Bowl in four of the six seasons (1978, <u>1996</u>, <u>2001</u>, <u>2004</u>, <u>2011</u> and 2013) that they have earned the two seed, winning in two (2001 and 2004) of those three appearances.

PATRIOTS SET NFL MARK FOR MOST FIRST-ROUND BYES; BECOME FIRST AFC TEAM TO EARN FOUR STRAIGHT

The Patriots earned a first-round bye in the 2013 NFL playoffs and lead the NFL with nine first-round byes since the current NFL playoff format was instituted in 1990. The Patriots earned a first-round bye for the fourth consecutive season, becoming the third NFL team to record four straight byes and the first AFC team to do so, joining Dallas and San Francisco, who did so from 1992 through 1995.

MOST SEASONS EARNING A BYE SINCE 12-TEAM

PLAYOFF FORMAT IN 1990				
New England		.9		
Pittsburgh		.8		
San Francisco		.8		
Denver		.6		

PATRIOTS EARNED ANOTHER FIRST-ROUND BYE

The Patriots secured a first round playoff bye for the eighth time since 2001—a quantity unmatched by any team in the NFL in the last 13 years. During that time, the Chicago Bears and Pittsburgh Steelers have locked up a bye four times and the Indianapolis Colts and Philadelphia Eagles have earned a first-round pass three times.

MOST	S	E	A	S	0	N	S	E	/	١F	R	VI	Ν	10	3	A	В	Y	Έ	5	51	N	С	Е	2001
New England																									.8 3 3 3
Chicago																									
Pittsburgh																									
Atlanta																									
Indianapolis .																									
Philadelphia .		R	÷	3	9	2	ł	ż	1	2	÷	ł,	3		ł	ł	5	1	ŕ	÷	i.	ć	Y	÷	3





PATRIOTS Network

The Patriots Football Network (PFN) is the full portfolio of media offerings from the three-time Super Bowl Champion New England Patriots. PFN provides Patriots content produced both in-house and with media partners spanning print, television, radio and the Internet.

PATRIOTS ALL ACCESS

The Emmy-Award winning "Patriots All Access" airs weekly throughout the season on WBZ, Channel 4 in Boston and regional affiliates. Patriots All Access features exclusive, behind-the-scenes access and in-depth weekly features on Patriots players and personnel. Hosted by WBZ's Steve Burton, the show features weekly sit-downs with Coach Bill Belichick, including the popular "Belestrator" segment where the coach breaks down upcoming opponents.

Patriots All-Acces airs Fridays from 7:00 - 8:00 p.m. on WBZ-TV and Sunday from 9:00 a.m. - 10:00 a.m. on TV 38 - Boston, MA; WWLP in Springfield, MA; WCAX in Burlington, VT; WVII in Bangor, ME; WMTW in Portland, ME; WCTX in Hartford, CT and WPRI in Providence, RI. Check your local listings for airtime.



TOTALLY PATRIOTS



Totally Patriots is a unique, one of a kind Patriots show aimed for the next generation of Patriots fans. This weekly, youth oriented football show allows school aged fans unprecedented access to their favorite players, enabling them to ask questions in a relaxed, informal setting. It airs on TV-38 on Saturday at morning 10 a.m.

PATRIOTS TODAY AND PATRIOTS THIS WEEK

PATRIOTS TODAY: Available daily at Patriots.com.

PATRIOTS THIS WEEK: Saturdays 10:30 p.m. on Comcast Sports Net.

Patriots Today gives fans a daily, in-depth look at the club that is unmatched by any other outlet. Hosted by Jackie Brittain with daily reports from Brian Lowe and twice-weekly analysis from PFW's Paul Perillo. Patriots Today produces multiple segments each day during the season, with upwards of 45 minutes of up-to-the minute Patriots news, information and analysis throughout the day. Patriots Today is the only place fans can watch complete broadcasts of full-length press conferences on a daily basis, plus daily locker room uncut segments. Every Saturday at 10:30 p.m. on Comcast Sports Net, Scott Zolak will bring you Patriots This Week, providing a thorough recap of each week's developments.

PATRIOTS.COM

NEWS

Patriots.com features daily updates and exclusive content from the writers of Patriots Football Weekly, offering everything from breaking news to player features and the popular "Ask PFW" postings.

VIDEO

The first professional sports team website to offer streaming video provides Patriots fans with a variety of exclusive video content. Visitors can choose their channel and watch exclusive video from news to cheerleaders. Patriots.com also features video of every Patriots press conference, including postgame press conferences and Coach Belichick's weekday media updates.

AUDIO

Patriots Web Radio programming is available exclusively on Patriots.com beginning at noon each day, Monday through Friday. Kicking off the programming lineup is PFW In Progress, a daily online program that features candid commentary from the writers of Patriots Football Weekly. Following PFW In Progress is Patriots Playbook, hosted by John Rooke, featuring items from around the NFL. Fantasy Football Champs and Football Nation round out the Patriots.com radio lineup. Patriots.com also offers streaming audio of every Patriots press conference, as well as archives of Patriots.com Radio shows and exclusive podcasts.

WEEI

WEEI Sports Radio broadcasts Patriots Monday each week, offering fans unique insight and analysis from Coach Belichick and Tom Brady in addition to other Patriots players. WEEI will broadcast Patriots Monday live from Gillette Stadium each Monday, kicking off with Dennis & Callahan at 6:00 a.m.

PATRIOTS FRIDAY ON WAAF

WAAF broadcasts Patriots Friday each week, offering fans a look ahead at the weekend's game, match ups and rivalries. Various Patriots players will be featured on air. WAAF will broadcast Patriots Fridays each week throughout the season with Greg Hill from the Hill-Man Morning Radio Show.

98.5 THE SPORTS HUB PATRIOTS RADIO NETWORK

WFNQ.

WPKQ W/SΔK

WPUT....Brewster

A new era in Patriots Radio history began in 2009, with the move of the game broadcasts to 98.5 FM, Boston's Sports Hub. The transition to Boston's new all-sports radio station insures that Patriots fans will continue to hear every kick, block and tackle in stereo, and without static, in crystal-clear FM quality. Fans all over New England will be able to listen in to any of 37 stations on the Safety Insurance 98.5 The Sports Hub Patriots Radio Network, starting with Patriots Preview three hours before kickoff, and capped off with Patriots Postgame for three hours after the final gun



North Conway103.7 FM

New Hampshire

Nashua

Hampton

Postgame for three hours a	itter the final g
FLAGSHIP STAT	ION
WBZ-FMBoston	98.5 FM
Massachuset	ts
WBZ-FMBoston	98.5 FM
WAQYSpringfield	102.1 FM
WBEC Pittsfield	1420 AM
WPKZFitchburg	1280 AM
WNAWNorth Adams	1230 AM
WBSM New Bedford	1420 AM
WPVQGreenfield	95.3 FM
WSARFall River	1480 AM
WWFX Worcester	100.1 FM
WXTK Hyannis	95.1 FM
WMRC Milford	1490 AM
Maina	

WBLMPortland	102.9 FM
WEBB Augusta	98.5 FM
WEZQBangor	92.9 FM
WEGP Presque Isle	1390 AM

Connecticut

WTICHartford	1080 AM
WINYPutnam	1350 AM
WMOS New London	102.3 FM
WGCHGreenwich	1490 AM
WINEBrookfield	940 AM



106.3 FM

102.1 FM

1510 AM

WSHKPortsmouth/	
FM	
WNNHConcord WLNHLaconia	99.1 FM 98.3 FM 1490 AM
WEMJLaconia	1490 AM
WINQKeene	98.7 FM
WXXK Lebanon	100.5 FM
Vermont	
WCPVBurlington	101.3 FM
WDVTRutland	94.5 FM
WIKE Newport	1490 AM
WKVT Brattleboro	92.7 FM
WRFKBarre/Mont	peller IU7. I
WSTJSt. Johnsbury	y 1340 AM
Rhode Islan	d
WPROProvidence	630 AM
WEANProvidence	99.7 FM
New York	3333333
WUSP Utica	95.5 FM
WUSPUtica	1550 AM
WRCKUtica	1480 AM





QB TOM BRADY

Brady has been prolific in the month of September, posting a career record of 30-13 and career passer rating of 95.4 ... He has thrown for at least one passing touchdown in his last 19 September games and has thrown 78 touchdown passes against just 31 interceptions in his career in September.

BEST WINNING PERCENTAGES OF ACTIVE NFL QUARTERBACKS										
Rank	Player	W-L	Pct.							
1	Tom Brady	150-44	.773							
2	Russell Wilson	26-9	.743							
3	Peyton Manning	169-74	.695							
4	Colin Kaepernick	18-8	.692							
5	Ben Roethlisberger	97-48	.669							

OL NATE SOLDER



Solder started the first three games of the season at left tackle ... Started 15 regular season games and two playoff games at left tackle for New England in 2013 ... Also started all 16 regular season games and both playoff contests at left tackle in 2012 ... Played a team-high 1,234 offensive snaps in 2012 for the NFL's No. 1 ranked offense.

OL MARCUS CANNON

Cannon started at left guard in the first three games - the eighth, ninth and tenth starts of his career ... The versatile lineman has played in 33 games over the past three seasons.

OL DAN CONNOLLY

Connolly has been one of the most versatile Patriots over the past six seasons, having started at center and both guard positions ... He got the start at center in the first three games of the season... Started all 16 regular season games and both playoff contests at right guard in 2013.

OL SEBASTIAN VOLLMER

Vollmer constitutes the right side of New England's 6-8 tackle bookends (along with LT Nate Solder) ... Started the first eight games of the 2013 season at right tackle before suffering a season-ending leg injury ... Returned to start at right tackle in the first three games of the 2014 season

TE TIM WRIGHT

Wright played in his first game as a Patriot Week 1 at Miami, catching three passes for 15 yards ... He played in all 16 games for Tampa Bay as a rookie in 2013, recording 54 receptions for 571 yards and five touchdowns. He was traded to New England along with a 2015 fourth-round draft pick in exchange for G Logan Mankins.

RB SHANE VEREEN

Vereen rushed seven times for a team-high 36 yards and one touchdown in the season opener at Miami, followed up with 40 yards on six carries at Minnesota (9/14) and then had 37 yards on 11 touches in the win vs. Oakland (9/21) ... He missed most of the first half of the 2013 season after suffering a wrist injury in the season-opener, but still managed to produce 635 yards from scrimmage and four touchdowns on 91 touches.

TE ROB GRONKOWSKI



Gronkowski has been a tough matchup for defenses, especially in September, when he has posted 52 catches for 615 yards and 12 touchdowns in 13 career games ... He has caught a touchdown pass in 10 of those 13 September games ... Gronkowski played in the first three games of the season after recovering from a knee injury suffered last season and posted 116 receiving yards and two touchdowns.

RB STEVAN RIDLEY

Ridley posted his sixth career 100-yard game at Minnesota (9/14) ... Appeared in 14 regular season games in 2013 and led the Patriots with 178 carries for 773 yards and seven touchdowns ... In 2012, became just the fifth Patriot to rush for over 1,200 yards in a season and tied for fifth all time with 12 rushing touchdowns.

	PATRIOTSA	LT-IIIVIE OI	VGLE-SEASI		J TARDO	
Rank	Player	Year	Att	Yds	Avg	TD
1	Corey Dillon	2004	345	1,635	4.7	12
2	Curtis Martin	1995	368	1,487	4.0	14
3	Jim Nance	1966	299	1,458	4.9	11
4	Stevan Ridley	2012	290	1,263	4.4	12

WR KENBRELL THOMPKINS

Thompkins got the start in Week 1 at Miami, catching five passes for 37 yards ... Has six receptions for 53 yards on the season ... As a rookie in 2013, he recorded 32 receptions for 466 yards and four touchdowns.

WR DANNY AMENDOLA

Amendola caught at least one pass in 48 straight regular season games, from Nov. 22, 2009 vs. Arizona until Sept. 14, 2014 at Minnesota ... Played in 12 regular season games with six starts in 2013, posting 54 catches for 633 yards and two touchdowns.

WR JULIAN EDELMAN

Edelman led all receivers with a game-high 95 receiving yards on six catches in Week 1 at Miami, including a long reception of 44 yards ... Followed up with 81 yards and a touchdown in the win at Minnesota (9/14)...Led team with 10 catches for 84 yards vs. Oakland (9/21) ... Played in all 16 regular season games with 11 starts in 2013 and led the team with career highs in receptions (105), receiving yards (1,056) and receiving touchdowns (6).





DE ROB NINKOVICH

Ninkovich started the first three games of the season, posting 10 tackles and one sack ... He is coming off a 2013 season in which he was named a captain for the first time and was named to the USA Today All-Joe Team after starting all 16 regular season games and registering a career-high 93 tackles, eight sacks, two forced fumbles and two fumble recoveries.

DT VINCE WILFORK

Wilfork was named a defensive co-captain for the seventh straight season in 2014, and he started up front in Week 1 at Miami, posting two tackles ... Sealed the win vs. Oakland (9/21) by intercepting a deflected Derek Carr pass on the Patriots 12-yard line with less than a minute to play ... He started the first four games of the 2013 regular season before suffering a serious Achilles injury.

17.5

18.0

189

20.3

204

FEWEST POINTS ALLOWED SINCE 2004 Rank Team Pts/G

Rank	Team
1	Pittsburgh Steelers

- 2 Baltimore Ravens
- 3 New England Patriots4 Chicago Bears
- 4 Chicago Bears5 Seattle Seahawks



DT JOE VELLANO

Vellano got the start at defensive tackle next to Wllfork in Week 1 at Miami, finishing the game with one tackle ... Posted three tackles in the win vs. Oakland (9/21) ... He played in all 16 games last season after making the team as an undrafted rookie free agent.

DE CHANDLER JONES



Jones earned AFC Defensive Player of the Week honors after recording his fifth career two-sack game and blocking a field goal that he returned 58 yards for a touchdown in the win at Minnesota (9/14) ... The block, which is the second of Jones' career, came in the second quarter on a 48-yard attempt and is the fifth blocked field goal returned for a touchdown in Patriots history ... Became the first Patriots player with five-plus sacks in each of his first two seasons since Chris Slade in 1993 (9) and 1994 (9½).

LB DONT'A HIGHTOWER

Hightower started at linebacker in the first three games and posted his first career two-sack game at Minnesota (9/14) ... He stepped up in 2013 in the absence of defensive captain Jerod Mayo, taking over play-calling duties once Mayo went down for the season ... Played in all 16 regular season games with 14 starts and led the team with 137 tackles, one sack and three passes defensed.

LB JAMIE COLLINS

Collins started at linebacker in Week 1 at Miami and finished second on the team with eight tackles (all solo), one pass defensed and a forced fumble ... The 2013 second-round pick contributed immediately, playing in all 16 regular season games with eight starts and registering 38 tackles, four passes defensed, one fumble recovery on special teams and 11 special teams tackles.

LB JEROD MAYO

Mayo leads the Patriots with 29 tackles through three games ... He also recovered a fumble and recorded one sack for nine yards ... He has been dominant in September, totaling 171 tackles, two sacks, one interception, one fumble recovery and two passes defensed in just 20 games .. He has posted at least five tackles in all but one of those contests.



CB DARRELLE REVIS

Revis recorded his first interception as a Patriot in the win at Minnesota (9/14), picking off Matt Cassel in the second quarter, and also limiting Greg Jennings to just one catch for four yards ... Made his Patriots debut Week 1 at Miami, recording two passes defensed and also recovering a fumble ... Revis earned his fifth Pro Bowl nod in 2013 after starting all 16 regular season games and posting 50 tackles, one sack, two interceptions, two forced fumbles, one fumble recovery and led the Buccaneers with 11 passes defensed.

Since entering the NFL in 2007, Revis has 21 interceptions and leads the league with 112 passes defensed.

	PASSES DEFENSED SINC	E 2007
Rank	Player	PD
1	Darrelle Revis	112
2	Tramon WIlliams	106
3	DeAngelo Hall	105
4t	Asante Samuel	103
4t	D. Rodgers-Cromartie	103
6	Jonathan Joseph	97

CB ALFONZO DENNARD

Dennard started at right cornerback in Week 1 at Miami and recorded his second career interception ... Since coming into the league as a late-round pick in 2012, Dennard has emerged as a key contributor to the Patriots' secondary ... He played in 13 regular season games in 2013 and registered 42 tackles, one interception and eight passes defensed.

S PATRICK CHUNG

Chung started at safety opposite Devin McCourty in the first three games of the season ... He posted 13 tackles and also returned two kickoffs for 50 yards.

DEVIN MCCOURTY



McCourty returned a first-quarter interception 60 yards to the 1-yard line to set up a Patriots touchdown in the win at Minnesota (9/14) ... Started at safety in Week 1 at Miami, posting seven tackles ... The 2010 first-round pick has been named a defensive captain for three consecutive seasons after being selected to the Pro Bowl his rookie year ... Earned AP All-Pro second-team honors for the second time in 2013 after starting 15 regular season games and registering 75 tackles, one interception, nine passes defensed, two forced fumbles and one fumble recovery.

Second Winningest pro sports team since 1994



Since the 1994 season, the Patriots have won 67.8 percent of their regular season games (219-104), compiling the second-highest winning percentage in major American professional sports over that period. Since 1994, there have been 143 franchises that have fielded teams in the five major American sports leagues (NFL, MLB, NBA, NHL and MLS).

HIGHEST WINNING PERCENTAGE IN MAJOR AMERICAN PROFESSIONAL SPORTS, 1994-PRESENT

(Regular Season – Includes National Football League, Major League Baseball, National Basketball Association, National Hockey League and Major League Soccer) Records updated through games of September 22, 2014

Rk	Team	Lg	w	L	T/OTL	Pct.
1	San Antonio Spurs	NBA	1091	500	0	0.686
2	New England Patriots	NFL	219	104	0	0.678
3	Detroit Red Wings	NHL	879	403	208	0.660
4	Green Bay Packers	NFL	205	117	1	0.636
5	Los Angeles Lakers	NBA	1006	586	0	0.632
6	Pittsburgh Steelers	NFL	202	120	1	0.627
7	New Jersey Devils	NHL	802	486	202	0.606
8	Indianapolis Colts	NFL	195	128	0	0.604
9	Seattle Sounders FC	MLS	91	52	47	0.603
10	Denver Broncos	NFL	193	130	0	0.598
11	New York Yankees	MLB	1967	1358	0	0.592
12	Dallas Stars	NHL	772	511	207	0.588
13	Utah Jazz	NBA	935	657	0	0.587
14	Philadelphia Flyers	NHL	754	500	223	0.586
15	Colorado Avalanche/Quebec Nordiques	NHL	775	522	193	0.585
16	Phoenix Suns	NBA	914	678	0	0.574
17	Dallas Mavericks	NBA	913	679	0	0.573
17	Miami Heat	NBA	912	680	0	0.573
19	Atlanta Braves	MLB	1902	1426	0	0.572
20	Oklahoma City/Seattle Thunder	NBA	907	685	0	0.570
20	Los Angeles Galaxy	MLS	279	197	113	0.570
22	St. Louis Blues	NHL	732	541	216	0.564
22	San Jose Sharks	NHL	736	546	208	0.564
24	Boston Bruins	NHL	725	536	229	0.563
25	Pittsburgh Penguins	NHL	745	565	179	0.560
26	Indiana Pacers	NBA	890	701	0	0.559
27	Philadelphia Eagles	NFL	179	142	1	0.557
28	Vancouver Canucks	NHL	720	554	216	0.556
29	Houston Rockets	NBA	882	710	0	0.554
30	Baltimore Ravens	NFL	160	130	1	0.552
31	Ottawa Senators	NHL	717	568	205	0.550
32	Boston Red Sox	MLB	1822	1508	0	0.547
33	San Francisco 49ers	NFL	176	146	1	0.546
34	Washington Capitals	NHL	707	577	205	0.544
35	Houston Dynamo	MLS	110	86	86	0.543
36	Chicago Fire	MLS	221	177	127	0.542
37	St. Louis Cardinals	MLB	1796	1532	0	0.540
38	Buffalo Sabres	NHL	702	585	203	0.539
39	Nashville Predators	NHL	557	469	160	0.537
39	Portland TrailBlazers	NBA	855	737	0	0.537
41	Anaheim Ducks	NHL	689	591	210	0.533
41	Montreal Canadiens	NHL	689	592	209	0.533
41	Dallas Cowboys	NFL	172	151	0	0.533
44	Chicago Blackhawks	NHL	676	581	224	0.532
44	Minnesota Wild	NHL	474	408	150	0.532
44	Toronto Maple Leafs	NHL	691	408 601	198	0.532
40	Los Angeles Dodgers	MLB	1765	1565	0	0.530
40	Los Angeles/Anaheim/CA Angels	MLB	1763	1565	0	0.530
40 49	Orlando Magic	NBA	841	751	0	0.529
49	Minnesota Vikings	NFL	170	152	1	0.528
49	New York Rangers	NHL	691	608	191	0.528
47	NOW TOR Rangers		071	000	171	0.520

NOTES: This analysis uses NFL rules when calculating winning percentage, counting ties as a half-win and a half-loss. For NHL teams, overtime losses (OTL) and ties from 2001-2004 (the NHL abolished ties in 2005-2006 and instituted a shootout system) are counted as ties when calculating winning percentage.

HIGHEST WINNING PERCENTAGE AMONG BOSTON-AREA MAJOR PROFESSIONAL SPORTS TEAMS, 1994-PRESENT

(Rankings listed below are each team's overall ranking among the 143 major American pro sports teams) Records updated through games of September 22, 2014

Rank	Team	Lg.	w	L	T/OTL	Pct.
2	New England Patriots	NFL	219	104	0	0.678
24	Boston Bruins	NHL	725	536	229	0.563
32	Boston Red Sox	MLB	1822	1508	0	0.547
87	Boston Celtics	NBA	779	812	0	0.490
106	New England Revolution	MLS	221	255	114	0.471



2014 OFFENSIVE STATISTICS

WON 2, LOST 1		
09/07 L 20-33	at Miami	70,630
09/14 W 30- 7	at Minnesota	52,350
09/21 W 16- 9	Oakland	68 , 756
09/29	at Kansas Cit	У
10/05	Cincinnati	
10/12	at Buffalo	
10/16	New York Jets	
10/26	Chicago	
11/02	Denver	
11/16	at Indianapol	is
11/23	Detroit	
11/30	at Green Bay	
12/07	at San Diego	
12/14	Miami	
12/21	at New York J	ets
12/28	Buffalo	
	N.E.	Opp.
TOTAL FIRST DOWN		56
Rushing	17	17
Passing	35	28
Penalty	5	11
3rd Down: Made		16/37
3rd Down Pct.	38.	
4th Down: Made		0/1
4th Down Pct.	33.	
POSSESSION AVG.	30:54	29:06
TOTAL NET YARDS	904	818
Avg. Per Game	301.	
Total Plays	210	188
Avg. Per Play	4.	
NET YARDS RUSHIN	G 315	312
Arres Dave Come	105	0 104 0
Avg. Per Game	105.	
Total Rushes	89	79
Total Rushes NET YARDS PASSIN	89 G 589	79 506
Total Rushes NET YARDS PASSIN Avg. Per Game	89 G 589 196.	79 506 3 168.7
Total Rushes NET YARDS PASSIN Avg. Per Game Sacked/Yards L	89 G 589 196. ost 7/43	79 506 3 168.7 7/48
Total Rushes NET YARDS PASSIN Avg. Per Game Sacked/Yards L Gross Yards	89 G 589 196. ost 7/43 632	79 506 3 168.7 7/48 554
Total Rushes NET YARDS PASSIN Avg. Per Game Sacked/Yards L Gross Yards Att./Completio	89 G 589 196. ost 7/43 632 ns 114/67	79 506 3 168.7 7/48 554 102/58
Total Rushes NET YARDS PASSIN Avg. Per Game Sacked/Yards L Gross Yards Att./Completio Completion Pct	89 G 589 196. ost 7/43 632 ns 114/67 . 58.	79 506 3 168.7 7/48 554 102/58 8 56.9
Total Rushes NET YARDS PASSIN Avg. Per Game Sacked/Yards L Gross Yards Att./Completio Completion Pct Had Intercepte	89 G 589 196. ost 7/43 632 ns 114/67 . 58. d 0	79 506 3 168.7 7/48 554 102/58 8 56.9 6
Total Rushes NET YARDS PASSIN Avg. Per Game Sacked/Yards L Gross Yards Att./Completio Completion Pct Had Intercepte PUNTS/AVERAGE	89 G 589 196. ost 7/43 632 ns 114/67 . 58. d 0 16/43.	79 506 3 168.7 7/48 554 102/58 8 56.9 6 3 12/45.3
Total Rushes NET YARDS PASSIN Avg. Per Game Sacked/Yards L Gross Yards Att./Completio Completion Pct Had Intercepte PUNTS/AVERAGE NET PUNTING AVG.	89 G 589 196. ost 7/43 632 ns 114/67 . 58. d 0 16/43. 16/38.	79 506 3 168.7 7/48 554 102/58 8 56.9 6 3 12/45.3 8 12/38.0
Total Rushes NET YARDS PASSIN Avg. Per Game Sacked/Yards L Gross Yards Att./Completio Completion Pct Had Intercepte PUNTS/AVERAGE NET PUNTING AVG. PENALTIES/YARDS	89 G 589 196. ost 7/43 632 ns 114/67 . 58. d 0 16/43. 16/38. 30/322	$\begin{array}{r} & 79 \\ & 506 \\ 3 & 168.7 \\ & 7/48 \\ & 554 \\ 102/58 \\ 8 & 56.9 \\ & 6 \\ 3 & 12/45.3 \\ 8 & 12/38.0 \\ & 17/133 \\ \end{array}$
Total Rushes NET YARDS PASSIN Avg. Per Game Sacked/Yards L Gross Yards Att./Completio Completion Pct Had Intercepte PUNTS/AVERAGE NET PUNTING AVG. PENALTIES/YARDS FUMBLES/BALL LOS	89 G 589 196. ost 7/43 632 ns 114/67 . 58. d 0 16/43. 16/38. 30/322 T 5/2	$\begin{array}{r} & 79 \\ & 506 \\ 3 & 168.7 \\ & 7/48 \\ & 554 \\ 102/58 \\ 8 & 56.9 \\ & 6 \\ 3 & 12/45.3 \\ 8 & 12/38.0 \\ & 17/133 \\ & 4/2 \end{array}$
Total Rushes NET YARDS PASSIN Avg. Per Game Sacked/Yards L Gross Yards Att./Completio Completion Pct Had Intercepte PUNTS/AVERAGE NET PUNTING AVG. PENALTIES/YARDS FUMBLES/BALL LOS TOUCHDOWNS	89 G 589 196. ost 7/43 632 ns 114/67 . 58. d 0 16/43. 16/38. 30/322 T 5/2 6	$\begin{array}{r} & 79 \\ & 506 \\ 3 & 168.7 \\ & 7/48 \\ & 554 \\ 102/58 \\ 8 & 56.9 \\ & 6 \\ 3 & 12/45.3 \\ 8 & 12/38.0 \\ & 17/133 \\ & 4/2 \\ & 4 \end{array}$
Total Rushes NET YARDS PASSIN Avg. Per Game Sacked/Yards L Gross Yards Att./Completio Completion Pct Had Intercepte PUNTS/AVERAGE NET PUNTING AVG. PENALTIES/YARDS FUMBLES/BALL LOS TOUCHDOWNS Rushing	89 G 589 196. ost 7/43 632 ns 114/67 . 58. d 0 16/43. 16/38. 30/322 T 5/2 G 2	$\begin{array}{r} & 79 \\ & 506 \\ 3 & 168.7 \\ & 7/48 \\ & 554 \\ 102/58 \\ 8 & 56.9 \\ & 6 \\ 3 & 12/45.3 \\ 8 & 12/38.0 \\ 17/133 \\ & 4/2 \\ & 4 \\ & 1 \\ \end{array}$
Total Rushes NET YARDS PASSIN Avg. Per Game Sacked/Yards L Gross Yards Att./Completio Completion Pct Had Intercepte PUNTS/AVERAGE NET PUNTING AVG. PENALTIES/YARDS FUMBLES/BALL LOS TOUCHDOWNS Rushing Passing	89 G 589 196. ost 7/43 632 ns 114/67 . 58. d 0 16/43. 16/38. 30/322 T 5/2 T 5/2 G 2 3	$\begin{array}{r} & 79 \\ & 506 \\ 3 & 168.7 \\ & 7/48 \\ & 554 \\ 102/58 \\ 8 & 56.9 \\ & 6 \\ 3 & 12/45.3 \\ 8 & 12/38.0 \\ 17/133 \\ & 4/2 \\ & 4 \\ & 1 \\ & 3 \\ \end{array}$
Total Rushes NET YARDS PASSIN Avg. Per Game Sacked/Yards L Gross Yards Att./Completio Completion Pct Had Intercepte PUNTS/AVERAGE NET PUNTING AVG. PENALTIES/YARDS FUMBLES/BALL LOS TOUCHDOWNS Rushing Passing Returns	89 G 589 196. ost 7/43 632 ns 114/67 . 58. d 0 16/43. 16/38. 30/322 T 5/2 T 5/2 G 2 3 1	$\begin{array}{r} & 79 \\ & 506 \\ 3 & 168.7 \\ & 7/48 \\ & 554 \\ 102/58 \\ 8 & 56.9 \\ & 6 \\ 3 & 12/45.3 \\ 8 & 12/38.0 \\ & 17/133 \\ & 4/2 \\ & 4 \\ & 1 \\ & 3 \\ & 0 \\ \end{array}$
Total Rushes NET YARDS PASSIN Avg. Per Game Sacked/Yards L Gross Yards Att./Completio Completion Pct Had Intercepte PUNTS/AVERAGE NET PUNTING AVG. PENALTIES/YARDS FUMBLES/BALL LOS TOUCHDOWNS Rushing Passing Returns * SCORE BY PERIO	89 G 589 196. ost 7/43 632 ns 114/67 . 58. d 0 16/43. 16/38. 30/322 T 5/2 T 5/2 G 2 3 1 DS Q1 Q2	79 506 3 168.7 7/48 554 102/58 8 56.9 6 3 12/45.3 8 12/38.0 17/133 4/2 4 1 3 0 Q3 Q4 OT PTS
Total Rushes NET YARDS PASSIN Avg. Per Game Sacked/Yards L Gross Yards Att./Completio Completion Pct Had Intercepte PUNTS/AVERAGE NET PUNTING AVG. PENALTIES/YARDS FUMBLES/BALL LOS TOUCHDOWNS Rushing Passing Returns * SCORE BY PERIO TEAM	89 G 589 196. ost 7/43 632 ns 114/67 . 58. d 0 16/43. 16/38. 30/322 T 5/2 T 5/2 T 6 2 3 1 DS Q1 Q2 20 34	$\begin{array}{cccc} & & & & & & & & & & & & & & & & & $
Total Rushes NET YARDS PASSIN Avg. Per Game Sacked/Yards L Gross Yards Att./Completio Completion Pct Had Intercepte PUNTS/AVERAGE NET PUNTING AVG. PENALTIES/YARDS FUMBLES/BALL LOS TOUCHDOWNS Rushing Passing Returns * SCORE BY PERIO TEAM OPPONENTS	89 G 589 196. ost 7/43 632 ns 114/67 . 58. d 0 16/43. 16/38. 30/322 T 5/2 T 5/2 T 5/2 T 6 2 3 1 DS Q1 Q2 20 34 17 3	$\begin{array}{c} & 79 \\ & 506 \\ 3 & 168.7 \\ & 7/48 \\ & 554 \\ 102/58 \\ 8 & 56.9 \\ & 6 \\ 3 & 12/45.3 \\ 8 & 12/38.0 \\ 17/133 \\ & 4/2 \\ & 4 \\ & 1 \\ & 3 \\ & 0 \\ \hline \\ \mathbf{Q3} & \mathbf{Q4} & \mathbf{OT} \ \mathbf{PTS} \\ 3 & 9 & 0 & 66 \\ 19 & 10 & 0 & 49 \\ \end{array}$
Total Rushes NET YARDS PASSIN Avg. Per Game Sacked/Yards L Gross Yards Att./Completio Completion Pct Had Intercepte PUNTS/AVERAGE NET PUNTING AVG. PENALTIES/YARDS FUMBLES/BALL LOS TOUCHDOWNS Rushing Passing Returns * SCORE BY PERIO TEAM OPPONENTS	89 G 589 196. ost 7/43 632 ns 114/67 . 58. d 0 16/43. 16/38. 30/322 T 5/2 T 5/2 T 5/2 G 2 3 1 DS Q1 Q2 20 34 17 3 D-Ru-Pa-Rt K-F	79 506 3 168.7 7/48 554 102/58 8 56.9 6 3 12/45.3 8 12/38.0 17/133 4/2 4 1 3 0 Q3 Q4 OT PTS 3 9 0 66 19 10 0 49 XT FG S PTS
Total Rushes NET YARDS PASSIN Avg. Per Game Sacked/Yards L Gross Yards Att./Completio Completion Pct Had Intercepte PUNTS/AVERAGE NET PUNTING AVG. PENALTIES/YARDS FUMBLES/BALL LOS TOUCHDOWNS Rushing Passing Returns * SCORE BY PERIO TEAM OPPONENTS * SCORING T Gostkowski	89 G 589 196. ost 7/43 632 ns 114/67 . 58. d 0 16/43. 16/38. 30/322 T 5/2 G 2 3 1 DS <u>Q1 Q2</u> 20 34 17 3 D-Ru-Pa-Rt K-F 0 0 0 0 6/	$\begin{array}{c} & 79 \\ & 506 \\ 3 & 168.7 \\ & 7/48 \\ & 554 \\ 102/58 \\ 8 & 56.9 \\ & 6 \\ 3 & 12/45.3 \\ 8 & 12/38.0 \\ 17/133 \\ & 4/2 \\ & 4 \\ & 1 \\ & 3 \\ & 0 \\ \hline \\$
Total Rushes NET YARDS PASSIN Avg. Per Game Sacked/Yards L Gross Yards Att./Completio Completion Pct Had Intercepte PUNTS/AVERAGE NET PUNTING AVG. PENALTIES/YARDS FUMBLES/BALL LOS TOUCHDOWNS Rushing Passing Returns * SCORE BY PERIO TEAM OPPONENTS * SCORING T Gostkowski Gronkowski	89 G 589 196. ost 7/43 632 ns 114/67 . 58. d 0 16/43. 16/38. 30/322 T 5/2 G 20 3 1 DS Q1 Q2 20 34 17 3 D-Ru-Pa-Rt K-F 0 0 0 0 6/ 2 0 2 0	$\begin{array}{cccccccccccccccccccccccccccccccccccc$
Total Rushes NET YARDS PASSIN Avg. Per Game Sacked/Yards L Gross Yards Att./Completio Completion Pct Had Intercepte PUNTS/AVERAGE NET PUNTING AVG. PENALTIES/YARDS FUMBLES/BALL LOS TOUCHDOWNS Rushing Passing Returns * SCORE BY PERIO TEAM OPPONENTS * SCORING T Gostkowski Gronkowski Edelman	89 G 589 196. ost 7/43 632 ns 114/67 . 58. d 0 16/43. 16/38. 30/322 T 5/2 G 20 3 1 DS Q1 Q2 20 34 17 3 D-Ru-Pa-Rt K-F 0 0 0 0 6/ 2 0 2 0 1 0 1 0	$\begin{array}{c} & 79 \\ & 506 \\ 3 & 168.7 \\ & 7/48 \\ & 554 \\ 102/58 \\ 8 & 56.9 \\ & 6 \\ 3 & 12/45.3 \\ 8 & 12/38.0 \\ 17/133 \\ & 4/2 \\ & 4 \\ & 1 \\ & 3 \\ & 0 \\ \hline \\ \hline \\ \mathbf{Q3} & \mathbf{Q4} & \mathbf{OT} \ \mathbf{PTS} \\ & 3 & 9 & 0 \ 66 \\ \hline 19 & 10 & 0 \ 49 \\ \mathbf{AT} & \mathbf{FG} \ \mathbf{S} \ \mathbf{PTS} \\ \hline & 6 & 8/8 \ 0 & 30 \\ & 0 & 12 \\ & 0 & 6 \\ \hline \end{array}$
Total Rushes NET YARDS PASSIN Avg. Per Game Sacked/Yards L Gross Yards Att./Completio Completion Pct Had Intercepte PUNTS/AVERAGE NET PUNTING AVG. PENALTIES/YARDS FUMBLES/BALL LOS TOUCHDOWNS Rushing Passing Returns * SCORE BY PERIO TEAM OPPONENTS * SCORING T Gostkowski Gronkowski Edelman Cha. Jones	89 G 589 196. ost 7/43 632 ns 114/67 . 58. d 0 16/43. 16/38. 30/322 T 5/2 T 5/2 C 2 30 10 DS <u>Q1 Q2</u> 20 34 17 3 D-Ru-Pa-Rt K-F 0 0 0 0 6/ 2 0 2 0 1 0 1 0 1 0 0 1	$\begin{array}{c} & 79 \\ & 506 \\ 3 & 168.7 \\ & 7/48 \\ & 554 \\ 102/58 \\ 8 & 56.9 \\ & 6 \\ 3 & 12/45.3 \\ 8 & 12/45.3 \\ 8 & 12/38.0 \\ 17/133 \\ & 4/2 \\ & 4 \\ & 1 \\ & 3 \\ & 0 \\ \hline \\ \hline \\ \mathbf{Q3} & \mathbf{Q4} & \mathbf{OT} \mathbf{PTS} \\ 3 & 9 & 0 & 66 \\ 19 & 10 & 0 & 49 \\ \hline \\ \mathbf{PT} & \mathbf{FG \ S \ PTS} \\ 6 & 8/ \ 8 & 0 \ 30 \\ & 0 & 12 \\ & 0 & 6 \\ \hline \end{array}$
Total Rushes NET YARDS PASSIN Avg. Per Game Sacked/Yards L Gross Yards Att./Completio Completion Pct Had Intercepte PUNTS/AVERAGE NET PUNTING AVG. PENALTIES/YARDS FUMBLES/BALL LOS TOUCHDOWNS Rushing Passing Returns * SCORE BY PERIO TEAM OPPONENTS * SCORING T Gostkowski Edelman Cha. Jones Ridley	89 G 589 196. ost 7/43 632 ns 114/67 . 58. d 0 16/43. 16/38. 30/322 T 5/2 T 5/2 C 6 2 3 1 DS Q1 Q2 20 34 17 3 D-Ru-Pa-Rt K-F 0 0 0 0 6/ 2 0 2 0 1 0 1 0 1 0 0 1 1 0 0 1 1 0 0	$\begin{array}{c} & 79 \\ & 506 \\ 3 & 168.7 \\ & 7/48 \\ & 554 \\ 102/58 \\ 8 & 56.9 \\ & 6 \\ 3 & 12/45.3 \\ 8 & 12/38.0 \\ 17/133 \\ & 4/2 \\ & 4 \\ & 1 \\ & 3 \\ 0 \\ \hline \hline \\ \mathbf{Q3} & \mathbf{Q4} & \mathbf{OT} \mathbf{PTS} \\ 3 & 9 & 0 & 66 \\ 19 & 10 & 0 & 49 \\ \hline \mathbf{AT} & \mathbf{FG} \mathbf{S} \mathbf{PTS} \\ \hline & 6 & 8/8 & 0 & 30 \\ & 0 & 12 \\ & 0 & 6 \\ & 0 & 6 \\ & 0 & 6 \\ \hline \end{array}$
Total Rushes NET YARDS PASSIN Avg. Per Game Sacked/Yards L Gross Yards Att./Completio Completion Pct Had Intercepte PUNTS/AVERAGE NET PUNTING AVG. PENALTIES/YARDS FUMBLES/BALL LOS TOUCHDOWNS Rushing Passing Returns * SCORE BY PERIO TEAM OPPONENTS * SCORING T Gostkowski Gronkowski Edelman Cha. Jones Ridley Vereen	89 G 589 196. ost 7/43 632 ns 114/67 . 58. d 0 16/43. 16/38. 30/322 T 5/2 G 2 3 1 DS Q1 Q2 20 34 17 3 D-Ru-Pa-Rt K-F 0 0 0 0 6/ 2 0 2 0 1 0 1 0 1 0 0 1 1 0 0	$\begin{array}{cccccccccccccccccccccccccccccccccccc$
Total Rushes NET YARDS PASSIN Avg. Per Game Sacked/Yards L Gross Yards Att./Completio Completion Pct Had Intercepte PUNTS/AVERAGE NET PUNTING AVG. PENALTIES/YARDS FUMBLES/BALL LOS TOUCHDOWNS Rushing Passing Returns * SCORE BY PERIO TEAM OPPONENTS * SCORING T Gostkowski Gronkowski Edelman Cha. Jones Ridley Vereen TEAM	89 G 589 196. ost 7/43 632 ns 114/67 . 58. d 0 16/43. 16/38. 30/322 T 5/2 T 5/2 T 5/2 T 6 2 2 3 1 DS <u>Q1 Q2</u> 20 34 17 3 D-Ru-Pa-Rt K-F 0 0 0 0 6/ 2 0 2 0 1 0 1 0 1 0 0 1 1 1 0 0 1 1 0 0 6 2 3 1 6/	$\begin{array}{cccccccccccccccccccccccccccccccccccc$
Total Rushes NET YARDS PASSIN Avg. Per Game Sacked/Yards L Gross Yards Att./Completio Completion Pct Had Intercepte PUNTS/AVERAGE NET PUNTING AVG. PENALTIES/YARDS FUMBLES/BALL LOS TOUCHDOWNS Rushing Passing Returns * SCORE BY PERIO TEAM OPPONENTS * SCORING T Gostkowski Edelman Cha. Jones Ridley Vereen TEAM OPPONENTS	89 G 589 196. ost 7/43 632 ns 114/67 . 58. d 0 16/43. 16/38. 30/322 T 5/2 T 5/2 T 5/2 T 5/2 T 5/2 T 20 20 3 1 DS <u>Q1 Q2</u> 20 34 17 3 D-Ru-Pa-Rt K-F 0 0 0 0 6/ 2 0 2 0 1 0 1 0 1 0 0 1 1 1 0 0 1 1 0 0 6 2 3 1 6/ 4 1 3 0 4/	$\begin{array}{cccccccccccccccccccccccccccccccccccc$
Total Rushes NET YARDS PASSIN Avg. Per Game Sacked/Yards L Gross Yards Att./Completio Completion Pct Had Intercepte PUNTS/AVERAGE NET PUNTING AVG. PENALTIES/YARDS FUMBLES/BALL LOS TOUCHDOWNS Rushing Passing Returns * SCORE BY PERIO TEAM OPPONENTS * SCORING T Gostkowski Gronkowski Edelman Cha. Jones Ridley Vereen TEAM	89 G 589 196. ost 7/43 632 ns 114/67 . 58. d 0 16/43. 16/38. 30/322 T 5/2 G 2 3 1 DS Q1 Q2 20 34 17 3 D-Ru-Pa-Rt K-F 0 0 0 0 6/ 2 0 2 0 1 0 1 0 1 0 0 1 1 1 0 0 6 2 3 1 6/ 4 1 3 0 4/ 0, OPP 0-0	$\begin{array}{cccccccccccccccccccccccccccccccccccc$

* RUSHING		N	о. Y	ds	Avg	Long	T
Ridley		52	21	76	3.4	16	1
Vereen		2	C	96	4.8	12	1
Edelman				35	8.8	17	(
Bolden				12	1.5	7	(
Brady				-4	8	3	(
TEAM		8		15	3.5	17	2
OPPONENTS		7		12	3.9	15	1
* RECEIVING				ds	Avg	Long	TI
Edelman		2.2		60	11.8	44	
Gronkowski		1		16	10.5	22	2
					5.8	12	2
Vereen			-	52			
Thompkins				53	8.8	16	0
LaFell				46	11.5	15	(
Wright				35	8.8	20	(
Amendola				16	5.3	8	(
Ridley				14	4.7	7	(
Develin				17	8.5	13	(
Dobson				13	13.0	13	(
Hoomanawanui			1	6	6.0	6	(
Bolden			1	4	4.0	4	(
TEAM		6		32	9.4	44	1.1
OPPONENTS		58	35	54	9.6	29	3
* INTERCEPTIONS		No	. Yd	s	Avg	Long	TI
McCourty		1	6	06	0.0	60	(
Wilfork		1		1	1.0	1	(
Dennard		1		0	0.0	0	(
Easley		1		0	0.0	0	(
Revis		1		0	0.0	0	(
Ryan		1		0	0.0	0	(
TEAM		6	6	1 1	0.2	60	(
OPPONENTS		0		0			(
* PUNTING	No.	Yds	Avg	Ne	t TB	In Lo	J I
Allen	15	692 4	46.1	38.	8 0	8 63	; 1
TEAM	16	692 4	43.3	38.	8 0	8 63	1
	10		45.3	38.	0 0	3 57	(
OPPONENTS	12	544 4					_
	12			Yds	Avq	Long	TI
* PUNT RETURNS	12	Ret		Yds 88			TI
* PUNT RETURNS Edelman	12		FC		12.6	5 34	
* PUNT RETURNS Edelman TEAM	12	Ret 3 7 7	FC 3 3	88 88	12.6	5 34 5 34	(
* PUNT RETURNS Edelman TEAM OPPONENTS	12	Ret : 7 7 8	FC 3 3 5	88 88 71	12.6 12.6 8.9	5 34 5 34 9 21	(
* PUNT RETURNS Edelman TEAM OPPONENTS * KICKOFF RETURNS	12	Ret 2 7 7 8 No	FC 3 3 5 . Yd	88 88 71 s	12.6 12.6 8.9 Avg 1	5 34 5 34 9 21 Long)) (TI
* PUNT RETURNS Edelman TEAM OPPONENTS * KICKOFF RETURNS Chung	12	Ret 2 7 7 8 No 2 2	FC 3 3 5 . Yd 5	88 88 71 s 0 2	12.6 12.6 8.9 Avg 1 5.0	5 34 5 34 9 21 Long 30) () (TI ()
* PUNT RETURNS Edelman TEAM OPPONENTS * KICKOFF RETURNS Chung McCourty	12	Ret 2 7 8 No 2 1 1	FC 3 5 . Yd 5 2	88 88 71 s 0 2 7 2	12.6 12.6 8.9 Avg 1 5.0 7.0	5 34 5 34 9 21 Long 30 27) () () () () ()
* PUNT RETURNS Edelman TEAM OPPONENTS * KICKOFF RETURNS Chung McCourty Slater	12	Ret 2 7 8 No 2 1 1	FC 3 5 . Yd 5 2 2	88 88 71 s 0 2 7 2 6 2	12.6 12.6 8.9 Avg 1 5.0 7.0 6.0	5 34 5 34 9 21 Long 30 27 26) () () () () () ()
* PUNT RETURNS Edelman TEAM OPPONENTS * KICKOFF RETURNS Chung McCourty Slater TEAM	12	Ret 2 7 8 No 2 1 1 4 4	FC 3 5 . Yd 5 2 2 10	88 88 71 s 0 2 7 2 6 2 3 2	12.6 12.6 8.9 Avg 1 5.0 7.0 6.0 5.8	5 34 5 34 9 21 Long 30 27 26 30) () () () () () () () () () () () () ()
* PUNT RETURNS Edelman TEAM OPPONENTS * KICKOFF RETURNS Chung McCourty Slater TEAM OPPONENTS		Ret 2 7 8 No 2 1 1 4 6	FC 3 5 5 2 2 10 12	88 88 71 0 2 7 2 6 2 3 2 4 2	12.6 12.6 8.9 Avg 1 5.0 7.0 6.0 5.8 0.7	5 34 5 34 9 21 Long 30 27 26 30 29) (((((((((((((() ())))))))
* PUNT RETURNS Edelman TEAM OPPONENTS * KICKOFF RETURNS Chung McCourty Slater TEAM OPPONENTS * FIELD GOALS	1	Ret 7 7 8 No 2 1 4 6 -19	FC 3 5 . Yd 5 2 2 10 12 0-29	88 88 71 s 0 2 7 2 6 2 3 2 4 2 30 -	12.6 12.6 8.9 Avg 1 5.0 7.0 6.0 5.8 0.7 39 40	5 34 5 34 9 21 Long 30 27 26 30 29 29 D-49 5)) ((((((() () () () () ()
* PUNT RETURNS Edelman TEAM OPPONENTS * KICKOFF RETURNS Chung McCourty Slater TEAM OPPONENTS * FIELD GOALS Gostkowski	1 0	Ret 7 7 8 No 2 1 4 6 -19 2 -19 2 1	FC 3 5 . Yd 5 2 10 12 0-29 3/ 3	88 88 71 0 2 7 2 6 2 3 2 4 2 30- 1/	12.6 12.6 8.9 Avg 1 5.0 7.0 6.0 5.8 0.7 .39 40 1	5 34 5 34 9 21 Cong 30 27 26 30 29 0-49 5 4/4 0) () () () () () () () () () () () () ()
* PUNT RETURNS Edelman TEAM OPPONENTS * KICKOFF RETURNS Chung McCourty Slater TEAM OPPONENTS * FIELD GOALS Gostkowski TEAM	1 0 0	Ret 7 7 8 No 2 1 4 6 -19 2 / 0 3 0	FC 3 5 5 2 2 10 12 0-29 3/ 3 3/ 3	88 88 71 0 2 7 2 6 2 3 2 4 2 30- 1/ 1/	12.6 12.6 8.9 Avg 1 5.0 7.0 6.0 5.8 0.7 39 40 1 4	5 34 5 34 9 21 Cong 30 27 26 30 29 D-49 5 1/ 4 0 1/ 4 0) () () () () () () () () () () () () ()
* PUNT RETURNS Edelman TEAM OPPONENTS * KICKOFF RETURNS Chung McCourty Slater TEAM OPPONENTS * FIELD GOALS Gostkowski TEAM OPPONENTS	1 0 0 0	Ret ? 7 7 8 2 1 4 6 -19 2 / 0	FC 3 5 5 2 10 12 0-29 3/ 3 3/ 3 3/ 3	88 88 71 5 0 2 7 2 6 2 3 2 4 2 30- 1/ 1/ 2/	12.6 12.6 8.9 Avg 1 5.0 7.0 6.0 5.8 0.7	5 34 5 34 5 21 Cong 20 27 26 30 29 Cong 29 29 Cong 20 4/ 4 0 2/ 4 0 2/ 3 (Cong)	() () () () () () () () () () () () () (
Edelman TEAM OPPONENTS * KICKOFF RETURNS Chung McCourty Slater TEAM OPPONENTS	1 0 0 15G) (Ret ? 7 8 2 1 1 4 6 -19 / 0 2 / 0 3 / 0 4 48G, 4 4	FC 3 5 5 2 10 12 0-29 3/ 3 3/ 3 7G,2	88 88 71 5 0 2 7 2 6 2 3 2 4 2 30- 1/ 1/ 2/ 7G) (12.6 12.6 8.9 Avg 1 5.0 7.0 6.0 5.8 0.7 39 40 1 4 2 2 21G,2	5 34 5 34 6 21 20 27 26 30 29 0-49 5 1/40 1/40 2/30 20,36	(((((((((((((((((((

* SCORING	TD-	Ru-	Pa-	Rt	K-P/	AT		FG	S	PT
Gostkowski	0	0	0	0	6/	6	8/	8	0	3
Gronkowski	2	0	2	0					0	1
Edelman	1	0	1	0					0	
Cha. Jones	1	0	0	1					0	
Ridley	1	1	0	0					0	
Vereen	1	1	0	0					0	
TEAM	6	2	3	1	6/	6	8/	8	0	6
OPPONENTS	4	1	3	0	4/	4	7/	8	0	4
2-Pt Conv: TM ()-0,	OP	P 0	-0						
SACKS: Hightowe	er 2	, C	ha.	Jo	ones	2,				
Arrington 1, Ma	iyo	1,	Nin	k٥٦	vich	1,	ΤM	7,		
OPP 7										
FUM/LOST: Brady	7 3/	2,	Ede	lma	an 2,	0 /				

* PASSING	Att	Cmp	Yds	Cmp%	Yds/Att	TD	TD%	Int	Int%	Long	Sack/	Lost	Rating
Brady	114	67	632	58.8	5.54	3	2.6	0	0.0	44	7/	43	82.9
TEAM	114	67	632	58.8	5.54	3	2.6	0	0.0	44	7/	43	82.9
OPPONENTS	102	58	554	56.9	5.43	3	2.9	6	5.9	29	7/	48	57.4



2014 DEFENSIVE STATISTICS

Tackle Statistics based on Play-by-Play

PLAYER	T/	ACKLES	5		SACKS		IN	TERCE	PTIO	NS		FUM	BLES			SP	. TEA	MS	
Name	Π	UT	Α	S	Yds	QH	Int	Yds	TD	PD	FF	FR	Yds	TD	TT	UT	Α	FF	FR
Jerod Mayo	29	18	11	1.0	9.0	1	0	0	0	0	0	1	0	0	0	0	0	0	0
Dont'a Hightower	18	15	3	2.0	22.0	4	0	0	0	1	0	0	0	0	0	0	0	0	0
Chandler Jones	16	9	7	2.0	7.0	3	0	0	0	2	0	0	0	0	0	0	0	0	0
Patrick Chung	13	7	6	0.0	0.0	0	0	0	0	1	0	0	0	0	0	0	0	0	0
Jamie Collins	12	8	4	0.0	0.0	0	0	0	0	1	1	0	0	0	1	1	0	0	0
Devin McCourty	11	7	4	0.0	0.0	0	1	60	0	1	0	0	0	0	1	1	0	0	0
Rob Ninkovich	10	8	2	1.0	10.0	3	0	0	0	0	0	0	0	0	1	1	0	0	0
Darelle Revis	9	6	3	0.0	0.0	0	1	0	0	3	0	1	0	0	0	0	0	0	0
Sealver Siliga	8	4	4	0.0	0.0	0	0	0	0	0	0	0	0	0	0	0	0	0	0
Vince Wilfork	8	5	3	0.0	0.0	0	1	1	0	1	0	0	0	0	0	0	0	0	0
Logan Ryan	7	6	1	0.0	0.0	0	1	0	0	3	1	0	0	0	2	0	2	0	0
Chris Jones	6	2	4	0.0	0.0	0	0	0	0	0	0	0	0	0	0	0	0	0	0
Joe Vellano	5	4	1	0.0	0.0	0	0	0	0	0	0	0	0	0	0	0	0	0	0
Kyle Arrington	4	4	0	1.0	0.0	0	0	0	0	1	1	0	0	0	2	1	1	0	0
Tavon Wilson	4	4	0	0.0	0.0	0	0	0	0	0	0	0	0	0	2	2	0	0	0
Malcolm Butler	3	3	0	0.0	0.0	0	0	0	0	1	0	0	0	0	0	0	0	0	0
Alfonzo Dennard	2	2	0	0.0	0.0	0	1	0	0	1	0	0	0	0	0	0	0	0	0
Duron Harmon	2	0	2	0.0	0.0	0	0	0	0	0	0	0	0	0	0	0	0	0	0
Nate Ebner	2	2	0	0.0	0.0	0	0	0	0	0	0	0	0	0	5	3	2	0	0
Dominique Easley	1	1	0	0.0	0.0	0	1	0	0	1	0	0	0	0	0	0	0	0	0
Deontae Skinner	1	0	1	0.0	0.0	0	0	0	0	0	0	0	0	0	0	0	0	0	0
Don Jones	0	0	0	0.0	0.0	0	0	0	0	0	0	0	0	0	3	3	0	0	0
Matthew Slater	0	0	0	0.0	0.0	0	0	0	0	0	0	0	0	0	3	2	1	0	0
Brandon LaFell	0	0	0	0.0	0.0	0	0	0	0	0	0	0	0	0	1	1	0	0	0
Chris White	0	0	0	0.0	0.0	0	0	0	0	0	0	0	0	0	1	1	0	0	0
	171	115	56	7.0	48.0	11	6	61	0	17	3	2	0	0	22	16	6	0	0

FUMBLES - LOST (5-2)								
			Own					
	No.	Lost	Rec	О.В.				
Tom Brady	3	2	1	0				
Dan Connolly	0	0	1	0				
Julian Edelman	2	0	1	0				
	5	2	3	0				

MISC. OFFENSIVE STATS											
	Tkl	Ast	FF	FR							
Tom Brady	1	0	0	0							
Jordan Devey	1	0	0	0							
	2	0	0	0							

	KEY
TT-Total Tackles	Int/Yds-Interceptions/Yards Returned
UT-Unassisted Tackles	PD-Passes Defensed
A-Assisted Tackles	FF-Forced Fumbles

BLOCKED KICKS									
	XP	FG	Ρ						
Chandler Jones	0	1	0						
Totals	0	1	0						



2014 New England Patriots Roster

AS OF SEPTEMBER 23, 2014

PRACTICE SQUAD

POS

RB

DB

LB

LB

OL

OL

OL

WR

DE

DL

NAME

Jonas Gray

Daxton Swanson

Ja'Gared Davis

Darius Fleming

Caylin Hauptmann

Chris Barker

Chris Martin

Josh Boyce

Jake Bequette

Kona Schwenke

#

35

41

53

58

64

68

69

82

92

97

				ALPH	ABETICAL	ROS	TER			NUMERICAL ROSTE	R
#	NAME	POS	HT	wт	BORN	YR	COLLEGE	H.S. HOMETOWN	#	NAME	POS
48	Aiken, Danny	LS	6-4	255	8/28/1988	4	Virginia	Roanoke, Va.	3	Stephen Gostkowski	K
6	Allen, Ryan	Р	6-2	215	2/28/1990	2	Louisiana Tech	Salem, Ore.	6	Ryan Allen	Р
80	Amendola, Danny	WR	5-11	195	11/2/1985	6	Texas Tech	The Woodlands, Texas	10	Jimmy Garoppolo	QB
25	Arrington, Kyle	CB	5-10	190	8/12/1986	6	Hofstra	Accokeek, Md.	11	Julian Edelman	WR
38	Bolden, Brandon	RB	5-11	220	1/26/1990	3	Mississippi	Baton Rouge, La.	12	Tom Brady	QB
12	Brady, Tom	QB	6-4	225	8/3/1977	15	Michigan	San Mateo, Calif.	17	Aaron Dobson	WR
39	Browner, Brandon	CB	6-4	221	8/2/1984	5	Oregon State	Sylmar, Calif.	18	Matthew Slater	WR
99	Buchanan, Michael	DL	6-6	255	1/24/1991	2	Illinois	Homewood, Ill.	19	Brandon LaFell	WR
21	Butler, Malcolm	CB	5-11	190	3/2/1990	R	West Alabama	Vicksburg, Miss.	21	Malcolm Butler	CB
61	Cannon, Marcus	OL	6-5	335	5/6/1988	4	Texas Christian	Odessa, Texas	21	Stevan Ridley	RB
23	Chung, Patrick	S	5-11	210	8/19/1987	6	Oregon	Racho Cucamonga, Calif.	22	Patrick Chung	S
23 91	0.	LB					0		23	Darrelle Revis	CB
-	Collins, Jamie		6-3	250	10/20/1989	2	Southern Mississippi	McCall Creek, Miss.			CB
63	Connolly, Dan	OL	6-4	305	9/2/1982	9	Southeast Missouri St.	St. Louis, Mo.	25	Kyle Arrington	
37	Dennard, Alfonzo	CB	5-10	200	9/9/1989	3	Nebraska	Rochelle, Ga.	26	Logan Ryan	CB
46	Develin, James	FB	6-3	255	7/23/1988	2	Brown	Gilbertsville, Pa.	27	Tavon Wilson	DB
65	Devey, Jordan	т	6-6	317	1/11/1988	1	Memphis	American Fork, Utah	28	James White	RB
17	Dobson, Aaron	WR	6-3	200	7/23/1991	2	Marshall	Dunbar, W.V.	29	Don Jones	S
74	Easley, Dominique	DL	6-2	290	4/28/1992	R	Florida	Staten Island, N.Y.	30	Duron Harmon	DB
43	Ebner, Nate	DB	6-0	210	12/14/1988	3	Ohio State	Dublin, Ohio	32	Devin McCourty	DB
11	Edelman, Julian	WR	5-10	200	5/22/1986	6	Kent State	Redwood City, Calif.	34	Shane Vereen	RB
71	Fleming, Cameron	OL	6-6	325	9/3/1992	R	Stanford	Houston, Texas	37	Alfonzo Dennard	CB
10	Garoppolo, Jimmy	QB	6-2	225	11/2/1991	R	Eastern Illinois	Arlington, III.	38	Brandon Bolden	RB
3	Gostkowski, Stephen	К	6-1	215	1/28/1984	9	Memphis	Madison, Miss.	39	Brandon Browner	CB
87	Gronkowski, Rob	TE	6-6	265	5/14/1989	5	Arizona	Pittsburgh, Pa.	43	Nate Ebner	DB
30	Harmon, Duron	DB	6-1	205	1/24/1991	2	Rutgers	Magnolia, Del.	46	James Develin	FB
54	Hightower, Dont'a	LB	6-3	270	3/12/1990	3	Alabama	Lewisburg, Tenn.	47	Michael Hoomanawanui	TE
47	Hoomanawanui, Michael	TE	6-4	260	7/4/1988	5	Illinois	Bloomington, Ill.	48	Danny Aiken	LS
95	Jones, Chandler	DE	6-5	265	2/27/1990	3	Syracuse	Endicott, N.Y.	50	Rob Ninkovich	DE
94	Jones, Chris	DT	6-1	309	7/12/1990	2	Bowling Green	Brownsburg, Ind.	51	Jerod Mayo	LB
29	Jones, Don	S	5-11	205	5/14/1990	2	Arkansas State	Town Creek, Ala.	54	Dont'a Hightower	LB
67	Kline, Josh	OL	6-3	295	12/29/1989	2	Kent State	Mason, Ohio	55	Deontae Skinner	LB
19	LaFell, Brandon	WR	6-3	210	11/4/1986	5	Louisiana State	Houston, Texas	59	Chris White	LB
51	Mayo, Jerod	LB	6-1	250	2/23/1986	7	Tennessee	Hampton, Va.	61	Marcus Cannon	OL
32	McCourty, Devin	DB	5-10	195	8/13/1987	5	Rutgers	Montvale, N.J.	62	Ryan Wendell	OL
90	Moore, Zach	DL	6-6	275	9/5/1990	R	Concordia-St. Paul	Chicago, Ill.	63	Dan Connolly	OL
50	Ninkovich, Rob	DE	6-2	260	2/1/1984	9	Purdue	Blue Island, Ill.	65	Jordan Devey	T
24	Revis, Darrelle	CB	5-11	198	7/14/1985	8	Pittsburgh	Aliquippa, Pa.	66	Bryan Stork	, OL
27	Ridley, Stevan	RB	5-11	220	1/27/1989	4	Louisiana State	Natchez, Miss.	67	Josh Kline	OL
22		CB	5-11	195		2		,	71		OL
26 96	Ryan, Logan	DT	6-2	325	2/9/1991		Rutgers Utah	Voorhees, N.J.	71	Cameron Fleming	
	Siliga, Sealver				4/26/1990	3		West Jordan, Utah		Joe Vellano	
55	Skinner, Deontae	LB`	6-2	250	12/18/1990	R	Mississippi State	Macon, Miss.	74	Dominique Easley	DL
18	Slater, Matthew	WR	6-0	210	9/9/1985	7	UCLA	Anaheim, Calif.	75	Vince Wilfork	DL
77	Solder, Nate	Т	6-8	320	4/12/1988	4	Colorado	Buena Vista, Colo.	76	Sebastian Vollmer	Т
66	Stork, Bryan	OL	6-4	310	11/15/1990	R	Florida State	Vero Beach, Fla.	77	Nate Solder	Т
85	Thompkins, Kenbrell	WR	6-1	195	7/29/1988	2	Cincinnati	Miami, Fla.	80	Danny Amendola	WR
84	Tyms, Brian	WR	6-3	204	2/21/1989	2	Florida A&M	Ft. Lauderdale,, Fla.	81	Tim Wright	TE
72	Vellano, Joe	DL	6-2	300	10/30/1988	2	Maryland	Rexford, N.Y.	84	Brian Tyms	WR
34	Vereen, Shane	RB	5-10	205	3/2/1989	4	California	Valencia, Calif.	85	Kenbrell Thompkins	WR
76	Vollmer, Sebastian	т	6-8	320	7/10/1984	6	Houston	Kaarst, Germany	87	Rob Gronkowski	TE
62	Wendell, Ryan	OL	6-2	300	3/4/1986	6	Fresno State	Pomona, Calif.	90	Zach Moore	DL
59	White, Chris	LB	6-3	238	1/15/189	4	Mississippi State	Vancleave, Miss.	91	Jamie Collins	LB
28	White, James	RB	5-10	205	2/3/1992	R	Wisconsin	Ft. Lauderdale, Fla.	94	Chris Jones	DT
75	Wilfork, Vince	DL	6-2	325	11/4/1981	11	Miami (Fla.)	Boynton Beach, Fla.	95	Chandler Jones	DE
27	Wilson, Tavon	DB	6-0	215	3/19/1990	3	Illinois	Washington, D.C.	96	Sealver Siliga	DT
81	Wright, Tim	TE	6-4	235	4/7/1990	2	Rutgers	Wall Township, N.J.	99	Michael Buchanan	DL

	PRACTICE SQUAD							
#	NAME	POS	HT	WT	BORN	YR	COLLEGE	H.S. HOMETOWN
64	Barker, Chris	OL	6-2	310	8/3/1990	2	Nevada	Etiwanda, Calif.
92	Bequette, Jake	DE	6-5	265	2/21/1989	3	Arkansas	Little Rock, Ark.
82	Boyce, Josh	WR	5-11	205	5/6/1991	2	Texas Christian	Copperas Cove, Texas
53	Davis, Ja'Gared	LB	6-0	238	9/11/1990	1	Southern Methodist	Crockett, Texas
58	Fleming, Darius	LB	6-2	255	7/19/1989	3	Notre Dame	Chicago, Ill.
35	Gray, Jonas	RB	5-10	230	6/27/1990	1	Notre Dame	Pontiac, Mich.
68	Hauptmann, Caylin	OL	6-3	300	7/10/1991	2	Florida International	Los Angeles, Calif.
69	Martin, Chris	OL	6-5	305	1/4/1990	R	Central Florida	Walton Beach, Fla.
97	Schwenke, Kona	DL	6-4	297	5/11/1992	R	Notre Dame	Hau'ula, HI.
41	Swanson, Daxton	DB	5-11	191	3/21/1991	1	Sam Houston State	Waco, Texas

	RESERVE/INJURED L	.IST							F	RESERVE/INJURED	LIST
#	NAME	POS	HT	wт	BORN	YR	COLLEGE	H.S. HOMETOWN	#	NAME	POS
31	Gaffney, Tyler	RB	6-0	220	4/20/1991	R	Stanford	San Diego, Calif.	16	Greg Orton	WR
45	Gordon, Cameron	LB	6-3	240	6/5/1991	R	Michigan	Detroit, Mich.	31	Tyler Gaffney	RB
52	Morris, James	LB	6-2	240	11/20/1991	R	lowa	Solon, Iowa	45	Cameron Gordon	LB
16	Orton, Greg	WR	6-3	199	12/17/1986	1	Purdue	Huber Heights, Ohio	52	James Morris	LB

HEAD COACH: BILL BELICHICK

PRACTICE SOUND

ASSISTANTS: Josh Boyer, Cornerbacks; Moses Cabrera, Assistant Strength and Conditioning; Brian Daboll, Tight Ends; Brendan Daly, Defensive Assistant; Dave DeGuglielmo, Offenisve Line; Ivan Fears, Running Backs; Brian Flores, Safeties; Patrick Graham, Linebackers; Joe Judge, Asst. Special Teams; Josh McDaniels, Offensive Coordinator/Quarterbacks; Harold Nash, Head Strength and Conditioning; Scott O'Brien, Special Teams; Chad O'Shea, Receivers; Matt Patricia, Defensive Coordinator.

2014 NUMERICAL ROSTER

	•			Sep	tember 2	3, 2014		
3	Stephen Gostkowski	К	6-1	215	30	9	Memphis	D4b-06
6	Ryan Allen	Р	6-2	215	24	2	Louisiana Tech	FA-13
10	Jimmy Garoppolo	QB	6-2	225	22	R	Eastern Illinois	D2-14
11	Julian Edelman	WR	5-10	200	28	6	Kent State	D7a-09
12	Tom Brady	QB	6-4	225	37	15	Michigan	D6b-00
17	Aaron Dobson	WR	6-3	200	23	2	Marshall	D2b-13
18	Matthew Slater	WR	6-0	210	29	7	UCLA	D5-08
19	Brandon LaFell	WR	6-3	210	27	5	Louisiana State	UFA(CAR)-14
21	Malcolm Butler	CB	5-11	190	24	R	West Alabama	FA-14
22	Stevan Ridley	RB	5-11	220	25	4	Louisiana State	D3a-11
23	Patrick Chung	S	5-11	210	27	6	Oregon	FA-13
24	Darrelle Revis	CB	5-11	198	29	8	Pittsburgh	FA-14
25	Kyle Arrington	CB	5-10	190	28	6	Hofstra	FA-09
26	Logan Ryan	CB	5-11	195	23	2	Rutgers	D3a-13
27	Tavon Wilson	DB	6-0	215	24	3	Illinois	D2-12
28	James White	RB	5-10	205	22	R	Wisconsin	D4b-14
29	Don Jones	S	5-11	205	24	2	Arkansas State	CW(MIA)-14
30	Duron Harmon	DB	6-1	205	23	2	Rutgers	D3b-13
32	Devin McCourty	DB	5-10	195	27	5	Rutgers	D1-10
34	Shane Vereen	RB	5-10	205	25	4	California	D2b-11
37	Alfonzo Dennard	CB	5-10	200	25	3	Nebraska	D7a-12
38	Brandon Bolden	RB	5-11	220	24	3	Mississippi	FA-12
39	Brandon Browner	CB	6-4	221	30	5	Oregon State	UFA(SEA)-14
43	Nate Ebner	DB	6-0	210	25	3	Ohio State	D6-12
46	James Develin	FB	6-3	255	26	2	Brown	FA-12
47	Michael Hoomanawanui	TE	6-4	260	26	5	Illinois	FA-12
48	Danny Aiken	LS	6-4	255	26	4	Virginia	CW(BUF)-11
50	Rob Ninkovich	DE	6-2	260	30	9	Purdue	FA-09
51	Jerod Mayo	LB	6-1	250	28	7	Tennessee	D1-08
54	Dont'a Hightower	LB	6-3	270	24	3	Alabama	D1b-12
55	Deontae Skinner	LB	6-2	250	23	R	Mississippi State	FA-14
59	Chris White	LB	6-3	238	25	4	Mississippi	CW(DET)-13
61	Marcus Cannon	OL	6-5	335	26	4	Texas Christian	D5a-11
62	Ryan Wendell	OL	6-2	300	28	6	Fresno State	FA-08
63	Dan Connolly	OL	6-4	305	32	9	Southeast Missouri St.	FA-08
65	Jordan Devey	Т	6-6	317	26	1	Memphis	FA-13
66	Bryan Stork	OL	6-4	310	23	R	Florida State	D4a-14
67	Josh Kline	OL	6-3	295	24	2	Kent State	FA-13
71	Cameron Fleming	OL	6-6	325	22	R	Stanford	D4c-14
72	Joe Vellano	DL	6-2	300	25	2	Maryland	FA-13
74	Dominique Easley	DL	6-2	290	22	R	Florida	D1-14
75	Vince Wilfork	DL	6-2	325	32	11	Miami (Fla.)	D1a-04
76	Sebastian Vollmer	т	6-8	320	30	6	Houston	D2d-09
77	Nate Solder	Т	6-8	320	26	4	Colorado	D1-11
80	Danny Amendola	WR	5-11	195	28	6	Texas Tech	UFA(STL)-13
81	Tim Wright	TE	6-4	235	24	2	Rutgers	TR(TB)-14
84	Brian Tyms	WR	6-3	204	25	2	Florida A&M	FA-14
85	Kenbrell Thompkins	WR	6-1	195	26	2	Cincinnati	FA-13
87	Rob Gronkowski	TE	6-6	265	25	5	Arizona	D2a-10
90	Zach Moore	DL	6-6	275	24	R	Concordia-St. Paul	D6b-14
91	Jamie Collins	LB	6-3	250	24	2	Southern Mississippi	D2a-13
94	Chris Jones	DT	6-7	309	24	2	Bowling Green	CW(TB)-13
95	Chandler Jones	DE	6-8	265	24	3	Syracuse	D1a-12
96	Sealver Siliga	DT	6-9	325	24	3	Utah	FA-13
99	Michael Buchanan	DL	6-12	255	23	2	Illinois	D7a-13
		~ -	~ 16	200		-		

RAC	CTICE SQUAD							
#	NAME	POS	HT	WT	AGE	YR	COLLEGE	ACQ.
35	Jonas Gray	RB	5-10	230	24	1	Notre Dame	FA-14
41	Daxton Swanson	DB	5-11	191	23	1	Sam Houston State	FA-14
53	Ja'Gared Davis	LB	6-0	238	24	1	Southern Methodist	CW(HOU)-13
64	Chris Barker	OL	6-2	310	24	2	Nevada	CW(MIA)-13
68	Caylin Hauptmann	OL	6-3	300	23	2	Florida International	FA-14
69	Chris Martin	OL	6-5	305	24	R	Central Florida	FA-14
82	Josh Boyce	WR	5-11	205	23	2	Texas Christian	D4-13
92	Jake Bequette	DE	6-5	265	25	3	Arkansas	D3-12
97	Kona Schwenke	Ы	6-4	297	22	R	Notre Dame	FΔ-14

RESE	RVE/INJURED LIST							
#	NAME	POS	HT	WT	AGE	YR	COLLEGE	(IR date)
16	Greg Orton	WR	6-3	199	27	1	Purdue	7/28/2014
31	Tyler Gaffney	RB	6-0	220	23	R	Stanford	8/26/2014
45	Cameron Gordon	LB	6-3	240	23	R	Michigan	8/26/2014
52	James Morris	LB	6-2	240	22	R	Iowa	8/30/2014



2014 POSITIONAL ROSTER

-	V				September 23,	2014		
					DEFENSE (2			
#		POS	HT	WΤ	BORN	YR	COLLEGE	H.S. HOMETOWN
99	SIVE LINE (9)	DL	6-6	255	1/24/1991	2	Illinois	Homowood III
99 74	Buchanan, Michael Easley, Dominique	DL	6-2	255 290	4/28/1991	Z R	Florida	Homewood, Ill. Staten Island, N.Y.
95	Jones, Chandler	DE	6-5	265	2/27/1990	3	Syracuse	Endicott, N.Y.
94	Jones, Chris	DT	6-1	309	7/12/1990	2	Bowling Green	Brownsburg, Ind.
90	Moore, Zach	DL	6-6	275	9/5/1990	R	Concordia-St. Paul	Chicago, Ill.
50	Ninkovich, Rob	DE	6-2	260	2/1/1984	9	Purdue	Blue Island, Ill.
96	Siliga, Sealver	DT	6-2	325	4/26/1990	3	Utah	West Jordan, Utah
72	Vellano, Joe	DL	6-2	300	10/30/1988	2	Maryland	Rexford, N.Y.
75	Wilfork, Vince	DL	6-2	325	11/4/1981	11	Miami (Fla.)	Boynton Beach, Fla.
	ACKER (5)		6.2	250	10/20/1000	2	Cauthaum Missiasiumi	MaCall Cuarly Mian
91 54	Collins, Jamie	LB LB	6-3 6-3	250 270	10/20/1989	2 3	Southern Mississippi Alabama	McCall Creek, Miss.
54	Hightower, Dont'a Mayo, Jerod	LB	6-3 6-1	270	3/12/1990 2/23/1986	5 7	Tennessee	Lewisburg, Tenn. Hampton, Va.
55	Skinner, Deontae	LB	6-2	250	12/18/1990	, R	Mississippi State	Macon, Miss.
59	White, Chris	LB	6-3	238	1/15/1989	4	Mississippi State	Vancleave, Miss.
	SIVE BACK (12)				, , -,			· · · · · · · · · · · · · · · · · · ·
25	Arrington, Kyle	CB	5-10	190	8/12/1986	6	Hofstra	Accokeek, Md.
39	Browner, Brandon	CB	6-4	221	8/2/1984	5	Oregon State	Sylmar, Calif.
21	Butler, Malcolm	CB	5-11	190	3/2/1990	R	West Alabama	Vicksburg, Miss.
23	Chung, Patrick	S	5-11	210	8/19/1987	6	Oregon	Rancho Cucamonga, Calif.
37	Dennard, Alfonzo	CB	5-10	200	9/9/1989	3	Nebraska	Rochelle, Ga.
43 30	Ebner, Nate	DB DB	6-0 6-1	210 205	12/14/1988	3 2	Ohio State	Dublin, Ohio Magnolia, Del
30 29	Harmon, Duron Jones, Don	S	6-1 5-11	205	1/24/1991 5/14/1990	2	Rutgers Arkansas State	Magnolia, Del. Town Creek, Ala.
32	McCourty, Devin	DB	5-10	195	8/13/1987	5	Rutgers	Montvale, N.J.
24	Revis, Darrelle	CB	5-11	198	7/14/1985	8	Pittsburgh	Aliquippa, Pa.
26	Ryan, Logan	CB	5-11	195	2/9/1991	2	Rutgers	Voorhees, N.J.
27	Wilson, Tavon	DB	6-0	215	3/19/1990	3	Illinois	Washington, D.C.
					OFFENSE (2	26)		
#	NAME	POS	HT	WT	BORN	YR	COLLEGE	H.S. HOMETOWN
	SIVE LINE (9)							
61	Cannon, Marcus	OL	6-5	335	5/6/1988	4	Texas Christian	Odessa, Texas
63	Connolly, Dan	OL	6-4	305	9/2/1982	9	Southeast Missouri St.	St. Louis, Mo.
65 71	Devey, Jordan	Т	6-6 6-6	317 325	1/11/1988	1	Memphis Stanford	American Fork, Utah Houston, Texas
71 67	Fleming, Cameron Kline, Josh	OL OL	6-3	325 295	9/3/1992 12/29/1989	R 2	Kent State	Mason, Ohio
77	Solder, Nate	T	6-8	320	4/12/1988	4	Colorado	Buena Vista, Co.
66	Stork, Bryan	OL	6-4	310	11/15/1990	R	Florida State	Vero Beach, Fla.
76	Vollmer, Sebastian	Т	6-8	320	7/10/1984	6	Houston	Kaarst, Germany
62	Wendell, Ryan	OL	6-2	300	3/4/1986	6	Fresno State	Pomona, Calif.
QUAR	TERBACK (2)							
12	Brady, Tom	QB	6-4	225	8/3/1977	15	Michigan	San Mateo, Calif.
10	Garoppolo, Jimmy	QB	6-2	225	11/2/1991	R	Eastern Illinois	Arlington Heights, Ill.
	RECEIVER (7)							
80	Amendola, Danny	WR	5-11	195	11/2/1985	6	Texas Tech	The Woodlands, Texas
17	Dobson, Aaron	WR	6-3	200	7/23/1991	2	Marshall	Dunbar, W.V.
11 19	Edelman, Julian LaFell, Brandon	WR	5-10 6-3	198 210	5/22/1986	6 5	Kent State	Redwood City, Calif.
19	Slater, Matthew	WR WR	6-0	210	11/4/1986 9/9/1985	5 7	Louisiana State UCLA	Houston, Texas Anaheim, Calif.
85	Thompkins, Kenbrell	WR	6-1	195	7/29/1988	2	Cincinnati	Miami, Fla.
84	Tyms, Brian	WR	6-3	204	2/21/1989	2	Florida A&M	Ft. Lauderdale, Fla.
	ING BACK (5)				_,,, _, 000	-		
38	Bolden, Brandon	RB	5-11	220	1/26/1990	3	Mississippi	Baton Rouge, La.
46	Develin, James	FB	6-3	255	7/23/1988	2	Brown	Gilbertsville, Pa.
22	Ridley, Stevan	RB	5-11	220	1/27/1989	4	Louisiana State	Natchez, Miss.
34	Vereen, Shane	RB	5-10	205	3/2/1989	4	California	Valencia, Calif.
28	White, James	RB	5-10	205	2/3/1992	R	Wisconsin	Ft. Lauderdale, Fla.
	END (3)			265	F/14/1000	-	Avizana	Dittahungh D-
87 47	Gronkowski, Rob Hoomanawanui, Michael	TE TE	6-6 6-4	265 260	5/14/1989	5 5	Arizona Illinois	Pittsburgh, Pa. Bloomington, Ill.
47 81	Hoomanawanui, Michael Wright, Tim	TE	6-4 6-4	260 235	7/4/1988 4/7/1990	5 2	Rutgers	Bloomington, III. Wall Township, N.J.
01			T U	233	SPECIALISTS			
#	NAME	POS	нт	WТ	BORN	YR	COLLEGE	H.S. HOMETOWN
	ALISTS (3)							
48	Aiken, Danny	LS	6-4	255	8/28/1988	4	Virginia	Roanoke, Va.
6	Allen, Ryan	Р	6-2	215	2/28/1990	2	Louisiana Tech	Salem, Ore.
3	Gostkowski, Stephen	К	6-1	215	1/28/1984	9	Memphis	Madison, Miss.
					RESERVE/INJU			
#		POS	HT	WT	BORN	YR	COLLEGE	H.S. HOMETOWN
	Coffport Tyler	DD	60	200	1/20/4004	п	Stanford	San Diago, Colif
31 45	Gaffney, Tyler Gordon, Cameron	RB LB	6-0 6-3	220 240	4/20/1991 6/5/1991	R R	Stanford Michigan	San Diego, Calif. Detroit, Mich.
45 52	Morris, James	LB	6-3 6-2	240 240	6/5/1991 11/20/1991	к R	Iowa	Solon, Iowa
16	Orton, Greg	WR	6-3	199	12/17/1986	1	Purdue	Huber Heights, Ohio
	,				, ,	-		····- ,-····



How THE PATRIOTS WERE BUILT

UPDATED: September 23, 2014

DATED	: September 23, 2014			
<u>YEAR</u> 2000	DRAFTEES (29) Tom Brady (6b)	<u>VETERAN FREE AGENTS (10)</u>	WAIVERS (4) / <u>TRADES (1)</u>	ROOKIE AND FIRST-YEAR <u>FREE AGENTS (11)</u>
2004	Vince Wilfork (1a)			
2006	Stephen Gostkowski (4b)			
2008	Jerod Mayo (1) Matthew Slater (5)	Dan Connolly (fa) (JAX)		Ryan Wendell (fa)
2009	Sebastian Vollmer (2d) Julian Edelman (7a)	Rob Ninkovich (5) (NO)		Kyle Arrington (fa) (PHI)
2010	Devin McCourty (1) Rob Gronkowski (2a)			
2011	Nate Solder (1) Shane Vereen (2b) Stevan Ridley (3a) Marcus Cannon (5a)		Danny Aiken (fa) CW (BUF)	
2012	Chandler Jones (1a) Dont'a Hightower (1b) Tavon Wilson (2) Nate Ebner (6) Alfonzo Dennard (7a)	Michael Hoomanawanui (5) (STL)	Brandon Bolden (fa) James Develin (fa) (CIN)
2013	Jamie Collins (2a) Aaron Dobson (2b) Logan Ryan (3a) Duron Harmon (3b) Michael Buchanan (7a)	Danny Amendola (fa) (DAL) Sealver Siliga (fa) (SF)	Chris Jones (6) (HOU) CW (TB) Chris White (4) (BUF) CW (DET)	Ryan Allen (fa) Jordan Devey (fa) (BAL) Josh Kline (fa) Kenbrell Thompkins (fa) Joe Vellano (fa)
2014	Dominique Easley (1) Jimmy Garoppolo (2) Bryan Stork (4a) James White (4b) Cameron Fleming (4c) Zach Moore (6b)	Brandon Browner (fa) (DEN) Patrick Chung (2) (NE) Brandon LaFell (3) (CAR) Darrelle Revis (1) (NYJ) Brian Tyms (fa) (SF)	Don Jones (7) CW (MIA) Tim Wright (fa) (tr-TB)	Malcolm Butler (fa) Deontae Skinner (fa)
) – indic	am in parenthesis is the play ates round drafted ates non-drafted free agent		Reserve/Injured (4) Tyler Gaffney (6) CW (CAR) Cameron Gordon (fa)	

(fa) – indicates non-drafted free agents

Tyler Gaffney (6) CW (CAR) Cameron Gordon (fa) James Morris (fa) Greg Orton (fa) (CIN)

2014 TRANSACTIONS

UPDATED:	September 23, 2014	
JANUARY, 2	014	
1/8/2014		Signed to a future contract
1/20/2014		Signed to a future contract
1/20/2014		Signed to a future contract
1/20/2014		Signed to a future contract
1/20/2014		Signed to a future contract
1/20/2014		Signed to a future contract Signed to a future contract
1/20/2014 1/20/2014		Signed to a future contract
1/21/2014		Signed to a future contract
FEBRUARY,		5
2/28/2014		Released
MARCH, 201	14	
3/10/2014		Released
3/12/2014 3/12/2014		Re-signed Released
3/12/2014		Released
3/15/2014		Signed
3/17/2014		Signed
3/17/2014		Signed
3/18/2014		Re-signed
3/19/2014		Signed
3/31/2014	Wendell, Ryan	Re-signed
APRIL, 2014		a
4/3/2014		Signed
4/4/2014 4/24/2014		Released Signed
4/24/2014	nuii, josii	Signeu
MAY, 2014		a
5/5/2014		Signed
5/8/2014		Drafted Drafted
5/9/2014 5/10/2014		Drafted
5/10/2014		Drafted
5/12/2014 5/12/2014		Signed Signed
5/12/2014		Signed
5/12/2014 5/12/2014		Signed
5/15/2014		Signed Released
5/15/2014		Released
5/16/2014		Signed/Draft Choice
5/16/2014		Signed/Draft Choice
5/16/2014		Signed/Draft Choice
5/16/2014		Signed/Draft Choice Signed
5/16/2014 5/16/2014		Signed
5/16/2014		Signed
5/16/2014		Signed
5/19/2014		Signed/Draft Choice
5/19/2014		Signed/Draft Choice
5/19/2014		Signed/Draft Choice
5/19/2014		Signed
5/19/2014		Signed
5/19/2014 5/20/2014		Signed Released
5/22/2014		Signed
5/22/2014		Signed
5/22/2014		Released
5/22/2014	Orton, Greg	Released
5/27/2014		Signed
5/27/2014	Wiggins, Reese	Signed
JUNE, 2014		
6/2/2014		Signed/Draft Choice
6/4/2014		Signed
6/4/2014 6/9/2014		Released Signed
6/9/2014		Released
6/11/2014		Released
6/12/2014		Signed
6/16/2014		Released
6/17/2014	Epenesa, Seali'i	Signed

6/17/2014 Epenesa, Seali'i

Signed

 \mathbf{X}

		• •
	6/19/2014	Dunn, Reggie
	6/23/2014	Easley, Domin
ct	6/23/2014	Martin, Chris
ct		
ct	JULY, 2014	
ct	7/16/2014	Armstead, Arn
ct	7/17/2014	Johnson, Jere
ct	7/17/2014	Wiggins, Rees
ct	7/18/2014	Johnson, Derr
ct	7/18/2014	McDonald, Tyl
ct	7/20/2014	Byham, Nate
	7/21/2014	Manumaleuna
	7/21/2014	Epenesa, Seal
	7/23/2014	Orton, Greg
	7/23/2014	McDonald, Tyl
	7/25/2014	Byham, Nate
	7/27/2014	Orton, Greg
	7/27/2014	Stanford, Cole
	7/27/2014	Tyms, Brian
	7/28/2014	Gaffney, Tyler
	7/28/2014	Hull, Josh
	7/28/2014	Orton, Greg
	.,,	
	AUGUST, 20	014
	8/2/2014	Stanford, Cole
	8/3/2014	Morris, James
	8/10/2014	Hartsock, Ben
	8/10/2014	Maneri, Steve
	8/10/2014	Miller, Terreno
	8/10/2014	Houston, Step
	8/10/2014	Jones, Justin
	8/10/2014	Watson, Asi
	8/13/2014	Bass, Ben
	8/13/2014	Green, Justin
	8/13/2014	Worthy, Jerel
	8/13/2014	Miller, Terrenc
	8/14/2014	Hartsock, Ben
	8/18/2014	Jones, Justin
	8/18/2014	Ott, Tyler
	8/21/2014	Forston, Marci
	8/21/2014	Williams, D.J.
	8/25/2014	Anderson, Jan
	8/25/2014	Kelly, Tommy
	8/25/2014	Smith, Will
	8/25/2014	Jones, Justin
	8/26/2014	Wright, Tim
	8/26/2014	Mankins, Loga
	8/26/2014	Bass, Ben
	8/26/2014	Hawkins, Trav
	8/26/2014	Johnson, Derr
	8/26/2014	Skinner, Deon
	8/26/2014	Thomas, Jeme
	8/26/2014	Van Hooser, V
	8/26/2014	Gaffney, Tyler
	8/26/2014	Gordon, Came
	8/30/2014	Aiken, Danny
	8/30/2014	Beauharnais, S
	8/30/2014	Bequette, Jake
	8/30/2014	Boyce, Josh
	8/30/2014	Cave, Braxstor
	8/30/2014	Davis, Ja'Gare
	8/30/2014	Davis, Kanorri
	8/30/2014	Finch, Roy
	8/30/2014	Gallon, Jeremy
	8/30/2014	Gary, Shamiel
	8/30/2014	Halapio, Jon
	8/30/2014	Maneri, Steve
	8/30/2014	Martin, Chris
	8/30/2014	Manumaleuna
	8/30/2014	McCuller, Tayl
	8/30/2014	Swanson, Dax
	8/30/2014	Tuipulotu, L.T
	8/30/2014	Worthy, Jerel
	8/30/2014	Morris, James
	8/31/2014	Gaston, Bruce
	8/31/2014	Quarles, Kelcy
	8/31/2014	Mallett, Ryan
	8/31/2014	White, Chris
	SEPTEMBER	R, 2014
	9/1/2014	Bethel Thomp
	9/1/2014	Bequette, Jake
	9/1/2014	Boyce, Josh
	9/1/2014	Davis, Ja'Gare

JUNE, 2014	(continued)	
6/19/2014	Dunn, Reggie	Released
6/23/2014	Easley, Dominique	Signed/Draft Choice
6/23/2014	Martin, Chris	Signed
JULY, 2014		
7/16/2014	Armstead, Armond	Reserve/Retired
7/17/2014	Johnson, Jeremy	Released
7/17/2014	Wiggins, Reese Johnson, Derrick	Released
7/18/2014 7/18/2014	McDonald, Tyler	Signed Signed
7/20/2014	Byham, Nate	Signed
7/21/2014	Manumaleuna, Eathyn	Signed
7/21/2014	Epenesa, Seali'i	Released
7/23/2014	Orton, Greg	Signed
7/23/2014 7/25/2014	McDonald, Tyler Byham, Nate	Released Released
7/27/2014	Orton, Greg	Released
7/27/2014	Stanford, Cole	Signed
7/27/2014	Tyms, Brian	Signed
7/28/2014	Gaffney, Tyler	Claimed off Waivers
7/28/2014 7/28/2014	Hull, Josh Orton, Greg	Released Placed on Reserve/In
,,20,201	orton, orog	
AUGUST, 20		
8/2/2014	Stanford, Cole	Released
8/3/2014 8/10/2014	Morris, James Hartsock, Ben	Signed Signed
8/10/2014	Maneri, Steve	Signed
8/10/2014	Miller, Terrence	Signed
8/10/2014	Houston, Stephen	Released
8/10/2014	Jones, Justin	Released
8/10/2014 8/13/2014	Watson, Asi Bass, Ben	Released Acquired Via Trade (I
8/13/2014	Green, Justin	Traded to Dallas
8/13/2014	Worthy, Jerel	Acquired Via Trade (
8/13/2014	Miller, Terrence	Released
8/14/2014	Hartsock, Ben	Released
8/18/2014 8/18/2014	Jones, Justin Ott, Tyler	Signed Released
8/21/2014	Forston, Marcus	Released
8/21/2014	Williams, D.J.	Released
8/25/2014	Anderson, James	Released
8/25/2014	Kelly, Tommy	Released Released
8/25/2014 8/25/2014	Smith, Will Jones, Justin	Released
8/26/2014	Wright, Tim	Acquired Via Trade (
8/26/2014	Mankins, Logan	Traded to Tampa Bay
8/26/2014	Bass, Ben	Released
8/26/2014 8/26/2014	Hawkins, Travis Johnson, Derrick	Released Released
8/26/2014	Skinner, Deontae	Released
8/26/2014	Thomas, Jemea	Released
8/26/2014	Van Hooser, Wilson	Released
8/26/2014	Gaffney, Tyler	Placed on Reserve/In
8/26/2014 8/30/2014	Gordon, Cameron Aiken, Danny	Placed on Reserve/In Released
8/30/2014	Beauharnais, Steve	Released
8/30/2014	Bequette, Jake	Released
8/30/2014	Boyce, Josh	Released
8/30/2014 8/30/2014	Cave, Braxston Davis, Ja'Gared	Released Released
8/30/2014	Davis, Kanorris	Released
8/30/2014	Finch, Roy	Released
8/30/2014	Gallon, Jeremy	Released
8/30/2014	Gary, Shamiel	Released
8/30/2014 8/30/2014	Halapio, Jon Maneri, Steve	Released Released
8/30/2014	Martin, Chris	Released
8/30/2014	Manumaleuna, Eathyn	Released
8/30/2014	McCuller, Taylor	Released
8/30/2014	Swanson, Daxton	Released Released
8/30/2014 8/30/2014	Tuipulotu, L.T. Worthy, Jerel	Released
8/30/2014	Morris, James	Placed on Reserve/In
8/31/2014	Gaston, Bruce	Claimed off Waivers
8/31/2014	Quarles, Kelcy	Claimed off Waivers
8/31/2014 8/31/2014	Mallett, Ryan White, Chris	Traded to Houston Released
0/31/2014	WINC, CIIIS	INCICO3CU
SEPTEMBER	R, 2014	
9/1/2014	Bethel Thompson, M.	Signed to the practic
9/1/2014	Bequette, Jake	Signed to the practic
9/1/2014 9/1/2014	Boyce, Josh Davis, Ja'Gared	Signed to the practic Signed to the practic
9/1/2014	Davis, Kanorris	Signed to the practic
9/1/2014	Gray, Jonas	Signed to the practic
9/1/2014	Hughlett, Charley	Signed to the practic

Hughlett, Charley Martin, Chris

Skinner, Deontae

9/1/2014 9/1/2014 9/1/2014

9/1/2014

e/Retired ed ed d ed ed ed off Waivers (CAR) d on Reserve/Injured ed ed d d Via Trade (DAL) to Dallas d Via Trade (GB) ed ed ed ed d Via Trade (TB) to Tampa Bay d on Reserve/Injured on Reserve/Injured d ed ed ed d d ed ed ed ed d d d d on Reserve/Injured off Waivers (ARI) off Waivers (NYG) to Houston d

to the practice squad to the practice squad to the practice squad Signed to the practice squad



SEPTEMBER,	2014 (continued)
9/1/2014	Swanson, Daxton
9/1/2014	Jones, Don
9/1/2014	Barker, Chris
9/3/2014	Barker, Chris
9/3/2014	Reisner, Allen
9/3/2014	Thigpen, Marcus
9/3/2014	Bethel-Thompson, M.
9/3/2014	Davis, Kanorris
9/3/2014	Swanson, Daxton
9/3/2014	Gaston, Bruce
9/3/2014	Quarles, Kelcy
9/3/2014	Hughlett, Charley
9/4/2014	Aiken, Danny
9/4/2014	White, Chris
9/4/2014	Bethel-Thompson, M.
9/5/2014	Quarles, Kelcy
9/5/2014	Reisner, Allen
9/9/2014	Bethel-Thompson, M.
9/9/2014	Henderson, Cam
9/13/2014	Skinner, Deontae
9/13/2014	Fleming, Darius
9/16/2014	Fleming, Darius
9/16/2014	Hauptmann, Caylin
9/16/2014	Schwenke, Kona
9/16/2014	Henderson, Cam
9/16/2014	Thigpen, Marcus
9/17/2014	Swanson, Daxton

Signed to the practice squad Claimed off Waivers (MIA) Released Signed to the practice squad Signed to the practice squad Released from the practice squad Released from the practice squad Released Released Released Released Released

Released Signed Signed to the practice squad Signed to the practice squad Released from the practice squad Released from the practice squad Signed to the practice squad Signed from the practice squad Signed to the practice squad Signed to the practice squad Signed to the practice squad Released from the practice squad Released from the practice squad Released from the practice squad Signed to the practice squad Signed to the practice squad



Unofficial depth chart compiled by Patriots media relations, September 23, 2014

	Unomicial depth cha	art compiled by Patriots med OFFEI		2014
VR:	80 Danny Amendola	85 Kenbrell Thompkins	18 Matthew Slater	84 Brian Tyms
T:	77 Nate Solder	61 Marcus Cannon	65 Jordan Devey	
G:	61 Marcus Cannon	65 Jordan Devey		
:	62 Ryan Wendell	66 Bryan Stork		
G:	63 Dan Connolly	67 Josh Kline		
RT:	76 Sebastian Vollmer	61 Marcus Cannon	71 Cameron Fleming	
Έ:	87 Rob Gronkowski	47 Michael Hoomanawanui	81 Tim Wright	
VR:	11 Julian Edelman	17 Aaron Dobson	19 Brandon LaFell	
)B:	12 Tom Brady	10 Jimmy Garoppolo		
RB:	22 Stevan Ridley	38 Brandon Bolden	46 James Develin	
RB:	34 Shane Vereen	28 James White		
E:	50 Rob Ninkovich	DEFE 99 Michael Buchanan	74 Dominique Easley	
DT:	75 Vince Wilfork	96 Sealver Siliga	<u></u> <u>Bominque Edeley</u>	
DT:	94 Chris Jones	72 Joe Vellano		
RE:	95 Chandler Jones	90 Zach Moore	74 Dominique Easley	
В:	91 Jamie Collins	55 Deontae Skinner		
.В:	51 Jerod Mayo	59 Chris White		
.В:	54 Dont'a Hightower	55 Deontae Skinner		
CB:	24 Darrelle Revis	26 Logan Ryan	21 Malcolm Butler	
RCB:	37 Alfonzo Dennard	25 Kyle Arrington	39 Brandon Browner	
5:	23 Patrick Chung	30 Duron Harmon	43 Nate Ebner	
:	32 Devin McCourty	27 Tavon Wilson	29 Don Jones	
(:	3 Stephen Gostkowski	SPECIAL	TEAMS	
 P:	6 Ryan Allen			
I:	6 Ryan Allen			
n. PR:	11 Julian Edelman	80 Danny Amendola		
(R:	23 Patrick Chung	18 Matthew Slater		
.s:	48 Danny Aiken			
		PRONUNCIAT	ION GUIDE	
Alfonz ordai Domir	y Amendola 20 Dennard n Devey nique Easley en Gostkowski	am-men-DOLE-uh DENN-erd DEH-vee DAW-min-eek gost-COW-ski	Stevan Ridley Sealver Siliga Nate Solder Brian Tyms Shane Vereen	STEE-ven SIL-ver SEE-ling-gah SOLD-er TIMS vuh-REEN
	a Hightower	don-TAY	Ryan Wendell	when-DELL

HO-oh-mah-nah-wah-noo-wee Tavon Wilson

je-ROD

TAY-von

Michael Hoomanawanui

Jerod Mayo