JACKSONVILLE JAGUARS AT PATRIOTS

JACKSONVILLE JAGUARS AT NEW ENGLAND PATRIOTS NFL REGULAR SEASON WEEK 3 GAME RELEASE

SUNDAY, SEPTEMBER 27 1:00 P.M. ET GILLETTE STADIUM // FOXBOROUGH, MASS. REGULAR SEASON WEEK 3



JACKSONVILLE JAGUARS

ONE EVERBANK FIELD DRIVE | JACKSONVILLE, FL | 32202



WEEKLY GAME RELEASE

WWW.JAGUARS.COM | (904) 633-6000 | @JAGUARS

FOR IMMEDIATE RELEASE

JACKSONVILLE JAGUARS (1-1) AT NEW ENGLAND PATRIOTS (2-0)



SUNDAY, SEPT. 27 • 1:00 P.M. • GILLETTE STADIUM (68,756)

Tad Dickman - Sr. Manager, Public Relations • Alex Brooks - Public Relations Coordinator • John Gonoude - Public Relations Coordinator • Katie Vaughn - Communications Manager • Dan Edwards - Sr. Vice President, Communications



TUESDAY, SEPT. 22, 2015

THE OVERVIEW

• The Jacksonville Jaguars (1-1) travel on the road for the first time in 2015, as they face the New England Patriots (2-0) at Gillette Stadium in Foxborough, Mass., on Sunday, Sept. 27, at 1:00 p.m. ET. The Jaguars are coming off a 23-20 victory over the Miami Dolphins in Week 2 at EverBank Field. The Jaguars and Patriots have met six times in the regular season, with the Patriots leading the series, 6-0. In four postseason encounters between the clubs, the Patriots lead the series, 3-1. In their last matchup on Dec. 23, 2012, the Patriots defeated the Jaguars, 23-16, despite 348 passing yards from QB Chad Henne.

• This week's game marks the first of three consecutive road games for the Jaguars after they opened with home games the first two weeks. Following New England they will play at Indianapolis on Oct. 4 and Tampa Bay on Oct. 11. Over the next eight weeks the Jaguars will play only one game in Jacksonville, with five road games, one at EverBank Field, one in London and a bye week during that span.



YOUNG RECEIVERS

• In Week 2 vs. Miami, second-year WR **Allen Robinson** posted a career-high 155 receiving yards and two TDs on six receptions (25.8 rec. avg.). Robinson's 155 receiving yards were the most by a Jaguars player since WR **Justin Blackmon** in Week 6 of the 2013 season (14 receptions for 190 yards against Denver). At 22 years and 27 days old, Robinson became the youngest player in franchise history to register 150-plus receiving yards in a single game. Robinson was nominated for AFC Offensive Player of the Week, which will be announced on Wednesday morning.

• Making his 2015 debut after missing time due to a hamstring injury suffered in the preseason, second-year WR **Margise Lee** caught two passes for 27 yards and rushed once for 12 yards. Second-year WR **Allen Hurns** posted four receptions for 68 yards (17.0 rec. avg.), marking his second consecutive game with at least four receptions and 60 receiving yards (five catches for 50 yards in Week 1 vs. Carolina). This marked the ninth time in Hurns' career that he's registered four-plus receptions and the fifth time in the last seven games. Hurns has caught a pass in all 18 games to begin his career.



RISING TO THE OCCASION

• Jaguars second-year QB **Blake Bortles** completed 18 of 33 passes (54.5 comp. pct.) for 273 yards and two touchdowns in Week 2 vs. Miami. His 102.2 passer rating was the first 100-plus rating of his 16-game career. LT **Sam Young**, filling in for the injured **Luke Joeckel** (ankle), was part of an offensive line unit that did not allow a sack on 33 dropbacks. Sunday's game marked the first time the Jaguars did not allow a sack in the last 25 games (October 27, 2013 vs. San Francisco). Bortles has rushed for an 8.8 avg., the highest among all NFL QBs (min. six carries).



MYERS HITS HIS MARK

• First-year K **Jason Myers** converted all three FG attempts (27, 58 and 28 yards) and made both of his PAT attempts in Week 2 vs. Miami. Myers' 28-yard FG with 0:40 remaining in the fourth quarter would prove to be the game-winning kick, the first of his career. His 58-year field goal as time expired in the first half is the longest FG in the NFL this season and the second-longest in franchise history (**Josh Scobee**, 59 yards, October 3, 2010 vs. IND). Myers was nominated for AFC Special Teams Player of the Week, which will be announced on Wednesday.

COACH'S CORNER



Head Coach Gus Bradley on following Week 2's win: "We talk about [how] we treat them both the same prosperity and adversity. You have to have enough humility to identify your weaknesses and grow from it and move on. ... Now how do we respond to prosperity? That will be the challenge this week. They had a great look in their eye. They're very excited about moving on, learning from this film, and getting back to work."

ON THE CALL

BROADCAST INFORMATION: This week's game will be broadcast regionally on CBS and locally on WJAX-TV CBS-47. **Kevin Harlan** will handle the play-by-play duties with **Rich Gannon** providing analysis.

LOCAL RADIO BROADCAST INFORMATION: After a successful inaugural campaign in 2014, WJXL 1010-AM/92.5-FM returns as the team's radio broadcast partner in 2015, along with simulcast partner WGNE 99.9-FM. Jaguars radio broadcasts feature play-by-play announcer Frank Frangie joining former Jaguars Jeff Lageman and Tony Boselli in the booth, with Rick Ballou reporting from the sidelines. Jaguars.com reporter J.P. Shadrick co-hosts game day studio coverage alongside Mike Dempsey for the Jaguars radio network. The Publix tailgate show starts the game day broadcast three hours prior to kickoff.

NATIONAL RADIO BROADCAST INFORMATION: This Sunday's game will be broadcast nationally on Sports USA. Larry Kahn will handle the play-by-play duties with Hank Bauer providing analysis and Troy West reporting from the sideline.



MEDIA SCHEDULE

Wednesday, Sept. 23

	<u></u>
11:55-12:40 p.m	Locker room open for player interviews
11:55 a.m	QB Blake Bortles available
1:35-1:55 p.m	Practice open to media
3:15 p.m	Offensive Coordinator Greg Olson and Head
	Coach Gus Bradley available in TV studio

WEDNESDAY CONFERENCE CALLS Jaguars: Gus Bradley at 10:30 a.m., QB Blake Bortles at 3:20 p.m.

Patriots: Bill Belichick at 9:00 a.m., QB Tom Brady at 4:30 p.m.

Thursday, Sept. 24

11:40-12:00 p.m Practice open to media
1:30 p.m Defensive Coordinator Bob Babich and Head
Coach Gus Bradley available in TV studio
1:30-2:15 p.m Locker room open for player interviews

Friday, Sept. 25

10:00-10:20 a.m. Practice open to media 11:05 a.m. Head Coach **Gus Bradley** available in TV studio 11:05-11:50 a.m. Locker room open for player interviews

Saturday, Sept. 26

(Travel day - no media availability)

Sunday, Sept. 27

1:00 p.m. Kickoff at New England (Gillette Stadium)

WHO'S IN? WHO'S OUT?

WEEK 3 PROBABLE STARTERS



QB Blake Bortles is in his first full season as the Jaguars starting QB ... Captained his second career fourth-quarter game-winning drive in Week 2 vs. Miami ... Started final 13 games in 2014, setting franchise

single-season marks by a rookie with 2,908 yards and 280 completions.

OFFENSE

RB T.J. Yeldon has rushed more times (37 carries) than any other NFL rookie RB through the season's first two weeks ... Ranks third among NFL rookie RBs with 121 rushing yards ... At 21 years, 355 days, is JAX's youngest RB since **Maurice Jones-Drew** in 2006 (21 years, 276 days).

WR Allen Robinson led the Jaguars with a career-high 155 receiving yards and two TDs in Week 2 vs. Miami ... Is just the third player in franchise history to post 150+ receiving yards and multiple TDs in a single game ... Youngest AFC player to do so since Louis Lipps in 1984.

WR Allen Hurns is tied for the most receptions (nine) on the team, while ranking second in receiving yards (128) ... Had 68 yards in Week 2 vs. Miami, tied for the fourth-most in his career ... His 51 catches and six TDs in 2014 were the fourth-most by an undrafted rookie in NFL history.

TE Marcedes Lewis is in his 10th NFL season, all with the Jaguars ... Is one of six players all-time to play at least 10 seasons with the club ... In eight games in 2014, had 18 receptions for 206 yards and two TDs ... Is a former Pro Bowler (2010) and first-round pick (2006).

TE Clay Harbor started eight of 13 games in 2014 ... Led Jaguars TEs with a career-high 26 catches for 289 yards and one TD ... Career totals include 97 catches for 1,001 yards (10.3 avg.) and seven TDs ... Has 15 starts in 31 games since being claimed off waivers by JAX in 2013.

LT Luke Joeckel did not play in Week 2 vs. Miami after suffering an ankle injury in Week 1 vs. Carolina ... Has started each of his 22 career contests, including a career-high 16 starts at LT in 2014 ... Was selected by the Jaguars as the second overall pick in the 2013 NFL Draft.

LG Zane Beadles is in his second season with the Jaguars ... Has made 16 starts in each of his last four seasons ... Leads all offensive linemen that entered the league in 2010 with 80 games started ... Was named to his first career Pro Bowl in 2012 with DEN.

C Stefen Wisniewski was signed by JAX on 4/2/15, after spending his first four seasons with OAK ... Named the Jaguars' starting center on 8/24/15 ... Started all 16 games in 2014 ... Spent the last two seasons with Jaguars Offensive Coordinator Greg Olson with the Raiders.

RG Brandon Linder was named the opening day starter at RG for the second straight year ... Was the starting RG in each of his 15 games played as a rookie in 2014 ... Was originally selected by the Jaguars in the third round (93rd overall) of the 2014 NFL Draft.

RT Jermey Parnell was signed by JAX on 3/11/15, after spending parts of the last five seasons with DAL ... Blocked for the NFL's leading rusher (DeMarco Murray) and did not allow a sack in 2014 ... Has appeared in 16 games in each of the last two seasons (five starts in 2014 with Dallas).

DEFENSE

DE Chris Clemons registered the 67th sack of his 12-year NFL career in Week 1 vs. CAR ... His 67.0 career sacks are tied for the sixth-most by an undrafted player in NFL history ... Has tallied 9.0 sacks in 18 games (all starts) with the Jaguars since the start of 2014.

DT Tyson Alualu played in all 16 games as part of DL rotation in 2014, totaling 30 tackles (13 solo), two sacks, two TFL, and five QB hits ... Was the only Jaguars defensive player to start all 16 games from 2010-13 ... Originally selected by JAX as the 10th overall pick in the 2010 NFL Draft.

DT Roy Miller III re-signed with JAX in the offseason after originally joining them as an unrestricted free agent in 2013 ... Has missed only six games in seven NFL seasons, appearing in 92 overall (64 starts)... Started 14 games at DT in 2014, tallying 31 tackles (21 solo) and one sack.

DE Jared Odrick posted two tackles, one sack, one forced fumble, and one pass defensed against his former team in Week 2 vs. Miami ... Has played in 66 straight games dating back to 2011 ... Was signed by JAX on 3/11/15, after spending his first five seasons with the Dolphins.

OLB Telvin Smith leads the Jaguars with 18 tackles (13 solo) in 2015 ... Since becoming a full-time starter in Week 12 in 2014, has recorded 81 tackles (56 solo), most among all NFL players in that span ... Has posted nine-plus tackles in four straight games dating back to Week 16 in 2014.

MLB Paul Posluszny is one of only eight active NFL inside linebackers that has started at least 100 games (now 101) since the start of 2007 ... Is one of only three NFL players with at least 12.0 sacks and 12 INTs in that span ... Ranks second on the team with 16 tackles (15 solo).

OLB Dan Skuta was signed by JAX on 3/11/15, after spending the previous two seasons with SF ... Has registered a sack in four of his last six games ... Started a career-high 11 games in 2014, recording career bests in tackles (27), sacks (five), TFL (five), and FFs (three).

CB Davon House was signed by JAX on 3/11/15, after spending his first four seasons with GB ... Appeared in 13 games (four starts) in 2014 ... Has tallied double-digit passes defensed in each of the last three seasons ... Has played in three career postseason games.

FS Sergio Brown was signed by JAX on 3/11/15, after spending the last three seasons with IND ... Made a career-high eight starts in 15 games for the Colts in 2014 ... Has appeared in 10 postseason games between IND (2012-14) and NE (2010-11), including at least one each year.

SS Johnathan Cyprien is in his third straight season as the Jaguars' starting strong safety ... Led JAX with 111 tackles in 2014, ranking third among NFL DBs ... Has started each of his 31 games since entering the league in 2013 ... Was JAX's second-round pick in the 2013 NFL Draft.

CB Aaron Colvin started the season opener for the first time in his career in Week 1 vs. CAR ... Saw action in six games (one start) as a rookie ... Began his rookie season on reserve/physicaly unable to perform list after suffering an ACL injury at the 2014 Senior Bowl.



WEEK 3 INJURY REPORT



The following players will appear on the Jaguars' injury report for Week 3: LB **Thurston Armbrister** (Back), DE **Andre Branch** (Knee), SS **Johnathan Cyprien** (Calf), RB **Toby Gerhart** (Abdomen), CB **Dwayne Gratz** (Ankle), CB **Davon House** (Illness), LT **Luke Joeckel** (Ankle), WR **Marqise Lee** (Hamstring), RB **Denard Robinson** (Knee), DT **Sen'Derrick Marks** (Knee) and TE **Julius Thomas** (Hand).

2015 TEAM INFORMATION

स		2015 SCHEDULE (1-1)		
<u>Date</u> Sun. Sun.	Sept. 13 Sept. 20	<u>Opponent</u> CAROLINA PANTHERS MIAMI DOLPHINS	<u>Time/Result</u> L, 9-20 W, 23-20	
Sun.	Sept. 27	at New England Patriots	1:00 p.m. (CBS)	
Sun.	0ct. 4	at Indianapolis Colts	1:00 p.m. (CBS)	
Sun.	0ct. 11	at Tampa Bay Buccaneers	1:00 p.m. (CBS)	
Sun.	0ct. 18	HOUSTON TEXANS	1:00 p.m. (CBS)	
Sun.	0ct. 25	BUFFALO BILLS (London)	9:30 a.m. (CBS)	
Sun.	Nov. 1	BYE WEEK		
Sun.	Nov. 8	at New York Jets	1:00 p.m. (CBS)	
Sun.	Nov. 15	at Baltimore Ravens	1:00 p.m. (CBS)	
Thurs.	Nov. 19	TENNESSEE TITANS	8:25 p.m. (NFLN)	
Sun.	Nov. 29	SAN DIEGO CHARGERS	1:00 p.m. (CBS)	
Sun.	Dec. 6	at Tennessee Titans	1:00 p.m. (CBS)	
Sun.	Dec. 13	INDIANAPOLIS COLTS	1:00 p.m. (CBS)	
Sun.	Dec. 20	ATLANTA FALCONS	1:00 p.m. (FOX)	
Sun.	Dec. 27	at New Orleans Saints	1:00 p.m. (CBS)	
Sun.	Jan. 3	at Houston Texans	1:00 p.m. (CBS)	
All Game Times Eastern • Bold games: HOME				

STORYLINES

• NEW OFFENSE: Under the tutelage of new OC Greg Olson, sophomore QB Blake Bortles is in his first full season as the Jaquars starting QB.

2015 FREE AGENTS: S Sergio Brown, CB Davon House, DL Jared Odrick, OT Jermey Parnell, LB Dan Skuta, TE Julius Thomas, and C Stefen Wisniewski make up GM Dave Caldwell's impressive FA class.

• **YOUTH MOVEMENT:** In Week 1 vs. Carolina, players age 23-or-younger accounted for 187 of the Jaguars' 219 rushing yards (85.4%) and 406 of their 456 receiving yards (89.0%).

2015 TEAM CAPTAINS

• Offensively, 10th-year TE Marcedes Lewis (third consecutive year as captain), the team's longest-tenured player, and second-year QB Blake Bortles (first selection), who set multiple rookie QB records in 2014, will act as captains. On defense, ninth-year LB Paul Posluszny, who has amassed 1,079 career tackles in 101 games (all starts), will serve as one of Jacksonville's captains for the second consecutive season. For the special teams unit, fourth-year P Bryan Anger will serve as the captain for the first time in his career. Anger's 46.9 career-gross punting average is the highest mark in franchise history.



SAVE THE DATES

Below is a list of important upcoming events for all NFL teams:

Tuesday, Sept. 29: Priority on multiple waiver claims is now based on the current season's standing.

Tuesday, Oct. 20: Beginning the day after the conclusion of the sixth regular-season weekend and continuing through the day after the conclusion of the ninth regular-season weekend, clubs are permitted to begin practicing players on Reserve/Physically Unable to Perform and Reserve/Non-Football Injury or Illness for a period not to exceed 21 days. Players may be activated during the period or until 4 p.m., New York time, on the day after the conclusion of the 21-day period.

Tuesday, Nov. 3: All trading ends at 4 p.m., New York time.

Wednesday, Nov. 4: Players with at least four previous pension-credited seasons are subject to the waiver system for the remainder of the regular season and postseason.

Tuesday, Nov. 17: Signing period ends at 4 p.m., New York time, for Franchise Players who are eligible to receive Offer Sheets.

		÷				IANU	NUS			
<u>Teams</u>	<u>W</u>	<u>L</u>	<u>T</u>	<u>Home</u>	<u>Road</u>	<u>Div.</u>	<u>Con.</u>	<u>PF</u>	<u>PA</u>	<u>Streak</u>
Jaguars	1	1	0	1-1	0-0	0-0	1-0	32	40	Won 1
Titans	1	1	0	0-0	1-1	0-0	0-1	56	42	Lost 1
Texans	0	2	0	0-1	0-1	0-0	0-1	37	51	Lost 2
Colts	0	2	0	0-1	0-1	0-0	0-2	21	47	Lost 2

ALL SUITH STANDINGS



ALCON Y

BY THE NUMBERS

396

In their win against the Dolphins in Week 2, the Jaguars produced 396 total net yards, the team's most since Dec. 23, 2012 vs. New England (436). It was also just the third time in franchise history that Jacksonville registered at least 375 total net vards without allowing a sack or turnover.

231.5

In 2015, the Jaguars offense ranks third in the NFL with an average 231.5 net yards in the first half of games, trailing only Pittsburgh (246.0) and Cincinnati (240.5) in that category.

155

In Week 2 vs. Miami, WR Allen Robinson recorded a career-high 155 receiving yards on six catches, including two TDs (his first multi-TD game). At 22 years, 27 days old, Robinson became the youngest player in franchise history to register 150-plus receiving yards in a single game.

102.2

QB Blake Bortles produced a career-high 102.2 quarterback rating in Week 2 vs. Miami. Bortles (18 of 33, 273 passing yards, two TDs) became the yougnest Jaguars QB to record a 100-plus QB rating since a 23-year-old Byron Leftwich (132.4) on Oct. 5, 2003 vs. San Diego (min. 20 attempts).

58

K **Jason Myers** made a career-long 58-yard FG against the Dolphins in Week 2, the second-longest FG in franchise history (Josh Scobee - 59 yards on Oct. 3, 2010 vs. Indianapolis). It is the longest FG made by an NFL kicker in 2015.

Since the start of 2013, Jacksonville's "D" leads the NFL with 23 forced fumbles in road games (also first with 15 fumble recoveries).



JAGUARS IN LONDON

• On Aug. 21, 2012, the Jaguars made history by becoming the first NFL team to commit to playing four home games at London's historic Wembley Stadium. With the goal of raising the profile of the franchise and the community, Jaguars Owner Shad Khan, along with NFL Commissioner Roger Goodell, declared that the Jaguars would play one game each season in the United Kingdom from 2013-16. "The Jacksonville Jaguars will be a bold and ambitious NFL franchise," stated Khan.

• In 2015, the Jaguars will face the Buffalo Bills on Oct. 25 in a Week 7 match-up at Wembley Stadium. The NFL announced June 3 that it selected Yahoo! Inc. as its exclusive partner to deliver the first-ever live stream of an NFL game to a global audience across mobile devices for free. CBS will broadcast the game in the Jacksonville and Buffalo markets.

JAGUARS ALL-TIME RECORD IN LONDON (2013-14)

Date	Week	Opponent	Result	Attendance
11/9/14	10	Dallas Cowboys	L, 17-31	83,603
10/27/13	8	San Francisco 49ers	L, 42-10	83,559

WHAT THEY'RE SAYING

QUOTE OF THE WEEK

"We talk about [how] we treat them both the same - prosperity and adversity. You have to have enoug humility to identify your weaknesses and grow from it and move on, so that's the challenge for us all. I think we identified how we can respond to adversity. Now how do we respond to prosperity? That will be the challenge this week. They had a great look in their eye. They're very excited about moving on, learning from this film, and getting back to work."

- Head Coach Gus Bradley on moving on from the Jaguars' win against the Dolphins

Florida Times-Union columnist Gene Frenette on the positivity of the Jaguars' locker room: "Talk among players about Gus Bradley's reputation, that Jacksonville is home to the Dr. Phil of NFL coaches, has been spreading around league locker rooms for two years. It's no longer a well-kept secret ... Of the seven unrestricted free agents who signed with the Jaguars this past offseason, all of them had either been intrigued by stories of Bradley's all-positive-all-the-time approach or cited it as a major reason for coming to Jacksonville."

Head Coach Gus Bradley on the makeup of the Jaguars 2015 roster: "I'm very excited about this team, very excited about the talent level that we have and we're always competing. We're always trying to improve the roster. I think that's no news for us as a coaching staff - that's our mentality. Yes, I am pleased with development. ... We have some really sharp players that have a passion for the game. That's what I'm most pleased with, as well as our talent level. There are some guys on the team you may not know a lot about, but that's our job to develop them to be those guys that are playmakers."

Panthers Head Coach Ron Rivera on the Jaguars' new offense: "Greg Olson is going to do what he does. Again, all you try to do is know who he is and try to prepare your guys the best you can. ... I like the things they do offensively. He's aggressive, some misdirection stuff, he's got some very good tools. I like the running backs, those guys are young men that give some explosive ability. I like the tight end group and I like the wide receivers. It's a good, young football team that's developing and getting better and better. They've done a nice job and I have a lot of respect for Gus Bradley."

Head Coach Gus Bradley on QB Blake Bortles' mindset: "One of his greatest attributes is that he plays with the absence of fear. He has no fear and that's why we drafted him. That mindset, that is who he is. He has great toughness. You can do two things: You can coach him out of that or say that's an asset. The team rallies around it and we don't want to change who he is."

ESPN.com's Mike DiRocco on QB Blake Bortles' second-year development: "Why has Bortles looked so much better? His improved mechanics -- he shortened his windup, lengthened his follow-through and cleaned up some footwork -- have improved his accuracy. He's hitting receivers in stride on crossing routes, fitting throws into small windows and putting balls where they're going to be catches by his receivers or incompletions. ... Bortles has said several times that he likes new coordinator Greg Olson's offense because it fits the team's personnel. That has allowed him to be more comfortable, both on the field and in the meeting room, and his performance reflects it."" Head Coach Gus Bradley on the improvements made by the Jaguars' offensive line: "I think the guys that played a lot last year – Luke Joeckel, [Brandon] Linder, Zane Beadles – we've seen really good improvement from them. I think that year of experience helped them, especially Luke and Linder. The players did great work in the offseason and improved there. I think the acquisitions, to bring guys in like [Stefen] Wisniewski and Jermey Parnell has really, really helped us as an offensive line group. Their experience and professionalism has brought a certain standard to that group. That's been very good. On top of that, the scheme. 'Oly' [Greg Olson], the scheme he brought in, the conviction. It's a definite system and these guys have really worked hard and studied and done a good job of buying into that."

DL Jared Odrick on beating the Dolphins in Week 2: "I have to tell you guys that I was lying the whole week. I was just lying all week. Yeah, it did feel kind of personal. I grinded all week and I was very excited. ... It feels good to say that we got a win. I've just got to thank my teammates for being able to put me in this position."

LB Paul Posluszny on the Jaguars' confidence in LB Dan Skuta: "I think he's done a great job. He's the perfect type of player for that position. It's a little bit unique for a linebacker because you have to be able to rush, which Dan has a great ability to do. We also ask that guy to be physical in the run game, drop back in the coverage. You have to be very talented to play that position to be able to do multiple things. That's why Dan does such a good job of it. He's able to do everything that he's asked."

General Manager Dave Caldwell on the Jaguars' faith in rookie K Jason Myers: "The only thing that he's missing is the experience, and he's going to get that through this process. We said that this is a young guy that we can grow with as a team and as a franchise. As you've seen at practice, he has a very strong leg and has been exceptionally accurate not only in games, but throughout practice and throughout scrimmages. At the end of the day, there was a resounding feeling that whatever happened, we did not want to lose Jason for the future. Part of the deal was, to be brutally honest, a year from now, if we had to address the kicker situation, we didn't know if we would find somebody equally as good as what we had in Jason at this point in time."

LB Telvin Smith on appreciating Jacksonville's fans: "That's one thing I love about the Jacksonville fans – they keep coming out and supporting us. That's what it's going to take. It's going to take the whole city. We need the team, the workers, the fans. Everybody has to come together and we're going to take it all the way. For them to stay in the game the way they did and for us to keep battling the way we did, it just all came together today."

Ż	-6	X.

SERIES HISTORY



JAGUARS vs. PATRIOTS SERIES HISTORY

<u>Date</u>	Location	<u>Result</u>	Attendance
12/23/2012	Jacksonville	Patriots, 23-16	70,251
12/27/2009	New England	Patriots, 35-7	68,756
12/24/2006	Jacksonville	Patriots, 24-21	67,164
12/14/2003	New England	Patriots, 27-13	68,436
12/07/1997	Jacksonville	Patriots, 26-20	73,446
09/22/1996	New England	Patriots, 28-25 (OT)	59,446

2015 MEASURABLES

Category	<u>Jaguars</u>	Patriots
Record		
Points Scored		
TDs Scored		
Rushing TDs Scored		1
Passing TDs Scored		7
Points Against	40	
TDs Allowed		7
Rushing TDs Allowed		
Passing TDs Allowed		
Time of Possession Avg		
KOR Avg. For		
KOR Avg. Against		
PR Avg. For		
PR Avg. Against		
Sacks		
Sacks Allowed		
Interceptions Made		
Interceptions Thrown	2	0

2015 NFL RANKINGS

OFFENSE						
Jaguars Patriots						
<u>Category</u>	Stats	<u>Rank</u>	<u>Stats</u>	<u>Rank</u>		
Total Offense	330.5	21	434.0	2		
Rush Offense	109.5	17	68.0	28		
Pass Offense	221.0	18	366.0	1		
Points Per Game	16.0	30	34.0	2		
3rd-Down Off. %	30.8	27	47.6	6t		
4th-Down Off. %	50.0	13t	0.0	22t		
Red Zone Off. (TD%)	33.3	28t	77.8	7		
DEFENSE						
Jaguars Patriots						
Category	<u>Stats</u>	<u>Rank</u>	<u>Stats</u>	<u>Rank</u>		
Total Defense	324.5	9	406.5	29		
Rush Defense	73.5	5	147.0	28		
Pass Defense	251.0	20	259.5	22		
Points Per Game	20.0	9	26.5	23		
3rd-Down Off. %	40.6	17	39.3	15t		
4th-Down Off. %	50.0	16t	100.0	25t		
Red Zone Off. (TD%)	60.0	17t	83.3	29t		
TEAM						
Jaguars Patriots						
Category	<u>Stats</u>	<u>Rank</u>	<u>Stats</u>	<u>Rank</u>		
Turnover Diff.	(-2)	24t	(+2)	4t		
Penalties	12	4t	18	24t		
Penalty Yards	118	11	183	28		

2015 JAX-N	E LEADERS
PASSING YARD Blake Bortles456 (3/2)	<u>S (TDs/INTs)</u> Tom Brady754 (7/0)
T.J. Yeldon121 (3.3)	Dion Lewis
<u>RECEIVING YAR</u> Allen Robinson 182 (7) Allen Hurns 128 (9) Rashad Greene 35 (9)	DS (CATCHES) Rob Gronkowski207 (12) Julian Edelman194 (22) Dion Lewis149 (10)
POIN Jason Myers14 Allen Robinson12 Rashad Greene6	I <u>TS</u> Rob Gronkowski 24 Stephen Gostkowski 20 Julian Edelman 12
INTERCEPTION Paul Posluszny1 (19)	<u>NS (YARDS)</u> Duron Harmon2 (20) Malcolm Butler1 (9)
Chris Clemons 1.0 (-11)	Chandler Jones 3.0 (-26)
Telvin Smith18 (13 solo)	Dont'a Hightower20 (14 solo)
	PASSING YARD Blake Bortles

FIELD GOALS (%)

Stephen Gostkowski ... 4/4 (100.0) Jason Myers 4/5 (80.0)

MILESTONE WATCH

In Week 1 vs. Carolina, LB Paul Posluszny appeared in his 100th career NFL game (all starts). Against the Dolphins in Week 2, P Bryan Anger made his 50th career NFL appearance. Below is a look at what other Jaquars milestones are on the horizon for the 2015 season:

• TE Marcedes Lewis is three receiving TDs away from tying Keenan McCardell (190, 1996-2001) for second in franchise history (fifthmost TDs overall by a Jaguars player) ... 20 receptions away from tying Maurice Jones-Drew (335, 2006-13) for third ... Eight games away from tying Rashean Mathis (137, 2003-12) for sixth ... 28 points away from tying Keenan McCardell (190, 1996-2001) for seventh ... One start away from tying Donovin Darius (115, 1998-2006) for eighth ... Lewis is also 211 receiving yards shy of 4,000 for his career.

• DE Chris Clemons is two games away (148) from 150 career outings.

• LB Dan Skuta is 12 tackles away (88) from reaching 100 career stops. • TE Clay Harbor and RB Toby Gerhart each need three more catches

(97) to reach 100 for their careers.

ON THIS DATE

Sept. 27, 2009: Jacksonville defeated Houston, 31-24, in a Week 3 road victory, snapping an 0-2 start to the season. The Jaguars were led by RB Maurice Jones-Drew (23 rushes, 119 yards), who produced a career-high-tying three rushing TDs, all of which either erased a deficit or broke a tie in the game. QB David Garrard (18 of 30, 214 passing yards), who also had a rushing TD, connected with WR Mike Sims-Walker on a team-high six catches for 81 yards.

JAGUARS vs. PATRIOTS

• **SERIES-LY SPEAKING:** The Jaguars and Patriots are entering their seventh regular season meeting and 11th game overall (including playoffs). In the series, New England holds a 6-0 advantage in the regular season, as well as a 3-1 lead in postseason play. Jacksonville's only win vs. the Patriots happened before the **Bill Belichick** era (2000-present) at home on Jan. 3, 1999 in the AFC Wild Card game (W, 25-10).

• **REMEMBER WHEN:** In their last showdown, Jacksonville produced 436 yards of total offense, its most at home since Nov. 14, 2010 vs. Houston (491 total yards). QB **Chad Henne** threw for 348 yards, the highest single-game total by a Jaguars QB at home since **Mark Brunell** on Nov. 21, 1999 vs. New Orleans (351 passing yards).

• **IN NEW ENGLAND:** The Jaguars travel to Gillette Stadium for the first time since Dec. 27, 2009, when they fell to the Patriots, 35-7. During the regular season, Jacksonville is 0-3 all-time in New England (0-6 including playoffs), and has been outscored by an average 15.0-point margin (30.0-15.0) in those games.

• **CLOSE CALLS:** In the regular season, four of the Jaguars' six losses vs. New England have been decided by just one possession. In the 2012 match-up, Jacksonville was ahead, 10-0, early in the first quarter and maintained the lead until the Patriots tied the game, 13-13, at the half. That Jaguars lost by a 23-16 score.

• **MARGIN OF ERROR:** The points per game averages for the all-time series place New England ahead of Jacksonville by a 27.1-17.0 (+10.1) difference. The Jaguars have produced three 20-point outings vs. the Patriots, including a series-high 25 points in 1996 (L, 28-25 (OT)).

• **TOP PERFORMANCES:** Dating back to their first meeting in 1996, the Jaguars have produced three 100-yard receiving games (152 - **Keenan McCardell** in 1997; 115 - **Andre Rison** in 1996; 101 - **Willie Jackson** in 1996), two 300-yard passing games (432 - **Mark Brunell** in 1996; 348 - **Chad Henne** in 2012), and one 100-yard rushing game (131 - **Maurice Jones-Drew** in 2006) against the Patriots. Jacksonville has never had a 100-yard rushing performance in New England.

• **EARLY MEETINGS:** This weekend marks the first time Jacksonville has faced New England in the season's first half since Sept. 22, 1996 (L, 28-15 (OT)) at home. The Jaguars and Patriots have played each other five consecutive times in the month of December from 1997-2012.

• **BRADLEY vs. BELICHICK:** Head Coach **Gus Bradley** has faced New England only once in his NFL coaching career on Oct. 14, 2012, when he was Seattle's defensive coordinator (2009-12). After trailing, 17-10, after the first half, the Seahawks allowed just six points in the final two quarters to defeat the Patriots, 24-23, in Seattle.

• **SNAP THE STREAK:** Since 2011, the Jaguars have lost seven straight games against AFC East opponents. The last time Jacksonville won against an AFC East team was on Oct. 10, 2010 at Buffalo (W, 36-26). Overall, the Jaguars are 12-21 (.364) vs. the AFC East.

DID YOU KNOW?

432 On Sept. 22, 1996, Jaguars QB **Mark Brunell** threw for a career-high 432 yards at New England, setting the franchise record for most passing yards in a single game. Since the 1970 merger, only two other NFL quarterbacks have thrown for at least 400 yards against the Patriots.

MOST SINGLE-GAME PASSING YARDS vs. NEW ENGLAND (Since 1970 merger)

<u>Rk.</u>	<u>Player (Team)</u>	<u>Date</u>	Comp./Att.	<u>Yards</u>	<u>TDs</u>
1.	Dan Marino (Mia.)	09/04/1994	23/42	473	5
2.	Peyton Manning (Den.)	11/02/2014	34/57	438	2
3.	Mark Brunell (Jax.)	09/22/1996	23/39	432	3



SERIES RECORDS

PASSING vs. NEW ENGLAND

<u>Most Yards Passing</u>					
432	Mark Brunell	9/22/96	A	L, 28-25 (OT)	
348	Chad Henne	12/23/12	Н	L, 23-16 `´	
288	David Garrard	12/14/03	A	L, 27-13	

Most Pass Attempts

51 Chad	Henne	12/23/12	Н	.L, 23-16
42 Mark	Brunell	. 12/7/97	.Н	.L. 26-20
		12/14/03		

Most Pass Completions

29	Chad	Henne	12/23	3/12	H	L,	23-16	
	Mark							
	Mark							

Most Touchdown Passes

Most Interceptions Thrown

3.	Chad Henne	12/23/12	Н	L, 23-16
	David Garrard			
	David Garrard			

Highest Completion Percentage (Min. 20 Attempts)

76.0 David Garra	rd 12/27/09	AL, 35-7	
		HL, 24-21	L
		HL, 26-20	

Highest Passer Rating (Min. 20 Attempts)

113.5 David Garrard 12/24/06HL	, 24-21
112.3 Mark Brunell 9/22/96	
92.5 Mark Brunell 12/7/97	

RUSHING vs. NEW ENGLAND

Most Rushing Yards

131 Maurice Jones-Drew	12/24/06	н н	L, 24-21
63 Maurice Jones-Drew.			
57 Fred Taylor	12/14/03	A	L, 27-13

Most Rushing Attempts

24	Natrone Means	12/7/97	ΗL	, 26-20
	Maurice Jones-Drew.			
18	Maurice Jones-Drew.	12/27/09	ΑL	, 35-7

Most Rushing Touchdowns

2.		12/24/06	H .	L, 24-21
	David Garrard			
	Natrone Means			

Highest Rushing Average (Min. 10 Attempts)

6.9 Maurice Jones-Drew. 12/24/06	L
4.2 Montell Owens 12/23/12 H	
3.6 Fred Taylor 12/14/03 A L, 27-13	

RECEIVING vs. NEW ENGLAND

Most Receptions

11 Keenan Mc	Cardell 12/7	/97	.HL	, 26-20
7Justin Blac	kmon 12/23	3/12	.HL	, 23-16
6 Several play		,		

Most Receiving Yards

152 Keenan McCardell	12/7/97	Н	L, 26-20
115 Andre Rison	9/22/96	A	L, 28-25 (OT)
101Willie Jackson			

Most Receiving Touchdowns

2Keenan McCardell	12/7/97	Нн	.L, 26-20
2 Andre Rison	9/22/96	A	.L, 28-25 (OT)
1Several players tied			



CROSSING PATHS

CURRENT JAGUARS, FORMER PATRIOTS

Jaguars S Sergio Brown was originally signed by the Patriots as an undrafted free agent in 2010. In two seasons with New England (2010-11), Brown appeared in 26 games (three starts), recording 34 tackles (25 solo), one interception, one pass defensed, and one fumble recovery.
Jaguars DBs Coach DeWayne Walker served as New England's secondary coach during the 1998-2000 seasons. His final season was Patriots Head Coach Bill Belichick's (2000-present) first in Foxborough.

NFL CONNECTIONS

• Patriots CB **Tarell Brown** (2007-13) played for San Francisco during the same period Jaguars WRs Coach **Jerry Sullivan** (2005-10) held the same title with the 49ers. Brown also played for Oakland in 2014, both Jaguars Offensive Coordinator **Greg Olson**'s and C **Stefen Wisniewski**'s last season with the Raiders.

• Patriots DL Alan Branch played alongside Jaguars DL Chris Clemons in Seattle from 2011-12. Jaguars Head Coach Gus Bradley (2009-12), Asst. Offensive Line Coach Luke Butkus (2010-11), LBs Coach Robert Saleh (2011-13) and DL Coach Todd Wash (2011-12) were all Seahawks coaches in that span.

• Branch (2013) and Patriots TE Scott Chandler (2010-14) were teammates with Jaguars OT Sam Young (2013) in Buffalo. Chandler also played with Jaguars LB Paul Posluszny on the Bills in 2010. Both Branch and Chandler were in Buffalo when Jaguars Asst. Head Coach & Offensive Line Coach Doug Marrone served as the Bill's head coach from 2013-14.

 Patriots Offensive Line Coach Dave DeGuglielmo served in the same role in Miami from 2009-11, when Jaguars DL Jared Odrick (2010-14) and QB Chad Henne (2008-11) played for the Dolphins. Patriots TEs Coach Brian Daboll was Miami's offensive coordinator in 2011.

• Odrick was also teammates with Patriots LB **Jonathan Freeny** on the Dolphins during the 2012-14 seasons.

• Jaguars DT **Roy Miller III** was teammates with Patriots RB **LeGarrette Blount** in Tampa Bay from 2010-12. Also during that time, Jaguars DL Coach **Todd Wash** (2007-10) and Defensive Quality Control Coach **Dan Shamash** (2012-13) were part of the Buccaneers' coaching staff.

• Shamash was on the same coaching staffs as Patriots TEs Coach **Brian Daboll** with the Jets (2008) and Browns (2009-10) as well.

• Jaguars G **Zane Beadles** was a Broncos rookie in 2010, which was Patriots Offensive Coordinator/QBs Coach **Josh McDaniels**' (2009-10) final season as Denver's head coach.

Patriots DL Coach Brendan Daly held the same title in Minnesota during Jaguars RB Toby Gerhart's last two Vikings seasons (2012-13).
Jaguars TE Clay Harbor and Patriots RB Dion Lewis were teammates in Philadelphia from 2011-12.

• Patriots RB **Travaris Cadet** was a rookie in New Orleans during Jaguars Special Teams Coordinator **Mike Mallory**'s final season with the Saints during the 2012 campaign.

COLLEGE CONNECTIONS

• Patriots Special Teams Coach **Joe Judge** was a football analyst at the University of Alabama from 2009-11, winning two National Championships in 2009 and 2011. During that time, Jaguars LS **Carson Tinker** (2011-12) and Patriots LB **Dont'a Hightower** (2008-11) and TE **Michael Williams** (2009-12) played for the Crimson Tide.

• Jaguars DT **Roy Miller III** (2005-08) and Patriots CB **Tarrell Brown** (2003-06) were teammates at Texas, where they were members of the Longhorns' 2005-06 National Championship team.

• Patriots LBs Coach **Patrick Graham** was a defensive graduate assistant on Notre Dame's coaching staff during the 2007-08 seasons, when Jaguars S **Sergio Brown** (2006-09) and OT **Sam Young** (2006-09) played for the Fighting Irish.

• Jaguars CB **Demetrius McCray** (2009-12) and Patriots RB **Travaris Cadet** (2009-11) played together at Appalachian State.

• Jaguars S **Josh Evans** and Patriots DL **Dominique Easley** were teammates at Florida during the 2010-12 seasons.

SERIES STANDOUTS

QB CHAD HENNE

• In eight career games vs. New England (seven with Miami, one with Jacksonville), Henne has completed 141 of 240 passes for 1,694 yards, seven TDs, and nine INTs, producing a 74.5 quarterback rating.

• Four of Henne's 12 career 300-yard passing games have come against the Patriots, including a career-high 416 yards on Sept. 12, 2011 with Miami at home. In his last game vs. New England on Dec. 23, 2012, Henne threw for 348 yards, the second-most by a Jaguars QB against the Patriots (**Mark Brunell** on Sept. 22, 1996 - 432 yards).

RB BERNARD PIERCE -

• On Dec. 22, 2013 with Baltimore, Pierce posted a career-high 27 receiving yards on three catches against New England.

• Pierce faced the Patriots in the playoffs twice when he played for the Ravens. During Baltimore's Super Bowl XLVII title run, Pierce ran the ball nine times for 52 yards in the Ravens' 28-13 win over New England in the AFC Championship game on Jan. 20, 2013.

RB TOBY GERHART -

• Gerhart caught five passes for a career-high 67 receiving yards in his only career game against New England (at Gillette Stadium) on Oct. 31, 2010 with Minnesota. His five receptions were the second-most in his career (eight on Dec. 4, 2011 vs. Denver with the Vikings).

TE MARCEDES LEWIS -

• Lewis has registered four receptions for 27 yards in three career regular season games against the Patriots. In the Divisional Round vs. New England on Jan. 12, 2008 (L, 20-31), Lewis caught four passes for 74 yards, both career bests in postseason play.

TE JULIUS THOMAS

• For his career, Thomas has opposed the Patriots once in the playoffs and once in the regular season. In the AFC Championship game on Jan. 19, 2014 with Denver, Thomas tallied playoff career bests with eight receptions and 85 yards in the Broncos' 26-16 victory vs. New England.

DL JARED ODRICK

• Odrick faced the Patriots eight times with the Dolphins from 2011-14. On Oct. 27, 2013 at New England, Odrick sacked Patriots QB **Tom Brady** twice for his first career multi-sack game. Odrick also notched his only career INT on Sept. 12, 2011 vs. Brady in Miami, which he returned for an impressive 39 yards.

DE CHRIS CLEMONS -

• Clemons has played against the Patriots just once in his 12-year NFL career, doing so on Oct. 14, 2012 with the Seahawks. In that game, Clemons posted four tackles (three solo), including one sack.

<u>DE TYSON ALUALU</u> ·

• In his only career appearance vs. New England (Dec. 23, 2012 at EverBank Field), Alualu produced two tackles and one of his career-high-tying 3.5 sacks in 2012 (also 3.5 sacks in 2010).

DT ROY MILLER III -

• On Oct. 25, 2009 with the Buccaneers, Miller III recordered a career-high-tying four tackles against the Patriots (also Dec. 17, 2011 vs. Dallas and Nov. 28, 2010 at Baltimore).

LB PAUL POSLUSZNY -

• Posluszny registered a first-quarter interception against Patriots QB **Tom Brady** on Dec. 20, 2009 with the Bills. Posluszny became Buffalo's first LB to post INTs in back-to-back games since 1995 that day.

THE LAST TIME THEY MET



The Jaguars scored first and led early, but were unable to reach the end zone on their final two possessions of the game before falling to the New England Patriots, 23-16, in their home finale. The game went down to the final play, with the Jaguars trailing by seven and set up at the New England 12-yard line, but Chad Henne's throw into the end zone was intercepted by Patrick Chung. The game opened with Jacksonville marching 78 yards in nine plays, and Henne hit Justin Blackmon in the back of the end zone with a three-yard scoring pass. On the Patriots' second play, Tom Brady was intercepted by Chris Prosinski, and the Jaguars kept the momentum going with Josh Scobee's 41-yard field goal capping the eight-play drive which gave Jacksonville a 10-0 lead. New England countered with a 25-yard Stephen Gostkowski field goal before Brady was intercepted again in the first quarter, this time by Derek Cox. A 53-yard catch-and-run completion from Henne to Montell Owens got the Jaguars into field goal range, and Scobee's 35-yarder made it 13-3. But the Patriots scored on their next two possessions with a 49-yard field goal capping an 11-play drive and Brady's 14-yard touchdown pass to Danny Woodhead finished a 10-play drive which tied the score, 13-13, with 18 seconds remaining in the first half. New England opened the third quarter with another 10-play drive, resulting in a 38-yard field goal for their first lead at 16-13. Wes Welker's one-yard touchdown catch at the start of the fourth quarter gave the Patriots a 10-point lead at 23-13, and the Jaguars responded with 42-yard Scobee field goal to remain within a touchdown. The Jaguars defense forced the Patriots to punt on each of their last two possessions, giving the offense the ball at the Jacksonville 34- and 38-yard lines. On the first Jaguars possession, they advanced to a first-and-goal at the New England one-yard line, but a false start penalty and a sack backed them up before Henne was intercepted by Chung at the one. On the final series of the game, the Jaguars marched to the Patriots 12-yard line with eight seconds remaining. Under pressure, Henne lofted a pass into the end zone where Chung made his second interception. In addition to the two interceptions, the Jaguars defense sacked Brady a season-high three times with one each by Russell Allen, Jeremy Mincey, and Tyson Alualu.

JACKSONVILLE JAGUARS (Head Coach: Mike Mularkey)

OFFENSE		DEFEN	ISE				
WR 84	C. Shorts	LDE	58	J. Babin			
LT 75	E. Monroe	DT	93	T. Alualu			
LG 67	A. Pasztor	DT	99	C. Mosley			
C 63	B. Meester	RDE	94	J. Mincey			
RG 77	U. Nwaneri	OLB	52	D. Smith			
RT 68	G. Whimper	MLB	51	P. Posluszny			
TE 89	M. Lewis	OLB	50	R. Allen			
QB 7	C. Henne	LCB	20	M. Harris			
WR 16	J. Shipley	RCB	21	D. Cox			
QB 14	J. Blackmon	SS	26	D. Landry			
RB 24	M. Owens	FS	42	C. Prosinski			
NEW ENGLAND PATRIOTS (Head Coach: Bill Belichick)							

NEW ENGLAND PAIRIOIS (Head Coach: Bill Belichick)

OFFENSE					NSE	
	ΤE	86	D. Fells	LE	50	R. Ninkovich
	LT	77	N. Solder	DT	75	V. Wilfork
	LG	70	L. Mankins	DT	71	B. Deaderick
	С	62	R. Wendell	RE	95	C. Jones
	RG	63	D. Connolly	LB	51	J. Mayo
	RT	76	S. Vollmer	LB	54	D. Hightower
	ΤE	81	A. Hernandez	LCB	32	D. McCourty
	QB	12	T. Brady	RCB	24	K. Arrington
	ΤE	47	M. Hoomanawanui	S	28	S. Gregory
	WR	85	B. Lloyd	S	25	P. Chung
	RB	22	S. Ridley	DB	23	M. Cole

	1	2	3	4	ОТ	TOTAL	FG (MADE) & MISSED
NEW ENGLAND PATRIOTS (11-4)	3	10	3	7		23	S. Gostkowski (25, 49, 38)
JACKSONVILLE JAGUARS (2-13)	10	3	0	3		16	J. Scobee (41), 43WL, (35, 42)

PATRIOTS						JAGUARS						
RUSHING	ATT	YDS	AVG	LG	TD	RUSHING		ATT	YDS	AVG	LG	TD
S. Ridley	18	84	4.7	16	0	M. Owens		10	42	4.2	14	0
W. Welker	1	9	9.0	9	0	R. Murphy		10	29	2.9	8	0
D. Woodhead	3	7	2.3	4	0	C. Henne		2	22	11.0	15	0
B. Bolden	5	3	0.6	4	0	G. Jones		1	0	0.0	0	0
Total	27	103	3.8	16	0	Total		23	93	4.0	15	0
PASSING ATT C	MP YDS	<u>SK/YD</u>	TD	LG IN	RT	PASSING	ATT C	MP YD	<u>SK/YI</u>	<u>D TD</u>	LG IN	RT
T. Brady 41	24 267	3/21	2	32 2	73.9	C. Henne	51	29 34	3 1/5	5 1	53 3	59.9
Total 41	24 267	3/21	2	32 2	73.9	Total	51	29 34	3 1/5	51	53 3	59.9
RECEIVING	REC	YDS	AVG	LG	TD	RECEIVING		REC	YDS	AVG	LG	TD
W. Welker	10	88	8.8	25	1	J. Blackmon		7	79	11.3	18	1
B. Lloyd	6	62	10.3	16	0	C. Shorts		6	54	9.0	18	0
M. Hoomanawanui	2	46	23.0	32	0	J. Shipley		5	82	16.4	36	0
D. Woodhead	2	38	19.0	24	1	M. Owens		4	77	19.3	53	0
D. Branch	2	12	6.0	6	0	M. Lewis		4	27	6.8	9	0
A. Hernandez	1	13	13.0	13	0	T. Clemons		1	17	17.0	17	0
D. Fells	1	8	8.0	8	0	I. Stanback		1	6	6.0	6	0
						G. Jones		1	6	6.0	6	0
Total	24	267	11.1	32	2	Total		29	348	12.0	53	1
INTERCEPTIONS	<u>N0</u>	YDS	<u>AVG</u>	LG	TD	INTERCEPTIC	<u>DNS</u>	NO	YDS	AVG	LG	<u>TD</u>
P. Chung	2	27	13.5	27	0	C. Prosinski		1	4	4.0	4	0
M. Cole	1	0	0.0	0	0	D. Cox		1	0	0.0	0	0
Total	3	27	9.0	27	0	Total		2	4	2.0	4	0
<u>SACKS</u>: 1.0 D. Hi	SACKS: 1.0 D. Hightower (-5 yards). TACKLES (TOP					SACKS: 1.0	T. Alı	alu (-10	yards),	1.0 J	. Mince	y (-4
3): K. Arrington	7 (7 solo), J. Ma	iyo 6	(5 solo), D.	yards), 0.5 F	R. Alle	en (-3.5	yards),	0.5 C.	Mosley	(-3.5
Hightower 6 (4 so	lo).					yards). TACK	LES	(TOP 3):	C. Prosi	nski 8	(8 solo), P.

ards). TACKLES (TOP 3): C. Prosinski 8 (8 solo), P. Posluszny 7 (7 solo), R. Allen 7 (6 solo).

	NE	JAX
First Downs	23 (6-15-2)	22 (7-13-2)
Third Downs	4-12 (33%)	4-15 (27%)
Fourth Downs	0-0 (0%)	
Total Net Yards		
Plays - Average		
Net Yards Rushing		
Rushes - Average	27-3.8	23-4.0
Net Yards Passing		
Att Yards Lost - Gross Pass	3-21-257	1-5 (348)
Passes Att Comp INT	41-24-2	
Red Zone	2-3 (67%)	1-4 (25%)
Goal-to-Go		
Punts - Avg.	5-47.8	
Penalties - Yards		5-47
Fumbles - Lost	0-0	0-0
Time of Possession	27:25	

JACKSONVILLE JAGUA



PRESENT TENSE: NEW ENGLAND PATRIOTS



Week 2 Review: New England defeated Buffalo, 40-32, to improve to 2-0 on the season. The Patriots produced 507 yards of total offense, including 451 net yards passing, while converting 27 first downs. Four field goals, three passing TDs, and one rushing TD led them to a season-high 40 points.

Offense: QB Tom Brady completed 38 of 59 passes for 466 yards and three TDs, registering a 105.6 quarterback rating for the game. New England also saw three different players tally more than 90 yards receiving: TE Rob Gronkowski (113), RB Dion Lewis (98), and WR Julian Edelman (97).

Defense: Defensively, the Patriots recorded three interceptions (DB Duron Harmon, CB Malcolm Butler, and CB Logan Ryan) and limited the Bills to 349 total yards. LB Jamie Collins had 11 sacks (8 solo), including 2.5 sacks (-12.5 yards) and one forced fumble.

GUS BRADLEY NOTES



BRADLEY'S BIO



Gus Bradley was named the fifth head coach in Jacksonville Jaguars history on 1/17/13, and has led the Jaguars to a 8-26 (.235) record in his first three seasons at the helm. The 25-year coaching veteran (now in his 10th NFL season) oversaw the NFL's youngest roster in 2014, finishing third in the AFC South at 3-13 (.188). Jacksonville rookies combined to make 82 starts last season, the most in the NFL.

• In 2013, Bradley's debut as head coach, the Jaguars posted a 4-12 (.250) record, also finishing third in the division standings. That season, Jacksonville saw 31 newcomers and rookies combine to make 44 starts, with 20 rookies or first-year players listed on the final 53-man roster. Six of the Jaguars' first eight games were against 2013 playoff teams and the club played seven games overall against postseason contenders, including both Super Bowl XLVIII participants (Denver and Seattle).

BRADLEY'S SPLITS AS HEAD COACH (2013-15)

Career Record: 8-26 (.235) at Home: 5-13 (.278) on Road: 3-13 (.188) vs. AFC: 7-18 (.280) vs. AFC South: 4-8 (.333) vs. NFC: 1-8 (.111)



SIGNATURE IMPACT

Following Bradley's "All About The Ball" philosophy, the Jaguars ranked among the NFL's best in several major defensive categories in 2014.

JAGUARS TEAM DEFENSIVE RANKINGS (2014 season)

<u>Category</u> Sack-Fumbles		NFL Rank
Def. Fumble Recoveries		
Def. Fumble Rec. TDs	2	2
Forced Fumbles	19	3
Sacks	45.0	6
Red Zone Def. (TD%)	48.2	8



PLAYERS' PERSPECTIVE

TE Marcedes Lewis on Bradley's overall impact on the Jaguars: "Personally, this is one of the best feelings that I've had. I feel great. The way Gus has turned around this program, he has the excitement up – not just in the locker room, but in the community. That's been awesome. The momentum has really been good and you can feel it."

LG Zane Beadles on Bradley's enthusiasm: "He's a very energetic guy as I am sure you guys all know. He's very positive and passionate about being a football coach. He's passionate about his players as people, not just as football players and that's hugely important for me. I feel the same way. I am a big believer that you should treat everybody the same way no matter who they are. He has the same outlook on that kind of thing, so the personalities definitely aligned."

DE Chris Clemons on Bradley's style: "Gus knows what he's doing. He's a great motivator, he's a great coach. Most guys probably wouldn't understand that due to the fact that Gus likes to have fun [and] at the same time push guys and have guys compete. It's a philosophy that he learned from [Seahawks head coach] Pete [Carroll], but he learned to do it in his own way and that's what's so special about him."

JAX COACHING HISTORY

Name (Years) Gus Bradley (2013-15)	<u>W-L</u> 8-26	<u>W%</u> 235
Mike Mularkey (2012)	2-14	
Mel Tucker* (2011)	2-3	
Jack Del Rio (2003-11)		
Tom Coughlin (1995-2002)		
5 ()		

* Tucker was interim head coach for last five games in 2011

	BRADLEY TIMELINE	
<u>Team</u>	<u>Position</u>	<u>Years</u>
Jacksonville Jaguars	Head Coach	2013-15
Seattle Seahawks	Defensive Coordinator	2009-12
Tampa Bay Buccaneers	Linebackers Coach	2007-08
Tampa Bay Buccaneers	Defensive Quality Control	2006
North Dakota State	Asst. HC/Defensive Coordinator/LBs	2005
North Dakota State	Asst. Head Coach/Linebackers	2003-04
North Dakota State	Asst. HC/Defensive Coordinator/LBs	2000-02
North Dakota State	Defensive Coordinator/Linebackers	1997-99
North Dakota State	Linebackers Coach	1996
Fort Lewis College	Defensive Coordinator/Linebackers	1992-95
North Dakota State	Graduate Assistant	1990-91



NFL BACKGROUND

WITH THE SEAHAWKS (2009-12): Bradley spent four seasons (2009-12) with the Seattle Seahawks as defensive coordinator and played a vital role in the club advancing to the postseason twice. The Seahawks posted an 11-5 mark in 2012, the third-best in franchise history, and advanced to the divisional round of the playoffs.

• Bradley developed the Seattle defense into one of the NFL's top units during his tenure. The Seahawks ranked sixth in the NFL in total defense (319.2 yards per game) from 2011-12, third in points per game (17.5), fifth in takeaways (62), first in opponents passer rating (73.2) and fifth in interceptions (40).

• Under Bradley's direction in 2012, the Seahawks led the NFL by allowing a franchise-record low 15.3 points per game despite playing with the third-youngest (25 years, 195 days) defensive starting unit in the league. The Seahawks allowed a franchise-low 306.2 yards per game which ranked fourth in the NFL, finishing 10th against the run (103.1) and sixth against the pass (203.1).

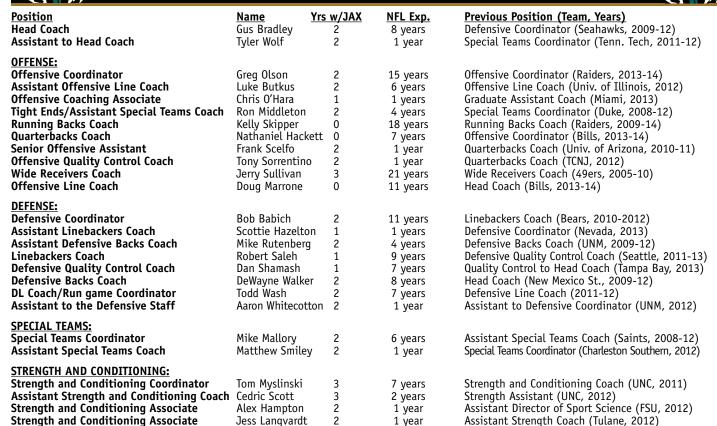
• <u>Also in 2012, Seattle ranked in the top 10 in multiple categories</u>. They were second in fewest TDs allowed in the second half (11), third in second half points allowed (119), fourth in opponent yards per rush attempt (3.79), fifth in turnover differential (+8), fifth in most takeaways (31) and seventh in points allowed per game (19.7).

• Bradley's group sent three players to the 2012 Pro Bowl, with S Earl Thomas voted as a starter. He was joined in Hawaii by fellow secondary mates, S Kam Chancellor and CB Brandon Browner. In Bradley's first year as defensive coordinator, the Seahawks posted two shutouts at home, their first time doing so since 1986.

WITH THE BUCCANEERS (2006-08): Bradley spent three years (2006-08) with the Tampa Bay Buccaneers under Defensive Coordinator Monte Kiffin, serving the last two as linebackers coach after joining the Bucs in 2006 as their defensive quality control coach. LB Derrick Brooks earned Pro Bowl appearances in 2007 and 2008 under Bradley's guidance.

COACHING NOTES

JAGUARS COACHING STAFF



COMBINED EXPERIENCE

The Jaguars coaching staff (26 coaches) has 398 years of coaching experience at the NFL (158) and collegiate (240) levels.

JAGUARS COMBINED COACHING EXPERIENCE (NFL & COLLEGE)

Coach	Position	NFL	College	Total
Gus Bradley	Head Coach	8	16	24
Greg Olson	Offensive Coordinator	15	13	28
Bob Babich	Defensive Coordinator	11	20	31
Mike Mallory	Special Teams Coordinator	6	22	28
Luke Butkus	Assistant Offensive Line	6	3	9
Nathaniel Hackett	Quarterbacks	7	6	13
Scottie Hazelton	Assistant Linebackers	1	18	18
Doug Marrone	Asst. head coach / OL	11	9	20
Ron Middleton	TEs/Asst. Special Teams	4	13	17
Chris O'Hara	Offensive Associate	1	5	5
Mike Rutenberg	Asst. Defensive Backs	4	7	11
Robert Saleh	Linebackers	9	4	13
Frank Scelfo	Senior Offensive Assistant	1	16	17
Dan Shamash	Defensive Quality Control	5	1	6
Kelly Skipper	Running Backs	18	8	26
Matt Smiley	Assistant Special Teams	1	7	8 7
Tony Sorrentino	Off. Asst./Quality Control	1	6	7
Jerry Sullivan	Wide Receivers	21	21	42
DeWayne Walker	Defensive Backs	8	18	26
Todd Wash	DL Coach/Run game Coord.	7	11	18
Aaron Whitecotton	Asst. to Defensive Staff	1	1	2
Tyler Wolf	Asst. to Head Coach	1	2	3
Tom Myslinski	Strength & Conditioning	7	4	11
Cedrid Scott	Strength & Conditioning	2	4	6
Alex Hampton	Strength & Conditioning	1	1	2
Jess Langvardt	Strength & Conditioning	1	4	5

THE SPREAD

The Jaguars coaching staff features 26 coaches ranging in age from 24 to 70 and covering six decades (1940s-1990s).

> 1940s Jerry Sullivan (1944), Wide Receivers Coach

1950s Frank Scelfo (1959), Senior Offensive Assistant

1960s DeWayne Walker (1960), Defensive Backs Coach • Bob Babich (1961), Defensive Coordinator • Mike Mallory (1962), Special Teams Coordinator • Greg Olson (1963), Offensive Coordinator • Doug Marrone (1964), Assistant Head Coach-Offense/Offensive Line Coach • Ron Middleton (1965), Tight Ends/ Assistant Special Teams Coach • Gus Bradley (1966), Head Coach • Kelly Skipper (1967), Running Backs Coach • Todd Wash (1968), Defensive Line Coach • Tom Myslinski (1968), Strength & Conditioning Coordinator

1970s

Scottie Hazelton (1973), Assistant Linebackers Coach • Cedric Scott (1977), Assistant Strength & Conditioning Coach • Matt Smiley (1978), Assistant Special Teams Coach • Robert Saleh (1979), Linebackers Coach • Luke Butkus (1979), Assistant Offensive Line Coach • Nathaniel Hackett (1979), Quarterbacks Coach

1980s MikeRutenberg (1981), Assistant Defensive BacksCoach • Aaron Whitecotton (1981), Assistant to Defensive Staff • Jess Langvardt (1982), Strength & Conditioning Associate • Tony Sorrentino (1983), Offensive Assistant Quality Control • Dan Shamash (1985), Defensive Quality Control Coach • Totas W(16 (1997) • Assistant to the Used Coach • Used Coach • (1990) Tyler Wolf (1987), Assistant to the Head Coach • Alex Hampton (1989), Strength & Conditioning Associate

1990s

Chris O'Hara (1990), Offensive Associate



SOPHOMORE SLINGER

QB **Blake Bortles**, now in his first full season as the Jaguars' starting QB, has thrown for 456 yards and three TDs (two INTs) in 2015, producing a 76.1 quarterback rating (62.5 total QBR, ranking 12th among all NFL passers in that category). Bortles has also run for 53 yards on six attempts this season, marking the NFL's seventh-most rushing yards by a QB and the top rushing average (8.8) by a QB (min. six attempts).

	BLAKE BORTLES CAREER STATISTICS										
	ATT	<u>CMP</u>	YDS	<u>SK/YD</u>	<u>TD</u>	LG	<u>IN</u>	<u>RT</u>			
2014	475	280	2,908	55/345	11	63	17	69.5			
2015	73	40	456	5/14	3	52	2	76.1			
Career	548	320	3,364	60/359	14	63	19	70.4			

TOTAL QUARTERBACK RATING (NFL QBs in 2015)

<u>Rk.</u>	<u>Player (Team)</u>	
1.	Ben Roethlisberger (Pit.)	
2.	Carson Palmer (Ari.)	
3.	Aaron Rodgers (GB)	91.9
4.	Tom Brady (NE)	80.8
5.	Andy Dalton (Ćin.)	
6.	Derek Carr (Oak.)	77.9
7.	Matt Ryan (Atl.)	
8.	Ryan Fitzpatrick (NYJ)	
9.	Tony Romo (Dal.)	
10.	Teddy Bridgewater (Min.)	
11.	Marcus Mariota (Ten.)	63.1
12.	Blake Bortles (Jax.)	

HIGHEST RUSHING AVERAGE (MIN. SIX ATTEMPTS) (NFL QBs in 2015)

<u>Rk.</u>	<u>Player (Team)</u>	Rushes	<u>Yards</u>	<u>Avg.</u>
1.	Blake Bortles (Jax.)	6	53	8.8
2.	Jay Cutler (Chi.)	7	55	7.9
3.	Russell Wilson (Sea.)	18	109	6.1

- Ch		
-	\sim	2
		× 2

GONE FISHIN'

• QB **Blake Bortles** (18 of 33) threw for a season-high 273 yards and two passing TDs in Week 2 vs. Miami, producing a career-best 102.2 quarterback rating (89.8 total QBR). The 23-year-old became the youngest Jaguars QB to record a 100-plus QB rating since a 23-year-old **Byron** Leftwich (132.4) on Oct. 5, 2003 vs. San Diego (min. 20 attempts).

• Bortles' performance against the Dolphins also marked the third time in his career in which he totaled a career-high-tying two passing TDs. It was the first time that he threw for at least 250 yards with two passing TDs in his career.



GAME-WINNING DRIVES

• QB **Blake Bortles** captained his second career fourth-quarter gamewinning drive in Week 2 vs. Miami, marching the Jaguars 66 yards on nine plays to set up K **Jason Myers**' game-winning 28-yard FG with :40 left. Jacksonville defeated the Dolphins, 23-20, at EverBank Field.

• Both of Bortles' fourth-quarter game-winning drives have occurred at home. His last game-winning drive in the fourth quarter was on Nov. 30, 2014 against the New York Giants (W, 25-24).

BORTLES' CAREER FOURTH-QUARTER COMEBACKS

Game	Score	Drive Information	<u>Time Left</u>	<u>Final</u>
9/20/15 vs. MIA	20-20	9 plays, 66 yards (1:08)	0:40	23-20
11/30/14 vs. NYG	22-24	11 plays, 55 yards (2 : 58)	0:28	25-24

BEHIND THE WHEEL

• In Week 1 vs. Carolina, QB **Blake Bortles** started the season opener for the first time in his career. Bortles joined **Blaine Gabbert** (2012-13) as the only Jaguars QBs in franchise history to start on opening day before turning 24 years old. On kickoff weekend, Bortles completed 22 of 40 passes (55.0%) for 183 yards, one TD, and two INTs, while also rushing four times for 26 yards (6.5 rush avg.).

• Also against the Panthers, Bortles surpassed 3,000 career passing yards (now 3,364) and 300 career completions (now 320).

E CALDWELL ON BLAKE

"I see a huge difference from the day he stepped onto the practice field last year to the first day of training camp this year. The ease of his throwing motion, the type of ball he throws, the compactness of his motion, the quick release, the balance, the footwork - all those things are better. And then just his overall presence. He's comfortable now. ... We knew we had some things to work on early in his career, but we knew he had the mental makeup and desire and competitiveness and intelligence to do this and be humble through the process to say, 'Hey, I don't know. I don't have all the answers. I'm not there yet. I have a lot of work to do."

General Manager Dave Caldwell on QB Blake Bortles' progress

LEAGUE OF THEIR OWN

• QB Blake Bortles was one of seven rookie QBs to make their NFL debut in 2014, joining Teddy Bridgewater (Min.), Derek Carr (Oak.), Jimmy Garappolo (NE), Johnny Manziel (Cle.), Zach Mettenberger (Ten.), and Logan Thomas (Ari.). Among that group, Bortles ranks second in passing yards per game (210.3) and pass completions (320), and third in completion percetage (58.4) since 2014 (min. 200 attempts).

	MOST PASSING YARDS (2014 NFL Draft Class QI	
<u>Rk.</u>	Player (Year)	<u>Yards</u>
1.	Teddy Bridgewater (M	4in.)220.2
2.	Blake Bortles (Jax.)) 210.3
3.	Derek Carr (Oak.)	204.6
	MOST PASS COMPLI (2014 NFL Draft Class QI	
<u>Rk.</u>	Player (Year)	Yards
1.	Derek Carr (Oak.)	
2.	Blake Bortles (Jax.))320
3.	Teddy Bridgewater (Å	4in.)296
	HIGHEST COMPLETION F (2014 NFL Draft Class QI	
<u>Pla</u>	<u>yer (Year)</u>	<u>Comp./Att.</u> <u>Comp. %</u>
Ted	dy Bridgewater (Min.)	296/45265.5
Der	ek Carr (Oak.)	
Bla	ke Bortles (Jax.)	320/ 54858.4
	CLEAN SLAT	

In Week 2 vs. Miami, Jacksonville produced 396 total net yards (123 rushing, 273 passing), the team's most since Dec. 23, 2012 vs. New England (436). It was also just the third time in franchise history that the Jaguars registered at least 375 total net yards without allowing a sack or turnover.

375+ TOTAL NET YARDS, NO SACKS & NO TURNOVERS (Franchise History)

(Tunenise filstory)					
<u>Date</u>	Opponent	<u>Total</u>	Pass	Rush	<u>Result</u>
Sept. 20, 2015	vs. Miami	396	273	123	W, 23-20
Dec. 10, 2000	vs. Arizona	469	255	214	W, 44-10
Oct. 29, 2000	at Dallas	392	231	161	W, 23-17 (OT)

<u>Rk.</u>

1.

2. 3.



FRONT & CENTER

• In Week 4 at San Diego, QB Blake Bortles became the 16th QB in Jaguars history to start a game and the fifth Jaguars QB to start during their rookie season, joining Blaine Gabbert (2011), Byron Leftwich (2003), David Garrard (2002), and Jonathan Quinn (1998).

Below is the list of starting guarterbacks in franchise history and their first start for Jacksonville: Rookie seasons are shown in bold.

<u>Player</u> Blake Bortles	<u>Date</u> 9/28/14	<u>Opp.</u> @SD	<u>W/L</u> L	<u>Comp.</u> 29	<u>Att.</u> 37	<u>Yds</u> 254
Chad Henne	11/25/12	vs. TEN	Ŵ	17	26	261
Blaine Gabbert	9/25/11	@CAR	L	12	21	139
Luke McCown	9/11/11	vs. TEN	W	17	24	175
Trent Edwards	1/2/11	@HOU	L	12	25	140
Todd Bouman	10/23/10	@KC	L	18	34	222
Quinn Gray	10/28/07	@TB	W	7	16	100
Byron Leftwich	9/28/03	@HOU	L	17	36	231
David Garrard	12/29/02	@IND	L	13	26	135
Jay Fiedler	1/2/00	vs. CIN	W	28	39	317
Jonathan Quinn	12/20/98	@MIN	L	12	27	88
Jamie Martin	12/13/98	vs. TEN	L	6	11	71
Steve Matthews	9/7/97	vs. NYG	W	23	35	252
Rob Johnson	8/31/97	@BAL	W	20	24	294
Mark Brunell	9/17/95	@NYJ	L	15	33	138
Steve Beuerlein	9/3/95	vs. HOU	L	7	17	54

Steelers QB Ben Roethlisberger on QB Blake Bortles' skill set: "I liked him coming out. I thought he was the most ready and a guy that I thought could be the best ... He can extend plays, he can stay in, he can throw the ball, he can throw on the run. He is an impressive-type young player."



QB RUSHING RANKS

• Blake Bortles has ranked among the NFL's top rushing guarterbacks since the start of 2014. Over the last two seasons, Bortles places first in rushing average (7.61) and fourth in rushing yards (472) and rushing first downs (31) among all gualifying NFL QBs.

• Bortles' 419 rushing yards in 2014 were the most by a rookie QB in Jaguars history, as well as the second-most by a QB in franchise history. His 419 rushing yards were also the most by an NFL rookie QB since 2012 (WAS' Robert Griffin III - 815, SEA's Russell Wilson - 489).

HIGHEST RUSHING AVERAGE (NFL QBs since 2014 - Min. 50 Rushes)

		- Pilli. 30	Nusinesj	
<u>Rk.</u> 1. 2. 3.	<u>Player (Team)</u> Blake Bortles (Jax.) Russell Wilson (Sea.) Colin Kaepernick (SF)	<u>Rushes</u> 62 136 120	<u>Yds</u> 472 958 731	<u>Long</u> 7.61 7.04 6.09
	MOST RUSH	ING YARDS		
	(NFL QBs s			
<u>Rk.</u>	<u>Player (Team)</u>	<u>Rushes</u>	Yds	Long
1.	Russell Wilson (Sea.)	136	958	7.04
2.	Colin Kaepernick (SÉ)	120	731	6.09
3.	Cam Newton (Car.)	127	650	5.12
4.	Blake Bortles (Jax.)	62	472	7.61
MOST FIRST DOWNS RUSHING (NFL QBs since 2014)				
	<u>Rk.</u> <u>Player (Year)</u>		Yar	<u>ds</u>

<u>Player (Year)</u>	<u>Yaras</u>
Cam Newton (Car.)	54
Russell Wilson (Sea.)	
Colin Kaepernick (SF)	
Blake Bortles (Jax.)	31
	Player (Year) Cam Newton (Car.) Russell Wilson (Sea.) Colin Kaepernick (SF) Blake Bortles (Jax.)

SETTING THE BAR

• In 2014, QB Blake Bortles threw for a career-high 336 yards and one TD on 32 of 46 passing (69.6%) in Week 6 at Tennessee, tying Byron Leftwich (10/5/03 vs. San Diego) for the most passing yards in a single game by a rookie in team history. Bortles' 46 attempts and 32 completions were also the most ever by a Jaguars rookie. His 32 completions were the third-most in team history and the most since 2004 (36, Byron Leftwich, 10/10/04 at San Diego).

MOST COMPLETIONS IN A SINGLE GAME (All-time Jaguars QBs)

<u>Player</u> Mark Brunell Byron Leftwich Blake Bortles Chad Henne Mark Brunell David Garrard Blake Bortles	Date 10/20/96 10/10/04 10/12/14 12/29/13 10/15/95 10/18/09 9/28/14	Opp. @ STL @ SD @TEN @IND vs. CHI vs. STL @ SD	Comp. 37 36 32 30 30 30 30 29	Att. 52 54 46 51 48 43 37	Yds 71.2 66.7 69.6 58.8 62.5 69.8 78.4
David Garrard	10/18/09	vs. STL	30	43	69.8
Chad Henne Chad Henne Byron Leftwich	12/23/12 10/27/13 10/3/04	vs. NE vs. SF vs. IND	29 29 29	51 45 41	56.9 64.4 70.7

TOP PERFORMANCES

QB Blake Bortles' 273 passing yards against the Dolphins in Week 2 marked the third-highest output of his career, behind a 336yard performance on Oct. 12, 2014 at Tennessee and a 290-yard performance on Nov. 9, 2014 vs. Dallas.

BORTLES' TOP OFFENSIVE PERFORMANCES

Date 10/12/14 11/9/14 9/20/15 9/28/14	Opponent at Tennessee Dallas Miami at San Diego	Cmp/Att. 32/46 22/37 18/33 29/37	<u>Cmp.%</u> 69.6 59.5 54.5 78.4	Pass Yds 336 290 273 254	TDs/INTs 1/1 0/1 2/0 1/2
9/28/14 11/2/14	at San Diego at Cincinnati	29/37 22/33			1/2
9/21/14	Indianapolis	14/24	58.3	223	2/1 2/2

THE FIELD GENERALS

• Blake Bortles ranks among the AFC South's top two guarterbacks in a number of major offensive categories in 2015. Below is a breakdown:

AFC SOUTH QUARTERBACKS (2015 season)

MOST COMPLETIONS

l	DS		М	
1. 2. 3.	Name (Team) A. Luck (Ind.) M. Mariota (Ten.) B. Bortles (Jax.) R. Mallett (Hou.)	493 466 . 456	Rk. 1. 2. 3. 4.	A. B. R.
	OST PASSING ATTEN		мо	ST
1. 2.	Name (Team) A. Luck (Ind.) B. Bortles (Jax.) R. Mallett (Hou.)	86 73	<u>Rk.</u> 1. 2. 3.	М. В.

ax.)73	2.	B. Bortles
ou.) 71	3.	A. Luck (In
en.) 53	4.	R. Mallett (
ETTON 0/		EWECT INTE

HIGHEST COMPLETION %

<u>Rk.</u>	Name (Team)	<u>Cmp%</u>	<u>Rk.</u>
1.	M. Mariota (Ten.	.)64.2	1.
2.	B. Bortles (Jax.)54.8	2.
3.	A. Luck (Ind.)	54.7	3.
4.	R. Mallett (Hou.)49.3	4.

4. M. Mariota (T

ame (Team)	Cmp.	R
. Luck (Ind.)	47	
Bortles (Jax.)	40	
. Mallett (Hou.)	35	

. Mariota (Ten.)..... 34

YARDS PER ATTEMPT

<u>Rk.</u>	Name (Team) Y/A
1.	M. Mariota (Ten.)8.79
2.	B. Bortles (Jax.) 6.25
3.	A. Luck (Ind.)5.73
4.	R. Mallett (Hou.)4.82

FEWEST INTERCEPTIONS

I EWEST INTERCET ITONS				
<u>Rk.</u>	Name (Team)	<u>INTs</u>		
1.	M. Mariota (Ten.).	0		
2.	R. Mallett (Hou.).	1		
3.	B. Bortles (Jax.).	2		

•	M. Mariota (len.)0
	M. Mariota (ien.)0 R. Mallett (Hou.)1 B. Bortles (Jax.)2 A. Luck (Ind.)5
•	B. Bortles (Jax.)2

MOST PASSING TDs

- <u>Rk. Name (Team)</u> TDs M. Mariota (Ten.)......6
- 2. B. Bortles (Jax.).....3 A. Luck (Ind.) 3
- 3. R. Mallett (Hou.) 2

HIGHEST TOTAL QBR

Rk.

1.

2.

3.

4.

	(Team)	<u>QBR</u>
M. Mai	riota (Ten.)	63.1
B. Bor	tles (Jax.)	62.5
R. Mal	lett (Hou.)	50.2
A. Luc	k (Ind.)	28.5
FEWEST	TIMES SA	CKED

I	<u>Rk.</u>	Name (Team)	Sacks
	1.	R. Mallett (Hou.)	2
		A. Luck (Ind.)	2
	3.	B. Bortles (Jax.)	5

4. M. Mariota (Ten.).....9



ROBINSON RANKINGS

On the heels of a career game in which he caught six passes for 155 yards (two TDs), WR Allen Robinson owns the NFL's second-best yards per reception avg. (26.0), trailing only Browns WR Travis Benjamin (34.0). Robinson is also tied with San Diego's Keenan Allen and Philadelphia's Jordan Matthews for the NFL's eighth-most receiving yards (182) in 2015, ranking sixth overall in the AFC.

HIGHEST YARDS PER RECEPTION (All NFL players in 2015)

<u>Rk.</u>	Player (Team)	Rec.	Yds	<u>Y/R</u>
1.	Travis Benjamin (Cle.)	6	204	34.0
2.	Allen Robinson (Jax.)) 7	182	26.0
3.	Markus Wheaton (Pit.)	5	122	24.4

MOST RECEIVING YARDS (All NFL players in 2015)

<u>Rk.</u>	<u>Player (Team)</u>	<u>Rec.</u>	Yds	<u>Y/R</u>
1.	Antonio Brown (Pit.)	18	328	18.2
2.	Julio Jones (Atl.)	22	276	12.6
3.	Rob Gronkowski (NE)	12	207	17.3
4.	Travis Benjamin (Cle.)	6	204	34.0
5.	Larry Fitzgerald (Ari.)	14	199	14.2
6.	Julian Edelman (NE)	22	194	8.8
7.	Odell Beckham Jr. (NYG)	12	190	15.8
8.	Allen Robinson (Jax.)	7	182	26.0
	Keenan Allen (SD)	17	182	10.7
	Jordan Matthews (Phi.)	16	182	11.4

A-ROB TAKES FLIGHT

• WR Allen Robinson led the Jaquars with six receptions for a career-high 155 yards (25.8 rec. avg.) and two TDs in Week 2 vs. Miami. Robinson's 155 receiving yards were the most by a Jaguars player since WR Justin Blackmon on Oct. 13, 2013 at Denver (14 rec., 190 yards).

• Robinson became Jacksonville's third player to ever total 150-plus receiving yards and multiple receiving TDs in a single game. The two others that accomplished the feat are Jimmy Smith (Sept. 10, 2000) and Keenan McCardell (Dec. 7, 1997).

150+ RECEIVING YARDS, TWO+ RECEIVING TDs (Single-game franchise history)

<u>Player</u> Allen Robinson	<u>Date/Opponent</u> 9/20/15 vs. Miami	<u>Rec.</u> 6	<u>Yards</u> 155	<u>TDs</u> 2
Jimmy Smith	9/10/00 at Baltimore	15	291	3
Keenan McCardell	12/7/97 vs. New England	11	152	2

• At 22 years, 27 days old, Robinson became the youngest player in franchise history to register 150-plus receiving yards in a single game.

• Robinson is the youngest NFL player to record 150 receiving yards and two receiving TDs in the same game since Tampa Bay's Mike Evans (21 years, 87 days) on Nov. 16, 2014 (209 yards, two TDs).

• Robinson is the youngest AFC player to do since Pittsburgh's Louis Lipps (22 years, 24 days) on Sept. 2, 1984 (183 yards, two TDs).

• Also against the Dolphins in Week 2, Robinson averaged 25.83 yards per reception, the third-best single-game figure in franchise history (min. six receptions).

MOST YARDS PER RECEPTION (MIN. SIX RECEPTIONS) (Single-game franchise history)

<u>Rk.</u>	<u>Player</u>	Date/Opponent	Rec.	<u>Yards</u>	<u>Y/R</u>
1.	Justin Blackmon	11/18/12 at Houston	7	236	33.71
2.	Keenan McCardell	11/12/00 vs. Seattle	6	156	26.00
3.	Allen Robinson	9/20/15 vs. Miami	6	155	25.83

1.

POCKET FOURS

WR Allen Robinson, who played in the first 10 games in 2014 (with eight starts) before being placed on Injured Reserve with a foot injury, became the sixth Jaguars player in franchise history to register nine straight games with four-plus receptions.

• That streak ended in Week 1 vs. CAR, after he had only one reception for a 27-yard gain.

MOST CONSECUTIVE GAMES WITH 4+ RECEPTIONS (All-time Jaguars WRs)

<u>Rk.</u> Player (Streak)

- <u>Games</u> Jimmy Smith (9/9/11 - 9/9/02)18
- 2. Jimmy Smith (10/17/99 - 9/25/00)15
- 3. Keenan McCardell (10/7/01 - 1/6/02).....13
- Jimmy Smith (11/17/96 10/12/97)......12 4.
- 5. Allen Robinson* (9/14/14 - 11/9/14)... 9 Jimmy Smith (10/18/98 - 12/13/98)...... 9

100-YARD RECEIVING GAMES

Since 2013, Jaguars receivers have recorded nine 100-yard receiving games, including five since the start of 2014. WR Allen Hurns is the only player with multiple 100-yard performances in that span, doing so twice during the 2014 season.

JAGUARS' 100-YARD RECEIVING GAMES (Since 2013)

<u>Player</u>	Date/Opponent	Rec.	<u>Yards</u>	<u>TDs</u>
Justin Blackmon	10/13/13 at Denver	14	190	0
Allen Robinson	9/20/15 vs. Miami	6	155	2
Cecil Shorts III	9/22/13 at Seattle	8	143	0
Justin Blackmon	10/6/13 at St. Louis	5	136	1
Mike Brown	10/20/13 vs. San Diego	5	120	0
Cecil Shorts III	11/9/14 vs. Dallas	5	119	0
Allen Hurns	11/2/14 at Cincinnati	7	112	2
Allen Hurns	9/7/14 at Philadelphia	4	110	2
Cecil Shorts III	10/12/14 at Tennessee	10	103	0

QUICK STARTS

• In 2015, the Jaguars offense ranks third in the NFL with an average 231.5 net yards in the first half, trailing only Pittsburgh (246.0) and Cincinnati (240.5) in that category.

AVERAGE TEAM NET YARDS IN THE FIRST HALF (2015 NFL teams)

<u>Rk.</u>		Avg. Yds
1.	Pittsburgh Steelers	246.0
2.	Cincinnati Bengals	240.5
3.	Jacksonville Jaguars	231.5

 Additionally, the Jaguars have one of the NFL's best first-half rushing attacks, ranking seventh overall (average 78.5 net rushing yards).

AVERAGE TEAM NET PASSING YARDS IN THE FIRST HALF (2015 NFL teams)

	· · · ·	
<u>Rk.</u>	<u>Team</u>	<u>Avg. Pass Yds</u>
1.	Pittsburgh Steelers	202.0
2.	New England Patriots	183.0
3.	Atlanta Falcons	
4.	Cincinnati Bengals	173.0
5.	Jacksonville Jaguars	153.0



CATCH ME IF YOU CAN

WR Allen Hurns has continued to impress in 2015, tying for the Jaquars' team lead with nine receptions (also WR Rashad Greene) and ranking second in both receiving vards (128) and vards per reception (14.2). Since entering the league as an undrafted rookie in 2014, Hurns tops all Jaquars players with 60 catches, 805 receiving yards, and six receiving TDs. Hurns has had a reception in all 18 games to begin his career.

 Hurns is one of only six all-time Jaguars players to record at least 800 receiving yards before turning 24 years old.

MOST RECEIVING YARDS BEFORE TURNING 24 YEARS OLD (Franchise history)

	`	37		
<u>Rk.</u>	<u>Player (Team)</u>	Rec.	Yds	<u>TDs</u>
1.	Maurice Jones-Drew (2006-08)	148	1,408	4
2.	Reggie Williams (2004-06)	114	1,329	5
3.	Justin Blackmon (2012-13)	93	1,280	6
4.	Mike Thomas (2009-10)	114	1,273	5
5.	Matt Jones (2005-06)	77	1,075	9
6.	Allen Hurns (2014-15)	60	805	6

GOING THE DISTANCE

• In Week 1 vs. Carolina, WR Allen Hurns led the Jaquars with a teamhigh 60 yards on five receptions, marking the fifth time in his career in which he caught at least five passes.

• Hurns followed with a season-high 68-yard performance on four catches in Week 2 vs. Miami, registering consecutive 60-yard receiving games for just the second time in his career (last: 68 yards at San Diego on Sept. 28, 2014 and 63 yards vs. Indianapolis on Sept. 21, 2014).

• His 68 yards against the Dolphins were his most ever at EverBank Field, and also tied the fourth-best single-game total of his career.

HURNS' CAREER BEST RECEIVING GAMES (2014-15 seasons)

Date	Opponent	Rec.	Yds	<u>Y/R</u>	<u>TDs</u>
11/2/14	at Cincinnati	7	112	16.0	2
9/7/14	at Philadelphia	4	110	27.5	2
12/14/14	at Baltimore	6	70	11.7	0
9/20/15	vs. Miami	4	68	17.0	0
9/28/14	at San Diego	5	68	13.6	0
9/21/14	vs. Indianapolis	1	63	63.0	1
9/13/15	vs. Carolina	5	60	12.0	0

HURNS ON THE BURN

WR Allen Hurns finished his rookie campaign in 2014 with 51 receptions for a team-leading 677 receiving yards and six TDs, while also posting a team-best 13.3 yards per reception.

MOST RECEIVING TDs IN A SINGLE SEASON (All-time Jaguars rookies)

<u>Rk.</u> 1.	<u>Player (Year)</u> Allen Hurns (2014)	<u>Rec.</u> 51	<u>TDs</u>
2.	Justin Blackmon (2012)		
	Matt Jones (2005)		5
	· · · ·		

MOST RECEPTIONS IN A SINGLE SEASON (All-time Jaguars rookies)

<u>Rk.</u> 1.	<u>Player (Year)</u> Justin Blackmon (2012)	<u>Rec.</u> 64
2.	Allen Hurns (2014) Ace Sanders (2013)	51
	Ace Salluers (2015)	

YOUTH MOVEMENT

Entering the 2015 season, the Jaguars were the NFL's third-youngest team (25.3 years), behind the Rams (25.0) and Packers (25.2). The average age for an NFL team in 2015 is 26.2 years old.

• Jacksonville is just one of two NFL teams that has fewer than five players age 30 or older on its roster (also St. Louis).

STRIKING GOLD

• In 2014, WR Allen Hurns posted 51 receptions, 662 receiving yards, and six receiving TDs, ranking among the top-five in NFL history for undrafted rookies in those three receiving categories.

MOST RECEPTIONS BY AN UNDRAFTED ROOKIE (NFL history)

<u>Rk.</u>		Rec.
1.	Wayne Chrebet (1995 - NYJ)	66

- 2. Davone Bess (2008 - Mia.)54
- Timothy Wright (2013 TB)......54
- Allen Hurns (2014 Jax.) 51 4. Doug Baldwin (2011 - Sea.)51

MOST RECEIVING YARDS BY AN UNDRAFTED ROOKIE (NFL history)

Rk. Player (Year) Rec. Yds

- Bobby Johnson (1984 NYG)......795 1.
- 2.
- 3. James Jett (1993 - Oak.)771
- 4. Wayne Chrebet (1995 - NYG).....726 5.
- Allen Hurns (2014 Jax.) 662

MOST RECEIVING TOUCHDOWNS BY AN UNDRAFTED ROOKIE (NFL history)

<u>Rk.</u>	<u> Player (Year)</u>	<u>TDs</u>
1.	Bobby Johnson (1984 - NY	G)7
	Marlon Brown (2013 - Bal.) 7
	Joseph Fauria (2013 - Det.	
4.	Allen Hurns (2014 - Jax.)	
	Stephone Paige (1983 - KC	

NOTHING BUT GREENE



WR Rashad Greene currently ranks second among all NFL rookies with nine receptions in 2015, trailing only Raiders WR Amari Cooper (12). Greene is also one of only four NFL rookies with a TD reception this season, joining Cardinals RB David Johnson, Titans WR **Dorial Green-Beckham**, and Cooper. Greene debuted in Week 1 vs. Carolina with seven catches for 28 yards, including a one-yard TD in the second quarter.

 Greene's seven receptions were the most by a Jaguars rookie on Kickoff Weekend in franchise history.

• Greene also became the fourth rookie in team history to post a receiving TD in the season opener, also joining WRs Allen Hurns (two TDs, 2014), John Broussard (2007), and Ernest Wilford (2004). He is the second to accomplish the feat at home (also Broussard).

MOST RECEPTIONS BY A ROOKIE (2015 season)

```			
<u>Player (Team)</u>	Rec.	Yds	<u>TDs</u>
Amari Cooper (Oak.)	12	156	1
Rashad Greene (Jax.)	9	35	1
T.J. Yeldon (Jax.)	6	29	0
Tyler Lockett (Sea.)	6	51	0
	Amari Cooper (Oak.) Rashad Greene (Jax.) T.J. Yeldon (Jax.)	Amari Cooper (Oak.) 12 Rashad Greene (Jax.) 9 T.J. Yeldon (Jax.) 6	Amari Cooper (Oak.)         12         156           Rashad Greene (Jax.)         9         35           T.J. Yeldon (Jax.)         6         29



## YELDON DEBUTS



Rookie RB T.J. Yeldon made his NFL debut in Week 1 vs. CAR as the Jaguars' starting tailback. At 21 years, 346 days old, he became the youngest RB in franchise history to not only start, but play in the season opener. Yeldon rushed for 70 yards on 25 carries and caught three passes for 13 yards in Week 2 vs. Miami the Dolphins. On the season, he has combined for 150 scrimmage yards (121 rushing, 29 receiving).

• At 21 years, 346 days, Yeldon debuted as Jacksonville's youngest RB since Maurice Jones-Drew in 2006 (21 years old).

• Through the season's first two weeks, Yeldon has rushed more times (37 carries) than any other NFL rookie RB. Yeldon also ranks third among all NFL rookie RBs with 121 rushing yards in 2015.

#### MOST RUSHING ATTEMPTS (2015 NFL rookie RBs)

<u>Rk.</u> 1.	<u>Player (Team)</u> T.J. Yeldon (Jax.)	<u>Rushes</u> 37	<u>Yards</u> 121	<u>Avg.</u> 3.27	TDs 0
2.	Melvin Gordon (SD)	30	139	4.63	0
3.	Tevin Coleman (Atl.)	29	112	3.86	1
4.	Matt Jones (Was.)	25	151	6.04	2

#### MOST RUSHING YARDS (2015 NFL rookie RBs)

<u>Rk.</u>	Player (Team)	<u>Rushes</u>	Yards	Avg.	<u>TDs</u>
1.	Matt Jones (Was.)	25	151	6.04	2
2.	Melvin Gordon (SD)	30	139	4.63	0
3.	T.J. Yeldon (Jax.)	37	121	3.27	0
4.	Tevin Coleman (Atl.)	29	112	3.86	1

## **ROOKIE REVIEW**

"We looked at him real hard. We obviously studied him coming out of the draft. It's very, very impressive the way he has progressed so far for a young player like that. I like his balance, his toughness, I think he has good vision. His career is off to a real nice start. I'm not surprised. He was a good player coming out (of the draft). He's certainly adjusted well to the pro game."

- Dolphins Head Coach Joe Philbin on RB T.J. Yeldon



## TOUCHDOWN THOMAS

TE Julius Thomas, whose 12 receiving scores in 2014 tied for the fourth most in the NFL, is the first tight end in NFL history to total at least a dozen touchdown receptions in back-to-back seasons.

• Thomas is also one of only four NFL tight ends with multiple 12+ TD seasons. Below is a breakdown of tight ends who have reached that single-season mark:

#### **MOST SEASONS WITH 12+ RECEIVING TDs** (All-time NFL TEs)

<u>Rk.</u> 1.	<u>Player (Years)</u> Julius Thomas (2013-14)	<u>Seasons</u>
	Rob Gronkowski (NE - 2011, '14)	
	Antonio Gates (SD - 2004, '14)	2
	Vernon Davis (SF - 2009, '13)	2
3.	Jimmy Graham (NO - 2013)	1
	Wesley Walls (Car 1999)	1
	Todd Christensen (LA - 1983)	1
	Jerry Smith (Was 1967)	
	Mike Ditka (Chi 1961)	1



## LUXURY VETERAN

In 2014, TE Marcedes Lewis suffered an ankle injury in Week 2 at Washington, missing eight games before returning to action in Week 12 at Indianapolis. Lewis is the sixth player in franchise history to play in 10 seasons with the club, joining C Brad Meester (14), K Josh Scobee (11), WR Jimmy Smith (11), RB Fred Taylor (11), and CB Rashean Mathis (10). Below is where Lewis stands in Jaguars' all-time receiving:

#### **CAREER RECEIVING YARDS** (Franchise history)

<u>Rk.</u>	<u>Player (Years)</u>	Yards (Rec.)
1.	Jimmy Smith (1995-2005)	
2.	Keenan McCardell (1996-2001)	6,393 (499)
3.	Marcedes Lewis (2006-15)	3,789 (315)
/		
4.	Maurice Jones-Drew (2006-13)	2,873 (335)

#### **CAREER RECEPTIONS** (Franchise history)

<u>Rk.</u>	<u>Player (Years)</u>	<u>Rec. (Yards)</u>
1.	Jimmy Smith (1995-2005)	
2.	Keenan McCardell (1996-2001)	)
3.	Maurice Jones-Drew (2006-13)	
4.	Marcedes Lewis (2006-15)	
5.	Fred Taylor (1998-2008)	

#### **CAREER RECEIVING TOUCHDOWNS** (Franchise history)

<u>Rk.</u>	<u>Player (Years)</u>	<u>TDs</u>
1.	Jimmy Smith (1995-2005)	67
2.	Keenan McCardell (1996-2001)	30
3.	Marcedes Lewis (2006-15)	27
4.	Reggie Williams (2004-08)	18
5.	Matt Jones (2005-08)	15
	Ernest Wilford (2004-10)	15

#### **CAREER 25+ YARD RECEPTIONS** (Franchise history)

<u>Rk.</u>	<u>Player (Years)</u>	<u> 25+ Yards</u>
1.	Jimmy Smith (1995-2005)	104
2.	Keenan McCardell (1996-2001)	40
3.	Marcedes Lewis (2006-15)	
4.	Ernest Wilford (2002-10)	22
5.	Reggie Williams (2004-08)	18

• Among all-time Jaguars TEs, Lewis ranks first with 3,789 receiving yards, 315 receptions, and 27 receiving TDs, ahead of Kyle Brady (2,500 yards; 241 receptions; 13 receiving TDs) in each category.



## **BEADLES-JUICE**

LG Zane Beadles (82 games, 80 starts) was originally selected by the Denver Broncos in the second round (45th overall) of the 2010 NFL Draft. He spent four seasons with the Broncos (started 62 of 64 games) before joining the Jaguars in 2014, when he made 16 starts for a fourth-straight season. Beadles leads all offensive linemen that entered the league in 2010 with 80 games started.

#### CONSECUTIVE GAMES STARTED BY AN OFFENSIVE GUARD (Active streaks - regular season games only)

<u>Rk.</u>	<u>Player (Team)</u>	<u>Starts</u>
1.	Andy Levitre (Atl.)	98
2.	Zane Beadles (Jax.)	80
3.	Chris Chester (Àtl.)	71



## **CLEMONS CLAWS UP**

In Week 1 vs. CAR, DE Chris Clemons recorded a thirddown sack against Panthers OB Cam Newton (-11 yards) in the first quarter, marking the 67th sack of his 12-year NFL career. Impressively, exactly half of Clemons' 67.0 career sacks have come on third down (33.5). He has also recorded sacks in each of his two season openers with the Jaquars (2014-15), during which he has amassed 9.0 sacks in that span.

• In Jacksonville's season opener, Clemons tied Adewale Ogunvele for the sixth-most sacks (67.0) by an undrafted player in NFL history.

#### MOST SACKS BY AN UNDRAFTED PLAYER (NFL history - since sack statistic became official in 1982)

- <u>Rk.</u> Player (Years) Sacks
- Reggie White (1985-2000) ..... 198.0 1. John Randle (1990-2003) ..... 137.5 2.
- 3. William Fuller (1986-98) ..... 100.5
- Lee Williams (1984-93)...... 82.5 4.
- 5.
- 6. 8.
- Keith Willis (1982-93) ..... 59.0 10.

* Active NFL player

#### MOST SACKS BY AN UNDRAFTED PLAYER (Since Clemons' rookie season in 2004)

<u>Rk.</u>	<u>Player</u>	Games	<u>Sacks</u>
1.	James Harrison	156	71.5
2.	Chris Clemons		66.0
3.	Cameron Wake		63.0
4.	James Hall		51.5
5.	Cullen Jenkins		

## THE CHECKLIST

DE Chris Clemons has registered 67.0 sacks in his 147-game NFL career, taking down 41 different QBs over the last 12 seasons. He has sacked Patriots QB Tom Brady once in his career.

#### **CLEMONS' CAREER SACKS** (Sorted by total & quarterback)

#### **Sacks** Quarterbacks

- 6.5 Sam Bradford
- 4.0 Ryan Fitzpatrick, Andrew Luck, Aaron Rodgers
- 3.5 Eli Manning
- 3.0 Ben Roethlisberger
- 2.5 Alex Smith
- 2.0 Derek Anderson, Caleb Hanie, Tavaris Jackson, Cam Newton, Philip Rivers, Tony Romo, John Skelton
- Tom Brady, Jason Campbell, Jimmy Clausen, Kerry Collins, 1.0 Brodie Croyle, Nick Foles, David Garrard, Rex Grossman, Max Hall, Brian Hoyer, Damon Huard, Colin Kaepernick, Case Keenum, Jon Kitna, Kevin Kolb, Colt McCoy, Peyton Manning, Donovan McNabb, Carson Palmer, Matt Schaub, Ryan Tannehill, Vinny Testaverde, Seneca Wallace, Charlie Whitehurst
- Jay Cutler, Josh Freeman, Matt Cassel 0.5 Bold indicates 2015 sacks

## **MULTI-SACK GAMES**

• In Week 12 at Indianapolis in 2014, DE Chris Clemons registered 3.0 sacks against the Colts, his 12th-career multi-sack game and first since Dec. 16, 2012 at Buffalo (2.0 sacks) as a member of the Seattle Seahawks. On the Colts' first offensive possession, Clemons forced a fumble on QB Andrew Luck that was recovered by the Jaguars. Clemons finished the 2014 season with four sack-fumbles, the most in the NFL.

### **CLEMONS' CAREER MULTI-SACK GAMES**

<u>Date</u>	<u>Opponent</u>	<u>W/L</u>	Sacks
11/24/14	@ Indianapolis Colts	Ĺ	3.0
12/16/12	@ Buffalo Bills	W	2.5
9/24/12	vs. Green Bay Packers	W	4.0
12/18/11	@ Chicago Bears	W	2.0
11/20/11	@ St. Louis Rams	W	3.0
10/9/11	@ New York Giants	W	2.0
12/12/10	@ San Francisco 49ers	L	1.5
11/14/10	@ Arizona Cardinals	W	2.0
10/3/10	@ St. Louis Rams	L	2.0
9/26/10	vs. San Diego Chargers	W	2.0
12/28/08	vs. Dallas Cowboys	W	2.0
11/18/07	@ Minnesota Vikings	L	2.0



## **DISRUPTIVE END**

Since the start of 2010, only two NFL players have produced at least 47.0 sacks, 20 passes defensed, and 14 forced fumbles: DE Chris Clemons and Packers DE Julius Peppers.

Player (Team)SacksChris Clemons (Jax.)47.0Julius Peppers (GB)47.0	20 14	
-------------------------------------------------------------------	-------	--



## SECOND-HALF SACKS

Over the last six seasons (since 2010), DE Chris Clemons has registered 26.0 sacks in the second half and overtime, the fifth-most such sacks among all NFL defensive linemen in that span. He is also tied-second among NFL defensive linemen since 2010 with eight forced fumbles in the second half and overtime.

#### **MOST SACKS IN THE SECOND HALF & OVERTIME** (NFL Defensive Linemen since 2010)

<u>Rk.</u>	<u>Player (Team)</u>	<u>Sacks</u>
1.	J.J. Watt (Hou.)	31.0
2.	Charles Johnson (Car.)	30.5
3.	Cameron Wake (Mia.)	29.0

- Aldon Smith (Oak.) ..... 27.0 4.
- Chris Clemons (Jax.) ......26.0 5.

#### **MOST FORCED FUMBLES IN THE SECOND HALF & OVERTIME** (NFL Defensive Linemen since 2010)

<u>Rk.</u>	<u>Player (Team)</u>	<u>FFs</u>
1.	Justin Tuck (Óak.)	9

- Chris Clemons (Jax.) ...... 8 2.
- Robert Quinn (STL) ...... 8 4.
  - Cameron Wake (Mia.).....7 J.J. Watt (Hou.) ..... 7

DE Chris Clemons is tied with Seahawks DE Cliff Avril and Bengals DE Carlos Dunlap for the most forced fumbles (seven) in one possession games dating back to the 2010 season (also ranks ninth with 20.0 sacks in those situations).

TIMELY DEFENSE

## ROAD WARRIOR

Since 2010, DE Chris Clemons ranks tied-first among all NFL defensive linemen with nine forced fumbles in away games, as well as third in that group with 31.0 sacks on the road.

#### **MOST FORCED FUMBLES - AWAY GAMES** (NFL Defensive Linemen since 2010)

<u>Rk.</u> 1.	<u>Player (Team)</u> Chris Clemons (Jax.)	, <u>FFs</u> 9
3.	Carlos Dunlap (Cin.) J.J. Watt (Hou.)	9
4.	Charles Johnson (Car.) Anthony Spencer (Dal.)	7

#### **MOST SACKS - AWAY GAMES** (NFL Defensive Linemen since 2010)

Rk.	<u>Player (Team)</u>	Sacks
1.	Cameron Wake (Mia.)	
2.	Charles Johnson (Car.)	
3.	Chris Clemons (Jax.)	

- 4.
- 5.



## **MAKING HIS MARK**

Over his first four seasons with Tennessee, DT Sen'Derrick Marks played in 51 games (26 starts) and posted 99 tackles (66 solo), eight passes defensed, three sacks and three forced fumbles. In his 32 games (all starts) with the Jaguars, Marks has totaled 78 tackles (60 solo), 12.5 sacks, 11 passes defensed, two forced fumbles and four fumble recoveries. Below is a comparison of his stints with the Titans and Jaguars.

#### MARKS' STATISTICS WITH **TENNESSEE & JACKSONVILLE**

<u>Category</u>		Jaguars
Seasons		
Games Played	51	32
Games Started		
Tackles	99	
Sacks		12.5
Interceptions		0
QB Hurries		
Tackles for Loss		
Forced Fumbles		2
Fumble Recoveries	0	4

## IN THE TRENCHES

• DT Sen'Derrick Marks ranks fifth among Jaguars defensive tackles with 12.5 sacks in 32 games with Jacksonville, trailing only John Henderson (29.0), Gary Walker (22.5), Marcus Stroud (22.0), and Rob Meier (21.5).

• He has also produced the third-most passes defensed by a defensive tackle in franchise history.

#### MOST SACKS BY A DEFENSIVE TACKLE (Franchise history)

<u>Rk.</u>	<u>Player (Years)</u>	Games	<u>Sacks</u>
1.	John Henderson (2002-09)	124	29.0
2.	Gary Walker (1999-2001)	47	22.5
3.	Marcus Stroud (2001-07)	100	22.0
4.	Rob Meier (2000-08)		
5.	Sen'Derrick Marks (2013-15) .		

## **INSIDE PRESSURE**

In 2014, DT Sen'Derrick Marks turned in one of the top seasons by an interior lineman in franchise history. Marks led the team with 8.5 sacks, the second-highest single season total by a Jaguars DT.

#### MOST SACKS BY A DEFENSIVE TACKLE IN A SINGLE SEASON (Franchise history)

	(	
<u>Rk.</u>	<u>Player (Year)</u>	<u>Sacks</u>
1.	Gary Walker (1999)	10.0
2.	Sen'Derrick Marks (2014)	
3.	Gary Walker (2001)	7.5
4.	John Henderson (2003)	6.5
	Marcus Stroud (2002)	
6.	Rob Meier (2005)	6.0
7.	John Henderson (2004)	
8.	Rob Meier (2006)	
	Seth Payne (2001)	5.0
10.	Marcus Stroud (2004)	
	Marcus Stroid (2003)	
12.	Sen'Derrick Marks (2013)	4.0
	Terrance Knighton (2010)	
	3 ( , , , , , , , , , , , , , , , , , ,	



## SEN' THEM PACKING

• DT Sen'Derrick Marks set career highs with 8.5 sacks, 16 guarterback hurries, and 15 tackles for loss in 2014.

Below is a breakdown of where he ranked among NFL defensive tackles in several categories a season ago:

### MOST SACKS IN 2014 (NFL Defensive Tackles)

<u>Rk.</u>	Player (Team)	<u>Sacks</u>
1.	Marcell Dareus (Buf.)	10.0
2.	Aaron Donald (STL)	
3.	Sen'Derrick Marks (Jax.)	8.5
	Gerald McCoy (TB)	8.5
	Ndamukong Suh (Det.)	8.5
6.	Sheldon Richardson (NYJ)	

#### **MOST COMBINED KNOCKDOWNS AND HURRIES IN 2014** (NFL Defensive Tackles)

<u>Rk.</u>	<u> Player (Team)</u>	Knocks	Hurries	Total
1.	Sheldon Richardson (NYJ)	20.5	13.0	33.5
2.	Gerald McCoy (TB)	18.0	13.5	31.5
3.	Jurrell Casey (Ten.)	19.0	8.5	27.5
	Aaron Donald (STL)	15.5	12.0	27.5
5.	Ndamukong Suh (Det.)	18.5	7.5	26.0
6.	Sen'Derrick Marks (Jax.)	18.0	7.5	25.5

#### **MOST PASSES DEFENSED IN 2014** (NFL Defensive Tackles)

<u>Rk.</u>	<u>Player (Team)</u>	PD
1.	Haloti Ngata (Bal.)	7
2.	Ricky Jean Francois (Ind.)	6
3.	Jared Odrick (Mia.)	5
4.	Jordan Hill (Sea.)	4
	Henry Melton (Dál.)	4
6.	Sen'Derrick Marks (Jax.)	3
	Eqo Ferguson (Chi.)	
	Johnathan Hankins (NYG)	
	Terrance Knighton (Den.)	3
	Gerald McCoy (TB)	
	Stephen Paea (Chi.)	
	Ndamukong Suh (Det.)	
	Kyle Williams (Buf.)	3



## THE IRONMAN



LB **Paul Posluszny** appeared in his 100th career NFL game (all starts) in Week 1 vs. CAR. Only seven other active NFL inside linebackers have started at least 100 games since the start of 2007.

Posluszny joins **Daryl Smith** (113 G/GS) and **DeMeco Ryans** (112 G/GS) as the only players on that list to have started in every one of their NFL appearances.

• Also in Week 1 against the Panthers, Posluszny led the team with nine tackles (eight solo) and intercepted Carolina QB **Cam Newton** in the second quarter. It was the 12th INT of his career and eighth with the Jaguars, tied for the fifth-most in franchise history.

#### MOST GAMES STARTED (Since 2007 - active NFL ILBs)

<u>Rk.</u>	<u>Player</u>	GP	<u>GS</u>
1.	A.J. Hawk	128	121
	Karlos Dansby	122	121
3.	David Harris	124	117
4.	Curtis Lofton	114	113
	Daryl Smith*	113	113
6.	DeMeco Ryans*		
7.	D'Qwell Jackson		
	Paul Posluszny*		

* All NFL games played are starts



## SACKS & PICKS

• Since entering the NFL in 2007, Jaguars LB **Paul Posluszny** is 1 of 3 players with at least 12 sacks and 12 INTs (also Cleveland's Karlos Dansby and Oakland's Charles Woodson).

#### 12.0+ SACKS, 12+ INTERCEPTIONS (NFL players since 2007)

· · ·	-	,	
<u>Player (Team)</u>	GP/GS	<b>Sacks</b>	<u>INTs</u>
Paul Posluszny (Jax.)	101/101	12.0	12
Karlos Dansby (Cle.)	122/121	24.0	12
Charles Woodson (Oak.)	118/118	13.5	35

ONE OF A KIND

In Week 1 vs. Carolina, LB **Paul Posluszny** led the Jaguars with nine tackles (eight solo) and one interception. According to ESPN Stats & Information, it marked his seventh career game in which he recorded at least nine stops with an interception. That is the most such games by an NFL player since 2007, when Posluszny entered the league as a rookie with the Buffalo Bills.



## **FUMBLE RECOVERIES**

Since the start of 2014, the Jaguars defense ranks tied-third in the NFL with 13 opponent fumble recoveries.

#### MOST TEAM RECOVERIES ON OPPONENT FUMBLES (2014-15 seasons)

<u>Rk.</u> 1.	<u>Team</u> Philadelphia Eagles	<b>Opp. FRs</b>
2. <b>3.</b>	Dallas Cowboys Jacksonville Jaguars Houston Texans	13
	Indianapolis Colts Tampa Bay Buccaneers San Diego Chargers	13 13

# 




## ALUALU ALWAYS

DE **Tyson Alualu** has started each of the Jaguars' two games in 2015. Alualu had started each of his 64 career games from 2010-13 before playing as part of the defensive line's rotation last season. Overall, he has appeared in 82 consecutive contests, never missing a game in his NFL career. <u>That 82-game streak</u> <u>currently stands as the fourth-longest active streak</u> <u>by an NFL defensive lineman</u>.

## THE MINDSET

Jaguars DL Jared Odrick on facing talented offenses: "I look at it as every week we have a challenge ahead of us. We have another team coming into our home, or we're goin to be there, and we have to be able to stop professional football players from doing their jobs. We have to do it better than what they do. So, the thing is, I don't look at the caliber of offense and say, 'Well, this is a better offense, so it's a better test.' These are talented guys. You need to bring it every game no matter what ranked offense it is."



## **ODRICK UP FRONT**

DL **Jared Odrick** performed well against his former team in Week 2 vs. Miami, posting two tackles (both solo) with one sack, one forced fumble, and one pass defensed. Odrick's sack-fumble of Dolphins QB **Ryan Tannehill** was his first sack-fumble since Sept. 21, 2014 vs. Kansas City with Miami. It was also the first time in his career in which he recorded a sack, forced fumble, and pass defensed in the same game.

• Impressively, Odrick has played in 66 straight games dating back to the 2011 season. In 2014, he started all 16 games for the first time in his career, tallying 29 tackles (23 solo) with one sack, one forced fumble, one fumble recovery, and one interception.

## NO 300-YARD PASSERS

In Week 2 vs. Miami, Jacksonville's defense allowed a 300-yard passer for the first time in 13 games (Dolphins QB **Ryan Tannehill** - 359 yards). The Jaguars' streak of 13 consecutive games without allowing a 300-yard passer was the third-longest stretch in franchise history (15, 1995; 14, 1999; 13, 2014-15).

## Fl

## FORCING THE ISSUE

The Jaguars' 20 forced fumbles since the start of 2014 rank tied-third among all NFL defenses in that span. Jacksonville's 19 forced fumbles last season were the most in franchise history.

#### MOST TEAM FORCED FUMBLES (2014-15 seasons)

Rk.	Team	FFs
1.	Philadelphia Eagles	22
2.	Carolina Panthers	21
3.	Jacksonville Jaguars	20
	Tampa Bay Buccaneers	20

#### MOST TEAM FORCED FUMBLES IN A SINGLE SEASON (Franchise history)

<u>Rk.</u>	Year	FFs
1.	2014	19
2.	1997	18
3.	1999	17



## TACKLES FOR TELVIN

LB Telvin Smith has either led or tied for the team lead in tackles in both games in 2015. Smith has posted nine or more tackles in four consecutive games dating back to Week 16 (15 tackles) and Week 17 (16 tackles) in 2014. He has made five-plus tackles in eight straight games, leading the NFL with 81 tackles (56 solo) since becoming a full-time starter during Week 12 of his rookie campaign in 2014.

#### **MOST COMBINED TACKLES** (All NFL players since Week 12 in 2014)

<u>Rk.</u> 1.	<u>Player (Team)</u> Telvin Smith (Jax.)	Tackles 81	<u>Solo</u> 56	Assist 25
2.	D'Qwell Jackson (Ind.)	75	42	33
3.	Bobby Wagner (Sea.)	73	51	22
4.	Vincent Rey (Cin.)	69	37	32
5.	Alec Ogletree (STL) Craig Robertson (Cle.)	68 68	43 40	25 28



## **CYP' SETS HIS SIGHTS**

Since Week 3 in 2014, S Johnathan Cyprien has tallied the NFL's most tackles (115) by a defensive back. In 2014, Cyprien led all second-year DBs with a careerhigh 111 tackles (77 solo), ranking third overall among NFL DBs behind GB's Morgan Burnett (122) and OAK's Charles Woodson (112). For his career, Cyprien has produced 213 tackles (162 solo) in 31 games (all starts), while posting nine PDs, two FFs, and one INT.

#### MOST COMBINED TACKLES (All NFL DBs since Week 3 in 2014)

<u>Rk.</u> 1.	<u>Player (Team)</u> Johnathan Cyprien (Jax.)	<u>Tackles</u> 115	<u>Solo</u> 80	<u>Assist</u> 35
2.	Eric Weddle (SD)	113	90	23
3.	Michael Griffin (Ten.)	109	82	27
4.	Morgan Burnett (GB)	108	81	27
5.	Charles Woodson (Oak.)	106	78	28
6.	Donte Whitner (Cle.)	105	61	44
7.	T.J. McDonald (STL)	103	79	24
8.	Reshad Jones (Mia.)	102	85	17
9.	Ha Ha Clinton-Dix (GB)	98	71	27
10.	Earl Thomas (Sea.)	97	70	27

## **ORDER GOAL-TO-GO**

• Dating back to Week 4 in 2014, the Jaguars defense ranks seventh in the NFL with a 60.7% goal-to-go efficiency, trailing San Diego (48.1%), Kansas City (53.8%), N.Y. Giants (55.6), Baltimore (55.6), Philadelphia (58.6), and St. Louis (60.0). Overall, the Jaguars posted the NFL's eighth-best goal-to-go efficiency (63.6%) in 2014.

#### **DEFENSIVE GOAL-TO-GO TOUCHDOWN EFFICIENCY** (2014-15 seasons)

<u>Rk.</u>	<u>Team</u>	G2G Drives	G2G TDs	<u>G2G TD%</u>
1.	San Diego Chargers	27	13	48.1
2.	Kansas City Chiefs	26	14	53.8
3.	New York Giants	27	15	55.6
	Baltimore Ravens	27	15	55.6
5.	Philadelphia Eagles	29	17	58.6
6.	St. Louis Rams	15	9	60.0
7.	Jacksonville Jaguars	28	17	60.7

• Last season, Jacksonville was also one of four NFL teams (Baltimore, San Francisco, and St. Louis) that forced at least three takeaways in qoal-to-qo situations.



## SACK-SONVILLE

The Jaquars defense has amassed 49.0 sacks since the start of 2014, tied for the sixth-most among all NFL teams. Last season, their 45 QB takedowns were the fourth-most in franchise history.

#### **MOST TEAM SACKS** (2014-15 seasons)

<u>Rk.</u>	Team	<u>Sacks</u>
1.	Buffalo Bills	58.0
2.	Baltimore Ravens	
	Kansas City Chiefs	54.0
4.	Philadelphia Eagles	53.0
5.	New England Patriots	51.0
6.	Jacksonville Jaguars	49.0
	New York Giants	

#### MOST TEAM SACKS IN A SINGLE SEASON (Franchise history)

cks
7.0
8.0
7.0
5.0
3.0
8.0 7.0 <b>5.0</b>

Last season, the Jaguars defense registered 12 sack-fumbles (QB is sacked, resulting in a fumble), the most in the NFL.

#### **MOST TEAM SACK-FUMBLES** (2014 season)

•	<u>Team</u>
	Jacks
	Philad

КК.	leam	Sack-rumples
1.	Jacksonville Jaguars	12
2.	Philadelphia Eagles	
2	Carolina Panthors	Q

arolina Pantners......8

RED ZONE "D"

• Jacksonville's defense has excelled in the red zone over the last two seasons, only allowing opponents to score TDs on 49.2% (30 of 61) of their red zone trips, the NFL's eighth-best mark since Week 1 in 2014.

#### **DEFENSIVE RED ZONE TOUCHDOWN EFFICIENCY** (2014-15 seasons)

<u>Team</u>	<u>RZ Drives</u>	<u>RZ TDs</u>	<u>RZ TD%</u>
Arizona Cardinals	47	20	42.6
Kansas City Chiefs	61	26	42.6
Baltimore Ravens	58	25	43.1
St. Louis Rams	45	21	46.7
Houston Texans	51	25	49.0
Jacksonville Jaguars	61	30	49.2
Cleveland Browns	63	31	49.2
Cincinnati Bengals	59	30	50.8
	Arizona Cardinals Kansas City Chiefs Baltimore Ravens St. Louis Rams Houston Texans Jacksonville Jaguars Cleveland Browns	Arizona Cardinals47Kansas City Chiefs61Baltimore Ravens58St. Louis Rams45Houston Texans51Jacksonville Jaguars61Cleveland Browns63	Arizona Cardinals4720Kansas City Chiefs6126Baltimore Ravens5825St. Louis Rams4521Houston Texans5125Jacksonville Jaguars6130Cleveland Browns6331

## AWAY FROM EVERBANK

 Since the start of 2013, the Jaquars have the most forced fumbles (23) in the NFL during away games. Also in that span, Jacksonville leads the NFL with 15 fumble recoveries on the road. Below is a breakdown of teams with the most forced fumbles and fumble recoveries in <u>away games</u> since 2013: MOST FUMBLE RECOVERIES

### MOST FORCED FUMBLES

Rk 1

<u>k.</u> L.	<u>Team</u> Jacksonville Jaguars	<u>FFs</u> 23	<u>Rk.</u> 1.	<u>Team</u> Jacksonville Jaguars	<u>FFs</u> 15
2.	Chicago Bears	21	2.	Washington Redskins	14
	Sea./TB	21	3.	Sea./TB	13



# **SPECIAL TEAMS NOTES**



## THE MYERS FILE

First-year K **Jason Myers** was named the Jaguars' primary placekicker on Aug. 31, 2015, when the club traded 12th-year veteran **Josh Scobee** to Pittsburgh in exchange for a 2016 sixth-round draft pick. He was signed by Jacksonville on March 3, 2015 before earning a training camp invite. The former four-year letterman at Marist College spent time with Arizona and San Jose in the the Arena Football League in 2014.

<b>JAGUARS ALL-TIME KICKERS</b>	
(Franchise history)	

	(	, e			
<u>Name (Years)</u>	Games	<u>XPM/XPA</u>	<u>XP%</u>	FGM/FGA	<u>FG%</u>
Jason Myers (2015)	2	2/3	66.7	4/5	80.0
Josh Scobee (2004-14)	168	317/322	98.4	235/291	80.8
John Carney* (2007)	8	20/21	95.2	9/11	81.8
Seth Marler* (2003)	16	30/30	100.0	20/33	60.6
Danny Boyd* (2002)	4	7/7	100.0	5/5	100.0
Richie Cunningham* (2002)	1	2/2	100.0	1/1	100.0
Hayden Epstein (2002)	6	13/13	100.0	5/9	55.6
Tim Seder* (2002)	5	11/11	100.0	8/12	66.7
Steve Lindsey* (1999-2000)	26	5/5	100.0	5/7	71.4
Mike Hollis* (1995-2001)	108	239/242	98.8	175/217	80.6

* Undrafted



## **CENTER STAGE**

• In Week 2 vs. Miami, K **Jason Myers** went three-for-three in field goal attempts, connecting from 27, 58, and 28 yards Myers' league-wide season-long 58-yard field goal, which put the Jaguars up by a TD at the half, was the second-longest field goal in franchise history. It was one yard shy of **Josh Scobee**'s 59-yarder on Oct. 3, 2010 vs. Indianapolis.

• Myers also kicked his first career game-winning field goal in Week 2 against the Dolphins. Capitalizing on a nine-play, 66-yard drive, Myers' 28-yard kick gave the Jaguars a 23-20 advantage with only 40 seconds remaining in the game.



## LIMITED RETURNS

• Since Week 8 in 2013, the Jaguars rank seventh in the NFL with 21.9 yards per kick return allowed, trailing Chicago (18.3), N.Y. Giants (19.3), New England (21.1), Dallas (21.4), Tampa Bay (21.5), and San Francisco (21.6) in that span. Overall, Jacksonville places ninth in the NFL with 22.1 yards per kick return allowed over the last two seasons.

#### YARDS PER KICK RETURN ALLOWED (NFL teams since Week 8 in 2013)

<u>Rk.</u>	Team	KR Avg.
1.	Chicago Bears	
2.	New York Giants	19.3
3.	New England Patriots	
4.	Dallas Cowboys	
5.	Tampa Bay Buccaneers	21.5
6.	San Francisco 49ers	
7.	Jacksonville Jaguars	

• Additionally, the Jaguars punt return unit has held opponents to the NFL's seventh-lowest punt return average (8.2) since the start of 2013.

#### YARDS PER PUNT RETURN ALLOWED (2013-15 seasons)

<u>Rk.</u>	Team	PR Avg.
1.	St. Louis Rams	5.3
2.	New Orleans Saints	6.2
3.	Kansas City Chiefs	6.3
4.	Minnesota Vikings	
5.	Philadelphia Eagles	7.9
6.	Cleveland Browns	
7.	Jacksonville Jaguars	



## ADDING UP ANGER

In 2014, third-year P **Bryan Anger** punted 94 times for 4,464 yards (both second-most in the NFL) for a gross average of 47.5 yards per punt, the second-highest in the NFL (minimum 50 punts). Anger's 46.9 career gross average is the highest in Jaguars history (min. 250 punts). He also leads all NFL punters in both punts (292) and punt yardage (13,703) since the beginning of the 2012 season, his rookie campaign.

#### HIGHEST GROSS PUNTING AVERAGE (MIN. 50 PUNTS) (2014-15 seasons)

<u>Rk.</u>	<u> Player (Team)</u>	<u>Punts</u>	<u>Yds</u>	Gross Avg.
1.	Sam Koch (Bal.)	68	3,243	47.69
2.	Andy Lee (Cle.)	80	3,809	47.61
3.	Bryan Anger (Jax.)	106	5,012	47.28
4.	Brett Kern (Ten.)	98	4,605	46.99
5.	Matt Bosher (Atl.)	76	3,567	46.93

#### HIGHEST GROSS PUNTING AVERAGE (Franchise history - Min. 250 punts)

<u>Rk.</u>	<u> Player (Years)</u>	<u>Punts</u>	Yds	Gross Avg.
1.	Bryan Anger (2012-15)	292	13,703	46.93
2.	Bryan Barker (1995-2000)	456	19,849	43.53
3.	Chris Hanson (2001-06)	424	18,190	42.90

#### MOST PUNTS (All NFL Punters from 2012-15)

<u>Rk.</u> 1.	<u>Player</u> Bryan Anger (Jax.)	<u>Punts</u> 292	<u>Yds</u> 13.703
2.	Shane Lechler (Hou.)		
3.	Donnie Jones (Phi.)		
	Brett Kern (Ten.)	257	11,846

## SPECIAL TEAMS TDS

In 20 seasons, the Jaguars have scored 21 touchdowns on special teams in the regular season (and one in the playoffs):

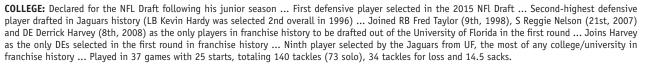
Data	0	Diaman	Users These Counted
<u>Date</u>	<u>Opp.</u>	<u>Player</u>	How They Scored
12/30/12	@ TEN	Mike Harris	19-yard blocked punt return
12/15/11	@ ATL	Zach Potter	46-yard blocked punt return
12/11/11	vs. T.B.	Colin Cloherty	8-yard fumble return
12/19/10	@ IND	Mike Thomas	78-yard punt return
11/02/08	@ CIN	Montell Owens	18-yard fumble return
09/28/08	vs. HOU	Montell Owens	41-yard run (on fake punt)
11/04/07	@ N.O.	Maurice Jones-Drew	100-yard kickoff return
12/10/06	vs. IND	Maurice Jones-Drew	93-yard kickoff return
11/27/05	@ ARI	Derrick Wimbush	91-yard kickoff return
10/06/02	vs. PHI	Bobby Shaw	69-yard punt return
11/18/01	@ PIT	Elvis Joseph	95-yard kickoff return
12/26/99	@ TEN	Alvis Whitted	98-yard kickoff return
11/21/99	vs. N.O.	Reggie Barlow	74-yard punt return
11/12/99	vs. S.F.	Jason Craft	23-yard fumble return
11/01/98	@ BAL	Alvis Whitted	24-yard blocked punt return
09/13/98	vs. K.C.	Reggie Barlow	85-yard punt return
12/27/97*	@ DEN	Travis Davis	29-yard blocked punt return
12/07/97	vs. N.E.	Reggie Barlow	92-yard kickoff return
09/22/97	vs. PIT	Chris Hudson 5	68-yard blocked field goal return
12/01/96	vs. CIN		65-yard blocked field goal return
12/03/95	@ DEN	Jimmy Smith	89-yard kickoff return
12/03/95	@ DEN		locked punt recovered in end zone
, -,	U	<b>,</b>	

* Playoff game

## 2015 DRAFT CLASS



### #56 <u>DANTE FOWLER JR.</u> - 1ST ROUND, 3RD OVERALL University of Florida • de • 6·3, 264 • St. Petersburg, FL





### **4** #24 <u>T.J. Yeldon</u> - 2ND Round, 36th overall University of Alabama • RB • 6-1, 226 • Daphne, Al

**COLLEGE:** Declared for the NFL Draft following his junior season ... Became the highest-drafted RB in Jaguars history since RB Fred Taylor (9th, 1998) ... Finished fourth in school history with 3,322 career rushing yards and third with 37 career rushing TDs ... Appeared in 39 games with 21 starts ... Only player in school history to rush for 1,000-plus yards in his first two seasons ... Fifth player in program history to rush for 1,000-plus yards in multiple seasons, joining Johnny Musso, Bobby Humphrey, Shaun Alexander and Kenneth Darby ... Only player in school history to be named the Dixie Howell Memorial Most Valuable Player of the A-Day Game three times.



### #60 <u>A.J. CANN</u> · 3RD ROUND, 67TH OVERALL University of South Carolina • G • 6-4, 311 • Bamberg, S.C.

**COLLEGE:** Declared for the NFL Draft following his junior season ... Became the highest-drafted RB in Jaguars history since RB Fred Taylor (9th, 1998) ... Finished fourth in school history with 3,322 career rushing yards and third with 37 career rushing TDs ... Appeared in 39 games with 21 starts ... Only player in school history to rush for 1,000-plus yards in his first two seasons ... Fifth player in program history to rush for 1,000-plus yards in multiple seasons, joining Johnny Musso, Bobby Humphrey, Shaun Alexander and Kenneth Darby ... Only player in school history to be named the Dixie Howell Memorial Most Valuable Player of the A-Day Game three times.



### **#36 JAMES SAMPLE** - 4TH ROUND, 104TH OVERALL UNIVERSITY OF LOUISVILLE • S • 6-2, 209 • SACRAMENTO, CA

**COLLEGE:** First player from the University of Louisville selected by the Jaguars in team history ... Played his junior season with Louisville after transferring from American River College (Calif.) and Washington ... At Louisville, played in all 13 games and made 13 starts .... Led the team with 90 tackles ... Second on the team with four interceptions ... Totaled eight tackles and one interception in his first start at UL on **9/1 vs. Miami** ... Totaled career-high 15 tackles in a loss on **10/30 vs. Florida State** ... Played at Grant High School in Sacramento, Calif. ... Named a high school All-American as a senior and voted to participate in the U.S. Army All-America Bowl.



### #13 RASHAD GREENE - 5TH ROUND, 139TH OVERALL Florida state University • WR • 6-0, 180 • Albany, GA

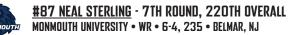
**COLLEGE:** Declared for the NFL Draft following his junior season ... Became the highest-drafted RB in Jaguars history since RB Fred Taylor (9th, 1998) ... Finished fourth in school history with 3,322 career rushing yards and third with 37 career rushing TDs ... Appeared in 39 games with 21 starts ... Only player in school history to rush for 1,000-plus yards in his first two seasons ... Fifth player in program history to rush for 1,000-plus yards in multiple seasons, joining Johnny Musso, Bobby Humphrey, Shaun Alexander and Kenneth Darby ... Only player in school history to be named the Dixie Howell Memorial Most Valuable Player of the A-Day Game three times.



### #<u>96 Michael Bennett</u> - 6th Round, 180th overall ohio state University • dt • 6-2, 288 • centerville, oh

**COLLEGE:** First player drafted by Jacksonville from the Ohio State University ... Played in 49 career games with 28 starts ... Recorded 110 career tackles and 31.5 TFLs ... His 18 career QB sacks is tied for eighth all-time at Ohio State ... As a senior, named CBSSports.com First Team, Associated Press third team and Second Team All-Big Ten ... Voted as a co-captain by his teammates ... Recorded a TFL in nine of 15 games ... Third on the team with 14.0 TFLs and 7.0 sacks; second on the team with three forced fumbles ... Tied a B1G championship game record with 4.0 TFLs and set a record with two forced fumbles in the 59-0 shutout win vs. Wisconsin.





**COLLEGE:** First player selected from Monmouth in Jaguars draft history ... Second player from Monmouth selected in the NFL Draft ... Career totals include 212 receptions, 2,615 yards and 22 touchdowns in 43 career games ... Finished his career as the most decorated Monmouth wide receiver since Miles Austin, finishing in the top three in every Monmouth receiving record ... Became the school's all-time leader in receptions in Monmouth's second-to-last game of his senior season against top-ranked Coastal Carolina ... As a senior, First Team All-Big South selection and led the conference in yards per catch (16.9), and finished second in yards (905), receptions per game (5.5) and receiving touchdowns (six).







**COLLEGE:** First selection from Notre Dame drafted by the Jaguars since 2007 (DT Derek Landri) ... Participated in the 2015 Senior Bowl ... Named to the Mackey Award Watch List, given annually to the most outstanding tight end in FBS college football ... Started at tight end in each of Notre Dame's 13 games as a senior ... Fourth on the team in receptions (30), fourth in receiving TDs (two) and fifth in receiving yards (317).





## **2015 DRAFT CLASS**



## FIRST-ROUND BREAKDOWN

The Jaguars' selection of DE Dante Fowler Jr. with the third overall pick in the 2015 NFL Draft was the team's 23rd ever first-round choice.

#### JAGUARS FIRST-ROUND DRAFT SELECTIONS (1995-2015)

<u>Year</u> 2015	<u>Draft #</u> 3	<u>Pos.</u> DE	<u>Player</u> Dante Fowler Jr.	<u>College</u> Florida
2014	3	QB	Blake Bortles	Central Florida
2013	2	OT	Luke Joeckel	Texas A&M
2012	5	WR	Justin Blackmon	Oklahoma State
2011	10	QB	Blaine Gabbert	Missouri
2010	10	DT	Tyson Alualu	California
2009	8	0T	Eugene Monroe	Virginia
2008	8	DE	Derrick Harvey	Florida
2007	21	S	Reggie Nelson	Florida
2006	28	TE	Marcedes Lewis	UCLA
2005	21	WR	Matt Jones	Arkansas
2004	9	WR	Reggie Williams	Washington
2003	7	QB	Byron Leftwich	Marshall
2002	9	DT	John Henderson	Tennessee
2001	13	DT	Marcus Stroud	Georgia
2000	29	WR	R. Jay Soward	USC
1999	26	CB	Fernando Bryant	Alabama
1998	9	RB	Fred Taylor	Florida
	25	SS	Donovin Darius	Syracuse
1997	21	DT	Renaldo Wynn	Notre Dame
1996	2	LB	Kevin Hardy	Illinois
1995	2	0T	Tony Boselli	USC
	19	RB	James Stewart	Tennessee

## FIRST & FOREMOST

• Since Jacksonville entered the NFL in 1995, the Jaguars have had 23 first-round selections. Below is a breakdown of how they have used their first-round picks in the draft:

Offense (13)	<b>Picks</b>	Defense (10)	<b>Picks</b>
Wide Reciever	4	Defensive Tackle	4
Offensive Line	3	Defensive End	2
Quarterback	3	Safety	2
Running Back	2		
Tight End	1	Linebacker	1



## PICKS BY POSITION

In the Jaguars' 21-year draft history, the team has selected a total of 174 players through the NFL Draft, including 32 defensive linemen.

#### JAGUARS ALL-TIME DRAFT SELECTIONS (Position breakdown, 1995-2015)

Position	Selected
Defensive Line	32
Wide Receiver	27
Offensive Line	26
Linebacker	20
Cornerback	18
Running Back	17
Safety	
Quarterback	
Tight End	6
Punter	
Kicker	2
Long Snapper	
Return Specialist	



## LAST TIME TAKEN...

Below is a look at the Jaguars' most recent selections at each position:

Position	<u>Player</u>
Quarterback	Blake Bortles
Running Back	T.J. Yeldon
Wide Receiver	Neal Sterling
Tight End	Ben Koyack
Offensive Tackle	Luke Joeckel
Interior OL	A.J. Cann
Defensive Tackle	Michael Bennett
Defensive End	Dante Fowler, Jr.
Linebacker	Telvin Smith
Cornerback	Aaron Colvin
Free Safety	James Sample
Strong Safety	Johnathan Cyprie

	<u>College</u>	Year	<u>Round</u>
les	Central Florida	2014	1
	Alabama	2015	2
ng	Monmouth	2015	7
k	Notre Dame	2015	7
æl	Texas A&M	2013	1
	South Carolina	2015	3
ennett	Ohio State	2015	6
ler, Jr.	Florida	2015	1
th	Florida State	2014	5
in	Oklahoma	2014	4
iple	Louisville	2015	4
Cyprien	Florida Int'l	2013	2

### YOUTH FOUNTAIN

• Since juniors were formally allowed to enter the draft in 1990, the Jaguars have taken 22 underclassmen. The Jaguars drafted underclassmen with three of their first four selections in the 2015 draft: DE Dante Fowler, Jr. in the first round, RB T.J. Yeldon in the second round, and S James Sample in the fourth round. The Jaguars have selected an underclassmen in 10 of the last 12 drafts and have drafted an underclassmen in the first round in three consecutive years (LT Luke Joeckel in 2013 and QB Blake Bortles in 2014).

#### UNDERCLASSMEN DRAFTED BY THE JAGUARS

YEAR	RD	PLAYER	COLLEGE
2015	1st	DE Dante Fowler, Jr.	Florida
2015	2nd	RB T.J. Yeldon	Alabama
2015	4th	S James Sample	Louisville
2014	1st	QB Blake Bortles	Central Florida
2014	2nd	WR Marqise Lee	Southern California
2014	2nd	WR Allen Robinson	Penn State
2014	7th	RB Storm Johnson	Central Florida
2013	1st	OT Luke Joeckel	Texas A&M
2013	4th	WR Ace Sanders	South Carolina
2012	1st	WR Justin Blackmon	Oklahoma State
2011	1st	QB Blaine Gabbert	Missouri
2009	2nd	OT Eben Britton	Arizona
2008	1st	DE Derrick Harvey	Florida
2007	1st	S Reggie Nelson	Florida
2006	2nd	RB Maurice Jones-Drew	UCLA
2006	7th	CB Dee Webb	Florida
2004	1st	WR Reggie Williams	Washington
2003	4th	RB LaBrandon Toefield	Louisiana State
2003	4th	TE George Wrighster	Oregon
2002	2nd	OT Mike Pearson	Florida
1999	2nd	DT Larry Smith	Florida State
1996	2nd	DE Tony Brackens	Texas

BOLD: Underclassmen selected by General Manager Dave Caldwell



## SUNSHINE STATE

• The Jaguars have selected 18 players from a Florida school in the NFL Draft over the last 21 years. Here is a breakdown of those picks:

<u>College</u>	Selected by Jax.	Last Time Drafted
Florida	8	2013
Florida State	4	2014
Central Florida	3	2014
Miami	1	2014
Bethune-Cookman	1	2003
Florida International	1	2013

# **ROSTER NOTES**

## SUPERLATIVES

Oldest player: DE Chris Clemons, 33

Youngest player: WR Allen Robinson, RB T.J. Yeldon, 21

Tallest player: OT Sam Young, 6-8

Shortest player: K Jason Myers, 5-10

Heaviest player: DT Abry Jones, G Brandon Linder, OT Sam Young, 320

Lightest player: K Jason Myers, 180 pounds

Most seasons as a Jaguar: TE Marcedes Lewis, 10 seasons

Most NFL seasons: DE Chris Clemons, 12 seasons

College with the most Jaguars: Penn State (4 - DL Jared Odrick, LB Paul Posluszny, WR Allen Robinson, C Stefen Wisniewski)

Home state of most Jaguars: Florida (8)

Farthest hometown from Jacksonville: DT Tyson Alualu (5,821 miles), Honolulu, Hawaii

Former first-round picks (5): DT Tyson Alualu, QB Blake Bortles, LT Luke Joeckel, TE Marcedes Lewis, DL Jared Odrick

Pro Bowlers (3): LG Zane Beadles, TE Marcedes Lewis, TE Julius Thomas

**Coaches who played in the NFL (4):** Strength and Conditioning Coordinator Tom Myslinski, Assistant Offensive Line Coach Luke Butkus, Tight Ends/Assistant Special Teams Coach Ron Middleton, Assistant Head Coach-Offense & Offensive Line Coach Doug Marrone

Players from non-Division I-A schools (5): K Jason Myers (Marist), DE Ryan Davis (Bethune-Cookman), CB Demetrius McCray (Appalachian State), LB Dan Skuta (Grand Valley State), TE Julius Thomas (Portland State)



## UNDRAFTED ROOKIES

• Since the Jaguars' inaugural season in 1995, there have been 41 undrafted rookies to make the club's opening day roster.

#### <u>Year</u> **Player**

2015	LB Thurston Armbrister, RB Corey Grant, CB Nick Marshall
0011	

- WR Allen Hurns, G Tyler Shatley, OT Josh Wells 2014 2013
- DT Abry Jones, LB LaRoy Reynolds, LS Carson Tinker DB Antwon Blake, WR Kevin Elliott, LB Julian Stanford, 2012
- C Mike Brewster
- 2011 OT Cameron Bradfield, WR Jamar Newsome, CB Kevin Rutland
- LB Jacob Cutrera, OT Kevin Haslam, DE Aaron Morgan 2010
- LB Russell Allen, DE Julius Williams 2009 CB Brian Witherspoon, CB Isaiah Gardner
- 2008 2007
- 2006 OT Richard Collier, DE Tony McDaniel, RB Montell Owens
- 2005 G Dan Connolly, RB/KR Derrick Wimbush
- 2004 TE Brian Jones, CB David Richardson
- 2003 PK Seth Marler, WR Cortez Hankton, DT Matt Leonard 2002
- RB Elvis Joseph, WR Randal Williams, FB Patrick Washington 2001
- 2000 1999
- FB Stacey Mack 1998
- 1997 CB Kevin Devine, DE Jabbar Threats
- 1996 **CB** Rashid Gayle
- TE Gordon Laro 1995

### **ROSTER BY ROUND**

1st Round (5): DE Tyson Alualu, QB Blake Bortles, OT Luke Joeckel, TE Marcedes Lewis, DL Jared Odrick

2nd Round (11): G Zane Beadles, DE Andre Branch, S Johnathan Cyprien, RB Toby Gerhart, QB Chad Henne, WR Margise Lee, DT Sen'Derrick Marks, LB Paul Posluszny, WR Allen Robinson, C Stefen Wisniewski, RB T.J. Yeldon

3rd Round (6): P Bryan Anger, G A.J. Cann, CB Dwayne Gratz, G Brandon Linder, DT Roy Miller III, RB Bernard Pierce

4th Round (5): CB Aaron Colvin, TE Clay Harbor, CB Davon House, S James Sample, TE Julius Thomas

5th Round (3): LB Telvin Smith, RB Denard Robinson, DE Chris Smith

6th Round (4): DT Michael Bennett, C Luke Bowanko, S Josh Evans, OT Sam Young

7th Round (1): CB Demetrius McCray

Undrafted (17): LB Thurston Armbrister, S Sergio Brown, DE Chris Clemons, DE Ryan Davis, RB Corey Grant, WR Allen Hurns, TE Nic Jacobs, DT Abry Jones, LB John Lotulelei, CB Nick Marshall, K Jason Myers, OT Jermey Parnell, LB LaRoy Reynolds, G Tyler Shatley, LB Dan Skuta, CB Peyton Thompson, LS Carson Tinker, WR Bryan Walters



### TURNOVER TABLE

#### 2014 GP/GS S Sergio Brown (Ind.) - UFA (three years) ...... 15/8 CB Davon House (GB) - UFA (four years) ...... 13/4

DL Jared Odrick (Mia.) - UFA (five years)	. 16/16
OT Jermey Parnell (Dal.) - UFA (five years)	16/5
RB Bernard Pierce (Bal.) - waived	
LB Dan Skuta (SF) - UFÁ (five years)	. 14/11
TE Julius Thomas (Den.) - UFA (five years)	. 13/10
C Stefen Wisniewski (Oak.) - UFA (one year)	. 16/16

#### 2015 Key Free Agents Retained

DE Tyson Alualu - UFA (two years) ...... 16/0 DE Ryan Davis - UFA (one year)..... 16/0

#### 2014 Key Departures

2015 Key Additions

CB Alan Ball (Chi.) - UFA	7/7
CB Will Blackmon (FA) - released	8/3
DE Red Bryant (Buf.) - released	
LB Geno Hayes (FA) - UFA	16/11
G/C Jacques McClendon (Mia.) - UFA	12/3
K Josh Scobee (Pit.) - traded	
WR Cecil Shorts III (Hou.) - UFA	
LB J.T. Thomas III (NYG) - UFA	
RB Jordan Todman (Pit.) - UFA	
· · ·	,

## **JAGUARS ON TWITTER**

• The Jaguars utilize Twitter (@jaguars) and Facebook to provide fans with timely information and an exclusive behind the scenes look at the organization. Jaguars.com senior writer John Oehser can be found on Twitter at @JohnOehser, and Jaguars senior correspondent Brian Sexton can be found on Twitter at **@JagsVoice**. Jaguars reporter J.P. Shadrick (@JPShadrick) provides live updates during games, practices and press conferences.

## MEDIA INFORMATION

PRONUNCIATION GUIDE



## RADIO BROADCASTERS

• After a successful inaugural campaign in 2014, Jaguars games and official team radio programming return in 2015 on 1010 XL AM and 92.5 FM, the team's flagship radio partner. In addition, the games will be simulcast on 99.9 Gator Country. Jaguars broadcasts feature play-by-play announcer **Frank Frangie**, who joins **Jeff Lageman** and **Tony Boselli** in the booth, and field reporter **Rick Ballou**.

• A veteran broadcaster, Frangie has been and will continue to be an on-air talk show host at 1010 XL. He called a full schedule of college football games for eight seasons for Touchdown Radio. Frangie is in his 27th consecutive year as a talk show host in Jacksonville, almost all of them in afternoon drive time. He is a Jacksonville native and a 1980 graduate of the University of Florida.

• Lageman is in his 13th year as the Jaguars' radio analyst. Prior to that, he served four seasons as the analyst for Jaguars preseason TV broadcasts. Lageman is also co-host of "Jaguars All Access" on WJXT-TV in addition to co-hosting "The Gus Bradley Show" on radio and TV and "Jaguars Thursday" on 1010 XL. Lageman played defensive end for the Jaguars from 1995-98 and 10 seasons in the NFL after being drafted 14th overall in the 1989 draft.

• Boselli served as color analyst for the Jaguars' preseason TV broadcasts for seven years prior to joining the radio broadcast booth in 2013. He has also been a regular analyst for NFL games broadcast nationally on Westwood One the past five seasons. Boselli is a co-host of "Jaguars Monday" and "Jaguars Thursday" on 1010 XL. He was the second overall selection in the 1995 draft – the first in Jaguars history – and was a five-time Pro Bowl selection.

• Ballou has been paired with Frangie for their afternoon talk show for the past six and-a-half years on 1010 XL. Ballou is a Florida State graduate and has been in sports radio for 21 years, including seven at Sporting News Radio in Chicago. He also previously worked for PGA Tour Communications.

• 99.9 Gator Country serves as a promotional partner for the Jaguars and simulcasts Jaguars game broadcasts as part of a six-hour window on every Jaguars game day. The six-hour window accommodates pregame and postgame shows in addition to the game broadcast.

• J.P. Shadrick co-hosts game day studio coverage along with Mike **Dempsey** for the Jaguars Radio Network. The game day coverage includes the Publix Tailgate Show, Countdown to Kickoff, Jaguars Postgame and The Scoreboard Show. Shadrick also hosts "Jaguars Monday" and "Jaguars Thursday" on 1010 XL.

#### 

#### **Tyson Alualu** Zane Beadles Luke Bowanko A.J. Cann Johnathan Cyprien **Toby Gerhart** Dwayne Gratz **Davon House** Luke Joeckel **Abry Jones** John Lotulelei **Jared Odrick** Jermey Parnell Paul Posluszny **Robert Saleh** Frank Scelfo Dan Skuta Stefen Wisniewski

AH-lu AH-lu **BEE-duls** boh-WAIN-koh CAN SIP-ree-en GARE-heart GRAH-ts duh-VON JOKE-ul A-bree low-too-LAY-LAY ODD-rick Jeremy puz-LŬZ-nee SAHL-uh SELL-foe SK00-tuh STEF-in wiz-NEW-skee



## RADIO AFFILIATES (16)

### WJXL 1010 AM/92.5 FM Jacksonville (flagship)

WGNE Jacksonville 99. WFOY St. Augustine 102.	<u>4/FM Statio</u> .9 FM WNZF .1 FM WSEG 0 AM WHFX	<u>n</u> <u>City</u> Palm Coast Savannah, GA Brunswick, GA	<u>AM/FM</u> 1550 AM 1400 AM 107.7 FM
WRUFGainesville85WCFBOrlando94.WPSLPort St. Lucie159WHOGDaytona Beach95.WJHCJasper107.	0 AM WHFX .5 FM WIFO 0 AM WJEM .7 FM WKBX .5 FM WZBX 60AM		105.5 FM 1150 AM 106.3 FM

### JAGUARS MEDIA

• The Jaguars Public Relations department utilizes PR.Jaguars.com to keep the media up-to-date with relevant materials. At this site, you will find press releases, weekly game releases, transcripts, updated player biographies, results, game books, an interview request page, as well as the 2015 Jaguars media guide. For a PDF version of the media guide, please visit: http://prod.static.jaguars.clubs.nfl.com/assets/PDFs/jacksonville-jaguars-2015-media-guide.pdf.

		2015 WEEKLY BROADCAST LINEUP		
<u>Day</u> Monday	<u>Show Name</u> Jaguars Monday (presented by Kangaroo)	<u>Show Hosts</u> J.P. Shadrick, Tony Boselli, Pete Prisco	<u>Time</u> 6-8 p.m.	<u>Station</u> 1010 XL, 92.5
	Jaguars All Access	Sam Kouvaris, Jeff Lageman and a player guest	7-7:30 p.m.	WJXT-TV
Thursday	The Gus Bradley Show Jaguars Thursday (presented by Kangaroo)	Gus Bradley, Jeff Lageman J.P. Shadrick, Jeff Lageman, Tony Boselli	6-7 p.m. 7-8 p.m.	1010 XL, 92.5 1010 XL, 92.5
Saturday	Gus Bradley Show (presented by Ashley Furniture HomeStore)	Gus Bradley, Jeff Lageman, Sam Kouvaris	10:30-11 p.m.	WJXT-TV
Gameday	Publix Tailgate Show Gus Bradley Show (presented by Ashley Furniture HomeStore)	J.P. Shadrick, Mike Dempsey, others Gus Bradley, Jeff Lageman, Sam Kouvaris	3 hours before game 11-11:30 a.m.	1010 XL, 92.5 WJXT-TV
	EverBank Pregame Show Countdown to Kickoff Jaguars Game Day Jaguars Postgame Scoreboard Show	Sam Kouvaris, Jeff Lageman, Tony Boselli J.P. Shadrick, Mike Dempsey, others Frank Frangie, Jeff Lageman, Tony Boselli, Rick Ballou J.P. Shadrick, Mike Dempsey, Jeff Lageman, Fred Taylor J.P. Shadrick, Mike Dempsey	11:30-12:00 noon 1 hour before game Postgame 1 hour after game ends	WJXT-TV 1010 XL, 92.5, 99.9 1010 XL, 92.5, 99.9 1010 XL, 92.5, 99.9 1010 XL, 92.5



# JAGUARS 2015 STATISTICS

#### JACKSONVILLE JAGUARS / WEEK 2 / THROUGH SUNDAY, SEPTEMBER 20, 2015

WON 1, LOST 1				* RUSHING	No	Yds	Avg Lon	a TD
09/13 L 9-20	Carolina		60 733	Yeldon	37	121	3.3 14	-
09/20 W 23-20	Miami		,	Bortles	6	53	8.8 28	
09/20 W 23 20	at New E	ngland	05,115	D. Robinson	6	28	4.7 9	
10/04	at India			Lee	1	12	12.0 12	
10/04	at Tampa	-		Pierce	3	4	1.3 3	
10/11	Houston	Бау		Grant	1	1	1.0 1	
	Buffalo			TEAM	54	219	4.1 28	
10/25		owly Tota			54		2.9 22	
11/08	at Balti	ork Jets		OPPONENTS		147		
11/15				* RECEIVING	<b>No.</b> 9	Yds	Avg Lon	-
11/19	Tennesse			Hurns	9	128	14.2 24	
11/29	San Dieg			Greene	-	35	3.9 7	
12/06	at Tenne			A. Robinson	7	182	26.0 52	
12/13	Indianap	olis		Yeldon	6	29	4.8 11	
12/20	Atlanta			Lee	2		13.5 18	
12/27	at New O			D. Robinson	2	26	13.0 15	
01/03	at Houst			Walters	2	17	8.5 13	
		Jax	Opp	Grant	1	5	5.0 5	
TOTAL FIRST DOWNS	S	37	34	Pierce	1	4	4.0 4	-
Rushing		10	б	Alualu	1	3	3.0 3	
Passing		23	25	TEAM	40	456	11.4 52	3
Penalty		4	3	OPPONENTS	48	534	11.1 48	3
3rd Down: Made	/Att	8/26	13/32	* INTERCEPTIONS	No.	Yds	Avg Lon	g TD
3rd Down Pct.		30.8	40.6	Posluszny	1	19 1	9.0 19	0
4th Down: Made	/Att	1/2	1/2	TEAM	1	19 1	9.0 19	0
4th Down Pct.		50.0	50.0	OPPONENTS	2	31 1	5.5 30	t 1
POSSESSION AVG.	2	8:01	31:59	* PUNTING	No. Yds A	vg Ne	t TB In	Lg B
TOTAL NET YARDS		661	649	Anger	12 548 45		1 1 3	56 0
Avg. Per Game		330.5	324.5	TEAM	12 548 45	.7 38.	1 1 3	56 0
Total Plays		132	130	OPPONENTS	10 468 46			56 0
Avg. Per Play		5.0	5.0	* PUNT RETURNS	Ret FC		Avg Lon	
NET YARDS RUSHING	ŗ	219	147	Greene	3 4		13.0 2	-
Avg. Per Game		109.5	73.5	Marshall	1 0			2 0
Total Rushes		54	51	TEAM	4 4		10.3 2	
NET YARDS PASSING	z	442	502	OPPONENTS	63		11.8 3	
Avg. Per Game	3	221.0	251.0	* KICKOFF RETURNS	No.	. –	Avg Long	
Sacked/Yards Lo	aat	5/14	4/32	Grant	3		8.7 40	
Gross Yards	JSL	456	534	TEAM	3		18.7 40 18.7 40	
	7				2			
Att./Completion		3/40	75/48	OPPONENTS			8.5 32	
Completion Pct		54.8	64.0	* FIELD GOALS			39 40-49	
Had Intercepted		2	1	Myers	0/03/		0 0/1	
PUNTS/AVERAGE		2/45.7	10/46.8	TEAM	0/03/		0 0/1	'
NET PUNTING AVG.		2/38.1	10/38.7	OPPONENTS	0/00/	0 0/	0 4/6	0/1
PENALTIES/YARDS		/118	16/134	Myers: (22G,44N)(2				
FUMBLES/BALL LOST	Г	1/1	1/0	OPP: (43G,53N,47G,	43B)(48G,41	G,42N)		
TOUCHDOWNS		3	4					
Rushing		0	0					
Passing		3	3					
Returns		0	1 _					
* SCORE BY PERIO	DS Q1	Q2 Q3	Q4 OT PTS					
TEAM	13	16 0	3 0 32					
OPPONENTS	6	17 14	3 0 40					
	D-Ru-Pa-R	t K-PAT	FG S PTS					
Myers	0 0 0	0 2/3	4/5014					
-		0	0 12					
		0	0 6					
		0 2/3	4/50 32					
			4/7040					
2-Pt Conv: TM 0-0			1, , 0 10					
SACKS: Clemons 1			1					
Brown 0.5, R. Mil								
FUM/LOST: Hurns		111 <del>1</del> , OP	L J					
	-					_		
* PASSING (	GP/GS	Att Cmp	yds Cmp	% Yds/Att TD TD%	Int Int% Lo	ng Sac	.K/LOSt R	atinc

* PASSING	GP/GS	Att	Cmp	Yds	Cmp%	Yds/Att	TD	TD%	Int	Int%	Long	Sack	/Lost	Rating
Bortles	2/2	73	40	456	54.8	6.25	3	4.1	2	2.7	52	5/	14	76.1
TEAM		73	40	456	54.8	6.25	3	4.1	2	2.7	52	5/	14	76.1
OPPONENTS		75	48	534	64.0	7.12	3	4.0	1	1.3	48	4/	32	92.9

JACS

# **2015 DEFENSIVE STATS**

JACKSONVIL	LE JAGUA	ARS /	WEEK 2	/ THRC	UGH S	UNDAY,	SEPTE	MBER 20	, 2015	
Player	Total	Solo	Asst.	Sacks	Int.	PD	TFL	QH	FF	FR
T. Smith	18	13	5	0.0	0	1	3	0	0	0
P. Posluszny	16	15	1	0.0	1	2	0	1	0	0
S. Brown	9	8	1	0.5	0	0	0	1	0	0
D. Skuta	8	8	0	1.0	0	1	2	1	0	0
A. Colvin	8	б	2	0.0	0	0	0	0	0	0
C. Smith	б	5	1	0.0	0	1	1	0	0	0
J. Odrick	5	5	0	1.0	0	1	0	1	1	0
J. Sample	5	5	0	0.0	0	0	0	0	0	0
D. McCray	5	3	2	0.0	0	0	0	0	0	0
J. Cyprien	4	3	1	0.0	0	0	0	0	0	0
T. Alualu	3	3	0	0.0	0	0	0	1	0	0
C. Clemons	3	3	0	1.0	0	1	2	1	0	0
D. House	3	3	0	0.0	0	1	0	0	0	0
R. Miller III	3	2	1	0.5	0	0	0	1	0	0
D. Gratz	2	2	0	0.0	0	0	0	0	0	0
P. Thompson	2	2	0	0.0	0	1	0	0	0	0
J. Evans	2	1	1	0.0	0	0	1	0	0	0
R. Davis	1	1	0	0.0	0	1	0	1	0	0
M. Bennett	1	0	1	0.0	0	0	0	0	0	0
JAX TOTALS:	104	88	16	4.0	1	10	9	8	1	0

# 2015 SPECIAL TEAMS STATS

JACKSONVILLE JAGUARS / WEEK 1 / THROUGH SUNDAY, SEPTEMBER 13, 2015

Player	Total	Solo	Asst.	Blk.	FF	FR
L. Reynolds	2	2	0	0	0	0
B. Anger	1	1	0	0	0	0
S. Brown	1	1	0	0	0	0
R. Davis	1	1	0	0	0	0
N. Marshall	1	1	0	0	0	0
D. McCray	1	1	0	0	0	0
D. Robinson	1	0	1	0	0	0
D. Skuta	1	0	1	0	0	0
C. Clemons	0	0	0	1	0	0
JAX TOTALS:	9	7	2	1	0	0

# **PATRIOTS 2015 STATISTICS**

#### NEW ENGLAND PATRIOTS / WEEK 2 / THROUGH SUNDAY, SEPTEMBER 20, 2015

WON 2, LOST 0			* RUSHING	No. Yds Avg Long TD
09/10 W 28-21	Pittsburgh	66,829		22 109 5.0 13 1
09/20 W 40-32	at Buffalo	70,858	Edelman	2 21 10.5 12 0
09/27	Jacksonville		Blount	2 4 2.0 4 0
10/11	at Dallas		Amendola	1 3 3.0 3 0
10/18	at Indianapolis		Bolden	6 2 0.3 3 0
10/25	New York Jets		Brady	6 -35 2 0
10/29	Miami		TEAM	39 136 3.5 13 1
11/08	Washington		OPPONENTS	52 294 5.7 28 3
11/15	at New York Gian	nts	* RECEIVING	No. Yds Avg Long TD
11/23	Buffalo		Edelman	22 194 8.8 22t 2
11/29	at Denver		Gronkowski	12 207 17.3 52 4
12/06	Philadelphia		Lewis	10 149 14.9 40 0
12/13	at Houston		Dobson	8 96 12.0 24 0
12/20	Tennessee		Chandler	4 24 6.0 9 1
12/27	at New York Jet	3	Amendola	3 53 17.7 29 0
01/03	at Miami	5	Bolden	2 14 7.0 12 0
01,00	N.E.	Opp.	Williams	1 15 15.0 15 0
TOTAL FIRST DOWN		46	Cadet	1 2 2.0 2 0
Rushing	9	18	TEAM	63 754 12.0 52 7
Passing	39	26	OPPONENTS	49 593 12.1 43 4
Penalty	5	20	* INTERCEPTIONS	No. Yds Avg Long TD
3rd Down: Made		11/28	Harmon	2 20 10.0 20 0
3rd Down Pct.	47.6	39.3	Butler	1 9 9.0 9 0
4th Down: Made		3/3		1 0 0.0 0 0
			Ryan	
4th Down Pct.	0.0	100.0	TEAM	
POSSESSION AVG.	28:56	31:04	OPPONENTS	0 0 0
TOTAL NET YARDS	868	813	* PUNTING	No. Yds Avg Net TB In Lg B
Avg. Per Game	434.0	406.5	Allen	5 245 49.0 41.6 1 1 67 0
Total Plays	134	131	TEAM	5 245 49.0 41.6 1 1 67 0
Avg. Per Play	6.5	6.2	OPPONENTS	8 336 42.0 36.8 0 2 54 0
NET YARDS RUSHIN		294	* PUNT RETURNS	Ret FC Yds Avg Long TD
Avg. Per Game	68.0	147.0	Amendola	4 2 40 10.0 28 0
Total Rushes	39	52	Edelman	1 0 2 2.0 2 0
NET YARDS PASSIN		519	TEAM	5 2 42 8.4 28 0
Avg. Per Game	366.0	259.5	OPPONENTS	2 2 17 8.5 14 0
Sacked/Yards Lo		11/74	* KICKOFF RETURNS	No. Yds Avg Long TD
Gross Yards	754	593	Williams	1 8 8.0 8 0
Att./Completion		68/49	TEAM	1 8 8.0 8 0
Completion Pct		72.1	OPPONENTS	3 67 22.3 25 0
Had Intercepted	d 0	4	* FIELD GOALS	1-19 20-29 30-39 40-49 50+
PUNTS/AVERAGE	5/49.0	8/42.0	Gostkowski	0/0 2/2 0/0 1/1 1/1
NET PUNTING AVG.	5/41.6	8/36.8	TEAM	0/0 2/2 0/0 1/1 1/1
PENALTIES/YARDS	18/183	22/217	OPPONENTS	0/0 1/1 0/0 1/3 0/0
FUMBLES/BALL LOS		3/0	Gostkowski: ()(46G	,21G,50G,25G)
TOUCHDOWNS	8	7	OPP: (44N,46N,44G,	24G)()
Rushing	1	3		
Passing	7	4		
Returns	0	0		
* SCORE BY PERIO	DS Q1 Q2 Q3	Q4 OT PTS		
TEAM	14 24 20	10 0 68		
OPPONENTS	7 9 8	29 0 53		
* SCORING T	D-Ru-Pa-Rt K-PAT	FG S PTS		
Gronkowski	4 0 4 0	0 24		
Gostkowski	0 0 0 0 8/8	4/4020		
Edelman	2 0 2 0	0 12		
Chandler	1 0 1 0	0 6		
Lewis	1 1 0 0	0 6		
TEAM	8 1 7 0 8/8	4/4068		
OPPONENTS	7 3 4 0 3/4	2/4053		
2-Pt Conv: TM 0-	0, OPP 1-3			
SACKS: Cha. Jone:	s 3, Collins 2.5	,		
Hightower 1.5, B	ranch 1, M. Brown	n 1,		
Ninkovich 1, Shea				
FUM/LOST: Lewis				
	Z/I, Brady I/I			
TON, LODI · LOWID ·	2/1, Brady 1/1			
* PASSING	_	o Yds Cmp%	Yds/Att TD TD% I	nt Int% Long Sack/Lost Rating
	Att Cmj	o Yds Cmp% 53 754 69.2		nt Int% Long Sack/Lost Rating 0 0.0 52 4/ 22 119.9
* PASSING	Att Cmj 91	53 754 69.2	2 8.29 7 7.7	
* PASSING Brady	Att Cmj 91 91	53 754 69.2	2 8.29 7 7.7 2 8.29 7 7.7	0 0.0 52 4/ 22 119.9

JACS

# **GAME-BY-GAME PARTICIPATION**

	vs.	vs.	at	at	at	vs.	vs.	at	at	vs.	vs.	at	vs.	vs.	at	at	GAMES/
	CAR	MIA	N.E.	IND	<b>T.B.</b>	HOU	BUF	NYJ	BAL	TEN	S.D.	TEN	IND	ATL	IND	HOU	STARTS
ALUALU	DT	DT															2/2
ANGER	Р	Р															2/0
ARMBRISTER	Р	Р															2/0
ASH	ps	ps															0/0
BEADLES	LG	LG															2/2
BENN	IR	IR															0/0
BENNETT	Р	Р															2/0
BORTLES	QB	QB															2/2
BOWANKO	ina	DNP															0/0
BRANCH	ina	ina															0/0
BROWN	FS	FS															2/2
CANN	ina	DNP															0/0
CLEMONS	LE0	LE0															2/2
COLVIN	RCB	RCB															2/2
COPELAND	IR	IR															0/0
CYPRIEN	SS	ina															2/2
DAVIS	Р	Р															2/0
EVANS	Р	Р															2/0
FOWLER JR.	IR	IR															0/0
GERHART	ina	ina															0/0
GRANT	Р	Р															2/0
GRATZ	Р	ina															1/0
GREENE	Р	Р															2/0
HARBOR	Р	Р															2/0
HENNE	DNP	DNP															0/0
HOOD	IR	IR															0/0
HOUSE	LCB	LCB															2/2
HURNS	WR	WR															2/2
JOECKEL	LT	ina															1/1
JOHNSON	ps																0/0
КОҮАСК	ps	ps															0/0
LAWRENCE	ps	ps															0/0
LEE	ina	P															1/0
LEWIS	TE	TE															2/2
LINDER	RG	RG															2/2
LOSTON	ps	ps															0/0
LOTULELEI	<u>ps</u> P	<u>Р</u>															2/0
JACOBS	TE	TE															2/2
JONES	P	P															2/0
MARKS	ina	ina															0/0
MARSHALL	P	P															2/0
McCRAY	P	СВ															2/0
P. MILLER		ps															0/0
R. MILLER	DT	ps DT															2/2
																	2/0
MYERS	P	P															

POS=Started; P=Played; DNP=Did not play; ina= Inactive; ps=Practice squad; ---=Not on roster;

NFI= Reserve/non-football injury; PUP=Reserve/physically unable to perform; IR=Injured reserve; Sus=Suspended

# **GAME-BY-GAME PARTICIPATION**

	vs.	vs.	at	at	at	vs.	vs.	at	at	vs.	vs.	at	vs.	vs.	at	at	GAME
	CAR	MIA	N.E.	IND	T.B.	HOU	BUF	NYJ	BAL	TEN	S.D.	TEN	IND	ATL	IND	HOU	START
<u>ODRICK</u>	DE	DE															2/2
PARNELL	RT	RT															2/2
<u>PIERCE</u>	Р	Р															2/0
POSLUSZNY	MLB	MLB															2/2
REED	ps	ps															0/0
REYNOLDS	Р	Р															2/0
A. ROBINSON	WR	WR															2/2
D. ROBINSON	Р	Р															2/0
SAMPLE	Р	SS															2/1
SHATLEY	DNP	DNP															0/0
<u>SKUTA</u>	OTTO	Р															2/1
<u>C. SMITH</u>	Р	Р															2/0
<u>T. SMITH</u>	WLB	WLB															2/2
STERLING	ps	ps															0/0
<u>J. THOMAS</u>	ina	ina															0/0
<u>T. THOMAS</u>	ps	PS IR															0/0
<u>THOMPSON</u>	ps	Р															1/0
TINKER	Р	Р															2/0
WALTERS	Р																1/0
WASHINGTON	ps	ps															0/0
WELLS	IR	IR															0/0
WISNIEWSKI	С	С															2/2
YELDON	RB	RB															2/2
YOUNG	Р	LT															2/1



### **REGULAR SEASON HIGHS & LOWS**

	J	AGUARS	OPPO	NENTS
	HIGH	LOW	HIGH	LOW
Points	23 vs. MIA	9 vs. CAR	20 by CAR	17 by MIA
First Downs	19 vs. MIA	18 vs. CAR	17 by CAR	17 by MIA
Total Offense	396 vs. MIA	265 vs. CAR	386 by MIA	263 by CAR
Net Yards Rushing	123 vs. MIA	96 vs. CAR	105 by CAR	42 by MIA
Net Yards Passing	273 vs. MIA	169 vs. CAR	344 by MIA	158 by CAR
Offensive Plays	68 vs. CAR	66 vs. MIA	66 by CAR	62 by MIA
Rushing Attempts	33 vs. MIA	21 vs. CAR	35 by CAR	16 by MIA
Pass Attempts	40 vs. CAR	33 vs. MIA	44 by MIA	31 vs. CAR
Pass Completions	22 vs. CAR	18 vs. MIA	30 by MIA	18 vs. CAR
Passes Had Intercepted	2 vs. CAR	0 vs. CAR	1 by CAR	0 by MIA
Sacks Allowed	5 vs. CAR	0 vs. MIA	2 by CAR, MIA	2 vs. CAR, MIA
Fumbles	1 vs. CAR	0 vs. MIA	1 by MIA	1 by MIA
Fumbles Lost	1 vs. CAR	0 vs. MIA	N/A	N/A
Total Turnovers	3 vs. CAR	0 vs. MIA	1 by CAR	0 by MIA
Penalties	9 vs. MIA	3 vs. CAR	13 by MIA	3 by CAR
Yards Penalized	93 vs. MIA	25 vs. CAR	112 by MIA	22 by CAR
Time of Possesion	30:08 vs. MIA	25:54 vs. CAR	34:06 by CAR	29:52 by MIA
Defensive Interceptions	1 vs. CAR	0 vs. MIA	2 by CAR	2 by CAR
Total Takeaways	1 vs. CAR	0 vs. MIA	3 by CAR	3 vs. CAR
Longest Drive (plays)	11 vs. CAR	10 vs. MIA	15 by CAR	10 by MIA
Longest Drive (yards)	96 vs. MIA	65 vs. CAR	90 by MIA	64 vs. CAR
Third Down Conversions	36% vs. MIA	25% vs. CAR	47% by CAR	33% by MIA

**REGULAR SEASON INDIVIDUAL HIGHS** 

					SCOR	NG BY QUARTE	RS									
			JAGI	JARS				OPPONENTS								
	1	2	3	4	0Т	Total	1	2	3	4	ОТ	Total				
9/13 vs. CAR	3	6#	0	0	0	9	3	7#	7@	3	0	20				
9/20 vs. MIA	10#	10#	0	3	0	23	3	10#	7#	0	0	20				
9/27 at N.E.																
10/4 at IND																
10/11 at T.B.																
10/18 vs. HOU																
10/25 vs. BUF																
11/8 at NYJ																
11/15 at BAL																
11/19 vs. TEN																
11/29 vs. S.D.																
12/6 at TEN																
12/13 vs. IND																
12/20 vs. ATL																

12/27 at N.O. 1/3 at HOU

*=TD rushing // #=TD Passing // @=TD on INT return // %=TD on punt return // ^=TD on fumble return // &=TD on blocked FG // !=TD on kickoff return // ~=TD on blocked punt return



## JAGUARS 2015 DEFENSIVE TACKLES (SOLO-ASSIST)

	T. Smith	Posluszny	Skuta	C. Smith	Brown	Cyprien	Odrick	Clemons	House	Miller	Gratz
9/13 vs. CAR	8-1	8-1	6-0	4-0	4-0	3-1	3-0	2-0	2-0	2-0	2-0
9/20 vs. MIA	6-3	7-0	2-0	1-1	4-1	ina	2-0	1-0	1-0	0-1	ina
9/27 at N.E.	0-0	0-0	0-0	0-0	0-0	0-0	0-0	0-0	0-0	0-0	0-0
10/4 at IND	0-0	0-0	0-0	0-0	0-0	0-0	0-0	0-0	0-0	0-0	0-0
10/11 at T.B.	0-0	0-0	0-0	0-0	0-0	0-0	0-0	0-0	0-0	0-0	0-0
10/18 vs. HOU	0-0	0-0	0-0	0-0	0-0	0-0	0-0	0-0	0-0	0-0	0-0
10/25 vs. BUF	0-0	0-0	0-0	0-0	0-0	0-0	0-0	0-0	0-0	0-0	0-0
11/8 at NYJ	0-0	0-0	0-0	0-0	0-0	0-0	0-0	0-0	0-0	0-0	0-0
11/15 at BAL	0-0	0-0	0-0	0-0	0-0	0-0	0-0	0-0	0-0	0-0	0-0
11/19 vs. TEN	0-0	0-0	0-0	0-0	0-0	0-0	0-0	0-0	0-0	0-0	0-0
11/29 vs. S.D.	0-0	0-0	0-0	0-0	0-0	0-0	0-0	0-0	0-0	0-0	0-0
12/6 at TEN	0-0	0-0	0-0	0-0	0-0	0-0	0-0	0-0	0-0	0-0	0-0
12/13 vs. IND	0-0	0-0	0-0	0-0	0-0	0-0	0-0	0-0	0-0	0-0	0-0
12/20 vs. ATL	0-0	0-0	0-0	0-0	0-0	0-0	0-0	0-0	0-0	0-0	0-0
12/27 at N.O.	0-0	0-0	0-0	0-0	0-0	0-0	0-0	0-0	0-0	0-0	0-0
1/3 at HOU	0-0	0-0	0-0	0-0	0-0	0-0	0-0	0-0	0-0	0-0	0-0
TOTALS	14-4 Alualu	15-1 Colvin	8-0 McCray	5-1 Davis	8-1 Bennett	3-1 Thompson	5-0 Evans	3-0	3-0	2-1	0-0
9/13 vs. CAR	2-0	1-1	1-0	1-0	0-1	ps	0-0				
9/20 vs. MIA	1-0	5-1	2-2	0-0	0-0	2-2	1-1				
9/27 at N.E.	0-0	0-0	0-0	0-0	0-0	0-0	0-0				
10/4 at IND	0-0	0-0	0-0	0-0	0-0	0-0	0-0				
10/11 at T.B.	0-0	0-0	0-0	0-0	0-0	0-0	0-0				
10/18 vs. HOU	0-0	0-0	0-0	0-0	0-0	0-0	0-0				
10/25 vs. BUF	0-0	0-0	0-0	0-0	0-0	0-0	0-0				
11/8 at NYJ	0-0	0-0	0-0	0-0	0-0	0-0	0-0				
11/15 at BAL	0-0	0-0	0-0	0-0	0-0	0-0	0-0				
11/19 vs. TEN	0-0	0-0	0-0	0-0	0-0	0-0	0-0				
11/29 vs. S.D.	0-0	0-0	0-0	0-0	0-0	0-0	0-0				
12/6 at TEN	0-0	0-0	0-0	0-0	0-0	0-0	0-0				
12/13 vs. IND	0-0	0-0	0-0	0-0	0-0	0-0	0-0				
12/20 vs. ATL	0-0	0-0	0-0	0-0	0-0	0-0	0-0				
12/27 at N.O.	0-0	0-0	0-0	0-0	0-0	0-0	0-0				
<u>1/3 at HOU</u>	0-0	0-0	0-0	0-0	0-0	0-0	0-0				
TOTALS	3-0	6-2	3-2	1-0	0-1	2-2	1-1				

--- = Not on Team // ps = Practice Squad // ina = Inactive // IR = Injured Reserve // PUP = Physicall Unable to Perform



## **OFFENSIVE STARTERS**

	WR	TE	LT	LG	C	RG	RT	TE	WR	QB	RB
9/13 vs. CA	AR A. Robinson	Jacobs	Joeckel	Beadles	Wisniewski	Linder	Parnell	Lewis	Hurns	Bortles	Yeldon
9/20 vs. M	IA A. Robinson	Jacobs	Young	Beadles	Wisniewski	Linder	Parnell	Lewis	Hurns	Bortles	Yeldon
9/27 at N.I	E <b>.</b>										
10/4 at IN	D										
10/11 at T.	.В.										
10/18 vs. H	HOU										
10/25 vs. E	BUF										
11/8 at NY	Ĵ										
11/15 at B	AL										
11/19 vs. 1	ſEN										
11/29 vs. 9	5.D.										
12/6 at TEI	N										
12/13 vs. I	[ND										
12/20 vs. /	ATL										
12/27 at N	.0.										
<u>1/3 at HOU</u>	I										
TOTALS:	A. Robinson - 2	2 Jacobs - 2	2 Joeckel - 1	Beadles - 2	Wisniewski - 2	Linder - 2	Parnell - 2	Lewis - 2	Hurns - 2	Bortles - 2	Yeldon - 2

Young - 1

## **DEFENSIVE STARTERS**

	LDE	DT	DT	LE0	WLB	MLB	0ТТО	LCB	RCB	SS	FS
9/13 vs. CAR	Odrick	Alualu	Miller	Clemons	T. Smith	Posluszny	Skuta	House	Colvin	Cyprien	Brown
9/20 vs. MIA	Odrick	Alualu	Miller	Clemons	T. Smith	Posluszny	McCray (CB)	House	Colvin	Sample	Brown
9/27 at N.E.											
10/4 at IND											
10/11 at T.B.											
10/18 vs. HOU											
10/25 vs. BUF											
11/8 at NYJ											
11/15 at BAL											
11/19 vs. TEN											
11/29 vs. S.D.											
12/6 at TEN											
12/13 vs. IND											
12/20 vs. ATL											
12/27 at N.O.											
<u>1/3 at HOU</u>											
TOTALS:	Odrick - 2	Alualu - 2	Miller - 2	Clemons - 2	T. Smith - 2	Posluszny - 2	Skuta - 1 McCray (CB) - 1	House - 2	Colvin - 2	Cyprien - 1 Sample - 1	Brown - 2

# PLAYS OF 30+ YARDS

Fred Aylor       8       5       4       4       6       1       5       5       1		1995	1996	1997	1998	1999	2000	2001	2002	2003	2004	2005	2006	2007	2008	2009	2010	2011	2012	2013	2014	2015	Total
Maurice Jones-Drew       S       J       J       J       J       J       J       J       J       J       J       J       J       J       J       J       J       J       J       J       J       J       J       J       J       J       J       J       J       J       J       J       J       J       J       J       J       J       J       J       J       J       J       J       J       J       J       J       J       J       J       J       J       J       J       J       J       J       J       J       J       J       J       J       J       J       J       J       J       J       J       J       J       J       J       J       J       J       J       J       J       J       J       J       J       J       J       J       J       J       J       J       J       J       J       J       J       J       J       J       J       J       J       J       J       J       J       J       J       J       J       J       J       J <thj< th="">       J       <thj< th=""></thj<></thj<>	Jimmy Smith					8	9				9												75
Keenan Micharkell         5         7         3         2         5         4         1         1         4         1         1         3         2         1           Marcedes Lewis           1         1         1         1         4         1         1         3         2         13           Marcedes Lewis          2         6         3         2         -         1         3         2         13           Marcedes Lewis          4         1         3         2         -         1         3         2         -         13           Marcedes Lewis          1         3         2         -         1         3         2         -         13           Marcedes Lewis          1         3         2         -         1         3         2         -         7         Marcedes Lewis         -         7         Marcedes Lewis         -         7         Marcedes Lewis         -         1         3         2         -         1         3         3         1         0         0         -         -         -         5         5 <td>Fred Taylor</td> <td></td> <td></td> <td></td> <td>8</td> <td>5</td> <td>4</td> <td></td> <td>4</td> <td>4</td> <td>6</td> <td>1</td> <td></td>	Fred Taylor				8	5	4		4	4	6	1											
inner       index delta													6	4	1	6	3	6	1	3			
Marcedes lewis       1       1       4       1       1       4       1       3       2       1       3       2       1       3       2       1       3       2       1       3       2       1       3       2       1       3       3       3       3       3       3       3       3       3       3       3       3       3       3       3       3       3       3       3       3       3       3       3       3       3       3       3       3       3       3       3       4       4       2       2       3       3       4       4       1       3       2       1       3       2       1       3       2       1       3       4       1       1       3       4       1       1       3       4       1       1       3       4       1       1       3       4       1       1       3       4       1       1       3       4       1       1       3       4       1       1       3       4       1       1       3       4       1       1       3       4       1      <			5	7	3	2	5	4			<u> </u>		<u> </u>			1							
Reaging Williams         2         6         3         2         -         13         13         13         13         13         13         13         13         13         13         13         13         13         13         13         13         13         13         13         13         13         13         13         13         13         13         13         13         13         13         13         13         13         13         13         13         13         13         14         2         13         13         13         13         14         2         13         13         13         13         14         2         13         13         13         13         13         13         13         13         13         13         13         13         13         13         13         13         13         13         13         13         13         13         13         13         13         13         13         13         13         13         13         13         13         13         13         13         13         13         13         13         13         13         13											3	5		2	1		1	1		2	2		
Cecil Shorts III												2		2		4	1	1		3			
Matt Jones       Jones Jewards       Jones Jewards <thjone jewards<="" th=""> <thjone jewards<="" th=""></thjone></thjone>													0						9	1	3		
James Stewart         1         1         4         1         3         -         -         -         -         9           Justi Backmon         -         -         -         -         -         7         -         7         -         7         -         7         -         7         -         7         -         7         -         7         -         7         -         7         -         7         -         7         -         7         -         7         -         7         -         7         -         7         -         7         -         7         -         5         -         5         5         5         5         5         5         5         5         5         5         5         5         5         5         5         5         5         5         5         5         5         5         5         5         5         5         5         5         5         5         5         5         5         5         5         5         5         5         5         5         5         5         5         5         5         5         5												4	4	2	2						5		
Wille School       3       5       1       3       2       1       7       7         Kyle Brady       1       3       2       1       7       7         Perte Mitchell       1       1       1       1       1       3       2       5       5         Mitle Bromas       5       5       5       5       5       5       5         Martise Lee       1       1       1       1       3       4       4       4       4       4       4       4       4       4       4       4       4       4       4       4       4       4       4       4       4       4       4       4       4       4       4       4       4       4       4       4       4       4       4       4       4		1	1	4	1	3																	
Justin Backmon       1       3       2       1       4       2       7         Mike Sinon-Walker       2       3       2       5       5         Pennik Morthaut       1       1       1       5       5       5         Pennik Morthaut       2       3       2       5       5       5         Pennik Morthaut       2       3       2       5       5       5         Pennik Morthaut       3       2       5       5       5       5         Allen Horns       5       5       5       5       5       5       5         Andre Rison       4       5       5       5       5       5       5       5       5       5       5       5       5       5       5       5       5       5       5       5       5       5       5       5       5       5       5       5       5       5       5       5       5       5       5       5       5       5       5       5       5       5       5       5       5       5       5       5       5       5       5       5       5       5	Willie Jackson		5		-																		
Kyle Brady       1       3       2       1		-																	6	2			8
Parte Mikelheult       1       1       1       1       5       5         Mike Ihomas       3       2       5       5       5         Marijes Lee       5       5       5       5       5         Bake Bortles       1       3       4       4       4       4         Andre Rison       4       3       1       0       4       4       4         Allen Hums       1       1       1       3       1       0       4       4         Allen Robinson       4       1       1       1       3       1       0       4       4         Allen Robinson       1       1       1       1       3       3       3       3       3       3       3       3       3       3       3       3       3       3       3       3       3       3       3       3       3       3       3       3       3       3       3       3       3       3       3       3       3       3       3       3       3       3       3       3       3       3       3       3       3       3       3       3	Kyle Brady					1	3		2			1											
Dennis Northcutt       2       3       3       2       5       5         Allen Hums       5       5       5       5       5         Blake Bortles       5       5       5       5       5         Blake Bortles       4       5       5       5       5         Blake Bortles       4       4       4       4       4         Aden Robinson       4       4       4       4       4         Regis Barlow       1       1       1       3       4       4         Regis Barlow       1       1       1       3       3       3       3       3       3       3       3       3       3       3       3       3       3       3       3       3       3       3       3       3       3       3       3       3       3       3       3       3       3       3       3       3       3       3       3       3       3       3       3       3       3       3       3       3       3       3       3       3       3       3       3       3       3       3       3       3       3 </td <td></td> <td>1</td> <td>4</td> <td>2</td> <td></td> <td></td> <td></td> <td></td> <td></td> <td></td>															1	4	2						
Mile Hormas       5       5       5         Marqise Lee       5       5       5         Bake Bortles       1       3       4       1       3       4         Jason Hill       3       1       0       4       4       4         Allen Robinson       4       3       1       0       4       4       4         Allen Robinson       1       2       3       1       0       4       4       4         Allen Robinson       1       1       1       3       1       0       4       4       4         Allen Robinson       1       2       3       3       1       0       4       3       3       3       3       3       3       3       3       3       3       3       3       3       3       3       3       3       3       3       3       3       3       3       3       3       3       3       3       3       3       3       3       3       3       3       3       3       3       3       3       3       3       3       3       3       3       3       3       3 <td></td> <td>1</td> <td>1</td> <td>1</td> <td>1</td> <td></td> <td></td> <td></td> <td>1</td> <td></td>		1	1	1	1				1														
Allen Hums       5       5         Blake Bortles       1       3       1       0       0       4         Agon Hill       3       1       0       0       4         Allen Robinson       4       3       1       0       0       4         Regis Barlow       1       1       1       0       4       4         Regis Barlow       1       2       3       3       3       3       3       4         Allen Robinson       1       2       3       3       3       3       3       3       3         Ordan Toffman       2       1       2       3       3       3       3       3       3       3       3       3       3       3       3       3       3       3       3       3       3       3       3       3       3       3       3       3       3       3       3       3       3       3       3       3       3       3       3       3       3       3       3       3       3       3       3       3       3       3       3       3       3       3       3       3														2	3								
Marginse lace       Set of the set of																	3	2					
Blake Bordles       1       3       1       0       0       4         Jason Hill       3       1       0       0       4         Allen Robinson       3       1       0       0       4         Rogie Barlow       1       2       3       3       3       3         Mike Brown       1       2       3       3       3       3         Clay Harbor       1       2       3       3       3       3       3         Clay Harbor       1       2       3       3       3       3       3       3       3       3       3       3       3       3       3       3       3       3       3       3       3       3       3       3       3       3       3       3       3       3       3       3       3       3       3       3       3       3       3       3       3       3       3       3       3       3       3       3       3       3       3       3       3       3       3       3       3       3       3       3       3       3       3       3       3       3																							
Andre Rison       4       3       1       0       4         Allen Robinson       1       2       3       3         Damon Jones       1       1       1       3         Damon Jones       1       1       1       3         Damon Jones       1       1       1       2       3         Damon Jones       1       1       1       2       3         Mortell Ovens       1       2       3       3         Mortell Ovens       1       2       3       3         Jordan Todman       2       1       2       3       3         Jordan Todman       2       2       1       3       3         Anther Norson       2       2       2       2       2																							
Jason Hill       3       1       0       0       4       4         Regis Barlow       1       2       3       3       3       3         Barlow       1       2       3       3       3       3       3         Mike Brown       1       1       1       2       3       3       3       3       3       3       3       3       3       3       3       3       3       3       3       3       3       3       3       3       3       3       3       3       3       3       3       3       3       3       3       3       3       3       3       3       3       3       3       3       3       3       3       3       3       3       3       3       3       3       3       3       3       3       3       3       3       3       3       3       3       3       3       3       3       3       3       3       3       3       3       3       3       3       3       3       3       3       3       3       3       3       3       3       3       3       3 </td <td></td> <td></td> <td>/</td> <td></td> <td>1</td> <td><u> </u></td> <td></td>			/																		1	<u> </u>	
Allen Robinson       1       2       3         Damon Jones       1       1       1         Damon Jones       1       2       3         Montell Ovens       1       2       3         Montell Ovens       1       2       3         Montell Ovens       1       2       3         Allen Robinson       3       3         Denard Robinson       3       3         Denard Robinson       3       3         Denard Robinson       2       1       2         Steh Griffith       2       2       1       3         Rate Robinson       2       2       2       2         Mark Brunell       1       1       2       2         Mark Brunell       1       1       2       2         Athiswy Obloson       2       2       2       2         Ray Sysward       2       2       2       2         Boby Shaw       2       2       2       2         Dardi Grarad       1       1       2       2         Dary Hoter       2       2       2       2         Dary Hoter       2			4														2	1	0	0			
Reggie Barlow       1       2       3       3       3         Mike Brown       1       1       1       3       3       3         Clay Harbor       1       2       3       3       3       3         Clay Harbor       1       2       3       3       3       3       3         Clay Harbor       3       3       3       3       3       3       3       3       3       3       3       3       3       3       3       3       3       3       3       3       3       3       3       3       3       3       3       3       3       3       3       3       3       3       3       3       3       3       3       3       3       3       3       3       3       3       3       3       3       3       3       3       3       3       3       3       3       3       3       3       3       3       3       3       3       3       3       3       3       3       3       3       3       3       3       3       3       3       3       3       3       3       3																	3	1	U	U	6		
Damon Jones       1       1       1       3       3         Montell Owens       1       2       3       3         Montell Owens       1       2       3       3         Allen Robinson       2       3       3         Jondan Iodman       2       3       3         Jordan Iodman       2       1       3       3         Jordan Sanks       1       1       2       2       2         Mark Brunell       1       1       2       2       2       2         Alter Robinson       2       2       2       2       2       2       2       2       2       2       2       2       2       2       2       2       2       2       2       2       2       2       2       2       2       2       2       2       2       2       2       2       2       2       2       2       2       2       2       2       2       2       2       2       2       2       2       2       2       2       2       2       2       2       2       2       2       2       2       2       2					1	2															+		
Mike Brown       1       2       3       3         Clay Harbor       1       2       3       3         Allen Robinson       3       3       3         Dardan Itodinan       2       3       3       3         Allen Robinson       2       3       3       3         Dardan Itodinan       2       3       3       3         Arkh Srunell       1       1       3       3         Arkh Srunell       1       1       2       3         Arkh Srunell       1       1       2       2         David Garard       1       1       1								1															
Montell Qwens       1       2       3         Allen Robinson       3       3         Denard Robinson       3       3         Denard Robinson       2       1       3       3         Denard Robinson       3       3       3       3       3       3         Denard Robinson       2       1       3       3       3       3       3       3       3       3       3       3       3       3       3       3       3       3       3       3       3       3       3       3       3       3       3       3       3       3       3       3       3       3       3       3       3       3       3       3       3       3       3       3       3       3       3       3       3       3       3       3       3       3       3       3       3       3       3       3       3       3       3       3       3       3       3       3       3       3       3       3       3       3       3       3       3       3       3       3       3       3       3       3       3       3 </td <td></td> <td></td> <td></td> <td></td> <td>-</td> <td>-</td> <td></td> <td>-</td> <td></td> <td>3</td> <td></td> <td></td> <td></td>					-	-		-												3			
Clay Harbor       1       2       3       3         Denard Robinson       3       3       3         Dordan Iodinan       2       1       3       3         Rich Griffith       2       2       1       2       2         Mark Brunell       1       1       2       2       2       2         Anthony Johnson       2       2       2       2       2       2         Anthony Johnson       2       2       2       2       2       2       2         Anthony Johnson       2       2       2       2       2       2       2       2       2       2       2       2       2       2       2       2       2       2       2       2       2       2       2       2       2       2       2       2       2       2       2       2       2       2       2       2       2       2       2       2       2       2       2       2       2       2       2       2       2       2       2       2       2       2       2       2       2       2       2       2       2       2															1				2				
Denard Robinson       3       3       3       3       3       3       3       3       3       3       3       3       3       3       3       3       3       3       3       3       3       3       3       3       3       3       3       3       3       3       3       3       3       3       3       3       3       3       3       3       3       3       3       3       3       3       3       3       3       3       3       3       3       3       3       3       3       3       3       3       3       3       3       3       3       3       3       3       3       3       3       3       3       3       3       3       3       3       3       3       3       3       3       3       3       3       3       3       3       3       3       3       3       3       3       3       3       3       3       3       3       3       3       3       3       3       3       3       3       3       3       3       3       3       3       3       3	Clay Harbor																			1	2	-	3
Jordan       2       1       3         Sich Griffin       2       2         Mark Brunell       1       1       2         Alvis Minted       1       1       2         Arkin Winted       1       1       2         Antis Minted       1       1       2         Antis Winted       2       2       2         Antis Winted       2       2       2         Antis Winted       2       2       2         Bait Guidaria       2       2       2         David Garard       1       1       2         Antis Witted       2       2       2         Bait Guidaria       1       1       2         George Wrighster       1       1       2         George Wrighster       2       2       2         John Broussard       2       2       2         Jaret Miller       1       1       2         Are Sanders       1       1       1 <td>Allen Robinson</td> <td></td> <td>3</td> <td>3</td>	Allen Robinson																					3	3
Rich Griffith       2       2         Mark Brunell       1       1       2       2         Anthony Johnson       2       2       2       2         Anthony Johnson       2       2       2       2       2         Patrick Johnson       2       2       2       2       2         David Garard       2       2       2       2       2       2         Matthew Hatchette       2       2       2       2       2       2         Ital Brandon Toefield       1       1       2       2       2       2       2       2       2       2       2       2       2       2       2       2       2       2       2       2       2       2       2       2       2       2       2       2       2       2       2       2       2       2 <th2< th="">       2       <th2< th="">       2<!--</td--><td></td><td></td><td></td><td></td><td></td><td></td><td></td><td></td><td></td><td></td><td></td><td></td><td></td><td></td><td></td><td></td><td></td><td></td><td></td><td></td><td>3</td><td></td><td></td></th2<></th2<>																					3		
Curtis Marsh         2         2         2         2           Mark Brunell         1         1         2         2         2         2         2         2         2         2         2         2         2         2         2         2         2         2         2         2         2         2         2         2         2         2         2         2         2         2         2         2         2         2         2         2         2         2         2         2         2         2         2         2         2         2         2         2         2         2         2         2         2         2         2         2         2         2         2         2         2         2         2         2         2         2         2         2         2         2         2         2         2         2         2         2         2         2         2         2         2         2         2         2         2         2         2         2         2         2         2         2         2         2         2         2         2         2         2																				2	1		-
Mark Brunell     1     1     2     2     2       Anthony Johnson     2     2     2     2     2       Anthony Johnson     2     2     2     2     2       Bobby Shaw     2     2     2     2     2       Bothy Garard     1     1     2     2       Matthew Hatchette     2     2     2     2       George Wrighster     1     1     2     2       John Broussard     1     1     2     2       Jerry Forter     2     2     2     2       George Wrighster     1     1     2     2       Jerry Horter     2     2     2     2       Jerry Horter     2     2     2     2       Jerry Horter     2     2     2     2       Jerry Horter     1     1     1     2       Jerry Horter     1     1     1     1       Jerry Horter     1     1     1     1																							
Iavia Banks       1       1       1       2       2         Alvis Whitted       1       1       1       2       2         Alvis Whitted       2       2       2       2       2         Batrick Johnson       2       2       2       2       2         Bobly Shaw       2       2       2       2       2         Matthew Hatchette       2       1       1       2       2         Matthew Hatchette       2       2       2       2       2         George Wrighster       1       1       1       2       2         John Broussard       2       2       2       2       2       2         John Whitt       1       1       1       2       2       2         John Proussard       1       1       2       2       2       2       2       2       2       2       2       2       2		2																					
Alvis Mihited       1       1       1       2       2       2       2       2       2       2       2       2       2       2       2       2       2       2       2       2       2       2       2       2       2       2       2       2       2       2       2       2       2       2       2       2       2       2       2       2       2       2       2       2       2       2       2       2       2       2       2       2       2       2       2       2       2       2       2       2       2       2       2       2       2       2       2       2       2       2       2       2       2       2       2       2       2       2       2       2       2       2       2       2       2       2       2       2       2       2       2       2       2       2       2       2       2       2       2       2       2       2       2       2       2       2       2       2       2       2       2       2       2       2       2       2       2       <			1					1															
Anthony Johnson       2       2       2       2       2       2       2       2       2       2       2       2       2       2       2       2       2       2       2       2       2       2       2       2       2       2       2       2       2       2       2       2       2       2       2       2       2       2       2       2       2       2       2       2       2       2       2       2       2       2       2       2       2       2       2       2       2       2       2       2       2       2       2       2       2       2       2       2       2       2       2       2       2       2       2       2       2       2       2       2       2       2       2       2       2       2       2       2       2       2       2       2       2       2       2       2       2       2       2       2       2       2       2       2       2       2       2       2       2       2       2       2       2       2       2       2       2					-	1	1																
R. Jay Šoward     2     2     2       Patrick Johnson     2     2       Patrick Johnson     2     2       David Garrard     1     1     2       Matthew Hatchette     2     2       Toy Edwards     1     1     2       LaBrandon Toefield     1     1     2       George Wrighster     1     1     2       John Broussard     2     2     2       Jerry Forter     2     2       Zach Miller     2     2       Ace Sanders     1     1       Randy Jordan     1     1       Natroe Means     1     1       Stacey Mack     1     1       Kevin Lockett     1     1       Jerranghang     1     1       Jardt Dilda					1																		
Patrick Johnson     2     2     2     2       Bobby Shaw     2     2     2     2       Matthew Hatchette     2     1     1     2       Matthew Hatchette     2     2     2     2       Troy Edwards     1     1     2     2       LaBrandon Toefield     1     1     2     2       George Wrighster     1     1     2       John Broussard     2     2     2       Aret Sanders     1     1     1       Stacey Mack     1     1     1       Jermaine Lewis     1     1     1       Jord Allen     1     1     1       Jord Allen     1     1     1       Jord Allen     1     1     1       Jarett Dillad     1     1     1       Jarett Dillad     1     1       Jordan Shipley     1<																							
Bobby Shaw       2       1       1       2         David Garrard       1       1       2         Inty Edwards       1       1       2         LaBrandon Toefield       1       1       2         George Wrighster       1       1       2         John Broussard       2       2       2         Jerry Porter       2       2       2         Card Miller       2       2       2         Ace Sanders       2       2       2         Stacey Mack       1       1       2         Mart Edwards       1       1       1         Stacey Mack       1									2														
David Garrard       1       1       2         Matthew Hatchette       2       2       2         Troy Edwards       1       1       2         LaBrandon Toefield       1       1       2         George Wrighster       1       1       2         John Broussard       2       2         Jack Miller       2       2         Ace Sanders       1       1       2         Stacey Mack       1       1       1         Jerrard Lewis       1       1       1         Jerrard Lewis       1       1       1         Jacey Mack       1       1       1         Jerrard Lewis       1       1       1         Jerrard Lewis       1       1       1         Jarden Hilder       1       1       1         Jarden Hilders       1       1 <td< td=""><td></td><td></td><td></td><td></td><td></td><td></td><td></td><td></td><td></td><td></td><td></td><td></td><td></td><td></td><td></td><td></td><td></td><td></td><td></td><td></td><td></td><td></td><td></td></td<>																							
Matthew Hatchette       2       2         Iroy Edwards       1       1       2         LaBrandon Toefield       1       1       2         George Wrighster       1       1       2         John Broussard       2       2         Jardy Jordan       1       1       2         Ace Sanders       1       1       2         Kacey Mack       1       1       1         Jardmark Lewards       1																1							
Incy Edwards       1       1       2       2         LaBrandon Toefield       1       1       2       2         John Broussard       2       2       2       2         Jerry Porter       2       2       2       2         Zach Miller       1       1       2       2       2         Ace Sanders       2       2       2       2       2       2         Randy Jordan       1       1       1       2       2       2       2         Matrone Means       1       1       1       1       1       1       1       1       1       1       1       1       1       1       1       1       1       1       1       1       1       1       1       1       1       1       1       1       1       1       1       1       1       1       1       1       1       1       1       1       1       1       1       1       1       1       1       1       1       1       1       1       1       1       1       1       1       1       1       1       1       1       1       1<										2						_							
George Wrighster       1       1       2       2         John Broussard       2       2       2       2       2         Jerry Porter       2       2       2       2       2         John Broussard       2       2       2       2       2         John Broussard       2       2       2       2       2         John Broussard       2       2       2       2       2         Zach Miller       2       2       2       2       2         Ace Sanders       2       2       2       2       2         Randy Jordan       1       1       2       2       2         Natrone Means       1       1       1       1       1         Stacey Mack       1       1       1       1       1         Jermaine Lewis       1       1       1       1       1         David Allen       1       1       1       1       1         Iodd Yoder       1       1       1       1       1         Iodd Yoder       1       1       1       1       1         Greg Estandia       1 <td< td=""><td>Troy Edwards</td><td></td><td></td><td></td><td></td><td></td><td></td><td></td><td></td><td>1</td><td>1</td><td></td><td></td><td></td><td></td><td></td><td></td><td></td><td></td><td></td><td></td><td></td><td></td></td<>	Troy Edwards									1	1												
John Broussard     2     2       Jerry Porter     2     2       Torry Holt     2     2       Acc Sanders     1     1     2       Ace Sanders     2     2       Randy Jordan     1     2     2       Natrone Means     1     1     1       Stacey Mack     1     1 </td <td>LaBrandon Toefield</td> <td></td> <td></td> <td></td> <td></td> <td></td> <td></td> <td></td> <td></td> <td>1</td> <td></td> <td>1</td> <td></td> <td>2</td>	LaBrandon Toefield									1		1											2
Jerry Porter       2       2         Iorry Holt       2       2         Zach Miller       1       1       2         Ace Sanders       2       2       2         Randy Jordan       1       1       2       2         Randy Jordan       1       1       2       2         Randy Jordan       1       1       1       1         Natrone Means       1       1       1       1         Stacey Mack       1       1       1       1         Lermaine Lewis       1       1       1       1         Jermaine Lewis       1       1       1       1       1         David Allen       1       1       1       1       1       1         Iodd Yoder       1       1       1       1       1       1       1       1       1       1       1       1       1       1       1       1       1       1       1       1       1       1       1       1       1       1       1       1       1       1       1       1       1       1       1       1       1       1       1 <t< td=""><td><u>George Wrighster</u></td><td></td><td></td><td></td><td></td><td></td><td></td><td></td><td></td><td>1</td><td></td><td></td><td></td><td></td><td></td><td></td><td></td><td></td><td></td><td></td><td></td><td></td><td></td></t<>	<u>George Wrighster</u>									1													
Iony Holt     2     2       Zach Miller     1     1     2       Ace Sanders     2     2       Randy Jordan     1     1     2       Natrone Means     1     1     1       Stacey Mack     1     1     1       Stacey Mack     1     1     1       Jermaine Lewis     1     1     1       Jaret Edwards     1     1     1       David Allen     1     1     1       Iodd Yoder     1     1     1       Siran Jones     1     1     1       Atvin Pearman     1     1     1       Arthoughes     1     1     1       Rashad Jennings     1     1     1       Laurent Robinson     1     1     1       Danny Noble     1     1     1       Total     12     26     22     29     23     26     11     16     18     20     21     25     22     14     21     14     10     20     18     26     6     387														2									
Zach Miller       1       1       2         Ace Sanders       2       2         Randy Jordan       1       1       1         Natrone Means       1       1       1         Stacey Mack       1       1       1         Kevin Lockett       1       1       1         Jermaine Lewis       1       1       1         David Allen       1       1       1         David Allen       1       1       1         Iodd Yoder       1       1       1         Brian Jones       1       1       1         Altrin Pearman       1       1       1         Iodd Yoder       1       1       1         Inderstrain       1       1       1															2								
Ace Sanders       2       2         Randy Jordan       1       1         Natrone Means       1       1         Stacey Mack       1       1         Kevin Lockett       1       1         Jermaine Lewis       1       1         Marc Edwards       1       1         David Allen       1       1         Iodd Yoder       1       1         Brian Jones       1       1         Altin Pearman       1       1         Jarett Dillard       1       1         Nath Ughes       1       1         Rashad Jennings       1       1         Jordan Shipley       1       1         Dany Noble       1       1         Total       12       26       22       29       23       26       11       16       18       20       21       25       22       14       20       18       26       6       387																							
Randy Jordan       1       1       1         Natrone Means       1       1       1         Stacey Mack       1       1       1         Kevin Lockett       1       1       1         Jermaine Lewis       1       1       1         Marc Edwards       1       1       1         David Allen       1       1       1         Todd Yoder       1       1       1         Brian Jones       1       1       1         Greg Estandia       1       1       1         Jarett Dillard       1       1       1         Nate Hughes       1       1       1         Izarett Robinson       1       1       1         Jordan Shipley       1       1       1         Danny Noble       1       1       1         Total       12       26       22       29       23       26       11       16       18       20       21       25       22       14       10       20       18       26       6       387																1	1						
Natrone Means       1       1         Stacey Mack       1       1         Kevin Lockett       1       1         Jermaine Lewis       1       1         Marc Edwards       1       1         David Allen       1       1         Dody Allen       1       1         Did Yoder       1       1         Brian Jones       1       1         Alvin Pearman       1       1         Greg Estandia       1       1         Jarett Dillard       1       1         Nate Hughes       1       1         Laurent Robinson       1       1         Danny Noble       1       1         12       26       22       29       23       26       11       16       18       20       21       25       22       14       21       14       10       20       18       26       6       387		1																		2			-
Stacey Mack       1       1         Kevin Lockett       1       1         Jermaine Lewis       1       1         Marc Edwards       1       1         David Allen       1       1         David Allen       1       1         Index Edwards       1       1         David Allen       1       1         Index Edwards       1       1         David Allen       1       1         Index Edwards       1       1         Indet Hughes       1       1     <		1	1																				-
Kevin Lockett     1     1       Jermaine Lewis     1     1       Marc Edwards     1     1       David Allen     1     1       Indd Yoder     1     1       Indd Yoder     1     1       Indd Yoder     1     1       Brian Jones     1     1       Alvin Pearman     1     1       Greg Estandia     1     1       Jarett Dillard     1     1       Nate Hughes     1     1       Laurent Robinson     1     1       Jordan Shipley     1     1       Indd Shipley     1     1       India     1     1       India     1     1			1					1															-
Jermaine Lewis     1     1       Marc Edwards     1     1       David Allen     1     1       Indd Yoder     1     1       Brian Jones     1     1       Alvin Pearman     1     1       Greg Estandia     1     1       Jarett Dillard     1     1       Nate Hughes     1     1       Rashad Jennings     1     1       Laurent Robinson     1     1       Jordan Shipley     1     1       Total     12     26     22     29     23     26     11     16     18     20     21     25     22     14     21     14     10     20     18     26     6     387								- 1	1														-
Marc Edwards       1       1         David Allen       1       1         Todd Yoder       1       1         Brian Jones       1       1         Alvin Pearman       1       1         Greg Estandia       1       1         Jarett Dillard       1       1         Nate Hughes       1       1         Laurent Robinson       1       1         Jordan Shipley       1       1         Total       12       26       22       29       23       26       11       16       18       20       21       25       22       14       10       20       18       26       6       387									-	1													
David Allen       1       1         Todd Yoder       1       1         Brian Jones       1       1         Alvin Pearman       1       1         Greg Estandia       1       1         Jarett Dillard       1       1         Nate Hughes       1       1         Rashad Jennings       1       1         Jordan Shipley       1       1         Total       12       26       22       29       23       26       11       16       18       20       21       25       22       14       10       20       18       26       6       387										1													1
Todd Yoder       1       1         Brian Jones       1       1         Alvin Pearman       1       1         Greg Estandia       1       1         Jarett Dillard       1       1         Nate Hughes       1       1         Rashad Jennings       1       1         Jordan Shipley       1       1         Total       12       26       22       29       23       26       11       16       18       20       21       25       22       14       10       20       18       26       6       387										1													1
Alvin Pearman       1       1         Greg Estandia       1       1         Jarett Dillard       1       1         Jarett Dillard       1       1         Nate Hughes       1       1         Rashad Jennings       1       1         Laurent Robinson       1       1         Jordan Shipley       1       1         Danny Noble       1       1         Total       12       26       22       29       23       26       11       16       18       20       21       25       22       14       20       18       26       6       387	Todd Yoder										1												1
Greg Estandia     1     1       Jarett Dillard     1     1       Nate Hughes     1     1       Rashad Jennings     1     1       Laurent Robinson     1     1       Jordan Shipley     1     1       Danny Noble     1     1       Total     12     26     22     29     23     26     11     16     18     20     21     25     22     14     20     18     26     6     387												1											1
Jarett Dillard     1     1       Nate Hughes     1     1       Rashad Jennings     1     1       Laurent Robinson     1     1       Jordan Shipley     1     1       Danny Noble     1     1       Total     12     26     22     29     23     26     11     16     18     20     21     25     22     14     10     20     18     26     6     387	Alvin Pearman											1											1
Nate Hughes     1     1       Rashad Jennings     1     1       Laurent Robinson     1     1       Jordan Shipley     1     1       Danny Noble     1     1       Total     12     26     22     29     23     26     11     16     18     20     21     25     22     14     10     20     18     26     6     387	Greg Estandia													1									
Rashad Jennings     1     1       Laurent Robinson     1     1       Jordan Shipley     1     1       Danny Noble     1     1       Total     12     26     22     29     23     26     11     16     18     20     21     25     22     14     10     20     18     26     387	Jarett Dillard															-							-
Laurent Robinson       1       1         Jordan Shipley       1       1         Danny Noble       1       1         Total       12       26       22       29       23       26       11       16       18       20       21       25       22       14       10       20       18       26       6       387	Nate Hughes															1							-
Jordan Shipley         1         1           Danny Noble         1         1         1           Total         12         26         22         29         23         26         11         16         18         20         21         25         22         14         21         14         10         20         18         26         387																	1						
Danny Noble         1         1           Total         12         26         22         29         23         26         11         16         18         20         21         25         22         14         21         14         10         20         18         26         6         387																			-				1
Total 12 26 22 29 23 26 11 16 18 20 21 25 22 14 21 14 10 20 18 26 6 387																			1				
		4.0			~~~		20	4.4	4.0	4.0	20	-	05		4 /	-	4/	40			26		
	iotal						-		-						-		-		-	-		-	

## PLAYS OF 30+ YARDS

		0045
		2015
1. 30 2 52†	Blake Bortles to Allen Robinson	
3. 46	.Blake Bortles to Allen Robinson Blake Bortles to Allen Robinson	
		201%
1 3/+	Chad Henne to Allen Hurns	2014
2.46	Chad Henne to Allen Hurns Chad Henne to Allen Hurns	
3. 63t	Chad Henne to Marcedes Lewis	
6 66	Chad Honno to Allon Pobincon	
5. 03t 6. 44	Blake Bortles to Allen Hurns	
7. 30	Blake Bortles to Clay Harbor	
8.59	Blake Bortles to Allen Hurns Blake Bortles to Allen Hurns Blake Bortles to Allen Hurns Blake Bortles to Clay Harbor Blake Bortles to Clay Harbor Blake Bortles to Allen Robinson	
9. 31t	Blake Bortles to Allen Robinson	
10.41 11 32	. Denard Robinson (run) . Blake Bortles (run)	
12. 48t	Blake Bortles to Allen Robinson	
13. 39	Blake Bortles to Allen Robinson . Denard Robinson (run)	
15. 32t 16. 52	Denard Robinson (run)     Blake Bortles to Cecil Shorts III     Blake Bortles to Cecil Shorts III     Blake Bortles to Allen Robinson     Delte Sortles to Allen Robinson	
17. 32	. Blake Bortles to Cecil Shorts III	
18. 31	Blake Bortles to Allen Robinson	
19. 37	. Blake Borlies to Marque Lee	
20. 30	Blake Bortles to Margise Lee	
21. 31	Blake Bortles to Marcedes Lewis	
23. 30	Blake Bortles to Cecil Shorts III	
24. 33	. Blake Bortles to Marqise Lee	
25. 34	Blake Bortles to Margise Lee Blake Bortles to Margise Lee Blake Bortles to Cecil Shorts III Blake Bortles to Cargise Lee Blake Bortles to Margise Lee Blake Dortles to Margise Lee	
20. 021	Jordan Todman (run)	
		2013
1. 30	Chad Henne to Ace Sanders	
2. 59	Chad Henne to Cecil Shorts III	
5. 51 4. 67	Blaine Gabbert to J Blackmon	
5. 39	Chad Henne to J. Blackmon	
6.43	Chad Henne to Mike Brown	
7. 32	Chad Henne to Mike Brown	
8. 31 0 30	Maurice Jones-Drew (run)	
10. 62	Chad Henne to Acce Sanders Chad Henne to Cecil Shorts III Blaine Gabbert to Clay Harbor Blaine Gabbert to J. Blackmon Chad Henne to J. Blackmon Chad Henne to Mike Brown Chad Henne to Mike Brown Chad Henne to Mike Brown Maurice Jones-Drew (run) . Chad Henne to Danny Noble	
11. 51	. Chad Henne to Ace Sanders	
12. 44	. Chad Henne to Danny Noble . Chad Henne to Ace Sanders . Maurice Jones-Drew (run) . Maurice Jones-Drew (run)	
13.48 14 41	Chad Henne to M Lewis	
15. 33	. Jordan Todman (run)	
16. 30	. Chad Henne to Jordan Todman	
17.30	Chad Henne to M. Lewis Jordan Todman (run) Chad Henne to Jordan Todman Chad Henne to M. Lewis Chad Henne to M. Lewis	
10. 50	. chau henne to M. Lewis	
		2012
1. 39t 2 22	Blaine Gabbert to Cecil Shorts III Blaine Gabbert to Laurent Robinso	n
4. 80t	Blaine Gabbert to Cecil Shorts III Blaine Gabbert to Cecil Shorts III	
5. 34	Blaine Gabbert to Cecil Shorts III	
0.421 7 36	Blaine Gabbert to Cecil Shorts III Blaine Gabbert to Justin Blackmon Blaine Gabbert to Cecil Shorts III Blaine Gabbert to Cecil Shorts III . Chad Henne to Justin Blackmon Chad Henne to Justin Blackmon	
8. 35	Blaine Gabbert to Cecil Shorts III	
9. 52	Blaine Gabbert to Cecil Shorts III	
10. 63	Chad Henne to Justin Blackmon	
11. 0/L 12 39	Chad Henne to Cecil Shorts III . Chad Henne to Justin Blackmon	
14.59t	Chad Henne to Cecil Shorts III	
15. 32t	Montell Owens run	
10.38 17.30	Chad Henne to Cecil Shorts III	
18. 36	. Chad Henne to Jordan Shipley	
19. 53	Chad Henne to Cecil Stackmon Chad Henne to Cecil Shorts III Montell Owens run . Chad Henne to Justin Blackmon Chad Henne to Jordan Shipley Chad Henne to Jordan Shipley Chad Henne to Justin Blackmon	
20. 30t	Chad Henne to Justin Blackmon	
		2011
1.39	Maurice Jones-Drew run	
2. 36t	Blaine Gabbert to Mike Thomas Blaine Gabbert to Mike Thomas	
5.4/ 4 41	Maurice Jones-Drew run	
5. 74t	Blaine Gabbert to Jason Hill	
6. 31	Blaine Gabbert to Jason Hill Blaine Gabbert to Maurice Jones-D	rew
/. 48	Blaine Gabbert to Maurice Jones-D	rew
o. oz 9 43	Blaine Gabbert to Maurice Jones-D Blaine Gabbert to Marcedes Lewis Maurice Jones-Drew run	
10. 56	. Maurice Jones-Drew run	
		2010
1 33	Mike Thomas run	2010
2. 42t	David Garrard to Marcedes Lewis	
3. 39	David Garrard to Marcedes Lewis David Garrard to Mike Sims-Walker	
4 52t	David Garrard to Zach Miller	
5. 5UT 6 75	David Garrard to Maurice-Jones Dr	-w
7. 37	David Garrard to Mike Thomas David Garrard to Maurice-Jones-Dre Maurice Jones-Drew run	
0 / 0+	David Garrard to Jason Hill	
	Rashad Jennings run	

## 8. 48t...... David Garrard to Jason Hill 9. 74t...... Rashad Jennings run 10. 30t...... Maurice Jones-Drew run 11. 39...... David Garrard to Mike Thomas 12. 31..... David Garrard to Mike Sins-Walker 13. 37..... David Garrard to Jason Hill 14. 44..... Trent Edwards to Jason Hill

#### 2009

1. 36 Maurice Jones-Drew run	-
2. 34 David Garrard to Mike Sims-Walker	
3. 30 David Garrard run	
<ol><li>61t Maurice Jones-Drew run</li></ol>	
5. 33t David Garrard to Marcedes Lewis	
6. 41 David Garrard to Torry Holt	
7. 35 David Garrard to Mike Sims-Walker	

9-20-15 vs. Miami 9-20-15 vs. Miami 9-20-15 vs. Miami 9-7-14 at Philadelphia 9-7-14 at Philadelphia 9-14-14 at Washington 9-14-14 at Washington 9-14-14 at Washington 9-21-14 vs. Indianapolis 9-28-14 at San Diego 9-28-14 at San Diego 0-28-14 at San Diego 10-12-14 at Tennessee 10-19-14 vs. (Neveland 10-26-14 vs. Miami 10-26-14 vs. Miami 10-26-14 vs. Miami 11-2-14 at Cincinnati 11-2-14 at Cincinnati 11-9-14 vs. Dallas 11-30-14 vs. New York Gia 11-25-14 at Inuarappus 11-30-14 vs. New York Giants 12-7-14 vs. Houston 12-714 vs. Houston 12-14-14 at Baltimore 12-18-14 vs. Tennessee 12-18-14 vs. Tennessee 12-18-14 vs. Tennessee

9-15-13 at Oakland 9-22-13 at Seattle 9-29-13 vs. Indianapolis 10-6-13 at St. Louis 10-6-13 at St. Louis 10-20-13 vs. San Diego 10-20-13 vs. San Diego 10-27-13 vs. San Francisco (London) 11-17-13 vs. Arizona 11-24-13 at Houston 11-24-13 at Houston 11-24-13 at Houston 12-5-13 vs. Houston 12-5-13 vs. Houston 12-15-13 vs. Buffalo 12-15-13 vs. Buffalo 12-22-13 vs. Tennessee 12-29-13 at Indianapolis

9-9-12 at Minnesota 9-16-12 vs. Houston 9-23-12 at Indianapolis 9-23-12 at Indianapolis 10-7-12 vs. Chicago 10-21-12 at Oakland 10-28-12 at Green Bay 10-28-12 at Green Bay 11-8-12 vs. Indianapolis 11-18-12 at Houston 11-18-12 at Houston 11-18-12 at Houston 11-18-12 at Houston 11-25-12 vs. Tennessee 12-9-12 vs. New York Jets 12-16-12 at Miami 12-23-12 vs. New England 12-23-12 vs. New England 12-23-12 vs. New England 12-30-12 at Tennessee

## 9-25-11 at Carolina 9-25-11 at Carolina 10-2-11 vs. New Orleans 10-2-11 vs. New Orleans 10-9-11 vs. Cincinnati 11-27-11 vs. Cincinnati 11-27-11 vs. Houston 12-5-11 vs. San Diego 12-11-11 vs. Tampa Bay 12-15-11 at Atlanta 1-1-12 vs. Indianapolis

10-10-10 at Buffalo 10-31-10 at Dallas 10-31-10 at Dallas 11-14-10 vs. Houston 11-14-10 vs. Houston 11-21-10 vs. Cleveland 12-5-10 at Tennessee 12-12-10 vs. Oakland 12-12-10 vs. Oakland 12-12-10 vs. Oakland 12-18-10 at Indianapolis 12-26-10 vs. Washington 12-26-10 vs. Washington 12-26-11 at Houston

9-20-09 vs. Arizona 9-20-09 vs. Arizona 9-28-09 at Houston 9-28-09 at Houston 10-4-09 vs. Tennessee 10-18-09 vs. St. Louis 10-18-09 vs. St. Louis

8. 80t	
2008	5
1. 33 David Garrard to Matt Jones 2. 34 Fred Taylor run	
3. 41t Montell Owens run	
4. 32 David Garrard to Mike Walker 5. 46t Maurice Jones-Drew run	
6 30t David Garrard to Marcedes Lewis	
7. 32 David Garrard to Reggie Williams 8. 35 David Garrard to Matt Jones 9. 31 David Garrard to Jerry Porter	
9. 31 David Garrard to Jerry Porter	
10. 30	
11. 33 David Garrard to Jerry Porter	
13. 35 David Garrard to Dennis Northcutt	
14. 30t David Garrard to Dennis Northcutt	
2007	1
1. 47t David Garrard to John Broussard	
2. 33 David Garrard to Ernest Wilford 3. 52t Maurice Jones-Drew run	
4. 40 David Garrard to Dennis Northcutt	
4. 40 David Garrard to Dennis Northcutt 5. 76 Fred Taylor run	
6. 57t Maurice Jones-Drew run 7 30 Quinn Gray to Greg Estandia	
8. 80t Quinn Grav to Reggie Williams	
9. 56 Quinn Gray to John Broussard 10. 30 Maurice Jones-Drew run	
11 36t David Garrard to Reggie Williams	
22. 36 David Garrard to George Wrighster     13. 50t Fred Taylor run     14. 59t David Garrard to Reggie Williams     15. 35 David Garrard to Ernest Wilford     con	
14. 59t David Garrard to Reggie Williams	
15. 35 David Garrard to Ernest Wilford	
16. 80t Fred Taylor run 17. 38 Fred Taylor run	
18. 55t David Garrard to Dennis Northcutt 19. 62t Fred Taylor run	
19. 62t Fred Taylor run 20. 43 David Garrard to Maurice Jones-Drew	
21. 37t David Garrard to Matt Jones	
22. 48 Quinn Gray to Matt Jones	
23. 43t David Garrard to Maurice Jones-Drew 24. 32 David Garrard run	
25. 34 David Garrard to Marcedes Lewis	
2006	j
1. 30 Byron Leftwich to Ernest Wilford	
2. 48 Byron Leftwich to Reggie Williams 3. 51t Byron Leftwich to Maurice Jones-Drew	
4. 35 Byron Leftwich to Reggie Williams	
5. 33	
3. 31	
8. 40 Byron Leftwich to Ernest Wilford	
11. 36 David Garrard to Fred Taylor 12. 49 David Garrard to Matt Jones 13. 33 David Garrard to Matt Jones	
12. 49 David Garrard to Matt Jones	
14. 32t Maurice Jones-Drew run	
15. 76 Fred Taylor run	
16. 48t Maurice Jones-Drew run 17. 35 Fred Taylor run	
18. 37 David Garrard to Maurice Jones-Drew 19. 35 David Garrard to Reggie Williams 20. 30 David Garrard to Reggie Williams	
19. 35 David Garrard to Reggie Williams	
21. 74t David Garrard to Ernest Wilford	
22. 41 David Garrard to Ernest Wilford 23. 33t David Garrard to Matt Jones	
24. 39 David Garrard to Matt Jones	
25. 32 Quinn Gray to Reggie Williams	
2005	5
1. 45 Byron Leftwich to Jimmy Smith	

)7 w 6

9-10-06 vs. Dallas 9-18-06 vs. Pittsburgh 10-1-06 at Washington 10-1-06 at Washington 10-1-06 at Washington 10-1-06 at Washington 10-8-06 vs. New York Jets 10-8-06 vs. New York Jets 10-22-06 at Houston 11-2-06 vs. Tennessee 11-12-06 vs. New York Giants 12-3-06 at Miami 12-3-06 at Miami 12-306 at Miami 12-10-09 vs. Indianapolis 12-3-06 at Miami 12-10-06 vs. Indianapolis 12-10-06 vs. Indianapolis 12-17-06 at Tennessee 12-17-06 at Tennessee 12-17-06 at Tennessee 12-17-06 at Tennessee 12-24-06 vs. New England 12-24-06 vs. New England 12-24-06 vs. New England 12-31-06 at Kansas City 12-31-06 at Kansas City 12-31-06 at Kansas City

#### )5

9-11-05 vs. Seattle 9-11-05 vs. Seattle 9-18-05 at Indianapolis 9-25-05 at New York Jets 10-2-05 vs. Denver 10-16-05 at Pittsburgh 10-30-05 at St. Louis 10-30-05 at St. Louis 11-6-05 vs. Houston 11-13-05 vs. Baltimore 11-13-05 vs. Baltimore 11-13-05 vs. Baltimore 11-20-05 at Tennessee 12-21-05 vs. Indianapolis 12-24-05 at Houston 12-24-05 at Houston 12-24-05 at Houston 12-24-05 at Houston 12-06 vs. Tennessee 1-1-06 vs. Tennessee 1-1-06 vs. Tennessee 1-1-06 vs. Tennessee

#### **Bold indicates Playoffs**

11-1-09 at Tennessee 11-8-09 vs. Kansas City 11-8-09 vs. Kansas City 11-8-09 vs. Kansas City 11-8-09 vs. Kansas City 11-15-09 at New York Jets 11-15-09 at New York Jets 11-22-09 vs. Buffalo 11-29-09 at San Francisco 12-6-09 vs. Houston 12-6-09 vs. Houston 12-6-09 vs. Houston 12-6-09 vs. Muston 12-3-09 vs. Miami 1-3-10 at Cleveland

9-7-08 at Tennessee 9-7-08 at Tennessee 9-21-08 at Indianapolis 9-28-08 vs. Houston 10-5-08 vs.Pittsburgh 10-12-08 at Denver 10-26-08 vs. Cleveland 10-26-08 vs. Cleveland 11-2-08 at Cincinnati 11-23-08 vs. Minnesota 11-2-08 at Uncinnati 11-23-08 vs. Minnesota 12-1-08 at Houston 12-14-08 vs. Green Bay 12-14-08 vs. Green Bay 12-14-08 vs. Green Bay

9-9-07 vs. Tennessee 9-16-07 vs. Atlanta 10-7-07 at Kansas City 10-7-07 at Kansas City 10-14-07 vs. Houston 10-14-07 vs. Houston 10-28-07 at Tampa Bay 11-4-07 at Tennessee 11-407 at New Orleans 11-407 vs. San Diego 11-28-07 vs. San Diego 11-28-07 vs. San Diego 11-28-07 vs. Buffalo 12-26-07 vs. Garolina 12-16-07 at Pittsburgh 12-16-07 at Pittsburgh 12-26-07 vs. Oakland 12-10-07 at Pittsburgh 12-23-07 vs. Oakland 12-23-07 vs. Oakland 12-30-07 at Houston 1-5-08 at Pittsburgh 1-5-08 at New England

# JAGUARS RECORD WHEN...

	95	96	97	98	99		01			04			07		09	10		12	13	14	15	Total	Post	
	<u>W-L</u>	<u>W-L</u>	<u>W-L</u>								<u>W-L</u>								<u>W-L</u>	<u>W-L</u>	<u>W-L</u>	<u>W-L</u>	<u>W-L</u>	
Play at home	2-6	7-1	• -	7-1		4-4				4-4			6-2			5-3	4-4	1-7	1-7	3-5	1-1	89-73	2-1	
Play on the road	2-6			4-4							6-2							1-7	3-5	0-8		59-99	3-5	
Play on grass field	3-8	8-3	10-2															1-12	4-9		1-1	125-130		
Play on artificial field	1-4	1-4	1-3	2-3			1-1				1-2			2-1		2-2		1-2	0-3	0-3		24-45	1-2	
Play in a dome	1-1	1-2		0-1							0-2							0-1	1-2	0-2		11-24		
Score first	4-1	7-2		8-2							8-1			3-2				1-5	3-4	0-5	1-0	101-48	2-2	
Opponent scores first	0-11		3-3	3-3		2-3		2-6		3-7				2-9		4-8	1-8	1-9	1-8	3-8	0-1	47-127	3-4	
Score on first poss.	4-3			3-2							6-0							1-3	3-0	0-3	1-0	73-29	3-2	
Score 20+ points					11-0													2-4	3-2	3-1	1-0	120-46	5-2	
Score less than 20 pts.	1-8	1-4	1-2	0-4			3-6			4-6								0-10				28-127	0-4	
Allow 20+ points	1-9	3-4		5-3														0-13			1-0		3-6	
Allow less than 20 pts.	3-3	6-3			10-0													2-1	1-1	2-2		101-30	2-0	
Game decided by <7 pts.	3-5	7-5	4-4	5-2		2-5		3-8			8-2		4-2			2-2		2-3	2-1	1-2	1-0	78-77	3-0	
Game decided by <3 pts.	2-2	4-2		1-2							3-1						1-1		1-0	1-1		31-32	3-0	
Lead after 1st quarter	4-2	6-0		8-2							8-0							1-3	3-4	0-6	1-0	87-35	2-0	
Trail after 1st quarter	0-8	3-3	2-2	2-3		2-5		2-6			3-2			3-3		2-7		1-6	0-7	2-5		38-104	3-4	
Lead at halftime	4-1		10-1				4-2							2-2				1-3	4-1	1-3	1-0		4-1	
Trail at halftime	0-9	4-6	0-4	3-3							6-3		1-4		2-9				0-10	2-10		31-126	0-4	
Tied at halftime		1-1		1-1							0-1			1-0		3-0		0-3	0-1			15-20	1-1	
Lead after 3rd quarter	2-1				11-1														3-1			115-26	4-0	
Trail after 3rd quarter	2-11			2-3	2-1		1-6	0-7	1-7		2-2		2-5				0-8		1-11	1-11	0-1	23-136	0-6	
Goes into overtime			0-1			1-0					2-0	0-1		1-0	1-0			0-3				7-7		
Have + turnover ratio			7-2								8-2							2-3	4-2	1-4		102-39	4-0	
Have - turnover ratio	0-7		1-3	1-3		1-7	2-5				1-2					2-8		0-6	0-8	0-8		15-100	0-5	
Turnover ratio is even	1-2	4-1		3-0	3-0			1-4		2-5	3-0		2-1		0-2		1-3	0-5	0-2	2-1	1-0	32-36	1-1	
Have 30:00+ T.O.P	2-5				11-1													0-6	2-2	1-4	1-0	106-68	4-1	
Have < 30:00 T.O.P	2-7	3-2	3-4	7-4	3-1	1-4	2-9	2-7	0-6		3-2	0-5	3-3	1-5	0-8	3-2	0-7	2-8	2-10	2-9	0-1	43-108	1-5	
Have 30:00 T.O.P										1-0												1-0		
Have 100-yard rusher			1-0	7-1			2-1				5-1						3-3	1-0	1-1	1-1		58-27	4-1	
Have 300 net passing yds.		2-2		1-0		0-2			1-0					0-1				0-2	0-1		1-0	16-12		
Have a 100-yd. receiver	0-2	4-3		2-1				0-2	2-1	2-2	3-3	1-1	0-2	1-5		2-1	0-1	1-5	0-2	0-4	1-0	39-48	1-1	
Have two 100-yd. receivers		1-1	0-1	1-1	3-0	0-1	0-1								1-0							6-5		
In August		1-0																				1-0		
In September	0-4	2-3	2-1	4-0							2-1							1-3	0-4		1-1	33-40		
In October		1-3		1-2							2-2							0-3	0-4	1-3		31-48		
In November	0-3		4-1								4-0							1-3	3-1	1-3		43-35		
In December	1-3	4-0	2-1	2-2		2-2		1-4	2-2		3-1	2-3	3-2	1-4				0-5	1-3	1-3		37-48	1-1	
In January					1-0		0-1			1-0	1-0				0-1	0-1	1-0					4-3	4-5	
		0.5		07					0.0	0.2	<u> </u>	0.5	0.0	07			4.0		4.0	40		45	Tetal	De et
		95 W I		97 W 1		99 W I	00				04 W 1			07 W 1	08 W I	09 W 1	10		. 12		14	-	Total	Post
On Saturday		<u>w-L</u>	<u>w-L</u>	<u>w-L</u>	<u>W-L</u>				<u>w-L</u>	<u>w-L</u>	<u>w-L</u>		<u>w-L</u>	<u>w-L</u>	<u>w-L</u>	<u>w-L</u>	<u>w-</u>			<u>w-L</u>	<u>w-I</u>	<u>W-L</u>	<u>W-L</u>	<u>W-L</u>
On Saturday		0.1	1.0		0.1		0-1		0.4	1.0	0.4	1-0			0.1			0-1	L				1-3	3-2
On Sunday night		0-1	1-0		0-1					1-0	0-1	1-0	2.0	0.4	0-1		~ 1						5-6	1-3
On Monday night				1-0	2-0		0-2						2-0	0-1			0-1			1.0	1 0		8-7 2 5	
On Thursday night		2.0		6.2	7 2	1-0	<u>م</u> د	0-1		2 4 4		o /	۰ T	۰ <i>،</i>		0-1				1-0			3-5	2.0
Kickoff is 1:00/12:30	.05				7-3																	2 0-1	102-119	3-2
Kickoff is 4:00/:05/:15/					2-1																	1-0	29-36	1-2
Kickoff is 8:00/:20/:25/	:35	0-1	1-0		2-1					1-0	0-1	1-0	2-0	0-1	0-3	0-1	0-1	. 1-2	2 0-1	1-0	1-0	)	13-15	1-2
Kickoff is 9:00 *All Times Eastern				1-0		2-0	0-2	0-1															3-3	

	02	03	04	05	06	07	08	09	10	11	12	13	14	15	Total
	<u>W-L</u>	W-L													
vs. AFC South Teams	1-5	2-4	2-4	4-2	2-4	2-4	2-4	3-3	3-3	3-3	2-4	3-3	1-5		30-48
vs. AFC North Teams	1-3	0-1	0-1	4-0	1-0	1-0	0-4	0-1	1-0	1-3	0-1	1-0	1-3		11-17
vs. AFC East Teams	1-0	0-4	1-0	1-0	2-2	1-0	0-1	2-2	1-0	0-1	0-4	0-1	0-1	1-0	10-16
vs. AFC West Teams	1-0	1-0	3-1	0-1	0-1	4-0	1-0	1-0	2-2	0-1	0-1	0-4	0-1		13-12
vs. NFC South Teams		2-2				3-1				1-3				0-1	6-7
vs. NFC North Teams			3-1				2-2				0-4				5-7
vs. NFC East Teams	2-2				3-1				1-3				1-3		7-9
vs. NFC West Teams				3-1				1-3				0-4			4-8



TEAM

### LAST TIME IT HAPPENED

### OVERTIME GAME WON

By Jaguars — Jaguars 23, St. Louis 20, 10/18/09 By Opponents — at Houston 43, Jaquars 37, 11/18/12

### SHUTOUT

By Jaguars — Jaguars 41, New York Jets 0, 10/8/06 By Opponents — at Seattle 41, Jaguars 0, 10/11/09

### SCORELESS FIRST HALF

By Jaguars — Jaguars 0, Indianapolis 30, 09/21/14 (Final: Indianapolis 44, Jaquars 10)

By Opponents — Philadelphia 0, Jaguars 17, 9/7/14 (Final: Philadelphia 34, Jaguars 17)

### SCORELESS SECOND HALF

By Jaguars — Jaguars 0, Carolina 10, 9/13/15 (Final: Carolina 20, Jaguars 12)

By Opponents — Cleveland 0, Jaguars 17, 10/19/14 (Final: Jaguars 24, Cleveland 6)

### **400 TOTAL YARDS**

By Jaguars — Jaguars vs. New England, 436 total yards, 12/23/12 By Opponents — Cincinnati vs. Jaguars, 423 total yards, 11/2/14

### **500 TOTAL YARDS**

By Jaguars — Jaguars vs. Baltimore, 519 total yards, 9/20/98 By Opponents — Indianapolis at Jaguars, 529 total yards, 9/21/14

### **50 POINTS SCORED**

By Jaguars — None By Opponents — Minnesota vs. Jaguars, 50 points (50-10), 12/20/98



### OFFENSE

### **100 YARDS RUSHING**

By Jaguars — Denard Robinson vs. Miami (108 yards), 10/26/14 By Opponents — Arian Foster of Houston (127 yards, TD), 12/7/14

### **200 YARDS RUSHING**

By Jaguars — Fred Taylor at Pittsburgh (234 yards), 11/19/00 By Opponents — Chris Johnson of Tennessee (228 yards), 11/1/09

### **300 YARDS PASSING**

By Jaguars — Blake Bortles at Tennessee (336 yards), 10/12/14 By Opponents — Philip Rivers of San Diego (377 yards), 9/28/14

### **100 YARDS RECEIVING**

By Jaguars — Allen Robinson vs. Miami (155 yards, 2 TDs), 9/20/15 By Opponents — Andre Johnson of Houston (134 yards, 1 TD), 12/28/14

### 200 YARDS RECEIVING

By Jaguars — Justin Blackmon at Houston (236 yards), 11/18/12 By Opponents — Josh Gordon of Cleveland (261 yards), 12/01/13

### **100 YARDS RUSHING IN A HALF**

By Jaguars — Maurice Jones-Drew at Tennessee (107 yards in second half), 12/5/10

By Opponents — Rashard Mendenhall of Pittsburgh (113 yards in first half), 10/16/11

### **TWO 100-YARD RUSHERS IN SAME GAME**

By Jaguars — Rashad Jennings (109 yards) and Maurice Jones-Drew (101 yards) vs. Oakland, 12/12/10 By Opponents — Noné

### **100 YARDS RECEIVING IN A HALF**

By Jaguars — Allen Hurns at Philadelphia (110 in first half), 9/7/14 By Opponents — Dez Bryant (158 in first half), 11/9/14

### TWO 100-YARD RECEIVERS IN SAME GAME

By Jaquars — Mike Sims-Walker (120 yards) and Torry Holt (101 yards) vs. St. Louis, 10/18/09 By Opponents — Rishard Matthews (115 yards) and Jarvis Landry (110 yards) of Miami, 9/20/15

### FOUR TOUCHDOWN PASSES By Jaguars — Chad Henne at Houston, 11/18/12

By Opponents — Andrew Luck of Indianapolis, 9/21/14

### THREE TOUCHDOWN PASSES

By Jaguars — Chad Henne at Houston, 11/18/12 (4) By Opponents — Tony Romo of Dallas, 9/28/14

### THREE TOUCHDOWN RECEPTIONS

By Jaguars — Jimmy Smith at Baltimore, 9/10/00 By Opponents — Randy Moss of New England, 12/27/09

### THREE TOUCHDOWNS RUSHING

By Jaguars — Maurice Jones-Drew vs. St. Louis, 10/18/09 By Opponents — Knowshon Moreno of Denver, 10/13/13



### INTERCEPTED PASS RETURNED FOR A TOUCHDOWN

By Jaguars — Dwayne Gratz (55 yards) at Houston 12/28/14 By Opponents — Brent Grimes of Miami (22 yards), 10/26/14

### FUMBLE RETURNED FOR A TOUCHDOWN

By Jaguars — Aaron Colvin vs. New York Giants (41 yards), 11/10/13 By Opponents — Fletcher Cox of Philadelphia (17 yards), 9/7/14

### SAFETY SCORED

By Jaguars — Holding penalty on Dallas' Kyle Wilber enforced in the end zone, 11/9/14By Opponents — J.J. Watt of Houston (Sacked OB Blake Bortles in the end zone), 12/29/14

### THREE SACKS

By Jaguars — Chris Clemons at Indianapolis (3.0), 11/23/14 By Opponents — J.J. Watt of Houston (3.0), 12/28/14

### **TWO INTERCEPTIONS**

By Jaguars — Derek Cox at Dallas, 10/31/10 By Opponents — Zach Brown of Tennessee, 12/30/12

### SPECIAL TEAMS

### **KICKOFF RETURNED FOR A TOUCHDOWN**

By Jaguars — Maurice Jones-Drew (100 yards) at New Orleans, 11/4/07 By Opponents — Tyjaun Hagler of Indianapolis (41 yards), 12/19/10

PUNT RETURNED FOR A TOUCHDOWN

By Jaguars — Mike Thomas (78 yards) at Indianapolis, 12/19/10 By Opponents — Darius Reynaud of Tennessee (81 yards), 12/30/12

### **BLOCKED FIELD GOAL RETURNED FOR A TOUCHDOWN**

By Jaguars — Chris Hudson (58 yards) vs. Pittsburgh, 9/22/97 By Opponents — Antrel Rolle of Arizona (83 yards), 9/20/09

### **BLOCKED PUNT RETURNED FOR A TOUCHDOWN**

By Jaguars — Mike Harris (19 yards) at Tennessee, 12/30/12 By Opponents — Kamar Aiken of Baltimore (11 yards), 12/14/14

### **BLOCKED FIELD GOAL**

By Jaguars — Chris Clemons vs. Carolina (Graham Gano), 9/13/15 By Opponents — Olivier Vernon of Miami (Josh Scobee), 10/26/14

### **BLOCKED PUNT**

By Jaguars — J.T. Thomas vs. Kansas City (safety) (Dustin Colquitt), 09/08/13 By Opponents — Darian Stewart of Baltimore (Bryan Anger), 12/14/14

### **BLOCKED EXTRA POINT**

By Jaguars — Tony Brackens vs. Cincinnati (Doug Pelfrey), 10/5/97 By Opponents — Bernard Pollard of Tennessee (Josh Scobee), 12/22/13

### **FIVE FIELD GOALS**

By Jaguars — Josh Scobee at Buffalo, 10/10/10 By Opponents — Jeff Reed of Pittsburgh, 12/1/02 (six field goals)

### **TWO-POINT CONVERSION**

By Jaguars — Blake Bortles pass to Allen Robinson, 11/9/14 By Opponents — Greg Olsen pass from Cam Newton at Carolina, 9/25/11

### **2015 VITAL INFORMATION** REGULAR SEASON WEEK 3 AT NEW ENGLAND

### **JAGUARS 2015 ALPHABETICAL ROSTER**

			JA	IGUAK	2012	ALĽ	'HAĽ	SETTUAL KUS	IEK	
NO	NAME	POS	нт	wт	DOB	AGE		COLLEGE	HOMETOWN	HOW ACQ
93	Alualu, Tyson	DE	6-3	310	5/12/87	28	6	California	Honolulu, Hawaii	D1-'10
19	Anger, Bryan	P	6-3	205	10/6/88	26	4	California	Camarillo, Calif.	D3-'12
57	Armbrister, Thurston	LB	6-3	235	12/25/92	22	R	Miami (Fla.)	Hollywood, Fla.	FA-'15
68	Beadles, Zane	G	6-4	315	11/19/86	28	6	Utah	Casper, Wyo.	UFA (Den.)-'14
96	Bennett, Michael	DT	6-2	305	2/24/93	23	R	Ohio State	Centerville, Ohio	D6-'15
5	Bortles, Blake	QB	6-5	245	4/28/92	23	2	Central Florida	Oviedo, Fla.	D1-'14
70	Bowanko, Luke	C	6-6	310	6/13/91	24	2	Virginia	Clifton, Va.	D6-'14
90	Branch, Andre	DE	6-5	265	7/14/89	26	4	Clemson	Richmond, Va.	D2-'12
38	Brown, Sergio	S	6-2	207	5/22/88	27	6	Notre Dame	Maywood, III.	UFA (Ind.)-'15
60	Cann, A.J.	G	6-3	315	10/3/91	23	R	South Carolina	Bamberg, S.C.	D3-'15
91	Clemons, Chris	DE	6-3	255	10/30/81	33	12	Georgia	Griffin, Ga.	UFA (Sea.)-'14
22	Colvin, Aaron	CB	6-0	194	10/2/91	23	2	Oklahoma	Tulsa, Okla.	D4-'14
37	Cyprien, Johnathan	S	6-0	223	7/29/90	25	3	Florida International	N. Miami Beach. Fla.	D2-'13
59	Davis, Ryan	DE	6-2	270	2/24/89	26	3	Bethune-Cookman	Tampa, Fla.	FA-'12
26	Evans, Josh	S	6-0	210	6/5/91	24	3	Florida	Irvington, N.J.	D6-'13
21	Gerhart, Toby	RB	6-0	235	3/28/87	28	6	Stanford	Norco, Calif.	UFA (Min.)-'14
33	Grant, Corey	RB	5-11	205	12/19/91	23	R	Auburn	Opelika, Ala.	FA-'15
27	Gratz, Dwayne	CB	5-11	205	3/8/90	25	3	Connecticut	Piscataway, N.J.	D3-'13
86	Harbor, Clay	TE	6-3	250	7/2/87	28	6	Missouri State	Libertyville, III.	W (Phi.)-'13
7	Henne, Chad	QB	6-3	230	7/2/85	30	8	Michigan	Wyomissing, Pa.	UFA (Mia.)-'12
, 31	House, Davon	CB	6-0	196	7/10/89	26	5	New Mexico State	Palmdale, Calif.	UFA (G.B.)-'15
88	Hurns, Allen	WR	6-3	205	11/12/91	20	2	Miami (Fla.)	Miami, Fla.	FA-'14
85	Jacobs, Nic	TE	6-3 6-5	205	10/13/91	23 23	2	McNeese State	Many, La.	PS (N.O.)-'14
85 76	Joeckel, Luke	OT	6-5 6-6	295 315	11/6/91	23 23	2	Texas A&M	Arlington, Texas	D1-'13
95	Jones, Abry	DT	6-4	320	9/8/91	24	3	Georgia	Warner Robins, Ga.	FA-'13
33 11	Lee, Margise	WR	6-0	200	11/25/91	24	2	Southern California	Inglewood, Calif.	D2-'14
89	Lewis, Marcedes	TE	6-6	200	5/19/84	23 31	2 10	UCLA	Long Beach, Calif.	D2-14 D1-'06
65		G	6-6	320	1/25/92	23	2		Southwest Ranches, Fla.	D3-'14
	Linder, Brandon	LB	6-6 5-11	235	1/25/92	23 23	2	Miami (Fla.)		
53 99	Lotulelei, John	DT	6-2	235 316	2/23/87	23 28	3 7	Nevada-Las Vegas Auburn	Kihei, Hawaii Mabila, Ala	W (Sea.)-'13
	Marks, Sen'Derrick								Mobile, Ala.	UFA (Ten.)-'13
41	Marshall, Nick	CB	6-1	206	6/30/92	23	R	Auburn	Pineview, Ga.	FA-'15
35	McCray, Demetrius	CB	6-2	194	5/11/91	24	3	Appalachian State	Covington, Ga.	D7b-'13
97	Miller III, Roy	DT	6-2	320	7/9/87	28	7	Texas	Killeen, Texas	UFA (T.B.)-'13
2	Myers, Jason	K	5-10	195	5/12/91	24	1	Marist	Chula Vista, Calif.	FA-'15
75	Odrick, Jared	DL	6-5	305	12/31/87	27	6	Penn State	Lebanon County, Pa.	UFA (Mia.)-'15
78	Parnell, Jermey	OT	6-6	315	7/20/86	29	6	Mississippi	Blytheville, Ark.	UFA (Dal.)-'15
30	Pierce, Bernard	RB	6-0	222	5/10/91	24	4	Temple	Ardmore, Pa.	W (Bal.)-'15
51	Posluszny, Paul	LB	6-2	240	10/10/84	30	9	Penn State	Aliquippa, Pa.	UFA (Buf.)-'11
52	Reynolds, LaRoy	LB	6-1	240	11/3/90	24	3	Virginia	Norfolk, Va.	FA-'13
15	Robinson, Allen	WR	6-3	215	8/24/93	22	2	Penn State	Southfield, Mich.	D2a-'14
16	Robinson, Denard	RB	6-0	215	9/22/90	25	3	Michigan	Deerfield Beach, Fla.	D5-'13
23	Sample, James	S	6-2	215	6/23/92	23	R	Louisville	Sacramento, Calif.	D4-'15
69	Shatley, Tyler	G	6-3	305	5/5/91	24	2	Clemson	Icard, N.C.	FA-'14
55	Skuta, Dan	LB	6-2	265	4/21/86	29	7	Grand Valley State	Flint, Mich.	UFA (S.F.)-'15
98	Smith, Chris	DE	6-1	270	2/11/92	23	2	Arkansas	Mount Ulla, N.C.	D5b-'14
50	Smith, Telvin	LB	6-3	223	4/11/91	24	2	Florida State	Valdosta, Ga.	D5a-'14
80	Thomas, Julius	TE	6-5	260	6/27/88	27	5	Portland State	Stockton, Calif.	UFA (Den.)-'15
25	Thompson, Peyton	CB	5-10	180	9/26/90	24	1	San Jose State	Sacramento, Calif.	FA-'14
46	Tinker, Carson	LS	6-0	250	11/15/89	25	3	Alabama	Murfreesboro, Tenn.	FA-'13
81	Walters, Bryan	WR	6-0	190	11/4/87	27	2	Cornell	Bothell, Wash.	UFA (Sea.)-'15
61	Wisniewski, Stefen	С	6-3	305	3/22/89	26	5	Penn State	Pittsburgh, Pa.	UFA (Oak.)-'15
24	Yeldon, T.J.	RB	6-1	225	10/2/93	21	R	Alabama	Daphne, Ala.	D2-'15
74	Young, Sam	OT	6-8	320	6/24/87	28	6	Notre Dame	Coral Springs, Fla.	W (Buf.)-'13
					D			Determ		
40	Creen Dechad		F 44		Reserve/Injure	-			Albany Ca	
13	Green, Rashad	WR	5-11	185	9/23/92	22	R	Florida State	Albany, Ga.	D5-'15
					Dee		اممد			
60	Aph Dickard	DT	6.0	04.4		ctice Sq		Mootors Mishim	Debeket Fle	
62	Ash, Richard	DT	6-3	314	8/4/92	23	R	Western Michigan	Pahokee, Fla.	PS-'15
48	Koyack, Ben	TE	6-5	255	4/9/93	22	R	Notre Dame	Oil City, Pa.	PS-'15
18	Lawrence, Rashad	WR	6-2	195	6/10/92	23	1	Northwestern	Orlando, Fla.	PS-'15
20	Loston, Craig	S	6-2	209	12/21/89	25	2	Louisiana State	Houston, Texas	PS-'15
64	Reed, Chris	G	6-5	300	7/22/92	23	R	Minnesota State	Omaha, Neb.	PS-'15
40	Reynolds, Rashaad	CB	5-11	187	2/2/91	24	2	Oregon State	Pacoima, Calif.	PS-'15
87	Sterling, Neal	WR	6-4	235	1/14/92	23	R	Monmouth	Belmar, N.J.	PS-'15
73	Thompson, Tyrus	OT	6-5	330	11/17/91	23	R	Oklahoma	Pasadena, Texas	PS-'15
58	Tripp, Jordan	LB	6-4	236	4/3/91	24	2	Montana	Missoula, Mt.	PS-'15
12	Washington, Tony	WR	5-11	198	10/18/90	24	1	Appalachian State	High Point, N.C.	PS-'15

Head Coach: Gus Bradley

Assistants: Bob Babich (defensive coordinator), Luke Butkus (assistant offensive line), Nathaniel Hackett (quarterbacks), Alex Hampton (strength associate), Scottie Hazelton (assistant linebackers), Jess Langvardt (strength associate), Mike Mallory (special teams coordinator), Doug Marrone (assistant head coach-offense/offensive line), Ron Middleton (tight ends/assistant special teams), Tom Myslinski (strength and conditioning coordinator), Chris O'Hara (offensive coaches associate), Greg Olson (offensive coordinator), Mike Rutenberg (assistant defensive backs), Robert Saleh (linebackers), Frank Scelfo (senior offensive assistant), Cedric Scott (assistant strength coach), Dan Shamash (defensive quality control), Kelly Skipper (running backs), Matt Smiley (assistant special teams coach), Tony Sorrentino (offensive quality control), Jerry Sullivan (wide receivers), DeWayne Walker (defensive backs), Todd Wash (defensive line/run game coordinator), Aaron Whitecotton (assistant to defense), Tyler Wolf (assistant to head coach).

### JAGUARS 2015 NUMERICAL ROSTER

			UNUU	ANU	2010				L	- / / /
NO	NAME	POS	нт	wт	DOB	AGE	FYD	COLLEGE	HOMETOWN	9/22/2015 HOW ACQ
2	Jason Myers	F03 К	5-10	195	5/12/91	23	1	Marist	Chula Vista. Calif.	FA-'15
5	Blake Bortles	QB	6-5	245	4/28/92	23	2	Central Florida	Oviedo, Fla.	D1-'14
7	Chad Henne	QB	6-3	243	7/2/85	30	2	Michigan	Wyomissing, Pa.	UFA (Mia.)-'12
, 11	Margise Lee	WR	6-0	200	11/25/91	23	2	Southern California	Inglewood, Calif.	D2-'14
15	Allen Robinson	WR	6-3	215	8/24/93	23	2	Penn State	Southfield, Mich.	D2a-'14
		RB				25				
16	Denard Robinson		6-0	215	9/22/90		3	Michigan	Deerfield Beach, Fla.	D5-'13
19	Bryan Anger	P	6-3	205	10/6/88	26	4	California	Camarillo, Calif.	D3-'12
21	Toby Gerhart	RB	6-0	235	3/28/87	28	6	Stanford	Norco, Calif.	UFA (Min.)-'14
22	Aaron Colvin	CB	6-0	194	10/2/91	23	2	Oklahoma	Tulsa, Okla.	D4-'14
23	James Sample	S	6-2	215	6/23/92	23	R	Louisville	Sacramento, Calif.	D4-'15
24	T.J. Yeldon	RB	6-1	225	10/2/93	21	R	Alabama	Daphne, Ala.	D2-'15
25	Peyton Thompson	CB	5-10	180	9/26/90	24	1	San Jose State	Sacramento, Calif.	FA-'14
26	Josh Evans	S	6-0	210	6/5/91	24	3	Florida	Irvington, N.J.	D6-'13
27	Dwayne Gratz	CB	5-11	206	3/8/90	25	3	Connecticut	Piscataway, N.J.	D3-'13
30	Bernard Pierce	RB	6-0	222	5/10/91	24	4	Temple	Ardmore, Pa.	W (Bal.)-'15
31	Davon House	CB	6-0	196	7/10/89	26	5	New Mexico State	Palmdale, Calif.	UFA (G.B.)-'15
33	Corey Grant Demetrius McCray	RB CB	5-11 6-2	205 194	12/19/91	23	R	Auburn	Opelika, Ala.	FA-'15 D7b-'13
35					5/11/91	24	3	Appalachian State Florida International	Covington, Ga.	
37	Johnathan Cyprien	S S	6-0	223 207	7/29/90	25 27	3 6	Notre Dame	N. Miami Beach, Fla.	D2-'13
38	Sergio Brown Nick Marshall		6-2		5/22/88				Maywood, III.	UFA (Ind.)-'15 FA-'15
41		CB LS	6-1	206	6/30/92	23	R 3	Auburn	Pineview, Ga.	
46	Carson Tinker		6-0	250	11/15/89	25		Alabama Florida State	Murfreesboro, Tenn.	FA-'13
50	Telvin Smith	LB	6-3	223	4/11/91	24	2		Valdosta, Ga.	D5a-'14
51	Paul Posluszny	LB	6-2	240	10/10/84	30	9	Penn State	Aliquippa, Pa.	UFA (Buf.)-'11
52	LaRoy Reynolds	LB	6-1	240	11/3/90	24	3	Virginia	Norfolk, Va.	FA-'13
53	John Lotulelei	LB	5-11	235	12/4/91	23	3	Nevada-Las Vegas	Kihei, Hawaii	W (Sea.)-'13
55	Dan Skuta	LB	6-2	265	4/21/86	29	7	Grand Valley State	Flint, Mich.	UFA (S.F.)-'15
57 50	Thurston Armbrister	LB DE	6-3	235	12/25/92	22 26	R	Miami (Fla.)	Hollywood, Fla.	UFA-'15
59 60	Ryan Davis A.J. Cann		6-2	270	2/24/89		3 R	Bethune-Cookman South Carolina	Tampa, Fla.	FA-'13 D3-'15
60		G C	6-3	315	10/3/91	23	к 5		Bamberg, S.C.	
61 65	Stefen Wisniewski Brandon Linder	G	6-3 6-6	305 320	3/22/89 1/25/92	26 23	5 2	Penn State	Pittsburgh, Pa. Southwest Ranches, Fla.	UFA (Oak.)-'15 D3-'14
68	Zane Beadles	G	6-4	320 315	11/19/86	23 28	2 6	Miami (Fla.) Utah		UFA (Den.)-'14
69	Tyler Shatley	G	6-3	305	5/5/91	20	2	Clemson	Casper, Wyo. Icard, N.C.	FA-'14
70	Luke Bowanko	C	6-6	310	6/13/91	24	2	Virginia	Clifton, Va.	D6-'14
70	Sam Young	от	6-8	320	6/24/87	24	6	Notre Dame	Coral Springs, Fla.	W (Buf.)-'13
75	Jared Odrick	DL	6-5	305	12/31/87	20	6	Penn State	Lebanon County, Pa.	UFA (Mia.)-'15
76	Luke Joeckel	OT	6-6	315	11/6/91	23	3	Texas A&M	Arlington, Texas	D1-'13
78	Jermey Parnell	ОТ	6-6	315	7/20/86	29	6	Mississippi	Blytheville, Ark.	UFA (Dal.)-'15
80	Julius Thomas	TE	6-5	260	6/27/88	27	5	Portland State	Stockton, Calif.	UFA (Den.)-'15
81	Bryan Walters	WR	6-0	190	11/4/87	27	2	Cornell	Bothell, Wash.	UFA (Sea.)-'15
85	Nic Jacobs	TE	6-5	295	10/13/91	23	2	McNeese State	Many, La.	PS (N.O.)-'14
86	Clay Harbor	TE	6-3	250	7/2/87	28	6	Missouri State	Libertyville, Ill.	W (Phi.)-'13
88	Allen Hurns	WR	6-3	205	11/12/91	23	2	Miami (Fla.)	Miami, Fla.	FA-'14
89	Marcedes Lewis	TE	6-6	275	5/19/84	31	10	UCLA	Long Beach, Calif.	D1-'06
90	Andre Branch	DE	6-5	265	7/14/89	26	4	Clemson	Richmond, Va.	D2-'12
91	Chris Clemons	DE	6-3	255	10/30/81	33		Georgia	Griffin, Ga.	UFA (Sea.)-'14
93	Tyson Alualu	DE	6-3	310	5/12/87	28	6	California	Honolulu, Hawaii	D1-'10
95	Abry Jones	DT	6-4	320	9/8/91	24	3	Georgia	Warner Robins, Ga.	FA-'13
96	Michael Bennett	DT	6-2	305	2/24/93	23	R	Ohio State	Centerville, Ohio	D6-'15
97	Roy Miller III	DT	6-2	320	7/9/87	28	7	Texas	Killeen, Texas	UFA (T.B.)-'13
98	Chris Smith	DE	6-1	270	2/11/92	23	2	Arkansas	Mount Ulla, N.C.	D5b-'14
99	Sen'Derrick Marks	DT	6-2	316	2/23/87	28	7	Auburn	Mobile, Ala.	UFA (Ten.)-'13
55	Cerr Demok Marks	DI	02	010	2/20/01	20	'	Adodini	Mobile, Ald.	
			Res	serve/Inju	red-Designat	ted to R	eturr	1		
13	Rashad Greene	WR	5-11	185	9/23/92	22	R	Florida State	Albany, Ga.	D5-'15
47	Arrelieus Deze		6.0		Injured Reser		~	Winnin	Washington D.C.	
17 56	Arrelious Benn	WR	6-2 6-3	220	9/8/1988 8/3/100/	27 20	5 P	Illinois Florida	Washington, D.C. St. Petersburg, Fla.	FA-'15 D1-'15
56 72	Dante Fowler Jr. Josh Wells	DE OT	6-3 6-6	261 310	8/3/1994 2/14/1991	20 24	R 2	James Madison	Mechanicsville, Va.	FA-'14
83	Copeland, Damian	WR	6-0 6-1	182	10/17/1991	24 24	2	Louisville	Bradenton, Fla.	FA-14 FA-'14
92	Hood, Ziggy	DT	6-3	305	2/16/87	24 28	2 7	Missouri	Amarillo, Texas	UFA (Pit.)-'14
32	, 1900, ziggy		0.0	505	2/10/07	20	'	moourr	PS-'15	Si / (i ii.)- 14
				Prac	tice Squad In	jured				
44	Thomas, Todd	LB	6-2	230	4/27/91	24	R	Pittsburgh	Beaver Falls, Pa.	PS-'15

### **JAGUARS 2015 ROSTER BY EXPERIENCE**

NO	NAME	POS	нт	wт	DOB	AGE	ЕХР	COLLEGE	HOMETOWN
91	12th Year (1) Clemons, Chris	DE	6-3	255	10/30/81	33	12	Georgia	Griffin, Ga.
89	10th Year (1) Lewis, Marcedes	TE	6-6	275	5/19/84	31	10	UCLA	Long Beach, Calif.
51	9th Year (1) Posluszny, Paul	LB	6-2	240	10/10/84	30	9	Penn State	Aliquippa, Pa.
7	8th Year (1) Henne, Chad 7th Year (2)	QB	6-3	220	7/2/85	30	8	Michigan	Wyomissing, Pa.
99	7th Year (3) Marks, Sen'Derrick	DT	6-2	316	2/23/87	28	7	Auburn	Mobile, Ala.
97	Miller III, Roy	DT	6-2	320	7/9/87	28	7	Texas	Killeen, Texas
55	Skuta, Dan	LB	6-2	265	4/21/86	29	7	Grand Valley State	Burton, Mich.
	6th Year (8)								· · · <b>,</b> ·
93	Alualu, Tyson	DE	6-3	310	5/12/87	28	6	California	Honolulu, Hawaii
68	Beadles, Zane	G	6-4	315	11/19/86	28	6	Utah	Casper, Wyo.
38	Brown, Sergio	S	6-2	207	5/22/88	27	6	Notre Dame	Maywood, III.
21	Gerhart, Toby	RB	6-0	235	3/28/87	28	6	Stanford	Norco, Calif.
86	Harbor, Clay	TE	6-3	250	7/2/87	28	6	Missouri State	Libertyville, III.
75	Odrick, Jared	DL	6-5	305	12/31/87	27	6	Penn State	Lebanon County, Pa.
78	Parnell, Jermey	OT	6-6	315	7/20/86	29	6	Mississippi	Blytheville, Ark.
74	Young, Sam <b>5th Year (3)</b>	ОТ	6-8	320	6/24/87	28	6	Notre Dame	Coral Springs, Fla.
31	House, Davon	СВ	6-0	196	7/10/89	26	5	New Mexico State	Palmdale, Calif.
80	Thomas, Julius	TE	6-5	260	6/27/88	27	5	Portland State	Stockton, Calif.
61	Wisniewski, Stefen <b>4th Year (3)</b>	С	6-3	305	3/22/89	26	5	Penn State	Pittsburgh, Pa.
19	Anger, Bryan	Р	6-3	205	10/6/88	26	4	California	Camarillo, Calif.
90	Branch, Andre	DE	6-5	265	7/14/89	26	4	Clemson	Richmond, Va.
30	Pierce, Bernard	RB	6-0	222	5/10/91	24	4	Temple	Ardmore, Pa.
	3rd Year (11)								
37	Cyprien, Johnathan	S	6-0	223	7/29/90	25	3	Florida International	N. Miami Beach, Fla.
59	Davis, Ryan	DE	6-2	270	2/24/89	26	3	Bethune-Cookman	Tampa, Fla.
26	Evans, Josh	S	6-0	210	6/5/91	24	3	Florida	Irvington, N.J.
27	Gratz, Dwayne	СВ	5-11	206	3/8/90	25	3	Connecticut	Piscataway, N.J.
76	Joeckel, Luke	OT	6-6	315	11/6/91	23	3	Texas A&M	Arlington, Texas
95	Jones, Abry	DT	6-4	320	9/8/91	24	3	Georgia	Warner Robins, Ga.
35	McCray, Demetrius	СВ	6-2	194	5/11/91	24	3	Appalachian State	Covington, Ga.
53	Lotulelei, John	LB	5-11	235	12/4/91	23	3	Nevada-Las Vegas	Kihei, Hawaii
52	Reynolds, LaRoy	LB	6-1	240	11/3/90	24	3	Virginia	Norfolk, Va.
16	Robinson, Denard	RB	6-0	215	9/22/90	25	3	Michigan	Deerfield Beach, Fla.
46	Tinker, Carson	LS	6-0	250	11/15/89	25	3	Alabama	Murfreesboro, Tenn.
	2nd Year (12)								
5	Bortles, Blake	QB	6-5	245	4/28/92	23	2	Central Florida	Oviedo, Fla.
70	Bowanko, Luke	С	6-6	310	6/13/91	24	2	Virginia	Clifton, Va.
22	Colvin, Aaron	CB	6-0	194	10/2/91	23	2	Oklahoma	Tulsa, Okla.
88	Hurns, Allen	WR	6-3	205	11/12/91	23	2	Miami (Fla.)	Miami, Fla.
85	Jacobs, Nic	TE	6-5	295	10/13/91	23	2	McNeese State	Many, La.
11	Lee, Marqise	WR	6-0	200	11/25/91	23	2	Southern California	Inglewood, Calif.
65	Linder, Brandon	G	6-6	320	1/25/92	23	2	Miami (Fla.)	Southwest Ranches, Fla.
15	Robinson, Allen	WR	6-3	215	8/24/93	22	2	Penn State	Southfield, Mich.
69	Shatley, Tyler	G	6-3	305	5/5/91	24	2	Clemson	Icard, N.C.
98	Smith, Chris	DE	6-1	270	2/11/92	23	2	Arkansas	Mount Ulla, N.C.
50	Smith, Telvin	LB	6-3	223	4/11/91	24	2	Florida State	Valdosta, Ga.
81	Walters, Bryan	WR	6-0	190	11/4/87	27	2	Cornell	Bothell Wash.

### **JAGUARS 2015 ROSTER BY EXPERIENCE**

	1st Year (2)								
2	Myers, Jason	К	5-10	195	5/12/91	24	1	Marist	Chula Vista, Calif.
25	Thompson, Peyton	СВ	6-0	210	9/26/90	24	1	San Jose State	Sacramento, Calif.
	Rookies (7)								
57	Armbrister, Thurston	LB	6-3	235	12/25/92	22	R	Miami (Fla.)	Hollywood, Fla.
96	Bennett, Michael	DT	6-2	305	2/24/93	23	R	Ohio State	Centerville, Ohio
60	Cann, A.J.	G	6-2	315	10/3/91	23	R	South Carolina	Bamberg, S.C.
33	Grant, Corey	RB	5-11	205	12/19/91	23	R	Auburn	Opelika, Ala.
41	Marshall, Nick	CB	6-1	206	6/30/92	23	R	Auburn	Pineview, Ga.
23	Sample, James	S	6-2	215	6/23/92	23	R	Louisville	Sacramento, Calif.
24	Yeldon, T.J.	RB	6-1	225	10/2/93	21	R	Alabama	Daphne, Ala.

53

### **JAGUARS BY POSITION**

		JAUUA		1 00			53	
		OFFENS	SE 24					
	NO	NAME	POS	нт	wт	AGE	EXP	COLLEGE
2 QUARTERBACKS								
	5	Bortles, Blake	QB	6-5	245	23	2	Central Florida
	7	Henne, Chad	QB	6-3	220	30	8	Michigan
5 RUNNING BACKS								
	16	Robinson, Denard	RB	6-0	215	25	3	Michigan
	21	Gerhart, Toby	RB	6-0	235	28	6	Stanford
	24	Yeldon, T.J.	RB	6-1	225	21	R	Alabama
	30	Pierce, Bernard	RB	6-0	222	24	4	Temple
	33	Grant, Corey	RB	5-11	205	23	R	Auburn
WIDE RECEIVERS								
	11	Lee, Marqise	WR	6-0	200	23	2	Southern California
	15	Robinson, Allen	WR	6-3	215	26	2	Penn State
	81	Walters, Bryan	WR	6-0	190	27	2	Cornell
	88	Hurns, Allen	WR	6-3	205	23	2	Miami (Fla.)
TIGHT ENDS								
	80	Thomas, Julius	TE	6-5	260	27	5	Portland State
	85	Jacobs, Nic	TE	6-5	295	23	2	McNeese State
	86	Harbor, Clay	TE	6-3	250	28	6	Missouri State
	89	Lewis, Marcedes	TE	6-6	275	31	10	UCLA
OFFENSIVE LINEMEN								
	60	Cann, A.J.	G	6-3	315	23	R	South Carolina
	61	Wisniewski, Stefen	c	6-3	305	26	5	Penn State
	65	Linder, Brandon	G	6-5	320	23	2	Miami (Fla.)
	68	Beadles, Zane	G	6-4	315	28	6	Utah
	69	Shatley, Tyler	G	6-3	305	24	2	Clemson
	70	Bowanko, Luke	С	6-6	310	24	2	Virginia
	74	Young, Sam	OT	6-8	320	28	6	Notre Dame
	76	Joeckel, Luke	OT	6-6	315	23	3	Texas A&M
	78	Parnell, Jermey	OT	6-6	315	29	6	Mississippi
		SPECIAL TEAM	18.2					
		SFLCIAL TLAN	10 0					
KICKERS/SPECIALISTS								
	2	Myers, Jason	ĸ	5-10	195	23	1	Marist
	19	Anger, Bryan	P	6-3	205	26	4	California
	46	Tinker, Carson	LS	6-0	250	25	3	Alabama
		DEFENS	SE 26					
DEFENSIVE LINEMEN								
	59	Davis, Ryan	DE	6-2	270	26	3	Bethune-Cookman
	75	Odrick, Jared	DE	6-5	305	27	6	Penn State
	90	Branch, Andre	DE	6-5	265	26	4	Clemson
	91	Clemons, Chris	DE	6-3	255	33	12	Georgia
	93	Alualu, Tyson	DE	6-3	310	28	6	California
	95	Jones, Abry	DT	6-4	320	24	3	Georgia
	96	Bennett, Michael	DT	6-2	305	23	R	Ohio State
	97	Miller III, Roy	DT	6-2	320	28	7	Texas
	98	Smith, Chris	DE DT	6-1	270	23 28	2 7	Arkansas
	99	Marks, Sen'Derrick	וט	6-2	316	28	'	Auburn
LINEBACKERS								
	50	Smith, Telvin	LB	6-3	223	24	2	Florida State
	51	Posluszny, Paul	LB	6-2	240	30	9	Penn State
	52	Reynolds, LaRoy	LB	6-1	240	24	3	Virginia
	53	Lotulelei, John	LB	5-11	235	23	3	Nevada-Las Vegas
	55	Skuta, Dan	LB	6-2	265	29	7	Grand Valley State
	57	Armbrister, Thurston	LB	6-3	235	22	R	Miami (Fla.)
DEFENSIVE BACKS								
	22	Colvin, Aaron	CB	6-0	194	23	2	Oklahoma
	23	Sample, James	S	6-2	215	22	R	Louisville
	25	Thompson, Peyton	CB	6-0	210	24	1	San Jose State
	26	Evans, Josh	S	6-0	210	24	3	Florida
	27	Gratz, Dwayne	CB	5-11	206	25	3	Connecticut
	31	House, Davon	CB	6-0	196	26	5	New Mexico State
	35 37	McCray, Demetrius	CB S	6-2 6-0	194 223	24 25	3 3	Appalachian State Florida International
	37	Cyprien, Johnathan Brown, Sergio	S	6-0 6-2	223	25 27	3	Notre Dame
	38 41	Marshall, Nick	CB	6-2 6-1	207	27	R	Auburn
		maranan, Muk	00	01	200	22	IX.	,

### HOW THE JAGUARS ARE BEING BUILT

	ROOKIE, VETERAN AND FIRST-YEAR FREE AGENTS (12)	UNRESTRICTED FREE AGENTS (14)	OTHER TEAM'S PRACTICE SQUAD (1)	WAIVERS (4)	COLLEGE DRAFT (22)
2006					TE Marcedes Lewis
2010					DE Tyson Alualu
2011		LB Paul Posluszny			
2012	DE Ryan Davis	QB Chad Henne			DE Andre Branch P Bryan Anger
2013	DT Abry Jones LS Carson Tinker LB LaRoy Reynolds	DT Sen'Derrick Marks DT Roy Miller III		TE Clay Harbor OT Sam Young LB John Lotulelei	OT Luke Joeckel S Johnathan Cyprien CB Dwayne Gratz RB Denard Robinson S Josh Evans CB Demetrius McCray
2014	WR Allen Hurns G Tyler Shatley CB Peyton Thompson	RB Toby Gerhart G Zane Beadles DE Chris Clemons	TE Nic Jacobs		QB Blake Bortles WR Allen Robinson WR Marqise Lee G Brandon Linder CB Aaron Colvin LB Chris Smith LB Telvin Smith C Luke Bowanko
2015	K Jason Myers LB Thurston Armbrister RB Corey Grant CB Nick Marshall WR Bryan Walters	S Sergio Brown CB Davon House DL Jared Odrick OT Jermey Parnell LB Dan Skuta TE Julius Thomas C Stefen Wisniewski		RB Bernard Pierce	RB T.J. Yeldon G A.J. Cann S James Sample DT Michael Bennett

### JAGUARS 2015 ROSTER MOVES (PAGE 1)

	UAL	"
DATE	PLAYER	TF
January 5	BENN, Arrelious, WR DIMKE, Derek, K	Si Si
January 5 January 5	DEERING, Jeremy, S	Si
January 7	IGBINOSUN, Ikponmwosa, DE	Si
January 27	REDFERN, Kasey, K	Si
February 2 February 2	JONES, Greg, FB JONES, Greg, FB	Si Re
February 17	WILLIAMS, Brennan, OT	Si
February 26	BLACKMON, Will, CB	Re
March 3 March 6	MYERS, Jason, K DAVIS, Ryan, DE	Si Re
March 8	ALUALU, Tyson, DE	Re
March 11	BROWN, Sergio, S	Si
March 11	HOUSE, Davon, CB	Si
March 11 March 11	ODRICK, Jared, DL PARNELL, Jermey, OT	Si Si
March 11	SKUTA, Dan, LB	Si
March 11	THOMAS, Julius, TE	Si
March 12 March 13	BRYANT, Red, DE WALTERS, Bryan, WR	Re Si
March 20	PIERCE, Bernard, RB	A\
March 31	EWING, Bradie, FB	W
April 18	WISNIEWSKI, Stefen, C	Si
April 28 April 28	JONES-DREW, Maruice, RB JONES-DREW, Maruice, RB	Si Re
April 30	FOWLER, Dante, DE	Dr
May 1	YELDON, T.J., RB	Dr
May 1 May 2	CANN, A.J., G SAMPLE, James, S	Dr Dr
May 2	GREENE, Rashad, WR	Di
May 2	BENNETT, Michael, DT	Dr
May 2	STERLING, Neal, WR	Dr
May 2 May 8	KOYACK, Ben, TE ARMBRISTER, Thurston, LB	Dı Aç
May 8	CRUME, Eric, DL	Ag
May 8	GRANT, Corey, RB	Ag
May 8	HAMLETT, Connor, TE	Aq
May 8 May 8	MARSHALL, Nick, DB REED, Chris, OL	Ag Ag
May 8	ROBINSON, Matt, LB	Ag
May 8	THOMAS, Toddy, LB	Aç
May 8	WATERS, Jake, QB	Ag
May 11 May 11	DEERING, Jeremy, S DIMKE, Derek, K	Re Re
May 11	JENSEN, Marcel, TE	Re
May 11	STREETER, Tommy, WR	Re
May 11 May 11	ASH, Richard, LB	Aç Aç
May 11 May 11	CAPI, Cap, DL CLOSS, Kasey, WR	Ag
May 11	COOPER, Desmond, DB	Ą
May 11	RUMMELLS, Jack, OL	Ag
May 12 May 13	FOWLER, Dante, DE STERLING, Neal, WR	Si Si
May 13	SAMPLE, James, S	Si
May 14	KOYACK, Ben, TE	Si
May 15	BENNETT, Michael, DT	Si
May 27 June 1	YELDON, T.J., RB WATERS, Jake, QB	Si Re
June 1	TUEL, Jeff, QB	A١
July 17	SANDERS, Ace, WR/PR	Re
July 24	JENKINS, Greg, WR	Si Pl
July 27 July 27	MARKS, Sen'Derrick, DT SAMPLE, James, S	PI
July 27	CAPI, Cap, DL	PI
July 29	JOHNSON, Storm, RB	PI
July 31 August 5	CLEMONS, Chris, DE JOHNSON, Storm, RB	PI PI
August 10	ROBINSON, Matt, LB	W
August 10	BEARD, Camaron, DE	Si
August 11	ROBINSON, Matt, LB	PI
August 17 August 17	SAMPLE, James, S CLEMONS, Chris, DE	PI PI
August 24	COPELAND, Damian, WR	Re
August 24	LORA, Erik, WR	Si
August 24	WILLIAMS, Brennan, OT	W
August 24 August 24	BENN, Arrelious, WR ALEXANDER, Mister, LB	Pl Si
August 24	CORBIN, Will, OL	Si
August 29	WELLS, Josh, OL	PI
August 29 August 29	FOWLER, Dante, DE JENKINS, Greg, WR	PI W
August 29 August 29	ALEXANDER, Mister, LB	w
August 29	BOOTH, Cody, OL	W
August 29	CAMPBELL, Tommie, CB	W
August 29 August 29	COOPER, Desmond, DB CRUME, Eric, DL	W
August 29 August 29	DOSS, Tandon, WR	W
August 29	FORTT, Khairi, LB	W
August 29	REDFERN, Kasey, K	W
August 29 August 29	RUMMELLS, Jack, OL TUEL, Jeff, QB	W
August 29 August 31	SCOBEE, Josh, K	Tr
September 1	DANIELS, Matt, S	W
September 5	BEARD, Camaron, DE	W
September 5 September 5	CAPI, Cap, DL CLOSS, Kasey, WR	W
September 5	CORBIN, Will, OL	W
September 5	HAMLETT, Connor, TE	W

TRANSACTION Signed reserve/future contract
Signed reserve/future contract
Signed reserve/future contract
Signed reserve/future contract Signed reserve/future contract
Signed to one-day contract
Retired
Signed reserve/future contract Released
Signed reserve/future contract
Re-signed to contract extension
Re-signed to contract extension
Signed contract Signed contract
Signed contract
Signed contract
Signed contract Signed contract
Released
Signed contract
Awarded off waivers (via Baltimore) Waived
Signed contract
Signed to one-day contract
Retired Drafted (1)
Drafted (2)
Drafted (3)
Drafted (4) Drafted (5)
Drafted (6)
Drafted (7a)
Drafted (7b)
Agreed to terms Agreed to terms
Agreed to terms
Agreed to terms
Agreed to terms
Agreed to terms Agreed to terms
Agreed to terms
Agreed to terms
Released Released
Released
Released
Agreed to terms Agreed to terms
Agreed to terms
Agreed to terms
Agreed to terms
Signed contract Signed contract
Signed contract
Signed contract
Signed contract Signed contract
Released
Awarded off waivers (via Buffalo)
Released Signed contract
Placed on Active/PUP list
Placed on Active/PUP list
Placed on Active/non-football injury list
Placed on Active/non-football illness list Placed on Active/non-football injury list
Placed on active roster
Waived/injured
Signed contract Placed on reserve/injured list
Placed on active roster
Placed on active roster
Released
Signed to active roster Waived/injured
Placed on injured reserve
Signed to active roster
Signed to active roster Placed on injured reserve
Placed on injured reserve
Waived/injured
Waived
Waived Waived
Waived
Waived
Waived Waived
Waived
Waived
Waived
Traded (Pittsburgh) Waived/injured
Waived
Waived
Waived Waived
Waived
w awcu

1		
	DATE	PLAYER
	September 5	IGBINOSUN, Ikponmwosa, DE
	September 5	JOHNSON, Storm, RB
	September 5	LORA, Erik, WR
	September 5	ASH, Richard, DE
	September 5	HARRIS, Jeremy, CB
	September 5	KOYACK, Ben, TE
	September 5	MORRIS, Stephen, QB
	September 5	REED, Chris, OL
	September 5	REYNOLDS, Rashaad, CB
	September 5	STERLING, Neal, WR
	September 5	THOMAS, Todd, LB
	September 5	THOMPSON, Peyton, CB
	September 5	WASHINGTON, Tony, WR
	September 5	GEORGE, Jeremiah, LB
	September 5	LOSTON, Craig, S
	September 5	PASZTOR, Austin, OL
	September 5	HOOD, Ziggy, DT
	September 6	ASH, Richard, DE
	September 6	KOYACK, Ben, TE
	September 6	LOSTON, Craig, S
	September 6	REED, Chris, OL
	September 6	STERLING, Neal, WR
	September 6	THOMAS, Todd, LB
	September 6	THOMPSON, Peyton, CB
	Septmeber 6	WASHINGTON, Tony, WR
	September 7	JOHNSON, Toby, DT
	September 8	LAWRENCE, Rashad, WR
	September 15	JOHNSON, Toby, DT
	September 15	MILLER, Patrick, OT
	September 19	WALTERS, Bryan, WR
	September 19	THOMPSON, Peyton, CB
	September 22	GREENE, Rashad, WR
	September 22	WALTERS, Bryan, WR
	September 22	MILLER, Patrick, OT
	Septmeber 22	TRIPP, Jordan, LB
	September 22	THOMPSON, Tyrus, OT

Waived
Waived
Placed on reserve/injured list
Signed to practice squad
Released from practice squad
Signed to practice squad
Waived
Placed on active roster
Placed on reserve/injured-designated to return
Signed
Released from practice squad
Signed to practice squad
Signed to practice squad

I

TRANSACTION Waived

### **JAGUARS UNOFFICIAL DEPTH CHART**

### <u>OFFENSE</u>

WR:	15 Allen Robinson	81 Bryan Walters			
TE:	[80 Julius Thomas]	86 Clay Harbor	85 Nic Jacobs		
LT:	76 Luke Joeckel	74 Sam Young			
LG:	68 Zane Beadles	<u>60 A.J. Cann</u>	70 Luke Bowanko		
C:	61 Stefen Wisniewski	69 Tyler Shatley	70 Luke Bowanko		
RG:	65 Brandon Linder	69 Tyler Shatley	70 Luke Bowanko		
RT:	78 Jermey Parnell	74 Sam Young			
TE:	89 Marcedes Lewis	85 Nic Jacobs			
WR:	88 Allen Hurns	11 Marqise Lee			
QB:	5 Blake Bortles	7 Chad Henne			
RB:	<u>24 T.J. Yeldon</u>	16 Denard Robinson	21 Toby Gerhart	30 Bernard Pierce	33 Corey Grant
			DEFENSE		
LEO:	[90 Andre Branch]	91 Chris Clemons	98 Chris Smith	59 Ryan Davis	
DT:	99 Sen'Derrick Marks	93 Tyson Alualu	<u>96 Michael Bennett</u>		
DT:	97 Roy Miller	95 Abry Jones	75 Jared Odrick		
DE:	75 Jared Odrick	93 Tyson Alualu			
WLB:	50 Telvin Smith	53 John Lotulelei	[52 LaRoy Reynolds]		
MLB:	51 Paul Posluszny	57 Thurston Armbrister			
OTTO:	55 Dan Skuta	57 Thurston Armbrister			
LCB:	31 Davon House	27 Dwayne Gratz	25 Peyton Thompson		
FS:	38 Sergio Brown	23 James Sample			
SS:	37 Johnathan Cyprien	26 Josh Evans			
RCB:	22 Aaron Colvin	35 Demetrius McCray	41 Nick Marshall		
		<u>S</u>	PECIAL TEAMS		
К:	2 Jason Myers				
P:	19 Bryan Anger				
LS:	46 Carson Tinker				

PH:19 Bryan AngerKR:33 Corey Grant16 Denard Robinson41 Nick MarshallPR:41 Nick Marshall81 Bryan Walters33 Corey Grant

_____ = ROOKIE // [ ] = INJURED

### LAST WEEK'S GAME BOOK REGULAR SEASON WEEK 2 VS. MIAMI

### **National Football League Game Summary**

NFL Copyright © 2015 by The National Football League. All rights reserved. This summary and play-by-play is for the express purpose of assisting media in their coverage of the game; any other use of this material is prohibited without the written permission of the National Football League.

	y, 9/20/20	15		٢	fiami Dolphins at at EverBank Fie			laguars			Sta	rt TIme: 4:05	PM EST
					Game Day	/ Weather							
Game Weath Played Open			nance of Rain					Temp: 87°	F (30.6° C)	) Humidi	ty: 5	5%, Wind: Ea:	st 5 mpl
					Offi	icials							
Rei	feree: Par	ry, John (	(132)		Umpire: Pellis	, Mark (131)		He	ead Linesma	an: Brac	iley,	Greg (98)	
	udge: Perl udge: Pag				Side Judge: Gaut Replay Official: McGr		))		Field Jud	ge: Wall	ker, i	Jabir (26)	
					Lin	eups							
		м	liami Dolphins					Jaci	ksonville J	aguars			
	Offense	e			Defense			Offense				Defense	
WR 8	5 G.Jennir	lgs	LE	91	C.Wake	WR	15	A.Robinson		LEO	91	C.Clemons	
LT 7	6 B.Albert		DT	93	N.Suh	TE	85	N.Jacobs		DT	93	T.Alualu	
LG 6	3 D.Thoma	as	DT	90	E.Mitchell	LT	74	S.Young		DT	97	R.Miller	
C 5	1 M.Pound	eγ	RE	50	O.Vernon	LG	68	Z.Beadles		DE	75	J.Odrick	
RG 7.	5 J.Dougia	IS	LB	55	K.Misi	С	61	S.Wisniewski		WLB	50	T.5mith	
RT 7	0 J.James		LB	52	K.Sheppard	RG	65	B.Linder		MLB	51	P.Posluszny	
TE 8	4 J.Camer	on	LB	53	J.Jenkins	RT	78	J.Parnell		LCB		D.House	
QB 1	7 R.Tanne	hill	CB	21	B.Grimes	TE	89	M.Lewis		FS	38	S.Brown	
RB 2	6 L.Miller		CB	24	Br.McCain	WR	88	A.Hurns		55	23	J.Sample	
WR 1	4 J.Landry	,	S	35	W.Aikens	QB	5	B.Bortles		RCB	22	A.Colvin	
WR 1	B R.Matthe	ews	S	20	R.Jones	RB	24	T.Yeldon		CB	35	D.McCray	
			Substitutions —			•			Substituti	ione			
27 R.Mosteri J.Kovacs, RB	t, CB 28 Bo 3 34 D.Willi	McCain, ams, LB	CB 30 Z.Bowman, 42 S.Paysinger, LB	, 5 3   46	ker, CB 22 J.Taylor, RB 1 M.Thomas, S 32 N.Hewitt, LB 49 Z.Vigil,	B.Anger, DB 41 N.Marsha	25 F il, LS	11 M.Lee, WR P.Thompson, S 5 46 C.Tinker, I	13 R.Green 26 J.Evans, B 52 L.Rey	ie, WR 10 , RB 30 E nolds, Ll	3.Pie B 53	rce, RB 33 C.G J.Lotuleiei, LB	rant, Cl 55
27 R.Mosteri J.Kovacs, RB LB 58 C.McC D.Shelby, TE	t, CB 28 Bc 3 34 D.Willi Cain, C/G 60 5 86 J.Ston	o.McCain, ams, LB 5 J.McCle eburner,	CB 30 Ż.Bowman 42 S.Paysinger, LB Indon, T 74 J.Fox, LS 92 J.Denney, D	, 5 3 46 DE 7 97 94	1 M.Thomas, S 32 N.Hewitt, LB 49 Z.Vigil, 8 T.Fede, DE 79 I C.Mosley, DT 97	B.Anger, DB 41 N.Marsha D.Skuta, LB	25 F il, L5 57 T inett	11 M.Lee, WR P.Thompson, S 5 46 C.Tinker, I Armbrister, DE t, DE 98 C.Smlt	13 R.Green 26 J.Evans, B 52 L.Rey 59 R.Davis h	ie, WR 10 , RB 30 E nolds, Ll s, TE 86	3.Pie B 53 C.Ha	rce, RB 33 C.G J.Lotuleiei, LB arbor, DT 95 A	rant, CE 55
27 R.Mosteri J.Kovacs, RB LB 58 C.McC D.Shelby, TE	t, CB 28 Bc 3 34 D.Willi Cain, C/G 60 5 86 J.Ston	o.McCain, ams, LB 5 J.McCle eburner,	CB 30 Z.Bowman, 42 S.Paysinger, LB Indon, T 74 J.Fox,	, 5 3 46 DE 7 97 94	1 M.Thomas, S 32 N.Hewitt, LB 49 Z.Vigil, 8 T.Fede, DE 79 I C.Mosley, DT 97	B.Anger, DB 41 N.Marsha D.Skuta, LB	25 F il, L5 57 T inett	11 M.Lee, WR P.Thompson, S 5 46 C.Tinker, I Armbrister, DB	13 R.Green 26 J.Evans, B 52 L.Rey 59 R.Davis h	ie, WR 10 , RB 30 E nolds, Ll s, TE 86	3.Pie B 53 C.Ha	rce, RB 33 C.G J.Lotuleiei, LB arbor, DT 95 A	rant, CE 55
27 R.Mosteri J.Kovacs, RB LB 58 C.McC D.Shelby, TE J.Phillips	t, CB 28 Bc 3 34 D.Willi ain, C/G 6 5 86 J.Ston	o.McCain, ams, LB 5 J.McCle eburner,	CB 30 Ż.Bowman 42 S.Paysinger, LB Indon, T 74 J.Fox, LS 92 J.Denney, D	, 5 3 46 DE 7 97 94	1 M.Thomas, S 32 N.Hewitt, LB 49 Z.Vigil, 8 T.Fede, DE 79 I C.Mosley, DT 97	B.Anger, DB 41 N.Marsha D.Skuta, LB DT 96 M.Ber	25 F il, L9 57 T inett	11 M.Lee, WR P.Thompson, S 5 46 C.Tinker, I Armbrister, DE t, DE 98 C.Smlt	13 R.Green 26 J.Evans, 18 52 L.Rey 59 R.Davis h Did Not P	e, WR 16 , RB 30 E molds, LI s, TE 86	3.Pier B 53 C.Ha	rce, RB 33 C.G J.Lotulelei, LB arbor, DT 95 A	rant, CE 55
27 R.Mosteri J.Kovacs, RB LB 58 C.McC D.Shelby, TE J.Phillips QB 8 M.Mooi	t, CB 28 Bc 3 34 D.Willi ain, C/G 6 5 86 J.Ston re	McCain, ams, LB 6 J.McCle eburner,	CB 30 Ż.Bowman, 42 S.Paysinger, LB endon, T 74 J.Fox, LS 92 J.Denney, D Did Not Play — Not Active —	, 5 3 146 DE 1 0T 94	1 M.Thomas, S 32 N.Hewitt, LB 49 Z.Vigil, 78 T.Fede, DE 79 I C.Mosley, DT 97	B.Anger, DB 41 N.Marsha D.Skuta, LB DT 96 M.Ber QB 7 C.Henr	25 F il, L9 57 T inett	11 M.Lee, WR 9. Thompson, S 5 46 C. Tinker, I 9. Armbrister, DE 9. DE 98 C. Smlt 6 60 A.Cann, G	13 R.Green 26 J.Evans, B 52 L.Rey 59 R.Davis h Did Not P 69 T.Shatle Not Acti	e, WR 10 , RB 30 E nolds, Ll s, TE 86 Play — y, C 70 I ye —	3.Plei B 53 C.Ha	rce, RB 33 C.G J.Lotuletei, LB arbor, DT 95 A wanko	rant, CB 55 .Jones,
27 R.Mosteri J.Kovacs, RB LB 58 C.McC D.Shelby, TE J.Phillips QB 8 M.Mooi	t, CB 28 Bc 3 34 D.Willi ain, C/G 66 5 86 J.Ston re re	D.McCain, ams, LB 6 J.McCle eburner,  T.Lippett	CB 30 Ż.Bowman, 42 S.Paysinger, LB mdon, T 74 J.Fox, LS 92 J.Denney, C Did Not Play — Not Active — , G/T 72 J.Linkenb	, 5 3 146 DE 1 0T 94	1 M.Thomas, S 32 N.Hewitt, LB 49 Z.Vigil, 8 T.Fede, DE 79 C.Mosley, DT 97 G 77 B.Turner, TE 80	B.Anger, DB 41 N.Marsha D.Skuta, LB DT 96 M.Ber QB 7 C.Henr RB 21 T.Ger J.Thomas, D	25 F ill, LS 57 T inett ne, G hart, E 90	11 M.Lee, WR P.Thompson, S 5 46 C.Tinker, J Armbrister, DE ;, DE 98 C.Smlt 60 A.Cann, G . CB 27 D.Gratz A.Branch, DT	13 R.Green 26 J.Evans, B 52 L.Rey 59 R.Davis h Did Not P 69 T.Shatle Not Acti 5, S 37 J.Cyj 99 S.Marks	e, WR 10, RB 30 E nolds, Ll s, TE 86 Play — ey, C 70 I ve — prien, OT	3.Plei B 53 C.Ha	rce, RB 33 C.G J.Lotuletei, LB arbor, DT 95 A wanko	rant, CE 55 .Jones,
27 R.Mosteri J.Kovacs, RB LB 58 C.McC D.Shelby, TE J.Phillips QB 8 M.Moo CB 29 W.Da D.Sims, WR	t, CB 28 Bc 3 34 D.Willi ain, C/G 66 5 86 J.Ston re re	D.McCain, ams, LB 6 J.McCle eburner,  T.Lippett	CB 30 Ż.Bowman, 42 S.Paysinger, LB sndon, T 4 J.Fox, LS 92 J.Denney, D <b>Did Not Play</b> — <b>Not Active</b> — , G/T 72 J.Linkenb A.Francis	, S 3 146 DE 7 0T 9 ach,	1 M.Thomas, S 32 N.Hewitt, LB 49 Z.Vigil, 8 T.Fede, DE 79 C.Mosley, DT 97 G 77 B.Turner, TE 80	B.Anger, DB 41 N.Marsha D.Skuta, LB DT 96 M.Ber QB 7 C.Henr RB 21 T.Ger J.Thomas, D ade () & miss	25 F ill, LS 57 T inett ne, G hart, E 90	11 M.Lee, WR P.Thompson, S 5 46 C.Tinker, J Armbrister, DE ;, DE 98 C.Smlt 60 A.Cann, G . CB 27 D.Gratz A.Branch, DT	13 R.Green 26 J.Evans, B 52 L.Rey 59 R.Davis h Did Not P 69 T.Shatle Not Acti 5 37 J.Cyj 99 S.Marks	e, WR 11, , RB 30 E nolds, Lt s, TE 86 Play — y, C 70 I ve — prien, O7	3.Ple B 53 C.Ha L.Bov	rce, RB 33 C.G J.Lotuletei, LB arbor, DT 95 A wanko	rant, CE 55 .Jones,
27 R.Mosteri J.Kovacs, RB LB 58 C.McC D.Shelby, TE J.Phillips QB 8 M.Mool	t, CB 28 Bc 3 34 D.Willi ain, C/G 66 5 86 J.Ston re re	D.McCain, ams, LB 6 J.McCle eburner,  T.Lippett	CB 30 Ż.Bowman, 42 S.Paysinger, LB mdon, T 74 J.Fox, LS 92 J.Denney, C Did Not Play — Not Active — , G/T 72 J.Linkenb	, S 3 146 DE 7 0T 9 ach,	1 M.Thomas, S 32 N.Hewitt, LB 49 Z.Vigil, 8 T.Fede, DE 79 C.Mosley, DT 97 G 77 B.Turner, TE 80	B.Anger, DB 41 N.Marsha D.Skuta, LB DT 96 M.Ber QB 7 C.Henr RB 21 T.Ger J.Thomas, D ade () & miss J.Myers	25 F ill, LS 57 T inett ne, G hart, E 90	11 M.Lee, WR P.Thompson, S 5 46 C.Tinker, L C.Armbrister, DE 5 0E 98 C.Smlt 6 60 A.Cann, G 6 0A.Cann, G CB 27 D.Gratz 0 A.Branch, DT	13 R.Green 26 J.Evans, B 52 L.Rey 59 R.Davis h Did Not P 69 T.Shatle Not Acti 99 S.Marks (2	e, WR 14 , RB 30 E nolds, LL 5, TE 86 Play y, C 70 I ve prien, O7	3.Ple B 53 C.Ha L.Bov	rce, RB 33 C.G J.Lotuleiei, LB arbor, DT 95 A wanko L.Joeckel, TE I	rant, CE 55 Jones, Jones
27 R.Mosteri J.Kovacs, RB LB 58 C.McC D.Shelby, TE J.Phillips QB 8 M.Moo CB 29 W.Da D.Sims, WR A.Franks	r, CB 28 Bc 3 34 D.Willi ain, C/G 86 J.Ston re vls, CB 36 83 M.Haze	D.McCain, ams, LB 6 J.McCle eburner, T.Lippett 4, DT 96	CB 30 Ż.Bowman, 42 S.Paysinger, LB sndon, T 74 J.Fox, LS 92 J.Denney, D Did Not Play — Not Active — , G/T 72 J.Linkenb A.Francis (48) (41	, S 3 146 DE 7 0T 9 ach,	1 M.Thomas, S 32 N.Hewitt, LB 49 Z.Vigil, 8 T.Fede, DE 79 C.Mosley, DT 97 G 77 B.Turner, TE 80	B.Anger, DB 41 N.Marsha D.Skuta, LB DT 96 M.Ber QB 7 C.Henr RB 21 T.Ger J.Thomas, D ade () & miss J.Myers 1	25 F ill, LS 57 T inett ne, G hart, E 90	11 M.Lee, WR P.Thompson, S 5 46 C.Tinker, L Armbrister, DE 5 DE 98 C.Smlt 6 60 A.Cann, G 6 CB 27 D.Gratz 0 A.Branch, DT	13 R. Green 26 J. Evans, B 52 L. Rey 59 R. Davis h Did Not P 69 T. Shatle Not Acti 5, 5 37 J. Cyr 99 S. Marks (2 3	e, WR 14 , RB 30 E nolds, LL s, TE 86 Play y, C 70 I ve prien, O7 7) (58) ( 4	3.Ple B 53 C.Ha L.Bov	rce, RB 33 C.G J.Lotulelei, LB arbor, DT 95 A wanko L.Joeckel, TE I	rant, CE 55 Jones, 30 Total
27 R.Mosteri J.Kovacs, RB LB 58 C.McC D.Shelby, TE J.Phillips QB 8 M.Mooi CB 29 W.Day D.Sims, WR A.Franks VISITOR:	t, CB 28 Bc 3 34 D.Willi ain, C/G 66 2 86 J.Ston re vls, CB 36 83 M.Haze	o.McCain, ams, LB 6 6 J.McCle eburner, T.Lippett 4, DT 96	CB 30 Ż.Bowman, 42 S.Paysinger, LB sndon, T 74 J.Fox, LS 92 J.Denney, D Did Not Play — Not Active — , G/T 72 J.Linkenb A.Francis (48) (41	, S 3 146 DE 7 0T 9 ach,	1 M.Thomas, S 32 N.Hewitt, LB 49 Z.Vigil, 8 T.Fede, DE 79 C.Mosley, DT 97 G 77 B.Turner, TE 80	B.Anger, DB 41 N.Marsha D.Skuta, LB DT 96 M.Ber QB 7 C.Henr RB 21 T.Ger J.Thomas, D ade () & miss J.Myers	25 F ill, LS 57 T inett ne, G hart, E 90	11 M.Lee, WR P.Thompson, S 5 46 C.Tinker, I Armbrister, DE ;, DE 98 C.Smlt 60 A.Cann, G CB 27 D.Gratz A.Branch, DT 2 10	13 R. Green 26 J. Evans, B 52 L. Rey 59 R. Davis h Did Not P 69 T. Shatle Not Acti 5, 5 37 J. Cyj 99 S. Marks (2 3 7	e, WR 11, RB 30 E nolds, LE s, TE 86 Play y, C 70 I ve prien, O7 7) (58) ( 4 0	3.Ple B 53 C.Ha L.Bov	rce, RB 33 C.G J.Lotuleiei, LB arbor, DT 95 A wanko L.Joeckel, TE I	rant, CE 55 Jones, Jones
27 R.Mosteri J.Kovacs, RB LB 58 C.McC D.Shelby, TE J.Phillips QB 8 M.Moo CB 29 W.Da D.Sims, WR A.Franks	t, CB 28 Bc 3 34 D.Willi ain, C/G 66 2 86 J.Ston re vls, CB 36 83 M.Haze	D.McCain, ams, LB 6 J.McCle eburner, T.Lippett 4, DT 96	CB 30 Ż.Bowman, 42 S.Paysinger, LB sndon, T 74 J.Fox, LS 92 J.Denney, D Did Not Play — Not Active — , G/T 72 J.Linkenb A.Francis (48) (41	, S 3 146 DE 7 0T 9 ach,	1 M.Thomas, S 32 N.Hewitt, LB 49 Z.Vigil, 8 T.Fede, DE 79 C.Mosley, DT 97 G 77 B.Turner, TE 80	B.Anger, DB 41 N.Marsha D.Skuta, LB DT 96 M.Ber QB 7 C.Henr RB 21 T.Ger J.Thomas, D ade () & miss J.Myers 1 3 10	25 F ill, LS 57 T inett ne, G hart, E 90	11 M.Lee, WR P.Thompson, S 5 46 C.Tinker, L Armbrister, DE 5 DE 98 C.Smlt 6 60 A.Cann, G 6 CB 27 D.Gratz 0 A.Branch, DT	13 R. Green 26 J. Evans, B 52 L. Rey 59 R. Davis h Did Not P 69 T. Shatle Not Acti 5, 5 37 J. Cyr 99 S. Marks (2 3	e, WR 14 , RB 30 E nolds, LL s, TE 86 Play y, C 70 I ve prien, O7 7) (58) ( 4	3.Ple B 53 C.Ha L.Bov	rce, RB 33 C.G J.Lotuletei, LB arbor, DT 95 A wanko L.Joeckel, TE I OT 0	rant, CE 55 Jones, 30 Total 20
27 R.Mosteri J.Kovacs, RB LB 58 C.McC D.Shelby, TE J.Phillips QB & M.Mooi CB 29 W.Da CB 29 W.Da CB 29 W.Da CB 29 W.Da K.Franks VISITOR: HOME:	t, CB 28 Bc 3 34 D.Willi ain, C/G 66 2 86 J.Ston re vls, CB 36 83 M.Haze	<ul> <li>McCain, ams, LB 6</li> <li>J.McClee</li> <li>eburner,</li> <li>T.Lippett</li> <li>, DT 96</li> <li>mi Dolph</li> <li>ksonville</li> </ul>	CB 30 Ż.Bowman, 42 S.Paysinger, LB sndon, T 74 J.Fox, LS 92 J.Denney, D Did Not Play — Not Active — , G/T 72 J.Linkenb A.Francis (48) (41 stns Jaguars	, S 3 i 46 DE 1 DT 94 ach,	1 M.Thomas, S 32 N.Hewitt, LB 49 Z.Vigil, 8 T.Fede, DE 79 C.Mosley, DT 97 G 77 B.Turner, TE 80 Field Goals (ma	B.Anger, DB 41 N.Marsha D.Skuta, LB DT 96 M.Ber QB 7 C.Henr RB 21 T.Ger J.Thomas, D ade () & miss J.Myers 1 3 10 mg Plays	25 F ill, LS 57 T inett ne, G hart, E 90	11 M.Lee, WR P.Thompson, S 5 46 C.Tinker, I Armbrister, DE ;, DE 98 C.Smlt 60 A.Cann, G CB 27 D.Gratz A.Branch, DT 2 10	13 R. Green 26 J. Evans, B 52 L. Rey 59 R. Davis h Did Not P 69 T. Shatle Not Acti 5, 5 37 J. Cyj 99 S. Marks (2 3 7	e, WR 11, RB 30 E nolds, LE s, TE 86 Play y, C 70 I ve prien, O7 7) (58) ( 4 0	3.Ple B 53 C.Ha L.Bov	rce, RB 33 C.G J.Lotuletei, LB arbor, DT 95 A wanko L.Joeckel, TE I OT 0	rant, CE 55 Jones, 30 Total 20 23
27 R.Mosteri J.Kovacs, RB B 58 C.McC D.Shelby, TE J.Phillips QB 8 M.Mooi CB 29 W.Dav CB 29 W.Dav CS 20 W.S 20 W.S	t, CB 28 Bc 3 34 D.Willi ain, C/G 66 5 86 J.Ston re vls, CB 36 83 M.Haze Mia Jac	).McCain, ams, LB 6 6 J.McCle eburner, T.Lippett, ł, DT 96 mi Dolph ksonville <b>Time</b>	CB 30 Ż.Bowman, 42 S.Paysinger, LB rndon, T 74 J.Fox, LS 92 J.Denney, D Did Not Play — Not Active — , G/T 72 J.Linkenb A.Francis (48) (41 tins Jaguars Play Description	, 5 3 146 DE 7 27 9 ach, ) 42	1 M.Thomas, S 32 N.Hewitt, LB 49 Z.Vigil, 8 T.Fede, DE 79 C.Mosley, DT 97 G 77 B.Turner, TE 80 Field Goals (ma WLScorid	B.Anger, DB 41 N.Marsha D.Skuta, LB DT 96 M.Ber QB 7 C.Henr RB 21 T.Ger J.Thomas, D ade () & miss J.Myers 1 3 10 mg Plays	25 F il, LS 57 T inett ne, G hart, E 90 ed) -	11 M.Lee, WR P.Thompson, S 5 46 C.Tinker, I Armbrister, DE , DE 98 C.Smlt 6 60 A.Cann, G 6 60 A.Cann, G CB 27 D.Gratz 1 A.Branch, DT 2 10 10	13 R. Green 26 J. Evans, B 52 L. Rey 59 R. Davis h Did Not P 69 T. Shatle Not Acti 5, 5 37 J. Cyj 99 S. Marks (2 3 7	e, WR 11, RB 30 E nolds, LE s, TE 86 Play y, C 70 I ve prien, O7 7) (58) ( 4 0	3.Ple B 53 C.Ha L.Bov	rce, RB 33 C.G J.Lotulelei, LB arbor, DT 95 A wanko L.Joeckel, TE I OT 0 0	rant, CE 55 Jones, 30 Total 20 23
27 R.Mosteri J.Kovacs, RB B 58 C.McC D.Shelby, TE J.Phillips QB 8 M.Mooi CB 29 W.Day D.Sims, WR A.Franks VISITOR: HOME: eam aguars	t, CB 28 Bc 3 34 D.Willi ain, C/G 46 5 86 J.Ston re vls, CB 36 5 83 M.Haze Mia Jac	p.McCain, ams, LB 6 6 J.McClee eburner, T.Lippett 8, DT 96 mi Dolph ksonville <b>Time</b> 9:21	CB 30 Ż.Bowman, 42 S.Paysinger, LB rndon, T 74 J.Fox, LS 92 J.Denney, D Did Not Play — Not Active — , G/T 72 J.Linkenb A.Francis (48) (41 tins Jaguars Play Description	, 5 3 46 DE 7 0T 9 ach, ) 42 n (E: pass	1 M.Thomas, S 32 N.Hewitt, LB 49 Z.Vigil, 8 T.Fede, DE 79 C.Mosley, DT 97 G 77 B.Turner, TE 80 Field Goals (ma WL Scorie ktra Point) (Drive Info from B.Borties (J.Myers	B.Anger, DB 41 N.Marsha D.Skuta, LB DT 96 M.Ber QB 7 C.Henr RB 21 T.Ger J.Thomas, D ade () & miss J.Myers 1 3 10 mg Plays	25 F il, LS 57 T inett ne, G hart, E 90 ed) -	11 M.Lee, WR P.Thompson, S 5 46 C.Tinker, I Armbrister, DE , DE 98 C.Smlt 6 60 A.Cann, G 6 60 A.Cann, G CB 27 D.Gratz 1 A.Branch, DT 2 10 10	13 R. Green 26 J. Evans, B 52 L. Rey 59 R. Davis h Did Not P 69 T. Shatle Not Acti 5, 5 37 J. Cyj 99 S. Marks (2 3 7	e, WR 11, RB 30 E nolds, LE s, TE 86 Play y, C 70 I ve prien, O7 7) (58) ( 4 0	3.Ple B 53 C.Ha L.Bov	rce, RB 33 C.G J.Lotulelei, LB arbor, DT 95 A wanko L.Joeckel, TE I OT 0 0 Visitor	rant, CI 55 Jones, 30 Total 20 23 Hom
27 R.Mosteri J.Kovacs, RB LB 58 C.McC D.Shelby, TE J.Phillips QB 8 M.Mooi CB 29 W.Day D.Sims, WR A.Franks VISITOR: HOME: CB 29 W.Day D.Sims, WR CB 29 W.Day D.Sims, WR	t, CB 28 Bc 3 34 D.Willi ain, C/G 36 5 86 J.Ston re vls, CB 36 5 83 M.Haze Mia Jac Qtr 1	n.McCain, ams, LB 6 6 J.McClee eburner, T.Lippett 4, DT 96 mi Dolph ksonville 9:21 7:16	CB 30 Ż.Bowman, 42 S.Paysinger, LB ridon, T 74 J.Fox, LS 92 J.Denney, D Did Not Play — Not Active — , G/T 72 J.Linkenb A.Francis (48) (41 tins Jaguars Play Description A.Robinson 3 yd.	, S 3 (46 DE ; )T 94 ach, ) 42 ) 42	1 M.Thomas, S 32 N.Hewitt, LB 49 Z.Vigil, 8 T.Fede, DE 79 C.Mosley, DT 97 G 77 B.Turner, TE 80 Field Goals (ma WL Scorid Ktra Point) (Drive Info from B.Bortles (J.Myers Goal (5-50, 2:05)	B.Anger, DB 41 N.Marsha D.Skuta, LB DT 96 M.Ber QB 7 C.Henr RB 21 T.Ger J.Thomas, D ade () & miss J.Myers 1 3 10 mg Plays	25 F il, LS 57 T inett ne, G hart, E 90 ed) -	11 M.Lee, WR P.Thompson, S 5 46 C.Tinker, I Armbrister, DE , DE 98 C.Smlt 6 60 A.Cann, G 6 60 A.Cann, G CB 27 D.Gratz 1 A.Branch, DT 2 10 10	13 R. Green 26 J. Evans, B 52 L. Rey 59 R. Davis h Did Not P 69 T. Shatle Not Acti 5, 5 37 J. Cyj 99 S. Marks (2 3 7	e, WR 11, RB 30 E nolds, LE s, TE 86 Play y, C 70 I ve prien, O7 7) (58) ( 4 0	3.Ple B 53 C.Ha L.Bov	rce, RB 33 C.G J.Lotulelei, LB arbor, DT 95 A wanko L.Joeckel, TE I OT 0 0 Visitor 0	rant, Cl 55 Jones, 30 Total 20 23 Hom
27 R.Mosteri J.Kovacs, RB B 58 C.McC D.Shelby, TE J.Phillips QB 8 M.Moon CB 29 W.Dav CB 29 W.Dav D.Sims, WR A.Franks VISITOR: HOME: Team aguars tolphins aguars	t, CB 28 Bc 3 34 D.Willi ain, C/G 66 5 86 J.Ston re vis, CB 36 1 83 M.Haze Mia Jac Qtr 1 1	n.McCain, ams, LB 6 6 J.McClee eburner, T.Lippett 4, DT 96 mi Dolph ksonville 9:21 7:16 3:20	CB 30 Ż.Bowman, 42 S.Paysinger, LB mdon, T 74 J.Fox, LS 92 J.Denney, C Did Not Play — Not Active — , G/T 72 J.Linkenb A.Francis (48) (41 tins Jaguars Play Description A.Robinson 3 yd. A.Franks 48 yd. F J.Myers 27 yd. Fie	, S 3 (46 DE ; )T 94 ach, ) 42 h (E: pass ield G	1 M.Thomas, S 32 N.Hewitt, LB 49 Z.Vigil, 8 T.Fede, DE 79 C.Mosley, DT 97 G 77 B.Turner, TE 80 Field Goals (ma WL Scorid Ktra Point) (Drive Info from B.Bortles (J.Myers Goal (5-50, 2:05)	B.Anger, DB 41 N.Marsha D.Skuta, LB DT 96 M.Ber QB 7 C.Henr RB 21 T.Ger J.Thomas, D ade () & miss J.Myers 1 3 10 mg Plays	25 F il, LS 57 T inett ne, G hart, E 90 ed) -	11 M.Lee, WR P.Thompson, S 5 46 C.Tinker, I Armbrister, DE , DE 98 C.Smlt 6 60 A.Cann, G 6 60 A.Cann, G CB 27 D.Gratz 1 A.Branch, DT 2 10 10	13 R. Green 26 J. Evans, B 52 L. Rey 59 R. Davis h Did Not P 69 T. Shatle Not Acti 5, 5 37 J. Cyj 99 S. Marks (2 3 7	e, WR 11, RB 30 E nolds, LE s, TE 86 Play y, C 70 I ve prien, O7 7) (58) ( 4 0	3.Ple B 53 C.Ha L.Bov	rce, RB 33 C.G J.Lotuletei, LB arbor, DT 95 A wanko L.Joeckel, TE I 0 0 Visitor 0 3	rant, C 55 Jones, 30 Total 20 23 Hom
27 R.Mosteri J.Kovacs, RB LB 58 C.McC D.Shelby, TE J.Phillips QB 8 M.Mooi CB 29 W.Day D.Sims, WR A.Franks VISITOR:	t, CB 28 Bc 3 34 D.Willi ain, C/G 66 5 86 J.Ston re vls, CB 36 83 M.Haze Mla Jac Qtr 1 1 1	n.McCain, ams, LB 6 6 J.McClee eburner, T.Lippett 4, DT 96 mi Dolph ksonville 9;211 7:16 3:20 10:08	CB 30 Ż.Bowman, 42 S.Paysinger, LB endon, T 74 J.Fox, LS 92 J.Denney, C Did Not Play — , G/T 72 J.Linkenb A.Francis (48) (41 ens Jaguars Play Description A.Robinson 3 yd. A.Franks 48 yd. F J.Myers 27 yd. Fie A.Franks 41 yd. F	, S 3 (46 DE 7 ) T 94 ach, ) 42 pass ield ( ield G ield (	1 M.Thomas, S 32 N.Hewitt, LB 49 Z.Vigil, 8 T.Fede, DE 79 C.Mosley, DT 97 G 77 B.Turner, TE 80 Field Goals (ma VL Scorie Ktra Point) (Drive Info from B.Bortles (J.Myers Goal (5-50, 2:05) oal (8-71, 3:56)	B.Anger, DB 41 N.Marsha D.Skuta, LB DT 96 M.Ber QB 7 C.Henr RB 21 T.Ger J.Thomas, D ade () & miss J.Myers 1 3 10 mg Plays ) kick) (10-82, 5	25 F iil, LS 57 T inett he, G hart, E 90 ed)	11 M.Lee, WR P.Thompson, S 5 46 C.Tinker, I Armbrister, DE ; DE 98 C.Smit 6 60 A.Cann, G CB 27 D.Gratz 0 A.Branch, DT 2 10 10	13 R. Green 26 J. Evans, B 52 L. Rey 59 R. Davis h Did Not P 69 T. Shatle Not Acti 5, 5 37 J. Cyj 99 S. Marks (2 3 7	e, WR 11, RB 30 E nolds, LE s, TE 86 Play y, C 70 I ve prien, O7 7) (58) ( 4 0	3.Ple B 53 C.Ha L.Bov	rce, RB 33 C.G J.Lotuletei, LB arbor, DT 95 A wanko L.Joeckel, TE I 0 0 Visitor 0 3 3	rant, Cl 55 Jones, 30 Total 20 23 Hom 1 1
27 R.Mosteri J.Kovacs, RB LB 58 C.K.RC D.Shelby, TE J.Phillips QB 8 M.Moou CB 29 W.Dav D.Sims, WR A.Franks VISITOR: HOME: 'eam aguars bolphins aguars bolphins	re (CB 28 Bc 3 34 D.Willi ain, C/G 66 86 J.Ston re vis, CB 36 83 M.Haze Mia Jac Qtr 1 1 1 2	n.McCain, ams, LB 6 J.McCle eburner, T.Lippettt ł, DT 96 mi Dolph ksonville 9:21 7:16 3:20 10:08 5:03	CB 30 Ż.Bowman, 42 S.Paysinger, LB mdon, T 74 J.Fox, LS 92 J.Denney, C Did Not Play — , G/T 72 J.Linkenb A.Francis (48) (41 kins Jaguars Play Description A.Franks 48 yd. F J.Myers 27 yd. Fil A.Franks 41 yd. F A.Robinson 46 yd	, S 3 (46 DE 7 ) T 94 ach, ) 42 pass ield ( ield G ield ( , pass	1 M.Thomas, S 32 N.Hewitt, LB 49 Z.Vigil, 8 T.Fede, DE 79 C.Mosley, DT 97 G 77 B.Turner, TE 80 Field Goals (ma ////////////////////////////////////	B.Anger, DB 41 N.Marsha D.Skuta, LB DT 96 M.Ber QB 7 C.Henr RB 21 T.Ger J.Thomas, D ade () & miss J.Myers 1 3 10 ng Plays ) kick) (10-82, 5 s kick) (9-91, 5	25 F il, LS 57 T inett ne, G ee, G ed) - :39) :05)	11 M.Lee, WR P.Thompson, S 5 46 C.Tinker, I Armbrister, DE ; DE 98 C.Smit 6 60 A.Cann, G 0 A.Branch, DT 2 10 10	13 R. Green 26 J. Evans, B 52 L. Rey 59 R. Davis h Did Not P 69 T. Shatle Not Acti 5, 5 37 J. Cyj 99 S. Marks (2 3 7	e, WR 11, RB 30 E nolds, LE s, TE 86 Play y, C 70 I ve prien, O7 7) (58) ( 4 0	3.Ple B 53 C.Ha L.Bov	rce, RB 33 C.G J.Lotuletei, LB arbor, DT 95 A wanko L.Joeckel, TE I 0 0 Visitor 0 3 3 6	rant, CI 55 Jones, 30 Total 20 23 Hom 1 1 1
27 R.Mosteri J.Kovacs, RB LB 58 C.Novacs, RB LB 58 C.Novacs, RB LB 58 C.Novacs, RB LB 58 C.Novacs, RB D.Shelby, TE J.Phillips QB 8 M.Moou CB 29 W.Dav CB 20 W.Dav	t, CB 28 Bc 3 34 D.Willi ain, C/G 66 5 86 J.Ston re vis, CB 36 83 M.Haze Mia Jac Qtr 1 1 1 1 2 2	D.McCain, ams, LB 6 6 J.McCle eburner, T.Lippett 4, DT 96 mi Dolph ksonville 9:21 7:16 3:20 10:08 5:03 1:48	CB 30 Ż.Bowman, 42 S.Paysinger, LB mdon, T 74 J.Fox, LS 92 J.Denney, C Did Not Play — , G/T 72 J.Linkenb A.Francis (48) (41 kins Jaguars Play Description A.Franks 48 yd. F J.Myers 27 yd. Fil A.Franks 41 yd. F A.Robinson 46 yd	, S 3 (46 DE ; PT 94 ach, ) 42 ) 42 ) 42 ) 42 ) 42 ) 42 ) 42 ) 42	1 M.Thomas, S 32 N.Hewitt, LB 49 Z.Vigil, 8 T.Fede, DE 79 C.Mosley, DT 97 G 77 B.Turner, TE 80 Field Goals (ma WL Scorin Ktra Point) (Drive Info from B.Bortles (J.Myers Goal (5-50, 2:05) Goal (8-71, 3:56) Goal (10-56, 4:36) is from B.Bortles (J.Myer: 5 from R.Tannehill (A.Fra	B.Anger, DB 41 N.Marsha D.Skuta, LB DT 96 M.Ber QB 7 C.Henr RB 21 T.Ger J.Thomas, D ade () & miss J.Myers 1 3 10 ng Plays ) kick) (10-82, 5 s kick) (9-91, 5	25 F il, LS 57 T inett ne, G ee, G ed) - :39) :05)	11 M.Lee, WR P.Thompson, S 5 46 C.Tinker, I Armbrister, DE ; DE 98 C.Smit 6 60 A.Cann, G 0 A.Branch, DT 2 10 10	13 R. Green 26 J. Evans, B 52 L. Rey 59 R. Davis h Did Not P 69 T. Shatle Not Acti 5, 5 37 J. Cyj 99 S. Marks (2 3 7	e, WR 11, RB 30 E nolds, LE s, TE 86 Play y, C 70 I ve prien, O7 7) (58) ( 4 0	3.Ple B 53 C.Ha L.Bov	rce, RB 33 C.G J.Lotuletei, LB arbor, DT 95 A wanko L.Joeckel, TE F 0 0 Visitor 0 3 3 6 6	rant, Cl 55 Jones, 30 Total 20 23 Hom 1 1 1 1
27 R.Mosteri J.Kovacs, RB LB 58 C.Novacs, RB LB 58 C.Novacs, RB LB 58 C.Novacs, RB LB 58 C.Novacs, RB D.Shelby, TE J.Phillips QB 8 M.Moou CB 29 W.Dav CB 20 W.Dav	t, CB 28 Bc 3 34 D.Willi ain, C/G 4 5 86 J.Ston re vls, CB 36 1 83 M.Haze Mia Jac Qtr 1 1 1 1 2 2 2 2	D.McCain, ams, LB 6 6 J.McCle eburner, T.Lippett, ł, DT 96 mi Dolph ksonville 9:21 7:16 3:20 10:08 5:03 1:48 0:00	CB 30 Ż.Bowman, 42 S.Paysinger, LB ridon, T 74 J.Fox, LS 92 J.Denney, D Did Not Play — Not Active — , G/T 72 J.Linkenb A.Francis (48) (41 dins Jaguars Play Description A.Robinson 3 yd. A.Franks 48 yd. F J.Myers 27 yd. Fle A.Franks 41 yd. F A.Robinson 46 yd D.Williams 10 yd. J.Myers 5B yd. Fle	, S 3 (46 DE ; PT 94 ach, ) 42 pass ield G ield G ield G ield G ield G	1 M.Thomas, S 32 N.Hewitt, LB 49 Z.Vigil, 8 T.Fede, DE 79 C.Mosley, DT 97 G 77 B.Turner, TE 80 Field Goals (ma WL Scorin Ktra Point) (Drive Info from B.Bortles (J.Myers Goal (5-50, 2:05) Goal (8-71, 3:56) Goal (10-56, 4:36) is from B.Bortles (J.Myer: 5 from R.Tannehill (A.Fra	B.Anger, DB 41 N.Marsha D.Skuta, LB DT 96 M.Ber QB 7 C.Henr RB 21 T.Ger J.Thomas, D ade () & miss J.Myers 1 3 10 mg Plays ) kick) (10-82, 5 s kick) (9-91, 5 nks kick) (7-82	25 F [ ii], L5 57 T innett innett hart, E 90 ed) - :39) :05) , 3:1	11 M.Lee, WR P.Thompson, S 5 46 C.Tinker, I Armbrister, DE ;, DE 98 C.Smit 6 60 A.Cann, G CB 27 D.Gratz 0 A.Branch, DT 2 10 10	13 R. Green 26 J. Evans, B 52 L. Rey 59 R. Davis h Did Not P 69 T. Shatle Not Acti 5, 5 37 J. Cyj 99 S. Marks (2 3 7	e, WR 11, RB 30 E nolds, LE s, TE 86 Play y, C 70 I ve prien, O7 7) (58) ( 4 0	3.Ple B 53 C.Ha L.Bov	rce, RB 33 C.G J.Lotulelei, LB arbor, DT 95 A wanko L.Joeckel, TE I OT 0 0 Visitor 0 3 3 6 6 6 13	rant, CE 55 Jones, 30 Total 20 23 Home

### **Final Individual Statistics**

	Mi	ami D	olphi	ns							Jack	sonvi	lle Ja	guars			
RUSHING			ATT	YDS	AVG	LG	i TD	RUSH	ING				ΑΤΤ	YDS	AVG	LG	TD
R.Tannehill			3	17	5.7	9	) 0	T.Yeld	lon				25	70	2.8	12	C
L.Miller			10	14	1.4	e	5 0	B.Bort	les				2	27	13.5	28	C
J.Landry			1	6	6.0	e	5 0	M.Lee					1	12	12.0	12	C
D.Williams			2	5	2.5	3	3 0	D.Rob	inson				1	9	9.0	9	C
								B.Pier	се				3	4	1.3	3	C
								C.Grai	nt				1	1	1.0	1	C
Total			16	42	2.6	9	0	Total					33	123	3.7	28	0
PASSING	ΑΤΤ	СМР	YDS	SK/YD	TD L	G IN	RT	PASS	ING		ΑΤΤ	СМР	YDS	SK/YD	TD I	.G IN	RT
R.Tannehill	44	30	359	2/15	2 4	18 0	108.0	B.Bort	les		33	18	273	0/0	2	52 0	102.2
Total	44	30	359	2/15	2 4	18 0	108.0	Total			33	18	273	0/0	2	52 0	102.2
PASS RECEIVING		TAR	REC	YDS	AVG	LG	i TD	PASS	RECE	IVING		TAR	REC	YDS	AVG	LG	TD
J.Landry		10	8	110	13.8	36	5 0	A.Rob	inson			12	6	155	25.8	52	2
R.Matthews		7	6	115	19.2	48		A.Huri				4	4	68	17.0	24	0
L.Miller		6	5	28	5.6	12		T.Yeid				4	3	13	4.3	11	0
J.Cameron		4	3	62	20.7	26		M.Lee				4	2	27	13.5	18	0
D.Williams		4	3	15	5.0	10		R.Gree				4	2	-/	3.5	7	0
J.Stoneburner		2	2	18	9.0	13	-	T.Alua				1	1	3	3.0	. 3	0
K.5tills		4	2	8	4.0	8		M.Lew				4	0	0	0.0	0	0
D.Parker		1	1	3	3.0	3	-	PLECE	13			т	Ŭ	Ŭ	0.0	v	Ŭ
		5	0	0	0.0	- (											
G.Jennings Total		- 5 43	30	359	12.0	48		Total				33	18	273	15.2	52	2
		45	-									33					
INTERCEPTIONS			NO	YDS	AVG	LG			RCEP	TIONS			NO	YDS	AVG	LG	DT
Total			0	0	0	0	0	Total					0	0	0	0	0
PUNTING	NO	YDS	AVG	NET	ТВ	IN20		PUNT			NO	YDS	AVG		ТВ	IN20	LG
M.Darr	6	289	48.2	39.5	1	0		B.Ang	er		7	317	45.3		1	1	56
Total	6	289	48.2	39.5	1	0	54	Total			7	317	45.3	38.9	1	1	56
PUNT RETURNS		NO	YDS	AVG	FC	LG		PUNT		JRNS		NO	YDS	AVG	FC	LĢ	TD
J.Landry		3	25	8.3	1	19	0	R.Gree	ene			2	30	15.0	2	24	C
[DOWNED]		1	0	0.0	0	0	) 0	N.Mar	shall			1	2	2.0	0	2	C
[OUT OF BOUNDS]		1	0	0.0	0	0	0	[ΤΟυ(	CHBAC	K]		1	0	0.0	0	0	0
[TOUCHBACK]		1	0	0.0	0	0	0										
Total		3	25	8.3	1	19	0	Total				3	32	10.7	2	24	C
KICKOFF RETURNS		NO	YDS	AVG	FC	LG	TD	КІСК	OFF R	ETURNS		NO	YDS	AVG	FC	LG	TD
R.Mostert		2	57	28.5	0	32	. 0	C.Gra				2	46	23.0	0	24	(
[TOUCHBACK]		3	0	0.0	0	C	) 0	[TOU0	HBAC	K]		3	0	0.0	0	0	(
Total		2	57	28.5	0	32	! 0	Total				2	46	23.0	0	24	(
Miami Dolph FUMBLES	nins			FUM	LOST	r o	WN-REC	YDS	тD	FORCED	OPF	P-REC	YDS	TD	OUT-	BDS	
R.Tannehill				1	(	)	C	0	0	Ó		0	0	0		0	
J.Fox				0	(	)	1	0	0	0		0	0	0		0	
Total				1	(	0	1	0	0	0		0	0	0		0	
Jacksonville FUMBLES	Jaguai	5		FUM	LOSI	го	WN-REC	YDS	TD	FORCED	OPF	-REC	YDS	TD	OUT-	BDS	
J.Odrick				0		)	0						0	0		0	
									0	1		0					
Total				0	(	)	0	0	0	1		0	0	0		0	

### **Final Team Statistics**

	Visitor Dolphins	Home Jaguars
TOTAL FIRST DOWNS	17	
By Rushing	0	4
By Passing	15	11
By Penalty	2	4
THIRD DOWN EFFICIENCY	5-15-33%	5-14-36%
FOURTH DOWN EFFICIENCY	0-1-0%	0-0-0%
TOTAL NET YARDS	386	396
Total Offensive Plays (inc. times thrown passing)	62	66
Average gain per offensive play	6.2	6.0
	42	123
NET YARDS RUSHING	42 16	33
Total Rushing Plays	2.6	3.7
Average gain per rushing play	2.6	5-12
Tackles for a loss-number and yards		273
NET YARDS PASSING	344	
Times thrown - yards lost attempting to pass	2-15	0-0
Gross yards passing	359	273
PASS ATTEMPTS-COMPLETIONS-HAD INTERCEPTED	44-30-0	33-18-0
Avg gain per pass play (inc.# thrown passing)	7.5	8.3
KICKOFFS Number-In End Zone-Touchbacks	5-5-3	5-5-3
PUNTS Number and Average	6-48.2	7-45.3
Had Blocked	0	0
FGs - PATs Had Blocked	0-0	0-0
Net Punting Average	39.5	38.9
TOTAL RETURN YARDAGE (Not Including Kickoffs)	25	32
No. and Yards Punt Returns	3-25	3-32
No. and Yards Kickoff Returns	2-57	2-46
No. and Yards Interception Returns	0-0	0-0
PENALTIES Number and Yards	13-112	9-93
FUMBLES Number and Lost	1-0	0-0
TOUCHDOWNS	2	2
Rushing	0	0
Passing	2	2
EXTRA POINTS Made-Attempts	2-2	2-2
Kicking Made-Attempts	2-2	2-2
FIELD GOALS Made-Attempts	2-3	3-3
RED ZONE EFFICIENCY	2-2-100%	1-3-33%
GOAL TO GO EFFICIENCY	1-1-100%	1-1-100%
SAFETIES	0	0
FINAL SCORE	20	23
TIME OF POSSESSION	29:52	30:08

		Mis	i <b>mi D</b> ol	lphins	vs Ja	cksonvi	ille Jaguars	s at Ever	Bank Field		
Play By Play				Fi	rst	Ou	arter				0/20/2015
	oss and elects to defer. JAX elec	ets to Rece	ive, and					h goal.			9/20/2015
	ards from MIA 35 to JAX -4. C.							Q			
Jacksonville Jagua	rs at 15:00, (1st play from scri	mmage 14	1:56)			-	- /				
1-10-JAX 18	(14:56) T.Yeldon up the mid	die to JAX	( 20 for	2 yard	1s (N.S	Suh).					
2-8-JAX 20	(14:20) (Shotgun) B.Bortles	pass short	left to i	M.Lee	pushe	d ob at	JAX 29 for	9 yards (	(Br.McCain) [O.Vernon].		PI
<u>1-10-JAX 29</u>	(13:49) (Shotgun) T.Yeldon										
2-8-JAX 31	(13:12) T.Yeldon up the mid	die to JAX	32 for	1 yard	d (R.Jo	ones).					
3-7-JAX 32	(12:35) (Shotgun) B.Bortles	pass incon	nplete s	hort le	ft to A	Hums	i.				
	PENALTY on MIA-O. Vernor	ı, Defensiv	e Offsid	de, 5 y	ards, e	nforce	d at JAX 32	- No Ploj	y.		
3-2-JAX 37	(12:32) (Shotgun) B.Bortles	pass short	right to	A.Hu	rns to	MIA 4'	7 for 16 yar	ds (R.Jon	nes).		P2
<u>1-10-MLA 47</u>	(11:53) B.Bortles pass deep 1	right to A.I	Robinso	on to N	ALA II	for 36	yards (B.G	rimes).			P3
<u>1-10-MIA 11</u>	(11:07) T.Yeldon left end to	MIA 5 for	6 yards	і (М.Т	homas	i).					
2-4-MIA 5	(10:25) T. Yeldon left end for The Replay Official reviewed T. Yeldon left end to MIA I f (10:11) T. Yeldon up the mid	l the runne or 4 yards	r broke (K.She	the pl ppard)	lane ru ).		nd the play w	was REV	'ERSED.		R4
2-3-MLA 3	(9:28) B.Bortles pass short			-	-		CHROW	u.			54
	(Kick formation) J.Myers ext										P5
									i:39 elapsed		
J.Myers kicks 65 yar	ds from JAX 35 to end zone, To		, 10 pi	a y 3 , 0 2	- Janu	3, 1 per	nany, 5:59	urive, 5	1:59 etapsed		J
Miami Dolphins at											
1-10-MIA 20	(9:21) (Shotgun) R.Tannehill	nass deen	right to	BR.M	atthew	s to IA	X 32 for 48	varde (1	Sample)		
1-10-JAX 32	(8:37) (Shotgun) R.Tannehill								• •		₽l
2-10-JAX 32	(8:04) (Shotgun) L.Miller up							/ C.C.III V IJ	n, D.Miccray),		
3-8-JAX 30	(7:26) (Shotgun) R.Tannehill										
4-8-JAX 30	(7:21) (Field Goal formation	-	-				-	er-1 Deni	ney Holder M Dove		
							2:05 drive,				
A.Franks kicks 65 ya	rds from MIA 35 to end zone, T								,		]
Jacksonville Jaguar	s at 7:16										
I-10-JAX 20	(7:16) D.Robinson right end	to JAX 29	for 9 ya	ards (F	C.Jone:	s).					
2-1-JAX 29	(6:39) T.Yeldon up the middl	e to JAX 2	29 for n	o gain	(K.M	isi; W.A	Aikens).				
3-1-JAX 29	(5:55) B.Bortles pass short le	ft to T.Alu	alu to J	AX 32	2 for 3	yards (	K.Sheppard	l; Br.McC	Cain),		P6
<u>1-10-JAX 32</u>	(5:16) B.Bortles pass deep lef	ft to A.Rot	oinson t	o MLA	16 fo	г 52 уа	rds (W.Aike	ens).			P7
	Penalty on MIA-T.Fede, Illeg	al Use of I	Hands,	declin	ed.						
1-10-MIA 16	(4:47) (Shotgun) T.Yeldon up	the middl	le to M	IA 9 fo	or7ya	rds (E.i	Mitchell).				
2-3-MIA 9	(4:12) (Shotgun) B.Bortles pa	ess short ri	ght to F	C.Gree	ne to M	4LA:9 (	or no gain (	B.Grime:	s).		
3-3-MIA 9	(3:27) (Shotgun) B.Bortles pa	ass incomp	lete sho	ort righ	it to M	(.Lewis					
4-3-M1A 9	(3:23) (Field Goal formation	1) J.Myers	; 27 yaa	rd fiel	d goal	is GO	OD, Center	-C.Tinke	er, Holder-B.Anger.		
							3:56 drive.		-		-
J.Myers kicks 73 yar	s from JAX 35 to MLA -8. R.M	lostert to N	1IA 24	for 32	yards	(S Bro	wπ).				
Miami Dolphins at 3	3:20, (1st play from scrimmage	e 3:15)									
1-10-MIA 24	(3:15) R.Tannehill pass short	right to J.I	Landry	to MI/	4 26 fa	or 2 yar	ds (A.Colvi	in).			
2-8-MIA 26	(2:43) L.Miller right end push	ied ob at N	1LA 26	for no	gain (	T.Smit	h).				
3-8-MIA 26	(2:00) (Shotgun) R.Tannehill	pass incon	nplete o	јеер ті	ght to	G.Jenn	ings.				
4-8-MIA 26	(1:54) (Punt formation) M.Da	ur punts 52	2 yards	to JAJ	K 22, (	Center-2	J.Denney. R	Greene t	to JAX 28 for 6 yards (K.Shep)	pard).	
Jacksonville Jaguar	s at 1:42										
1-10-JAX 28	(1:42) M.Les right end to JA?	< 40 for 12	yards	(J.Jenl	(ins).						R8
<u>1-10-JAX 40</u>	(1:00) T.Yeldon right end pus				-		-				
2-6-JAX 44	(:22) (Shotgun) B.Bortles pas	s short rigl	nt to T.	Yeldor	ւ Երջել	ed ob a	t JAX 48 fo	r 4 yardis	(J.Jenkins).		
END OF QUARTER	λ	Time	Fi	rst Do				eiencies			
	Score	Poss	R	P	X	Т	3 Down 0/7	4 Do 0/0			
Miami Dolphins Jacksonville Jaguar	s 10	3:43 11:17	0 2	1 6	0 0	1 8	0/2 2/3	0/0			

<b>Play By Play</b> Jacksonville Jaguar	Míamí Dolphins vs Jacksonville Jaguars at EverBank Field	
Jacksonville Jaguar	Second Quarter	9/20/2015
<b>B</b> / <b>e</b>		5/20/2015
Jacksonville Jagua		
3-2-JAX 48	(15:00) (Shotgun) B.Bortles pass incomplete short right to A.Robinson.	
4-2-JAX 48	Penalty on JAX-S. Wisniewski, Offensive Holding, declined.	
Miami Dolphins at	(14:55) (Punt formation) B.Anger punts 32 yards to MIA 20, Center-C.Tinker, downed by JAX-L.Reynolds.	
1-10-MIA 20	(14:44) (Shotgun) L.Miller up the middle to MIA 24 for 4 yards (C.Smith).	
2-6-MLA 24	(14:03) (Shotgun) R.Tannehill pass short middle to D.Parker to MIA 27 for 3 yards (A.Colvin).	
3-3-MIA 27	(13:20) (Shotgun) R. Tannehill pass short right to J.Landry to MIA 45 for 18 yards (D.House), MIA-B. Albert was injured during the play.	P2
1-10-MIA 45	(12:52) (Shotgun) R. Tannehill right end to JAX 46 for 9 yards (T.Smith).	
2-1-JAX 46	(12:18) (Shotgun) R.Tannehill pass incomplete short right to L.Miller.	
3-1-JAX 46	(12:12) (Shotgun) R.Tannehill pass short middle to J.Cameron to JAX 29 for 17 yards (S.Brown).	P3
<u>1-10-JAX 29</u>	(11:33) (Shotgun) R.Tannehill pass short left to D.Williams to JAX 27 for 2 yards (J.Sample) [J.Odrick].	
2-8-JAX 27 3-5-JAX 24	(10:57) (Shotgun) D. Williams left end to JAX 24 for 3 yards (J.Sample).	
4-5-JAX 24	(10:16) (Shotgun) R.Tannehill pass incomplete short right to J.Landry (R.Davis). (10:16) A.Franks 41 yard field goal is GOOD, Center-J.Denney, Holder-M.Darr.	
	MIA 6 JAX 10, 10 plays, 56 yards, 4:36 drive, 4:52 elapsed	
A.Franks kicks 72 y	ards from MIA 35 to JAX -7. C.Grant to JAX 17 for 24 yards (D.Williams).	
	Lotulelei, Offensive Holding, 8 yards, enforced at JAX 17.	
	rs at 10:08, (1st play from scrimmage 10:04)	
1-10-JAX 9	(10:04) B.Bortles pass short right to A.Robinson to JAX 17 for 8 yards (B.Grimes).	
2-2-JAX 17	(9:31) T. Yeldon right end to JAX 14 for -3 yards (J.Jenkins).	
3-5-JAX 14	(8:48) (Shotgun) B.Bortles scrambles right end ran ob at JAX 42 for 28 yards (W.Aikens).	R.9
<u>1-10-JAX 42</u>	(8:07) C.Grant up the middle to JAX 43 for 1 yard (J.Jenkins).	
2-9-JAX 43 3-8-JAX 44	(7:26) (Shotgun) T. Yeldon up the middle to JAX 44 for 1 yerd (R.Jones).	
J-6-JAX 44	(6:45) (Shotgun) B.Bortles pass incomplete short left to C.Harbor. PENALTY on MIA-J.Taylor, Illegal Contact, 5 yards, enforced at JAX 44 - No Play.	
<u>1-10-JAX 49</u>	(6:40) B.Pierce up the middle to MIA 48 for 3 yards (M.Thomas).	X10
	PENALTY on JAX-S. Wisniewski, Offensive Holding, 10 yards, enforced at MIA 48.	
I-17-JAX 42	(6:23) (Shotgun) T.Yeldon up the middle to MIA 46 for 12 yards (R.Jones; J.Taylor).	
2-5-MLA 46	(5:43) T. Yeldon up the middle to MIA 46 for no gain (T. Fede).	
3-5-MIA 46	(5:10) (Shotgun) B.Bortles pass deep right to A.Robinson for 46 yards, TOUCHDOWN [K.Misi].	P11
	J.Myers extra point is GOOD, Center-C.Tinker, Holder-B.Anger.	
	MIA 6 JAX 17, 9 plays, 91 yards, 1 penalty, 5:05 drive, 9:57 elapsed	
	rds from JAX 35 to MIA -7. R.Mostert to MIA 18 for 25 yards (R.Davis).	
1-10-MIA 18	5:03, (1st play from scrimmage 4:55)	
1-10-MIA 37	(4:55) (Shotgun) R.Tannehill pass short middle to J.Cameron to MIA 37 for 19 yards (D.McCray). (4:18) (Shotgun) L.Miller left end to MIA 41 for 4 yards (T.Smith; C.Smith).	P4
2-6-MIA 41	(3:40) (Shotgun) R.Tannehill pass short left to L.Miller pushed ob at MIA 45 for 4 yards (D.Skuta).	
3-2-MIA 45	(3:05) (Shotgun) R.Tannehill pass short middle to J.Cameron to JAX 29 for 26 yards (J.Sample).	P5
	PENALTY on JAX-D.Skuta, Face Mask (15 Yards), 15 yards, enforced at JAX 29,	×6
<u>1-10-JAX 14</u>	(2:40) (Shotgun) L.Miller left end to JAX 8 for 6 yards (T.Smith).	
Two-Minute Warnin	e	
2-4-JAX 8	(2:00) L.Miller left end to JAX 10 for -2 yards (D.Skuta).	
2 6 1 . 1	Timeout #1 by JAX at 01:55.	
3-6-JAX 10	(1:55) (Shotgun) R.Tannehill pass short left to D.Williams for 10 yards, TOUCHDOWN.	P7
	A.Franks extra point is GOOD, Center-J.Denney, Holder-M.Darr.	
A.Franks kicks 65 v	MIA 13 JAX 17, 7 plays, 82 yards, 1 penalty, 3:15 drive, 13:12 elapsed ards from MIA 35 to end zone, Touchback.	
Jacksonville Jagua		
1-10-JAX 20	(1:48) (Shotgun) B.Bortles pass incomplete short left to A.Robinson.	
2-10-JAX 20	(1:44) (Shotgun) B.Bortles pass incomplete short left to T.Yeldon.	
3-10-JAX 20	(1:35) (Shotgun) B.Bortles pass short right to T.Yeldon to JAX 18 for -2 yards (B.Grimes; J.Jenkins).	
4-12-JAX 18	(1:28) B.Anger punts 56 yards to MIA 26, Center-C.Tinker. J.Landry to MIA 45 for 19 yards (L.Reynolds).	
Miami Dolphins at		
	(1:16) (Shotgun) R. Tannehill pass short left to L. Miller ran ob at MIA 46 for 1 yard.	
1-10-MIA 45	(1:11) (Shotgun) R.Tannehill pass deep middle to R.Matthews to JAX 32 for 22 yards (P.Posluszny).	
1-10-MIA 45 2-9-MIA 46		P8
	Timeout #1 by M1A at 01:02.	P8
2-9-MIA 46 <u>1-10-JAX 32</u>	Timeout #1 by M1A at 01:02. (1:02) (Shotgun) R.Tannehill pass short left to L.Miller to JAX 29 for 3 yards (P.Posluszny).	<b>P8</b>
2-9-MIA 46	Timeout #1 by M1A at 01:02. (1:02) (Shotgun) R.Tannehill pass short left to L.Miller to JAX 29 for 3 yards (P.Posluszny). (1:02) PENALTY on MIA-J.James, False Start, 5 yards, enforced at JAX 29 - No Play.	<b>P8</b>
2-9-MIA 46 <u>1-10-JAX 32</u> 2-7-JAX 29	Timeout #1 by M1A at 01:02. (1:02) (Shotgun) R.Tannehill pass short left to L.Miller to JAX 29 for 3 yards (P.Posluszny). (1:02) PENALTY on MIA-J.James, False Start, 5 yards, enforced at JAX 29 - No Play. Timeout #2 by MIA at 00:42.	<b>P8</b>
2-9-MIA 46 <u>1-10-JAX 32</u>	Timeout #1 by M1A at 01:02. (1:02) (Shotgun) R.Tannehill pass short left to L.Miller to JAX 29 for 3 yards (P.Posluszny). (1:02) PENALTY on MIA-J.James, False Start, 5 yards, enforced at JAX 29 - No Play. Timeout #2 by MIA at 00:42. (:42) (Shotgun) R.Tannehill scrambles right end to JAX 29 for 5 yards (P.Posluszny).	<b>P8</b>
2-9-MIA 46 <u>1-10-JAX 32</u> 2-7-JAX 29 2-12-JAX 34	Timeout #1 by MIA at 01:02. (1:02) (Shotgun) R.Tannehill pass short left to L.Miiler to JAX 29 for 3 yards (P.Posluszny). (1:02) PEMALTY on MIA-J.James, False Start, 5 yards, enforced at JAX 29 - No Play. Timeout #2 by MIA at 00:42. (:42) (Shotgun) R.Tannehill scrambles right end to JAX 29 for 5 yards (P.Posluszny). Timeout #3 by MIA at 00:34.	<b>P8</b>
2-9-МІА 46 <u>1-10-јах 32</u> 2-7-јах 29	Timeout #1 by MIA at 01:02. (1:02) (Shotgun) R.Tannehill pass short left to L.Miiler to JAX 29 for 3 yards (P.Posluszny). (1:02) PEMALTY on MIA-J James, False Start, 5 yards, enforced at JAX 29 - No Play. Timeout #2 by MIA at 00:42. (:42) (Shotgun) R.Tannehill scrambles right end to JAX 29 for 5 yards (P.Posluszny). Timeout #3 by MIA at 00:34. (:34) (Shotgun) R.Tannehill pass short left to J.Cameron to JAX 24 for 5 yards (A.Colvin).	Ρ8
2-9-MIA 46 <u>1-10-JAX 32</u> 2-7-JAX 29 2-12-JAX 34 3-7-JAX 29	<ul> <li>Timeout #1 by M1A at 01:02.</li> <li>(1:02) (Shotgun) R.Tannehill pass short left to L.Miiler to JAX 29 for 3 yards (P.Posluszny).</li> <li>(1:02) PENALTY on MIA-J.James, False Start, 5 yards, enforced at JAX 29 - No Play.</li> <li>Timeout #2 by MIA at 00:42.</li> <li>(:42) (Shotgun) R.Tannehill scrambles right end to JAX 29 for 5 yards (P.Posluszny).</li> <li>Timeout #3 by MIA at 00:34.</li> <li>(:34) (Shotgun) R.Tannehill pass short left to J.Cameron to JAX 24 for 5 yards (A.Colvin).</li> <li>PENALTY on JAX-C.Smith, Defensive Offside, 5 yards, enforced at JAX 29 - No Play.</li> </ul>	Ρ8
2-9-MIA 46 <u>1-10-JAX 32</u> 2-7-JAX 29 2-12-JAX 34	<ul> <li>Timeout #1 by M1A at 01:02.</li> <li>(1:02) (Shotgun) R.Tannehill pass short left to L.Miller to JAX 29 for 3 yards (P.Posluszny).</li> <li>(1:02) PENALTY on MIA-J.James, False Start, 5 yards, enforced at JAX 29 - No Play.</li> <li>Timeout #2 by MIA at 00:42.</li> <li>(:42) (Shotgun) R.Tannehill scrambles right end to JAX 29 for 5 yards (P.Posluszny).</li> <li>Timeout #3 by MIA at 00:34.</li> <li>(:34) (Shotgun) R.Tannehill pass short left to J.Cameron to JAX 24 for 5 yards (A.Colvin).</li> <li>PENALTY on JAX-C.Smith, Defensive Offside, 5 yards, enforced at JAX 29 - No Play.</li> <li>(:28) (Shotgun) R.Tannehill pass incomplete deep right to G.Jennings.</li> </ul>	Ρ8
2-9-MIA 46 <u>1-10-JAX 32</u> 2-7-JAX 29 2-12-JAX 34 3-7-JAX 29 3-2-JAX 24	<ul> <li>Timeout #1 by M1A at 01:02.</li> <li>(1:02) (Shotgun) R.Tannehill pass short left to L.Miller to JAX 29 for 3 yards (P.Posluszny).</li> <li>(1:02) PENALTY on MIA-J.James, False Start, 5 yards, enforced at JAX 29 - No Play.</li> <li>Timeout #2 by MIA at 00:42.</li> <li>(:42) (Shotgun) R.Tannehill scrambles right end to JAX 29 for 5 yards (P.Posluszny).</li> <li>Timeout #3 by MIA at 00:34.</li> <li>(:34) (Shotgun) R.Tannehill pass short left to J.Cameron to JAX 24 for 5 yards (A.Colvin).</li> <li>PENALTY on JAX-C.Smith, Defensive Offside, 5 yards, enforced at JAX 29 - No Play.</li> <li>(:28) (Shotgun) R.Tannehill pass incomplete deep right to G.Jennings.</li> <li>(:22) A.Franks 42 yard field goal is No Good, Wide Left, Center-J.Denney, Holder-M.Darr.</li> </ul>	Ρ8
2-9-MIA 46 <u>1-10-JAX 32</u> 2-7-JAX 29 2-12-JAX 34 3-7-JAX 29 3-2-JAX 24 4-2-JAX 24	<ul> <li>Timeout #1 by M1A at 01:02.</li> <li>(1:02) (Shotgun) R.Tannehill pass short left to L.Miller to JAX 29 for 3 yards (P.Posluszny).</li> <li>(1:02) PENALTY on MIA-J.James, False Start, 5 yards, enforced at JAX 29 - No Play.</li> <li>Timeout #2 by MIA at 00:42.</li> <li>(:42) (Shotgun) R.Tannehill scrambles right end to JAX 29 for 5 yards (P.Posluszny).</li> <li>Timeout #3 by MIA at 00:34.</li> <li>(:34) (Shotgun) R.Tannehill pass short left to J.Cameron to JAX 24 for 5 yards (A.Colvin).</li> <li>PENALTY on JAX-C.Smith, Defensive Offside, 5 yards, enforced at JAX 29 - No Play.</li> <li>(:28) (Shotgun) R.Tannehill pass incomplete deep right to G.Jennings.</li> <li>(:22) A.Franks 42 yard field goal is No Good, Wide Left, Center-J.Denney, Holder-M.Darr.</li> </ul>	Ρ8
2-9-MIA 46 <u>1-10-JAX 32</u> 2-7-JAX 29 2-12-JAX 34 3-7-JAX 29 3-2-JAX 24 4-2-JAX 24 Jacksonville Jagua	<ul> <li>Timeout #1 by MIA at 01:02.</li> <li>(1:02) (Shotgun) R.Tannehill pass short left to L.Miiler to JAX 29 for 3 yards (P.Posluszny).</li> <li>(1:02) PENALTY on MIA-J.James, False Start, 5 yards, enforced at JAX 29 - No Play.</li> <li>Timeout #2 by MIA at 00:42.</li> <li>(:42) (Shotgun) R.Tannehill scrambles right end to JAX 29 for 5 yards (P.Posluszny).</li> <li>Timeout #3 by MIA at 00:34.</li> <li>(:34) (Shotgun) R.Tannehill pass short left to J.Cameron to JAX 24 for 5 yards (A.Colvin).</li> <li>PENALTY on JAX-C.Smith, Defensive Offside, 5 yards, enforced at JAX 29 - No Play.</li> <li>(:28) (Shotgun) R.Tannehill pass incomplete deep right to G.Jennings.</li> <li>(:22) A.Franks 42 yard field goal is No Good, Wide Left, Center-J.Denney, Holder-M.Darr.</li> <li>rs at 0:18</li> <li>(:13) (Shotgun) B.Bortles pass incomplete deep middle to A.Robinson (B.Grimes).</li> <li>(:13) (Shotgun) B.Bortles pass short middle to T.Yeldon ran ob at JAX 43 for 11 yards.</li> </ul>	P8
2-9-MIA 46 <u>1-10-JAX 32</u> 2-7-JAX 29 2-12-JAX 34 3-7-JAX 29 3-2-JAX 24 4-2-JAX 24 Jacksonville Jagua 1-10-JAX 32	<ul> <li>Timeout #1 by MIA at 01:02.</li> <li>(1:02) (Shotgun) R.Tannehill pass short left to L.Miller to JAX 29 for 3 yards (P.Posluszny).</li> <li>(1:02) PENALTY on MIA-J.James, False Start, 5 yards, enforced at JAX 29 - No Play.</li> <li>Timeout #2 by MIA at 00:42.</li> <li>(:42) (Shotgun) R.Tannehill scrambles right end to JAX 29 for 5 yards (P.Posluszny).</li> <li>Timeout #3 by MIA at 00:34.</li> <li>(:34) (Shotgun) R.Tannehill pass short left to J.Cameron to JAX 24 for 5 yards (A.Colvin).</li> <li>PENALTY on JAX-C.Smith, Defensive Offside, 5 yards, enforced at JAX 29 - No Play.</li> <li>(:28) (Shotgun) R.Tannehill pass incomplete deep right to G.Jennings.</li> <li>(:22) A.Franks 42 yard field goal is No Good, Wide Left, Center-J.Denney, Holder-M.Darr.</li> <li>rs at 0:18</li> <li>(:18) (Shotgun) B.Bottles pass incomplete deep middle to A.Robinson (B.Grimes).</li> <li>(:107) (Shotgun) B.Bottles pass incomplete short right to R.Greene.</li> </ul>	P12
2-9-MIA 46 <u>1-10-JAX 32</u> 2-7-JAX 29 2-12-JAX 34 3-7-JAX 29 3-2-JAX 24 4-2-JAX 24 Jacksonville Jagua 1-10-JAX 32 1-10-JAX 32 1-10-JAX 43	Timeout #1 by MIA at 01:02.(1:02) (Shotgun) R.Tannehill pass short left to L.Miller to JAX 29 for 3 yards (P.Posluszny).(1:02) PENALTY on MIA-J.James, False Start, 5 yards, enforced at JAX 29 - No Play.Timeout #2 by MIA at 00:42.(:42) (Shotgun) R.Tannehill scrambles right end to JAX 29 for 5 yards (P.Posluszny).Timeout #3 by MIA at 00:34.(:34) (Shotgun) R.Tannehill pass short left to J.Cameron to JAX 24 for 5 yards (A.Colvin).PENALTY on JAX-C.Smith, Defensive Offside, 5 yards, enforced at JAX 29 - No Play.(:28) (Shotgun) R.Tannehill pass incomplete deep right to G.Jennings.(:22) A.Franks 42 yard field goal is No Good, Wide Left, Center-J.Denney, Holder-M.Darr.rs at 0:18(:13) (Shotgun) B.Bortles pass incomplete deep middle to A.Robinson (B.Grimes).(:13) (Shotgun) B.Bortles pass incomplete hort right to R.Greene.PENALTY on MIA-Br.McCain, Defensive Pass Interference, 17 yards, enforced at JAX 43 - No Play.	
2-9-MIA 46 <u>1-10-JAX 32</u> 2-7-JAX 29 2-12-JAX 34 3-7-JAX 29 3-2-JAX 24 4-2-JAX 24 Jacksonville Jagua 1-10-JAX 32 2-10-JAX 32	<ul> <li>Timeout #1 by MIA at 01:02.</li> <li>(1:02) (Shotgun) R.Tannehill pass short left to L.Miller to JAX 29 for 3 yards (P.Posluszny).</li> <li>(1:02) PENALTY on MIA-J.James, False Start, 5 yards, enforced at JAX 29 - No Play.</li> <li>Timeout #2 by MIA at 00:42.</li> <li>(:42) (Shotgun) R.Tannehill scrambles right end to JAX 29 for 5 yards (P.Posluszny).</li> <li>Timeout #3 by MIA at 00:34.</li> <li>(:34) (Shotgun) R.Tannehill pass short left to J.Cameron to JAX 24 for 5 yards (A.Colvin).</li> <li>PENALTY on JAX-C.Smith, Defensive Offside, 5 yards, enforced at JAX 29 - No Play.</li> <li>(:28) (Shotgun) R.Tannehill pass incomplete deep right to G.Jennings.</li> <li>(:22) A.Franks 42 yard field goal is No Good, Wide Left, Center-J.Denney, Holder-M.Darr.</li> <li>rs at 0:18</li> <li>(:13) (Shotgun) B.Bortles pass short middle to T.Yeldon ran ob at JAX 43 for 11 yards.</li> <li>(:07) (Shotgun) B.Bortles pass incomplete short right to R.Greene.</li> <li>PENALTY on MIA-Br.McCain. Defensive Pass Interference, 17 yards, enforced at JAX 43 - No Play.</li> <li>(:20) J.Myers 58 yard field goat is GOOD, Center-C.Tinker, Holder-B.Anger.</li> </ul>	P12
2-9-MIA 46 <u>1-10-JAX 32</u> 2-7-JAX 29 2-12-JAX 34 3-7-JAX 29 <u>3-2-JAX 24</u> 4-2-JAX 24 <u>4-2-JAX 24</u> Jacksonville Jagua 1-10-JAX 32 <u>1-10-JAX 43</u> <u>1-10-MIA 40</u>	<ul> <li>Timeout #1 by MIA at 01:02.</li> <li>(1:02) (Shotgun) R.Tannehill pass short left to L.Miiler to JAX 29 for 3 yards (P.Posluszny).</li> <li>(1:02) <i>PEMALTY on MIA-J James, False Start, 5 yards, enforced at JAX 29 - No Play.</i></li> <li>Timeout #2 by MIA at 00:42.</li> <li>(:42) (Shotgun) R.Tannehill sorambles right end to JAX 29 for 5 yards (P.Posluszny).</li> <li>Timeout #3 by MIA at 00:34.</li> <li>(:34) (Shotgun) R.Tannehill pass short left to J.Cameron to JAX 24 for 5 yards (A.Colvin).</li> <li><i>PENALTY on JAX-C.Smith, Defensive Officiale, 5 yards, enforced at JAX 29 - No Play.</i></li> <li>(:28) (Shotgun) R.Tannehill pass incomplete deep right to G.Jennings.</li> <li>(:22) A.Franks 42 yard field goal is No Good, Wide Left, Center-J.Denney, Holder-M.Darr.</li> <li>rs at 0:18</li> <li>(:18) (Shotgun) B.Bortles pass incomplete deep middle to A.Robinson (B.Grimes).</li> <li>(:13) (Shotgun) B.Bortles pass incomplete deep middle to A.Robinson (B.Grimes).</li> <li>(:13) (Shotgun) B.Bortles pass incomplete short right to R.Greene.</li> <li><i>PENALTY on MIA-Br.MecCain, Defensive Pass Interference, 17 yards, enforced at JAX 43 - No Play.</i></li> <li>(:02) J.Myers 58 yard field goal is GOOD, Center-C.Tinker, Holder-B.Auger.</li> <li>MIA 13 JAX 20, 3 plays, 28 yards, 1 penalty, 0:18 drive, 15:00 elapsed</li> </ul>	P12
2-9-MIA 46 <u>1-10-JAX 32</u> 2-7-JAX 29 2-12-JAX 34 3-7-JAX 29 J-2-JAX 24 4-2-JAX 24 4-2-JAX 24 Jacksonville Jagua 1-10-JAX 32 2-10-JAX 32 1-10-JAX 43	Timeout #1 by MIA at 01:02.         (1:02) (Shotgun) R.Tannehill pass short left to L.Miiller to JAX 29 for 3 yards (P.Posluszny).         (1:02) FEMALTY on MIA-J.James, False Start, 5 yards, enforced at JAX 29 - No Play.         Timeout #2 by MIA at 00:42.         (:42) (Shotgun) R.Tannehill scrambles right end to JAX 29 for 5 yards (P.Posluszny).         Timeout #3 by MIA at 00:34.         (:34) (Shotgun) R.Tannehill pass short left to J.Cameron to JAX 24 for 5 yards (A.Colvin).         PENALTY on JAX-C.Smith, Defensive Offide, 5 yards, enforced at JAX 29 - No Play.         (:28) (Shotgun) R.Tannehill pass incomplete deep right to G.Jennings.         (:22) A.Franks 42 yard field goal is No Good, Wide Left, Center-J.Denney, Holder-M.Darr.         rs at 0:18         (:18) (Shotgun) B.Bortles pass incomplete deep middle to A.Robinson (B.Grimes).         (:13) (Shotgun) B.Bortles pass incomplete short right to R.Greene.         PENALTY on MIA-Br.McCain. Defensive Pass Interference, 17 yards, enforced at JAX 43 - No Play.         (:20) J.Myers 58 yard field goal is GOOD, Center-C.Tinker, Holder-B.Anger.         MIA 13 JAX 20, 3 plays, 28 yards, 1 penalty, 0:18 drive, 15:00 elapsed         Effeciencies	P12
2-9-MIA 46 <u>1-10-JAX 32</u> 2-7-JAX 29 2-12-JAX 34 3-7-JAX 29 <b>J-2-JAX 24</b> <b>4-2-JAX 24</b> <b>Jacksonville Jagua</b> 1-10-JAX 32 <u>1-10-JAX 43</u> <u>1-10-MIA 40</u>	Timeout #1 by MIA at 01:02.         (1:02) (Shotgun) R.Tannehill pass short left to L.Miiller to JAX 29 for 3 yards (P.Posluszny).         (1:02) FEMALTY on MIA-J.James, False Start, 5 yards, enforced at JAX 29 - No Play.         Timeout #2 by MIA at 00:42.         (:42) (Shotgun) R.Tannehill scrambles right end to JAX 29 for 5 yards (P.Posluszny).         Timeout #3 by MIA at 00:34.         (:34) (Shotgun) R.Tannehill pass short left to J.Cameron to JAX 24 for 5 yards (A.Colvin).         PENALTY on JAX-C.Smith, Defensive Offide, 5 yards, enforced at JAX 29 - No Play.         (:28) (Shotgun) R.Tannehill pass incomplete deep right to G.Jennings.         (:22) A.Franks 42 yard field goal is No Good, Wide Left, Center-J.Denncy, Holder-M.Darr.         rs at 0:18         (:18) (Shotgun) B.Bortles pass incomplete deep middle to A.Robinson (B.Grimes).         (:13) (Shotgun) B.Bortles pass incomplete short right to R.Greene.         PENALTY on MIA-Br.McCain. Defensive Pass Interference, 17 yards, enforced at JAX 43 - No Play.         (:20) J.Myers 58 yard field goal is GOOD, Center-C.Tinker, Holder-B.Anger.         MIA 13 JAX 20, 3 plays. 28 yards, 1 penalty, 0:18 drive, 15:00 elapsed         Efficiencies	P12

### **First Half Summary**

Dolphins		PE		CORES 10 = 13	7			г	olphin	<b>.</b>		TIME	OF POSS 12:32	SESS	ION						
Jaguars				10 = 1				J	aguars	5			17:28								
Team	Qtr	Time	Play D	escript	ion (Ext	ra Poin	it) (D			-	Plays —							· ·	/isitor		ome
Jaguars	1				-					-	k) (10-82, 5	5:39)							0		7
Dolphins	1				. Field Go			-			, (, -	,,							3		7
Jaguars	1	3:20	.Myers	; 27 yd.	Field Goa	al (8-71,	, 3:56	)											3		10
Dolphins	2	10:08	A. Frank	s 41 yd	. Field Go	al (10-9	56, 4:	36)									-		6		10
Jaguars	2	5:03	4. Robir	ison 46	yd. pass	from B.	Bortle	s (J	.Myers	s kie	ck) (9-91, 5	5:05)							6		17
Dolphins	2								A.Frar	nks	kick) (7-82	2, 3:15)							13		17
Jaguars	2	0:00	J.Myers	; 58 yd.	Field Goa	al (3-28,	, 0:18	)											13		20
TOTAL FIRST	r DOWNS												· Mi	ami I	Dolphin	5 8		Jackso	nville J	-	ərs 13
First Dov	was Rushing	g-Passir	ig-by P	enalty											0-7-				3	- 8 -	
THIRD DOWN	I EFFICIEN	CY													4-8-50%	%			4-	7-57	%
TOTAL NET Y	ARDS														20	6				· 2	73
Total Of	fensive Play	/S													2	8					35
NET YARDS I	RUSHING														3	1				1	67
NET YARDS I	PASSING														17	5				1	86
	ards Passin	-													17					1	86 ·
	rown-yards														0-						)0
Pass Attempt			d Inter	cepted										19	- 14 -				17 -	12 -	-
Punts-Numbe															1 - 5					2	
Penalties-Nu															4 - 3					4 - :	
Fumbles-Nun Red Zone Eff		ost													0-						- 0
Average Drive														1.	-1-1009 MIA 2					2-50 JAX :	
Aretage bitt	eutait		iami F	olphin										acke		e Jagu	are				21
RUSHING				•		AVG		.G	70		DUCUTNIC			ack3							
				ATT	YDS		<u>ــــــــــــــــــــــــــــــــــــ</u>		TD		RUSHING					ATT	YDS			LG	TD
L.Miller				5	14	2.3 7.0		6	0		T.Yeldon					13	34	2.		12	0
R.Tannehill D.Williams				2 1	14 3	3.0		9 3	0		B.Bortles M.Lee					1	28			28	0
D, Wind(IIS				T	J	0.0		2	U		D.Robinsor					1 1	12 9			12	0
											B.Pierce					1	3			9 3	0
											C.Grant					1	1			1	0
Total				9	31	3.4		9	0		Total					18	87	4.		28	0
PASSING		ΑΤΤ	СМР	YDS	SK/YD	TD 1	LG If	N	RT		PASSING		A	п	смр	YDS	SK/YE	о то	LG 3	1N	RT
R.Tannehili		19	14	175	0/0	1	48	0 :	119.4		B.Bortles			17	12	186	0/0	) 2	52	0	145,7
Total		19	14	175	0/0	1	48	0 :	119.4		Total			17	12	186	0/0		52	0	145.7
PASS RECEI			TAR	REC	YD <b>S</b>	AVG	Ĺ	G	TD		PASS REC	EIVIN	3		TAR	REC	YDS	AV	G	LG	TD
J.Cameron			3	3	62	20.7	;	26	0		A.Robinsor	I			8	5	145	Z9.	0	52	2
L.Miller			4	Э	6	2.7		4	0		T.Yeldon				4	3	13			11	0
R.Matthews			2	2	70	35.0		48	0		A.Hurns				1	1	16			16	0
J.Landry D.Williams			3	2	20	10.0		18	0		M.Lee				1	1	9			9	0
D. Williams D. Parker			2	2 1	12 3	6.0 3.0		LO 3	1 0		T.Alualu				1	1	3			3	0
K.Stills			1 1	1	0	0.0		.э О	0		R.Greene M.Lewis				1	0	0			0	0
G.Jennings			3	0	0	0.0		õ	0		PL LEWIS				Т	U	U	0.	U	U	U
-			19	14	175	12.5		48	1		Total				17	12	186	15.	5	52	2
Total					Regu	lar Dei	fensiv	/e P	lays				Spec	ial T	eams			M	lisc		
Miami Dolph	nins				IR S	к / ү	DS T		-	IN		FR	TKL	AST	FF	FR	BLT				FR
Miami Dolph	nins	TKL				-				0	00	0	0	0	0	0	0	0	0	0	0
Miami Dolph	nins	I	5	1	7	0	0	1				_ 1	-	-	-	~	~ 1		~	0	
Miami Dolph R.Jones J.Jenkins	nins	I !	5	1 1	7 6	0	0	1	0	0			0	0		O	0	0	0	0	0
Miami Dolph R.Jones J.Jenkins B.Grimes	nins	   	5 5 3	1	7 6 4	0 0	0 0	1 0	0 0	0 0	1 0	0	0	C	0	0	ο	0	o	0	0
Miami Dolph R.Jones J.Jenkins B.Grimes W.Aikens	nins	   	5 5 3 2	1 1 1 1	7 6 4 3	0 0 0	0 0 0	1 0 0	0 0	0 0 0		0	0 0	0	0	0 0	0 0	0	0 0	0 0	0 0
Miami Dolph R.Jones J.Jenkins B.Grimes W.Aikens Total		1	5 5 3 2 5	1 1 1 <u>1</u> 4	7 6 4 3 20	0 0	0 0	1 0	0 0	0 0		0 0 0	0	C	0	0	ο	0	o	0	0
Miami Dolph R.Jones J.Jenkins B.Grimes W.Aikens Total		1	5 5 3 2	1 1 1 <u>1</u> 4	7 6 4 3 20 Regu	0 0 0 0 lar Def	0 0 0 0 ensiv	1 0 2 e Pi	0 0 0 0	000000000000000000000000000000000000000	1 0 0 0 1 0	0 0 0	0 0 0 Sp	0 0 ecial	0 0 0 Team	0 0 0	0 0 0	0 0	0 0 0 lisc	0 0 0	0 0 0
Miami Dolph R.Jones J.Jenkins B.Grimes W.Alkens Total Jacksonville		1 TKI	5 3 2 5 4 5	1 1 1 4 7 CON	7 6 4 3 20 Regu 1B S	0 0 0 1 ar Def K / Y	0 0 0 ensiv	1 0 2 e Pi	0 0 0 0 1 ays QH	0 0 0 1 1	1 0 0 0 1 0 PD FF	0 0 0 FR	0 0 0 5p TKL	0 0 ecial AST	0 0 0 Team FF	0 0 0 15 FR	0 0 0 BL T	0 0 0 KL A	0 0 0 lisc	0 0 0	0 0
Miami Dolph R.Jones J.Jenkins B.Grimes W.Aikens Totai Jacksonville J.Sample		10 TKI	5 5 5 5 4	1 1 1 4 7 CON 0	7 6 4 3 20 Regu 1B S 4	0 0 0 0 tar Def K / Y 0	0 0 0 ensiv DS 1 0	1 0 2 e Pi TFL 0	0 0 0 0 1 ays QH 0		1 0 0 0 0 1 0 PD FF	0 0 0 FR 0	0 0 0 5p TKL 0	0 0 ecial AST (	0 0 0 Team FF 0	0 0 0 15 FR 0	0 0 0 BL TI 0	0 0 0 KL A 0	0 0 lisc ST F	0 0 0 FF 0	0 0 0 FR 0
Miami Dolph R.Jones J.Jenkins B.Grimes W.Aikens Total Jacksonville J.Sample T.Smith		TKI	5 5 2 5 5 4 3	1 1 1 4 7 CON 0 1	7 6 3 <b>20</b> Regu 1B S 4 4	0 0 0 0 1ar Def K / Y 0 0	0 0 0 ensiv DS 1 0 0	1 0 2 e Pi FFL 0 0	0 0 0 0 0 1 ays 0 0 0 0 0 0 0		1 0 0 0 0 1 0 PD FF 0 0 0	0 0 0 FR 0 0	0 0 0 5p TKL 0 0	0 0 ecial AST (	0 0 0 Team FF 0 0	0 0 0 15 FR 0 0	0 0 0 8L T1 0 0	0 0 0 KL A 0 0	0 0 lisc ST F 0 0	0 0 0 F 0 0	0 0 0 FR 0
Miami Dolph R.Jones J.Jenkins B.Grimes W.Aikens Total Jacksonville J.Sample		10 TKI	5 3 2 5 - <b>A</b> 5 1 4 3 3	1 1 1 4 7 CON 0	7 6 4 3 20 Regu 1B S 4	0 0 0 0 tar Def K / Y 0	0 0 0 ensiv DS 1 0	1 0 2 e Pi TFL 0	0 0 0 2 0 1 ays 0 0 0 0 0 0 0 0 0 0 0		1     0       0     0       1     0       0     1       0     0       0     0       0     0       0     0       0     0       0     0       0     0       0     0	0 0 <b>0</b> <b>FR</b> 0 0 0	0 0 0 5p TKL 0	0 0 ecial AST (	0 0 Team FF 0 0 0 0	0 0 0 15 FR 0	0 0 0 BL TI 0	0 0 0 KL A 0	0 0 lisc ST F	0 0 0 FF 0	0 0 0 FR 0

	Miami Dolphins vs Jacksonville Jaguars at EverBank Field	
Play By Play	Third Quarter	9/20/2015
MIA elects to Receiv	e, and JAX elects to defend the North goal.	
J.Myers kicks 65 yar	ds from JAX 35 to end zone, Touchback.	
Miami Dolphins at	15:00	
I-10-MIA 20	(15:00) (Shotgun) R.Tannehill pass short right to L.Miller to MIA 32 for 12 yards (J.Sample).	P9
<u>1-10-MIA 32</u>	(14:18) (Shotgun) R.Tannehill pass deep middle to J.Landry to JAX 32 for 36 yards (T.Smith).	P10
1-10-JAX 32	(13:36) (Shotgun) J.Landry right end to JAX 3 for 29 yards (P.Posluszny).	
	PENALTY on MIA-J.James, Offensive Holding, 10 yards, enforced at JAX 26.	
1-14-JAX 36	(13:08) (Shotgun) R.Tannehill right end to JAX 33 for 3 yards (S.Brown).	
2-11-JAX 33	(12:26) (Shotgun) R.Tannehill pass short right to R.Matthews to JAX 19 for 14 yards (D.McCray).	P11
<u>1-10-JAX 19</u>	(11:45) (Shotgun) R.Tannehill pass short left to J.Landry pushed ob at JAX 6 for 13 yards (A.Colvin).	P12
<u>1-6-JAX 6</u>	(11:11) (Shotgun) L.Miller up the middle to JAX 5 for 1 yard (S.Brown).	
2-5-JAX 5	(10:33) (Shotgun) R.Tannehill pass short middle to J.Stoneburner for 5 yards, TOUCHDOWN.	P13
	A.Franks extra point is GOOD, Center-J.Denney, Holder-M.Dart.	
	MIA 20 JAX 20, 8 plays, 80 yards, 4:32 drive, 4:32 elapsed	
	ards from MIA 35 to end zone, Touchback.	
Jacksonville Jagua		
1-10-JAX 20	(10:28) B.Bortles pass deep right to A.Robinson to JAX 37 for 17 yards (B.Grimes).	
	PENALTY on JAX-A.Robinson, Offensive Pass Interference, 10 yards, enforced at JAX 20 - No Play.	
1-20-JAX 10	(10:06) T.Yeldon up the middle to JAX 14 for 4 yards (J.Jenkins).	
2-16-JAX 14	(9:27) (Shotgun) B.Bortles pass incomplete deep middle to M.Lee.	
3-16-JAX 14	(9:22) (Shotgun) B.Bortles pass deep middle to A.Hums to JAX 38 for 24 yards (R.Jones).	P14
<u>1-10-JAX 38</u>	(8:43) (Shotgun) T.Yeldon up the middle to JAX 45 for 7 yards (D.Shelby; W.Aikens).	
2-3-JAX 45	(8:11) T. Yeldon right end to MIA 48 for 7 yards (J.Jenkins).	R15
<u>1-10-MIA 48</u>	(7:28) B.Pierce right guard to MIA 47 for 1 yard (D.Shelby).	
2-9-MIA 47	(6:47) (Shotgun) B.Bortles pass incomplete deep left to A.Robinson (Br.McCain).	
3-9-MIA 47	(6:42) B.Bortles pass incomplete short right to M.Lewis (B.Grimes).	
4-9-MIA 47	(6:37) B.Anger punts 47 yards to end zone, Center-C.Tinker, Touchback.	
Miami Dolphins at		
1-10-MIA 20	(6:30) (Shotgun) L.Miller up the middle to MIA 24 for 4 yards (T.Smith).	
2-6-MIA 24	(5:51) R.Tannehill pass incomplete short middle to L.Miller (T.Alualu).	
	PENALTY an JAX-T.Alualu, Roughing the Passer, 15 yards, enforced at MIA 24 - No Play.	X14
<u>1-10-MIA 39</u>	(5:46) (Shotgun) R.Tannehill pass incomplete short right to J.Cameron [T.Alualu].	
2-10-MIA 39	(5:41) (Shotgun) L.Miller right end to MIA 34 for -5 yards (J.Evans).	
3-15-MIA 34	(4:57) (Shotgun) R.Tannehill pass short right to L.Miller to MIA 42 for 8 yards (D.McCray; T.Smith).	
4-7-MIA 42	(4:16) M.Darr punts 36 yards to JAX 22, Center-J.Denney, fair catch by R.Greene.	
Jacksonville Jaguar		
1-10-JAX 22	(4:09) T. Yeldon left end to JAX 18 for -4 yards (K.Sheppard; J.Jenkins).	
2-14-JAX 18	(3:31) (Shotgun) B.Bortles pass short right to A.Robinson to JAX 28 for 10 yards (R.Jones).	
3-4-JAX 28	(2:49) (Shotgun) B.Bortles pass short middle to M.Lee to JAX 37 for 9 yards (B.Grimes) [E.Mitchell].	
	PENALTY on JAX-J.Parnell, Illegal Use of Hands, 10 yards, enforced at JAX 28 - No Play.	
3-14-JAX 18	(2:17) (Shotgun) B.Bortles pass incomplete deep right to A.Robinson.	
4-14-JAX 18	(2:09) B.Anger punts 53 yards to MIA 29, Center-C.Tinker. J.Landry to MIA 36 for 7 yards (L.Reynolds).	
Miami Dolphins at		
1-10-MIA 36	(1:59) (Shotgun) R.Tannehill pass short right to R.Matthews to MIA 41 for 5 yards (S.Brown).	
2-5-MIA 41 3-5-MIA 41	(1:23) (Shotgun) L.Miller up the middle to MIA 41 for no gain (T.Smith; J.Evans). (:43) (Shotgun) R.Tannehill pass short middle to K.Stills to MIA 49 for 8 yards (P.Posluszny).	P15

	Miami Dolphins vs Jacksonville Jaguars at EverBank Field	
<b>Play By Play</b> Miami Dolphins cor	Fourth Quarter 9,	/20/2015
1-10-MIA 49	(15:00) (Shotgun) D.Williams up the middle to JAX 49 for 2 yards (J.Odrick).	
2-8-JAX 49	(14:23) (Shotgun) R.Tannehill pass short middle to J.Landry to JAX 39 for 10 yards (P.Thompson).	P16
1-10-JAX 39	(13:45) (Shotgun) R. Tannehili pass incomplete short middle to R. Matthews.	
1 20 14 7 40	PENALTY on MIA-J.James, Offensive Holding, 10 yards, enforced at JAX 39 - No Play.	
1~20-JAX 49 2-9-JAX 38	(13:38) (Shotgun) R.Tannehill pass short right to J.Landry to JAX 38 for 11 yards (P.Posluszny). (12:52) (Shotgun) R.Tannehill pass incomplete deep right to K.Stills.	
3-9-JAX 38	(12:52) (Shotgun) R. Tannenill pass incomplete deep right to R. Stills. (12:45) (Shotgun) R. Tannehill pass incomplete deep right to G. Jennings.	
4-9-JAX 38	(12:45) (Punt formation) PENALTY on MIA-M.Darr, Delay of Game, 5 yards, enforced at JAX 38 - No Play.	
4-14-JAX 43	(12:37) (Punt formation) M.Darr punts 43 yerds to end zone, Center-J.Denney, Touchback,	
Jacksonville Jagua		
1-10-JAX 20	(12:30) B.Bortles pass incomplete deep right to M.Lee [T.Fede].	
2-10-JAX 20	(12:24) (Shotgun) B.Bortles pass incomplete short middle to R.Greene.	
3-10-JAX 20	(12:20) (Shotgun) B.Bortles pass incomplete short left to R.Greene.	
4-10-JAX 20	(12:16) (Punt formation) B.Anger punts 55 yards to MIA 25, Center-C.Tinker, J.Landry to MIA 24 for -1 yards (N.Marshall),	
Miami Dolphins at 1-10-MLA 24	(12:06) (Shotgun) R.Tannehill pass short right to J.Landry pushed ob at MIA 35 for 11 yards (P.Thompson).	
1-10-MIA 35	(12:30) (Shotgun) R. Tannehill sacked at MIA 27 for -8 yards (sack split by S.Brown and R.Miller).	P17
2-18-MIA 27	(11:31) (Shotgun) PENALTY on MIA-R. Tannehill, Delay of Game, 5 yards, enforced at MIA 27 - No Play.	
2-23-MIA 22	(10:25) (Shotgur) R. Tannehill pass deep middle to R. Matthews to MA 39 for 17 yards (A. Colvin).	
3-6-MIA 39	(9:50) (Shotgun) R. Tannehill pass incomplete short middle to J. Landry (P. Thompson).	
4-6-MIA 39	Jacksonville challenged the incomplete pass ruling, and the play was Upheld. The ruling on the field stands. (Timeout #1.) (9:39) (Punt formation) M.Darr punts 51 yards to JAX 10, Center-J.Denney. R.Greene ran ob at JAX 34 for 24 yards.	
Jacksonville Jaguar		
1-10-JAX 34	(9:23) T.Yuldon left end to JAX 33 for -1 yards (J.Jenkins).	
2-11-JAX 33	(8:42) (Shotgun) B.Bortles pass incomplete short right to M.Lewis.	
3-11-JAX 33	(8:39) (Shotgun) B.Bortles pass incomplete deep right to A.Robinson.	
4-11-JAX 33	(8:30) (Punt formation) B. Anger punts 34 yards to MIA 33, Center-C. Tinker, out of bounds.	
	PENALTY on MIA-Z.Bowman, Offensive Holding, 10 yards, enforced at MIA 33.	
Miami Dolphins at 8		
1-10-MIA 23 2-1-MIA 32	(8:21) (Shotgun) R.Tannehill pass short left to R.Matthews to MIA 32 for 9 yards (A.Colvin).	
Z-1-WILA 32	(7:44) (Shotgun) D.Williams up the middle to MIA 34 for 2 yards (M.Bennett). PENALTY on MIA-D.Thomas, Offensive Holding, 10 yards, enforced at MIA 32 - No Play.	
2-11-MLA 22	(7:29) (Shotgun) R. Tannehill pass short left to D. Williams ran ob at MIA 25 for 3 yards.	
3-8-MIA 25	(6:59) (Shotgun) R. Tannehill pass incomplete short right to K. Stills [P. Posluszny].	
4-8-MIA 25	(6:53) (Punt formation) M.Durr punts 53 yards to JAX 22, Center-J.Denney, fair catch by R.Greene.	
	PENALTY on MIA-D. Williams, Offensive Holding, 10 yards, enforced at JAX 22.	
Jacksonville Jaguar	9 at 6:45	
1-10-JAX 32	(6:45) (Shotgun) T. Yeldon up the middle pushed ob at JAX 38 for 6 yards (B.Grimes).	
2-4-JAX 38	(6:17) (Shotgun) T. Yeldon up the middle to JAX 40 for 2 yards (O. Vernon).	
3-2-JAX 40	(5:38) (Shotgun) B.Bortles sacked at JAX 34 for -6 yards (O.Vernon).	
1.10.111/16	PENALTY on MIA-W.Aikens, Illegal Use of Hands, 5 yards, enforced at JAX 40 - No Play.	×16
<u>1-10-JAX 45</u> 2-3-MIA 48	(5:16) B.Bortles pass short left to R.Greene to MIA 48 for 7 yards (J.Taylor).	
2-3-14124 46	(4:40) (Shotgun) T.Yeldon up the middle to MIA 46 for 2 yards (J.Jenkins; R.Jones). Timeout #2 by JAX at 03:52,	
3-1-MLA 46	(3:52) T. Yeldon up the middle to MIA 48 for -2 yards (K.Sheppard),	
4-3-MLA 48	(3:06) (Punt formation) B.Anger punts 40 yards to MIA 8, Center-C.Tinker, fair catch by J.Landry.	
Miami Dolphins at 3		
1-10-MIA 8	(3:02) (Shotgun) R. Tannehill sacked at MIA 1 for -7 yards (J.Odrick). FUMBLES (J.Odrick), recovered by MIA-J.Fox at MIA 1, J.Fox to MIA 1	
2-17-MIA 1	for no gain (C. Clemons). (2:17) (Shotgun) R. Tannehill pass incomplete short left to D. Williams (J. Odrick).	
3-17-MIA I	(2:12) (Shotgun) R. Tannehill pass short middle to J. Stoneburner to MIA 14 for 13 yards (P. Posluszny).	•
		1111 20
4-4-MLA 14	(2:00) (Punt formation) M.Darr punts 54 yards to JAX 32, Center-J.Denney, N.Marshall to JAX 34 for 2 yards (Z.Vigil),	
	Penalty on JAX-L. Reynolds, Offensive Holding, declined.	
Jacksonville Jagua	PENALTY on JAX-D. Skuta, Offensive Holding, 10 yards, enforced at JAX 34.	
1-10-JAX 24	(1:48) (Shotgun) B.Bortles pass short middle to M.Lee to JAX 42 for 18 yards (K.Misi; R.Jones).	P17
1-10-JAX 42	(1:22) (No Huddle, Shotgun) B.Bortles pass incomplete short middle to M.Lewis.	
2-10-JAX 42	(1:19) (Shotgun) B.Bortles pass deep left to A.Hurns ran ob at MIA 39 for 19 yards.	P18
1-10-MIA 39	(1:13) (Shotgun) B.Bortles pass incomplete short right to A.Hums.	
	PENALTY on JAX-M.Lee, Offensive Pass Interference, 10 yards, enforced at MIA 39 - No Play.	
1-20-MIA 49	(1:11) (Shotgun) B.Bortles pass short right to A.Hurns pushed ob at MIA 40 for 9 yards (B.Grimes).	
2-11-MLA 40	(1:06) (Shotgun) T.Yeldon up the middle to MIA 34 for 6 yards (J.Jenkins).	
	PENALTY on MIA-O.Vernon, Unnecessary Roughness, 15 yards, enforced at MIA 34.	X19
<u>1-10-MIA 19</u>	(:59) T.Yeldon left end to MIA 16 for 3 yards (K.Misi).	
	Timeout #1 by MIA at 00:54.	
2-7-MIA 16	(:54) T.Yeldon right end to MIA 10 for 6 yards (K.Misi).	
2.1.5414.10	Timeout #2 by MIA at 00:48.	
3-1-MIA 10	(:48) B.Pierce up the middle to MIA 10 for no gain (S.Paysinger).	
4-1-MLA 10	Timeout #3 by MIA at 00:43. (:43) (Field Goal formation) J.Myers 28 yard field goal is GOOD, Center-C.Tinker, Holder-B.Anger.	
	(143) (Field Goal formation) J.Myers 28 yard held goal is GOOD, Center-C. 1 thker, Holder-B.Anger. MIA 20 JAX 23, 9 plays, 66 yards, 1 penalty, 1:08 drive, 14:20 elapsed	
J.Myers kicks 65 ya	rds from JAX 35 to end zone, Touchback.	
Miami Dolphins at		
1-10-MIA 20	(:40) (Shotgun) R.Tannehill pass short middle to J.Landry to M1A 29 for 9 yards (T.Smith).	
2-1-MIA 29	(:40) R. Tannehill spiked the ball to stop the clock.	
3-1-MIA 29	(:26) (Shotgun) R.Tannehill pass incomplete short middle to G.Jennings (D.Skuta) [R.Davis].	
4-1-MIA 29	(:20) (Shotgun) R.Tannehill pass incomplete deep right to R.Matthews (T.Smith).	
Jacksonville Jagua		
1-10-MIA 29	(:15) B.Borties kneels to MLA 30 for -1 yards.	
END OF QUARTI	ER Time First Downs Efficiencies Score ^{P038} R P X T 3 Down 4 Down	
Miami Dolphins	$\begin{array}{cccccccccccccccccccccccccccccccccccc$	
Jacksonville Jagus	ars 23 6:32 0 2 2 4 0/4 0/0	

### **Final Defensive Statistics**

Miami Dolphins			Re	egular	Defens	ive Pl	ays					S	pecial [•]	Team	IS			Misc		
	TKL	AST	СОМВ	SK	/ YDS	TFL	Q	IN	PD	FF	FR	TKL	AST	FF	FR	BL	TKL	AST	FF	FR
J.Jenkins	9	3	12	0	0	2	0	0	0	0	0	0	0	0	0	0	0	0	0	0
R.Jones	8	3	11	0	0	1	0	0	0	0	0	0	0	0	0	0	0	0	0	0
B.Grimes	5	1	6	0	0	0	0	0	2	0	0	0	0	0	0	0	0	0	0	0
K.Misi	2	2	4	0	0	0	1	0	0	0	0	0	0	0	0	0	0	0	0	0
K.Sheppard	2	2	4	0	0	1	0	0	0	0	0	1	0	0	0	0	0	0	0	0
W,Aikens	2	2	4	0	0	0	0	0	0	0	0	0	0	0	0	0	0	0	0	0
M.Thomas	2	0	2	0	0	0	0	0	0	0	0	0	0	0	0	0	0	0	0	0
Br.McCain	1	1	2	0	0	0	0	0	1	0	0	0	0	0	0	0	0	0	0	0
J.Taylor	1	1	2	0	0	0	0	0	0	0	0	0	0	0	0	0	0	0	0	0
D.Shelby	1	1	2	0	0	0	0	0	0	0	0	0	0	0	0	0	0	0	0	0
O.Vernon	1	0	1	0	0	0	1	0	0	0	0	0	0	0	0	0	0	0	0	0
T.Fede	1	0	1	0	0	0	1	0	0	0	0	0	0	0	0	0	0	0	0	C
S.Paysinger	1	0	1	0	0	0	0	0	0	0	0	1	0	0	0	0	0	0	0	0
N.Suh	1	0	1	0	0	0	0	0	0	0	0	0	0	0	0	0	0	0	0	0
E.Mitchell	1	0	1	0	0	0	0	0	0	0	0	j o	0	0	0	0	0	0	0	0
D.Williams	0	0	0	0	0	0	0	0	0	0	0	1	0	0	0	0	0	0	0	0
Z.Vigil	0	0	0	0	0	Ö	0	0	0	0	0	1	0	0	0	0	0	0	0	0
J.Fox	0	0	0	0	0	0	0	0	0	0	0	j o	0	0	0	0	0	0	0	1
Total	38	16	54	0	0	ą	3	0	3	0	0	4	0	0	0	0	0	0	0	1

TKL = Tackle AST = Assist COMB = Combined QH=QB Hit IN = Interception PD = Pass Defense FF = Forced Fumble FR = Fumble Recovery

Jacksonville Jaguars			R	egular	Defensi	ive Pla	ays					S	pecial [•]	Team	IS			Misc		
	TKL	AST	СОМВ	SK	/ YD5	TFL	QH	IN	PD	FF	FR	TKL	AST	FF	FR	BL	TKL	AST	FF	FR
T.Smith	6	3	9	0	0	0	0	0	1	0	0	0	0	0	0	0	0	0	0	0
P.Posluszny	7	0	7	0	0	0	1	0	0	0	0	0	0	0	0	0	0	0	0	0
A.Colvin	5	1	6	0	0	0	0	0	0	0	0	0	0	0	0	0	0	0	0	0
J.Sample	5	0	5	0	0	0	0	0	0	0	0	0	0	0	0	0	0	0	0	0
S.Brown	4	1	5	0.5	4	0	1	0	0	0	0	1	0	0	0	0	0	0	0	0
D.McCray	2	2	4	0	0	0	0	0	0	0	0	0	0	0	0	0	0	0	0	0
J.Odrick	2	0	2	1	7	0	1	0	1	1	0	0	0	0	0	0	0	0	0	0
D.Skuta	2	0	2	0	0	1	0	0	1	0	0	0	0	0	0	0	0	0	0	0
P.Thompson	2	0	2	0	0	0	0	0	1	0	0	0	0	0	0	0	0	0	0	0
C.Smith	1	1	2	0	0	0	0	0	0	0	0	0	0	0	0	0	0	0	0	0
J.Evans	1	1	2	0	0	1	0	0	0	0	0	0	0	0	0	0	0	0	0	0
T.Alualu	1	0	1	0	0	0	1	0	0	0	0	0	0	0	0	0	0	0	0	0
D.House	1	0	1	0	0	0	0	0	0	0	0	0	0	0	0	0	0	0	0	0
C.Clemons	1	0	1	0	0	1	0	0	0	0	0	0	0	0	0	0	0	0	0	0
R.Miller	0	1	1	0.5	4	0	1	0	0	0	0	0	0	0	0	0	0	0	0	0
R.Davis	0	0	0	0	0	0	1	0	1	0	0	1	0	0	0	0	0	0	0	0
L.Reynolds	0	0	0	0	0	0	0	0	0	0	0	2	0	0	0	0	0	0	0	0
N.Marshall	0	0	0	0	0	0	0	0	0	0	0	1	0	0	0	0	0	0	0	0
Total	40	10	50	2	15	3	6	0	5	1	0	5	0	0	0	0	0	0	0	0

### Miami Dolphins vs Jacksonville Jaguars 9/20/2015 at EverBank Field Ball Possession And Drive Chart

### Miami Dolphins

#	Time Rec <b>d</b>	Time Lost	• • • • • •	How Ball Obtained	Drive Began	# Play	Yds Gain	Yds Pen	Net Yds	1st Down	Last Scrm	How Given Up
1	9:21	7:16	2:05	Kickoff	MIA 20	5	50	0	50	1	JAX 30	Field Goal
2	3:20	1:42	1:38	Kickoff	MIA 24	3	2	0	2	0	MIA 26	Punt
3	14:44	10:08	4:36	Punt	MIA 20	10	56	0	56	2	 JAX 24	
4	5:03	1:48	3:15	Kickoff	MIA 18	7	67	15	82	4	* JAX 10	Touchdown
5	1:16	0:18	0:58	Punt	MIA 45	6	31	0	31	1	JAX 24	Missed FG
6	15:00	10:28	4:32	Kickoff	MIA 20	8	90	-10	80	5	* JAX 5	Touchdown
7	6:30	4:09	2:21	Punt	MIA 20	4	7	15	22	1	MIA 42	Punt
8	1:59	12:30	4:29	Punt			 36	-15	 21	2	JAX 43	
9	12:06	9:23	2:43	Punt	MIA 24	4	20	-5	15	1	MIA 39	Punt
10	8:21	6:45	1:36	Punt	MIA 23	3	12	-10	2	0	MIA 25	Punt
11	3:02	1:48	1:14	Punt	MIA 8	3	6	0	6	0	MIA 14	Punt
12	0:40	0:15	0:25	Kickoff	MIA 20	4	9	0	9	0	MIA 29	Downs

(278) Average MIA 23

#	Time Recd	Time Lost		How Bali Obtained	Drive Began	# Play	Y <b>d</b> s Gain	Yds Pen	Net Yds	1st Down	Last Scrm	How Given Up	
1	15:00	9:21	5:39	Kickoff	JAX 18	10	77	5	82	5	* MIA 3	Touchdown	
2	7:16	3:20	3:56	Kickoff	JAX 20	8	71	0	71	2	* MIA 9	Field Goal	
3	1:42	14:44	1:58	Punt	JAX 28	4	20	0	20	1	JAX 48		V PROVINCE LE
4	10:08	5:03	5:05	Kickoff	1AX 9	9	96	-5	91	3	MIA 46	Touchdown	
5	1:48	1:16	0:32	Kickoff	JAX 20	3	-2	0	-2	0	JAX 18	Punt	
6	0:18	0:00	0:18	Missed FG	JAX 32	3	11	17	28	2	MIA 40	Field Goal	
7	10:28	6:30	3:58	Kickoff	JAX 20	8	43	-10	33	2	MIA 47	Punt	
8	4:09	1:59	2:10	Punt	JAX 22	3	6	-10	-4	0	JAX 18	Punt	
9	12:30	12:06	0:24	Punt	JAX 20		0	0	0	0	 JAX 20		
.0	9:23	8:21	1:02	Punt	JAX 34	3	-1	0	-1	0	JAX 33	Punt	
1	6:45	3:02	3:43	Punt	JAX 32	5	15	5	20	1	MIA 48	Punt	
.2	1:48	0:40	1:08	Punt	JAX 24	9	61	5	66	3	* MIA 10	Field Goal	
.3	0:15	0:00	0:15	Downs	MIA 29	1	-1	0	-1	0	MIA 29	End of Game	
				(350) Ave	erage JAX 27								
ir	side opp	ponent's	20										·
me	of Poss	ession b	y Quar	ter				1st	: 7	2nd	Згď	4th OT	Total
		mi Dolohi						2.42		.40	0.57	0.70	2015

	r daseasion by Quarter	130	∡1iu	aru	401	UI	TULA
Visitor	Miami Dolphins	3:43	8:49	8:52	8:28		29:52
Home	Jacksonville Jaguars	11;17	6:11	6:08	6:32		30:08
Kickoff	Drive NoStart Average	Dolphins: 5	- MIA 20	ſ	aguars: 5 -	JAX 17	

### **Miscellaneous Statistics Report**

### Miami Dolphins vs Jacksonville Jaguars 9/20/2015 at EverBank Field

### Ten Longest Plays for Miami Dolphins

Yards	Qtr	Play Start	Play Description
48	1	1~10-MIA 20	(9:21) (Shotgun) R.Tannehill pass deep right to R.Matthews to JAX 32 for 48 yards (J.Sample).
41	2	3-2-MIA 45	(3:05) (Shotgun) R.Tannehill pass deep middle to J.Cameron to JAX 29 for 26 yards (J.Sample). PENALTY on JAX-D.Skuta, Face Mask (15 Yards), 15 yards, enforced at JAX 29.
36	3	1-10-MIA 32	(14:18) (Shotgun) R.Tannehill pass deep middle to J.Landry to JAX 32 for 36 yards (T.Smith).
22	2	2-9-MIA 46	(1:11) (Shotgun) R.Tannehill pass deep middle to R.Matthews to JAX 32 for 22 yards (P.Posluszny).
19	2	1-10-MIA 18	(4:55) (Shotgun) R.Tannehill pass short middle to J.Cameron to MIA 37 for 19 yards (D.McCray).
18	2	3-3-MIA 27	(13:20) (Shotgun) R.Tannehill pass short right to J.Landry to MIA 45 for 18 yards (D.House). MIA-B.Albert was injured during the play.
17	2	3-1-JAX 46	(12:12) (Shotgun) R.Tannehill pass short middle to J.Cameron to JAX 29 for 17 yards (S.Brown).
17	4	2-23-MIA 22	(10:25) (Shotgun) R.Tannehill pass deep middle to R.Matthews to MIA 39 for 17 yards (A.Colvin).
14	3	2-11-JAX 33	(12:26) (Shotgun) R.Tannehill pass short right to R.Matthews to JAX 19 for 14 yards (D.McCray).
13	3	1-10-JAX 19	(11:45) (Shotgun) R.Tannehill pass short left to J.Landry pushed ob at JAX 6 for 13 yards (A.Colvin).
Topla	aact	Disus for Jack	

### Ten Longest Plays for Jacksonville Jaguars

Yards	Qtr	Play Start	Play Description
52	1	1-10-JAX 32	(S:16) B.Borties pass deep left to A.Robinson to MIA 16 for 52 yards (W.Aikens).
46	2	3-5-MIA 46	(5:10) (Shotgun) B.Bortles pass deep left to A.Robinson for 46 yards, TOUCHDOWN [K.Misi].
36	1	1-10-MIA 47	(11:53) B.8ortles pass deep right to A.Robinson to MIA 11 for 36 yards (B.Grimes).
28	2	3-5-JAX 14	(8:48) (Shotgun) B.8ortles scrambles right end ran ob at JAX 42 for 28 yards (W.Aikens).
24	3	3-16-JAX 14	(9:22) (Shotgun) B.Bortles pass deep middle to A.Hurns to JAX 38 for 24 yards (R.Jones).
21	4	2-11-MIA 40	(1:06) (Shotgun) T.Yeldon up the middle to MIA 34 for 6 yards (J.Jenkins).
19	4	2-10-JAX 42	(1:19) (Shotgun) B.Bortles pass deep left to A.Hurns ran ob at MIA 39 for 19 yards.
18	4	1-10-JAX 24	(1:48) (Shotgun) B.Bortles pass short middle to M.Lee to JAX 42 for 18 yards (K.Misi; R.Jones).
16	1	3-2-JAX 37	(12:32) (Shotgun) B.Bortles pass short right to A.Hurns to MIA 47 for 16 yards (R.Jones).
12	1	1-10-JAX 28	(1:42) M.Lee right end to JAX 40 for 12 yards (J.Jenkins).

Touchdown S	Scoring Information	Offense	Defense	Special Teams	
VI5ITOR	Miami Dolphins	2	0	0	
HOME	Jacksonville Jaguars	2	0	0	
Player Scorin	ig Information				

	a www.mg.maaan															
Club	Player	TD	Rush TD	Rec K TD	O TD	Punt In TD	t TD	Fum TD	Misc TD	FG	ХР	2Pt Rush	2Pt Rec	Sfty	Points	
MIA	A.Franks	0	0	0	0	0	0	0	0	2	2	0	0	0	8	
MIA	J.Stoneburner	0	0	1	0	0	0	0	0	0	0	0	0	0	6	
MIA	D.Williams	0	0	1	0	0	0	0	0	0	0	0	0	0	6	
JAX	A.Robinson	0	0	2	0	0	0	0	0	0	0	0	0	0	12	
JAX	J.Myers	0	0	0	0	0	0	0	0	3	2	0	0	0	11	

Possession Detail	First Ha	alf	Second I	Half	Game	е
	Visitor	Home	Visitor	Ноте	Visitor	Home
Largest Lead	0	11	0	3	0	11
Drives Leading	. 0	5	0	1	0	6
Time of Possession Leading	0:00	11:49	0:00	0:15	0:00	12:04
Largest Deficit	-11	0	-3	0	-11	0
Drives Trailing	5	0	2	0	7	0
Time of Possession Trailing	12:32	0:00	4:57	0:00	17:29	0:00
Times Score Tied Up		0		1 .		1
Lead Changes		1		1		2

## CONTROL OF CONTROL OF

# **2015 JACKSONVILLE JAGUARS**

# **REGULAR SEASON GAME-BY-GAME STATISTICS**

Passing		ш	<b>B.Bortles</b>	(0-												
Date	Opponent	Att	Cmp Yds	Yds	Cmp%		Yds/Att TD TD% INT	₽	TD%	Г	INT% LG	C	Sack	Sack/Lost	Rating	bu
9/13	Carolina	40	22	183	55.0	0	4.58	-	2.5	2	5.0	27		5/14	S	54.5
9/20	Miami	33	18	273	54.5	5	8.27	2	6.1	0	0.0	52		0/0	10	102.2
TOTALS		73	40	456	54.	8	6.25	ო	4.1	7	2.7	52		5/14	~	6.1
Rushing			т.Ү	T.Yeldon				8.8 8	<b>B.Bortles</b>				D.Rol	D.Robinson		
Date O	Opponent	°N N	Yds	Avg	Avg LG TD	6	٩	Yds	Avg LG TD	G	Ð	٩	Yds	Avg LG TD	ß	Ð
9/13 C	Carolina	12	51	4.3	14	0	4	26	6.5	12	0	5	19	3.8	9	0
9/20 Miami	iami	25	70	2.8	12	0	2	27	13.5	28	0	-	ი	9.0	ი	0
TOTALS		37	121	3.3	14	0	9	53	8.8	28	0	9	28	4.7	6	0
Rushing			Σ	M.Lee				8.8	<b>B.</b> Pierce				ອ ບ	<b>C.Grant</b>		
Date O	Opponent	°N N	Yds	Yds Avg LG TD	G	2	No	Yds	Avg LG TD	C	D	٩	Yds Avg LG TD	Avg	Ľ	Ð
9/13 Ca	Carolina		ļn	Inactive			0	0	0	ł	0	0	0	0	;	0
9/20 Miami	iami	-	12	12 12.0	12	0	ო	4	1.3	ო	0	-	-	1.0	~	0
TOTALS		~	12	12.0	12	0	e	4	1.3	ო	0	~	-	1.0	-	0

# **2015 JACKSONVILLE JAGUARS**

# **REGULAR SEASON GAME-BY-GAME STATISTICS**

Receiving			A.Hurns	ns					R.Greene	ene					A.Robinson	son		
Date Opponent	Tar	Rec	Yds.	Avg.	Ľ	Ð	Tar	Rec	Yds.	Avg.	Ľ	Ð	Tar	Rec	Yds.	Avg.	Ľ	₽
9/13 Carolina	7	S	60	12.0	24	0	13	7	28	4.0	9	-	9	-	27	27.0	27	0
9/20 Miami	4	4	68	17.0	24	0	4	2	7	3.5	~	0	12	9	155	25.8	52	2
TOTALS	1	6	128	14.2	24	0	17	6	35	3.9	7	-	18	2	182	26.0	52	7
Deceiving			T Valdon	20					R Waltors	ore					D Pobineon	000		
Deto Dunonot	Ĕ		Valo V	Ave	( -	Ę	, G H			Ave	( -	Ê	, F		CP/	Ave	( -	Ê
Date Opponent	lar	Kec	r as.	Avg.	ב	2	lar	Rec	ras.	Avg.	ב	ב	lar	Rec	ras.	Avg.	ב	2
9/13 Carolina	4	ო	16	5.3	~	0	0	N	17	8.5	13	0	N	2	26	13.0	15	0
9/20 Miami	4	ო	13	4.3	5	0			Not o	Not on Team				0	0	0	0	0
TOTALS	8	9	29	4.8	7	0	7	2	17	8.5	13	0	7	2	26	13.0	15	0
Receiving			M.Lee	ē					<b>B.Pierce</b>	ce					C.Grant	nt		
Date Opponent	Tar	Rec	Yds.	Avg.	Ъ	Ð	Tar	Rec	Yds.	Avg.	G	£	Tar	Rec	Yds.	Avg.	G	₽
9/13 Carolina			lna	Inactive			2	-	4	4.0	4	0	-	-	5	5.0	5	0
9/20 Miami	4	2	27	13.5	18	0		0	0	0	0	0		0	0	0	0	0
TOTALS	4	7	27	13.5	18	0	2	~	4	4.0	4	0	-	-	5	5.0	5	0
Receiving			T.Alualu	alu					<b>C.Harbor</b>	oor					<b>M.Lewis</b>	/iS		
Date Opponent	Tar	Rec	Yds.	Avg.	С Г	þ	Tar	Rec	Yds.	Avg.	G	₽	Tar	Rec	Yds.	Avg.	С Ц	₽
9/13 Carolina		0	0	0	0	0	~	0	0	0.0	0	0		0	0	0	0	0
9/20 Miami	-	-	e	3.0	С	0		0	0	0	0	0	4	0	0	0.0	0	0
TOTALS	-	-	ი	3.0	ო	0	-	0	0	0.0	0	0	4	0	0	0.0	0	0
Receiving			N.Jacobs	sdo														
Date Opponent	Tar	Rec	Yds.	Avg.	Ľ	₽												
9/13 Carolina	-	0	0	0.0	0	0												
9/20 Miami		0	0	0	0	0												
TOTALS	-	0	0	0.0	0	0												

## **REGULAR SEASON GAME-BY-GAME STATISTICS 2015 JACKSONVILLE JAGUARS**

Punt Returns		£	<b>R.Greene</b>	ß				ż	<b>N.Marshall</b>	le		
Date Opponent	No.	Yds.	Avg.	ß	ы Б	P	No.	Yds.	Avg. LG FC TD	Ľ	Ч	P
9/13 Carolina	-	6	9.0 9 2 0	ი	2	0	0	0	0000	0	0	0
/20 Miami	7	30	15.0	24	2	0	-	2	2.0	2	0	0
TOTALS	ę	39	13.0	24	4	0	-	7	2.0	7	0	0
(O Returns			C.Grant									
Date Opponent	No.	Yds.	Avg.	ß	ы С	₽						
/13 Carolina	-	40	40.0 40 0 0	40	0	0						
9/20 Miami	7	46	23.0	24	0	0						
rotals	e	86	28.7	40	0	0						

Punting				B.A	<b>B.Anger</b>				
Date		No.	Yds.	Avg.	TΒ	In20	۲G	Net	
9/13	Carolina	£	231	46.2	0	7	56	37.0	
9/20		7	317	45.3	-	-	56	38.9	
TOTALS		12	548	45.7	<del></del>	e	56	38.1	
Placekic	king			7	.Myers				

Placel	kicking				ſ	J.Myers				
Date	Opponent	ко	KO Yds TB	ТB	XP Att XP	ХΡ	FG Att FG	Ð	Long	Points
9/13	Carolina	ო	195	ო	-	0	2	-	22	(1)
9/20	Miami	5	340	ო	7	2	က	ო	58	<b>~</b>
TOTAL	S	8	535	9	ო	7	2	4	58	14

### TEAM GAME-BY-GAME Statistics Regular Season week 3 at New England

GAME
ME-BY-(
ISE GAI
OFFEN
S 1995
AGUAR
VILLE JA
CKSON
JAC

		FIR	FIRST DOWNS	NNS	<b>3</b> RD	тот. (	TOT. OFFENSE		RUSHING	<b>DNI</b>		-	PASSING	(5		4	PUNTS P	PEN. FI	FUM.	Tot. Tot.	ند					
Wk. Date Opp	Ţ	Tot Rı	Run Pass	ss Pen	N DOWN	Yards Plays	ays Avg.		Yards Att.	. Avg.	Net	Sacks	Gross	Att./ (	Cmp./	Int. A	Avg. Y	Yards Lo	-ost F	Pts. TD	Rn	Ps Rt	Sfty PAT	T 2PT FGs	is T.O.P.	Ŀ.
1 9/ 3 vs HOU	[L] 1C	9 (	4	0	2/12	146 52	2.8	101	L 22	4.6	45	4-24	69	26/ 3	10/	1 8	8-43.1 6	6-30 2-	2-1	0	0	000	0/0 0	) - 1/2	2 24:16	16
2 9/10 at CIN	[L] 14	1	∞	1	7/17	259 66	3.9	119	9 29	4.1	140	7-39	179	30/	12/	1 6	6-41.5 7	7-59 1-	1-1	[7 2	-	1 0	0 2/2	- 1/	1 29:	58
3 9/17 at NYJ	[L] 2(	1.	.9	ŝ	7/17	251 74		146	35	4.2	105	6-33	138	33/	15/	1 6	6-46.5 8	8-44 3-	3-2	10 1	0	1 0	0 1/1	. 1/	1 27:	18
4 9/24 vs GB	[L] 15	2	10	1	5/15	201 57	3.5	76	23	3.3	125	5-31	156	29/	16/	3	8-45.4 8	8-52 0-	0-0	14 2	0	2 0	0 2/2	0/0 - ;		60
5 10/ 1 at HOU	[W] 16	5	7	4	1/8	219 50	4.4	68	20	3.4	151	3-23	174	27/ 3	15/	1	•	7-58 2-		17 2	-	1 0	0 2/2	- 1/1		52
6 10/ 8 vs PIT	[W] 17	7 6	10	1	3/14	267 63	4.2	96	29	3.3	171	4-18	189	30/	17/	0 8	8-48.5 5		1-0	20 2	-	1 0	0 2/2	1	,	06
7 10/15 vs CHI	[L] 26	5 7	16	ŝ	6/13	409 72		121	1 23	5.3	288	1-14	302	48/ 3	30/	1 1				27 3	0	3 3	0 3/3	5 - 2/4	,	10
8 10/22 at CLE	[W] 24	1.1.	6	ŝ	12/17	315 74	4.3	159	9 45	3.5	156	1-8	164	28/	16/	1 3	3-37.0 1	-		23 3	-	1 1	0 2/3	3 - 1/1		24
9 10/29 at PIT	[L] 14	1 4	6	1	2/14	229 60	3.8	84	20	4.2	145	7-44	189	33/	18/	5 0			2-1 7	1	0	1 0	0 1/1	0/0	0 28:36	36
11 11/12 vs SEA	[L] 19	9 10	9	ŝ	2/7	266 51	5.2	161	L 28	5.8	105	3-16	121	20/	13/	1 3	3-46.3 9	9-75 2-	2-1	30 3	7	1 0	0 3/3	3/3		57
12 11/19 at TB	[L] 19	9 6	12	1	5/13	350 59	5.9	87	23	3.8	263	3-10	273	33/	24/	1 6	-	6-42 1-	1-0	16 2	-	1 0	0 1/1	. 0/1 1/1	,	00
13 11/26 vs CIN	[L] 18	\$	13	1	4/12	295 58	5.1	78	20	3.9	217	4-28	245	34/	18/	1 4		8-104 4-	4-1	L3 1	0	1 0	0 1/1	- 2/4		26
14 12/ 3 at DEN	[L] 15	3	11	0	3/12	260 52	5.0	69	21	3.3	191	3-7	198	28/	15/	15	5-43.2 1	10-67	-1	23 3	0	1 2	0 2/2	0/1	1/1 28:	13
15 12/10 vs IND	[L] 2,	7 7	16	4	7/13	424 66	6.4	126	5 25	5.0	298	2-14	312	39/	26/	1 2	-	6-55 1-	l-1	31 4	-	3 0	0 4/4		1/2 31::	18
16 12/17 at DET	[L] 15	7	9	2	5/11	235 51	4.6	109	20	5.5	126	3-34	160	28/	13/	4	3-45.3 8	8-67 1-	1-1	0	0	000	0/0 0	/0 - 0/	1 23:	59
17 12/24 vs CLE	[W] 18	36	11	1	3/10	373 57	6.5	105	5 27	3.9	268	1-7	275	29/ 2	17/	0 5	5-38.0 7	7-49 0-	0-0	24 2	1	1 0	0 1/1	. 1/1 3/3	3 28:08	38
Totals	4-12 283		100 154	4 29	74/205	4,495 962	2 4.7	1,705	05 410	1 4.2	2,790	57-354	3,144	495/ 3	275/	15 8	82-43.8 1	121-970 2	23-13 2	275 31	6	193	0 27/	27/28 1/3 2(	20/27 28:37	37

## JACKSONVILLE JAGUARS 1995 DEFENSE GAME-BY-GAME

		FIR	FIRST DOWNS	NNS	<b>3</b> RD	TOT. (	TOT. OFFENSE	-	RUSHING	ŊŊ		-	PASSING	(7		-	UNTS P	EN.	FUM.	Tot. T	Tot.					
Wk. Date Opp	Τc	Tot Ri	Run Pass	ss Pen	n DOWN	Yards Plays	iys Avg.	Yards	Att.	Avg.	Net	s	Gross	Att./	Cmp./	lnt. ⊿		ards I	Lost	Pts. T	0 8	Ps	Rt Sfty		2PT FGs	Т.О.Р
1 9/ 3 vs HOU	[L] 14	8	9	0	6/16	240 64	3.8	160	41	3.9	80	0-0	80	23/	13/	0	9-44.4 1	69-01	3-1	10 1	0	Ч	00	1/1	- 1/1	35:44
2 9/10 at CIN	[L] 17	7 5	11	Ч	6/14	346 63	5.5	118	30	3.9	228	3-19	247	30/	20/	0	9	-49	2-2	24 3	-	2	00	3/3	- 1/2	30:02
3 9/17 at NYJ	[L] 23	3	18	2	7/15	375 69		79	26	3.0	296	0-0	296	43/	27/	1	Ξ,	-46 (	0-0	27 3	0	e	00	3/3	- 2/2	32:12
4 9/24 vs GB	[L] 16	5	10	Ч	9/16	322 61	5.3	129	29	4.4	193	2-9	202	30/	20/	1 4	0,		2-0	24 3	1	7	00	3/3	- 1/2	33:51
5 10/ 1 at HOU	[W] 19	6	6	Ч	11/19	297 77	3.9	91	28	3.3	206	2-19	225	47/	27/	1			3-2	16 1	0	Ч	00	1/1	- 3/4	34:08
6 10/ 8 vs PIT	[W] 16	5	6	c	3/13	350 58		68	23	3.0	282	0-0	282	35/	19/	0	Ξ,		3-1	16 1	0	Ч	00	1/1	- 3/3	27:54
7 10/15 vs CHI	[L] 23	6~	13	Ч	8/14	380 62	6.1	135	33	4.1	245	0-0	245	29/	17/	0	~	-46 (	0-0	30 3	0	ŝ	000	3/3	- 3/3	28:50
8 10/22 at CLE	[W] 20	33	14	e	6/12	387 59		89	24	3.7	298	1-1	299	34/	20/	2	9		2-2	15 1	0	Ч	00	0/0	0/1 3/3	27:36
9 10/29 at PIT	[L] 20	6	6	2	3/10	316 58	5.4	138	33	4.2	178	0-0	178	25/	17/	0 (	0		2-1	24 3	-1	7	00	3/3	- 1/1	31:24
11 11/12 vs SEA	[L] 26	5 12	2 12	2	8/14	481 73	9.9	246	40	6.2	235	2-9	244	31/	18/	1		0-129	1-0	47 6	4	7	0 1	6/6	- 1/1	34:05
12 11/19 at TB	[L] 17	1.	15	Ч	2/9	246 54	4.6	145	33	4.4	101	1-2	103	20/	/6	0 (		-20 (	0-0	17 2	2	0	00	2/2	- 1/1	29:00
13 11/26 vs CIN	[L] 21	-	12	2	6/13	323 66	4.9	113	27	4.2	210	0-0	210	39/	19/	3		4-98 (	0-0	17 2	-	-	00	2/2	- 1/1	29:34
14 12/ 3 at DEN	[L] 20	۲ ۲	13	0	8/13	397 67	5.9	111	33	3.4	286	0-0	286	34/	22/	1		-10	2-2	31 4	0	4	00	4/4	- 1/1	31:17
15 12/10 vs IND	[L] 15	6	9	0	8/13	219 52	4.2	91	35	2.6	128	1-1	129	16/	/6	0	0	-72 (	0-0	41 5	5	7	1 0	5/5	- 2/2	28:42
16 12/17 at DET	[L] 28		1 13	4	7/14	386 71	5.4	156	41	3.8	230	2-3	233	28/	19/	0		-51	1-1	44 5	m	7	00	5/5	- 3/3	36:01
17 12/24 vs CLE	[W] 26	6 9	17	0	9/17	450 76	5.9	134	28	4.8	316	3-9	325	45/	28/	, 1 . 1	2-50.5 7	-20	1-1	21 3	5	Ч	000	3/3	- 0/1	31:52
Totals	4-12 320		121 177	7 22	107/222	5,515	1,030 5.4	2,003	504	4.0	3,512	17-72	3,584	509/	304/	13 6	61-42.0 1	102-958	22-11	404 4	46 17	28	10	45/45	0/1 27/31	31 31:23

JACKSONVILLE JAGUARS 1996 OFFENSE GAME-BY-GAME

		FIRS	FIRST DOWNS	VNS	3 RD	01	TOT. OFFENSE	ENSE	ĸ	RUSHING	5		-	PASSING	(7		ā	UNTS PI	PEN.	FUM.	Tot.	Tot.					
Wk. Date Opp	Tot	Run	n Pass	ss Pen	DOWN	Yards	Plays	Avg.	Yards	Att.	Avg.	Net	Sacks	Gross	Att./ 0	Cmp./	Int. A	Avg. Ya	/ards	Lost	Pts.	Ð	Rn Ps	¥	Sfty PAT	2PT FGs	T.O.P.
1 9/ 1 vs PIT	[W] 22	7	12	ŝ	10/16	313	71	4.4	119	36	3.3	194	4-18	212	31/ 2	20/	2 5	~	t-35	1-0	24	3	1 2	0 0	3/3	- 1/1	35:06
2 9/ 8 vs HOU	[L] 26	7	18	1	1/6	370	61	6.1	72	21	3.4	298	2-4	302	38/	27/	2 1 [.]			2-1	27	3	1 2	0 0	3/3	- 2/3	31:15
3 9/15 at OAK	[L] 14	2	6	ŝ	2/13	270	61	4.4	69	21	3.3	201	3-16	217	37/ 1	18/	2 7.		8-58	1-0	ŝ	0	0 0	0 0	0/0	- 1/1	31:41
4 9/22 at NE ot	[L] 12	1	11	0	5/14	442	52	8.5	29	11	2.6	413	2-19	432	39/ 2	23/	1 5			2-1	25	3	0 3	0 0	2/2		24:58
5 9/29 vs CAR	[W] 22	10	11	1	8/14	378	68	5.6	179	38	4.7	199	3-15	214		15/	1 6			2-1	24	ся С	2 1				34:59
6 10/6 at NO	[L] 22	2	12	e	6/15	382	70	5.5	141	34	4.1	241	1-9	250		<u> 8/</u>	0 Э			3-2	13	1 (	0 1	0 0			37:19
7 10/13 vs NYJ	[W] 10	2	7	1	5/14	289	51	5.7	72	23	3.1	217	5-31	248	23/ 1	14/	0 7			2-0	21	2 (	0 2	0 0			26:57
8 10/20 at STL	[L] 36	10	24	2	11/14	538	87	6.2	118	33	3.5	420	2-1	421		17/	5			2-1	14	2	2 0	0 0			41:34
9 10/27 at CIN	[L] 19	∞	10	1	5/13	338	63	5.4	149	28	5.3	189	4-26	215	31/ 3	18/	2 7-			2-0	21	3	1 2	0 0			28:24
11 11/10 vs BAL	[W] 22	ŝ	17	2	4/12	418	63	6.6	86	20	4.3	332	6-22	354		24/	1 4			1-1	30	3	2 1	0 0			26:27
12 11/17 at PIT	[L] 20	2	14	4	3/13	239	71	3.4	78	18	4.3	161	6-54	215		18/	2 8-	8-43.4 1.	12-84	5-2	ŝ	0	00	0 0	0/0	- 1/1	33:21
13 11/24 at BAL ot	[W] 23	ß	16	2	9/16	374	75	5.0	82	27	3.0	292	2-14	306		28/	2 4			1-0	28	3	1 2	0 0			35:25
14 12/ 1 vs CIN	[W] 19	ŝ	16	0	3/11	422	58	7.3	99	23	2.9	356	1-0	356		21/	0.3-			1-0	30	2 (	0 1	1 0		1/1 5/5	27:22
15 12/ 8 at HOU	[W] 19	∞	∞	ŝ	6/14	279	63	4.4	114	35	3.3	165	3-7	172		15/	0 3-	3-47.3 2 ⁻	2-10	1-1	23	2	2 0	0 0		- 3/4	30:44
16 12/15 vs SEA	[W] 18	7	10	1	5/12	351	60	5.9	133	31	4.3	218	3-13	231		/61	0.3-		2-21	2-0	20	2 (	0 2	0 0		- 2/3	30:35
17 12/22 vs ATL	[W] 21	8	13	0	4/11	357	64	5.6	143	32		214	3-8	222	29/ 1	18/	0 3-	3-45.0 1-	1-3	0-0	19	1 1	1 0	0 0		- 4/4	30:43
Totals	9-7 325	6	208	3 27	87/208	5,760	1,038	5.5	1,650	431		4,110	50-257	4,367	557/ 3	353/	20 69	69-43.7 1	127-1006	29-10	325	33 1	13 19	1 0	27/27	5/6 30/36	5 31:18
WC 12/28 at BUF	[W] 18	ŝ	13	0	7/17	409	20	5.8	184	35	5.3	225	2-14	239	33/	18/	2		6-42	0-0	30	ŝ	1 1	1 0	3/3	- 3/4	33:06
DIV 1/ 4 at DEN	[W] 22	6	11	7	8/15	443	67	9.9	203	36	5.6	240	2-5	245	29/	18/	ά Ο		3-18	0-0	30	ŝ	12	0	3/3	- 3/3	32:24
AFC 1/12 at NE	[L] 18	9	12	0	5/14	289	72	4	101	33	3.1	188	1-2	190	38/	20/	2 5	5-36.4 4	4-23	3-2	9	0	0	0	0/0	- 2/2	34:43

## JACKSONVILLE JAGUARS 1996 DEFENSE GAME-BY-GAME

		Ē	FIRST DOWNS	SNW	<b>3</b> RD		TOT. OFFENSE	:FENSE	R	RUSHIN	U		4	ASSING			ā			UМ. т	Tot. T	Tot.						
Wk. Date Opp	ĭ	Tot	Run Pa	Pass Pen	n DOWN	V Yards	ds Plays	's Avg.	Yards	Att.	Avg.	Net		Gross	Att./	Cmp./	Int. A			_	Pts. T	TD Rn	n Ps	¥	Sfty P4	AT 2PT	. FGs	T.O.P.
1 9/ 1 vs PIT	[W] 13	3	~ 5	0	3-12	187	52	3.6	101	25	4.0	86		107	23/	12/	1 6-				0	0	0	0	0/0	- 0	3/3	24:54
2 9/ 8 vs HOU	[L] 21	1	3 1(	3 2	6-11	401	54	7.4	181	31	5.8	220		226	22/	14/	0 2-				4	-1	m				2/2	28:45
3 9/15 at OAK	[L] 18	3)	1.	2 1	5-13	331		5.7	134	30	4.5	197		200	27/	18/	2 5-				7 2	0	1			- 2	1/1	28:19
4 9/22 at NE ot	[L] 26	5	9 14	4 3	7-17	353	79	4.5	123	31	4.0	230		255		77/	1 2-				8	1	1					37:38
5 9/29 vs CAR	[W] 2	1	l 14	4 6	5-13	272	63	4.3	57	21	2.7	215		261		17/	0 7-				4	0	7			2 1/1		25:01
6 10/ 6 at NO	[L] 11	1	9	2	3-11	197	47	4.2	36	19	1.9	161		161		15/	1 6-				7	1	1				1/1	22:41
7 10/13 vs NYJ	[W] 24	-+ 	11	4	8-17	367		5.0	91	30	3.0	276		276		23/	2 4-				7 2	0	7				1/2	33:03
8 10/20 at STL	[r] 9	u)	3	1	4-10	204	39	5.2	83	20	4.2	121		129		/6	1 5-				7	0	1			2 -	1/1	18:26
9 10/27 at CIN	[L] 16	5	1.	1 0	9-17	267	-	4.0	60	31	1.9	207		249		20/					8	1	7				0/0	31:36
11 11/10 vs BAL	[W] 24	- -	3 12	14 1	4-10	387		5.8	152	36	4.2	235		253		17/	0 5-				27 3	0	m	0	0 3/	۔ ع	2/2	33:33
12 11/17 at PIT	[L] 15	51	9 6	0	7-15	198		3.4	108	32	3.4	06		109		12					8	-1	7					26:39
13 11/24 at BAL ot	[W] 29	6	7 15	93	8-15	460	81	5.7	104	30	3.5	356		366		31/	0 3-				5	-	0			0		33:41
14 12/ 1 vs CIN	[W] 27	7	10 1(	5 1	6-13	485		6.9	172	31	5.5	313		313		23/					3	0	e					32:38
15 12/ 8 at HOU	[W] 21	1	7 14	4 0	5-11	361	62	5.8	74	20	3.7	287		308		24/	1 3-				17 2	-	1					29:16
16 12/15 vs SEA	[W] 19	3 6	3 1(	10 1	6-14	306	62	4.9	159	29	5.5	147		156		16/	1 4-				31	0	-					29:25
17 12/22 vs ATL	[W] 21		10 11	1 0	7-12	309	58	5.3	146	31	4.7	163		172		17/	0 4-				7 2	1	1					29:17
Totals	9-7 31	316 1	110 18	181 25	93/211	1 5,095	95 993	5.1	1,781	447	4.0	3,314		3,551	/	291/	13 7:				335 3	37 9	24	4		(/35 1/2		28:42
WC 12/28 at BUF	[W] 19	9	т ,	14 0	5-15	308	68	4.5	92	29	3.2	216	3-30	246	36/	22/	15				3	1	-	1	0 3/	, m	2/2	26:54
DIV 1/4 at DEN	[W] 21	-	ï	13 1	6-12	351	60	5.9	126	21	6.0	225	1-1	226	38/	25/	0	5-42.6 8-(	8-64 1-	1-0 2	27 4	1	7	0	0 1/	1/2 1/2	0/0	27:36
AFC 1/12 at NE	[L] 13	~	7 2	0	2-13	234	59	4.0	73	24	3.0	161	2-17	178	33/	20/	1 6				20 2	1	0	7	0 2/	5	2/3	25:17

ЧE
Ā
קי
₽.
щ
≥ a
G
JSE
Ē
Ë
0
<u>-66</u>
H
ARS
Š
β
Ē
Ξ
Ž
õ
KS
AC

		FIRS	FIRST DOWNS	<b>NNS</b>	3 RD	F	<b>TOT. OFFENSE</b>	NSE	£	RUSHING	IJ			PASSING	U			PUNTS	PEN.	FUM	. Tot.	t. Tot.						
Wk. Date Opp	Tot	Run	n Pass	is Pen	DOWN	Yards	Plays	Avg.	Yards	Att.	Avg.	Net	Sacks	Gross	s Att./	/ Cmp./	·/ Int.	. Avg.	Yards	Lost	Pts.	P	Rn	Ps	Rt Sf	Sfty PAT	2PT FGs	5 T.O.P.
1 8/31at BAL	[W] 19	9	13	0	7/14	411	63	6.5	108	31	3.5	303	3-14	317	29/	23/	0	5-45.2	11-64	1-1	28	4	2	2	0 0	4/4	- 0/1	. 31:59
2 9/ 7 vs NYG	[W] 22	7	12	e	6/17	375	75	5.0	123	39	3.2	252	1-0	252	35/	23/	0	6-51.5	9-71	1-1	40	4	4	0	0 0	4/4	- 4/4	
4 9/22 vs PIT	[W] 23	Ŋ	16	2	9/17	343	72	4.8	40	26	1.5	303	3-25	328	43/	25/	0	1-38.0	4-35	0-0	30	ŝ	1	٦.	1 0	3/3	- 3/5	33:55
5 9/28 at WAS	[L] 11	e	∞	0	3/13	204	56	3.6	70	22	3.2	134	3-19	153	31/	16/	2	3-46.0	7-68	0-0	12	0	0	0	0 0	0/0	- 4/4	
6 10/ 5 vs CIN	[W] 21	∞	10	ß	6/12	308	63	4.9	160	33	4.8	148	3-16	164	27/	14/	0	5-50.6	5-40	1-0	21	ŝ	0	e S	00	3/3	- 0/1	
7 10/12 vs PHI	[W] 21	12	∞	1	2/7	306	48	6.4	149	24	6.2	157	4-6	163	20/	15/	0	4-48.5	7-35	2-1	38	S	S	0	0 0	5/5	- 1/1	
8 10/19 at DAL	[L] 15	e	11	1	5/11	271	51	5.3	42	18	2.3	229	2-13	242	31/	21/	1	5-53.8	10-98	0-0	22	ŝ	0	ŝ	0 0	2/2	1/1 0/0	
9 10/26 at PIT ot	[L] 16	e	11	2	4/14	267	58	4.6	73	23	3.2	194	4-20	214	31/	15/	1	7-36.1	11-69	3-0	17	2	0	7	0 0	2/2	- 1/1	
10 11/ 2 at TEN	[W] 17	7	6	1	6/16	290	65	4.5	135	31	4.4	155	3-14	169	31/		1	4-51.8	6-65	1-1	30	e	1	٦.	1 0	3/3	- 3/5	
11 11/ 9 vs KC	[W] 16	∞	∞	0	0/8	332	51	6.5	150	27	5.6	182	3-17	199	21/	/6	1	7-42.3	5-39	1-1	24	ŝ	2	1	0 0			
12 11/16 vs TEN	[W] 21	9	14	Ч	8/15	352	68	5.2	103	36	2.9	249	2-18	267	30/		0	5-45.2	4-58	2-2	17	2	1	1	0 0			
13 11/23 at CIN	[L] 20	7	12	Ч	3/10	415	58	7.2	135	24	5.6	280	1-6	286	33/	20/	Ч	1-56.0	5-41	2-2	26	2	Ч	1	0 0	2/2	- 4/4	
14 11/30 vs BAL	[W] 23	7	14	2	7/16	404	72	5.6	91	31	2.9	313	1-4	317	40/	25/	1	2-41.5	11-122	0-0	29	2	1	1	0 0	2/2	- 5/5	
15 12/ 7 vs NE	[L] 23	10	12	Ч	8/15	341	73	4.7	107	27	4	234	4-17	251	42/	25/	0	3-38.3	9-63	2-2	20	ŝ	0	7	1 0	2/2	0/1 0/1	
16 12/14 at BUF	[W] 20	Ŋ	15	0	4/13	388	65	6.0	91	31	2.9	297	2-20	317	32/	24/	1	4-38.5	3-35	0-0	20	2	2	0	0 0	2/2	- 2/2	
17 12/21 at OAK	[W] 20	9	14	0	4/11	417	60	7.0	143	31	4.6	274	1-9	283	28/	19/	0	4-36.8	3-11	1-0	20	2	0	5	0 0	2/2	- 2/2	28:25
Totals	11-5 308	3 103	3 187	7 18	82/209	5,424	866	5.4	1,720	454	3.8	3,704	40-218	3922	504/	/ 313/	6,	66-44.9	9 110-914	11-11 t	1 394	t 43	20	20	30	41/41	1/2	31/36 29:40
WC 12/27 at DEN	[L] 14	m	6	2	3/10	237	49	4.8	50	14	3.6	187	3-16	203	32/	18/	-	4-29.5	9-54	1-1	17	7	Ļ	0	1 0	2/2	- 1/1	19:01

## JACKSONVILLE JAGUARS 1997 DEFENSE GAME-BY-GAME

JACKSONVILLE JAGUARS 1998 OFFENSE GAME-BY-GAME

	T.O.P.	29:50	29:44	33:51	32:54	20:54	34:02	26:13	28:04	24:10	31:11	25:16	29:25	35:39	29:51	26:28	26:13	28:59	32:00	20:44
	2PT FGs	- 1/1	- 0/2	- 1/2	- 2/2	- 0/1	- 3/3	- 1/2	- 1/1		J/1 3/3		- 2/2	- 3/3	- 2/2	- 1/1	0/0 -	1/2 21/26	0/1 4/4	- 1/1
		3/3	3/3	3/3	3/3	4/4	1/1	3/3	9/9		-	• •	4/4	4/4	1/1	1/1	3/3		1/1 0	3/3
	Sfty	0	0	0	0	0	0	0	0	0	0	0	0	0	0	0	0	0	0	•
	Ps Rt	0	L 1	0	0	0	0	0	5	- 1	0	0	0	0	0	0	0	24 4	•	0
	Rn	-	-	-	-	2	-	0	2	-	с С	-	7	5	1	0	2	19	-	0
Tot.	₽	ŝ	ŝ	ŝ	e	4	Ч	e	9	e	e	7	4	4	Ч	Ч	e	47	7	m
Tot.	Pts.	24	21	24	27	28	16	24	45	24	29	15	34	37	13	10	21	392	25	24
FUM.	Lost	4-1	0-0	1-1	1-1	1-0	1-0	2-1	0-0	1-1	1-0	1-1	0-0	0-0	1-0	3-2	1-0	8 18-8	2-0	1-1
PEN.					10-72													121-898	25	24
PUNTS		5-43.0	4-36.8	8-38.0	3-51.3	7-44.7	5-52.4	4-39.5	3-45.0	5-46.2	6-50.3	6-49.8	6-45.5	2-40.5	6-50.7	8-43.6	7-42.4	85-45.0	6-44.8	3-37.0
	./ Int.	2	0	0	2	Ч	0	0	Ч	0	0	e	0	0	Ч	7	0	12	0	m
	Cmp./	22/	11/	25/	17/	12/	16/	28/	15/	/6	22/	18/	19/	15/	18/	12/	10/	269/	14/	12/
	Att./	35/	18/	34/	28/	18/	28/	46/	22/	21/	37/	42/	35/	24/	29/	27/	19/	463/	34/	31/
PASSING	Gross	207	126	376	155	213	119	353	258	146	248	212	244	228	178	88	192	3,343	161	156
	Sacks	1-0	2-15	3-11	2-6	2-14	3-15	7-71	2-5	2-11	3-18	1-8	1-1	1-7	2-6	4-19	3-24	39-231	2-13	0-0
	Net	207	111	365	149	199	104	282	253	135	230	204	243	221	172	69	168	3,112	148	156
J	Avg.	4.8	4.0	4.8	4.0	8.1	3.9	4.1	3.5	4.2	5.1	3.7	2.7	4.8	3.0	4.9	3.9	4.3	4.3	4.3
RUSHING	Att.	33	38	32	37	23			32			26		43		28	33	487	37	22
R	Yards /	160	145	5	148									`	69	138	129	2,102 4	160	ы
ISE	Avg. Y	5.3 1	1.5 1.		4.4 1.										4.5 6	3.5 1	5.4 1	5.3 2,	1.2	1.7 9.
TOT. OFFENSE	Plays /	<u> </u>	~													,			~	~
T0T.	Yards Pl	7 69	5 58		7 67		3 65		t 56				2 65				7 55	5,214 989	3 73	L 53
	_	t 367	256		5 297											3 207	5 297		308	251
3 RD	n DOWN	7/17	6/13	4/17	8/15	2/10	7/16	5/17	5/10	4/13	7/16	9/16	7/17	8/13	4/12	3/13	8/15	94/220	7/18	4/12
NNS	Pass Pen	0	e	, -	. 3	Ч	0	-	2	0	0	-1	1	4	2	ŝ	-	3 23	2	1
FIRST DOWNS	Run Pa	11	7	16	10	9	6		10		10	10	14	8	6	ŝ	7	11 153	6	8
FIRS		10	6	4	9 6	S.	5		8		∞	2 6	1	t 12	4	6	8	37 111	• 6	5
	Tot	[W] 21	[W] 19	[W] 21	[W] 19	[W] 12	[L] 16	[L] 24	[W] 20	[W] 14	[W] 18	[L] 17	[W] 16	[W] 24	[L] 15	[L] 15	[W] 16	11-5 287	[W] 17	[L] 14
	Date Opp	9/6 at CHI	9/13 vs KC	9/20 vs BAL	9/27 at TEN	10/12 vs MIA	10/18 at BUF	10/25 at DEN	11/ 1 at BAL	11/ 8 vs CIN	11/15 vs TB	11/22 at PIT	11/29 at CIN	12/ 6 vs DET	12/13 vs TEN	12/20 at MIN	12/28 vs PIT	ls	1/3 vs NE	1/10 at NYJ
	Wk.	Ч	2	e	4	9	7	8	6	10	11	12	13	14	15	16	17	Totals	WC	DIV

## JACKSONVILLE JAGUARS 1998 DEFENSE GAME-BY-GAME

	T.O.P.	30:10	30:16	26:09	27:06	39:06	25:58	33:47	31:56	35:50	28:49	34:44	30:35	24:21	30:09	33:32	33:47	31:01	28:00	39:16
	FGs	3/4	3/3			0/1	1/1			1/1							1/2		1/1	2/2
	2PT	'	1	1	0/1	'	·	·	0/2	1/1	ı	ı	'	0/1	1	0/1	1	1/6		
		2/2	1/1	1/1	1/1	3/3	2/2	4/4	1/1	0/0	3/3	3/3	2/2	1/1	1/1	5/5	0/0	30/30	1/1	4/4
	Rt Sfty	0	0	0	0	0	0	0	0	0	0	0	0	0	0	0	0	40	•	0
	Ps	0	0	н П	5	5	н Т	н Т	m	ц	с С	-	н Т	2	- -	4	0	23 4	•	н П
نہ	Rn	-	-	0	0	Ч	Ч	e	0	0	0	0	-	0	0	-	0	6	-	m
t. Tot.	s. TD	2		-	2	۳	2	4	<del>س</del>		m	m	2	2		9	0	8 36	-	4
M. Tot.	t Pts	23	16	• •	22			37		11			17	22	16	20	e	17 338	5	
FUM	Lost	2-2	3-2	0-0	3-1	1-1	1-1	0-0	5-4	4-1	1-1	0-0	3-2	0-0	1-1	0-0	1-1		4-2	2-2
PEN.		4-26																	9	5-38
PUNTS	Avg.	4-45.5	4-43.3	10-49.1	3-50.3	6-41.7	5-39.2	3-41.7	4-32.5	6-41.2	6-45.8	7-36.9	4-49.8	3-39.3	4-48.3	5-48.6	4-41.0	78-43.5	8-47.3	2-34.5
	/ Int.	0	0	-	2	-	0	0	-	-	2	0	2	0	-	0	2	13	7	1
	Cmp./	16/	23/	17/	17/	30/	18/	21/	27/	24/	10/	25/	24/	14/	22/	20/	17/	325/	21/	24/
(5	Att./	27/	37/	34/	33/	49/	39/	35/	34/	40/	24/	36/	43/	33/	39/	37/	37/	577/	44/	36/
PASSING	Gross	189	263	248	208	323	228	295	243	235	194	208	234	250	232	244	174	3,768	190	284
	Sacks	0-0	2-10	2-16	4-29	2-16	1-1	0-0	2-12	4-35	2-8	0-0	1-10	5-38	2-9	1-7	2-18	30-209	2-19	2-6
	Net	189	253	232	179	307	227	295	231	200	186	208	224	212	223	237	156	3,559	171	278
(7	Avg.	3.9		3.2						4.4			5.5	5.5	4.9	5.5	5.7	t.4	l.8	3.9
SUIHSUR	Att. /	34	25		50	80	53		53				54	52	7	33	36	450 4	61	6
RI	Yards /	132	111	-	40	57	110			118	22	121	31	120	131	180	205	8	5	[51
SE	Avg. Y	5.3 1			3.8 4				6.1 1			1.7 1		5.5 1	.2	5.9 1	4.8 2	5.3 2	.2	.6
TOT. OFFENSE	Plays /		ы т		6	4	ۍ ۳				-,	1	58	60 5	сл сл		-	1,057 5	65 3	5
TOT.	Yards Pl	1 6.	4 62	3.0	9	4 79	7 63		7 59		3 59		-		4 68	7	1 75	6	-	5
		321	364	313	219	374	337	465	357	318	343	32	355	33	35	417	361		206	429
<b>3</b> RD	DOWN	5/13	3/11	2/15	5/13	6/14	8/15	6/14	5/10	4/16	4/13	9/18	5/15	6/15	6/15	4/12	3/13	81/222	5/15	10/14
S	Pen	-	7	0	2	7	ŝ	2	2	2	0	0	2	-	0	2	7	23	0	7
IRST DOWNS	Pass	9	14	∞	6	16	12	12	14	12	ഹ	13	12	12	13	12	∞	178	11	17
FIRST	Run	6	7	e	4	7	7	10	9	S	∞	S	9	ŝ	7	11	10	108	m	11
	Tot	] 16	] 23	] 11	] 15	] 25	22	24	] 22	] 19	] 13	18	] 20	] 16	20	25	] 20	5 309	] 14	29
		≥	≥	≥	2	2	Ξ	Ξ	≥	<u>[</u> ]	[≥	Ξ	≥	`≥`	Ξ	Ξ	[×]	11-5	2	
	ddo	E	's KC	's BAL	t TEN	l0/12 vs MIA	10/18 at BUF	10/25 at DEN	11/ 1 at BAL	.1/ 8 vs CIN	L1/15 vs TB	11/22 at PIT	.1/29 at CIN	L2/ 6 vs DET	.2/13 vs TEN	L2/20 at MIN	L2/28 vs PIT		/ 3 vs NE	1/10 at NYJ
	Date	9/6 at (	9/13 vs KC	9/20 vs BAI	9/27 at TEN	10/12	10/18	10/25	11/1	11/8	11/15	11/22	11/29	12/6	12/13	12/20	12/28	s	1/ 3	1/10
	Wk.	1.	2	ŝ	4	9	7	∞	6	10	11	12	13	14	15	16	17	Totals	WC	DIV

JACKSONVILLE JAGUARS 1999 OFFENSE GAME-BY-GAME

	T.O.P.	35:02	38:09	32:06	28:47	32:33	32:24	30:01	34:24	32:51	27:52	32:35	36:06	27:35	31:44	21:30	37:37	31:57	35:23	28:24
	2PT FGs	1/1 4/4			- 2/2	- 3/3	1/1 3/3					2/2 0/0		- 2/2	- 1/3	0/0 -	- 1/3	4/5 31/38	- 2/3	0/0 -
		3/3	1/1	2/2	1/1	1/1	1/1	5/5	3/3	0/0	5/5	2/2	2/2	3/3	3/3	2/2	3/3	37/37	8/8	2/2
	Rt Sfty	2 0	0	1	0 2	000	000	000	0		1 0	1 0		0		1 0	000			0 0
	Rn Ps	1 1	2 0	0	0 1	1 0	1	3 2	0 3	0	2 2	1 2	1 1	3 0	2 1	1 0	2 1	20 16	3 4	1 1
Tot. Tot.	Pts. TD	41 4	22 2	19 2	17 1	16 1		41 5			41 5	30 4	20 2			14 2	24 3	396 42	62 8	14 2
FUM.	Lost	0-0	1-1	2-1	0-0	2-1	0-0	0-0	1-0	1-0	0-0	1-1	3-1	4-0	1-1	1-0	1-1	18-7	1-1	5-4
PEN.	Yards	6-57	5-35	9-79	5-32	7-67	7-55	2-16	5-40	4-30	4-50	8-41	9-98	3-20	4-57	4-29	8-49	90-755	7-51	9-100
PUNTS	Avg.	5-43.4	3-47.7	5-45.8	8-41.5	7-45.9	4-44.0	2-44.5	4-41.8	9-42.6	2-26.0	6-43.2	5-29.6	7-41.1	3-43.0	6-38.5	2-48.0	78-41.8	5-39.0	3-45.3
	p./ Int.	0	0	æ	1	0	0				1		0			æ	0	/ 11	1	7
	Att./ Cmp./	1/ 22/	2/ 20/	2/ 22/	5/ 10/	5/ 21/	3/ 24/					47/ 27/						35/ 320/	20/ 12/	-
ASSING	Gross A											338 4						5	277 20	
PAS												3-10 3								
	S	2-	2-	۰	÷	2-	٥	2-	Ϋ́	<del>ر</del>	Ϋ́	Ϋ́	2-	Ϋ́	Ļ	4				
	. Net	247	200	232	80	197	222	194	215	85		328					,	3,495	263	216
RUSHING	t. Avg	2.9	4.7	4.2	3.5	3.7	3.1	5.4			5.1	2.4			5.5	3.6	3.8	4 4.1	5.6	6.3
RUS	Yards Att.	, 34	4 46	33	4 35	5 34	33 33	33 34		, 26	9 27		8 34		33 33	18	135 36	091 514	257 46	144 23
ц			2 214	9 137	3 124							2 60							6 25	6 14
TOT. OFFENSE	Plays Avg.	67 5.3	0 5.3	75 4.9	61 3.3	1 4.	66 4.9			61 2.:	2 8.0		73 6.4		67 6.0	55 4.3	77 5.7	1,085 5.1	68 7.(	4 5.0
тот.	Yards P	344 6	414 8	•	204 6	322 7	325 6						466 7				440 7	5,586 1		360 6
<b>3</b> RD	DOWN	2/13	7/16	6/16	3/15	7/17	7/14		• •	6/19	3/7	9/18			6/14		8/14	92/230	8/16	3/10
/NS	Pass Pen	11 0	14 1	14 1	5 2	5	16 1	13 0	12 0	6 2	17 4	20 1	15 2		13 0	8	19 1	194 21	10 1	13 2
FIRST DOWNS	Run Pas	~	12	~	9	11	4	10		1	6	m	~	6	~	ß	10	116 19	10	ы
FIRS	rot Ru	18	27	22	13	16	21	23	20	6	30	24	24	18	20	16	30	331 1	21	20
	~	[×]	2	Ξ	[>]	[>]	[>]	[>]	<u>[</u> ]	<u>[</u> ]	<u>[</u> ]	[]	<u>[</u> ]	[×]	[>]	Ξ	[>]	14-2	2	Ξ
	Date Opp	9/12 vs SF	9/19 at CAR	9/26 vs TEN	.0/ 3 at PIT	.0/11 at NYJ	10/17 vs CLE	10/31 at CIN	11/ 7 at ATL	l1/14 vs BAL	11/21 vs NO	L1/28 at BAL	L2/ 2 vs PIT	12/13 vs DEN	.2/19 at CLE	12/26 at TEN	1/ 2 vs CIN		1/15 vs MIA	1/23 vs TEN
	Wk. D	1	2	ŝ	4 1	5 1	6 1	8 1			11 1:		13 1.	14 1.	15 1.	16 1	17	Totals	Div.	AFC 1

## JACKSONVILLE JAGUARS 1999 DEFENSE GAME-BY-GAME

Wk. Date Opp         Tot         Run         Pass         Pen         DOWN           1 $9/12$ vs SF         [W]         11         3         6         2 $1/14$ 2 $9/19$ at CAR         [W]         16         5         11         0 $2/9$ 3 $9/26$ vs TEN         [U]         15         2         12         1 $4/13$ 4 $10/3$ at PIT         [W]         14         5         8         1 $5/16$ 5 $10/11$ at NVI         [W]         14         5         8         1 $5/16$ 6 $10/12$ vs CLE         [W]         14         5         8         1 $5/16$ 8 $10/31$ at CIN         [W]         14         4         10 $2/14$ 9 $11/7$ vs CLE         [W]         14         4         10 $2/14$ 10 $11/14$ vs BAL         [W]         13         4         1 $2/14$ 11 $11/21$ vs NO         [W]         13         4         3         1 $2/14$ 13 <th></th> <th>I UI. UFFENSE</th> <th>RUSHING</th> <th>ŋ</th> <th></th> <th>PASSING</th> <th></th> <th></th> <th>PL</th> <th>UNTS PEN.</th> <th>FUM</th> <th>Tot.</th> <th>Tot.</th> <th></th> <th></th> <th></th> <th></th> <th></th>		I UI. UFFENSE	RUSHING	ŋ		PASSING			PL	UNTS PEN.	FUM	Tot.	Tot.					
9/12 vs SF       [W]       11       3       6       2         9/19 at CAR       [W]       16       5       11       0         9/26 vs TEN       [U]       15       2       12       1         10/ 3 at PIT       [W]       16       5       11       0         10/11 at NY       [W]       14       5       8       1         10/11 at NY       [W]       14       5       8       1         10/11 at NY       [W]       14       5       8       1         10/11 at NY       [W]       14       4       10       2         11/14 vs BAL       [W]       14       4       10       2         11/128 at BAL       [W]       13       4       8       1         11/21 vs DEN       [W]       14       3       11       2         11/28 at BAL       [W]       14       3       10       2         11/28 at BAL       [W]       15       5       12       1         11/28 at BAL       [W]       14       3       11       2         12/26 at TEN       [U]       26       9       15       2 <th>Yards Plays</th> <th>Avg. Ya</th> <th>Yards Att.</th> <th>Avg.</th> <th>Net Sack</th> <th>s Gross</th> <th>Att./</th> <th>Cmp./</th> <th>Int. Av</th> <th>Avg. Yards</th> <th>Lost</th> <th>Pts.</th> <th>þ</th> <th>Rn Ps</th> <th>R</th> <th>Sfty PAT</th> <th>2PT FGs</th> <th>T.O.P.</th>	Yards Plays	Avg. Ya	Yards Att.	Avg.	Net Sack	s Gross	Att./	Cmp./	Int. Av	Avg. Yards	Lost	Pts.	þ	Rn Ps	R	Sfty PAT	2PT FGs	T.O.P.
9/19 at CAR [W] 16 5 11 0 9/26 vs TEN [U] 15 2 12 1 10/ 3 at PIT [W] 14 5 8 1 10/11 at NY1 [W] 14 5 8 1 10/11 at NY1 [W] 13 6 7 0 10/17 vs CLE [W] 14 4 10 2 11/14 vs BAL [W] 14 4 10 0 11/14 vs BAL [W] 13 4 8 1 11/121 vs NO [W] 21 8 12 1 11/21 vs NO [W] 21 8 12 1 11/23 vs PIT [W] 15 3 10 2 12/13 vs DEN [W] 18 4 13 1 12/26 at TEN [L] 26 9 15 2	203 59	3.4 94	20	4.7	109 4-32		35/	14/	3 8-7	Ь	3-2	ŝ	0	000	0	0/0 0	- 1/1	24:58
9/26 vs TEN       [L]       15       2       12       1         10/ 3 at PIT       [W]       14       5       8       1         10/11 at NY1       [W]       14       5       8       1         10/17 vs CLE       [W]       13       6       7       0         10/17 vs CLE       [W]       16       4       10       2         10/31 at CIN       [W]       14       4       10       0         11/7 7 at ATL       [W]       10       1       9       0         11/14 vs BAL       [W]       13       4       8       1         11/128 at BAL       [W]       13       4       8       1         11/21 vs NO       [W]       14       3       10       2         11/21 vs DEN       [W]       14       3       10       2         11/23 vs DEN       [W]       18       4       3       10       2         12/26 at TEN       [V]       26       9       15       2       2       2	283 48	5.9 87	18	4.8			26/	16/	1 5-4		0-0	20	m	э Э	0	) 2/2	0/1 0/0	21:51
10/ 3 at PIT       [W]       14       5       8       1         10/11 at NY1       [W]       13       6       7       0         10/11 at NY1       [W]       13       6       7       0         10/11 at NY1       [W]       16       4       10       2         10/31 at CIN       [W]       16       4       10       2         11/1 7 at ATL       [W]       14       4       10       0         11/14 vs BAL       [W]       13       4       8       1         11/121 vs NO       [W]       21       8       12       1         11/21 vs DO       [W]       14       3       11       0         11/21 vs DFN       [W]       14       3       11       0         11/22 st PFI       [W]       15       3       10       2         12/26 at TEN       [V]       26       9       15       2	242 60	4.0 51	26				32/	17/	1 6-		2-1	20	7	0 2	0	) 2/2	'	27:54
10/11 at NYJ       [W]       13       6       7       0         10/17 vs CLE       [W]       16       4       10       2         10/31 at ClN       [W]       16       4       10       2         11/7 at ATL       [W]       14       4       10       0         11/14 vs BAL       [W]       13       4       8       1         11/121 vs NO       [W]       21       8       12       1         11/28 at BAL       [W]       14       3       11       0         11/28 at BAL       [W]       15       3       10       2         12/2 vs PIT       [W]       18       4       13       1         12/13 vs DEN       [W]       19       5       12       2         12/19 at CLE       [W]       19       5       12       2	216 67		7 31				32/	15/	1 6-7		4-1	ŝ	0	000	0	0/0 0	1	31:13
10/17 vs CLE       [W]       16       4       10       2         10/31 at ClN       [W]       14       4       10       2         11/7 at ATL       [W]       14       4       10       0         11/7 at ATL       [W]       13       4       8       1         11/14 vs BAL       [W]       13       4       8       1         11/21 vs NO       [W]       21       8       12       1         11/28 at BAL       [W]       14       3       11       0         11/28 at BAL       [W]       15       3       10       2         12/2 vs PIT       [W]       18       4       13       1         12/13 vs DEN       [W]       19       5       12       2         12/19 at CLE       [W]       19       5       12       2	230 66		24				38/	19/	2 7-4		1-0	9	0	000	0	0/0 0	1	27:27
10/31 at CIN       [W]       14       10       0         11/7 at ATL       [W]       10       1       9       0         11/14 vs BAL       [W]       13       4       8       1         11/14 vs BAL       [W]       13       4       8       1         11/21 vs NO       [W]       21       8       12       1         11/28 at BAL       [W]       14       3       11       0         11/28 at BAL       [W]       15       3       10       2         12/2 vs PIT       [W]       18       4       13       1         12/13 vs DEN       [W]       19       5       12       2         12/26 at TEN       [L]       26       9       15       2	243 55		3 28				23/	18/	0 7-∶		2-1	7	-	0	0	1/1	'	27:36
11/7 at ATL     [W]     10     1     9     0       11/14 vs BAL     [W]     13     4     8     1       11/21 vs NO     [W]     21     8     12     1       11/28 at BAL     [W]     14     3     11     0       11/28 at BAL     [W]     14     3     11     0       12/2 vs PIT     [W]     18     4     13     1       12/13 vs DEN     [W]     19     5     12     2       12/26 at TEN     [L]     26     9     15     2	300 63						36/	20/	2 4-€		1-1	10	-	0	0	1/1	1	29:59
11/14 vs BAL       [W]       13       4       8       1         11/21 vs NO       [W]       21       8       12       1         11/28 at BAL       [W]       14       3       11       0         11/28 at BAL       [W]       14       3       11       0         12/2 vs PIT       [W]       15       3       10       2         12/13 vs DEN       [W]       18       4       13       1         12/19 at CLE       [W]       19       5       12       2         12/26 at TEN       [L]       26       9       15       2	182 50		11				30/	17/	3 6-3		2-1	7	-	0	0	1/1	'	25:36
11/21 vs NO       [W]       21       8       12       1         11/28 at BAL       [W]       14       3       11       0         12/2 vs PIT       [W]       15       3       10       2         12/13 vs DEN       [W]       18       4       13       1         12/19 at CLE       [W]       19       5       12       2         12/26 at TEN       [L]       26       9       15       2	242 61						33/	17/	<u></u> ;-6 0		3-1	ŝ	0	000	0	0/0 0	,	27:09
11/28 at BAL         [W]         14         3         11         0           12/ 2 vs PIT         [W]         15         3         10         2           12/ 13 vs DEN         [W]         18         4         13         1           12/13 vs DEN         [W]         19         5         12         2           12/19 at CLE         [W]         19         5         12         2           12/26 at TEN         [L]         26         9         15         2	339 58						27/	18/	1 4-7		2-0	23	æ	3 3	0	) 2/2	0/1	32:08
12/ 2 vs PIT [W] 15 3 10 2 12/13 vs DEN [W] 18 4 13 1 12/19 at CLE [W] 19 5 12 2 12/26 at TEN [L] 26 9 15 2	280 59	4.7 81	22	3.7			34/	17/	1 5-3		4-2	23	7	0 2	0	) 2/2	1	27:25
12/13 vs DEN [W] 18 4 13 1 12/19 at CLE [W] 19 5 12 2 12/26 at TEN [L] 26 9 15 2	235 57						39/	19/	- <del>7</del> -9 0		2-0	9	0	000	0	0/0 0	,	23:54
12/19 at CLE [W] 19 5 12 2 12/26 at TEN [L] 26 9 15 2	358 61		27				33/	21/	2 6-4		4-0	24	e	1 2	0	3/3	'	32:25
12/26 at TEN [L] 26 9 15 2	269 67		20				41/	24/	0 8-7		1-1	14	2	1	0	) 2/2	'	28:16
	476 76		8 37	4.0	328 0-0	328	39/	26/	0 4-7		0-0	41	ъ	0 5	0	) 5/5	- 2/2	38:30
17 1/ 2 vs CIN [W] 13 6 5 2 1	236 44	5.4 110	0 18	6.1			23/	13/	2 5-3		0-0	7	1	1 0	0	0 1/1	-	22:23
Totals 14-2 248 72 159 17 7	72/215 4,334 951	4.6 1,4	1,444 373	3.9		e	521/	291/	19 96	96-41.4 93-728	31-11	217	24	6 18	0	) 22/2	2 0/2 17/18	~
Div. 1/15 vs MIA [W] 10 0 6 4 2/13	131 64	2.0 21	18		-,		41/	16/	2 9-	-39.6 9-88	6-5	2	-	0	0	1/1	0/0 -	24:37
17 8 7 2 3	289 58	5.0 17	7 34	5.2	112 1-0	-	23/	14/	1 5.		5	33	4	2 1	-	0 4/4	- 1/1	31:36

I         1         2         1         2         1         2         1         2         1         2         1         2         1         2         1         2         1         2         1         2         1         2         1         2         1         2         1         2         1         2         1         2         1         2         1         2         1         2         1         2         1         1         2         1         1         1         1         1         1         1         1         1         1         1         1         1         1         1         1         1         1         1         1         1         1         1         1         1         1         1         1         1         1         1         1         1         1         1         1         1         1         1         1         1         1         1         1         1         1         1         1         1         1         1         1         1         1         1         1         1         1         1         1         1         1         1
$ \begin{bmatrix}   1 & 22 & 6 & 12 & 4 & 8/15 & 326 & 66 & 4.9 & 96 & 32 & 3.0 & 230 & 1-1 & 231 & 33/ & 22/ & 0 & 6-4.8 & 5-50 & 3-0 & 28 & 4 & 1 & 3 & 0 & 0 & 4/4 & - & 0/0 \\ [W] 15 & 7 & 1 & 5/12 & 302 & 56 & 5.4 & 147 & 24 & 6.1 & 155 & 5-33 & 188 & 27/ & 13/ & 2 & 4-6.0 & 4-30 & 3-3 & 24 & 3 & 2 & 1 & 0 & 0 & 1/1 & 1/2 & 1/2 \\ [W] 17 & 6 & 10 & 1 & 6/14 & 334 & 57 & 5.9 & 117 & 31 & 3.8 & 217 & 2-11 & 228 & 24/ & 13/ & 0 & 5-38.2 & 4-40 & 1-0 & 13 & 1 & 1 & 0 & 0 & 0 & 0/1 & - & 2-3 \\ [W] 11 & 2 & 9 & 0 & 6/13 & 189 & 49 & 3.9 & 40 & 19 & 2.1 & 149 & 4-32 & 181 & 26/ & 15/ & 1 & 5-47.8 & 4-53 & 0-0 & 10 & 1 & 0 & 0 & 0 & 0/0 & - & 0/0 \\ [W] 11 & 2 & 9 & 0 & 6/13 & 189 & 49 & 3.9 & 40 & 19 & 2.1 & 149 & 4-32 & 181 & 26/ & 15/ & 1 & 5-47.8 & 4-53 & 0-0 & 10 & 1 & 0 & 1 & 0 & 1/1 & - & 1/2 \\ [W] 11 & 2 & 9 & 0 & 6/13 & 189 & 49 & 3.9 & 40 & 19 & 2.1 & 149 & 4-32 & 181 & 26/ & 15/ & 1 & 5-47.8 & 4-53 & 0-0 & 10 & 1 & 0 & 1 & 0 & 1/1 & - & 1/2 \\ [W] 11 & 2 & 9 & 0 & 6/13 & 139 & 3.9 & 30 & 157 & 4-14 & 171 & 22/ & 10/ & 1 & 5-36.2 & 6-40 & 3-3 & 17 & 2 & 1 & 0 & 1/1 & - & 1/2 \\ [W] 11 & 2 & 3 & 15 & 1 & 9/17 & 373 & 53 & 50 & 106 & 27 & 3.9 & 328 & 321 & 39/ & 22/ & 1 & 5-29.8 & 1-10 & 0-0 & 28 & 4 & 1 & 0 & 4/4 & - & 0/1 \\ \ \end{bmatrix}$

Wk.         Date         Opp           1         9/ 9 vs PIT         [W]           2         9/23 vs TEN         [W]           3         9/30 vs CLE         [U]           4         10/ 7 at SEA         [U]           6         10/18 vs BUF         [U]           7         10/28 at BAL         [U]           8         11/1 4 at TEN         [U]           10         11/18 at PIT         [U]           11         11/25 vs BAL         [U]           12         12/ 3 vs GB         [U]           13         12/ 9 at CIN         [W]           14         12/16 at CLE         [W]           15         12/33 at MIN         [W]           16         12/33 at MIN         [W]           17         1/6 at CHI         [U]           17         1/6 at CHI         [U]           17         1/7 b at CHI         [U]     <	<b>Tot</b> 116 116 114 114 114 119 119 117 117 117 117 117 117 117 117	<b>RRUN 8 8 8 8 8 8 8 8 8 8</b>	Pass         Pass <th< th=""><th>Pen         DOWN           1         4/12           2         2/12           1         4/12           1         3/10           2         3/11           3         3/11           1         4/12           2         3/11           1         4/12           2         3/11           1         4/12           1         4/12           1         8/16           1         8/16           1         8/16           1         3/11           1         8/16           1         3/11           1         3/11           1         3/11           1         3/11</th><th></th><th>Yards         Plays           299         56           329         60           329         60           259         58           259         58           259         58           336         51           341         51           3365         55           309         54           309         54           309         54           309         54           309         54           303         54           314         73           325         65           348         73           25         55           348         73           25         55           348         76           423         62           423         67           423         56           431         67           432         56           433         56</th><th>Avg. 5. 5. 3. 4. 4. 5. 5. 5. 5. 5. 5. 5. 5. 5. 5. 5. 5. 5.</th><th>Yards Yards 101 119 119 57 57 1115 81 70 70 75 62 62 128 214 182</th><th><b>Att.</b> 229 23 29 21 15 21 15 23 33 30 22 23 33 33 23 33 33 23 33 33 24 24 24 24 24 24 24 24 24 24 24 24 24</th><th></th><th>Net 198 210 161</th><th><b>Sacks</b> 1-0 3-25</th><th>Gross 198</th><th>Att./ C 26/ 1 27/ 1</th><th><b>Cmp./ Int</b> 15/ 0 17/ 0</th><th><b>rt. Avg.</b> 6-45.7 5-48.0</th><th></th><th></th><th></th><th><b>с. 10</b> м</th><th><b>R</b> 0 1 0 1 0</th><th>s Rt 0 0 1</th><th><b>Sfty P</b> 0 3/</th><th><b>РАТ 2РТ</b> 3/3 -</th><th></th><th><b>T.O.P.</b> 28:50 30:13</th></th<>	Pen         DOWN           1         4/12           2         2/12           1         4/12           1         3/10           2         3/11           3         3/11           1         4/12           2         3/11           1         4/12           2         3/11           1         4/12           1         4/12           1         8/16           1         8/16           1         8/16           1         3/11           1         8/16           1         3/11           1         3/11           1         3/11           1         3/11		Yards         Plays           299         56           329         60           329         60           259         58           259         58           259         58           336         51           341         51           3365         55           309         54           309         54           309         54           309         54           309         54           303         54           314         73           325         65           348         73           25         55           348         73           25         55           348         76           423         62           423         67           423         56           431         67           432         56           433         56	Avg. 5. 5. 3. 4. 4. 5. 5. 5. 5. 5. 5. 5. 5. 5. 5. 5. 5. 5.	Yards Yards 101 119 119 57 57 1115 81 70 70 75 62 62 128 214 182	<b>Att.</b> 229 23 29 21 15 21 15 23 33 30 22 23 33 33 23 33 33 23 33 33 24 24 24 24 24 24 24 24 24 24 24 24 24		Net 198 210 161	<b>Sacks</b> 1-0 3-25	Gross 198	Att./ C 26/ 1 27/ 1	<b>Cmp./ Int</b> 15/ 0 17/ 0	<b>rt. Avg.</b> 6-45.7 5-48.0				<b>с. 10</b> м	<b>R</b> 0 1 0 1 0	s Rt 0 0 1	<b>Sfty P</b> 0 3/	<b>РАТ 2РТ</b> 3/3 -		<b>T.O.P.</b> 28:50 30:13
9/ 9 vs PIT [W] 9/23 vs TEN [W] 9/23 vs SUF [W] 10/ 7 at SEA [W] 10/18 vs BUF [W] 110/18 vs BUF [W] 11/11 vs CIN [W] 11/14 at TEN [W] 11/14 at TEN [W] 11/14 at TEN [W] 11/14 at TEN [W] 11/16 at CIN [W] 12/16 at CIN [W] 12/16 at CHI [W] 12/30 vs KC [W] 12/30 vs FC [W] 9/30 vs CLE [W] 9/30 vs CLE [W]	16 14 14 14 14 19 19 19 19 19 19 19 19 19 19 19 19 19						5.3 7.4 7.5 7.4 7.5 7.4 7.5 7.5 7.5 7.5 7.5 7.5 7.5 7.5 7.5 7.5	101 119 57 57 115 81 70 70 70 75 62 62 62 128 128	• • • • • • • • • • • • • • • • • • • •		198 210 161	1-0 3-25	198		5/ 0 7/ C	6-45. 5-48.				ŝ	0 3 1 0 1	0 0 1		- '3		28:50 30:13
9/23 vs TEN [W] 9/30 vs CLE [U] 10/ 7 at SEA [U] 10/18 vs BUF [U] 11/18 at BAL [U] 11/11 vs CIN [W] 11/11 vs CIN [W] 11/12 sv BAL [U] 12/ 3 vs GB [U] 12/ 9 at CIN [W] 12/16 at CLE [W] 12/30 vs KC [U] 12/30 vs KC [U] 12/30 vs RC [U] 9/23 vs TEN [W] 9/30 vs CLE [U]	16 14 14 19 19 11 11 11 12 28 28 28 28						5.5 4.4 7.5 6.6 8.4 7.7 7 7 7 7 7 7 7 7 7 7 7 7 7 7 7 7 7	119 98 57 115 81 70 97 75 75 62 62 62 128 128	• • • • • • • • • • • • • • • • • • •		210 161	3-25			J /r	5-48.			2-20 21		1 0 0 1	0 1	, ,		0/1	30:13
9/30 vs CLE [1] 10/ 7 at SEA [1] 10/18 vs BUF [1] 11/4 at TEN [1] 11/1 vs CIN [W] 11/11 vs CIN [W] 11/12 sv BAL [1] 11/25 vs BAL [1] 12/3 vs GB [1] 12/30 vs KC [1] 12/30 vs KC [1] 1/6 at CHI [1] 12/30 vs KC [1] 1/6 at CHI [1] 9/2 vs PTT [W] 9/30 vs CLE [V]	14 18 19 19 19 11 11 11 12 28 23 28 28						4.5 4.4 7.7 7.6 8.8 8.4 7.0 8.4 8.6 8.8 7 7 7 7 7 7 7 7 7 7 7 7 7 7 7 7 7 7	98 57 115 81 81 70 97 75 62 62 62 128 128			161 190		235				0 3-20	4-2	2 13	1	0 1	1	л П	1/1 -	2/3	
10/ 7 at SEA [1] 10/18 vs BUF [1] 11/4 at TEN [1] 11/1 vs CIN [W] 11/11 vs CIN [W] 11/12 vs BAL [1] 11/12 vs BAL [1] 11/25 vs BAL [1] 12/3 vs GB [1] 12/30 vs KC [1] 12/30 vs KC [1] 12/30 vs KC [1] 12/30 vs KC [1] 9/30 vs CLE [V]	18 19 11 11 11 11 11 12 28 <b>28</b>						4.1 4.2 7.7 7.0 7.0 7.0 8.2 7 7 7 7 7 7 7	57 115 81 70 97 48 48 75 62 62 128 128 182			1 00	2-9	170	37/ 1	19/ 2	6-47.8	8 8-63	2-0	0 14	2			0 2/	- 2/2	0/1	24:20
10/18 vs BUF       [1]         10/28 at BAL       [1]         11/4 at TEN       [1]         11/1 vs CIN       [W]         11/11 vs CIN       [W]         11/11 vs CIN       [W]         11/11 vs CIN       [W]         11/12 sv BAL       [1]         11/12 sv BAL       [1]         11/25 vs BAL       [1]         11/25 vs BAL       [1]         12/3 vs GB       [1]         12/30 vs CC       [1]         12/30 vs CC       [1]         9/30 vs CLE       [W]	14 19 11 11 11 11 11 12 23 23 23 23 23						4.8 6.6 7.7 7.7 7.7 7.0 8.4 8.3 9.8 8.3 9.8 7 7	115 81 70 97 48 48 75 62 62 62 128 128 128			L J J	3-34	233	39/ 2	21/ 0	4-44.5	5 4-24	3-2	2 15	Ч	0 1	0	0	- 0/1	3/4	26:54
10/28 at BAL       [1]         11/4 at TEN       [1]         11/11 vs CIN       [W]         11/11 vs CIN       [W]         11/12 vs BAL       [1]         11/25 vs BAL       [1]         11/25 vs BAL       [1]         11/22 vs BAL       [1]         11/22 vs BAL       [1]         12/3 vs GB       [1]         12/30 vs KC       [1]         12/30 vs KC       [1]         12/30 vs KC       [1]         12/30 vs CLE       [W]         9/30 vs CLE       [W]	19 20 14 11 19 11 22 22 22 22 28 9 28 9						6.6 7.7 7.7 7.7 7.0 7.0 8.4 7.0 8.3 9.0 8.2 7 7 7	81 70 97 48 48 75 62 62 62 128 128 214			132	4-18	150	26/ 1	16/ 2	5-45.0	0 3-35	2-0	0 10	Ч	0 1	0	0 1/	1/1 -	1/1	24:26
11/ 4 at TEN       [1]         11/11 vs CIN       [W]         11/18 at PIT       [U]         11/18 at PIT       [U]         11/18 at PIT       [U]         11/25 vs BAL       [U]         11/25 vs BAL       [U]         11/28 at PIT       [W]         12/30 vs CLE       [W]         12/30 vs PC       [L]         12/30 vs PC       [L]         12/30 vs CLE       [W]         9/30 vs CLE       [W]	20 21 14 11 11 12 23 23 28 28 28 9						5.7 4.4 5.0 5.0 3.9 3.9 8.8 3.7 6.8 7 2 7	70 97 48 75 62 62 1128 214	• • • • • • • • • • • • • •		284	3-22	306	37/ 2	25/ 0	3-43.3	3 10-70	0 1-1	1 17	2	0 2	0	0 2/	- 2/2	1/1	26:16
11/11 vs CIN       [W]         11/18 at PIT       [L]         11/25 vs BAL       [L]         11/25 vs BAL       [L]         12/3 vs GB       [L]         12/3 vs GB       [L]         12/3 vs GB       [L]         12/4 et CH       [W]         12/30 vs KC       [L]         12/30 vs KC       [L]         12/30 vs CLE       [W]         9/30 vs CLE       [W]	21 14 19 17 22 22 22 289						4.4 4.5 5.0 5.0 3.3 9.3 8.3 7 6.8 7 7	97 48 75 62 62 128 214 182			239	5-22	261		21/ 1	5-44.2	2 3-14	2-0	0 24	æ	2 1	0	0 3/	3/3 -	1/1	22:12
11/18 at PIT       [1]         11/25 vs BAL       [1]         12/3 vs GB       [1]         12/3 at GB       [1]         12/16 at CIN       [W]         12/30 vs KC       [1]         12/30 vs KC       [1]         12/30 vs FC       [1]         12/30 vs FC       [1]         12/30 vs FC       [1]         19/9 vs PIT       [W]         9/30 vs CLE       [V]	14 19 17 17 19 23 23 28 289						4.5 5.0 3.9 6.8 6.8 6.4	48 75 62 128 214 182			164	3-25	189		20/ 0	8-44.9	9 6-32	1-0	0 30	4	2 2	0	1 4/	4/4 -	0/0	28:08
11/25 vs BAL       [L]         12/ 3 vs GB       [L]         12/ 9 at CIN       [W]         12/16 at CLE       [W]         12/30 vs KC       [L]         12/30 vs KC       [L]         12/30 vs KC       [L]         12/30 vs FC       [L]         12/30 vs FC       [L]         12/30 vs FC       [L]         19/9 vs PIT       [W]         9/30 vs CLE       [L]	19 20 17 19 23 23 22 <b>289</b>						5.0 4.8 3.9 3.7 6.8 6.8 6.4 4.2	75 62 62 128 214 182			186	5-39	225	31/ 1	17/ 0	7-46.6	6 7-35	4-3	3 7	1	0	-	0 1/	1/1 -	0/1	25:09
12/ 3 vs GB [L] 12/ 9 at CIN [W] 12/16 at CLE [W] 12/23 at MIN [W] 12/30 vs KC [L] 1/ 6 at CHI [L] 1/ 6 at CHI [L] 1/ 9 vs PIT [W] 9/30 vs CLE [L]	20 17 19 23 23 22 <b>22</b> <b>289</b>						4.8 3.9 6.8 6.8 6.4 7	62 62 128 214 182		3.9	230	4-29	259	38/ 2	23/ 0	7-40.4	4 9-58	1-0	0 21	ŝ	2 1	0	0 3/	3/3 -	0/1	26:26
12/ 9 at CIN [W] 12/16 at CLE [W] 12/30 vs KC [V] 12/30 vs KC [V] 1/6 at CHI [V] 1/6 at CHI [V] 1/9 vs PIT [W] 9/23 vs TEN [V]	17 19 23 22 17 <b>289</b>						3.9 3.7 6.8 6.4 4.2	62 128 214 182			286	5-25	311		26/ 2	6-40.8	8 13-111	11 2-2	2 21	2	0 1	Ч	0 1/	1/1 1/1		30:53
12/16 at CLE       [W]         12/23 at MIN       [W]         12/30 vs KC       [L]         1/6 at CHI       [L]         1/6 bat CHI       [L] <b>Totals 6-10</b> 9 vs PIT       [W]         9/23 vs TEN       [W]         9/30 vs CLE       [L]	19 23 22 17 <b>289</b>						3.7 6.8 6.4 4.2	128 214 182			193	8-49	242	32/ 2	23/ 1	7-39.6	6 7-40	1-0	0 14	2	0 2	0	0 2/			31:06
12/23 at MIN [W] 12/30 vs KC [L] 1/ 6 at CHI [L] Totals 6-10 • 0 bate Opp 9/23 vs TEN [W] 9/30 vs CLE [L]	23 22 <b>289</b>						6.8 6.4 4.2	214 182			154	8-48	202	35/ 2	20/ 2	3-44.3	3 9-85	2-1	1 15	1	0 1	0	0 0	0/1 -	3/3	37:13
12/30 vs KC [1] 1/ 6 at CHI [1] Totals 6-10 (1) 9/ 9 vs PIT [W] 9/ 30 vs CLE [1]	22 17 <b>289</b>						6.4 4.2	182			209	1-8	217		17/ 0	1-53.0	0 3-34	0-0	0 33	ŝ	2 1	0	0 3/	3/3 -	4/4	34:08
1/ 6 at CHI         [l]           Totals         6-10           .         Date Opp           9/ 9 us PIT         [W]           9/30 us CLE         [U]	17 289						4.2		26		249	4-34	283	37/ 2	22/ 1	4-42.8	8 5-44	2-2	2 26	ŝ	2 1	0	1 3/	3/3 -	1/2	27:20
Totals         6-10           C. Date Opp         9/30 vs CLE	289						L	91	16	5.7 1	146	4-43	189		19/ 3	5-35.0				2	0 2	0	0 1/		0/1	24:47
Date         Opp           9/ 9 vs PIT         [W]           9/23 vs TEN         [W]           9/30 vs CLE         [I]							2,0	1.600	372		3.240	63-430	3670		-	14 82-43.6			13	4 34	11 20	20 3	2 30	30/32 1/2		
Date         Opp           9/         9 vs         PIT         [W]           9/23 vs         TEN         [W]         9/30 vs         [L]	Ξ						JAC	JACKSONVILLE			JAGUARS 2001 DEFENSE GAME-BY-GAME	01 DEF	ENSE	GAMI	E-BΥ-(	BAME										
Date Opp         Opt           9/ 9 vs PIT         [W]           9/23 vs TEN         [W]           9/30 vs CLE         [L]		FIRST DOWNS	SNWC	3 RD		TOT. OFFENSE	ENSE	-	RUSHING	U		ď	PASSING			PUNTS	TS PEN.		FUM. Tot.	t. Tot.						
9/ 9 vs PIT [W] 9/23 vs TEN [W] 9/30 vs CLE [L]	Tot	Run P	Pass F	Pen DOWN		Yards Plays	Avg.	Yards	Att.	Avg. P	Net	Sacks	Gross	Att./ C	Cmp./ Int	nt. Avg.	Yards	_	Lost Pts.	s. TD	Rn P.	's Rt	Sfty PA	PAT 2PT	г FGs	T.O.P.
9/23 vs TEN [W] 9/30 vs CLE [L]	15	5	6	1 6/16	281	1 68	4.1	120	28	4.3	161	3-20	181	37/ 2	21/ 2	5-35.4	4 4-29	5-2	2 3	0	00	0	/o 0	- 0/0	1/1	31:10
9/30 vs CLE [L]	13	5	~	1 1/14	264	4 62	4.3	87	22		177	4-38	215	36/ 2	21/ 0	6-47.0	0 6-65	0-0	0 6	0	0	0	/o 0	- 0/0	2/3	29:47
	19	6 1	13	0 9/16	321	1 73	4.4	95	36		226	3-23	249	34/ 2	24/ 1	5-38.4	4 5-47		2 23	2	1 0	-	0 2/	- 2/2	3/3	35:40
4 10/ 7 at SEA [L]	21	9	11	1 4/12	395	5 61	6.5	185	36	5.1 2	210	2-9	219	23/ 1	15/ 1	6-39.2	2 7-60	1-1	1 24	æ	2 1	0	0 3/	3/3 -	1/2	33:06
6 10/18 vs BUF [L]	19	5	12	2 6/14	317	7 67	4.7	98	35	2.8	219	2-19	238	30/ 2	23/ 0	4-37.0	0 5-31	0-0	0 13	7	0 1	0	0 1/	1/1 -	2/4	35:34
7 10/28 at BAL [L]	23	7	15	1 6/13	305	5 68	4.5	114	32		191	5-31	222		23/ 1	5-32.4	4 4-34	2-0	0 18	2	1 1	0	0 0	0/0 0/2	2/2	33:44
8 11/ 4 at TEN [L]	27	10 1	16	1 9/15	362	2 71	5.1	146	33 4		216	4-25	241	34/ 2	27/ 0	4-57.5	5 8-48	0-0	0 28	4	2 2	0	0 4/	4/4 -	0/2	37:48
9 11/11 vs CIN [W]	18	2	16 (	0 9/19	352	2 75	4.7	73	23	3.2 2	279	4-24	303	48/ 2	28/ 1	7-46.7	7 10-107	07 3-0	0 13	1	1 0	0	0 1/	1/1 -	2/2	31:52
10 11/18 at PIT [L]	20	7 1	13 (	0 6/15	402	2 69	5.8	145	34		257	2-9	266	33/ 2	21/ 0	8-45.9	9-62		0 20	2	1 1	0	0 2/	- 2/2	2/2	34:51
11 11/25 vs BAL [L]	24	6 1	17	1 8/15	361	1 74	4.9	115	42		246	2-13	259	30/ 2	21/ 1	5-37.4		4-1	1 24	ŝ	2 1	0	0 3/	3/3 -	1/2	33:34
12 12/ 3 vs GB [L]	20	3 1	13 4	4 3/13	389	9 64	6.1	37	21	1.8 3	352	1-10	362	42/ 2	24/ 0	7-46.9	9 9-81	;2-1	-1 28	4	1 3	0	0 4/	4/4 -	0/2	29:07
13 12/ 9 at CIN [W]	12	6 6	6	0 3/13	200	0 58	3.4	60	27	2.2	140	1-7	147	30/ 1	16/ 1	6-35.5	5 7-54	0-0;	-0 10	1	1 0	0	0 1/	1/1 -	1/1	28:54
14 12/16 at CLE [W]	11	3	8	0 3/11	220	0 48	4.6	47	15		173	3-11	184	30/ 2	21/ 1	3-27.3	3 5-72	2-1	1 10	Ч	0	1	0 1/	1/1 -	1/1	22:47
15 12/23 at MIN [W]	16	3 1	11	2 4/14	214	4 60	3.6	28	14	2.0 1	186	4-32	218	42/ 2	24/ 1	6-35.0	0 3-33	2-1	1 3	0	0	0	0 0	- 0/0	1/1	25:52
16 12/30 vs KC [L]	23	5	15	3 4/11	365	5 68	5.4	92	31 .	3.0 2	273	2-21	294	35/ 2	26/ 2	3-40.3	3 5-55	4-2	2 30	e	1 2	0	0 3/	- 6/	3/3	32;40
17 1/ 6 at CHI [L]	19	10 8	∞	1 6/16	322	2 70	4.6	169	40		153	1-6	159	29/ 1	19/ 0	3-32.7	7 3-14	1-1	1 33	ŝ	2 1	0	0 3/	3/3 -	4/4	35:13

### VALE BV GAME

FIRST DOWNS           Date Opp         Tot         RIST DOWNS           O $10/13$ at KC         IV         Tot         RIST DOWNS $9/15$ at KC         [W]         19         7         4         10 $9/15$ at KC         [W]         19         5         14         0 $9/15$ at KC         [W]         13         7         4         2         2 $10/13$ at TEN         [L]         13         7         4         2         2         14         0         2 $10/13$ at TEN         [L]         13         7         4         2         1         2         2         14         0         2         1         1         1         1         1         1         1         1         1         1         1         1         1         1         1         1         1         1         1         1         1         1         1         1         1         1         1         1         1         1         1         1         1         1         1         1         1         1         1
---------------------------------------------------------------------------------------------------------------------------------------------------------------------------------------------------------------------------------------------------------------------------------------------------------------------------------------------------------------------------------------------------------------------------------------------------------------------------------------------------------------------------------------------------------------------------------------------------------------------------------------------------------------------------------------------------------------------------------------------------------------------------------------------------------------------------------------------------------------------------------------------------------------------------------------------------------------------------------------------------------

								JAL	CKSON	VILLI	EJAG	JACKSONVILLE JAGUARS 2003 OFFENSE GAME-BY-GAME	003 OF	FENS	E GA	ME-ł	3Y-G/	ME										
		FIR	FIRST DOWNS	NWNS	<b>3</b> RD	Ĥ	TOT. OFFENSE	ENSE	RL	RUSHING	(7)		ď	PASSING			4	PUNTS F	PEN.	FUM.	Tot.	Tot.						
Wk. Date Opp	Tot		Run	Pass P	Pen DOWN		Yards Plays	Avg.	Yards Att.		Avg. 1	Net	Sacks	Gross	Att./	Cmp./	Int.		Yards	Lost	Pts.	Ð	Rn Ps	Rt	Sfty PAT	2PT	FGs T.(	т.о.р.
1 9/ 7 at CAR	[L] 17	4		11 2	4-13	331	59	5.6			2.7	256	4-16	272	27/	23/	8	8-40.9	8-82	1-1	23	3	2	0	0 2-2	0-1	1-2 33	33:23
2 9/14 vs. BUF	[L] 20	2	Ļ	12 1	4-14	287	65	4.4	95 2	22	4.3	192	3-22	214	40/	26/	0	4-44.3 8	8-97	0-0	17	2	Ч	0	0 2-2	ı	1-2 28	28:50
3 9/21 at IND	[L] 15	7	7	-	. 5-15	266	55	4.8	152 2	25 (	6.1	114	2-8	122	28/	16/	7 0	4-38.8	7-38	2-1	13	1	-	0	0 1-1	2.	4 23	23:48
4 9/28 at HOU	J [L] 15	4	6	2	2-11	342	59	5.8	79 2	22	3.6	263	0-0	263	37/	18/	3	4-43.5 9	9-48	3-2	20	2	Ч	0	0 2-2	- 2-2		24:46
5 10/ 5 vs. SD	[W] 21	7	14	4 0	6-14	436	68	6.4	123 3	37	3.3	313	3-23	336	28/	19/	7 0	4-42.0 8	8-89	2-1	27	.1	2	0	0 3-3	- 2-2		33:13
6 10/12 vs. MIA	A [L] 22	7	1	11 4	. 8-17	332	76	4.4	88	30	2.9 2	244	4-12	256	42/	24/	ŝ	1-42.0	7-50	5-2	10	1	0	0	0 1-1	- 1-2		32:54
8 10/26 vs. TEN	N [L] 15	3	Ļ	12 0	5-10	293	52	5.6	54	11 4	4.9	239	2-5	244	39/	24/	5	3-47.0	5-45	1-1	17	2	2	0	0 2-2	- 1-1		20:46
9 11/ 2 at BAL	. [L] 20	9	Ļ	3 1	3-14	320	71	4.5	134 3	33 2	4.1	186	4-22	208	34/	22/	ц.	7-44.1	7-52	4-2	17	2	Ч	Ч	0 2-2	- 1-1		34:53
10 11/ 9 vs. IND	0 [W] 20	10	0 8	2	9-14	353	62	5.7	174 3	38	4.6	174	0-0	174	24/	12/	1	4-36.0	7-47	1-1	28	4	Ч	0	0 4-4	- 0-0		31:39
11 11/16 at TEN	l [L] 16	∞	8	0	2-13	271	62	4.4	126 3	30	4.2	145	1-6	151	31/	15/	2	6-41.3	3-15	1-0	о т	0	0	0	0-0 0	- 1-2		30:28
12 11/23 at NYJ	[L] 20	6	6	2	4-14	330	71	4.6	158 3	37 /	4.3	172	1-0	172	33/	17/	1	4-38.3	3-37	1-1	10	1	0	0	0 1-1	- 1-2		32:30
13 11/30 vs. TB	[W] 21	∞	11	1 2	4-12	359	69	5.2	135 3	35	3.9	224	0-0	224	34/	20/	93	3-43.3	5-48	2-1	17	2	2	0	0 2-2	- 1-3		31:30
14 12/ 7 vs. HOU	U [W] 23	÷	1 8	4	7-17	390	70	5.6	208 4	40	5.2	182	1-12	194	29/	18/	9	6-41.0	7-70	1-0	27	3	Ч	0	0 3-3	- 2	3 35	35:46
15 12/14 at NE	[L] 17	5	12	2 0	6-14	354	61	5.8	72 2	20	3.6	282	1-6	288	40/	21/	2	5-43.2 8	8-60	2-0	13	1	1	0	0 1-1	- 2-3		32:41
16 12/21 vs. NO	[W] 22	11	1 8	ŝ	6-13	374	63	5.9	243 4	45	5.4	131	1-0	131	17/	/6	5	2-34.5	7-69	0-0	20	2	Ч	0	0 2-2	- 2	3 32	32:03
17 12/28 at ATL		1		10 0	5-13	320	61	5.2	157 2	28	, 9,5	163	1-4	167	32/	19/	0	4-38.5	9-48	- -	14	2	<del>,</del>	C	0 2-2	- 0-1		28:38
	2									Ι.						1000	١.	Ι.						, ,				
								JAC	ACKSONVILLE	VILLI		AGUARS 2003 DEFENSE GAME-BY-GAME	003 DE	FENS	E GA	ME-E	7 <b>9-</b> Υ{	<b>\ME</b>										
		FIR	ST DO	FIRST DOWNS	<b>3</b> RD	ŕ	TOT. OFFENSE	ENSE	R	RUSHING	(7		đ	PASSING				PUNTS F	PEN.	FUM.	Tot.	Tot.						
Wk. Date Opp	Tot		Run	Pass P	Pen DOWN		Yards Plays	Avg.	Yards Att.		Avg. I	Net	Sacks	Gross	Att./	Cmp./	Int.	Avg.	Yards	Lost	Pts.	Ē	n Ps	Rt	Sfty PAT	2PT	FGs T.(	г.о.р.
1 9/ 7 at CAR	[L] 17	7	6	1	4-14	242	61	4.0	122 2	26 4		120	5-21	141	30/	16/	2	5	9-83	4-0	24	с 8	m	0	1 1-1	0-2 1-1		26:37
2 9/14 vs. BUF	[L] 20	9	12	2 2	8-14	371	59	6.3	43	32	1.3	328	0-0	328	27/	20/	0	2-48.5 (	6-55	2-0	38	3	2	0	0 5-5	- 1-1		31:10
3 9/21 at IND	[L] 17	9	11	1 0	7-14	289	63	4.6	73 3	30	2.4	216	0-0	216	33/	21/	н Т	3-42.0 4	4-20	0-0	23	2	2	0	0 2-2	- 3-3		36:12
4 9/28 at HOU	J [L] 21	7	Ļ	2 2	7-16	339	75	4.5	110 3	37	3.0	229	1-5	234	37/	23/	2	4-34.8 4	4-43	4-2	24	3	Ч	0	0 3-3	- 1-2		35:14
5 10/ 5 vs. SD	[W] 21	4	Ļ	14 3	5-11	346	58	6.0	69	13	5.3	277	4-19	296	41/	24/	9	6-40.3	10-61	3-2	21	33	ŝ	0	0 3-3	- 0-0		26:47
6 10/12 vs. MIA	A [L] 16	9	6	1	4-10	234	52	4.5	91 2	24	3.8	143	1-4	147	27/	14/	-1	5-44.2	11-149	2-1	24	3	0	2	0 3-3	- 1-1		27:06
8 10/26 vs. TEN	N [L] 23	÷.	1 11	1 1	8-14	320	65	4.9	133 3	38	3.5	187	0-0	187	27/	21/	 H	3-49.7	8-49	0-0	30	3	Ч	0	0 3-3	- 3-3		39:14
9 11/ 2 at BAL	. [L] 9	4	2	0	6-15	259	53	4.9	103 3	30	3.4	156	0-0	156	23/	10/	-		7-40	1-1	24	2	Ч	0	0 1-1	1-1	3-3 25	25:07
10 11/ 9 vs. IND	0 [W] 20	2	1	16 2	6-15	394	99	6.0	47 2	21	2.2	347	0-0	347	45/	28/	2	4-34.8	7-38	1-0	23	2	2	0	0 2-2	- 3-3		28:21
11 11/16 at TEN		S	80	0	7-15	246	60	4.1				150	2-16	166	26/	13/	1		2-12	2-2	10	1	Ч	0	0 1-1	- 1-2		29:32
12 11/23 at NYJ	[L] 17	н	Ļ	5 1	4-13	282	62	4.5	61 2	21	2.9	221	2-15	236	39/	25/	1	6-39.0 (	6-45	0-0	13	1	Ч	0	0 1-1	2.	2 27	27:30
13 11/30 vs. TB	[W] 16	9	6	-	2-12	221	59	3.7	17 1	19 4	4.1	144	2-12	156	38/	21/	1	5-36.6	7-80	0-0	10	1	0	0	0 1-1	- 1-2		28:30
14 12/ 7 vs. HOU	U [W] 7	2	4	-	1-12	124	49	2.5	70	23	3.0	54	3-17	71	23/	11/		10-41.9	10-86	3-2	0	0	0	0	0-0 0	0-0 -		24:14
15 12/14 at NE	[L] 18	9	Ļ	2 0	8-16	296	68	4.4	84	32	2.6	212	2-16	228	34/	22/	0	4-40.3 4	4-55	1-1	27	3	1	0	0 3-3	- 2	2 27	27:19
16 12/21 vs. NO	0 [W] 20	0	Ļ	16 4	. 6-13	350	64	5.5	61 2	25	2.4 2	289	1-7	296	38/	22/	0	3-36.0 4	4-30	2-1	19	2	2	0	0 1-2	- 2	2 27	27:57
17 12/28 at ATL	[L] 21	ij.	19	1	9-14	344	62	5.5	166 3	39 2	4.3	178	1-2	180	22/	12/	1 4	4-41.5 4	4-35	1-0	21	3 1	2	0	0 3-3	-0	0 31	31:22
Totals	5-11 276	6 84		172 2	20 92-218	4,657	7 976	4.8	1,406 4	442	3.2	3,251	24-134	3,385	510/	303/	15 7	75-41.0	103-881	26-12	331	37 1	13 22	7	1 33.	33-34 1-3 2/	24-27 29	29:51

		FIRST	FIRST DOWNS		<b>3</b> RD	TOT	TOT. OFFENSE	ENSE	8	RUSHING	IJ		4	PASSING	(5		٩	PUNTS	PEN.	FUM.	Tot.	Tot.							
Wk. Date Opp	Tot	t Run	n Pass	Pen	DOWN	Yards	Plays	Avg.	Yards	Att.	Avg. I	Net	Sacks	Gross	Att./	Cmp./	Int. A	Avg.	Yards	Lost	Pts.	þ	Rn Ps	R R	Sfty	PAT	2PT FGs	T.O.P.	ď.
1 9/12 at BUF	[W] 14	4	∞	2	2-13	225	61	3.7	83	23	3.6	142	2-5	147	36/	18/	2 6	6-47.0	9-50	0-0	13	1	0 1	0	0	1-1	- 2-2	26:07	20
2 9/19 vs DEN	[W] 8	2	4	2	1-10		40	4.4	67	22		109	2-11	120	16/	8/	6 0	9-44.1	10-85	1-0	7	1	0 1	0	0	1-1	- 0-0	22:52	22
3 9/26 at TEN	[W] 15	7	9	2	3-11	253	51	5.0	136	29	4.7	117	2-7	124	20/	14/	0 7	7-39.0	9-87	3-0	15	2	1 1	0	0	1-1	1-1 0-0	28:46	91
4 10/3 vs IND	[L] 23	S	16	2	8-15	408	73	5.6	97	31	3.1	311	1-7	318	41/	29/	0	1-33.0	5-28	2-1	17	1	0 1	0	0	;	1-1 3-4	35:33	33
5 10/10 at SD	[L] 28	9	19	ŝ	7-14	429	75	5.7	80	18	4.4	349	3-8	357	54/	36/	2 3	3-38.7	5-33	1-1	21	e	2 1	0	0	3-3	- 0-0	30:02	12
6 10/17 vs KC	[W] 19	4	14	Ч	6-13	378	63	6.0	101	23	4.4	277	4-21	298	36/	24/	0 5	5-46.0	5-46	0-0	22	ŝ	1 2	0	0	2-2	1-1 0-1	30:00	0
7 10/24 at IND	[W] 20	S	15	0	5-11	414	60	6.9	128	27	4.7	286	3-14	300	30/	23/	1 1	1-36.0	6-48	2-1	27	2	0 2	0	0	1-1	1-1 4-4	34:34	4
8 10/31 at HOU	[L] 14	ŝ	10	сı	4-12	287	55	5.2	39	12	3.3	248	1-7	255	42/	27/	2 4	4-47.0	11-80	1-0	9	0	0 0	0	0	;	- 2-3	24:54	4
10 11/14 vs DET ot	t [W] 22	10	11	Ч	12-22	415	89	4.7	239	, 20	4.8	176	3-22	198	36/	19/	0 8	8-39.6	10-99	0-0	23	æ	1 2	0	0	2-2	- 1-1	41:44	4
11 11/21 vs TEN	[L] 18	6	∞	Ч	3-13	274	61	4.5	151	32	4.7	123	2-6	129	27/	13/	1 6	6-40.8	3-22	1-1	15	1	1 0	0	1	1-1	- 2-3	31:32	12
12 11/28 at MIN	[L] 18	7	10	сı	7-15	379	63	6.0	154	27	5.7	225	2-10	235	34/	19/	0 2	2-54.0	6-45	3-2	16	Ч	0 1	0	0	1-1	- 3-3	31:17	7
13 12/5 vs PIT	[L] 20	S	11	4	6-14	359	63	5.7	100	34	2.9	259	2-9	268	27/	16/	0 3	3-47.7	3-25	1-0	16	1	0 1	0	0	1-1	- 3-5	34:37	87
14 12/12 vs CH	[W] 22	S	13	4	4-15	332	73	4.5	06	28	3.2	242	0-0	242	45/	25/	1 8	8-42.6	8-75	1-0	22	2	0 2	0	1	2-2	- 2-2	35:43	£
15 12/19 at GB	[W] 19	∞	9	ß	3-11	312	57	5.5	197	36	5.5	115	1-6	121	20/	/6	0 7	7-36.6	7-85	3-2	28	4	2 2	0	0	4-4	-0-0	30:42	12
16 12/26 vs HOU	[r] و	4	2	0	1-10	126	44	2.9	95	20	4.8	31	3-23	54	21/	10/	1 7	7-45.3	5-45	3-2	0	0	0 0	0	0	0-0	- 0-1	21:02	22
17 1/2 at OAK	[W] 13	4	∞	1	8-1	242	63	3.8	93	34	2.7	149	1-0	149	28/	15/	1	7-43.6	7-87	1-1	13	-	1	0	0	1-1	- 2-2	30:53	ŝ
a		88	161	30	217	6	991	5.1	1,850 446	446	4.2	3,159	32-156	3,315	513/	305/	11 8	~	109-940	23-11		26	9 17	0	2	21-21	4-4 24-31		8
					GRO				I								i				l	·							
		FIRST	FIRST DOWNS		3	D	TOT. OFFENSE	ENSE	æ	SUINING	<del>ن</del>		-	PASSING	(5		4	PUNTS	PEN.	FUM.	Tot.	Tot.							
Wk. Date Opp	Tot	t Run	n Pass	Pen	DOWN	Yards	Plays	Avg.	Yards Att.		Avg. I	Net	Sacks	Gross	Att./	Cmp./	Int. A	Avg.	Yards	Lost	Pts.	₽	Rn Ps	猛	Sfty F	PAT	2PT FGs	T.O.P.	ď.
1 9/12 at BUF	[W] 16	5	10	Ч	7-14	242	63	3.8	95	36		147	1-6	153	26/	17/	0 5	5-44.6	7-78	3-2	10	1	0 1	0	0	1-1	- 1-2	33:53	33
2 9/19 vs DEN	[W] 20	4	13	ŝ	6-17	356	74	4.8	106	35	3.0	250	0-0	250	39/	23/	0 7	7-41.4	7-57	3-1	9	0	0 0	0	0	0-0	- 2-3	37:08	8
3 9/26 at TEN	[W] 13	ß	7	Ч	6-13	249	56	4.4	119	26	4.6	130	3-13	143	27/	16/	1 4	4-52.3	6-56	2-0	12	1	1 0	0	0	0-0	0-1 2-2	31:14	4
4 10/3 vs IND	[L] 23	7	14	2	3-8	337	56	6.0	117	27	4.3	220	0-0	220	29/	20/	1 3	3-48.0	3-26	0-0	24	ю	1 2	0	0	3-3	- 1-1	24:27	2
5 10/10 at SD	[L] 18	∞	10	0	9-15	386	62	6.2	176	35	5.0	210	1-1	211	26/	17/	0 4	4-41.5	4-44	0-0	34	4	2 2	0	7	4-4	- 2-2	29:58	8
6 10/17 vs KC	[W] 19	ŝ	15	Ч	6-13	350	60	5.8	77	21	3.7	273	6-42	315	33/	23/	1 5		5-30	3-0	16	2	0 2	0	0	1-2	- 1-2	30:00	0
7 10/24 at IND	[W] 23	S	17	Ч	6-10	446	59	7.6	87	18	4.8	359	1-9	368		27/	0 3		12-62	2-2	24	ю	0 3	0	0	3-3	- 1-1	25:26	9
8 10/31 at HOU	[L] 24	9	15	ε	4-13	369	67	5.5	93	32	2.9	276	0-0	276	35/	26/	0 4	4-38.8	8-75	2-2	20	2	0 1	1	0	2-2	- 2-2	35:06	90
10 11/14 vs DET ot	t [W] 10	4	e	с	2-14		54	3.5	81	19	4.3	109	2-12	121		11/	1 6	6-44.2	8-45	0-0	17	2	0 0	2	0	2-2	- 1-2	23:44	4
11 11/21 vs TEN	[L] 14	4	10	0	4-13		60	4.9	103	27	3.8	192	3-17	209		18/	2 5	5-43.2	4-49	1-0	18	2	1 1	0	0	1-1	1-1 1-1	28:28	8
		7	14	3	6-10		61	5.4	112	30	3.7	218	4-17	235		19/	1 2		4-35	1-1	27	Э	1 1	Ч	0	3-3	- 2-2	28:43	
13 12/5 vs PIT	[L] 15	S	6	Ч	5-10		45	7.0	120	25	4.8	196	3-25	221		14/	0 5		11-82	2-0	17	2	0 2	0	0	2-2	- 1-1	25:23	33
14 12/12 vs CH	[W] 10	0	6	Ч	2-12	210	52	4.0	31	14	2.2	179	5-33	212		17/	1 7		13-104	2-1	ю	0	0 0	0	0	0-0	- 1-2	24:17	2
15 12/19 at GB	[W] 26	2	21	e	6-11	444	67	9.9	94	21	4.5	350	2-17	367		30/	3	3-38.0	12-101	4-2	25	æ	0 2	1	0	2-2	1-1 1-2	29:18	ø,
16 12/26 vs HOU	[L] 19	11	8	0	7-15	333	67	5.0	219	44	4.9	114	4-17	131		13/	2 5	5-44.2	6-50	2-0	21	æ	1 1	1	0	3-3	- 0-1	38:58	8
17 1/2 at OAK	[W] 16	7	9	3	5-17	281	69	4.1	147	28	5.3	134	2-8	142	39/	15/	3 6	6-39.7	8-72	3-1	9	0	0 0	0	0 (	0-0	- 2-2	29:07	7
Totals	9-7 290	0 83	181	26	84-205	5,134	972	5.3	1,777	438	4.1	3,357	37-217	3,574	497/	306/	16 7.	74-44.1	118-966	30-12	280	31	7 18	9	0	27-28	2-3 21-28	28 29:32	2

# JACKSONVILLE JAGUARS 2004 OFFENSE GAME-BY-GAME

Interpretation         Interp
HISTODINNS $3^{(0)}$ TOT.OFENSE         NUMBINIC         PASSING         PASSING         PUNIS           (N)         18         4         1         4         1         4         1         4         1         4         1         4         1         4         1         4         1         4         1         4         1         4         1         4         1         4         1         4         1         4         1         4         1         4         1         4         1         4         1         4         1         4         1         4         1         4         1         4         1         4         1         4         1         4         1         4         1         4         1         4         1         4         1         4         1         4         1         4         1         4         1         4         1         4         1         4         1         4         1         4         1         4         1         4         1         4         1         4         1         4         1         4         1         1         4
FIRST DOWNS $3^{10}$ TOT. OFFENSE         RUSHING           Tot         Run         Pass         Pas
FIRST DOWNS $3^{10}$ TOT. OFFENSE         RUSHING           Tot         Run         Pass         Pas
FIRST DOWNS $3^{10}$ TOT. OFFENSE         RUSHING           Tot         Run         Pass         Pas
FIRST DOWNS         3 ^{IIO} TOT. OFFENS           I         [U]         12         4         13         1         4-13         362         66         51           V         [U]         12         4         7         1         615         303         59         55           V         [U]         12         4         7         1         612         303         59         55           V         [U]         13         1         10         2         3-9         241         47         55           V         [W]         18         7         4         241         33         66         55           V         [W]         13         1         10         2         5-14         33         66         55           V         [W]         13         2         14         31         323         59         61         61         66         55           V         [W]         13         2         14         0         14         55         54         51         54         51         54         55         51         51         51         54         51
Item Pass Pennol         First DOWNS           Tot         Run         Pass Pennol           W         [U]         12         4         7         1           W         [U]         12         4         7         1           W         [U]         13         1         10         2           W         [W]         13         1         10         2           W         [W]         13         1         10         2           W         [W]         20         8         10         2           W         [W]         20         1         14         0           W         [W]         20         2
$ \begin{array}{cccccccccccccccccccccccccccccccccccc$

# JACKSONVILLE JAGUARS 2005 OFFENSE GAME-BY-GAME

# JACKSONVILLE JAGUARS 2006 OFFENSE GAME-BY-GAME

JACKSONVILLE JAGUARS 2007 OFFENSE GAME-BY-GAME

SacksGrossAtt,Cmp./Int.Avg.YardsLostPt.TNSTSTO3-720430/17/05-42.24451-1101001/1-1/123:053-1127225/17/05-42.24451-1101001/1-2/234:153-1415420/14/02-40.03-142-223211002/23/338:423-1415420/14/02-40.03-142-22321102/23/338:423-1415420/14/02-40.03-142-22321102/23/338:423-1415420/14/02-40.03-142-22321102/23/338:433-1412016/7/04-45.05-300-017211002/23/338:433-1410016/7/08-45.55-451-02/4311002/23/338:433-1410016/7/08-45.55-451-02/431112/23/338:433-1410016/
204 $30/$ $17/$ $0$ $5-42.2$ $4-45$ $1-1$ $10$ $1$ $0$ $1/1$ $ 1/1$ $272$ $25/$ $17/$ $0$ $+33.5$ $11-91$ $1-0$ $13$ $1$ $0$ $1/1$ $ 2/2$ $154$ $20/$ $14/$ $0$ $2-40.0$ $3-14$ $2-2$ $23$ $2$ $1$ $1$ $0$ $1/1$ $ 2/2$ $218$ $27/$ $0$ $-0.00$ $3-28$ $3-3$ $37$ $2$ $1$ $1$ $0$ $2/2$ $1/2$ $1/2$ $100$ $16/7$ $0$ $4-45.0$ $3-38$ $3-3$ $37$ $2$ $1$ $1$ $0$ $1/1$ $1/1$ $1/2$ $1/1$ $1/2$ $1/1$ $1/2$ $1/1$ $1/2$ $1/1$ $1/2$ $1/1$ $1/2$ $1/1$ $1/2$ $1/1$ $1/2$ $1/1$ $1/1$ $1/1$
272 $25/$ $17/$ $0$ $4:33.5$ $11-91$ $1-0$ $13$ $1$ $0$ $1/1$ $ 2/2$ $154$ $20/$ $14/$ $0$ $2.40.0$ $3:14$ $2-2$ $23$ $2$ $1$ $1$ $0$ $2/40.0$ $3:14$ $2-2$ $23$ $2/2$ $ 3/3$ $218$ $27/$ $0$ $0.00$ $3:28$ $3:3$ $3:7$ $2$ $1$ $0$ $2/2$ $ 3/3$ $221$ $34/$ $22/$ $0$ $0.00$ $3:3$ $3:3$ $3:1$ $0$ $0         1/1  0/0 100 16/7 0 8.45.5 5.45 1-1 20 0 1/1  0/0 100 13/ 0 1-1 1 0 0 1/1 0/0 0/1 0/1 0/1 0/1 0/1 0/1 0/1 0/1$
154         20/         14/         0 $2.40.0$ $3.14$ $2.2$ $23$ 2         1         1         0 $2/2$ -         3/3           218 $27/$ 20/         0 $4.45.0$ $5.30$ $0.0$ $17$ 2         1         1         0 $2/2$ - $1/2$ 221 $34/$ $22/$ 0 $0.00$ $3.28$ $3.3$ $3.7$ $5$ $2$ $1$ 0 $2/2$ $ 1/2$ 128 $36/$ $17/$ $2$ $4.35$ $1.0$ $2.41$ $1$ $1$ $0$ $0$ $1/1$ $ 1/2$ 354 $33/$ $13/2$ $0$ $4.35$ $1.1$ $28$ $1.1$ $0$ $0$ $1/1$ $0$ $1/1$ $0/1$ 354 $33/2$ $0$ $1.1$ $2.8$ $1.1$ $1.2$ $0$ $0/1$ $1/1$ $0/1$ 354 $24/1$ $1.5$ $1.1$
218 $27/$ $20/$ $0$ $445.0$ $5.30$ $0.0$ $17$ $1$ $0$ $2/2$ $ 1/2$ 2211 $34/$ $22/$ $0$ $0.0.0$ $3\cdot28$ $3\cdot3$ $5$ $2$ $1$ $0$ $2/2$ $ 1/2$ 128 $36/$ $17/$ $0$ $8-45.5$ $5-45$ $1-0$ $24$ $3$ $1$ $1$ $0$ $4/5$ $ 1/2$ 354 $33/$ $20/$ $3$ $5\cdot38.6$ $4-38$ $1-0$ $24$ $3$ $1$ $1$ $0$ $4/44$ $ 0/0$ 101 $23/$ $13/$ $0$ $5-40.6$ $5-42$ $0-0$ $2/4$ $3$ $1/1$ $0$ $3/3$ $1/1$ $1/1$ 101 $23/$ $13/$ $0$ $5-40.6$ $5-42$ $0-0$ $2/4$ $1/1$ $1/1$ 1101 $23/$ $1/1$ $1/2$ <
221         34/         22/         0 $0.0.0$ $3.28$ $3.3$ $37$ $5$ $2$ $1$ $0$ $4/5$ $ 1/2$ 128 $36/$ $17/$ $2$ $1-47.0$ $2-20$ $2-1$ $7$ $1$ $1$ $0$ $0$ $1/1$ $ 0/0$ 100 $16/$ $7/$ $0$ $8+5.5$ $5-45$ $1-0$ $24$ $3$ $1$ $1$ $0$ $0$ $1/1$ $ 0/0$ 354 $33/$ $20/$ $3$ $5-38.6$ $4-38$ $0-0$ $24$ $3$ $1$ $1$ $0$ $3/3$ $1/1$ $ 0/0$ 101 $23/$ $13/$ $0$ $5-40.6$ $5-42$ $0-0$ $2/4$ $3$ $1/1$ $0/1$ $1/1$ 1101 $23/$ $13/$ $0$ $1-11$ $28$ $1$ $1$ $1$ $1/1$ $1/2$ 129 <td< td=""></td<>
128 $36/$ $17/$ $2$ $1-47.0$ $2-20$ $2-1$ $7$ $1$ $1$ $0$ $0$ $1/1$ $ 0/0$ 100 $16/$ $7/$ $0$ $8-45.5$ $5-45$ $1-0$ $24$ $3$ $1$ $1$ $0$ $3/3$ $ 1/1$ 354 $33/$ $20/$ $3$ $5-38.6$ $4-38$ $0-0$ $24$ $3$ $0$ $3/3$ $ 1/1$ 101 $23/$ $13/$ $0$ $5-43.0$ $4-35$ $1-1$ $28$ $4$ $3$ $1$ $0$ $3/3$ $ 1/1$ 1101 $23/$ $13/$ $0$ $5-40.6$ $5-42$ $0-0$ $24$ $3$ $1/1$ $1/2$ $0/0$ $3/3$ $ 1/1$ $1/1$ $1/1$ $1/1$ $1/1$ $1/1$ $1/1$ $1/1$ $1/1$ $1/1$ $1/1$ $1/1$ $1/1$ $1/1$ $1/1$ $1/1$ $1/1$ $1/1$ $1/1$ $1/1$ $1/1$ $1/1$ $1/1$
$            100  16/  7/  0  8.45.  5.45  1-0  24  3  1  1  1  0  3/3  -  1/1 \\ 354  33/  20/  3  5-38.6  4-38  0-0  24  3  0  2  1  0  3/3  -  1/1 \\ 139  24/  15/  0  5-43.0  4-35  1-1  28  4  3  1  2  0  0  4/4  -  0/0 \\ 189  24/  15/  0  5-40.6  5-42  0-0  24  3  1  2  0  0  3/3  -  1/1 \\ 256  37/  23/  0  1-51.0  1-5  1-1  36  3  2  1  0  0  3/3  -  5/5 \\ 257  29/  24/  1  0-0.0  8-64  1-1  25  3  1  2  0  0  3/3  -  5/5 \\ 249  37/  21/  0  1-26.0  6-40  2-1  37  4  1  2  0  0  2/2  1/1  1/2 \\ 253  25/  25/  21/  1  0  0-26  6-40  2-1  37  4  1  2  0  0  2/3  0/1  1/1 \\ 253  25/  16/  1  4-50.3  6-42  2-1  49  7  3  0  0  7/7  -  0/0 \\ 302  320  1-10  0-0  2-1  49  7  3  4  0  0  7/7  -  0/0 \\ 302  302  25/  16  4-49.8  8-44  1-1  28  4  1  2  0  0  7/7  -  0/0 \\ 346  4-9.8  8  5-4416  7-594  1-1  28  4  1  2  0  0  7/7  -  0/0 \\ 346  346  288/  8  5-4416  7-594  18-13  411  50  18  8  4  0  0  7/7  -  0/0 \\ 346  32/  2  1  1  5-50.0  5-42  2-1  20  3  4  2  0  0  2/4  -  1/2 \\ 340  340  2  2  1  2  2  0  3  4  0  0  2/4  -  1/2 \\ 240  31/  2/1  2  2  0  3  3  4  0  0  2/4  -  2/2 \\ 240  31/  2  2  0  2  0  2  0  2  0  2/2  -  2/2 \\ 2  2  2  0  2/2  -  2/2  2/2 \\ 2  2  2  2  0  2  0  2/2  -  2/2 \\ 2  2  2  2  2  2  2  2  2  $
354 $33/$ $20/$ $3$ $5-38.6$ $4-38$ $0-0$ $24$ $3$ $0$ $3/3$ $-1/1$ $101$ $23/$ $13/$ $0$ $5-43.0$ $4-35$ $1-1$ $28$ $4$ $3$ $1$ $0$ $3/3$ $-1/1$ $189$ $24/$ $15/$ $0$ $5-40.6$ $5-42$ $0-0$ $24$ $3$ $1$ $0$ $3/3$ $-5/1/1$ $296$ $37/$ $23/$ $0$ $1-51.0$ $1-5$ $1-1$ $25$ $3$ $1$ $0$ $3/3$ $-5/5$ $257$ $29/$ $24/$ $1$ $0$ $2-40.6$ $5-40$ $0-0$ $24$ $3$ $1/1$ $1/2$ $257$ $29/$ $24/$ $1$ $0$ $2-40$ $2-1$ $36$ $2/2$ $1/1$ $1/2$ $257$ $29/$ $1/7$ $1$ $0$ $2-40$ $0$ $2/2$ $1/1$ $1/2$ $23/2$ $1/7$ $1$ $2-200$ $1-10$ $20$
$                  101  23/  13/  0  5-43.0  4-35  1-1  28  4  3  1  0  0  4/4  -  0/0 \\                  189  24/  15/  0  5-40.6  5-42  0-0  24  3  1  2  0  0  3/3  -  1/1 \\                  257  29/  24/  1  0-0.0  8-64  1-1  25  3  1  2  0  0  3/3  -  5/5 \\                   211  0  1-26.0  6-40  2-1  37  4  1  2  0  0  2/2  1/1  1/2 \\                        233  21/  0  1-26.0  6-40  2-1  37  4  1  2  0  0  2/2  1/1  1/2 \\                                  $
189 $24/$ 15/       0 $5-40.6$ $5-42$ $0-0$ $24$ $3$ $1$ $2$ $0$ $3/3$ $ 1/1$ 296 $37/$ $23/$ $0$ $1-51.0$ $1-5$ $1-1$ $36$ $3$ $2$ $1$ $0$ $3/3$ $ 5/5$ 257 $29/$ $24/$ $1$ $0-0.0$ $8-64$ $1-1$ $25$ $3$ $1$ $2$ $0$ $3/3$ $ 5/5$ 249 $37/$ $21/$ $0$ $1-26.0$ $6-40$ $2-1$ $37/$ $4$ $1$ $2$ $0$ $0$ $3/3$ $ 1/1$ $1/2$ 233 $25/$ $16/$ $1$ $4-50.3$ $6-40$ $2-1$ $49$ $7$ $3$ $4$ $0$ $0/1$ $1/1$ 253 $26/$ $16/$ $1$ $4-90.2$ $2-1$ $49$ $7$ $3$ $4$ $0$ $0/7$ $1/1$ $1/2$ 253 $26/$ $16/$ $1$
$ \begin{array}{cccccccccccccccccccccccccccccccccccc$
$ \begin{array}{cccccccccccccccccccccccccccccccccccc$
249       37/       21/       0       1-26.0       6-40       2-1       37       4       1       2       1       0       4/4       -       3/3         197       33/       17/       1       5-29.0       1-10       0-0       29       4       1       3       0       2/3       0/1       1/1         253       26/       16/       1       4-50.3       6-42       2-1       49       7       3       4       0       0       7/7       -       0/0         302       39/       25/       0       4-49.8       8-45       1-1       28       4       0       4/4       0       0/4       -       0/0         3/405       469/       28/8       8-441.6       76-594       18-13       411       50       18       4       0       4/4       -       0/0         3/405       469/       28/8       8       54-41.6       76-594       18-13       411       50       18       4       1/2       21/24       1/2       21/24         3/405       469/       28/4       0       20       2       0       21/2       21/2       21/2       21
197       33/       17/       1       5-29.0       1-10       0-0       29       4       1       3       0       2/3       0/1       1/1         253       26/       16/       1       4-50.3       6-42       2-1       49       7       3       4       0       0       7/7       -       0/0         302       39/       25/       0       4-49.8       8-45       1-1       28       4       0       4/4       -       0/0         3,495       469/       288/       8       54-41.6       76-594       18-13       411       50       18       4       0       4/4       4       1/2       21/24         140       21/       9/       2       160       31       4       2       1       0       4/4       -       0/0         3,495       469/       288/       8       54-41.6       76-594       18-13       411       50       28       4       0       4/4       -       1/2       21/24         140       21/       9/       2       0.0       2       0       2       2/2       21/24       2/2         201       <
253     26/     16/     1     4-50.3     6-42     2-1     49     7     3     4     0     7/7     -     0/0       302     39/     25/     0     4-49.8     8-45     1-1     28     4     0     4/4     -     0/0       3,495     469/     288/     8     54-41.6     7-594     18-13     411     50     18     2     0     4/4     1/2     21/24       140     21/     9/     2     4-50.0     6-40     0-0     31     4     2     1     0     4/4     -     1/2       278     33/     22/     1     1-50.0     5-42     2-1     20     2     0     2     0     2/2     -     2/2
302         39/         25/         0         4-49.8         8-45         1-1         28         4         0         0         4/4         -         0/0           3,495         469/         288/         8         54-41.6         76-594         18-13         411         50         18         28         4         0         4/4         1/2         21/24           140         21/         9/         2         4-50.0         6-40         0-0         31         4         2         1         0         4/4         1/2         21/24           278         33/         22/         1         1-50.0         5-42         2-1         20         2         0         0         2/2         -         1/2
3,495 469/ 288/ 8 54-41.6 76-594 18-13 411 50 18 28 4 0 46/48 1/2 21/24 140 21/ 9/ 2 4-50.0 6-40 0-0 31 4 2 1 1 0 4/4 - 1/2 278 33/ 22/ 1 1-50.0 5-42 2-1 20 2 0 2 0/2 - 2/2
140 21/ 9/ 2 4-50.0 6-40 0-0 31 4 2 1 1 0 4/4 - 1/2 3 278 33/ 22/ 1 1-50.0 5-42 2-1 20 2 0 2 0 2/2 - 2/2 3
278 33/ 22/ 1 1-50.0 5-42 2-1 20 2 0 2 0 2/2 - 2/2 3

### JACKSONVILLE JAGUARS 2007 DEFENSE GAME-BY-GAME

<b>8 OFFENS</b>	
UARS 200	
<b>IVILLE JAG</b>	
JACKSON	

				FIRST [	FIRST DOWNS		3 RD	TOT	TOT. OFFENSE	NSE	æ	RUSHING	(7		۵	ASSING			PUI	UNTS PEN.		FUM. To	Tot. Tot.	ŗ.						
Wk.	<ul> <li>bate Opp</li> </ul>		Tot	Run	Pass	Pen	DOWN	Yards Plays		Avg.	Yards Att.		Avg.	Net	Sacks	Gross	Att./ C	Cmp./ 1	Int. Avg.	g. Yards		Lost P1	Pts. TD	0 Rn	Ps	Rt Sf	Sfty PAT	2PT	FGs T.	Г.О.Р.
1	9/7 at TEN	Ξ	13	1	11	1	5-14	189 5	59	3.2	33	17	1.9	156	7-59	215	35/ 23	23/ 2	. 6-3	6-37.0 6-50	) 1-1		10 1	0	1	0 0	1/1	- 1	(1)	1:20
2	9/14 vs. BUF	Ξ	19	6	6	1	2-11	243 5	57 ,	4.3	98	27	3.6	145	2-20	165	28/ 17	1/ 1		4-50.5 5-35	5 1-0		16 1	1	0	0 0	1/1	1	3/3 28	3:46
ŝ	9/21 at IND	[]	25	13	11	1	8-14	403 7	20	5.8	236	48	4.9	167	0-0	167	22/ 10	6/ 1	1-6	1-60.0 5-44	0-0 1		23 2	1	0	1 0	2/2	1	3/3 41	:35
4	9/28 vs. HOU	[]	21	7	14	0	6-12	375 5	58	6.5	139	25	5.6	236	1-0	236	32/ 23	3/ (	) 2-4	2-46.5 2-27	0-0	0 30	0	2	1	0 0	3/3	1	3/3 31	:15
Ŋ	10/5 vs. PIT	Ξ	14	2	6	ŝ	3-13	213 5	54	3.9	38	19	2.0	175	3-25	200	32/ 18	8/ 0	5-4	5-46.6 8-89	) 1-0	0 21	1 3	1	1	1 0	3/3	'		:37
9	10/12 at DEN	[]	26	6	15	2	5-12	416 7	20	5.9	155	34 4	4.6	261	2-15	276	34/ 25	5/ 0	) 4-4	1-40.0 6-45	3-2	2 24	4 3	2	1	0 0	3/3	1	1/1 33	:35
∞	10/26 vs. CLE	[-]	23	9	16	1	11-20	380 7	74	5.1	113	29	3.9	267	3-16	283	42/ 25	5/ 0	3-4	3-46.7 6-40	) 1-1	1 17	7 2	0	2	0 0	2/2	I		:05
6	11/ 2 at CIN	Ξ	18	9	12	0	5-13	282 6	62 4	4.5	68	21	3.2	214	3-15	229	38/ 23	23/ 1	. 6-4	5-45.0 12-86	36 1-0		19 2	1	0	1 0	1/1	0/1		29:41
10	11/9 at DET	[]	24	11	12	1	5-10	384 6	61 (	6.3	157	33	4.8	227	1-11	238	25/ 18	18/ C	) 2-3,	2-38.5 5-33	0-0		38 5	ŝ	2	00	5/2			:59
11	11/16 vs. TEN	Ξ	17	9	7	4	3-15	257 6	99	3.9	140	32 4	4.4	117	4-18	135	30/ 13	13/ 1	10-	10-40.9 9-61	l 1-0		14 2	2	0	00	2/2		0/0 32	:27
12	11/23 vs. MIN	Ξ	17	2	13	2	6-14	321 6	63	5.1	35	14	2.5	286	4-31	317	45/ 27	27/ 2	3-4	3-41.0 8-81		~	1 1	0	Ч	0 1	1/1			:31
13	12/1 at HOU	Ξ	21	9	15	0	4-11	388 6	64 (	6.1	126	26 4	4.8	262	3-25	287	35/ 29	5/ 1	i 3-4	3-40.3 8-60	) 2-2	2 1.	7 2	Ч	Ч	00	2/2			:03
14	12/7 at CHI	Ξ	14	9	∞	0	5-17	278 6	7 69	4.0	119	28	4.3	159	3-19	178	38/ 19	.9/ 1	7-4	7-40.1 4-21	l 2-0	0 1(	0 1	0	1	0 0	1/1	,	1/1 32	:03
15	12/14 vs. GB	[M]	18	8	8	2	6-12	323 5	54 (	6.0	94	19 4	4.9	229	2-9	238	33/ 2:	1/ (	4-4	1-49.5 6-58	3 1-0	0 20	0	1	2	0 0	2/2	0/1 0	/1 27	:57
16	12/18 vs. IND	Ξ	28	6	17	2	7-13	409 7	71	5.8	105	27	3.9	304	3-25	329	41/ 28	28/ 1	3-4	3-43.0 7-60	) 1-0		24 3	2	1	0 0	3/3	, 1	/1 31	:53
17	12/28 at BAL	[r]	14	9	9	2	6-12	245 5	53 4	4.6	118	27 4	4.4	127	1-0	127	25/ 1/	14/ 2	. 4-4	4-46.5 7-28	3-2	2 7	1	0	1	0 0	1/1	- 0	0/0 27	27:58
	Totals	5-11	312	107	183	52	87-213	5,106 1	1,005	5.1	1,774	426 4	4.2	3,332	42-288	3,620	537/ 33	335/ 1	13 67-	67-43.3 104-	104-813 23	23-11 3(	302 35	17	15	3 1	33/33	0/2	19/25 31	31:22

JACKSONVILLE JAGUARS 2008 DEFENSE GAME-BY-GAME

### 30:19 28:40 30:29 26:57 27:57 T.O.P. 31:14 18:25 32:20 33:23 26:25 24:55 29:01 27:33 32:03 28:07 32:02 0/1 27/30 28:38 0/0 1/13/3 3/3 3/3 3/3 1/22/2 3/3 0/0 0/1 2/2 1/12/3 2PT FGs 1/10/1 2/2 . . . . . . 40/40 Rt Sfty PAT 2/2 2/2 3/3 3/3 2/2 2/2 2/2 3/3 2/2 3/3 3/3 3/3 2/2 1/1 4/4 3/3 0 C C 0 0 0 0 2 0 Ps 25 0 胞 4 Ę. þ 4 Tot. 367 Pts. 20 21 30 30 23 16 31 27 5 2 33 2 4 4 FUM. Lost 15-4 <u>1</u> 1-1 0-0 2-0 0-0 2-2 1-0 1 1-1 9 0-0 0-0 $1^{-0}$ 3-0 1-00-0 1-0 10-129 67-43.0 80-691 Yards 10-63 PEN. 5-36 4-40 2-15 6-46 5-49 5-30 3-30 6-37 4-52 5-39 6-50 1-15 7-55 1-5 2-41.0 PUNTS 3-45.0 3-36.0 6-44.5 4-38.3 7-42.9 2-43.5 4-49.8 4-48.0 5-41.4 7-35.4 8-43.0 3-46.3 2-43.5 4-45.3 3-47.7 Int. Avg. 13 0 0 Gross Att./ Cmp./ 29-191 3,777 465/ 297/ $^{14/}$ 20/ 29/ 18 15/ 29/ 21/ $^{14}/$ 13/ 12/ 14 20/ 20/ 26/ 21/ 11/ 24/ 34/ 32/ 25/ 34/ 25/ 29/ 20/ 40/ 41/ 37/ 27/ 31/ 18/ 23/ 25/ PASSING 219 175 239 216 307 309 192 246 162 198 230 120 200 278 364 322 Sacks 3-29 1-103-16 3-24 3-18 3-23 7-45 Ľ. 0-0 1-0 0-0 1-9 0-0 1-5 0-0 2-9 3,586 210 211 307 286 192 236 153 153 230 104 200 210 254 364 304 Net 172 Avg. 3.4 5.7 5.5 4.0 4.3 2.9 6.0 5.0 3.8 3.8 3.5 3.6 4.8 3.3 3.0 1.8 3.7 RUSHING Yards Att. 428 26 26 18 34 32 19 23 26 23 24 29 27 33 34 26 28 1,709 137 114 159 114122 126 127 129 131 103 75 79 91 86 84 32 Yards Plays Avg. TOT. OFFENSE 5.4 6.6 5.9 5.0 6.0 4.0 6.4 4.9 5.4 7.6 7.0 5.7 5.3 6.1 5.4 6.3 4.9 5,295 922 57 54 49 52 63 2 60 52 57 51 61 63 62 62 52 57 309 285 325 338 396 386 323 226 326 296 415 327 312 256 344 431 DOWN 82-200 10-16 3-13 6-10 6-11 9-13 7-15 6-13 4-13 5-15 6-13 3-12 4-13 1-12 5-14 3RD 5-9 1-8 Run Pass Pen 25 С FIRST DOWNS 166 11 18 18 10 10 13 17 11 و 86 S $\infty$ Tot 5-11 289 18 14 19 19 20 15 20 20 23 28 15 13 18 16 18 13 ≥ ≥ ≥ ≥ ≥ Ξ Ξ Ξ Ξ Ξ Ξ Ξ Ξ Ξ Ξ Ξ 11/23 vs. MIN 10/12 at DEN 11/16 vs. TEN 12/18 vs. IND 9/28 vs. HOU 10/26 vs. CLE 12/28 at BAL 9/14 vs. BUF 12/1 at HOU 12/14 vs. GB 11/ 2 at CIN 11/9 at DET 12/7 at CHI 9/21 at IND 10/5 vs. PIT Date Opp 9/7 at TEN Totals ٧k. 10 14 15 16 11 12 13 17 ∞ б 9 2 m 4 Ь

										JACK	JACKSONVILLE		יחפעו	AKS Z	JAGUAKS 2009 OFFENSE GAIME-BY-GAIME	- FENS	ם קאו		א-פא	ME									
			E	RST DC	FIRST DOWNS	<b>3</b> RD	ē	TOT	TOT. OFFENSE	NSE	R	RUSHING	U			PASSING	(7)		D	PUNTS PEN.	FUM. 1	Tot. T	Tot.						
Vk.	Date Opp	-	Tot	Run	Pass P	Pen D(	DOWN	Yards F	Plays	Avg.	Yards	Att. /	Avg. 1	Net	Sacks	Gross	/tt./	Cmp./	Int. Avg.	g. Yards		Pts. TI	TD Rn	Ps H	Rt Sfty	Υ ΡΑΤ	2PT FGs		т.о.р.
Ч	9/13 at IND	[L] 1	12	7 4	4 1	ٺ	6-15	228 5		4.1	114	26 4	4.4	114	1-8	122	28/ 1	14/	0 5-3	5-37.8 3-24	0-0	12 1	Ч	0	0	0/0	0/1 2/3		26:04
2	9/20 vs. ARI	[L] 1	18 4	4	13 1	ڻ 	6-16	367 6	67	5.5	92	20 4	4.6	275	4-7	282	43/ 2	23/	1 4-7	4-45.3 8-50	4-2 1	17 2	0	2	0	2/2	- 1/2		28:39
ŝ	9/27 at HOU	[W] 2	24 1	11 1	10 3		5-11	399 6	62	6.4	185	32 5	5.8	214	0-0	214	30/ 1	18/	0 3-3	3-35.3 5-40	1-1 3	31 4	4	0	0	4/4	- 1/1		30:52
4	10/4 vs. TEN	[W] 2	27 1	10	15 2		6-13	442 6	69	6.4	137	30 4	4.6	305	2-18	323	37/ 2	27/	0 3-0	3-37.0 4-30	1-1 3	37 4	1	3	0	4/4	- 3/4		34:07
S	10/11 at SEA	[-]	10	2 {	8		2-13	199 5	52	3.8	38	15 2	2.5	161	5-29	190	32/ 1	19/	0 8-7	8-46.4 9-73	2-2 C	000	0	0	0	0/0	0/0 -		25:16
9	10/18 vs. STL	3 [M]	33 1	14	15 4		11-16	492 8	84	5.9	166	38 4	4.4	326	3-9	335	43/ 3	30/	2 4-3	4-36.3 3-15	1-1 2	23 3	æ	0	0	2/2	0/1 1/2		42:12
8	<b>11/1</b> at TEN	[L] 1	12 4	4	8	4-	4-12	330 4	49	6.7	217	16 1	13.6	113	4-26	139	29/ 1	14/	2 7-4	7-44.1 2-27	2-0 1	13 2	2	0	0	1/2	0/0 -		20:17
6	11/ 8 vs. KC	[W] 2	21 1	11	10 0	-6	9-16	426 6	69	6.2	173	41 4	4.2	253	1-11	264		18/	0 4-2	4-44.3 5-31	1-1 2	24 3	2	1	0	3/3			36:13
10	11/15 at NYJ	[W]	18 6	6 1	11 1		7-13	347 6	60	5.8	139	32 4	4.3	208	2-13	221		16/	0 4-3	4-36.8 5-40	2-1 2	24 3	2	1	0	3/3			31:07
11	11/22 vs. BUF	[W]	19	-	11 1	6	9-15	310 6	66	4.7	102	34 3	3.0	208	2-7	215	30/ 2	21/	1 5-4	5-44.8 6-50	3-1 1	18 2	1	1	0	1/1	1/1 $1/1$		36:24
12	11/29 at SF	[L]	18 /	4	14 0	ξ	3-12	357 6	61	5.9	96	19	5.1	261	6-46	307	36/ 2	25/	0 4-2	4-43.3 6-60	2-2 3	0	0	0	0	0/0	- 1/3		29:16
13	12/6 vs. HOU	[W] 1	19	7	11 1	¢	8-16	323 6	68	4.8	107	36 3	3.0	216	4-22	238	28/ 1	15/	0 3-7	3-49.3 4-45	2-1 2	23 2	0	2	0	2/2	- 3/3		30:07
14	12/13 vs. MIA	[L] 1	10	5	3 2	Ϋ́	3-14	217 5	54	4.0	95	25 3	3.8	122	3-17	139	26/ 1	11/	<i>1-1</i>	7-43.1 2-10	1-0 1	10 1	1	0	0	1/1	- 1/1		24:54
15	12/17 vs. IND	[L] 2	25 9	6	16 0		10-16	345 7	76	4.5	139	34 4	4.1	206	2-17	223	40/ 2	23/	1 3-/	3-44.7 4-22	1-0	31 4	1	с Э	0	4/4	- 1/2		35:26
16	12/27 at NE	[L] 1	16	2	0 6		4-11	275 5	52	5.3	98	25 3	3.9	177	2-8	185	25/ 1	19/	2 4-3	4-38.8 1-5	1-0 7	1	-	0	0	1/1	0/0 -		27:35
17	1/3 at CIF			, v	17 0		0-17			0	131	ц ц		107	3-5	202			C-L		1 0-0	с Г	C	, ,		44	. 1.		CD-7C
1	ד/ ז מו כרר														- -	707			+			7 /1		7		- 1 -	7/T -		70.17
										JACK	JACKSONVILLE	יורנב ו	IAGU	ARS 2	JAGUARS 2009 DEFENSE GAME-BY-GAME	FENS	E GAN	AE-B	r-gai	ME									
			EIE	RST DC	FIRST DOWNS	<b>3</b> RD	g	TOT	TOT. OFFENSE	VSE	8	RUSHING	IJ			PASSING	(7		D	PUNTS PEN.	FUM. 1	Tot. To	Tot.						
Wk.	Date Opp	-	Tot	Run	Pass Pen		DOWN	Yards Plays		Avg.	Yards	Att. /	0.	Net	Sacks	Gross	Att./ C	Cmp./ Int.	Int. Avg.	g. Yards	Lost F	Pts. TI	TD Rn	Ps B	Rt Sfty	Υ ΡΑΤ	2PT FGs	-	т.о.р.
1	9/13 at IND	[r] 2	21 /	4	15 2		8-14	365 7		5.2	71	31 2		294	1-7	301	38/ 2	28/		2-44.0 3-17	1-1	14 2	Ч	1	0	2/2	- 0/1		33:56
2	9/20 vs. ARI	[r] 2	22	-	15 0	) 2-9	ē,	383 6	60	6.4	118	28 4	4.2	265	0-0	265	32/ 2	27/	0 3-2	3-46.3 7-58	5-2 3	31 4	Ч	2	1	4/4	- 1/2		31:21
с	9/27 at HOU	[W] 2	23	5	17 1	4-	4-10	397 5	59	6.7	111	22	5.0	286	2-14	300	35/ 2	26/	1 4-7	4-42.8 5-60	1-1 2	24 3	0	с Э	0	3/3	- 1/1		29:08
4	10/4 vs. TEN	[W] 1	19	5	13 1	¢,	8-16	379 6	67	5.7	95	19 5		284	0-0	284		29/	2 5-4	5-42.2 6-68	1-1 1	[7 2	Ч	1	0	0/0	1/2 1/1		25:53
S	10/11 at SEA	[L] 2	24 8	8	13 3	6	6-14	379 7	71	5.3	143	40 3		236	1-5	241		18/	0 3-7	3-44.3 1-10		41 5	0	4	1 0	5/5			34:44
9	10/18 vs. STL	[W]	13 1		11 1	4	4-12	262 5	53	4.9	55	18 3	3.1 2	207	1-6	213	34/ 2	22/	1 6-2	6-41.2 6-52	0-0	20 2	0	1	1	2/2	- 2/2		24:48
∞	11/1 at TEN		20	12 8	8	8	8-15	430 6		6.4	305	49 6		125	0-0	125		15/	0 4-2	4-48.3 4-20		30 3	2	1	0	3/3			39:43
6	11/ 8 vs. KC	[W]	14	3	10 1	4	4-13	301 5	56	5.4	60	14 4		241	3-21	262		23/	7-6 0	7-46.6 1-10	1-0 2	21 2	0	2	0	1/1			23:47
10	11/15 at NYJ	[W]	19		10 2	4	7-13	322 6	60	5.4	110	29 3		212	0-0	212		16/	2 2-5	2-50.5 4-26	1-1 2	22 2	1	1	0	1/1	0/1 3/3		28:53
11	11/22 vs. BUF	[W]	14 1	1	12 1	Ϋ́	3-11	343 5	51	6.7	53	18 2		290	2-7	297		18/	2 4-5	4-50.5 6-43	2-1 1	15 1	0	1	0	0/0	0/1 3/3		23:36
12	11/29 at SF	(L) 1	15 5	ۍ ک	9 1	¢	8-16	284 6	61	4.7	52	20 2	2.6	232	0-0	232	41/ 2	27/	0 5-6	5-50.2 1-5	0-0	20 2	0	2	0	2/2	- 2/2		30:44
13	12/6 vs. HOU	[W]	19 7	-	10 2	ц.	5-15	305 6	61	5.0	72	22 3	3.3	233	2-7	240		22/	3 5-7	5-45.0 6-37	1-0 1	18 2	1	1	1	1/1	0/1 $1/1$		29:53
14	12/13 vs. MIA	[r] 2	22 8	8	14 0		8-15	354 7	71	5.0	146	40 3	3.7 2	208	2-12	220		21/	1 5-4	5-43.8 4-27	5-2 1	14 2	2	0	0	2/2	- 0/1		35:06
15	12/17 vs. IND	[L] 1	18	2	16 0	8	8-12	369	53	7.0	61	23 2	2.7	308	0-0	308		23/	1 3-7	3-43.0 5-40	e 0-0	35 5	0	4	1	5/5	0/0 -		24:34
16	12/27 at NE	[r] 2	26 1	12 1	14 0		6-10	464 6	62	7.5	197	36 5	5.5	267	0-0	267		23/	0 1-7	1-42.0 2-10	1-1	35 5	1	4	0	5/5	0/0 -		32:25
17	1/3 at CLE	[L] 1	18 1	13 4	4 1	<u>ъ</u>	5-13	300 6	60	5.0	214	49 4	4.4 8	86	0-0	86	11/ 7,	/-	1 3-3	3-35.7 3-15	1-0 2	3 2	2	0 0	0 (	2/2	- 3/3	32	32:58
I	Totals	8-8 3	307 1	100	191 1	16 94	94-209	5,637 9	982	5.7	1,863	458 4		3,774	14-79	3,853	510/ 3	345/	15 62	62-44.9 64-498	22-10 3	380 44	4 12	28 4	+	38/38	2/6 24	24/28 29	29:52

Image: Part of the
FIRST DOWNS $3^{10}$ Tot         Run         Pass         Pen         DOWN           20         10         9         1         9/18           21         5         6         0         3/12           21         5         6         0         3/12           21         5         7         0         6/16           11         5         8         0         3/12           12         5         7         0         6/16           13         6         7         3         4/15           14         4         7         3         5/14           13         6         7         3         4/15           14         4         7         3         5/14           15         9         8         1         6/15           14         4         7         3         5/14           15         9         8         1         6/15           16         12         1         1         1           15         9         3         1         1           16         13         1         <

JACKSONVILLE JAGUARS 2010 OFFENSE GAME-BY-GAME

	is T.O.P.											2 35:27					2 30:48	CN.1C 0C/CC
	2PT FGs	- 1/1	- 2/2	- 1/	- 1/1	- 5/	- 1/	- 2/	0/0 -	- 1/	- 1/	- 2/2	- 1/3	- 1/1	- 1/1	- 1/2	- 1/2	ć
	Y PAT	3/3	1/1	0/0	4/4	3/3	0/0	2/2	5/5	4/4	3/3	2/2	2/2	5/5	3/3	2/2	2/2	11/11
	Rt Sfty	0	0	0	0	0	0	0	0	0	0	0	0	0	0	0	0	¢
	Ps R	0 8	1 0	0	2 0	о Э	0	2 0	4 0	2 0	2 0	0	0	3	2 1	1 0	1 0	
	Rn	0	0	0	2	0	0	0	1	2	1	2	2	7	0	1	1	,
. Tot	Ð	ŝ	Ч	0	4	ŝ	0	2	S	4	ŝ	2	2	ъ	e	2	2	
. Tot.	Pts.	24	13	æ	31	36	e	20	35	31	24	20	17	38	24	17	17	
FUM	Lost	0-0	2-2	1-0	0-0	3-2	1-1	2-1	1-1	1-0	2-2	3-1	1-0	0-0	3-1	2-0	1-1	
PEN.	Yards	5-47	5-33	4-67	7-45	5-38	7-55	6-43	6-36	8-62	2-10	3-20	4-31	6-52	6-55	7-66	2-15	10.00
PUNTS	Avg.	4-41.3	0.0-0	8-48.0	4-42.5	0.0-0	3-37.3	3-38.3	5-48.4	3-43.7	2-33.5	3-43.3	2-43.0	5-41.4	4-48.0	7-45.4	4-44.3	
	Int.	0	4	Ч	0	Ч	ŝ	2	0	0	4	1	0	1	1	2	1	2
	Cmp./	16/	26/	13/	17/	16/	21/	18/	17/	24/	20/	20/	14/	11/	24/	22/	12/	,
-	Att./	21/	42/	30/	22/	20/	36/	34/	21/	31/	35/	35/	19/	22/	38/	38/	25/	1000
PASSING	Gross A	170 2	293 4	105 3	163 2	178 2	189 3	222 3	260 2	342 3	254 3	162 3	126 1	159 2	294 3	299 3	140 2	
-	Sacks	1-5	2-14	7-53	0-0	2-13	2-16	1-6	3-22	2-16	4-28	4-41	1-7	2-8	1-5	4-41	2-16	
	Net	165	279	52	163 (	165	173 2	• •	238	326	226 4	121 4	119	151	289	258 4	124	
5	Avg. I	3.9	3.0	4.3	5.0	5.4	3.0		4.4			6.1	4.9	6.9	3.0	3.4	5.7	ï
RUSHIN		34	24	32	35	40	25	23	34	36	28	34	53	34	22	23	35	
ž	Yards Att	134	71 2	139	174	216 4	76	84	149	165	145	207	258	234	67	78	198	100 0
ENSE	Avg.	5.3	5.1	2.8	5.9	6.1	4.0	5.2	6.7	7.1	5.5	4.5	5.2	6.6	5.8	5.2	5.2	, L
TOT. OFFENSE	Yards Plays	56	68	69	57	62	63	58	58	69	67	73	73	58	61	65	62	0.0
-	Yard	299	350	191	337	381	249	300	387	491	371	328	377	385	356	336	322	
m	DOWN	3-10	6-12	5-17	9-13	4-11	3-13	3-10	6-12	4-11	4-11	10-16	6-15	5-12	5-13	7-17	1-10	
١S	Pen	ŝ	0	1	1	0	2	ŝ	0	2	2	2	0	1	2	0	2	2
DOW	Pass	9	14	9	6	11	∞	12	14	15	11	6	7	8	14	11	9	
FIRST DOWNS	Run	6	9	6	10	10	7	4	9	12	11	15	16	10	4	4	15	0,40
	Tot	18	20	16	20	21	17	19	20	29	24	26	23	19	20	15	23	
		≥	Ξ	Ξ	$\mathbb{N}$	≥	Ξ	Ξ	≥	≥	≥	Ξ	≥	≥	Ξ	Ξ	Ξ	0
	Date Opp	9/12 vs. DEN	9/19 at SD	9/26 vs. PHI	10/3 vs. IND	10/10 at BUF	10/18 vs. TEN	10/24 at KC	10/31 at DAL	11/14 vs. HOU	11/21 vs. CLE	11/28 at NYG	12/5 at TEN	12/12 vs. OAK	12/19 at IND	12/26 vs. WAS	1/2 at HOU	
	Wk.	1	7	ŝ	4	2	9	7	∞	10	11	12	13	14	15	16	17	

# JACKSONVILLE JAGUARS 2010 DEFENSE GAME-BY-GAME

	-0.P.	0:30	29:36	7:07	0:14	5:39	2:45	1:00	7:25	1:37	3:32	1:33	0:06	0:05	9:38	9:53	9:12	28:17
	F																	23/25 28
	2PT FGs	- 1/1	- 1/1	0/0 -	/0 -	0/1 2/3	- 3/	/0 -	- 1/	- 1/:	- 2/	1/1 3/3	- 2/2	- 1/	- 2/:	- 2/:	- 2/2	1/2 23
	PAT	2/2	5/5	t/4	t/4	2/2	3/3	5/6	2/2	3/3	2/2	2/2	0/0	1/4	t/4	2/2	t/4	48/48
	Sfty F	0	0	7 0	7 0	0	0	0	0	0	0	0	0	7 0	7 0	0	7 0	7 0
	ß	0	0	0	0	0	0	Ч	0	0	Ч	0	0	0	Ч	0	0	е 23
	Rn Ps	1 1	2 3	1 3	2 2	93	1 2	3 2	1	1 2	0	0 2	000	2 2	1 2	1	3 1	19 28
Tot.	Ð	2	5	4	4	ŝ	e	9	2	e	7	7	0	4	4	2	4	50
Tot.	Pts.	17	38	28	28	26	30	42	17	24	20	24	9	31	34	20	34	419
FUM.	Lost	1-1	1-1	0-0	2-1	2-0	1-0	0-0	1-0	2-1	1-0	0-0	0-0	1-1	0-0	0-0	0-0	12-5
PEN.	<b>/ards</b>	7-70	4-25	7-84	3-35	5-35	3-57	7-92	3-20	3-49	5-45	t-25	4-30	t-25	5-68	5-40	5-48	85-748
UNTS	Avg.	1-43.0		-	2-55.0			-				•			_	9-40.9	3-38.7	64-42.4
Ъ	Int. A	1 4-	2 2-	0 7-	1 2-	0 4-	0 2-		4 3-	0 4-	1 5-	0 3-	2 2-	1 5-	0 6-	1 9	0 3-	13 64
	Cmp./	1/	2/	17	3/	6	4	13/		12/	121	[4/	4/	2/	/6	/6	18/	329/
	Att./ C	33/ 2	29/2	31/ 1	te/ 3	30/ 2	21/ 1	18/ 1		32/ 2	-		1, 1,	33/ 2	39/ 2	39/ 1	22/ 1	506/ 3
ASSING	Gross A	295 3	334 2	291 3	7	220 3			`				169 3	,	(1)		253 2	4,193 5
Ρ			,															_
	Sacks	3-21	1-8	3-24	1-4	3-24	0-0	1-3	2-14	0-0	6-46	0-0	1-6	3-21	1-8	1-10	0-0	t 26-189
	Net	274	326	267	348	196	171	190	365	314	195	226	163	323	221	172	253	4,004
ØZ	Avg.	3.6	5.0	5.0	3.1	5.2	3.9	5.6	2.3	3.9	3.4	5.2	4.1	6.1	6.5	3.3	6.6	4.7
RUSHIN	Att.	25	30	21	19	21	39	42	22	21	26	26	14	25	24	24	37	416
	Yards	89	151	106	58	110	153	236	50	81	88	135	57	153	155	79	244	1,945
ENSE	Avg.	6.0	8.0	6.8	6.2	5.7	5.4	7.0	5.7	7.5	4.7	7.2	4.7	7.8	5.9	3.9	8.4	6.3
TOT. OFFENSE	Yards Plays	61	60	55	99	54	60	61	73	53	60	50	47	61	64	64	59	948
P	Yards	363	477	373	406	306	324	426	415	395	283	361	220	476	376	251	497	5,949
	DOWN	0		m	0	-	4	Ч		0	9	0	1		œ	5		78-189
<b>3</b> RD		3-10	4-8	5-13	7-1(	3-1:	8-1	6-1:	6-1	4-1(	7-1(	3-1(	2-1:	6-1	5-13	4-1	5-11	
WNS	Pass Pen	-	1	1	0	) 2	) 2	) 2	4	-1	1	0	-1	5	0	2	1	197 21
FIRST DOWNS	Run Pa	14	17	10	23	9	10	30	16	13	10	11	18	16	12	∞	2	
FIR	Tot R	1 6	5 7	4	8	7 5	8	5 13	5	9 (	4	7 6	1	1 3	6	15 5	5	316 98
	Ĕ	[W] 21	[L] 25	L] 15	W] 28	M]	L] 2(	[L] 25	W] 25	W] 20	۲ آ	ц.	[V]	[ <u>N</u> ]	Ц 13	• •	L] 22	8-8
		_					_			_							_	~
	ddo	)/12 vs. DEN	it SD	1/26 vs. PHI	.0/3 vs. IND	0/10 at BUF	.0/18 vs. TEN	0/24 at KC	0/31 at DAL	1/14 vs. HOL	1/21 vs. CLE	1/28 at NYG	.2/5 at TEN	.2/12 vs. OAk	12/19 at IND	.2/26 vs. WAS	NOH	
	Date	9/12 v	9/19 at SD	9/26 v	10/3 \	10/10	10/18	10/24	10/31	11/14	11/21	11/28	12/5 ĉ	12/12	12/19	12/26	1/2 at HOU	Totals
	Wk.	1	2	æ	4	S	9	7	∞	6	10	11	12	13	14	15	16	

JACKSONVILLE JACIUARS 2012 OFFENSE GAME EV-GAME           IACKSONVILLE JACIUARS 2012 OFFENSE GAME EV-GAME           FIRST DOWN         3"         TOT: OFFENSE         RUSINING         PASING         PASING         PASING           I         2         2         3         101: OFFENSE         TOT: OFFENSE         RUSINING         PASING         PASING           II         21         3         91         3         113         33         22         23         23         23         23         23         23         23         23         23         23         23         23         24         33         24         33         24         33         24         33         24         33         24         33         24         33         24         33         24         33         24         33         24         33         24         34         14         24         24         34         14         24         24         24         24         24         24         24         24         24         24         24         24         24         24         24         24         24         24         24         24         24         24
Janchi Ja
finction of the state
FIRST DOWNS           Tot         Run         Pen           22         7         12         3           9         3         4         2           117         5         11         1           12         3         4         2           13         1         14         3           19         6         11         2           19         6         11         2           19         6         11         2           19         6         11         2           20         2         14         4           13         3         9         1           13         3         9         1         2           21         5         14         2         2           22         13         9         1         1           23         6         13         2         2           24         11         10         2         2           23         6         15         1         2           24         11         10         3         2

F         Net         Saets         Gross         Att,         Cmp/<				Ľ	IRST D(	FIRST DOWNS	3 RD	ð	TOT.	TOT. OFFENSE	SE	R	RUSHING			Ρ	PASSING			PUNTS	IS PEN.	FUM.	Tot.	Tot.							
9(1)         13         3         1         14         3         3         1         3         3         3         3         3         3         3         3         3         3         3         3         3         3         3         3         3         3         3         3         3         3         3         3         3         3         3         3         3         3         3         3         3         3         3         3         3         3         3         3         3         3         3         3         3         3         3         3         3         3         3         3         3         3         3         3         3         3         3         3         3         3         3         3         3         3         3         3         3         3         3         3         3         3         3         3         3         3         3         3         3         3         3         3         3         3         3         3         3         3         3         3         3         3         3         3         3         3         3 <th></th> <th>Date Opp</th> <th></th> <th></th> <th></th> <th></th> <th></th> <th>NWO</th> <th>Yards Pl</th> <th></th> <th></th> <th>Yards 4</th> <th></th> <th>_</th> <th></th> <th></th> <th></th> <th></th> <th></th> <th></th> <th>Yards</th> <th>Lost</th> <th>Pts.</th> <th>₽</th> <th>Rn Ps</th> <th>s R</th> <th>Sfty P/</th> <th></th> <th>_</th> <th>T.O.P.</th>		Date Opp						NWO	Yards Pl			Yards 4		_							Yards	Lost	Pts.	₽	Rn Ps	s R	Sfty P/		_	T.O.P.	
9/32arston         1         0         1         0         1         0         1         0         0         0         0         0         0         0         0         0         0         0         0         0         0         0         0         0         0         0         0         0         0         0         0         0         0         0         0         0         0         0         0         0         0         0         0         0         0         0         0         0         0         0         0         0         0         0         0         0         0         0         0         0         0         0         0         0         0         0         0         0         0         0         0         0         0         0         0         0         0         0         0         0         0         0         0         0         0         0         0         0         0         0         0         0         0         0         0         0         0         0         0         0         0         0         0         0         0	1	9/8 vs. KC	[-]	12	m	) 6													2	11-5(		0-0	2	0	0 0	0	1 0/			28:38	
97295/MG         1         1         0         0         1         0         0         1         0         0         1         0         0         0         0         0         0         0         0         0         0         0         0         0         0         0         0         0         0         0         0         0         0         0         0         0         0         0         0         0         0         0         0         0         0         0         0         0         0         0         0         0         0         0         0         0         0         0         0         0         0         0         0         0         0         0         0         0         0         0         0         0         0         0         0         0         0         0         0         0         0         0         0         0         0         0         0         0         0         0         0         0         0         0         0         0         0         0         0         0         0         0         0         0         0         0<		9/15 at OAK	[1]	15															-			1-0	6	1	0 1	0	0 0			28:12	
Operation         I         1         5         1         5         1         5         1         5         1         5         1         0         0         0         0         0         0         0         0         0         0         0         0         0         0         0         0         0         0         0         0         0         0         0         0         0         0         0         0         0         0         0         0         0         0         0         0         0         0         0         0         0         0         0         0         0         0         0         0         0         0         0         0         0         0         0         0         0         0         0         0         0         0         0         0         0         0         0         0         0         0         0         0         0         0         0         0         0         0         0         0         0         0         0         0         0         0         0         0         0         0         0         0         0         0		9/22 at SEA		17		10	1 4.												2	7-42.		2-1	17	2	2 0	0	0 2			27:25	
	4	9/29 vs. IND		14	0														ŝ			0-0	ŝ	0	0 0	0	0			23:22	
Thy and if a for a conditional and a condi	5	10/6 at STL	[1]	16	5														2	5-48.		3-1	20	2	0 2	0	0 2			24:41	
ND30x55         I         3         3         5         7         7         4         2         5         7         1         1         1         1         1         1         1         1         1         1         1         1         1         1         1         1         1         1         1         1         1         1         1         1         1         1         1         1         1         1         1         1         1         1         1         1         1         1         1         1         1         1         1         1         1         1         1         1         1         1         1         1         1         1         1         1         1         1         1         1         1         1         1         1         1         1         1         1         1         1         1         1         1         1         1         1         1         1         1         1         1         1         1         1         1         1         1         1         1         1         1         1         1         1         1         1 </td <td></td> <td>10/13 at DEN</td> <td></td> <td>20</td> <td>4</td> <td>15</td> <td>15.</td> <td></td> <td>2</td> <td>3-45</td> <td></td> <td>2-0</td> <td>19</td> <td>2</td> <td>1 0</td> <td>1</td> <td>0 1,</td> <td></td> <td></td> <td>31:15</td>		10/13 at DEN		20	4	15	15.												2	3-45		2-0	19	2	1 0	1	0 1,			31:15	
10170strstep         101         20         8         10         244         319         7         444         10         10         10         10         10         10         10         10         10         10         10         10         10         10         10         10         10         10         10         10         10         10         10         10         10         10         10         10         10         10         10         10         10         10         10         10         10         10         10         10         10         10         10         10         10         10         10         10         10         10         10         10         10         10         10         10         10         10         10         10         10         10         10         10         10         10         10         10         10         10         10         10         10         10         10         10         10         10         10         10         10         10         10         10         10         10         10         10         10         10         10         10	7	10/20 vs. SD		18	ۍ. د	12	1 3.												1	3-50.		0-0	9	0	0 0	0	0			22:30	
		10/27 vs. SF		20	∞	10	2 4.												0	4-44.		1-1	10	1	0 1	0	0 1,			31:31	
Thy state of the field o		11/10 at TEN	[w]	13	4	∞	1 3.												2	7-43.		3-0	29	ŝ	2 0	1	1 3,			29:24	
III.244HOU         III         I         I         I         I         I         I         I         I         I         I         I         I         I         I         I         I         I         I         I         I         I         I         I         I         I         I         I         I         I         I         I         I         I         I         I         I         I         I         I         I         I         I         I         I         I         I         I         I         I         I         I         I         I         I         I         I         I         I         I         I         I         I         I         I         I         I         I         I         I         I         I         I         I         I         I         I         I         I         I         I         I         I         I         I         I         I         I         I         I         I         I         I         I         I         I         I         I         I         I         I         I         I         I         I <t< td=""><td></td><td>11/17 vs. ARI</td><td></td><td>14</td><td>m</td><td>6</td><td>2 2.</td><td></td><td></td><td></td><td></td><td></td><td></td><td></td><td></td><td></td><td></td><td></td><td>2</td><td>8-47.</td><td></td><td>0-0</td><td>14</td><td>2</td><td>1 1</td><td>0</td><td>0 2</td><td></td><td></td><td>24:07</td></t<>		11/17 vs. ARI		14	m	6	2 2.												2	8-47.		0-0	14	2	1 1	0	0 2			24:07	
T3734v6UC [W] 22 7 13 2 716 314 72 41 28 34 712 28 34 112 28 35 11 7335 68 37 10 32 3 0 1 373 00 12/39 00 12/39 00 12/39 00 12/39 00 12/39 00 12/39 00 12/39 00 12/39 00 12/39 00 12/39 00 12/39 00 12/39 00 12/39 00 12/39 00 12/39 00 12/39 00 12/39 00 12/39 00 12/39 00 12/39 00 12/39 00 12/39 00 12/39 00 12/39 00 12/39 00 12/39 00 12/39 00 12/39 00 12/39 00 12/39 00 12/39 00 12/39 00 12/39 00 12/39 00 12/39 00 12/39 00 12/39 00 12/39 00 12/39 00 12/39 00 12/39 00 12/39 00 12/39 00 12/39 00 12/39 00 12/30 00 12/39 00 12/39 00 12/39 00 12/39 00 12/39 00 12/39 00 12/39 00 12/39 00 12/39 00 12/39 00 12/39 00 12/39 00 12/39 00 12/39 00 12/39 00 12/39 00 12/39 00 12/39 00 12/39 00 12/39 00 12/39 00 12/39 00 12/39 00 12/39 00 12/39 00 12/39 00 12/39 00 12/39 00 12/39 00 12/39 00 12/39 00 12/39 00 12/39 00 12/39 00 12/39 00 12/39 00 12/39 00 12/39 00 12/39 00 12/39 00 12/39 00 12/39 00 12/39 00 12/39 00 12/39 00 12/39 00 12/39 00 12/39 00 12/39 00 12/39 00 12/39 00 12/39 00 12/39 00 12/39 00 12/39 00 12/39 00 12/39 00 12/39 00 12/39 00 12/39 00 12/39 00 12/39 00 12/39 00 12/39 00 12/39 00 12/39 00 12/39 00 12/39 00 12/39 00 12/39 00 12/39 00 12/39 00 12/39 00 12/39 00 12/39 00 12/39 00 12/39 00 12/39 00 12/39 00 12/39 00 12/39 00 12/39 00 12/39 00 12/39 00 12/39 00 12/39 00 12/39 00 12/39 00 12/39 00 12/39 00 12/39 00 12/39 00 12/39 00 12/39 00 12/39 00 12/39 00 12/39 00 12/39 00 12/39 00 12/39 00 12/39 00 12/39 00 12/39 00 12/39 00 12/39 00 12/39 00 12/39 00 12/39 00 12/39 00 12/39 00 12/39 00 12/39 00 12/39 00 12/39 00 12/39 00 12/39 00 12/39 00 12/39 00 12/39 00 12/39 00 12/39 00 12/39 00 12/39 00 12/39 00 12/39 00 12/30 00 12/30 00 12/39 00 12/30 00 12/39 00 12/39 00 12/39 00 12/39 00 12/39 00 12/39 00 12/39 00 12/39 00 12/39 00 12/39 00 12/39 00 12/39 00 12/39 00 12/39 00 12/39 00 12/39 00 12/39 00 12/39 00 12/39 00 12/39 00 12/39 00 12/39 00 12/39 00 12/39 00 12/39 00 12/39 00 12/39 00 12/39 00 12/39 00 12/39 00 12/39 00 12/39 00 12/39 00 12/39 00 12/39 00 12/30 00 12/30 00 12/30 00 12/30 00 12/30 00 12/30 00		11/24 at HOU		16	4	11	1 7-												0	6-43.		1-0	13	1	1 0	0	0 1/			33:41	
12/256×100         10         8         7         7         4.41         281         53         13         51         53         53         53         53         53         53         53         53         53         53         53         53         53         53         53         53         53         53         53         53         53         53         53         53         53         53         53         53         53         53         53         53         53         53         53         53         53         53         53         53         53         53         53         53         53         53         53         53         53         53         53         53         53         53         53         53         53         53         53         53         53         53         53         53         53         53         53         53         53         53         53         53         53         53         53         53         53         53         53         53         53         53         53         53         53         53         53         53         53         53         53		12/1 at CLE	[v]	22	7	13 2	2 7-												1	7-43.		1-0	32	ŝ	0	0	1 3/			30:36	
1213x bit         1         2         8         1         3         3         3         3         3         3         3         3         3         3         3         3         3         3         3         3         3         3         3         3         3         3         3         3         3         3         3         3         3         3         3         3         3         3         3         3         3         3         3         3         3         3         3         3         3         3         3         3         3         3         3         3         3         3         3         3         3         3         3         3         3         3         3         3         3         3         3         3         3         3         3         3         3         3         3         3         3         3         3         3         3         3         3         3         3         3         3         3         3         3         3         3         3         3         3         3         3         3         3         3         3         3		12/5 vs. HOU		18	4	7	7 4-												0	8-42.		0-0	27	ŝ	0 3	0	0 3/			24:38	
12/23 w.TFV         1         0         3/1         289         5         5         1         2         7         0         3/1         0         1         0         1/1         0         1/1         0         1/1         0         1/1         0         1/1         0         1/1         0         1/1         0         1/1         0         1/1         0         1/1         0         1/1         0         1/1         0         1/1         0         1/1         0         1/1         0         1/1         0         1/1         0         1/1         0         1/1         0         1/1         0         1/1         0         1/1         0         1/1         0         1/1         0         1/1         0         1/1         0         1/1         0         1/1         0         1/1         0         1/1         0         1/1         0         1/1         0         1/1         0         1/1         0         1/1         0         1/1         0         1/1         0         1/1         0         1/1         0         1/1         0         1/1         0         1/1         0         1/1         1/1		12/15 vs. BUF	Ξ	22		11	2 8-												2	3-45.		3-2	20	2	0 2	0	0 2/			27:25	
12/20ait/log         1         1         2         1         0         3-14         3-0         7         1         1         0         1         0         1         0         1         0         1         0         1         0         1         0         1         0         1         0         1         0         1         0         1         0         1         0         1         0         1         0         1         0         1         0         1         0         1         0         1         0         1         0         1         0         1         0         1         0         1         0         1         0         1         0         1         0         1         0         1         1         1         1         1         1         1         1         1         1         1         1         1         1         1         1         1         1         1         1         1         1         1         1         1         1         1         1         1         1         1         1         1         1         1 <th1< th="">         1         1</th1<>		12/22 vs. TEN		15	4														1	4-45.		0-0	16	2	0 2	0	0 1/			24:21	
TOTALS:         4.1         7.1         1.6         4         7.02         4.0         2.0         3.41         5.010         3.75         5.0         1.6         5.7         1.6         2         7.23         7.12         7.13         3.41         5.010         3.75         5.0         1.6         3.75         3.71         1.7         7         1.6         7         6         3         3.41         5.010         3.75         5.01         3.75         5.01         3.75         5.01         3.75         5.01         3.75         5.01         3.75         5.01         3.75         5.01         3.75         5.01         3.75         5.01         3.75         5.01         3.75         5.01         3.75         5.01         3.75         5.01         3.75         5.01         3.75         5.01         3.75         5.01         3.75         3.75         3.75         3.75         3.75         3.75         3.75         3.75         3.75         3.75         3.75         3.75         3.75         3.75         3.75         3.75         3.75         3.75         3.75         3.75         3.75         3.75         3.75         3.75         3.75         3.75         3.75         3.		12/29 at IND		19	7														1	5-46.		1-1	10	1	0 1	0	0 1/		1/1	26:20	
IFINITIE JACUNTLE JACUARS 2013 DEFENSE GAME-BY-GAME           FIRST DOWNS         3"         TOT. OFFENSE         RUNIN         PIN           FIRST DOWNS         3"         TOT. OFFENSE         NUNIN         PIN           SPSSING         ID         TOT. OFFENSE         NUNIN         PIN         PIN <th colspa<="" th=""><th>ľ</th><th>TOTALS:</th><th></th><th>271</th><th></th><th></th><th></th><th></th><th>4,701 1,</th><th></th><th></th><th></th><th></th><th></th><th></th><th></th><th></th><th></th><th></th><th></th><th></th><th>18-6</th><th>247</th><th>25</th><th>7 1(</th><th>52</th><th>3 22</th><th>_</th><th>: 23/25</th><th>27:22</th></th>	<th>ľ</th> <th>TOTALS:</th> <th></th> <th>271</th> <th></th> <th></th> <th></th> <th></th> <th>4,701 1,</th> <th></th> <th>18-6</th> <th>247</th> <th>25</th> <th>7 1(</th> <th>52</th> <th>3 22</th> <th>_</th> <th>: 23/25</th> <th>27:22</th>	ľ	TOTALS:		271					4,701 1,													18-6	247	25	7 1(	52	3 22	_	: 23/25	27:22
First DWNS         3 ¹⁰ TOT. OFFINE         NUSHING         4 ¹⁰ FUN         FUN </th <th></th> <th></th> <th></th> <th></th> <th></th> <th></th> <th></th> <th></th> <th></th> <th>-</th> <th>JACK</th> <th>SONV</th> <th></th> <th>AGUA</th> <th>RS 201</th> <th>I3 DEI</th> <th>FENSI</th> <th>EGAN</th> <th>AE-B</th> <th>Y-GAN</th> <th>٨E</th> <th></th> <th></th> <th></th> <th></th> <th></th> <th></th> <th></th> <th></th> <th></th>										-	JACK	SONV		AGUA	RS 201	I3 DEI	FENSI	EGAN	AE-B	Y-GAN	٨E										
c. Date Opp         Tot         Run         Pars         Fun         Fun <th></th> <th></th> <th></th> <th>Ē</th> <th>IRST D(</th> <th>OWNS</th> <th></th> <th>Ð</th> <th>TOT.</th> <th>OFFEN</th> <th>ž</th> <th>RL</th> <th>DNIHSI</th> <th></th> <th></th> <th>PA</th> <th>SSING</th> <th></th> <th></th> <th>INUA</th> <th></th> <th>FUM.</th> <th></th> <th>Tot.</th> <th></th> <th></th> <th></th> <th></th> <th></th> <th></th>				Ē	IRST D(	OWNS		Ð	TOT.	OFFEN	ž	RL	DNIHSI			PA	SSING			INUA		FUM.		Tot.							
9/8 w.KC         [1]         17         7         10         0         5-15         22         6         121         7         10         0         5-15         22         6         121         7         10         0         3-16         11         12         13         12         13         12         13         12         13         12         13         12         13         13         13         13         13         13         13         13         13         13         13         13         13         13         13         13         13         14         10         0         1/1         0         0         1/1         0         0         1/1         0         1/1         14         14         13         2         14         30         12         23         23         23         23         23         23         23         23         23         23         23         23         23         23         23         23         23         23         23         23         23         23         23         23         23         23         23         23         23         23         23         23 <th< th=""><th></th><th>Date Opp</th><th></th><th></th><th></th><th></th><th></th><th>NWO</th><th>Yards Pl</th><th></th><th></th><th>Yards 4</th><th></th><th>ģ</th><th></th><th></th><th></th><th>~</th><th></th><th></th><th></th><th>Lost</th><th>Pts.</th><th>₽</th><th>Rn Ps</th><th>ß</th><th></th><th></th><th></th><th>T.O.P.</th></th<>		Date Opp						NWO	Yards Pl			Yards 4		ģ				~				Lost	Pts.	₽	Rn Ps	ß				T.O.P.	
9/15arOAK         [1]         16         7         6         3         4-14         340         61         5.6         2.6         34         6.6         114         3-12         126         3-4         12         1         1         1         1         1         1         1         1         1         1         1         1         1         1         1         1         1         1         1         1         1         1         1         1         1         1         1         1         1         1         1         1         1         1         1         1         1         1         1         1         1         1         1         1         1         1         1         1         1         1         1         1         1         1         1         1         1         1         1         1         1         1         1         1         1         1         1         1         1         1         1         1         1         1         1         1         1         1         1         1         1         1         1         1 <th1< th="">         1         1</th1<>	1	9/8 vs. KC		17	7													4 21	0	10-3		1-0	28	4	1 2	1	0			31:30	
9/22 at SEA         [1]         28         10         16         2         4-10         479         67         7.1         156         36         331         29         11         4-35.0         4-24         11.1         45         6         1         7         0         6/6         0/0           9/29 vs. IND         [1]         26         8         16         2         6-13         437         70         6.2         157         30         5.3         280         2-14         224         38         1         3-46.0         7-58         10         3         4         1         2         1         4         0         4/4         0/0           10/13at DEN         [1]         27         12         3         5         12         43         67         5         132         29         29         20         244         20         244         20         24         20         26         20         27         21         27         21         27         21         27         21         27         21         27         21         27         21         20         27         21         27         21         20	7	9/15 at OAK		16	7	 9										~			-			3-1	19	1	1 0	0	0			31:48	
9/29 w. IND         [1]         26         8         16         2         6-13         437         70         6.2         157         30         5.14         294         38         23         1         3-460         7-58         1-0         37         4         1         2         1         0         4/4         0/0           10/6atSTL         [1]         22         7         12         3         8:19         351         7         4:9         143         20         2:49         13         36         4         203         2:14         22         34         19         0         7-409         6:53         10         37         4         1         2         1         0         4/4         0/0           10/13atDEN         [1]         25         14         4         7:15         434         6'5         15.7         11         2         1         2         1         2         1         2         1         4         7         1         1         1         1         1         1         1         1         1         1         1         1         1         1         1         1         1         1 <td>m</td> <td>9/22 at SEA</td> <td></td> <td>28</td> <td></td> <td>1</td> <td>4-35.</td> <td></td> <td>1-1</td> <td>45</td> <td>9</td> <td>1 5</td> <td>0</td> <td>0</td> <td></td> <td></td> <td>32:35</td>	m	9/22 at SEA		28															1	4-35.		1-1	45	9	1 5	0	0			32:35	
10/6 at STL[1]2271238-19351724.91433642082-14222341907-40.96-531-0344031010/13 at DEN[1]2681477157112293.92950-02954228133-1234.781213232010/13 at DEN[1]27101437-12434675.513292950-02952828248312111010/12 vs.SF[1]271437-12434675.513273129392950-0295282623448412103/30/010/12 vs.SF[1]2514926.9398557.2211385.119171111111111111111111111111111111111111111111111111111111111111<	4	9/29 vs. IND		26															1	3-46.	-	1-0	37	4	1 2	1				36:38	
10/13at DEN[1]2681477-13407715.7112293.92950.0295422813-4.36-133-2353203/30/010/20vs.SD[1]27101437-12434676.51584042761-9285262203-44.78-610-02432103/30/010/27vs.SF[1]2514926-9398557.2221385.81770-0177171101-61.04-353121<	ы	10/6 at STL		22	7														-			1-0	34	4	0 3	1	0			35:19	
10/20vs.SD         [l]         27         10         14         3         7-12         434         67         65         158         40         4         276         1-9         24.7         8-61         0-0         24         3         2         1         0         3/3         0/0           10/27vs.SF         [l]         25         14         9         2         6-9         398         55         7.2         221         38         5.8         177         0-0         177         17         11         0         1-61.0         4.35         3-1         42         6         4         1         0         3/3         0/0           11/17vs.ARI         [l]         19         4         13         2         10-18         36         7.2         221         37         14         15         1         4-15         31         40         37         31         19         4         36         7         31         7         31         7         31         10         1         1         1         1         1         1         1         1         1         1         1         1         1         1         1	9	10/13 at DEN		26	∞	14 ,	4 7.												1	3-43.		3-2	35	ъ	3 2	0	0.5			28:45	
IO/27 vs.SF         [l]         25         14         9         2         6-9         398         55         7.2         221         38         5.8         177         0-0         177         11         0         1-61.0         4-35         3-1         42         6         4         1         1         0         6/6         0/0           11/10atTeN         [W]         19         4         13         2         10-18         362         70         5.2         83         27         3.1         71         2         0         14         2         0         3/3         0/0           11/17vs.ARI         [l]         19         3         16         0         5-16         416         69         6.0         14         24         0.5         14         12         2         3         1         2         3         1         2         1         416         69         6.0         1/1         2         41         1         2         0         3/3         0/0         3/3         0/0         3/3         0/0         3/3         0/0         3/3         0/0         3/3         0/0         3/3         0/0         3/3	~	10/20 vs. SD		27		14	3 7.	~											0	3-44.		0-0	24	ŝ	2 1	0	б. О			37:30	
11/10atTev         [w]         19         4         13         2         10-18         362         70         5.2         83         27         1-9         288         42         26         1         5-43.8         6-45         5-3         27         3         1         2         0         3/3         0/0           11/17vs.ARI         [1]         19         3         16         5-16         416         69         6.0         14         24         0.6         402         3-17         419         42         30         0         8-44.8         5-42         1-0         27         3         1         2         0         0         3/3         0/0           11/17vs.ARI         [1]         19         3         16         0         5-16         416         69         6.0         14         24         0.6         402         3-17         419         42         30         9         8-45         5-13         12         10         0         0/0         0/0         0/0         0/0         1/1/17         1-0         27         3         1         2         6-3         0         0         0/0         0/0         0/0 <td< td=""><td></td><td>10/27 vs. SF</td><td></td><td>25</td><td>14</td><td>6</td><td>2 6</td><td></td><td></td><td></td><td></td><td></td><td></td><td></td><td></td><td></td><td></td><td></td><td>0</td><td>1-61.</td><td></td><td>3-1</td><td>42</td><td>9</td><td>4 1</td><td>1</td><td>0</td><td></td><td></td><td>28:29</td></td<>		10/27 vs. SF		25	14	6	2 6												0	1-61.		3-1	42	9	4 1	1	0			28:29	
11/17vs.ARI       [1]       19       3       16       0       5-16       416       69       6.0       14       24       0.6       410       41       5-42       1-0       27       3       1       2       0       3/3       0/0         11/24atHOU       [W]       11       5       5       1       4-15       218       57       3.8       77       21       3.7       141       2-28       169       34       18       1       7.44.9       2-22       0-0       6       0       0/0       0/0       0/0       0/0       0/0       0/0       0/0       0/0       0/0       0/0       0/0       0/0       0/0       0/0       0/0       0/0       0/0       0/0       0/0       0/0       0/0       0/0       0/0       0/0       0/0       0/0       0/0       0/0       0/0       0/0       0/0       0/0       0/0       0/0       0/0       0/0       0/0       0/0       0/0       0/0       0/0       0/0       0/0       0/0       0/0       0/0       0/0       0/0       0/0       0/0       0/0       0/0       0/0       0/0       0/0       0/0       0/0       0/0		11/10 at TEN		19		13	2 10												1	5-43.		5-3	27	c.	1 2	0	0 3			30:36	
11/24 at HOU       [W]       11       5       5       1       4-15       218       57       3.8       77       21       3.7       141       2-28       169       34       18       1       7-44.9       2-22       0-0       6       0       0       0       0       0       0       0       0       0       0       0       0       0       0       0       0       0       0       0       0       0       0       0       0       0       0       0       0       0       0       0       0       0       0       0       0       0       0       0       0       0       0       0       0       0       0       0       0       0       0       0       0       0       0       0       0       0       0       0       0       0       0       0       0       0       0       0       0       0       0       0       0       0       0       0       0       0       0       0       0       0       0       0       0       0       0       0       0       0       0       0       0       0 <t< td=""><td></td><td>11/17 vs. ARI</td><td></td><td>19</td><td></td><td></td><td></td><td></td><td></td><td></td><td></td><td></td><td></td><td></td><td></td><td></td><td></td><td></td><td>0</td><td>8-44.</td><td></td><td>1-0</td><td>27</td><td>ŝ</td><td>1 2</td><td>0</td><td>о Э</td><td></td><td></td><td>35:53</td></t<>		11/17 vs. ARI		19															0	8-44.		1-0	27	ŝ	1 2	0	о Э			35:53	
12/1 at CLE [W] 24 9 13 2 6-13 439 73 6.0 97 30 3.2 342 3-28 370 40 24 2 4-39.5 9-50 3-1 28 4 1 3 0 0 4/4 0/0 12/5 vs. HOU [W] 23 3 19 1 8-17 406 80 5.1 83 19 4.4 323 3-34 357 58 33 2 5-43.8 14-177 1-0 20 2 0 2 7 0 2/2 0/0 12/2 vs. FIU [U] 25 12 10 3 5-13 366 72 5.1 198 44 4.5 168 4-25 193 24 17 1 4-45.0 7-67 2-1 27 3 1 2 0 2 3/3 0/0 12/2 2 vs. FIU [U] 22 10 10 2 3-13 346 73 4.7 182 44 4.1 164 3-17 181 26 17 1 3-46.7 1-4 0-0 20 2 1 1 0 0 2/2 0/0 12/2 2 9 1.8 17 1 1 2 4 5.0 7-67 2-1 27 3 1 2 0 0 3/3 0/0 12/2 2 9 1.8 12/2 9 1.8 17 1 3-46.7 1-4 0-0 20 2 1 1 0 0 2/2 0/0 12/2 2 9 1.8 12/2 9 1.8 17 1 3-46.7 1-4 0-0 20 2 1 1 0 0 2/2 0/0 12/2 2 9 1.8 12/2 9 1.8 17 1 2 8-16 7 0 2 1 1 0 0 2/2 0/0 12/2 2 9 1.8 17 1 12/2 9 1 12/2 9 1 12/2 9 1 12/2 9 1 12/2 9 1 12/2 9 1 12/2 9 1 12/2 9 1 12/2 9 1 12/2 9 1 12/2 9 1 12/2 9 1 12/2 9 1 12/2 9 1 12/2 9 1 12/2 9 1 12/2 9 1 12/2 9 1 12/2 9 1 12/2 9 1 12/2 9 1 12/2 9 1 12/2 9 1 12/2 9 1 12/2 9 1 12/2 9 1 12/2 9 1 12/2 9 1 12/2 9 1 12/2 9 1 12/2 9 1 12/2 9 1 12/2 9 1 12/2 9 1 12/2 9 1 12/2 9 1 12/2 9 1 12/2 9 1 12/2 9 1 12/2 9 1 12/2 9 1 12/2 9 1 12/2 9 1 12/2 9 1 12/2 9 1 12/2 9 1 12/2 9 1 12/2 9 1 12/2 9 1 12/2 9 1 12/2 9 1 12/2 9 1 12/2 9 1 12/2 9 1 12/2 9 1 12/2 9 1 12/2 9 1 12/2 9 1 12/2 9 1 12/2 9 1 12/2 9 1 12/2 9 1 12/2 9 1 12/2 9 1 12/2 9 1 12/2 9 1 12/2 9 1 12/2 9 1 12/2 9 1 12/2 9 1 12/2 9 1 12/2 9 1 12/2 9 1 12/2 9 1 12/2 9 1 12/2 9 1 12/2 9 1 12/2 9 1 12/2 9 1 12/2 9 1 12/2 9 1 12/2 9 1 12/2 9 1 12/2 9 1 12/2 9 1 12/2 9 1 12/2 9 1 12/2 9 1 12/2 9 1 12/2 9 1 12/2 9 1 12/2 9 1 12/2 9 1 12/2 9 1 12/2 9 1 12/2 9 1 12/2 9 1 12/2 9 1 12/2 9 1 12/2 9 1 12/2 9 1 12/2 9 1 12/2 9 1 12/2 9 1 12/2 9 1 12/2 9 1 12/2 9 1 12/2 9 1 12/2 9 1 12/2 9 1 12/2 9 1 12/2 9 1 12/2 9 1 12/2 9 1 12/2 9 1 12/2 9 1 12/2 9 1 12/2 9 1 12/2 9 1 12/2 9 1 12/2 9 1 12/2 9 1 12/2 9 1 12/2 9 1 12/2 9 1 12/2 9 1 12/2 9 1 12/2 9 1 12/2 9 1 12/2 9 1 12/2 9 1 12/2 9 1 12/2 9 1 12/2 9 1 12/2 9 1 12/2 9 1 12/2 9 1 12/2 9 1 12/2 9 1 12/2 9 1 12/2 9 1 12/2 9 1 12/2 9 1 12/2 9 1 12/2 9 1 12/2 9 1 12/2 9 1 12/2 9 1		11/24 at HOU	[×]	11		5 S	1 4-												1	7-44.		0-0	9	0	00	0	0/0			26:19	
12/5 vs. HOU [W] 23 3 19 1 8-17 406 80 5.1 83 19 4.4 323 3-34 357 58 33 2 5-43.8 14-177 1-0 20 2 0 2 0 0 2/2 0/0 12/15 vs. BUF [u] 25 12 10 3 5-13 366 72 5.1 198 44 4.5 168 4-25 193 24 17 1 4-45.0 7-67 2-1 27 3 1 2 0 0 3/3 0/0 12/22 vs. TEN [u] 22 10 10 2 3-13 346 73 4.7 182 44 4.1 164 3-17 181 26 17 1 3-46.7 1-4 0-0 20 2 1 1 0 0 2/2 0/0 12/29 at IND [u] 23 4 17 2 8-16 377 70 5.4 80 28 2.9 299 1-8 307 41 29 0 5-47.4 2-10 20 30 37 2 1 0 0 3/3 0/0		12/1 at CLE		24															2	4-39.		3-1	28	4	1 3	0	0 4/			29:24	
12/15 vs. BUF [l] 25 12 10 3 5-13 366 72 5.1 198 44 4.5 168 4-25 193 24 17 1 4-45.0 7-67 2-1 27 3 1 2 0 0 3/3 0/0 12/22 vs. TEN [l] 22 10 10 2 3-13 346 73 4.7 182 44 4.1 164 3-17 181 26 17 1 3-46.7 1-4 0-0 20 2 1 1 0 0 2/2 0/0 12/29 at ND [l] 23 4 17 2 8-16 379 70 5.4 80 28 2.9 299 1-8 307 41 29 0 5-47.4 2-10 2-0 30 3 2 1 0 0 3/3 0/0		12/5 vs. HOU		23	e. E	19	1 %-												2	5-43.		1-0	20	2	0 2	0	0 2/			35:22	
12/22 vs. TEN [l] 22 10 10 2 3-13 346 73 4.7 182 44 4.1 164 3-17 181 26 17 1 3-46.7 1-4 0-0 20 2 1 1 0 0 2/2 0/0 12/29 at IND [l] 23 4 17 2 8-16 379 70 5.4 80 28 2.9 299 1-8 307 41 29 0 5-47.4 2-10 2-0 30 3 2 1 0 0 3/3 0/0		12/15 vs. BUF		25		10	3												1	4-45.		2-1	27	ŝ	1 2	0	0 3/			32:35	
12/29 at IND [L] 23 4 17 2 8-16 379 70 5.4 80 28 2.9 299 1-8 307 41 29 0 5-47.4 2-10 2-0 30 3 2 1 0 0 3/3 0/0		12/22 vs. TEN		22	10	10	2 3-										31 2	6 17	1	3-46.		0-0	20	2	1 1	0	0 2/		2/2	35:39	
		12/29 at IND		23		17 2	2 8-												0	5-47.		2-0	30	3	2 1	0	0 3/			33:40	

# JACKSONVILLE JAGUARS 2013 OFFENSE GAME-BY-GAME

# JACKSONVILLE JAGUARS 2014 OFFENSE GAME-BY-GAME

	т.о.р.	25:54	30:08															28:01				T.O.P.	34:06	29:52															31:59
		1/2	3/3															4/5					2/2	2/3															4/5
	Ű.		0/0															0/0				2PT FGs	0/0 2																0/0 4
																																							4/4 0,
	Δ.		2/2															2/3				Rt Sfty PAT		2/2	•														
	tt Sfty		00															0				tt Sfty	1 0	000															1 0
			2															ſ				Rn Ps F	Ч	2															œ
نہ			0															0			ند			0															•
Tot. Tot.	-	9	23															32 3			Tot. Tot.	Pts. TD	20	20 2															40 4
																																							0
FUM.	Lost	Ч	0															-			FUM.	Lost	0	0															
PEN.	Yaı	25	93															118		ME	PEN.	Yards	22	112															134
PUNTS	чв.	46.2	45.3															45.7	(	-GA	PUNTS	۲8.	44.8	48.2															46.8
4		2	0															~	1		٩	Int. A	Ч	0															1
	np./	22	18															4		GAIV		Cmp./ Int. Avg.	18	30															<del>4</del> 8
	Gross Att./ Cmp./	40	33															73		NSE		t./	31	44															75
PASSING	ss At		273																	CEFE	PASSING	Gross Att./	175	359 4															534
PAG	Gro	183	27															456		115	PA	Gro	1	30															ŝ
	Sacks	ഹ	0															L.		JACKSONVILLE JAGUAKS 2015 DEFENSE GAME-BY-GAME		Sacks	7	2															4
		169	273															447		eua			158	344															502
	~		3.7															4.1		E JA		Yards Plays Avg. Yards Att. Avg. Net	3.0																73.5
RUSHING	Att. /		33															7			RUSHING	Att. /	35	16															51
RU	ards	96	123															219		l 0 0 0 0 0	RU	ards	105	42															147
щ	Vvg. Y	4.0	6.0															0.5		DAC	щ	Vvg. Y	3.9	6.2															5.0
TOT. OFFENSE	ays A		99															132			TOT. OFFENSE	ays A	68	62															130
01.0	ds Pl		396																		OT. 0	ds Pl																	
F																		661			-	Yan	263	386															649
<b>3</b> RD	NMO	3/12	5/14															8/26			<b>3</b> RD	NWO	8/17	5/15															13/32
	Run Pass Pen DOWN	0	4															4				Run Pass Pen DOWN	1	2															m
owns	Pass F		11															23			owns	Pass F	10	15															25
FIRST DOWNS	Run I		4															10			FIRST DOWNS	Run F	9	0															9
Ξ		18	19															37			Ξ	Tot	17	17															34
		Ξ	[×]																				Ξ	≥															
	Wk. Date Opp	9/13 vs. CAR	9/20 vs. MIA	9/28 at N.E.	10/4 at IND	10/11 at T.B.	10/18 vs. HOU	10/25 vs. BUF	11/8 at NYJ	11/15 at BAL	11/19 vs. TEN	11/29 vs. S.D.	12/6 at TEN	12/13 vs. IND	12/20 vs. ATL	12/27 at N.O.	1/3 at HOII					Wk. Date Opp	9/13 vs. CAR	9/20 vs. MIA	9/28 at N.E.	10/4 at IND	10/11 at T.B.	10/18 vs. HOU	10/25 vs. BUF	11/8 at NYJ	11/15 at BAL	11/19 vs. TEN	11/29 vs. S.D.	12/6 at TEN	12/13 vs. IND	12/20 vs. ATL	12/27 at N.O.	1/3 at HOU	TOTALS:
	Wk.	-	2	ŝ	4	ъ	9	7	6	10	11	12	13	14	15	16	17	Ì				Wk.	1	2	ŝ	4	ъ	9	7	6	10	11	12	13	14	15	16	17	

JACKSONVILLE JAGUARS 2015 OFFENSE GAME-BY-GAME

# **EGULAR SEASON WEEK 3 AT NEW ENGLAND**



### HEAD COACH GUS BRADLEY MEDIA AVAILABILITY MONDAY, SEPTEMBER 21, 2015

(Opening statement) "I thought it was really a great victory, total team effort. We talk about playing hard, playing fast and playing together. I thought we saw multiple examples of those things taking place all week. The other thing we emphasized was the ability to play in a heightened environment, to play within yourself. I thought the guys did an outstanding job of that as well as we mentioned earlier during the week just responding to adversity and know it's going to take place through the game. We are looking for guys that can quickly recover. It happened, next play, let's move forward. Again, countless examples of that. So overall total team effort, all three phases had a big part in it: offense, defense and special teams. Great effort that way. I think a lot of stories took place within this game. You look at it offensively the offensive line protection that they had, running the ball, getting over a hundred yards they did a good job; Sam Young coming in and playing left tackle for Luke Joeckel did a really nice job; the wide receivers responding to the adversity they had last week coming back and really having a good complete game. And then Blake; for him it was all about his performance, about poise, staying aggressive, giving our guys an opportunity and I think you saw that throughout too. Defensively, the play of Ryan Davis and Jared Odrick, both of those guys in the front line did very well. Jared Odrick had a couple of batted balls, really good hustle plays, chased plays and good effort overall as well as Ryan Davis. Telvin Smith had a good game. I think he led the team in tackles. He played very, very fast. Poz was out of the box a little bit, more displaced so he didn't get as many opportunities as he generally does but Telvin just really showed up. The secondary how they adjusted to injuries, we had quite a few injuries take place during the week and in the game. Guys really picked it up like Peyton Thompson, Nick Marshall and so on. Special teams, Jason Myers bouncing back. I think he had three for three on field goals, 27, 58, 28, was two for two on extra points. Bryan Anger did a really nice job in a heightened environment. He got off a 56-yard punt, pinned them back with Nick Marshall's tackle. Just countless examples of things like that that really took place. It really was a tale of two halves; the first half our offense I think had six opportunities in six series, we scored on four of them. They had five and they scored on three. The second half was completely different filled with multiple series of punts on both sides. They scored one touchdown and we scored a field goal. It's really two completely different halves. I thought our defense really played well in the second half. They were one for seven on third downs, we became more aggressive in the second half and it paid off. It was really a battle of field position in the second half and in the end we just had better field position."

(On Brandon Linder) "He did a really good job. I thought the whole offensive line, I know you want to pinpoint one which we look at it as a whole. They did very well. Linder did very well with his matchup."

(Is he better with his hands this year?) "I think Linder is a good guard. We've always felt that all along, that he performs real consistently, he's very aggressive, he understands the scheme and he just played that way."

(Impressed with Marqise Lee?) "I think he had two catches and a run but played 22 plays so kind of what we figured he'd play. He made a big catch. There was a penalty involved in that one but overall the way he attacked and how aggressive he played we were very pleased."

(On starting James Sample) "He did a solid job. I think you saw in the second half he played the first series and then we took him out and put Josh Evans in. We just felt like we wanted more adversity in some of our calls and Josh has some more experience in that. He's really played strong safety three days prior to this game. For him, you look at the run game and they had 47 yards of rushing I believe and such a big part of that strong safety is he is down in the box. He did some good things but you could tell that he only had limited practices."

(Why was he a good fit to start the game at that position?) "I think that we knew what we had in Josh. We only had three safeties really. Josh had the ability to play strong and free and Josh was the only strong, Sample was the free, so it was Sergio. To make the flip and get Sample all the strong reps we just felt like it solidified that part of it in case an injury should occur."

(Do you think yesterday's victory a testament to depth?) "Yeah I really do. I think it's a compliment to the players. Guys like Peyton, Nick Marshall and those guys to be ready when their number is called and the coaches for getting them ready. We felt like our roster has improved depth-wise and we really needed it yesterday."

(At what point do you turn your attention to New England?) "It will start right now."

(On Tom Brady) "He is so efficient, makes so many good decisions and understands their offense so well. I haven't watched a lot of film the last couple of games now so it will be interesting to see but we know it's a tremendous challenge for us, tremendous challenge. And the weapons they have offensively they are doing very well so the poise he plays with, the big plays he comes up with, rarely rattled, rarely gets confused, keeps his poise and performs at a high level."

(On Blake executing mentally and physically) "It's a credit because I think before that play we had time to talk about it. That's what Oly put on his plate. He said 'here's what we're going to do and if you get a

certain look this is what we're going to go with. You're going to have to make adjustments at the line of scrimmage,' and Blake made the adjustment. First of all, I have enough confidence that Blake can do that and Blake took it on and has all of the necessary checks so it was a great example of taking the information and then executing."

(Could you tell this was a big week for Jared Odrick?) "No, I think what Jared Odrick has gone through is he knows his position very well. I think what we asked of him was a learning curve, our expectations of that position and what we expected out of him. He competed throughout training camp, OTAs and I just thought it was great. He had some batted balls and he got a hit on the quarterback but what was really impressive too, I think they had a little screen off to the side, came out and turn and ran and got a hit. The play up in the box and his effort and all of that but his effort to turn and go, he had a complete game. I think that's really what stood out to us."

(Thoughts on the running game this week) "Any time you get over a hundred yards I think that's a good sign but there's so much more room to grow. I think our offensive line is doing a good job. I heard a stat something like T.J. or the running backs had the most yards before contact. That's a tribute to the offensive line. I talked about T.J. because he had the majority of the reps, he does a great job of making people miss. He can turn a negative yardage play into a couple-yard gain and a couple-yard gain into a seven or eight-yard gain. It's great to see him with the limited reps that he had in preseason to come out and perform like he's doing. Our hopes is he only gets better. Bernard had a nice run so who knows with Denard but we've got to utilize all of them."

(Is it a unique challenge going up against Belichick-coached team?) "Yeah they've been so successful. They like matchups and they're looking for certain matchups so we'll go about it the same way. We understand they're just a very talented team, they're executing at a high level and very well coached."

(Are you anxious to see where your team stacks up against them?) "Yeah with any opportunity that we have we're excited for so this is just the next one."

(What did you have to do to adjust their defense as they slowed you down in the second half?) "In the first half we went in offensively and wanted to be more aggressive, take some chances and try to get some explosive plays, which we did. In the second half I think there were six in the first half and four or five in the second half, so the play calling was still very aggressive. We had some drops there and we just didn't finish drives like we had hoped, but I thought we changed the field position with our offense and sometimes those things take place. You're going to have some series where you maybe get off the field quickly. They just hung with it and came back in that two-minute drive and performed."

(If Denard can't play do you spread out the carries?) "We always felt like to spread it out some and utilize his strengths as a player, so it just depends on the game and the situations."

(Are you going to put an emphasis on that?) "It's more game-to-game."

(On Gronkowski) "I have not yet watched film so to tell you what he's done so far this year. I know that he is a very, very talented player and something that we have to deal with and be able to identify where he is on the field. I know they have multiple sets. Again, it's about matchups. They're looking for matchups. He's very, very talented."

(Any offseason look at first 4-5 opponents)? "A little bit but not too much in detail. It's more about us at that time."

(Did you tackle better yesterday?) "We did tackle better. I think we had ten missed tackles. I really liked our leverage, I liked how guys ran to the ball and I just felt like when we hit it stopped. There wasn't a lot of yards after contact."

(Is that to be expected from game 1-2?) "I don't know. Whatever the emphasis that's one thing that James Sample did a really, really good job of; he did a good job of tackling and that's his strength and that's why we felt he would be a good fit at strong safety. We had multiple times where it was first and ten and they threw a swing pass, he tackled it and it was second and nine. A really good strong tackle. I just think overall our leverage was better."

(On Sample's mistake taking a bad angle) "I'm trying to think about it. There was a couple of bad angles when he was playing in the middle of the field. The first long pass, but overall I thought he played pretty solid."

(Is that an adjustment for a rookie?) "It's an adjustment when you practice. He's been hurt and then when you practice the whole time at free safety and then for three days you move at strong because it's a whole different dynamic. We tried to limit some of the calls that we did. Those calls that he played he did pretty well. We just felt like we needed to become more aggressive in some of the things we did and that's where we went with Josh."

(On Blake's confidence) "I think that last week when he looked at things he just felt like he didn't give the receivers or tight ends many opportunities to make plays and that was a point of emphasis this week, to be bold and be aggressive and give these guys an opportunity. So he did, he felt like the one to Marcedes in the redzone he felt like he could have given him a better opportunity."

(On Peyton Thompson) "He was our fourth safety and our backup nickel and then all of the special teams getting called up from the practice squad. Very smart, very intelligent, we felt like he had a pretty good feel at the nickel spot, the free safety spot he got reps in service team so he had a lot on his plate.

I'm not surprised how he took on the responsibility. He had limited reps in practice playing the position, so for him to go out there and plus the critical play he made to get the ball out on that third down. That's his mentality, to be very aggressive, and it showed up. I'm glad it transferred over."

(Why did you cut him?) "He had injuries and we felt like we could get him back."

(On Poz) "Some of the formations he wasn't involved as much in the box."

(Based on what Miami was doing?) "Yeah, some of the formations they had."

(On how Allen Robinson responds) "We talk about we treat them both the same; prosperity and adversity. You have to have enough humility to identify your weaknesses and grow from it and let's move on, so that's the challenge for us all. I think we identified how we can respond to adversity. Now how do we respond to prosperity? That will be the challenge this week. They had a great look in their eye; they're very excited about moving on, learning from this film and getting back to work. The same mentality they had last week so anticipate with each individual player that's what you hope to see too."

(On measuring progress whenever a team loses to the Jaguars it's not the end of the world. Is that a way to measure progress when it's no longer a bad deal?) "All of that information you just shared with me I did not know. I don't know, I mean I'm sure that's out there but it's not something we bring up in a team meeting or talk to our players about. I think we're more excited about the growth that took place from last week to this week and then the challenge to keep growing is how in terms we think. Those guys in that locker room I would say they probably don't know a lot of that information as well. That's the beautiful thing about the NFL is that you can control the environment within the building. You can do that as much as possible. Outside you've got to learn how to adjust that but I'm pleased with how they handled everything that took place last week."

(On Tyson's pass reception, do you practice that?) "On occasion, yes we have."

(Practice him running the ball) "I'm not saying."

(On being familiar with New England from 2012 game in Seattle. Defensively they've had a lot of changes. Will that be starting for fresh what they do defensively compared to 2012?) "I don't know. That's a couple of years ago so how much they've changed defensively and offensively they had different personnel, completely different personnel for the most part from that year. Again, I think you watch their personnel and watch how they fit in their scheme and you go from there. That's on both sides. We kind of separated it. Offense looks at their defense, defense looks at their offense and special teams and we go from there to formalize a game plan."

(On Patriots and adversity and prosperity) "I think they do a great job of handling both of those situations. They responded last year after the Kansas City game. They came back and responded and played at a high level. Prosperity has obviously proven that. They can ignore the noise is what we call it with all of the chatter that took place last week, they went in there in a heightened environment and performed pretty well. I think they are on a roll and they understand those principles and they play to them. They've got some very savvy veteran players that have experienced a lot of different situations and responded well."



HEAD COACH GUS BRADLEY JAGUARS VS. DOLPHINS SUNDAY, SEPTEMBER 20, 2015

(Opening statement) "A great win, both sides. We have a lot of respect for Miami and their team and I thought the first half went back and forth and the second half was extremely hard fought game. I thought guys gave it their all. Just sitting there talking to them in the lockerroom a lot of guys that are worn out in there. I give credit to our guys; they played their tails off from start to finish. Some of the things we challenged our teams with last week I loved the way they responded this week and battled and came out. So many stories; our receiving group came back and really played well after what took place last week. Our kicker Jason Meyers did a nice job. I can go on and on about a lot of the position groups but just a hard-fought battle. There are some mistakes out there we need to correct but overall the intensity and how we played the game I'm very pleased."

(How happy with Blake's overall game) "I thought he made some very good decisions although we saw him a little bit in the second half, we just stuck to it and give credit to their defense. It's a very good defense we played against and it was kind of the battle of wills and we just stuck with it."

(How proud are you of the defense?) "We had a lot of jockeying around with positions. Even Nick Marshall was in there, Payton Thompson playing and we lost some guys. Again, that's really a credit to the players and the coaches to have them ready to go. You always have to be ready as a backup in case your number is called and these guys' number was called and they stepped up. This game, they don't wait for you. They did a nice job."

(How does it feel to win in September?) "We'll take it anytime but it feels good. You know what? I'm just really excited for our group of guys. The battle I said, 'we are a young team at times and we've got some veterans,' but that helped us become more of a mentally tough team and that's how we look at it. We'll have great growth."

(On one week to the next) "I think we talked about it last week, what took place whether it was opening game and everybody was excited. We just didn't play up to our capabilities. We believed it in this room, we believed it as a coaching staff and we believed it as a group and they came out Wednesday and went right back to work. I think there was more of a, 'that's not who we are.' We talk about going out there

and demonstrating our style of who we are and what we're becoming and that wasn't us. It's more of a 'let's get back and do the things we know.' I just thought we had better poise about them throughout the whole team."

(On end of first half) "We didn't flinch at all on that. When you had the amount of time that we had just because we knew with our field goal kicker he had a strong leg and just felt like he could get into position to have a long one."

(How important was it to get off to a quick start?) "We talk about starting fast and finishing faster. That's throughout and it will be a great example to show our team. It's always good to be able to jump out in the lead. We came back and they have a long pass, I believe one of the first plays of the game. What we're asking this team to do is there's going to be adversity throughout the game and the ability to respond to that adversity that's what we need to see and I don't think we did a good enough job of doing that (last week) but this week we did."

(On Marqise Lee's presence) "Yeah, we monitored his reps a little bit. I think you saw when we were looking at 15-20 reps with him and to bring him back and be smart with him. He made some big plays for us and it was great to have him back there."

(Any special tackling drills during the week?) "No, nothing that we haven't done any other week. I mean we have an emphasis like we normally do during the week but the guys just played better."

(Was this a collective effort throughout the week?) "I would say the players, I'd say the players did a good job. You could tell as we went through the week, as we went through the whole process they stayed to it, they talked about it and we knew we were banged up. We had some injuries and not once did anybody talk about what we've got to do, feeling sorry for ourselves or anything like that. It was more helping the next guy get ready and that's just a credit to them."

(Was it important to get Allen Robinson going early?) "It was great that we got him going early. I think they all want opportunities. I was thinking about that with Marcedes. That was a pass towards the middle or the end of the second half it was maybe one of his first attempts. I think that's always important if we can get guys going. Sometimes it works out. Sometimes what they do defensively it takes some things away. He just made some plays too."

(Did young guys need to see a win to gain confidence going forward?) "It helps but it never was about confidence I don't think in their minds. Last week was not about confidence... it was more about what we did. We missed an opportunity in their minds and we didn't play our best and it was about getting back to that."

(On defensive series before game winning field goal) "I thought the last three series defensively. They had the ball on the fifty and there were two critical plays. The second down where we brought pressure and disrupted the pass and the third down where we disrupted it. I thought that was a key point in the game and those other two series afterwards too. I give Coach Babich credit. He caused a couple of pressures and I think that elevated our play some at that point in time and that energy level carried us on through the next couple of series."

(On Meyers) "I think one of the things, they're both good kickers. I just felt like in Dave and my conversation we felt a lot of confidence with him and he had a strong leg. The kick before the half we saw those things take place in practice and he had an opportunity in the game and he nailed it so I think it's hard. We talk about what happened last week and you bring those things up. It is challenging but the biggest thing is credit to the players staying positive and the coaches giving us an opportunity to go out with a strong mentality to help us through a really difficult game like this."

(How important was it in first series for defense to put behind them?) "It's a great example. I think there's multiple examples and we talked about that during the week. In a heightened environment there's going to be adversity. It's more important how you respond to that and that was really the message all week and there's multiple examples throughout this game where it took place. There are key points in every game and this game is no different. We just want enough of those key points."

(Evaluate Sam Young) "I think the first half I don't think we had any sacks. We didn't give up any sacks but we will take a look at tape. For him to go in there at left tackle in the NFL and perform like he did what I saw looked pretty good."

(On playing good run defense) "Defensively our style the way we're built we should be pretty good against the run. Not saying that teams can't run the ball; that's really to our strength so those are good numbers. We had new guys. Sample was moved from free safety to strong safety and involved in a lot of run fits tonight. Whenever you do a good job like that against the run guys are understanding what their responsibilities are."

(On mindset of handling this week) "We are going to enjoy this. I promise you we will enjoy this game and I want them to enjoy that because wins in the NFL are hard to get, as we know. I'm really going to challenge them. We talk about being mentally tough and part of that is to come back and let's go back to work. We're just getting started and we're trying to build something here. This is a good start but it's exciting and it's fun and we battle our tails off. Just like last week there's a lot of games left in the season, a lot of other stories to be told so we've got to play it out."

(Describe the locker room) "I would say tired. I went around and talked to a lot of the guys but it was a pretty quiet locker room because of the number of plays they played and the effort they put into it but excited"



JAGUARS PLAYER QUOTES JAGUARS VS. DOLPHINS SUNDAY, SEPTEMBER 20, 2015

### **QB BLAKE BORTLES**

(On getting off to a fast start) "I thought it was awesome. I think Greg Olson put together a really good plan and we were able to come out here and execute it for the most part."

(On what it feels like to overcome adversity and win) "It was special. I think something really cool about this team is we play good together. It's cool to be a part of this and be part of this family. It was awesome. We'll celebrate this tonight and we'll move on."

(On the play of the offensive line) "I thought it was unbelievable. To lose your starting left tackle and give up zero sacks in a game with Olivier Vernon and Cam Wake playing on the edge is impressive. Ndamukong Suh is obviously a good player as well. I thought they did a very good job in pass protection and creating holes for the running game."

(On getting off to a quick start) "I think it was good. Gus (Bradley) always preaches starting fast and finishing faster. I think we were able to showcase both of those tonight by getting a good drive started and closing the game out really good."

(On the play of Allen Robinson) "He was awesome. He has the ability to do that every week. He is a big, physical player with unbelievable playmaking skills. When he sets his mind to it, he can go up and catch any ball."

(On the difference between last week and this week) "I think just capturing opportunities. I think staying on the field, converting on third down. I think we still shot ourselves in the foot a couple of times, but not nearly as many times a last week."

(On taking chances on offense) "We never really got the chance to do that last week because we never got into a rhythm. So when you're moving the chains and making positive plays on first and second down and third down, converting, it kind of allows you to open things up."

(On the play calling before halftime) "It was great. Obviously, I think we had two timeouts in that situation and we have to get to the 35 (yard line) for Jason Myers to kick a field goal. We almost got

there, but he made an unbelievable play making the field goal, guys did a good job staying poised and picking up the yardage."

(On the week preparation after playing poorly last week) "No, it was the same. Exactly the same preparation, the same weekly schedule, everybody acted the same. I just think we came out and executed way better."

(On the play of the defense) "Anytime they do stuff like that (getting key stop to get ball back to offense), we kind of feed off of their energy. So when they are able to make plays like that and do things like that, it fires us up—not only when we get good field position, but to get to see them play well, it's exciting. So I thought they did a great job all night. Miami is a good offense and I think they played well."

(On the threat of Marqise Lee stretching the field) "I think any time Marqise is out there, you have to have a little bit of a plan and awareness for him as a defense, because he is a guy who can stretch the field and beat you vertically any time. So that kind of factors in the way defenses play. But I thought he did some good things. Obviously, he made the first catch on that two-minute drive."

(On if the dropped passes affected the team) "No, not at all. I thought those guys did a really good job staying into the game—not going into the can—when something didn't go their way. Rashad (Greene) dropped two balls, but then has a 25-yard or something punt return. I think that shows how he handled the adversity and bounced back. I have all the trust and faith in the world in Marcedes (Lewis). But that's part of football. You miss balls, you drop balls...things happen."

### WR ALLEN ROBINSON

(On if this was his best career game) "A lot of work I put in, in the offseason. I expect myself to have big games. It was just about a quick memory. A quick memory from bad games, a quick memory from great games. You've got to bounce back. We have another week ahead of us."

(On his performance) "Like I do every week – each and every week – try to go out there and make plays for my team. That's the main thing."

(On team's offensive improvement from the preseason) "We really can't concern ourselves with that. We know throughout the course of the season, there's going to be a lot of ups and there's going to be some downs. We really can't concern ourselves or really pick on how we played last week. We have 14 more games now. So each and every week is a new opportunity."

(On his 52-yard first quarter reception) "I just tried to go up there and make a play. I had an opportunity. It was early in the game and we really wanted to start fast so I just had an opportunity to make a play and I was able to do that."

(On if he was interfered with in the second half) "That's in the ref's hands. I'm not a referee so that's hard for me to say. It was a good play by the DB. He didn't call pass interference so it wasn't pass interference. It could've gone either way but he didn't call it so it wasn't."

(On excitement) "It's exciting to me but like I said before, we have to have a quick memory. Whether you have a great game or a bad game, you have to have a quick memory. You enjoy it and then you bounce back on Monday as a new week."

(On offense's improvement from past weeks) "That's hard to say. I think the main thing was, this week – speaking for the receivers' sake – we went out with a chip on our shoulder. We wanted to go out there and we wanted to make plays. I'm pretty sure that's what each group did. We hold each one of our position groups to a high standard. We knew that if we all play our best, and play how we know how to play, we'd be pretty good."

(On dropped passes) "We put a lot of work in, in the offseason. We expect better from ourselves than we did last week. We didn't really concern ourselves with the drops that happened. We just held ourselves to a higher standard. We wanted to go out there and show that."

(On if the team added jump ball plays for him this week) "No, we've done that throughout camp and throughout the whole course since OTAs. We have a lot of stuff in our game plan. They just gave me a few opportunities on that today."

(On how Marqise Lee's return affects Robinson's role) "It really doesn't change anybody's role in the room too much. It's awesome to have Marqise back because he's a dynamic playmaker for us. So now that we put another playmaker on the field, that's great for us."

(On how Miami's defensive game plan changed after halftime) "They played some stuff a little differently. I wouldn't say that my play, per se, opened up stuff for other people. We had some great calls and those guys are able to go out there and make plays. They were able to get open in the second half just how I was able to make plays in the first half."

(On Blake Bortles' performance) "Blake is never a real get-down type of guy. It's hard to tell but we know, internally, how guys feel about their play. Like I said before, I don't think Blake had a bad game last week but he wanted to come out there and play a lot better this week. That's what he expects of himself. Just like the receivers, we have high expectations for ourselves. We don't really get to down, we know how good we can be when we play at the level that we know how to play at."

### **K JASON MYERS**

(On his 58-yard field goal) "I didn't feel anything different. I was just out there trying to hit a nice smooth ball and it went in down the middle. So it was a good kick. There's always pressure for field goals, especially after last week. I felt smooth and I was hitting the ball well pregame. So I just wanted to make sure I got a good hit on the ball."

(On his game-winning field goal) "I was actually more calm on that field goal than I was on the kickoff. I didn't want to hurt the team that way either. It's just another day. Obviously there are some nerves but I kept calm all week and all day. I was in a good mindset and I was locked in all day."

(On missed attempts last week) "Obviously I thought about it the next day when I watched film. It's bound to happen. You can't really dwell on it so I just got back to work this week and I was hitting the ball fine. I was just locked in."

(On if he lost any sleep over missed attempts last week) "I lost a little bit Sunday night. I was just happy to get back to work and take care of everything."

(On his two made field goals) "It's my job. I'm here to put points on the board when we can. Every kick, I should be able to put points on the board."

(On his confidence) "I always believed in myself. So it's nothing new to me but I'm sure it helped out the fans and some of the support systems."

(On the win) "This team and city deserves this win, so it's good to help out where I could."

(On if he was aware of the personal foul penalty before the kick) "Yeah, I'm paying attention. I don't just have my head down. I'm keeping an eye out of what's going on to see whether it's going to be a little bit longer or it's going to be more of a shorter shot. I'm not just putting my head down and warming up."

(On his reaction to the penalty) "Obviously it helped out the kick, but either way, I have to have confidence to go out there and make it."

(On his confidence that the kick was good) "I know I hit it pretty. It started out just a little bit right, but I knew there was some wind up there pushing it back left. I put it where I wanted it."

### **DE TYSON ALUALU**

(on playing fullback) "I was looking forward to it and its fun but it's that first play but you wish you always could do more. But whatever the coaches ask you try to do your best."

(on his mindset of playing the position) "I was thinking if the ball comes to me I better get this first down so I'm glad the way it worked out. I think there's more to come so I'm looking forward to the opportunity."

(on if that particular play was practiced) "We practice it a lot so for it to happen in the game I'm glad I maximized my opportunity."

### LB DAN SKUTA

(on how it felt to play with a scoring cushion) "It's always great to play with a lead especially as a pass rusher. That's what we really need to show that offense that if you give us a lead we're not going to give it up so we have to continue to work on that. It's awesome and Blake [Bortles] was awesome. He's right on point with his throws, he was really good and the receivers making huge plays down the field so I thought they were all great."

(on preparation for the Patriots) "I'll have to take a look and see of course. They're going to have a spread attack and Tom [Brady] is going to be running the show and it'll be fun to compete against those guys so I'm excited to see what they've got."

### **S JAMES SAMPLE**

(on his feelings on today's game) "It felt good to be out there with the guys and compete with them and just play together as a team."

(on switching positions for today's game) "It was a bit of a challenge for me not knowing I was going to play strong safety until Tuesday night and trying to learn all the strong safety rules; it was kind of tough but I accepted the challenge and got it done."

(on preparation for today's game) "I had extra meetings after practice to go over the little mistakes I made in practice, so overall I felt good going into the game."

### WR MARQISE LEE

(on how it felt coming back from injury) "It felt good I'm 100 percent, I finished the game with no injuries and that's the best thing about it."

(on the receivers making plays after last week game with several dropped passes) "I wasn't worried, a drop is a drop but I knew they would bounce back from dropping balls. We're the hardest on ourselves so as far as walking up to them to explain clearly they knew what they had to do."

(on how it felt to catch some passes) "It felt good, I'm a little bit rusty as far as me and Blake [Bortles] and my speed being back but for the most part we did great. We just got to continue to work and come back next week."

### 



SCORING

Maurice Jones-Drew (11/12/06 12/31/06)

Maurice Jones-Drew

**MOST TOUCHDOWNS -- Career** 

(11/4/07 - 12/2/07),

Maurice Jones-Drew (10/18/09 - 11/22/09)

Fred Taylor (1998-2008),

James Stewart (1995-99),

30 receiving Marcedes Lewis (2006-14),

27 receiving Stacey Mack (1999-2002),

Reggie Williams (2004-08),

17 rushing Ernest Wilford (2004-07, 2009),

David Garrard (2002-10),

15 receiving, Matt Jones (2005-08),

15 receiving Mark Brunell (1995-2003),

14 rushing, Mike Sims-Walker (2008-11),

14 rushing, 3 receiving Maurice Jones-Drew (2006),

Maurice Jones-Drew (2009),

Fred Taylor (2000), 12 rushing, 2 receiving, Maurice Jones-Drew (2008),

15 rushing, 1 receiving

12 rushing, 2 receiving

James Stewart (1999),

3 rushing, 1 receiving,

13 rushing

MOST TOUCHDOWNS -- Game

5 rushing

13 rushing, 2 receiving, 1 KO ret,

James Stewart (10/12/97 vs. Phi.),

Maurice Jones-Drew (12/11/11 vs T.B.)

2 rushing, 2 receiving 9 times, last Maurice Jones-Drew

Maurice Jones-Drew (2006), 13 rushing, 2 receiving, 1 K0 ret Allen Hurns (2014), 6 receiving

Matt Jones (2005), 5 receiving, Justin Blackmon (2012), 5 receiving

(10/18/09 vs. Stl.), 3 rushing

MOST TOUCHDOWNS BY ROOKIE -- Season

14 rushing, 3 receiving

James Stewart (1995),

2 rushing, 1 receiving, Elvis Joseph (2001),

2 rushing, 1 receiving,

Josh Scobee (2004-14),

Mike Hollis (1995-2001),

Seth Marler (2003), 33 attempts John Carney (2007), 11 attempts Tim Seder (2002), 12 attempts

**MOST FIELD GOALS -- Career** 

291 attempts

217 attempts

2 receiving, 1 kickoff return, LaBrandon Toefield (2003),

Greg Jones (2004), 3 rushing

Fred Taylor (1998),

Fred Taylor (11/19/00 at Pit.),

19 rushing, 1 receiving

18 receiving

14 receiving

**MOST TOUCHDOWNS -- Season** 

Fred Taylor (1998),

Keenan McCardell (1996-2001),

33 rushing, 5 receiving

Fred Taylor (9/20/98 - 11/22/98),

Fred Taylor (11/12/00 - 12/23/00)

Maurice Jones-Drew (2006-13),

68 rushing, 11 receiving, 2 KO ret

62 rushing, 8 receiving Jimmy Smith (1995-2005), 67 receiving, 1 KO ret, 1 block punt

MOST FIELD GOALS -- Season

MOST FIELD GOALS -- Game

5 attempts,

5 attempts.

5 attempts,

5 attempts.

5 attempts

5 attempts

MOST CONSECUTIVE GAMES

MOST CONSECUTIVE FIELD GOALS

HIGHEST FIELD GOAL PERCENTAGE

Josh Scobee (2004-14),

Mike Hollis (1995-2001),

Mike Hollis (2000), 24 of 26

Josh Scobee (2013), 23 of 25 Josh Scobee (2011), 23 of 25 Josh Scobee (2012), 25 of 28

Mike Hollis (1997), 31 of 36 Mike Hollis (1996), 30 of 36 Mike Hollis (1999), 31 of 38 Josh Scobee (2006), 26 of 32

(10/3/10 vs. Indianapolis)

(9/20/15 vs. Miami)

(12/15/13 vs. Buffalo)

(9/18/11 at N.Y. Jets)

(10/24/11 vs. Baltimore),

13 times, last by Josh Scobee

Career (minimum 25 attempts)

235 of 291

175 of 217

LONGEST FIELD GOALS

Josh Scobee

Jason Myers

Josh Scobee

Josh Scobee

Josh Scobee

Season (minimum 16 attempts)

SCORING A FIELD GOAL

Mike Hollis (6 games),

31

31

30

26

25

24

24

23

5

5

5

5

5

7.

4

4

15

13

10

q

8

8

8

8

8

20

20

16

15

15

14

14

13

80.7

80.7

92.3

92.0

92.0

89.3

86.1

83.3

81.6

81.3

59

58

55

55

54

53

Mike Hollis (1997), 36 attempts, Mike Hollis (1999), 38 attempts Mike Hollis (1996), 38 attempts Josh Scobee (2006), 32 attempts Josh Scobee (2012), 28 attempts

Mike Hollis (2000), 26 attempts,

Josh Scobee (2004), 31 attempts Josh Scobee (2013), 25 attempts

Mike Hollis (12/1/96 vs. Cin.),

Mike Hollis (11/30/97 vs. Bal.),

Mike Hollis (9/10/00 at Bal.),

Josh Scobee (11/25/07 vs. Buf.),

Josh Scobee (10/10/10 at Buf.),

Josh Scobee (5 games), last (1/1/12 vs. Ind.), 4 attempts Josh Scobee (12/14/14 at Bal.),

Josh Scobee (11/14/10 - 10/24/11) Josh Scobee (10/29/06 - 12/16/07)

Mike Hollis (9/12/99 - 11/21/99)

Josh Scobee (11/24/13 - 9/21/14) Josh Scobee (9/15/13 - 11/10/13) Mike Hollis (12/24/95 - 10/13/96),

Seth Marler (9/7/03 - 11/2/03),

Josh Scobee (11/13/05 - 1/1/06), Josh Scobee (1/3/10 - 10/24/10)

Mike Hollis (11/1/98 - 9/19/99), Josh Scobee (11/27/11 - 11/4/12)

Mike Hollis (10/12/97 - 11/30/97) Josh Scobee (10/1/06 - 11/26/06), Josh Scobee (9/11/11 - 11/13/11)

Josh Scobee (12/23/12 - 11/10/13)

Josh Scobee (9/12/10 - 11/14/10)

Mike Hollis (9/3/00 - 10/29/00)

MOST CONSECUTIVE GAMES

SCORING A TOUCHDOWN

8

8

5

5

81

70

69

38

30

27

20

18

17

15

15

14

14

17

16

16

14

14

13

5

4

3

17

16

6

5

5

3

З

3

3

235

175

20

9

8

### SERVICE

### SEASONS

- 14 Brad Meester (2000-13)
- Josh Scobee (2004-14), Jimmy Smith (1995-2005), 11 11
- Fred Taylor (1998-2008) 11
- Marcedes Lewis (2006-15), 10
- Rashean Mathis (2003-12), 10
- 10
- Rob Meier (2000-08) Mark Brunell (1995-2003), Donovin Darius (1998-2006), 9 9
- David Garrard (2002-10), Greg Jones (2004-12), Daryl Smith (2004-12), Paul Spicer (2000-08), Maurice Williams (2001-09) 9
- 9
- 9
- 9
- g
- Maurice Jones-Drew (2006-2013), 8
- 8 Tony Brackens (1996-2003),
- Kyle Brady (1999-2006), John Henderson (2002-09), 8
- 8
- Joe Zelenka (2001-08), 8
- 8 Vince Manuwai (2003-10),
- Tony Boselli (1995-2001), 8 8
- Mike Hollis (1995-2001)

### MOST GAMES PLAYED

- Brad Meester (2000-13) Jimmy Smith (1995-2005) 208
- 171 168
- Josh Scobee (2004-14) 140
- Fred Taylor (1998-2008) Rob Meier (2000-09) 138
- Rashean Mathis (2003-12) 137
- Marcedes Lewis (2006-15) 130
- Joe Zelenka (2001-08) Daryl Smith (2004-12) John Henderson (2002-09) 128
- 126 124
- Mark Brunell (1995-2003), 120
- Kyle Brady (1999-2006) 120
- Nue Brady (1999-2006) Donovin Darius (1998-2006), Paul Spicer (2001-08), Greg Jones (2004-12) Maurice Jones-Drew (2006-2013), 115
- 115
- 115
- 113 110 Vince Manuwai (2003-10)
- 108
- Mike Hollis (1995-2001) Tony Brackens (1996-2003) Maurice Williams (2001-09) Montell Owens (2006-12) Marcus Stroud (2001-07) 107
- 106
- 104
- 100

### MOST CONSECUTIVE GAMES PLAYED

- Joe Zelenka (2001-08) Josh Scobee (2007-2014) 128
- 119 Bryan Barker (1995-2000) 96
- Brad Meester (2000-05) Brad Meester (2008-2013) Jimmy Smith (1995-2000) Marcus Stroud (2001-06) 92
- 89
- 88
- 86
- 82 Mike Hollis (1995-2000),
- 82 John Henderson (2002-06) 80
- Uche Nwaneri (2008-12) Rob Meier (2000-04) 75
- 74 Ben Coleman (1995-99),
- 74 Rashean Mathis (2003-07)

### MOST STARTS

- Brad Meester (2000-13) Jimmy Smith (1995-2005) 208
- 150
- Fred Taylor (1998-2008) 136
- Rashean Mathis (2003-12) Daryl Smith (2004-12) John Henderson (2002-09) 129 124
- 120
- Mark Brunell (1995-2003) 117
- 115 Donovin Darius (1998-2006)
- 115 Marcedes Lewis (2006-15)
- 110
- 105
- Kyle Brady (1999-2006) Vince Manuwai (2003-10) Maurice Williams (2001-09) Keenan McCardell (1996-2001) 100
- 92
- Tony Boselli (1995-2001) 90

### MOST CONSECUTIVE STARTS

- Brad Meester (9/3/00 12/4/05) 92 Brad Meester (10/26/08 -12/22/13) 89
- 74
- 68
- 68
- 64
- 64
- 63 60
- Brad Meester (10/26/08 -12/22/13) Rashean Mathis (9/7/03 11/25/07) Marcus Stroud (9/8/02 10/1/06), Vince Manuwai (11/30/03 -12/23/07) Maurice Williams (9/7/03 12/31/06), Tyson Alualu (9/12/11 12/29/13) Chris Naeole (9/8/02 12/24/05) Uche Nwaneri (10/4/09 12/23/12)

### MOST POINTS -- CAREER

- Josh Scobee (2004-14), 235 FG, 317 PAT 1,022
- Mike Hollis (1995-2001), 764 175 FG, 239 PAT
- 486 Maurice Jones-Drew (2006-13), 81 TD
- 424 Fred Taylor (1998-2008),
- 70 TD, 2 2-PT
- Jimmy Smith (1995-2005), 69 TD, 2 2-PT 418
- James Stewart (1995-99), 228 38 TD
- 190 Keenan McCardell (1996-2001), 30 TD, 5 2-PT
- Marcedes Lewis (2006-15), 162 27 TD
- Stacey Mack (1999-2002), 120
- 20 TD
- Reggie Williams (2004-08), 112 18 TD, 2 2-PT
- David Garrard (2002-10), 108 17 TD, 3 2-PT

### MOST POINTS -- SEASON

MOST POINTS -- GAME

James Stewart

Fred Taylor

Ìimmy Smith

Fred Taylor

Mike Hollis

Fred Taylor

Stacev Mack

Josh Scobee

Ìosh Scobee

MOST POINTS, ROOKIE -- Season

96

96

30

24

24

18

18

18

18

18

18

18

18

18

18

18

18

18

102

96

93

90

36

32

30

67

61

50

32

25

16

14 14

- Mike Hollis (1997), 31 FG, 41 PAT 134
- Mike Hollis (1999), 31 FG, 37 PAT 130
- 119 117
- 108
- Josh Scobee (2006), 26 FG, 41 PAT Mike Hollis (1996), 30 FG, 27 PAT Mike Hollis (1998), 21 FG, 45 PAT Josh Scobee (2005), 23 FG, 38 PAT, Josh Scobee (2010), 22 FG, 41 PAT 107
- 107

(10/12/97 vs. Phi.), 5 TD

(11/19/00 at Pit.), 4 TD,

(12/11/11 vs. T.B.) 4 TD

(12/3/95 at Den.), 3 TD,

(11/15/98 vs. T.B.), 3 TD, Jimmy Smith

(9/10/00 at Bal.), 3 TD,

(12/3/00 vs. Cle.), 3 TD,

(12/24/05 at Hou.), 3 TD,

(12/10/06 vs. Ind.), 3 TD,

(11/25/07 vs. Buf.), 5 FG, 3 PAT,

LaBrandon Toefield

Maurice Jones-Drew

Maurice Jones-Drew

Maurice Jones-Drew

Maurice Jones-Drew

(11/9/08 at Det.), 3 TD,

(9/27/09 at Hou.), 3 TD,

(10/18/09 vs. Stl.), 3 TD,

Fred Taylor (1998), 17 TD

Allen Hurns (2014), 6 TD

Matt Jones (2005), 5 TD

MOST CONSECUTIVE GAMES SCORING

(10/10/10 at Buf.), 5 FG, 3 PAT

Maurice Jones-Drew (2006), 16 TD

Josh Scobee (2004), 24 FG, 21 PAT Seth Marler (2003), 20 FG, 30 PAT

Justin Blackmon (2012), 5 TD, 1 2-PT

Mike Hollis (12/24/95 - 9/10/00)

Josh Scobee (10/18/09 - 10/28/12) Josh Scobee (10/18/09 - 10/28/12) Josh Scobee (9/15/13 - 12/28/14) Mike Hollis (10/16/00 - 12/30/01) Seth Marler (9/7/03 - 12/28/03) Mike Hollis (9/3/95 - 12/10/95),

Josh Scobee (9/12/04 - 12/19/04)

Josh Scobee (1/2/05 - 10/4/09)

(9/10/00 at Bal.), 5 FG, 3 PAT,

(9/29/02 vs. N.Y. Jets), 3 TD,

Maurice Jones-Drew

Maurice Jones-Drew (2006), 16 TD, Maurice Jones-Drew (2009), 16 TD

Mike Hollis (2000), 24 FG, 33 PAT 105 102 Fred Taylor (1998), 17 TD



### SCORING

### MOST EXTRA POINTS -- Career

- Josh Scobee (2004-14), 322 attempts Mike Hollis (1995-2001), 242 attempts 317 239
- Seth Marler (2003), 30 attempts 30

### **MOST EXTRA POINTS -- Season** 45

- Mike Hollis (1998), 45 attempts Mike Hollis (1997), 41 attempts, Josh Scobee (2006), 41 attempts, Josh Scobee (2010), 41 attempts Josh Scobee (2005), 39 attempts 41
- 41
- 41
- 38
- 37 Mike Hollis (1999), 37 attempts

### MOST FXTRA POINTS -- Game

- Josh Scobee (12/23/07 vs. 0ak.), 7 7 attempts
- 6 Mike Hollis (11/1/98 at Bal.), 6 attempts.
- 6 Mike Hollis (12/3/00 vs. Cle.),
- 6 attempts 5
- 10 times, last Josh Scobee (12/12/10 vs Oak.), 5 attempts

### MOST CONSECUTIVE EXTRA POINTS

- Mike Hollis (10/22/95 12/9/01) 220
- Josh Scobee (11/8/09 1/1/12) 82 59
- Josh Scobee (9/12/04 1/1/06) Josh Scobee (12/16/07 - 11/1/09) 58
- 55 Josh Scobee (9/10/06 - 12/16/07)
- 39 Josh Scobee (9/16/12 - 12/22/13)
- Seth Marler (9/7/03 12/28/03) 30

### HIGHEST EXTRA-POINT PERCENTAGE

- Career
- 100.0 Seth Marler (2003), 30 of 30
- 98.8 Mike Hollis (1995-2001), 239 of 242
- 98.4 Josh Scobee (2004-14), 317 of 322

### **MOST TWO-POINT CONVERSIONS -- Career**

- Keenan McCardell (1996-2001), 5 pass 5 3 Willie Jackson (1995-97), 3 pass
- 3 Mark Brunell (1995-2003), 3 run
- 3 David Garrard (2002-10), 3 run

### **MOST TWO-POINT CONVERSIONS -- Game**

27 times, last Montell Owens, (12/2/12 at Buffalo), 1 rush 1

### MOST YARDS PASSING -- Career Mark Brunell (1995-2003). 25.698

- 2,184 of 3,616
- 16.003 David Garrard (2002-10), 1.406 of 2.281
- Byron Leftwich (2003-06), 9.042 789 of 1,344
- 5.817 Chad Henne (2012-14),
- 513 of 889 Blaine Gabbert (2011-13), 4,357
- 414 of 777 Blake Bortles (2014), 3,364
- 320 of 548

### **MOST YARDS PASSING -- Season** *4,367 Mark Brunell (1996), 353 of 557 *NFL Leader

- Mark Brunell (2000), 311 of 512 3,640
- David Garrard (2008), 335 of 535 David Garrard (2008), 314 of 516 Mark Brunell (2001), 289 of 473 Mark Brunell (1997), 264 of 435 3,620
- 3.597
- 3,309
- 3,281 3.241 Chad Henne (2013), 305 of 503

### **MOST YARDS PASSING -- Game**

### Mark Brunell (9/22/96 at N.E.), 432

- 23 of 39 Mark Brunell (10/20/96 at Stl.), 421
- 37 of 52 Mark Brunell (9/10/00 at Bal.), 386 28 of 50
- Mark Brunell (9/20/98 vs. Bal.), 376 25 of 34
- Byron Leftwich (10/10/04 at S.D.) 357 36 of 54

### MOST YARDS PASSING, ROOKIE -- Season

- 2.908 2.819
- Blake Bortles (2014), 280 of 475 Byron Leftwich (2003), 239 of 418 Blaine Gabbert (2011), 210 of 413 2,214
- 387 Jonathan Quinn (1998), 34 of 64
- 231 David Garrard (2002), 23 of 46

### MOST YARDS PASSING, ROOKIE -- Game

- Byron Leftwich (10/5/03 vs. S.D.), 336 19 of 28 336 Blake Bortles (10/12/14 at Ten.)
- 32 of 46 Blake Bortles (11/9/14 vs. Dal.) 290
- 22 of 37 288 Byron Leftwich (12/14/03 at N.E.),
- 21 of 40 **MOST PASS ATTEMPTS -- Career**

### Mark Brunell (1995-2003), 3,616

- 2,184 completions David Garrard (2002-10), 2.281
- 1,406 completions
- Byron Leftwich (2003-06), 1.344 789 completions
  - Chad Henne (2012-14), 889 513 completions
  - 777 Blaine Gabbert (2011-13), 414 completions

### **MOST PASS ATTEMPTS -- Season**

- Mark Brunell (1996), 353 completions 557
- 535 David Garrard (2008),
- 335 completions David Garrard (2009) 516
- 314 completions 512
- Mark Brunell (2000), 311 completions

### **MOST PASS ATTEMPTS -- Game**

- 54 Byron Leftwich (10/10/04 at S.D.), 36 completions Mark Brunell (10/20/96 at Stl.), 52
- 37 completions Chad Henne (12/29/13 at Ind.), 51
- 30 completions Chad Henne (12/23/12 vs. N.E.), 51
- 29 completions Mark Brunell (9/10/00 at Bal.), 50
- 28 completions 49 Blaine Gabbert (10/28/12 at G.B.)
- 27 completions 48 Mark Brunell (10/15/95 vs. Chi.),
- 30 completions
- Mark Brunell (11/17/96 at Pit.), 47 28 completions

PASSING

### MOST PASS ATTEMPTS, ROOKIE -- Season

Blake Bortles (2014), 280 comp 475 418

MOST TOUCHDOWN PASSES -- Career

144

89

51

27

22

14

12

4

4

23

20

20

19

19

18

18

4

4

4

3

14

9

8

8

8

8

14

12

11

2

1

2

2

2

2

2

2

86

54

36

26

24

20

17

16

15

14

14

13

5

4

4

4

TOUCHDOWN PASS

Mark Brunell (1995-2003)

David Garrard (2002-10) Byron Leftwich (2003-06)

Blaine Gabbert (2011-13)

Blake Bortles (2014-15),

Quinn Gray (2003-07)

Steve Beuerlein (1995)

**MOST TOUCHDOWN PASSES -- Season** 

David Garrard (2010)

Mark Brunell (1998)

Mark Brunell (2000) Mark Brunell (1996)

Mark Brunell (2001)

Mark Brunell (1997)

David Garrard (2007)

MOST TOUCHDOWN PASSES -- Game

(12/12/10 vs. OAK)

MOST CONSECUTIVE GAMES WITH A

Mark Brunell (11/29/98 at CIN), Quinn Gray (12/30/07 at HOU),

David Garrard (10/31/10 at DAL)

Chad Henne (11/18/12 at HOU)

Mark Brunell (10/7/01 - 9/15/02)

Mark Brunell (10/22/00 - 12/23/00)

Byron Leftwich (9/25/05 - 11/20/05), Mark Brunell (9/17/95 - 11/12/95), Mark Brunell (10/19/97 - 12/7/97),

David Garrard (12/17/06 - 10/14/07)

MOST TOUCHDOWN PASSES, ROOKIE -- Season

Byron Leftwich (2003)

Blaine Gabbert (2011)

Jonathan Quinn (1998)

MOST TOUCHDOWN PASSES, ROOKIE -- Game

Byron Leftwich (10/5/03 vs. SD)

Byron Leftwich (11/30/03 vs. TB)

Blaine Gabbert (12/5/11 vs. SD)

Blaine Gabbert (12/11/11 vs. TB)

Blake Bortles (9/21/14 vs. IND)

Blake Bortles (11/2/14) at. CIN)

**MOST INTERCEPTIONS THROWN -- Career** 

Mark Brunell (1995-2003).

David Garrard (2002-10),

Byron Leftwich (2003-06),

Chad Henne (2012-14),

Blaine Gabbert (2011-13),

**MOST INTERCEPTIONS THROWN -- Season** 

Mark Brunell (1996),

Blake Bortles (2014),

Byron Leftwich (2003),

Mark Brunell (2000),

Chad Henne (2013),

Mark Brunell (2001),

**MOST INTERCEPTIONS THROWN -- Game** 

Mark Brunell (10/20/96 at Stl.),

David Garrard (11/12/06 vs. Hou.),

Luke McCown (9/18/11 at N.Y. Jets),

34 attempts, David Garrard (9/19/10 at S.D.),

3,616 attempts

2,281 attempts

1,344 attempts

882 attempts

777 attempts

557 attempts

475 attempts

418 attempts David Garrard (2010),

366 attempts

512 attempts

503 attempts

473 attempts

52 attempts

23 attempts,

19 attempts

Blake Bortles (2014)

David Garrard (2002)

20 times, last David Garrard

Jamie Martin (1998-2000)

Chad Henne (2012-14)

- Byron Leftwich (2003), 239 comp Blaine Gabbert (2011), 210 comp 413
- Jonathan Quinn (1998), 34 comp 64

### MOST PASS ATTEMPTS, ROOKIE -- Game

- Blake Bortles (10/12/14 at Ten.), 46 32 completions Byron Leftwich (10/12/03 vs. Mia.), 42
- 24 completions,
- 42 Blaine Gabbert (10/2/11 vs. N.O.), 16 completions,
- Blaine Gabbert (12/24/11 at Ten.), 42 21 completions
- Blaine Gabbert (11/20/11 at Cle.), 41 22 completions

Byron Leftwich (2003-06),

Chad Henne (2012-14),

Blake Bortles (2014),

MOST PASS COMPLETIONS -- Season

MOST PASS COMPLETIONS -- Game

52 attempts

54 attempts

51 attempts

48 attempts,

43 attempts

David Garrard

Byron Leftwich

Mark Brunell

Mark Brunell

475 attempts Byron Leftwich (2003),

418 attempts

413 attempts

164 attempts

46 attempts

37 attempts

42 attempts

37 attempts

36 attempts

34 attempts.

41 attempts

33 attempts

MOST CONSECUTIVE PASS COMPLETIONS

Blaine Gabbert (2011-13),

Mark Brunell (1996), 557 attempts David Garrard (2008), 535 attempts

David Garrard (2009), 516 attempts

Mark Brunell (2000), 512 attempts

Mark Brunell (2001), 473 attempts

Chad Henne (2013), 503 attempts

Mark Brunell (10/20/96 at Stl.),

Byron Leftwich (10/10/04 at S.D.),

Chad Henne (12/29/13 at Ind.),

Mark Brunell (10/15/95 vs. Chi.),

David Garrard (10/18/09 vs. Stl.),

(11/14/10 vs. Hou. - 11/21/10 vs. Cle.)

(10/17/04 vs. K.C. - 10/24/04 at Ind.)

(10/6/96 at New Orleans),

MOST PASS COMPLETIONS, ROOKIE -- Season

(9/7/03 at Carolina)

Blake Bortles (2014),

Blaine Gabbert (2011),

Jonathan Quinn (1998),

**MOST PASS COMPLETIONS, ROOKIE -- Game** 

Blake Bortles (10/12/14 at Ten.),

Blake Bortles (9/28/14 at S.D.),

Byron Leftwich (10/12/03 vs. Mia.),

Blake Bortles (11/9/14 vs. Dal.),

Blake Bortles (10/5/14 vs. Pit.),

Byron Leftwich (11/2/03 at Bal.),

Blaine Gabbert (11/20/11 at Cle.),

Blake Bortles (11/2/14 at Cin.),

### **MOST PASS COMPLETIONS -- Career**

2,184 Mark Brunell (1995-2003), 3,616 attempts David Garrard (2002-10), 1.406 2,281 attempts

1,344 attempts

889 attempts

777 attempts

548 attempts

789

513

414

320

353

335

314

311

305

289

37

36

30

30

30

17

15

13

13

280

239

210

34

32

29

24

22

22

22

22

### INDIVIDUAL RECORDS / REGULAR SEASON

### MOST INTERCEPTIONS THROWN, ROOKIE

- Season Blake Bortles (2014), 17
  - 475 attempts Byron Leftwich (2003), 16
  - 418 attempts Blaine Gabbert (2011), 11
  - 413 attempts 3 Jonathan Ouinn (1998). 64 attempts
  - 2 David Garrard (2002), 46 attempts
  - Rob Johnson (1995), 1 7 attempts

### MOST INTERCEPTIONS THROWN, ROOKIE

- Game 3
  - 3 times, last by Blake Bortles (10/19/14 vs. Cle.), 31 attempts 2 12 times, last by
  - Blake Bortles (10/26/14 vs. Mia.), 34 attempts

### MOST CONSECUTIVE GAMES WITH NO PASSES INTERCEPTED

- 8 David Garrard (9/9/07 - 11/25/07)
- David Garrard (12/11/05 11/5/06) Mark Brunell (12/1/96 9/22/97), Mark Brunell (10/11/99 11/14/99) 6 5
- 5

### MOST CONSECUTIVE PASSES WITHOUT AN INTERCEPTION

- David Garrard (9/9/07 11/25/07) David Garrard (12/4/05 -11/12/06) Mark Brunell (11/24/96 9/28/97) David Garrard (11/22/09 12/17/09) 209
- 175
- 172 155
- Mark Brunell (10/3/99 11/21/99) 148

### **LOWEST INTERCEPTION RATE -- Career**

- (minimum 125 attempts) 2.37 Mark Brunell (1995-2003),
- 86 of 3,616 attempts, David Garrard (2002-10), 2.37
- 54 of 2,281 attempts 2.68
- Byron Leftwich (2003-06), 36 of 1,344 attempts Quinn Gray (2003-07), 5 of 180 attempts 2.78
- Chad Henne (2012-14), 2.92 26 of 889 attempts
- 3.10 Blaine Gabbert (2011-13),
- 24 of 777 attempts Jonathan Quinn (1998-2001), 3.20 4 of 125 attempts

### LOWEST INTERCEPTION RATE -- Season

- (minimum 140 attempts) David Garrard (2005), 0.06 1 of 168 attempts
- David Garrard (2007), 0.09 3 of 325 attempts
- Byron Leftwich (2005), 0.17 5 of 302 attempts
- 1.61 Mark Brunell (1997), 7 of 435 attempts
- 1.68 Mark Brunell (2002), 7 of 416 attempts

### HIGHEST COMPLETION PERCENTAGE

- Career (minimum 140 completions) David Garrard (2002-10), 1,406 of 2,281 attempts 61.6
- 60.4 Mark Brunell (1995-2003), 2,184 of 3,612 attempts
- 58.7 Byron Leftwich (2003-06), 789 of 1,344 attempts
- Blake Bortles (2014), 320 of 548 attempts 58.4
- Chad Henne (2012-14), 57.7 513 of 889 attempts
- Quinn Gray (2003-07), 56.1 101 of 180 attempts

### PASSING

### HIGHEST COMPLETION PERCENTAGE Season (minimum 70 completions)

- David Garrard (2010). 64.5 236 of 366 attempts 64.0 David Garrard (2007), 208 of 325 attempts 63.4 Mark Brunell (1996), 353 of 557 attempts David Garrard (2008). 62.6 335 of 535 attempts
- 61.1 Mark Brunell (2001), 289 of 473 attempts 58.9 Blake Bortles (2014),
- 280 of 475 attempts

### HIGHEST COMPLETION PERCENTAGE Game (minimum 15 completions)

- 85.2 Mark Brunell (9/7/03 at Car.),
- 23 of 27 attempts Rob Johnson (8/31/97 at Bal.), 83.3
- 20 of 24 attempts, Mark Brunell (10/29/00 at Dall.), 83.3 20 of 24 attempts
- 82.8 David Garrard (12/2/07 at Ind.), 24 of 29 attempts
- 81.0 David Garrard (10/31/10 at Dal.), 17 of 21 attempts
- Mark Brunell (10/6/96 at N.O.), 80.0 28 of 35 attempts,
- 80.0 David Garrard (10/10/10 at Buf.), 16 of 20 attempts

### HIGHEST PASSER RATING

- Career (minimum 250 attempts) David Garrard (2002-10) 85.8
- 85.4 Mark Brunell (1995-2003)
- 80.5 Byron Leftwich (2003-06)

### HIGHEST PASSER RATING

- Season (among qualifiers) 102.2 David Garrard (2007)
- #91.2 Mark Brunell (1997)
- #AFC Leader
- David Garrard (2010) 90.8
- 89.9
- Mark Brunell (1998) Byron Leftwich (2005) Mark Brunell (2002) 89.3
- 85.7

### HIGHEST AVERAGE GAIN PER ATTEMPT

Career (minimum 250 attempts) 7.11

- Mark Brunell (1995-2003) 3,612 attempts, 25,698 yards David Garrard (2002-10),
- 7.02 2,281 attempts, 16,003 yards
- 6.73 Byron Leftwich (2003-06),
- 1,344 attempts, 9,042 yards 6.14 Blake Bortles (2014-15)

### 548 attempts, 3,364 yards

### HIGHEST AVERAGE GAIN PER ATTEMPT Season (minimum 150 attempts)

- *7.84 Mark Brunell (1996), 557 attempts, 4,367 yards *NFL Leader
- David Garrard (2007), 7.72 325 attempts, 2,509 yards
- 7.54 Mark Brunell (1997),
- 435 attempts, 3,281 yards David Garrard (2010) 7.47
- 366 attempts, 2,734 yards Mark Brunell (1998), 7.35 354 attempts, 2,601 yards

### HIGHEST AVERAGE GAIN PER ATTEMPT Game (minimum 20 attempts)

David Garrard (10/21/10 at DAL), 21 attempts, 260 yards Rob Johnson (8/31/97 at BAL), 12.38

RUSHING

Fred Taylor (1998-2008),

James Stewart (1995-99),

Mark Brunell (1995-2002),

Stacey Mack (1999-2002),

Natrone Means (1996-97), 396 attempts

Rashad Jennings (2009-12),

Maurice Jones-Drew (2011),

292 attempts Maurice Jones-Drew (2009),

Maurice Jones-Drew (2010),

Fred Taylor (11/19/00 at Pit.),

Fred Taylor (12/21/03 vs. N.O.),

Fred Taylor (12/6/98 vs. Det.),

Fred Taylor (12/3/00 vs. Cle.),

Maurice Jones-Drew (11/1/09 at Ten.),

Maurice Jones-Drew (9/23/12 at Ind.),

Maurice Jones-Drew (1/1/12 vs. Ind.),

Maurice Jones-Drew (12/10/06 vs. Ind.)

MOST RUSHING YARDS, ROOKIE -- Season

Maurice Jones-Drew (2006),

James Stewart (1995),

137 attempts Blake Bortles (2014),

Elvis Joseph (2001),

MOST RUSHING YARDS, ROOKIE -- Game

Fred Taylor (12/6/98 vs. Det.),

Maurice Jones-Drew (12/10/06 vs. Ind.),

Maurice Jones-Drew (12/24/06 vs. N.E.),

Fred Taylor (9/20/98 vs. Bal.),

Fred Taylor (11/15/98 vs. T.B.),

Fred Taylor (1998),

Maurice Jones-Drew (12/5/10 at Ten.),

Greg Jones (2004-12),

429 attempts David Garrard (2002-10),

Maurice Jones-Drew (2006-13),

MOST RUSHING YARDS -- Career

2,428 attempts

1,804 attempts

765 attempts

380 attempts

372 attempts

224 attempts

270 attempts

343 attempts

*NFL Leader

345 attempts

312 attempts

299 attempts

Fred Taylor (2002),

287 attempts Fred Taylor (2004), 260 attempts

Fred Taylor (1998),

264 attempts

**MOST RUSHING YARDS -- Game** 

30 attempts

34 attempts

31 attempts

32 attempts

30 attempts

8 attempts,

28 attempts

25 attempts

15 attempts

264 attempts

166 attempts

56 attempts

68 attempts

32 attempts

15 attempts

19 attempts

23 attempts,

20 attempts

MOST RUSHING YARDS -- Season

Fred Taylor (2003),

Fred Taylor (2000),

11,271

8.071

2,951

2,219

1.746

1.498

1,330

944

911

*1,606

1,572

1,399

1.391

1.324

1,314

1.224

1.223

234

194

186

183

181

177

177

169

166

1,223

941

525

419

294

183

166

131

128

128

- 12.25 24 attempts, 294 yards
- 12.00 Byron Leftwich (10/5/03 vs. SD), 28 attempts, 336 yards
- Mark Brunell (11/1/98 at BAL), 20 attempts, 237 yards Mark Brunell (11/21/99 vs. N.O.), 11.85
- 11.70 30 attempts, 351 yards
- 11.08 Mark Brunell (9/22/96 at N.E.), 39 attempts, 432 yards

### MOST 400-YARD PASSING GAMES -- Career Mark Brunell (1995-2003) 2

### MOST 400-YARD PASSING GAMES -- Season 2 Mark Brunell (1996)

### MOST 300-YARD PASSING GAMES -- Career

- Mark Brunell (1995-2003) 22
- 6 David Garrard (2002-10)
- Chad Henne (2012-13) Byron Leftwich (2003-06) 4
- 2 Quinn Gray (2003-07),
- MOST 300-YARD PASSING GAMES -- Season

### Mark Brunell (1996) Mark Brunell (1997, 1999, 2000), 6

- 3 Byron Leftwich (2004), 3
- 3 Chad Henne (2013)

LONGEST PASS COMPLETIONS

3

2

2

84t

81t

80t

80t

79t

78t

75

75

74t

84

81

80

80

79

78

74

### MOST CONSECUTIVE 300-YARD PASSING GAMES Mark Brunell (11/21/99 -12/2/99)

Chad Henne (10/13/13- 10/20/13)

Mark Brunell (11/24/96 - 12/1/96), Mark Brunell (9/3/00 - 9/10/00),

Byron Leftwich (10/3/04 - 10/10/04)

Byron Leftwich to Troy Edwards

Chad Henne to Justin Blackmon

(11/18/12 at Houston) Quinn Gray to Reggie Williams (11/4/07 at New Orleans),

(9/23/12 at Indianapolis)

(9/15/02 at Kansas City)

Mark Brunell to Fred Taylor (11/1/98 at Baltimore)

(11/9/97 vs. Kansas Čity)

(11/21/10 vs. Cleveland)

(10/9/11 vs. Cincinnati)

(9/28/03 at Houston)

(11/18/12 at Houston)

LONGEST TOUCHDOWN PASS

Blaine Gabbert to Jason Hill

Byron Leftwich to Troy Edwards

Chad Henne to Justin Blackmon

Quinn Gray to Reggie Williams (11/4/07 at New Orleans)

(9/23/12 at Indianapolis)

(9/15/02 at Kansas City) Mark Brunell to Fred Taylor

Blaine Gabbert to Jason Hill

(11/1/98 at Baltimore)

(10/9/11 vs. Cincinnati)

Blaine Gabbert to Cecil Shorts III

Mark Brunell to Patrick Johnson

Mark Brunell to Jimmy Smith

David Garrard to Maurice Jones-Drew

Blaine Gabbert to Cecil Shorts III

Mark Brunell to Patrick Johnson

(9/28/03 at Houston)



### RUSHING MOST RUSHING TOUCHDOWNS -- Season

Maurice Jones-Drew (2009)

James Štewart (1999), Maurice Jones-Drew (2006)

Maurice Jones-Drew (2008)

MOST RUSHING TOUCHDOWNS, ROOKIE -- Season

Maurice Jones-Drew (2006)

LaBrandon Toefield (2003)

MOST RUSHING TOUCHDOWNS, ROOKIE -- Game

Fred Taylor (11/15/98 vs. T.B.) Fred Taylor (10/12/98 vs. Miami)

Fred Taylor (12/6/98 vs. Detroit)

David Garrard (10/13/02 at Ten.)

Maurice Jones-Drew (10/8/06 vs. N.Y.J.) Maurice Jones-Drew (12/10/06 vs. Ind.) Maurice Jones-Drew (12/24/06 vs. N.E.)

Maurice Jones-Drew (11/12/06 - 12/31/06)

Maurice Jones-Drew (10/18/09 - 11/22/09)

6 times, last Maurice Jones-Drew

Fred Taylor (11/9/03 vs. Ind.)

James Stewart (10/12/97 vs. Phi.)

8 times, last Maurice Jones-Drew

MOST RUSHING TOUCHDOWNS -- Game

(10/18/09 vs. Stl.)

Fred Taylor (1998)

Greg Jones (2004)

James Stewart (1995)

David Garrard (2002)

Storm Johnson (2014)

MOST CONSECUTIVE GAMES WITH A

(11/11/07 - 12/2/07)

David Garrard (2002-10), 380 attempts, 1,746 yards,

2,428 attempts, 11,271 yards

Maurice Jones-Drew (2006-13), 1,804 attempts, 8,071 yards, Denard Robinson (2013-15),

Fred Taylor (1998-2008),

160 attempts, 667 yards

224 attempts, 944 yards, Stacey Mack (1999-2002),

372 attempts, 1,498 yards James Stewart (1995-99),

HIGHEST RUSHING AVERAGE

Season (minimum 50 attempts)

Mark Brunell (1995), 67 attempts, 480 yards

166 attempts, 941 yards

Rashad Jennings (2010), 84 attempts, 459 yards

Fred Taylor (2007), 223 attempts, 1,202 yards Mark Brunell (1996),

231 attempts, 1,146 yards

Maurice Jones-Drew (12/10/06 vs. Hou.),

Maurice Jones-Drew (10/14/07 vs. Ind.),

Maurice Jones-Drew (9/24/06 at Ind.),

Fred Taylor (10/31/99 at Cin.),

Fred Taylor (11/19/00 at Pit.),

30 for 234 yards Stacey Mack (12/30/01 vs. KC),

80 attempts, 396 yards

Fred Taylor (2006),

HIGHEST RUSHING AVERAGE

Game (minimum 10 attempts)

12 for 125 yards

15 for 166 yards

15 for 128 yards

13 for 103 yards

16 for 125 yards

765 attempts, 2,951 yards

Maurice Jones-Drew (2006),

Rashad Jennings (2009-12),

RUSHING TOUCHDOWN

HIGHEST RUSHING AVERAGE

Career (minimum 100 attempts) 5.2 Mark Brunell (1995-2003), 429 attempts, 2,219 yards

Fred Taylor (1998)

Fred Taylor (2000),

15

14

13

13

12

12

5

3

14

13

3

2

2

2

2

3

2

2

2

2

2

2

2

8

5

4

4.6

4.6

4.5

4.2

4.2

4.0

3.9

7.2

5.7

5.5

5.4

5.0

5.0

11.1

10.4

8.5

7.9

7.8

7.8

### **MOST RUSHING ATTEMPTS -- Career**

- Fred Taylor (1998-2008), 2.428 11,271 yards
- 1.804 Maurice Jones-Drew (2006-13), 8,032 yards
- 765 James Stewart (1995-99), 2.951 vards 429
- Mark Brunell (1995-2003), 2,219 yards Natrone Means (1996-97), 396
- 1,330 yards 380 David Garrard (2002-10),
- 1,746 yards Stacey Mack (1999-2002), 372 1,498 yards

### MOST RUSHING ATTEMPTS -- Season

- 345 Fred Taylor (2003),
- 1,572 yards 343 Maurice Jones-Drew (2011),
- 1.606 vards 312 Maurice Jones-Drew (2009),
- 1,391 yards 299 Maurice Jones-Drew (2010),
- 1,324 yards Fred Taylor (2000), 292 1.399 vards
- 287 Fred Taylor (2002),
- 1,314 yards 264 Fred Taylor (1998), 1,223 yards
- 260 Fred Taylor (2004), 1,224 yards

### MOST RUSHING ATTEMPTS -- Game

- 37 Fred Taylor (9/25/05 at N.Y. Jets), 98 yards
- 34 Fred Taylor (12/21/03 vs. N.O.), 194 vards
- 33 Maurice Jones-Drew (10/18/09 vs. Stl.), 133 yards
- 32 Fred Taylor (12/6/98 vs. Det.), 183 yards,
- 32 Fred Taylor (12/17/00 at Cin.), 110 vards.
- Fred Taylor (11/23/03 at N.Y. Jets), 32 142 yards
- 31 Fred Taylor (10/29/00 at Dal.), 107 yards, 31 Maurice Jones-Drew (12/5/10 at Ten.),

### 186 yards

### MOST RUSHING ATTEMPTS, ROOKIE -- Season 264

- Fred Taylor (1998), 1,223 yards 166 Maurice Jones-Drew (2006)
- 941 yards James Stewart (1995),
- 137 525 vards
- 68 Elvis Joseph (2001), 294 yards
- 62 Greg Jones (2004), 162 yards

### MOST RUSHING ATTEMPTS, ROOKIE -- Game

- Fred Taylor (12/6/98 vs. Det.), 32
- 183 yards 27 Fred Taylor (11/7/98 vs. Cin.), 118 vards
- 25 Fred Taylor (9/27/98 at Ten.),
- 116 vards. Maurice Jones-Drew (12/17/06 at Ten.), 25 98 vards

- MOST RUSHING TOUCHDOWNS -- Career 68 Maurice Jones-Drew (2006-13)
  - Fred Taylor (1998-2008) 62
  - 33 James Stewart (1995-99)
  - Stacey Mack (1999-2002) 19
  - 17 David Garrard (2002-10)
  - 14 Mark Brunell (1995-2003)

### MOST 200-YARD RUSHING GAMES -- Career 1 Fred Taylor (1998-2008)

### MOST 200-YARD RUSHING GAMES -- Season 1 Fred Taylor (2000)

### MOST 100-YARD RUSHING GAMES -- Career Fred Taylor (1998-2008) 47

- 27 Maurice Jones-Drew (2006-13)
- James Stewart (1995-99) 6 3
- Stacey Mack (1999-2002) 2 Greg Jones (2004-12)
- Rashad Jennings (2009-12) Denard Robinson (2013-14) 2
- 2

### MOST 100-YARD RUSHING GAMES -- Season

- 9 Fred Taylor (2000) 7 Fred Taylor (2003)
- 7 Maurice Jones-Drew (2010)
- Fred Taylor (1998), 6
- Maurice Jones-Drew (2011) 6
- Fred Taylor (2002, 2004, 2007),

### 5 Maurice Jones-Drew (2009)

### MOST CONSECUTIVE 100-YARD RUSHING GAMES

- 9 Fred Taylor (10/16/00 to 12/17/00) Maurice Jones-Drew (10/31/10 to 12/12/10) 6
- 5 Fred Taylor (11/25/07 to 12/23/07)
- 3 Fred Taylor (11/14/04 to 11/28/04),
- Stacey Mack (12/16/01 to 12/30/01) Fred Taylor (11/23/03 to 12/7/03) 3 3
- Maurice Jones-Drew (12/15/11 to 1/1/12) 3

### LONGEST RUNS FROM SCRIMMAGE

- Fred Taylor (12/9/07 vs. Carolina) 80t
- 80t Maurice Jones-Drew (11/1/09 at Ten.)
- Maurice Jones-Drew (11/1/09 at Ten.) Fred Taylor (10/12/98 vs. Miami) Fred Taylor (12/10/06 vs. Ind.) Fred Taylor (10/14/07 vs. HOU) 79t 77t
- 76
- 76
- Maurice Jones-Drew (12/24/06 vs. N.E.) 74t
- 74t Rashad Jennings (12/12/10 vs. 0ak.)

### LONGEST TOUCHDOWN RUNS

- Fred Taylor (12/9/07 vs. Carolina), Maurice Jones-Drew (11/1/09 at Ten.) 80 80
- Maurice Jones-Drew (11/1/09 at Ten.) 79
- 77 Fred Taylor (10/12/98 vs. Miami)
- 74 Maurice Jones-Drew (12/24/06 vs. N.E.),
- 74 Rashad Jennings (12/12/10 vs. 0ak.) Fred Taylor (10/30/05 at St. Louis)
- 71
- Fred Taylor (11/15/98 vs. Tampa Bay) 70

### RECEIVING

- **MOST RECEPTIONS -- Career** 
  - Jimmy Smith (1995-2005), 862 12,287 yards, 67 TD
  - Keenan McCardell (1996-2001), 499 6,393 yards, 30 TD
  - Maurice Jones-Drew (2006-13), 335
  - 2,873 yards, 11 TD Marcedes Lewis (2006-14), 3,783 yards, 26 TD 313
  - 286 Fred Taylor (1998-2008), 2,361 yards, 8 TD
  - 241 Kyle Brady (1999-2006),
  - 2,500 yards, 13 TD Pete Mitchell (1995-98, 2002),
  - 191 2,091 yards, 11 TD

### **MOST RECEPTIONS -- Season**

- Jimmy Smith (1999), *116 1,636 yards, 6 TD *NFL Leader
- Jimmy Smith (2001), 112
- 1,373 yards, 8 TD
- Keenan McCardell (2000), 1,207 yards, 5 TD 94 Keenan McCardell (2001), 93
- 1,110 yards, 6 TD Jimmy Smith (2000),

1,129 yards, 3 TD

1,164 yards, 5 TD

Keenan McCardell (1997),

Keenan McCardell (10/20/96 at Stl.),

Jimmy Smith (9/10/00 at Bal.),

Justin Blackmon (10/13/13 at DEN)

Jimmy Smith (1/2/00 vs. Cin.),

Keenan McCardell (12/7/97 vs. N.E.),

Keenan McCardell (10/8/00 vs. Pit.),

Keenan McCardell (12/23/00 at N.Y.G.),

- 91
- 1,213 yards, 8 TD 85 Keenan McCardell (1996),

**MOST RECEPTIONS -- Game** 

232 yards

190 vards

165 yards

131 yards

291 yards, 3 TD

152 yards, 2 TD,

137 vards. 1 TD.

**MOST RECEPTIONS, ROOKIE -- Season** 

865 yards, 5 TD Ace Sanders (2013) 484 yards, 1 TD

Allen Hurns (2014) 677 yards, 6 TD

Allen Robinson (2014),

Maurice Jones-Drew (2006),

548 yards, 2 TD Mike Thomas (2009),

453 yards, 1 TD

421 yards, 3 TD

422 yards, 1 TD

85 yards

68 yards

67 yards

61 yards

79 vards

32 yards,

58 yards,

236 yards

79 yards

436 yards, 2 TD Fred Taylor (1998),

Pete Mitchell (1995), 527 yards, 2 TD

Marqise Lee (2014),

MOST RECEPTIONS, ROOKIE -- Game

Pete Mitchell (11/19/95 at T.B.), 161 yards, 1 TD

Allen Robinson (10/12/14 at Ten.),

Fred Taylor (9/20/98 vs. Bal.),

Ace Sanders (12/01/13 at CLE),

Ace Sanders (11/17/13 vs. ARI),

Rashad Greene (9/13/15 vs. CAR)

Allen Robinson (9/21/14 vs. Ind.)

Maurice Jones-Drew (10/22/06 at Hou.),

Justin Blackmon (11/18/12 at Hou.),

Justin Blackmon (12/23/12 vs. N.E.),

Fred Taylor (12/13/98 vs. Ten.),

28 yards, 1 TD Allen Hurns (11/2/14 at Cin.), 112 yards, 2 TD

Zach Miller (1/3/10 at Cle.), 69 yards, 2 TD

Justin Blackmon (2012),

85

16

15

14

14

11

11

11

64

51

51

48

48

46

44

41

37

10

9

8

8

8

8

7

7

7

7

7

7

7



33.7

27.5

23.4

16.8

16.4

16.1

16.0

15.5

15.5

15.3

1

1

46 19

6

9

6

6

5

5

5

2 1

1

3

3

3

3

3

3

84t

81t

80t

80t

79t

78t

84

81

80

80

79

78

74

72

RECEIVING GAMES

LONGEST RECEPTIONS

HIGHEST AVERAGE PER RECEPTION,

ROOKIE -- Game (minimum 4 receptions)

Justin Blackmon (11/18/12 at Hou.), 7 receptions, 236 yards Allen Hurns (9/7/14 at Phi.) 4 receptions, 110 yards Matt Jones (11/13/05 vs. Bal.) 5 receptions, 117 yards

Justin Blackmon (10/28/12 at G.B.)

4 receptions, 67 yards Allen Robinson (10/26/14 vs. Mia.) 5 receptions, 82 yards Pete Mitchell (11/19/95 at T.B.),

Reggie Williams (12/12/04 vs. Chi.), 4 receptions, 62 yards, Mike Thomas (11/29/09 at S.F.),

4 receptions, 62 yards Ace Sanders (11/24/13 at HOU), 4 receptions, 61 yards

MOST 200-YARD RECEIVING GAMES -- Career

MOST 200-YARD RECEIVING GAMES -- Season

Keenan McCardell (1996), Jimmy Smith (1999), Jimmy Smith (2000),

MOST 100-YARD RECEIVING GAMES -- Career

Cecil Shorts III (2011-14)

MOST 100-YARD RECEIVING GAMES -- Season

Keenan McCardell (2000)

Matt Jones (2005-08)

Jimmy Smith (1999) Jimmy Smith (1997), Jimmy Smith (2001) Jimmy Smith (2000), Jimmy Smith (2000),

MOST 100-YARD RECEIVING GAMES,

Pete Mitchell (1995),

Matt Jones (2005), Justin Blackmon (2012)

Jimmy Smith (8/31/97 - 9/22/97), Jimmy Smith (11/9/97 - 11/23/97),

Jimmy Smith (11/9/97 - 11/23/97), Jimmy Smith (11/29/98 - 12/13/98), Jimmy Smith (9/12/99 - 9/26/99), Jimmy Smith (11/21/99 - 12/2/99), Jimmy Smith (12/19/99 - 1/2/00)

Troy Edwards from Byron Leftwich

(9/28/03 at Houston) Justin Blackmon from Chad Henne

Reggie Williams from Quinn Gray

(11/4/07 at New Orleans) Cecil Shorts III from Blaine Gabbert

Patrick Johnson from Mark Brunell (9/15/02 at Kansas City)

Troy Edwards from Byron Leftwich

(9/28/03 at Houston) Justin Blackmon from Chad Henne

Řeggie Williams from Quinn Gray

(11/4/07 at New Orleans), Cecil Shorts III from Blaine Gabbert

(11/18/12 at Houston)

(9/23/12 at Indianapolis)

(11/1/98 at Baltimore)

(11/18/12 at Houston)

(9/23/12 at Indianapolis) Patrick Johnson from Mark Brunell (9/15/02 at Kansas City)

(10/9/11 vs. Cincinnati)

(9/20/98 vs. Baltimore)

Fred Taylor from Mark Brunell

(11/1/98 at Baltimore) Jason Hill from Blaine Gabbert

Jimmy Smith from Mark Brunell

LONGEST TOUCHDOWN RECEPTIONS

Fred Taylor from Mark Brunell

ROOKIE -- Season 2 Allen Hurns (2014)

MOST CONSECUTIVE 100-YARD

Jimmy Smith (1995-2005) Keenan McCardell (1996-2001)

Justin Blackmon (2012)

2 Jimmy Smith (1995-2005)

10 receptions, 161 yards Allen Hurns (11/2/14 at Cin.), 7 receptions, 112 yards

YARDS FROM SCRIMMAGE

(rushing and receiving)

11,271 rushing, 2,361 receiving

Jimmy Smith (1995-2005), -1 rushing, 12,287 receiving Maurice Jones-Drew (2006-13),

8,071 rushing, 2,873 receiving

Keenan McCardell (1996-2001),

0 rushing, 6,393 receiving

2,951 rushing, 853 receiving Marcedes Lewis (2006-15)

0 rushing, 3,783 receiving

Maurice Jones-Drew (2011)

1,606 rushing, 374 receiving Fred Taylor (2003),

1,572 rushing, 370 receiving

Maurice Jones-Drew (2009),

1,391 rushing, 374 receiving

1,314 rushing, 408 receiving Fred Taylor (1998),

1,223 rushing, 421 receiving

Maurice Jones-Drew (2010),

1,324 rushing, 317 receiving

234 rushing, 14 receiving

142 rushing, 95 receiving

0 rushing, 232 receiving

133 rushing, 87 receiving

Fred Taylor (1998), 1,223 rushing, 421 receiving Maurice Jones-Drew (2006),

941 rushing, 436 receiving

Justin Blackmon (2012),

23 rushing, 865 receiving James Stewart (1995),

Allen Hurns (2014),

677 receiving

525 rushing, 190 receiving

YARDS FROM SCRIMMAGE

By Rookie -- Season

Jimmy Smith (9/10/00 at Baltimore), 0 rushing, 291 receiving

Fred Taylor (11/19/00 at Pittsburgh),

Fred Taylor (9/29/02 at N.Y. Jets)

Justin Blackmon (11/18/12 at Hou.), 0 rushing, 236 receiving Keenan McCardell (10/20/96 at Stl.),

Fred Taylor (12/21/03 vs. N.O.)

J94 rushing, 31 receiving Jimmy Smith (11/21/99 vs. N.O.), 0 rushing, 220 receiving, Maurice Jones-Drew (11/21/10 vs. Cle.),

YARDS FROM SCRIMMAGE -- Season

Fred Taylor (2002),

YARDS FROM SCRIMMAGE -- Game

James Stewart (1995-99)

YARDS FROM SCRIMMAGE -- Career

13,632 Fred Taylor (1998-2008),

12,286

10,944

6,393

3,804

3.783

1,980

1.942

1.765

1.722

1.644

1.641

291

248

237

236

232

225

220

220

1.644

1.377

888

715

677

### RECEIVING

### MOST RECEIVING YARDS -- Career

- Jimmy Smith (1995-2005), 12,287 862 receptions, 67 TD Keenan McCardell (1996-2001), 499 receptions, 30 TD 6,393
- 3,783
- Agy receptions, 30 TD Marcedes Lewis (2006-15), 305 receptions, 26 TD Maurice Jones-Drew (2006-13), 335 receptions, 11 TD 2.873
- 2,500 Kyle Brady (1999-2006),
- 241 receptions, 13 TD Fred Taylor (1998-2008), 2.361 286 receptions, 8 TD
- Cecil Shorts III (2011-14) 176 receptions, 12 TD Reggie Williams (2004-08), 2.343
- 2.322
- 189 receptions, 18 TD Matt Jones (2005-08),
- 2.153 166 receptions, 15 TD

### MOST RECEIVING YARDS -- Season

- Jimmy Smith (1999), 1.636 116 receptions, 6 TD
- 1,373 Jimmy Smith (2001), 112 receptions, 8 TD
- Jimmy Smith (1997), 1,324
- 82 receptions, 4 TD
- 1,244
- Jimmy Smith (1996), 83 receptions, 7 TD Jimmy Smith (2000), 1,213
- 91 receptions, 8 TD
- MOST RECEIVING YARDS -- Game 291
- Jimmy Smith (9/10/00 at Bal.), 15 receptions, 3 TD Justin Blackmon (11/18/12 at Hou.), 7 receptions, 1 TD 236
- 232 Keenan McCardell (10/20/96 at Stl.), 16 receptions
- Jimmy Smith (11/21/99 vs. N.O.), 220 9 receptions, 1 TD 190
- Justin Blackmon (10/13/13 at DEN) 14 receptions
- 165 Jimmy Smith (1/2/00 vs. Cin.), 14 receptions Jimmy Smith (9/22/97 vs. Pit.),
- 164 10 receptions, 1 TD

### MOST RECEIVING YARDS, ROOKIE -- Season

- Justin Blackmon (2012), 865 64 receptions, 5 TD
- Allen Hurns (2014), 677
- 51 receptions, 6 TD 548 Allen Robinson (2014)
- 48 receptions, 2 TD Pete Mitchell (1995), 41 receptions, 2 TD 527
- 484 Ace Sanders (2013)
- 51 receptions, 1 TD Mike Thomas (2009), 453
- 48 receptions, 1 TD
- Maurice Jones-Drew (2006), 46 rec., 2 TD 436
- 432 Matt Jones (2005) 36 receptions, 5 TD

### MOST RECEIVING YARDS, ROOKIE -- Game

- 236 Justin Blackmon (11/18/12 at Hou.), 161
- 7 receptions, 1 TD Pete Mitchell (11/19/12 at Hou. 10 receptions, 1 TD Matt Jones (11/13/05 vs. Bal.), 5 receptions, 1 TD 117
- 5 receptions, 1 TD Allen Hurns (11/2/14 at Cin.), 112
- 110
- 7 receptions, 2 TD Allen Hurns (9/7/14 at Phi.), 4 receptions, 2 TDs
- Justin Blackmon (12/16/12 at Mia.), 93 6 receptions

### MOST RECEIVING TOUCHDOWNS -- Career

- Jimmy Smith (1995-2005), 67 862 receptions
- Keenan McCardell (1996-2001), 30 499 receptions
- 27 Marcedes Lewis (2006-14), 307 receptions
- Reggie Williams (2004-08), 18 189 receptions
- Matt Jones (2005-08), 15
- 181 receptions,
- Ernest Wilford (2004-07, 2009-10), 15 153 receptions

### **MOST RECEIVING TOUCHDOWNS -- Season**

- Reggie Williams (2007), 38 rec., Marcedes Lewis (2010), 58 rec. Jimmy Smith (1998), 78 rec., Jimmy Smith (2000), 91 rec., Jimmy Smith (2001), 112 rec. 10 10
- 8 8
- 8
- MOST RECEIVING TOUCHDOWNS -- Game 3 Jimmy Smith (9/10/00 at Bal.),
  - 15 rec. 28 times, last Allen Robinson, 2 (9/20/15 vs. Mia.), 6 rec.

### MOST RECEIVING TOUCHDOWNS BY A

- ROOKIE -- Season
  - Allen Hurns (2014), 51 receptions Matt Jones (2005), 36 receptions, Justin Blackmon (2012), 64 receptions Fred Taylor (1998), 44 receptions 6 5
  - 5
  - 3

### MOST CONSECUTIVE GAMES WITH A RECEPTION

- Jimmy Smith (10/29/95 -10/22/00) 80
- Jimmy Smith (9/9/01 1/1/06) Maurice Jones-Drew (12/10/06 12/19/10) 76
- 65 49
- Keenan McCardell(12/28/98 1/6/02) 40 Keenan McCardell (9/1/96 - 11/1/98)

### MOST CONSECUTIVE GAMES WITH A

- RECEIVING TOUCHDOWN
  - 4 4
  - 4
  - Reggie Williams (12/9/07 12/30/07) Cecil Shorts III (11/8/12 12/2/12) Marcedes Lewis (12/1/13-12/22/13) 9 times, last Cecil Shorts III (11/8/12 11/25/12) 3

### HIGHEST AVERAGE PER RECEPTION

- HIGHEST AVERAGE FER RECEITION Career (minimum 40 receptions) 14.3 Jimmy Smith (1995-2005), 862 receptions, 12,287 yards 13.9 Ernest Wilford (2004-07, 2009-10), 153 receptions, 2,120 yards
- Justin Blackmon (2012-13), 13.8
- 93 receptions, 1,280 yards, Mike Sims-Walker (2008-11),
- 13.5 123 receptions, 1,659 yards
- Allen Hurns (2014-15), 13.4
- 51 receptions, 677 yards Cecil Shorts III (2011-14), 176 receptions, 2,343 yards 13.3
- HIGHEST AVERAGE PER RECEPTION
- Season (minimum 20 receptions) Cecil Shorts III (2012), 55 receptions, 979 yards Ernest Wilford (2005), 17.8

### 16.6

- 41 receptions, 681 yards 16.6
- Reggie Williams (2007), 38 receptions, 629 yards 16.2
- Marcedes Lewis (2009), 32 receptions, 518 yards
- Jimmy Smith (1997), 16.1 82 receptions, 1,324 yards

### HIGHEST AVERAGE PER RECEPTION

- Game (minimum 4 receptions) 33.7 Justin Blackmon (11/18/12 at Hou.),
- 7 receptions, 236 yards Ernest Wilford (12/24/05 at Hou.), 4 receptions, 118 yards 29.5
- Andre Rison (9/22/96 at N.E.), 28.8
  - 4 receptions, 115 yards Jimmy Smith (11/9/97 vs. K.C.),
- 28.0
- 4 receptions, 112 yards Justin Blackmon (10/06/13 at StL) 5 receptions, 136 yards 27.2
- Jimmy Smith (10/13/96 vs. N.Y. Jets), 27.0
- 5 receptions, 135 yards Cecil Shorts III (11/25/12 vs. Ten.), 26.3 4 receptions, 105 yards

### HIGHEST AVERAGE PER RECEPTION,

ROOKIE -- Season (minimum 20 receptions) 13.5 Justin Blackmon (2012), 64 receptions, 865 yards Allen Hurns (2014), 51 receptions, 677 yards

Pete Mitchell (1995),

41 receptions, 527 yards Matt Jones (2005),

36 receptions, 432 yards

Allen Robinson (2014)

48 receptions, 548 yards

13.3

12.9

12.0

11.4



### **ALL-PURPOSE YARDS**

### (rushing, receiving and returns)

### ALL PURPOSE YARDS -- Career

- 13,632 Fred Taylor (1998-2008), 11,271 rush, 2,361 receiving, 0 ret. 13.131 Maurice Jones-Drew (2006-13), 8.071 rush, 2.873 receiving, 2.187 ret. Jimmy Smith (1995-2005), 12.875
- -1 rush, 12,287 receiving, 589 ret. Keenan McCardell (1996-2001), 6,495 0 rush, 6,393 receiving, 102 ret.
- 3,804 James Stewart (1995-99), 2,951 rush, 853 receiving, 0 ret.

### ALL PURPOSE YARDS -- Season

- Maurice Jones-Drew (2006), 2,250 941 rushing, 436 receiving, 873 ret. 2.014
- Maurice Jones-Drew (2007), 768 rushing, 407 receiving, 839 ret. Maurice Jones-Drew (2011) 1.980
- 1,606 rush, 374 receiving, 0 ret. Fred Taylor (2003), 1.942
- 1,572 rushing, 370 receiving, 0 ret. 1.886 Maurice Jones-Drew (2009),
- 1,391 rush, 374 receiving, 121 ret. Maurice Jones-Drew (2008), 1.739 824 rush, 565 receiving, 350 ret.
- ALL PURPOSE YARDS -- Game 303 Maurice Jones-Drew (12/10/06 vs. Ind.),
- 166 rush, 15 receiving, 122 ret. 291 Jimmy Smith (9/10/00 at BAL),
- 0 rush, 291 receiving, 0 ret. Maurice Jones-Drew (10/14/07 vs. Hou.), 260 125 rush, 59 receiving, 76 ret.
- 248 Fred Taylor (11/19/00 at PIT), 234 rush, 14 receiving, 0 ret.
- Maurice Jones-Drew (9/24/06 at Ind.), 244 103 rush, 32 receiving, 109 ret.

### ALL PURPOSE YARDS -- By Rookie, Season 2,250 Maurice Jones-Drew (2006),

- 941 rush, 436 receiving, 873 ret. 1.644 Fred Taylor (1998), 1,223 rush, 421 receiving, 0 ret.
- Deji Karim (2010), 1.418
- 160 rush, 10 receiving, 1,248 ret. Mike Thomas (2009), 1.301
- 86 rush, 453 receiving, 762 ret. 993 Derrick Wimbush (2005) 12 rush, 26 receiving, 955 ret.
- Alvin Pearman (2005) 986 149 rush, 240 receiving, 597 ret.

### PUNTING

### MOST PUNTS -- Career

- 456 Bryan Barker (1995-2000), 43.5 avg. Chris Hanson (2001-06), 42.9 avg. Bryan Anger (2012-15), 46.9 avg. 424 292
- Adam Podlesh (2007-10), 42.6 avg. 229

### MOST PUNTS -- Season 95

- Bryan Anger (2013), 45.7 average 94
- 91
- 85
- Bryan Anger (2014), 47.5 average Bryan Anger (2012), 47.5 average Bryan Barker (1998), 45.0 average Chris Hanson (2004), 42.8 average Bryan Barker (1995), 43.8 average, Chris Hanson (2001), 43.6 average, 84 82
- 82

### MOST PUNTS -- Game

- Bryan Anger (09/08/13 vs. KC), 11 556 yards 10 Adam Podlesh (11/16/08 vs. Ten.).
- 409 vards Bryan Barker (10/29/95 at Pit.), 9
  - 369 yards, Bryan Barker (11/14/99 vs. Bal.), 9
  - 383 yards, Bryan Barker (9/25/00 at Ind.), 9
  - 389 yards, 9 Chris Hanson (9/19/04 vs. Den.),
  - 397 yards,
  - 9 Chris Hanson (10/16/05 at Pit.), 422 vards.
  - Nick Harris (11/27/11 vs. Hou.), 9 380 yards,
- 9 Nick Harris (12/24/11 at Ten.), 406 vards.
- 9 Bryan Anger (9/16/12 vs. Hou.), 462 vards. 9
- Bryan Anger (10/21/12 at Oak.), 379 yards

### HIGHEST GROSS PUNTING AVERAGE Career (minimum 50 punts)

- Bryan Anger (2012-15), 292 punts Bryan Barker (1995-2000), 456 punts Chris Hanson (2001-06), 424 punts 46.9
- 43.5
- 42.9 42.7
- Nick Harris (2011), 72 punts Adam Podlesh (2007-10), 229 punts 42.6

### HIGHEST GROSS PUNTING AVERAGE

- Season (minimum 40 punts) **47.8 Bryan Anger (2012), 91 punts **47.8 *NFL Rookie Record
- Bryan Anger (2014), 94 punts Bryan Anger (2013), 95 punts 47.5
- 45.7
- 45.0 44.9
- Bryan Barker (1998), 85 punts Bryan Barker (1997), 66 punts Chris Hanson (2002), 81 punts 44.2
- Bryan Barker (1995), 82 punts, 43.8

### HIGHEST GROSS PUNTING AVERAGE

- Game (minimum 4 punts) Bryan Anger (12/23/12 vs. N.E.), 56.3
- 4 punts Bryan Barker (10/19/97 at Dal.), 53.8
- 5 punts 53.5 Bryan Anger (9/9/12 at Min.),
- 4 punts, 53.5 Bryan Anger (9/23/12 at Ind.),
- 6 punts
- Bryan Anger (12/14/14 at Bal.), 53.4 punts
- Chris Hanson (9/29/02 vs. N.Y. Jets), 53.2 5 punts
- 52.4 Bryan Anger (11/30/14 vs. N.Y. Giants), 7 punts

### HIGHEST NET PUNTING AVERAGE

- Career (minimum 50 punts) 40.6 Bryan Anger (2012-15), 292 punts 37.9 Nick Harris (2011), 72 punts 37.8 Adam Podlesh (2007-10), 229 punts 37.2 Bryan Barker (1995-2000), 456 punts
- 35.9 Chris Hanson (2001-06), 424 punts

### HIGHEST NET PUNTING AVERAGE

- Season (minimum 40 punts) **40.8
- Bryan Anger (2012), 9 **NFL Rookie Record 91 punts
  - 40.5
  - Bryan Anger (2013), 95 punts Bryan Anger (2014), 94 punts 39.6
- Adam Podlesh (2010), 57 punts Bryan Barker (1997), 66 punts Bryan Barker (1995), 82 punts 39.2 38.8
- *38.6
- *NFL Leader
- 38.5 Bryan Barker (1998), 85 punts

### HIGHEST NET PUNTING AVERAGE

### Game (minimum 4 punts)

50.5 Bryan Anger (11/4/12 vs. Det.), 4 punts

PUNT RETURNS

Reggie Barlow (1996-2000),

Mike Thomas (2009-12),

Ace Sanders (2013-14),

David Allen (2003-04),

Alvin Pearman (2005-06, 2008),

Alvin Pearman (2005), 410 yards

Reggie Barlow (1998), 555 yards

Reggie Barlow (1999), 414 yards,

Damon Gibson (2001), 333 yards

Reggie Barlow (1997), 412 yards

Alvin Pearman (11/13/05 vs. Bal.),

Alvin Pearman (12/18/05 vs. S.F.),

Ace Sanders (11/17/13 vs. Ari.),

Reggie Barlow (9/20/98 vs. Bal.),

Reggie Barlow (11/14/99 vs. Bal.),

Reggie Barlow (12/3/00 vs. Cle.),

R. Jay Soward (10/8/00 vs. Bal.),

David Allen (12/7/03 vs. Hou.),

Reggie Barlow (1996-2000),

Mike Thomas (2009-12),

David Allen (2003-04),

Ace Sanders (2013-14),

**MOST PUNT RETURN YARDS -- Season** 

MOST PUNT RETURN YARDS -- Game

Alvin Pearman (2005-06, 2008),

Reggie Barlow (1998), 43 returns Reggie Barlow (1999), 38 returns

Reggie Barlow (1997), 36 returns

Alvin Pearman (2005), 49 returns

Reggie Barlow (9/13/98 vs. K.C.),

Mike Thomas (12/18/10 at Ind.),

Desmond Howard (9/24/95 vs. G.B.),

Reggie Barlow (9/20/98 vs. Bal.),

Reggie Barlow (11/21/99 vs. N.O.),

**MOST PUNT RETURN TOUCHDOWNS -- Career** 

Reggie Barlow (1996-2000) Bobby Shaw (2002),

Mike Thomas (2009-12)

Mike Thomas (2010)

MOST PUNT RETURN TOUCHDOWNS -- Season

MOST PUNT RETURN TOUCHDOWNS -- Game

Reggie Barlow (9/13/98 vs. K.C.),

Reggie Barlow (11/21/99 vs. N.O.),

Bobby Shaw (10/6/02 vs. Phi.),

Mike Thomas (12/18/10 at Ind.),

Reggie Barlow (1998, 1999), Bobby Shaw (2002)

Mike Thomas (2010), 34 returns

**MOST PUNT RETURNS -- Career** 

1,581 yards

693 yards

620 vards

367 yards

468 yards

MOST PUNT RETURNS -- Season

**MOST PUNT RETURNS -- Game** 

59 yards,

45 yards

48 vards

81 yards,

73 yards,

64 yards,

38 yards,

55 yards

146 returns

81 returns

75 returns

42 returns

57 returns

**MOST PUNT RETURN YARDS -- Career** 

146

81

75

57

42

49

43

38

38

36

7

7

6

6

6

6

6

6

1.581

693

620

468

367

555

414

412

410

358

134

99

82

81

80

2

1

1

1

1

1

1

1

1

1

85 vds.

74 vds.

69 yds,

3 ret.

4 ret.

4 ret.

6 ret.

2 ret.

- Adam Podlesh (12/23/07 vs. 0ak.), 49.8 4 punts 48.2 Chris Hanson (11/10/02 vs. Was.).
- 5 punts
- 47.4 Bryan Anger (12/16/12 at Mia.), 5 punts

### LONGEST PUNTS

- 83 Brvan Barker (10/11/99 at N.Y. Jets), net 72
- 76 Adam Podlesh (10/28/07 at T.B.), net 76 74 Chris Hanson (11/20/05 at Ten.),
- net 74 Bryan Anger (11/4/12 vs. Det.), 73
- net 73 69
- Bryan Anger (12/14/14 at Bal.), net 47 69 Chris Hanson (9/12/04 at Buf.),
- touchback Bryan Anger (11/39/14 vs. NYG), 66
- net 43 Bryan Anger (9/23/12 at Ind.), 66
- touchback 65 Bryan Barker (10/18/98 at Buf.),
- touchback, 65 Bryan Barker (10/1/00 vs. Pit.),

Matt Turk (9/11/11 vs. Ten.),

Bryan Anger (10/7/12 vs. Chi.),

Bryan Anger (11/25/12 vs. Ten.),

Bryan Anger (12/23/12 vs. N.E.),

MOST PUNTS INSIDE THE 20 -- Career

Brvan Barker (1995-2000)

Chris Hanson (2001-06)

Bryan Anger (2011-15)

MOST PUNTS INSIDE THE 20 -- Season

Chris Hanson (2005)

Brvan Barker (1999)

Bryan Anger (2012)

Bryan Anger (2013)

Bryan Barker (2000)

Chris Hanson (2004)

Brvan Barker (1998)

MOST PUNTS INSIDE THE 20 -- Game

**FEWEST TOUCHBACKS -- Career** 

FEWEST TOUCHBACKS -- Season

91 punts

(minimum 50 punts)

Bryan Barker (11/14/99 vs. Bal.)

Bryan Anger (11/17/13 vs. Ari.)

Bryan Barker (10/3/99 vs. Pit.)

Bryan Barker (11/9/97 vs. K.C.)

Nick Harris (2011), 72 punts,

Adam Podlesh (2007-10), 229 punts

Bryan Barker (1995-2000), 456 punts

Chris Hanson (2001-06), 424 punts

Bryan Anger (2012-15), 292 punts

Adam Podlesh (2007), 54 punts

Steve Weatherford (2008), 21 punts

6 times, last Bryan Anger (2012),

MOST CONSECUTIVE PUNTS WITHOUT A BLOCK Bryan Barker (1995-2000)

Adam Podlesh (2007-10)

Chris Hanson (2001-03)

Adam Podlesh (2007-10)

net 52.

net 61,

net 53.

net 49

(minimum 50 punts)

touchback,

65

65

65

65

151

136

90

75

33

32

31

31

29

28

28

8

6

6

5

5

19

23

43

50

2

3

5

456

229

168



### INDIVIDUAL RECORDS / REGULAR SEASON

### **PUNT RETURNS**

### LONGEST PUNT RETURNS

- 85t Reggie Barlow (9/13/98 vs. K.C.)
- 78t Mike Thomas (12/18/10 at Ind.)
- Reggie Barlow (11/21/99 vs. N.O.) Bobby Shaw (10/6/02 vs. Phi.) 74t 69t
- Chris Hudson (10/6/96 at N.O.) 60
- Scott Starks (12/23/07 vs. 0ak.) 56

### HIGHEST AVERAGE PER PUNT RETURN

- Career (minimum 20 returns) Bobby Shaw (2002), 25 for 310 yds 12.4
- Brian Witherspoon (2008-09), 11.3
- 24 for 270 yards 11.1 David Allen (2003-04),
- 42 for 468 yd Chris Hudson (1995-98), 10.9
- 32 for 348 yards Reggie Barlow (1996-2000), 10.8
- 146 for 1,581 yards Desmond Howard (1995), 10.3
- 24 for 246 yards

### HIGHEST AVERAGE PER PUNT RETURN

- Season (minimum 15 returns) Reggie Barlow (1998), 12.9
- 43 for 555 yd Bobby Shaw (2002), 12.4 25 for 310 yds
- David Allen (2003), 12.0 27 for 324 yards
- Reggie Barlow (1997), 11.4 36 for 412 yd
- 11.3 Brian Witherspoon (2008), 17 for 192 yards

### HIGHEST AVERAGE PER PUNT RETURN

- Game (minimum 3 returns) Reggie Barlow (9/13/98 vs. K.C.), 44.7
- 3 for 134 yards, 1 TD 26.3 Reggie Barlow (11/23/97 at Cin.),
- 3 for 79 yards Reggie Barlow (11/2/97 at Ten.), 25.3 3 for 76 yards

### MOST FAIR CATCHES -- Career

- Reggie Barlow (1996-2000) Alvin Pearman (2005-06, 2008) 61
- 31
- Ace Sanders (2013-14) 24 Damon Gibson (2001-02) 22
- Dennis Northcutt (2007-08) 20
- Bobby Shaw (2002), 17
- 17 David Allen (2003-04)
- 17 Mike Thomas (2009-12)

### **MOST FAIR CATCHES -- Season**

- Damon Gibson (2001) 22
- 17 Reggie Barlow (1999)
- Bobby Shaw (2002) 17
- Reggie Barlow (1997) 16 Alvin Pearman (2006) 16
- Ace Sanders (2013) 16

### MOST FAIR CATCHES -- Game

- 4
- 4
- Acc Sanders (11/24/13 at Hou.) Will Blackmon (9/8/13 vs. KC) Reggie Barlow (9/7/97 vs. N.Y. Giants) Damon Gibson (12/9/01 at Cle.) Alvin Pearman (11/12/06 vs. Hou.) 4 4
- 4
- 4 Dennis Northcutt (9/16/07 vs. Atl.)
- Brian Witherspoon (11/16/08 vs. Ten.) 4

### **KICKOFF RETURNS**

- MOST KICKOFF RETURNS -- Career
  - Maurice Jones-Drew (2006-12), 2,054 yds 79 77
  - Deji Karim (2010-11), 1,900 yards 76
  - B.Witherspoon (2008-09), 1,818 yds R. Barlow (1996-2000), 1,634 yds 70
  - J. Todman (2013-14), 1,684 yds 64

### **MOST KICKOFF RETURNS -- Season**

- Brian Witherspoon (2008), 1,250 yds Deji Karim (2010), 1,248 yards David Allen (2003), 831 yards 52 50
- 41
- Derrick Wimbush (2005), 955 yards 39
- Jordan Todman (2014), 972 yards 36
- 33 Shyrone Stith (2000), 785 yards 32 Willie Jackson (1997), 653 yards

### MOST KICKOFF RETURNS -- Game J. Lewis (10/10/04 at S.D.),

- 122 yards 7 C. Marsh (11/12/95 vs. Sea.),
- 169 yards Deji Karim (10/18/10 vs. Ten.), 7
- 168 vards 10 times, last by Jordan Todman 6
- (11/2/14 at Cin.), 115 yards

### **MOST KICKOFF RETURN YARDS -- Career**

- Maurice Jones-Drew (2006-12), 79 ret. Deji Karim (2010-11), 77 ret. 2.054 1,900
- 1,818 B. Witherspoon (2008-09), 76 ret.
- J. Todman (2013-14), 64 ret. 1,684
- R. Barlow (1996-2000), 70 ret. 1,634

### **MOST KICKOFF RETURN YARDS -- Season**

- Brian Witherspoon (2008), 52 ret. 1.250 Deji Karim (2010), 50 ret. 1,248
- Jordan Todman (2014), 38 ret. 972
- 955 Derrick Wimbush (2005), 39 ret.
- 860 Maurice Jones-Drew (2006), 31 ret. David Allen (2003), 41 ret. 831
- Maurice Jones-Drew (2007), 31 ret. 811

### **MOST KICKOFF RETURN YARDS -- Game**

- Reggie Barlow (10/25/98 at Den.), 206 6 ret.
- 174 Jordan Todman (9/28/14 at S.D.) 6 ret.
- Jordan Todman (11/2/14 at Cin.). 173 6 ret
- Curtis Marsh (11/12/95 vs. Sea.), 169 ret
- 168 Deji Karim (10/18/10 vs. Ten.), 7 ret.
- Reggie Barlow (12/7/97 vs. N.E.), 157 5 ret.
- Rashad Jennings (11/18/12 at Hou.), 149 6 ret.
- 147 Alvis Whitted (12/26/99 at Ten.), 4 ret
- David Allen (12/14/03 at N.E.), 147 6 ret.
- 146 Mike Thomas (11/1/09 at Ten.), 5 ret.

### MOST KICKOFF RETURN TOUCHDOWNS -- Career

- Maurice Jones-Drew (2006-11) 2 Jimmy Smith (1995-2005) 1
- Reggie Barlow (1996-2000) 1
- Alvis Whitted (1998-2001) 1
- Elvis Joseph (2001-02) 1 1
- Derrick Wimbush (2005-06)

### MOST KICKOFF RETURN TOUCHDOWNS -- Season by 6 players, last Maurice Jones-Drew 1

(2006, 2007)

### MOST KICKOFF RETURN TOUCHDOWNS -- Game

1 Jimmy Smith (12/3/95 at Den.), 89 yards Reggie Barlow (12/7/97 vs. N.E.), 1

**INTERCEPTIONS** 

Rashean Mathis (2003-12)

Aaron Beasley (1996-2001)

Derek Cox (2009-12)

Chris Hudson (1995-98)

Mike Peterson (2003-08)

Paul Posluszny (2011-15) Jason Craft (1999-2003) Deon Grant (2004-2006)

Marlon McCree (2001-2003)

Reggie Nelson (2007-2009)

Rashean Mathis (2006)

Aaron Beasley (1999),

Marlon McCree (2002)

Donovin Darius (1999),

Reggie Nelson (2007)

**MOST INTERCEPTIONS -- Game** 

Rashean Mathis (2004, 2005),

Deon Figures (8/31/97 at Bal.), Aaron Beasley (9/12/99 vs. S.F.), Rayna Stewart (9/10/00 at Bal.),

Marlon McCree (9/15/02 at K.C.),

Donovin Darius (1/2/05 at 0ak.), Rashean Mathis (12/19/04 at G.B., 10/30/05 at St. Louis; 9/18/06

Terry Cousin (11/13/05 vs. Bal.),

vs. Pit.; 11/5/06 vs. Ten.),

Derek Cox (10/31/10 at Dal.)

MOST CONSECUTIVE GAMES WITH AN

(10/14/07 - 11/11/07) James Williams

(11/26/95 - 12/3/95),

(11/2/97 - 11/9/97),

(9/20/98 - 9/27/98),

(10/31/99 - 1/7/99), (11/21/04 - 11/28/04),

(11/10/02 - 1/17/02), (12/1/02 - 12/8/02),

(11/23/03 - 11/30/03),

(11/23/03 - 11/30/03) Rashean Mathis (10/16/05 - 0/30/05), (9/10/06 - 9/18/06), (12/31/06 - 9/9/07),

(12/3/06 - 12/10/06),

Morgan Trent (12/24/11 - 1/1/12),

(10/7/12 - 10/21/12)

(12/5/13 - 12/15/13)

Reggie Nelson (2007)

Dwayne Gratz (2013)

Kevin Hardy (1996) Fernando Bryant (1999)

Rashean Mathis (2003)

MOST INTERCEPTION RETURN YARDS -- Career

Rashean Mathis (2003-12), 30 int.

Aaron Beasley (1996-2001), 15 int.

Donovin Darius (1998-2006), 15 int. Marlon McCree (2001-02), 7 int.

Paul Posluszny (2011-13), 8 int. Mike Peterson (2003-08), 8 int.

MOST INTERCEPTION RETURN YARDS -- Season

Aaron Beasley (1999), 6 int. Rashean Mathis (2008), 4 int. Rashean Mathis (2006), 8 int.

Marlon McCree (2002), 6 int.

Donovin Darius (2004), 5 int.

Rashean Mathis (2005), 5 int.

Reggie Nelson (2007), 5 int. Paul Posluszny (2013), 2 int.

Derek Cox (2009)

Brian Williams

Chris Hudson

Chris Hudson

Donovin Darius

Marlon McCree

Mike Peterson

G. Sensabaugh

Derek Ćox

Geno Hayes

MOST INTERCEPTIONS, ROOKIE

Deon Figures (1997),

**MOST INTERCEPTIONS -- Season** 

Donovin Darius (1998-2006)

**MOST INTERCEPTIONS -- Career** 

30

15

14

12

8

8

8

7

8

6

6

5

5

5

5

2

2

2

2

2

2

3

2

2

2

2

2

2

2

2

2

2

2

5

4

2

2

2

2

512

279

189 139

110 89

200

151 146

129

80 79

76

69

INTERCEPTION

- 92 yards Alvis Whitted (12/26/99 at Ten.), 1
- 98 yards

Maurice Jones-Drew (12/10/06 vs. Ind.),

Maurice Jones-Drew (11/4/07 at N.O.),

Maurice Jones-Drew (11/4/07 at N.O.)

Alvis Whitted (12/26/99 at Ten.)

Maurice Jones-Drew (12/10/06 vs. Ind.)

Reggie Barlow (12/7/97 vs. N.E.)

HIGHEST AVERAGE PER KICKOFF RETURN

Jordan Todman (2012-14)

Maurice Jones-Drew (2006-12), 79 for 2,054 yards Mike Thomas (2009-11),

Derrick Wimbush (2005-06),

Brian Witherspoon (2008-09), 76 for 1,818 yards

Elvis Joseph (11/18/01 at Pit.)

Elvis Joseph (11/18/01 at Pit.), 1 95 yards Derrick Wimbush (11/27/05 at Ari.),

1

1

100t

98t

95t

93t

92t

26.3

26.0

24.8

24.7

24.2

23.9

23.8

27.7

27.4

26.2

25.6

25.0

24.9

24.8

24.5

24.1

46.0

41.3

39.7

38.3

36.8

91 vards

93 vards

100 yards

LONGEST KICKOFF RETURNS

Career (minimum 20 returns)

64 for 1,684 yards

26 for 644 yards Deji Karim (2010-11),

77 for 1,900 yards

47 for 1,136 yards

Shyrone Stith (2000),

HIGHEST AVERAGE PER KICKOFF RETURN

Jordan Todman (2013),

Jordan Todman (2014),

Maurice Jones-Drew (2006),

Maurice Jones-Drew (2007),

33 for 785 yards

Season (minimum 20 returns)

31 for 860 yards

26 for 712 yards

31 for 811 yards

38 for 972 yards

Deji Karim (2010),

50 for 1,248 yards

30 for 747 yards

26 for 644 yards

39 for 955 yards

Deji Karim (2011),

27 for 652 yards

Game (minimum 3 returns)

3 for 142 yards

3 for 138 yards

3 for 124 yards

3 for 119 yards

3 for 115 yards

4 for 147 yards

Reggie Barlow (1998),

Mike Thomas (2009),

Derrick Wimbush (2005),

HIGHEST AVERAGE PER KICKOFF RETURN

Maurice Jones-Drew (11/4/07 at N.O.),

Derrick Wimbush (11/27/05 at Ari.),

Brian Witherspoon (9/7/08 at Ten.),

Randy Jordan (10/13/96 vs. N.Y. Jets),

T. Underwood (9/12/10 vs. Den.),

Alvis Whitted (12/26/99 at Ten.),



### INDIVIDUAL RECORDS / REGULAR SEASON

**FUMBLES** 

Mark Brunell (1995-2003)

David Garrard (2002-10) Byron Leftwich (2003-06), Fred Taylor (1998-2008)

Blaine Gabbert (2011-13)

David Garrard (2009)

Mark Brunell (1996)

Blaine Gabbert (2011)

Byron Leftwich (2003)

David Garrard (2010)

Maurice Jones-Drew (2006-13)

Mark Brunell (11/17/96 at Pit.), Mark Brunell (12/13/99 vs. DEN), Mark Brunell (10/8/00 vs. BAL),

Jonathan Quinn (11/18/01 at Pit.),

Byron Leftwich (11/2/03 at Bal.), Byron Leftwich (9/18/05 at Ind.), Kyle Brady (12/11/05 vs. Ind.), David Garrard (9/20/09 vs. ARI),

Blaine Gabbert (9/25/11 at CAR)

David Garrard (2002-10) Mark Brunell (1995-2003)

Fred Taylor (1998-2008)

Byron Leftwich (2003-06)

Blaine Gabbert (2011-13)

David Garrard (2009)

Byron Leftwich (2003)

Blaine Gabbert (2011)

David Garrard (2010)

Maurice Jones-Drew (2006-13)

9 players, last Blaine Gabbert (2012)

7 times, last B. Gabbert (10/9/11 vs. Cin.)

3 Jonathan Quinn (11/18/01 at Pit.)

Tony Brackens (1996-2003) Joel Smeenge (1995-2000),

Daryl Smith (2004-12)

Kevin Hardy (1996-2001)

Akin Ayodele (2002-05)

**MOST FORCED FUMBLES -- Season** 

MOST FORCED FUMBLES -- Game

Tony Brackens (1999)

Tony Brackens (1997)

Tony Brackens (1996, 2001)

3 Tony Brackens (10/3/99 vs. Pit.)

MOST OPPONENT FUMBLE RECOVERIES -- Career

Tony Brackens (1996-2003) Bryan Schwartz (1995-99),

Travis Davis (1995-98),

Kevin Hardy (1996-2001),

Fernando Bryant (1999-2003),

Donovin Daruis (1998-2006)

**MOST OPPONENT FUMBLE RECOVERIES -- Season** 

MOST OPPONENT FUMBLE RECOVERIES -- Game

Telvin Smith (11/23/14 at Ind.), Darren Carrington (10/1/95 at Hou.),

Tony Brackens (9/29/96 vs. Car.)

Aaron Beasley (11/8/98 vs. Cin.)

Donovin Darius (11/1/98 at Bal.)Daryl Smith (10/14/07 vs. Hou.)Ainsley Battles (12/3/01 vs. G.B.)

Aaron Beasley (9/30/01 vs. Cle.)

4 Bryan Schwartz (1998),

LONGEST FUMBLE RECOVERY RETURNS

Donovin Darius (2004)

9 times, last J. Mincey (9/30/12 vs. Chi.)

Aaron Beasley (1996-2001)

Donovin Darius (1998-2006), Marcus Stroud (2001-07),

MOST FUMBLES -- Career

**MOST FUMBLES** -- Season

MOST FUMBLES -- Game

MOST FUMBLES LOST -- Career

MOST FUMBLES LOST -- Season

MOST FUMBLES LOST -- Game

**MOST FORCED FUMBLES -- Career** 

51

44

25

25

22

21

14

14

13

11

11

3

3

3

3

3

3

3

3

21

18

12

10

10

8

8

6

5

4

3

2

28

9

g

8

8

7 7

8

6

5

2

13

6

6

6

6

6

4

2

2

2

90t

83t

77†

60t

40t

**TAKEAWAYS / BLOCKS** 

(interceptions and fumble recoveries)

Rashean Mathis (2003-12), 30 interceptions, 5 fumbles

Donovin Darius (1998-2006),

14 interceptions, 6 fumbles

Aaron Beasley (1996-2001),

15 interceptions, 3 fumbles Tony Brackens (1996-2003),

5 interceptions, 13 fumbles

Donovin Darius (2004), 5 interceptions, 4 fumbles

Rashean Mathis (2006),

Aaron Beasley (1999),

Marlon McCree (2002),

Fernando Bryant (1999),

Tony Brackens (1996), 1 interception, 3 fumbles

Dave Thomas (1995-99),

Donovin Darius (1998-2006)

10 times, last by J.T. Thomas (2013)

Mike Dumas (12/3/95 at Denver),

Dave Thomas (10/12/97 vs. Phi.), Alvis Whitted (11/1/98 at Bal.), Dave Thomas (11/14/99 vs. Bal.),

Donovin Darius (10/1/00 vs. Pit.), Donovin Darius (9/10/01 vs. Pit.),

Eric Westmoreland (10/27/02 vs. Hou.), Derrick Wimbush (10/9/05 vs. Cin.), Gerald Sensabaugh (10/8/06 vs. N.Y. Jets),

Jorge Cordova (12/10/06 vs. Ind.),

Rashad Jennings (9/19/10 at S.D.),

Kassim Osgood (12/15/11 at Atl.),

Mike Harris (12/30/12 at Ten.)

1 Jimmy Smith (12/3/95 at Denver),

recovered in end zone for a TD Alvis Whitted (11/1/98 at BAL),

returned 46 yards for a TD Mike Harris (12/30/12 at TEN), returned 19 yards for a TD

Zach Potter (12/15/11 at Atlanta),

returned 24 yards for a TD

MOST BLOCKED FIELD GOALS -- Career

Clyde Simmons (1996-97),

Marcus Stroud (2001-07) John Henderson (2002-09), Rashean Mathis (2003-10)

MOST BLOCKED FIELD GOALS -- Game 1 Clyde Simmons (12/1/96 vs. Cin.), 1 Clyde Simmons (9/22/97 vs. Pit.),

BLOCKED FIELD GOAL RETURNS

**BLOCKED EXTRA POINTS -- Career** 

Marcus Stroud (12/3/01 vs. G.B.),

John Henderson (12/8/02 vs. Cle.),

Rashean Mathis (10/2/05 vs. Den.)

Mickey Washington(12/1/96 vs. Cin.),

Chris Hudson (9/22/97 vs. Pit.),

Clyde Simmons (9/22/96 at N.E.),

Tony Brackens (10/5/97 vs. Cin.)

65 yards for a touchdown,

58 yards for a touchdown

Marcus Stroud (9/8/02 vs. Ind.),

J.T. Thomas (9/8/13 vs. KC),

Darren Carrington (10/1/95 at Hou.), 1 interception, 2 fumbles

2 interceptions, 3 fumbles Reggie Nelson (2007), 5 interceptions

Derek Cox (2009), 4 interceptions,

MOST TAKEAWAYS -- Career

MOST TAKEAWAYS -- Season

8 interceptions

6 interceptions

6 interceptions

MOST TAKEAWAYS -- Game

MOST TAKEAWAYS, ROOKIE

1 fumble

**MOST BLOCKED PUNTS -- Career** 

**MOST BLOCKED PUNTS -- Game** 

35

20

18

18

9

8

6

6

3

5

5

4

2

2

1

1

1

1

1

1

1

1

1

1

1

1

2

2

1

1

1

1

1

1

1

1

**BLOCKED PUNT RETURNS** 

### **INTERCEPTIONS**

- MOST INTERCEPTION RETURN YARDS -- Game
  - A.Beasley (9/12/99 vs. S.F.), 2 int. 93 72
  - 61
  - R. Mathis (10/5/08 vs. 51.), 2 int. R. Mathis (10/5/08 vs. Pit.), 1 int. R. Mathis (9/21/08 at Ind.), 1 int. P. Posluszny (10/13/13 at Den.), 1 int. R. Mathis (11/5/06 vs. Ten.), 1 int. 59 55
  - 55
  - D. Gratz (12/28/14 at Hou.), 1 int. 55

### LONGEST INTERCEPTION RETURNS

- Aaron Beasley (9/12/99 vs. S.F.) Rashean Mathis (10/5/08 vs. Pit.) 93t
- 72t Rashean Mathis (9/21/08 at Ind.) 61t
- Paul Posluszny (10/13/13 at Den.) 59t
- 55 Rashean Mathis (11/5/06 vs. Ten.),
- Scott Starks (11/5/06 vs. Ten.), 55t
- Dwayne Gratz (12/28/14 at Hou.) 55t

### MOST INTS RETURNED FOR A TD -- Career

- Rashean Mathis (2003-12) 3
- 2 Aaron Beasley (1996-2001)
- Mickey Washington (1995-96), Tony Brackens (1996-2003), Mike Peterson (2003-08),
- Scott Starks (2005-09),
- Aaron Glenn (2007),
- Clint Ingram (2006-09),
- Paul Posluszny (2011-14), 1
- 1 Dwayne Gratz (2013-14)

### MOST INTS RETURNED FOR A TD -- Season

- Aaron Beasley (1999) 2
- 2 Rashean Mathis (2008) 1 by 9 players, last Gratz (2014)

- MOST INTs RETURNED FOR A TD -- Game M. Washington (10/22/95 at Cle.), 1 48 yards,
  - Aaron Beasley (9/12/99 vs. S.F.), 1 93 vards,
  - Aaron Beasley (9/26/99 vs. Ten.), 1 35 vards. Tony Brackens (11/28/99 at Bal.), 1
  - 16 yards, Rashean Mathis (10/16/05 at Pit.), 1
  - 41 yards, Mike Peterson (11/13/05 vs. Bal.), 1
  - 26 yards, Scott Starks (11/5/06 vs. Ten.), 1
  - 55 yards, Aaron Glenn (10/28/07 at T.B.), 1
  - 28 yards, 1 Clint Ingram (12/9/07 vs. Car.),
  - 39 yards, Rashean Mathis (9/21/08 at Ind.), 1
  - 61 yards, Rashean Mathis (10/5/08 vs. Pit.), 1
  - 72 yards 1 Paul Posluszny (10/13/13 at Den.), 59 yards
  - Dwayne Gratz (12/28/14 at Hou.), 1 55 yards

- SACKS / TACKLES
- MOST SACKS -- Career Tony Brackens (1996-2003) 55.0
- Joel Smeenge (1995-2000) 34.0
- John Henderson (2002-09) 29.0
- Kevin Hardy (1996-2001) 28.5 28.5
- Paul Spicer (2001-08) 22.5 Gary Walker (1999-2001)
- 22.0 Marcus Stroud (2001-07)

### MOST SACKS -- Season

- 12.0 Tony Brackens (1999) 11.0
- Tony Brackens (2001) 10.5
- Kevin Hardy (1999) Gary Walker (1999) 10.0
- Bobby McCray (2006) 10.0

### MOST SACKS -- Game

- 3.0
- Chris Clemons (11/23/14 at Ind.) Kelvin Pritchett (10/5/97 vs. Cin.) John Henderson (10/6/02 vs. Phi.) 3.0 3.0
- 3.0 Paul Spicer (9/25/05 at N.Y. Jets)

### MOST CONSECUTIVE GAMES WITH A SACK Tony Brackens 8

- (11/11/01 12/30/01)
- Tony Brackens 4
- (9/22/97-10/12/97), 4
- Kevin Hardy (10/11/99 11/7/99),
- Tony Brackens 4
- (11/28/99 2/19/99),
- 7 Gary Walker
- (10/18/01 11/11/01)

### MOST SACKS BY A ROOKIE

- Tony Brackens (1996) 7.0 6.5 John Henderson (2002)
- 5.5 Kevin Hardy (1996)

### **MOST TACKLES -- Career**

- Daryl Smith (2004-12) 1.089 858
- Donovin Darius (1908-2006) Mike Peterson (2003-08) Kevin Hardy (1996-2001) Paul Posluszny (2011-15) John Henderson (2002-09) 837
- 789
- 669
- 563
- 554 Rashean Mathis (2003-12)
- Akin Ayodele (2002-05) Bryan Schwartz (1995-99) 489 487

### **MOST TACKLES** -- Season

- Paul Posluszny (2012) 231
- Hardy Nickerson (2001) Russell Allen (2012) 230
- 201
- Paul Posluszny (2011) 192
- 190 Mike Peterson (2005) 188 Wali Rainer (2002)
- 186 Kevin Hardy (1998)
- Mike Peterson (2004) 178

### **MOST TACKLES -- Game**

- 23 Hardy Nickerson (11/25/01 vs. Bal.)
- T.J. Ślaughter (11/25/01 vs. Bal.), Wali Rainer (10/13/02 at Ten.), Russell Allen (9/16/12 vs. Hou.) 22 22
- 22
- 21 Bryan Schwartz (12/17/95 at Det.),
- Paul Posluszny (12/17/95 at Dec.) Kevin Hardy (11/19/12 at Mia.) Daryl Smith (12/18/10 at Ind.), Russell Allen (11/18/12 at Hou.) 21
- 20 20
- 20

Akin Ayodele (2002)

Bryan Schwartz (12/17/95 at Det.) Bryan Schwartz (12/24/95 vs. Cle.)

Bryan Schwartz (12/10/95 vs. Ind.)

Mike Peterson (9/12/04 - 11/14/04) Hardy Nickerson (11/8/01 - 1/6/02) Paul Posluszny (11/24/13 - 9/7/14)

Bryan Schwartz (11/26/95 - 9/1/96) Kevin Hardy (10/3/99 - 11/7/99), T.J. Slaughter (10/8/00 - 11/12/00)

MOST CONSEC. GAMES LEADING TEAM IN TACKLES

- MOST TACKLES, ROOKIE -- Season 161
  - Bryan Schwartz (1995) Kevin Hardy (1996) 130
  - Clint Ingram (2006) T.J. Slaughter (2000) 117

MOST TACKLES, ROOKIE -- Game

108

108

21

19

9

8

7

6

5 5



MOST SPECIAL TEAMS TOUCHDOWNS -- Season

1995, 1997, 1998, 2011

2 12/3/95 at Denver

MOST SPECIAL TEAMS TDS,

MOST SPECIAL TEAMS TDS,

2 11/14/04 vs. Detroit,
 2 12/30/07 at Houston,

LARGEST MARGIN OF VICTORY

LARGEST MARGIN OF DEFEAT

MOST POINTS IN 1ST QUARTER

MOST POINTS IN 2ND QUARTER

12/30/12 at Tennessee

44 12/17/95 at Detroit (0-44)

21 10/12/97 vs. Philadelphia

11/2/97 at Tennessee,

9/10/00 at Baltimore,

1/1/06 vs. Tennessee,

11/1/98 at Baltimore,

9/9/01 vs. Pittsburgh,

11/12/95 vs. Seattle,

12/3/00 vs. Cleveland,

12/12/10 vs. Oakland

11/28/99 at Baltimore

12/24/05 at Houston,

10/14/07 vs. Houston

Cincinnati, 11/23/97

New Orleans, 11/4/07,

Indianapolis, 12/29/13

MOST OPPONENT POINTS IN 2ND QUARTER

New York Giants, 11/30/14,

MOST OPPONENT POINTS IN 3RD QUARTER

MOST OPPONENT POINTS IN 4TH QUARTER

New York Giants, 12/23/00

MOST POINTS IN FIRST QUARTER, BOTH TEAMS

11/4/07, Jaguars (17), at N.O. (17)
 11/23/97, Jaguars (7), at Cin. (21)
 11/2/97, Jaguars (7), at Ten. (7),
 11/23/08, Jaguars (7), vs. Min. (17)

17 at Indianapolis, 9/21/03, 17 at Tennessee, 12/17/06

Baltimore, 9/10/00

Chicago, 10/7/12 Minnesota, 12/28/98

Cincinnati, 10/27/96

Minnesota, 11/23/08

Denver, 10/25/98

Houston, 12/30/07 Baltimore, 12/28/08, Indianapolis, 12/17/09, New England, 12/27/09,

Detroit, 11/4/12

11/11/01 vs. Cincinnati,

9/12/99 vs. San Francisco

12/10/95 vs. Indianapolis,

MOST OPPONENT POINTS IN 1ST QUARTER

11/9/08 at Detroit

MOST POINTS IN 3RD QUARTER

MOST POINTS IN 4TH QUARTER

12/11/11 vs. Tampa Bay

9/7/97 vs. New York Giants

11/4/07 at New Orleans

10/11/09 at Seattle (0-41)

12/20/98 at Minnesota (10-50)

12/3/00 vs. Cleveland (48-0)

10/8/06 vs. New York Jets (41-0) 9/12/99 vs. San Francisco (41-3), 12/23/07 vs. Oakland (49-11)

**OPPONENTS** -- Season

**OPPONENTS** -- Game

3 2006

2

2

48

41

38

38

41

40

17

17

17

17

28

28

21

21

20

21

21

21

18

23

21

21

21

17

17

17

24

21

21

21

21

21

21

15

28

24

21

MOST SPECIAL TEAMS TOUCHDOWNS -- Game

2000, 2004, 2005, 2007, 2009, 2012

1999

2

### WINS / LOSSES

### **REGULAR SEASON RECORD** 148-174

HOME RECORD 89-73

### ROAD RECORD

59-101

### MOST CONSECUTIVE WINS

10/3/99 through 12/19/99 11 11/24/96 through 9/22/97 8

### MOST CONSECUTIVE HOME WINS

- 9/29/96 through 11/30/97 13 7 10/17/99 through 9/17/00
- 12/18/05 through 11/5/06, 6 9/13/98 through 12/6/98
- 6

### MOST CONSECUTIVE ROAD WINS

- 9/19/99 through 12/19/99 12/14/97 through 9/27/98, 4
- 11/20/05 through 12/25/05 4

### MOST CONSECUTIVE LOSSES

- 12/3/12 through 10/27/13, 13 q
- 12/15/13 through 10/12/14 10/29/95 through 12/17/95, 7
- 7 9/30/12 through 11/18/12

### MOST CONSECUTIVE HOME LOSSES

- 12/9/12 through 11/17/13,
- 9/16/12 through 11/8/12 5 4
- 12/15/13 through 10/5/14 4
- 10/15/95 through 12/10/95, 10/1/00 through 11/12/00, 12/1/02 through 9/14/03, 4
- 4
- 10/5/08 through 11/23/08

### MOST CONSECUTIVE ROAD LOSSES

10/29/95 through 11/17/96 12/29/02 through 12/28/03 10

### 9

### POSTSEASON RECORD 5-6

### HOME POSTSEASON RECORD

2-1

ROAD POSTSEASON RECORD

3-5

### **MOST POINTS SCORED -- Season**

### 411 2007

396 1999 394 1997

### **MOST POINTS SCORED -- Game**

- 12/23/07 vs. Oakland 49 48
- 12/3/00 vs. Cleveland 11/1/98 at Baltimore 45
- 12/10/06 vs. Indianapolis. 44
- 44 12/10/00 vs. Arizona

### **FEWEST POINTS SCORED -- Season**

- 243 2011 247 2013
- 249 2014
- 255 2012
- 261 2004
- **FEWEST POINTS SCORED -- Game** 
  - 12/17/95 at Detroit, 12/26/04 vs. Houston, 0 0
  - 10/11/09 at Seattle 0
  - 9/8/13 vs. Kansas City 2
  - 13 times, last 11/23/14 at Ind. 3

### **FEWEST POINTS ALLOWED -- Season**

- 217 1999
- 2005 269 2006 274
- 280 2004

### FEWEST POINTS ALLOWED -- Game

- 0 9/17/00 vs. Cincinnati,
- 12/3/00 vs. Cleveland, 0
- 12/7/03 vs. Houston, 0 9/18/06 vs. Pittsburgh, 0
- 0 10/8/06 vs. New York Jets
- 3 10 times, last 11/13/11 at Ind.

### MOST POINTS ALLOWED -- Season

- 2013 449 444 2012 419 2010
- 412 2014 404 1995

### **MOST POINTS ALLOWED -- Game** 12/20/98 at Minnesota 50

- 11/12/95 vs. Seattle 47
- 09/22/13 at Seattle 45
- 2 times, last 9/21/14 vs. Ind. 44

### MOST POINTS, BOTH TEAMS 11/18/12.

- 80 Jaguars (37), at Houston (43) 11/12/95, 77
- Jaguars (30), vs. Seattle (47) 75 9/10/00.
- Jaguars (36), at Baltimore (39) 72 12/10/95.
- Jaguars (31), vs. Ind. (41)

### FEWEST POINTS, BOTH TEAMS

- 9 11/14/99, Jaguars (6), vs. Baltimore (3), 9 9/18/06.
- Jaquars (9), vs. Pittsburgh (0) 13 9/3/95.
- Jaguars (3), vs. Houston (10), 13 9/17/00.
- Jaguars (13), vs. Cincinnati (0), 13 11/16/03.
- Jaguars (3), at Ten. (10), 13 9/19/04.
- Jaguars (7), vs. Denver (6), 13 9/18/05 Jaguars (3), at Ind. (10)

### **MOST TOUCHDOWNS SCORED -- Season**

- 50 2007 47 1998
- 1997 43

### **MOST TOUCHDOWNS SCORED -- Game**

- 12/23/07 vs. Oakland 7
- 6 11/1/98 at Baltimore, 12/3/00 vs. Cleveland 6
- 12/11/11 vs. Tampa Bay 6

### SCORING

- MOST TOUCHDOWNS ALLOWED -- Season
  - 52 50 2013 2010
  - 48 2012
  - 46 1995

46 2007

45 1998

41

7

6

6

52 2013

46 2012

45

40 2008

6

6

6

6

6

5

31

5 5

5

5

6

5

5

3

2

1

6 2014

5 2012

4

3

3

2

2

36 2012 31 2014

1998 30

2010 48

1996

3 2007

30 1996

4 1999, 2004

1 In 18 games

MOST FIELD GOALS -- Season

1997, 1999

MOST FIELD GOALS -- Game

1995, 2014

45 2014 44 2009

### MOST TOUCHDOWNS ALLOWED -- Game

- 9/22/13 at Seattle 6 6
- 10/27/13 vs. San Francisco 6
- 12/30/07 at Houston, 11/12/95 vs. Seattle, 6
- 12/20/98 at Minnesota 6 6 10/24/10 at Kansas City

MOST EXTRA POINTS -- Season

MOST EXTRA POINTS -- Game

1997, 2006, 2010

12/23/07 vs. Oakland 11/1/98 at Baltimore,

12/3/00 vs. Cleveland

MOST EXTRA POINTS, OPPONENTS -- Season

MOST EXTRA POINTS, OPPONENTS -- Game

11/12/95 vs. Seattle, 12/30/07 at Houston

10/24/10 at Kansas City

MOST 2-POINT CONVERSIONS -- Season

MOST 2-POINT CONVERSIONS -- Game

MOST 2-PT CONVERSIONS, OPPONENTS -- Season

2 2000, 2002, 2004, 2009, 2010

MOST 2-PT CONVERSIONS, OPPONENTS Game

11/30/97 vs. Baltimore,

12/1/96 vs. Cincinnati,

9/10/00 at Baltimore,

11/25/07 vs. Buffalo,

MOST FIELD GOALS, OPPONENTS -- Season

MOST FIELD GOALS, OPPONENTS -- Game

12/1/02 vs. Pittsburgh 9/22/96 at New England,

**MOST DEFENSIVE TOUCHDOWNS -- Season** 1999, 2007, 2014 1998, 2001, 2005, 2008, 2011, 2013

**MOST DEFENSIVE TOUCHDOWNS -- Game** 

11/30/14 vs. New York Giants

MOST DEFENSIVE TDS, OPPONENTS -- Season

MOST DEFENSIVE TDS, OPPONENTS -- Game

12/17/06 at Tennessee

11/15/98 at Pittsburgh, 10/7/12 vs. Chicago,

12/30/12 at Tennessee

1996, 2004, 2013

1997, 1998, 2006

22 times, last 11/10/13 at TEN

10/8/00 vs. Baltimore

10/10/10 at Buffalo

2 11/28/99 at Baltimore

9/22/13 at Seattle 10/27/13 vs. San Francisco



### SCORING

1st

- MOST POINTS IN SECOND QTR., BOTH TEAMS
  - 35 12/17/09 Jaguars (14), vs. Ind. (21),
  - 35 12/11/11, Jaguars (28), vs. T.B. (7)
  - 11/1/98, 34
  - Jaguars (28), at Baltimore (6) 31 10/25/98
  - Jaguars (7), at Denver (24)

### MOST POINTS IN THIRD QTR., BOTH TEAMS

- 12/31/06 28 Jaguars (14), at K.C. (14),
- 12/12/10, 28 Jaguars (21), vs. Oakland (7)
- 24 9/22/13 Jaguars (10), at Seattle (14)
- 12/3/01, 22 Jaguars (8), vs. G.B. (14)
- 12 times, last 10/13/13, 21
- Jaguars (7) at Den. (14)

### MOST POINTS IN FOURTH QTR., BOTH TEAMS

- 12/23/00 36 Jaguars (15), at N.Y.G. (21) 35 12/10/95
- Jaguars (21), vs. Ind. (14) 12/20/98, 31
- Jaguars (7), at Min. (24)

### MOST CONSECUTIVE QUARTERS SCORED,

- JAGUARS
  - 10/3/99 at Pit. to 11/7/99 at Atl., 19
  - 12/2/07 at Ind. to 12/30/07 at Hou. 19

### MOST CONSECUTIVE QUARTERS SCORED, **OPPONENTS**

- 9/11/11 at Ten. to 10/9/11 vs. Cin. 16
- 12/30/01 vs. K.C. to 9/15/02 at K.C., 14
- 10/3/10 vs. Ind. to 10/31/10 at DAL, 14 14 12/9/12 vs. N.Y.J. to 12/30/12 at Ten.
- 13
- 10/8/00 vs. Bal. to 10/29/00 at DAL, 11/26/95 vs. Cin. to 12/17/95 at Det. 13

### MOST CONSECUTIVE QUARTERS HELD SCORELESS, JAGUARS

- All 4 quarters 12/26/04 vs. Hou. 5
- and 1 quarter 1/2/05 at Oak. Last 3 quarters 9/8/13 vs. KC 4
- and 1 quarter 9/15/13 at OAK
- All 4 quarters 12/17/95 at Detroit, 4
- All 4 quarters 10/11/09 at SEA, 4
- 4 Last 3 quarters 9/18/11 at N.Y.
- Jets and 1 guarter 9/25/11 at CAR

### MOST CONSECUTIVE QUARTERS HELD SCORELESS, OPPONENTS

- 11/30/03 vs. Tampa Bay (3rd 6 quarter) to 12/7/03 vs. Houston (all 4 quarters)
- 12/3/00 vs. Cleveland (1st guarter) 5 through 12/10/00 vs. Arizona (1st quarter),
- 9/18/06 vs. Pittsburgh (all 4 quarters) 5 through 9/24/06 at Indianapolis (1st quarter)
- 10/8/06 vs. New York Jets (all 4 5 quarters) through 10/22/06 at Houston (1st
- quarter), 10/16/11 at Pittsburgh (3rd quar 5 ter) through 10/24/11 vs. Bal. (3rd guarter)

### MOST POINTS BY HALF, JAGUARS

- 42 11/1/98 at Baltimore 1st 28 10/8/06 vs. New York Jets,
  - 28 12/23/07 vs. Oakland,
- 28 12/11/11 vs. Tampa Bay 35 9/12/99 vs. San Francisco 31 12/12/10 vs. Oakland 2nd

  - 28 12/3/00 vs. Cleveland,
  - 28 12/24/05 at Houston
  - 27 10/14/07 vs. Houston,
  - 27 12/9/07 vs. Carolina

28 10/27/13 vs. San Francisco 28 11/23/97 at Cincinnati, 12/27/09 at New England 28 12/17/95 at Detroit, 27

30 9/21/14 vs. Indianapolis

44:22

42:12

41:44

43:17

41:40

41:27

16:43

20:46

15:38

18:25

18:26

328

36

33

251

271

269

275

6

8

8

9

9

364

353

330

324

320

39

32

32

30

29

28

28

28

28

28

28

248 1999

252 2000

259 2006

MOST POINTS BY HALF, OPPONENTS

- 27 10/25/98 at Denver,
- 27 12/15/11 at Atlanta
- 38 12/20/98 at Minnesota. 2nd 38 10/7/12 vs. Chicago 34 9/7/14 at Philadelphia

### MOST POINTS BY HALF, BOTH TEAMS

- 1st 55 11/1/98, Jaguars (42), at Baltimore (13)
  - 48 11/12/95, Jaguars (27), vs. Seattle (21)
- 12/20/98, Jaquars (7), at 2nd 45 Minnesota (38), 45
  - 9/10/00, Jaguars (13), at Baltimore (32),
  - 45 12/12/10, Jaguars (31), vs. Oakland (14)

### LONGEST SCORING DRIVE (YARDS)

- 10/31/99 at Cincinnati (9 plays, TD) 98 97 9/3/00 at Baltimore (15 plays, TD)
- 96
- 12/5/04 vs. Pittsburgh (9 plays, FG), 11/19/95 at Tampa Bay (11 plays, TD), 96
- 11/17/02 at Houston (6 plays, TD) 96

### LONGEST SCORING DRIVE (PLAYS)

- 12/16/07 at Pit. (74 yards, TD) 10/20/13 vs. SD (68 yards, FG) 20 18
- 12/22/02 vs. Ten. (85 yards, TD), 9/23/07 at Denver (80 yards, TD), 18
- 18
- 10/7/07 at K.C. (77 yards, FG), 18
- 18 9/21/08 at Ind. (82 yards, FG), 18 11/20/11 at Cle. (92 yards, TD)
- 9 times, last 9/9/12 at Min. (77 yards, FG) 17

### LONGEST SCORING DRIVE (TIME)

9/23/07 at Den. (18 plays, 80 yd, TD) 12/2/07 at Ind. (16 plays, 84 yd, TD) 11:44 11:10 10/7/07 at K.C. (18 plays, 77 yd, FG) 10:55

### SHORTEST SCORING DRIVE (YARDS)

- 1/1/12 vs. Indianapolis (4 plays, FG) -10
- 9/10/95 at Cincinnati (5 plays, FG) -7 10/24/11 vs. Baltimore (4 plays, FG) -3
- 12/14/14 at Balitmore (4 plays, FG) -2
- -2
- 11/5/06 vs. Tennessee (4 plays, FG) 10/1/06 at Washington (4 plays, FG) -1
- 9/6/98 at Chicago (2 plays, FG), 0 12/1/13 at Cleveland (1 play, FG) 0

SHORTEST SCORING DRIVE (TIME) 0:03 10/19/14 vs. Cle. (1 play, 8 yards, TD) 0:04 9/8/96 vs. Hou. (1 play, 3 yards, TD), 0:04 12/23/07 vs. Oak. (1 play, 2 yards, TD) 0:04 12/23/07 vs. 0ax. (1 play, 2 yards, 10) 0:05 12/1/13 at Cle. (1 play, 0 yd, FG) 0:05 11/25/07 vs. Buf. (1 play, 17 yd, TD) 0:06 11/12/95 vs. Sea. (2 plays, 7 yd, FG), 0:06 12/3/00 vs. Cle. (1 play, 8 yards, TD)

### FEWEST FIRST DOWNS ALLOWED -- Game 12/3/00 vs. Cleveland 2 5 12/17/06 at Tennessee

12/7/03 vs. Houston

9/22/13 at Seattle

12/17/95 at Detroit,

9/16/12 vs. Houston

10/6/02 vs. Philadelphia, 10/5/08 vs. Pittsburgh,

10/3/10 vs. Indianapolis,

FEWEST FIRST DOWNS ALLOWED -- Season

### MOST FIRST DOWNS, BOTH TEAMS -- Game

- 56 11/18/12 Jaguars (17), at Hou. (39) (0T) 52 11/24/96
- Jaguars (23), at Bal. (29) (OT) 51 11/21/99,
- Jaguars (30), vs. N.O. (21) 50 11/4/07
- Jaguars (18), at N.O. (32)

### FEWEST FIRST DOWNS, BOTH TEAMS --

- Game 11/28/99 22
  - Jaquars (9), vs. Baltimore (13) 23 11/27/11,
  - Jaguars (14), vs. Houston (9) 24 9/3/95.
  - Jaguars (10), vs. Houston (14), 24 10/24/11,
    - Jaguars (13), vs. Baltimore (11)

### **POSSESSION / FIRST DOWNS**

148 2010

127 2006

127 2007

16

16

15

15

15

14

14

71 2013

76

85 2001

86

88 2004

0

1

208 1996

194 1999

193 2000

24

20

19

122 2011

147 2006

153 1998

2

3

3

3

36 2012

34 2005

31 2014

7

7

5

5

5

16

Season

121 1995

121 2013

16

15

14

14

13

Game

133 2012

14 2002

1997 18

2000, 2009

0 In 75 games

2012

2014

2003 118

MOST FIRST DOWNS RUSHING -- Season

MOST FIRST DOWNS RUSHING -- Game

12/5/10 at Tennessee

1/2/11 at Houston

12/10/00 vs. Arizona,

10/18/09 vs. St. Louis

**FEWEST FIRST DOWNS RUSHING -- Season** 

FEWEST FIRST DOWNS RUSHING -- Game

09/29/13 vs. Indianapolis

MOST FIRST DOWNS PASSING -- Season

**MOST FIRST DOWNS PASSING -- Game** 

10/20/96 at St. Louis

11/28/99 at Baltimore

FEWEST FIRST DOWNS PASSING -- Season

FEWEST FIRST DOWNS PASSING -- Game

12/26/04 vs. Houston 12/20/98 at Minnesota

12/13/09 vs. Miami,

9/23/12 at Indianapolis

MOST FIRST DOWNS, PENALTY -- Season

MOST FIRST DOWNS, PENALTY -- Game

12/19/04 at Green Bay,

FEWEST FIRST DOWNS, PENALTY -- Season

FEWEST FIRST DOWNS, PENALTY --Game

MOST FIRST DOWNS RUSHING, OPPONENT

MOST FIRST DOWNS RUSHING, OPPONENT

9/16/12 vs. Houston 9/9/07 vs. Tennessee

12/1/02 vs. Pittsburgh,

12/2/12 at Buffalo

10/27/13 vs. SF

20 times, last 9/20/15 vs. MIA

12/24/05 at Houston,

1/1/06 vs. Tennessee

12/5/13 vs. Houson

12/2/12 at Buffalo

10/29/06 at Philadelphia,

8 times, last 10/28/12 at Green Bay

5 times, last 12/30/07 at Houston

12/3/00 vs. Cleveland, 11/28/10 at N.Y. Giants,

12/10/06 vs. Indianapolis,

HIGHEST POSSESSION TIME 12/17/06 at Tennessee 10/18/09 vs. St. Louis 11/14/04 vs. Detroit HIGHEST OPPONENT POSSESSION TIME 9/16/12 vs. Houston 11/18/12 at Houston 10/26/97 at Pittsburgh LOWEST POSSESSION TIME 9/16/12 vs. Houston 10/26/03 vs. Tennessee LOWEST OPPONENT POSSESSION TIME 12/17/06 at Tennessee 9/21/08 at Indianapolis 10/20/96 at St. Louis MOST FIRST DOWNS -- Season 331 1999 330 2010 2007 MOST FIRST DOWNS -- Game 10/20/96 at St. Louis 10/18/09 vs. St. Louis (OT) **FEWEST FIRST DOWNS -- Season** 2011 2013, 2014 2012 2002 FEWEST FIRST DOWNS -- Game 12/26/04 vs. Houston 9/19/04 vs. Denver, 9/14/14 at Washington 11/14/99 vs. Baltimore, 9/16/12 vs. Houston **MOST FIRST DOWNS ALLOWED -- Season** 2012 2013 2014 2002 1995 MOST FIRST DOWNS ALLOWED -- Game 11/18/12 at Houston 9/14/14 at Washington 11/4/07 at New Orleans 10/2/11 vs. New Orleans 11/24/96 at Baltimore (OT)



### **FIRST DOWNS**

### FEWEST FIRST DOWNS RUSHING **OPPONENT** -- Season

72 1999

- 2011 73
- 79 2005

### FEWEST FIRST DOWNS RUSHING.

- **OPPONENT -- Game** 
  - 12/21/03 vs. New Orleans 0 12/12/04 vs. Chicago 0
  - 0 9/18/06 vs. Pittsburgh
  - 0 10/7/07 at Kansas City
  - 0 9/20/15 vs. Miami
- MOST FIRST DOWNS PASSING,
- **OPPONENT** -- Season 200 2013, 2014
  - 2010 197
  - 194 2012
  - 193 2001

### MOST FIRST DOWNS PASSING,

- **OPPONENT** -- Game
  - 26 11/18/12 at Houston
  - 25 11/4/07 at New Orleans 10/3/10 vs. Indianapolis 23
  - 22 9/21/14 vs. Indianapolis

### FEWEST FIRST DOWNS PASSING,

- **OPPONENT** -- Season 143 2006 144 2000
  - 158 2005

### FEWEST FIRST DOWNS PASSING, **OPPONENT** -- Game

- 0 12/3/00 vs. Cleveland
- 3 5 times, last 12/17/06 at Tennessee

### MOST FIRST DOWNS BY PENALTY, **OPPONENT** -- Season

- 37 2012
- 36 2005
- 32 2013
- 26 2004

### MOST FIRST DOWNS BY PENALTY,

- **OPPONENT -- Game** 
  - 6 9/29/96 vs. Carolina, 6 10/16/05 at Pittsburgh,
  - 10/28/12 at Green Bay 6
  - 11/27/05 at Arizona, 5
  - 12/16/12 at Miami 5

### FEWEST FIRST DOWNS BY PENALTY.

- **OPPONENT** -- Season 13 2007
  - 2009 16
  - 17 1999

### FEWEST FIRST DOWNS BY PENALTY.

- **OPPONENT** -- Game
  - 0 In 65 games

### **TOTAL NET YARDS**

5,760 19 5,719 20	YARDS GAINED Season 196 107 100
538 10 519 9/	YARDS GAINED Game )/20/96 at St. Louis '20/98 vs. Baltimore /21/99 vs. New Orleans
4,149 20	195 114
117 9/ 126 12 132 11	T YARDS GAINED Game /16/12 vs. Houston ?/26/04 vs. Houston ./14/99 vs. Baltimore 3/95 vs. Houston
6,088 20 6,070 20 5,949 20	<b>YARDS ALLOWED Season</b> 112 113 110 114
653 11 538 11 533 9/	YARDS ALLOWED Game /18/12 at Houston /4/07 at New Orleans /25/00 at Indianapolis /21/14 vs. Indianapolis
4,334 19 4,538 20	<b>T YARDS ALLOWED Season</b> 199 106 105
53 12 98 12	<b>T YARDS ALLOWED Game</b> 2/3/00 vs. Cleveland 2/17/06 at Tennessee 2/7/03 vs. Houston
11,409 20 11,022 20	ARDS GAINED, BOTH TEAMS Season 10 109 112
1,111 11 Ja 970 11 Ja 907 12 Ja 886 11	ARDS GAINED, BOTH TEAMS – Game ./18/12, guars (458), at Hou. (653) ./4/07, guars (432), at N.O. (538) ./1/96, guars (422), vs. Cin. (485) ./14/10, guars (491), vs. Hou. (395)
<b>BOTH TEAN</b> 9,157 20 9,804 20	<b>T YARDS GAINED,</b> <b>15 Season</b> 111 105 101
351 10	<b>T YARDS GAINED,</b> <b>15 Game</b> /24/11, Jaguars (205), vs. BAL (146) /14/99, Jaguars (132), vs. BAL (242)

- 374 11/14/99, Jaguars (132), vs. BAL (242)
- 9/3/95, Jaguars (140), vs. HOU (246) 386

### PASSING FEWEST GROSS YARDS PASSING -- Game

54

69

73

4,187

3.960

3,853

527

445

440

419

390

3,223

3,263

3,278

71

586 2012

557

545

54

52

51

446 2006

462 2002

463 1998

14

14

592 2013

4,193 2010

2013

2012

2009

2005

1999

2006

12/26/04 vs. Houston

12/8/02 vs. Cleveland

MOST GROSS YARDS PASSING ALLOWED -- Season

MOST GROSS YARDS PASSING ALLOWED -- Game

11/18/12 at Houston 11/4/07 at New Orleans

9/25/00 at Indianapolis

9/21/14 vs. Indianapolis

FEWEST GROSS YARDS PASSING ALLOWED -- Season

FEWEST GROSS YARDS PASSING ALLOWED -- Game

10/8/06 vs. New York Jets

33 12/3/00 vs. Cleveland

12/7/03 vs. Houston,

MOST PASSING ATTEMPTS -- Season

MOST PASSING ATTEMPTS -- Game

10/10/04 at San Diego

10/20/96 at St. Louis

FEWEST PASSING ATTEMPTS -- Season

FEWEST PASSING ATTEMPTS -- Game

12/8/02 vs. Cleveland,

12/5/13 vs. Houston

11/18/12 at Houston

11/10/02 vs. Washington 3 times, last 12/10/06 vs. IND

12/10/06 vs. Indianapolis

13 10/13/02 at Tennessee

MOST PASSING ATTEMPTS,

MOST PASSING ATTEMPTS,

FEWEST PASSING ATTEMPTS.

FEWEST PASSING ATTEMPTS,

11 1/3/10 at Cleveland

15 12/17/06 at Tennessee 3 times, last 10/1/00 vs. PIT

**MOST PASS COMPLETIONS -- Season** 

MOST PASS COMPLETIONS -- Game

37 10/20/96 at St. Louis

10/10/04 at San Diego 12/29/13 at Indianapolis

10/15/95 vs. Chicago,

FEWEST PASS COMPLETIONS -- Season

**OPPONENT** -- Season

**OPPONENT** -- Game

458 2000

**OPPONENT -- Game** 

**OPPONENT** -- Season

577 1998

551 2013

544 2001

58

55

51

50

465 2008

482 2005

16

349 2013

36

30

30

240 2011 266 2006

268 2002

353 1996

2008 335

12/29/13 at Indianapolis

1996, 2014 2000

11/17/13 vs. Arizona

9/3/95 vs. Houston

MOST NET YARDS PASSING -- Season 1996 4,110 3.704 1997 3,658 2000

### MOST NET YARDS PASSING -- Game

- 420 10/20/96 at St. Louis 9/22/96 at New England (OT) 413
- 9/10/00 at Baltimore 375

### FEWEST NET YARDS PASSING -- Season 2,179 2011

- 2.762 2002
- 2,790 1995

### FEWEST NET YARDS PASSING -- Game

### 31 12/26/04 vs. Houston

- 9/3/95 vs. Houston 45
- 52 9/26/10 vs. Philadelphia,
- 9/16/12 vs. Houston 52

### MOST NET YARDS PASSING ALLOWED -- Season

4.004 2010 3.962 2013 3,899 2014 3,832 2012

### MOST NET YARDS PASSING ALLOWED -- Game

- 504 11/18/12 at Houston 9/25/00 at Indianapolis 440 435 11/4/07 at New Orleans 11/17/13 vs. Arizona 402
- 9/21/14 vs. Indianapolis 385

### FEWEST NET YARDS PASSING ALLOWED -- Season 2.890 1999

2,946 2005 3.078 2006

### FEWEST NET YARDS PASSING ALLOWED -- Game

12/3/00 vs. Cleveland -9 10/8/06 vs. New York Jets 45

### 54 12/7/03 vs. Houston

### MOST NET YARDS PASSING, BOTH TEAMS -- Season 7,424 1996

7,403 2013

### MOST NET YARDS PASSING, BOTH TEAMS --- Game

- 11/18/12, 876 Jaguars (372), at Hou. (504) 11/4/07. 779
- Jaguars (344), at N.O. (435)
- 669 12/1/96, Jaguars (356), vs. Cin. (313)
- 668 12/18/08,
- Jaguars (304), vs. Ind. (364)

### FEWEST NET YARDS PASSING, BOTH TEAMS -- Season

- 5.520 2011 5.960 2006
- 2002 6,026

### FEWEST NET YARDS PASSING, BOTH TEAMS -- Game 125 9/3/95,

- Jaguars (45), vs. Houston (80) 145 12/26/04,
- Jaguars (31), vs. Houston (114) 10/8/06, 176
- Jaguars (131), vs. N.Y. Jets (45)

### **MOST GROSS YARDS PASSING -- Season**

- 4,367 1996 3,947 2000
- 3,922 1997

3,060 2006

- MOST GROSS YARDS PASSING -- Game
- 432 9/22/96 at New England (OT)
- 421 10/20/96 at St. Louis

### 9/10/00 at Baltimore 386

### FEWEST GROSS YARDS PASSING -- Season

2,510 2011 3,019 2002



2,395

2010

### PASSING

FEWEST INTERCEPTIONS THROWN,

- FEWEST PASS COMPLETIONS -- Game
  - 7 10/13/02 at Tennessee, 7
  - 10/28/07 at Tampa Bay
  - 9/19/04 vs. Denver, 8 12/10/06 vs. Indianapolis 8

### MOST PASS COMPLETIONS, OPPONENT -- Season

- 355 2014 354 2001, 2013
- 345 2009
- MOST PASS COMPLETIONS, OPPONENT -- Game
  - 11/18/12 at Houston 43
  - 11/4/07 at New Orleans 35 34
  - 10/31/10 at Dallas 33
  - 12/5/13 vs. Houston 10/3/10 vs. Indianapolis
  - 33 9/21/14 vs. Indianapolis 33

### FEWEST PASS COMPLETIONS, OPPONENT -- Season 258 2000

- 285 2005
- 1996, 1999 291

### FEWEST PASS COMPLETIONS, OPPONENT -- Game

- 11/17/96 at Pittsburgh,
- 12/3/00 vs. Cleveland, 7
- 7 1/3/10 at Cleveland
- 12/18/05 vs. San Francisco, 12/17/06 at Tennessee 8 8

### **MOST TOUCHDOWN PASSES -- Season**

- 28 2007, 2010 26 2010
- 24 1998

### MOST TOUCHDOWN PASSES -- Game 11/29/98 at Cincinnati,

- 4 4 12/23/07 vs. Oakland,
- 12/30/07 at Houston, 4
- 10/31/10 at Dallas, 4
- 4 11/18/12 at Houston

### MOST TOUCHDOWN PASSES, OPPONENT -- Season

- 29 2013 28 1995, 2009, 2010
- 25 2008
- 1996, 1997, 2014 24

### MOST TOUCHDOWN PASSES, OPPONENT -- Game

- 12/26/99 at Tennessee, 5 5 9/10/00 at Baltimore,
- 5 11/18/12 at Houston
- 5 9/22/13 at Seattle

### **MOST INTERCEPTIONS THROWN -- Season**

- 21 2010
- 21 2013 20 1996
- 18 2014
- 2003, 2012 17

### **MOST INTERCEPTIONS THROWN -- Game**

- 10/20/96 at St. Louis 5
- 4 11/12/06 vs. Houston,
- 4 12/17/95 at Detroit, 4
- 9/19/10 at San Diego, 11/21/10 vs. Cleveland, 4
- 9/18/11 at New York Jets,

### FEWEST INTERCEPTIONS THROWN -- Season

- 2005 6 8 2007
- 9 1997, 2002
- **FEWEST INTERCEPTIONS THROWN -- Game** 
  - 0 In 145 games

### MOST INTERCEPTIONS THROWN,

- **OPPONENT** -- Season
  - 2006, 2007 20 19 1999, 2005
  - 17 2011
- MOST INTERCEPTIONS THROWN
- **OPPONENT** -- Game
  - 10/31/10 at Dallas 4 3
  - 18 times, last 12/11/11 vs. TB

### **OPPONENT** -- Season 6 2014 11 2013 12 2000, 2001, 2012 **MOST TIMES SACKED -- Season** 71 2014 63 2001 62 2014 57 1995 **MOST TIMES SACKED -- Game** 9/14/14 at Washington 10 8 12/14/14 at Baltimore, 12/9/01 at Cincinnati 8 12/16/01 at Cleveland 8 In 10 games, last 11/30/14 vs NYG MOST TIMES SACKED, OPPONENT -- Season 57 1999 48 1997 2005 47 **MOST TIMES SACKED, OPPONENT -- Game** 11/7/99 at Atlanta 9 7 9/16/07 vs. Atlanta, 7 11/9/08 at Detroit **FEWEST TIMES SACKED -- Season** 28 2003 30 2006 2007 31 FEWEST TIMES SACKED -- Game 0 In 21 games FEWEST TIMES SACKED, OPPONENT -- Season 14 2009 17 1995 20 2012 FEWEST TIMES SACKED, OPPONENT -- Game 0 In 57 games MOST CONSECUTIVE GAMES WITH A PASSING TOUCHDOWN 13 9/10/95 at Cin. - 12/10/95 vs. Ind. 10 10/22/00 vs. Was. - 9/9/01 vs. Pit., 10/28/07 at T.B. - 12/30/07 at Hou. 10 MOST CONSECUTIVE GAMES WITH A PASSING TOUCHDOWN, OPPONENT 9/8/96 vs. Hou. - 12/22/96 vs. Sea. 15 9/20/98 vs. Bal. - 12/20/98 at Min., 13 12/16/07 at Pit. - 11/16/08 vs. Ten. 13 MOST 300-YARD PASSING GAMES BY AN **INDIVIDUAL** -- Season 6 1996 7 times, last 2013 3 MOST 300-YARD PASSING GAMES BY AN INDIVIDUAL, OPPONENT -- Season 5 2010 4 2013

### **MOST RUSHING YARDS -- Season** 2,541 2006

RUSHING

10

11

FEWEST RUSHING ATTEMPTS -- Game 9/14/14 at Washington

9/22/96 at New England (OT),

### 2,391 2007 11 10/26/03 vs. Tennessee, 10/2/05 vs. Denver 11 MOST RUSHING YARDS -- Game 10/31/04 at Houston, 12 12/10/06 vs. Indianapolis 12/5/10 at Tennessee 375 12 11/8/12 vs. Indianapolis 258 244 12/3/00 vs. Cleveland, MOST RUSHING ATTEMPTS, OPPONENT -- Season 10/14/07 vs. Houston 244 545 2012 507 2013 **FEWEST RUSHING YARDS -- Season** 1995 504 1,260 2013 487 2002 1.369 2012 1.600 2001 MOST RUSHING ATTEMPTS, OPPONENT -- Game 1,633 2014 9/9/07 vs. Tennessee, 11/1/09 at Tennessee, 49 49 FEWEST RUSHING YARDS -- Game 1/3/10 at Cleveland 49 10/2/05 vs. Denver 12 9/14/14 at Washington 10/1/00 vs. Pittsburgh 25 FEWEST RUSHING ATTEMPTS, OPPONENT -- Season 26 373 1999 9/29/96 at New England (OT) 29 390 2007 MOST RUSHING YARDS ALLOWED -- Season 416 2010 2,256 2012 FEWEST RUSHING ATTEMPTS, OPPONENT -- Game 2,108 2013 10/7/07 at Kansas City 10 2,071 2002 11/7/99 at Atlanta 11 2.033 2014 10/24/11 vs. Baltimore 12 2.003 1995 10/5/03 vs. San Diego, 9/11/11 vs. Tennessee 13 MOST RUSHING YARDS ALLOWED -- Game 13 305 11/1/09 at Tennessee 9/9/07 vs. Tennessee 11/12/95 vs. Seattle **HIGHEST RUSHING AVERAGE -- Season** 282 4.95 2006 246 4.68 2010 FEWEST RUSHING YARDS ALLOWED -- Season 4.59 2002 1,406 2003 1,444 1999 **HIGHEST RUSHING AVERAGE -- Game** 1,460 2006 11/1/09 at Tennessee 13.56 (16 attempts, 217 yards) FEWEST RUSHING YARDS ALLOWED -- Game 9.38 10/14/07 vs. Houston 10/7/07 at Kansas City 10 (26 attempts, 244 yards) 14 11/17/13 vs. Arizona 12/10/06 vs. Indianapolis 8.93 11/20/06 vs. New York Giants 25 (43 attempts, 375 yards) 9/18/06 vs. Pittsburgh 26 LOWEST RUSHING AVERAGE -- Season MOST RUSHING YARDS, BOTH TEAMS -- Season 3.30 2013 4.340 2010 3.79 1997 4.160 2002 3.83 1996 4,102 1998 3.80 2012 MOST RUSHING YARDS, BOTH TEAMS -- Game 11/1/09, Jaguars (217), at Ten. (305) 522 1.11 10/30/05, 421 1.53 9/22/97 vs. Pit. Jaguars (221), at Stl. (200) 409 12/10/06, 1.60 Jaguars (375), vs. Ind. (34) FEWEST RUSHING YARDS, BOTH TEAMS -- Season 3,211 2001 **OPPONENT** -- Season 3,368 2013 2010 4.68 3,431 1996 4.44 1998 3,454 1997 4.25 2002 2013 4.20 FEWEST RUSHING YARDS, BOTH TEAMS -- Game 46 11/17/13 HIGHEST RUSHING AVERAGE. Jaguars (32) vs. Ari. (14) **OPPONENT --** Game 99 12/3/01, 6.65 Jaguars (62), vs. G.B. (37) 112 11/20/05 Jaguars (49), at Ten. (63) 10/6/02 vs. Phil. 6.63 (30 attempts, 199 yards) 122 12/9/01. Jaguars (62), at Cin. (60) 6.53 12/23/07 vs. Oak. **MOST RUSHING ATTEMPTS -- Season**

- (17 attempts, 111 yards) 10/7/12 vs. Chi. 6.50
- (33 attempts, 214 yards)
- 10/28/07 at T.B. 6.48 (21 attempts, 136 yards)

### LOWEST RUSHING AVERAGE,

- **OPPONENT** -- Season 2003 3.18
- 3.43 2001
- 3.48 2006
- FEWEST RUSHING ATTEMPTS -- Season

**MOST RUSHING ATTEMPTS -- Game** 

12/5/10 at Tennessee 11/14/04 vs. Detroit

9/21/08 at Indianapolis

358 2012

522

513 2006

53

50

48

2007

1999 514

- 372 2001
- 378 2013
- 410 1995 426 2008

### LOWEST RUSHING AVERAGE -- Game

- 10/2/05 vs. Den.
- (11 attempts, 12 yards)
- (26 attempts, 40 yards)
- 11/20/05 at Ten.
- (30 attempts, 49 yards)

### HIGHEST RUSHING AVERAGE,

- 9/15/13 at Oak.
- (34 attempts, 226 yards)



### RUSHING

### LOWEST RUSHING AVERAGE,

- **OPPONENT -- Game** 0.58
  - 11/17/13 vs. Ari. (24 attempts, 14 yards)
- 10/7/07 at K.C. 1.00 (10 attempts, 10 yards)
- 9/14/03 vs. Buf. 1.34
- (32 attempts, 43 yards) 1.70 12/10/06 vs. Ind.
- (20 attempts, 34 yards)

### MOST TOUCHDOWNS SCORED RUSHING -- Season

- 23 2006 1997, 1999 20
- 19 1998, 2002, 2009
- **MOST TOUCHDOWNS SCORED RUSHING -- Game**

### 10/12/97 vs. Philadelphia, 5

12/3/00 vs. Cleveland 5

### 5 times, last 9/27/09 at Houston

MOST TOUCHDOWNS SCORED RUSHING.

### **OPPONENT** -- Season 2013 20

- 19 2010, 2012
- 17 1995

### MOST TOUCHDOWNS SCORED RUSHING,

- **OPPONENT** -- Game
  - 10/27/13 vs. San Francisco 4 4
    - 11/12/95 vs. Seattle,
  - 4 11/4/12 vs. Detroit
  - In 12 games, last 9/14/14 at WAS 3

### MOST 100-YARD RUSHING GAMES BY AN **INDIVIDUAL** -- Season

- 2000 9
- 8 1998
- 7 2003, 2006, 2007, 2010

### MOST 100-YARD RUSHING GAMES BY AN INDIVIDUAL, OPPONENT -- Season

6 1998 5 2002, 2010

### MOST CONSECUTIVE GAMES WITH A

### RUSHING TOUCHDOWN

- 8 11/21/99 vs. N.O. 9/3/00 at Cle., 8
- 11/12/06 vs. Hou. 12/31/06 at K.C. 9/8/02 vs. Ind. - 10/27/02 vs. Hou.,
- 11/11/07 at Ten. 12/23/07 vs. Oak.

### MOST CONSECUTIVE GAMES WITH A

- RUSHING TOUCHDOWN, OPPONENT

   7
   10/28/01 at Bal. 12/9/01 at Cin.,

   7
   11/17/02 vs. Was. 12/29/02 at Ind.

### 335 2008 333 2000 **MOST RECEPTIONS -- Game** 10/20/96 at St. Louis 37 36 10/10/04 at San Diego 10/12/14 at Tennessee 32 30 12/29/13 at Indianapolis, 10/15/95 vs. Chicago 30 **MOST RECEPTIONS, OPPONENT -- Season** 355 354 2014 2001, 2013 345 2009 **MOST RECEPTIONS, OPPONENT -- Game** 11/18/12 at Houston 43 35 11/4/07 at New Orleans 10/31/10 at Dallas 34 9/21/14 vs. Indianapolis 33 12/5/13 vs. Houston 33 33 10/3/10 vs. Indianapolis **FEWEST RECEPTIONS -- Season** 2011 2006 240 266 268 2002

**MOST RECEPTIONS -- Season** 

353 1996

349 2013

### **FEWEST RECEPTIONS -- Game**

- 10/13/02 at Tennessee.
- 10/28/07 at Tampa Bay
- 12/10/06 vs. Indianapolis, 8 8 9/19/04 vs. Denver

### **FEWEST RECEPTIONS, OPPONENT -- Season** 258 2000

- 285 2005 1996, 1999 291

### **FEWEST RECEPTIONS, OPPONENT -- Game**

- 11/17/96 at Pittsburgh, 12/3/00 vs. Cleveland.
- 1/3/10 at Cleveland
- 8 12/18/05 vs. San Francisco,

### 8 12/17/06 at Tennessee

### **MOST RECEIVING YARDS -- Season**

4,367 1996 3.947 2000

3.922 1997

### **MOST RECEIVING YARDS -- Game**

9/22/96 at New England (OT) 432 421 10/20/96 at St. Louis 386 9/10/00 at Baltimore

### MOST RECEIVING YARDS, OPPONENT -- Season

- 4,193 2010
- 4,187 2013 4,174 2014
- 3,960 2012

### MOST RECEIVING YARDS. OPPONENT -- Game

- 527 11/18/12 at Houston
- 11/4/07 at New Orleans 445 440 9/25/00 at Indianapolis
- 419 11/17/13 vs. Arizona
- 390 9/21/14 vs. Indianapolis

### **FEWEST RECEIVING YARDS -- Season**

- 2,510 2011 3.019 2002
- 2006 3,060

### **FEWEST RECEIVING YARDS -- Game**

- 12/26/04 vs. Houston 9/3/95 vs. Houston 54 69
  - 73 12/8/02 vs. Cleveland

### FEWEST RECEIVING YARDS, OPPONENT -- Season

- 3,223 2005 3,263 1999
- 3,278 2006

### FEWEST RECEIVING YARDS, OPPONENT -- Game

- 33 12/3/00 vs. Cleveland
- 10/8/06 vs. New York Jets, 71
- 12/7/03 vs. Houston 71

### RECEIVING

### **MOST RECEIVING TOUCHDOWNS -- Season**

- 28 2007 26 2010
- 24 1998

4

4

4

28

25 2008

5

5

5

12.5 1997

12.4 1996, 1998

11/18/12

12/28/98

HIGHEST RECEIVING AVERAGE,

2008, 2010

HIGHEST RECEIVING AVERAGE,

11/15/98

INDIVIDUAL -- Season

1999, 2000

**OPPONENT** -- Season

1996 12.2

**OPPONENT -- Game** 

19.4

12

9 1996

20.4 11/16/97

13.2 2000 12.7 2008,

22.1 11/9/97

21.0

19.2

### MOST RECEIVING TOUCHDOWNS -- Game

12/30/07 at Houston,

11/18/12 at Houston

10/31/10 at Dallas,

MOST RECEIVING TOUCHDOWNS,

1995, 2009, 2010

MOST RECEIVING TOUCHDOWNS,

5 12/26/99 at Tennessee,

9/22/13 at Seattle

9/10/00 at Baltimore, 11/18/12 at Houston

**HIGHEST RECEIVING AVERAGE -- Season** 

**HIGHEST RECEIVING AVERAGE -- Game** 

vs. Kansas City (9 for 199)

vs. Pittsburgh (10 for 192)

vs. Tennessee (9 for 184)

vs. Tampa Bay (10 for 194)

MOST 100-YARD RECEIVING GAMES BY AN

at Houston (18 for 378)

**OPPONENT** -- Season

**OPPONENT** -- Game

29 2013

### 11/29/98 at Cincinnati, 12/23/07 vs. Oakland,

### MOST PUNTS -- Game 9/8/13 vs. Kansas City 11

2012

**MOST PUNTS -- Season** 

99 2011

95 2013

94 2014

92

11/16/08 vs. Tennessee 10 9 times, last 10/21/12 at Oakland 9

PUNTING

### **FEWEST PUNTS -- Season** 54 2007

57 2010

4.464

4,353

4,338

4,147

556

470

422

409

406

2,496

2,249 2007

2,853 2003

0

0

0

0

0

90

89 2011

12

10

10

10

10

61 1995 62 2009 64 2010

3,976 1999

2,518 2002 2.564 1995

29

2000

3.852 2011

3,822

96 1999

2010

66 1997

### **FEWEST PUNTS -- Game**

- 10/20/96 at St. Louis, 0
- 10/14/07 vs. Houston,
- 12/2/07 at Indianapolis, 0 0 9/19/10 at San Diego,
- 0 10/10/10 at Buffalo

### **MOST PUNTING YARDS -- Season** 2014

**MOST PUNTING YARDS -- Game** 

FEWEST PUNTING YARDS -- Season

FEWEST PUNTING YARDS -- Game

**MOST PUNTS, OPPONENT -- Season** 

MOST PUNTS, OPPONENT -- Game

12/3/00 vs. Cleveland 9/20/98 vs. Baltimore,

12/7/03 vs. Houston,

11/27/11 vs. Houston,

9/8/13 vs. Kansas City

FEWEST PUNTS, OPPONENT -- Season

FEWEST PUNTS, OPPONENT -- Game

1 7 times, last 10/27/13 vs. S.F.

MOST PUNTING YARDS, OPPONENT -- Season

MOST PUNTING YARDS, OPPONENT -- Game

517 12/3/00 vs. Cleveland (12 punts) 491 9/20/98 vs. Baltimore (10 punts)

FEWEST PUNTING YARDS, OPPONENT -- Season

FEWEST PUNTING YARDS, OPPONENT -- Game

28 12/17/95 at Detroit (1 punt)

10/15/95 vs. Chicago (1 punt)

2006, 2000

9/8/13 vs. Kansas City (11 punts)

9/16/12 vs. Houston (9 punts)

10/16/05 at Pittsburgh (9 punts)

11/16/08 vs. Tennessee (10 punts)

12/24/11 at Tennessee (9 punts)

10/20/96 at St. Louis (0 punts),

10/14/07 vs. Houston (0 punts),

9/19/10 at San Diego (0 punts),

10/10/10 at Buffalo (0 punts)

12/2/07 at Indianapolis (0 punts),

2012

2013

2011



### PUNTING

### MOST PUNTS, BOTH TEAMS -- Season

- 188 2011 (Jaguars 99, Opp. 89) 174 1999 (Jaguars 78, Opp. 96)
- 171 2013 (Jaguars 95, Opp. 76)

### MOST PUNTS, BOTH TEAMS -- Game

- 9/8/13 21 Jaguars (11), vs. K.C. (10) 19
- 11/27/11 Jaguars (9), vs. Hou. (10) 9/20/98 18
- Jaguars (8), vs. Bal. (10), 18 11/14/99,
- Jaguars (9), vs. Bal. (9), 11/16/08, 18
- Jaguars (10), vs. Ten. (8)

### FEWEST PUNTS, BOTH TEAMS -- Season

- 2007 (Jaguars 54, Opp. 66) 2010 (Jaguars 57, Opp. 64) 120
- 121
- 134 2008 (Jaguars 67, Opp. 67) 134
- 2009 (Jaguars 72, Opp. 62)

### FEWEST PUNTS, BOTH TEAMS -- Game

- 10/15/95, Jaguars (1), vs. Chi. (1), 2
- 10/14/07, Jaguars (0), vs. Hou. (2), 2 12/2/07, Jaguars (0), at Ind. (2), 2
- 9/19/10, Jaguars (0), at S.D. (2) 2

### HIGHEST PUNTING AVERAGE -- Season

- 47.5 2014 (94 punts)
- 2012 (92 punts) 47.3 2013 (95 punts) 45.7
- 45.0 1998 (85 punts)
- 44.9 1997 (66 punts)

### HIGHEST PUNTING AVERAGE -- Game (minimum 4 punts)

- 56.3 12/23/12 vs. New England (4 punts)
- 53.8 10/19/97 at Dallas (5 punts) 53.5 9/9/12 at Minnesota (4 punts),
- 9/23/12 at Indianapolis (6 punts) 53.5

### HIGHEST PUNTING AVERAGE,

- **OPPONENT** -- Season
- 47.5 2014 (75 punts) 46.0 2012 (68 punts)
- 44.9 2009 (62 punts)

### HIGHEST PUNTING AVERAGE.

- OPPONENT -- Game (minimum 4 punts)
- 57.5 11/4/01 at Tennessee (4 punts)
- 53.2 9/10/06 vs. Dallas (5 punts)
- 52.7 12/2/99 vs. Pittsburgh (6 punts)

### **PUNT RETURNS**

- **MOST PUNT RETURNS -- Season** 53 2005
  - 46 2000
  - 1998, 1999, 2006 45

### MOST PUNT RETURNS -- Game

- 12/3/00 vs. Cleveland, 7 11/13/05 vs. Baltimore,
- 12/18/05 vs. San Francisco

### **MOST PUNT RETURN YARDS -- Season** 581 1998

- 1999 462
- 2005 415
- **MOST PUNT RETURN YARDS -- Game** 
  - 134 9/13/98 vs. Kansas City 99 12/19/10 at Indianapolis
  - 11/21/98 vs. New Orleans 83
- HIGHEST PUNT RETURN AVERAGE -- Season
  - 12.9 1998 (45 for 581 yards) 11.4 1997 (36 for 412 yards)
  - 11.1 2002 (28 for 311 yards),
  - 2003 (34 for 376 yards) 11.1

### HIGHEST PUNT RETURN AVERAGE -- Game (minimum 4 returns)

24.8 12/19/10 at Ind. (4 for 99 yards) 20.5 9/24/95 vs. G.B. (4 for 82 yards) 10/6/96 at N.O. (4 for 70 yards)

### MOST PUNT RETURNS, OPPONENT -- Season 52 2014

- 48 2011
- 47 2013

### **MOST PUNT RETURNS, OPPONENT -- Game**

- 11/27/11 vs. Houston 7
- 7 9/8/13 vs. Kansas City 8 times, last 9/16/12 vs. Houston 6

### MOST PUNT RETURN YARDS, OPPONENT -- Season 495 2012

### 478 2000

- MOST PUNT RETURN YARDS, OPPONENT -- Game
  - 199 11/14/04 vs. Detroit 160 12/30/12 at Tennessee
  - 116 11/27/11 vs. Houston 11/26/06 at Buffalo
  - 104

### HIGHEST PUNT RETURN AVERAGE.

- **OPPONENT** -- Season
- 12.6 2000 (38 for 478 yards) 2012 (40 for 495 yards) 12.4
- 2006 (29 for 343 yards) 11.8

### HIGHEST PUNT RETURN AVERAGE.

- **OPPONENT** -- Game (minimum 4 returns)
- 33.2 11/14/04 vs. Det. (6 for 199 yards) 18.8 10/16/05 at Pit. (5 for 94 yards)
- 9/23/01 vs. Ten. (5 for 87 yards 17.4

**KICKOFF RETURNS** 

INTERCEPTIONS

**MOST INTERCEPTIONS -- Season** 2006, 2007

**MOST INTERCEPTIONS -- Game** 

10/31/10 at Dallas

20 times, last 10/19/14 vs. CLE

**MOST INTERCEPTIONS, OPPONENT -- Season** 

**MOST INTERCEPTIONS, OPPONENT -- Game** 

10/20/96 at St. Louis

12/17/95 at Detroit,

9/19/10 at San Diego,

9/18/11 at N.Y. Jets

11/21/10 vs. Cleveland,

**MOST INTERCEPTION RETURN YARDS -- Season** 

MOST INTERCEPTION RETURN YARDS -- Game

MOST INTERCEPTION RETURN YARDS.

MOST INTERCEPTION RETURN YARDS,

177 10/20/96 at St. Louis (5 ints)

142 12/30/12 at Tennessee (3 ints)

MOST INTERCEPTIONS RETURNED FOR A

12/17/06 at Tennessee,

11/22/98 at Pittsburgh,

12/30/12 at Tennessee,

In 20 games, last 10/5/14 vs. Pit.

10/7/12 vs. Chicago,

10/26/14 vs. Miami

**TOUCHDOWN, OPPONENT -- Season** 

TOUCHDOWN, OPPONENT -- Game

1 13 times, last 12/28/14 at Hou.

12/17/06 at Tennessee (3 ints)

11/5/06 vs. Tennessee (3 ints) 9/12/99 vs. San Francisco (3 ints)

9/21/08 at Indianapolis (2`ints)

10/5/08 vs. Pittsburgh (1 int)

11/12/06 vs. Houston,

1999, 2005

20

19

4

3

21 2010,

21 2013

20

18 2014

17

5

4

4

4

4

330 1999

280 2006

237

110

90

88

72

370 1996

355 2013

299 2001

263 2010

153

3 1999

2007

**OPPONENT** -- Season

**OPPONENT -- Game** 

TOUCHDOWN -- Season

**TOUCHDOWN** -- Game

5 2012 4 2014

2

2

2

2

2 2005, 2007, 2008

400 2012

1996

2003, 2012

### **MOST KICKOFF RETURNS -- Season**

- 80 2010 74 1995, 2008
- 67 1996, 2003

### **MOST KICKOFF RETURNS -- Game**

- 9 12/17/95 at Detroit 8 11/12/95 vs. Seattle,
- 12/1/02 vs. Pittsburgh 8

### **MOST KICKOFF RETURN YARDS -- Season**

- 1,903 2010 1.678 2008
- 1,532 1995

32.6

1

1

1

1

1

77

76 1998

9

q

9

1997

**OPPONENT** -- Season

**OPPONENT** -- Game 234 12/30/07 at Houston

**OPPONENT** -- Season

**OPPONENT** -- Game

1,858 1998

1,730 1997

213

24.4

24.3

46.8

39.4

1

1

### MOST KICKOFF RETURN YARDS -- Game

### 10/25/98 at Denver 223 12/17/95 at Detroit 209

12/26/99 at Tennessee 198

### HIGHEST KICKOFF RETURN AVERAGE -- Season

- 25.9 2013 (41 for 1,060 yards) 2005 (50 for 1,197 yards) 23.9 2010 (80 for 1,903 yards) 23.8 2006 (49 for 1,136 yards) 23.2 2007 (49 for 1,110 yards) 22.7
- 2008 (74 for 1,678 yards) 22.7

### HIGHEST KICKOFF RETURN AVERAGE -- Game (minimum 4 returns) 40.5 11/4/07 at N.O. (4 for 162 yards)

- 10/10/10 at Buffalo (4 for 145 yards) 36.3
- 11/17/13 vs. Ari. (4 for 144 yards) 36.0
- 33.5 10/6/96 at N.O. (4 for 134 yards)

MOST TOUCHDOWNS, KICKOFF RETURN -- Game

12/7/97 vs. New England,

12/10/06 vs. Indianapolis,

12/26/99 at Tennessee,

11/18/01 at Pittsburgh,

11/4/07 at New Orleans

MOST KICKOFF RETURNS, OPPONENT -- Season

MOST KICKOFF RETURNS, OPPONENT -- Game

9/10/00 at Baltimore,

12/3/00 vs. Cleveland,

12/10/00 vs. Arizona

MOST KICKOFF RETURN YARDS,

MOST KICKOFF RETURN YARDS

12/10/00 vs. Arizona 198 12/6/98 vs. Detroit

HIGHEST KICKOFF RETURN AVERAGE.

25.9 2012 (39 for 1,009 yards)

23.7 1995 (54 for 1,278 yards) HIGHEST KICKOFF RETURN AVERAGE, OPPONENT -- Game (minimum 4 returns) 12/30/07 at HOU (5 for 234 yards)

> 2 12/30/07 at Houston 12/10/95 vs. Indianapolis, 9/6/98 at Chicago,

1998 (76 for 1,858 yards)

9/6/98 at CHI (5 for 197 yards)

36.8 12/17/09 vs. IND (4 for 147 yards) MOST TOUCHDOWNS, KICKOFF RETURN,

> 12/23/00 at New York Giants, 12/17/09 vs. Indianapolis

2011 (26 for 632 yards)

11/27/05 at Arizona.

12/3/95 at Denver,

12/12/10 vs. Oak. (5 for 163 yards)



### TEAM RECORDS / REGULAR SEASON

### PENALTIES

### MOST PENALTIES -- Season

127 1996 121 1995, 1998, 2005

### **MOST PENALTIES -- Game**

- 17 9/22/96 at New England (OT) 15 10/13/96 vs. New York Jets,
- 15 10/2/05 vs. Denver

### FEWEST PENALTIES -- Season

- 70 2009 73 2014
- 76 2007

### FEWEST PENALTIES -- Game

0 12/1/02 vs. Pittsburgh 1 5 times, last 12/27/09 at New England

### MOST YARDS PENALIZED -- Season 1,006 1996, 2005

955 2012

### MOST YARDS PENALIZED -- Game

- 148 9/22/96 at New England 123 10/13/96 vs. New York Jets
- 123 10/13/90 vs. New Tork Jet 122 11/30/97 vs. Baltimore

### FEWEST YARDS PENALIZED -- Season 542 2009

573 2014

- FEWEST YARDS PENALIZED -- Game
  - 0 12/1/02 vs. Pittsburgh
  - 3 12/22/96 vs. Atlanta

### MOST PENALTIES, OPPONENT -- Season

130 2005 118 2004

### PENALTIES

### MOST PENALTIES, OPPONENT -- Game

- 18 1/1/06 vs. Tennessee 14 11/26/95 vs. Cincinnati
- 14 12/5/13 vs. Houston
- 13 12/12/04 vs. Chicago 13 9/21/15 vs. Miami
- 13 9/21/15 vs. Miami

### FEWEST PENALTIES, OPPONENT -- Season 64 2009

- 80 2006, 2008
- 82 2007

### FEWEST PENALTIES, OPPONENT -- Game 0 12/14/97 at Buffalo,

- 0 12/24/11 at Tennessee 1 7 times, last 12/22/13 vs. Ten.
- MOST YARDS PENALIZED, OPPONENT -- Season

### MUSI YARUS PENALIZED, OPPONENT -- Seaso 1,055 2005 966 2004

### MOST YARDS PENALIZED, OPPONENT --- Game

- 177 12/5/13 vs. Houston 149 10/12/05 vs. Miami
- 140 1/1/06 vs. Tennessee 129 11/12/95 vs. Seattle

### FEWEST YARDS PENALIZED, OPPONENT -- Season

498 2009 636 2007

### 684 2006

### FEWEST YARDS PENALIZED, OPPONENT -- Game

- 0 12/14/97 at Buffalo
- 0 12/24/11 at Tennessee 4 12/22/13 vs. Tennessee
- 4 12/22/13 vs. Tennessee 5 11/29/09 at San Francisco
- 5 11/25/05 00 50011

### SACKS

- MOST SACKS -- Season 57 1999
  - 48 1997 47 2005

### MOST SACKS -- Game

- 9 11/7/99 at Atlanta
- 7 9/16/07 vs. Atlanta 7 11/9/08 at Detroit
  - 11/9/06 at Detion

### MOST SACKS, OPPONENT -- Season

71 2014 63 2001

### MOST SACKS, OPPONENT -- Game

- 10 9/14/14 at Washington 8 12/9/01 at Cincinnati.
- 8 12/9/01 at Cincinnati, 8 12/16/01 at Cleveland
- 7 In 10 games, last 11/30/14 vs NYG

### MOST CONSECUTIVE GAMES WITH

### NO SACKS ALLOWED

2 12/9/07 vs. Carolina through 12/16/07 at Pittsburgh



### **OPPONENT RECORDS / REGULAR SEASON**

YARDAGE/PUNTING

Andre Johnson, Hou. (11/18/12), O rushing, 273 receiving, O returns Reidel Anthony, T.B. (11/15/98), O rush, 126 receiving, 143 returns Josh Gordon, Cle. (12/1/13)

Eddie Drummond, Det. (11/14/04),

0 rushing, 0 receiving, 257 returns

0 rushing, 20 receiving, 234 returns

0 rush, 261 receiving, 0 returns

Andre Davis, Hou. (12/30/07),

(rushing and receiving)
273 Andre Johnson, HOU (11/18/12), 0 rushing, 273 receiving
261 Josh Gordon, Cle. (12/1/13) 0 rush, 261 receiving, 0 returns
239 Chris Johnson, TEN (11/1/09), 209 rushing, 11 receiving

0 rushing, 211 receiving

123 rushing, 86 receiving

Chris Gardocki, Cleveland,

Kyle Richardson, Baltimore,

(12/3/00),517 yards

(9/20/98), 491 yards, Chad Stanley, Houston, (12/7/03), 419 yards,

(11/27/11), 436 yards

HIGHEST GROSS PUNTING AVERAGE

Brett Hartmann, Houston,

Craig Hentrich, Ten. (11/4/01),

Mat McBriar, Dallas (9/10/06),

Josh Miller, Pittsburgh (12/2/99),

Brian Moorman, Buf. (9/12/04),

Josh Miller, Pittsburgh (12/2/99),

Kyle Larson, Cincinnati (10/9/05)

Craig Hentrich, Ten. (11/5/06),

Rich Camarillo, Hou. (9/3/95),

Josh Miller, Pit. (11/18/01),

Chris Gardocki, Pit. (9/18/06),

Dustin Colquitt, K.C. (9/8/13),

228 rushing, 11 receiving Terrell Davis, DEN (10/25/98), 136 rushing, 76 receiving Albert Connell, WAS (10/22/00),

Eddie George, TEN (10/16/00),

167 rushing, 42 receiving Darren McFadden, OAK (12/12/10),

(rushing, receiving and returns)

ALL PURPOSE YARDS

YARDS FROM SCRIMMAGE

273

269

261

257

254

212

211

209

209

MOST PUNTS

12

10

10

10

57.5

53.2

52.7

(minimum 4 punts)

4 punts

5 punts

6 punts

net 68

net 55.

net 75

net 73

9 punts,

8 punts,

8 punts

9 punts

MOST PUNTS INSIDE THE 20

LONGEST PUNTS

80

75

75

73

5

5

5

5

RETURNS

Jacoby Jones, HOU (11/27/11)

Dexter McCluster, K.C. (9/8/13) Winslow Oliver, CAR (9/29/96), Andre Hastings, PIT (11/17/96),

Eddie Drummond, DET (11/14/04),

Craig Yeast, CIN (9/17/00),

Steve Smith, CAR (9/7/03),

Marc Mariani, TEN (12/24/11),

Trindon Holliday, HOU (9/16/12)

Eddie Drummond, DET (11/14/04),

Darius Reynaud, TEN (12/30/12),

Jacoby Jones, HOU (11/27/11),

Roscoe Parrish, BUF (11/26/06),

Eddie Drummond, DET (11/14/04) Peter Warrick, CIN (12/17/00),

Terrence Wilkins, IND (9/24/06),

Roscoe Parrish, BUF (11/26/06)

Darius Reynaud, TEN (12/30/12),

Peter Warrick, CIN (12/17/00),

Chris Carr, TEN (11/16/08)

7 times, last Davone Bess,

MarTay Jenkins, ARI (12/10/00),

Nate Jacquet, MIN (12/23/01),

Andre Davis, HOU (12/30/07),

Glyn Milburn, CHI (9/6/98),

Adam Jones, TEN (11/20/05),

Andre Davis, HOU (12/30/07),

Aaron Bailey, IND (12/10/95),

Jason Sehorn, NYG (12/23/00),

Chad Simpson, IND (12/17/09),

Glyn Milburn, CHI (9/6/98),

38 yards (onside kick),

 104t
 Andre Davis, HOU (12/30/07)

 97t
 Andre Davis, HOU (12/30/07)

 95t
 Aaron Bailey, IND (12/10/95)

HIGHEST KICKOFF RETURN AVERAGE

5 for 234 yards

3 for 130 yards

5 for 197 yards

Andre Davis, HOU (12/30/07),

Corey Harris, BAL (11/28/99),

Glyn Milburn, CHI (9/6/98),

Justin Miller, N.Y. Jets (10/8/06),

Eddie Drummond, DET (11/14/04),

MOST PUNT RETURNS

MOST PUNT RETURN YARDS

6 returns

3 returns

7 returns

2 returns

LONGEST PUNT RETURNS

(minimum 3 returns)

MOST FAIR CATCHES

HIGHEST PUNT RETURN AVERAGE

3 for 160 yards

6 for 199 yards

3 for 87 yards

CLE (12/1/13)

MOST KICKOFF RETURNS

193 yards,

155 yards,

172 yards

5 returns

5 returns

6 returns

95 yards,

88 yards,

93 vards

(minimum 3 returns)

LONGEST KICKOFF RETURNS

MOST KICKOFF RETURN TOUCHDOWNS

97 and 104 yards

MOST KICKOFF RETURN YARDS

7

6

6

6

6

6

6

6

199

160

116

104

83t

82t

82t

82t

53.3

33.2

29.0

7

3

8

8

8

234

197

196

2

1

1

1

1

46.8

43.3

39.4

### PASSING

### MOST YARDS PASSING 527

- Matt Schaub, Hou. (11/18/12, 43 of 55)
- Drew Brees, N.O. 445 (11/4/07, 35 of 49) 440
- Peyton Manning, Ind. (9/25/00, 23 of 36) 419
- Carson Palmer, Ari. (11/17/13, 30 of 42) Jon Kitna, Dal. 379
- (10/31/10, 34 of 49) 377
- Philip Rivers, S.D. (9/28/14, 29 of 39) 370 Andrew Luck, Ind.
- (9/21/14, 31 of 39)
- Brandon Weeden, Cle. 370 (12/1/13, 24 of 40)

### MOST PASS ATTEMPTS

- Matt Schaub, Hou. (11/18/12) Vinny Testaverde, Bal. (11/24/96), 55
- 50
- Rich Gannon, K.C. (11/9/97), 50 50
- Shane Matthews, Was. (11/10/02), Peyton Manning, Ind. (12/10/06) Dan Marino, Miami (10/12/98), 50
- 49
- Drew Brees, N.O. (11/4/07) 49
- 49 Jon Kitna, Dallas (10/31/10)

### MOST PASS COMPLETIONS

- Matt Schaub, Hou. (11/18/12) 43
- Drew Brees, N.O. (11/4/07) Jon Kitna, Dallas (10/31/10) 35 34
- 33
- 31
- Peyton Manning, Ind. (10/3/10) Andrew Luck, Ind. (9/21/14), Vinny Testaverde, Bal. (11/24/96), 31
- Drew Brees, N.O. (10/2/11) 31

### MOST CONSECUTIVE PASS COMPLETIONS

- Chad Henne, Miami (12/13/09) Kurt Warner, Ari. (9/20/09) 17 15
- Philip Rivers, S.D. (10/20/13) 14
- Tom Brady, N.E. (12/27/09) 14
- 13
- Peyton Manning, Ind. (12/17/09) Andrew Luck, Ind. (9/21/14), Vince Young, Ten. (11/1/09), Kirk Cousins, Was. (9/14/14) 12
- 12
- 12

### MOST TOUCHDOWN PASSES

- 5
- Steve McNair, Ten. (12/26/99), Tony Banks, Bal. (9/10/00), Matt Schaub, Hou. (11/18/12) Andrew Luck, Ind. (9/12/14), 5
- 5 4
- John Elway, Den. (12/3/95), 4
- 4
- Peyton Manning, Ind. (9/25/00), Peyton Manning, Ind. (12/2/07), Matt Hasselbeck, Sea. (10/11/09),
- Peyton Manning, Ind. (12/17/09), Tom Brady, N.E. (12/27/09), Russell Wilson, Sea. (9/22/13), 4
- 4
- 4

### MOST PASSES HAD INTERCEPTED

Jon Kitna, Dallas (10/31/10) 3 13 times, last JaMarcus Russell, Oakland (12/23/07)

### LONGEST PASS PLAYS

- Ryan Fitzpatrick (Buffalo) to 98t Terrell Owens (11/22/09)
- Brandon Weeden (Cleveland) to Josh Gordon (12/1/13 95t
- Carson Palmer (Arizona) to 91t Michael Floyd
- Jamie Martin (St. Louis) to Kevin Curtis (10/30/05) Matt Hasselbeck (Tennessee) to 83t 80t
- Kenny Britt (9/11/11) Trent Dilfer (Tampa Bay) to 79t
- Reidel Anthony (11/15/98) 77t Brad Johnson (Washington) to Albert Connell (10/22/00)

### **RUSHING/RECEIVING**

### MOST RUSHING YARDS

- Chris Johnson, Tennessee (11/1/09), 24 attempts 228
- Arian Foster, Houston 180 (1/2/10), 31 attempts Steven Jackson, St. Louis 179
- (10/30/05), 25 attempts 176
- (10/30/05), 25 attempts Shawn Alexander, Seattle (10/7/01), 31 attempts Chris Brown, Tennessee (9/9/07), 19 attempts 175

### MOST RUSHING ATTEMPTS

- Terry Allen, Washington (9/28/97), 122 yards Anthony Thomas, Chicago 36
- 33
- (1/6/02), 160 yards, Larry Johnson, Kansas City (12/31/06), 138 yards, Jerome Harrison, Cleveland 33
- 33
- (1/3/10), 127 yards, Arian Foster, Houston (10/30/11), 112 yards 33

### MOST RUSHING TOUCHDOWNS

- Terrell Davis, Denver (10/25/98), 3 3
- Travis Henry, Buffalo (9/14/03), Larry Johnson, K.C. (12/31/06), Mikel Leshoure, Detroit (11/4/12) 3
- 3
- 3 Knowshon Moreno, Denver (10/13/13)

### LONGEST RUN FROM SCRIMMAGE

- Chris Johnson, Tenn. (11/1/09) Joey Galloway, Seattle (11/12/95) Eddie George, Houston (9/8/96) 89t 86t
- 76

### LONGEST TD RUNS FROM SCRIMMAGE

- Chris Johnson, Tenn. (11/1/09) Joey Galloway, Seattle (11/12/95) Chris Johnson, Tenn. (11/1/09) 89 86
- 52

### MOST RECEPTIONS

- 15 14
- 14
- 14
- Reggie Wayne, IND (10/3/10) Tim Brown, OAK (12/21/97), David Boston, SD (10/5/03), Andre Johnson, HOU (11/18/12) Wes Welker, N.E. (12/27/09) Andre Johnson, Hou. (12/5/13) 13
- 13

### MOST RECEIVING YARDS

- Andre Johnson, Houston (11/18/12), 14 receptions 273
- 261
- (12/13/12), 14 receptions Josh Gordon, Cleveland (12/1/13), 10 receptions Albert Connell, Washington (10/22/00), 7 receptions Terrell Owens, Buffalo 211
- 197
- (11/22/09), 9 receptions 196
- Yancey Thigpen, Pittsburgh (10/26/97), 11 receptions, Reggie Wayne, Indianapolis
- 196 (10/3/10), 15 receptions
- 193 Amani Toomer, N.Y. Giants (12/23/00)
- Michael Floyd, Arizona 193 (11/17/13), 6 receptions

### MOST RECEIVING TOUCHDOWNS

3

3

98t

95t

91t

83t

80t

79t 77t 76t

73t

LONGEST RECEPTIONS

ELELVING TOUCHDOWNS Curtis Conway, CHI (10/15/95), Carl Pickens, CIN (12/1/96), Irving Fryar, PHI (10/12/97), Albert Connell, Was. (10/22/00), Santana Moss, Was. (10/1/06), Randy Moss, N.E. (12/27/09) 3 3 3

Terrell Owens (Buffalo) from

Ryan Fitzpatrick (11/22/09) Brandon Weeden (Cleveland) to Josh Gordon (12/1/13 Carson Palmer (Arizona) to

Michael Floyd Kevin Curtis (St. Louis) from Jamie Martin (10/30/05)

Kenny Britt (Tennessee) from Matt Hasselbeck (9/11/11) Reidel Anthony (Tampa Bay) from Trent Dilfer (11/15/98) Albert Connell (Washington) from Brad Johnson (10/22/00) Manie Marice (Talianapalic)

Marvin Harrison (Índíanapolis) from Peyton Manning (9/25/00) T.Y. Hilton (Indianapolis) from

Andrew Luck (11/23/14)

3



### **OPPONENT RECORDS / REGULAR SEASON**

### DEFENSE

### MOST INTERCEPTIONS

- Samari Rolle, TEN (12/26/99) 3 2 16 times, last Tashaun Gipson,
- CLE (10/19/14)

### MOST INTERCEPTION RETURN YARDS Dewayne Washington, Pit.

- 130 (11/22/98)
- 109 Zach Brown, Tenn.
- (12/30/12)
- Anthony Parker, St. Louis (10/20/96) 106

### LONGEST INTERCEPTION RETURN

- 97t Anthony Henry, Cleveland (12/16/01)
- 92t Anthony Parker, St. Louis (10/20/96) Adam Jones, Tennessee 83t
- (12/17/06) 82t Matt Giordano, St. Louis
- (10/6/12)

### INTERCEPTIONS RETURNED FOR A TD Dewayne Washington, Pit.

### 2 (11/22/98)

- 2 Żach Brown, Tenn.
- (12/30/12)

### MOST SACKS

- Ryan Kerrigan, WAS (9/14/14) 4.0
- Connor Barwin, HOU (11/27/11) 4.0
- John Abraham, ATL (12/15/11) 3.5 3.0 16 times, last J.J. Watt,
- HOU (12/28/14)

### DEFENSE

### **MOST TACKLES**

- Stephen Tulloch, TEN (12/5/10) Keith Brooking, ATL (12/28/03), Jonathan Joseph, CIN (11/2/08), 17 15
- 15 Jerod Mayo, N.E. (12/27/09) 15

### MOST FORCED FUMBLES

2 8 times, last John Abraham, Atlanta (12/15/11)

### MOST FUMBLE RECOVERIES

- Bobby Houston, NYJ (9/17/95), 2 2
- Samari Rolle, TEN (9/23/01), Kimo von Oelhoffen, PIT (11/18/01), 2
- 2 Ray Lewis, BAL (12/28/08)

### SCORING

### POINTS

- 19 Jeff Reed, Pittsburgh (12/1/02), 6 FGs, 1 PAT 11 times, last Knowshon Moreno, 18
- Denver (10/13/13), 3 TDs

### TOUCHDOWNS

13 times, last Knowshon Moreno, 3 Denver (10/13/13), 3 rush

### KICKING

### FIELD GOALS

- 6 Jeff Reed, Pittsburgh (12/1/02)
- 5 Adam Vinatieri, N.E. (9/22/96) (OT),
- Matt Stover, Baltimore (10/8/00) 5

### EXTRA POINTS 6

- Todd Peterson, Seattle
- (11/12/95), 6 Kris Brown, Houston
- (12/30/07)
- 6 Phil Dawson, San Francisco
- (10/27/13)Steven Hauschka, Seattle 6 (9/22/13)

### LONGEST FIELD GOALS

- *63 Jason Elam, Denver (10/25/98) *Tied NFL Record
- Blair Walsh, Min. (9/9/12)
- 54 Ryan Longwell, Min. (11/23/08)
- 53 Al Del Greco, Houston (10/1/95),
- Gary Anderson, Min. (12/20/98), Neil Rackers, Houston (11/27/11) 53
- 53

### MOST BLOCKED KICKS (FGs, PATs)

1 13 times, last Bernard Pollard, Tennessee (12/22/13), PAT

