

### Seahawks Travel East to New England for the First Time Since the 2004 Season

## PATRIOTS

### **2016 SCHEDULE**

Prese	Preseason (3-1)					
Day	Date	Opponent	Time (PT)	TV		
Sat.	8/13	at Kansas City	W	17-16		
Thu.	8/18	Minnesota	L	18-11		
Thu.	8/25	Dallas	W	27-17		
Thu.	9/1	at Oakland	W	23-21		
Regu	lar Seaso	on (5-2-1)				
Day	Date	Opponent	Time (PT)	TV		
Sun.	9/11	Miami	W	12-10		
Sun.	9/18	at Los Angeles	L	9-3		
Sun.	9/25	San Francisco	W	37-18		
Sun.	10/2	at N.Y. Jets	W	27-17		
Sun.	10/9	Bye Week				
Sun.	10/16	Atlanta	W	26-24		
Sun.	10/23	at Arizona	T (ot)	6-6		
Sun.	10/30	at New Orleans	L	25-20		
Mon.	11/7	Buffalo	W	31-25		
Sun.	11/13	at New England	5:30 p.m.	NBC		
Sun.	11/20	Philadelphia	1:25 p.m.	CBS		
Sun.	11/27	at Tampa Bay*	1:05 p.m.	FOX		
Sun.	12/4	Carolina*	5:30 p.m.	NBC		
Sun.	12/11	at Green Bay*	1:25 p.m.	FOX		
Thu.	12/15	Los Angeles	5:25 p.m. N	BC/NFL		
Sat.	12/24	Arizona	1:25 p.m.	FOX		
Sun.	1/1/17	at San Francisco*	1:25 p.m.	FOX		
*Game time subject to NFL Flexible Scheduling						

### **TABLE OF CONTENTS**

#### Page Note

- 2 What to Look for vs. New England
- 3 Series vs. New England
- 4 Roster Notes, Home Sell Outs, False Starts
- 5 **Team Notes**
- **Russell Wilson** 6-8
- 9 Cliff Avril, Earl Thomas, Team Notes
- Richard Sherman, Steven Hauschka, Team 10
- 11-12 Seahawks in prime time, Team Notes
- Pete Carroll 13
- 14 Doug Baldwin, Jimmy Graham, Team Notes
- 15 Home Attendance Records, Travel Info, 12 Flag
- Paul Allen's 20th Season as Chairman 16
- Kenny Easley for Pro Football Hall of Fame 17
- 18-19 Statistics
- 20-23 Transactions, Participation Chart, How Built
- 24-26 Rosters, Depth Chart, Pronunciation Guide

#### Seahawks at Patriots Sunday, November 13 5:30 p.m. (PT), NBC **Gillette Stadium**



November 8, 2016

Seattle makes its second-straight appearance in prime time as it takes on New England this Sunday night. Kickoff is set for 5:30 p.m. (PT). The Seahawks are 17-10-1 in their last 28 road games dating back to 2013.

Winners of 24, with one tie, of their last 34 games, 47, with one tie, of their last 64, and 56, with one tie, of their last 80 dating back to the final half of the 2011 season, the Seahawks hold a 48-28-1 record in prime time games, a 19-13-1 record in Sunday night games and hold a 16-3-1 mark in prime time games under Pete Carroll since 2010.

Seattle and New England have split the 16 meetings in the regular season with Seattle winning the last contest, 24-23, on October 14, 2012 in Seattle.

The game will be televised on NBC (channel 5 in Seattle) and broadcast on 710 ESPN Seattle, KIRO Radio 97.3 and Westwood One. On NBC, AI Michaels will serve as the play-by-play man and will be joined in the booth by Cris Collinsworth with Michele Tafoya on the sidelines. On 710 ESPN Seattle and KIRO Radio 97.3 FM is former Seahawks receiver Steve Raible in his 35th year of broadcasting, joined by Hall of Famer Warren Moon with Jen Mueller on the sidelines. Calling the action on Westwood One will be Kevin Kugler and James Lofton.

### THIS WEEK'S SCHEDULE

#### Wednesday, November 9

TBD	Patriots Head Coach Bill Belichick conference call			
1:25 p.m.	Head Coach Pete Carroll press conference			
1:30 p.m.	Patriots player conference call			
1:40 p.m.	CB Richard Sherman available			
2:45 p.m.	Practice*			
	Darrell Bevell, coaches available after practice			
Thursday, Nover	mber 10			
12:30 p.m.	QB Russell Wilson available			
12:45 p.m.	Open locker room			
1:45 p.m.	Practice*			
	Kris Richard, coaches available after practice			
Friday, Novemb	er 11			
12:30 p.m.	Practice* & Travel Day			
2:00 p.m.	Coach Carroll available; no player availability			
Saturday, November 12				
	No media availability			
Sunday, Noveml	ber 13			
5:30 p.m.	Seahawks at Patriots			
Monday, Novem	nber 14			
TBD	Head Coach Pete Carroll press conference			
*Local TV cameras may shoot the first 5-10 minutes of practice				
MA DOODE LINE A	05 000 0000 Ltay 405 000 0007			

## What to Look for...



#### Team

\*Seattle's defense **spent 46:21 on the field** at Arizona (10/23), the **11th-highest total in a regular season game** since possession time was first tracked in 1977. **Kelcie McCray's** 108 total snaps (95 defense, 13 special teams) that day are an NFL season-high.

\*Seattle has a streak of 96 games (including playoffs) where it has led or been within one score in the fourth quarter. The last time the Seahawks were not in the lead or within a score in the fourth quarter was at Pittsburgh (9/18/11), a 24-0 loss.

\*Seattle has led the NFL in points allowed during a span of unprecedented combined scoring numbers in league history. Last season's 11,680 combined points scored in games was the second-most in NFL history, while the Seahawks led the league in scoring defense for the fourth-consecutive season.

\*This season Seattle ranks third in scoring defense, allowing 134 points (16.8 ppg).

#### Pete Carroll

\*Needs two more wins to reach 100 regular season wins, and become the 39th head coach to reach that mark in NFL history.

#### **Russell Wilson**

\*Since becoming a Day 1 starter his rookie season, and not missing a start, Wilson became the fastest quarterback to win 50 games in NFL history.

\*With a win this weekend, Wilson will move in to third-place for most wins by a quarterback in his first five seasons with 52 wins (playing in only his 73rd game).

Most Wins in a QB's First	st Five Seaso	ons
Matt Ryan, Atl	56	
Joe Flacco, Bal	54	
Russell Wilson, Sea	51	
Ben Roethlisberger, Pit	51	
Andy Dalton, Cin	50	
Tom Brady, NE	48	

Tom Brady, NE48Dan Marino, Mia48

\*With a start this Sunday, he will have started every game played with 83 (73 regular season, 10 postseason).

\*Facing San Francisco (9/24), passed Jim Zorn for third-place on Seattle's all-time touchdown passes list (currently has 113).

\*Needs 129 rushing yards to move in to eighth-place on Seattle's all-time rushing yards list with 2,613.

\*Facing Buffalo (11/7), threw for 282 yards with two touchdowns and no interceptions, giving him 26 games with multiple touchdown passes and no interceptions, the most by a player in his first five seasons in NFL history.

#### Doug Baldwin

\*Needs 62 yards to move in to fifth-place on Seattle's all-time receiving yards list with 4,458.

\*At Los Angeles (9/18), passed Joey Galloway for sixth-place on Seattle's all-time receptions list (currently has 318).

\*Needs four touchdowns to move in to fifth-place on Seattle's all-time receiving touchdowns list with 35.

\*Needs four touchdowns to move in to 10th place on Seattle's all-time total touchdowns list with 35.

\*Set career-highs in catches (73), yards (1,023) and touchdowns (franchise-record and NFL-leading 14) last season.

#### **Christine Michael**

\*Set career-highs in rushing yards (447) and touchdowns (6) this season.

#### **Michael Bennett**

\*Needs 1.0 sack to move in to ninth-place on Seattle's all-time sacks list with 29.5.

#### **Earl Thomas**

\*Ranks in sixth-place in franchise history with 23 interceptions.

\*Ranks first in franchise history with 104 straight starts for a defensive player (Cortez Kennedy - 100).

\*With a start this Sunday, he will have started every game played with 117 (105 regular season, 12 postseason).

#### Steven Hauschka

\*With a field goal this Sunday, he will have made at least one FG in 12 straight games, the second-longest streak in club history. \*Needs three more field goals made to set the franchise-mark with 160 field goals made (Norm Johnson - 159).

\*With his points vs. Buffalo (11/7), he has scored in 86 consecutive games, a franchise-record.

#### **Richard Sherman**

\*Ranks fifth in Seattle history with 29 interceptions.

#### Jon Ryan

\*With an appearance this Sunday, will break Chris Gray's franchise-record streak of 135 consecutive games played with 136 games played for Seattle.

## Series vs. New England 🥭

#### **Regular Season, Series tied 8-8**

	1 364301	i, Serie	<u>s tied 8-8</u>	
October 9, 1977	L	@	31-0	45,929
September 21, 1980	L		37-31	61,035
December 19, 1982	L		16-0	53,457
December 18, 1983	W		24-6	59,688
September 16, 1984	L	@	38-23	43,140
November 17, 1985	L		20-13	60,345
September 21, 1986	W	@	38-31	58,977
December 4, 1988	L	@	13-7	59,068
September 24, 1989	W	@	24-3	48,025
October 7, 1990	W	@	33-20	39,735
September 20, 1992	W	@	10-6	42,327
September 19, 1993	W	@	17-14	50,392
October 24, 1993	W	-	10-9	56,526
October 17, 2004	L	@	30-20	68,756
December 7, 2008	L		24-21	68,077
October 14, 2012	W		24-23	68,137
Record in Seattle				
Kingdome				2-3
CenturyLink Fie	ld			1-1
Record at New England	<u>d</u>			5-4
Foxboro Stadiu	m			5-3
Gillette Stadiun				
Current Streaks				
Longest Win Streaks				
Seahawks				5 1989-93
Patriots				
Last Game Played in	C l			22 (10 (14 (12)
			4. Patriots	73110/14/17
Seattle				
New England .				
New England . Total Points in Series	Patri	ots 30,	, Seahawks	20 (10/17/04)
New England . <u>Total Points in Series</u> Seahawks	Patri	ots 30,	. Seahawks	20 (10/17/04)
New England . <u>Total Points in Series</u> Seahawks Patriots	Patri	ots 30,	. Seahawks	20 (10/17/04)
New England . <u>Total Points in Series</u> Seahawks	Patri	ots 30,	. Seahawks	20 (10/17/04)
New England . <u>Total Points in Series</u> Seahawks Patriots	Patri   pry	ots 30, 	. Seahawks	20 (10/17/04) 295 (18.4) 321 (20.1)
New England . <u>Total Points in Series</u> Seahawks Patriots Largest Margin of Victor	Patri	ots 30,	. Seahawks	20 (10/17/04) 295 (18.4) 321 (20.1) 24-3 (9/24/89)
New England . <u>Total Points in Series</u> Seahawks Patriots <u>Largest Margin of Victo</u> Seahawks	Patri	ots 30,	. Seahawks	20 (10/17/04) 295 (18.4) 321 (20.1) 24-3 (9/24/89)
New England . <u>Total Points in Series</u> Seahawks Patriots <u>Largest Margin of Victo</u> Seahawks Patriots	Patri 	ots 30,	Seahawks 21 points, 2 31 points, 3	20 (10/17/04) 295 (18.4) 321 (20.1) 24-3 (9/24/89) 31-0 (10/9/77)
New England . Total Points in Series Seahawks Patriots Largest Margin of Victor Seahawks Patriots Combined Points Highest	Patri	ots 30,	Seahawks 21 points, 2 31 points, 3 :le win 38-3	20 (10/17/04) 295 (18.4) 321 (20.1) 24-3 (9/24/89) 31-0 (10/9/77) 81 on 9/21/86)
New England . Total Points in Series Seahawks Patriots Largest Margin of Victor Seahawks Patriots Combined Points Highest Lowest16 to	Patri	ots 30,	Seahawks 21 points, 2 31 points, 3 :le win 38-3	20 (10/17/04) 295 (18.4) 321 (20.1) 24-3 (9/24/89) 31-0 (10/9/77) 81 on 9/21/86)
New England . Total Points in Series Seahawks Patriots Largest Margin of Victo Seahawks Patriots Combined Points Highest Lowest16 for	Patri	ots 30,  ) (Seatt st: Sea	. Seahawks 21 points, 2 31 points, 3 31 points, 3 :le win 38-3 ttle win 10-	20 (10/17/04) 295 (18.4) 321 (20.1) 24-3 (9/24/89) 31-0 (10/9/77) 31 on 9/21/86) -6 on 9/20/92)
New England . Total Points in Series Seahawks Patriots Largest Margin of Victor Seahawks Patriots Combined Points Highest Lowest 16 to Shutouts Seahawks	Patri 	ots 30,  ) (Seatt st: Sea	Seahawks 21 points, 2 31 points, 3 :le win 38-3 ttle win 10-	20 (10/17/04) 295 (18.4) 321 (20.1) 24-3 (9/24/89) 31-0 (10/9/77) 81 on 9/21/86) -6 on 9/20/92) None
New England . Total Points in Series Seahawks Patriots Largest Margin of Victor Seahawks Patriots Combined Points Highest Lowest16 for Shutouts Seahawks Patriots		ots 30,  ) (Seatt st: Sea  on 10/	, Seahawks 21 points, 2 31 points, 2 31 e win 38-3 ttle win 10- 59/77 & 16-	20 (10/17/04) 295 (18.4) 321 (20.1) 24-3 (9/24/89) 31-0 (10/9/77) 31 on 9/21/86) -6 on 9/20/92) None 0 on 12/19/82
New England . Total Points in Series Seahawks Patriots Largest Margin of Victor Seahawks Patriots Combined Points Highest Lowest16 to Shutouts Seahawks Patriots Patriots		ots 30,  ) (Seatt st: Sea  on 10/ ar Seas	. Seahawks 21 points, 2 31 points, 2 31 points, 3 31 e win 38-3 ttle win 38-3 ttle win 10- 	20 (10/17/04) 295 (18.4) 321 (20.1) 24-3 (9/24/89) 31-0 (10/9/77) 81 on 9/21/86) -6 on 9/20/92) None 0 on 12/19/82 
New England . Total Points in Series Seahawks Patriots Largest Margin of Victor Seahawks Patriots Combined Points Highest Lowest16 for Shutouts Seahawks Patriots Patriots Patriots Patriots	Patri 	ots 30,  ) (Seatt st: Sea  on 10/ ar Seas	. Seahawks 21 points, 2 31 points, 2 31 points, 3 31 e win 38-3 ttle win 38-3 ttle win 10- 0/77 & 16- on)	20 (10/17/04) 295 (18.4) 321 (20.1) 24-3 (9/24/89) 31-0 (10/9/77) 31 on 9/21/86) -6 on 9/20/92) None 0 on 12/19/82 2-1 1-0
New England . Total Points in Series Seahawks Patriots Largest Margin of Victor Seahawks Patriots Combined Points Highest Lowest16 for Shutouts Seahawks Patriots Patriots Patriots Patriots Patriots With Seattle With N.Y. Jets .		ots 30,  ) (Seatt st: Sea on 10/ ar Seas	Seahawks 21 points, 2 31 points, 2 31 points, 2 31 points, 2 31 points, 2 30 30 4 30 5 9/77 & 16- 5 5 5 5 5 5 5 5 5 5 5 5 5 5 5 5 5 5 5	20 (10/17/04) 295 (18.4) 321 (20.1) 24-3 (9/24/89) 31-0 (10/9/77) 31 on 9/21/86) -6 on 9/20/92) None 0 on 12/19/82 
New England . Total Points in Series Seahawks Patriots Largest Margin of Victor Seahawks Patriots Combined Points Highest Lowest16 for Shutouts Seahawks Patriots Patriots Pete Carroll vs. Patriot With Seattle With N.Y. Jets . Playoffs		ots 30,  ) (Seatt st: Sea  on 10/ ar Seas	, Seahawks 21 points, 2 31 points, 2 31 points, 3 31 e win 38-3 ttle win 38-3 ttle win 10- 9/77 & 16- 50n)	20 (10/17/04) 295 (18.4) 321 (20.1) 24-3 (9/24/89) 31-0 (10/9/77) 81 on 9/21/86) -6 on 9/20/92) None 0 on 12/19/82 
New England . Total Points in Series Seahawks Patriots Largest Margin of Victor Seahawks Patriots Combined Points Highest Lowest 16 for Shutouts Seahawks Patriots Pete Carroll vs. Patriots With Seattle With N.Y. Jets . Playoffs Bill Belichick vs. Seaha	Patri	ots 30,  (Seatt st: Sea on 10/ ar Seas  gular So	. Seahawks 21 points, 2 31 points, 2 31 points, 3 31 e win 38-3 ttle win 38-3 ttle win 10- 9/77 & 16- on) 9/77 & 16- on)	20 (10/17/04) 295 (18.4) 321 (20.1) 24-3 (9/24/89) 31-0 (10/9/77) 81 on 9/21/86) -6 on 9/20/92) None 0 on 12/19/82 2-1 1-0 1-1 0-1 3-2
New England . Total Points in Series Seahawks Patriots Largest Margin of Victor Seahawks Patriots Combined Points Highest Combined Points Highest Seahawks Patriots Patriots Pete Carroll vs. Patriot With Seattle With N.Y. Jets . Playoffs Bill Belichick vs. Seaha With Cleveland		ots 30, (Seatt st: Sea on 10/ ar Seas	. Seahawks 21 points, 2 31 points, 2 31 points, 3 31 e win 38-3 ttle win 38-3 ttle win 10- 9/77 & 16- 00) 9/77 & 16- 00)	20 (10/17/04) 295 (18.4) 321 (20.1) 24-3 (9/24/89) 31-0 (10/9/77) 31 on 9/21/86) -6 on 9/20/92) None 0 on 12/19/82 2-1 1-0 1-1 0-1 3-2 1-1
New England . Total Points in Series Seahawks Patriots Largest Margin of Victor Seahawks Patriots Combined Points Highest Lowest 16 for Shutouts Seahawks Patriots Pete Carroll vs. Patriots With Seattle With N.Y. Jets . Playoffs Bill Belichick vs. Seaha	Patri	ots 30,  ) (Seatt st: Sea on 10/ ar Seas  gular Seas	, Seahawks 21 points, 2 31 points, 3 31 poin	20 (10/17/04) 295 (18.4) 321 (20.1) 24-3 (9/24/89) 31-0 (10/9/77) 31-0 (10/9/77) 31 on 9/21/86) -6 on 9/20/92) None 0 on 12/19/82 2-1 

### Head - to - Head Comparison

2016 Regular Season	<u>Seahawks</u>	<b>Patriots</b>
Record	5-2-1	7-1
Total Yards Gained	2,657	3,042
Total Offense (NFL Rank)	332.1 (26)	380.3 (7)
Rush Offense	75.4 (30)	116.4 (8)
Pass Offense	256.8 (13)	263.9 (9)
Points Per Game	20.3 (23)	27.1 (6)
Total Yards Allowed	2,661	2,833
Total Defense	332.6 (9)	354.1 (15)
Rush Defense	98.8 (12)	101.6 (15)
Pass Defense	233.9 (10)	252.5 (18)
Points Allowed/Game	16.8 (3)	16.5 (2)
Possession Avg.	28:19	30:24
Sacked/Yds. Lost	16/148	17/104
Sacks Made/Yds. Lost	27/165	13/82
Interceptions By	6	5
Penalties/Yds.	65/575	52/495
Punts/Avg.	41/43.9	35/44.0
Turnover Differential	+2 (T12)	+3 (T8)

2016 Stat Leaders						
	Seahawks Patriots					
Rushing	Christine Michael	LeGarrette Blount				
	447 (112-4.0-6)	609 (161-3.8-9)				
Passing	Russell Wilson	Tom Brady				
	2,094 (267-178-7-2-95.9)	1,319 (134-98-12-0-133.9)				
Receiving	Doug Baldwin	Julian Edelman				
	570 (44-13.0-2)	358 (41-8.7-1)				
Scoring	Christine Michael	LeGarrette Blount				
(Non kicker)	42	54				
Sacks	Cliff Avril	Jabaal Sheard				
	9.0	3.5				
Int.	Richard Sherman	three tied with				
	3	1				
Punting	Jon Ryan	Ryan Allen				
	45.0/39.4 net (14 ln20)	44.0/41.0 net (13 ln20)				
Kicking	Steven Hauschka	Stephen Gostkowski				
	60 (15/17 FG, 15/17 PAT)	57 (11/14 FG, 24/26 PAT)				
	<u>Seahawks</u>	<u>Patriots</u>				
Rushing	Chris Warren	John Stephens				
Yards	36-174-4.5-1	31-121-3.9-0				
	9/19/93	12/4/88				
Passing	Matt Hasselbeck	Tony Eason				
Yards	50-27-349-0-2	45-26-414-3-0				
	10/17/04	9/21/86				
Receiving	Koren Robinson	Stanley Morgan				
Yards	9-150-16.7-0	7-161-23.0-3				
	10/17/04	9/21/86				
	-, , ,	-, ,				

## **Team Notes**



## **117** CONSECUTIVE SELL OUTS

Since the Seahawks trip to Super Bowl XL, NFC West crowns from 2004-07, 2010 and 2013-14, a Super Bowl XLVIII championship and Super Bowl XLIX appearance, Seattle's fans do not want to miss out on seeing their team in action. Since 2003, all but one game has sold out, giving the team 117 consecutive sell outs entering Week 10 of the 2016 season, including playoffs.

Fans set the CenturyLink Field attendance record vs. Buffalo (69,084) in Week 9.

For the third-consecutive year, Seattle posted at least a 99.5% season ticket renewal rate while selling all 61,000 available season tickets.

Training Camp presented by Safeway practices open to the public also sold out. In all, more than 34,000 fans attended the team's 12 open camp sessions.

## **150** OPPONENT FALSE STARTS AT HOME

Armed with the loudest fans in the NFL, CenturyLink Field and the 12s lead the NFL with 150 false start penalties since the 2005 season.

**Opponent False Start Penalties at Home (2005-current)** 

	Games	Penalties	Average
Seattle Seahawks	92	150	1.63
Arizona Cardinals	85	141	1.66
Philadelphia Eagles	91	138	1.52
Houston Texans	93	134	1.44
Detroit Lions	92	133	1.45

## 82-34 NFC HOME RECORD SINCE 2002

One thing that has been a constant from the early days of the Kingdome through the championship years of CenturyLink Field is that the 12s have given that extra edge to the Seahawks when playing in the Puget Sound.

Seattle has the NFC's best home winning percentage since moving to the NFC in 2002 with an 82-34 record, and is one of two teams with 80-plus wins during that span.

NFC Best Home Record Since 2002				
Team	Record	Pct.		
Seattle	82-34	.707		
Green Bay	82-34-1	.705		
Minnesota	74-42	.638		
Atlanta	69-47	.595		
Philadelphia	68-47	.591		
Dallas	65-51	.560		
Chicago	64-52	.552		

## 56-23-1 RECORD IN LAST 80 GAMES

Seattle has compiled a 56-23-1 record since the final half of the 2011 regular season and in those 23 losses, the average margin of victory for the opponent has been 5.0 points (116 points).

The Seahawks largest defeat since Week 9 (11/6/11) of 2011 was a 10-point loss at Green Bay (9/20/15) last season.

## 1,522 ROSTER TRANSACTIONS SINCE 2010; 24 UNDRAFTED PLAYERS ON 53-MAN ROSTER

Since forming their relationship in 2010, General Manager John Schneider and Pete Carroll have put together the NFL's most competitive, deep and talented roster over the last six seasons. Always competing to uncover players that fit the team's mindset, Seattle has made roughly 1,522 roster moves since 2010.

As a result of the numerous transactions, Seattle has had 123 players play at least one NFL game, and 72 play at least 10 games after being released, traded or un-signed after their time with Seattle since 2010.

Of the 53 players on Seattle's roster, 24 originally entered the league as undrafted free agents (13 with Seattle) and the remaining 29 were drafted (two in the first-round, six in the second-round, eight in the third-round, four in the fourth-round, five in the fifth-round, three in the sixth-round, one in the seventh-round), including 23 drafted by Seattle (exceptions: Avril, Graham, Moore, Rubin, Tripp, Webb).

### 8th youngest roster in nfl; 24 undrafted players on roster

The Seahawks have the eighth-youngest NFL roster after finishing last season as the 18th-youngest (26 years, 340 days), and lead the league with 24 undrafted players on the 53-man squad.

Youngest NFL Rosters		<u>rs</u>	Teams with the Most Undrafted Players
Cleveland	25 years	248 days	24 Seattle
Los Angeles	25	257	21 San Diego
Denver	26	9	19 Indianapolis
Green Bay	26	24	19 Tampa Bay
Jacksonville	26	44	18 Chicago
Kansas City	26	47	18 Jacksonville
Tampa Bay	26	101	18 New Orleans
Seattle	26	156	18 Washington
Chicago	26	158	17 many tied

## Team Notes



## 96 straight games with lead or within one score in 4th quarter 10 point loss largest since '11

\* Seattle has a streak of 96 games (including playoffs) where it has led or been within one score in the fourth quarter. The last time the Seahawks were not in the lead or within a score in the fourth quarter was at Pittsburgh (9/18/11), a 24-0 loss. Seattle's NFL-record of holding a lead at some point in 62 straight games was snapped vs. St. Louis (12/27/15) last season.

\* The Seahawks largest defeat since Week 9 (11/6/11) of 2011 was a 10-point loss at Green Bay (9/20/15), a span of 49 games.

Largest Defeats Since Week 9 of 2011				
Deficit	Score	Opponent	Date	
10	27-17	at Green Bay	9/20/15	
9	30-21	at San Diego	9/14/14	
7	39-32	vs. Arizona	11/15/15	
7	30-23	vs. Dallas	10/12/14	
7	17-10	vs. Arizona	12/22/13	

### **4**-TIME DEFENDING LEADERS IN SCORING DEFENSE

Seattle has **led the NFL in scoring defense for four consecutive seasons** (2012-15), becoming the first defense in the Super Bowl era to accomplish that feat.

Cleveland led the league in scoring defense for a record five-straight seasons from 1953-57 in 12-game seasons.

Years	Team	PPG Avgs.
1953-57*	Cleveland Browns	13.5, 13.5, 18.2, 14.8, 14.3
2012-15	Seattle Seahawks	15.3, 14.4, 15.9, 17.3

\* 12-game season

### **4** YEARS OF DEFENSIVE CONSISTENCY; TOP-5 OFFENSE IN 2015

Seattle has led the NFL in points allowed during a span of unprecedented combined scoring numbers in league history. Last season's 11,680 combined points scored in games was the second-most in NFL history.

On the offensive side of the ball, Seattle's **fourth-ranked offense set the franchise-record with 6,058 yards last season** (378.6 per game), breaking 2014's mark of 6,012 yards. It was the fourth-time in franchise history, first since 2005, with a top-5 offense and Seattle's 26.4 points per game tied for fourth in the NFL, marking the fourth time in franchise history with a top-5 scoring offense, first since 2005. Seattle's 423 points last season were the **second-most in franchise history** (2005).

<u>Seahawks</u>	<u>2012</u>	<u>2013</u>	<u>2014</u>	<u>2015</u>
Record	11-5	13-3	12-4	10-6
Total Yards Gained	5,610	5,424	6,012	6,058
Total Offense (NFL Rank)	350.6 (17)	339.0 (17)	375.8 (9)	378.6 (4)
Rush Offense	161.2 (3)	136.8 (4)	172.6 (1)	141.8 (3)
Pass Offense	189.4 (27)	202.3 (26)	203.1 (27)	236.9 (20)
Points Per Game	25.8 (9)	26.1 (T8)	24.6 (10)	26.4 (T4)
Total Yards Allowed	4,899	4,378	4,274	4,668
Total Defense	306.2 (4)	273.6 (1)	267.1 (1)	291.8 (2)
Rush Defense	103.1 (10)	101.6 (T7)	81.5 (3)	81.5 (1)
Pass Defense	203.1 (6)	172.0 (1)	185.6 (1)	210.3 (2)
Points Allowed/Game	15.3 (1)	14.4 (1)	15.9 (1)	17.3 (1)
Possession Avg.	31:36	29:57	32:11	31:40
Sacked/Yds. Lost	33/203	44/272	42/242	46/271
Sacks Made/Yds. Lost	36/247	44/298	37/234	37/255
Interceptions By	18	28	13	14
Penalties/Yds.	110/890	128/1,183	130/1,009	117/1,007
Punts/Avg.	65/45.6	76/41.6	62/43.4	68/45.7
Turnover Differential	+13 (T5)	+20 (1)	+10 (4)	+7 (T5)

## **Russell Wilson**



## **101.0** CAREER PASSER RATING

Wilson is just one of three players with a passer rating over 100.0 since 2012 with a club-record 101.0 career rating (2nd in NFL history).

He has 35-career 100-plus passer rating games in 72 starts, with the last coming vs. Buffalo (11/7) with a 137.0 rating.

#### **Russell Wilson Career Passing**

Year	Att	Comp	Pct	Yards	TD	Int	Rating
2012	393	252	64.1	3,118	26	10	100.0
2013	407	257	63.1	3,357	26	9	101.2
2014	452	285	63.1	3,475	20	7	95.0
2015	483	329	68.1	4,024	34	8	110.1
2016	267	178	66.7	2,094	7	2	95.9
TOTAL	2,002	1,301	65.0	16,068	113	36	101.0

#### NFL Highest Passer Rating Since 2012

Rating
103.0
101.0
100.5
98.3

## **113** CAREER TOUCHDOWN PASSES

In the first 72 games of his career, Wilson has thrown 113 touchdown passes (third-most in club history) and the fifth-most in NFL history in a guarterback's first 72 games since being a Day 1 starter.

#### Most Passing TDs in a QB's First 72 Games, NFL History

157	Dan	Marino,	Mia
-----	-----	---------	-----

- 123 Peyton Manning, Ind
- 118 Andrew Luck, Ind
- Andy Dalton, Cin 117
- 113 **Russell Wilson, Sea**

## **31** HOME WINS TO BEGIN CAREER

Wilson is 31-5 at home during his career, ranking first in NFL history in home wins to begin a career.

In those games, he carries a 103.7 passer rating (2nd NFL history) completing 611 of 949 passes (64.4%) for 7,885 yards with 58 touchdowns and 16 interceptions.

Most QB	Home	Wins	to	Begin	а	Career

Player	Record
Russell Wilson, Sea	31-5
Joe Flacco, Bal	31-5
Matt Ryan, Atl	30-4
John Elway, Den	25-6
Ben Roethlisberger, Pit	24-8
Dan Marino, Mia	23-7

## **51** MOST WINS TO BEGIN A CAREER

Wilson's 51 regular season wins in his first 72 games to begin a career are an NFL record, and already rank tied for third in NFL history for most wins in a guarterback's first five seasons.

#### Most Regular Season Wins in a QBs First Five Seasons

Player	Years	Wins
Matt Ryan, Atl	2008-12	56
Joe Flacco, Bal	2008-12	54
Russell Wilson, Sea	2012-16	51
Ben Roethlisberger, Pit	2004-08	51
Andy Dalton, Cin	2011-14	50
Tom Brady, NE	2000-04	48
Dan Marino, Mia	1983-86	48

### f 8 combined 300-yard passing games

Wilson has thrown for eight combined 300-yard passing games, with a career-high 385 yards at Atlanta (1/13/13).

#### Wilson's 300-Yard Passing Games

385\* at Atlanta (1/13/13) 366\* at Carolina (1/17/16) 345 vs. Pittsburgh (11/29/15) 339 at Arizona (12/21/14) 320 at Carolina (9/8/13) 313 at St. Louis (10/19/14) 310 vs. New Orleans (12/2/13) 309 at N.Y. Jets (10/2/16)

\* NFC Divisional Playoff Game

## **Top-11** HOLDER OF QB RUSHING YARDS Wilson holds the top-11 marks for rushing yards by a quarter-

back in franchise history.

His career-high 122 yards at Washington (10/6/14) also marked the most yards by a quarterback in Monday Night Football history.

At St. Louis (10/19/14), Wilson also became the first player to record a 300-yard passing game and 100-yard rushing game in a single-game in NFL history. He threw for 313 yards and rushed for 106.

He has four-career 100-yard rushing games.

<u>Single-Game, N</u>	Aost Quarterback R	ushing	Yards, (	Club Hist	tory
Player	Opponent	Att.	Yds.	Avg.	TD
Russell Wilson	at Was (10/6/14)	11	122	11.1	1
Russell Wilson	NYG (11/9/14)	14	107	7.6	1
Russell Wilson	at StL (10/19/14)	7	106	15.1	1
Russell Wilson	at Ind (10/6/13)	13	102	7.8	0
Russell Wilson	at Buf (12/16/12)	9	92	10.2	3
Russell Wilson	at Ari (12/21/14)	6	88	14.7	1
Russell Wilson	at GB (9/20/15)	10	78	7.8	0
Russell Wilson	at Hou (9/29/13)	10	77	7.7	0
Russell Wilson	Ari (11/23/14)	10	73	7.3	0
Russell Wilson	at Chi (12/2/12)	9	71	7.9	0
Russell Wilson	at KC (11/16/14)	8	71	8.9	0

## **Russell Wilson**



## **2nd** ALL-TIME IN PASSER RATING

Russell Wilson's franchise-record 101.0 passer rating ranks second all-time in NFL history.

#### Highest Passer Rating, NFL History (min. 1,500 att.)

Player	Rating
Aaron Rodgers, GB	103.6
Russell Wilson, Sea	101.0
Tony Romo, Dal	97.1
Tom Brady, NE	97.0
Steve Young	96.8

## **2nd** All-time in home passer rating

Russell Wilson's **103.7 passer rating at home** ranks second all-time in NFL history.

#### Highest Passer Rating at Home, NFL History (min. 670 att.)

Player	Rating
Aaron Rodgers, GB	108.4
Russell Wilson, Sea	103.7
Drew Brees, NO	101.4
Steve Young	100.3
Peyton Manning	99.8

## **2nd** All-time td/int ratio

Russell Wilson's 3.14 TD/INT ratio ranks second all-time in NFL history.

Highest TD/INT Ratio, I	NFL Histor	<u>y (min. 1,</u>	500 att.)
Player	TDs	INTs	Ratio
Aaron Rodgers, GB	277	70	3.96
Russell Wilson, Sea	113	36	3.14
Tom Brady, NE	440	150	2.93
Derek Carr, Oak	70	28	2.50
Steve Young	232	107	2.17

## **3rd** All-time in home td/int ratio

Russell Wilson's **3.63 TD/INT ratio at home** ranks third alltime in NFL history.

Highest TD/INT Ratio at Home, NFL History (min. 670 att.)
---

TDs	INTs	Ratio	
152	30	5.07	
213	57	3.74	
58	16	3.63	
262	101	2.59	
277	109	2.54	
	152 213 <b>58</b> 262	152       30         213       57         58       16         262       101	152       30       5.07         213       57       3.74         58       16       3.63         262       101       2.59

## .715 WINNING PERCENTAGE

Wilson's .715 career winning percentage trails only four-time Super Bowl champion, Tom Brady.

Best Winning Percentage of Current Notable NFL Quarterbacks			
Player	Record	Winning Pct.	
Tom Brady, NE	176-51	.775	
Russell Wilson, Sea	51-20-1	.715	
Ben Roethlisberger, Pit	117-59	.665	
Aaron Rodgers, GB	84-43	.661	
Andy Dalton, Cin	53-30-2	.635	
Tony Romo, Dal	78-49	.614	
Andrew Luck, Ind	39-25	.609	
Joe Flacco, Bal	79-51	.608	
Matt Ryan, Atl	80-55	.593	
Alex Smith, KC	73-54-1	.574	
Drew Brees, NO	128-96	.571	

Player	Record	Winning Pct.
Cam Newton, Car	48-36-1	.571
Philip Rivers, SD	96-73	.568
Colin Kaepernick, SF	27-23	.540
Eli Manning, NYG	102-89	.534
Carson Palmer, Ari	86-80-1	.518
Jay Cutler, Chi	68-69	.496
Kirk Cousins, Was	15-17-1	.470
Matthew Stafford, Det	47-55	.461
Ryan Tannehill, Mia	33-39	.458
Derek Carr, Oak	17-24	.415
Jameis Winston, TB	9-15	.375
Case Keenum, LA	8-15	.348
Blake Bortles, Jac	10-27	.270

## 3, 31, 9 & 35 TEAM CAPTAINS

In a vote by teammates, Russell Wilson will be the offensive captain for the fourth time in his five seasons, Kam Chancellor will be the defensive captain for the second time, while Jon Ryan (third time) shares special teams captain duties with first-timer DeShawn Shead.

### **113** SEATTLE TOUCHDOWN PASSES

Russell Wilson ranks third in Seahawks history with 113 touchdown passes in his Seattle career.

#### Most Passing Touchdowns, Club History

1. 195	Dave Krieg	1980-91
2. 174	Matt Hasselbeck	2001-10
3. 113	Russell Wilson	2012-
4. 107	Jim Zorn	1976-84
5. 49	Jon Kitna	1997-00

## **Russell Wilson**



## **20** FOURTH-QUARTER/OVERTIME COMEBACKS IN 82 GAMES

Wilson has 20 fourth-quarter or overtime comeback victories in 82 career games (regular and postseason).

He has two game-winning drives this season, had three game-winning drives last season, and directed come-from-behind victories in the 2013 and 2014 NFC Championship Games to advance Seattle to the Super Bowl.

In 2012, Wilson threw a game-winning touchdown pass in the final two minutes of regulation or overtime three times (vs. Green Bay, vs. New England, at Chicago), the most ever by a rookie since at least the 1970 merger, and won another (vs. St. Louis) with a 1-yard touchdown run.

His **20 fourth-quarter comebacks rank first in the NFL** since the beginning of 2012.

Russell Wilson 4th Quarter/OT Comebacks			
Game	Score	Final	Play
vs. Green Bay (9/24/12)	trail 12-7	Won 14-12	24-yd. pass to Golden Tate at 0:00
vs. New England (10/14/12)	trail 23-17	Won 24-23	46-yd. pass to Sidney Rice at 1:18
at Chicago (12/2/12)	trail 14-10		14-yd. pass to Golden Tate at :24
	tied 17-17	Won 23-17 (ot)	13-yd. pass to Sidney Rice with 7:33 left in OT
vs. St. Louis (12/30/12)	tied 13-13	Won 20-13	1-yd. touchdown run at 1:39
at Washington (1/6/13)*	trail 14-13	Won 24-14	touchdown drive at 7:08
at Carolina (9/8/13)	trail 7-6	Won 12-7	43-yd. TD pass to Jermaine Kearse at 10:13
at Houston (9/29/13)	trail 20-6	Won 23-20 (ot)	45-yd. field goal drive with 3:19 left in overtime
vs. Tennessee (10/13/13)	tied 10-10	Won 20-13	29-yd. field goal drive at 11:23
vs. Tampa Bay (11/3/13)	trail 24-14	Won 27-24 (ot)	27-yd. field goal drive with 8:11 left in overtime
vs. San Francisco (1/19/14)^	trail 17-13	Won 23-17	35-yd. pass to Jermaine Kearse at 13:44
vs. Denver (9/21/14)	tied 20-20	Won 26-20	touchdown drive with 9:14 left in overtime
at Carolina (10/26/14)	trail 9-6	Won 13-9	23-yd. pass to Luke Willson at 0:47
vs. N.Y. Giants (11/9/14)	tied 17-17	Won 38-17	touchdown drive at 12:47
vs. St. Louis (12/28/14)	tied 6-6	Won 20-6	touchdown drive at 12:07
vs. Green Bay (1/18/15)^	tied 22-22	Won 28-22 (ot)	35-yd. pass to Jermaine Kearse with 11:41 left in OT
at Dallas (11/1/15)	trail 12-10	Won 13-12	24-yd. field goal drive at 1:04
vs. Pittsburgh (11/29/15)	trail 27-26	Won 39-30	30-yd. pass to Doug Baldwin at 8:12
at Minnesota (1/10/16)*	trail 9-0	Won 10-9	46-yd. field goal drive at 8:04
vs. Miami (9/11/16)	trail 10-6	Won 12-10	2-yd. pass to Doug Baldwin at 0:31
vs. Atlanta (10/16/16)	trail 24-23	Won 26-24	44-yd. field goal drive at 1:57

\* NFC Wild Card Game

^ NFC Championship Game

Russell Wilson, Sea20Matthew Stafford, Det18Matt Ryan, Atl17Andrew Luck, Ind16Tony Romo, Dal16

## **6-0** ON MONDAY NIGHT FOOTBALL

Russell Wilson has won his first six starts on Monday Night Football, joining Neil O'Donnell (7-0) and Bob Griese (6-0) as the only quarterbacks to win their first six-plus starts in Monday Night Football history. Seattle defeated Buffalo, 31-25, in Week 9.

#### **Quarterbacks to Win their First Six-Plus Starts on MNF**

Neil O'Donnell	7-0
Russell Wilson	6-0
Bob Griese	6-0

#### Most Wins as a Starting QB on MNF Without a Loss

7 Neil O'Donnell6 Russell Wilson

### **Team Notes Cliff Avril** Earl Thomas

2012



### **TDS ALLOWED WHEN DOWN 7+ POINTS**

Seattle's dominant defense rises to the occasion when trailing by seven-plus points to give the offense the opportunity to win ball games by creating turnovers, goal-line stands and forcing field goals by the opposition.

Fewest Total TDs Allowed Since 2012 When Trailing by 7+ Points			
Seattle	5		
New England	14		
Denver	25		
Fewest Rushing & Passing TDs Allowed Since			
When Trailing by 7+ Points			
Soattla	Л		

Seattle	4
New England	11
Cincinnati	19

## **12,156 TEAM RUSHING YARDS SINCE '11** Seattle leads the NFL with 12,156 team rushing yards since

2011 and has a streak of 64 of its last 81 games with 100 or more team rushing yards.

Seattle's franchise-record 25-game streak of 100-plus rushing yards was snapped vs. St. Louis (12/27/15).

#### Most Team Rushing Yards Since 2011, NFL

Team	Yards
Seattle	12,156
Carolina	11,766
Buffalo	11,754
Minnesota	11,629
San Francisco	11,449

## **116** CONSECUTIVE GAMES STARTED

Five-time Pro Bowler and three-time first-team AP All-Pro Earl Thomas ranks first in Seattle history with 104 consecutive games started for a defensive player. Including postseason, he has never missed a game, starting all 116 games.

#### **Consecutive Games Started, Defensive Player, Club History**

- 104 Earl Thomas
- 100 Cortez Kennedy
- 92 Jacob Green
- 92 **Eugene Robinson**
- 89 John Harris

### **Consecutive Games Started Among Safeties**

#### **Active Players, NFL**

109	Glover Quin	Detroit
104	Earl Thomas	Seattle
57	Marcus Gilchrist	N.Y. Jets
56	Rodney McLeod	Philadelphia
54	Michael Mitchell	Pittsburgh

## **28-6** NOV./DEC. RECORD SINCE 2012

Seattle's 28-6 record in the months of November and December since 2012 is the best in the NFL.

ord Since 2012
. Pct.
.824
.771
.750
0.722

## **40-10** when winning the t.o. battle

Since 2010, Seattle is 40-10 when winning the turnover battle. It led the NFL in 2013 with 39 takeaways and a +20 differential, ranked fourth in the league in 2014 at +10 and finished last season tied for fifth at +7

eason fied for fifth at +7.							
<u>Seattle Re</u>	<u>cord ۱</u>	when \	Winnin	g the Tur	novei	r Battle	
		Year		Record			
		2010		4-0			
		2011		6-2			
		2012		7-1			
		2013		10-1			
		2014		6-2			
		2015		4-4			
		2016		3-0			
		Totals	;	40-10			
Tur	nover			40-10 <u>Since 201</u>	1, NF	L	
Tur			rential	Since 201	1, NF ve-aw		
<u>Tur</u> Team		Differ ke-aw	rential	Since 201	ve-aw		Diff
	Та	Differ ke-aw	rential : ays	Since 201 Gi	ve-aw	/ays	<b>Diff</b> +73
Team	Ta Int	Differ ke-aw Fum	r <u>ential :</u> ays Total	Since 201 Gi Int	ve-aw Fum	- vays Total	
<b>Team</b> New England	Ta Int 93	Differ ke-aw Fum 66	rential : ays Total 159	Since 201 Gi Int 48	ve-aw Fum 38	ays Total 86	+73
Team New England Seattle	<b>Ta</b> Int 93 <b>101</b>	Differ ke-aw Fum 66 55	rential s ays Total 159 <b>156</b>	Since 201 Gi Int 48 51	ve-aw Fum 38 45	- vays Total 86 <b>96</b>	+73 <b>+60</b>
<b>Team</b> New England <b>Seattle</b> Green Bay	<b>Ta</b> Int 93 <b>101</b> 101	Differ ke-aw Fum 66 55 41	rential s ays Total 159 <b>156</b> 142	Since 201 Gi Int 48 51 51	ve-aw Fum 38 45 45	<b>Total</b> 86 <b>96</b> 96	+73 <b>+60</b> +46

## **24** SACK/FUMBLES FIRST IN THE NFL

Cliff Avril's 24 sack/fumbles since 2008 rank first in the NFL.

#### Most Sack/Fumbles Since 2008

24	Cliff Avril	Seattle
24	Robert Mathis	Indiana
23	Tamba Hali	Kansas
20	DeMarcus Ware	Denver

- ndianapolis ansas City
- Denver larcus Ware

## **9.0** SACKS (1ST NFC, T3RD NFL)

Cliff Avril leads Seattle with 9.0 sacks, just two off his careerhigh of 11.0 set in 2011 with Detroit

#### Most Sacks, NFL

- 10.0 Lorenzo Alexander, Buf
- 9.5 Von Miller, Den
- 9.0 Cliff Avril, Sea
- 9.0 Dee Ford, KC
- 7.5 Vic Beasley, Atl

### Steven Hauschka Richard Sherman Team Notes



### **86** CONSECUTIVE GAMES SCORING

With his points vs. Buffalo (11/7), kicker Steven Hauschka has scored in 86 consecutive games, a franchise-record.

#### Most Consecutive Games Scoring, Club History

86	Steven Hauschka	2011-
84	Josh Brown	2003-07
80	Todd Peterson	1995-99

## 4th HIGHEST FG % IN NFL HISTORY

Steven Hauschka's 86.9% career field goal percentage ranks fourth in NFL history and since 2011, he ranks fifth in the NFL in field goal percentage under 50 yards (91.6).

8 1 8	,	· · ·					
Highest Field Goal %, NFL History (min. 100 made)							
Player	Pct.	FGM	FGA	Long			
Dan Bailey, Dal	90.3	158	175	56			
Justin Tucker, Bal	89.3	150	168	61			
Stephen Gostkowski, NE	87.0	287	330	57			
Steven Hauschka, Sea	86.9	173	199	58			
Mike Vanderjagt	86.5	230	266	54			
Highest Field Goal % Unde	er 50 Ya	ards Since	2011 (m	<u>nin. 75 att.)</u>			
Player		FGM	FGA	Pct.			
Justin Tucker, Bal		128	134	95.5			

Justin Tucker, Bal	128	134	95.5	
Dan Bailey, Dal	135	144	93.8	
Adam Vinatieri, Ind	136	148	91.9	
Nick Novak, Hou	123	134	91.8	
Steven Hauschka, Sea	142	155	91.6	
Matt Bryant, Atl	129	141	91.5	

## **11** STRAIGHT GAMES WITH A MADE FG

Given the nickname Hausch-money, kicker Steven Hauschka has become one of the most consistent kickers in the NFL.

He has posted three straight seasons with 29-plus field goals made and 127-plus points. He set a career-high with a .943 conversion percentage in 2013 and tied the club-record with a 58-yard field goal made at Carolina (10/26/14). He was a perfect six-for-six from 50+ last season.

#### Most Consecutive Field Goals Made, Club History

wost consecutive rield doals wade, club history						
30	Olindo Mare		2009-10			
22	Steven Hausch	nka	2013			
19	Steven Hausch	nka	2014-15			
19	Steven Hausch	nka	2012-13			
Most Cor	nsecutive Games Sco	oring a FG,	Club History			
14	Steven Hausc	hka	2011-12			
12	Todd Peterso	n	1997-98			
11	Steven Hauso	Steven Hauschka				
11	Steven Hausc	Steven Hauschka				
Lo	ngest Field Goal Ma	ade, Club F	<u>listory</u>			
58	Steven Hauschka	at Car	10/26/14			
	Josh Brown	at GB	10/5/03			
55	Josh Brown	vs. Dal	10/23/05			

## **17-10-1** ROAD RECORD SINCE 2013

Seattle is 17-10-1 in its last 28 road games dating back to 2013 and posted an 8-6 record in its last 14 10 a.m. (PT) kickoff starts.

The Seahawks posted a franchise-best 6-2 road record in 2013 and 5-3 records in each of the last two seasons.

<b>Best Road Records in Franchise History</b>							
Record Year							
6-2	2013						
5-3	2015						
5-3	2014						
5-3	2005						
5-3	1984						
4-4	12 times						

### **29** INTERCEPTIONS SINCE 2011

Richard Sherman had 24 interceptions in his first four seasons, tying for third-place in NFL history with Seahawks Ring of Honor safety Kenny Easley.

With a career-high eight interceptions in 2012 and 2013, he became the first player since Champ Bailey (2005-06) to record back-to-back seasons of at least eight interceptions.

Most Interceptions Since 2011					
Player	No.				
Richard Sherman, Sea	29				
Reggie Nelson, Oak	24				
Patrick Peterson, Ari	19				
Earl Thomas, Sea	18				
Aqib Talib, Den	18				

### **90** PASSES DEFENSED SINCE 2011

Despite quarterbacks avoiding Richard Sherman's side of the field in recent years, he still ranks first in the NFL with 90 passes defensed since 2011.

Most Passes Defensed Since 2011				
Player	No.			
Richard Sherman, Sea	90			
Joe Haden, Cle	79			
Johnathan Joseph, Hou	79			
Aqib Talib, Den	75			
Tramon Williams, Cle	74			

## **Prime Time Games**



## **16-3-1** IN PRIME TIME GAMES SINCE 2010

Since Pete Carroll took over in 2010, the Seahawks have turned in prime time performances in prime time games, posting a 16-3-1 combined record in Sunday, Monday and Thursday night games, and **outscoring opponents 486-264**.

The Seahawks are 4-2-1 on Sunday Night Football, 7-0 on Monday Night Football and 5-1 on Thursday Night Football under Carroll, and are **10-1 at home in primetime games** dating back to 2010.

Seattle's Prime Time Games Under Pete Carroll (16-3-1)					
Date	Opponent	W/L	Score		
Sunday, January 2, 2011	vs. St. Louis	W	16-6		
Thursday, December 1, 2011	vs. Philadelphia	W	31-14		
Monday, December 12, 2011	vs. St. Louis	W	30-13		
Monday, September 24, 2012	vs. Green Bay	W	14-12		
Thursday, October 18, 2012	at San Francisco	L	13-6		
Sunday, December 23, 2012	vs. San Francisco	W	42-13		
Sunday, September 15, 2013	vs. San Francisco	W	29-3		
Thursday, October 17, 2013	at Arizona	W	34-22		
Monday, October 28, 2013	at St. Louis	W	14-9		
Monday, December 2, 2013	vs. New Orleans	W	34-7		
Thursday, September 4, 2014	vs. Green Bay	W	36-16		
Monday, October 6, 2014	at Washington	W	27-17		
Thursday, November 27, 2014	at San Francisco	W	19-3		
Sunday, December 21, 2014	at Arizona	W	35-6		
Sunday, September 20, 2015	at Green Bay	L	27-17		
Monday, October 5, 2015	vs. Detroit	W	13-10		
Thursday, October 22, 2015	at San Francisco	W	20-3		
Sunday, November 15, 2015	vs. Arizona	L	39-32		
Sunday, October 23, 2016	at Arizona	Т	6-6 (ot)		
Monday, November 7, 2016	vs. Buffalo	W	31-25		

## **23-8** ON MONDAY NIGHT FOOTBALL

Seattle is 23-8 all-time in Monday night play and currently has an 11-game winning streak on Mondays. Its .742 winning percentage to start the work week ranks first all-time in the NFL.

The Seahawks are 17-5 at home and have outscored opponents 279-117 in their last 11 appearances, including three shutouts.

<b>Best All-Time</b>	Winnin	g %, Monday	/ Night Football	Nov. 28, 1988	Ŵ	35-27	L.A. Raiders	
Seattle		23-8	.742	Dec. 4, 1989	W	17-16	Buffalo	
San Fran	cisco	48-25	.658	Oct. 1, 1990	W	31-16	Cincinnati	
Pittsburg	h	44-24	.647	Nov. 30, 1992	W (ot)	16-13	Denver	
Indianap	olis	22-16	.579	Nov. 1, 1999	W	27-7	at Green Bay	
Oakland		37-27-1	.577	Oct. 2, 2000	L	24-17	at Kansas City	
Seahawks	on Mon	day Night Fo	otball (23-8)	Oct. 14, 2002	L	28-21	San Francisco	
Oct. 29, 1979	W	31-28	at Atlanta	Dec. 6, 2004	L	43-39	Dallas	
Nov. 26, 1979	W	30-7	N.Y. Jets	Dec. 5, 2005	W	42-0	at Philadelphia	
Nov. 17, 1980	L	19-17	Oakland	Nov. 6, 2006	W	16-0	Oakland	
Nov. 16, 1981	W	44-23	San Diego	Nov. 27, 2006	W	34-24	Green Bay	
Oct. 29, 1984	W	24-0	at San Diego	Nov. 12, 2007	W	24-0	San Francisco	
Nov. 12, 1984	W	17-14	L.A. Raiders	Dec. 12, 2011	W	30-13	St. Louis	
Sept. 23, 1985	L	35-24	L.A. Rams	Sept. 24, 2012	W	14-12	Green Bay	
Nov. 25, 1985	L	19-6	at San Francisco	Oct. 28, 2013	W	14-9	at St. Louis	
Oct. 6, 1986	W	33-7	San Diego	Dec. 2, 2013	W	34-7	New Orleans	
Dec. 8, 1986	W	37-0	L.A. Raiders	Oct. 6, 2014	W	27-17	at Washington	
Nov. 9, 1987	L	30-14	at N.Y. Jets	Oct. 5, 2015	W	13-10	Detroit	
Nov. 30, 1987	L	37-14	L.A. Raiders	Nov. 7, 2016	W	31-25	Buffalo	

11

## **11** STRAIGHT WINS ON MNF

Seattle defeated Buffalo, 31-25, on Monday Night Football (11/7), its 11th-consecutive win on Mondays. Its 11-game winning streak on MNF ranks as the secondlongest streak since 1970 (Raiders, 14).

#### Most consecutive Monday Night Football wins since 1970

Dates	Team	Wins
9/22/75 - 12/7/81	Oakland	14
12/5/05 - present	Seattle	11
11/24/08 - 9/30/13	New Orleans	9
12/2/96 - 9/27/99	San Francisco	9

## **Team Notes**



## .825 WINNING PERCENTAGE IN PRIME TIME

Seattle has played its best football in prime time, as its 16-3-1 record and .825 winning percentage rank second in the NFL since Pete Carroll took over in 2010.

#### Best Record in Prime Time Games Since 2010

Team	W	L	Т	Pct.
New England Patriots	24	5	0	.828
Seattle Seahawks	16	3	1	.825
New Orleans Saints	19	8	0	.704
Baltimore Ravens	15	7	0	.682

## **31-5** AT CENTURYLINK FIELD SINCE 2012

The Seahawks have won 13 of their last 14 home openers since 2003. Since a 2008 loss, Seattle has won eight straight home openers by a combined score of 202-52 and during the 13-1 run, the Seahawks have outscored opponents 355-129.

Since 2012, Seattle is one of the best teams at home in four major categories.

#### Longest Home Winning Streak

Franchise History142012-13122004-06102002-04

#### **Most Consecutive Games Won**

 Franchise History

 11
 2005

 9
 2012-13

 8
 1984

		Seattle's NFL Rankin	g for Last 36 Home Games	
V	Vins	Point Differential	Takeaways	Turnover Margin
31	Seattle	+456 New England	74 Carolina	+38 New England
31	Denver	+440 Seattle	70 Seattle	+34 Seattle
31	New England	+429 Denver	69 Arizona	+18 Arizona
27	Green Bay	+338 Green Bay	68 Cincinnati	+18 Green Bay
26	Minnesota	+272 Cincinnati	67 New England	+16 Cincinnati

### **MISCELLANEOUS NOTES**

\* The Seahawks have won 47 of their last 64 regular season games with one tie, and 56 of their last 80 with one tie dating back to the final half of the 2011 season. In that 47-16-1 run, Seattle is outscoring opponents 1,668 - 1,005 (26.1 ppg to 15.7 ppg).

\* Since the beginning of 2012 (including playoffs), Seattle is 58-23-1. In the 23 losses, Seattle had a fourth-quarter lead in 16 of them, and were within one score and had a chance to win in the fourth quarter in the other seven games.

\* Seattle has a streak of 96 games (including playoffs) where it has led or been within one score in the fourth quarter. The last time the Seahawks were not in the lead or within a score in the fourth quarter was at Pittsburgh (9/18/11), a 24-0 loss. Seattle's NFL record of holding **a lead at some point in 62 straight games** was snapped vs. St. Louis (12/27/15) last season.

\* With the win over Green Bay (9/4/14), Seattle broke the NFL record for most consecutive games without losing by more than seven points. It was a streak of 46 games (including playoffs) that Seattle did not lose by more than a touchdown, breaking the Packers record of 45 games (including playoffs) from 2009-11. The Seahawks largest defeat since Week 9 (11/6/11) of 2011 was a 10-point loss at Green Bay (9/20/15) last season.

\* Seattle's overtime record is 12-20-1 and 4-3-1 under Carroll.

Largest Comebacks in Franchise History						
Points	Opponent	Score	Result			
21	vs. Tampa Bay (11/3/13)	Trail 21-0	Won 27-24 (ot)			
20	at Denver (12/10/95)	Trail 20-0	Won 31-27			
18	at Oakland (12/14/97)	Trail 21-3	Won 22-21			

## **Pete Carroll**



## **100** COMBINED CAREER WINS CLUB

Pete Carroll ranks 38th in NFL history with 107 combined wins and needs two more wins to reach 100 in the regular season.

	Most Combined Wins in NFL History											
		F	Regular	Seas	son	Pc	stsea	son		Comb	ined	
	Coach	W	L	Т	Pct.	W	L	Pct.	W	L	Т	Pct.
31.	George Allen	116	47	5	.712	2	7	.222	118	54	5	.686
	Norv Turner	114	122	1	.483	4	4	.500	118	126	1	.484
33.	Dennis Green	113	94	0	.546	4	8	.333	117	102	0	.534
34.	Mike McCarthy, GB	108	59	1	.646	8	7	.533	116	66	1	.637
35.	Marvin Lewis, Cin	115	98	3	.539	0	7	.000	115	105	3	.522
36.	Don Coryell	111	83	1	.572	3	6	.333	114	89	1	.561
37.	John Madden	103	32	7	.759	9	7	.563	112	39	7	.739
38.	Pete Carroll, Sea	98	69	1	.586	9	6	.600	107	75	1	.587
	Ray (Buddy) Parker	104	75	9	.581	3	1	.750	107	76	9	.585
40.	Vince Lombardi	96	34	6	.739	9	1	.900	105	35	6	.750
	Tom Flores	97	87	0	.527	8	3	.727	105	90	0	.538
42.	Bill Walsh	92	59	1	.609	10	4	.714	102	63	1	.617
43.	Jon Gruden	95	81	0	.540	5	4	.556	100	85	0	.541

## **107** COMBINED CAREER WINS FOR PETE CARROLL (REGULAR + POSTSEASON) Pete Carroll is the seventh active coach and 43rd coach in NFL history with 100 combined wins.

Year	Team	W	L	т	Pct.	Finish
1994	N.Y. Jets	6	10	0	.375	5th, AFC East
1997	New England	10	6	0	.625	1st, AFC East
	0					Wild Card victory vs. Miami, 17-3
					ſ	Divisional Playoff loss at Pittsburgh, 7-6
1998	New England	9	7	0	.563	4th, AFC East
1550	New England	5	,	0	.505	Wild Card loss at Jacksonville, 25-10
1999	New England	8	8	0	.500	
2010	Seattle	7	9	0	.438	1st, NFC West
					W	ild Card victory vs. New Orleans, 41-36
					Ľ	Divisional Playoff loss at Chicago, 35-24
2011	Seattle	7	9	0	.438	3rd, NFC West
2012	Seattle	11	5	0	.688	2nd, NFC West
					V	Vild Card victory at Washington, 24-14
						Divisional Playoff loss at Atlanta, 30-28
2013	Seattle	13	3	0	.813	1st, NFC West
			L	Divis	sional	Playoff victory vs. New Orleans, 23-15
			Chan	npic	onship	Game victory vs. San Francisco, 23-17
					Sup	per Bowl XLVIII victory vs. Denver, 43-8
2014	Seattle	12	4	0	.750	
						onal Playoff victory vs. Carolina, 31-17
			Char	npi	onshi	o Game victory vs. Green Bay, 28-22 ot
				S	uper	Bowl XLIX loss vs. New England, 28-24
2015	Seattle	10	6	0	.600	2nd, NFC West
						Wild Card victory at Minnesota, 10-9
					D	ivisional Playoff loss at Carolina, 31-24
2016	Seattle	5	2	1	.688	
Reg. Se	eason (11 Yrs.)	98	69	1	.586	
Postse	ason (7 Yrs.)	9	6	0	.600	
Combi	ned Record	107	75	1	.587	
						13

### Jimmy Graham Doug Baldwin **Special Teams**

## **100** YARD GAMES BACK-TO-BACK

Jimmy Graham became the first tight end in franchise history to record back-to-back 100 yard games in Weeks 3-4, and holds four of the top-nine 100-yard games in franchise history.

#### 100-yard Games by a TE, Franchise History

Player	Att.	Yards	Avg.	LG	TD
Jimmy Graham vs. Car (10/18/15	) 8	140	17.5	45	0
Charle Young at SD (10/9/83)	7	140	20.0	43	0
Luke Willson at Ari (12/21/14)	3	139	46.3	80t	2
Itula Mili at SD (12/29/02)	7	119	17.0	49	0
Jimmy Graham at NYJ (10/2/16)	6	113	18.8	27	0
John Carlson at Dal (11/27/08)	6	105	17.5	33	0
Anthony McCoy vs. Ari (12/9/12)	3	105	35.0	67	0
Jimmy Graham vs. Buf (11/7/16)	8	103	12.9	18t	2
Jimmy Graham vs. SF (9/25/16)	6	100	16.7	40	1

## **318** SEAHAWKS RECEPTIONS

In Week 2 at Los Angeles (9/18), Doug Baldwin passed Joey Galloway for sixth-place on Seattle's all-time receptions list.

#### **Most Receptions, Club History**

1.	819	Steve Largent	1976-89
2.	581	Brian Blades	1988-98
3.	471	John L. Williams	1986-93
4.	441	Darrell Jackson	2000-06
5.	399	Bobby Engram	2001-08
6.	318	Doug Baldwin	2011-
		<b>Doug Baldwin</b> Joey Galloway	<b>2011-</b> 1995-99
7.	283	•	
7. 8.	283 244	Joey Galloway	1995-99
7. 8. 9.	283 244 232	Joey Galloway Koren Robinson	1995-99 2001-04, '08

## **13** SPECIAL TEAMS SCORES SINCE 2010

It takes all three phases to win in the NFL and special teams coach Brian Schneider has put together one of the best special teams units in the NFL over the last seven seasons.

Seattle Special Teams Scores Since 2010						
Play	Game	Date	Play		Game	Date
101-yd. KOR by Leon Washington	vs. SD	9/26/10	Muffed punt in endzo	one TD, Malcolm Smi	th vs. Ari	12/9/12
99-yd. KOR by Leon Washington	vs. SD	9/26/10	90-yd. blocked field g	oal TD, Richard Sherr	man vs. SF	12/23/12
10-yd. blocked punt TD, Earl Thomas	vs. KC	11/28/10	blocked punt out of er	ndzone, Jermaine Kea	arse at Ind	10/6/13
92-yd. KOR by Leon Washington	vs. SF	12/12/10	25-yd. blocked punt T	D, Mike Morgan	vs. Dal	10/12/14
17-yd. blocked punt TD, Mike Robinson	vs. StL	11/12/11	57-yd. punt return by	Tyler Lockett	at StL	9/13/15
3-yd. blocked punt TD, Jeron Johnson	vs. Dal	9/16/12	105-yd. kickoff return	by Tyler Lockett	vs. Chi	9/27/15
98-yd. KOR by Leon Washington	at Mia	11/25/12				
Most Blocks Since 2010		Most TDs/	Safeties Since 2010	Most Takeaways	on Punt/KOR Sin	ice 2010
20 Oakland		14	Minnesota	19	Oakland	
18 Seattle		14	Philadelphia	15	N.Y. Giants	
16 Arizona		14	Baltimore	14	Seattle	
16 Miami		13	Seattle	13	New England	
13 Chicago		10	New England	13	Kansas City	



### **4** 100-YARD GAMES SINCE 2014

Jimmy Graham has three 100-yard games this season, and since 2014, his five 100-yard games ranks third in the NFL.

100-yard Games by a	<u>a TE (</u>	<u>Since 2014, NFL</u>
Roh Grankowski	NE	11

ROD Gronkowski, NE	11
Greg Olsen, Car	8
Jimmy Graham, Sea	5
Martellus Bennett, NE	4

## 4,396 SEAHAWKS RECEIVING YARDS Doug Baldwin ranks sixth in Seahawks history with 4,307

receiving yards.

Most Receiving Yards, (	Club History
-------------------------	--------------

1.	13,089	Steve Largent	1976-89
2.	7,620	Brian Blades	1988-98
3.	6,445	Darrell Jackson	2000-06
4.	4,859	Bobby Engram	2001-08
5.	4,457	Joey Galloway	1995-99
6.	4,396	Doug Baldwin	2011-
7.	4,151	John L. Williams	1986-93
8.	3,567	Koren Robinson	2001-04, '08
9.	3,409	Sam McCullum	1976-81
10.	2.347	Deion Branch	2006-10

## **Team Notes**



25.548

## **12** FLAG RAISERS AT THE TOYOTA FAN DECK

Just before every kickoff at CenturyLink Field, fans turn their attention to the Toyota Fan Deck in the south endzone with anticipation to see who is going to raise the team's signature 12 flag and turn CenturyLink Field in to a frenzy. From former Seahawks greats, to local celebrities and sports personalities, the flag has become a love affair for Seahawks supporters all over the Northwest and the spirit of community that the organization and fans share. Who will raise it next?

7.00	2016 Total Mile
Atlanta - Musician Duff McKagan	Arizona -
San Francisco - NBA Guard Jamal Crawford	Los Angeles -
Miami - Former Head Coach Jack Patera	Carolina -
Dallas - UFC Fighter Miesha Tate	Philadelphia -
Minnesota - Fire Fighter Daniel Lyon	Buffalo - Veteran Nate Boyer
	2016 Flag Raisers

77 766	2016 Total Miles Traveled			
<b>27,766</b> ESTIMATED MILES FLOWN FOR 2016 SEASON	(regular sea	son)		
The team strives to offer first-class amenities and that has not changed this season as	1. Los Angeles	35,952		
Seattle has signed on with Delta Airlines as its 2016 official charter.	2. Oakland	31,622		
The Boeing 767 aircraft will carry the Seahawks "around the world" (a trip around the	3. Seattle	27,766		
world is 25,000 miles) as they travel the third-most miles, 27,766.	4. San Francisco	25,668		

## Flight TIMES

Seattle is among the league leaders in miles traveled each season, and this year is no different. Tucked away in the Northwest, Seattle takes a while to reach via air travel, especially traveling east to west.

#### 2016 Flight Times

2010 Hight Hines	
Seattle to Kansas City - 2:55	Seattle to New Orleans - 4:04
Kansas City to Seattle - 3:22	New Orleans to Seattle - 4:31
Seattle to Oakland - 1:39	Seattle to New England -
Oakland to Seattle - 1:31	New England to Seattle -
Seattle to Los Angeles - 1:59	Seattle to Tampa Bay -
Los Angeles to Seattle - 2:18	Tampa Bay to Seattle -
Seattle to N.Y. Jets - 4:38	Seattle to Green Bay -
N.Y. Jets to Seattle - 5:11	Green Bay to Seattle -
Seattle to Arizona - 2:24	Seattle to San Francisco -
Arizona to Seattle - 2:27	San Francisco to Seattle -

## 69,084 LARGEST HOME ATTENDANCE RECORD

With the addition of the Toyota Fan Deck in the south end zone, adding 1,000 new seats, Seattle's home attendance record has been broken and will add to the record books as the season unfolds.

Week 9's game with 69,084 fans vs. Buffalo (11/7) broke the Seahawks old record of 69,080, established last season vs. St. Louis.

#### Largest Home Attendance, Franchise History

5. Miami

Att.	Opponent	Stadium	Date	W/L	Score
69,084	Buffalo	CenturyLink Field	11/7/16	W	31-25
69,080	St. Louis	CenturyLink Field	12/27/15	L	23-17
69,071	Atlanta	CenturyLink Field	10/16/16	W	26-24
69,055	Pittsburgh	CenturyLink Field	11/29/15	W	39-30
69,020	Carolina	CenturyLink Field	10/18/15	L	27-23
69,012	Miami	CenturyLink Field	9/11/16	W	12-10
69,010	San Francisco	CenturyLink Field	9/25/16	W	37-18
69,005	Detroit	CenturyLink Field	10/5/15	W	13-10
69,005	Arizona	CenturyLink Field	11/15/15	L	39-32
69,002	Cleveland	CenturyLink Field	12/20/15	W	30-13

## Paul Allen



## **20th** SEASON AS SEAHAWKS CHAIRMAN

Paul Allen enters his 20th season as Seahawks chairman after purchasing the franchise on June 30, 1997, after a public-private partnership was crafted and approved by Washington state voters to build a new stadium, CenturyLink Field.

In his championship vision, he has witnessed the most successful stretch in Seahawks history, including the franchise's first Super Bowl title after the 2013 season, a 43-8 victory over the Denver Broncos in Super Bowl XLVIII.

"As an owner who was born and raised here, it's a very special moment and the fulfillment of a dream, not just for me, but for everyone on the team," Mr. Allen said postgame.

Seattle ranks in the top-10 in wins and top-five in multiple postseason categories since the 1997 season.

Most Regular Seas	on Wins Si	nce 199	97	
Team	W	L	т	Pct.
New England Patriots	221	91	0	.708
Green Bay Packers	197	114	1	.633
Denver Broncos	193	120	0	.617
Pittsburgh Steelers	192	119	1	.617
•	191	122	0	.610
•	173	138	1	.556
Seattle Seahawks	172	139	1	.553
Philadelphia Eagles	170	140	2	.548
	165	146	1	.530
-	165	146	1	.530
Most Combined	Wins Sinc	e 1997		
			т	Pct.
				.705
-				.622
•				.618
			-	.616
-			_	.601
			-	.563
			_	.5552
			_	.545
			_	.535
			_	.535 .524
winnesola vikiligs	1/1	100	Т	.524
Most Postsosson	Wine Sine	0 1007		
Team	Wins Sind W		т	Pct.
			-	.676
•				.652
			-	.636
			-	.609
-			-	.545
			-	.480
-				.480
N.Y. Giants	12	15	0	.480
	10		U	
	10	10	0	E00
Philadelphia Eagles San Francisco 49ers	10 8	10 7	0 0	.500 .533
	Team New England Patriots Green Bay Packers Denver Broncos Pittsburgh Steelers Indianapolis Colts Baltimore Ravens Seattle Seahawks Philadelphia Eagles Minnesota Vikings N.Y. Giants Most Combined Team New England Patriots Green Bay Packers Denver Broncos Pittsburgh Steelers Indianapolis Colts Baltimore Ravens Seattle Seahawks Philadelphia Eagles N.Y. Giants Minnesota Vikings	TeamWNew England Patriots221Green Bay Packers197Denver Broncos193Pittsburgh Steelers192Indianapolis Colts191Baltimore Ravens173Seattle Seahawks172Philadelphia Eagles170Minnesota Vikings165N.Y. Giants165TeamWNew England Patriots244Green Bay Packers209Denver Broncos207Pittsburgh Steelers206Indianapolis Colts203Baltimore Ravens188Seattle Seahawks184Philadelphia Eagles180N.Y. Giants171Pittsburgh Steelers206Indianapolis Colts203Baltimore Ravens188Seattle Seahawks184Philadelphia Eagles180N.Y. Giants171Minnesota Vikings171VNew England Patriots23Baltimore Ravens15Denver Broncos14Pittsburgh Steelers14Seattle Seahawks14Pittsburgh Steelers14Seattle Seahawks14Pittsburgh Steelers14Seattle Seahawks12Green Bay Packers12Green Bay Packers12Green Bay Packers12	TeamWLNew England Patriots22191Green Bay Packers197114Denver Broncos193120Pittsburgh Steelers192119Indianapolis Colts191122Baltimore Ravens173138Seattle Seahawks172139Philadelphia Eagles170140Minnesota Vikings165146N.Y. Giants165146New England Patriots244102Green Bay Packers209127Denver Broncos207128Pittsburgh Steelers206128Indianapolis Colts203135Baltimore Ravens188146Seattle Seahawks184149Philadelphia Eagles180150N.Y. Giants175152Minnesota Vikings171155Minnesota Vikings171155Minnesota Vikings171155Minnesota Vikings171155Minnesota Vikings171155Minnesota Vikings171155Minnesota Vikings171155Minnesota Vikings158Denver Broncos148Penter Broncos149Seattle Seahawks1210Green Bay Packers1213	New England Patriots       221       91       0         Green Bay Packers       197       114       1         Denver Broncos       193       120       0         Pittsburgh Steelers       192       119       1         Indianapolis Colts       191       122       0         Baltimore Ravens       173       138       1         Seattle Seahawks       172       139       1         Philadelphia Eagles       170       140       2         Minnesota Vikings       165       146       1         N.Y. Giants       165       146       1         New England Patriots       244       102       0         Green Bay Packers       209       127       1         Denver Broncos       207       128       0         Pittsburgh Steelers       206       128       1         Indianapolis Colts       203       135       0         Baltimore Ravens       188       146       1         Seattle Seahawks       184       149       1         Minnesota Vikings       171       155       1         Minnesota Vikings       171       155       1

## Kenny Easley



### THE ENFORCER IS UP FOR THE PRO FOOTBALL HALL OF FAME'S CLASS OF 2017

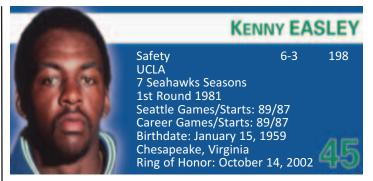
On August 15, safety Kenny Easley was selected as the Senior Finalist for the Pro Football Hall of Fame's Class of 2017. Easley was picked by the Hall of Fame's Seniors Committee that met in Canton that day.

Easley was selected out of UCLA by the Seattle Seahawks as the fourth player overall in the 1981 NFL Draft. He embarked on a spectacular seven-year career during which he recorded multiple interceptions each season. In all, he amassed 32 interceptions which he returned for 538 yards and three touchdowns. He was also noted as a dominant tackler and added 8.0 career sacks. His finest season came in 1984 when he was named the NFL's Defensive Player of the Year when he registered a league-leading 10 interceptions and two pick-sixes. Easley was named first-team All-Pro four straight years (1982-85) and voted to five Pro Bowls. He is also a member of the NFL's All-Decade Team of the 1980s.

The Seniors Committee is comprised of nine members of the overall selection committee. Through mail vote, the 2017 senior nominees were reduced to a final list of candidates. Then, on a rotating basis, five of the nine members met at the Pro Football Hall of Fame in Canton to discuss each of the senior candidates and select the finalist. A senior nominee is a player whose career ended at least 25 years ago.

Easley must receive the same 80 percent voting support that is required of all finalists. The Hall's Selection Committee, at its annual meeting to be held on Saturday, February 4, 2017 in Houston, Texas, will consider 18 finalists, including one Senior (Easley), two Contributors (Jerry Jones, Paul Tagliabue), and 15 Modern-Era finalists (to be determined from a preliminary list announced in mid-September). Current bylaws call for a class no smaller than four or larger than eight. The Senior Finalist will be voted on for election independent of the other finalists.

The Class of 2017 will be formally enshrined during the Pro Football Hall of Fame Enshrinement Week in Canton next August.



Kenny Easley was inducted into the Ring of Honor on October 14, 2002, with a sellout crowd and millions watching the Monday Night Football halftime ceremony at home. Easley redefined the strong safety position in seven years from 1981-87. Voted by the Associated Press as the NFL Defensive Player of the Year in 1984, Easley had 32 interceptions in his storied career. This fierce hitter registered 107 tackles, three interceptions and returned an interception 82 yards vs. Cleveland in his rookie campaign, earning him AFC Rookie of the Year by the NFL Players' Association. The following season, Easley would earn the first of five Pro Bowl appearances, including

being named a starter from 1983-85, and again in 1987. The crowning jewel of Easley's career came in 1984 where he spearheaded the NFL's sixth-rated defense that culminated into a Seahawks record 12 wins in the regular season and a Wild Card victory over the rival Los Angeles Raiders. He tied a Seahawks team record by intercepting 10 passes, including three against San Diego on October 29. Easley would be named first-team All-NFL by the Associated Press for the second year in a row and was bestowed that honor again in 1985. Easley finished his career with 498 tackles, seven sacks, 10 forced fumbles, nine fumble recoveries, and 32 interceptions.

## EASLEY'S SINGLE-GAME HIGHS

Interceptions: 3\* vs. San Diego (10/29/84) Longest Interception Return: 82 vs. Cleveland (12/20/81) Most Yards Returned: 125 vs. Cleveland (12/20/81) Most Touchdowns: 1, 3 times, last vs. Kansas City (11/4/84) \* Team Record

EASLEY'S NFL RECORD										
Club 1981 Seattle 1982 Seattle 1983 Seattle 1984 Seattle 1985 Seattle 1986 Seattle 1987 Seattle	G/S 14/14 8/8 16/15 16/16 13/13 10/10 12/11	Tkl. 107 55 82 75 79 59 41	QB 0.0 2.0 3.0 0.0 2.0 1.0 0.0	Int. 3 4 7 10* 2 4	Yds. 155 48 106 126 22 34 47	Avg. 51.7 12.0 13.2 12.6 11.0 17.0 11.8	LG 82t 44 38 58 16 24 22	TD 1 0 2 0 0 0	FF 0 1 3 3 2 0	FR 4 3 1 0 1
Career Totals Seahawks Totals * Team Record	89/87 89/87	498 498	8.0 8.0	32 32	538 538	15.8 15.8	82t 82t	3 3	10 10	11 11
Playoff Games Played/Started: 1983: 3/3, 1984: 2/2. Career: 5/5										

#### 17

01/01         at San Prancisco         Graham         38<545         14.3         40           TOTAL FIRST DONNS         144         163         Michael         19         92         4.8         11.7         31.0           TOTAL FIRST DONNS         144         Lockett         18         214         11.8         21         11.8         21         11.8         21         11.8         21         11.6         27         0           Passing         99         100         Richardson         9         13         14.6         27         0           Add Down Pct.         36.04         14.5         Rauke         6         50         18.6         14.6         14.6         14.6         14.6         14.6         14.6         14.6         14.6         14.7         14.6         14.7         14.6         14.6         14.6         14.6         14.6         14.6         14.6         14.6         14.6         14.6         14.6         14.6         14.6         14.6         14.7         14.6         14.7         14.6         14.6         14.6         14.7         14.6         14.7         14.6         14.7         14.7         14.7         14.7         14.7         14.7 <th>09/25 W 37-18       San Fr         10/02 W 27-17       at New         10/16 W 26-24       Atlant         10/23 T 6- 6 OT at Ari         10/30 L 20-25       at New         11/07 W 31-25       Buffal         11/13       at New         11/20       Philad         12/04       Caroli         12/15       Los An         12/24       Arizon</th> <th>Angeles91,04ancisco69,01York Jets78,16a69,07zona65,08Orleans73,18o69,08Englandelphiapa Baynaen Baygelesa</th> <th>* RUSHING 2 Michael 5 Wilson 0 Prosise 0 Rawls 1 Collins 9 Lockett 8 Magee TM 4 Spiller TM Pope LG Boykin Baldwin TEAM OPPONENTS * RECEIVING Baldwin Collins 2 Collins 2 Collins 3 Collins 4 Spiller TM 2 Collins 3 Collins 4 Spiller TM 2 Collins 5 Collins 5 Collins 5 Collins 6 Collins 7 Collins 7 Collins 7 Collins 8 Collins 7 C</th> <th>No.YdsAvg Long TD112447<math>4.0</math><math>41t</math>62854<math>1.9</math>91930<math>3.3</math>801925<math>1.3</math>80917<math>1.9</math>41215<math>7.5</math>130312<math>4.0</math>5039<math>3.0</math>13011<math>1.0</math>102<math>-2</math><math>-1.0</math>001<math>-4</math><math>-4.0</math><math>-4</math>0188603<math>3.2</math><math>41t</math>8224790<math>3.5</math><math>34</math>6No.YdsAvg Long TD<math>44</math><math>570</math><math>13.0</math><math>59</math></th>	09/25 W 37-18       San Fr         10/02 W 27-17       at New         10/16 W 26-24       Atlant         10/23 T 6- 6 OT at Ari         10/30 L 20-25       at New         11/07 W 31-25       Buffal         11/13       at New         11/20       Philad         12/04       Caroli         12/15       Los An         12/24       Arizon	Angeles91,04ancisco69,01York Jets78,16a69,07zona65,08Orleans73,18o69,08Englandelphiapa Baynaen Baygelesa	* RUSHING 2 Michael 5 Wilson 0 Prosise 0 Rawls 1 Collins 9 Lockett 8 Magee TM 4 Spiller TM Pope LG Boykin Baldwin TEAM OPPONENTS * RECEIVING Baldwin Collins 2 Collins 2 Collins 3 Collins 4 Spiller TM 2 Collins 3 Collins 4 Spiller TM 2 Collins 5 Collins 5 Collins 5 Collins 6 Collins 7 Collins 7 Collins 7 Collins 8 Collins 7 C	No.YdsAvg Long TD112447 $4.0$ $41t$ 62854 $1.9$ 91930 $3.3$ 801925 $1.3$ 80917 $1.9$ 41215 $7.5$ 130312 $4.0$ 5039 $3.0$ 13011 $1.0$ 102 $-2$ $-1.0$ 001 $-4$ $-4.0$ $-4$ 0188603 $3.2$ $41t$ 8224790 $3.5$ $34$ 6No.YdsAvg Long TD $44$ $570$ $13.0$ $59$
TOTAL PIEST DOWNS         14         163         Michael         19         92         4.8         13           Rushing         96         100         Richardson         9         131         14.6         27.7           Pasaing         96         100         Richardson         9         131         14.6         27.7           Ord Down: Made/Att         264         24.2         Ravia         6         64.1         6.8         11.0           TotA Down: Made/Att         27.4         37.7         Spiller         TM         5         43.9.5         12.0           TOTAL DET VARDS         2857         2651         Wilson         1         16         16.0         16           Avg. Per Game         322.1         322.6         Vannett         1         7         0         7           Avg. Per Play         5.5         4.9         TEAM         186         2026         11.2         50           Avg. Per Came         75.4         98.8         INFECENTIONS         NC. Vda Avg Long TD         1         14.1         10.0         13.3         1.3         1.3         1.0           Ner VARDS PASSING         2054         187.1         Thomas         2 </td <td></td> <td></td> <td>Graham</td> <td><math display="block">\begin{array}{cccccccccccccccccccccccccccccccccccc</math></td>			Graham	$\begin{array}{cccccccccccccccccccccccccccccccccccc$
Pushing         37         44         Lockett         18         214         11.9         53         67           Pasalny         96         100         Richardson         9         131         14.6         77         0           Penalty         11         19         Procise         8         116         14.5         77         0           Penalty         11         19         Procise         8         116         1.5         1.5         1.5         1.5         1.5         1.5         1.5         1.5         1.5         1.5         1.5         1.5         1.5         1.5         1.5         1.6         1.5         1.5         1.6         1.5         1.5         1.6         1.5         1.5         1.6         1.5         <		± ±		
Penalty         11         19         Prosise         8         16         16.5         3         19         0           3rd Down Pdt.         36.4         42.5         Rawls         6         41         6.8         11         0           4th Down Pdt.         50.0         42.9         McRvoy         3         69         23.0         42t         1           POSSESSION AVG.         28:19         31:41         Collins         3         29         9.3         10         0           OTAL NET YARDS         2657         2661         H. williams         1         16         1.6         0         7.0				
Std Down: Made/Att         36,99         51/120         willeon         6         6         8.3         19         0           3rd Down Pet.         36.4         42.5         Rayle         6         41.6         8.1         10           4th Down: Made/Att         2/4         3/7         Spiller TM         5         42.9         8.6         24.1           POSSESSION AVG.         28:19         31:41         Collins         3         28.9.3         10         0           TOTAL NET VARDS         2657         7661         N. Wilson         1         1         1.6         16.0         16           Avg. Per Game         32.1         332.6         Vannett         1         7         7.0         7         0           Total Rushes         60         790         OPPONENTS         181         2036         1.2.5         6           Avg. Per Game         75.4         99.8<'INTERCEPTIONS	Passing	96 100	Richardson	9 131 14.6 27 0
Ard Down Pct.       36.4       42.5       Rawls       6       41       6.8       11       0         Ath Down Pct.       50.0       42.9       McRvoy       3       66       23.0       42t.1         POSSESSICN AVG.       28:19       31:41       Collins       3       28.9       31       0         OTOTAL NET VARDS       2657       2661       B. Williams       1       1       7       7.0       7         OTOTAL NET VARDS       2657       2661       B. Williams       1       16       16.0       16       0         Avg. Per Game       332.1       92.0       Vannett       1       7       7.0       7       0       3       1       1	-			
dth Down: Made/Att         2/4         3/7         Spiller         TM         5         43         8.6         24         1           POSSESSION ANG.         2819         31:41         Collins         3         69         3.10         0           TOTAL NET VARDS         2657         2661         E. Milliams         1         16         16.0         16         0           Total Plays         482         541         Whison         1         -1         0         7         7.0         7         0           Net YARDS RUSHING         603         700         OPPOMENTS         181         2036         Aug Per Game         75.4         98.8         * INTERCETIONS         N. Yds         Aug Per Game         75.4         98.8         * INTERCETIONS         N. Yds         Aug Per Game         2.5         2.5         5         0           TAUBOS PASING         2054         1871         Thomas         2         5         2.5         5         0           Aug Per Game         75.4         98.4         24         16.4         27112.3         31.0         0           Aug Per Game         2654         1871         Thomas         2         5         1.5				
th Down Pct.         50.0         42.9         McEvoy         3         69         23.0         42t 1           POSSESSION AVG.         28:19         31:41         Collins         3         28         9.3         10         0           TOTAL NET YARDS         26:57         26:61         E. Williams         1         16         16.0         17.0         17.0         17.0         16.0         16.0         16.0         16.0         16.0         16.0         16.0         16.0         17.0         17.0         17.0         17.0         17.0         17.0         17.0         17.0         17.0         1				
TOTAL NET YARDS         2657         2661         B. Williams         1         1         6         16         0         16         17         10         1	-			
Avg. Per Game       332.1       332.6       Vannett       1       7       7.0       7       0         Total Plays       462       541       Wilson       1       -1       -1.0       1         NFT VARDS RUSHIMG       603       790       OPONNTS       181       2036       11.2       50       6         Avg. Per Game       75.4       98.8       * INTERCEPTIONS       No. Yds       Avg Long TD         Total Rushes       188       224       Sherman       3       3       71.2.3       10         NET YARDS PASSING       2054       1671       Thomas       2       5       2.5       0         Narg. Per Game       256.8       233.9       Wagner       1       9       9.0       9       0         Sacked/Yards Lost       16/148       271/155       TEAM       6       51       8.5       10       0       Completion Pot.       66.9       62.4       Ryan       40       1799       43.9       44.62.1         PUNTS/AVERAGE       41/43.9       41/40.7       OPPONENTS       41       139.4       31.4       62.1         PUNDLS/SALLLOST       11/3       7/2       Sherman       0       2	POSSESSION AVG.	28:19 31:41	Collins	
Total Plays         482         541         Wilson         1         -1         0         3         1         1         0         3         1 <th1< th=""> <th1< th=""> <th1< t<="" td=""><td></td><td></td><td></td><td></td></th1<></th1<></th1<>				
Avg. Per Pilay       5.5       4.9       TEAM       186 2202 11.8 59 8         NET YARDS RUSHING       603       790       OPPONENTS       181 203 61.1.2 50 6         NET YARDS PASSING       2054       1871       Thomas       2       5 2.5 5       0         NET YARDS PASSING       2054       1871       Thomas       2       5 2.5 5       0         NET YARDS PASSING       2054       1871       Thomas       2       5 2.5 5       0         Sacked/Yards Lost       16/148       27/165       TEAM       6 51 6.5 31 0       1       0       0       1       0       0       0       1       1       0       0       1       <				
NFT XARDE FUSHING         603         790         OPPONENTS         181         2036         1.2         50         6           Avg. Der Game         188         214         Sherman         3         37         1.2         31         0           NET YARDS PASSING         2054         1871         Thomas         2         5         2.5         5         0           Avg. Per Game         256.8         233.9         Wagner         1         9         9.0         9         0           Gross Yards         2202         2036         OPPONENTS         3         13         4.3         9         0           Att./Completion Pct.         66.9         62.4         Ryan         40         1799         45.0         39.4         314         62         1           PUNTS/AVERAGE         41/43.9         41/43.0         * PUNT RETURNS         RETC Yds Avg Long TD         73.0         3.0         14.62           PUNTS/AVERAGE         41/3.9         41/3.7.0         * PUNT RETURNS         No. Yds Avg Long TD         73.0         3.0         16.1         17.3         10.8         62.0           PUNTS/AVERAGE         41/3.9         1         Avg. PON         TS         10.				
ToTAL Rushes         188         224         Sherman         3         3         12.5         3         0           NET YARDS PASSING         2054         1871         Thomas         2         5.5         0           Avg. Per Game         256.8         233.9         Wagner         1         9         9.0         9         0           Gross Yards         2202         2036         OPPONENTS         3         13         4.3         9         0           Completion Pct.         66.9         62.4         Ryan         40         1799         43.9         39.4         3         426.1           DIMTS/AVERADE         41/43.9         41/43.9         41/43.9         40         1799         43.9         39.4         3         14.62         1           PUNTS/AVERADE         41/43.9         41/43.0         * PUNT RETURNS         Ret FC         Yds Avg Long TD           PUNTS/AVERADE         11/3         7/2         Sherman         0         2         0          -         0         0         0         0         0         0         0         0         0         0         0         0         0         0         0         0 <td></td> <td></td> <td></td> <td></td>				
NET VARDS PASSING         2054         1871         Thomas         2         5         2.5         5         0           Avg. Per Game         256.8         23.3.9         Wagner         1         9         9.0         9         0           Gross Yards         2212         2036         OPPONENTS         3         13         4.3         9         0           Att./Completions         278/186         290/181         * PUNTING         No. Yds Avg Net TB In Lg B         0           Had Intercepted         3         6         TEAM         40         1799         45.0         3.9.4         3         14         62         1           NET FUNTING AVG.         41/43.9         41/35.0         * PUNT RETURNS         Ret FC Vas Avg Long TD         10.8         62         0           FUMALES/RALLOST         11/3         7/2         Sherman         0         0         0           0         Rashing         8         6         0         0         13         124         7.3         20         0           Passing         8         6         OPONENTS         16         15         173         10.8         62         0	5		* INTERCEPTIONS	5 5
Avg. Per Game         256.8         233.9         Wagner         1         9         9.0         9         0           Sacked/Yards Lost         16/148         27/165         TEAM         6         51         8.5         31         0           Gross Yards         2202         2036         OPPONENTS         3         13         4.3         9         0           Att./Completion Pct.         66.9         62.4         Ryan         40         1799         43.9         39.4         314         62         1           Had Intercepted         3         6         TEAM         41         179         43.0         31.4         62         0           PUNTS/AVERACE         41/3.9         41/4.0         70         OPONENTS         41         16.8         20         0          -0           PUNDS/AVERACE         41/3.9         41/4.0         0         VORDENTS         11.8         1.8         62         0           PUNDS/AVERACE         11/3         7/2         Sherman         0         2         0          0         7.3         10.8         62         0           Passing         8         6         * ECONENTS				
Sacked/Yards Lost       16/148       27/165       TEAM       6       51       8.5       31       4.3       9       0         Att./Completion       278/186       290/181       * PUNTING       No. Yds       Avg Net TB In Lg B         Completion       278/186       290/181       * PUNTING       No. Yds       Avg Net TB In Lg B         Completion       Pct.       66.9       62.4       Ryan       40 1799       45.0       39.4       314 62         Had Intercepted       3       6       TEAM       41 1799       45.0       39.4       314 62         PUNTS/AVERAGE       41/43.9       41/40.7       OPPONENTS       41 1669       40.7       35.0       32.06       11         NET FUNTING AVG.       41/39.4       41/45.0       * PUNT RETURNS       Ret Y das Avg Long TD       Pensing       62.0         FUMALES/RALL LOST       11/3       7/2       Sherman       0       2       0      0         Returns       1       1       Lockett       11       24.67       43       0         Returns       1       1       Lockett       12.94       26.7       43       0         CORPONENTS       20       38 <t< td=""><td></td><td></td><td></td><td></td></t<>				
Att./Completions       278/186       290/181       * PUNTING       No. Yds       Avg       Net TB In Lg B         Completion Pct.       66.9       62.4       Ryan       40 1799       45.0       3.4       14 62 1         Had Intercepted       3       6       TEAM       41 1799       43.9       3.4       3.4       6         NDT PUNTS/AVERAGE       41/43.9       41/43.7       O POPONENTS       41 1669       40.7       35.0       3.20       61         NDT PUNTS/AVERAGE       65/575       51/449       Lockett       16       13       173       10.8       62.0         FUMBLES/BALL LOST       11/1       7/2       Sherman       0       2       0         0         TOUCHDOWNS       17       13       TEAM       16       15       173       10.8       62.0         Rushing       8       6       OPPONENTS       17       13       124       7.3       20.0         * SCORE BY PERIODS       20       23       44       3       162       Richardson       2       39       19.5       20       0         VEXMM       36       68       12       41       3162       Ri	5			
Completion Pct.       66.9       62.4       Ryan       40       1799       43.0       39.4       3       14       62         Had Intercepted       3       6       TEAM       41       1799       43.9       39.4       3       14       62       1         PUNTS/AVERAGE       41/43.9       41/43.0       *       PUNT RETURNS       Ret FC       Yds       Avg Long TD         PENALTIES/VARDS       65/575       51/449       Lockett       16       13       173       10.8       62       0         FUMBLES/BALL LOST       11/3       7/2       Sherman       0       2       0         0       0       0       0       0       0         0       1244       2       17       8.5       10       0       0       0       1244       2.3       14       0       0       0       0       122.0       0       0 <td< td=""><td></td><td></td><td></td><td></td></td<>				
Had Intercepted       3       6       TEM       41       1799       43.9       39.4       3 14 6 2 1         PUNTS/AVERAGE       41/43.9       41/40.7       OPPONENTS       41       1669       40.7       35.0       3 20 6 1         NET PUNTING AVG.       41/39.4       41/39.4       41/35.0       * PUNT RETURNS       Ret FC Yds Avg Long TD         PENALTIES/YARDS       65/575       51/449       Lockett       16       13       173       10.8       62       0         FUMBLES/FABLL LOST       11/3       7/2       Sherman       0       2       0         0       0       0        0				
PUNTS/AVERAGE       41/43.9       41/43.0       OPPONENTS       41 1669       40.7       35.0       3 20 61       1         NET PUNTING AVG.       41/39.4       41/35.0       * PUNT RETURNS       Ret FC Yds Avg Long TD         PENALTIES/YARDS       65/575       51/449       Lockett       16       13       173       10.8       62       0         FUMBLES/BALL LOST       11/3       7/2       Sherman       0       2       0         0         TOUCHOONNS       17       13       TEAM       16       15       17.8       62.0       0         Returns       1       Lockett       11       294       26.7       43.0       0         * SCORE BY PERIODS       Q1       Q2       03       40 T PTS       Marsh       2       17       8.5       10       0         * SCORING       TD-Ru-Pa-Rt K-PAT       FG S PTS       Howsare       1       10       0.0       0       0       15.10       15       0         Hauschka       0       0       15.17       17.10       10       10       10       10       10       10       10       0       0       11       10       0 <td></td> <td></td> <td>-</td> <td></td>			-	
NET PUNTING AVG.       41/39.4       41/35.0       * PUNT RETURNS       Ret FC       Yak Avg Long TD         PENALTIES/YARDS       65/575       51/449       Lockett       16       13       173       10.8       62       0         FUMBLES/BALL LOST       11/3       7/2       Sherman       0       2       0      0       0         Rushing       8       6       * KICKOFF RETURNS       No. Yds       Avg Long TD         Returns       1       1       Lockett       11       29/4       26.7       43       0         * SCORE BY PERIODS       Q1 <q2< td="">       Q3       Q4       OT FTS       Masket       2       17       8.5       10       0         Y SCORE BY PERIODS       20       38       24       49       314       Spiller       TM       2       46       23.0       24       0         * SCORE BY PERIODS       0       0       15/17       15/17       0       60       8.       11       12       12.0       12       0         Michael       7       61       0       0       18       TEAM       19       40.2       0       0       10       10       0       0</q2<>	-			
FUMBLES/BALL LOST       11/3       7/2       Sherman       0       2       0         0         TOUCHDONNS       17       13       TEAM       16       15       173       10.8       62       0         Rushing       8       6       OPPONENTS       17       13       124       7.3       20       0         Passing       8       6       * KICKOFF RETURNS       No. Yds       Avg Long TD         Returns       1       1       Lockett       11       294       26.7       43       0         * SCORE BY PERIODS       01       2       03       24       49       3134       spiller       TM       2       46       23.0       24       0	NET PUNTING AVG.			
TOUCHDOWNS       17       13       TEAM       16       15       173       10.8       62       0         Rushing       8       6       OPPONENTS       17       13       124       7.3       20       0         Passing       8       6       *KICKOFF RETURNS       No. Yds       No. Yds <td></td> <td></td> <td></td> <td></td>				
Rushing       8       6       OPPONENTS       17       13       124       7.3       20       0         Passing       8       6       * KICKOFF RETURNS       No. Yds       Avg Long TD         Returns       1       Lockett       11       294       67.3       0         * SCORE BY PERIODS       Q1       Q2       Q3       Q4       OT FTS       Marsh       2       17       8.5       10       0         TEAM       38       68       12       41       3 162       Richardson       2       39       19.5       20       0         OPPONENTS       20       38       24       49       3134       Spiller       TM       2       46       0       0         Michael       7       6       1       0       0       42       111son       1       12       12.0       12       0       12       0         Baldwin       2       0       0       0       18       TEAM       19       408       21.5       43       0         Baldwin       2       0       2       0       0       0       0       6       FEID GOALS       119       20-				
Passing       8       6       * KICKOFF RETURNS       No. Yds       Avg Long       TD         Returns       1       1       Lockett       11       294       26.7       43       0         * SCORE BY PERIODS       Q1       Q2       Q3       Q4       OT FTS <marsh< td="">       2       17       8.5       10       0         TEAM       38       68       12       41       3       162       Richardson       2       39       19.5       20       0         OPPONENTS       20       38       24       49       3       134       Spiller       TM       2       46       23.0       24       0         * SCORING       TD-Ru-Pa-Rt       K-PAT       FG S       PTS Howsare       LG       1       15       15       0         Hauschka       0       0       0       12       OPPONENTS       10       21.9       21.9       43       0         Baldwin       2       0       0       18       TEAM       19       408       21.5       43       0         Collins       1       1       0       0       6       Hauscha       0/0       3/5       6/6</marsh<>				
* SCORE BY PERIODS       Q1       Q2       Q3       Q4       OT PTS Marsh       2       17       8.5       10       0         TEAM       38       68       12       41       3       162       Richardson       2       39       19.5       20       0         OPPONENTS       20       38       24       49       3       134       Spiller       TM       2       46       23.0       24       0         * SCORING       TD-Ru-Pa-Rt       K-PAT       FG S       PTS Howsare       LG       1       15       15.0       15       0         Hauschka       0       0       0       15/17       15/17       0       60       E. Williams       1       12       12.0       12       0         Michael       7       6       1       0       0       18       TEAM       19       408       21.5       43       0         Baldwin       2       0       0       6       * FIELD GOLS       1-19       20-29       39       40-49       50+         McEvoy       1       0       0       0       6       TEAM       0/0       3/5       6/6       5/5	-	8 6	* KICKOFF RETURNS	
TEAM       38       68       12       41       3       162       Richardson       2       39       19.5       20       0         OPPONENTS       20       38       24       49       3       134       Spiller       TM       2       46       23.0       24       0         * SCORING       TD-Ru-Pa-Rt       K-PAT       FG       S       PTS       Howsare       LG       1       15       15.0       12       0         Hauschka       0       0       0       15/17       0       60       Williams       1       12       12.0       12       0         Michael       7       6       1       0       0       42       Williams       1       12       12.0       12       0         Baldwin       2       0       0       18       TEAM       19       408       21.5       43       0         Collins       1       1       0       0       6       Hauschka       0/0       3/5       6/6       5/5       1/1         Spiller       TM       1       1       0       0       6       Hauschka       (396,38G)       (23G)       (33G				
OPPONENTS       20       38       24       49       3       134       Spiller       TM       2       46       23.0       24       0         * SCORING       TD-Ru-Pa-Rt       K-PAT       FG       S       PTS       Howsare       LG       1       15       15.0       15       0         Hauschka       0       0       0       15/17       15/17       0       0       Williams       1       12       12.0       12       0         Michael       7       6       1       0       42       Williams       1       0       0.0       0         Graham       3       0       3       0       0       18       TEAM       19       408       21.5       43       0         Baldwin       2       0       0       6       FIELD GOALS       1-19       20-29       30-49       50+         McEvoy       1       0       1       0       0       6       Hauschka       0/0       3/5       6/6       5/5       51/1         Thomas       1       0       0       0       6       Heuschka:       (39G,33G,23G)       (33G,33G,22G) (33G,33G)				
* SCORING       TD-Ru-Pa-Rt K-PAT       FG S PTS Howsare       LG       1       15       15.0       15       0         Hauschka       0       0       0       15/17       15/17       0       60 B. Williams       1       12       12.0       12       0         Michael       7       6       1       0       0.0       0       42       Willson       1       0       0.0       0       0         Graham       3       0       0       18       TEAM       19       408       21.5       43       0         Baldwin       2       0       0       12       OPPONENTS       10       219       21.9       45       0         Collins       1       1       0       0       6       * FIELD GOALS       1-19       20-29       30-39       40-49       50+4         McEvoy       1       0       1       0       6       FEAM       0/0       3/5       6/6       5/5       1/1         Spiller TM       1       0       1       0       6       GPONENTS       0/0       4/6       4/5       5/5       1/3         Wilson       1       1				
Michael       7       6       1       0       0.0       0       0         Graham       3       0       3       0       0       18       TEAM       19       408       21.5       43       0         Baldwin       2       0       2       0       0       12       OPPONENTS       10       21.9       21.9       43       0         Collins       1       1       0       0       6       FIELD GOALS       1-19       20-29       30-39       40-49       50+         McEvoy       1       0       1       0       0       6       Hauschka       0/0       3/5       6/6       5/5       1/1         Spiller TM       1       0       1       0       0       6       TEAM       0/0       3/5       6/6       5/5       1/1         Michael       1       0       0       0       6       Hauschka       0/0       3/6       6/6       5/5       1/1         Michael       1       0       0       0       13/6       0       10/10       14/19       0       13/6       0/0       3/6       3/6       3/6       3/6       10/10	* SCORING TD-Ru-Pa	-Rt K-PAT FG S PT	S Howsare LG	1 15 15.0 15 0
Graham       3       0       3       0       18       TEAM       19       408       21.5       43       0         Baldwin       2       0       2       0       0       12       OPPONENTS       10       21.9       21.9       45       0         Collins       1       1       0       0       6       * FIELD GOALS       1-19       20-29       30-39       40-49       50+         McEvoy       1       0       1       0       6       Hauschka       0/0       3/5       6/6       6       5/5       1/1         Spiller TM       1       0       0       6       TEAM       0/0       3/5       6/6       6       5/5       1/3         Wilson       1       1       0       0       6       Hauschka:       (39G,38G)(23G)(33G,33G,22G)(33G,53G)         TEAM       17       8       8       1       15/17       16/12       (42G,29N,44G)(40G,36G,28N)(44G,21G)(49G)       OPOPONENTS         3       6       6       1       10/10       14/19       0       14       02G,53G,21G,41G)(31G,54N)         SACKS:       Avril 9,       Clark 6.5,       Bennett 3,       Wiright 3,				
Baldwin       2       0       0       12       OPPONENTS       10       219       21.9       45       0         Collins       1       1       0       0       6       * FIELD GOALS       1-19       20-29       30-39       40-49       50+         McEvoy       1       0       1       0       0       6       * FIELD GOALS       1-19       20-29       30-39       40-49       50+         McEvoy       1       0       1       0       0       6       Hauschka       0/0       3/5       6/6       5/5       1/1         Spiller TM       1       0       0       1       0       0       6       TEAM       0/0       3/5       6/6       5/5       5       1/1         Wilson       1       1       0       0       0       6       Hauschka:       (39G,38G)(23G)(33G,23G,22G)(33G,53G)         Z-Pt Conv:       TM       0-0       0       104       OPP: (41G,27B)(39G,28G,47G)(22G,53N)(34G)(33G)         2-Pt Conv:       TM 0-0       OPP 2-3       (39B,46G,45G,24N)(22G,53G,21G,41G)(31G,54N)         SACKS:       Avril 9, Clark 6.5, Bennett 3,       (39B,46G,45G,24N)(22G,53G,21G,41G)(31G,54N)         Wr				
Collins       1       1       0       0       6       * FIELD GOALS       1-19       20-29       30-39       40-49       50+         McEvoy       1       0       1       0       0       6       Hauschka       0/0       3/5       6/6       5/5       1/1         Spiller TM       1       0       1       0       0       6       TEAM       0/0       3/5       6/6       5/5       1/1         Thomas       1       0       0       1       0       0       6       TEAM       0/0       3/5       6/6       5/5       1/3         Wilson       1       1       0       0       0       6       Hauschka:       (39G,33G)(23G)(33G,33G,22G)(33G,53G)         TEAM       17       8       8       15/17       15/17       0       162       (42G,29N,44G)(40G,36G,24N)(44G,21G)(49G)         OPPONENTS       13       6       6       1       10/10       1/19       0       134       OPP: (41G,27B)(39G,28G,47G)(22G,53N)(34G)(33G)         2-Pt Conv:       TM 0-0, OPP 2-3       (39B,46G,45G,24N)(22G,53G,21G,41G)(31G,54N)       SACKS: Avril 9, Clark 6.5, Bennett 3,         Wright 3, Marsh 2, Wagner 1.5, Coyle 1,       Red 1, TM 27, OPP				
Spiller TM       1       0       1       0       6       TEAM       0/0       3/5       6/6       5/5       1/1         Thomas       1       0       0       1       0       6       OPPONENTS       0/0       4/6       4/5       5/5       1/3         Wilson       1       1       0       0       6       Hauschka:       (39G,38G)(23G)(33G,33G,22G)(33G,53G)         TEAM       17       8       8       1       15/17       15/17       0       162       (42G,29N,44G)(40G,36G,28N)(44G,21G)(49G)         OPPONENTS       13       6       6       1       10/10       14/19       0       134       OPP: (41G,27B)(39G,28G,47G)(22G,53N)(34G)(33G)         2-Pt Conv: TM 0-0, OPP 2-3       (39B,46G,45G,24N)(22G,53G,21G,41G)(31G,54N)       SACKS: Avril 9, Clark 6.5, Bennett 3,         Wright 3, Marsh 2, Wagner 1.5, Coyle 1,       Reed 1, TM 27, OPP 16       FUM/LOST: Wilson 5/1, Michael 2/1, Ryan 2/0,         Fundam 1/1, Spiller(TM) 1/0       *       PASSING       Att Cmp Yds Cmp% Yds/Att TD       TD% Int Int% Long Sack/Lost Rating         Wilson       267       178       2094       66.7       7.84       7       2.6       2       0.7       59       16/148       95.9       9				1-19 20-29 30-39 40-49 50+
Thomas       1       0       0       1       0       6       OPPONENTS       0/0       4/6       4/5       5/5       1/3         Wilson       1       1       0       0       6       Hauschka:       (39G, 38G) (23G) (33G, 33G, 22G) (33G, 53G)         TEAM       17       8       8       1       15/17       15/17       0       162       (42G, 29N, 44G) (40G, 36G, 28N) (44G, 21G) (49G)       0PPONENTS       13       6       6       1       10/10       14/19       0       134       OPP: (41G, 27B) (39G, 28G, 47G) (22G, 53N) (34G) (33G)       2-Pt Conv: TM 0-0, OPP 2-3       (39B, 46G, 45G, 24N) (22G, 53G, 21G, 41G) (31G, 54N)       SACKS: Avril 9, Clark 6.5, Bennett 3,         Wright 3, Marsh 2, Wagner 1.5, Coyle 1,       Reed 1, TM 27, OPP 16       FUM/LOST: Wilson 5/1, Michael 2/1, Ryan 2/0,       Graham 1/1, Spiller(TM) 1/0         * PASSING       Att Cmp Yds Cmp% Yds/Att TD TD% Int Int% Long Sack/Lost Rating       Wilson       267       178       204       66.7       7.84       7       2.6       2       0.7       59       16/148       95.9       9       9       7       65       77.8       7.22       1       1.1       1       1.1       23       0/0       0       44.2       0       0       0       0	1			
Wilson       1       1       0       0       6       Hauschka: (39G,38G)(23G)(33G,33G,22G)(33G,53G)         TEAM       17       8       8       1       15/17       15/17       0       162       (42G,29N,44G)(40G,36G,28N)(44G,21G)(49G)         OPPONENTS       13       6       6       1       10/10       14/19       0       134       OPP: (41G,27B)(39G,28G,47G)(22G,53N)(34G)(33G)         2-Pt Conv:       TM 0-0, OPP 2-3       (39B,46G,45G,24N)(22G,53G,21G,41G)(31G,54N)         SACKS:       Avril 9, Clark 6.5, Bennett 3,       Wright 3, Marsh 2, Wagner 1.5, Coyle 1,         Reed 1, TM 27, OPP 16       FUM/LOST: Wilson 5/1, Michael 2/1, Ryan 2/0,       Graham 1/1, Spiller(TM) 1/0         * PASSING       Att Cmp Yds Cmp% Yds/Att TD TD% Int Int% Long Sack/Lost Rating         Wilson       267       178       2094       66.7       7.84       7       2.6       2       0.7       59       16/148       95.9       9         Boykin       9       7       65       77.8       7.22       1       11.1       1       11.1       23       0/       0       94.2         McEvoy       1       1       43       100.0       43.00       0.0       0.0       0.0       18.8	-			
TEAM       17       8       8       1       15/17       15/17       0       162       (42G, 29N, 44G) (40G, 36G, 28N) (44G, 21G) (49G)         OPPONENTS       13       6       6       1       10/10       14/19       0       134       OPP: (41G, 27B) (39G, 28G, 47G) (22G, 53N) (34G) (33G)         2-Pt Conv: TM 0-0, OPP 2-3       (39B, 46G, 45G, 24N) (22G, 53G, 21G, 41G) (31G, 54N)         SACKS: Avril 9, Clark 6.5, Bennett 3,       Wright 3, Marsh 2, Wagner 1.5, Coyle 1,         Reed 1, TM 27, OPP 16       FUM/LOST: Wilson 5/1, Michael 2/1, Ryan 2/0,         Graham 1/1, Spiller(TM) 1/0       *         * PASSING       Att Cmp Yds Cmp% Yds/Att TD TD% Int Int% Long Sack/Lost Rating         Wilson       267       178       2094       66.7       7.84       7       2.6       2       0.7       59       16/ 148       95.9         Boykin       9       7       65       77.8       7.22       1       11.1       1       11.1       23       0/       0       94.2         McEvoy       1       1       43       100.0       43.00       0.0       0.0       0.0       118.8         Ryan       1       0       0.0       0.0       0.0       0.0       0.0       148 <t< td=""><td></td><td></td><td></td><td></td></t<>				
2-Pt Conv: TM 0-0, OPP 2-3 (39B,46G,45G,24N)(22G,53G,21G,41G)(31G,54N) SACKS: Avril 9, Clark 6.5, Bennett 3, Wright 3, Marsh 2, Wagner 1.5, Coyle 1, Reed 1, TM 27, OPP 16 FUM/LOST: Wilson 5/1, Michael 2/1, Ryan 2/0, Graham 1/1, Spiller(TM) 1/0 * PASSING Att Cmp Yds Cmp% Yds/Att TD TD% Int Int% Long Sack/Lost Rating Wilson 267 178 2094 66.7 7.84 7 2.6 2 0.7 59 16/148 95.9 Boykin 9 7 65 77.8 7.22 1 11.1 1 11.1 23 0/ 0 94.2 McEvoy 1 1 43 100.0 43.00 0 0.0 0 0.0 43 0/ 0 118.8 Ryan 1 0 0 0.0 0.00 0 0.0 0 0.0 0/ 0 39.6 TEAM 278 186 2202 66.9 7.92 8 2.9 3 1.1 59 16/148 95.9				
SACKS: Avril 9, Clark 6.5, Bennett 3,         Wright 3, Marsh 2, Wagner 1.5, Coyle 1,         Reed 1, TM 27, OPP 16         FUM/LOST: Wilson 5/1, Michael 2/1, Ryan 2/0,         Graham 1/1, Spiller(TM) 1/0         * PASSING         Att Cmp Yds Cmp% Yds/Att TD         TD% Int Int% Long Sack/Lost Rating         Wilson       267 178 2094 66.7 7.84 7 2.6 2 0.7 59 16/148 95.9         Boykin       9 7 65 77.8 7.22 1 11.1 1 11.1 23 0/ 0 94.2         McEvoy       1 1 43 100.0 43.00 0 0.0 0 0.0 43 0/ 0 118.8         Ryan       1 0 0 0.0 0.00 0 0.0 0 0.0 0/ 0 39.6         TEAM       278 186 2202 66.9 7.92 8 2.9 3 1.1 59 16/148 95.9				
Wright 3, Marsh 2, Wagner 1.5, Coyle 1, Reed 1, TM 27, OPP 16         FUM/LOST: Wilson 5/1, Michael 2/1, Ryan 2/0, Graham 1/1, Spiller(TM) 1/0         * PASSING       Att Cmp Yds Cmp% Yds/Att TD TD% Int Int% Long Sack/Lost Rating Vilson         267 178 2094       66.7 7.84 7       2.6 2       0.7 59       16/148 95.9         Boykin       9 7       65 77.8 7.22 1       11.1 1       11.1 23       0/ 0       94.2         McEvoy       1       1       43 100.0 43.00 0       0.0 0.0 0.0 0/ 0       39.6         TEAM       278 186 2202 66.9 7.92 8       2.9 3       1.1 59       16/148 95.9			(39B,46G,45G,24N)(	22G,53G,21G,41G)(31G,54N)
Reed 1, TM 27, OPP 16         FUM/LOST: Wilson 5/1, Michael 2/1, Ryan 2/0,         Graham 1/1, Spiller(TM) 1/0         * PASSING       Att Cmp Yds Cmp% Yds/Att TD       TD% Int Int% Long Sack/Lost Rating         Wilson       267 178 2094 66.7 7.84 7       2.6 2 0.7 59 16/148 95.9         Boykin       9 7 65 77.8 7.22 1       11.1 1       11.1 23 0/ 0       94.2         McEvoy       1 1 43 100.0 43.00 0       0.0 0.0 43 0/ 0       118.8         Ryan       1 0 0 0.0 0.00 0       0.0 0.0 0/ 0       39.6         TEAM       278 186 2202 66.9 7.92 8       2.9 3 1.1 59 16/148 95.9				
Graham 1/1, Spiller(TM) 1/0         * PASSING       Att Cmp Yds Cmp% Yds/Att TD       TD% Int Int% Long Sack/Lost Rating         Wilson       267 178 2094 66.7 7.84 7       2.6 2       0.7 59       16/148 95.9         Boykin       9 7 65 77.8 7.22 1       11.1 1       11.1 23       0/ 0       94.2         McEvoy       1 1 43 100.0 43.00 0       0.0 0       0.0 0       0.0 0/ 0       39.6         TEAM       278 186 2202 66.9 7.92 8       2.9 3       1.1 59       16/148 95.9	Reed 1, TM 27, OPP 16			
* PASSING       Att Cmp       Yds       Cmp%       Yds/Att       TD       TD%       Int       Int%       Long       Sack/Lost       Rating         Wilson       267       178       2094       66.7       7.84       7       2.6       2       0.7       59       16/       148       95.9         Boykin       9       7       65       77.8       7.22       1       11.1       1       11.1       23       0/       0       94.2         McEvoy       1       1       43       100.0       43.00       0       0.0       0.0       43       0/       0       118.8         Ryan       1       0       0       0.0       0.0       0       0.0        0/       0       39.6         TEAM       278       186       2202       66.9       7.92       8       2.9       3       1.1       59       16/       148       95.9		_	,	
Wilson267178209466.77.8472.620.75916/14895.9Boykin976577.87.22111.1111.1230/094.2McEvoy1143100.043.0000.000.0430/0118.8Ryan100.00.0000.000.00/039.6TEAM278186220266.97.9282.931.15916/14895.9	Granam 1/1, Spiller(TM)	L/U		
Wilson267178209466.77.8472.620.75916/14895.9Boykin976577.87.22111.1111.1230/094.2McEvoy1143100.043.0000.000.0430/0118.8Ryan100.00.0000.000.00/039.6TEAM278186220266.97.9282.931.15916/14895.9	* PASSING	Att Cmp Yds Cmp	% Yds/Att TD TD% I	int Int% Long Sack/Lost Rating
McEvoy1143100.043.0000.00.0430/0118.8Ryan100.00.0000.00.00/039.6TEAM278186220266.97.9282.931.15916/14895.9		267 178 2094 66	.7 7.84 7 2.6	2 0.7 59 16/148 95.9
Ryan100.00.0000.00.00/039.6TEAM278186220266.97.9282.931.15916/14895.9				
TEAM 278 186 2202 66.9 7.92 8 2.9 3 1.1 59 16/148 95.9	-			
	OPPONENTS	290 181 2036 62	.4 7.02 6 2.1	6 2.1 50 27/165 81.6

SEATTLE SEAHAWKS / WEEK 9 / THROUGH MONDAY, NOVEMBER 7, 2016

## Defensive Statistics 🛛 🚈



	Total	Solo	Assist	Sacks	Yards	QH	Int	PD	FF	FR
Wagner, B.	89	52	37	1.5	11.0	12	1	2	0	0
Wright, K.	67	37	30	3.0	7.0	5	0	1	0	0
Shead, D.	52	40	12	0	0	0	0	9	1	0
Sherman, R.	33	20	13	0	0	0	3	7	0	0
McCray, K.	32	20	12	0	0	0	0	1	0	0
Thomas, E.	31	15	16	0	0	0	2	8	0	1
Lane, J.	26	20	6	0	0	0	0	2	0	0
Avril, C.	25	13	12	9.0	59.0	16	0	3	3	0
Chancellor, K.	25	14	11	0	0	0	0	2	0	0
Bennett, M.	24	16	8	3.0	22.0	13	0	0	0	0
Clark, F.	24	12	12	6.5	43.0	13	0	1	1	0
Rubin, A.	22	13	9	0	0	0	0	0	1	0
McDaniel, T.	21	7	14	0	0	0	0	1	0	1
Reed, J.	16	5	11	1.0	0.0	2	0	2	0	0
Coyle, B.	10	6	4	1.0	1.0	1	0	0	0	0
Marsh, C.	7	5	2	2.0	22.0	2	0	0	1	0
Smith, G.	5	1	4	0	0	0	0	0	0	0
Moore, D.	3	2	1	0	0	0	0	0	0	0
Siliga, S.	3	1	2	0	0	0	0	0	0	0
Morgan, M.	2	1	1	0	0	0	0	0	0	0
Pierre-Louis, K.	2	0	2	0	0	0	0	0	0	0
Jefferson, Q.	1	0	1	0	0	0	0	0	0	0

#### **SPECIAL TEAMS**

	<u>JFLCIAL ILAIVIJ</u>								
	Total	Solo	Assist	FF	FR	Blocks			
Pierre-Louis, K.	4	3	1	0	0	0			
Thorpe, N.	4	3	1	0	0	0			
Elliott, D.	3	2	1	0	0	0			
Marsh, C.	3	2	1	0	0	1			
Terrell, S.	3	2	1	0	0	0			
McCray, K.	2	2	0	0	0	0			
Morgan, M.	2	1	1	0	0	0			
Powell, T.	2	1	1	0	0	0			
Thomas, E.	2	0	2	0	0	0			
Williams, B.	2	0	2	0	0	0			
Chancellor, K.	1	0	1	0	0	0			
Hauschka, S.	1	1	0	0	0	0			
Lane, J.	1	1	0	0	0	0			
McDonald, D.	1	1	0	0	0	0			
Richardson, P.	1	1	0	0	0	0			
Shead, D.	1	1	0	0	0	0			
McEvoy, T.	0	0	0	0	0	1			
Wagner, B.	0	0	0	0	0	1			

#### FUMBLES

	Fum	Lost	Own-Rec	O.B.
Wilson, R.	5	1	1	1
Michael, C.	2	1	1	0
Ryan, J.	2	0	2	0
Graham, J.	1	1	0	0
Spiller, C.	1	0	1	0
Glowinski, M.	0	0	2	0

## Transactions



2/2	Charles for the state	TE Data da la crist			DT I S I		Delessed.	
2/8	Signed to future contracts	TE Brandon Cottom LS Andrew East			DT Jarran Reed	8/11	Released	DE Montese Overton
				Ciana d	TE Nick Vannett	0/15	Signed	DE Tylor Harris
		CB George Farmer		Signed	QB Trevone Boykin	8/15	Released	RB Cameron Marshall
		WR Deshon Foxx			DT Brandin Bryant		Signed	LB Quayshawn Nealy
		WR Antwan Goodley	_ / -		DB DeAndre Elliott	8/16	Waived/injured	CB Stanley
		DT Justin Hamilton	5/6 c	ont.	T George Fant			Jean-Baptiste
		CB Stanley			DE Christian French		Signed	DT Tony McDaniel
		Jean-Baptiste			DT Lars Koht	8/21	Released	FB Jonathan Amosa
		WR Douglas McNeil III			LB Steve Longa		Signed	FB Will Tukuafu
		C Drew Nowak			RB Tre Madden	8/29	Released	FB Kyle Coleman
		G Will Pericak			T Lene Maiava			WR Montario Hunter
		T Terry Poole			S Tanner McEvoy			DE DeAngelo Tyson
		CB Trovon Reed			DE Montese Overton		Terminated veteran contract	CB Brandon Browner
		TE Ronnie Shields			DE David Perkins		Waived/injured	WR Deshon Foxx
		DE Josh Shirley			SS Tyvis Powell		Placed in injured reserve	DT Sealver Siliga
		QB Phillip Sims	5/9	Released	DT A.J. Francis	8/30	Released	RB Zac Brooks
		WR Tyler Slavin			DT Lars Koht			C Patrick Lewis
		S Robert Smith			SS Robert Smith			LB Quayshawn Nealy
		DE DeAngelo Tyson		Waived/injured	WR Jeff Fuller			LB Pete Robertson
2/11	Signed	WR Jeff Fuller			CB Mohammed Seisay			G Kristjan Sokoli
		<b>RB</b> Cameron Marshall		Signed	CB Jamal Marshall		Waived/injured	RB George Farmer
3/7	Re-signed	DT Ahtyba Rubin			LB Pete Robertson			CB Trovon Reed
3/8	Released	DT Jesse Williams			FB Taniela Tupou			DE Josh Shirley
3/9	Re-signed	CB Jeremy Lane			TE Ronnie Shields			WR Kevin Smith
3/10	Re-signed	WR Jermaine Kearse			WR Tyler Slavin	9/3	Released	DT Brandin Bryant
3/11	Re-signed	P Jon Ryan		Signed drafted rookie	RB Zac Brooks			TE Clayton Echard
3/14	Signed	T Bradley Sowell	5/16	Waived/injured	LB Christian French			WR Antwan Goodley
	•	DT Sealver Siliga		Signed	LB Khairi Fortt			DE Tylor Harris
3/15	Signed	T J'Marcus Webb	6/2	Released	CB Jamal Marshall			QB Jake Heaps
3/16	Terminated veteran contrac	t LS Clint Gresham		Signed	LB Kyle Coleman			S Keenan Lambert
	Signed	LB Eric Pinkins	6/28	Released	LB Khairi Fortt			WR Kenny Lawler
	Signed	RB Christine Michael		Signed	LS Nolan Frese			LB Steve Longa
	Re-signed	LB Mike Morgan		Signed to extension	WR Doug Baldwin			WR Douglas McNeil III
3/24	Released	LS Andrew East	7/29	Released	T Lene Maiava			WR E.Z. Nwachukwu
	Signed	LS Drew Ferris		Signed	WR Montario Hunter			LB Kache Palacio
	Named Asst. DBs coach	Ricky Manning, Jr.	7/31	Waived/injured	WR Tyler Slavin			G Will Pericak
-	Signed	DE Chris Clemons	.,	Signed	TE Clayton Echard			RB Troymaine Pope
	Signed	CB Brandon Browner	8/4	Placed on res./retired list	DE Chris Clemons			DE Ryan Robinson
-	Released	QB Phillip Sims	_, .	Released	LS Drew Ferris			CB Tye Smith
-	Signed	DE Tavaris Barnes		Signed	SS Keenan Lambert			DT/FB Tani Tupou
	0.5.100	TE Brandon Williams		0.8.100	RB Cameron Marshall			WR Kasen Williams
5/3	Signed	QB Jake Heaps	8/6	Waived/injured	TE Brandon Cottom		Terminated veteran contract	
	Released	RB Cameron Marshall	0,0	Walled	TE Cooper Helfet			FB Will Tukuafu
571	hereuseu	C Drew Nowak			RB Tre Madden		Waived/injured	CB Marcus Burley
		TE Ronnie Shields			DE David Perkins		Walled	DT Jordan Hill
		LB Josh Shirley			G Kona Schwenke			LB Eric Pinkins
		WR Tyler Slavin			TE Ronnie Shields			T Terry Poole
5/5	Placed on res./retired list	-		Signod	FB Jonathan Amosa			TE Joe Sommers
	Signed drafted rookies	RB Marshawn Lynch RB Alex Collins		Signed	G Jahri Evans		Traded to Oakland	Cond. 2017 draft pick
סוכ	Signed dialied tookles	C Joey Hunt			WR E.Z. Nwachukwu		Acquired from Oakland	
						9/4	Released	S Dewey McDonald DT Justin Hamilton
		G/T Germain Ifedi			LB Kache Palacio	<sup>5/4</sup>	Claimed	
		DT Quinton Jefferson			RB Troymaine Pope	0/5		DT Garrison Smith
		WR Kenny Lawler	0/0	Maiwod /iniword	TE Joe Sommers	9/5	Signed	FB Tani Tupou
		G Rees Odhiambo	8/9	Waived/injured	DE Tavaris Barnes		Signed to practice squad	DE Tylor Harris
		RB C.J. Prosise		Signed	DE Josh Shirley			WR Kenny Lawler
				20				

## Transactions



9/5 c	ont.	WR Marcus Lucas
		LB Kache Palacio
		G Will Pericak
		WR Rodney Smith
		LB Jordan Tripp
		WR Kasen Williams
9/6	Signed to practice squad	T Takoby Cofield
		DT Justin Hamilton
9/8	Released from practice sq.	DE Tylor Harris
	Signed to practice squad	CB Tye Smith
9/10	Released from practice sq.	T Takoby Cofield
	Signed to practice squad	WR Antwan Goodley
9/13	Released	CB Tharold Simon
		FB Tani Tupou
	Signed	CB Neiko Thorpe
		FB Will Tukuafu
	Released from practice sq.	DT Justin Hamilton
		WR Rodney Smith
		WR Kasen Williams
	Signed to practice squad	DE Tylor Harris
		QB Jake Heaps
		T Michael Ola
9/20	Released from practice sq.	T Michael Ola
		CB Tye Smith
	Signed to practice squad	WR Kasen Williams
9/21	Released	FB Will Tukuafu
	Signed to practice squad	RB Terrence Magee
9/24	Signed	RB Terrence Magee
9/25	Signed to practice squad	G Robert Myers
9/27	Released from practice sq.	WR Antwan Goodley
	Signed to practice squad	RB Zac Brooks
9/28	Released	RB Terrence Magee
	Signed	RB C.J. Spiller
10/3	Released from IR	T Terry Poole
	Placed on injured reserve	LB Mike Morgan
	Released from practice sq.	QB Jake Heaps
10/4	Signed	LB Jordan Tripp
	Signed to practice squad	DE Sterling Bailey
10/1	1 Signed to practice squad	FB Julian Howsare
	8 Placed on injured reserve	DT Garrison Smith
.,	Signed	DT Sealver Siliga
10/20	0 Released from practice sq.	DE Sterling Bailey
	Signed to practice squad	DT Justin Hamilton
10/2	5 Placed on injured reserve	DT Quinton Jefferson
,	Signed	DE Malliciah Goodman
	Released from practice sq.	RB Zac Brooks
10/2	6 Released	RB C.J. Spiller
10/2	Signed	FB Will Tukuafu
	Signed to practice squad	QB Joel Stave
11/1	Released	DE Malliciah Goodman
±±/ ±	Signed	DE Damontre Moore
	Released from practice sq.	FB Julian Howsare
		QB Joel Stave
	Signed to practice squad	RB George Farmer
11/2	Signed to practice squad	FS Pierre Desir
тт/ Z	Signed to practice squad	

11/4Released from practice sq.RB George FarmerSigned to practice squadRB Troymaine Pope(1,522nd transaction since 2010)

## **Participation Chart**



					-	~	_	~				4.0	4.0		45					10
Game Date	1 9/11	2 9/18	3 9/25	4	5	6	7 10/30	8		10	11	12	13	14	15 12/24	16 1/1	G	2016 S		DNP
Game	Mia	9/18 @LA	9/25 SF	10/2 @NYJ	Atl	-	@NO	-	@NE	-	@TB	Car	@GB	12/15 LA	Ari	1/1 @SF	G	3	IIN	DINP
Avril, C.	RDE	RDE	RDE	RDE	RDE	RDE	RDE	RDE	WINE I	PIII	шр	Car	@GD	LA	AII	@SF	8	8	0	0
Baldwin, D.	WR	wr	WR	WR	WR	WR	WR	WR									8	7	0	0
Bennett, M.	LDE	LDE	LDE	LDE	LDE	LDE	in	in									6	, 6	2	0
Boykin, T.	dnp	dnp	qb	dnp	dnp	dnp	dnp	dnp									1	0	0	7
Britt, J.	C	С	C	С	C	C	С	C									8	8	0	0
Chancellor, K.	SS	SS	SS	SS	in	in	in	in									4	4	4	0
Clark, F.	de	de	de	de	in	de	LDE	LDE									8	2	1	0
Collins, A.	in	rb	rb	rb	rb	rb	dnp	rb									6	0	1	1
Coyle, B.	sub	sub	sub	sub	sub	lb	OLB	OLB									8	2	0	0
Elliott, D.	sub	in	sub	sub	sub	sub	in	in									5	0	3	0
Fant, G.	sub	sub	t	in	in	t	LT	LT									6	2	2	0
Frese, N.	sub	sub	sub	sub	sub	sub	sub	sub									8	0	0	0
Gilliam, G.	RT	RT	RT	RT	RT	RT	RT	RT									8	8	0	0
Glowinski, M.	LG	LG	LG	LG	LG	LG	LG	LG									8	8	0	0
Goodman, M.							de										1	0	0	0
Graham, J.	te	TE	TE	TE	TE	TE	TE	TE									8	7	0	0
Hauschka, S.	k	k	k	k	k	k	k	k									8	0	0	0
Hunt, J.	dnp	dnp	dnp	dnp	fb	sub	C	dnp									3	0	0	5
lfedi, G.	in	in	in	RG	RG	RG	RG	RG									5	5	3	0
Jefferson, Q.	de	de	in WD	de	in WD	in	ir	ir WR									3 8	0 7	3 0	0
Kearse, J. Lane, J.	WR CB	wr cb	WR CB	WR CB	WR CB	WR cb	WR cb	cb									8 8	4	0	0 0
Lockett, T.	WR	WR	wr	wr	WR	WR	WR	WR									8	6	0	0
McCray, K.	sub	sub	sub	sub	SS	SS	SS	SS									8	4	0	0
McDaniel, T.	dt	dt	dt	RDT	RDT	RDT	RDT	RDT									8	5	0	0
McDonald, D.	in	in	sub	sub	sub	sub	sub	sub									6	0	2	0
McEvoy, T.	wr	in	wr	wr	wr	wr	wr	wr									7	0	1	0
Magee, T.			rb														1	0	0	0
Marsh, C.	lb	lb	lb	lb	lb	OLB	lb	lb									8	1	0	0
Michael, C.	RB	rb	RB	RB	RB	RB	RB	RB									8	7	0	0
Moore, D.								de									1	0	0	0
Morgan, M.	lb	OLB	lb	lb	ir	ir	ir	ir									4	1	0	0
Odhiambo, R.	in	sub	in	in	in	in	dnp	in									1	0	6	1
Pierre-Louis, K.	lb	sub	sub	sub	lb	in	in	sub									6	0	2	0
Powell, T.	sub	sub	in	in	sub	sub	sub	sub									6	0	2	0
Prosise, C.	rb	in	in	in	in	rb	rb	rb									4	0	4	0
Rawls, T.	rb	RB	in	in	in	in	in	in									2	1	6	0
Reed, J.	RDT	RDT	RDT	in	dt	dt	dt	dt									7	3	1	0
Richardson, P. Rubin, A.	wr LDT	wr LDT	wr LDT	wr LDT	wr	wr LDT	wr LDT	wr LDT									8 8	0 8	0 0	0 0
Ryan, J.					LDT												8 8	0	0	0
Shead, D.	р RCB	р RCB	р RCB	р RCB	р RCB	р RCB	р RCB	р RCB									8	8	0	0
Sherman, R.	LCB	LCB	LCB	LCB	LCB	LCB	LCB	LCB									8	8	0	0
Siliga, S.	200	LOD	200	200	200	dt	dt	dt									3	0	0	0
Simon, T.	in																0	0	1	0
Smith, G.	in	in	dt	dt	dt	ir	ir	ir									3	0	2	0
Sowell, B.	LT	LT	LT	LT	LT	LT	in	in									6	6	2	0
Spiller, C.				rb	rb	in											2	0	1	0
Terrell, S.	sub	sub	sub	S	sub	sub	sub	S									8	0	0	0
Thomas, E.	FS	FS	FS	FS	FS	FS	FS	FS									8	8	0	0
Thorpe, N.		sub	sub	sub	sub	sub	sub	sub									7	0	0	0
Tripp, J.					sub	lb	sub	sub									4	0	0	0
Tukuafu, W.		fb					fb	fb									3	0	0	0
Tupou, T.	fb																1	0	0	0
Vannett, N.	in	in	in	in	te	te	te	te									4	0	4	0
Wagner, B.	MLB	MLB	MLB	MLB	MLB	MLB	MLB	MLB									8	8	0	0
Webb, J.	RG	RG	RG	sub	t	sub	sub	t to									8	3	0	0
Williams, B. Willson, L.	te TE	TE TE	te TE	te TE	te to	te in	te	te in									8 5	1 4	0 3	0 0
Wilson, L. Wilson, R.	QB	QB	QB	QB	te QB	in QB	in QB	UN QB									5 8	4 8	3 0	0
Wright, K.	OLB	OLB	OLB	OLB	OLB	OLB	OLB	OLB									о 8	о 8	0	0
	OLD	OLD.																	. 0	0

CAPS - starter; lower case - substitute at position; sub - special teams only; dnp - did not play; in - inactive; ps - practice squad; ir - injured reserve; nfi - non-football injury; sus - suspended, pup - physically unable to perform, exp - exempt

## **How Built**



#### Year By Draft

- 2016 G/T Germain Ifedi (1) DT Jarran Reed (2) RB C.J. Prosise (3a) TE Nick Vannett (3b) G Rees Odhiambo (3c) RB Alex Collins (5b) C Joey Hunt (6)
- 2015 DE Frank Clark (2) WR Tyler Lockett (3) G Mark Glowinski (4b)
- 2014 WR Paul Richardson (2a) T Justin Britt (2b) DE Cassius Marsh (4a) LB Kevin Pierre-Louis (4c)
- 2013 RB Christine Michael (2) TE Luke Willson (5c)
- 2012 LB Bobby Wagner (2) QB Russell Wilson (3) CB Jeremy Lane (6a)
- 2011 LB K.J. Wright (4a) CB Richard Sherman (5a)
- 2010 S Earl Thomas (1b) S Kam Chancellor (5)

Trade/Waivers/Practice Squad LB Dewey McDonald (T)

TE Jimmy Graham (T) S Kelcie McCray (T)

K Steven Hauschka (W)

**Free Agents** 2016 **QB** Trevone Boykin **CB** DeAndre Elliott T George Fant LS Nolan Frese DT Tony McDaniel WR Tanner McEvoy **DE Damontre Moore** SS Tvvis Powell **DT** Sealver Siliga T Bradley Sowell (UFA) **CB** Neiko Thorpe LB Jordan Tripp FB Will Tukuafu T J'Marcus Webb (UFA) **TE Brandon Williams** 

**2015** RB Thomas Rawls DT Ahtyba Rubin

#### 2014

LB Brock Coyle T Garry Gilliam FS Steven Terrell

**2013** DE Cliff Avril (UFA) DE Michael Bennett (UFA)

**2012** WR Jermaine Kearse S DeShawn Shead

**2011** WR Doug Baldwin

**2008** P Jon Ryan

				2016 5	Seattle Sea	hawk	s Alı	phabetical Roster		
No.	Name	Pos.	Ht.	Wt.	Birthdate	Age		o. College	Hometown	Acquired
56	Avril, Cliff	DE	6-3	260	4/8/1986	30	9.	Purdue	Green Cove Springs, Fla.	UFA(Det)-'13
89	Baldwin, Doug	WR	5-10	192	9/21/1988	28	6	Stanford	Gulf Breeze, Fla.	FA-'11
72	Bennett, Michael	DE	6-4	274	11/13/1985	30	8	Texas A&M	Alief, Texas	UFA(TB)-'13
2	Boykin, Trevone	QB	6-0	213	8/22/1993	23	R	TCU	Dallas, Texas	FA-'16
68	Britt, Justin	С	6-6	315	5/29/1991	25	3	Missouri	Lebanon, Mo.	D2(b)-'14
31	Chancellor, Kam	SS	6-3	225	4/3/1988	28	7	Virginia Tech	Norfolk, Va.	D5-'10
55	Clark, Frank	DE	6-3	260	6/14/1993	23	2	Michigan	Cleveland, Ohio	D2-'15
36	Collins, Alex	RB	5-10	217	8/26/1994	22	R	Arkansas	Fort Lauderdale, Fla.	D5(b)-'16
52	Coyle, Brock	LB	6-1	245	10/12/1990	26	3	Montana	Bozeman, Mont.	FA-'14
21	Elliott, DeAndre	СВ	6-1	189	11/21/1992	23	R	Colorado State	Dallas, Texas	FA-'16
74	Fant, George	Т	6-5	296	7/19/1992	24	R	Western Kentucky	Bowling Green, Ky.	FA-'16
48	Frese, Nolan	LS	6-2	233	7/29/1992	24	R	Houston	Roanoke, Texas	FA-'16
79	Gilliam, Garry	т	6-5	315	11/26/1990	25	3	Penn State	Carlisle, Pa.	FA-'14
63	Glowinski, Mark	G	6-4	310	5/3/1992	24	2	West Virginia	Wilkes-Barre, Pa.	D4(b)-'15
88	Graham, Jimmy	TE	6-7	265	11/24/1986	29	7	Miami	Goldsboro, N.C.	T(NO)-'15
4	Hauschka, Steven	К	6-4	210	6/29/1985	31	9	North Carolina State	Needham, Mass.	W(Den)-'11
53	Hunt, Joey	С	6-2	299	2/22/1994	22	R	TCU	El Campo, Texas	D6-'16
76	Ifedi, Germain	G/T	6-5	325	6/2/1994	22	R	Texas A&M	Houston, Texas	D1-'16
15	Kearse, Jermaine	WR	6-1	209	2/6/1990	26	5	Washington	Lakewood, Wash.	FA-'12
20	Lane, Jeremy	CB	6-0	190	7/14/1990	26	5	•		D6(a)-'12
16	Lockett, Tyler	WR	5-10	182	9/28/1992	24	2	Kansas State	Tulsa, Okla.	D3-'15
33	McCray, Kelcie	SS	6-2	202	9/21/1988	28	5	Arkansas State	Columbus, Ga.	T(KC)-'15
93	McDaniel, Tony	DT	6-7	305	1/20/1985	31	11	Tennessee	Columbia, S.C.	FA-'16
41	McDonald, Dewey	LB	6-0	220	6/10/1990	26	3	California Univ. (Pa.)	Ranson, W. Va.	T(Oak)-'16
19	McEvoy, Tanner	WR	6-6	230	1/26/1993	23	R	Wisconsin	Hillsdale, N.J.	FA-'16
91	Marsh, Cassius	DE	6-4	245	7/7/1992	24	3	UCLA	Simi Valley, Calif.	D4(a)-'14
32	Michael, Christine	RB	5-10	221	11/9/1990	25	4	Texas A&M	Beaumont, Texas	D2-'13
97	Moore, Damontre	DE	6-4	260	9/11/1992	24	4	Texas A&M	DeSoto, Texas	FA-'16
70	Odhiambo, Rees	G	6-4	315	9/23/1992	24	R	Boise State	Mansfield, Ohio	D3(c)-'16
58	Pierre-Louis, Kevin	LB	6-0	230	10/7/1991	25	3	Boston College	Norwalk, Conn.	D4(c)-'14
40	Powell, Tyvis	SS	6-3	211	2/16/1994	22	R	Ohio State	Bedford, Ohio	FA-'16
22	Prosise, C.J.	RB	6-1	220	5/20/1994	22	R	Notre Dame	Petersburg, Va.	D3(a)-'16
34	Rawls, Thomas	RB	5-9	215	8/3/1993	23	2	Central Michigan	Flint, Mich.	FA-'15
90	Reed, Jarran	DT	6-3	311	12/16/1992	23	R	Alabama	Goldsboro, N.C.	D2-'16
10	Richardson, Paul	WR	6-0	183	4/13/1992	24	3	Colorado	Los Angeles, Calif.	D2(a)-'14
77	Rubin, Ahtyba	DT	6-2	310	7/25/1986	30	9	Iowa State	Pensacola, Fla.	UFA(Cle)-'15
9	Ryan, Jon	P	6-0	217	11/26/1981	34	11	Regina	Regina, Saskatchewan	
35	Shead, DeShawn	DB	6-2	212	6/28/1988	28	5	Portland State	Palmdale, Calif.	FA-'12
25	Sherman, Richard	CB	6-3	195	3/30/1988	28	6	Stanford	Compton, Calif.	D5(a)-'11
92	Siliga, Sealver	DT	6-2	345	4/25/1990	26	6	Utah	West Jordan, Utah	UFA(NE)-'16
78	Sowell, Bradley	T	6-7	309	6/6/1989	27	5	Mississippi	Hernando, Miss.	UFA(Ari)-'16
23	Terrell, Steven	FS	5-10	197	9/21/1990	26	4	Texas A&M	Allen, Texas	FA-'14
29	Thomas, Earl	FS	5-10	202	5/7/1989	27	7	Texas	Orange, Texas	D1(b)-'10
27	Thorpe, Neiko	CB	6-2	198	2/11/1990	26	4	Auburn	Tucker, Ga.	FA-'16
59	Tripp, Jordan	LB	6-3	237	4/3/1991	25	3	Montana	Missoula, Mont.	FA-'16
46	Tukuafu, Will	FB	6-2	280	1/3/1984	32	7	Oregon	Salt Lake City, Utah	FA-'14
81	Vannett, Nick	TE	6-6	257	3/6/1993	23	R	Ohio State	Westerville, Ohio	D3(b)-'16
54	Wagner, Bobby	LB	6-0	237	6/27/1993	23 26	5	Utah State	Ontario, Calif.	D2-'12
54 73	Webb, J'Marcus	T	6-7	245 331	8/8/1988	20 28	7	West Texas A&M	Ft. Worth, Texas	UFA(Oak)-'16
73 86	Williams, Brandon	TE	6-3	247	10/13/1987	20 29	4	Oregon	Merrionette, III.	FA-'16
82	Willson, Luke	TE	6-5	247	1/15/1990	29	4	Rice	Lasalle, Ontario	D5(c)-'13
o∠ 3	Wilson, Russell	QB	6-5 5-11	252 215	11/29/1988	20 27	4 5	Wisconsin	Richmond, Va.	D3(0)-13 D3-'12
	Wright, K.J.	LB	6-4	215	7/23/1989	27	6	Mississippi State	Olive Branch, Miss.	D3-12 D4(a)-'11
50	vvrigrit, rt.J.	LD	0-4 David (6	240 	1/23/1909		0		Unive Dianun, IVIISS.	U4(a)-11

Head Coach: Pete Carroll, Darrell Bevell (Offensive Coordinator), Kris Richard, (Defensive Coordinator), Michael Barrow (Linebackers), Dwaine Board (Asst. Defensive Line), Tom Cable (Asst. Head Coach/Offensive Line), Dave Canales (Wide Receivers), Chris Carlisle (Head Strength & Conditioning), Brennan Carroll (Asst. Offensive Line), Nate Carroll (Asst. Wide Receivers), Andre Curtis (Defensive Backs), Heath Farwell (Coaching Asst.), Mondray Gee (Asst. Strength & Conditioning), John Glenn (Defensive Asst.), Will Harriger (Asst. Quarterbacks), Travis Jones (Defensive Line), Pat McPherson (Tight Ends), Ricky Manning, Jr. (Asst. Defensive Backs), Chad Morton (Asst. Running Backs/Asst. Special Teams), Pat Ruel (Asst. Offensive Line), Brian Schneider (Special Teams Coordinator), Rocky Seto (Assistant Head Coach/Defense), Carl Smith (Quarterbacks), Sherman Smith (Running Backs), Nick Sorensen (Asst. Defensive Backs/Asst. Special Teams), Lofa Tatupu (Asst. Linebackers), Jamie Yanchar (Assistant Strength & Conditioning).

				2016	Saattla Saa	how	ko N	umorical Postar		
No.	Name	Pos.	Ht.	<u>2016</u> Wt.	Birthdate			umerical Roster	Hometown	Acquired
2	Trevone Boykin	QB	н. 6-0	213	8/22/1993	23	R	TCU	Dallas, Texas	FA-'16
3	Russell Wilson	QB	5-11	215	11/29/1988	27	5	Wisconsin	Richmond, Va.	D3-'12
4	Steven Hauschka	К	6-4	210	6/29/1985	31	9	North Carolina State	Needham, Mass.	W(Den)-'11
9	Jon Ryan	Ρ	6-0	217	11/26/1981	34	11	Regina	Regina, Saskatchewan	FA-'08
10	Paul Richardson	WR	6-0	183	4/13/1992	24	3	Colorado	Los Angeles, Calif.	D2(a)-'14
15	Jermaine Kearse	WR	6-1	209	2/6/1990	26	5	Washington	Lakewood, Wash.	FA-'12
16	Tyler Lockett	WR	5-10	182	9/28/1992	24	2	Kansas State	Tulsa, Okla.	D3-'15
19	Tanner McEvoy	WR	6-6	230	1/26/1993	23	R	Wisconsin	Hillsdale, N.J.	FA-'16
20 21	Jeremy Lane DeAndre Elliott	CB CB	6-0 6-1	190 189	7/14/1990 11/21/1992	26 23	5 R	Northwestern St. (La.) Colorado State	Dallas, Texas	D6(a)-'12 FA-'16
22	C.J. Prosise	RB	6-1	220	5/20/1994	23	R	Notre Dame	Petersburg, Va.	D3(a)-'16
23	Steven Terrell	FS	5-10	197	9/21/1990	26	4	Texas A&M	Allen, Texas	FA-'14
25	Richard Sherman	CB	6-3	195	3/30/1988	28	6	Stanford	Compton, Calif.	D5(a)-'11
27	Neiko Thorpe	СВ	6-2	198	2/11/1990	26	4	Auburn	Tucker, Ga.	FA-'16
29	Earl Thomas	FS	5-10	202	5/7/1989	27	7	Texas	Orange, Texas	D1(b)-'10
31	Kam Chancellor	SS	6-3	225	4/3/1988	28	7	Virginia Tech	Norfolk, Va.	D5-'10
32	Christine Michael	RB	5-10	221	11/9/1990	25	4	Texas A&M	Beaumont, Texas	D2-'13
33	Kelcie McCray	SS	6-2	202	9/21/1988	28	5	Arkansas State	Columbus, Ga.	T(KC)-'15
34	Thomas Rawls	RB	5-9	215	8/3/1993	23	2	Central Michigan	Flint, Mich.	FA-'15
35	DeShawn Shead	DB	6-2	212	6/28/1988	28	5	Portland State	Palmdale, Calif.	FA-'12
36 40	Alex Collins Tyvis Powell	RB SS	5-10 6-3	217 211	8/26/1994 2/16/1994	22 22	R R	Arkansas Ohio State	Fort Lauderdale, Fla. Bedford, Ohio	D5(b)-'16 FA-'16
40 41	Dewey McDonald	LB	6-0	211	2/10/1994 6/10/1990	26	3	California Univ. (Pa.)	Ranson, W. Va.	T(Oak)-'16
46	Will Tukuafu	FB	6-2	220	1/3/1984	32	7	Oregon	Salt Lake City, Utah	FA-'14
48	Nolan Frese	LS	6-2	233	7/29/1992	24	R	Houston	Roanoke, Texas	FA-'16
50	K.J. Wright	LB	6-4	246	7/23/1989	27	6	Mississippi State	Olive Branch, Miss.	D4(a)-'11
52	Brock Coyle	LB	6-1	245	10/12/1990	26	3	Montana	Bozeman, Mont.	FA-'14
53	Joey Hunt	С	6-2	299	2/22/1994	22	R	TCU	El Campo, Texas	D6-'16
54	Bobby Wagner	LB	6-0	245	6/27/1990	26	5	Utah State	Ontario, Calif.	D2-'12
55	Frank Clark	DE	6-3	260	6/14/1993	23	2	Michigan	Cleveland, Ohio	D2-'15
56	Cliff Avril	DE	6-3	260	4/8/1986	30	9	Purdue	Green Cove Springs, Fla.	UFA(Det)-'13
58	Kevin Pierre-Louis	LB	6-0	230	10/7/1991	25	3	Boston College	Norwalk, Conn.	D4(c)-'14
59	Jordan Tripp	LB	6-3	237	4/3/1991	25	3	Montana	Missoula, Mont.	FA-'16
63 68	Mark Glowinski	G C	6-4	310 315	5/3/1992	24	2 3	West Virginia	Wilkes-Barre, Pa.	D4(b)-'15
68 70	Justin Britt Rees Odhiambo	G	6-6 6-4	315	5/29/1991 9/23/1992	25 24	3 R	Missouri Boise State	Lebanon, Mo. Mansfield, Texas	D2(b)-'14 D3(c)-'16
70	Michael Bennett	DE	6-4	274	9/23/1992 11/13/1985	24 30	8	Texas A&M	Alief, Texas	UFA(TB)-'13
73	J'Marcus Webb	T	0- <del>4</del> 6-7	331	8/8/1988	28	7	West Texas A&M	Ft. Worth, Texas	UFA(Oak)-'16
74	George Fant	Ť	6-5	296	7/19/1992	24	R	Western Kentucky	Bowling Green, Ky.	FA-'16
76	Germain Ifedi	G/T	6-5	325	6/2/1994	22	R	Texas A&M	Houston, Texas	D1-'16
77	Ahtyba Rubin	DT	6-2	310	7/25/1986	30	9	Iowa State	Pensacola, Fla.	UFA(Cle)-'15
78	Bradley Sowell	Т	6-7	309	6/6/1989	27	5	Mississippi	Hernando, Miss.	UFA(Ari)-'16
79	Garry Gilliam	т	6-5	315	11/26/1990	25	3	Penn State	Carlisle, Pa.	FA-'14
81	Nick Vannett	TE	6-6	257	3/6/1993	23	R	Ohio State	Westerville, Ohio	D3(b)-'16
82	Luke Willson	TE	6-5	252	1/15/1990	26	4	Rice	Lasalle, Ontario	D5(c)-'13
86	Brandon Williams	TE	6-3	247	10/13/1987	29	4	Oregon	Merrionette, III.	FA-'16
88 89	Jimmy Graham Doug Baldwin	TE WR	6-7 5-10	265 192	11/24/1986 9/21/1988	29 28	7 6	Miami Stanford	Goldsboro, N.C. Gulf Breeze, Fla.	T(NO)-'15 FA-'11
90	Jarran Reed	DT	6-3	311	12/16/1992	28 23	R	Alabama	Goldsboro, N.C.	D2-'16
91	Cassius Marsh	DE	6-4	245	7/7/1992	23 24	3	UCLA	Simi Valley, Calif.	D4(a)-'14
92	Sealver Siliga	DT	6-2	345	4/25/1990	26	6		West Jordan, Utah	UFA(NE)-'16
93	Tony McDaniel	DT	6-7	305	1/20/1985	31	11	Tennessee	Columbia, S.C.	FA-'16
97	Damontre Moore	DE	6-4	260	9/11/1992	24	4	Texas A&M	DeSoto, Texas	FA-'16
	tice Squad						_			
11	Kenny Lawler	WR	6-2	203	6/25/1994	22	R	California	Pomona, Calif.	D7(a)-'16
18 28	Kasen Williams Pierre Desir	WR FS	6-1 6-1	219 198	12/5/1992 9/8/1990	23 26	2 4	Washington Lindenwood	Sammamish, Wash. St. Peters, Mo.	FA-'15 FA-'16
20 43	Troymaine Pope	RB	5-8	205	11/29/1993	20	4 R	Jacksonville State	Anniston, Ala.	FA-'16
49	Kache Palacio	LB	6-1	237	1/30/1994	22	R	Washington State	Gardena, Calif.	FA-'16
62	Robert Myers	т	6-5	329	12/26/1991	24	2	Tennessee State	La Vergne, Tenn.	FA-'16
64	Tylor Harris	DE	6-3	306	2/2/1994	22	R	Wake Forest	Baton Rouge, LA	FA-'16
75	Will Pericak	G/C	6-3	300	12/30/1989	26	2	Colorado	Boulder, Colo.	FA-'15
85 94	Marcus Lucas	TE DT	6-4	218	3/1/1992	24	3 2	Missouri	Liberty, Mo.	FA-'16
	Justin Hamilton ed Reserve	ы	6-2	315	7/27/1993	23	2	Louisiana-Lafayette	Natchez, Miss.	FA-'15
13	Tyler Slavin	WR	6-1	210	1/29/1992	24	1	New Mexico Highlands	Corona, Calif.	FA-'16
26	Mohammed Seisay	CB	6-2	202	5/22/1990	26	3	Nebraska	West Springfield, Va.	T(Det)-'15
30	Stanley Jean-Baptiste	CB	6-3	215	4/12/1990	26	3	Nebraska	Miami, Fla.	FA-'15
38	Tre Madden	RB	6-0	223	8/16/1993	23	R	USC	Alisa Viejo, Calif.	FA-'16
40	Joe Sommers	TE	6-2	241	3/3/1993	23	R	Wisconsin-Oshkosh	Hortonville, Wis.	FA-'16
42 57	Brandon Cottom	TE	6-2 6-3	262	12/21/1992	23 28	2	Purdue	Newtown, Pa.	FA-'15
57 87	Mike Morgan Ronnie Shields	LB TE	6-3 6-4	235 245	1/16/1988 12/15/1991	28 24	6 1	USC Kentucky	Dallas, Texas Stone Mountain, Ga.	FA-'11 FA-'16
95	Tavaris Barnes	DE	6-4	245	11/2/1991	24 25	2	Clemson	Jacksonville, Fla.	FA-'16
98	Garrison Smith	DT	6-1	310	10/9/1991	25	3	Georgia	Atlanta, Ga.	W(SF)-'16
99	Quinton Jefferson	DT	6-4	291	3/31/1993	23	R	Maryland	Pittsburgh, Pa.	D5(a)-'16

## Unofficial Depth Chart Pronunciation Guide



#### Offense

				Ullelise		
WR	89	Doug Baldwin	16	Tyler Lockett		
LT	78	Bradley Sowell	74	<u>George Fant</u>	73	J'Marcus Webb
LG	63	Mark Glowinski	70	Rees Odhiambo		
С	68	Justin Britt	53	Joey Hunt		
RG	76	<u>Germain Ifedi</u>	73	J'Marcus Webb	70	<u>Rees Odhiambo</u>
RT	79	Garry Gilliam	73	J'Marcus Webb		
TE	88	Jimmy Graham	86	Brandon Williams	81	Nick Vannett
					82	(Luke Willson)
WR	15	Jermaine Kearse	10	Paul Richardson	19	Tanner McEvoy
QB	3	Russell Wilson	2	Trevone Boykin		
FB	46	Will Tukuafu				
RB	32	Christine Michael	22	C.J. Prosise	36	Alex Collins
					34	(Thomas Rawls)
				Defense		
LDE	72	Michael Bennett	55	<b>Defense</b> Frank Clark	97	Damontre Moore
LDE LDT	72 77	Michael Bennett Ahtyba Rubin			97	Damontre Moore
	· -			Frank Clark	97	Damontre Moore
LDT	77	Ahtyba Rubin	92 90	Frank Clark Sealver Siliga	97	Damontre Moore
LDT RDT	77 93	Ahtyba Rubin Tony McDaniel	92 90 55	Frank Clark Sealver Siliga Jarran Reed	97 58	Damontre Moore Kevin Pierre-Louis
LDT RDT RDE	77 93 56	Ahtyba Rubin Tony McDaniel Cliff Avril	92 90 55 91	Frank Clark Sealver Siliga Jarran Reed Frank Clark		
LDT RDT RDE OLB	77 93 56 52	Ahtyba Rubin Tony McDaniel Cliff Avril Brock Coyle	92 90 55 91 52	Frank Clark Sealver Siliga Jarran Reed Frank Clark Cassius Marsh		
LDT RDT RDE OLB MLB	77 93 56 52 54	Ahtyba Rubin Tony McDaniel Cliff Avril Brock Coyle Bobby Wagner	92 90 55 91 52 59	Frank Clark Sealver Siliga Jarran Reed Frank Clark Cassius Marsh Brock Coyle	58	Kevin Pierre-Louis
LDT RDT RDE OLB MLB OLB	77 93 56 52 54 50	Ahtyba Rubin Tony McDaniel Cliff Avril Brock Coyle Bobby Wagner K.J. Wright	92 90 55 91 52 59 27	Frank Clark Sealver Siliga Jarran Reed Frank Clark Cassius Marsh Brock Coyle Jordan Tripp	58	Kevin Pierre-Louis
LDT RDT RDE OLB MLB OLB LCB	77 93 56 52 54 50 25	Ahtyba Rubin Tony McDaniel Cliff Avril Brock Coyle Bobby Wagner K.J. Wright Richard Sherman	92 90 55 91 52 59 27 20	Frank Clark Sealver Siliga Jarran Reed Frank Clark Cassius Marsh Brock Coyle Jordan Tripp Neiko Thorpe	58	Kevin Pierre-Louis Dewey McDonald
LDT RDT RDE OLB MLB OLB LCB RCB	77 93 56 52 54 50 25 35	Ahtyba Rubin Tony McDaniel Cliff Avril Brock Coyle Bobby Wagner K.J. Wright Richard Sherman DeShawn Shead	92 90 55 91 52 59 27 20 33	Frank Clark Sealver Siliga Jarran Reed Frank Clark Cassius Marsh Brock Coyle Jordan Tripp Neiko Thorpe Jeremy Lane	58	Kevin Pierre-Louis Dewey McDonald

#### **Specialists**

К	4	Steven Hauschka		
Ρ	9	Jon Ryan		
н	9	Jon Ryan		
PR	16	Tyler Lockett	25	Richard Sherman
KR	16	Tyler Lockett	10	Paul Richardson
LS	48	<u>Nolan Frese</u>	78	Bradley Sowell

( ) injured; Underline Rookie or 1st Year

#### **PRONUNCATION GUIDE**

Trevone Boykin... truh-VON George Fant... f-ANT Nolan Frese... rhymes with crease Steven Hauschka... HOWSH-kuh Germain Ifedi... jermaine ih-FEH-dee Cassius Marsh... CASH-iss Christine Michael... KRIS-tin Rees Odhiambo... reese oh-dee-AHM-bo Kevin Pierre-Louis... PEE-air lewis Jarran Reed... JAIR-in Ahtyba Rubin... ah-TAH-bah DeShawn Shead... SHED Sealver Siliga... silver suh-LING-uh Bradley Sowell... rhymes with vowel Steven Terrell... TAIR-ull Nick Vannett... VAN-NET



### SEATTLE SEAHAWKS 12, MIAMI DOLPHINS 10 SUNDAY, SEPTEMBER 11, 2016 CENTURYLINK FIELD



The Seattle Seahawks won their eighth-consecutive home opener dating back to 2009, as Russell Wilson led a gamewinning touchdown drive scoring with 31 seconds remaining in the game and defeating the Miami Dolphins by a score of 12-10. Seattle's defense gave up just 214 yards on the day. The Seahawks scored first with a Steven Hauschka field goal during the first quarter. The Dolphins scored after a Wilson interception led to field position on the Seattle 42-yard line, and Seattle's defense held Miami to a 39-yard field goal. Seattle added a Hauschka field goal to the first the first quarter. The Dolphins on a 96 yard drive lot is the fourth

as time expired in the first half, giving the team a 6-3 lead at the half. Ryan Tannehill led the Dolphins on an 86-yard drive late in the fourth quarter and ran it in from two yards out, giving Miami the 10-6 lead with just over four minutes remaining. Wilson and the Seahawks offense drove 75 yards, converting two fourth down attempts, before Wilson connected with Doug Baldwin on a two-yard touchdown pass with 31 seconds remaining. A blocked extra point gave Seattle the 12-10 lead, and Seattle's defense closed the victory with a pair of sacks of Tannehill.

		Miam Seatt			0 3		3 3		0 0	7 6		_	10 12	2					
SEA 1 MIA 2 SEA 2 MIA 4 SEA 4 Att. 69,012	5:11 8:45 0:00 4:08 0:31	Hauschka 39 FG (12-46, 6:08) Franks 41 FG (6-19, 2:06) Hauschka 38 FG (10-72, 1:52) Tannehill 2 run (Franks kick) (7 Baldwin 2 pass Wilson (kick bl				52) (7-80			7)			N	<b>/liami</b> 0 3 3 10 10	ę	3 3 6 6 12	le			
								STAT											
<b>Miami</b> A. Foster R. Tannehill D. Williams	<b>Att</b> 13 5 2		<b>Yds</b> 38 17 9	<b>Avg</b> 2.9 3.4 4.5		- <b>G</b> 9 11 5	<b>TD</b> 0 1 0	Rus	<b>Seattle</b> C. Michael T. Rawls R. Wilson C. Prosise		<b>Att</b> 15 12 4		<b>Yds</b> 66 32 16 -2	Av 4. 2. 4. -2.	4 .7 .0	9		<b>TD</b> 0 0 0	
TOTAL	20	)	64	3.2		11	1	Pas	TOTAL		32		112	3		1		Ŏ	
<b>Miami</b> R. Tannehill <b>TOTAL</b>	<b>A</b> 29 <b>29</b>	<b>C</b> 16 <b>16</b>	<b>Yds</b> 186 <b>186</b>	SK/YD 5/36 5/36	<b>TD</b> 0 <b>0</b>	<b>LG</b> 50 <b>50</b>	INT 0 0	<b>RT</b> 74.8 <b>74.8</b>	Seattle R. Wilson TOTAL		<b>A</b> 43 <b>43</b>	<b>C</b> 27 <b>27</b>	<b>Yds</b> 258 <b>258</b>	SK/YI 3/1 3/1	8	TD 1 1	<b>LG</b> 24 <b>24</b>	<b>INT</b> 1 <b>1</b>	<b>RT</b> 77.5 <b>77.5</b>
Miami	No		Yds	Avg		G	TD	RECE	VING Seattle		No		Yds	Av	n	LG	•	TD	
J. Landry A. Foster L. Carroo J. Cameron D. Williams K. Stills	7 3 2 2 1 1		59 62 14 6 29 16	8.4 20.7 7.0 3.0 29.0 16.0	2 5 1 2	28 50 12 5 29 16			D. Baldwin J. Kearse T. Rawls T. Lockett L. Willson C. Michael C. Prosise P. Richardson		553332 22 1 1		92 57 26 17 26 5 13 11	10. 11. 8. 5. 13. 2. 13. 13.	2 4 7 0 5 0 0	22 24 11 6 19 13 13		1 0 0 0 0 0 0	
TOTAL	16		186	11.6	Ę	50	0		J. Graham <b>TOTAL</b>		1 <b>27</b>		11 <b>258</b>	11. <b>9.</b>		11 <b>24</b>		0 <b>1</b>	
		Te	EAM STA	TISTICS										ENSE					
Avg. pe Net Yards Ru	Eff. ds ff. Plays er Play ishing ushing F			3-14-21 2	11	!	1	21	Miami R. Jones X. Howard K. Alonso K. Misi I. Abdul-Ouddus Additional Sta 0.5, J. Jones 0.	ats: \$	<b>S</b> 6 3 5 3 <b>Sack</b>	<b>A</b> 6 5 8 5 5 5 <b>s:</b> N.	<b>QB</b> 0.0 0.0 0.0 0.0 0.0 . Suh 1	0.0 0.0 0.0 0.0	0 0 0 0	0 0 0 0 9	1 0 0 2	<b>FF</b> 0 0 0 0 Philli	<b>FR</b> 0 1 0 0 ps
Times S Pass At Punts-No. an Penalties-No. Fumbles-No. Touchdowns Field Goals N Time of Poss	and Ya and Los Iade-Att	ps-Int rds st	Lost s	29-16 7-46 4- 2	8.7 40 2-0 1 -2		43-2 6-4 8		K. Chancellor B. Wagner M. Bennett		<b>S</b> 3 6 2 2 <b>Sack</b>	<b>A</b> 8 4 0 4 2 <b>xs:</b> C.	<b>OB</b> 1.0 0.0 1.0 0.0 1.0 0.0 Avril	0.0 0.0 9.0 0.0		0 0 0 0 0 0	0 0 0 0 0	<b>FF</b> 0 0 0 0 arsh 1	FR 0 0 0 0 0 .0.





### L.A. RAMS 9, SEATTLE SEAHAWKS 3 SUNDAY, SEPTEMBER 18, 2016 L.A. MEMORIAL COLISEUM



The Seattle Seahawks offense struggled to sustain drives and fumbled on their final drive of the game, losing the ball and losing to the Los Angeles Rams by a score of 9-3 in what was the Rams' first home game in Los Angeles since 1994. The Rams opened the game with a scoring drive, as Greg Zuerlein connected on a 39-yard field goal. After trading punts, Seattle evened the score as Steven Hauschka made a 23-yard field goal. The Rams added a 28-yard field goal late in the first half, giving L.A. the 6-3 lead at halftime. Zuerlein made his third field goal of the game on the

Rams' second possession of the second half, pushing their lead to 9-3. After four straight second half drives ending in a punt, the Seahawks got the ball on their 12-yard line with 1:53 remaining. Russell Wilson hit Tyler Lockett for 53 yards on the first play from scrimmage. On third down, Wilson found Christine Michael out of the backfield but Rams linebacker Alex Ogletree hit Michael, forcing a fumble which Ogletree recovered for the Rams, securing the L.A. victory. With a crowd of 91,046, it was the second-largest crowd the Seahawks have played in front of in team history.

			Seattle Los Angeles	0 3	3 3	0 0	0 3	3 9	
LA SEA LA	1 2 2	10:38 14:45 1:04	Zuerlein 39 FG (S Hauschka 23 FG Zuerlein 28 FG (S	(14-76, 7:08) -70, 3:15)				Seattle 0 3 3	Los Angeles 3 6
Att. 9	4 1,046	14:10	Zuerlein 47 FG (9	-58, 4:28)				3	9

									TISTICS								
								Rus	SHING								
Seattle	Att		Yds	Avg		.G	TD		Los Angeles	At		Yds	Avg	LG		TD	
C. Michael	10		60	6.0		16	0		T. Gurley	19	)	51	2.7	11		0	
R. Wilson	5		14	2.8		8	0		T. Austin	2	-	6	3.0	8		0	
A. Collins	2		0	0.0		0	0		C. Keenum	3	3	5	1.7	7		0	
T. Rawls	7		-7	-1.0		4	0		B. Cunningham	1		2	2.0	2		0	
TOTAL	24		67	2.8		16	0		TOTAL	25	)	64	2.6	11		0	
								Pas	SING								
Seattle	Α	С	Yds	SK/YD	TD	LG	INT	RT	Los Angeles	Α	С	Yds	SK/YD	TD L	G	INT	RT
R. Wilson	35	22	254	2/15	0	53	0	84.7	C. Keenum	30	18	239	3/20	0 4	14	0	85.3
TOTAL	35	22	254	2/15	0	53	0	84.7	TOTAL	30	18	239	3/20	0 4	4	0	85.3
								Dror									
Seattle	No		Yds	A		G	TD	neur		N		Yds	A	LG		TD	
T. Lockett			99	<b>Avg</b> 24.8		<b>G</b> 53	0		<b>Los Angeles</b> K. Britt	No		94	<b>Avg</b> 15.7	36		0	
J. Graham	4		99 42	24.0 14.0		17	0		T. Austin	C	5	94 50	10.0	27		0	
P. Richardson	3		35	11.7		4	0		L. Kendricks	2	1	61	15.3	44		0	
C. Michael	3		26	8.7		3	0		T. Gurley	-	T I	19	19.0	19		Ő	
D. Baldwin	3		20	6.7		8	Ő		B. Quick	-	1	8	8.0	8		Ő	
T. Rawls	3		15	5.0	-	1	ŏ		B. Cunningham	-	i	7	7.0	7		ŏ	
J. Kearse	2		11	5.5		9	Õ						7.0			Ũ	
L. Willson	1		6	6.0		6	Õ										
TOTAL	22		254	11.5	Ę	53	0		TOTAL	18	3	239	13.3	44		0	

Caralle

TEAM ST	ATISTICS						DEF	ENSE					
	Seattle	Los Angeles	Seattle	Т	S	Α	QB	Yds.	Int.	Yds.	PD	FF	FR
Total First Downs	17	17	K. Wright	9	7	2	0.0	0.0	0	0	0	0	0
Third Down Eff.	4-13-31%	3-12-25%	B. Wagner	8	5	3	0.0	0.0	0	0	0	0	0
Total Net Yards	306	283	K. Chancellor	5	4	1	0.0	0.0	0	0	0	0	0
Total Off. Plays	61	58	M. Bennett	4	4	0	1.0	9.0	0	0	0	0	0
Avg. per Play	5.0	4.9	D. Shead	4	4	0	0.0	0.0	0	0	0	0	0
Net Yards Rushing	67	64	F. Clark	4	3	1	2.0	11.0	0	0	0	0	0
Total Rushing Plays	24	25	Additional St	ats:	None	Э							
Net Yards Passing	239	219											
Times Sacked/Yards Lost	2/15	3/20	Los Angeles	Т	S	Α	QB	Yds.	Int.	Yds.	PD	FF	FR
Pass Atts-Comps-Ints	35-22-0	30-18-0	M. Barron	10	9	1	0.0	0.0	0	0	1	0	0
Punts-No. and Avg.	7-44.1	6-39.5	A. Ogletree	9	8	1	0.0	0.0	Õ	Ō	1	1	1
Penalties-No. and Yards Fumbles-No. and Lost	10-114 3-1	9-78	T. Johnson	6	5	1	0.0	0.0	õ	Õ	0	0	1
Touchdowns	3-1	0-0 0	L. Joyner	5	4	1	0.0	0.0	õ	Õ	2	Õ	Ó
Field Goals Made-Att	1-1	3-3	W. Haves	5	1	4	1.0	8.0	õ	Õ	0	Õ	Õ
Time of Possession	30:03	29:57	Additional St	•	Sack				F. R	•	n 1	Ŭ	Ŭ
11110 01 1 0330331011	50.05	20.07			0.000		aunn	, .	•••••	aunn			





### SEATTLE SEAHAWKS 37, SAN FRANCISCO 49ERS 18 SUNDAY, SEPTEMBER 25, 2016 **CENTURYLINK FIELD**



The Seattle Seahawks offense totaled 418 yards while the defense held the San Francisco 49ers to 254 total yards in a 37-18 Seahawks victory at CenturyLink Field. Christine Michael rushed for 106 yards, Doug Baldwin caught 8 passes for 164 yards and Jimmy Graham caught 6 passes for 100 yards as the offense found its rhythm, pushing Seattle's record to 2-1 on the season. Seattle opened the game with a 3-play, 75-yard drive as Michael ran for a 41yard touchdown. On the Seahawks' second drive, Michael rushed for a 4-yard touchdown, giving Seattle the 14-0

lead. The 49ers scored on a Phil Dawson field goal and Russell Wilson found Graham on an 18-yard TD pass, giving Seattle the 24-3 lead. Three Steven Hauschka field goals pushed the score to 30-3. Trevone Boykin entered the game after Wilson injured his left knee, and Boykin connected with Baldwin on a 16-yard TD pass for the 37-3 lead. Carlos Hyde scored twice late in the fourth quarter for the 49ers on two runs of eight yards each, for a final score of 37-18.

CTATICTICC

			San Francisco Seattle	0 14	3 10	0 6	15 7	18 37		
								San Francisco	Seattle	
SEA	1	14:17	Michael 41 run (	Hauschka kio	ck) (3-75, 0:43)			0	7	
SEA	1	4:08	Michael 4 run (H	auschka kick	(14-62, 8:24)			0	14	
SF	2	9:41	Dawson 22 FG (	5-26, 1:58)				3	14	
SEA	2	7:53	Graham 18 pass	Wilson (Hau	schka kick) (4-73	3, 1:48)		3	21	
SEA	2	1:13	Hauschka 33 FG	(7-42, 2:39)				3	24	
SEA	3	6:53	Hauschka 33 FG	(6-12, 4:08)				3	27	
SEA	3	2:29	Hauschka 22 FG	(7-16, 3:34)				3	30	
SEA	4	12:53	Baldwin 16 pass	Boykin (Hau	schka kick) (7-58	3, 3:37)		3	37	
SF	4	7:50	Hyde 8 run (Daw	/son kick) (11	I-75, 5:03)			10	37	
SF	4	0:56	Hyde 8 run (Hyd	e run) (8-47,	2:44)			18	37	
A 00	010									

Att. 69,010

Field Goals Made-Att

Time of Possession

1-2

24:03

3-3 35:57

								Stati	STICS										
								Rusi	HING										
San Francisco C. Hyde B. Gabbert S. Draughn	<b>Att</b> 21 5 5		<b>Yds</b> 103 22 10	<b>Avg</b> 4.9 4.4 2.0	3	<b>.G</b> 34 10 7	<b>TD</b> 2 0 0		<b>Seattle</b> C. Michael A. Collins T. Magee R. Wilson T. Boykin		Att 20 4 3 1 2		<b>Yds</b> 106 12 12 3 -2 -4	-	<b>Vg</b> 5.3 3.0 4.0 3.0 1.0		lt 4 5 3 0	<b>TD</b> 2 0 0 0 0	
TOTAL	31		135	4.4	:	34	2		D. Baldwin <b>TOTAL</b>		31		-4 127		4.0 <b>4.1</b>	41	4   <b>t</b>	0 2	
								Pas	SING										
San Francisco	Α	С	Yds	SK/YD	TD	LG	INT	RT	Seattle		Α	С	Yds	SK/	YD	TD	LG	INT	RT
B. Gabbert	25	14	119	0/0	0	20	1	51.9	R. Wilson T. Boykin		23 9	15 7	243 65		'17 )/0	1 1	59 23	0 <sup>-</sup> 1	114.9 94.2
TOTAL	25	14	119	0/0	0	20	1	51.9	TOTAL		32	22	<b>308</b>	-	<b>17</b>	2	23 59		107.3
								RECE	VING										
San Francisco T. Smith G. Celek J. Kerley V. McDonald R. Streater O. Patton S. Draughn	<b>No</b> 3 2 2 1 1 1	·	<b>Yds</b> 35 25 24 4 19 8 2	Avg 11.7 8.3 12.0 2.0 19.0 8.0 2.0	1 1 2	<b>G</b> 3820 298 20	<b>TD</b> 0 0 0 0 0 0 0 0		Seattle D. Baldwin J. Graham A. Collins J. Kearse L. Willson C. Michael		No 22222		<b>Yds</b> 164 100 19 11 9 5	20 16 5	<b>vg</b> 0.5 0.5 0.5 0.5 1.5 2.5	-	9 0	<b>TD</b> 1 0 0 0 0	
C. Hyde <b>TOTAL</b>	14		2 119	2.0 <b>8.5</b>	2	2 20	0		TOTAL		22	2	308	14	1.0	59	9	2	
Total First Dow Third Down Eff. Total Net Yards Total Off. Avg. per F Net Yards Rush	Plays Play Play		am Sta Sai	n Francis 4-15-27 2! 4 1: 1:	12 % 54 56 1.5 35	9		18 4% 418 65 6.4 127	San Francisco E. Reid D. Buckner N. Bowman G. Hodges M. Purcell Additional St	12 8 7 6 6	<b>S</b> 7 1 6 1 0 <b>Sack</b>	<b>A</b> 5 7 1 5 6 <b>s:</b> A	<b>OB</b> 0.0 0.0 0.0 0.0 0.0	0.0 0.0 0.0 0.0 0.0 0.0	0 0 0 0 0	<b>Yds.</b> 0 0 0 0 0 vorsey	1 0 0 0 0	FF 0 1 0 NT: N	FR 0 0 1 0 N.
Total Rusl Net Yards Pass Times Sac Pass Atts Punts-No. and Penalties-No. an Fumbles-No. an Touchdowns	ing cked/Y -Comp Avg. nd Yaro nd Lost	ards s-Ints ds		1 C 25-14 7-45 4-: 1	i.6		2 32-2 2-5 6	31 291 2/17 22-1 51.0 5-50 1-1 4	Bellore 1. Seattle K. Chancellor D. Shead K. Wright B. Wagner A. Rubin Additional St	<b>T</b> 8 7 7 6 5	<b>S</b> 5 7 3 0 1	<b>A</b> 3 0 4 6 4	<b>QB</b> 0.0 0.0 0.0 0.0 0.0			<b>Yds.</b> 0 0 9 0		<b>FF</b> 0 1 0 0 0	<b>FR</b> 0 0 0 0

Additional Stats: None

### SEATTLE SEAHAWKS 27, N.Y. JETS 17 SUNDAY, OCTOBER 2, 2016 METLIFE STADIUM



The Seattle Seahawks found success on the road, travelling across the country to play the New York Jets in a 10 a.m. PT start in which Russell Wilson was sharp with a 133.5 passer rating, passing for 309 yards while Jimmy Graham recorded his second 100-yard receiving game in as many games, and the Seahawks defense forced three interceptions as the Seahawks beat the Jets by a score of 27-17. The Jets scored on the opening drive of the game with a Nick Folk field goal. Seattle scored in the second quarter when Wilson found newly-signed running back C.J. Spiller

for an 8-yard touchdown pass, giving Seattle the 7-3 lead. The Seahawks scored again on their next drive as Wilson hit Tanner McEvoy on a 42-yard TD for the 14-3 Seahawks lead. But the Jets responded with a 75-yard drive and Ryan Fitzpatrick hit Brandon Marshall on a 17-yard TD, pulling the score to 14-10. Steven Hauschka connected on a 33-yard field goal late in the third quarter and a Richard Sherman interception led to Wilson hitting Christine Michael on a 6-yard TD pass to give Seattle the 24-10 lead. A few drives later, Earl Thomas intercepted Fitzpatrick, setting up a 53-yard Hauschka field goal. Later in the fourth quarter, Cliff Avril sacked Fitzpatrick, who fumbled the football forwards and Charone Peake recovered for New York, and ran it 42 yards for a touchdown. Sherman notched his second interception of the game on the Jets' final possession, securing the 27-17 victory.

			Seattle	0	14	3	10	27	
			N.Y. Jets	3	7	0	7	17	
								Seattle	N.Y. Jets
NYJ	1	6:27	Folk 34 FG (14	-62, 8:33)				0	3
SEA	2	11:34	Spiller 8 pass	Wilson (Hauschl	ka kick) (7-92, 3	3:32)		7	3
SEA	2	3:44	McEvoy 42 pa	ss Wilson (Haus	schka kick) (7-8	5, 3:58)		14	3
NYJ	2	0:13	Marshall 17 pa	ass Fitzpatrick (F	olk kick) (10-75	5, 3:31)		14	10
SEA	3	4:13	Hauschka 33 F	G (9-41, 3:30)				17	10
SEA	4	12:20	Michael 6 pass	s Wilson (Hausc	hka kick) (4-61	, 2:07)		24	10
SEA	4	4:04	Hauschka 53 F	G (415, 1:38)				27	10
NYJ	4	2:15	Peake 42 offer	nsive fumble rea	covery (Folk kic	:k) (7-75, 1:49)		27	17

Att. 78,160

										STICS										
<b>Seattle</b> C. Michael C. Spiller A. Collins R. Wilson	<b>Att</b> 18 2 1 5		<b>Yds</b> 58 12 1 -5	Avg 3.2 6.0 1.0 -1.0		. <b>G</b> 10 13 1 2	<b>TD</b> 0 0 0		JSH	IING N.Y. Jets M. Forte B. Powell R. Fitzpatrick	<	<b>Att</b> 14 4 2		<b>Yds</b> 27 26 5		1.9 6.5 2.5	1	<b>G</b> 5 0 3	<b>TD</b> 0 0 0	
TOTAL	26		<b>66</b>	<b>2.5</b>		13	0			TOTAL		20		58		2.9	1	0	0	
									ASS	ING										
<b>Seattle</b> R. Wilson <b>TOTAL</b>	<b>A</b> 32 <b>32</b>	<b>C</b> 23 <b>23</b>	<b>Yds</b> 309 <b>309</b>	<b>SK/YD</b> 2/21 <b>2/21</b>	<b>TD</b> 3 <b>3</b>	<b>LG</b> 42t <b>42t</b>		<b>RT</b> 133.5 <b>133.5</b>		N.Y. Jets R. Fitzpatrick TOTAL	<	<b>A</b> 41 <b>41</b>	<b>C</b> 23 <b>23</b>	<b>Yds</b> 261 <b>261</b>	4,	YD /14 <b>′14</b>	<b>TD</b> 1 <b>1</b>	<b>LG</b> 41 <b>41</b>	INT 3 3	<b>RT</b> 53.0 <b>53.0</b>
									CEI	VING										
Seattle J. Graham C. Michael D. Baldwin J. Kearse C. Spiller T. McEvoy P. Richardson T. Lockett	<b>No</b> 6 5 4 3 2 1 1		<b>Yds</b> 113 32 54 23 5 42 27 13	Avg 18.8 6.4 13.5 7.7 2.5 42.0 27.0 13.0	4	<b>G</b> 9 38 10 8t 21 27	<b>TD</b> 0 1 0 1 1 0 0			N.Y. Jets Q. Enunwa B. Powell B. Marshall C. Peake M. Forte R. Anderson	I	No 64 32 22		<b>Yds</b> 60 54 89 30 16 12	10 22 10	<b>Vg</b> 0.0 9.0 2.3 0.0 8.0 6.0	LC 1! 18 4 10 12	5 8 1 6	<b>TD</b> 0 1 0 0 0	
TOTAL	23		309	13.4		2t	3			TOTAL		23	;	261	1	1.3	4	1	1	
		Te	ам Sta	ATISTICS											ENSE					
	f. s Plays Play hing shing P sing	,		3-10-30 3 5	21 1% 54 60 5.9 66 26 88			20 7% 305 65 4.7 58 20 247		Seattle B. Wagner E. Thomas K. Wright R. Sherman K. Chancellor Additional S 1.		<b>S</b> 7 2 3 2 <b>Sack</b>	<b>A</b> 4 3 4 2 3 <b>xs:</b> C	<b>QB</b> 1.0 0.0 1.0 0.0 0.0 . Avril	6.0 0.0 4.0 0.0 0.0	Int. 0 1 0 2 0 . Ben	0 0 0 6 0	0 2 0 2 1	FF 0 0 0 0 0 0 0 0	<b>FR</b> 0 0 0 0 0 A∨ril
Net Yards Passing Times Sacked/Yards Lost Pass Atts-Comps-Ints Punts-No. and Avg. Penalties-No. and Yards Fumbles-No. and Lost Touchdowns Field Goals Made-Att Time of Possession				32-23 5-4( 7- (	).6 71 )-0 3 2-2		41-2 5-4 7	4/14 23-3 40.4 7-60 1-0 2 1-1 9:15		N.Y. Jets C. Pryor D. Lee M. Gilchrist B. Skrine D. Harris Additional S	<b>T</b> 7 6 4 4 <b>tats</b> :	5 5 3 2 <b>Sack</b>	<b>A</b> 2 1 1 2 <b>s:</b> L.	<b>OB</b> 0.0 0.0 1.0 0.0 Williar	0.0 0.0 0.0 14.0 0.0	0 0 0 0	<b>Yds</b> . 0 0 0 0	<b>PD</b> 0 0 0 0 0	<b>FF</b> 0 0 0 0 0	<b>FR</b> 0 0 0 0

#### SEATTLE SEAHAWKS 26, ATLANTA FALCONS 24 SUNDAY, OCTOBER 16, 2016 **CENTURYLINK FIELD**



The Seattle Seahawks gave away a 17-3 halftime lead in the third quarter but responded with a strong fourth quarter, scoring nine unanswered points to regain the lead and secure a 26-24 victory over the high-powered Atlanta Falcons. Near the end of the first quarter, Cliff Avril sacked Matt Ryan, forcing a fumble that Tony McDaniel recovered at the Falcons' 9-yard line, setting up a 9-yard TD run by Christine Michael. The Falcons responded with a field goal. Alex Collins scored his first-career TD run for Seattle and Steven Hauschka added a 42-yard field goal to give Seattle the

17-3 lead at the half. The Falcons offense came out strong in the third quarter as Ryan led them to scores on all three drives, hitting Julio Jones on a 36-yard TD, Mohamed Sanu on a 10-yard TD, and Levine Toilolo on a 46-yard TD, giving Atlanta the 24-17 lead heading into the fourth quarter. Seattle's offense put together a 70-yard drive and Michael scored on a 1-yard run, but Hauschka's extra point attempt was blocked, leaving the Seahawks down one point, 24-23, with 4:43 remaining in the game. Earl Thomas intercepted Ryan at midfield after Ryan's pass caromed off Jones' hands and was then tipped by Sherman before Thomas corralled it, leading to a 44-yard Hauschka field goal as the Seahawks took the 26-24 lead. Seattle's defense forced four-straight incompletions on the Falcons final drive, returning the ball to the offense and securing the Seahawks victory.

			Atlanta Seattle	0 7	3 10	21 0	0 9	24 26	
								Atlanta	Seattle
SEA	1	2:02	Michael 9 run	(Hauschka kick)	(1-9, 0:05)			0	7
ATL	2	8:38	Bryant 33 FG	(12-52, 4:37)				3	7
SEA	2	4:32	Collins 2 run	(Hauschka kick) (	8-75, 4:06)			3	14
SEA	2	0:42	Hauschka 42	FG (5-22, 1:16)				3	17
ATL	3	11:01	Jones 36 pas	s Ryan (Bryant k	ick) (9-75, 3:59)	)		10	17
ATL	3	6:11	Sanu 10 pass	Ryan (Bryant kid	ck) (8-79, 3:23)			17	17
ATL	3	0:17	Toilolo 46 pas	s Ryan (Bryant k	cick (6-97, 3:27)	1		24	17
SEA	4	4:43	Michael 1 run	(kick blocked) (9	9-70, 3:51)			24	23
SEA	4	1:57	Hauschka 44	FG (7-24, 1:51)				24	26
Att. 69	9,071								

	STATISTICS RUSHING																		
<b>Atlanta</b> D. Freeman T. Coleman M. Ryan	<b>Att</b> 12 5 1		<b>Yds</b> 40 10 2	Avg 3.3 2.0 2.0		L <b>G</b> 18 4 2	<b>TD</b> 0 0 0	nu	Seattle C. Michael R. Wilson A. Collins T. Lockett C. Spiller		<b>Att</b> 18 6 1 1		<b>Yds</b> 64 7 2 -3		3.6 1.2 2.0 2.0 3.0	2	<b>G</b> 21 6 2t 2 -3	<b>TD</b> 2 0 1 0 0	
TOTAL	18		52	2.9		18	0		TOTAL		27		<b>72</b>		2.7		21	3	
								PA	SSING										
<b>Atlanta</b> M. Ryan <b>TOTAL</b>	<b>A</b> 42 <b>42</b>	<b>C</b> 27 <b>27</b>	<b>Yds</b> 335 <b>335</b>	<b>SK/YD</b> 4/25 <b>4/25</b>	<b>TD</b> 3 <b>3</b>	<b>LG</b> 46t <b>46t</b>		<b>RT</b> 102.8 <b>102.8</b>	<b>Seattle</b> R. Wilson <b>TOTAL</b>		<b>A</b> 37 <b>37</b>	<b>C</b> 25 <b>25</b>	<b>Yds</b> 270 <b>270</b>		YD 1/9 1 <b>/9</b>	TD 0 0	<b>LG</b> 25 <b>25</b>	INT 0 0	RT 88.8 88.8
								RE	CEIVING										
Atlanta J. Jones M. Sanu L. Toilolo J. Hardy D. Freeman J. Tamme A. Robinson T. Coleman T. Gabriel P. DiMarco	<b>No</b> 7 3 3 3 2 1 1 1		<b>Yds</b> 139 47 69 30 10 16 8 7 6 3	Avg 19.9 9.4 23.0 10.0 3.3 8.0 8.0 7.0 6.0 3.0	3	<b>.G</b> 16 14 6 11 11 12 8 7 6 3	<b>TD</b> 1 1 0 0 0 0 0 0 0 0 0 0 0		Seattle J. Graham D. Baldwin C. Spiller J. Kearse T. Lockett C. Michael T. McEvoy L. Willson A. Collins		No 4 3 3 1 1 1		<b>Yds</b> 89 31 38 35 23 19 17 9 9	14 7 12 11 7 6 17 9	<b>vg</b> 4.8 7.8 2.7 1.7 7.7 5.3 7.0 9.0 9.0	1	5 1 4 6 0 9	<b>TD</b> 0 0 0 0 0 0 0 0 0 0 0	
TOTAL	27		335	12.4	4	46	3		TOTAL		25	5	270	10	).8	2	5	0	
Total First Dov Third Down E Total Net Yarc Total Of Avg. per Net Yards Rus Total Ru	ff. Is f. Plays Play shing		AM STA	Atlan 3-11-27 3	22	!		22	<b>Atlanta</b> K. Neal K. Ishmael G. Jarrett L. Reynolds R. Allen <b>Additional S</b>	<b>T</b> 10 8 7 6 6 8	<b>S</b> 5 4 0 0 <b>Sack</b>	<b>A</b> 5 4 7 6 6 8	<b>QB</b> 0.0 0.0 0.0 0.0 0.0	<b>ENSE</b> <b>Yds.</b> 0.0 0.0 0.0 0.0 0.0 0.0 nt 1.0.	0 0 0 0	0 0 0 0 0	1 0 0 0	<b>FF</b> 1 0 0 0 1, B. F	<b>FR</b> 0 0 0 0 0 0 Reed
Net Yards Pass Times S Pass Att Punts-No. and Penalties-No. Fumbles-No. a Touchdowns Field Goals M	ssing acked/Y s-Comp I Avg. and Yar and Los ade-Att	′ards os-Int		3 4/ 42-27 4-41 8- 1	10 25 7-1 1.3 66 I-1 3 I-1		37-2 5-4 3	261 1/9	1. <b>Seattle</b> B. Wagner D. Shead K. Wright M. Bennett C. Avril <b>Additional S</b> 1. <b>FB</b> : T. Mor			<b>A</b> 11 6 2 2 (s: J.	<b>OB</b> 0.0 0.0 0.0 2.0 Reed	<b>Yds.</b> 0.0 0.0 0.0 12.0 1.0, C.	0 0 0 0 0	0 0 0 0 0	0 3 0 0 0	FF 0 0 0 1 1 : E Th	<b>FR</b> 0 0 0 0 0 0

30:09

29:51

Time of Possession

Additional Stats: Sacks: J. Reed 1.0, C. Marsh 1.0. INT: E Thomas 1. FR: T. McDaniel 1.

# 6



### SEATTLE SEAHAWKS 6, ARIZONA CARDINALS 6 SUNDAY, OCTOBER 23, 2016 UNIVERSITY OF PHOENIX STADIUM



**RT** 80.5 **80.5** 

The Seattle Seahawks recorded the first tie in franchise history Sunday night against the Arizona Cardinals, as the Seahawks offense could not get going during regulation, but the defense came up with big plays when needed to keep Seattle in the game and force overtime which ended in a 6-6 tie after both teams missed field goals to win the game. Arizona scored on their first drive of the second quarter on a Chandler Catanzaro field goal. Seattle's offense punted on its first nine drives of the game before Tanner McEvoy blocked a Cardinals' punt in the fourth quarter, giv-

ing Seattle the ball in field goal range, and Steven Hauschka connected on the 40-yard field goal to tie the score at 3-3. Arizona won the toss entering overtime, elected to receive, and drove 48 yards and Catanzaro made a 45-yard field goal to give the Cardinals a 6-3 lead. Seattle responded with a 57-yard drive, and Hauschka made a 36-yard field goal to tie the game at 6-6. On the Cardinals' ensuing possession, Carson Palmer drove down to the one-yard line, but Seattle's defense forced a field goal attempt, which Catanzaro missed off of the left upright. Russell Wilson drove the Seahawks down the field, setting up a 28-yard field goal attempt by Hauschka to win the game, but missed wide left. The Cardinals did not convert on their last-second attempt, and the game ended in a 6-6 tie.

		Seattle		0	0		0	3		3		6			
AZ 2 SEA 4 AZ OT SEA OT	3:11 4:00 11:23 6:42	Hauschka Catanzaro	46 FG (15- 40 FG (4-0 45 FG (9-4 36 FG (9-5	), 0:33) 18, 3:37)	3		0	0	S	3 6eattle 0 3 3 6		<b>6</b> <b>zona</b> 3 3 6 6			
Att. 65,089	0.12					6				C					
						-	TISTICS								
Seattle C. Michael A. Collins C. Prosise R. Wilson TOTAL	<b>Att</b> 16 1 1 1 <b>1</b>	<b>Yds</b> 52 2 0 -2 <b>52</b>	Avg 3.3 2.0 0.0 -2.0 <b>2.7</b>	<b>LG</b> 10 2 0 -2 <b>10</b>	<b>TD</b> 0 0 0 0 <b>0</b>		SHING Arizona D. Johnson C. Palmer A. Ellington J. Nelson TOTAL	<b>Att</b> 33 1 2 1 <b>37</b>		Yds 113 8 7 4 <b>132</b>	Avg 3.4 8.0 3.5 4.0 <b>3.6</b>		- <b>G</b> 14 8 5 4 <b>14</b>	<b>TD</b> 0 0 0 0 0 0	)
							SSING								
<b>Seattle</b> R. Wilson <b>TOTAL</b>	<b>A</b> 37 <b>37</b>	C Yds 24 225 24 225	1/20	TD LC 0 3 0 3	1 0	<b>RT</b> 81.5 <b>81.5</b>	<b>Arizona</b> C. Palmer <b>TOTAL</b>	<b>A</b> 49 <b>49</b>	C 29 29	<b>Yds</b> 342 <b>342</b>	<b>SK/YD</b> 4/31 <b>4/31</b>	TD 0 0	<b>LG</b> 40 <b>40</b>	INT 0 0	8
							EIVING								
Seattle	No	Vde	Δνα	IG	ТП		Arizona	No		Vde	Δνα		G	TD	

Seattle	No	Yds	Avg	LG	TD	Arizona	No	Yds	Avg	LG	TD	
D. Baldwin	6	69	11.5	27	0	L. Fitzgerald	9	70	7.8	19	0	
J. Graham	5	53	10.6	14	0	D. Johnson	8	58	7.3	15	0	
J. Kearse	3	51	17.0	31	0	M. Floyd	5	65	13.0	18	0	
C. Michael	3	3	1.0	6	0	J. Nelson	3	84	28.0	40	0	
C. Prosise	2	17	8.5	9	0	I. Momah	2	50	25.0	27	0	
T. Lockett	2	13	6.5	8	0	J. Gresham	2	15	7.5	9	0	
P. Richardson	1	10	10.0	10	0							
T. McEvoy	1	10	10.0	10	0							
R. Wilson	1	-1	-1.0	-1	0							
TOTAL	24	225	9.4	31	0	TOTAL	29	342	11.8	40	0	

TEAM ST	ATISTICS						DEF	ENSE					
	Seattle	Arizona	Seattle	Т	S	Α	QB	Yds.	Int.	Yds.	PD	FF	FR
Total First Downs	11	23	B. Wagner	13	12	1	0.0	0.0	0	0	0	0	0
Third Down Eff.	3-14-21%	10-21-48%	K. Wright	10	10	0	0.0	0.0	0	0	1	0	0
Total Net Yards	257	443	D. Shead	9	8	1	0.0	0.0	0	0	1	0	0
Total Off. Plays	57	90	J. Lane	7	6	1	0.0	0.0	0	0	1	0	0
Avg. per Play	4.5	4.9	A. Rubin	6	6	0	0.0	0.0	0	0	0	0	0
Net Yards Rushing	52	132	K. McCray	6	5	1	0.0	0.0	0	0	0	0	0
Total Rushing Plays	19	37	Additional St	ats:	Sack	s: C.	Avril 2	2.5. F.	Clark	1.5. <b>F</b>	F: F.	Clark	1. C.
Net Yards Passing	205	311	Avril 1. Block										
Times Sacked/Yards Lost	1/20	4/31				- 3					,		
Pass Atts-Comps-Ints	37-24-0	49-29-0	Arizona	т	S	Α	QB	Yds.	Int.	Yds.	PD	FF	FR
Punts-No. and Avg.	9-46.0	7-32.7	D. Bucannon	13	11	2	0.0	0.0	0	0	0	0	0
Penalties-No. and Yards	10-90	6-45	M. Cooper	8	8	0	0.0	0.0	õ	õ	Õ	õ	0
Fumbles-No. and Lost	2-0	1-0	K. Minter	7	6	1	0.0	0.0	ñ	õ	õ	ñ	0
Touchdowns Field Goals Made-Att	2-3	2-4	Ch. Jones	3	3	Ó	1.0	20.0	0	õ	0	1	0
Time of Possession	28:39	46:21	Additional St	0	0	•	1.0		0	0	0	'	0
1111E 01 F 055E551011	20.39	40.21				n. uu		',					

### New Orleans Saints 25, Seattle Seahawks 20 Sunday, October 30, 2016 Mercedes-Benz Superdome



The Seattle Seahawks last-second effort fell short as Jermaine Kearse could only get one foot down in the end zone on a fade route thrown by Russell Wilson and the Seahawks lost to the Saints by a score of 25-20 in New Orleans. Seattle scored mid-way through the first quarter when Earl Thomas recovered a Mark Ingram fumble and returned it 34 yards for a touchdown and the 7-0 lead. Christine Michael scored on a 2-yard run for the Seahawks and Wil Lutz connected on two second-quarter field goals and Drew Brees scored on a QB sneak at the end of the second quarter

for a halftime score of 14-13. The teams traded field goals in the third quarter, keeping Seattle's lead at 17-16 heading into the fourth. Brees hit Brandin Cooks on a 2-yard TD to give the Saints a 22-17 lead. Seattle scored on a 21-yard field goal by Steven Hauschka to bring the score to 22-20, and Lutz connected on a 41-yard FG to push the lead to 25-20 with 1:57 remaining. Seattle moved down the field but on fourth down from the 10-yard line with :02 remaining, Wilson hit Kearse in the back corner of the end zone but he could only get one foot down in bounds and the Seahawks lost by a final score of 25-20.

			Seattle	7	7	3	3	20	
			New Orleans	0	13	3	9	25	
								Seattle	New Orleans
SEA	1	7:53	Thomas 34 fumb	le return (Ha	auschka kick)			7	0
NO	2	11:33	Lutz 22 FG (15-83	3, 7:00)				7	3
SEA	2	9:53	Michael 2 run (Ha	iuschka kick	<) (4-75, 1:40)			14	3
NO	2	5:15	Lutz 53 FG (10-40	), 4:38)				14	6
NO	2	0:49	Brees 1 run (Lutz	kick) (9-37,	4:13)			14	13
SEA	3	8:56	Hauschka 44 FG	(11-49, 6:04	.)			17	13
NO	3	3:14	Lutz 21 FG (11-74	1, 5:42)				17	16
NO	4	12:24	Cooks 2 pass Bre	es (pass fai	led) (9-71, 4:27)			17	22
SEA	4	6:38	Hauschka 21 FG	(13-72, 5:46	5)			20	22
NO	4	1:57	Lutz 41 FG (11-52	2, 4:41)				20	25

Att. 73,188

### **S**TATISTICS

									131103										
Seattle C. Michael C. Prosise R. Wilson TOTAL	Att 10 4 3 17		<b>Yds</b> 40 23 11 <b>74</b>	<b>Avg</b> 4.0 5.8 3.7 <b>4.4</b>		.G 10 8 5	<b>TD</b> 1 0 0		HING New Orlean T. Hightower D. Lasco M. Ingram D. Brees TOTAL		Att 26 5 3 1 <b>35</b>		<b>Yds</b> 102 15 5 1 <b>123</b>		3.9 3.0 1.7 1.0 <b>3.5</b>		<b>G</b> 28 5 2 1t <b>28</b>	<b>TD</b> 0 0 1 1 <b>1</b>	
<b>Seattle</b> R. Wilson T. McEvoy J. Ryan <b>TOTAL</b>	<b>A</b> 34 1 3 <b>6</b>	<b>C</b> 22 1 0 <b>23</b>	<b>Yds</b> 253 43 0 <b>296</b>	<b>SK/YD</b> 1/11 0/0 0/0 <b>1/11</b>	<b>TD</b> 0 0 0 <b>0</b>	<b>LG</b> 27 43 0 <b>43</b>	INT 1 0 0 1	Pas RT 74.8 118.8 39.6 <b>78.0</b>	SING New Orlean D. Brees TOTAL	IS	<b>A</b> 35 <b>35</b>	С 27 27	<b>Yds</b> 265 <b>265</b>		13	<b>TD</b> 1 <b>1</b>	LG 38 38		<b>RT</b> 107.4 <b>107.4</b>
								RECE	IVING										
Seattle C. Prosise J. Kearse D. Baldwin T. Lockett J. Graham P. Richardson N. Vannett C. Michael	No 4 4 4 3 2 1 1		<b>Yds</b> 80 57 51 32 34 33 7 2	Avg 20.0 14.3 12.8 8.0 11.3 16.5 7.0 2.0	2 2 1 1 2	13 27 0 5 27 0 5 27 2	<b>TD</b> 0 0 0 0 0 0 0 0 0		New Orlean M. Thomas W. Snead B. Cooks C. Fleener B. Coleman J. Kuhn T. Cadet J. Hill T. Hightower	-	No 6 4 2 2 2 1 1 1		<b>Yds</b> 63 56 44 36 44 12 7 3 0	11 9 22 6 7 3 0	).5 ).3 ).0 ).0 2.0 2.0 3.0 7.0 3.0 3.0 ).0		7 6 0 3 8 7 7 3 0	<b>TD</b> 0 1 0 0 0 0 0 0 0	
TOTAL	23		296	12.9	4	3	0		TOTAL		27	7	265	9	9.8	3	8	1	
Total First Dow Third Down Ef Total Net Yard Total Off Avg. per Net Yards Rus Total Rus Net Yards Pass	f. s . Plays Play hing shing P		EAM STA	Seat 5-11-45 3	15	-		28	Seattle B. Wagner K. McCray D. Shead R. Sherman K. Wright F. Clark Additional St	<b>T</b> 15 10 8 6 6 tats:	<b>S</b> 11 6 5 4 3 <b>Sack</b>	<b>A</b> 4 2 3 2 3 <b>cs:</b> C	<b>OB</b> 0.0 0.0 0.0 0.0 0.0 1.0	0.0 0.0 0.0 0.0 0.0 5.0	Int. 0 0 0 0 0 0 0 0 0	0 0 0 0 0 0	0 0 0 0 0	<b>FF</b> 0 0 0 0 0 E. The	<b>FR</b> 0 0 0 0 0 0 0 0 0
Times Sa Pass Atts Punts-No. and Penalties-No. a Fumbles-No. a Touchdowns Field Goals Ma Time of Posse	acked/\ s-Comp Avg. and Yai nd Los ade-Att	os-Int rds st		1/ 36-23 3-48 11- 1	11 3-1 3.7 76 I-0 2 2-2		2 35-2 2-4 2	2/13	1 (TD). New Orleans J. Byrd C. Robertson K. Crawley D. Ellerbe N. Stupar Additional St	10 8 6 5 4	<b>S</b> 5 6 4 <b>Sack</b>	<b>A</b> 2 3 0 1 0 <b>cs:</b> P.	<b>OB</b> 0.0 0.0 0.0 0.0 0.0 Kruge	0.0 0.0 0.0 0.0 0.0	<b>Int</b> . 0 0 0 1	<b>Yds</b> 0 0 0 0 0	<b>PD</b> 0 0 0 0 0 1	<b>FF</b> 0 0 0 0	<b>FR</b> 0 0 0 0





### SEATTLE SEAHAWKS 31, BUFFALO BILLS 25 MONDAY, NOVEMBER 7, 2016 CENTURYLINK FIELD



Although the Seahawks defense gave up 425 yards and the Bills offense was 12 of 17 on third downs, Seattle's offense put 31 points on the board and the defense stopped the Bills on the last two drives of the game, beating Buffalo by a score of 31-25 and extending Seattle's winning streak on Monday nights to 11 games in a row. After a Seattle three-and-out to open the game, the Bills blocked a Jon Ryan punt and took over on the Seattle three-yard line, and Tyrod Taylor ran it in on the first play for a 7-0 lead. The Seahawks responded with a 58-yard drive in three

plays, with Russell Wilson hitting Doug Baldwin on a 50-yard completion, then running it in from three-yards out to tie the game at 7-7. Buffalo then put together a 17-play drive and scored on a Taylor pass to Justin Hunter. Seattle tied the score at 14-14 when Wilson hit Jimmy Graham on a 17-yard TD that he caught with one hand. Dan Carpenter connected on a 31-yard field goal for the 17-14 lead. But Seattle scored on a Christine Michael 3-yard TD and Wilson again found Graham for an 18-yard TD, pushing Seattle's halftime lead to 28-17. Richard Sherman intercepted in the end zone on the opening drive of the second half but Seattle was forced to punt. The Bills scored on a 1-yard run by Mike Gillislee and converted the 2-point attempt to pull within three, 28-25. Seattle responded with a 49-yard field goal by Steven Hauschka to push the lead to 31-25. On the Bills' final two possessions, Seattle's defense forced a punt and held Buffalo's offense out of the end zone on fourth and goal from the 15 with :13 seconds remaining, securing the 31-25 victory.

			Buffa Seatt			14 7		3 21		0 0	8 3			25 31						
BUF SEA BUF SEA SEA BUF SEA Att. 69	1 1 2 2 2 2 4 4 0,084	13:32 12:21 2:21 14:54 9:32 4:29 1:00 14:26 9:49	Wils Hur Gra Car Mic Gra Gilli	son 3 ru Iter 5 pa ham 17 Denter 3 hael 3 r ham 18 slee 1 r	n (Carpent n (Hausch ass Taylor pass Wils 1 FG (12- un (Hausc pass Wils un (Taylor 9 FG (8-4-	ika kic (Carpe on (Ha 62, 5:2 hka ki son (Ha run) (	k) (3- enter ausch 22) ck) (3- ausch 13-82	58, 1:1 kick) ( ka kicl -40, 1: ka kicl	1) 17-75, <) (5-65 42) <) (6-68	, 2:27)			В	<b>uffalo</b> 7 14 14 17 17 17 25 25		Sea 0 7 14 14 2 2 2 8 2 8 3	4 4 1 3			
										ATISTICS JSHING										
Buffal L. McC T. Tayl M. Gill J. Felto TOTA	Coy lor lislee on	Att 21 8 8 1 <b>38</b>	3	<b>Yds</b> 85 43 32 2 <b>162</b>	<b>Avg</b> 4.0 5.4 4.0 2.0 <b>4.3</b>		<b>G</b> 15 16 9 2 <b>16</b>	<b>TD</b> 0 1 1 0 <b>2</b>		Seattle T. Lockett R. Wilson C. Prosise C. Michael TOTAL		Att 1 3 5 12		<b>Yds</b> 13 10 9 1 <b>33</b>	13 3 0	<b>vg</b> 3.0 3.3 3.0 0.2 <b>2.8</b>		<b>G</b> 3 8 4 3t <b>3</b> <b>3</b>	<b>TD</b> 0 1 0 1 <b>2</b>	
			_							ASSING		_	-			_				
<b>Buffal</b> T. Tayl J. Willi	lor	<b>A</b> 38 1	27 0	<b>Yds</b> 289 0	<b>SK/YD</b> 5/26 0/0	<b>TD</b> 1 0	<b>LG</b> 29 0	<b>INT</b> 1 0	<b>RT</b> 90.8 39.6	<b>Seattle</b> R. Wilson		<b>A</b> 26	<b>C</b> 20	<b>Yds</b> 282	<b>SK/Y</b> 4/3		<b>TD</b> 2	<b>LG</b> 50	<b>INT</b> 0	<b>RT</b> 137.0
TOTA	L	39	27	289	5/26	1	29	1	88.5	TOTAL		26	20	282	4/3	37	2	50	0 '	137.0
Buffal R. Wo M. Go L. Mc C. Clay R. Bus M. Gill W. Po J. Hun	ods odwin Coy y sh lislee well	No 10 4 3 2 2 1 1		<b>Yds</b> 162 43 35 9 22 4 9 5	Avg 16.2 10.8 8.8 3.0 11.0 2.0 9.0 5.0	1 1 1	<b>G</b> 9556469at	<b>TD</b> 0 0 0 0 0 0 0 1	KE	CEIVING Seattle J. Graham D. Baldwin J. Kearse T. Lockett B. Williams P. Richardson C. Prosise		<b>No</b> 8 6 2 1 1 1		<b>Yds</b> 103 89 36 17 16 15 6	<b>A</b> 12 14 18 17 16 15 6	.9 .8 .0 .0	<b>LC</b> 18 50 20 1 1	it 0 0 7 6	<b>TD</b> 2 0 0 0 0 0 0 0	
TOTA		27		289	10.7		9	1		TOTAL		20		282	14	.1	5	0	2	
			Т	EAM STA	Buffa			Seat			т	S	A	QB	ENSE Yds.				FF	FR
ہ Net Ya	Down Net Ya Fotal C Avg. p ards R	Eff. rds Off. Plays er Play			12-17-71 4: 5 11	30 % 25 82 5.2 62 38			19 9% 278 42 6.6 33 12	P. Brown K. Williams R. Blanton J. Hughes <b>Additional Sta</b>			3 5 1 3 0 <b>s:</b> L.	0.0 0.0 1.0 0.0 1.0 Alexar		0 0 0 0 0, S.	0 0 0 0 Laws	0 0 0 0 0 son 1.	0 0 0 0 0. <b>Pu</b>	0 0 0 0 0 nt
Net Ya T Punts- Penalti Fumble Touche Field G	ards Pa Fimes Pass A No. ar ies-No es-No downs Goals I	assing Sacked/ atts-Com ad Avg. and Ya and Los	Yards ps-In rds st		2) 5/: 39-27 3-32 11-1 0	63 26 7-1 2.7 15 0-0 3 -2		4 26-2 4-3 10	245 /37	B. Wagner K. McCray K. Wright E. Thomas	<b>T</b> 16 13 11 9 8	<b>S</b> 8 7 2 4	<b>A</b> 8 5 4 7 4 <b>s:</b> C.	<b>OB</b> 0.5 0.0 1.0 0.0 1.0 Avril 1	<b>Yds.</b> 5.0 0.0 1.0 0.0 1.0 .5. F. (	0 0 0 0	0 0 0 0 0	0 1 0 0	<b>FF</b> 0 0 0 0 7. She	<b>FR</b> 0 0 0 0 0 erman

## The Last Time

OVERTIME GAME			300 YARDS PASSING	
Seattle 6, at Arizo	na 6	10/23/16	BY SEAHAWKS: 309, R. Wilson at N.Y. Jets 10/2/16	6
OVERTIME WIN		_0, _0, _0	BY OPPONENTS: 342, C. Palmer at Arizona 10/23/16	
BY SEAHAWKS:	Seattle 26, vs. Denver 20	9/21/14	200 YARDS RECEIVING	-
BY OPPONENTS:	at Cincinnati 27, Seattle 24	10/11/15	BY SEAHAWKS: 261, S. Largent at Detroit 10/18/87	7
OVERTIME TIE:	Seattle 6, at Arizona 6	10/23/16	BY OPPONENTS: 201, M. Wheaton vs. Pittsburgh 11/29/15	
500 TOTAL YARDS		_0, _0, _0	100 YARDS RECEIVING	-
BY SEAHAWKS:	508, vs. San Francisco	11/22/15	BY SEAHAWKS: 103, J. Graham vs. Buffalo 11/7/16	6
BY OPPONENTS:	538, vs. Pittsburgh	11/29/15	BY OPPONENTS: 162, R. Woods vs. Buffalo 11/7/16	
400 TOTAL YARDS	555, 151 1 1255 4181	11/20/10	10 RECEPTIONS	-
BY SEAHAWKS:	418, vs. San Francisco	9/25/16	BY SEAHAWKS: 11-145, M. Williams at Arizona 11/14/10	a
BY OPPONENTS:	425, vs. Buffalo	11/7/16	BY OPPONENTS: 10-162, R. Woods vs. Buffalo 11/7/16	
300 YARDS RUSHING	-	, , ,	100 YD RUSHER, 300 YD PASSER, 100 YD RECEIVER	-
BY SEAHAWKS:	350, vs. New York Giants	11/9/14	BY SEAHAWKS: at Arizona 12/21/14	4
BY OPPONENTS:	356, vs. LA Raiders	11/30/87	339 (pass) R. Wilson, 113 (rush) M. Lynch,	•
200 YARDS RUSHING	-	11,00,0,	113 (rec) D. Baldwin, 139 (rec) L. Willson	
BY SEAHAWKS:	255, vs. San Francisco	11/22/15	BY OPPONENTS: at Houston 9/29/13	3
BY OPPONENTS:	205, vs. Tampa Bay	11/3/13	355 (pass) M. Schaub, 27-102 (rush) A. Foster,	-
400 NET YARDS PASS		, 0, _0	9-110 (rec) A. Johnson	
BY SEAHAWKS:	428, at San Diego	12/29/02	100 YD RUSHER, 100 YD RECEIVER	
BY OPPONENTS:	480, vs. Pittsburgh	11/29/15	BY SEAHAWKS: vs. San Francisco 9/25/16	6
300 NET YARDS PASSI		11/20/10	20-106 (rush) Michael, 8-164 (rec) Baldwin, 6-100 (rec) Graham	
BY SEAHAWKS:	301, at Baltimore	12/13/15	BY OPPONENTS: at Houston 9/29/13	
BY OPPONENTS:	311, at Arizona	10/23/16	27-102 (rush) A. Foster, 9-110 (rec) A. Johnson	-
50 OR MORE POINTS	-	10, 10, 10	TWO 100 YD RECEIVERS, 300 YD PASSER	
BY SEAHAWKS:	50, at Buffalo (in Toronto)	12/16/12	BY SEAHAWKS: at Arizona 12/21/14	4
BY OPPONENTS:	51, at Dallas	11/27/80	3-139 (rec) Willson, 7-113 (rec) Baldwin, 339 (pass) Wilson	·
40 OR MORE POINTS	-		BY OPPONENTS: vs. Arizona 11/15/15	5
BY SEAHAWKS:	41, vs. Minnesota	11/17/13	130 (rec) Fitzgerald, 113 (rec) Floyd, 363 (pass) Palmer	-
BY OPPONENTS:	40, at San Francisco	12/12/10	100 YD RUSHER, 300 YD PASSER, TWO 100 YD RECEIVERS	
30 OR MORE POINTS		,, _0	BY SEAHAWKS: at Arizona 12/21/14	4
BY SEAHAWKS:	31, vs. Buffalo	11/7/16	113 (rush) M. Lynch, 339 (pass) R. Wilson	·
BY OPPONENTS:	30, vs. Pittsburgh	11/29/15	139 (rec) L. Willson, 113 (rec) D. Baldwin	
SHUTOUT	00, 101 100000.8.1	,,	BY OPPONENTS: at Kansas City 10/29/06	6
BY SEAHAWKS:	26-0, vs. Chicago	9/27/15	312 (pass) D. Huard, 39-155 (rush) L. Johnson,	-
BY OPPONENTS:	24-0, at Pittsburgh	9/18/11	6-132 (rec) E. Kennison, 6-116 (rec) T. Gonzalez	
TWO 100-YARD RUSH		-,,	FOUR TOUCHDOWNS RUSHING	
BY SEAHAWKS:	vs. New York Giants	11/9/14	BY SEAHAWKS: M. Lynch vs. New York Giants 11/9/14	4
M. Lynch 21-140, F			BY OPPONENTS: J. Lewis at Cleveland 11/4/07	
BY OPPONENTS:	at Philadelphia	12/12/76	THREE TOUCHDOWNS RUSHING	
Tom Sullivan 121,	•	,, · · ·	BY SEAHAWKS: M. Lynch (4) vs. New York Giants 11/9/14	4
TWO 100-YARD RECEI	-		BY OPPONENTS: J. Lewis (4) at Cleveland 11/4/07	
BY SEAHAWKS:	vs. San Francisco	9/25/16	TWO TOUCHDOWNS RUSHING	
D. Baldwin 8-164,	J. Graham 6-100	-, -, -	BY SEAHAWKS: C. Michael vs. Atlanta 10/16/16	6
BY OPPONENTS:	vs. Arizona	11/15/15	BY OPPONENTS: C. Hyde vs. San Francisco 9/25/16	
L. Fitzgerald 10-13		,,	FIVE TOUCHDOWN PASSES	-
200 YARDS RUSHING	o,		BY SEAHAWKS: R. Wilson at Baltimore 12/13/15	5
BY SEAHAWKS:	209, T. Rawls vs. San Francisco	11/22/15	BY OPPONENTS: J. Freeman at Tampa Bay 12/26/10	
BY OPPONENTS:	207, F. Gore at San Francisco	9/20/09	FOUR TOUCHDOWN PASSES	-
100 YARDS RUSHING		2, 20, 00	BY SEAHAWKS: R. Wilson (5) at Baltimore 12/13/15	5
BY SEAHAWKS:	106, C. Michael vs. San Fran	9/25/16	BY OPPONENTS: J. Freeman (5) at Tampa Bay 12/26/10	
BY OPPONENTS:	102, T. Hightower at N.O.	10/30/16	THREE TOUCHDOWN PASSES	-1
30+ CARRIES	_,	, _, _, _0	BY SEAHAWKS: R. Wilson at N.Y. Jets 10/2/16	5
BY SEAHAWKS:	30, T. Rawls vs. San Francisco	11/22/15	BY OPPONENTS: M. Ryan vs. Atlanta 10/16/16	
BY OPPONENTS:	33, D. Johnson at Arizona	10/23/16	FOUR TOUCHDOWN RECEPTIONS	
400 YARDS PASSING	,	-,,,	BY SEAHAWKS: Daryl Turner at San Diego 9/15/85	5
BY SEAHAWKS:	414, M. Hasselbeck vs. Dallas	12/6/04	BY OPPONENTS: M. Robinson at Baltimore 11/23/03	
BY OPPONENTS:	456, B. Roethlisberger vs. Pit	11/29/15		
	,	, , =, =3		

## The Last Time Continued...

THREE TOUCHDOWN	RECEPTIONS		FOUR INTERCEPTIONS	5	
BY SEAHAWKS:	D. Baldwin at Baltimore	12/13/15	BY SEAHAWKS:	None	
BY OPPONENTS:	A. Gates at San Diego	9/14/14	BY OPPONENTS:	Deron Cherry vs. Kansas City	9/29/85
TWO TOUCHDOWN R			THREE INTERCEPTION	IS	
BY SEAHAWKS:	J. Graham vs. Buffalo	11/7/16	BY SEAHAWKS:	M. Trufant vs. Arizona	12/9/07
BY OPPONENTS:	M. Floyd vs. Arizona	11/15/15	BY OPPONENTS:	Deron Cherry (4) vs. Kansas City	9/29/85
BY SEAHAWKS:	RUSHING AND RECEIVING YDS	11/2/14	TWO INTERCEPTIONS BY SEAHAWKS:	R. Sherman at N.Y. Jets	10/2/16
DI SEARAWKS.	M. Lynch vs. Oakland 67 (rushing), 76 (receiving)	11/2/14	BY OPPONENTS:	A. Bigby at Green Bay	12/27/09
BY OPPONENTS:	D. Johnson, Jr. vs. Cleveland	12/20/15	FOUR SACKS	A. Digby at Green bay	12/2//09
BI OIT ONLINTS.	46 (rushing), 39 (receiving)	12/20/13	BY SEAHAWKS:	C. Clemons vs. Green Bay	9/24/12
FIVE FIELD GOALS	40 (rushing), 39 (receiving)		BY OPPONENTS:	L. O'Neal vs. San Diego	10/22/95
BY SEAHAWKS:	S. Hauschka vs. Baltimore	11/13/11	THREE SACKS	L. O Near VS. San Diego	10/22/95
BY OPPONENTS:	J. Carney vs. San Diego	9/21/97	BY SEAHAWKS:	M Ronnott (2 E) at San Francisco	10/22/15
	J. Carriey VS. San Diego	9/21/9/		M. Bennett (3.5) at San Francisco W. Hayes vs. St. Louis	10/22/15
FOUR FIELD GOALS	S Hausehkaus Chieses	0/27/15	BY OPPONENTS:	W. Hayes VS. St. Louis	12/2//15
BY SEAHAWKS:	S. Hauschka vs. Chicago	9/27/15	10+ PUNTS	10. I. Duran at Chiange	10/17/10
BY OPPONENTS:	W. Lutz at New Orleans	10/30/16	BY SEAHAWKS:	10, J. Ryan at Chicago	10/17/10
THREE FIELD GOALS	C. Hannahlan in Can Francisco	0/05/46	BY OPPONENTS:	10, P. O'Donnell vs. Chicago	9/27/15
BY SEAHAWKS:	S. Hauschka vs. San Francisco	9/25/16	PUNT BLOCKED		
BY OPPONENTS:	W. Lutz at New Orleans (4)	10/30/16	BY SEAHAWKS:	T. McEvoy at Arizona	10/23/16
TWO 50-YARD FIELD O			BY OPPONENTS:	J. Hughes vs. Buffalo	11/7/16
BY SEAHAWKS:	S. Hauschka at Arizona (52 & 52)	1/3/16	FIELD GOAL BLOCKED		
BY OPPONENTS:	G. Zuerlein at StL (58 & 60)	9/30/12	BY SEAHAWKS:	B. Wagner at Arizona	10/23/16
SAFETY			BY OPPONENTS:	D. Irving at Dallas	11/1/15
BY SEAHAWKS:	T. McDaniel, tackle vs. GB	9/4/14	PAT BLOCKED		
BY OPPONENTS:	F. Rucker, tackle, vs. Arizona	11/15/15	BY SEAHAWKS:	R. Bryant vs. Washington	11/27/11
KICKOFF RETURN TOU			BY OPPONENTS:	R. Hageman vs. Atlanta	10/16/16
BY SEAHAWKS:	T. Lockett vs. Chicago, 105 yds.	9/27/15	PAT MISSED		
BY OPPONENTS:	C. Patterson at Minn, 101 yds.	12/6/15	BY SEAHAWKS:	S. Hauschka vs. Atlanta (blocked)	10/16/16
PUNT RETURN TOUCH			BY OPPONENTS:	C. Catanzaro at Arizona	1/3/16
BY SEAHAWKS:	T. Lockett at St. Louis, 57 yds.	9/13/15	FAKE PAT KICK		
BY OPPONENTS:	T. Austin at St. Louis, 75 yds.	9/13/15	BY SEAHAWKS:	Feagles vs. Oakland, no good	12/16/00
INTERCEPTION RETUR	N TOUCHDOWN		BY OPPONENTS:	None	
BY SEAHAWKS:	B. Irvin vs. St. Louis, 49 yards	12/28/14	FAKE PUNT		
BY OPPONENTS:	C. Munnerlyn at Car, 33 yards	10/7/12	BY SEAHAWKS:	at Buffalo (in Toronto), successful	12/16/12
FUMBLE RETURN TOU	CHDOWN		BY OPPONENTS:	at St. Louis, successful	10/19/14
BY SEAHAWKS:	E. Thomas at New Orleans, 34 yds	10/30/16	FAKE FIELD GOAL		
BY OPPONENTS:	A. Ayers vs. St. Louis, 45 yards	12/27/15	BY SEAHAWKS:	at Washington, successful	10/6/14
BLOCKED PUNT RETU	RN TOUCHDOWN		BY OPPONENTS:	vs. Pittsburgh, unsuccessful	11/29/15
BY SEAHAWKS:	M. Morgan vs. Dallas, 25 yards	10/12/14	ONSIDE KICK	-	
BY OPPONENTS:	B. Butler vs. Oakland, 0 yds.	11/2/14	BY SEAHAWKS:	vs. St. Louis, unsuccessful	12/27/15
	RETURN TOUCHDOWN		BY OPPONENTS:	at N.Y. Jets, unsuccessful	10/2/16
BY SEAHAWKS:	R. Sherman vs. SF, 90 yards	12/23/12	TWO POINT CONVERS		
BY OPPONENTS:	D. Howell at IND, 61 yds.	10/6/13	BY SEAHAWKS:	vs. Pittsburgh, unsuccessful	11/29/15
	, - ,	-, -,	BY OPPONENTS:	vs. Buffalo, successful	11/7/16
					,,,_0

# Seahawks Game-by-Game

	9/11 Mia	9/18 at LA	9/25 SF	10/2 at NYJ		10/23 at Ari	10/30 at NO		11/13 at NE	11/20 Phi	- 11/27 at TB	12/4 Car	12/11 at GB	12/15 LA	12/24 Ari	1/1 at SF
	12	3	37	27	26	6	20	31			at ib	cui	ut 05			ator
	3	0	14	0	7	0	7	7								
2 Qtr	3	3	10	14	10	0	7	21								
	0	0	6	3	0	0	3	0								
4 Qtr	6	0	7	10	9	3	3	3								
ОТ	-	-	-	-	-	3	-	-								
First Down	21	17	18	21	22	11	15	19								
Rush	4	4	7	4	6	4	4	4								
Pass	16	10	10	15	14	7	11	13								
Penalty	1	3	1	2	2	0	0	2								
3rd Down Eff	5/16	4/13	9/14	3/10	5/14	3/14	5/11	2/7								
Percent	31%	31%	64	30%	36%	21%	45%	29%								
4th Down Eff	2/3	0/0	0/0	0/0	0/0	0/0	0/1	0/0								
Percent	67%	-	-	-	-	-	0%	-								
Total Net Yds	352	306	418	354	333	257	359	278								
Plays	78	61	65	60	65	57	54	42								
•	4.5	5.0	6.4	5.9	5.1	4.5	6.6	6.6								
	112	67	127	66	72	52	74	33								
-	32	24	31	26	27	19	17	12								
•	3.5	2.8	4.1	2.5	2.7	2.7	4.4	2.8								
	240	239	291	288	261	205	285	245								
	3/18		2/17		1/9	1/20		4/37								
		254	308	309	270	225	296	282								
	-			232/23		37/24	36/23									
	1	0	1	0	0	0	1	0								
-	5.2	6.5	8.6	8.5	6.9	5.4	7.7	8.2								
-		7/44.1				9/46.0	3/48.7									
	0 3/40	0	0 3/70	0 2/9	0 3/21	0 1/0	0 2/14	1								
Punt Ret/Yds Kickoff Ret/Yds		0/0 1/20	2/19		5/21	2/51	2/14 4/115									
-	0/0	0/0	1/9	3/6	1/5	0/0	4/113 0/0	3/03 1/31								
-	8/69	10/114			3/30	10/90	11/76									
	1/1	3/1	1/1	0/0	3/0	2/0	1/0	0/0								
	1	0	4	3	3	0	2	4								
	0	0	2	0	3	0	1	2								
	1	0	2	3	0	0	0	2								
	1 0	0 0	2 0	3 0	0 0	0 0	0 0	2 0								
	0	0	0	0	0	0	0	0								
I PL PAI/ALL	0 0	0 0	0 0	0 0	0 0	0 0	0 1	0 0								
	0 0 0	0 0 0	0 0 0	0 0 0	0 0 0	0 0 0	0 1 0	0 0 0								
2 Pt PAT/Att	0 0 0 0/1	0 0 0 0/0	0 0 0 4/4	0 0 0 3/3	0 0 0 2/3	0 0 0 0/0	0 1 0 2/2	0 0 0 4/4								
2 Pt PAT/Att FG/Att	0 0 0/1 0/0 2/2	0 0 0 0/0 0/0	0 0 4/4 0/0 3/3	0 0 3/3 0/0	0 0 2/3 0/0 2/3	0 0 0 0/0 0/0	0 1 0 2/2 0/0	0 0 4/4 0/0 1/1								
2 Pt PAT/Att FG/Att	0 0 0/1 0/0 2/2 34:32	0 0 0/0 0/0 1/1 30:03	0 0 4/4 0/0 3/3	0 0 3/3 0/0 2/2 30:45	0 0 2/3 0/0 2/3	0 0 0/0 0/0 2/3	0 1 0 2/2 0/0 2/2	0 0 4/4 0/0 1/1								

# **Opponent Game-by-Game**

	9/11 Mia	9/18 at LA	•	10/2 at NYJ	10/16 Atl	10/23 at Ari			11/13 at NE	11/27 at TB	12/4 Car	12/11 at GB	-	12/24 Ari	1/1 at SF
Points	10	9	18	17	24	6	25	25							
1 Qtr	0	3	0	3	0	0	0	14							
2 Qtr	3	3	3	7	3	3	13	3							
3 Qtr	0	0	0	0	21	0	3	0							
4 Qtr	7	3	15	7	0	0	9	8							
ОТ	-	-	-	-	-	3	-	-							
First Down	11	17	12	20	22	23	28	30							
Rush	3	3	6	4	4	6	7	11							
Pass	7	10	6	13	17	14	17	16							
Penalty	1	4	0	3	1	3	4	3							
3rd Down Eff	3/14		4/15		3/11	10/21	9/15	12/17							
Percent		25%	27%	47%	27%	48%	60%	71%							
4th Down Eff	0/1	0/0	1/1	1/1	1/2	0/1	0/0	0/1							
Percent	0%	-		100%		0%	-	0%							
Total Net Yds	214	283	254	305	362	443	375	425							
Plays	54	58	56	65	64	90	72	82							
Avg	4.0	4.9	4.5	4.7	5.7	4.9	5.2	5.2							
Net Yds Rush	64	64	135	58	52	132	123	162							
Plays	20	25	31	20	18	37	35	38							
Avg	3.2	2.6	4.4	2.9	2.9	3.6	3.5	4.3							
Net Yds Pass	150 5 /26	219	119	247	310	311	252	263 5 /26							
Sack/loss Gross Yds	5/36 186	3/20 239	0/0 119	4/14 261	4/25 335	4/31 342	2/13 265	5/26 289							
Att/Comp		30/18		41/23		542 49/29		289 39/27							
Int	0	0	1	3	42/27	49/29 0	0	1							
Avg	4.4	6.6	+ 4.8	5.5	6.7	5.9	6.8	6.0							
Punts/Avg		6/39.5		5/40.4	4/41.3	7/32.7	2/46.0								
Blocked	0	0	0	0	0	1	0	0							
Punt Ret/Yds	4/32		1/20		1/11	6/33	0/0	2/13							
Kickoff Ret/Yds	-	-		1/27	2/46	0/0	2/23	1/13							
Int Ret/Yds	1/9	0/0		0/0	0/0	0/0	1/0	0/0							
Penalties/Yds	4/40	9/78	4/35	7/60	8/66	6/45	2/10	11/115							
Fumbles/Lost	2/0	0/0	1/0	1/0	1/1	1/0	1/1	0/0							
Touchdowns	1	0	2	2	3	0	2	3							
Rush	1	0	2	0	0	0	1	2							
Pass	0	0	0	1	3	0	1	1							
Returns	0	0	0	1	0	0	0	0							
Defense	0	0	0	0	0	0	0	0							
Safeties	0	0	0	0	0	0	0	0							
1 Pt PAT/Att	1/1	0/0	1/1	2/2	3/3	0/0	1/1	2/2							
2 Pt PAT/Att	0/0	0/0	1/1	0/0	0/0	0/0	0/1	1/1							
FG/Att	1/2	3/3	1/2	1/1	1/1	2/4	4/4	1/2							
Time of Poss		29:57		29:15		46:21	36:12								
Take/Give Ratio		1/0		0/3	0/2	0/0	1/1	0/1							
Avg Drive Start	Mia32	LA24	SF34	NYJ20	Atl21	Ari28	NO27	Buf31							

# **Drive Chart**

Seahawks Drives Ended By...

1	Seuliuwks Drives Ended By													
Date	Teams	Drives	3/Out	TD	FG	FGA	Pnt	Dwn	Trn	Saf	Clk	Points	Pts/Drv	Eff
9/11	Seattle	12	3	1	2	2	6	1	2	0	0	12	1.0	0.250
	Miami	12	6	1	1	2	7	1	0	0	1	10	0.8	0.167
9/18	Seattle	10	2	0	1	1	7	0	1	0	1	3	0.3	0.100
at L	A. Rams	10	3	0	3	3	6	0	0	0	1	9	0.9	0.300
9/25	Seattle	13	4	4	3	3	2	0	2	0	2	37	2.8	0.538
San	Francisco	12	6	2	1	2	7	0	1	0	0	18	1.5	0.250
10/2	Seattle	12	5	3	2	2	5	0	0	0	2	27	2.3	0.417
at	N.Y. Jets	11	2	2	1	1	5	0	3	0	0	17	1.5	0.273
10/16	Seattle	12	3	3	2	3	5	0	0	0	1	26	2.2	0.417
	Atlanta	12	4	3	1	1	4	1	2	0	1	24	2.0	0.333
10/23	Seattle	13	6	0	2	3	9	0	0	0	1	6	0.5	0.154
а	t Arizona	14	3	0	2	4	7	1	0	0	2	6	0.4	0.143
10/30	Seattle	9	3	1	2	2	3	1	1	0	1	13	1.4	0.333
at Nev	v Orleans	9	1	2	4	4	2	0	1	0	0	25	2.8	0.667
11/7	Seattle	10	3	4	1	1	4	0	0	0	1	31	3.1	0.500
	Buffalo	10	2	3	1	2	3	1	1	0	0	25	2.5	0.400
11/13	Seattle													
at New	/ England													
11/20	Seattle													
Phi	ladelphia													
11/27	Seattle													
at Ta	impa Bay													
12/4	Seattle													
	Carolina													
12/11	Seattle													
at G	reen Bay													
12/15	Seattle													
L	A. Rams													
12/24	Seattle													
	Arizona													
1/1	Seattle													
at San	Francisco													
Totals	Seahawks	91	29	16	15	17	41	2	6	0	9	155	1.7	0.341
	Opponents	90	27	13	14	19	41	4	8	0	5	134	1.5	0.300

# **Drive Breakdown**

# Seahawks Longest Drives

in ays					
Date	Opponent	# of Plays	Net Yards	Time	Result
09/18/16	at L.A. Rams	14	76	7:08	Field Goal
09/11/16	vs. Miami	14	75	3:37	Touchdown
09/25/16	vs. San Francisco	14	62	8:24	Touchdown
10/30/16	at New Orleans	13	72	5:46	Field Goal
09/11/16	vs. Miami	12	46	6:08	Field Goal
Most Net Yards					
Date	Opponent	Net Yards	# of Plays	Time	Result
10/02/16	at N.Y. Jets	92	7	3:32	Touchdown
10/02/16	at N.Y. Jets	85	7	3:58	Touchdown
09/18/16	at L.A. Rams	76	14	7:08	Field Goal
09/11/16	vs. Miami	75	14	3:37	Touchdown
10/16/16	vs. Atlanta	75	8	4:06	Touchdown
Longest Time of Poss	ession				
Date	Opponent	Time	Net Yards	# of Plays	Result
09/25/16	vs. San Francisco	8:24	62	14	Touchdown
09/18/16	at L.A. Rams	7:08	76	14	Field Goal
09/11/16	vs. Miami	6:08	46	12	Field Goal
10/30/16	at New Orleans	6:04	49	11	Field Goal
10/30/16	at New Orleans	5:46	72	13	Field Goal
	0	pponents Long	est Drives		
Most Plays					
Date	Team	# of Plays	Net Yards	Time	Result
11/07/16	vs. Buffalo	17	75	10:00	Touchdown
10/30/16	at New Orleans	15	83	7:00	Field Goal
10/23/16	at Arizona	15	53	8:24	Field Goal
10/02/16	at N.Y. Jets	14	62	8:33	Field Goal
11/07/16	vs. Buffalo	13	82	6:49	Touchdown
Most Net Yards					
	_				

Date	Team	Net Yards	# of Plays	Time	Result
10/16/16	vs. Atlanta	97	6	3:27	Touchdown
09/11/16	vs. Miami	86	7	3:01	Touchdown
10/30/16	at New Orleans	83	15	7:00	Field Goal
11/07/16	vs. Buffalo	82	13	6:49	Touchdown
10/16/16	vs. Atlanta	79	8	3:23	Touchdown

#### Longest Time of Possession

**Most Plays** 

U	Date	Team	Time	Net Yards	# of Plays	Result
		Teann	Time	Net faius	# UI Flays	Result
	11/07/16	vs. Buffalo	10:00	75	17	Touchdown
	10/02/16	at N.Y. Jets	8:33	62	14	Field Goal
	10/23/16	at Arizona	8:24	53	15	Field Goal
	10/30/16	at New Orleans	7:00	83	15	Field Goal
	11/07/16	vs. Buffalo	6:49	82	13	Touchdown

# Inside 20

Date	Teams	Scores/ Trips	TD	FG/ Att	Points	Int	Fum	Downs	Clock
9/11	Seattle	2 / 2	1	1/1	9	0	0	0	0
	Miami	1/3	1	0/1	7	0	0	1	0
9/18	Seattle	1/1	0	1/1	3	0	0	0	0
	at L.A. Rams	1 / 1	0	1 / 1	3	0	0	0	0
9/25	Seattle	6/6	3	3 / 3	30	0	0	0	0
	San Francisco	3 / 3	2	1/1	18	0	0	0	0
10/2	Seattle	3 / 3	2	1/1	17	0	0	0	0
	at N.Y. Jets	2 / 2	1	1/1	10	0	0	0	0
10/16	Seattle	3 / 4	3	0/1	20	0	0	0	0
	Atlanta	2 / 2	1	1 / 1	10	0	0	0	0
10/23	Seattle	1/2	0	1/2	3	0	0	0	0
	at Arizona	0 / 2	0	0/1	0	0	0	1	0
10/30	Seattle	2 / 3	1	1/1	10	0	0	1	0
at	New Orleans	5 / 5	2	3 / 3	22	0	0	0	0
11/7	Seattle	4 / 4	4	0/0	28	0	0	0	0
	Buffalo	4 / 5	3	1/1	25	0	0	1	0
11/13	Seattle								
at	New England								
11/20	Seattle								
	Philadelphia								
11/27	Seattle								
	at Tampa Bay								
12/4	Seattle								
	Carolina								
12/11	Seattle								
	at Green Bay								
12/15	Seattle								
	L.A. Rams								
12/24	Seattle								
	Arizona								
1/1	Seattle								
at	San Francisco								
Totals	s Seahawks	22 / 25	14	8 / 10	120	0	0	1	0
	Opponents	18 / 23	10	8 / 10	95	0	0	3	0

# **Third Down Efficiency**

	Yards to go												
Date	Teams	1	2	3	4	5	6	7	8	9	10+	Total	Pct.
9/11	Seattle	2/3	0/1	0/1	1/3	0/1	1/2	0/0	0/1	0/1	1/3	5 / 16	31%
	Miami	0/0	0/0	0/0	0/0	1/3	1/3	0/2	0/1	0/0	1/5	3 / 14	21%
9/18	Seattle	1/1	1/1	0/0	0/0	1/2	0/0	0/1	0/1	0/1	1/6	4 / 13	31%
at	L.A. Rams	1/1	1/1	0/1	0/0	0/1	0/1	0/2	1/1	0/0	0/4	3 / 12	25%
9/25	Seattle	3 / 4	0/1	0/0	0/1	0/1	2/2	0/0	0/0	0/0	4 / 5	9 / 14	64%
San	Francisco	0/0	1/1	1/2	0/5	1/1	1/2	0/1	0/1	0/0	0 / 2	4 / 15	27%
10/2	Seattle	1/1	1/1	0/1	0/1	0/1	0/0	0/0	0/0	0/0	1/5	3 / 10	30%
a	t N.Y. Jets	2/3	1/1	0/0	0/0	0/1	1/1	1/1	1/2	0/0	1/6	7 / 15	47%
10/16	Seattle	1/2	2/3	1/3	0/0	0/0	1/1	0/1	0/0	0/0	0/4	5 / 14	36%
	Atlanta	1/2	0/0	0/0	0/0	0/2	1/1	0/0	0/0	1/1	0/5	3 / 11	27%
10/23	Seattle	0/1	0/0	2/3	1/3	0/0	0/1	0/0	0/0	0/0	0/6	3 / 14	21%
ä	at Arizona	2/2	2/3	1/1	2/3	0/2	0/0	1/4	0/0	0/0	2/6	10 / 21	48%
10/30	Seattle	1/1	1/2	0/0	1/1	0/0	1/2	0/0	1/1	0/0	0/4	5 / 11	45%
at Nev	w Orleans	2/3	3/3	2 / 2	1/2	1/1	0/1	0/1	0/1	0/1	0/0	9 / 15	60%
11/7	Seattle	0 0	0/0	0/1	2/2	0/0	0/1	0/0	0/2	0/0	0/1	2/7	29%
	Buffalo	5 / 5	2 / 2	0/0	0/1	2/2	1/2	0/0	0/1	0/0	2 / 4	12 / 17	71%
11/13	Seattle												
at Nev	v England												
11/20	Seattle												
Ph	iladelphia												
11/27	Seattle												
at T	ampa Bay												
12/4	Seattle												
	Carolina												
12/11	Seattle												
at C	Green Bay												
12/15	Seattle												
	L.A. Rams												
12/24	Seattle												
	Arizona												
1/1	Seattle												
at San	Francisco												
Totals	Seahawks	9 / 13	5 / 9	3 / 9	5 / 11	1 / 5	5 / 9	0 / 2	1/5	0 / 2	7 / 34	36 / 99	36%
	Opponents	13 / 16	10 / 11	4 / 6	3 / 11	5 / 13	5 / 11	2 / 11	2 / 7	1 / 2	6 / 32	51 / 120	43%

# **Passer Ratings**

Date	Teams	Attempts	Completions	Pct.	Yards	TD	INT	Rating
9/11	Seattle	43	27	63%	258	1	1	77.5
	Miami	29	16	55%	186	0	0	74.8
9/18	Seattle	35	22	63%	254	0	0	84.7
at	L.A. Rams	30	18	60%	239	0	0	85.3
9/25	Seattle	32	22	69%	308	2	1	107.3
San	r Francisco	25	14	56%	119	0	1	51.9
10/2	Seattle	32	23	72%	309	3	0	133.5
a	at N.Y. Jets	41	23	56%	261	1	3	53.0
10/16	Seattle	37	25	68%	270	0	0	88.8
	Atlanta	42	27	64%	335	3	1	102.8
10/23	Seattle	37	24	65%	225	0	0	81.5
	at Arizona	49	29	59%	342	0	0	80.5
10/30	Seattle	36	23	64%	296	0	1	78.0
at Ne	w Orleans	35	27	77%	265	1	0	107.4
11/7	Seattle	26	20	77%	282	2	0	137.0
	Buffalo	39	27	69%	289	1	1	88.5
11/13	Seattle							
	w England							
11/20	Seattle							
	niladelphia							
11/27	Seattle							
	ampa Bay							
12/4	Seattle							
,	Carolina							
12/11	Seattle							
-	Green Bay							
12/15	Seattle							
	L.A. Rams							
12/24	Seattle							
	Arizona							
1/1	Seattle							
at San	I Francisco							
Totals	Seahawks	278	186	67%	2202	8	3	95.9
	Opponents	290	181	62%	2036	6	6	81.6

# **Superlatives**

		-		
Overa	11	5 - 2 - 1	When Leading at Halftime	5 - 1 - 0
	Home	4 - 0 - 0	When Trailing at Halftime	0 - 1 - 1
	Road	1 - 2 - 1	When Leading After 3 Quarters	4 - 1 - 0
			When Trailing After 3 Quarters	1 - 1 - 1
By Mo	onth		When Tied After 3 Quarters	0 - 0 - 0
,	September	2 - 1 - 0		
	October	2 - 1 - 1	When Scoring	
	November	1 - 0 - 0	First	3 - 1 - 0
	December	0 - 0 - 0	Less than 20	1 - 1 - 1
	January	0 - 0 - 0	20+	4 - 1 - 0
Turf			When Outrushing Opponents	3 - 1 - 0
. a. i	Artificial	5 - 1 - 0	then out using opponents	5 1 0
	Natural	0 - 1 - 1	When + in Time of Possession	4 - 1 - 0
	Hatara	0 1 1	When - in Time of Possession	1 - 1 - 1
Indoo	rs	0 - 1 - 1	When = in Time of Possession	0 - 0 - 0
Vs. AF	c	3 - 0 - 0	When + in Takeaway/Giveaway	3 - 0 - 0
• • • • •	North	0 - 0 - 0	When - in Takeaway/Giveaway	2 - 1 - 0
	West	0-0-0	When = in Takeaway/Giveaway	0 - 1 - 1
	East	3 - 0 - 0	when - in rukeaway, diveaway	0 1 1
	South	0-0-0	With a 100-Yard Rusher	1 - 0 - 0
	South	000	With a 100-Yard Receiver	3 - 0 - 0
Vs. NF	in a state of the	2 - 2 - 1	With a 300-Yard Passer	1 - 0 - 0
V 3. INF	North	0 - 0 - 0		T - 0 - 0
	West	1 - 1 - 1	Versus a 100-Yard Rusher	1 - 1 - 1
	East	0 - 0 - 0	Versus a 100-Yard Receiver	2 - 0 - 0
	South	0-0-0 1-1-0	Versus a 300-Yard Receiver	2 - 0 - 0 1 - 0 - 1
	South	1 - 1 - 0	versus a SUU-Taru Passer	1-0-1

# **Weekly Team Rankings**

NFL								NFC					
		OFFENSE			DEFENSE				OFFENSE			DEFENSE	
Week	Total	Rush	Pass	Total	Rush	Pass	Week	Total	Rush	Pass	Total	Rush	Pass
1	14	13	16	3	5T	3	1	7	6	8	2	3T	2
2	26	18	21	1	3	4	2	11	8	11	1	2	1
3	19	15	13	1	9	2	3	11	6	8	1	5	1
4	16	20T	11	2	6	4	4	10	9Т	8	1	3	1
5	16	18	12	1	7	2	5	9	8	7	1	4	1
6	16	25	11	1	3	5	6	9	10	7	1	2	3
7	22	27	14	6	5	9	7	12	12	8	4	3	5
8	23	28	14	6	7	9	8	12	13	8	3	3	5
9	26	30	13	9	12	10	9	13	14	7	6	8	5
10							10						
11							11						
12							12						
13							13						
14							14						
15							15						
16							16						
17							17						
т	= Tied for	r position		Italics = E	Bye week								

# **Individual Highs**

	SCORING	
POINTS	(non kicker)	
Seahawks:	12 3 times (Last: J. Graham vs. BUF)	11/7
Opponents:	12 C. Hyde vs. San Francisco	9/25
LONGEST TD Seahawks:	42 T. McEvoy at N.Y. Jets	10/2
Opponents:	46 L. Toilolo vs. Atlanta	10/2
opponents.		10/10
	RUSHING	
ATTEMPTS		
Seahawks:	20 C. Michael vs. San Francisco	9/25
Opponents:	33 D. Johnson at Arizona	10/23
YARDS		
Seahawks:	106 C. Michael vs. San Francisco	9/25
Opponents:	113 D. Johnson at Arizona	10/23
LONGEST, NO TD		
Seahawks:	21 C. Michael vs. Atlanta	10/16
Opponents: TOUCHDOWNS	34 C. Hyde vs. San Francisco	9/25
Seahawks:	2 2 times (Last: C. Michael vs. ATL)	10/16
Opponents:	2 C. Hyde vs. San Francisco	9/25
LONGEST TD		5/25
Seahawks:	41 C. Michael vs. San Francisco	9/25
Opponents:	8 C. Hyde vs. San Francisco	9/25
• pp • · · · · ·		0,20
	PASSING	
ATTEMPTS		
Seahawks:	43 Wilson vs. Miami	9/11
Opponents:	49 C. Palmer at Arizona	10/23
COMPLETIONS		
Seahawks:	27 R. Wilson vs. Miami	9/11
Opponents:	29 C. Palmer at Arizona	10/23
YARDS Seahawks:	200 D. Wilson at N.V. Jata	10/2
Opponents:	309 R. Wilson at N.Y. Jets 342 C. Palmer at Arizona	10/2 10/23
COMPLETION PCT.	542 C. Palmer at Anzona	10/25
Seahawks:	76.9 R. Wilson vs. Buffalo	11/7
Opponents:		10/30
LONGEST, NO TD		,
Seahawks:	59 R. Wilson vs. San Francisco	9/25
Opponents:	50 R. Tannehill vs. Miami	9/11
PASSER RATING		
Seahawks:	137.0 R. Wilson vs. Buffalo	11/7
	107.4 D. Brees at New Orleans	10/30
TOUCHDOWNS		
Seahawks:	3 R. Wilson at N.Y. Jets	10/2
Opponents:	3 M. Ryan vs. Atlanta	10/16
LONGEST TD		40/2
Seahawks:	42 R. Wilson at N.Y. Jets	10/2
	46 M. Ryan vs. Atlanta	10/16
INTERCEPTIONS Seahawks:	1.3 times (Last: Wilson at N.O.)	10/20
Opponents:	1 3 times (Last: Wilson at N.O.) 3 R. Fitzpatrick at N.Y. Jets	10/30 10/2
Opponents.	5 N. Hizpatrick at N.T. Jets	10/2
	RECEIVING	
RECEPTIONS		
Seahawks:	9 D. Baldwin vs. Miami	9/11
Onnonanta	10 D Moodeve Duffalo	11/7

Opponents:

10 R. Woods vs. Buffalo

	-		
	YARDS		
11/7	Seahawks:	164 D. Baldwin vs. San Francisco	9/25
9/25	Opponents:	162 R. Woods vs. Buffalo	11/7
	LONGEST, NO TD		
10/2	Seahawks:	59 D. Baldwin vs. San Francisco	9/25
10/16	Opponents:	50 A. Foster vs. Miami	9/11
•	TOUCHDOWNS		
	Seahawks:	2 J. Graham vs. Buffalo	11/7
	Opponents:	1 6 times (Last: J. Hunter vs. Buf)	11/7
9/25	LONGEST TD		, ,
10/23	Seahawks:	42 T. McEvoy at N.Y. Jets	10/2
10/23	Opponents:		10/16
9/25	opponents.		10/10
10/23		INTERCEPTIONS	
10/25	INTERCEPTIONS		
10/10		2 R. Sherman at N.Y. Jets	10/2
10/16	Seahawks:		10/2
9/25	Opponents:	1 3 times (Last: N. Stupar at N.O.)	10/30
10/10	YARDS	21 D. Charmon va Duff-l-	14/7
10/16	Seahawks:		11/7
9/25	Opponents:	9 I. Abdul-Quddus vs. Miami	9/11
	LONGEST		
9/25	Seahawks:		11/7
9/25	Opponents:	9 I. Abdul-Quddus vs. Miami	9/11
	TOUCHDOWNS		
	Seahawks:	None	
	Opponents:	None	
9/11			
10/23		PUNT RETURNS	
	RETURNS		
9/11	Seahawks:	3 3 times (Last: T. Lockett vs. ATL)	10/16
10/23	Opponents:	5 B. Golden at Arizona	10/23
	FAIR CATCHES		
10/2	Seahawks:	4 T. Lockett at Los Angeles	9/18
10/23	Opponents:	4 J. Ross at N.Y. Jets	10/2
	YARDS		
11/7	Seahawks:	70 T. Lockett vs. San Francisco	9/25
10/30	Opponents:	20 2 times (Last: B. Golden at Ari)	10/23
	LONGEST		
9/25	Seahawks:	62 T. Lockett vs. San Francisco	9/25
9/11	Opponents:	20 B. Pinion vs. San Francisco	9/25
	TOUCHDOWNS		
11/7	Seahawks:	None	
10/30	Opponents:	None	
,00			
10/2		KICKOFF RETURNS	
10/16	RETURNS		
10/10	Seahawks:	4 2 times (Last: T. Lockett at N.O.)	10/30
10/2	Opponents:	2 2 times (Last: E. Weems vs. ATL)	10/16
10/16	YARDS		10/10
10/10		115 T. Lockett at New Orleans	10/30
10/30	Opponents:	67 J. Grant vs. Miami	9/11
10/30	LONGEST		5/11
10/2		12 T Lockottyc Puffala	11/7
	Seahawks:	43 T. Lockett vs. Buffalo 45 J. Grant vs. Miami	11/7 9/11
	Opponents:		9/11
0/44	TOUCHDOWNS	Nego	
9/11	Seahawks:	None	
11/7	Opponents:	None	

# **Top Performances**

# Seattle:

100 Yards Rush	ing						
Player	Game	Date	Att.	Yds	Avg.	LG	TD
Christine Michael	vs. SF	9/25	20	106	5.3	41t	2
300 Yards Passi	ing						
Player	Game	Date	Att.	Comp.	Yds.	TD	Int
Russell Wilson	at NYJ	10/2	32	23	309	3	0
		·					
100 Yards Rece	-						
Player	Game	Date		No.	Yds.	LG	TD
Doug Baldwin	vs. SF	9/25		8	164	59	1
Jimmy Graham	at NYJ	10/2		6	113	27	0
Jimmy Graham Jimmy Graham	vs. Buf			8 6	103	18t 40	2 1
Jinning Granani	vs. SF	9/25		0	100	40	T
Multi-Sack Gan	nes						
Player	Game	Date				No.	
Cliff Avril	at ARI	10/23				2.5	
Frank Clark	at L.A.	9/18				2.0	
Cliff Avril	vs. ATL					2.0	
Frank Clark	at ARI	10/23				1.5	
Cliff Avril	vs. Buf	11/7				1.5	
L							

# **Opponents:**

100 Varde Rue		ppor					
100 Yards Rus	-		-				
Player	Game	Date	Att.	Yds	Avg.	LG	TD
David Johnson	at ARI	10/23	33	113	3.4	14	0
Carlos Hyde	vs. SF	9/25	21	103	4.9	34	2
Tim Hightower	at NO	10/30	26	102	3.9	28	0
300 Yards Pas	sing						
Player	Game	Date	Att.	Comp.	Yds.	TD	Int
Carson Palmer	at ARI	10/23	49	29	342	0	0
Matt Ryan	vs. ATL		42	27	335	3	1
inace regard	V3.711 E	10, 10		27	000	5	-
100 Yards Rec	eiving						
Player	Game	Date		No.	Yds.	LG	TD
Robert Woods	vs. Buf	11/7		10	162	29	0
Julio Jones	vs. ATL	10/16		7	139	36t	1
							_
Multi-Sack Ga		<b>.</b> .					
Player	Game	Date				No.	
None							

# **Offensive Starters**

Date	Game	WR	LT	LG	С	RG	RT	TE	WR	QB	RB	FB	К
9/11	Miami	Baldwin	Sowell	Glowinski	Britt	Webb	Gilliam	Willson	Kearse	Wilson	Michael	Lockett (WR)	Hauschka
9/18	at L.A. Rams	Lockett	Sowell	Glowinski	Britt	Webb	Gilliam	Graham	Willson (TE)	Wilson	Rawls	Williams (TE)	Hauschka
9/25	San Francisco	Baldwin	Sowell	Glowinski	Britt	Webb	Gilliam	Graham	Kearse	Wilson	Michael	Willson (TE)	Hauschka
10/2	at N.Y. Jets	Baldwin	Sowell	Glowinski	Britt	Ifedi	Gilliam	Graham	Kearse	Wilson	Michael	Willson	Hauschka
10/16	Atlanta	Baldwin	Sowell	Glowinski	Britt	Ifedi	Gilliam	Graham	Kearse	Wilson	Michael	Lockett (WR)	Hauschka
10/23	at Arizona	Baldwin	Sowell	Glowinski	Britt	Ifedi	Gilliam	Graham	Kearse	Wilson	Michael	Lockett (WR)	Hauschka
10/30	at New Orleans	Baldwin	Fant	Glowinski	Britt	Ifedi	Gilliam	Graham	Kearse	Wilson	Michael	Lockett (WR)	Hauschka
11/7	Buffalo	Baldwin	Fant	Glowinski	Britt	Ifedi	Gilliam	Graham	Kearse	Wilson	Michael	Lockett (WR)	Hauschka
11/13	at New England												

- 11/20 Philadelphia
- 11/27 at Tampa Bay
- 12/4 Carolina
- 12/11 at Green Bay
- 12/15 L.A. Rams
- 12/24 Arizona
- 1/1 at San Francisco

# **Defensive Starters**

Date	Game	LDE	LDT	RDT	RDE	OLB	MLB	OLB	LCB	RCB	SS	FS	Р
9/11	Miami	Bennett	Rubin	Reed	Avril	Lane (CB)	Wagner	Wright	Sherman	Shead	Chancellor	Thomas	Ryan
9/18	at L.A. Rams	Bennett	Rubin	Reed	Avril	Morgan	Wagner	Wright	Sherman	Shead	Chancellor	Thomas	Ryan
9/25	San Francisco	Bennett	Rubin	Reed	Avril	Lane (CB)	Wagner	Wright	Sherman	Shead	Chancellor	Thomas	Ryan
10/2	at N.Y. Jets	Bennett	Rubin	McDaniel	Avril	Lane (CB)	Wagner	Wright	Sherman	Shead	Chancellor	Thomas	Ryan
10/16	Atlanta	Bennett	Rubin	McDaniel	Avril	Lane (CB)	Wagner	Wright	Sherman	Shead	McCray	Thomas	Ryan
10/23	at Arizona	Bennett	Rubin	McDaniel	Avril	Marsh	Wagner	Wright	Sherman	Shead	McCray	Thomas	Ryan
10/30	at New Orleans	Clark	Rubin	McDaniel	Avril	Coyle	Wagner	Wright	Sherman	Shead	McCray	Thomas	Ryan
11/7	Buffalo	Clark	Rubin	McDaniel	Avril	Coyle	Wagner	Wright	Sherman	Shead	McCray	Thomas	Ryan
						,	e	0			,		

- 11/13 at New England
- 11/20 Philadelphia
- 11/27 at Tampa Bay
- 12/4 Carolina
- 12/11 at Green Bay
- 12/15 L.A. Rams
- 12/24 Arizona
- 1/1 at San Francisco

# **Miscellaneous Statistics**

	I	Drives				Drive	es Ended B	y				POINTS	POINTS		DRIVE
QB	s	tarted	TD	FG	FGA	Punt	Down	Trn	Saf	Gm	HIf	Yld	Drive		Eff
R. Wilson		87	15	14	16	41	2	5	0	3	5	145	1.7		0.333
T. Boykin		4	1	1	1	0	0	1	0	1	0	10	2.5		0.500
SEATTLE		91	16	15	17	41	2	6	0	4	5	155	1.7		0.341
OPPONENTS		90	13	14	19	41	4	8	0	3	2	134	1.5		0.300
YARDS GAINE	D BY DC	wn													
		1st Dowr	1		2nd Down		1	Brd Down			4th Down	1		Season	
TEAM	Att	Yds	Avg	Att	Yds	Avg	Att	Yds	Avg	Att	Yds	Avg	Att	Yds	Avg
SEATTLE	218	1240	5.7	161	853	5.3	99	535	5.4	4	29	7.3	482	2657	5.5
OPPONENTS	236	1208	5.1	177	842	4.8	121	597	4.9	7	14	2.0	541	2661	4.9
FIRST DOWN	TENDEN	CIES													
		Rushing	1		Passing		I	Overall					nes Gained		
TEAM	Plays	Yds	Avg	Plays	Yds	Avg	Plays	Yds	Avg				+ 0	Neg	
SEATTLE	100	348	3.5	118	892	7.6	218	1240	5.7				8 105	40	
OPPONENTS	120	416	3.5	116	792	6.8	236	1208	5.1		٤	37 9	7 116	44	
THIRD DOWN	EFFICIE	NCY													
							Down Site								
TEAM		1	2	3	4	5	6	7	8	9	10+		TAL		ст
SEATTLE		9/13	5/9	3/9	5 / 11	1/5	5/9	0/2	1/5	0/2	7 / 34	36,	/ 99	36	.4%
OPPONENTS		13 / 16	10 / 11	4/6	3 / 11	5 / 13	5 / 11	2 / 11	2/7	1/2	6 / 32	51,	/ 120	42	.5%
INSIDE THE 20	1														
		NO		TD	FG	FGA		Int	Fmb	Down		Game	Half		ints
SEATTLE		25		14	8	10		0	0	1		0	0	1	20
OPPONENTS		23		10	8	10		0	0	3		0	0	9	95
GOAL-TO-GO															
		NO		TD	FG	FGA		Int	Fmb	Down		Game	Half		ints
SEATTLE		14		9	3	5		0	0	0		0	0		0
OPPONENTS		13		7	3	5		0	0	1		0	0	5	8
TAKEAWAYS /															
	NO	Resultir	ng in	TD	FG	FGA	Saf	Int	Fmb	Punt	Down	Gm	Half		ints
TAKEAWAYS	8			3	3	3	0	0	0	1	0	1	0		0
	NO	Resultir	ng in	TD	FG	FGA	Saf	Int	Fmb	Punt	Down	Gm	Half		ints
GIVEAWAYS	6			2	2	3	0	0	0	0	0	1	0	2	1
KICKOFF ANAL															
		otal		turn	Touch		Sq			side	Out-of-E		FC		op Star
S. Hauschka		40	1	.0	30	0	(	)		0	0		0	24	1.6
TOTAL		40	1	.0	30	C	(	)		0	0		0	24	1.8

		Take	aways	Give	aways	
Date	Opponent	Fumbles	Interceptions	Fumbles	Interceptions	+/-
9/11	Miami	0	0	1	1	- 2
9/18	at L.A. Rams	0	0	1	0	- 1
9/25	San Francisco	0	1	1	1	- 1
10/2	at N.Y. Jets	0	3	0	0	3
10/16	Atlanta	1	1	0	0	2
10/23	at Arizona	0	0	0	0	0
10/30	at New Orleans	1	0	0	1	0
11/7	Buffalo	0	1	0	0	1
11/13	at New England					
11/20	Philadelphia					
11/27	at Tampa Bay					
12/4	Carolina					
12/11	at Green Bay					
12/15	L.A. Rams					
12/24	Arizona					
1/1	at San Francisco					
	Totals	2	6	3	3	2

# Takeaways/Giveaways

# **Longest Plays**

Passes 20+ Yards (Top 5 in bold)		TOP 5	Runs 10+ Yards (Top 5 in bo	ld)
9/11 Miami		Passes	9/11 Miami	
Russell Wilson to Jermaine Kearse	24	59	Christine Michael	12
Russell Wilson to Doug Baldwin	22	53	Christine Michael	11
		50		
9/18 at Los Angeles		43	9/18 at Los Angeles	
Russell Wilson to Tyler Lockett	53	42t	Christine Michael	16
Russell Wilson to Tyler Lockett	35		Christine Michael	12
			Christine Michael	11
9/25 San Francisco			Christine Michael	10
Russell Wilson to Doug Baldwin	59	Runs		
Russell Wilson to Jimmy Graham	40	41t	9/25 San Francisco	
Russell Wilson to Doug Baldwin	34	21	Christine Michael	41t
Trevone Boykin to Doug Baldwin	23	16	Christine Michael	12
		13		
10/2 at New York Jets		13	10/2 at New York Jets	
Russell Wilson to Tanner McEvoy	42t		C.J. Spiller	13
Russell Wilson to Doug Baldwin	38		Christine Michael	10
Russell Wilson to Jimmy Graham	27		10/10 4410-440	
Russell Wilson to Paul Richardson	27		10/16 Atlanta	
Russell Wilson to Jimmy Graham	24		Christine Michael	21
Russell Wilson to Jimmy Graham	20		10/23 at Arizona	
10/16 Atlanta			Christine Michael	10
Russell Wilson to Jimmy Graham	25			10
Russell Wilson to C.J. Spiller	23		10/30 at New Orleans	
Russen Wilson to C.J. Spiller	24		Christine Michael	10
10/23 at Arizona				10
Russell Wilson to Jermaine Kearse	31		11/7 Buffalo	
Russell Wilson to Doug Baldwin	27		Tyler Lockett	13
C C			,	
10/30 at New Orleans				
Tanner McEvoy to C.J. Prosise	43			
Russell Wilson to Doug Baldwin	27			
Russell Wilson to Paul Richardson	23			
Russell Wilson to Jermaine Kearse	23			
11/7 Buffalo				
Russell Wilson to Doug Baldwin	50			
Russell Wilson to Jermaine Kearse	20			



#### **AVRIL'S NFL RECORD**

		٦	<b>Tackl</b>	es	Sa	cks		Interd	eptio	ns					
Club	G/S	Tkl	So	Ast	QB	Yds	No	Yds	Avg	LG	TD	PD	FF	FR	Yds
2008 Detroit	15/4	22	17	5	5.0	30.0	0	0	0.0	0	0	0	4	1	10
2009 Detroit	13/11	40	26	14	5.5	37.5	0	0	0.0	0	0	3	3	0	0
2010 Detroit	13/13	31	22	9	8.5	61.0	0	0	0.0	0	0	5	1	1	10
2011 Detroit	16/16	36	29	7	11.0	92.0	1	4	4.0	4t	1	4	6	3	24
2012 Detroit	16/16	34	27	7	9.5	67.0	0	0	0.0	0	0	1	2	0	0
2013 Seattle	15/2	20	14	6	8.0	43.5	0	0	0.0	0	0	4	5	1	0
2014 Seattle	16/16	23	16	7	5.0	28.5	0	0	0.0	0	0	1	1	1	0
2015 Seattle	16/16	47	31	16	9.0	64.0	0	0	0.0	0	0	7	2	0	0
2016 Seattle	8/8	25	13	12	9.0	59.0	0	0	0.0	0	0	3	3	0	0
NFL TOTALS1	28/102	278	195	83	70.5	485.5	1	4	4.0	4t	1	28	27	7	44

#### POSTSEASON

		Ta	ckles	5	Sa	cks		Interd	eptio	ns					
Club	G/S	Tkl	So	Ast	QB	Yds	No	Yds	Ávg	LG	TD	PD	FF	FR '	Yds
2011 Detroit	1/1	2	1	1	0.5	3.0	0	0	0.0	0	0	0	0	0	0
2013 Seattle	3/1	5	4	1	1.5	10.0	0	0	0.0	0	0	3	2	0	0
2014 Seattle	3/3	7	5	2	2.0	15.0	0	0	0.0	0	0	0	0	0	0
2015 Seattle	2/2	8	7	1	1.0	6.0	0	0	0.0	0	0	0	0	0	0
NFL TOTALS	9/7	22	17	5	5.0	34.0	0	0	0.0	0	0	3	2	0	0

#### **AVRIL'S SINGLE-GAME HIGHS**

Tackles: 8, vs. Minnesota (12/12/11) Sacks: 3.0, vs. Chicago (12/5/10) INT: 1, vs. San Diego (12/24/11) INT TD: 1, vs. San Diego (12/24/11) FF: 2, at Denver (10/30/11) FR: 1, 7 Times, Last at Carolina (10/26/14) FR TD: 1, at Denver (10/30/11)

#### **ADDITIONAL STATS**

Special Teams Tackles: 2008 (1), 2009 (1), 2010 (1); Career: (3).

# AVRIL'S 2016 SEASON

Earned NFL Defensive Player of the Month for October. at NYJ (10/2): Registered a sack and FF late in the fourth quarter. Unfortunately, the fumble was recovered by the Jets and advanced 42 yards for a TD. Atl (10/16): Recorded 2.0 sacks, including a forced fumble at the Falcons' 9-yard line that led to a Seahawks TD on the very next play. Had two of the Seahawks 13 total QB hits. at Ariz (10/23): Posted 2.5 sacks, six QB hits (matching his season total) and two passes defensed. at NO (10/30): Had a sack in fourth-straight game and forced a Mark Ingram fumble that Earl Thomas recovered and returned 34 yards for a TD. Buf (11/7): Had third multi-sack performance in last four games.

#### AVRIL'S 2016 GAME-BY-GAME

Game	G/S	т	s	Α	QB	Yds.	QH	Int.	Yds.	PD	FF	FR	Yds.
Miami (9/11)	1/1	2	2	0	1.0	8.0	2	0	0	0	0	0	0
at LA (9/18)	1/1	1	0	1	0.0	0.0	0	0	0	0	0	0	0
SF (9/25)	1/1	3	0	3	0.0	0.0	0	0	0	0	0	0	0
at NYJ (10/2)	1/1	4	2	2	1.0	0.0	2	0	0	0	1	0	0
Atl (10/16)	1/1	4	2	2	2.0	12.0	2	0	0	0	1	0	0
at Ariz (10/23)	1/1	4	3	1	2.5	20.5	6	0	0	2	0	0	0
at NO (10/30)	1/1	4	3	1	1.0	8.0	1	0	0	1	1	0	0
Buf (11/7)	1/1	3	1	2	1.5	10.5	3	0	0	0	0	0	0
Totals	8/8	25	13	12	9.0	59.0	16	0	0	3	3	0	0



# **DOUG BALDWIN** WIDE RECEIVER

5-10 Height Weight 192 College Stanford NFL 6th, Seahawks 6th Seasons September 21, 1988 Gulf Breeze, Fla. Hometown

# **BALDWIN'S NFL RECORD**

				Receiv	ing				F	Rushing	3	
	Club	G/S	No	Yds	Avg	LG	TD	Att	Yds	Avg	LG	TD
2011	Seattle	16/1	51	788	15.5	55t	4	1	-2	-2.0	-2	0
2012	Seattle	14/4	29	366	12.6	50	3	0	0	0.0	0	0
2013	Seattle	16/9	50	778	15.6	52	5	2	6	3.0	0	0
2014	Seattle	16/16	66	825	12.5	49	3	1	8	8.0	8	0
2015	Seattle	16/16	78	1,069	13.7	80t	14	0	0	0.0	0	0
2016	Seattle	8/7	44	570	13.0	59	2	1	-4	-4.0	-4	0
NFLT	OTALS	86/53	318	4,396	13.8	80t	31	5	8	1.6	8	0

Born

POSTSEASON

			Recei	ving				F	Rushing	g	
Club	G/S	No	Yds	Avg	LG	TD	Att	Yds	Avg	LG	TD
2012 Seattle	2/0	3	45	15.0	33	0	0	0	0.0	0	0
2013 Seattle	3/2	13	202	15.5	51	1	0	0	0.0	0	0
2014 Seattle	3/3	10	147	14.7	35	2	1	0	0.0	0	0
2015 Seattle	2/2	13	124	9.5	22	1	0	0	0.0	0	0
NFL TOTALS	10/7	39	518	13.3	51	4	0	0	0.0	0	0

#### **BALDWIN'S SINGLE-GAME HIGHS**

Most Receptions: 9, vs. Miami (9/11/16) Longest Reception: 80t, vs. Pittsburgh (11/29/15)

Most Receiving Yards: 164, vs. San Fran (9/25/16) Most Touchdowns: 3, 2Times, Last at Balt (12/13/15) **ADDITIONAL STATS** 

Special Teams: 2011: Blocked punt (1 vs. St. Louis 12/12/11); Kickoff returns (1 for 37 yards vs. St. Louis 12/12/11). 2012: Tackles 1. Kickoff returns (1 for 3 yards at Carolina 10/7/12). 2013: Kickoff returns (2 for 57 yards - long 37 - vs. Arizona 12/22/13). 2014: Kickoff returns (5 for 81 yards - 16.2 avg. - 24 long); Punt returns (6 for 42 yards - 7.0 avg. - 38 long); Blocked punt (1 vs. Dallas 10/12/14). Postseason Special Teams: 2014: Tackles 1. Kickoff returns (3 for 58 yards - 19.3 avg. - 28 long).

## **BALDWIN'S 2016 SEASON**

Mia (9/11): Led Seattle with 92 yards on a career-best nine receptions, including the go-ahead TD with :31 remaining. TD was a 2-vard pass from Russell Wilson. SF (9/25): Led team with a career-high 164 receiving yards and also led team with eight receptions. Had a 16-yard TD reception from Trevone Boykin. at Ariz (10/23): Led team with six receptions and 69 yards, including two for 33 yards in overtime.

# **BALDWIN'S GAME-BY-GAME RECEIVING**

2011Opponent9/11at San Francisco9/18at Pittsburgh9/25Arizona10/2Atlanta10/9at NY Giants10/23at Cleveland10/20Cincinnati11/6at Dallas11/13Baltimore11/20at St. Louis11/27Washington12/1Philadelphia12/12St. Louis12/18at Chicago	<b>No</b> 4 1 2 5 8 0 5 3 1 3 5 1 7 1	Yds 83 4 23 84 136 0 73 31 50 60 60 21 93 13	Avg 20.8 4.0 11.5 16.8 17.0 0.0 14.6 10.3 50.0 20.0 12.0 21.0 13.3 13.0	55t 4 20 30 27t 0 31 25 50 35 24 21 29t 13	<b>TD</b> 1 0 0 0 1 0 0 0 0 0 0 0 0 0 0 1 0	<b>2012</b> 9/9 9/16 9/24 9/30 10/7 10/14 10/18 10/28 11/4 11/11 11/25 12/2 12/9 12/16	Opponent at Arizona Dallas GB at St. Louis at Carolina New England at San Francisco at Detroit Minnesota N.Y. Jets at Miami at Chicago Arizona at Buffalo	1 2 2 1 3 1 4 2 1	10 37 74 15 nactive 6 42 14 46 29 8	Avg 2.5 8.0 (shou 10.0 12.3 37.0 7.5 (ankle 6.0 14.0 14.0 11.5 14.5 8.0	10 19 50 8 16 18 14 20 27 8	<b>TD</b> 0 0 1 0 0 0 0 0 0 0 0 0
12/24 San Francisco 1/1/12 at Arizona TOTALS (16/1)	2 3 <b>51</b>	17 40 <b>788</b>	8.5 13.3 <b>15.5</b>	13t 21 55t	1 0 4	12/23 12/30	San Francisco St. Louis <b>.S (14/4)</b>	4 2 <b>29</b>	53 19 <b>366</b>	13.3 9.5 <b>12.6</b>	43 12 50	2 0 <b>3</b>
	51	700	10.0	551	•	1/6 1/13	at Washington at Atlanta	2 2 1 3	39 6 45	19.5 6.0 <b>15.0</b>	33 6 <b>33</b>	0 0 0
2013 Opponent 9/8 at Carolina 9/15 San Francisco 9/22 Jacksonville 9/29 at Houston 10/6 at Indianapolis 10/13 Tennessee 10/17 at Arizona 10/28 at St. Louis 11/3 Tampa Bay 11/10 at Atlanta 11/17 Minnesota 12/2 New Orleans 12/2 New Orleans 12/2 Ariziona 12/29 St. Louis TOTALS (16/9) 1/11 New Orleans 1/19 San Francisco 2/2 Denver PLAYOFF TOTALS (3/2)	<b>No</b> 7 1 1 3 5 4 1 1 6 5 2 4 3 6 1 0 <b>50</b> 2 6 5 <b>50</b> 2 6 5 <b>13</b>	Yds 91 35 39 80 48 16 12 75 76 63 37 77 36 77 36 77 8 0 0 <b>778</b> 30 106 66 202	Avg 13.0 51.0 35.0 12.0 12.0 12.0 12.0 12.5 15.2 31.5 15.2 31.5 19.3 12.0 11.8 8.0 0.0 <b>15.6</b> 15.0 17.7 13.2 <b>15.5</b>	LG 25 51 35t 24 27 28 30 44 52 14 25 8 0 44 52 14 25 8 0 0 52 24 51 37 51	<b>TD</b> 0 1 0 0 0 0 0 0 1 1 0 1 0 0 <b>5</b> 0 0 1 <b>1</b> 1 0 1 1 0 1 1 0 1 1 0 1 1 0 0 0 0 0 0	1/10 1/18 2/1	Opponent Green Bay at San Diego Denver at Washington Dallas at St. Louis at Carolina Oakland N.Y. Giants at Kansas City Arizona at San Francisco at Philadelphia San Francisco at Arizona St. Louis <b>S</b> (16/16) Carolina Green Bay New England <b>FFTOTALS</b> (3/3)	<b>No</b> 3 4 4 2 7 6 5 4 6 2 2 5 3 7 3 6 6 3 6 1 10	Yds 14 35 56 50 32 123 61 38 31 45 6 8 28 97 53 113 43 43 8 28 838 106 3 147	Avg 4.7 11.7 14.0 12.5 16.0 17.6 10.2 7.6 7.6 7.6 7.5 3.0 14.0 19.4 17.7 16.1 14.3 12.7 17.7 3.0 14.7	LG 6 16 20 20 49 18 20 14 23 3 3 24 49 38 49 38 49 16t 35 3t 35	<b>TD</b> 0 0 0 0 0 1 0 0 0 0 1 0 0 0 0 1 0 0 0 <b>3</b> 1 0 0 0 2 2
2015Opponent9/13at St. Louis9/20at Green Bay9/27Chicago10/5Detroit10/11at Cincinnati10/12at San Francisco11/15Arizona11/15Arizona11/22San Francisco11/29Pittsburgh12/6at Minnesota12/13at Baltimore12/20Cleveland12/27St. Louis1/3at ArizonaTOTALS (16/16)1/10at CarolinaPLAYOFF TOTALS (2/2)	No 7733332 33237665564855 7858 58 13	Yds 35 92 35 36 70 23 19 35 134 60 145 134 60 145 94 82 45 118 46 42 82 82 124	Avg 5.0 13.1 11.7 22.3 7.7 9.5 11.7 19.1 10.0 24.2 18.8 13.7 11.3 14.8 9.2 <b>13.7</b> 8.4 8.4 10.3 <b>9.5</b>	LG 8 32 22 24t 46 14 15 53 33 21 80t 53t 22t 27 28 15 80t 22 20 22	<b>TD</b> 0 1 0 0 0 0 0 0 1 0 3 2 3 2 1 0 <b>14</b> 1 0 <b>14</b>	2016 9/11 9/18 9/25 10/2 10/16 10/23 10/30 11/7 TOTAL	Opponent Miami at L.A. San Francisco at N.Y. Jets Atlanta at Arizona at New Orleans Buffalo <b>5 (8/7)</b>	No 9 3 8 4 4 6 4 6 <b>4</b> <b>4</b>	Yds 92 20 164 54 31 69 51 89 <b>580</b>	Avg 10.2 6.7 20.5 13.5 7.8 11.5 12.8 14.8 <b>13.0</b>	LG 22 8 59 38 11 27 27 50 59	<b>TD</b> 1 0 0 0 0 0 0 0 2



## **BENNETT'S NFL RECORD**

		٦	<b>Tackl</b>	es	Sa	icks		Interd	eptio	ns					
Club	G/S	Tkl	So	Ast	QB	Yds	No	Yds	Avg	LG	TD	PD	FF	FR	Yds
2009 Tampa Bay	/ 7/0	5	4	1	1.0	5.0	0	0	0.0	0	0	0	0	0	0
2010 Tampa Bay	/ 13/2	21	14	7	1.0	2.0	0	0	0.0	0	0	0	0	0	0
2011 Tampa Bay	/ 14/10	47	32	15	4.0	25.0	0	0	0.0	0	0	0	1	2	0
2012 Tampa Bay	/16/16	41	34	7	9.0	57.0	0	0	0.0	0	0	2	3	0	0
2013 Seattle	16/3	31	17	14	8.5	59.5	0	0	0.0	0	0	0	1	1	22
2014 Seattle	16/16	39	27	12	7.0	38.0	0	0	0.0	0	0	0	1	0	0
2015 Seattle	16/16	52	33	19	10.0	61.0	0	0	0.0	0	0	0	2	0	0
2016 Seattle	6/6	24	16	8	3.0	22.0	0	0	0.0	0	0	0	0	0	0
NFL TOTALS 1	04/69	260	177	83	43.5	269.5	0	0	0.0	0	0	2	8	3	22

#### POSTSEASON

		Ta	ckles	5	Sa	cks		Interd	eptio	ns					
Club	G/S	Tkl	So	Ast	QB	Yds	No	Yds	Ávg	LG	TD	PD	FF	FR	Yds
2013 Seattle	3/1	11	6	5	1.5	4.0	0	0	0.0	0	0	0	2	2	17
2014 Seattle	3/3	9	5	4	0.0	0.0	0	0	0.0	0	0	0	0	0	0
2015 Seattle	2/2	10	7	3	0.0	0.0	0	0	0	0	0	2	1	0	0
NFL TOTALS	8/7	30	18	12	1.5	4.0	0	0	0.0	0	0	2	3	2	17

#### **BENNETT'S SINGLE-GAME HIGHS**

Tackles: 6, 2Times, Last vs. Miami (9/11/16) Sacks: 3.5, at San Francisco (10/22/15) TDs: 1, 22 yd FR vs. New Orleans (12/2/13) FF: 1, 8 Times, Last vs. Cleveland (12/20/15) FR: 1, 3 Times, Last vs. New Orleans (12/2/13)

# **BENNETT'S 2016 SEASON**

Mia (9/11): Tied a career high with six tackles, including a sack. at LA (9/18): Had four tackles, including a sack in consecutive games. Atl (10/16): Posted five tackles (3 solo) and led team with 5 QB hits before leaving in the third quarter with an injured knee. at NO (10/30): Inactive (knee). Buf (11/7): Inactive (knee).

#### BENNETT'S 2016 GAME-BY-GAME

Game	G/S	т	S	Α	QB	Yds.	QH	Int.	Yds.	PD	FF	FR	Yds.
Miami (9/11)	1/1	6	2	4	1.0	9.0	3	0	0	0	0	0	0
at LA (9/18)	1/1	4	4	0	1.0	9.0	2	0	0	0	0	0	0
SF (9/25)	1/1	3	2	1	0.0	0.0	1	0	0	0	0	0	0
at NYJ (10/2)	1/1	3	3	0	1.0	4.0	2	0	0	0	0	0	0
Atl (10/16)	1/1	5	3	2	0.0	0.0	5	0	0	0	0	0	0
at Ariz (10/23)	1/1	3	2	1	0.0	0.0	0	0	0	0	0	0	0
at NO (10/30)			Ina	ctiv	e (kne	e)							
Buf (11/7)			Ina	ctiv	e (kne	e)							
Totals	6/6	24	16	8	3.0	22.0	13	0	0	0	0	0	0



## **BOYKIN'S 2016 SEASON**

Mia (9/11): Active, but did not play. at LA (9/18): Active, but did not play. SF (9/25): Saw firstcareer action after Russell Wilson injured his knee mid-third quarter. Also passed for first-career TD to Doug at Ariz (10/23): DiBaldwin. at NYJ (10/2): Did not play. Atl (10/16): Did not play. at NO (10/30): Did not play. Buf (11/7): Did not play.

# **BOYKIN'S GAME-BY-GAME**

2016				F	PASSII	NG					
Date	Opponent	P/S	Att	Com	Yds	Pct	TD	Int	LG	Sacked	W/L Rating
Games	1-2		D	Did Not F	Play						
09/25	San Francisco	1/0	9	7	65	77.8	1	1	23	0/0	94.2
Games	4-8		D	Did Not F	Play						
TOTALS	;	(1/0)	9	7	65	77.8	1	1	23	0/0	94.2
W/L rec	ord reflects gam	es starte	d only	/							

#### 2016 RUSHING

Date	Opponent	P/S	Att	Yds	Avg	LG	TD
Games	1-2		D	id No	t Play		
09/25	San Francisco	1/0	2	-2	-1.0	0	0
Games	4-8		D	id No	t Play		
TOTALS	;	(1/0)	2	-2	-1.0	0	0



# JUSTIN BRITT

t 6-6 ht 315 je Missouri ns NFL 3rd, Seahawks 3rd May 29, 1991 town Lebanon, Missouri

# **BRITT'S 2016 SEASON**

**Mia (9/11):** Made first-career start at center. **at NO (10/30):** Missed two plays on the game's final drive after suffering a shoulder injury, but returned. **Buf (11/7):** Started at center.

# BRITT'S NFL RECORD

Year Team	_	GP/GS	Postseason
2014 Seattle	_	16/16	2/2
2015 Seattle	_	16/16	2/2
2016 Seattle	_	8/8	
NFL TOTALS	—	40/40	4/4



Hometown

#### **CHANCELLOR'S NFL RECORD**

			Tae	ckles	\$	Sa	cks	1	Interd	eptio	ns					
	Club	G/S	Tkl	So	Ast	QB	Yds	No	Yds	Ávg	LG	TD	PD	FF	FR \	/ds
2010	Seattle	16/0	12	10	2	1.0	3.0	0	0	0.0	0	0	1	0	0	0
2011	Seattle	15/15	94	73	21	1.0	10.0	4	27	6.7	9	0	13	1	1	0
2012	Seattle	16/16	94	71	23	0.0	0.0	0	0	0.0	0	0	5	1	1	0
2013	Seattle	16/16	93	61	32	0.0	0.0	3	78	26.0	32	0	6	1	0	0
2014	Seattle	14/14	76	58	18	0.0	0.0	1	52	52.0	52	0	6	1	0	0
2015	Seattle	11/11	74	44	30	0.0	0.0	2	6	3.0	6	0	4	1	0	0
2016	Seattle	4/4	25	14	11	0.0	0.0	0	0	0.0	0	0	2	0	0	0
NFL T	TOTALS	92/76	468	321	137	2.0	13.0	10	163	16.3	52	0	37	5	2	0

#### POSTSEASON

		Tac	kles		Sa	cks		Inter	ceptio	ns					
Club	G/S	Tkl	So	Ast	QB	Yds	No	Yds	Avg	LG	TD	PD	FF	FR	Yds
2010 Seattle	2/0	0	0	0	0.0	0.0	0	0	0.0	0	0	0	0	0	0
2012 Seattle	2/2	9	4	5	0.0	0.0	0	0	0.0	0	0	0	0	0	0
2013 Seattle	3/3	34	14	20	0.0	0.0	2	2	1.0	2	0	6	0	0	0
2014 Seattle	3/3	25	19	6	0.0	0.0	1	90	90.0	90t	1	1	0	0	0
2015 Seattle	2/1	8	4	4	0.0	0.0	0	0	0.0	0	0	1	1	0	0
NFL TOTALS	12/9	76	41	35	0.0	0.0	3	92	30.7	90t	1	8	1	0	0

#### CHANCELLOR'S SINGLE-GAME HIGHS

Tackles: 19\* vs. Arizona (11/15/15) FF: 1, 5 Times, Last vs. Detroit (10/5/15) Sacks: 1, 2 Times, Last at Cleveland (10/23/11) FR: 1, 2 Times, Last vs. San Francisco (12/23/12) Interceptions: 1, 10 Times, Last vs. Pittsburgh (11/29/15)

#### **ADDITIONAL STATS**

Special Teams Tackles: 2010 (11, FF), 2011 (3, FF), 2012 (6, FR) 2013 (6), 2014 (2), 2015 (2), 2016 (1); Career: 31, 2 FF, 1 FR. Postseason: 2010 (1), 2012 (1), 2014 (1), 2015 (1); Career: (4).

\* Club Record

# **CHANCELLOR'S 2016 SEASON**

Mia (9/11): Had a key fourth-down tackle when the Dolphins decided to go for it instead of taking a field goal attempt. SF (9/25): Led team with eight tackles (5 solo). Atl (10/16): Inactive (groin) after suffering injury during the practice week. at Ariz (10/23): Inactive (groin). at NO (10/30): Inactive (groin). Buf (11/7): Inactive (groin).

#### CHANCELLOR'S 2016 GAME-BY-GAME

Game	G/S	т	s	Α	QB	Yds.	QH	Int.	Yds.	PD	FF	FR	Yds.
Miami (9/11)	1/1	7	3	4	0.0	0.0	0	0	0	0	0	0	0
at LA (9/18)	1/1	5	4	1	0.0	0.0	0	0	0	0	0	0	0
SF (9/25)	1/1	8	5	3	0.0	0.0	0	0	0	1	0	0	0
at NYJ (10/2)	1/1	5	2	3	0.0	0.0	0	0	0	1	0	0	0
Atl (10/16)			Inac	tive	groi (	n)							
at Ariz (10/23)			Inac	tive	groi (	n)							
at NO (10/30)			Inac	tive	groi (groi	n)							
Buf (11/7)			Inac	tive	groi (groi	n)							
Totals	4/4	25	14	11	0.0	0.0	0	0	0	2	0	0	0



# FRANK CLARK

Height6-3Weight260CollegeMichiganSeasonsNFL 2nd, Seahawks 2ndBornJune 14, 1993HometownCleveland, Ohio

# **CLARK'S NFL RECORD**

		Tac	kles	5	Sa	icks	1	nterc	eptio	ns					
Club	G/S	Tkl	So	Ast	QB	Yds	No	Yds	Ávg	LG	TD	PD	FF	FR	Yds
2015 Seattle	15/0	16	15	1	3.0	16.0	0	0	0.0	0	0	2	1	0	0
2016 Seattle	7/2	24	12	12	6.5	43.0	0	0	0.0	0	0	1	1	0	0
NFL TOTALS	22/2	40	27	13	9.5	59.0	0	0	0.0	0	0	3	2	0	0
				F	os	TSEA	SOI	N							
		Tacl	kles	P		TSEA cks	SOI	-	cepti	ons					
Club	G/S			-	Sa			Inter	cepti Avg		тр	PD	FF	FR	Yds
Club 2015 Seattle	<b>G/S</b> 2/0			-	Sa	cks		Inter	•				<b>FF</b> 0	<b>FR</b> 0	Yds 0

#### **CLARK'S SINGLE-GAME HIGHS**

Tackles: 6, at New Orleans (10/30/16) Sacks: 2, 2 Times, Last at L.A. (9/18/16) Interceptions: None **FF:** 1, 2 Times, at Arizona (10/23/16) **FR:** None

# **CLARK'S 2016 SEASON**

Mia (9/11): Set a career high with three tackles, incuding a sack. at LA (9/18): Tied a career high with 2.0 sacks. Atl (10/16): Inactive (hamstring) after suffering injury during the practice week. at Ariz (10/23): Set career high with five tackles (4 solo) and totaled 1.5 sacks and FF. at NO (10/30): Made first-career start at DE in place of Michael Bennett (knee) and set career high for tackles a second consecutive week with six. Also tacked on a sack.

#### CLARK'S 2016 GAME-BY-GAME

Game	G/S	т	s	Α	QB	Yds.	QH	Int.	Yds.	PD	FF	FR	Yds.
Miami (9/11)	1/0	3	1	2	1.0	8.0	1	0	0	0	0	0	0
at L.A. (9/18)	1/0	4	3	1	2.0	11.0	2	0	0	0	0	0	0
SF (9/25)	1/0	2	0	2	0.0	0.0	1	0	0	0	0	0	0
at NYJ (10/2)	1/0	1	1	0	0.0	0.0	2	0	0	1	0	0	0
Atl (10/16)				Ina	ctive	(hamsti	ring)						
at Ariz (10/23)	1/0	5	4	1	1.5	10.5	3	0	0	0	1	0	0
at NO (10/30)	1/1	6	3	3	1.0	5.0	1	0	0	0	0	0	0
Buf (11/7)	1/1	3	0	3	1.0	8.5	3	0	0	0	0	0	0
Totals	7/2	24	12	12	6.5	43.0	13	0	0	1	1	0	0




# ALEX COLLINS

Height5-10Weight217CollegeArkansasNFL SeasonsRookieBornAugust 26, 1994HometownFt. Lauderdale, Fla.

## **COLLINS' 2016 SEASON**

Mia (9/11): Inactive. at LA (9/18): Saw first action of career. Atl (10/16): Recorded first TD of career on a 2-yard side-step and plunge. Also had a key fourth-quarter, third-down reception that led to the Seahawks go-ahead field goal. at NO (10/30): Active, but did not play. Buf (11/7): Active but did not play.

			R	ushing			Receiving					
2016	Opponent		Yds	Avg	LG	TD	Rec	Yds	Avg	ĽG	TD	Total
09/11	Miami	I	nactive	-					-			
09/18	at L.A.	2	0	0.0	0	0	0	0	0.0	0	0	0
09/25	San Francisco	4	12	3.0	4	0	2	19	9.5	10	0	31
10/02	at N.Y. Jets	1	1	1.0	1	0	0	0	0.0	0	0	1
10/16	Atlanta	1	2	2.0	2t	1	1	9	9.0	9	0	11
10/23	at Arizona	1	2	2.0	2	0	0	0	0.0	0	0	2
10/30	at New Orleans	D	id Not	Play								
11/7	Buffalo	D	id Not	Play								
TOTALS (5/0) 9 17 1.9				1.9	4	1	3	28	9.3	10	0	45



#### **COYLE'S NFL RECORD**

			Tackles			Sacks Interceptions										
	Club	G/S	Tkl	So	Ast	QB	Yds	No	Yds	Ávg	LG	TD	PD	FF	FR `	Yds
2	014 Seattle	15/2	6	4	2	0.0	0.0	0	0	0.0	0	0	0	0	0	0
2	015 Seattle	8/0	3	2	1	0.0	0.0	0	0	0.0	0	0	0	0	0	0
2	016 Seattle	8/2	10	6	4	1.0	1.0	0	0	0.0	0	0	0	0	0	0
N	IFL TOTALS	31/4	19	12	7	1.0	1.0	0	0	0.0	0	0	0	0	0	0
					- F	POS	TSEA	SO	N							
			Тас	kles	F		TSEA cks	SO		cepti	ons					
	Club	G/S		kles So /	-				Inter	ceptio Avg		TD	PD	FF	FR	Yds
2	<b>Club</b> 014 Seattle	<b>G/S</b> 3/0			-	Sa	cks		Inter				<b>PD</b> 0	<b>FF</b> 0	<b>FR</b>	Yds 0
_			Tkl	Sol	Ast	Sa QB	cks Yds	No	Inter Yds	Avg	LG					

#### **COYLE'S SINGLE-GAME HIGHS**

Tackles: 8 vs. Buffalo (11/7/16) Sacks: 1.0 vs. Buffalo (11/7/16) FR: None

FF: None Interceptions: None

#### **ADDITIONAL STATS**

Special Teams Tackles: 2014 (5), 2015 (3); Career: 8. Postseason Special Teams Tackles: 2014 (2), 2015 (1); Career: (3).

## **COYLE'S 2016 SEASON**

at Ariz (10/23): Saw first action at LB in goal line package and had one tackle. at NO (10/30): Started at OLB and had one solo stop. Buf (11/7): Recorded a career-best eight tackles (4 solo) in second-straight start at OLB and also notched first-career sack.

#### COYLE'S 2016 GAME-BY-GAME

Game	G/S	т	s	Α	QB	Yds.	QH	Int.	Yds.	PD	FF	FR	Yds.
Games 1-5	5/0	Spe	ecial	Tear	ns Or	nly							
at Ariz (10/23	) 1/0	1	1	0	0.0	0.0	0	0	0	0	0	0	0
at NO (10/30)	1/1	1	1	0	0.0	0.0	0	0	0	0	0	0	0
Buf (11/7)	1/1	8	4	4	1.0	1.0	1	0	0	0	0	0	0
Totals	8/2	10	6	4	1.0	1.0	1	0	0	0	0	0	0



# **DEANDRE ELLIOTT**

Colorado State Rookie November 21, 1992 Dallas, Texas

## **ELLIOTT'S 2016 SEASON**


Mia (9/11): Saw action in first-career game on special teams. at LA (9/18): Inactive. SF (9/25): Saw action on special teams. Atl (10/16): Had a special teams tackle. at Ariz (10/23): Tied for team lead with two special teams tackles. at NO (10/30): Inactive (hamstring). Buf (11/7): Inactive (hamstring).

#### ELLIOTT'S 2016 GAME-BY-GAME

Game	G/S	т	S	Α	QB	Yds.	QH	Int.	Yds.	PD	FF	FR	Yds.
Miami (9/11)	1/0		Spe	ecia	l Team	ns Only							
at L.A. (9/18)			Ina	ctiv	е								
Games 3-6	4/0		Spe	ecia	lTeam	ns Only							
at NO (10/30)			Ina	ctiv	e (har	nstring	)						
Buf (11/7)			Ina	ctiv	e (har	nstring	)						
Totals	5/0	0	0	0	0.0	0.0	0	0	0	0	0	0	0

#### ADDITIONAL STATS

Special Teams Tackles: 2016 (3); Career: 3.



FANT'S NFL RECORD

\_

\_

Year Team

2016 Seattle

NFL TOTALS

Height 6-5 Weight 296 College West Seasons Rook Born July Hometown Bowl

TACKLE

**GEORGE FANT** 

296 Western Kentucky Rookie July 19, 1992 Bowling Green, Ky.



# GARRY GILLIAM

Height 6-Weight 31 College Pe Seasons Ni Born No Hometown Ca

6-5 315 Penn State NFL 3rd, Seahawks 3rd November 26, 1990 Carlisle, Pa.

## **GILLIAM'S NFL RECORD**

Year Team	—	GP/GS	Postseason
2014 Seattle	_	14/1	2/0
2015 Seattle	_	16/16	2/2
2016 Seattle	_	8/8	
NFL TOTALS	-	38/25	4/2

# FANT'S 2016 SEASON

6/2

6/2

GP/GS Postseason

Mia (9/11): Saw action on special teams. at LA (9/18): Saw action on special teams. at NYJ (10/2): Inactive. Atl (10/16): Inactive. at Ariz (10/23): Saw first action on offense after replacing Brad Sowell (knee) at left tackle mid-fourth quarter. at NO (10/30): Made first-career start in place of Bradley Sowell at left tackle. Buf (11/7): Started second-straight game at LT.



#### FRESE'S NFL RECORD

Year Team	_	GP/GS	Postseason
2016 Seattle	_	8/0	
NFL TOTALS	-	8/0	

# FRESE'S 2016 SEASON

Mia (9/11): Handled snapping duties. at LA (9/18): Handled snapping duties. SF (9/25): Handled snapping duties. at NYJ (10/2): Handled snapping duties. Atl (10/16): Handled snapping duties. at Ariz (10/23): Handled snapping duties. at NO (10/30): Handled snapping duties. Buf (11/7): Handled snapping duties.

## **GILLIAMS' 2016 SEASON**

Mia (9/11): Started at RT. at LA (9/18): Started at RT. SF (9/25): Started at RT. at NYJ (10/2): Started at RT. Atl (10/16): Started at RT. at Ariz (10/23): Started at RT. at NO (10/30): Started at RT. Buf (11/7): Started at RT.



## 

6-4

310

West Virginia NFL 2nd, Seahawks 2nd May 3, 1992

Wilkes-Barre, Pa.

Height Weight College Seasons Born Hometown

# **GLOWINSKI'S RECORD**

Year Team	_	GP/GS	Postseason
2015 Seattle	_	9/1	0/0
2016 Seattle	_	8/8	
NFL TOTALS	-	17/9	0/0

# **GLOWINSKI'S 2016 SEASON**

Mia (9/11): Started at LG. at LA (9/18): Started at LG. SF (9/25): Started at LG. at NYJ (10/2): Started at LG. Atl (10/16): Started at LG. at Ariz (10/23): Started at LG. at NO (10/30): Started at LG. Buf (11/7): Started at LG.



# MALLICIAH GOODMAN

Height 6-4 Weight 276 College Clemson Seasons NFL 4th, Seahawks 1st Born January 4, 1990 Hometown Florence, S.C.

## **GOODMAN'S NFL RECORD**

		٦	Tackles		Sacks		Interceptions								
Club	G/S	Tkl	So	Ast	QB	Yds	No	Yds	Avg	LG	TD	PD	FF	FR	Yds
2013 Atlanta	14/1	12	10	2	0.0	0.0	0	0	0.0	0	0	0	0	2	13
2014 Atlanta	16/10	17	7	10	0.0	0.0	0	0	0.0	0	0	1	2	0	0
2015 Seattle	4/0	3	0	3	0.0	0.0	0	0	0.0	0	0	0	0	0	0
2016 Seattle	1/0	0	0	0	0.0	0.0	0	0	0.0	0	0	0	0	0	0
NFL TOTALS	35/11	32	17	15	0.0	0.0	0	0	0.0	0	0	1	2	2	13

#### **GOODMAN'S SINGLE-GAME HIGHS**


Tackles: 3, 2Times, Last vs. Carolina (12/28/14) Sacks: None INT: None **FF:** 1, 2 Times, Last at Tampa Bay (11/9/14) **FR:** 1, 2 Times, Last vs. Washington (12/15/13)

## **GOODMAN'S 2016 SEASON**

Signed with the Seahawks October 25. Released November 1. at NO (10/30): Saw action in first game for the Seahawks.

#### GOODMAN'S 2016 GAME-BY-GAME

Game	G/S	Т	S	Α	QB	Yds.	QH	Int.	Yds.	PD	FF	FR	Yds.
at NO (10/30)	1/0	0	0	0	0.0	0.0	0	0	0	0	0	0	0
Totals	1/0	0	0	0	0.0	0.0	0	0	0	0	0	0	0



# JIMMY GRAHAM

Height 6-7 Weight 265 College Miami (Fla.) Seasons NFL 7th, Seahawks 2nd Born November 24, 1986 Hometown Goldsboro, N.C.

# **GRAHAM'S NFL RECORD**

			Re		Rushing							
	Club	G/S	No	Yds	Avg	LG	TD	Att	Yds	Avg	LG	TD
2010	New Orleans	15/5	31	356	11.5	52	5	1	3	3.0	3	0
2011	New Orleans	16/11	99	1,310	13.2	59	11	0	0	0.0	0	0
2012	New Orleans	15/9	85	982	11.6	46	9	0	0	0.0	0	0
2013	New Orleans	16/12	86	1,215	14.1	56t	16	0	0	0.0	0	0
2014	New Orleans	16/13	85	889	10.5	29	10	0	0	0.0	0	0
2015	Seattle	11/11	48	605	12.6	45	2	0	0	0.0	0	0
2016	Seattle	8/7	38	545	14.3	40	3	0	0	0.0	0	0
NFLT	OTALS	97/68	472	5,902	12.5	59	56	1	3	3.0	0	0

#### POSTSEASON

			Re	eceiving	1				R	ushing		
	Club G/S No Yds Avg LG TD									Avg	LG	TD
2011	New Orleans	2/2	12	158	13.2	66t	3	0	0	0.0	0	0
2013	New Orleans	2/1	4	52	13.0	21	0	0	0	0.0	0	0
NFLT	OTALS	4/3	16	210	13.1	66t	3	0	0	0.0	0	0

#### **GRAHAM'S SINGLE-GAME HIGHS**

Most Receptions: 10, 5 Times, Last vs. SF (11/9/14) Longest Reception: 59, at Jacksonville (10/2/11)

#### ADDITIONAL STATS

Special Teams: 2010: Tackles (1). Career: Tackles 1.

### **GRAHAM'S 2016 SEASON**

Mia (9/11): Saw action in first game since a knee injury ended his 2015 season and had an 11-yard reception. at LA (9/18): Started in 3-TE set. SF (9/25): Had six catches for 100 yards and TD. at NYJ (10/2): Led team with six receptions and 113 yards. First time since 2013 with consecutive 100-yard games. at Ariz (10/23): Had five receptions for 53 yards, including three for 35 yards in overtime. Buf (11/7): Led team with eight receptions and 103 yards and a pair of one-handed TD grabs from 17 and 18 yards.

2016	Opponent	No	Yds	Avg	LG	TD
09/11	Miami	1	11	11.0	11	0
09/18	at L.A.	3	42	14.0	17	0
09/25	San Francisco	6	100	16.7	40	1
10/02	at N.Y. Jets	6	113	18.8	27	0
10/16	Atlanta	6	89	14.8	25	0
10/23	at Arizona	5	53	10.6	14	0
10/30	at New Orleans	3	34	11.3	15	0
11/7	Buffalo	8	103	12.9	18t	2
TOTAL	.S (8/7)	38	545	14.3	40	3

Most Receiving Yards: 179, at Tampa Bay (9/15/13)

Most TDs: 2, 13 Times, Last vs. Buffalo (11/7/16)

# **100-YARD RECEIVING GAMES (16)**

Yards	Opponent	Date	Rec.	Avg.	LG	TD
179	Tampa Bay	9/15/13	10	17.9	56t	1
146	Atlanta	11/11/12	7	20.9	46	2
140	Carolina	10/18/15	8	17.5	45	0
135	at Chicago	10/6/13	10	13.5	38	0
134	Arizona	9/22/13	9	14.9	29	2
132	at Jacksonville	10/2/11	10	13.2	59	1
129	at Carolina	10/9/11	8	16.1	30	0
124	at Tampa Bay	10/16/11	7	17.7	43	0
118	at Cleveland	9/16/14	10	11.8	23	2
115	Carolina	12/30/12	9	12.8	27	1
115	at N.Y. Jets	11/3/13	9	12.9	51t	2
113	at N.Y. Jets	10/2/16	6	18.8	27	0
103	Buffalo	11/7/16	8	12.9	18t	2
100	Houston	9/25/11	4	25.0	32	1
100	Miami	9/30/13	4	25.0	43t	2
100	at Atlanta	11/21/13	5	20.0	44t	1
100	San Francisco	9/25/16	6	16.7	40	1

## **TOP RECEIVING TOTALS BY TE SINCE 2011**

	Player	Team	Rec.	Yds.	Avg.	TD
1.	Jimmy Graham	Seattle	441	5,546	12.6	51
	Jason Witten	Dallas	441	4,672	10.6	26
3.	Greg Olsen	Carolina	393	4,984	12.7	32
4.	Rob Gronkowski	New England	360	5,493	15.3	58
5.	Antonio Gates	San Diego	341	3,866	11.3	39

#### **GRAHAM'S GAME-BY-GAME RECEIVING**

<b>2010</b> 9/9	<b>Opponent</b> Minnesota		Yds Did Not	Avg	LG	TD	<b>2011</b> 9/8	<b>Opponent</b> at Green Bay	<b>No</b> 4	Yds 56	<b>Avg</b> 14.0	<b>LG</b> 21	<b>TD</b>
9/20	at San Francisco	0	0	0.0	0	0	9/18	Chicago	6	79	13.2	31	Ó
9/26	Atlanta	0	0	0.0	Ő	0	9/25	Houston	4	100	25.0	32	1
10/3	Carolina	0	0	0.0	Ő	0	10/2	at Jacksonville	10	132	13.2	52	1
	at Arizona	-	-		0	-							0
10/10		0	0	0.0	-	0	10/9	at Carolina	8	129	16.1	30	0
10/17	at Tampa Bay	1	11	11.0	11	0	10/16	at Tampa Bay	7	124	17.7	43	0
10/24	Cleveland	4	38	9.5	14	0	10/23	Indianapolis	6	54	9.0	16	2
10/31	Pittsburgh	0	0	0.0	0	0	10/30	at St. Louis	4	39	9.8	13	0
11/7	at Carolina	3	49	16.3	19t	1	11/6	Tampa Bay	6	78	13.0	23	0
11/21	Seattle	5	72	14.4	27	0	11/13	at Atlanta	7	82	11.7	29	1
11/25	at Dallas	3	23	7.7	14	0	11/28	N.Y. Giants	5	84	16.8	29t	2
12/5	at Cincinnati	3	72	24.0	52	0	12/4	Detroit	8	89	11.1	16	0
12/12	St. Louis	1	21	21.0	21	0	12/11	at Tennessee	5	55	11.0	33	0
12/19	at Baltimore	5	29	5.8	18t	2	12/18	at Minnesota	7	70	10.0	18	1
12/27	at Atlanta	4	26	6.5	10	1	12/26	Atlanta	4	42	10.5	17	1
1/2/11	Tampa Bay	2	15	7.5	11	1	1/1/12	Carolina	8	97	12.1	29	1
TOTAL	_S (15/5)	31	356	11.5	52	5	TOTAL	.S (16/11)	99	1310	13.2	59	11
							1/7	Detroit	7	55	7.9	14	1
							1/14	at San Francisco	5	103	20.6	66t	2
							PLAYO	FF TOTALS (2/2)	12	158	13.2	66t	3

# GRAHAM'S GAME-BY-GAME RECEIVING CONT.

2012	Opponent	No	Yds	Avg	LG	TD	2013	Opponent	No	Yds	Avg		TD
9/9 9/16	Washington at Carolina	6 7	85 71	14.2 10.1	23 17	1 1	9/8 9/15	Atlanta at Tampa Bay	4 10	45 179	11.3 17.9	21 56t	1 1
9/23	Kansas City	4	16	4.0	7	1	9/22	Arizona	9	134	14.9	29	2
9/30	at Green Bay	7	76	10.9	24	0	9/30	Miami	4	100	25.0	23 43t	2
10/7	San Diego	1	4	4.0	4	Ő	10/6	at Chicago	10	135	13.5	38	Õ
10/21	at Tampa Bay			e (ankle		Ŭ	10/13	at New England	0	0	0.0	0	õ
10/28	at Denver	5	63	12.6	20	1	10/27	Buffalo	3	37	12.3	15t	2
11/5	Philadelphia	8	72	9.0	17	1	11/3	at N.Y. Jets	9	116	12.9	51t	2
11/11	Atlanta	7	146	20.9	46	2	11/10	Dallas	5	59	11.8	26	0
11/18	at Oakland	6	29	4.8	10	1	11/17	San Francisco	6	41	6.8	13	0
11/25	San Francisco	4	33	8.3	12	0	11/21	at Atlanta	5	100	20.0	44t	1
11/29	at Atlanta	4	59	14.8	25	0	12/2	at Seattle	3	42	14.0	20	1
12/9	at N.Y. Giants	5	56	11.2	27	0	12/8	Carolina	6	58	9.7	22	2
12/16	Tampa Bay	5	69	13.8	24	0	12/15	at St. Louis	2	25	12.5	13	0
12/23	at Dallas	7	88	12.6	26	0	12/22	at Carolina	5	73	14.6	46	1
12/30	Carolina	9	115	12.8	27	1	12/29	Tampa Bay	5	71	14.2	33	1
TOTAL	_S (15/9)	85	982	11.6	46	9	TOTAL	.S (16/12)	86	1215	14.1	56t	16
							1/4	at Philadelphia	3	44	14.7	21	0
							1/8	at Seattle	1	8	8.0	8	0
							PLAYC	OFF TOTALS (2/1)	4	52	13.0	21	0
2014	Opponent	No	Yds	Avg	LG	TD	2015	Opponent	No	Yds	Avg		TD
9/7	at Atlanta	8	82	10.3	17	0	9/13	at St. Louis	<b>No</b> 6	51	8.5	19	<b>TD</b> 1
9/7 9/14		8 10	82 118	10.3 11.8	17 23	0 2	9/13 9/20	at St. Louis at Green Bay	6 1	51 11	8.5 11.0	19 11	1 0
9/7 9/14 9/21	at Atlanta at Cleveland Minnesota	8 10 6	82 118 54	10.3 11.8 9.0	17 23 15	0 2 0	9/13 9/20 9/27	at St. Louis at Green Bay Chicago	6 1 7	51 11 83	8.5 11.0 11.9	19 11 30t	1 0 1
9/7 9/14 9/21 9/28	at Atlanta at Cleveland Minnesota at Dallas	8 10 6 8	82 118 54 86	10.3 11.8 9.0 10.8	17 23 15 17	0 2 0 1	9/13 9/20 9/27 10/5	at St. Louis at Green Bay Chicago Detroit	6 1 7 4	51 11 83 29	8.5 11.0 11.9 7.3	19 11 30t 13	1 0 1 0
9/7 9/14 9/21 9/28 10/5	at Atlanta at Cleveland Minnesota at Dallas Tampa Bay	8 10 6 8 2	82 118 54 86 36	10.3 11.8 9.0 10.8 18.0	17 23 15 17 23	0 2 0 1 0	9/13 9/20 9/27 10/5 10/11	at St. Louis at Green Bay Chicago Detroit at Cincinnati	6 1 7 4 3	51 11 83 29 30	8.5 11.0 11.9 7.3 10.0	19 11 30t 13 22	1 0 1 0 0
9/7 9/14 9/21 9/28 10/5 10/19	at Atlanta at Cleveland Minnesota at Dallas Tampa Bay at Detroit	8 10 6 8 2 0	82 118 54 86 36 0	10.3 11.8 9.0 10.8 18.0 0.0	17 23 15 17 23 0	0 2 0 1 0 0	9/13 9/20 9/27 10/5 10/11 10/18	at St. Louis at Green Bay Chicago Detroit at Cincinnati Carolina	6 1 7 4 3 8	51 11 83 29 30 140	8.5 11.0 11.9 7.3 10.0 17.5	19 11 30t 13 22 45	1 0 1 0 0
9/7 9/14 9/21 9/28 10/5 10/19 10/26	at Atlanta at Cleveland Minnesota at Dallas Tampa Bay at Detroit Green Bay	8 10 6 8 2 0 5	82 118 54 86 36 0 59	10.3 11.8 9.0 10.8 18.0 0.0 11.8	17 23 15 17 23 0 22t	0 2 0 1 0 0	9/13 9/20 9/27 10/5 10/11 10/18 10/22	at St. Louis at Green Bay Chicago Detroit at Cincinnati Carolina at San Francisco	6 1 7 4 3 8 2	51 11 83 29 30 140 31	8.5 11.0 11.9 7.3 10.0 17.5 15.5	19 11 30t 13 22 45 23	1 0 1 0 0 0
9/7 9/14 9/21 9/28 10/5 10/19 10/26 10/30	at Atlanta at Cleveland Minnesota at Dallas Tampa Bay at Detroit Green Bay at Carolina	8 10 6 8 2 0 5 7	82 118 54 86 36 0 59 83	10.3 11.8 9.0 10.8 18.0 0.0 11.8 11.9	17 23 15 17 23 0 22t 27	0 2 0 1 0 1 1	9/13 9/20 9/27 10/5 10/11 10/18 10/22 11/1	at St. Louis at Green Bay Chicago Detroit at Cincinnati Carolina at San Francisco at Dallas	6 1 7 4 3 8 2 7	51 11 83 29 30 140 31 75	8.5 11.0 11.9 7.3 10.0 17.5 15.5 10.7	19 11 30t 13 22 45 23 19	1 0 0 0 0 0
9/7 9/14 9/21 9/28 10/5 10/19 10/26 10/30 11/9	at Atlanta at Cleveland Minnesota at Dallas Tampa Bay at Detroit Green Bay at Carolina San Francisco	8 10 6 8 2 0 5 7 10	82 118 54 86 36 0 59 83 76	10.3 11.8 9.0 10.8 18.0 0.0 11.8 11.9 7.6	17 23 15 17 23 0 22t 27 15	0 2 0 1 0 1 1 2	9/13 9/20 9/27 10/5 10/11 10/18 10/22 11/1 11/15	at Št. Louis at Green Bay Chicago Detroit at Cincinnati Carolina at San Francisco at Dallas Arizona	6 1 7 4 3 8 2 7 3	51 11 83 29 30 140 31 75 41	8.5 11.0 11.9 7.3 10.0 17.5 15.5 10.7 13.7	19 11 30t 13 22 45 23 19 30	1 0 0 0 0 0 0
9/7 9/14 9/21 9/28 10/5 10/19 10/26 10/30 11/9 11/16	at Atlanta at Cleveland Minnesota at Dallas Tampa Bay at Detroit Green Bay at Carolina San Francisco Cincinnati	8 10 6 8 2 0 5 7 10 3	82 118 54 86 36 0 59 83 76 29	10.3 11.8 9.0 10.8 18.0 0.0 11.8 11.9 7.6 9.7	17 23 15 17 23 0 22t 27 15 13	0 2 0 1 0 1 1 2 0	9/13 9/20 9/27 10/5 10/11 10/18 10/22 11/1 11/15 11/22	at Št. Louis at Green Bay Chicago Detroit at Cincinnati Carolina at San Francisco at Dallas Arizona San Francisco	6 1 7 4 3 8 2 7 3 3	51 11 83 29 30 140 31 75 41 39	8.5 11.0 11.9 7.3 10.0 17.5 15.5 10.7 13.7 13.0	19 11 30t 13 22 45 23 19 30 20	1 0 0 0 0 0 0 0 0
9/7 9/14 9/21 9/28 10/5 10/19 10/26 10/30 11/9 11/16 11/24	at Atlanta at Cleveland Minnesota at Dallas Tampa Bay at Detroit Green Bay at Carolina San Francisco Cincinnati Baltimore	8 10 6 8 2 0 5 7 10 3 6	82 118 54 86 36 0 59 83 76 29 47	10.3 11.8 9.0 10.8 18.0 0.0 11.8 11.9 7.6 9.7 7.8	17 23 15 17 23 0 22t 27 15 13 11	0 2 0 1 0 1 1 2 0 2	9/13 9/20 9/27 10/5 10/11 10/18 10/22 11/1 11/15 11/22 11/29	at Št. Louis at Green Bay Chicago Detroit at Cincinnati Carolina at San Francisco at Dallas Arizona San Francisco Pittsburgh	6 1 7 4 3 8 2 7 3 3 4	51 11 83 29 30 140 31 75 41 39 75	8.5 11.0 11.9 7.3 10.0 17.5 15.5 10.7 13.7 13.0 18.8	19 11 30t 13 22 45 23 19 30 20 36	1 0 0 0 0 0 0 0 0 0 0
9/7 9/14 9/21 9/28 10/5 10/19 10/26 10/30 11/9 11/16 11/24 11/30	at Atlanta at Cleveland Minnesota at Dallas Tampa Bay at Detroit Green Bay at Carolina San Francisco Cincinnati Baltimore at Pittsburgh	8 10 6 8 2 0 5 7 10 3 6 0	82 118 54 86 36 0 59 83 76 29 47 0	10.3 11.8 9.0 10.8 18.0 0.0 11.8 11.9 7.6 9.7 7.8 0.0	17 23 15 17 23 0 22t 27 15 13 11 0	0 2 0 1 0 1 1 2 0 2 0	9/13 9/20 9/27 10/5 10/11 10/18 10/22 11/1 11/15 11/22 11/29	at Št. Louis at Green Bay Chicago Detroit at Cincinnati Carolina at San Francisco at Dallas Arizona San Francisco	6 1 7 4 3 8 2 7 3 3	51 11 83 29 30 140 31 75 41 39	8.5 11.0 11.9 7.3 10.0 17.5 15.5 10.7 13.7 13.0	19 11 30t 13 22 45 23 19 30 20	1 0 0 0 0 0 0 0 0
9/7 9/14 9/21 9/28 10/5 10/19 10/26 10/30 11/9 11/16 11/24 11/30 12/7	at Atlanta at Cleveland Minnesota at Dallas Tampa Bay at Detroit Green Bay at Carolina San Francisco Cincinnati Baltimore at Pittsburgh Carolina	8 10 6 8 2 0 5 7 10 3 6 0 3	82 118 54 86 36 0 59 83 76 29 47 0 25	10.3 11.8 9.0 10.8 18.0 0.0 11.8 11.9 7.6 9.7 7.8 0.0 8.3	17 23 15 17 23 0 22t 27 15 13 11 0 10	0 2 0 1 0 1 1 2 0 2 0 0	9/13 9/20 9/27 10/5 10/11 10/18 10/22 11/1 11/15 11/22 11/29	at Št. Louis at Green Bay Chicago Detroit at Cincinnati Carolina at San Francisco at Dallas Arizona San Francisco Pittsburgh	6 1 7 4 3 8 2 7 3 3 4	51 11 83 29 30 140 31 75 41 39 75	8.5 11.0 11.9 7.3 10.0 17.5 15.5 10.7 13.7 13.0 18.8	19 11 30t 13 22 45 23 19 30 20 36	1 0 0 0 0 0 0 0 0 0 0
9/7 9/14 9/21 9/28 10/5 10/19 10/26 10/30 11/9 11/16 11/24 11/30 12/7 12/15	at Atlanta at Cleveland Minnesota at Dallas Tampa Bay at Detroit Green Bay at Carolina San Francisco Cincinnati Baltimore at Pittsburgh Carolina at Chicago	8 10 6 8 2 0 5 7 10 3 6 0 3 5	82 118 54 86 36 0 59 83 76 29 47 0 25 87	10.3 11.8 9.0 10.8 18.0 0.0 11.8 11.9 7.6 9.7 7.8 0.0 8.3 17.4	17 23 15 17 23 0 22t 27 15 13 11 0 10 29	0 2 0 1 0 0 1 1 2 0 2 0 0 0	9/13 9/20 9/27 10/5 10/11 10/18 10/22 11/1 11/15 11/22 11/29	at Št. Louis at Green Bay Chicago Detroit at Cincinnati Carolina at San Francisco at Dallas Arizona San Francisco Pittsburgh	6 1 7 4 3 8 2 7 3 3 4	51 11 83 29 30 140 31 75 41 39 75	8.5 11.0 11.9 7.3 10.0 17.5 15.5 10.7 13.7 13.0 18.8	19 11 30t 13 22 45 23 19 30 20 36	1 0 0 0 0 0 0 0 0 0 0
9/7 9/14 9/21 9/28 10/5 10/19 10/26 10/30 11/9 11/16 11/24 11/30 12/7 12/15 12/21	at Atlanta at Cleveland Minnesota at Dallas Tampa Bay at Detroit Green Bay at Carolina San Francisco Cincinnati Baltimore at Pittsburgh Carolina at Chicago Atlanta	8 10 6 8 2 0 5 7 0 3 6 0 3 5 6	82 118 54 86 36 0 59 83 76 29 47 0 25 87 53	10.3 11.8 9.0 10.8 18.0 0.0 11.8 11.9 7.6 9.7 7.8 0.0 8.3 17.4 8.8	17 23 15 17 23 0 22t 27 15 13 11 0 10 29 15	0 2 0 1 0 0 1 2 0 2 0 0 1	9/13 9/20 9/27 10/5 10/11 10/18 10/22 11/1 11/15 11/22 11/29	at Št. Louis at Green Bay Chicago Detroit at Cincinnati Carolina at San Francisco at Dallas Arizona San Francisco Pittsburgh	6 1 7 4 3 8 2 7 3 3 4	51 11 83 29 30 140 31 75 41 39 75	8.5 11.0 11.9 7.3 10.0 17.5 15.5 10.7 13.7 13.0 18.8	19 11 30t 13 22 45 23 19 30 20 36	1 0 0 0 0 0 0 0 0 0 0
9/7 9/14 9/21 9/28 10/5 10/19 10/26 10/30 11/9 11/16 11/24 11/30 12/7 12/15 12/21 12/28	at Atlanta at Cleveland Minnesota at Dallas Tampa Bay at Detroit Green Bay at Carolina San Francisco Cincinnati Baltimore at Pittsburgh Carolina at Chicago	8 10 6 8 2 0 5 7 10 3 6 0 3 5	82 118 54 86 36 0 59 83 76 29 47 0 25 87	10.3 11.8 9.0 10.8 18.0 0.0 11.8 11.9 7.6 9.7 7.8 0.0 8.3 17.4	17 23 15 17 23 0 22t 27 15 13 11 0 10 29	0 2 0 1 0 0 1 1 2 0 2 0 0 0	9/13 9/20 9/27 10/5 10/11 10/18 10/22 11/1 11/15 11/22 11/29	at Št. Louis at Green Bay Chicago Detroit at Cincinnati Carolina at San Francisco at Dallas Arizona San Francisco Pittsburgh	6 1 7 4 3 8 2 7 3 3 4	51 11 83 29 30 140 31 75 41 39 75	8.5 11.0 11.9 7.3 10.0 17.5 15.5 10.7 13.7 13.0 18.8	19 11 30t 13 22 45 23 19 30 20 36	1 0 0 0 0 0 0 0 0 0 0



# **STEVEN HAUSCHKA** KICKER

Height Weight 6-4 210 North Carolina St. NFL 9th, Seahawks 6th June 29, 1985 College Seasons Born Needham, Mass. Hometown Pronunciation howsh-kuh

## HAUSCHKA'S NFL RECORD

					KICK	(ING						
	Club	G	PAT-Att	FG-Att	1-19	20-29	30-39	40-49	50+	FG%	LG	Pts
2008	Baltimore	8/0	0-0	1-2	0-0	0-0	0-0	0-0	1-2	50.0	54	3
2009	Baltimore	9/0	27-28	9-13	0-0	1-1	5-7	3-5	0-0	69.2	44	54
2010	Denver	4/0	10-10	6-7	0-0	1-1	3-3	2-3	0-0	85.7	49	28
2011	Seattle	16/0	34-34	25-30	2-2	5-6	9-10	7-8	2-4	83.3	52	109
2012	Seattle	16/0	46-48	24-27	1-1	7-7	10-10	5-5	1-4	88.9	52	118
2013	Seattle	16/0	44-44	33-35	0-0	10-11	9-9	11-12	3-3	94.3	53	143
2014	Seattle	16/0	41-41	31-37	0-0	10-10	10-10	9-13	2-4	83.8	58	134
2015	Seattle	16/0	40-44	29-31	0-0	9-9	7-7	7-9	6-6	93.5	54	127
2016	Seattle	8/0	15-17	15-17	0-0	3-5	6-6	5-5	1-1	88.2	53	60
NFLT	OTALS	109/0	257-266	173-199	3-3	46-50	59-62	49-60	16-24	86.9	58	776
				PO	STS	EASO	N					
	Club	G	PAT-Att	FG-Att	1-19	20-29	30-39	40-49	50+	FG%	LG	Pts
2008	Baltimore	3/0		k	Kickoff	s Only						
2012	Seattle	1/0	1-1	3-3	0-0	2-2	1-1	0-0	0-0	100.0	32	10
2013	Seattle	3/0	9-9	8-8	0-0	1-1	4-4	3-3	0-0	100.0	49	33
2014	Seattle	3/0	9-9	2-2	0-0	1-1	1-1	0-0	0-0	100.0	37	15
2015	Seattle	2/0	4-4	2-3	0-0	0-0	1-1	1-1	0-1	66.7	46	10
PLAY	OFFS	12/0	23-23	15-16	0-0	4-4	7-7	4-4	0-1	93.8	49	68

#### HAUSCHKA'S SINGLE-GAME HIGHS

Most FGs Att.: 5 vs. Baltimore (11/13/11) Most FGs Made: 5 vs. Baltimore (11/13/11) Longest FG Made: 58 at Carolina (10/26/14) \*Franchise record

Most PATs Att.: 7 vs. Arizona (12/9/12) Most PATs Made: 7 vs. Arizona (12/9/12) Longest FG Att.: 61 vs. Atl (10/2/11) and at Det (10/28/12) Points Scored: 16, 2 Times, Last vs. Ariz (12/9/12) Consecutive Games with FG: 14\* (10/9/11 - 9/16/12)

#### **ADDITIONAL STATS**

Special Team Tackles: 2009 (1), 2011 (1), 2012 (3), 2014 (1), 2015 (1), 2016 (1); Career: (8).

# **HAUSCHKA'S 2016 SEASON**

at NYJ (10/2): Connected on both field goals including a season long 53-yarder. Atl (10/16 Connected on two-of-three FGs including the eventual game-winner from 44 yards with 1: remaining in the game.

ls,	2016	Орр	Pts	PAT-Att	FG-FGA	Made
6):	09/11	Miami	6	0-1	2-2	38,39
ie.	09/18	at L.A.	3	0-0	1-1	23
:57	09/25	SF	13	4-4	3-3	22,33,33
	10/02	at NYJ	9	3-3	2-2	33, 53
	10/16	Atl	8	2-3	2-3	42, 44
	10/23	at Ariz	6	0-0	2-3	40, 36
	10/30	at NO	8	2-2	2-2	44, 21
	11/07	Buf	7	4-4	1-1	49
	TOTAL	.S (8/0)	60	15-17	15-17	Long: 53

## HAUSCHKA'S GAME-BY-GAME KICKING

2008	Орр	Pts	PAT-Att	FG-FGA	Made	2009	Орр	Pts	PAT-Att	FG-FGA	Made
9/7	Cin	0	0-0	0-0		9/13	KC	8	5-5	1-2	44
Game	s 2-7	Pi	ractice Sq	uad		9/20	at SD	7	4-4	1-1	33
11/2	at Clev		Inactive			9/27	Cle	10	4-4	2-2	36,33
11/9	at Hou	3	0-0	1-1	54	10/4	at NE	3	3-3	0-0	
11/16	at NYG	K	ickoffs Or	ly		10/11	Cin	2	2-2	0-0	
11/23	Phil	0	0-0	0-1		10/19	at Min	7	4-4	1-2	29
Game	s 12-14	K	ickoffs Or	ly		11/1	Den	12	3-3	3-3	43, 35, 31
12/20	at Dal		Inactive			11/9	at Cin	1	1-1	0-1	
12/28	Jac	K	ickoffs Or	ly		11/16	at Cle	4	1-2	1-2	44
TOTAL	S (8/0)	3	0-0	1-2	Long: 54	1/3/10	at TB		Inactive		
1/4	at Mia	К	ickoffs On	ly	•	TOTAL	.S (9/0)	54	27-28	9-13	Long: 44
1/10	at Ten	К	ickoffs On	ly							-
1/18	at Pit	К	ickoffs On	ly							
DI 41/0											

PLAYOFFS (3/0) Kickoffs Only

2010	Орр	Pts	PAT-Att	FG-FGA	Made	2011	Орр	Ρ
Game	s 1-12	Ν	lot With a	Team		9/11	at SF	
12/12	at Ari	7	1-1	2-3	32, 30	9/18	at Pit	
12/19	at Oak	11	2-2	3-3	46, 49, 35	9/25	Ari	
12/26	Hou	6	3-3	1-1	27	10/2	Atl	
1/2/11	SD	4	4-4	0-0		10/9	at NYG	
TOTAL	S (4/0)	28	10-10	6-7	Long: 49	10/23	at Cle	
	,					10/30	Cin	
						11/6	at Dal	
						11/13	Bal	
						11/20	at StL	
						11/27	Was	
						12/1	Phi	
						12/12	StL	
						12/18	at Chi	

le	2011	Орр	Pts	PAT-Att		
	9/11	at SF	5	2-2	1-1	39
30	9/18	at Pit	0	0-0	0-0	
35	9/25	Ari	7	1-1	2-2	30,52
27	10/2	Atl	4	4-4	0-1	
	10/9	at NYG	10	4-4	2-2	51,43
19	10/23	at Cle	3	0-0	1-1	20
ŧJ	10/30	Cin	6	0-0	2-2	47,25
	11/6	at Dal	7	1-1	2-3	45,32
	11/13	Bal	16	1-1	5-5	22,38,39,35,30
	11/20	at StL	6	3-3	1-1	19
	11/27	Was	5	2-2	1-2	36
	12/1	Phi	7	4-4	1-1	49
	12/12	StL	12	3-3	3-4	42,23,48
	12/18	at Chi	8	5-5	1-1	33
	12/24	SF	5	2-2	1-1	19
	1/1/12	at Ari	8	2-2	2-3	43, 26
	TOTAL	S (16/0)	109	34-34	25-30	Long: 52

## HAUSCHKA'S GAME-BY-GAME KICKING CONT.

2012	Орр	Pts	PAT-At	t FG-FGA	Made	2013	Орр	Pts	PAT-Att	FG-FGA	Made
9/9	at Ari	10	1-1	3-4	27, 47, 39	9/8	at Car	6	0-0	2-2	27, 40
9/16	Dal	9	3-3	2-2	21,25	9/15	SF	9	3-3	2-2	30, 37
9/24	GB	2	2-2	0-0		9/22	Jax	9	6-6	1-1	21
9/30	at StL	7	1-1	2-2	31, 30	9/29	at Hou	11	2-2	3-3	48, 39, 45
10/7	at Car	10	1-1	3-3	22, 36, 46	10/6	at Ind	14	2-2	4-5	42,36,41,46
10/14	NE	6	3-3	1-1	34	10/13	Tenn	8	2-2	2-2	31, 29
10/18	at SF	6	0-0	2-3	52, 35	10/17	at Ariz	10	4-4	2-2	51, 42
10/28	at Det	6	3-3	1-2	23	10/28	at StL	2	2-2	0-0	
11/4	Min	6	3-4	1-1	40	11/3	ТВ	9	3-3	2-2	36, 27
11/11	NYJ	4	4-4	0-0		11/10	at Atl	15	3-3	4-4	39,43,44,53
11/25	at Mia	3	3-3	0-0		11/17	Min	11	5-5	2-2	50, 26
12/2	at Chi	5	2-2	1-1	31	12/2	NO	10	4-4	2-2	26, 20
12/9	Ari	16	7-7	3-3	31, 28, 32	12/8	at SF	5	2-2	1-1	31
12/16	at Buf	14	5-6	3-3	19, 33, 23	12/15	at NYO	i 11	2-2	3-3	49, 44, 24
12/23	SF	6	6-6	0-0		12/22	Ariz	4	1-1	1-2	27
12/30	StL	8	2-2	2-2	43, 49	12/29	StL	9	3-3	2-2	28, 35
TOTAL	LS (16/0)	118	46-48	24-27	Long: 52	TOTAL	.S (16/0)	143	44-44	33-35	Long: 53
1/6	at Was	10	1-1	3-3	32, 29, 22	1/11	NO	11	2-2	3-3	38, 49, 26
	OFFS (1/	0) 10	1-1	3-3	Long: 32	1/19	SF	11	2-2	3-3	32, 40, 47
FLAIC	JEE2 (1/)	0) 10	1-1	3-3	Long. 32	2/2	Den	11	5-5	2-2	31, 33
						PLAYC	)FFS (3/	0) 33	9-9	8-8	Long: 49
2014				FG-FGA	Made	2015	Орр	Pts		FG-FGA	Made
09/04	GB	10	4-4	2-2	<b>Made</b> 20, 35	9/13	at StL	11	2-2	3-3	25, 27, 35
09/04 09/14		10 3	4-4 3-3	2-2 0-0	20, 35	9/13 9/20	at StL at GB	11 5	2-2 2-2	3-3 1-1	25, 27, 35 54
09/04	GB	10	4-4 3-3 2-2	2-2 0-0 2-3		9/13 9/20 9/27	at StL	11 5 14	2-2 2-2 2-2	3-3 1-1 4-4	25, 27, 35 54 31,21,45,48
09/04 09/14 09/21 10/06	GB at SD Den at Was	10 3 8 h 9	4-4 3-3 2-2 3-3	2-2 0-0 2-3 2-2	20, 35 20, 28 40, 43	9/13 9/20 9/27 10/5	at StL at GB Chi Det	11 5 14 7	2-2 2-2 2-2 1-1	3-3 1-1 4-4 2-2	25, 27, 35 54 31,21,45,48 51,52
09/04 09/14 09/21 10/06 10/12	GB at SD Den at Was Dal	10 3 8 h 9 11	4-4 3-3 2-2 3-3 2-2	2-2 0-0 2-3 2-2 3-3	20, 35 20, 28 40, 43 33,33,48	9/13 9/20 9/27 10/5 10/11	at StL at GB Chi Det at Cin	11 5 14 7 6	2-2 2-2 2-2 1-1 3-3	3-3 1-1 4-4 2-2 1-1	25, 27, 35 54 31,21,45,48 51,52 24
09/04 09/14 09/21 10/06 10/12 10/19	GB at SD Den at Was Dal at StL	10 3 8 h 9 11 8	4-4 3-3 2-2 3-3 2-2 2-2	2-2 0-0 2-3 2-2 3-3 2-2	20, 35 20, 28 40, 43 33,33,48 24, 35	9/13 9/20 9/27 10/5 10/11 10/18	at StL at GB Chi Det at Cin Car	11 5 14 7 6 11	2-2 2-2 1-1 3-3 2-2	3-3 1-1 4-4 2-2 1-1 3-3	25, 27, 35 54 31,21,45,48 51,52 24 30, 50, 43
09/04 09/14 09/21 10/06 10/12 10/19 10/26	GB at SD Den at Was Dal at StL at Car	10 3 8 9 11 8 7	4-4 3-3 2-2 3-3 2-2 2-2 2-2 1-1	2-2 0-0 2-3 2-2 3-3 2-2 2-2	20, 35 20, 28 40, 43 33,33,48 24, 35 58, 29	9/13 9/20 9/27 10/5 10/11 10/18 10/22	at StL at GB Chi Det at Cin Car at SF	11 5 14 7 6 11 8	2-2 2-2 1-1 3-3 2-2 2-2	3-3 1-1 4-4 2-2 1-1 3-3 2-2	25, 27, 35 54 31,21,45,48 51,52 24 30, 50, 43 49, 46
09/04 09/14 09/21 10/06 10/12 10/19 10/26 11/02	GB at SD Den at Was Dal at StL at Car Oak	10 3 8 11 8 7 12	4-4 3-3 2-2 3-3 2-2 2-2 1-1 3-3	2-2 0-0 2-3 2-2 3-3 2-2 2-2 2-2 2-2 3-4	20, 35 20, 28 40, 43 33,33,48 24, 35 58, 29 34, 30,40	9/13 9/20 9/27 10/5 10/11 10/18 10/22 11/1	at StL at GB Chi Det at Cin Car at SF at Dal	11 5 14 7 6 11 8 7	2-2 2-2 1-1 3-3 2-2 2-2 1-1	3-3 1-1 4-4 2-2 1-1 3-3 2-2 2-3	25, 27, 35 54 31,21,45,48 51,52 24 30, 50, 43 49, 46 24,26
09/04 09/14 09/21 10/06 10/12 10/19 10/26 11/02 11/09	GB at SD Den at Was Dal at StL at Car Oak NYG	10 3 8 11 8 7 12 8	4-4 3-3 2-2 3-3 2-2 2-2 1-1 3-3 5-5	2-2 0-0 2-3 2-2 3-3 2-2 2-2 2-2 3-4 1-1	20, 35 20, 28 40, 43 33,33,48 24, 35 58, 29 34, 30,40 28	9/13 9/20 9/27 10/5 10/11 10/18 10/22 11/1 11/15	at StL at GB Chi Det at Cin Car at SF at Dal Ariz	11 5 14 7 6 11 8 7 8	2-2 2-2 1-1 3-3 2-2 2-2 1-1 2-2	3-3 1-1 4-4 2-2 1-1 3-3 2-2 2-3 2-2	25, 27, 35 54 31,21,45,48 51,52 24 30, 50, 43 49, 46 24,26 31, 46
09/04 09/14 09/21 10/06 10/12 10/19 10/26 11/02 11/09 11/16	GB at SD Den at Was Dal at StL at Car Oak NYG at KC	10 3 8 11 8 7 12 8 8	4-4 3-3 2-2 3-3 2-2 2-2 1-1 3-3 5-5 2-2	2-2 0-0 2-3 2-2 3-3 2-2 2-2 2-2 3-4 1-1 2-2	20, 35 20, 28 40, 43 33,33,48 24, 35 58, 29 34, 30,40 28 24,27	9/13 9/20 9/27 10/5 10/11 10/18 10/22 11/1 11/15 11/22	at StL at GB Chi Det at Cin Car at SF at Dal Ariz SF	11 5 14 7 6 11 8 7 8 5	2-2 2-2 1-1 3-3 2-2 2-2 1-1 2-2 2-4	3-3 1-1 4-4 2-2 1-1 3-3 2-2 2-3 2-2 1-1	25, 27, 35 54 31,21,45,48 51,52 24 30, 50, 43 49, 46 24,26
09/04 09/14 09/21 10/06 10/12 10/19 10/26 11/02 11/09 11/16 11/23	GB at SD Den at Was Dal at StL at Car Oak NYG at KC AZ	10 3 8 11 8 7 12 8 8 8 13	4-4 3-3 2-2 3-3 2-2 2-2 1-1 3-3 5-5 2-2 1-1	2-2 0-0 2-3 2-2 3-3 2-2 2-2 2-2 3-4 1-1 2-2 4-5	20, 35 20, 28 40, 43 33,33,48 24, 35 58, 29 34, 30,40 28 24,27 27, 32, 52, 40	9/13 9/20 9/27 10/5 10/11 10/18 10/22 11/1 11/15 11/22 11/29	at StL at GB Chi Det at Cin Car at SF at Dal Ariz SF Pitt	11 5 14 7 6 11 8 7 8 5 3	2-2 2-2 1-1 3-3 2-2 2-2 1-1 2-2 2-4 3-4	3-3 1-1 4-4 2-2 1-1 3-3 2-2 2-3 2-2 1-1 0-0	25, 27, 35 54 31,21,45,48 51,52 24 30, 50, 43 49, 46 24,26 31, 46 33
09/04 09/14 09/21 10/06 10/12 10/19 10/26 11/02 11/09 11/16 11/23 11/27	GB at SD Den at Wasl Dal at StL at Car Oak NYG at KC AZ at SF	10 3 8 11 8 7 12 8 8 13 13	4-4 3-3 2-2 3-3 2-2 2-2 1-1 3-3 5-5 2-2 1-1 1-1	2-2 0-0 2-3 2-2 3-3 2-2 2-2 3-4 1-1 2-2 4-5 4-4	20, 35 20, 28 40, 43 33,33,48 24, 35 58, 29 34, 30,40 28 24,27 27, 32, 52, 40 21, 36, 35, 46	9/13 9/20 9/27 10/5 10/11 10/18 10/22 11/1 11/15 11/22 11/29 12/6	at StL at GB Chi Det at Cin Car at SF at Dal Ariz SF Pitt at Min	11 5 14 7 6 11 8 7 8 5 3 8 8	2-2 2-2 1-1 3-3 2-2 2-2 1-1 2-2 2-4 3-4 5-5	3-3 1-1 4-4 2-2 1-1 3-3 2-2 2-3 2-2 1-1 0-0 1-1	25, 27, 35 54 31,21,45,48 51,52 24 30, 50, 43 49, 46 24,26 31, 46
09/04 09/14 09/21 10/06 10/12 10/19 10/26 11/02 11/09 11/16 11/23 11/27 12/07	GB at SD Den at Wasl Dal at StL at Car Oak NYG at KC AZ at SF at Phi	10 3 8 9 11 8 7 12 8 8 13 13 6	4-4 3-3 2-2 3-3 2-2 2-2 1-1 3-3 5-5 2-2 1-1 1-1 3-3	2-2 0-0 2-3 2-2 3-3 2-2 2-2 3-4 1-1 2-2 4-5 4-4 1-1	20, 35 20, 28 40, 43 33,33,48 24, 35 58, 29 34, 30,40 28 24,27 27, 32, 52, 40 21, 36, 35, 46 44	9/13 9/20 9/27 10/5 10/11 10/18 10/22 11/1 11/15 11/22 11/29 12/6 12/13	at StL at GB Chi Det at Cin Car at SF at Dal Ariz SF Pitt at Min at Balt	11 5 14 7 6 11 8 7 8 5 3 8 5 5 5	2-2 2-2 1-1 3-3 2-2 2-2 1-1 2-2 2-4 3-4 5-5 5-5	3-3 1-1 4-4 2-2 1-1 3-3 2-2 2-3 2-2 1-1 0-0 1-1 0-0	25, 27, 35 54 31,21,45,48 51,52 24 30, 50, 43 49, 46 24,26 31, 46 33 23
09/04 09/14 09/21 10/06 10/12 10/19 10/26 11/02 11/09 11/16 11/23 11/27 12/07 12/14	GB at SD Den at Wasl Dal at StL at Car Oak NYG at KC AZ at SF at Phi SF	10 3 8 9 11 8 7 12 8 13 13 6 5	4-4 3-3 2-2 3-3 2-2 2-2 1-1 3-3 5-5 2-2 1-1 1-1 3-3 2-2	2-2 0-0 2-3 2-2 3-3 2-2 2-2 3-4 1-1 2-2 4-5 4-4 1-1 1-1	20, 35 20, 28 40, 43 33,33,48 24, 35 58, 29 34, 30,40 28 24,27 27, 32, 52, 40 21, 36, 35, 46	9/13 9/20 9/27 10/5 10/11 10/18 10/22 11/1 11/15 11/22 11/29 12/6 12/13 12/20	at StL at GB Chi Det at Cin Car at SF at Dal Ariz SF Pitt at Min at Balt Clev	11 5 14 7 6 11 8 7 8 5 3 8 5 12	2-2 2-2 1-1 3-3 2-2 2-2 2-2 2-4 3-4 5-5 5-5 3-3	3-3 1-1 4-4 2-2 1-1 3-3 2-2 2-3 2-2 2-3 2-2 1-1 0-0 1-1 0-0 3-3	25, 27, 35 54 31,21,45,48 31,21,45,48 30, 50, 43 49, 46 31, 46 33 23 49,27,30
09/04 09/14 09/21 10/06 10/12 10/19 10/26 11/02 11/09 11/16 11/23 11/27 12/07 12/14 12/21	GB at SD Den at Wasl Dal at StL at Car Oak NYG at KC AZ at SF at AZ	10 3 8 9 11 8 7 12 8 8 13 13 6 5 5	4-4 3-3 2-2 3-3 2-2 2-2 1-1 3-3 5-5 2-2 1-1 1-1 3-3 2-2 5-5	2-2 0-0 2-3 2-2 3-3 2-2 2-2 3-4 1-1 2-2 4-5 4-4 1-1 1-1 0-3	20, 35 20, 28 40, 43 33,33,48 24, 35 58, 29 34, 30,40 28 24,27 27, 32, 52, 40 21, 36, 35, 46 44 38	9/13 9/20 9/27 10/5 10/11 10/18 10/22 11/1 11/15 11/22 11/29 12/6 12/13 12/20 12/27	at StL at GB Chi Det at Cin Car at SF at Dal Ariz SF Pitt at Min at Balt Clev StL	11 54 7 6 11 8 7 8 5 3 8 5 2 5 2 5 2 5	2-2 2-2 1-1 3-3 2-2 2-2 1-1 2-2 2-4 3-4 5-5 5-5 3-3 2-2	3-3 1-1 4-4 2-2 1-1 3-3 2-2 2-3 2-2 1-1 0-0 1-1 0-0 3-3 1-1	25, 27, 35 54 31,21,45,48 51,52 24 30, 50, 43 49, 46 24,26 31, 46 33 23
09/04 09/14 09/21 10/06 10/12 10/19 10/26 11/02 11/09 11/16 11/23 11/27 12/07 12/14 12/21 12/28	GB at SD Den at Wasl Dal at StL at Car Oak NYG at KC AZ at SF at Phi SF at AZ StL	10 3 8 9 11 8 7 12 8 8 13 13 6 5 5 8	4-4 3-3 2-2 3-3 2-2 2-2 1-1 3-3 5-5 2-2 1-1 1-1 3-3 2-2	2-2 0-0 2-3 2-2 3-3 2-2 2-2 3-4 1-1 2-2 4-5 4-4 1-1 1-1 0-3 2-2	20, 35 20, 28 40, 43 33,33,48 24, 35 58, 29 34, 30,40 28 24,27 27, 32, 52, 40 21, 36, 35, 46 44	9/13 9/20 9/27 10/5 10/11 10/18 10/22 11/1 11/15 11/22 11/29 12/6 12/13 12/20 12/27 1/3	at StL at GB Chi Det at Cin Car at SF at Dal Ariz SF Pitt at Min at Balt Clev StL at Ariz	$\begin{array}{c} 11 \\ 5 \\ 14 \\ 7 \\ 6 \\ 11 \\ 8 \\ 7 \\ 8 \\ 5 \\ 3 \\ 8 \\ 5 \\ 12 \\ 5 \\ 12 \end{array}$	2-2 2-2 1-1 3-3 2-2 2-2 2-2 2-4 3-4 5-5 5-5 3-3	3-3 1-1 4-4 2-2 1-1 3-3 2-2 2-3 2-2 1-1 0-0 1-1 0-0 3-3 1-1 3-4	25, 27, 35 54 31,21,45,48 31,21,45,48 30, 50, 43 49, 46 31, 46 33 23 49,27,30
09/04 09/14 09/21 10/06 10/12 10/19 10/26 11/02 11/09 11/16 11/23 11/27 12/07 12/14 12/21 12/28 TOTAL	GB at SD Den at Wasl Dal at StL at Car Oak NYG at KC AZ at SF at Phi SF at AZ StL St (16/0)	10 3 8 9 11 8 7 12 8 8 13 13 6 5 5 8 134	4-4 3-3 2-2 3-3 2-2 2-2 1-1 3-3 5-5 2-2 1-1 1-1 3-3 2-2 5-5 2-2 41-41	2-2 0-0 2-3 3-2 2-2 2-2 3-4 1-1 1-2 2-2 4-5 4-4 1-1 1-1 0-3 2-2 <b>31-37</b>	20, 35 20, 28 40, 43 33,33,48 24, 35 58, 29 34, 30,40 28 24,27 27, 32, 52, 40 21, 36, 35, 46 44 38 42, 45 Long: 58	9/13 9/20 9/27 10/5 10/11 10/18 10/22 11/1 11/15 11/22 11/29 12/6 12/13 12/20 12/27 1/3 <b>TOTAL</b>	at StL at GB Chi Det at Cin Car at SF at Dal Ariz SF Pitt at Balt Clev StL at Ariz Clev StL at Ariz SF	11 5 14 7 6 11 8 7 8 5 3 8 5 12 5 12 5 12 7	2-2 2-2 1-1 3-3 2-2 2-2 2-2 2-4 3-4 5-5 5-5 3-3 2-2 3-4 <b>40-44</b>	3-3 1-1 4-4 2-2 1-1 3-3 2-2 2-3 2-2 1-1 0-0 1-1 0-0 1-1 0-0 3-3 1-1 3-4 <b>29-31</b>	25, 27, 35 54 31,21,45,48 51,52 24 30, 50, 43 49, 46 24,26 31, 46 33 23 49,27,30 26 33, 52, 52 Long: 54
09/04 09/14 09/21 10/06 10/12 10/19 10/26 11/02 11/09 11/16 11/23 11/27 12/07 12/14 12/21 12/28 <b>TOTAL</b> 1/10	GB at SD Den at Wasi Dal at StL at Car Oak NYG at KC AZ at SF at Phi SF at AZ StL LS (16/0) Car	10 3 8 11 8 7 12 8 8 13 13 6 5 5 8 134 7 134 7	4-4 3-3 2-2 3-3 2-2 2-2 1-1 3-3 5-5 2-2 1-1 1-1 3-3 2-2 5-5 2-2 41-41 4-4	2-2 0-0 2-3 3-2 2-2 3-3 2-2 2-2 3-4 1-1 2-2 4-5 4-4 1-1 1-1 0-3 2-2 <b>31-37</b> 1-1	20, 35 20, 28 40, 43 33,33,48 24, 35 58, 29 34, 30,40 28 24,27 27, 32, 52, 40 21, 36, 35, 46 44 38 42, 45	9/13 9/20 9/27 10/5 10/11 10/18 10/22 11/1 11/15 11/22 11/29 12/6 12/13 12/20 12/27 1/3 <b>TOTAL</b> 1/10	at StL at GB Chi Det at Cin Car at SF at Dal Ariz SF Pitt at Min at Balt Clev StL at Ariz StL at Ariz StL at Ariz	11 5 14 7 6 11 8 7 8 5 3 8 5 12 5 12 5 12 12 7 4	2-2 2-2 1-1 3-3 2-2 2-2 1-1 2-2 2-4 3-4 5-5 5-5 3-3 2-2 3-4 <b>40-44</b> 1-1	3-3 1-1 4-4 2-2 1-1 3-3 2-2 2-3 2-2 1-1 0-0 1-1 0-0 3-3 1-1 3-4 <b>29-31</b> 1-1	25, 27, 35 54 31,21,45,48 51,52 24 30, 50, 43 49, 46 24,26 31, 46 33 23 49,27,30 26 33, 52, 52 Long: 54 46
09/04 09/14 09/21 10/06 10/12 10/19 10/26 11/02 11/09 11/16 11/23 11/27 12/07 12/14 12/28 <b>TOTALI</b> 1/10 1/18	GB at SD Den at Was! Dal at StL at Car Oak NYG at KC AZ at SF at AZ ST Car GB	10 3 8 11 8 7 12 8 13 13 6 5 5 8 13 13 7 2	4-4 3-3 2-2 3-3 2-2 2-2 1-1 3-3 5-5 2-2 1-1 1-1 3-3 2-2 5-5 2-2 41-41 4-4 2-2	2-2 0-0 2-3 2-2 3-3 2-2 2-2 2-2 3-4 1-1 2-2 4-5 4-4 1-1 1-1 0-3 2-2 31-37 1-1 0-0	20, 35 20, 28 40, 43 33,33,48 24, 35 58, 29 34, 30,40 28 24,27 27, 32, 52, 40 21, 36, 35, 46 44 38 42, 45 Long: 58 37	9/13 9/20 9/27 10/5 10/11 10/18 10/22 11/1 11/15 11/22 11/29 12/6 12/13 12/20 12/27 1/3 <b>TOTAL</b> 1/10 1/17	at StL at GB Chi Det at Cin Car at SF at Dal Ariz SF Pitt at Min at Balt Clev StL at Ariz StL Sf <b>(16/0)</b> at Min at Car	11 5 14 7 6 11 8 5 3 8 5 3 8 5 12 5 12 7 4 6	2-2 2-2 1-1 3-3 2-2 2-2 2-2 2-4 3-4 5-5 5-5 3-3 2-2 3-4 <b>40-44</b>	3-3 1-1 4-4 2-2 1-1 3-3 2-2 2-3 2-2 1-1 0-0 1-1 0-0 3-3 1-1 3-4 <b>29-31</b> 1-1 1-2	25, 27, 35 54 31,21,45,48 51,52 24 30, 50, 43 49, 46 31, 46 33 23 49,27,30 26 33, 52, 52 Long: 54 46 36
09/04 09/14 09/21 10/06 10/12 10/19 10/26 11/02 11/09 11/16 11/23 11/27 12/07 12/14 12/21 12/28 <b>TOTAL</b> 1/10 1/18 2/1	GB at SD Den at Wasi Dal at StL at Car Oak NYG at KC AZ at SF at Phi SF at AZ StL LS (16/0) Car	10 3 8 11 8 7 12 8 8 13 13 6 5 5 8 134 7 134 7	4-4 3-3 2-2 3-3 2-2 2-2 1-1 3-3 5-5 2-2 1-1 1-1 3-3 2-2 5-5 2-2 41-41 4-4	2-2 0-0 2-3 3-2 2-2 3-3 2-2 2-2 3-4 1-1 2-2 4-5 4-4 1-1 1-1 0-3 2-2 <b>31-37</b> 1-1	20, 35 20, 28 40, 43 33,33,48 24, 35 58, 29 34, 30,40 28 24,27 27, 32, 52, 40 21, 36, 35, 46 44 38 42, 45 Long: 58	9/13 9/20 9/27 10/5 10/11 10/18 10/22 11/1 11/15 11/22 11/29 12/6 12/13 12/20 12/27 1/3 <b>TOTAL</b> 1/10 1/17	at StL at GB Chi Det at Cin Car at SF at Dal Ariz SF Pitt at Min at Balt Clev StL at Ariz StL at Ariz StL at Ariz	11 5 14 7 6 11 8 5 3 8 5 3 8 5 12 5 12 7 4 6	2-2 2-2 1-1 3-3 2-2 2-2 1-1 2-2 2-4 3-4 5-5 5-5 3-3 2-2 3-4 <b>40-44</b> 1-1	3-3 1-1 4-4 2-2 1-1 3-3 2-2 2-3 2-2 1-1 0-0 1-1 0-0 3-3 1-1 3-4 <b>29-31</b> 1-1	25, 27, 35 54 31,21,45,48 51,52 24 30, 50, 43 49, 46 24,26 31, 46 33 23 49,27,30 26 33, 52, 52 Long: 54 46




# HUNT'S NFL RECORD

Year	Team	_	GP/GS	Postseason
2016	Seattle	_	3/0	
NFLT	OTALS	-	3/0	

# HUNT'S 2016 SEASON

Mia (9/11): Active, but did not play. at LA (9/18): Active, but did not play. SF (9/25): Active, but did not play. at NYJ (10/2): Active, but did not play. Atl (10/16): Saw first-career action as a FB in goal line situations. at Ariz (10/23): Saw action on kickoff return. at NO (10/30): Saw action on two plays during the game's final drive after Justin Britt left with a shoulder injury. Buf (11/7): Did not play.



# GERMAIN IFEDI

Height6-5Weight325CollegeTexas A&MNFL SeasonsRookieBornJune 2, 1994HometownHouston, TexasPronunciationJermaine iff-FED-ee

# 99

# QUINTON JEFFERSON

Height6-4Weight291CollegeMarylandNFL SeasonsRookieBornMarch 31, 1993HometownPittsburgh, Pa.

# **JEFFERSON'S 2016 SEASON**

Placed on injured reserve (knee) October 25. Mia (9/11): Saw action in first-career game in Dline rotation. SF (9/25): Inactive. at NYJ (10/2): Saw limited action at DT. Atl (10/16): Inactive (thumb). at Ariz (10/23): Inactive after injuring knee during the practice week.

#### 2016 Seattle – 5/5 NFLTOTALS – 5/5

GP/GS Postseason

**IFEDI'S NFL RECORD** 

Year Team

# **IFEDI'S 2016 SEASON**

Mia (9/11): Inactive (ankle). at LA (9/18): Inactive (ankle). SF (9/25): Inactive (ankle). at NYJ (10/2): Returned to action and made first-career start. Atl (10/16): Started at RG. at Ariz (10/23): Started at RG. at NO (10/30): Started at RG. Buf (11/7): Started at RG.

## JEFFERSON'S 2016 GAME-BY-GAME

Game G/S	т	s	Α	QB	Yds.	QH	Int.	Yds.	PD	FF	FR	Yds.
Miami (9/11) 1/0	1	0	1	0.0	0.0	0	0	0	0	0	0	0
at L.A. (9/18) 1/0	0	0	0	0.0	0.0	0	0	0	0	0	0	0
SF (9/25) 0/0			Ina	active								
at NYJ (10/2) 1/0	0	0	0	0.0	0.0	0	0	0	0	0	0	0
Atl (10/16) 0/0			Ina	active	(thuml	o)						
at Ariz (10/23) 0/0			Ina	active	(knee)							
Totals 3/0	1	0	1	0.0	0.0	0	0	0	0	0	0	0



Washington NFL 5th, Seahawks 5th February 6, 1990

Lakewood, Wash.

# **KEARSE'S NFL RECORD**

Year	Club	G/S	No	Yds	Avg	LG	TD	
2012	Seattle	7/1	3	31	10.3	17	0	
2013	Seattle	15/5	22	346	15.7	43t	4	
2014	Seattle	15/14	38	537	14.1	60	1	
2015	Seattle	16/16	49	685	14.0	50	5	
2016	Seattle	8/7	24	281	11.7	31	0	
NFL TO	TALS	61/43	136	1,880	13.8	60	10	
			РО	STSEASO	N			
Year	Club	G/S	No	Yds	Avg	LG	TD	
2012	Seattle	2/0	0	0	0.0	0	0	
2013	Seattle	3/1	7	134	19.1	35t	2	
2014	Seattle	3/3	7	209	29.9	63t	2	
2014								
2015	Seattle	2/2	14	128	9.1	17	2	

#### **KEARSE'S SINGLE-GAME HIGHS**

Most Rec.: 8, at St. Louis (9/13/15) Most TDs: 2 vs. Pittsburgh (11/29/15)

#### Most Yards: 110 vs. Cleveland (12/20/15) Longest Reception: 60, vs. N.Y. Giants (11/9/14)

**ADDITIONAL STATS** 

Rushing: 2014 (2 attempts for 15 yards, long of 11); Career (2 attempts for 15 yards, long of 11). Special Teams Tackles: 2012 (3), 2013 (5, blocked punt), 2014 (2, FF), 2015 (3); Career (13, FF, blocked punt). Kickoff Returns: 2013 (13 returns for 283 yards, 21.8 avg., long of 40) Postseason Special Teams Tackles: 2012 (1); Career (1).

# **KEARSE'S 2016 SEASON**

at LA (9/18): Did not start when team opened in 3-TE set. at NO (10/30): Tied for team lead with four receptions and totaled 57 yards.

# **GAME-BY-GAME RECEIVING**

Games 11/4 11/11	Min NYJ	1 0	6 0	Squad 6.0 0.0	6 0	0 0	9/8 9/15 9/22	at Carolina San Francisco Jacksonville	2 0 1	49 0 17	24.5 0.0 17.0	43t 0 17	1 0 0
11/25 12/2	at Mia at Chi	1	8 In	8.0 active	8	0	9/29 10/6	at Houston at Indianapolis	0 1	0 28	0.0 28.0	0 28t	0 1
12/9	Ari	0	0	0.0	0	0	10/13	Tennessee	3	17	5.7	11	Ó
12/16 12/23	at Buf SF	0 1	0 17	0.0 17.0	0 17	0 0	10/17 10/28	at Arizona at St. Louis	1 0	17 0	17.0 0.0	17 0	0 0
	Ari	Ó	0	0.0	0	Ō	11/3	Tampa Bay	2	43	21.5	27	1
TOTAL 1/6	<b>S (7/1)</b> at Was	<b>3</b> 0	<b>31</b> 0	<b>10.3</b> 0.0	<b>17</b> 0	<b>0</b> 0	11/10 11/17	at Atlanta Minnesota	3 0	75 0	25.0 0.0	43t 0	1 0
1/13	at Atl	0	0	0.0	0	0	12/2 12/8	New Orleans at San Francisco	2	26 15	13.0 7.5	19 9	0
PLAYO	FFS (2/0)	0	0	0	0	0	12/8	at N.Y. Giants	2	21	7.5	13	0
							12/22 12/29	Arizona St. Louis	3	38 Nid No	12.7 t Play (	18 (anklo)	0
								.S (15/5)	22	346	15.7	43t	4
							1/11	New Orleans	1	25	25.0	25	0
							1/19 2/2	San Francisco Denver	2 4	44 65	22.0 16.3	35t 24	1 1
							PLAYC	OFFS (3/1)	7	134	19.1	35t	2
2014	Opponent	No	Yds	Avg	LG	TD	2015	Opponent	No	Yds	Avg	LG	TD
9/04 9/14	Green Bay at San Diego	1 4	8 61	8.0 15.3	8 30	0	9/13 9/20	at St. Louis at Green Bay	8 0	76 0	9.5 0.0	23 0	0
9/21	Denver	2	22	11.0	12	0	9/20 9/27	Chicago	6	76	12.7	22	0
10/06 10/12	at Washington Dallas	1 3	15 62	15.0 20.7	15t 53	1 0	10/5 10/11	Detroit at Cincinnati	2	84 38	42.0 19.0	50 30t	0 1
	Dallas					-	10/11				19.0	301	
	at St. Louis	3	50	16.7	29	0	10/18	Carolina	0	0	0.0	0	0
10/19 10/26	at Carolina	2	15	7.5	12	Ō	10/22	at San Francisco	3	0 64	21.3	36	0
10/19 10/26 11/02						-				0			
10/19 10/26 11/02 11/09 11/16	at Carolina Oakland N.Y. Giants at Kansas City	2 1 3 5	15 4 70 54	7.5 4.0 23.3 10.8	12 4 60 24	0 0 0 0	10/22 11/1 11/15 11/22	at San Francisco at Dallas Arizona San Francisco	3 0 1 3	0 64 0 10 34	21.3 0.0 10.0 11.3	36 0 10 18	0 0 0 0
10/19 10/26 11/02 11/09 11/16 11/23	at Carolina Oakland N.Y. Giants	2 1 3 5 1	15 4 70	7.5 4.0 23.3	12 4 60	0 0 0	10/22 11/1 11/15	at San Francisco at Dallas Arizona	3 0 1	0 64 0 10	21.3 0.0 10.0	36 0 10	0 0 0
10/19 10/26 11/02 11/09 11/16 11/23 11/27 12/07	at Carolina Oakland N.Y. Giants at Kansas City Arizona at San Francisco at Philadelphia	2 1 3 5 1 3 3	15 4 70 54 19 34 37	7.5 4.0 23.3 10.8 19.0 11.3 12.3	12 4 60 24 19 17 20	0 0 0 0 0 0	10/22 11/1 11/15 11/22 11/29 12/6 12/13	at San Francisco at Dallas Arizona San Francisco Pittsburgh at Minnesota at Baltimore	3 0 1 3 4 0 7	0 64 0 10 34 47 0 74	21.3 0.0 10.0 11.3 11.8 0.0 10.6	36 0 10 18 22 0 20	0 0 0 2 0 0
10/19 10/26 11/02 11/09 11/16 11/23 11/27	at Carolina Oakland N.Y. Giants at Kansas City Arizona at San Francisco	2 1 3 5 1 3	15 4 70 54 19 34	7.5 4.0 23.3 10.8 19.0 11.3	12 4 60 24 19 17	0 0 0 0 0 0	10/22 11/1 11/15 11/22 11/29 12/6	at San Francisco at Dallas Arizona San Francisco Pittsburgh at Minnesota	3 0 1 3 4 0	0 64 0 10 34 47 0	21.3 0.0 10.0 11.3 11.8 0.0	36 0 10 18 22 0	0 0 0 2 0
10/19 10/26 11/02 11/09 11/16 11/23 11/27 12/07 12/14 12/21 12/28	at Carolina Oakland N.Y. Giants at Kansas City Arizona at San Francisco at Philadelphia San Francisco at Arizona St. Louis	2 1 3 5 1 3 5 1 1	15 4 70 54 19 34 37 78 8 nactive	7.5 4.0 23.3 10.8 19.0 11.3 12.3 15.6 8.0 e (hams	12 4 60 24 19 17 20 47 8 tring	000000000000000000000000000000000000000	10/22 11/1 11/15 11/22 11/29 12/6 12/13 12/20 12/27 1/3	at San Francisco at Dallas Arizona San Francisco Pittsburgh at Minnesota at Baltimore Cleveland St. Louis at Arizona	3 0 1 3 4 0 7 7 3 3	0 64 0 10 34 47 0 74 110 38 34	21.3 0.0 10.0 11.3 11.8 0.0 10.6 15.7 12.7 11.3	36 0 10 18 22 0 20 39 18t 24t	0 0 0 2 0 0 0 1 1
10/19 10/26 11/02 11/09 11/16 11/23 11/27 12/07 12/14 12/21 12/28 TOTAL	at Carolina Oakland N.Y. Giants at Kansas City Arizona at San Francisco at Philadelphia San Francisco at Arizona St. Louis S (15/14)	2 1 3 5 1 3 5 1 1 1 8	15 4 70 54 19 34 37 78 8 nactive <b>537</b>	7.5 4.0 23.3 10.8 19.0 11.3 12.3 15.6 8.0 e (hams)	12 4 60 24 19 17 20 47 8 tring <b>60</b>	0 0 0 0 0 0 0 0 0 0 0 0 0 0 0 0 0 1	10/22 11/1 11/15 11/29 12/6 12/13 12/20 12/27 1/3 <b>TOTAL</b>	at San Francisco at Dallas Arizona San Francisco Pittsburgh at Minnesota at Baltimore Cleveland St. Louis at Arizona <b>S</b> (16/16)	3 0 1 3 4 0 7 7 3 3 3 <b>49</b>	0 64 0 10 34 47 0 74 110 38 34 <b>685</b>	21.3 0.0 10.0 11.3 11.8 0.0 10.6 15.7 12.7 11.3 <b>14.0</b>	36 0 10 18 22 0 20 39 18t 24t <b>50</b>	0 0 0 2 0 0 0 1 1 5
10/19 10/26 11/02 11/09 11/16 11/23 11/27 12/07 12/14 12/21 12/28 <b>TOTAL</b> 1/10 1/18	at Carolina Oakland N.Y. Giants at Kansas City Arizona at San Francisco at Philadelphia San Francisco at Arizona St. Louis <b>S (15/14)</b> Carolina Green Bay	2 1 3 5 1 3 5 1 1 <b>38</b> 3 1	15 4 70 54 19 34 37 78 8 nactive <b>537</b> 129 35	7.5 4.0 23.3 10.8 19.0 11.3 12.3 15.6 8.0 (hams: 14.1 43.0 35.0	12 4 60 24 19 17 20 47 8 tring <b>60</b> 63t 35t	0 0 0 0 0 0 0 0 0 0 0 0 0 0 0 0 1 1	10/22 11/1 11/15 11/22 11/29 12/6 12/13 12/20 12/27 1/3	at San Francisco at Dallas Arizona San Francisco Pittsburgh at Minnesota at Baltimore Cleveland St. Louis at Arizona	3 0 1 3 4 0 7 7 3 3	0 64 0 10 34 47 0 74 110 38 34	21.3 0.0 10.0 11.3 11.8 0.0 10.6 15.7 12.7 11.3	36 0 10 18 22 0 20 39 18t 24t	0 0 0 0 0 0 0 1 1 <b>5</b> 0 2
10/19 10/26 11/02 11/09 11/16 11/23 11/27 12/07 12/14 12/21 12/28 <b>TOTAL</b> 1/10 1/18 2/1	at Carolina Oakland N.Y. Giants at Kansas City Arizona at San Francisco at Philadelphia San Francisco at Arizona St. Louis <b>S (15/14)</b> Carolina Green Bay New England	2 1 3 5 1 3 5 1 1 <b>38</b> 3 1 3	15 4 70 54 19 34 37 78 8 nactive <b>537</b> 129 35 45	7.5 4.0 23.3 10.8 19.0 11.3 12.3 15.6 8.0 9 (hams) <b>14.1</b> 43.0 35.0 15.0	12 4 60 24 19 17 20 47 8 tring <b>60</b> 63t 35t 33	0 0 0 0 0 0 0 0 0 0 0 0 0 0 0 0 0 0 0	10/22 11/1 11/15 11/22 11/29 12/6 12/13 12/20 12/27 1/3 <b>TOTAL</b> 1/10 1/17	at San Francisco at Dallas Arizona San Francisco Pittsburgh at Minnesota at Baltimore Cleveland St. Louis at Arizona <b>.5 (16/16)</b> at Minnesota	3 0 1 3 4 0 7 7 3 3 <b>49</b> 3	0 64 0 10 34 47 0 74 110 38 34 <b>685</b> 18	21.3 0.0 10.0 11.3 11.8 0.0 10.6 15.7 12.7 11.3 <b>14.0</b> 6.0	36 0 10 18 22 0 20 39 18t 24t <b>50</b> 8	0 0 0 2 0 0 0 1 1 5 0
10/19 10/26 11/02 11/09 11/16 11/23 11/27 12/07 12/14 12/21 12/28 <b>TOTAL</b> 1/10 1/18 2/1	at Carolina Oakland N.Y. Giants at Kansas City Arizona at San Francisco at Philadelphia San Francisco at Arizona St. Louis <b>S (15/14)</b> Carolina Green Bay	2 1 3 5 1 3 5 1 1 <b>38</b> 3 1	15 4 70 54 19 34 37 78 8 nactive <b>537</b> 129 35	7.5 4.0 23.3 10.8 19.0 11.3 12.3 15.6 8.0 (hams: 14.1 43.0 35.0	12 4 60 24 19 17 20 47 8 tring <b>60</b> 63t 35t	0 0 0 0 0 0 0 0 0 0 0 0 0 0 0 0 0 0 0	10/22 11/1 11/15 11/22 11/29 12/6 12/13 12/20 12/27 1/3 <b>TOTAL</b> 1/10 1/17	at San Francisco at Dallas Arizona San Francisco Pittsburgh at Minnesota at Baltimore Cleveland St. Louis at Arizona <b>S (16/16)</b> at Minnesota at Carolina	3 0 1 3 4 0 7 7 3 3 3 <b>49</b> 3 11	0 64 0 10 34 47 0 74 110 38 34 <b>685</b> 18 110	21.3 0.0 10.0 11.3 11.8 0.0 10.6 15.7 12.7 11.3 <b>14.0</b> 6.0 10.0	36 0 10 18 22 0 20 39 18t 24t <b>50</b> 8 17	0 0 0 0 0 0 0 1 1 <b>5</b> 0 2
10/19 10/26 11/02 11/09 11/16 11/23 11/27 12/07 12/14 12/21 12/28 <b>TOTAL</b> 1/10 1/18 2/1	at Carolina Oakland N.Y. Giants at Kansas City Arizona at San Francisco at Philadelphia San Francisco at Arizona St. Louis <b>S (15/14)</b> Carolina Green Bay New England	2 1 3 5 1 3 5 1 1 <b>38</b> 3 1 3	15 4 70 54 19 34 37 78 8 nactive <b>537</b> 129 35 45	7.5 4.0 23.3 10.8 19.0 11.3 12.3 15.6 8.0 9 (hams) <b>14.1</b> 43.0 35.0 15.0	12 4 60 24 19 17 20 47 8 tring <b>60</b> 63t 35t 33	0 0 0 0 0 0 0 0 0 0 0 0 0 0 0 0 0 0 0	10/22 11/1 11/15 11/22 11/29 12/6 12/13 12/20 12/27 1/3 <b>TOTAL</b> 1/10 1/17	at San Francisco at Dallas Arizona San Francisco Pittsburgh at Minnesota at Baltimore Cleveland St. Louis at Arizona <b>S (16/16)</b> at Minnesota at Carolina	3 0 1 3 4 0 7 7 3 3 3 <b>49</b> 3 11	0 64 0 10 34 47 0 74 110 38 34 <b>685</b> 18 110	21.3 0.0 10.0 11.3 11.8 0.0 10.6 15.7 12.7 11.3 <b>14.0</b> 6.0 10.0	36 0 10 18 22 0 20 39 18t 24t <b>50</b> 8 17	0 0 0 0 0 0 0 1 1 <b>5</b> 0 2

2016	Opponent	No	Yds	Avg	LG	TD	
9/11	Miami	5	57	11.4	24	0	
9/18	at L.A.	2	11	5.5	9	0	
9/25	San Francisco	2	11	5.5	9	0	
10/2	at N.Y. Jets	3	23	7.7	10	0	
10/16	Atlanta	3	35	11.7	16	0	
10/23	at Arizona	3	51	17.0	31	0	
10/30	at New Orleans	4	57	14.3	23	0	
11/7	Buffalo	2	36	18.0	20	0	
TOTAL	S (8/7)	24	281	11.7	31	0	



6-0 190 Northwestern St. (La.) NFL 5th, Seahawks 5th July 14, 1990 Tyler, Texas

# LANE'S NFL RECORD

	Tackles			s	Sa	cks	1	ntero	eptio	ns					
Club	G/S	Tkl	So	Ast	QB	Yds	No	Yds	Ávg	LG	TD	PD	FF	FR	Yds
2012 Seattle	13/3	10	5	5	0.0	0.0	0	0	0.0	0	0	0	0	0	0
2013 Seattle	15/0	12	9	3	0.0	0.0	0	0	0.0	0	0	4	0	0	0
2014 Seattle	7/1	12	8	4	0.0	0.0	0	0	0.0	0	0	3	1	0	0
2015 Seattle	6/2	11	10	1	0.0	0.0	2	60	30.0	54	0	6	0	0	0
2016 Seattle	8/4	26	20	6	0.0	0.0	0	0	0.0	0	0	2	0	0	0
NFL TOTALS	49/10	71	52	19	0.0	0.0	2	60	30.0	54	0	15	1	0	0
				F	POS	TSEA	SOI	N							
		Ta	ckles			TSEA cks	SOI	-	cepti	ons					
Club	<b>G/S</b> 1			-	Sa	cks		Inter	cepti Avg		i TC	PD	FF	FR	Yds
Club 2012 Seattle	<b>G/S</b> 1 2/0			Ast	Sa QB	cks	No	Inter Yds	•		i TC	PD	FF	FR	Yds
				Ast	Sa QB	cks Yds	No	Inter Yds	•				<b>FF</b> 0	<b>FR</b>	Yds 0
2012 Seattle	2/0	ſĸI		Ast	Sa QB Specia	<b>cks</b> Yds al Tear	<b>No</b> ns Or	Inter Yds	Avg 0.0	LG	) (	0 0			
2012 Seattle 2013 Seattle	2/0 3/0	<b>fki</b>	<b>So</b>	Ast S	Sa QB Specia 0.0	<b>cks</b> Yds al Tear 0.0	<b>No</b> ns Or 0	Inter Yds nly 0	Avg 0.0	LG 0		) 0 ) 1	0	0	0

#### LANE'S SINGLE-GAME HIGHS

Tackles: 7 at Arizona (10/23/16) Sacks: None Int.: 1, 2 Times, Last at Arizona (1/3/16)

FF: 1 vs. Arizona (11/23/14) FR: None

#### **ADDITIONAL STATS**

Special Teams Tackles: 2012 (5), 2013 (13), 2014 (1), 2015 (1), 2016 (1); Career: (21). Postseason Special Teams Tackles: 2012 (2), 2013 (3), 2014 (3), 2015 (0); Career: (8).

## LANE'S 2016 SEASON

at Ariz (10/23): Set a career high with seven tackles (6 solo).

#### LANE'S 2016 GAME-BY-GAME

Game	G/S	т	s	Α	QB	Yds.	QH	Int.	Yds.	PD	FF	FR	Yds.
Miami (9/11)	1/1	3	2	1	0.0	0.0	0	0	0	1	0	0	0
at L.A. (9/18)	1/0	1	1	0	0.0	0.0	0	0	0	0	0	0	0
SF (9/25)	1/1	4	3	1	0.0	0.0	0	0	0	0	0	0	0
at NYJ (10/2)	1/1	4	3	1	0.0	0.0	0	0	0	0	0	0	0
Atl (10/16)	1/1	2	1	1	0.0	0.0′	0	0	0	0	0	0	0
at Ariz (10/23)	1/0	7	6	1	0.0	0.0	0	0	0	1	0	0	0
at NO (10/30)	1/0	2	2	0	0.0	0.0	0	0	0	0	0	0	0
Buf (11/7)	1/0	3	2	1	0.0	0.0	0	0	0	0	0	0	0
Totals	8/4	26	20	6	0.0	0.0	0	0	0	2	0	0	0



Penn State NFL 2nd, Seahawks 2nd Tulsa, Okla.

# LOCKETT'S NFL RECORD

	<b>0</b> 1 1	~	~								-	
Year		G/3	-	No		Yds		Avg	LC		TD	
2015		16/	-	51		664		13.0	49	-	6	
2016	Seattle	8/	6	18		214		11.9	53	3	C	)
NFL	TOTALS	24/1	4	69		878		12.7	53	3	6	;
				Kicko	off Ret	urns			Punt	Retur	ns	
Year	Club	G/S	No	Yds	Avg	LG	TD	No	Yds	Avg	LG	TD
2015	Seattle	16/8	33	852	25.8	105t	1	40	379	9.5	66	1
2016	Seattle	8/6	11			43	0	16	173	10.8	62	0
NFL TO	OTALS	24/14	44	1,146	26.0	105t	1	56	552	9.9	66	1
					POST	SEAS	SON					
Year	Club	G/3	S	No		Yds		Avg	LC	3	TD	)
2015	Seattle	2/	0	4		110		27.5	35	5	1	
		2/0 4										
NFL	TOTALS	2/	0	4		110		27.5	3!	5	1	
NFL	TOTALS	2/	D	4		110		27.5	3!	5	1	l
NFL	TOTALS	2/	0	-	off Ret	110 urns		27.5		5 Retur	-	
NFL <sup>*</sup> Year	TOTALS Club	2/ G/S	0  No	-	off Ret Avg		 TD				-	
				Kicko		urns			Punt	Retur	ns	
Year	<b>Club</b> Seattle	G/S	 No	Kicko Yds	Avg	urns LG	TD	No	Punt Yds	Retur Avg	ns LG	TD

#### LOCKETT'S SINGLE-GAME HIGHS

Most Rec.: 7 at Minnesota (12/6/15)

Most Yards: 104 at Baltimore (12/13/15) Most TDs: 2, 2 Times, Last at Baltimore (12/13/15) Longest Rec.: 53 at L.A. (9/18/16)

#### **ADDITIONAL STATS**

Rushing: 2015 (Rushed five times for 20 yards with a long of 8.), 2016: (Rushed once for 13 yards).

# LOCKETT'S 2016 SEASON

at LA (9/18): Led team with four receptions and 99 yards. Left the game in the second quarter with a knee injury, but returned in the fourth quarter and had a career-long 53-yard reception.

## **GAME-BY-GAME RECEIVING**

2015	Opponent	No	Yds	Avg	LG	TD	2016	Opponent	No	Yds	Avg
9/13	at St. Louis	4	34	8.5	12	0	9/11	Miami	3	17	5.7
9/20	at Green Bay	2	17	8.5	17	0	9/18	at L.A.	4	99	24.8
9/27	Chicago	0	0	0.0	0	0	9/25	San Francisco	0	0	0.0
10/5	Detroit	4	58	14.5	23	0	10/2	at N.Y. Jets	1	13	13.0
10/11	at Cincinnati	2	29	14.5	22	0	10/16	Atlanta	3	23	7.7
10/18	Carolina	0	0	0.0	0	0	10/23	at Arizona	2	13	6.5
10/22	at San Francisco	5	79	15.8	43t	1	10/30	at New Orleans	4	32	8.0
11/1	at Dallas	3	36	12.0	16	0	11/7	Buffalo	1	17	17.0
11/15	Arizona	1	7	7.0	7	0	TOTAL	S (8/6)	18	214	11.9
11/22	San Francisco	4	48	12.0	24t	2					
11/29	Pittsburgh	3	38	12.7	16	0					
12/6	at Minnesota	7	90	12.9	29	0					
12/13	at Baltimore	6	104	17.3	49t	2					
12/20	Cleveland	5	55	11.0	27t	1					
12/27	St. Louis	3	33	11.0	16	0					
1/3	at Arizona	2	36	18.0	36	0					
TOTAL	S (16/8)	51	664	13.0	49t	6					
1/10	at Minnesota	1	35	35.0	35	0					
1/17	at Carolina	3	75	25.0	33t	1					
PLAYO	OFF TOTALS (2/0)	4	110	27.5	35	1					

LG TD

6 0

53 0

0 0

13 0

10 0

8 0

10 0

17 0

53 0



## **McCRAY'S NFL RECORD**

		Tae	ckles	5	Sa	cks	I	ntero	eptio	ns					
Club	G/S	Tkl	So	Ast	QB	Yds	No	Yds	Avg	LG	TD	PD	FF	FR `	Yds
Miami					- I	njured	Rese	erve							
Miami	4/0	0	0	0	0.0	0.0	0	0	0.0	0	0	0	0	0	0
Tampa Bay	11/0	7	3	4	0.0	0.0	0	0	0.0	0	0	1	0	1	0
Kansas City	16/0	3	2	1	0.0	0.0	0	0	0.0	0	0	0	0	0	0
Seattle	16/3	25	16	9	0.0	0.0	0	0	0.0	0	0	2	0	0	0
Seattle	8/4	32	20	12	0.0	0.0	0	0	0.0	0	0	1	0	0	0
TOTALS	55/7	67	41	26	0.0	0.0	0	0	0.0	0	0	4	0	1	0
	Miami Miami Tampa Bay Kansas City Seattle Seattle	Miami 4/0 Tampa Bay 11/0 Kansas City 16/0 Seattle 16/3 Seattle 8/4	Club         G/S         Tkl           Miami         4/0         0           Tampa Bay         11/0         7           Kansas City         16/0         3           Seattle         16/3         25           Seattle         8/4         32	Club         G/S         Tkl         So           Miami         4/0         0         0           Miami         4/0         0         0           Tampa Bay         11/0         7         3           Kansas City         16/0         3         2           Seattle         16/3         25         16           Seattle         8/4         32         20	Miami       4/0       0       0       0         Tampa Bay       11/0       7       3       4         Kansas City       16/0       3       2       1         Seattle       16/3       25       16       9         Seattle       8/4       32       20       12	Club         G/S         Fkl         So         Ast         Classifier           Miami         4/0         0         0         0         0         0           Miami         4/0         0         0         0         0         0         0           Tampa Bay         11/0         7         3         4         0.0           Kansas City         16/0         3         2         1         0.0           Seattle         16/3         25         16         9         0.0           Seattle         8/4         3/2         20         12         0.0	Club         G/S         Tkl         So         Ast         UB         Yds           Miami <td< td=""><td>Club         G/S         Tkl         So         Ast         CB         Yds         No           Miami         4/0         0         0         0         0.0         0.0         0<td>Club         G/S         Tkl         So         Ast         CB         Yds         No         Yds           Miami</td><td>Club         G/S         Tkl         So         Ast         Club         Yds         No         Yds         Avg           Miami                   Avg           Miami   </td></td></td<> <td>Club         G/S         Tkl         So         Ast         CB         Yds         No         Yds         Avg         LG           Miami         0         0         0         0.0         0.0         0         0         0.0         <td< td=""><td>Club         G/S         Tkl         So         Ast         Clip         Yds         No         Yds         Avg         LG         TD           Miami         ///         0         0         0.0         0.0         0.0         0         0         0.0         0</td><td>Club         G/S         Tkl         So         Ast         CB         Yds         No         Yds         Avg         LG         TD         PD           Miami           0         0         0.0         0.0         0</td><td>Club         G/S         Tkl         So         Ast         Vds         Vds         Vds         Avg         LG         TD         PD         FF           Miami         -         -         -         -         -         -         -         -         FF           Miami         4/0         0         0         0.0         0.0         0</td><td>Club         G/S         Tkl         So         Ast         QB         Yds         No         Yds         Avg         LG         TD         PD         FF         FR           Miami         4/0         0         0         0.0         0.0         0         0         0.0         0</td></td<></td>	Club         G/S         Tkl         So         Ast         CB         Yds         No           Miami         4/0         0         0         0         0.0         0.0         0 <td>Club         G/S         Tkl         So         Ast         CB         Yds         No         Yds           Miami</td> <td>Club         G/S         Tkl         So         Ast         Club         Yds         No         Yds         Avg           Miami                   Avg           Miami   </td>	Club         G/S         Tkl         So         Ast         CB         Yds         No         Yds           Miami	Club         G/S         Tkl         So         Ast         Club         Yds         No         Yds         Avg           Miami                   Avg           Miami	Club         G/S         Tkl         So         Ast         CB         Yds         No         Yds         Avg         LG           Miami         0         0         0         0.0         0.0         0         0         0.0         0 <td< td=""><td>Club         G/S         Tkl         So         Ast         Clip         Yds         No         Yds         Avg         LG         TD           Miami         ///         0         0         0.0         0.0         0.0         0         0         0.0         0</td><td>Club         G/S         Tkl         So         Ast         CB         Yds         No         Yds         Avg         LG         TD         PD           Miami           0         0         0.0         0.0         0</td><td>Club         G/S         Tkl         So         Ast         Vds         Vds         Vds         Avg         LG         TD         PD         FF           Miami         -         -         -         -         -         -         -         -         FF           Miami         4/0         0         0         0.0         0.0         0</td><td>Club         G/S         Tkl         So         Ast         QB         Yds         No         Yds         Avg         LG         TD         PD         FF         FR           Miami         4/0         0         0         0.0         0.0         0         0         0.0         0</td></td<>	Club         G/S         Tkl         So         Ast         Clip         Yds         No         Yds         Avg         LG         TD           Miami         ///         0         0         0.0         0.0         0.0         0         0         0.0         0	Club         G/S         Tkl         So         Ast         CB         Yds         No         Yds         Avg         LG         TD         PD           Miami           0         0         0.0         0.0         0	Club         G/S         Tkl         So         Ast         Vds         Vds         Vds         Avg         LG         TD         PD         FF           Miami         -         -         -         -         -         -         -         -         FF           Miami         4/0         0         0         0.0         0.0         0	Club         G/S         Tkl         So         Ast         QB         Yds         No         Yds         Avg         LG         TD         PD         FF         FR           Miami         4/0         0         0         0.0         0.0         0         0         0.0         0

POSTSEASON

Tackles Sacks Interceptions

Club	G/S	Tkl	So	Ast	QB	Yds	No	Yds	Avg	LG	TD	PD	FF	FR	Yds
2015 Seattle	2/1	0	0	0	0.0	0.0	0	0	0.0	0	0	0	0	0	0
NFL TOTALS	2/1	0	0	0	0.0	0.0	0	0	0.0	0	0	0	0	0	0

#### McCRAY'S SINGLE-GAME HIGHS

Tackles: 13 vs. Buffalo (11/7/16) Sacks: None Int.: None FF: None FR: 1 at Detroit (11/24/13)

#### ADDITIONAL STATS

Special Teams Tackles: 2013 (5); 2014 (8); 2015 (12), 2016 (2); Career: (27). Postseason: 2015 (1); Career: (1).

## McCRAY'S 2016 SEASON

Atl (10/16): Started at SS in place of Kam Chancellor (groin) and had three tackles. at Ariz (10/23): Started at SS and had season high six tackles (5 solo), including a game-saving tackle in OT at the Seahawks 5-yard line. at NO (10/30): Started third-straight game and tied a career high with 10 tackles (6 solo). Buf (11/7): Set career high with 13 tackles (8 solo).

#### McCRAY'S 2016 GAME-BY-GAME

Game	G/S	т	s	Α	QB	Yds.	QH	Int.	Yds.	PD	FF	FR	Yds.
Games 1-4	4/0			Sp	ecial <sup>-</sup>	Teams	Only						
Atl (10/16)	1/1	3	1	2	0.0	0.0	0	0	0	0	0	0	0
at Ariz (10/23	) 1/1	6	5	1	0.0	0.0	0	0	0	0	0	0	0
at NO (10/30)	1/1	10	6	4	0.0	0.0	0	0	0	0	0	0	0
Buf (11/7)	1/1	13	8	5	0.0	0.0	0	0	0	1	0	0	0
Totals	8/4	32	20	12	0.0	0.0	0	0	0	1	0	0	0



# TONY McDANIEL

6-7

305

Tennessee

Columbia, S.C.

Height Weight College Seasons Born Hometown

#### NFL TRANSACTIONS:

04/30/06:Signed with Jacksonville as undrafted<br/>FA03/20/09:Traded by Jacksonville to Miami04/03/12:Signed with Seattle as UFA08/11/15:Signed with Tampa Bay as UFA08/16/16:Signed with Seattle as UFA

#### NFL CAREER HIGHLIGHTS:

- Recorded 31 tackles (16 solo) in 16 games played with 14 starts in 2014.
- In his first season in Seattle, led all defensive linemen with a career-high 52 tackles (23 solo) and added 2.0 sacks and one fumble recovery in 16 games played with 15 starts. Played in all three postseason games with two starts and tallied four tackles (three solo).
- Originally signed by Jacksonville as an undrafted rookie free agent on April 30, 2006, where he spent three seasons. Traded to Miami on March 20, 2009 and played four seasons with the Dolphins.

## McDANIEL'S NFL RECORD

		Ta	ckle	s	Sa	icks		Interd	eptio	ns					
Club	G/S	Tkl	So	Ast	QB	Yds	No	Yds	Avg	LG	TD	PD	FF	FR	Yds
2006 Jacksonville	11/0	21	15	6	1.0	7.5	0	0	0.0	0	0	0	0	0	0
2007 Jacksonville	4/0	4	4	0	0.0	0.0	0	0	0.0	0	0	0	0	0	0
2008 Jacksonville	10/3	22	15	7	0.5	4.0	0	0	0.0	0	0	0	0	0	0
2009 Miami	16/0	16	13	3	1.5	16.5	0	0	0.0	0	0	1	0	0	0
2010 Miami	15/1	36	30	6	2.5	11.5	0	0	0.0	0	0	3	0	0	0
2011 Miami	12/1	19	13	6	2.5	12.5	0	0	0.0	0	0	2	0	0	0
2012 Miami	11/0	11	6	5	0.5	3.0	0	0	0.0	0	0	1	0	1	0
2013 Seattle	16/15	52	23	29	2.0	16.0	0	0	0.0	0	0	1	0	1	0
2014 Seattle	16/14	31	16	15	0.0	0.0	0	0	0.0	0	0	1	0	0	0
2015 Tampa Bay	14/3	25	13	12	1.0	6.0	0	0	0.0	0	0	1	0	0	0
2016 Seattle	8/5	21	7	14	0.0	0.0	0	0	0.0	0	0	1	0	1	0
NFLTOTALS	133/42	258	155	103	11.5	77.0	0	0	0.0	0	0	11	0	3	0
					POS	TSEA	so	N							
		Ta	ckle	s	Sa	icks		Interd	eptio	ns					
Club	G/S	Tkl	So	Δct	OR	Yds	No	Vde	Δνα	IG	TD	PD	FF	FR	oh V

		10	ICKIC	3	00	UNS		millen	epuo	115					
Club	G/S	Tkl	So	Ast	QB	Yds	No	Yds	Ávg	LG	TD	PD	FF	FR \	∕ds
2013 Seattle	3/2	4	3	1	0.0	0.0	0	0	0.0	0	0	1	0	0	0
2014 Seattle	3/3	10	1	9	0.0	0.0	0	0	0.0	0	0	1	0	1	0
NFLTOTALS	6/5	14	4	10	0.0	0.0	0	0	0.0	0	0	2	0	1	0

# • Posted a career-high 36 tackles (30 solo) and 2.5 sacks in 2010, playing in 15 games with one start. Tied sacks-high the following year in 2011.

NFL 11th, Seahawks 3rd January 20, 1985

- Recorded a career-high 10 tackles (nine solo) vs. Tennessee (11/5/06).
- Ended 2007 and 2008 seasons on injured reserve (wrist and toe, respectively).

**COLLEGE:** Three-year letterman as a defensive tackle at Tennessee and left school following his junior season. Collected 33 career tackles, six for a loss, and one sack. Played in nine games as a junior and finished with 13 tackles. Appeared in 13 games with one start as a sophomore and played in 11 games as a true freshman.

**PERSONAL:** Attended W.J. Keenan High in Columbia, S.C. Earned All-State honors as a senior, recording nearly 100 tackles and 15 sacks as a senior. Majored in arts and sciences. Has two sons, Ataeous and Anthony.

#### McDANIEL'S SINGLE-GAME HIGHS

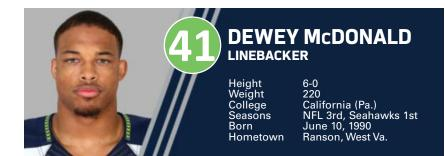
Tackles: 10 vs. Tennessee (11/5/06) Sacks: 1.5 at Buffalo (11/29/9) Int.: None FF: None FR: 1, 3 Times, Last vs. Atlanta (10/16/16)

## **McDANIEL'S 2016 SEASON**

at NYJ (10/2): Started at DT in place of Jarran Reed (hip). Atl (10/16): Had a fumble recovery at the Falcons' 9-yard line that set up a Seahawks TD on the following play.

#### McDANIEL'S 2016 GAME-BY-GAME

Game	G/S	т	s	Α	QB	Yds.	QH	Int.	Yds.	PD	FF	FR	Yds.
Miami (9/11)	1/0	2	0	2	0.0	0.0	0	0	0	0	0	0	0
at L.A. (9/18)	1/0	1	1	0	0.0	0.0	0	0	0	1	0	0	0
SF (9/25)	1/0	2	0	2	0.0	0.0	0	0	0	0	0	0	0
at NYJ (10/2)	1/1	4	0	4	0.0	0.0	0	0	0	0	0	0	0
Atl (10/16)	1/1	3	1	2	0.0	0.0	0	0	0	0	0	1	0
at Ariz (10/23)	1/1	3	3	0	0.0	0.0	0	0	0	0	0	0	0
at NO (10/30)	1/1	5	2	3	0.0	0.0	0	0	0	0	0	0	0
Buf (11/7)	1/1	1	0	1	0.0	0.0	0	0	0	0	0	0	0
Totals	8/5	21	7	14	0.0	0.0	0	0	0	0	0	1	0



#### NFL TRANSACTIONS:

05/12/14: Signed with Indianapolis as undrafted FA 08/30/14: Waived by Indianapolis 09/01/14: Signed to Indianapolis PS 09/29/14: Signed to Indianapolis active roster 10/27/15: Waived by Indianapolis 10/28/15: Claimed by New England 11/12/15: Waived by New England 12/02/15: Signed to Oaklands PS 12/29/15: Signed to Oakland active roster 09/03/16: Traded by Oakland to Seattle

#### NFL CAREER HIGHLIGHTS:

• Has seen action in 15 career games between 2014-15 with Indianapolis (13), New England (1) and Oakland (1). Played in three total games with three different teams in 2015.

• Totaled 13 special teams tackles in 15 games played from 2014-15. Ranked second for the Colts in 2014 with 13 special teams tackles.

· Saw action in three postseason contests for

#### **McDONALD'S NFL RECORD**

		Та	ckle	s	Sa	cks		Inter	eptio	ns					
Club	G/S	Tkl	So	Ast	QB	Yds	No	Yds	Avg	LG	TD	PD	FF	FR	Yds
2014 Indianapolis	12/0	0	0	0	0.0	0.0	0	0	0.0	0	0	0	0	0	0
2015 Indianapolis	1/0	1	0	1	0.0	0.0	0	0	0.0	0	0	0	0	0	0
New England	1/0	0	0	0	0.0	0.0	0	0	0.0	0	0	0	0	0	0
Oakland	1/0	0	0	0	0.0	0.0	0	0	0.0	0	0	0	0	0	0
2016 Seattle	6/0	0	0	0	0.0	0.0	0	0	0.0	0	0	0	0	0	0
NFL TOTALS	21/0	1	0	1	0.0	0.0	0	0	0.0	0	0	0	0	0	0
					POS	TSEA	so	N							
		Ta	ckle	s	Sa	cks		Inter	eptio	ns					

		Ta	ackle	s	Sa	cks		Inter	ceptio	ns					
Club	G/S	Tkl	So	Ast	QB	Yds	No	Yds	Avg	LG	TD	PD	FF	FR	Yds
2014 Indianapolis	3/0	0	0	0	0.0	0.0	0	0	0.0	0	0	0	0	0	0
NFL TOTALS	3/0	0	0	0	0.0	0.0	0	0	0.0	0	0	0	0	0	0

#### McDONALD'S SINGLE-GAME HIGHS

Tackles: 1 vs. New Orleans (10/25/15) Sacks: None Int.: None FF: None FR: None

#### ADDITIONAL STATS

Special Teams Tackles: 2014 (13), 2015 (0), 2016 (1); Career: 14.

Indianapolis in 2014 and totaled two special teams stops.

**COLLEGE:** Started at Fairmont State before transferring to California University (Pa.). Tallied a career-best 89 tackles, six tackles for loss, three interceptions (all returned for TDs) and eight passes defensed at California. Named a Don Hansen All-American third-team choice, *D2football.com* All-American honorable mention selection, Don Hansen first-team All-Super Region One choice, first-team All-Daktronics Super Region One selection and first-team PSAC West choice.

**PERSONAL:** Attended Jefferson High School in Shenandoah Junction, West Va., where he was a three-time all-conference and all-area pick. Named the *Martinsburg Journal* Defensive Player of the Year as a junior. Recorded 17 interceptions and more than 1,500 yards and 22 TDs during high school career. Won state championships in the high jump, long jump and as a member of the 4x100 relay.

#### McDONALD'S 2016 SEASON

Mia (9/11): Inactive. at LA (9/18): Inactive. SF (9/25): Active for first time of the season and saw action on special teams. at NYJ (10/2): Saw action on special teams. at NO (10/30): Saw action on special teams. Buf (11/7): Saw action on special teams.

#### McDONALD'S 2016 GAME-BY-GAME

Game	G/S	т	S	Α	QB	Yds.	QH	Int.	Yds.	PD	FF	FR	Yds.
Games 1-2	0/0			In	active								
Games 3-8	6/0			Sp	becial	Teams	Only						
Totals	6/0	0	0	0	0.0	0.0	0	0	0	0	0	0	0



## McEVOY'S 2016 SEASON

Mia (9/11): Saw first-career action. at LA (9/18): Inactive. SF (9/25): Saw action at WR but did not have a reception. at NYJ (10/2): Had first-career reception - a 42-yard TD. at Ariz (10/23): Created the Seahawks only score in regulation after blocking a punt with 4:44 remaining in the game. Was recovered at the Cardinals 27-yard line and led to a game-tying FG. at NO (10/30): Saw action at WR, but the former Wisconsin QB had a 43-yard double pass completion to C.J. Prosise to the Saints' 2-yard line setting up a Christine Michael TD run on the next play.

<b>2016</b> 9/11 9/18	<b>Opponent</b> Miami at L.A.	<b>No</b> 0	Yds 0 nactive	<b>Avg</b> 0.0	<b>LG</b> 0	<b>TD</b> 0
9/25	San Francisco	0	0	0.0	0	0
10/2	at N.Y. Jets	1	42	42.0	42t	1
10/16	Atlanta	1	17	17.0	17	0
10/23	at Arizona	1	10	10.0	10	0
10/30	at New Orleans	0	0	0.0	0	0
11/7	Buffalo	0	0	0.0	0	0
TOTAL	.S (7/0)	3	69	23.	42t	1

Additional Stats: Special Teams - Blocked punt 1. Passing - (1/1 - 43 yards).



## CASSIUS MARSH DEFENSIVE END/LINEBACKER

Height 6-4 Weight 245 College UCLA Seasons NFL 3rd, Seahawks 3rd Born July 7, 1992 Hometown Simi Valley, Calif.

## MARSH'S NFL RECORD

	Tackles G/S Tkl So A			5	Sa	icks		Interd	eptio	ns					
Club	G/S	Tkl	So	Ast	QB	Yds	No	Yds	Avg	LG	TD	PD	FF	FR	Yds
2014 Seattle	5/0	5	1	4	0.0	0.0	0	0	0.0	0	0	0	0	0	0
2015 Seattle	16/0	18	12	6	0.0	0.0	0	0	0.0	0	0	0	0	0	0
2016 Seattle	8/1	7	5	2	2.0	22.0	0	0	0.0	0	0	0	1	0	0
NFL TOTALS	29/1	30	18	12	2.0	22.0	0	0	0.0	0	0	0	1	0	0
				F	os	TSEA	SO	N							
		Tac	kles		Sa	cks		Inter	rcepti	ons					
Club	G/S	rki s	So .	Ast	QB	Yds	No	Yds	Avg	LG	TD	PD	FF	FR	Yds
2015 Seattle	2/0	1	0	1	0.0	0.0	0	0	0.0	0	0	0 (	0	0	0
NFL TOTALS	2/0	1	0	1	0.0	0.0	0	0	0.0	0	0	) 0	0	0	0

#### MARSH'S SINGLE-GAME HIGHS

Tackles: 4 vs. Denver (9/21/14) Sacks: 1, 2 Times, Last vs. Atlanta (10/16/16) Int.: None FF: 1 vs. Miami (9/11/16) FR: None

#### **ADDITIONAL STATS**

Special Teams Tackles: 2015 (10); 2016 (3, blocked kick) Career: (13, blocked kick). Postseason: 2015 (1); Career: (1).

#### MARSH'S 2016 SEASON

Mia (9/11): Posted first-career sack and FF on the next to the last play of the game. Also posted three special teams tackles and blocked a 27-yard field goal in a 2-point Seahawks win. Atl (10/16): Posted second-career sack. at Ariz (10/23): Made first-career start at OLB and had one solo stop.

#### MARSH'S 2016 GAME-BY-GAME

Game	G/S	т	s	Α	QB	Yds.	QH	Int.	Yds.	PD	FF	FR	Yds.
Miami (9/11)	1/0	1	1	0	1.0	9.0	0	0	0	0	1	0	0
at L.A. (9/18)	1/0	0	0	0	0.0	0.0	0	0	0	0	0	0	0
SF (9/25)	1/0	1	0	1	0.0	0.0	0	0	0	0	0	0	0
at NYJ (10/2)	1/0	2	2	0	0.0	0.0	0	0	0	0	0	0	0
Atl (10/16)	1/0	2	1	1	1.0	13.0	1	0	0	0	0	0	0
at Ariz (10/23)	1/1	1	1	0	0.0	0.0	0	0	0	0	0	0	0
at NO (10/30)	1/0	0	0	0	0.0	0.0	0	0	0	0	0	0	0
Buf (11/7)	1/0	0	0	0	0.0	0.0	0	0	0	0	0	0	0
Totals	8/1	7	5	2	2.0	22.0	1	0	0	0	1	0	0



# TERRENCE MAGEE RUNNING BACK

Born

Height 5-9 220 Weight LSU College NFL 2nd, Seahawks 1st Seasons March 16, 1993 Hometown Covington, La.

Mauck in 2003 when he led the Tigers to the NationalTitle. Since then, the player who most

represents what it means to be an LSUTiger -

on and off the field - is awarded the No. 18. In

2014, he saw action in 13 games (one start),

finishing with 571 rushing yards and three

touchdowns on 112 carries (5.1 avg.). Ranked

second on the team with 626 rushing yards

and eight touchdowns as a junior in 2013, see-

ing action in all 13 contests. Ran for 100-plus

yards in three games, including a career-high

149 yards (including a career-long 65 yarder)

against Texas A&M. Played in nine games (no

rushing yards) as a sophomore in 2012. As a

true freshman in 2011, saw action in five

games, rushing seven times. Graduated from

PERSONAL: Prepped at Franklinton (La.) High

School, where as a QB, led team to a 14-1 record and the 2010 Louisiana 4A State

Championship. Passed for 2,634 yards and 35

TDs and rushed for 1,370 yards and 19 touch-

downs on 161 carries that season. Honored as

the Louisiana 4A Most Outstanding Offensive

Player of the Year and was named the 2010 Warrick Dunn Award honoree as WAFB's

Sportsline Player of the Year. Also earned hon-

orable mention 4A All-State accolades in base-

ball as a senior when he pitched and played

LSU with a degree in sports administration.

#### NFL TRANSACTIONS:

05/08/15: Signed with Baltimore as undrafted FA 09/05/15: Waived by Baltimore 09/08/15: Signed as a FA by Baltimore 09/22/15: Waived by Baltimore 09/24/15: Signed to Baltimore PS 10/17/15: Signed to Baltimore active roster 10/26/15: Waived by Baltimore 10/28/15: Signed to Baltimore PS 11/28/15: Released from Baltimore PS 12/02/15: Signed to Baltimore PS 12/15/15: Signed to Baltimore active roster 05/06/16: Waived by Baltimore 06/07/16: Signed as a FA by Los Angeles 09/03/16: Waived by Los Angeles 09/04/16: Signed to Los Angeles PS 09/08/16: Released from Los Angeles PS 09/21/16: Signed to Seattle PS 09/24/16: Signed to Seattle active roster

#### NFL CAREER HIGHLIGHTS:

• Saw action in four games with Baltimore in 2015 where he spent time on the active roster and on the practice squad for most of the season.

COLLEGE: Played in 40 games (one start) in four years with the Tigers, rushing for 1,330 yards and 12 touchdowns, netting 24 receptions for 271 yards. As a senior, was given the honor of wearing the coveted No. 18 jersey. The No. 18 tradition started with QB Matt

#### **MAGEE'S NFL RECORD**

						R	eceivir	ng					
	Club G/S Att Yds Avg LG TD No Yds Avg LG TD												
2015	Baltimore	4/0	2	5	2.5	4	0	1	2	2.0	2	0	
2016	Seattle	1/0	3	12	4.0	5	0	0	0	0.0	0	0	
NFLTOTALS 5/0 5 17 3.4 5 0 1 2 2.0 2 0											0		

#### MAGEE'S SINGLE-GAME HIGHS

#### Rushina

Rush Attempts: 3 vs. San Francisco (9/25/16) Rush Yards: 12 vs. San Francisco (9/25/16) Longest Rush: 5, vs. San Francisco (9/25/16) Most Rush TDs: None

#### Receiving Most Rec.: 1 vs. Kansas City (12/20/15)

Most Rec. Yards: 2 vs. Kansas City (12/20/15) Longest Reception: 2 vs. Kansas City (12/20/16) Most Rec. TDs: None

centerfield.

## **MAGEE'S 2016 SEASON**

Signed to the practice squad September 21. Signed to the 53-man roster September 24. Released September 28 after the team signed C.J. Spiller. SF (9/25): Saw action in first game for Seattle and carried three times for 12 vards.

		F	Rushing					Receivi	ing			
2016 Opponent	Att	Yds	Avg	LG	TD	Rec	Yds	Avg	ĽG	TD	Total	
Weeks 1-2	N	lot on	roster									
09/25 San Francisco	3	12	4.0	5	0	0	0	0.0	0	0	12	
TOTALS (1/0)	3	12	4.0	5	0	0	0	0.0	0	0	12	



# **MICHAEL'S 2016 SEASON**

at LA (9/18): Led team in rushing with 60 yards on 10 carries. Also set career highs with three receptions, 26 yards and a long catch of 13 yards. SF (9/25): Scored first career TD on a 41-yard run on the game's third play from scrimmage. Also rushed for a career-best 106 yards on a careerhigh 20 carries. at NYJ (10/2): Had a career-best five receptions for a career-best 32 yards and posted first-career receiving TD on a 6-yard pass. Atl (10/16): Recorded two rushing TDs for the second time in three games.

			F	Rushing					Receivi	ng		
2016	Opponent	Att	Yds	Avg	LG	TD	Rec	Yds	Avg	ĽG	TD	Total
09/11	Miami	15	66	4.4	16	0	2	5	2.5	5	0	71
09/18	at L.A.	10	60	6.0	16	0	3	26	8.7	13	0	86
09/25	San Francisco	20	106	5.3	41t	2	2	5	2.5	5	0	111
10/2	at N.Y. Jets	18	58	3.2	10	0	5	32	6.4	9	1	90
10/16	Atlanta	18	64	3.6	21	2	3	19	6.3	9	0	83
10/23	at Arizona	16	52	3.3	10	0	3	3	1.0	6	0	55
10/30	at New Orleans	10	40	4.0	10	1	1	2	2.0	2	0	42
11/7	Buffalo	5	1	0.2	3t	1	0	0	0.0	0	0	1
TOTAL	S (8/7)	112	447	4.0	41t	6	19	92	4.8	13	1	538

## **MICHAEL'S NFL RECORD**

				Rus	shing				R	eceivir	ng	
	Club	G/S	Att	Yds	Avg	LG	TD	No	Yds	Avg	LG	TD
2013	Seattle	4/0	18	79	4.3	13	0	0	0	0.0	0	0
2014	Seattle	10/0	34	175	5.1	45	0	1	12	12.0	12	0
2015	Dallas	5/0	15	51	3.4	13	0	1	2	2.0	2	0
	Seattle	3/2	39	192	4.9	45	0	2	14	7.0	11	0
2016	Seattle	8/7	112	447	4.0	41t	6	19	92	4.8	13	1
NFL	OTALS	30/9	218	944	4.3	45	6	23	120	5.2	13	1
					POST	SEAS	SON		_			

				-	001								
				Rus	shing				R	eceivin	g		
	Club	G/S	Att	Yds	Avg	LG	TD	No	Yds	Avg.	LG	TD	
2013	Seattle				Īr	nactive	;						
2014	Seattle	0/0	0	0	0.0	0	0	0	0	0.0	0	0	
2015	Seattle	2/1	21	70	3.3	13	0	1	14	14.0	14	0	
NFL T	OTALS	2/1	21	70	3.3	13	0	1	14	14.0	14	0	

#### MICHAEL'S SINGLE-GAME HIGHS

Rushing


Rush Attempts: 20 vs. San Francisco (9/25/16) Rush Yards: 106 vs. San Francisco (9/25/16) Longest Rush: 45, 2 Times, Last at Arizona (1/3/16) Longest Reception: 13 at L.A. (9/18/16) Most Rush TDs: 2, 2 Times, Last vs. Atl (10/16/16)

Receiving

Most Rec.: 5 at NY Jets (10/2/16) Most Rec. Yards: 32 at NY Jets (10/2/16) Most Rec. TDs: 1 at NY Jets (10/2/16)

## **MICHAEL'S GAME-BY-GAME**

			R	ushina					Receivi	na			
2013	Opponent		Yds	Avg	LG	TD	Rec	Yds	Avg	ĽG	TD	Total	
9/8	at Carolina		id Not	Play					-				
9/15	San Francisco		nactive			_	-			-	_	_	
9/22	Jacksonville	9	37	4.1	11	0	0	0	0.0	0	0	0	
9/29 10/6	at Houston at Indianapolis		oid Not Special∃		Only								
10/0	Tennessee		id Not		Only								
10/17	at Arizona		Did Not										
10/28	at St. Louis		id Not										
11/3	Tampa Bay	h	nactive										
11/10	at Atlanta	8	33	4.1	13	0	0	0	0.0	0	0	0	
11/17	Minnesota	1	.9	9.0	9	0	0	0	0.0	0	0	0	
12/2 12/8	New Orleans at San Francisco		nactive										
12/8	at NY Giants		nactive nactive										
12/13	Arizona		Did Not	Plav									
12/29	St. Louis		nactive	,									
TOTAL	S (4/0)	18	79	4.4	13	0	0	0	0.0	0	0	0	
1/11	New Orleans		nactive		-	-	-	-		-	-	-	
1/19	San Francisco		nactive										
2/2	Denver		nactive										
PLAYO	FFS (0/0)	0	0	0.0	0	0	0	0	0.0	0	0	0	
	<b>•</b> •		R			 TD			Receivi			<b>T</b>	
2014 Games	Opponent		Yds nactive	Avg (hame	LG	TD	Rec	Yds	Avg	LG	TD	Total	
Games			nactive	liains	unig)								
10/19	at St. Louis	2	5	2.5	3	0	0	0	0.0	0	0	5	
10/26	at Carolina	4	12	3.0	6	Ō	Ō	Ō	0.0	Ō	Ō	12	
11/02	Oakland	4	16	4.0	8	0	0	0	0.0	0	0	16	
11/09	NY Giants	4	71	17.8	45	0	0	0	0.0	0	0	71	
11/16	at Kansas City	1	-2	-2.0	-2	0	0	0	0.0	0	0	-2	
11/23 11/27	Arizona at San Francisco	3	id Not 10	3.3	8	0	1	12	12.0	12	0	22	
12/07	at Philadelphia	6	32	5.3	11	Ő	ò	0	0.0	0	õ	32	
12/14	San Francisco	1	1	1.0	1	õ	Õ	Õ	0.0	Ő	Õ	1	
12/21	at Arizona	8	28	3.5	15	0	0	0	0.0	0	0	28	
12/28	St. Louis	1	2	2.0	2	0	0	0	0.0	0	0	2	
	S (10/0)	34	175	5.1	45	0	1	12	12.0	12	0	187	
1/10	Carolina		oid Not										
1/18 2/1	Green Bay New England		Did Not Did Not										
-	FFS (0/0)	0	0	0.0	0	0	0	0	0.0	0	0	0	
	,	-	-		-	-	-	-		-	-	-	
0045	0		R			 TP	 D		Receivi	•		T- / 1	
2015	Opponent	Att	Yds	Avg	LG	TD	Rec	Yds	Avg	LG	TD	Total	
With D 10/4	allas at New Orleans	1	-1	-1.0	-1	0	0	0	0.0	0	0	-1	
10/4 10/11	New England	1	-1	-1.0 6.0	-1 6	0	0	0	0.0	0	0	-1	
10/11	at N.Y. Giants	5	18	6.0 3.6	13	0	1	2	2.0	2	0	20	
11/1	Seattle	5	20	4.0	9	0	0	0	0.0	0	0	20	
11/15	at Tampa Bay	3	8	2.7	4	0	ő	0	0.0	Ő	õ	8	
With S	' '	5	-		•	·	5	5	0.0	Ũ	5	0	
12/20	Cleveland	16	84	5.3	10	0	0	0	0.0	0	0	84	
12/27	St. Louis	6	6	1.0	5	0	2	14	7.0	11	0	20	
1/3	at Arizona	17	102	6.0	45	0	0	0	0.0	0	0	102	
TOTAL	S (8/2)	54	243	4.5	45	0	3	16	5.3	11	0	259	
1/10	at Minnesota	21	70	3.3	13	0	1	14	14.0	14	0	84	
1/17	at Carolina	0	0	0.0	0	0	0	0	0.0	0	0	0	
PLAYO	FF TOTALS (2/1)	21	70	3.3	13	0	1	14	14.0	14	0	84	



# DAMONTRE MOORE

Height6-4Weight260CollegeTexas A&MSeasonsNFL 4th, Seahawks 1stBornSeptember 11, 1992HometownGarland, Texas

#### NFL TRANSACTIONS:

04/25/13: Drafted by NY Giants (3rd round, 81st) 12/11/15: Waived by NY Giants 12/15/15: Claimed off waivers by Miami 05/02/16: Waived by Miami 05/09/16: Signed as FA by Oakland 08/05/16: Waived by Oakland 11/01/16: Signed as FA by Seattle

#### NFL CAREER HIGHLIGHTS:

• Career totals entering 2016 include 45 games played 50 tackles (36 solo), 9.5 sacks, one forced fumble, one fumble recovery and five passes defensed.

• Made mark on special teams, totaling 16 special teams tackles and two blocked punts over his first three seasons.

• Has posted two career multi-sack games, both with NY Giants.

• Racked up a career-high 24 tackles and 5.5 sacks for the Giants in 2014.

**COLLEGE:** Played in 38 games with 23 starts in three seasons at Texas A&M. Had 13 starts at defensive end and 10 at right outside linebacker. Career totals include 197 tackles (116 solo). His 26.5 sacks rank sixth in school history. Also had 45 stops for losses of 205 yards. Registered 13 quarterback pressures, blocked two kicks, gained eight yards on an INT return,

recovered a fumble and posted three passes defensed. Also forced eight fumbles. In 2012, started all 13 games and was a consensus first-team All-American selection (Walter Camp, American Football Coaches Association, ESPN.com, Max Emfinger CFB, Football Writers Association). Finalist for the Ted Hendricks Defensive End Award and a semi-finalist for the Lombardi and Chuck Bednarik Awards. Also named first-team All-SEC and was a two-time conference Defensive Lineman of the Week choice. Credited with 85 tackles (57). His 12.5 sacks for minus 70 yards placed him third in the league and ninth in the nation. In 2011, played in 12 games with 10 starts. Finished fourth on the team with 72 tackles (41) and second in the league with 8.5 sacks. In 2010, played in 13 games and posted 40 tackles (18), including 5.5 sacks for minus 38 yards. Also contributed an INT and a teamhigh three forced fumbles. Majored in communications.

**PERSONAL:** Attended Rowlett (Texas) High School and earned All-State honorable mention from the Associated Press and was a firstteam All-Area honoree by The Dallas Morning News after recording 66 tackles and six sacks as a senior. Earned All-America honors from Max Emfinger and was a Super Prep Southwest Team pick that year. Collected 41 tackles as a junior.

## **MOORE'S NFL RECORD**

		٦	ackl	es	Sa	cks	I	Interd	eptio	ns					
Club	G/S	Tkl	So	Ast	QB	Yds	No	Yds	Avg	LG	TD	PD	FF	FR	Yds
2013 NY Giants	15/0	5	3	2	0.0	0.0	0	0	0.0	0	0	1	1	0	0
2014 NY Giants	16/0	24	18	6	5.5	35.0	0	0	0.0	0	0	3	0	0	0
2015 NY Giants	11/0	17	12	5	3.0	16.0	0	0	0.0	0	0	0	1	1	0
Miami	3/0	4	3	1	1.0	8.0	0	0	0.0	0	0	1	0	0	0
2016 Seattle	1/0	3	2	1	0.0	0.0	0	0	0.0	0	0	0	0	0	0
NFL TOTALS	46/0	53	38	15	9.5	59.0	0	0	0.0	0	0	5	2	1	0

### MOORE'S SINGLE-GAME HIGHS

 Tackles: 5, 3 Times, Last vs. NY Jets (12/6/15)
 FF: 1, 2 Times, Last vs. San Francisco (10/11/15)

 Sacks: 2.0, 2 Times, Last vs. San Francisco (10/11/15)
 FR: 1, at Philadelphia (10/19/15)

 INT: None
 FR: 1, at Philadelphia (10/19/15)

#### ADDITIONAL STATS

Special Teams Tackles: 2013 (8), 2014 (8): Career: (16). Punt Blocks: 2013 (1), 2014 (1): Career: (2).

## MOORE'S 2016 SEASON

Signed with Seattle November 1. **Buf (11/7):** Saw action in first game of the season and registered three tackles (2 solo), including two for loss.

#### MOORE'S 2016 GAME-BY-GAME

Game	G/S	т	S	Α	QB	Yds.	QH	Int.	Yds.	PD	FF	FR	Yds.
Buf (11/7)	1/0	3	2	1	0.0	0.0	0	0	0	0	0	0	0
Totals	1/0	3	2	1	0.0	0.0	0	0	0	0	0	0	0



# MIKE MORGAN

Height Weight College Seasons Born Hometown

6-3 235 Southern California NFL 6th, Seahawks 6th January 16, 1988 Dallas, Texas

## **MORGAN'S NFL RECORD**

		Ta	ckles		Sa	cks		Interd	eptio	ns					
Club	G/S										TD	PD	FF	FR \	۲ds
2011 Seattle	5/0	0	0	0	0.0	0.0	0	0	0.0	0	0	0	0	0	0
2012 Seattle	16/1	12	6	6	0.0	0.0	0	0	0.0	0	0	0	0	0	0
2013 Seattle	16/0	5	3	2	0.0	0.0	0	0	0.0	0	0	0	0	0	0
2014 Seattle	16/0	4	4	0	0.0	0.0	0	0	0.0	0	0	0	0	0	0
2015 Seattle	14/2	11	7	4	1.0	4.0	0	0	0.0	0	0	0	0	0	0
2016 Seattle	4/1	2	1	1	0.0	0.0	0	0	0.0	0	0	0	0	0	0
NFL TOTALS	71/4	34	21	13	1.0	4.0	0	0	0.0	0	0	0	0	0	0

					F	POS	TSEA	SO	N							
			Ta	ckles	5	Sa	cks		Interd	eptio	ns					
	Club	G/S	Tkl	So	Ast	QB	Yds	No	Yds	Ávg	LG	TD	PD	FF	FR	Yds
2012	Seattle	2/0	0	0	0	0.0	0.0	0	0	0.0	0	0	0	0	0	0
2013	Seattle	3/0	0	0	0	0.0	0.0	0	0	0.0	0	0	0	0	0	0
2014	Seattle	3/0	0	0	0	0.0	0.0	0	0	0.0	0	0	0	0	0	0
2015	Seattle	2/0	0	0	0	0.0	0.0	0	0	0.0	0	0	0	0	0	0
NFLT	OTALS	10/0	0	0	0	0.0	0.0	0	0	0.0	0	0	0	0	0	0

### MORGAN'S SINGLE-GAME HIGHS

FF: None

FR: None

Tackles: 6 vs. N.Y. Jets (11/11/12) Sacks: 1.0 vs. Carolina (10/18/15) Int.: None

#### **ADDITIONAL STATS**

Special Teams Tackles: 2012 (7); 2013 (6), 2015 (6), 2016 (2); Career: (21). Postseason Special Teams Tackles: 2012 (1), 2015 (1); Career: (2).

## **MORGAN'S 2016 SEASON**

Placed on injured reserve (core) October 3. Mia (9/11): Didn't start when team opened in nickel. at LA (9/18): Started at OLB.

#### MORGAN'S 2016 GAME-BY-GAME

Game	G/S	т	S	Α	QB	Yds.	QH	Int.	Yds.	PD	FF	FR	Yds.
Miami (9/11)	1/0	0	0	0	0.0	0.0	0	0	0	0	0	0	0
at L.A. (9/18)	1/1	1	1	0	0.0	0.0	0	0	0	0	0	0	0
SF (9/25)	1/0	1	0	1	0.0	0.0	0	0	0	0	0	0	0
at NYJ (10/2)	1/0	0	0	0	0.0	0.0	0	0	0	0	0	0	0
Totals	4/1	2	1	1	0.0	0.0	0	0	0	0	0	0	0



# REES ODHIAMBO


Height 6-4 Weight 315 College Boise State NFL Seasons Rookie Born September 23, 1992 Hometown Mansfield, Texas Pronunciation oh-dee-OHM-boh

## **ODHIAMBO'S NFL RECORD**

Year	Team	_	GP/GS	Postseason
2016	Seattle	_	1/0	
NFLT	OTALS	—	1/0	

## **ODHIAMBO'S 2016 SEASON**

Mia (9/11): Inactive. at LA (9/18): Saw first-career action on special teams. SF (9/25): Inactive. at NYJ (10/2): Inactive. Atl (10/16): Inactive. at Ariz (10/23): Inactive. at NO (10/30): Did not play. Buf (11/7): Inactive.



# **KEVIN PIERRE-LOUIS** LINEBACKER

Height Weight College Seasons Born Hometown

6-0 230 Boston College NFL 3rd, Seahawks 3rd October 7, 1991 Norwalk, Conn.

## **PIERRE-LOUIS' NFL RECORD**

		Та	ckles	5	Sa	cks		Interd	eptio	ns					
Club	G/S	Tkl	So	Ast	QB	Yds	No	Yds	Ávg	LG	TD	PD	FF	FR	Yds
2014 Seattle	7/0	10	7	3	0.0	0.0	0	0	0.0	0	0	0	0	0	0
2015 Seattle	14/1	12	3	9	0.0	0.0	0	0	0.0	0	0	1	0	0	0
2016 Seattle	6/0	2	0	2	0.0	0.0	0	0	0.0	0	0	0	0	0	0
NFL TOTALS	27/1	24	10	14	0.0	0.0	0	0	0.0	0	0	1	0	0	0
				F	POS'	TSEA	SO	N							
		Ta	ckles	5	Sa	cks		Interd	eptio	ns					
Club	G/S	Tkl	So	Ast	QB	Yds	No	Yds	Avg	LG	TD	PD	FF	FR	Yds
2015 Seattle	1/0	0	0	0	0.0	0.0	0	0	0.0	0	0	0	0	0	0
NFL TOTALS	1/0	0	0	0	0.0	0.0	0	0	0.0	0	0	0	0	0	0

#### PIERRE-LOUIS' SINGLE-GAME HIGHS

Tackles: 11 vs. Carolina (10/18/15) Sacks: None Int.: None

FF: None FR: None

#### **ADDITIONAL STATS**


Special Teams Tackles: 2015 (6), 2016 (4); Career: (10). Postseason Special Teams Tackles: 2015 (1); Career: (1).

## PIERRE-LOUIS' 2016 SEASON

Mia (9/11): Saw limited action at LB when KJ Wright exited the game. Had one special teams tackle. Atl (10/16): Didn't start, but took over the role at OLB in place of Mike Morgan (IR). at Ariz (10/23): Inactive (ankle). at NO (10/30): Inactive (ankle). Buf (11/7): Returned from ankle injury and had a special teams tackle.

#### PIERRE-LOUIS' 2016 GAME-BY-GAME

Game	G/S	т	S	Α	QB	Yds.	QH	Int.	Yds.	PD	FF	FR	Yds.
Miami (9/11)	1/0	0	0	0	0.0	0.0	0	0	0	0	0	0	0
Games 2-4	3/0	Spe	ecial	Tear	ns Or	ly							
Atl (10/16)	1/0	2	0	2	0.0	0.0	0	0	0	0	0	0	0
at Ariz (10/23)	)	Ina	ctive	(an	kle)								
at NO (10/30)		Ina	ctive	(an	kle)								
Buf (11/7)	1/0	Spe	ecial	Tear	ns On	ly							
Totals	6/0	2	0	2	0.0	0.0	0	0	0	0	0	0	0



## **TYVIS POWELL** SAFETY

Hometown

6-3 211 **Ohio State** Rookie February 16, 1994 Bedford, Ohio

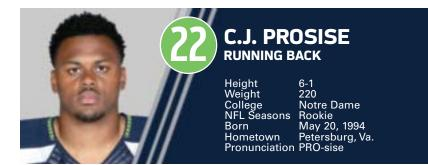
## **POWELL'S 2016 SEASON**

Mia (9/11): Saw action in first-career game on special teams and had a tackle. at LA (9/18): Saw action on special teams and had a tackle. SF (9/25): Inactive. at NYJ (10/2): Inactive. Atl (10/16): Saw action on special teams. at Ariz (10/23): Saw action on special teams. at NO (10/30): Saw action on special teams.

#### POWELL'S 2016 GAME-BY-GAME

Game	G/S	т	s	Α	QB	Yds.	ΩН	Int.	Yds.	PD	FF	FR	Yds.
Games 1-2	2/0				Spe	cial Tea	ms Or	nly					
Games 3-4	0/0				Inac	tive							
Atl (10/16)	1/0				Spe	cial Tea	ms Or	nly					
at Ariz (10/23)	1/0				Spe	cial Tea	ms Or	ıly					
at NO (10/30)	1/0				Spe	cial Tea	ms Or	ılý					
Buf (11/7)	1/0				Spe	cial Tea	ms Or	ıly					
Totals	6/0	0	0	0	0.0	0.0	0	0	0	0	0	0	0

Additional Stats: Special Teams Tackles (2).



## **PROSISE'S 2016 SEASON**

Mia (9/11): Saw action in first-career game. Did not finish the game with an injured wrist. at LA (9/18): Inactive (wrist). SF (9/25): Inactive (wrist). at NYJ (10/2): Inactive (wrist). Atl (10/16): Inactive (wrist). at NO (10/30): Saw most action of the season and led team with 80 receiving yards.

			F	Rushing					Receivi	ng			
2016	Opponent	Att	Yds	Avg	LG	TD	Rec	Yds	Avg	ĽG	TD	Total	
09/11	Miami	1	-2	-2.0	-2	0	1	13	13.0	13	0	11	
Games	s 2-5		Ir	nactive	(wrist)								
10/23	at Arizona	1	0	0.0	0	0	2	17	8.5	9	0	17	
10/30	at New Orleans	4	23	5.8	8	0	4	80	20.0	43	0	103	
11/7	Buffalo	3	9	3.0	4	0	1	6	6.0	6	0	15	
TOTAL	S (4/0)	9	30	3.3	8	0	8	116	14.5	43	0	146	



## **RAWLS' NFL RECORD**

					Rushir	ıg			R	eceiving	3	
Club	Team	G/S	Att	Yds	Avg	LG	TD	No	Yds	Avg	LG	TD
2015	Seattle	13/7	147	830	5.6	69t	4	9	76	8.4	31t	1
2016	Seattle	2/1	19	25	1.3	8	0	6	41	6.8	11	0
NFLT	OTALS	15/8	166	855	5.2	69t	4	15	117	7.8	31t	1

## Rushing

## RAWLS' SINGLE-GAME HIGHS

Rush Attempts: 30 vs. San Francisco (11/22/15) Rush Yards: 209 vs. San Francisco (11/22/15) Longest Rush: 69t at Cincinnati (10/11/15) Most Rush TDs: 1, 4 Times, Last at Min (12/6/15) Receiving Most Rec.: 3, 3 Times, Last at L.A. (9/18/16) Most Rec. Yards: 46 vs. San Francisco (11/22/15) Longest Reception: 31t vs. San Francisco (11/22/15) Most Rec. TDs: 1 vs. San Francisco (11/22/15)

# **RAWLS' 2016 SEASON**

Mia (9/11): Saw action in first game since injuring his ankle in 2015. at LA (9/18): Started but did not play in the second half after injuring his fibula. SF (9/25): Inactive (fibula).

			F	Rushing					Receivi	ing		
2016	Opponent	Att	Yds	Avg	LG	TD	Rec	Yds	Avg	ĽG	TD	Total
9/11	Miami	12	32	2.7	8	0	3	26	8.7	11	0	58
9/18	at L.A.	7	-7	-1.0	-11	0	3	15	5.0	11	0	8
Games 3-8 Inactive (fibula)												
TOTAL	S (2/1)	19	25	1.3	8	0	6	41	6.8	11	0	66

## **RAWLS' GAME-BY-GAME**

						Receivi	ng					
2015	Opponent	Att	Yds	Avg	LG	TD	Rec	Yds	Avg	ĽG	TD	Total
9/13	at St. Louis	2	5	2.5	4	0	0	0	0.0	0	0	5
9/20	at Green Bay	0	0	0.0	0	0	0	0	0.0	0	0	0
9/27	Chicago	16	104	6.5	21	0	0	0	0.0	0	0	104
10/5	Detroit	17	48	2.8	10	0	1	-1	-1.0	-1	0	47
10/11	at Cincinnati	23	169	7.3	69t	1	0	0	0.0	0	0	169
10/18	Carolina	1	8	8.0	8	0	0	0	0.0	0	0	8
10/22	at San Francisco	6	32	5.3	17	0	2	9	4.5	5	0	41
11/1	at Dallas	4	10	2.5	7	0	0	0	0.0	0	0	10
11/15	Arizona	2	19	9.5	13	0	0	0	0.0	0	0	19
11/22	San Francisco	30	209	7.0	30	1	3	46	15.3	31t	1	255
11/29	Pittsburgh	21	81	3.9	17	1	0	0	0.0	0	0	81
12/6	at Minnesota	19	101	5.3	20	1	3	22	7.3	9	0	123
12/13	at Baltimore	6	44	7.3	16	0	0	0	0.0	0	0	44
TOTAL	S (13/7)	147	830	5.6	69t	4	9	76	8.4	31t	1	906



## **REED'S 2016 SEASON**

Mia (9/11): Started first-career game and had two tackles and two passes defensed. SF (9/25): Had three assisted tackles. at NYJ (10/2): Inactive (hip). Atl (10/16): Returned to action and totaled three tackles (1 solo), including first-career sack and two QB hits.

## REED'S 2016 GAME-BY-GAME

Game	G/S	т	S	Α	QB	Yds.	QH	Int.	Yds.	PD	FF	FR	Yds.
Miami (9/11)	1/1	2	0	2	0.0	0.0	0	0	0	2	0	0	0
at L.A. (9/18)	1/1	2	1	1	0.0	0.0	0	0	0	0	0	0	0
SF (9/25)	1/1	3	0	3	0.0	0.0	0	0	0	0	0	0	0
at NYJ (10/2)			Ina	ctive	e (hip)	)							
Atl (10/16)	1/0	3	1	2	1.0	0.0	2	0	0	0	0	0	0
at Ariz (10/23)	1/0	1	1	0	0.0	0.0	0	0	0	0	0	0	0
at NO (10/30)	1/0	3	1	2	0.0	0.0	0	0	0	0	0	0	0
Buf (11/7)	1/0	2	1	1	0.0	0.0	0	0	0	0	0	0	0
Totals	7/3	16	5	11	1.0	0.0	2	0	0	2	0	0	0



## **RICHARDSON'S NFL RECORD**

<b>Year</b> 2014 2015	<b>Club</b> Seattle Seattle	<b>G/S</b> 15/6 1/0	<b>No</b> 29 1	<b>Yds</b> 271 40	<b>Avg</b> 9.3 40.0	LG 32 40	<b>TD</b> 1 0						
2016	Seattle	8/0	9	131	14.6	27	0						
NFLTC	TALS	24/6	39	442	11.3	40	1						
POSTSEASON													
Year	Club	G/S	No	Yds	Avg	LG	TD						
0044	Seattle	1/0	1	21	21.0	21	0						
2014	Seattle	1/0		21	21.0	21	0						

#### **RICHARDSON'S SINGLE-GAME HIGHS**

Most Receptions: 5, 2 Times, Last vs. St. Louis (12/28/14) Most Yards: 60 vs. St. Louis (12/28/14) Most TDs: 1 vs. San Francisco (12/14/14)

Longest Reception: 40 vs. SF (11/22/15)

**ADDITIONAL STATS** 

Special Teams Tackles: 2016 (1); Career: (1)

## **RICHARDSON'S 2016 SEASON**

2016	Opponent	No	Yds	Avg	LG	TD
9/11	Miami	1	11	11.0	11	0
9/18	at L.A.	3	35	11.7	14	0
9/25	San Francisco	0	0	0.0	0	0
10/2	at N.Y. Jets	1	27	27.0	27	0
10/16	Atlanta	0	0	0.0	0	0
10/23	at Arizona	1	10	10.0	10	0
10/30	at New Orleans	2	33	16.5	23	0
11/7	Buffalo	1	15	17.0	15	0
TOTAL	.S (8/0)	9	131	14.6	27	0

# **RICHARDSON'S GAME-BY-GAME RECEIVING**

2014	Opponent	No	Yds	Avg	LG	TD	2015	Орр
09/04	Green Bay	0	0	0.0	0	0	Games	5 1-8
09/14	at San Diego	0	0	0.0	0	0	11/15	Arizo
09/21	Denver	1	7	7.0	7	0	11/22	San
10/06	at Washington	0	0	0.0	0	0	11/29	Pitts
10/12	Dallas	h	nactive	Э			TOTAL	S (1/0
10/19	at St. Louis	4	33	8.3	11	0	IOIAL	0 (1/)
10/26	at Carolina	2	20	10.0	11	0		
11/02	Oakland	3	12	4.0	10	0		
11/09	NY Giants	0	0	0.0	0	0		
11/16	at Kansas City	3	24	8.0	10	0		
11/23	Arizona	0	0	0.0	0	0		
11/27	at San Francisco	1	6	6.0	6	0		
12/07	at Philadelphia	2	27	13.5	20	0		
12/14	San Francisco	3	30	10.0	11	1		
12/21	at Arizona	5	52	10.4	22	0		
12/28	St. Louis	5	60	12.0	32	0		
TOTAL	.S (15/6)	29	271	9.3	32	1		
1/10	Carolina	1	21	21.0	21	0		
PLAYO	FFS (1/0)	1	21	21.0	21	0		

2015	Opponent	No	Yds	Avg	LG	TD
Games	1-8	P	'UP (Kr	nee)		
1/15	Arizona	1	40	40.0	40	0
1/22	San Francisco	Ir	nactive	(Ham	string	)
1/29	Pittsburgh	Ir	nactive	(Ham	string	)
OTAL	S (1/0)	1	40	40.0	40	0



lowa State NFL 9th, Seahawks 2nd July 25, 1986 Pensacola, Fla. Pronunciation ah-TAH-buh

## **RUBIN'S NFL RECORD**

		Т	ackle	s	Sa	cks		Interd	eptio	ns					
Club	G/S	Tkl	So	As	t QB	Yds	No	Yds	Åvg	LG	TD	PD	FF	FR	Yds
2008 Cleveland	12/0	11	7	4	0.0	0.0	0	0	0.0	0	0	0	0	1	0
2009 Cleveland	16/5	38	23	15	0.0	0.0	0	0	0.0	0	0	0	1	0	0
2010 Cleveland	16/16	82	57	25	2.0	17.0	1	1	1.0	1	0	2	0	0	0
2011 Cleveland	16/16	83	56	27	5.0	36.5	0	0	0.0	0	0	0	0	0	0
2012 Cleveland	13/13	44	30	14	2.0	13.0	0	0	0.0	0	0	2	2	0	0
2013 Cleveland	14/14	52	25	27	2.0	9.0	0	0	0.0	0	0	0	0	0	0
2014 Cleveland	13/11	28	14	14	1.0	6.0	0	0	0.0	0	0	1	0	0	0
2015 Seattle	16/16	36	20	16	2.0	9.0	1	2	2.0	2	0	1	0	0	0
2016 Seattle	8/8	22	13	9	0.0	0.0	0	0	0.0	0	0	0	1	0	0
NFL TOTALS	124/99	396	245	151	14.0	90.5	2	3	1.5	2	0	6	4	1	0

POSTSEASON

		Tae	ckles	5	Sa	cks		Interd	eptio	ns					
Club	G/S	Tkl	So	Ast	QB	Yds	No	Yds	Avg	LG	TD	PD	FF	FR	Yds
2015 Seattle	2/2	10	5	5	1.0	9.0	0	0	0.0	0	0	0	0	1	0
NFL TOTALS	2/2	10	5	5	1.0	9.0	0	0	0.0	0	0	0	0	1	0

#### **RUBIN'S SINGLE-GAME HIGHS**

Tackles: 10 at Cincinnati (12/19/10) Sacks: 1.5 vs. Miami (9/25/11) Int.: 1, 2Times, Last vs. Pittsburgh (11/29/15) FF: 1, 4Times, Last vs. Miami (9/11/16) FR: 1 at Buffalo (11/17/08)

## **RUBIN'S 2016 SEASON**

				RUI	BIN'S	2016 (	Game	-BY-G/	AME				
Game	G/S	т	s	Α	QB	Yds.	QH	Int.	Yds.	PD	FF	FR	Yds.
Miami (9/11)	1/1	0	0	0	0.0	0.0	0	0	0	0	1	0	0
at L.A. (9/18)	1/1	2	2	0	0.0	0.0	0	0	0	0	0	0	0
SF (9/25)	1/1	5	1	4	0.0	0.0	0	0	0	0	0	0	0
at NYJ (10/2)	1/1	2	0	2	0.0	0.0	0	0	0	0	0	0	0
Atl (10/16)	1/1	1	0	1	0.0	0.0	0	0	0	0	0	0	0
at Ariz (10/23)	1/1	6	6	0	0.0	0.0	0	0	0	0	0	0	0
at NO (10/30)	1/1	5	3	2	0.0	0.0	0	0	0	0	0	0	0
Buf (11/7)	1/1	1	1	0	0.0	0.0	0	0	0	0	0	0	0
Totals	8/8	22	13	9	0.0	0.0	0	0	0	0	1	0	0



## **RYAN'S NFL RECORD**

	Club	G/S	No	Yds	Avg	Net Avg	LG	120	TB	Blk
2006	Green Bay	16/0	84	3,739	44.5	35.7	66	17	12	0
2007	Green Bay	16/0	60	2,664	44.4	37.6	72	18	11	2
2008	Seattle	15/0	78	3,557	45.6	37.9	63	22	12	1
2009	Seattle	16/0	88	4,068	46.2	38.7	70	28	9	0
2010	Seattle	16/0	78	3,254	41.7	37.3	63	27	1	0
2011	Seattle	16/0	95	4,431	46.6*	39.3	77*	34	8	0
2012	Seattle	16/0	65	2,963	45.6	40.8*	73	30	3	0
2013	Seattle	16/0	74	3,159	42.7	39.2	69	28	5	2
2014	Seattle	16/0	61	2,688	44.1	38.3	66	28	6	1
2015	Seattle	16/0	68	3,105	45.7	37.9	73	24	7	0
2016	Seattle	8/0	40	1,799	45.0	39.4	62	14	3	1
										_
NFL	TOTALS	167/0	791	35,426	44.8	38.3	77	270	77	7
NFL <sup>-</sup>	TOTALS	167/0	791	-	44.8 TSEA		11	270	77	7
NFL <sup>-</sup>	Club	167/0 G/S	791 No	-			LG	270	77 TB	7 Blk
NFL <sup>-</sup> 2007	Club			POS	TSEA	SON				
	Club	G/S	No	POS Yds	Avg	SON Net Avg	LG	120	тв	Blk
2007	<b>Club</b> Green Bay Seattle	<b>G/S</b> 2/0	<b>No</b> 9	<b>POS</b> Yds 298	<b>Avg</b> 33.1	SON Net Avg 28.2	<b>LG</b> 43	<b>I20</b> 3	<b>TB</b> 1	Blk 0
2007 2010	<b>Club</b> Green Bay Seattle Seattle	<b>G/S</b> 2/0 2/0	<b>No</b> 9 13	<b>POS</b> Yds 298 470	Avg 33.1 36.2	SON Net Avg 28.2 33.0	<b>LG</b> 43 52	<b>120</b> 3 4	<b>TB</b> 1 0	Bik 0 0
2007 2010 2012	<b>Club</b> Green Bay Seattle Seattle Seattle	<b>G/S</b> 2/0 2/0 2/0	<b>No</b> 9 13 6	<b>POS</b> <b>Yds</b> 298 470 214	Avg 33.1 36.2 35.7	SON Net Avg 28.2 33.0 30.3	<b>LG</b> 43 52 50	<b>I20</b> 3 4 2	<b>TB</b> 1 0 1	<b>Bik</b> 0 0 0
2007 2010 2012 2013	<b>Club</b> Green Bay Seattle Seattle Seattle Seattle	<b>G/S</b> 2/0 2/0 2/0 3/0	<b>No</b> 9 13 6 9	<b>POS</b> <b>Yds</b> 298 470 214 356	Avg 33.1 36.2 35.7 39.6	SON Net Avg 28.2 33.0 30.3 28.9	LG 43 52 50 46	<b>I20</b> 3 4 2 2	<b>TB</b> 1 0 1 0	<b>Bik</b> 0 0 0
2007 2010 2012 2013 2014 2015	<b>Club</b> Green Bay Seattle Seattle Seattle Seattle	G/S 2/0 2/0 2/0 3/0 3/0	<b>No</b> 9 13 6 9 15	<b>POS</b> <b>Yds</b> 298 470 214 356 635	Avg 33.1 36.2 35.7 39.6 42.3	SON Net Avg 28.2 33.0 30.3 28.9 36.2	LG 43 52 50 46 61	<b>120</b> 3 4 2 2 6	<b>TB</b> 1 0 1 0 0	<b>Bik</b> 0 0 0 0

#### RYAN'S SINGLE-GAME HIGHS

Punts: 11 vs. Philadelphia (11/2/08) Avg. (3 min.): 61.0 at Dallas (11/6/11) Net (3 min.): 58.3 at Dallas (11/6/11) Longest: 77\* at San Francisco (9/11/11) Inside 20: 6,3, Times, Last at Miami (11/25/12)

#### ADDITIONAL STATS

 Special Teams Tackles: 2006 (1), 2007 (FR), 2009 (3), 2011 (3), 2015 (2); Career: (9, FR). Passing: 2007: 1-1

 for 18 yards, 2009: 1-1 for 42 yards; 2016: 0-1 for 0 yards; Career: 2-3 for 60 yards.


 Rushing: 2006: One for -11, 2007: Two for 7, 2009: One for 0, 2010: One for -9; 2014: Two for 5 (fake FG and fumble punt snap); Career: Seven for -8 yards.

 Postseason Special Teams Passing: 2014 (1-1, 19-yard TD on Fake FG). Rushing: 2015 (One for 4 yards following a low snap).

## RYAN'S 2016 SEASON

at NYJ (10/2): Earned NFC Special Teams Player of the Week honors after placing four of five punts inside the 20. at NO (10/30): Tied a season-long with a 58-yard punt. Also credited with a pass attempt on a fumbled field goal snap at the end of the first half.

2016 Opponent	No	Yds	Avg	Net Avg	LG	120	тв	Blk
9/11 Miami	6	253	42.2	36.8	50	2	0	0
9/18 at L.A.	7	309	44.1	39.1	51	2	1	0
9/25 San Francisco	2	102	51.0	41.0	57	0	0	0
10/2 at N.Y. Jets	5	203	40.6	40.6	56	4	0	0
10/16 Atlanta	5	230	46.0	39.8	58	2	1	0
10/23 at Arizona	9	414	46.0	42.3	58	2	0	0
10/30 at New Orleans	3	146	48.7	42.0	58	1	1	0
11/7 Buffalo	3	142	47.3	32.3	62	1	0	1
TOTALS	40	1,799	45.0	39.4	62	14	3	1



# DESHAWN SHEAD

Height 6-2 Weight 212 College Portland State Seasons NFL 5th, Seahawks 5th Born June 28, 1988 Hometown Palmdale, Calif.

## SHEAD'S NFL RECORD

			Та	ackle	s	Sa	cks		Inte	rcept	ions	5				
	Club	G/S	Tkl	So	Ast	QB	Yds	No	Yds	Avg	LG	TD	PD	FF	FR	Yds
2012	Seattle	0/0	0	0	0	0.0	0.0	0	0.0	0.0	0	0	0	0	0	0
2013	Seattle	5/0	0	0	0	0.0	0.0	0	0.0	0.0	0	0	0	0	0	0
2014	Seattle	16/1	7	6	1	0.0	0.0	0	0.0	0.0	0	0	2	0	0	0
2015	Seattle	16/6	49	38	11	1.0	5.0	1	40	40.0	40	0	8	1	0	0
2016	Seattle	8/8	52	40	12	0.0	0.0	0	0	0.0	0	0	9	1	0	0
NFLT	OTALS	45/15	108	84	24	1.0	5.0	1	40	40.0	40	0	19	2	0	0
					PC	OSTS	EAS	ON								
			Tack	les	PC	Sacks			terce	eptio	าร					
	Club	G/S	Tack Tkl		PC Ast			In		eptio Avg		TD	PD	FF	FR	Yds
2012	<b>Club</b> Seattle	<b>G/S</b> 0/0				Sack	5	In		•		<b>TD</b> 0	<b>PD</b> 0	<b>FF</b> 0	<b>FR</b> 0	Yds 0
2012 2013			Tkl	So	Ast	Sacks QB	s Yds	In No	Yds	Avg	LG					
	Seattle	0/0	Tkl 0	<b>So</b> 0	Ast 0	<b>Sack</b> <b>QB</b> 0.0	s Yds 0.0	In No 0	Yds 0	Avg 0.0	<b>LG</b> 0	0	0	0	0	0
2013	Seattle Seattle	0/0 3/0	<b>Tki</b> 0 0	<b>So</b> 0 0	<b>Ast</b> 0 0	Sacks 0.0 0.0	s Yds 0.0 0.0	In No 0 0	<b>Yds</b> 0 0	Avg 0.0 0.0	<b>LG</b> 0	0 0	0 0	0 0	0 0	0 0

#### SHEAD'S SINGLE-GAME HIGHS

Tackles: 10, vs. Pittsburgh (11/29/15) Sacks: 1.0, at Cincinnati (10/11/15) Int.: 1, at Arizona (1/3/16) FF: 1, 2 Times, Last vs. San Francisco (9/25/16) FR: None

## **ADDITIONAL STATS**

Special Teams Tackles: 2013 (1), 2014 (6, blocked punt), 2015 (4, FF), 2016 (1); Career: 12, FF. Postseason Special Teams Tackles: 2013 (2), 2014 (6), 2015 (1); Career: 9.

## SHEAD'S 2016 SEASON

**Mia (9/11):** Started at right CB. **at Ariz (10/23):** Posted a season-best nine tackles (8 solo) and had a pass defesed. Set a single-season career high with ninth pass defensed.

#### SHEAD'S 2016 GAME-BY-GAME

Game	G/S	т	s	Α	QB	Yds.	QH	Int.	Yds.	PD	FF	FR	Yds.
Miami (9/11)	1/1	4	1	3	0.0	0.0	0	0	0	2	0	0	0
at L.A. (9/18)	1/1	4	4	0	0.0	0.0	0	0	0	0	0	0	0
SF (9/25)	1/1	7	7	0	0.0	0.0	0	0	0	1	1	0	0
at NYJ (10/2)	1/1	4	3	1	0.0	0.0	0	0	0	2	0	0	0
Atl (10/16)	1/1	8	7	1	0.0	0.0	0	0	0	3	0	0	0
at Ariz (10/23)	1/1	9	8	1	0.0	0.0	0	0	0	1	0	0	0
at NO (10/30)	1/1	8	6	2	0.0	0.0	0	0	0	0	0	0	0
Buf (11/7)	1/1	8	4	4	0.0	0.0	0	0	0	0	0	0	0
Totals	8/8	52	40	12	0.0	0.0	0	0	0	9	1	0	0



# RICHARD SHERMAN

Height6-3Weight195CollegeStanfordSeasonsNFL 6th, Seahawks 6thBornMarch 30, 1988HometownCompton, Calif.

## SHERMAN'S NFL RECORD

		Tacl	kles		Sa	cks	Ir	nterce	ption	s					
Club	G/S	Tkl	So	Ast	QB	Yds	No	Yds	Avg	LG	TD	PD	FF	FR	Yds
2011 Seattle	16/10	53	46	7	0.0	0.0	4	45	11.3	33	0	17	1	0	0
2012 Seattle	16/16	62	52	10	1.0	16.0	8	57	7.1	29	1	24	3	1	0
2013 Seattle	16/16	49	38	11	0.0	0.0	8	125	15.6	58t	1	19	0	0	0
2014 Seattle	16/16	57	45	12	0.0	0.0	4	81	10.3	53	0	8	1	0	0
2015 Seattle	16/16	50	32	18	0.0	0.0	2	30	15.0	26	0	15	0	0	0
2016 Seattle	8/8	33	20	13	0.0	0.0	3	37	12.3	31	0	7	0	0	0
NFL TOTALS	88/82 3	304	233	71	1.0	16.0	29	375	12.9	58t	2	90	5	1	0

#### POSTSEASON Tackles Sacks Interceptions Club G/S Tkl So Ast QB Yds No Yds Avg LG TD PD FF FR Yds 2012 Seattle 2/2 0 0 0 0.0 0.0 0 0 0.0 0 0 3 0 0 0 2013 Seattle 3/3 10 4 6 0.0 0.0 0 0 0.0 0 0 2 0 0 0 2014 Seattle 3/3 10 7 3 0.0 0.0 2 0 0.0 0 0 3 0 0 0 2015 Seattle 2/2 9 8 1 0.0 0.0 0 0 0.0 0 0 2 0 0 0 NFL TOTALS 8/8 20 11 9 0.0 0.0 2 0 0.0 0 0 10 0 0 0

#### SHERMAN'S SINGLE-GAME HIGHS

 Tackles:
 8, 5 Times, Last at New Orleans (10/30/16)
 F

 Interceptions:
 2, 5 Times, Last at NY Jets (10/2/16)
 F

 Sacks:
 1.0, vs. N.Y. Jets (11/11/12)
 F

Forced Fumbles: 1, 5Times, Last vs. Oakland (12/9/14) Fumble Recoveries: 1, vs. Arizona (12/9/12)

#### **ADDITIONAL STATS**

Special Teams Tackles: 2011 (2); Career: (2). Punt Returns: 2013 (1 for -6), 2014 (1 for 0), 2015 (1 for 64); Career: (3 for 58, 19.3 avg.). Touchdowns: 2012 (19 yd. INT return, 90 yd. FG block return); 2013 (58 yd. INT return).

## SHERMAN'S 2016 SEASON

at NYJ (10/2): Allowed just four receptions on 12 targets, including picking off two passes...the fifth multi-interception game of his career. at NO (10/30): Tied a career high with eight tackles (5 solo). Buf (11/7): Had an interception in the end zone and returned it 31 yards to the Seahawks 27 yard line.

### SHERMAN'S 2016 GAME-BY-GAME

Game	G/S	т	S	Α	QB	Yds.	QH	Int.	Yds.	PD	FF	FR	Yds.
Miami (9/11)	1/1	3	2	1	0.0	0.0	0	0	0	0	0	0	0
at L.A. (9/18)	1/1	3	2	1	0.0	0.0	0	0	0	0	0	0	0
SF (9/25)	1/1	2	2	0	0.0	0.0	0	0	0	1	0	0	0
at NYJ (10/2)	1/1	5	3	2	0.0	0.0	0	2	6	2	0	0	0
Atl (10/16)	1/1	4	2	2	0.0	0.0	0	0	0	2	0	0	0
at Ariz (10/23)	1/1	3	3	0	0.0	0.0	0	0	0	1	0	0	0
at NO (10/30)	1/1	8	5	3	0.0	0.0	0	0	0	0	0	0	0
Buf (11/7)	1/1	5	1	4	0.0	0.0	0	1	31	1	0	0	0
Totals	8/8	33	20	13	0.0	0.0	0	3	37	7	0	0	0



6-2 345 Utah NFL 6th, Seahawks 1st April 25, 1990 West Jordan, Utah

## SILIGA'S NFL RECORD

		Та	ckle	es	Sa	cks	In	terce	otions	5					
Club	G/S	Tkl	So	Ast	QB	Yds	No	Yds	Avg	LG	TD	PD	FF	FR	Yds
2011 Denver		F	rac	tice S	quad										
2012 Denver	1/0	1	1	0	0.0	0.0	0	0	0.0	0	0	0	0	0	0
2013 New England	5/4	23	9	14	3.0	26.0	0	0	0.0	0	0	0	1	0	0
2014 New England	7/5	32	17	15	2.5	11.5	0	0	0.0	0	0	0	0	0	0
2015 New England	13/4	28	11	17	0.0	0.0	0	0	0.0	0	0	0	0	0	0
2016 Seattle	3/0	2	0	2	0.0	0.0	0	0	0.0	0	0	0	0	0	0
NFL TOTALS	29/13	86	38	48	5.5	37.5	0	0	0.0	0	0	0	1	0	0

#### POSTSEASON

		la	ackle	es	Sa	cks	Int	ercep	tions						
Club	G/S	Tkl	So	Ast	QB	Yds	No	Yds	Avg	LG	TD	PD	FF	FR Y	Yds
2013 New England	2/2	8	6	2	0.0	0.0	0	0	0.0	0	0	0	0	0	0
2014 New England	3/3	12	4	8	0.0	0.0	0	0	0.0	0	0	0	0	0	0
2015 New England	2/0	1	1	0	0.0	0.0	0	0	0.0	0	0	0	0	0	0
NFL TOTALS	7/5	21	11	10	0.0	0.0	0	0	0.0	0	0	0	0	0	0

#### SILIGA'S SINGLE-GAME HIGHS

Tackles: 9 vs. Buffalo (12/29/13) Interceptions: None Sacks: 1, 5 Times, Last at NY Jets (12/21/14)

Forced Fumbles: 1 vs. Buffalo (12/29/13) Fumble Recoveries: None

## SILIGA'S 2016 SEASON

Originally placed on IR (calf) August 29. Released from IR with injury settlement September 3. Re-signed with Seattle October 18.

#### SILIGA'S 2016 GAME-BY-GAME

Game	G/S	т	S	Α	QB	Yds.	QH	Int.	Yds.	PD	FF	FR	Yds.
at Ariz (10/23	) 1/0	0	0	0	0.0	0.0	0	0	0	0	0	0	0
at NO (10/30)	1/0	1	0	1	0.0	0.0	0	0	0	0	0	0	0
Buf (11/7)	1/0	1	0	1	0.0	0.0	0	0	0	0	0	0	0
Totals	3/0	2	0	2	0.0	0.0	0	0	0	0	0	0	0



## SIMON'S NFL RECORD

		Tac	kles		Sa	cks	h	nterce	ption	s					
Club	G/S	Tkl	So	Ast	QB	Yds	No	Yds	Avg	LG	TD	PD	FF	FR	Yds
2013 Seattle	0/0	h	njure	d Res	serve										
2014 Seattle	10/5	11	9	2	0.0	0.0	1	0	0.0	0	0	3	0	0	0
2015 Seattle	1/0	0	0	0	0.0	0.0	0	0	0.0	0	0	0	0	0	0
2016 Seattle	0/0	0	0	0	0.0	0.0	0	0	0.0	0	0	0	0	0	0
NFL TOTALS	11/5	11	9	2	0.0	0.0	1	0	0.0	0	0	3	0	0	0
					PO	STSE	450								

		Tac	kles		Sa	cks	ĥ	nterce	ption	s					
Club	G/S	Tkl	So	Ast	QB	Yds	No	Yds	Avg	LG	TD	PD	FF	FR	Yds
2013 Seattle	0/0	h	njure	ed Res	serve										
2014 Seattle	3/1	5	5	0	0.0	0.0	0	0	0.0	0	0	1	0	0	0
2015 Seattle		h	njure	ed Res	serve										
NFL TOTALS	3/1	5	5	0	0.0	0.0	0	0	0.0	0	0	1	0	0	0

#### SIMON'S SINGLE-GAME HIGHS

Tackles: 3 vs. N.Y. Giants (11/9/14) Interceptions: 1 at Philadelphia (12/7/14) Sacks: None Forced Fumbles: None Fumble Recoveries: None

#### ADDITIONAL STATS

Special Teams Tackles: 2014 (2); Career: (2).

## SIMON'S 2016 SEASON

Released September 13. Mia (9/11): Inactive.

#### SIMON'S 2016 GAME-BY-GAME

Game	G/S	т	S	Α	QB	Yds.	QH	Int.	Yds.	PD	FF	FR	Yds.
Miami (9/11)	0/0			Ina	active								
Totals	0/0	0	0	0	0.0	0.0	0	0	0	0	0	0	0



## **GARRISON SMITH DEFENSIVE TACKLE**

Born

practice squad.

Height 6-1 310 Weight College Georgia NFL 3rd, Seahawks 1st Seasons October 9, 1991 Hometown Atlanta, Ga.

#### NFL TRANSACTIONS:

05/12/14: Signed with Miami as undrafted FA 08/30/14: Waived by Miami 09/01/14: Signed to Miami PS 09/06/14: Waived by Miami 11/27/14: Signed to New Orleans PS 12/16/14: Waived by New Orleans 12/23/14: Signed to San Francisco PS 12/30/14: Signed to reserve/future contract with San Francisco 09/05/15: Waived by San Francisco 09/06/15: Signed to San Francisco PS 01/05/16: Signed to reserve/future contract with San Francisco 09/05/16: Traded by San Francisco to Seattle

#### NFL CAREER HIGHLIGHTS:

 Originally signed by Miami as an undrafted free agent and spent the start of 2014 on the Dolphins practice squad. Later spent time on the New Orleans practice squad and ended the season on San Francisco's practice squad.

• Spent the entire 2015 season on the 49ers

### SMITH'S NFL RECORD

		Tac	kles		Sa	cks		Interd	eptio	ns					
Club	G/S	Tkl	So A	st	QB	Yds	No	Yds	Avg	LG	TD	PD	FF	FR \	<b>Yds</b>
2014 Miami		P	ractio	ce S	Squad										
New Orleans		P	ractio	ce S	Squad										
San Francisco	)	P	ractio	ce S	Squad										
2015 San Francisco	)	P	ractio	ce S	Squad										
2016 Seattle	3/0	5	1	4	0.0	0.0	0	0	0.0	0	0	0	0	0	0
NFL TOTALS	3/0	5	1	4	0.0	0.0	0	0	0.0	0	0	0	0	0	0

COLLEGE: Played in 48 games (23 starts) during his four-year career at Georgia and recorded 145 tackles, 16TFLs, 7 sacks, 2 FFs and 1 FR. Started all 13 games as a senior, recording 63 tackles, 10 TFLs, 6 sacks and 2 FFs. Named to SEC Academic honor roll in 2013. Appearing in 14 games (8 starts), recorded 57 tackles, 2TFLs and 1 sack as a junior. In 2011, registered 22 tackles and 3TFLs in 14 appearances (2 starts). As a sophomore, named to SEC Academic Honor Roll for the fall semester. In 2010, saw action in 7 games, recording 3 tackles and 1 TFL as a freshman.

PERSONAL: Graduated with a degree in history. Attended Douglass (Atlanta, Ga.) HS, where he was named Class 5A All-State First-Team and earned an invititation to the U.S. Army All-America Bowl in 2009. During free time, he enjoys listening to music, hunting, fishing and speaking to local youth. Is cousins with Buffalo BillsT Cordy Glenn.

## SMITH'S 2016 SEASON

Placed on injured reserve (knee) on October 18. Mia (9/11): Inactive. at LA (9/18): Inactive. SF (9/25): Saw action in first-career game and totaled four tackles.

#### SMITH'S 2016 GAME-BY-GAME

Game	G/S	т	s	Α	QB	Yds.	QH	Int.	Yds.	PD	FF	FR	Yds.
Games 1-2	0/0			In	active								
SF (9/25)	1/0	4	1	3	0.0	0.0	0	0	0	0	0	0	0
at NYJ (10/2)	1/0	0	0	0	0.0	0.0	0	0	0	0	0	0	0
Atl (10/16)	1/0	1	0	1	0.0	0.0	0	0	0	0	0	0	0
Totals	3/0	5	1	4	0.0	0.0	0	0	0	0	0	0	0



# BRADLEY SOWELL

Height 6-7 Weight 309 College Mississippi Seasons NFL 5th, Seahawks 1st Born June 6, 1989 Hometown Hernando, Miss. Pronunciation SOW-ull (like 'vowel')

#### SOWELL'S NFL RECORD

Year	Team	_	GP/GS	Postseason
2012	Ind.	_	10/0	1/0
2013	Arizona	-	16/12	
2014	Arizona	-	16/0	1/0
2015	Arizona	-	16/0	2/0
2016	Seattle	—	6/6	
NFLT	OTALS	-	64/18	4/0

## SOWELL'S 2016 SEASON

Mia (9/11): Started at LT. at LA (9/18): Started at LT. SF (9/25): Started at LT. at NYJ (10/2): Started at LT. Atl (10/16): Started at LT. at Ariz (10/23): Started at LT, but left in the fourth quarter with an injured knee. at NO (10/30): Inactive (knee). Buf (11/7): Inactive (knee).



# C.J. SPILLER RUNNING BACK

Weight 2 College 0 Seasons 1 Born 7 Hometown 1

Height

5-11 200 Clemson NFL 7th, Seahawks 1st August 5, 1987 m Lake Butler, Fla.

#### NFL TRANSACTIONS:

04/22/10: Drafted by Buffalo (1st round, 9th) 10/21/14: Placed on IR/Designated to

return (collarbone) by Buffalo 12/19/14: Activated to 53-man roster from IR 03/16/15: Signed with New Orleans as UFA 12/30/15: Placed on IR by New Orleans 09/13/16: Released by New Orleans

09/29/16: Signed with Seattle as UFA

#### NFL CAREER HIGHLIGHTS:

• Originally drafted ninth overall by the Buffalo Bills in the 2010 NFL Draft and played in 70 games with 36 starts for Buffalo.

• Earned a Pro Bowl selection in 2012 after rushing for 1,244 yards and six TDs to go along with 459 receiving yards and two TDs. Posted five of 10 career 100-yard rushing games in 2012.

• Gained 100 or more yards from scrimmage 11 times in 2012. Has totaled 100 or more yards from scrimmage 20 total times during career.

• Totaled a career-best 169 rushing yards vs. the N.Y. Jets in the 2012 season opener on September 9.

• Ranked fifth in the AFC with a 5.2 yard/carry average in 2011.

• Has two career kickoff return TDs, including a long of 102 yards, while averaging 25.8 yards/return on 68 attempts.

**COLLEGE:** Led the ACC in all-purpose yards with 7,588 during career at Clemson, finishing second in NCAA Division I history. First player in conference history with at least 1,000 yards rushing (1,212), and 500 receiving (503) in

same season (2009). Tied an all-time NCAA record with eight kickoff return TDs. Joined Reggie Bush as the only college football players in history with 3,000 yards rushing (3,547), 1,500 yards on kickoff returns (2,052), 1,000 in receiving yards (1,420), and 500 in punt return yards (569). Set 31 Clemson records, including all-purpose running, returns for TDs and many others. Sixth player in ACC history with 3,000 rushing yards and 1,000 reciving yards in a career. Had 21 TDs of 50 vards or more. As a senior in 2009, was the College Football Performance Awards Kickoff Returner Trophy recipient, the first award at the position in college football history. Unanimous All-American selection, becoming the first player in Clemson history to receive that honor. Finalist for the Doak Walker Award. First-team All-ACC choice and named ACC Player of the Year, becoming the first Tiger since 1987. Finished sixth in the 2009 Heisman Trophy voting. Received a bachelor's degree in sociology.

**PERSONAL:** Totaled 5,511 career rushing yards on 541 carries during prep career at Union County (Lake Butler, Fla.) High School. Scored 39 career total TDs. A three-time All-State selection, was tabbed as both a first-team All-USA Today and Parade All-American selection and EA Sports second-team All-American. Played in the U.S. Army All-American game and was also selected to play in the California-Florida High School All-Star Game. As a senior, carried the ball 176 times for 1,840 yards (10.5 avg.) along with 30 TDs. One of the top track athletes in Florida and the state champion in the 100m and 200m.

## **SPILLER'S NFL RECORD**

			R	ushing					Receiv	ing		
Club	Team	G/S	Att	Yds	Avg	LG	TD	No	Yds	Avg	LG	TD
2010	Buffalo	14/1	74	283	3.8	20	0	24	157	6.5	41	1
2011	Buffalo	16/11	107	561	5.2	38	4	39	269	6.9	19	2
2012	Buffalo	16/9	207	1,244	6.0	62	6	43	459	10.7	66t	2
2013	Buffalo	15/10	202	933	4.6	77	2	33	185	5.6	27	0
2014	Buffalo	9/5	78	300	3.8	53	0	19	125	6.6	25	1
2015	New Orleans	13/2	36	112	3.1	11	0	34	239	7.0	80t	2
2016	Seattle	2/0	3	9	3.0	13	0	5	43	8.6	24	1
NFLT	OTALS	85/38	707	3,442	4.9	77	12	197	1,477	7.5	80t	9

			Kicko	ff Retur	ns	-	-		Punt F	Returns	;	
Year	Club	G/S	No	Yds	Avg	LG	TD	No	Yds	Avg	LG	TD
2010	Buffalo	14/1	44	1,014	23.0	95t	1	12	175	14.6	34	0
2011	Buffalo	16/11	6	143	23.8	35	0	13	127	9.8	45	0
2012	Buffalo	16/9	0	0	0.0	0	0	0	0	0.0	0	0
2013	Buffalo	15/10	0	0	0.0	0	0	0	0	0.0	0	0
2014	Buffalo	9/5	10	306	30.6	102t	1	0	0	0.0	0	0
2015	New Orleans	13/2	7	149	21.3	26	0	0	0	0.0	0	0
2016	Seattle	1/0	1	22	22.0	22	0	0	0	0.0	0	0
NFLT	OTALS	84/38	68	1,634	25.8	102t	2	25	302	12.1	45	0

## SPILLER'S SINGLE-GAME HIGHS

Rushing Rush Attempts: 24, 2 Times, Last vs. NYJ (12/30/12) Most Rec.: 9 vs. Miami (12/18/11) Rush Yards: 169 vs. NYJ (9/9/12) Longest Rush: 77 vs. Atlanta (12/1/13) Most Rush TDs: 2 vs. Kansas City (9/16/12)

Receiving Most Rec. Yards: 76 vs. Miami (12/18/11) Longest Reception: 80t vs. Dallas (10/5/15) Most Rec. TDs: 1, 9Times, Last at NYJ (10/2/16)

## **SPILLER'S 2016 SEASON**

Released by New Orleans September 13. Signed by Seattle September 29. Was released by Seattle October 26. at NYJ (10/2): Saw action in the game just four days after signing with the team. Rushed twice for 12 yards and had two receptions for 5 yards, including an 8-yard TD. Also served as the primary kick returner. at Ariz (10/23): Inactive.

		R	lushing					Receivi	na		
2016 Opponent	Att	Yds	Avg	LG	TD			Avg		TD	Total
With New Orleans											
9/11 Oakland	In	active	•								
With Seattle											
10/2 at N.Y. Jets	2	12	6.0	13	0	2	5	2.5	8t	1	17
10/16 Atlanta	1	-3	-3.0	-3	0	3	38	12.7	24	0	35
10/23 at Arizona	In	active	•								
TOTALS (2/0)	3	9	3.0	13	0	5	43	8.6	24	1	52

## **SPILLER'S GAME-BY-GAME**


			R	ushing					Receivi	ing		
2010	Opponent	Att	Yds	Avg	LG	TD	Rec	Yds	Avg	ĽG	TD	Total
09/12	Miami	7	6	0.9	6	0	4	8	2.Õ	9	0	14
09/19	at Green Bay	1	3	3.0	3	0	4	23	5.8	7	0	26
09/26	at New England	4	29	7.3	19	0	3	10	3.3	5t	1	39
10/03	N.Y. Jets	2	11	5.5	6	0	1	4	4.0	4	0	15
10/10	Jacksonville	5	31	6.2	19	0	1	3	3.0	3	0	34
10/24	at Baltimore	7	33	4.7	13	0	0	0	0.0	0	0	33
10/31	at Kansas City	6	17	2.8	6	0	4	28	7.0	14	0	45
11/07	Chicago	7	20	2.9	15	0	1	5	5.0	5	0	25
11/14	Detroit	2	14	7.0	16	0	0	0	0.0	0	0	14
11/21	at Cincinnati	ı I	nactive	(Hams	tring)							
11/28	Pittsburgh	l I	nactive	(Hams	tring)							
12/05	at Minnesota	7	35	5.0	20	0	2	1	0.5	4	0	36
12/12	Cleveland	8	33	4.1	8	0	0	0	0.0	0	0	33
12/19	at Miami	9	16	1.8	12	0	2	21	10.5	14	0	37
12/26	New England	6	30	5.0	7	0	2	54	27.0	41	0	84
01/02/11	1 at N.Y. Jets	3	5	1.7	2	0	0	0	0.0	0	0	5
TOTALS	S (14/1)	74	283	3.8	20	0	24	157	6.5	41	1	440

			F	Rushing					Receivi	ng			
2011	Opponent	Att	Yds	Avg	LG	TD	Rec	Yds	Avg	ĹG	TD	Total	
09/11	at Kansas City	5	16	3.2	9t	1	1	5	5.0	5	0	21	
09/18	Oakland	4	63	15.8	26	0	1	6	6.0	6	0	69	
09/25	New England	1	3	3.0	3	0	1	-7	-7.0	-7	0	-4	
10/02	at Cincinnati	3	12	4.0	9	0	1	9	9.0	9	0	21	
10/09	Philadelphia	`2	13	6.5	8	0	2	3	1.5	5	0	16	
10/16	at N.Y. Jets	0	0	0.0	0	0	5	39	7.8	15	0	39	
10/30	Washington	0	0	0.0	0	0	2	9	4.5	11	0	9	
11/06	N.Y. Jets	2	5	2.5	3	0	0	0	0.0	0	0	5	
11/13	at Dallas	1	1	1.0	1	0	0	0	0.0	0	0	1	
11/20	at Miami	3	2	0.7	1	0	2	18	9.0	18	0	20	
11/27	at N.Y. Jets	19	55	2.9	9	0	3	15	5.0	13	0	70	
12/04	Tennessee	14	83	5.9	35t	1	3	19	6.3	12	0	102	
12/11	at San Diego	12	46	3.8	16	0	3	10	3.3	6	0	56	
12/18	Miami	12	91	7.6	24t	1	9	76	8.4	19	1	167	
12/24	Denver	16	111	6.9	38	1	2	27	13.5	16	0	138	
	2 at New England	13	60	4.6	12	0	4	40	10.0	15t	1	100	
TOTAL	S (16/11)	107	561	5.2	38	4	39	269	6.9	19	2	830	
			F	Rushing					Receivi	ng			
2012	Opponent	Att	F Yds	Rushing Avg	LG	 TD	Rec	Yds	Receivi Avg	ng LG	TD	Total	
<b>2012</b> 09/09	<b>Opponent</b> at N.Y. Jets	<b>Att</b> 14				<b>TD</b> 1	2				<b>TD</b> 0	<b>Total</b> 194	
			Yds	Avg	LG		2 3	Yds	Avg	ĽG			
09/09 09/16 09/23	at N.Y. Jets Kansas City at Cleveland	14 15 4	<b>Yds</b> 169 123 16	<b>Avg</b> 12.1	LG 56t 38 8	1	2 3 2	<b>Yds</b> 25 47 42	<b>Avg</b> 12.5 15.7 21.0	<b>ĽG</b> 30 27 32t	0 0 1	194 170 58	
09/09 09/16 09/23 09/30	at N.Y. Jets Kansas City at Cleveland	14 15	Yds 169 123 16 33	Avg 12.1 8.2	<b>LG</b> 56t 38 8 14	1 2	2 3	<b>Yds</b> 25 47	<b>Avg</b> 12.5 15.7	<b>ĽG</b> 30 27	0 0	194 170 58 38	
09/09 09/16 09/23	at N.Y. Jets Kansas City	14 15 4 8 7	<b>Yds</b> 169 123 16	Avg 12.1 8.2 4.0	LG 56t 38 8 14 12	1 2 0	2 3 2	<b>Yds</b> 25 47 42	<b>Avg</b> 12.5 15.7 21.0	<b>ĽG</b> 30 27 32t	0 0 1	194 170 58	
09/09 09/16 09/23 09/30	at N.Y. Jets Kansas City at Cleveland New England	14 15 4 8	Yds 169 123 16 33	Avg 12.1 8.2 4.0 4.1	<b>LG</b> 56t 38 8 14	1 2 0 0	2 3 2 2	Yds 25 47 42 5	Avg 12.5 15.7 21.0 2.5	<b>ĽG</b> 30 27 32t 3	0 0 1 0	194 170 58 38	
09/09 09/16 09/23 09/30 10/07	at N.Y. Jets Kansas City at Cleveland New England at San Francisco	14 15 4 8 7	Yds 169 123 16 33 24 88 70	Avg 12.1 8.2 4.0 4.1 3.4	LG 56t 38 14 12 33 20	1 2 0 0 0	2 3 2 2 0 4 6	Yds 25 47 42 5 0 22 32	Avg 12.5 15.7 21.0 2.5 0.0	LG 30 27 32t 3 0 11 20	0 0 1 0 0	194 170 58 38 24 110 102	
09/09 09/16 09/23 09/30 10/07 10/14	at N.Y. Jets Kansas City at Cleveland New England at San Francisco at Arizona	14 15 4 8 7 12	Yds 169 123 16 33 24 88 70 39	Avg 12.1 8.2 4.0 4.1 3.4 7.3 5.8 6.5	LG 56t 38 14 12 33 20 22	1 2 0 0 0 1	2 3 2 2 0 4 6 5	Yds 25 47 42 5 0 22 32 63	Avg 12.5 15.7 21.0 2.5 0.0 5.5	LG 30 27 32t 3 0 11 20 28	0 0 1 0 0	194 170 58 38 24 110 102 102	
09/09 09/16 09/23 09/30 10/07 10/14 10/21 11/04 11/11	at N.Y. Jets Kansas City at Cleveland New England at San Francisco at Arizona Tennessee	14 15 4 7 12 12 6 9	Yds 169 123 16 33 24 88 70 39 70	Avg 12.1 8.2 4.0 4.1 3.4 7.3 5.8 6.5 7.8	LG 56t 38 14 12 33 20 22 14	1 2 0 0 0 1 0 0 0	2 3 2 2 0 4 6 5 4	Yds 25 47 42 5 0 22 32 63 61	Avg 12.5 15.7 21.0 2.5 0.0 5.5 5.3 12.6 15.3	LG 30 27 32t 3 0 11 20 28 25	0 0 1 0 0 0 0 0	194 170 58 38 24 110 102 102 131	
09/09 09/16 09/23 09/30 10/07 10/14 10/21 11/04	at N.Y. Jets Kansas City at Cleveland New England at San Francisco at Arizona Tennessee at Houston	14 15 4 7 12 12 6	Yds 169 123 16 33 24 88 70 39	Avg 12.1 8.2 4.0 4.1 3.4 7.3 5.8 6.5	LG 56t 38 14 12 33 20 22	1 2 0 0 0 1 0 0	2 3 2 2 0 4 6 5	Yds 25 47 42 5 0 22 32 63	Avg 12.5 15.7 21.0 2.5 0.0 5.5 5.3 12.6	LG 30 27 32t 3 0 11 20 28	0 0 1 0 0 0 0	194 170 58 38 24 110 102 102	
09/09 09/16 09/23 09/30 10/07 10/14 10/21 11/04 11/11 11/15 11/25	at N.Y. Jets Kansas City at Cleveland New England at San Francisco at Arizona Tennessee at Houston at New England	14 15 4 7 12 12 6 9	Yds 169 123 16 33 24 88 70 39 70 91 107	Avg 12.1 8.2 4.0 4.1 3.4 7.3 5.8 6.5 7.8 4.1 7.6	LG 56t 38 14 12 33 20 22 14	1 2 0 0 0 1 0 0 0	2 3 2 2 0 4 6 5 4 3 1	Yds 25 47 42 5 0 22 32 63 61 39 -4	Avg 12.5 15.7 21.0 2.5 0.0 5.5 5.3 12.6 15.3 13.0 -4.0	LG 30 27 32t 3 0 11 20 28 25 24 -4	0 0 1 0 0 0 0 0	194 170 58 38 24 110 102 102 131 130 103	
09/09 09/16 09/23 09/30 10/07 10/14 10/21 11/04 11/11 11/15 11/25 12/02	at N.Y. Jets Kansas City at Cleveland New England at San Francisco at Arizona Tennessee at Houston at New England Miami at Indianapolis Jacksonville	14 15 4 7 12 12 6 9 22 14 14	Yds 169 123 16 33 24 88 70 39 70 91 107 77	Avg 12.1 8.2 4.0 4.1 3.4 7.3 5.8 6.5 7.8 4.1 7.6 5.5	LG 56t 38 14 12 33 20 22 14 20 41 44t	1 2 0 0 1 0 0 0 0 0 0 1	2 3 2 2 0 4 6 5 4 3 1 1	Yds 25 47 42 5 0 22 32 63 61 39 -4 7	Avg 12.5 15.7 21.0 2.5 0.0 5.5 5.3 12.6 15.3 13.0 -4.0 7.0	LG 30 27 32t 3 0 11 20 28 25 24 -4 7	0 0 1 0 0 0 0 0 0 0 0 0 0	194 170 58 38 24 110 102 102 131 130 103 84	
09/09 09/16 09/23 09/30 10/07 10/14 10/21 11/04 11/11 11/15 11/25	at N.Y. Jets Kansas City at Cleveland New England at San Francisco at Arizona Tennessee at Houston at New England Miami at Indianapolis	14 15 4 7 12 12 6 9 22 14 14 7	Yds 169 123 16 33 24 88 70 39 70 91 107 77 37	Avg 12.1 8.2 4.0 4.1 3.4 7.3 5.8 6.5 7.8 4.1 7.6	LG 56t 38 14 12 33 20 22 14 20 41 44t 13	1 2 0 0 1 0 0 0 0 0 0 0	2 3 2 2 0 4 6 5 4 3 1 1 1	Yds 25 47 42 5 0 22 32 63 61 39 -4 7	Avg 12.5 15.7 21.0 2.5 0.0 5.5 5.3 12.6 15.3 13.0 -4.0 7.0 15.0	LG 30 27 32t 3 0 11 20 28 25 24 -4	0 0 1 0 0 0 0 0 0 0 0 0	194 170 58 38 24 110 102 131 130 103 84 52	
09/09 09/16 09/23 09/30 10/07 10/14 10/21 11/04 11/11 11/15 11/25 12/02	at N.Y. Jets Kansas City at Cleveland New England at San Francisco at Arizona Tennessee at Houston at New England Miami at Indianapolis Jacksonville	14 15 4 7 12 12 6 9 22 14 14	Yds 169 123 16 33 24 88 70 39 70 91 107 77	Avg 12.1 8.2 4.0 4.1 3.4 7.3 5.8 6.5 7.8 4.1 7.6 5.5	LG 56t 38 14 12 33 20 22 14 20 41 44t	1 2 0 0 1 0 0 0 0 0 0 1	2 3 2 2 0 4 6 5 4 3 1 1	Yds 25 47 42 5 0 22 32 63 61 39 -4 7	Avg 12.5 15.7 21.0 2.5 0.0 5.5 5.3 12.6 15.3 13.0 -4.0 7.0	LG 30 27 32t 3 0 11 20 28 25 24 -4 7	0 0 1 0 0 0 0 0 0 0 0 0 0	194 170 58 38 24 110 102 102 131 130 103 84	
09/09 09/16 09/23 09/30 10/07 10/14 10/21 11/04 11/11 11/15 11/25 12/02 12/09	at N.Y. Jets Kansas City at Cleveland New England at San Francisco at Arizona Tennessee at Houston at New England Miami at Indianapolis Jacksonville St. Louis	14 15 4 7 12 12 6 9 22 14 14 7	Yds 169 123 16 33 24 88 70 39 70 91 107 77 37	Avg 12.1 8.2 4.0 4.1 3.4 7.3 5.8 6.5 7.8 4.1 7.6 5.5 5.3	LG 56t 38 14 12 33 20 22 14 20 41 44t 13	1 2 0 0 1 0 0 0 0 0 1 0	2 3 2 2 0 4 6 5 4 3 1 1 1	Yds 25 47 42 5 0 22 32 63 61 39 -4 7	Avg 12.5 15.7 21.0 2.5 0.0 5.5 5.3 12.6 15.3 13.0 -4.0 7.0 15.0	LG 30 27 32t 3 0 11 20 28 25 24 -4 7 15	0 0 1 0 0 0 0 0 0 0 0 0 0 0 0	194 170 58 38 24 110 102 131 130 103 84 52	
09/09 09/16 09/23 09/30 10/07 10/14 10/21 11/02 11/15 11/15 12/02 12/09 12/16	at N.Y. Jets Kansas City at Cleveland New England at San Francisco at Arizona Tennessee at Houston at New England Miami at Indianapolis Jacksonville St. Louis Seattle	14 15 4 7 12 6 9 22 14 14 7 17 22 24	Yds 169 123 16 33 24 88 70 39 70 91 107 77 37 103	Avg 12.1 8.2 4.0 4.1 3.4 7.3 5.8 6.5 7.8 4.1 7.6 5.5 5.3 6.1	LG 56t 38 14 12 33 20 22 14 20 41 44t 13 18	1 2 0 0 1 0 0 0 0 1 0 1	2 3 2 2 0 4 6 5 4 3 1 1 1 3	Yds 25 47 42 5 0 22 32 63 61 39 -4 7 15 -2	Avg 12.5 15.7 21.0 2.5 0.0 5.5 5.3 12.6 15.3 13.0 -4.0 7.0 15.0 -0.7	LG 30 27 32t 3 0 11 20 28 25 24 -4 7 15 6	0 0 1 0 0 0 0 0 0 0 0 0 0 0 0 0	194 170 58 38 24 110 102 102 131 130 103 84 52 101	

			F	Rushing					Receivi	ng			
2013	Opponent	Att	Yds	Avg	LG	TD	Rec	Yds	Avg	ĽG	TD	Total	
09/08	New England	17	41	2.4	9	0	5	14	2.8	7	0	55	
09/15	Carolina	16	103	6.4	46	0	3	14	4.7	7	0	117	
09/22	at N.Y. Jets	10	9	0.9	6	0	1	1	1.0	1	0	10	
09/29	Baltimore	23	77	3.3	10	0	0	0	0.0	0	0	77	
10/03	at Cleveland	8	66	8.3	54t	1	0	0	0.0	0	0	66	
10/13	Cincinnati	10	55	5.5	19	0	2	11	5.5	8	0	66	
10/20	at Miami	6	11	1.8	11	0	3	-4	-1.3	1	0	7	
11/03	Kansas City	12	116	9.7	61	0	2	39	19.5	27	0	155	
11/10	at Pittsburgh	8	23	2.9	7	0	3	11	3.7	7	0	34	
11/17	N.Y. Jets	13	6	0.5	3	0	2	10	5.0	8	0	16	
12/01	Atlanta	15	149	9.9	77	1	2	8	4.0	8	0	157	
12/08	at Tampa Bay	11	22	2.0	7	0	1	26	26.0	26	0	48	
12/15	at Jacksonville	13	67	5.2	18	0	1	1	1.0	1	0	68	
12/22	Miami	21	83	4.0	23	0	3	26	8.7	12	0	109	
12/29	at New England	19	105	5.5	24	0	5	28	5.6	16	0	133	
TOTAL	S (15/10)	202	933	4.6	77	2	33	185	5.6	27	0	1,118	_

			F	Rushing					Receivi	ng			
2014	Opponent	Att	Yds	Avg	LG	TD	Rec	Yds	Avg	ĽG	TD	Total	
09/07	at Chicago	15	53	3.5	13	0	3	11	3.7	7t	1	64	
09/14	Miami	12	69	5.8	47	0	1	9	9.0	9	0	78	
09/21	San Diego	10	25	2.5	6	0	3	37	12.3	25	0	62	
09/28	at Houston	15	60	4.0	22	0	3	24	8.0	12	0	84	
10/05	at Detroit	10	9	0.8	2	0	3	25	8.3	15	0	34	
10/12	New England	6	19	3.2	12	0	0	0	0.0	0	0	19	
10/19	Minnesota	1	53	53.0	53	0	1	3	3.0	3	0	56	
10/26	at N.Y. Jets	- li	njured	Reserv	e/Desig	gnated to	o Retur	n (Co	llarbon	e)			
11/09	Kansas City					gnated to							
11/13	at Miami					nated to							
11/24	N.Y. Jets					nated to							
11/30	Cleveland					gnated to							
12/07	at Denver					nated to							
12/14	Green Bay	li	njured	Reserv	e/Desig	gnated to	o Retur	n (Co	llarbon	e)			
12/21	at Oakland	4	-4	-1.0	4	0	4	14	3.5	5	0	10	
12/28	at New England	5	17	3.4	7	0	1	2	2.0	2	0	19	
TOTAL	S (9/5)	78	300	3.8	53	0	19	125	6.6	25	1	425	

			F	lushing				·ŀ	Receivi	ing			
2015	Opponent	Att	Yds	Avg	LG	TD	Rec	Yds	Avg	ĹG	TD	Total	
09/13	at Arizona	I	nactive	(Knee)									
09/20	Tampa Bay	3	7	2.3	7	0	1	19	19.0	19	0	26	
09/27	at Carolina	1	4	4.0	4	0	2	22	11.0	19	0	26	
10/04	Dallas	2	10	5.0	10	0	5	99	19.8	80t	1	109	
10/11	at Philadelphia	3	10	3.3	8	0	3	-8	-2.7	0	0	2	
10/15	Atlanta	3	10	3.3	7	0	4	17	4.3	8	0	27	
10/25	at Indianapolis	4	16	4.0	9	0	6	32	5.3	17	0	48	
11/01	N.Y. Giants	4	21	5.3	11	0	2	15	7.5	9t	1	36	
11/08	Tennessee	2	8	4.0	5	0	1	2	2.0	2	0	10	
11/15	at Washington	8	24	3.0	7	0	2	10	5.0	7	0	34	
11/29	at Houston	1	-2	-2.0	-2	0	2	8	4.0	7	0	6	
12/06	Carolina	0	0	0.0	0	0	1	0	0.0	0	0	0	
12/13	at Tampa Bay	3	2	0.7	2	0	3	7	2.3	8	0	9	
12/20	Detroit	2	2	1.0	2	0	2	16	8.0	14	0	18	
12/27	Jacksonville	I	nactive										
01/03	at Atlanta	I	njured	Reserv	e (Knee	)							
TOTAL	S (13/2)	36	112	3.1	11	0	34	239	7.0	80t	2	351	



## STEVEN TERRELL CORNERBACK

Height Weight College 5-10 197 Texas A&M NFL 4th, Seahawks 3rd September 21, 1990 Seasons Born Hometown Allen, Texas Pronunciation TARE-ull

## **TERRELL'S NFL RECORD**

		Tac	kles		Sa	cks	h	nterce	ption	s					
Club	G/S	Tkl	So	Ast	QB	Yds	No	Yds	Avg	LG	TD	PD	FF	FR	Yds
2013 Jax/Hou		P	racti	ce So	Juad										
2014 Seattle	4/0	0	0	0	0.0	0.0	0	0	0.0	0	0	0	0	0	0
2015 Seattle	12/0	1	1	0	0.0	0.0	0	0	0.0	0	0	1	0	0	0
2016 Seattle	8/0	0	0	0	0.0	0.0	0	0	0.0	0	0	0	0	0	0
NFL TOTALS	24/0	1	1	0	0.0	0.0	0	0	0.0	0	0	1	0	0	0
					PO	STSE	ASC	N							
		Tac	kles			STSE cks			ption	s					
Club	G/S	Tac Tkl		Ast	Sa		li	nterce	eption Avg		TD	PD	FF	FR	Yds
Club 2014 Seattle	<b>G/S</b> 3/0			Ast 0	Sa	cks	li	nterce	•		<b>TD</b> 0	<b>PD</b> 0	<b>FF</b> 0	<b>FR</b> 0	Yds 0
		Tkl	So		Sa QB	cks Yds	lı No	nterce Yds	Avg	LG					

## TERRELL'S SINGLE-GAME HIGHS

Tackles: 1 at Arizona (1/3/16) Interceptions: None Sacks: None

Forced Fumbles: None Fumble Recoveries: None Touchdowns: None

#### **ADDITIONAL STATS**

Special Teams Tackles: 2014 (1), 2015 (3), 2016 (3); Career: (7). Postseason Special Teams Tackles: 2014 (1), 2015 (1); Career: (2).

# **TERRELL'S 2016 SEASON**

Mia (9/11): Saw action on special teams only. at NYJ (10/2): Saw action as an extra defensive back on one play.

#### TERRELL'S 2016 GAME-BY-GAME

Game	G/S	т	S	A QB	Yds.	QH	Int.	Yds.	PD	FF	FR	Yds.
Games 1-3	3/0			Special	Teams	Only						
at NYJ (10/2)	1/0	0	0	0 0.0	0.0	0	0	0	0	0	0	0
Atl (10/16)	1/0			Special	Teams	Only						
at Ariz (10/23)	1/0	0	0	0 0.0	0.0	0	0	0	0	0	0	0
at NO (10/30)	1/0			Special	Teams	Only						
Buf (11/7)	1/0			Special	Teams	Only						
Totals	8/0	0	0	0 0.0	0.0	Ό	0	0	0	0	0	0



## **THOMAS' NFL RECORD**

		Tac	kles		Sa	icks	I	Interco	eptior	ıs					
Club	G/S	Tkl	So	Ast	QB	Yds	No	Yds	Avg	LG	TD	PD	FF	FR	Yds
2010 Seattle	16/16	71	60	11	0.0	0.0	5	68	13.6	34	0	7	1	0	0
2011 Seattle	16/16	92	67	25	0.0	0.0	2		9.5	11	0	6	1	2	0
2012 Seattle	16/16	61	39	22	0.0	0.0	3	80	26.7	57t	1	10	1	1	0
2013 Seattle	16/16	100	75	25	0.0	0.0	5	9	1.8	11	0	8	2	0	0
2014 Seattle	16/16	95	69	26	0.0	0.0	1	47	47.0	47	0	6	3	1	0
2015 Seattle	16/16	61	42	19	0.0	0.0	5	67	13.4	32	0	9	1	0	0
2016 Seattle	8/8	31	15	16	0.0	0.0	2	5	2.5	5	0	8	0	1	34
NFL TOTALS	104/10	4 511	367	144	0.0	0.0	23	295	12.8	57t	1	54	9	5	34
					РО	STSE	ASC	ON							
		Тас	kles			STSE Icks		<b>DN</b> Interce	eptior	ıs					
Club	G/S		kles So	Ast					•	ns LG	TD	PD	FF	FR	Yds
Club 2010 Seattle	<b>G/S</b> 2/2			Ast 0	Sa	icks		Interco	•		<b>TD</b> 0	<b>PD</b> 1	<b>FF</b> 0	<b>FR</b> 0	Yds 0
		Tkl	So		Sa QB	icks Yds	No	Interco Yds	Avg	LG					
2010 Seattle	2/2	<b>Tkl</b> 12	<b>So</b> 12	0	<b>Sa</b> <b>QB</b> 0.0	rcks Yds 0.0	<b>No</b> 0	Interco Yds 0	Avg 0.0	<b>LG</b> 0	0	1	0	0	0
2010 Seattle 2012 Seattle	2/2 2/2	<b>Tkl</b> 12 8	<b>So</b> 12 3	0 5	<b>Sa</b> <b>QB</b> 0.0 0.0	<b>Yds</b> 0.0 0.0	<b>No</b> 0 2	Interco Yds 0 1	Avg 0.0 0.5	<b>LG</b> 0 2	0 0	1 2	0 0	0 0	0 0
2010 Seattle 2012 Seattle 2013 Seattle	2/2 2/2 3/3	<b>Tkl</b> 12 8 24	<b>So</b> 12 3 17	0 5 7	<b>Sa</b> <b>QB</b> 0.0 0.0 0.0	<b>Yds</b> 0.0 0.0 0.0 0.0	<b>No</b> 0 2 0	Interco Yds 0 1 0	Avg 0.0 0.5 0.0	<b>LG</b> 0 2 0	0 0 0	1 2 3	0 0 0	0 0 0	0 0 0

#### THOMAS' SINGLE-GAME HIGHS

Tackles: 12, 2 Times, Last vs. St. Louis (12/28/14) Interceptions: 2, vs. San Diego (9/26/10) Sacks: None Forced Fumbles: 2, at Kansas City (11/16/14) Fumble Recoveries: 1, 5 Times, Last at NO (10/30/16) Touchdowns: 1, 3 Times Kansas City (11/28/10) - blocked punt return at Buffalo (12/16/12) - 57 INT return

at New Orleans (10/30/16 - 34 fumble return

#### ADDITIONAL STATS

Special Teams Tackles: 2010 (4), 2011 (6), 2012 (5, FR), 2013 (5), 2014 (2), 2015 (3), 2016 (2); Career: (27, FR). Punt Returns: 2014 (2 punt returns for 3 yards, 1.5 avg.) Special Teams Touchdowns: 10-yard return of a blocked punt for a TD.

## **THOMAS' 2016 SEASON**

at NYJ (10/2): Had a season-high six tackles and intercepted first pass of the season. Atl (10/16): Had an interception with 3:48 remaining in the game that led to Seattle's go-ahead field goal. Also had three passes defensed. at NO (10/30): Scored third-career TD on a 34-yard fumble recovery forced by Cliff Avril. Buf (11/7): Totaled a season-high nine tackles.

### THOMAS' 2016 GAME-BY-GAME

Game	G/S	т	s	Α	QB	Yds.	QH	Int.	Yds.	PD	FF	FR	Yds.
Miami (9/11)	1/1	4	2	2	0.0	0.0	0	0	0	0	0	0	0
at L.A. (9/18)	1/1	3	3	0	0.0	0.0	0	0	0	0	0	0	0
SF (9/25)	1/1	2	2	0	0.0	0.0	0	0	0	0	0	0	0
at NYJ (10/2)	1/1	6	3	3	0.0	0.0	0	1	0	2	0	0	0
Atl (10/16)	1/1	3	1	2	0.0	0.0	0	1	5	3	0	0	0
at Ariz (10/23)	1/1	2	1	1	0.0	0.0	0	0	0	2	0	0	0
at NO (10/30)	1/1	2	1	1	0.0	0.0	0	0	0	1	0	1	34t
Buff (11/7)	1/1	9	2	7	0.0	0.0	0	0	0	0	0	0	0
Totals	8/8	31	15	16	0.0	0.0	0	2	5	8	0	1	34



# NEIKO THORPE

Height 6-2 Weight 198 College Auburn Seasons NFL 4th, Seahawks 1st Born February 11, 1990 Hometown Tucker, Ga.

#### NLF TRANSACTIONS:

03/30/12: Signed with KC as undrafted FA 08/31/12: Waived by KC 09/01/12: Signed to Kansas City PS 10/06/12: Signed to Kansas City 53-man roster

10/09/12: Waived by Kansas City 53-man roste

- 10/09/12: Walved by Kansas City 10/11/12: Signed to Kansas City PS
- 11/12/12: Signed to Kansas City FS 11/12/12: Signed to Kansas City 53-man roster
- 08/25/13: Waived by Kansas City
- 01/13/14: Signed reserve/future contract with
- Oakland 04/08/15: Re-signed with Oakland as exclusive
- rights FA
- 04/18/16: Re-signed with Oakland as restricted FA
- 09/03/16: Waived by Oakland
- 09/04/16: Claimed off waivers by Indianapolis
- 09/06/16: Waived by Indianapolis
- 09/13/16: Signed by Seattle as a FA

#### NFL CAREER HIGHLIGHTS:

 Played in 14 games in 2015, including first two career starts. Totaled a career-best 36 tackles (33 solo) and first-career interception to go along with six passes defensed.

• Made first-career start at cornerback at Cleveland (9/27/15) and notched five solo tack-les.

• Also played in 14 games in first season with the Raiders in 2014, missing two with a hand injury.

 Spent 2013 with the Toronto Argonauts of the CFL after spending the offseason and training camp with the Kansas City Chiefs. Totaled six tackles and one fumble recovery with Toronto. • Appeared in nine games as a rookie with Kansas City, primarily on special teams. Spent eight weeks on the Chiefs practice squad.

• Made NFL debut with Kansas City versus Baltimore (10/7/12), playing primarily on special teams.

COLLEGE: Played in 51 games with 40 starts at Auburn, compiling 279 tackles (172 solo), seven interceptions, 35 passes defensed, one fumble recovery and one blocked field goal returned for a TD. Started all 13 contests as a senior in 2011, registering 102 tackles (51), six passes defensed and a fumble recovery. Appeared in 14 games (13 starts) as a junior in 2010, earning second-team Preseason All-SEC honors and helping the Tigers capture the 2010 BCS National Championship, Ranked third on the team with 64 tackles and finished with a team-best nine passes defensed that same year. Started all 13 games as a sophomore in 2009, tying for 20th in the SEC with an average of 6.5 tackles per game and finishing third on team with 84 tackles. Played in 11 games (one start) as a true freshman in 2008, earning a spot on the Coaches' All-SEC Freshman Team. Majored in philosophy.

**PERSONAL:** Attended Tucker (Ga.) High School. Named an Under Armour All-American as a senior. Had 64 tackles including six tackles for loss, 11 passes defensed, three interceptions and forced a fumble as a senior. Registered 18 sacks as a junior and was honorable mention all-county. Rated as 11th best cornerback in nation by Scouts.com and ranked 53rd best player in Georgia by SuperPrep. Also ran track.

## **THORPE'S NFL RECORD**

		Та	ckle	S	Sa	cks		Inter	cepti	ons					
Club	G/S	Tkl	So	Ast	QB	Yds	No	Yds	Avg	LG	TD	PD	FF	FR	Yds
2012 Kansas City	9/0	4	4	0	0.0	0.0	0	0	0.0	0	0	0	0	0	0
2014 Oakland	14/0	2	1	1	0.0	0.0	0	0	0.0	0	0	3	0	0	0
2015 Oakland	14/2	36	33	3	0.0	0.0	1	-12	-12.0	-12	0	6	0	0	0
2016 Seattle	7/0	0	0	0	0.0	0.0	0	0	0.0	0	0	0	0	0	0
NFL TOTALS	44/2	42	38	4	0.0	0.0	1	-12	-12.0	-12	0	9	0	0	0

### THORPE'S SINGLE-GAME HIGHS

Tackles: 7 vs. N.Y. Jets (11/1/15) Interceptions: 1 vs. Baltimore (9/20/15) Sacks: None Forced Fumbles: None Fumble Recoveries: None Touchdowns: None

#### **ADDITIONAL STATS**

Special Teams Tackles: 2014 (6), 2015 (4), 2016 (4); Career: (14).

### THORPE'S 2016 SEASON

Signed with Seattle as a free agent on September 13. at LA (9/18): Saw action on special teams. at Ariz (10/23): Posted two special teams stops. Buf (11/7): Posted two special teams stops.

#### THORPE'S 2016 GAME-BY-GAME


Game	G/S	т	s	Α	QB	Yds.	QH	Int.	Yds.	PD	FF	FR	Yds.
Miami (9/11)			No	t on	roste	r							
Games 2-8	7/0		Sp	ecia	lTeam	ns Only							
Totals	7/0	0	0	0	0.0	0.0	0	0	0	0	0	0	0



## **TUPOU'S 2016 SEASON**

Was waived on September 13. Mia (9/11): Saw first-career action at fullback.

			F	lushing				F	Receivi	ng		
2016	Opponent	Att	Yds	Avg	LG	TD	Rec	Yds	Avg	ĽG	TD	Total
9/11	Miami	0	0	0.0	0	0	0	0	0.0	0	0	0
TOTAL	S (1/0)	0	0	0.0	0	0	0	0	0.0	0	0	0



#### **NICK VANNETT** TIGHT END 6-6 Height

257 Ohio State NFL Seasons Rookie March 6, 1993 Westerville, Ohio Hometown **Pronunciation VAN-net** 

## **VANNETT'S 2016 SEASON**

Mia (9/11): Inactive (ankle). at LA (9/18): Inactive (ankle). SF (9/25): Inactive (ankle). at NYJ (10/2): Inactive (ankle). Atl (10/16): Returned from ankle injury and saw first action of career in limited role at TE. at NO (10/30): Saw action at TE and had first-career reception.

2016	Opponent	No	Yds	Avg	LG	TD	
Game	s 1-4	- h	nactive	e (Ankle	e)		
10/16	Atlanta	0	0	0.0	0	0	
10/23	at Arizona	0	0	0.0	0	0	
10/30	at New Orleans	1	7	7.0	7	0	
11/7	Buffalo	0	0	0.0	0	0	
TOTAL	S (4/0)	1	7	7.0	7	0	



## **JORDAN TRIPP** LINEBACKER

237

from 1963-64.

ment.

6-3 Montana NFL 3rd, Seahawks 1st April 3, 1991 Missoula, Mont.

COLLEGE: Five-vear letterman and two-vear

starter at Montana. Played in 54 career games

with 36 starts and recorded career totals of 335

tackles (115 solo) with 11 sacks, five forced fum-

bles, 29.5 stops for losses and four guarterback

pressures. Added five interceptions for 94

yards and a touchdown and deflected eight

other passes. Registered 10 fumble recoveries

with three TDs. Consensus All-American and All-Big Sky Conference selection as a senior

and voted the recipient of school's Pat

Norwood Award for Most Inspirational Player.

Chosen to wear school's legacy number 37.

Was a third-generation football player at Montana as his father, Bryan, lettered from

1989-90, and grandfather, Gene, Jr., lettered

PERSONAL: Attended Sky (Missoula, Mt.) High

School and recorded 72 tackles with 12 sacks

as a senior. Named as a Class AA All-State and

All-Conference selection as a senior. Also let-

tered in track. Majored in business manage-

#### NFL TRANSACTIONS:

- 05/10/14: Drafted by Miami (5th round, 171st)
- 09/05/15: Waived by Miami
- 09/22/15: Signed to Jacksonville PS
- 10/10/15: Signed to Jacksonville 53-man roster
- 09/03/16: Waived by Jacksonville
- 09/05/16: Signed to Seattle PS
- 10/03/16: Signed to Seattle 53-man roster

#### NFL CAREER HIGHLIGHTS:

• Spent rookie season with Miami and second season with Jacksonville totaling 25 games played with one start.

• Played in 13 games as a rookie with Miami, mostly on special teams.

 Played in 12 games with one start at MLB for Jacksonville totaling seven tackles, half a sack and seven special teams tackles.

 Made first-career NFL start versus Indianapolis on December 13, 2015, and had four solo tackles.

## **TRIPP'S NFL RECORD**

	Tacl	des		Sa	cks	Ir	nterce	eptior	าร						
Club	G/S	Tkl	So	Ast	QB	Yds	No	Yds	Avg	LG	TD	PD	FF	FR	Yds
2014 Miami	13/0	1	1	0	0.0	0.0	0	0	0.0	0	0	0	0	0	0
2015 Jacksonville	12/1	7	5	2	0.5	4.5	0	0	0.0	0	0	0	0	0	0
2016 Seattle	4/0	0	0	0	0.0	0.0	0	0	0.0	0	0	0	0	0	0
NFL TOTALS	29/1	8	6	2	0.5	4.5	0	0	0.0	0	0	0	0	0	0

#### TRIPP'S SINGLE-GAME HIGHS

Tackles: 4 vs. Indianapolis (12/13/15) Interceptions: None Sacks: None

Forced Fumbles: None Fumble Recoveries: None

Touchdowns: None

ADDITIONAL STATS


Special Teams Tackles: 2014 (2), 2015 (7); Career: (9).

## **TRIPP'S 2016 SEASON**

Signed to Seattle's practice squad on September 5. Signed to Seattle's 53-man roster October 3. Atl (10/16): Saw action on special teams. at Ariz (10/23): Stepped in at LB in place of KJ Wright (cramps) for two snaps.

#### TRIPP'S 2016 GAME-BY-GAME

Game	G/S	т	S A	A QB	Yds.	QH	Int.	Yds.	PD	FF	FR	Yds.
Games 1-4			Pract	ce Squ	ad							
Atl (10/16)	1/0		Speci	al Tean	ns Only							
at Ariz (10/23	) 1/0	0	0 0	0.0	0.0	0	0	0	0	0	0	0
at NO (10/30)	1/0		Speci	al Tean	ns Only							
Buf (11/7)	1/0		Speci	al Tean	ns Only							
Totals	4/0	0	0 0	0.0	0.0	0	0	0	0	0	0	0



# 

Height 6-2 Weight 280 College Oregon Seasons NFL 7th, Seahawks 3rd Born January 3, 1984 Hometown Salt Lake City, Utah Pronunciation too-koo-AH-foo

#### NFL TRANSACTIONS:

06/09/10: Signed with Seattle as undrafted FA 06/22/10: Waived by Seattle 08/13/10: Signed with San Francisco as FA 09/04/10: Waived by San Francisco 09/06/10: Signed to San Francisco PS 12/18/10: Signed to San Francisco 53-man roster 10/04/11: Placed on IR by San Francisco

- 03/08/12: Signed renegotiated contract with SF
- 09/11/13: Placed on IR by San Francisco
- 09/17/13: Waived with injury settlement by SF
- 12/18/13: Signed with San Francisco as a FA
- 08/30/14: Placed on IR by San Francisco
- 09/08/14: Released from IR with injury
- settlement by San Francisco
- 10/29/14: Signed by Seattle as FA 04/01/15: Signed with Seattle as UFA
- 08/22/16: Re-signed with Seattle as UFA
- 09/03/16: Released by Seattle
- 09/13/16: Signed with Seattle as UFA

#### NFL CAREER HIGHLIGHTS:

 Played in 14 games with one start at fullback in 2015, rushing four times for one yard and his first career touchdown vs. Arizona (11/15) and catching one pass for seven yards and his first career receiving TD at Arizona (1/3/16). Saw time at fullback, tight end and defensive tackle.

 Played in nine games with two starts at fullback in 2014, lead-blocking for Marshawn Lynch. Recorded his first-career rush for two yards (vs. St. Louis, 12/28/14), first-career reception (at Phil., 12/7/14) and first-career start (vs. Oakland, 11/2/14). Also spent time at defensive tackle in four regular season games and two postseason games.

• Saw action in 20 career games with San Francisco from 2010-2013, and additionally six

career playoff appearances with two starts. Versatility has allowed him to play fullback, defensive line and on special teams.

• Made NFL debut and recorded his first career FR on his first career play from scrimmage vs. Seattle on September 11, 2011.

COLLEGE: Played in 39 games (37 starts) for the Ducks, registering 131 tackles, 32.5 TFLs, 14.5 sacks, 4 FFs, 5 FRs and 4 PDs. As a senior, named Second-Team All-Pac-10 by the coaches. Also earned Oregon's Schaffeld Award (outstanding defensive lineman) and Gonyea Award (most inspirational player). Started all 13 games and notched 36 tackles, 6.5 TFLs, 2.5 sacks, FF and FR. In 2008, named Honorable Mention All-Pac-10 by the coaches, starting all 13 games and registering 59 tackles, 17.5 TFLs, 7.5 sacks, 1 FF, 1 FR and 2 PDs. As a sophomore, played in 13 games (11 starts) and recorded 36 tackles, 8.5 TFLs, 4.5 sacks, 2 FFs, 3 FRs and 2 PDs en route to earning the team's Casanova Award (top newcomer) and being named Honorable Mention All-Pac-10 by the coaches. Prior to Oregon, starred at Scottsdale Community College, posting 56 tackles, 24 TFL and 2 FRs in 2005. Earned All-Western States Football League honors and ranked among the top two junior college defensive linemen on the SuperPrep JUCO 100, also listed as the nation's 7th-best junior college prospect by Rivals.com.

**PERSONAL:** Attended East (Salt Lake City, Utah) High School and earned all-region honors as a junior and senior. Also lettered in basketball. Initially signed a letter of intent to BYU before going on a two-year LDS mission. Married to wife, Krystal. One of 16 children, he has 10 brothers and 5 sisters. Majored in political science.

## **TUKUAFU'S NFL RECORD**

				Rush	ing				R	eceivir	ng	
	Club	G/S	No	Yds	Āvg	LG	TD	Att	Yds	Avg	LG	TD
2010	San Francisco	0/0	0	0	0.0	0	0	0	0	0.0	0	0
2011	San Francisco	4/0	0	0	0.0	0	0	0	0	0.0	0	0
2012	San Francisco	14/0	0	0	0.0	0	0	0	0	0.0	0	0
2013	San Francisco	2/0	0	0	0.0	0	0	0	0	0.0	0	0
2014	Seattle	9/2	1	2	2.0	2	0	1	4	4.0	4	0
2015	Seattle	14/1	4	1	0.3	4	1	1	7	7.0	7t	1
2016	Seattle	3/0	0	0	0.0	0	0	0	0	0.0	0	0
NFLT	OTALS	46/3	5	3	0.6	4	1	2	11	5.5	7t	1
				Р	OSTS	EAS	ON					

					0010	LAU	0.1					
				Rush	ing				B	leceivir	ıg	
	Club	G/S	No	Yds	Avg	LG	TD	Att	Yds	Avg.	LG	TD
2011	San Francisco		lr	njured	Reserv	е						
2012	San Francisco	3/0	0	0	0.0	0	0	0	0	0.0	0	0
2013	San Francisco	3/2	0	0	0.0	0	0	1	2	2.0	2	0
2014	Seattle	3/0	0	0	0.0	0	0	1	8	8.0	8	0
2015	Seattle	1/1	0	0	0.0	0	0	0	0	0.0	0	0
NFL 1	TOTALS	10/3	0	0	0.0	0	0	2	10	5.0	9	0

### TUKUAFU'S SINGLE-GAME HIGHS

#### RUSHING

Rush Attempts: 2 vs. Arizona (11/15/15) Rushing Yards: 4 at Minnesota (12/6/15) Longest Rush: 4 at Minnesota (12/6/15) Rushing Touchdowns: 1 vs. Arizona (11/15/15 RECEIVING

Receptions: 1, 2 Times, Last at Arizona (1/3/16) Receiving Yards: 7 at Arizona (1/3/16) Longest Reception: 7 at Arizona (1/3/16) Receiving Touchdowns: 1 at Arizona (1/3/16)

#### TUKUAFU'S ADDITIONAL STATS

Defensive Tackles: 2010 (0), 2011 (2, FR), 2012 (13), 2013 (1), 2014 (1), 2015 (0); Career (17, FR).

Special Teams Tackles: 2015 (1); Career (1).

Kickoff Returns: 2015 (1 for 16 yards).

Postseason Defensive Tackles: 2014 (1); Career (1).

## **TUKUAFU'S 2016 SEASON**

Signed by Seattle on September 13. Was released September 20. Re-signed October 26. at LA (9/18): Saw action at FB.

			R	lushing			Receiving						
2016	Opponent	Att	Yds	Avg	LG	TD	Rec	Yds	Avg	ĽG	TD	Total	
9/11	Miami	N	lot on	Roster									
9/18	at L.A.	0	0	0.0	0	0	0	0	0.0	0	0	0	
Games	3-6	N	lot on	Roster									
10/30	at New Orleans	0	0	0.0	0	0	0	0	0.0	0	0	0	
11/7	Buffalo	0	0	0.0	0	0	0	0	0.0	0	0	0	
TOTAL	S (3/0)	0	0	0.0	0	0	0	0	0.0	0	0	0	

## **TUKUAFU'S NFL RECORD**

			R	ushing					Receivi	ng		
2014	Opponent	Att	Yds	Avg	LG	TD	Rec	Yds	Avg	ĽG	TD	Total
11/02	Oakland	0	0	0.0	0	0	0	0	0.0	0	0	0
11/09	NY Giants	0	0	0.0	0	0	0	0	0.0	0	0	0
11/16	at Kansas City	0	0	0.0	0	0	0	0	0.0	0	0	0
11/23	Arizona	0	0	0.0	0	0	0	0	0.0	0	0	0
11/27	at San Francisco	0	0	0.0	0	0	0	0	0.0	0	0	0
12/07	at Philadelphia	0	0	0.0	0	0	1	4	4.0	4	0	4
12/14	San Francisco	0	0	0.0	0	0	0	0	0.0	0	0	0
12/21	at Arizona	0	0	0.0	0	0	0	0	0.0	0	0	0
12/28	St. Louis	1	2	2.0	2	0	0	0	0.0	0	0	0
TOTALS		1	2	2.0	2	0	1	4	4.0	4	0	4
1/10	Carolina	0	0	0.0	0	0	0	0	0.0	0	0	0
1/18	Green Bay	0	0	0.0	0	0	1	8	8.0	8	0	8
2/1	New England	0	0	0.0	0	0	0	0	0.0	0	0	0
TOTALS	5 (3/0)	0	0	0.0	0	0	1	8	8.0	8	0	8

			R	Rushing				F	Receivi	ng		
2015	Opponent	Att	Yds	Avg	LG	TD		Yds	Avg	ĽG	TD	Total
Games	1-2		In	active								
9/27	Chicago	0	0	0.0	0	0	0	0	0.0	0	0	0
10/05	Detroit	0	0	0.0	0	0	0	0	0.0	0	0	0
10/11	at Cincinnati	0	0	0.0	0	0	0	0	0.0	0	0	0
10/18	Carolina	0	0	0.0	0	0	0	0	0.0	0	0	0
10/22	at San Francisco	0	0	0.0	0	0	0	0	0.0	0	0	0
11/01	at Dallas	0	0	0.0	0	0	0	0	0.0	0	0	0
11/15	Arizona	2	2	1.0	1t	1	0	0	0.0	0	0	2
11/22	San Francisco	0	0	0.0	0	0	0	0	0.0	0	0	0
11/29	Pittsburgh	0	0	0.0	0	0	0	0	0.0	0	0	0
12/06	at Minnesota	1	4	4.0	4	0	0	0	0.0	0	0	4
12/13	at Baltimore	0	0	0.0	0	0	0	0	0.0	0	0	0
12/20	Cleveland	0	0	0.0	0	0	0	0	0.0	0	0	0
12/27	St. Louis	1	-5	-5.0	-5	0	0	0	0.0	0	0	-5
1/03	at Arizona	0	0	0.0	0	0	1	7	7.0	7t	1	7
TOTALS	5 (14/1)	4	1	0.3	4	1	1	7	7.0	7t	1	8
1/10	at Minnesota	0	0	0.0	0	0	0	0	0.0	0	0	0
1/17	at Carolina		In	active (	(Hamst	ring)						
TOTALS	S (1/1)	0	0	0.0	0	0	0	0	0.0	0	0	0



## **BOBBY WAGNER** LINEBACKER

Height Weight 6-0 245 Utah State NFL 5th, Seahawks 5th June 27, 1990 College Seasons Ontario, Calif. Hometown

## WAGNER'S NFL RECORD

		Tac	kles		Sa	icks	1	nterco	eptior	IS					
Club	G/S	Tkl	So	Ast	QB	Yds	No	Yds	Avg	LG	TD	PD	FF	FR	Yds
2012 Seattle	16/15	140	86	54	2.0	11.0	3	55	18.3	45	0	4	0	0	0
2013 Seattle	14/14	119	71	48	5.0	36.5	2	9	4.5	9	0	6	0	1	0
2014 Seattle	11/11	104	67	37	2.0	13.0	0	0	0.0	0	0	3	0	0	0
2015 Seattle	15/15	114	67	47	0.5	4.5	0	0	0.0	0	0	7	2	3	55
2016 Seattle	8/8	89	52	37	1.5	11.0	1	9	9.0	9	0	2	0	0	0
NFL TOTALS	64/63	566	343	223	11.0	76.0	6	73	12.2	45	0	22	2	4	55
					PO	STS	EAS	ON							
		Тас	kles			STS icks		ON nterce	eptior	ıs					
Club	G/S			Ast	Sa		I				TD	PD	FF	FR	Yds
Club 2012 Seattle				Ast 5	Sa	icks	I	nterco			<b>TD</b> 0	<b>PD</b> 1	<b>FF</b> 0	<b>FR</b> 0	Yds 0
	G/S	Tkl	So		Sa QB	icks Yds	l No	nterco Yds	Avg	LG					
2012 Seattle	<b>G/S</b> 2/2	<b>Tkl</b> 17	<b>So</b> 12	5	<b>Sa</b> <b>QB</b> 0.0	rcks Yds 0.0	<b>I</b> No 1	nterco Yds 4	Avg 4.0	<b>LG</b> 4	0	1	0	0	0

Born

#### WAGNER'S SINGLE-GAME HIGHS

NFLTOTALS 10/10 102 57 45 0.0 0.0 2 4 4.0 4 0 3 0 0 0

Tackles: 16, Buffalo (11/7/16) Forced Fumbles: 1 vs. Pittsburgh (11/29/15)

Sacks: 1.5, 2 Times, Last at NY Giants (12/15/13) Interceptions: 2, vs. Arizona (12/9/12)

Fumble Recoveries: 1, 4 Times, Last at Balt. (12/13/15) Touchdowns: 1, 2 Times, Last FR vs. Ari. (11/15/15)

#### **ADDITIONAL STATS**

Special Teams Tackles: 2016 (Block FG); Career: (Block FG).

## WAGNER'S 2016 SEASON

SF (9/25): Had sixth-career interception and it led to a field goal. at NYJ (10/2): Led team with a season-high 11 tackles, including a sack. Atl (10/16): Tied a career high with 14 tackles, including two QB hits. at Ariz (10/23): Led team with 13 tackles and blocked a FG after leaping over the snapper. at NO (10/30): Set career high with 15 tackles (11 solo). Buf (11/7): Set career high for second-straight week in tackles with 16 (8 solo). Also recorde half of a sack.

## WAGNER'S 2016 GAME-BY-GAME

Game	G/S	Т	S	Α	QB	Yds.	QH	Int.	Yds.	PD	FF	FR	Yds.
Miami (9/11)	1/1	6	6	0	0.0	0.0	2	0	0	0	0	0	0
at L.A. (9/18)	1/1	8	5	3	0.0	0.0	1	0	0	0	0	0	0
SF (9/25)	1/1	6	0	6	0.0	0.0	0	1	9	2	0	0	0
at NYJ (10/2)	1/1	11	7	4	1.0	6.0	2	0	0	0	0	0	0
Atl (10/16)	1/1	14	3	11	0.0	0.0	2	0	0	0	0	0	0
at Ariz (10/23)	1/1	13	12	1	0.0	0.0	1	0	0	0	0	0	0
at NO (10/30)	1/1	15	11	4	0.0	0.0	1	0	0	0	0	0	0
Buf (11/7)	1/1	16	8	8	0.5	5.0	3	0	0	0	0	0	0
Totals	8/8	89	32	37	1.5	11.0	12	1	9	2	0	0	0



# J'MARCUS WEBB

6-7

331

West Texas A&M NFL 7th, Seahawks 1st August 8, 1988

Fort Worth, Texas


Height Weight College Seasons Born Hometown

### WEBB'S NFL RECORD

Year	Team	_	GP/GS	Postseason
2010	Chicago	—	14/12	2/2
2011	Chicago	—	16/16	
2012	Chicago	—	16/16	
2013	Minn.	—	8/1	
2014	Minn.	—	1/0	
2015	Oakland	—	16/16	
2016	Seattle	—	8/3	
NFLT	OTALS	_	79/64	2/2

## WEBB'S 2016 SEASON

Mia (9/11): Started at RG in place of Germain Ifedi (ankle). at LA (9/18): Started at RG. SF (9/25): Started at RG. at NYJ (10/2): Saw action on special teams. Atl (10/16): Saw action as an extra lineman in goal line package. at Ariz (10/23: Saw action on special teams. at NO (10/30): Saw action on special teams.



# BRANDON WILLIAMS

Height6-3Weight247CollegeOregSeasonsNFLBornOctoHometownMer

#### 6-3 247 Oregon NFL 4th, Seahawks 1st October 12, 1987 n Merrionette, III.

## **B. WILLIAMS' NFL RECORD**

RECEIVING												
Club	G/S	No	Yds	Avg	LG	TD						
2013 Carolina	9/0	0	0	0.0	0	0						
2014 Carolina	14/0	4	44	11.0	16	0						
2015 Carolina	2/0	0	0	0.0	0	0						
Miami	4/0	0	0	0.0	0	0						
2016 Seattle	8/1	1	16	16.0	16	0						
NFL TOTALS	37/1	5	60	12.0	16	0						
			POSTS	EASON								
Club	G/S	No	Yds	Avg	LG	TD						
2013 Carolina	1/0	0	0	0.0	0	0						
2014 Carolina	2/0	0	0	0.0	0	0						
NFL TOTALS	3/0	0	0	0.0	0	0						

## **B. WILLIAMS' SINGLE-GAME HIGHS**

Receptions: 2 at Green Bay (10/19/14) Touchdowns: None Receiving Yards: 22 at Green Bay (10/19/14) Longest Reception: 16, 2 Times, Last vs. Buffalo (11/7/16)

## **B. WILLIAMS' ADDITIONAL STATS**

Kickoff Returns: 2014 (3 for 36 yards, 12.0 avg., 19 long), 2016 (1 for 12 yards, 12.0 avg.): Career: (4 for 48, 12.0 avg., 19 long).

Special Teams Tackles: 2013 (1), 2014 (1), 2015 (1), 2016 (2); Career (5). Postseason Special Teams Tackles: 2014 (1); Career (1).

## **B. WILLIAMS' 2016 SEASON**

at LA (9/18): Started when team opened in a 3-TE set.

2016	Opponent	No	Yds	Avg	LG	TD
9/11	Miami	0	0	0.0	0	0
9/18	at L.A.	0	0	0.0	0	0
9/25	SF	0	0	0.0	0	0
10/2	at NYJ	0	0	0.0	0	0
10/16	Atlanta	0	0	0.0	0	0
10/23	at Arizona	0	0	0.0	0	0
10/30	at New Orleans	0	0	0.0	0	0
11/7	Buffalo	1	16	16.0	16	0
TOTALS (8/1)		1	16	16.0	16	0



## WILLSON'S NFL RECORD

				RECE	IVING			
	Club	G/S	No	Yds	Avg	LG	TD	
201	3 Seattle	16/7	20	272	13.6	39t	1	
201	4 Seattle	15/10	22	362	16.5	80t	3	
201	5 Seattle	14/7	17	213	12.5	24	1	
201	6 Seattle	5/4	6	50	8.3	19	0	
NFI	LTOTALS	50/28	65	897	13.8	80t	5	
				POSTS	EASON	l		
	Club	G/S	No	POSTS Yds	EASON Avg	LG	TD	
201		<b>G/S</b> 3/0					<b>TD</b> 0	
201 201	3 Seattle		No	Yds	Avg	LG		
	3 Seattle 4 Seattle	3/0	<b>No</b> 2	<b>Yds</b> 17	<b>Avg</b> 8.5	<b>LG</b> 12	0	
201 201	3 Seattle 4 Seattle	3/0 3/3	<b>No</b> 2 6	<b>Yds</b> 17 79	<b>Avg</b> 8.5 13.2	<b>LG</b> 12 29	0	

#### WILLSON'S SINGLE-GAME HIGHS

Receptions: 5 vs. Jacksonville (9/22/13) Touchdowns: 2 at Arizona (12/21/14)

Receiving Yards: 139 at Arizona (12/21/14) Longest Reception: 80t at Arizona (12/21/14)

## WILLSON'S 2016 SEASON

Mia (9/11): Started at TE. at LA (9/18): Started when team opened in a 3-TE set. at NYJ (10/2): Started in 2-TE set. Atl (10/16): Saw action at TE and had a 9-yard reception. Injured knee in fourth quarter during a Michael TD run. Atl (10/16): Inactive (knee). at Ariz (10/23): Inactive (knee). at NO (10/30): Inactive (knee). Buf (11/7): Inactive (knee).

## WILLSON'S GAME-BY-GAME

	Re	ceivi	ng					Re	ceivi	ng			
2013	Opponent		Yds	Avg	LG	TD	2014	Opponent		Yds	Avg	LG	TD
9/8	at Carolina	0	0	0.0	0	0	9/04	Green Bay	1	1	1.0	1	0
9/15	San Francisco	0	0	0.0	0	0	9/14	at San Diego	0	0	0.0	0	0
9/22	Jacksonville	5	76	15.2	35	0	9/21	Denver	0	0	0.0	0	0
9/29	at Houston	0	0	0.0	0	0	10/06	at Washington	3	28	9.3	19	0
10/6	at Indianapolis	2	28	14.0	17	0	10/12	Dallas	2	11	5.5	10	0
10/13	Tennessee	2	17	8.5	14	0	10/19	at St. Louis	h	nactive	e (groin	)	
10/17	at Arizona	1	23	23.0	23	0	10/26	at Carolina	1	23	23.0	23t	1
10/28	at St. Louis	0	0	0.0	0	0	11/02	Oakland	1	16	16.0	16	0
11/3	Tampa Bay	0	0	0.0	0	0	11/09	NY Giants	0	0	0.0	0	0
11/10	at Atlanta	1	19	19.0	19	0	11/16	at Kansas City	3	51	17.0	27	0
11/17	Minnesota	1	7	7.0	7	0	11/23	Arizona	1	21	21.0	21	0
12/2	New Orleans	1	2	2.0	2	0	11/27	at San Francisco	4	39	9.8	15	0
12/8	at San Francisco	3	70	23.3	39t	1	12/07	at Philadelphia	1	1	1.0	1	0
12/15	at NY Giants	2	23	11.5	15	0	12/14	San Francisco	0	0	0.0	0	0
12/22	Arizona	1	3	3.0	3	0	12/21	at Arizona	3	139	46.3	80t	2
12/29	St. Louis	1	4	4.0	4	0	12/28	St. Louis	2	32	16.0	28	0
TOTAL	_S (16/7)	20	272	13.6	39t	1	TOTAL	.S (15/10)	22	362	16.5	80t	3
1/11	New Orleans	0	0	0.0	0	0	1/10	Carolina	4	68	17.0	29	1
1/19	San Francisco	0	0	0.0	0	0	1/18	Green Bay	2	11	5.5	8	0
2/2	Denver	2	17	8.5	12	0	2/1	New England	0	0	0.0	0	0
Playof	f Totals (3/0)	2	17	8.5	12	0	TOTAL	.S (3/3)	6	79	13.2	29	1
	Re	coivi	na										
2015	Opponent		Yds	Avg	LG	TD	2016	Opponent	No	Yds	Avg	LG	TD
2013	opponent		143	~ 9			2010	opponent		143	~ 9		

Opponent	No	Yds	Avg	LG	TD	2016	Opponent	No	Yds	Avg	
at St. Louis	0	0	0.0	0	0	9/11	Miami	2	26	13.0	
at Green Bay	2	36	18.0	24	0	9/18	at L.A.	1	6	6.0	
Chicago	h	nactive	e (Back)			9/25	SF	2	9	4.5	
Detroit	2	15	7.5	9	0	10/2	at NYJ	0	0	0.0	
at Cincinnati	2	17	8.5	9	0	10/16	Atl	1	9	9.0	
Carolina	1	16	16.0	16	0	Game	s 6-8		nactive	e (Knee)	
at San Francisco	0	0	0.0	0	0	ΤΟΤΔΙ	S (5/4)	6	50	83	
at Dallas	2	41	20.5	22t	1	101/1	0 (0/4)	Ũ		0.0	
Arizona	0	0	0.0	0	0						
San Francisco	2	15	7.5	10	0						
Pittsburgh	1	12	12.0	12	0						
at Minnesota	2	36	18.0	22	0						
at Baltimore	1	8	8.0	8	0						
Cleveland	2	17	8.5	11	0						
St. Louis	0	0	0.0	0	0						
at Arizona	h	nactive	e (Conc	ussio	n)						
.S (14/7)	17	213	12.5	24	1						
at Minnesota	h	nactive	e (Conc	ussio	n)						
at Carolina	4	54	13.5	22	0						
.S (1/1)	4	54	13.5	22	0						
	Opponent at St. Louis at Green Bay Chicago Detroit at Cincinnati Carolina at San Francisco at Dallas Arizona San Francisco Pittsburgh at Minnesota at Baltimore Cleveland St. Louis at Arizona <b>S</b> (14/7) at Minnesota at Carolina	OpponentNoat St. Louis0at Green Bay2ChicagoInDetroit2at Cincinnati2Carolina1at San Francisco0at Dallas2Arizona0San Francisco2Pittsburgh1at Baltimore1Cleveland2St. Louis0at ArizonaInSt. Louis0at ArizonaInst. (14/7)17at Minnesota1at Minnesota1at ArizonaInat ArizonaInat Carolina4	at St. Louis00at Green Bay236ChicagoInactiveDetroit215at Cincinnati217Carolina116at San Francisco00at Dallas241Arizona00San Francisco215Pittsburgh112at Minnesota236at Baltimore18Cleveland217St. Louis00at ArizonaInactiveS (14/7)17213at Minnesotaat Carolina45454	Opponent at St. Louis         No         Yds         Avg at Green Bay           at Green Bay         2         36         18.0           Chicago         Inactive (Back)         Detroit         2         15         7.5           at Cincinnati         2         17         8.5         Carolina         1         16         16.0           at San Francisco         0         0         0.0         36         18.0           at San Francisco         2         41         20.5         Arizona         0         0.0           at Dallas         2         41         20.5         7.5         Pittsburgh         1         12         12.0           at Minnesota         2         36         18.0         0         0.0         0.0           at Baltimore         1         8         8.0         Cleveland         2         17         8.5           St. Louis         0         0         0.0         0.0         at Arizona         Inactive (Conc           st Minnesota         16         12.5         Inactive (Conc         12.5         Inactive (Conc	Opponent at St. Louis         No         Yds         Avg         LG           at St. Louis         0         0         0.0         0           at Green Bay         2         36         18.0         24           Chicago         Inactive (Back)         Detroit         2         15         7.5         9           at Cincinnati         2         17         8.5         9         241         20.5         22t           Arizona         0         0         0.0         12         12         12         12         12         12         12         12         12         12         12         12         13         13         13         13         13         13         13	Opponent at St. Louis         No         Yds         Avg         LG         TD           at St. Louis         0         0         0.0         0	Opponent at St. Louis         No         Yds         Avg         LG         TD         2016           at Green Bay         2         36         18.0         24         0         9/18           Chicago         Inactive (Back)         9/25         9/18         9/25         9/25           Detroit         2         15         7.5         9         0         10/2           at Cincinnati         2         17         8.5         9         0         10/16           Carolina         1         16         16.0         16         Game         Game           at Dallas         2         41         20.5         22t1         1         TOTAL           Arizona         0         0         0.0         0         0         0         0           at Minnesota         2         36         18.0         22         0         at Arizona         0         0         0         0           at Baltimore         1         8         8.0         8         0         Cleveland         2         17         8.5         11         0         at Arizona         Inactive (Concussion)         3         3         14         12.5         <	Opponent at St. Louis         No         Yds         Avg         LG         TD         2016         Opponent           at St. Louis         0         0         0.0         0         0         9/11         Miami           at Green Bay         2         36         18.0         24         0         9/18         at L.A.           Chicago         Inactive (Back)         9/25         SF         9/25         SF           Detroit         2         17         8.5         9         0         10/2         at NYJ           at Cincinnati         2         17         8.5         9         0         10/16         Atl           Carolina         1         16         16.0         0         0         atl         Games 6-8           at Dallas         2         41         20.5         22t         1         Games 6-8           TOTALS         (5/4)         1         12         12.0         12         0           at Minnesota         2         36         18.0         22         0         at Arizona         0         0         0         0         0         0         0         0         0         0         0	Opponent at St. Louis         No         Yds         Avg         LG         TD         2016         Opponent         No           at Green Bay         2         36         18.0         24         9/11         Miami         2           at Green Bay         2         36         18.0         24         9/18         at L.A.         1           Chicago         Inactive (Back)         9/15         SF         2         2           Detroit         2         15         7.5         9         0         10/2         at NYJ         0           at Cincinnati         2         17         8.5         9         0         10/16         Atl         1           Carolina         1         16         16.0         16         0         atms Fancisco         0	Opponent at St. Louis         No         Yds         Avg         LG         TD         2016         Opponent         No         Yds           at St. Louis         0         0         0.0         0         0         9/11         Miami         2         3         1         6         1         6         2         2         3         1         1         6         1         1         1         0	Opponent at St. Louis         No         Yds         Avg         LG         TD         2016         Opponent         No         Yds         Avg           at St. Louis         0         0         0.0         0         0         9/11         Miami         2         2.6         13.0           at Green Bay         2         36         18.0         24         9/18         at L.A.         1         6         6.0           Chicago         Inactive (Back)         9/25         SF         2         9         4.5           Detroit         2         15         7.5         9         0         10/2         at NYJ         0         0         0.0         0 </td

19 0

6 0

7

9

19 0

0 0 0

0



# RUSSELL WILSON

Height5-11Weight215CollegeWisconsinSeasonsNFL 5th, Seahawks 5thBornNovember 29, 1988HometownRichmond, Va.

## WILSON'S NFL RECORD

				PA	SSING						
Year	Club	G/S	Att	Comp	Yds	Pct	TD	Int	LG	Sacked	Rate
2012	Seattle	16/16	393	252	3,118	64.1	26	10	67	33/203	100.0
2013	Seattle	16/16	407	257	3,357	63.1	26	9	80t	44/272	101.2
2014	Seattle	16/16	452	285	3,475	63.1	20	7	80t	42/242	95.0
2015	Seattle	16/16	483	329	4,024	68.1	34	8	80t	45/265	110.1
2016	Seattle	8/8	267	178	2,094	66.7	7	2	59	16/148	95.9
NFL	TOTALS	72/72	2,002	1,301	16,068	64.9	113	36	80t	180/1,130	101.0
				RU	JSHING						
Year	Club	G/S	Att	Yds	Avg	LG	TD				
2012	Seattle	16/16	94	489	5.2	25t	4				
2013	Seattle	16/16	96	539	5.6	27	1				
2014	Seattle	16/16	118	849	7.2	55	6				
2015	Seattle	16/16	103	553	5.4	24	1				
2016	Seattle	8/8	28	54	1.9	9	1				
NFL	TOTALS	72/72	439	2,484	5.7	55	13				

## POSTSEASON

PASSING													
Year	Club	G/S	Att	Comp	Yds	Pct	TD	Int	LG	Sacked	Rate		
2012	Seattle	2/2	62	39	572	62.9	3	1	34	7/48	101.0		
2013	Seattle	3/3	68	43	524	63.2	3	0	51	7/22	101.6		
2014	Seattle	3/3	72	41	724	56.9	6	5	63t	10/58	81.9		
2015	Seattle	2/2	74	44	508	59.5	4	3	35	7/54	81.4		
NFL TOTALS		10/10	276	167	2,328	60.5	16	9	63t	31/182	93.4		
RUSHING													
	·	_											
Year	Club	G	i/S	Att	Yds	Avg	LG	TD					
2012	Seattle	:	2/2	15	127	8.5	17	1					
2013	Seattle	;	3/3	11	42	3.8	16	0					
2014	Seattle	:	3/3		86	5.1	17	1					
2015	Seattle	:	2/2	8	53	6.6	14	0					
NFL TO	OTALS	10/	/10	51	308	6.0	28	2					

## WILSON'S 2016 SEASON

Mia (9/11): Led team to 19th-career win when trailing or tied in the fourth quarter or OT, this after injuring his right ankle in the third quarter. Connected with Baldwin on a 2-yard TD with :31 remaining to give Seattle a 12-10 lead. Attempted a career-high 43 passes. at LA (9/18): Returned to start despite suffering an ankle sprain the previous week. SF (9/25): Passed for 233 yards in the first half, second-highest total of career for the half. Left the game mid-way through the third quarter with a knee sprain. at NYJ (10/2): Passed for season-best 309 yards to go along with three TDs and no INTs.

## WILSON'S GAME-BY-GAME

2016					PASSI	NG						
Date	Opponent	P/S	Att	Com	Yds	Pct	TD	Int	LG	Sacked	W/LI	Rating
09/11	Miami	(S)	43	27	258	62.8	1	1	24	3/18	W	77.5
09/18	at L.A.	(S)	35	22	254	62.9	0	0	53	2/15	L	84.7
09/25	San Francisco	(S)	23	15	243	65.2	1	0	59	2/17	W	114.9
10/02	at N.Y. Jets	(S)	32	23	309	71.9	3	0	42t	2/21	W	133.5
10/16	Atlanta	(S)	37	25	270	67.6	0	0	25	1/9	W	88.8
10/23	at Arizona	(S)	37	24	225	64.9	0	0	31	1/20	Т	81.5
10/30	at New Orleans	s (S)	34	22	253	64.7	0	1	27	1/11	L	74.8
11/07	Buffalo	(S)	26	20	282	76.9	2	0	50	4/37	W	137.0
<b>TOTALS</b> W/L rec	ord reflects gam	(8/8) es start	<b>267</b> ed only	178 ⁄	2,094	66.7	7	2	59	16/148	5-2-1	95.9

2016	RU							
Date	Opponent	P/S	Att	Yds	Avg	LG	TD	
09/11	Miami	1/1	4	16	4.0	9	0	
09/18	at L.A.	1/1	5	14	2.8	8	0	
09/25	San Francisco	1/1	1	3	3.0	3	0	
10/02	at N.Y. Jets	1/1	5	-5	-1.0	2	0	
10/16	Atlanta	1/1	6	7	1.2	6	0	
10/23	at Arizona	1/1	1	-2	-2.0	-2	0	
10/30	at New Orleans	1/1	3	11	3.7	5	0	
11/07	Buffalo	1/1	3	10	3.3	8	1	
TOTALS		(8/8)	28	54	1.9	9	1	

## **SINGLE-GAME HIGHS**

Attempts:	43 vs. Miami	(9/11/16)
Completions:	32 at St. Louis	(9/13/15)
Completion %:*	82.8 vs. San Francisco (24/29)	(11/22/15)
Yards:	345 vs. Pittsburgh	(11/29/15)
Longest, No TD:	67 vs. Arizona	(12/9/12) to Anthony McCoy
Longest TD:	80t, 3Times, Last vs. Pittsburgh	(11/29/15) to Doug Baldwin
Most TDs:	5, 2Times, Last at Baltimore	(12/13/15)
Highest Pass Rating (Home):	151.4 vs. Minnesota	(11/17/13)
Highest Pass Rating (Away):	146.0 at Minnesota	(12/6/15)
Interceptions:	3 at St. Louis	(9/30/12)
Rushes:	14 vs. N.Y. Giants	(10/6/13)
Rushing Yds.:	122** at Washington	(10/6/13)
Longest Rush:	55**, at Arizona	(12/21/14)
Rushing TD:	3 at Buffalo	(12/16/12)
*Min. 20 attempts **Cl	ub record by QB	

## WINNING WAYS

#### MOST REGULAR SEASON WINS AMONG QBS - FIRST FOUR SEASONS

MOSTTD	PASS	ES TH	ROUGH
FIRST	FOUR	SEAS	ONS


FOUR	SEASONS	<b>;</b>	Player	Team	No.
Player	Team	No.	Dan Marino	Miami	142
Russell Wilson	Seattle	46	Peyton Manning	Indianapolis	111
Joe Flacco	Baltimore	44	Russell Wilson	Seattle	106
Matt Ryan	Atlanta	43	Andrew Luck	Indianapolis	101
Dan Marino	Miami	41	Andy Dalton	Cincinnati	99
Andy Dalton	Cincinnati	40	Kurt Warner	St. Louis	98

## 4<sup>TH</sup>-QUARTER WINS - 20 (BEHIND OR TIED IN 4TH QUARTER)

Date	Орр	Situation		Resu	t	Play/Drive & Time Remaining			
09/24/12	GB	Behind	12-7	Won	14-12	24 yd TD pass as time expired			
10/14/12	NE	Behind	23-17	Won	24-23	46 yd TD pass @1:18			
12/02/12	at Chi	Behind	14-10			14 yd TD pass @ :24			
		Tied	17-17	Won	23-17 (ot)	13 yd TD pass @7:33 in OT			
12/30/12	StL	Tied	13-13	Won	20-13	1 ydTD run @ 1:39			
01/06/13*	at Wash	Behind	14-13	Won	24-14	TD drive @ 7:08			
09/08/13	at Car	Behind	7-6	Won	12-7	43 yd TD pass at 10:13			
09/29/13	at Hou	Behind	20-6	Won	23-20 (ot)	45 yd FG @ 3:19 in OT			
10/13/13	Tenn	Tied	10-10	Won	20-13	Lynch 3-yd TD run @ 7:33			
11/03/13	ТВ	Behind	24-14	Won	27-24 (ot)	27 yd FG @ 8:11 in OT			
01/19/14*	SF	Behind	17-13	Won	23-17	35-yd TD pass @ 13:44			
09/21/14	Den	Tied	20-20	Won	26-20 (ot)	TD drive @ 9:14 in OT			
10/26/14	at Car	Behind	9-6	Won	13-9	23-ydTD pass @0:47			
11/09/14	NYG	Tied	17-17	Won	38-17	TD drive @ 12:47			
12/28/14	StL	Tied	6-6	Won	20-6	TD drive @ 12:07			
01/18/15*	GB	Tied	22-22	Won	28-22	35-yd TD pass @ 11:41 in OT			
11/01/15	at Dal	Behind	12-10	Won	13-12	24-yard FG drive @ 1:04			
11/29/15	Pitt	Behind	27-26	Won	39-30	30-yd TD pass @ 8:12			
01/10/16*	at Minn	Behind	9-0	Won	10-9	46-yd FG drive @ 8:04			
09/11/16	Miami	Behind	10-6	Won	12-10	2-yd TD pass @ :31			
10/16/16 * <i>Playoffs</i>	Atlanta	Behind	24-17	Won	26-24	44-yd FG @ 1:57			

# WILSON'S GAME-BY-GAME

2012	2012 PASSING											
Date	Opponent	P/S	Att	Com	Yds	Pct	TD	Int	LG	Sacked	W/LI	Rating
09/09	at Arizona	(S)	34	18	153	52.9	1	1	27	3/14	L	62.5
09/16	Dallas	(S)	20	15	151	75.0	1	0	22t	2/18	W	112.7
09/24	Green Bay	(S)	21	10	130	47.6	2	0	41t	1/19	W	99.3
09/30	at St. Louis	(S)	25	17	160	68.0	0	3	17	2/20	L	45.8
10/07	at Carolina	(S)	25	19	221	76.0	1	2	30	2/9	W	82.3
10/14	New England	(S)	27	16	293	59.3	3	0	51	2/10	W	133.7
10/18	at San Franciso	co (S)	23	9	122	39.1	0	1	36	2/7	L	38.7
10/28	at Detroit	(S)	35	25	236	71.4	2	1	19	0/0	L	96.8
11/04	Minnesota	(S)	24	16	173	66.7	3	0	23	1/8	W	127.3
11/11	N.Y. Jets	(S)	19	12	188	63.2	2	0	38t	4/22	W	131.0
11/25	at Miami	(S)	27	21	224	77.8	2	0	32	2/8	L	125.9
12/02	at Chicago	(S)	37	23	293	62.2	2	0	49	2/0	W	104.9
12/09	Arizona	(S)	13	7	148	53.8	1	1	67	1/7	W	88.0
12/16	at Buffalo	(S)	23	14	205	60.9	1	0	44	2/9	W	104.4
12/23	San Francisco	(S)	21	15	171	71.4	4	1	43	1/1	W	115.3
12/30	St. Louis	(S)	19	15	250	78.9	1	0	49	6/41	W	136.3
TOTALS		(16/16)	393	252	3,118	64.1	26	10	67	33/203	11-5	100.0
01/06/13	at Washington	(S)	26	15	187	57.7	1	0	33	5/31	W	92.9
01/13/13	at Atlanta	(S)	36	24	385	66.7	2	1	34	2/17	L	109.1
PLAYOF	FTOTALS	(2/2)	62	39	572	62.9	3	1	34	7/48	1-1	101.0
W/L reco	W/L record reflects games started only											



2012	2012 RUSHING											
Date	Opponent	P/S	Att	Yds	Avg	LG	TD					
09/09	at Arizona	(S)	8	20	2.5	5	0					
09/16	Dallas	(S)	4	28	7.0	14	0					
09/24	Green Bay	(S)	3	18	6.0	12	0					
09/30	at St. Louis	(S)	7	14	2.0	8	0					
10/07	at Carolina	(S)	5	12	2.4	9	0					
10/14	New England	(S)	5	17	3.4	9	0					
10/18	at San Francisc	o (S)	3	10	3.3	9	0					
10/28	at Detroit	(S)	1	9	9.0	9	0					
11/04	Minnesota	(S)	9	27	3.0	13	0					
11/11	N.Y. Jets	(S)	7	34	4.9	18	0					
11/25	at Miami	(S)	5	38	7.6	20	0					
12/02	at Chicago	(S)	9	71	7.9	13	0					
12/09	Arizona	(S)	3	12	4.0	6	0					
12/16	at Buffalo	(S)	9	92	10.2	25t	3					
12/23	San Francisco	(S)	6	29	4.8	9	0					
12/30	St. Louis	(S)	10	58	5.8	15	1					
TOTALS		(16/16)	94	489	5.2	25t	4					
01/06/13	at Washington	(S)	8	67	8.4	28	0					
01/13/13	at Atlanta	(S)	7	60	8.6	17	1					
PLAYOF	TOTALS	(2/2)	15	127	8.5	28	1					


## WILSON'S GAME-BY-GAME

2013 PASSING												
Date	Opponent	P/S	Att	Com	Yds	Pct	TD	Int	LG	Sacked	W/L	Rating
09/8	at Carolina	(S)	33	25	320	75.8	1	0	43t	2/20	W	115.7
09/15	San Francisco	(S)	19	8	142	42.1	1	1	51	4/24	W	63.9
09/22	Jacksonville	(S)	21	14	202	66.7	4	1	30	2/8	W	117.5
09/29	at Houston	(S)	23	12	123	52.2	0	1	24	5/32	W	49.7
10/06	at Indianapolis	(S)	31	15	210	48.4	2	1	28t	2/5	L	78.7
10/13	Tennessee	(S)	31	23	257	74.2	0	0	55	2/4	W	98.5
10/17	at Arizona	(S)	29	18	235	62.1	3	0	32	3/26	W	122.1
10/28	at St. Louis	(S)	18	10	139	55.6	2	0	80t	7/48	W	117.6
11/03	Tampa Bay	(S)	26	19	217	73.1	2	2	28	0/0	W	91.3
11/10	at Atlanta	(S)	26	19	287	73.1	2	0	46	1/8	W	134.6
11/17	Minnesota	(S)	18	13	230	72.2	2	0	44	1/6	W	151.4
12/02	New Orleans	(S)	30	22	310	73.3	3	0	60	1/8	W	139.6
12/08	at San Franciso	:o(S)	25	15	199	60.0	1	1	39t	2/21	L	81.9
12/15	at NY Giants	(S)	27	18	206	66.7	1	1	30	4/29	W	86.3
12/22	Arizona	(S)	27	11	108	40.7	1	1	28	4/19	L	49.6
12/29	St. Louis	(S)	23	15	172	65.2	1	0	47t	4/14	W	102.1
TOTALS		(16/16)	407	257	3,357	63.1	26	9	80t	44/272	13-3	101.2
01/11	New Orleans	(S)	18	9	103	50.0	0	0	25	3/0	W	67.6
01/19	San Francisco	(S)	25	16	215	64.0	1	0	51	4/22	W	104.6
02/02	Denver	(S)	25	18	206	72.0	2	0	37	0/0	W	123.1
PLAYOF	FTOTALS	(3/3)	68	43	524	63.2	3	0	51	7/22	3-0	101.6
W/L rec	W/L record reflects games started only											

W/L record reflects games started only

#### RUSHING 2013

Date	Opponent	P/S	Att	Yds	Avg	LG
09/08	at Carolina	(S)	5	7	1.4	7
09/15	San Francisco	(S)	10	33	3.3	11
09/22	Jacksonville	(S)	2	14	7.0	10
09/29	at Houston	(S)	10	77	7.7	25
10/06	at Indianapolis	(S)	13	102	7.8	22
10/13	Tennessee	(S)	10	61	6.1	23
10/17	at Arizona	(S)	8	29	3.6	11
10/28	at St. Louis	(S)	3	16	5.3	17
11/03	Tampa Bay	(S)	6	36	6.0	16
11/10	at Atlanta	(S)	3	20	6.7	10
11/17	Minnesota	(S)	2	14	7.0	12
12/02	New Orleans	(S)	8	47	5.9	15
12/08	at San Francisc	:o (S)	1	2	2.0	2
12/15	at NY Giants	(S)	8	50	6.3	16
12/22	Arizona	(S)	2	32	16.0	27
12/29	St. Louis	(S)	5	-1	-0.2	8
TOTALS		(16/16)	96	539	5.6	27
01/11	New Orleans	(S)	3	16	5.3	8
01/19	San Francisco	(S)	5	0	0.0	3
02/02	Denver	(S)	3	26	8.7	16
PLAYOF	FTOTALS	(3/3)	11	42	3.8	16



## WILSON'S GAME-BY-GAME

2014	PASSING												
Date	Opponent	P/S	Att	Com	Yds	Pct	TD	Int	LG	Sacked	W/LI	Rating	
09/04	Green Bay	(S)	28	19	191	67.9	2	0	33t	1/0	W	110.9	
09/14	at San Diego	(S)	25	17	202	68.0	2	0	32	2/22	L	119.1	
09/21	Denver	(S)	34	24	258	70.6	2	1	39t	3/20	W	99.9	
10/06	at Washington	(S)	24	18	201	75.0	2	0	36	3/23	W	127.3	
10/12	Dallas	(S)	28	14	126	50.0	0	1	53	2/0	L	47.6	
10/19	at St. Louis	(S)	36	23	313	63.9	2	0	49	3/21	L	110.1	
10/26	at Carolina	(S)	32	20	199	62.5	1	1	23t	1/8	W	77.5	
11/02	Oakland	(S)	35	17	179	48.6	0	0	39	1/2	W	63.9	
11/09	NY Giants	(S)	17	10	172	58.8	0	2	60	2/12	W	53.7	
11/16	at Kansas City	(S)	32	20	178	62.5	2	0	27	2/10	L	98.2	
11/23	Arizona	(S)	22	17	211	77.3	1	0	48	7/42	W	121.6	
11/27	at San Francis	co(S)	22	15	236	68.2	1	0	63	4/14	W	118.8	
12/07	at Philadelphia	a (S)	37	22	263	59.5	2	0	25	2/11	W	99.3	
12/14	San Francisco	(S)	24	12	168	50.0	1	1	47	5/30	W	69.4	
12/21	at Arizona	(S)	31	20	339	64.5	2	0	80t	1/10	W	122.9	
12/28	St. Louis	(S)	25	17	239	68.0	0	1	38	3/17	W	81.9	
TOTALS		(16/16)	452	285	3,475	63.1	20	7	80t	42/242	12-4	95.0	
01/10	Carolina	(S)	22	15	268	68.2	3	0	63t	2/20	W	149.2	
01/18	Green Bay	(S)	29	14	209	48.3	1	4	35t	5/25	W	44.3	
02/01	New England	(S)	21	12	247	57.1	2	1	45	3/13	L	110.6	
TOTALS		(3/3)	72	41	724	56.9	6	5	63t	10/58	2-1	81.9	
W/L reco	W/L record reflects games started only												

#### RUSHING 2014

Date	Opponent	P/S	Att	Yds	Avg	LG	TD	
09/04	Green Bay	(S)	7	29	4.1	13	0	
09/14	at San Diego	(S)	2	18	9.0	13	0	
09/21	Denver	(S)	9	40	4.4	9	0	
10/06	at Washington	(S)	11	122*	11.1	29	1	
10/12	Dallas	(S)	2	12	6.0	9t	1	
10/19	at St. Louis	(S)	7	106	15.1	52	1	
10/26	at Carolina	(S)	6	35	5.8	15	0	
11/02	Oakland	(S)	8	31	3.9	19	0	
11/09	NY Giants	(S)	14	107	7.6	26	1	
11/16	at Kansas City	(S)	8	71	8.9	14	0	
11/23	Arizona	(S)	10	73	7.3	40	0	
11/27	at San Francisco	o (S)	7	35	5.0	12	0	
12/07	at Philadelphia	(S)	10	48	4.8	26t	1	
12/14	San Francisco	(S)	5	27	5.4	19	0	
12/21	at Arizona	(S)	6	88	14.7	55*	1	
12/29	St. Louis	(S)	6	7	1.2	6	0	
TOTAL	S	16/16	118	849	7.2	55	6	
01/10	Carolina	(S)	7	22	3.1	14	0	
01/18	Green Bay	(S)	7	25	3.6	15	1	
02/01	New England	(S)	3	39	13.0	17	0	
TOTAL	S	(3/3)	17	86	5.1	17	1	
*Club	record by QB							



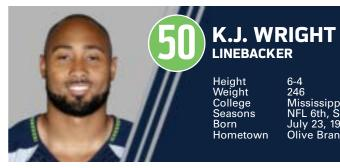
## WILSON'S GAME-BY-GAME

2015					PASSI	NG							
Date	Opponent	P/S	Att	Com	Yds	Pct	TD	Int	LG	Sacked	W/LI	Rating	
09/13	at St. Louis	(S)	41	32	251	78.0	1	1	23	6/32	L	90.1	
09/20	at Green Bay	(S)	30	19	206	63.3	2	1	32	2/1	L	91.8	
09/27	Chicago	(S)	30	20	235	66.7	1	0	30t	4/23	W	101.4	
10/05	Detroit	(S)	26	20	287	76.9	1	0	50	6/52	W	125.0	
10/11	at Cincinnati	(S)	23	15	213	65.2	1	1	46	4/16	L	91.4	
10/18	Carolina	(S)	30	18	241	60.0	1	0	45	4/22	L	96.7	
10/22	at San Francis	co(S)	24	18	235	75.0	1	2	43t	5/23	W	84.5	
11/01	at Dallas	(S)	30	19	210	63.3	1	1	22t	0/0	W	81.3	
11/15	Arizona	(S)	32	14	240	43.8	1	1	40	2/12	L	67.2	
11/22	San Francisco	(S)	29	24	260	82.8	3	0	31t	2/7	W	138.6	
11/29	Pittsburgh	(S)	30	21	345	70.0	5	0	80t	2/9	W	147.9	
12/06	at Minnesota	(S)	27	21	274	77.8	3	0	53t	1/8	W	146.0	
12/13	at Baltimore	(S)	32	23	292	71.9	5	0	49t	0/0	W	139.6	
12/20	Cleveland	(S)	30	21	249	70.0	3	0	39	2/8	W	128.3	
12/27	St. Louis	(S)	41	25	289	61.0	2	1	28	4/36	L	88.4	
01/03	at Arizona	(S)	28	19	197	67.9	3	0	36	1/16	W	123.7	
TOTALS		(16/16)	483	329	4,024	68.1	34	8	80t	45/265	10-6	110.1	
01/10	at Minnesota	(S)	26	13	142	50.0	1	1	35	2/13	W	63.3	
01/17	at Carolina	(S)	48	31	366	64.6	3	2	33t	5/41	L	91.1	
PLAYOF	FTOTALS	(2/2)	74	44	508	59.5	4	3	35	7/54	1-1	81.4	
14//	and notice as	a a a a ta rta	dank										

W/L record reflects games started only

2015	RU	JSHI	NG				
Date	Opponent	P/S	Att	Yds	Avg	LG	TD
09/13	at St. Louis	(S)	8	31	3.9	10	0
09/20	at Green Bay	(S)	10	78	7.,8	17	0
09/27	Chicago	(S)	6	28	4.7	13	0
10/05	Detroit	(S)	10	40	4.0	15	0
10/11	at Cincinnati	(S)	3	21	7.0	9	0
10/18	Carolina	(S)	8	53	6.6	24	0
10/22	at San Francisco	o (S)	7	20	2.9	9	0
11/01	at Dallas	(S)	6	32	5.3	10	0
11/15	Arizona	(S)	6	52	8.7	20	0
11/22	San Francisco	(S)	9	30	3.3	8	0
11/29	Pittsburgh	(S)	4	14	3.5	10	0
12/06	at Minnesota	(S)	9	51	5.7	14	1
12/13	at Baltimore	(S)	1	6	6.0	6	0
12/20	Cleveland	(S)	5	46	9.2	16	0
12/27	St. Louis	(S)	6	38	6.5	21	0
01/03	at Arizona	(S)	5	13	2.6	9	0
TOTALS	(	16/16	103	553	5.4	24	1
01/10	at Minnesota	(S)	5	21	4.2	11	0
01/17	at Carolina	(S)	3	32	10.7	14	0
PLAYOF	FTOTALS	(2/2)	8	53	6.6	14	0
*Club re	cord by QB						





6-4 246 Mississippi State NFL 6th, Seahawks 6th July 23, 1989 Seasons Olive Branch, Miss. Hometown

## WRIGHT'S NFL RECORD

	Т	ckles		Sa	cks	h	Interceptions							
Club	G/S TI	l So	Ast	QB	Yds	No	Yds	Avg	LG	TD	PD	FF	FR	Yds
2011 Seattle	16/12 6	1 46	15	2.0	9.0	0	0	0.0	0	0	2	1	1	30
2012 Seattle	15/15 9	66 66	30	1.0	13.0	1	24	24.0	24	0	5	1	0	0
2013 Seattle	13/13 8	0 46	34	1.5	4.5	0	0	0.0	0	0	4	0	1	0
2014 Seattle	16/16 10	7 74	33	2.0	8.0	0	0	0	0	0	4	2	1	0
2015 Seattle	16/16 11	6 71	45	1.0	11.0	0	0	0	0	0	3	4	2	4
2016 Seattle	8/8 6	9 39	30	3.0	7.0	0	0	0	0	0	1	0	0	0
NFL TOTALS	84/80 52	9 342	187	10.5	52.5	1	24	24.0	24	0	19	8	5	34

#### POSTSEASON

								700	4							
			Tac	kles		Sacks Interceptions					s					
Club		G/S	Tkl	So	Ast	QB	Yds	No	Yds	Avg	LG	TD	PD	FF	FR `	Yds
2012	Seattle	2/2	16	8	8	0.0	0.0	0	0	0.0	0	0	2	0	0	0
2013	Seattle	2/1	8	5	3	0.0	0.0	0	0	0.0	0	0	0	0	0	0
2014	Seattle	3/3	23	16	7	0.0	0.0	0	0	0.0	0	0	1	0	0	0
2015	Seattle	2/2	21	11	10	0.5	3.0	0	0	0.0	0	0	0	0	0	0
NFL T	OTALS	9/8	68	40	28	0.5	3.0	0	0	0.0	0	0	3	0	0	0

#### WRIGHT'S SINGLE-GAME HIGHS

Tackles: 13, vs. Oakland (11/2/14) Interceptions: 1, at Buffalo (12/16/12)

Sacks: 1.0, 10 Times, Last vs. Buffalo (11/7/16)

Forced Fumbles: 1, 8 Times, Last vs. StL (12/27/15) Fumble Recoveries: 1, 5 Times, Last vs. Arizona (11/15/15) Touchdowns: 1, FR at Dallas (11/1/15)

#### **ADDITIONAL STATS**

Special Teams Tackles: 2011 (4), 2012 (3); Career: (7). Postseason: 2013 (1), 2014 (1); Career: (2).

## WRIGHT'S 2016 SEASON

Mia (9/11): Led team with 11 tackles, including a sack. at LA (9/18): Led team for secondstraight week with nine tackles (7 solo).

#### WRIGHT'S 2016 GAME-BY-GAME

Game	G/S	т	s	Α	QB	Yds.	QH	Int.	Yds.	PD	FF	FR	Yds.
Miami (9/11)	1/1	11	3	8	1.0	2.0	1	0	0	0	0	0	0
at L.A. (9/18)	1/1	9	7	2	0.0	0.0	0	0	0	0	0	0	0
SF (9/25)	1/1	7	3	4	0.0	0.0	0	0	0	0	0	0	0
at NYJ (10/2)	1/1	8	4	4	1.0	4.0	1	0	0	0	0	0	0
Atl (10/16)	1/1	7	1	6	0.0	0.0	1	0	0	0	0	0	0
at Ariz (10/23)	1/1	10	10	0	0.0	0.0	0	0	0	1	0	0	0
at NO (10/30)	1/1	6	4	2	0.0	0.0	0	0	0	0	0	0	0
Buf (11/7)	1/1	11	7	4	1.0	1.0	2	0	0	0	0	0	0
Totals	8/8	69	39	30	3.0	7.0	5	0	0	1	0	0	0

# **National Football League Game Summary**

NFL Copyright © 2016 by The National Football League. All rights reserved. This summary and play-by-play is for the express purpose of assisting media in their coverage of the game; any other use of this material is prohibited without the written permission of the National Football League. Updated: 11/8/2016

Date: Monday, 11/7/2016					Buffalo Bills at CenturyL	Start Time: 5:32 PM F						
	ather: Cloud Itdoor on Tu	,	urf			Day weather —			61° F (16.1° C) Hun	nidity		
					I	Officials ———						
Lin	Referee: Ai e Judge: Bo k Judge: W	oston, Byı	on (18)		•	lannah, Butch (40) layes, Laird (125) mith, Billy ()		ŀ	lead Linesman: Phil Field Judge: Jen	• •	( )	
						Lineups ———						
			Buffalo Bills					S	eattle Seahawks			
	Offen	se			Defense			Offense			Defense	
WR	17 J.Hunt	er	DT	95	K.Williams	WR	89	D.Baldwin	LDE	55	F.Clark	
LT	77 C.Glen	n	NT	91	L.Douzable	LT	74	G.Fant	LDT	77	A.Rubin	
LG	64 R.Inco	gnito	CB	29	K.Seymour	LG	63	M.Glowinski	RDT	93	T.McDaniel	
С	70 E.Woo	d	OLB	55	J.Hughes	C	68	J.Britt	RDE	56	C.Avril	
RG	76 J.Miller	r	WILL	53	Z.Brown	RG	76	G.Ifedi	OLB	52	B.Coyle	
RT	79 J.Mills		MIKE	52	P.Brown	RT	79	G.Gilliam	MLB	54	B.Wagner	
TE	85 C.Clay		OLB	57	L.Alexander	TE	88	J.Graham	OLB	50	K.Wright	
QB	5 T.Tayl	or	CB	28	R.Darby	WR	15	J.Kearse	LCB	25	R.Sherman	
FB	42 J.Felto	n	S	26	R.Blanton	QB	3	R.Wilson	RCB	35	D.Shead	
RB	25 L.McCo	ру	S	20	C.Graham	WR	16	T.Lockett	SS	33	K.McCray	
WR	10 R.Woo	ds	CB	24	S.Gilmore	RB	32	C.Michael	FS	29	E.Thomas	
N.Robey-( J.Williams	Coleman, RE 5, RB 35 M.C	3 22 R.Bu Sillislee, S	sh, S 27 D.Williams, 36 J.Meeks, S 38 S	, CB .Brov	wn, LB 50 R.Humber,	K 4 S.Hausch J.Lane, RB 2 LB 40 T.Powell,	hka, 2 C.I LB 4	Prosise, FS 23 1 D.McDonald	- Substitutions R 10 P.Richardson, <sup>1</sup> S.Terrell, CB 27 N.T J, FB 46 W.Tukuafu, 73 J.Webb, TE 81 N	horp LS 4	e, RB 36 A.Col 8 N.Frese, LB	llins, SS 58
N.Robey-( J.Williams 51 B.Spike R.Groy, T	Coleman, RE 5, RB 35 M.C es, LB 56 L.	3 22 R.Bu Sillislee, S McCray, L ary, WR 8	t, WR 11 P.Harvin, ' sh, S 27 D.Williams, 36 J.Meeks, S 38 S S 65 G.Sanborn, T 8 M.Goodwin, LB 9	, CB .Brov 71 C	19 W.Powell, CB 21 30 C.White, RB 31 wn, LB 50 R.Humber, .Kouandjio, G 72	K 4 S.Hauscl J.Lane, RB 2 LB 40 T.Powell, K.Pierre-Lou	hka, 2 C.I LB 4 is, LI	Prosise, FS 23 11 D.McDonald 3 59 J.Tripp, T	R 10 P.Richardson, S.Terrell, CB 27 N.T J, FB 46 W.Tukuafu, 73 J.Webb, TE 81 N DT 92 S.Siliga, DE 9	horp LS 4 I.Var	e, RB 36 A.Col 8 N.Frese, LB mett, TE 86 B.	llins, SS 58
N.Robey-( J.Williams 51 B.Spike R.Groy, T A.Washing	Coleman, RE 5, RB 35 M.G es, LB 56 L. E 84 N.O'Le gton, DE 94	3 22 R.Bu Sillislee, S McCray, L ary, WR 8	t, WR 11 P.Harvin, ' sh, S 27 D.Williams, 36 J.Meeks, S 38 S S 65 G.Sanborn, T 8 M.Goodwin, LB 9	, CB .Brov 71 C	19 W.Powell, CB 21 30 C.White, RB 31 wn, LB 50 R.Humber, .Kouandjio, G 72	K 4 S.Hauscl J.Lane, RB 2 LB 40 T.Powell, K.Pierre-Lou DT 90 J.Ree	hka, 2 C.I LB <sup>2</sup> is, LI d, DI	Prosise, FS 23 1 D.McDonald 3 59 J.Tripp, T E 91 C.Marsh,	R 10 P.Richardson, S.Terrell, CB 27 N.T , FB 46 W.Tukuafu, 73 J.Webb, TE 81 N	horp LS 4 I.Var	e, RB 36 A.Col 8 N.Frese, LB mett, TE 86 B.	llins, SS 58
N.Robey-( J.Williams 51 B.Spike R.Groy, T	Coleman, RE 5, RB 35 M.G es, LB 56 L. E 84 N.O'Le gton, DE 94	3 22 R.Bu Sillislee, S McCray, L ary, WR 8	t, WR 11 P.Harvin, ' sh, S 27 D.Williams, 36 J.Meeks, S 38 S S 65 G.Sanborn, T 8 M.Goodwin, LB 9 - <b>Did Not Play</b> —	, CB .Brov 71 C	19 W.Powell, CB 21 30 C.White, RB 31 wn, LB 50 R.Humber, .Kouandjio, G 72	K 4 S.Hauscl J.Lane, RB 2 LB 40 T.Powell, K.Pierre-Lou	hka, 2 C.I LB <sup>2</sup> is, LI d, DI	Prosise, FS 23 1 D.McDonald 3 59 J.Tripp, T E 91 C.Marsh,	R 10 P.Richardson, <sup>1</sup> S.Terrell, CB 27 N.T J, FB 46 W.Tukuafu, 73 J.Webb, TE 81 N DT 92 S.Siliga, DE 9 - <b>Did Not Play</b> —	horp LS 4 I.Var	e, RB 36 A.Col 8 N.Frese, LB mett, TE 86 B.	llins, SS 58
V.Robey-( V.Williams 1 B.Spika C.Groy, T A.Washing QB 3 E.Ma QB 7 Ca.J	Coleman, RE s, RB 35 M.G es, LB 56 L. E 84 N.O'Le gton, DE 94 anuel lones, WR 1	3 22 R.Bu Sillislee, S McCray, L ary, WR & J.Worthy 5 B.Tate,	t, WR 11 P.Harvin, ' sh, S 27 D.Williams, 36 J.Meeks, S 38 S S 65 G.Sanborn, T 8 M.Goodwin, LB 9	, CB .Brov 71 C 0 S.L	19 W.Powell, CB 21 30 C.White, RB 31 wn, LB 50 R.Humber, .Kouandjio, G 72 .awson, DT 92	K 4 S.Hauscl J.Lane, RB 2 40 T.Powell, K.Pierre-Lou DT 90 J.Ree QB 2 T.Boyk	hka, 12 C.I 1B <sup>2</sup> is, LI d, DI 	Prosise, FS 23 H D.McDonald 59 J.Tripp, T 91 C.Marsh, 53 J.Hunt	R 10 P.Richardson, S.Terrell, CB 27 N.T d, FB 46 W.Tukuafu, 73 J.Webb, TE 81 N DT 92 S.Siliga, DE 9 - <b>Did Not Play</b> — ellor, RB 34 T.Rawls,	horp LS 4 I.Var 7 D.I	e, RB 36 A.Col 8 N.Frese, LB Inett, TE 86 B. Moore	llins, SS 58 William
V.Robey-( V.Williams 1 B.Spika C.Groy, T A.Washing QB 3 E.Ma QB 7 Ca.J	Coleman, RE s, RB 35 M.G es, LB 56 L. E 84 N.O'Le gton, DE 94 anuel lones, WR 1	3 22 R.Bu Sillislee, S McCray, L ary, WR & J.Worthy 5 B.Tate,	t, WR 11 P.Harvin, J sh, S 27 D.Williams, 36 J.Meeks, S 38 S S 65 G.Sanborn, T 8 M.Goodwin, LB 9 - <b>Did Not Play</b> — - <b>Not Active</b> — T 66 S.Henderson,	, CB .Brov 71 C 0 S.L	19 W.Powell, CB 21 30 C.White, RB 31 wn, LB 50 R.Humber, .Kouandjio, G 72 .awson, DT 92	K 4 S.Hauscl J.Lane, RB 2 40 T.Powell, K.Pierre-Lou DT 90 J.Ree QB 2 T.Boyk	hka, 2 C.I LB <sup>2</sup> is, LI d, DI 	Prosise, FS 23 H1 D.McDonald 3 59 J.Tripp, T E 91 C.Marsh, 53 J.Hunt S 31 K.Chance B.Sowell, TE 8	R 10 P.Richardson, S.Terrell, CB 27 N.T d, FB 46 W.Tukuafu, 73 J.Webb, TE 81 N DT 92 S.Siliga, DE 9 - <b>Did Not Play</b> — ellor, RB 34 T.Rawls,	horp LS 4 I.Var 7 D.I	e, RB 36 A.Col 8 N.Frese, LB Inett, TE 86 B. Moore	llins, SS 58 William
N.Robey-( J.Williams 51 B.Spike R.Groy, T A.Washing QB 3 E.Ma QB 3 E.Ma QB 7 Ca.J G.Christia	Coleman, RE s, RB 35 M.G es, LB 56 L. E 84 N.O'Le gton, DE 94 anuel lones, WR 1 n, DT 97 C.	3 22 R.Bu Sillislee, S McCray, L ary, WR & J.Worthy 5 B.Tate,	t, WR 11 P.Harvin, J sh, S 27 D.Williams, 36 J.Meeks, S 38 S S 65 G.Sanborn, T 8 M.Goodwin, LB 9 - <b>Did Not Play</b> — - <b>Not Active</b> — T 66 S.Henderson,	, CB .Brov 71 C 0 S.L C 67	19 W.Powell, CB 21 30 C.White, RB 31 wn, LB 50 R.Humber, .Kouandjio, G 72 .awson, DT 92	K 4 S.Hauscl J.Lane, RB 2 40 T.Powell, K.Pierre-Lou DT 90 J.Ree QB 2 T.Boyk CB 21 D.Ellic M.Bennett, 1	hka, 2 C.I LB <sup>2</sup> is, LI d, DI 	Prosise, FS 23 H1 D.McDonald 3 59 J.Tripp, T E 91 C.Marsh, 53 J.Hunt S 31 K.Chance B.Sowell, TE 8	R 10 P.Richardson, S.Terrell, CB 27 N.T d, FB 46 W.Tukuafu, 73 J.Webb, TE 81 N DT 92 S.Siliga, DE 9 - <b>Did Not Play</b> — ellor, RB 34 T.Rawls,	horp LS 4 I.Var 7 D.I	e, RB 36 A.Col 8 N.Frese, LB Inett, TE 86 B. Moore	llins, SS 58 William
N.Robey-( J. Williams 51 B.Spike R.Groy, T A.Washing QB 3 E.Ma QB 7 Ca.J G.Christia D.Carpent	Coleman, RE s, RB 35 M.G es, LB 56 L. E 84 N.O'Le gton, DE 94 anuel lones, WR 1 n, DT 97 C. ter	3 22 R.Bu Sillislee, S McCray, L ary, WR & J.Worthy 5 B.Tate, Bryant, D	t, WR 11 P.Harvin, sh, S 27 D.Williams, 36 J.Meeks, S 38 S S 65 G.Sanborn, T 8 M.Goodwin, LB 9 - <b>Did Not Play</b> — - <b>Not Active</b> — T 66 S.Henderson, Γ 99 M.Dareus (31) 54V	, CB .Brov 71 C 0 S.L C 67	19 W.Powell, CB 21 30 C.White, RB 31 wn, LB 50 R.Humber, .Kouandjio, G 72 .awson, DT 92	K 4 S.Hauscl J.Lane, RB 2 40 T.Powell, K.Pierre-Lou DT 90 J.Ree QB 2 T.Boyk CB 21 D.Ellio M.Bennett, 1 (made ( ) & miss S.Hauschka	hka, 2 C.I LB <sup>2</sup> is, LI d, DI 	Prosise, FS 23 H D.McDonald 3 59 J.Tripp, T E 91 C.Marsh, 53 J.Hunt S 31 K.Chance B.Sowell, TE &	R 10 P.Richardson, <sup>1</sup> S.Terrell, CB 27 N.T d, FB 46 W.Tukuafu, 73 J.Webb, TE 81 N DT 92 S.Siliga, DE 9 - <b>Did Not Play</b> - <b>Not Active</b> ellor, RB 34 T.Rawls, 32 L.Willson (49) <b>3 4</b>	horp LS 4 I.Var 7 D.I	e, RB 36 A.Col 8 N.Frese, LB Inett, TE 86 B. Moore D R.Odhiambo,	llins, SS 58 William: , DE 72 Total
N.Robey-( J.Williams 51 B.Spike R.Groy, T A.Washing QB 3 E.Ma QB 7 Ca.J G.Christia D.Carpent	Coleman, RE s, RB 35 M.G es, LB 56 L. E 84 N.O'Le gton, DE 94 anuel lones, WR 1 n, DT 97 C. ter	3 22 R.Bu Sillislee, S McCray, L ary, WR & J.Worthy 5 B.Tate, Bryant, D uffalo Bills	t, WR 11 P.Harvin, sh, S 27 D.Williams, 36 J.Meeks, S 38 S S 65 G.Sanborn, T 8 M.Goodwin, LB 9 - <b>Did Not Play</b> — - <b>Not Active</b> — T 66 S.Henderson, T 99 M.Dareus (31) 54V	, CB .Brov 71 C 0 S.L C 67	19 W.Powell, CB 21 30 C.White, RB 31 wn, LB 50 R.Humber, .Kouandjio, G 72 .awson, DT 92	K 4 S.Hauscl J.Lane, RB 2 40 T.Powell, K.Pierre-Lou DT 90 J.Ree QB 2 T.Boyk CB 21 D.Ellic M.Bennett, T (made ( ) & miss S.Hauschka	hka, 2 C.I LB <sup>2</sup> is, LI d, DI 	Prosise, FS 23 H D.McDonald 5 59 J.Tripp, T 91 C.Marsh, 53 J.Hunt S 31 K.Chance B.Sowell, TE 8	R 10 P.Richardson, <sup>1</sup> S.Terrell, CB 27 N.T J, FB 46 W.Tukuafu, 73 J.Webb, TE 81 N DT 92 S.Siliga, DE 9 - <b>Did Not Play</b> - <b>Not Active</b> ellor, RB 34 T.Rawls, 32 L.Willson (49)	horp LS 4 I.Var 7 D.I	e, RB 36 A.Col 8 N.Frese, LB Inett, TE 86 B. Moore	llins, SS 58 Williams , DE 72
V.Robey-( J.Williams 51 B.Spike R.Groy, T A.Washing QB 3 E.Ma QB 7 Ca.J G.Christia D.Carpent	Coleman, RE s, RB 35 M.G es, LB 56 L. E 84 N.O'Le gton, DE 94 anuel lones, WR 1 n, DT 97 C. ter	3 22 R.Bu Sillislee, S McCray, L ary, WR & J.Worthy 5 B.Tate, Bryant, D	t, WR 11 P.Harvin, sh, S 27 D.Williams, 36 J.Meeks, S 38 S S 65 G.Sanborn, T 8 M.Goodwin, LB 9 - <b>Did Not Play</b> — - <b>Not Active</b> — T 66 S.Henderson, T 99 M.Dareus (31) 54V	, CB .Brov 71 C 0 S.L C 67	19 W.Powell, CB 21 30 C.White, RB 31 wn, LB 50 R.Humber, Kouandjio, G 72 .awson, DT 92	K 4 S.Hausch J.Lane, RB 2 40 T.Powell, K.Pierre-Lou DT 90 J.Ree QB 2 T.Boyk CB 21 D.Ellic M.Bennett, T (made () & miss S.Hauschka 1 14	hka, 2 C.I LB <sup>2</sup> is, LI d, DI 	Prosise, FS 23 H D.McDonald S 59 J.Tripp, T E 91 C.Marsh, S 31 K.Chance B.Sowell, TE 8 2 3	R 10 P.Richardson, <sup>1</sup> S.Terrell, CB 27 N.T         J, FB 46 W.Tukuafu,         73 J.Webb, TE 81 N         DT 92 S.Siliga, DE 9         - Did Not Play         - Not Active         ellor, RB 34 T.Rawls,         82 L.Willson         (49)         3       4         0       8	horp LS 4 I.Var 7 D.I	e, RB 36 A.Col 8 N.Frese, LB Inett, TE 86 B. Moore D R.Odhiambo, D R.Odhiambo, 0	llins, SS 58 William , DE 72 Total 25
N.Robey-( J. Williams 51 B.Spike R.Groy, T A.Washing QB 3 E.Ma QB 7 Ca.J G.Christia D.Carpent	Coleman, RE s, RB 35 M.G es, LB 56 L. E 84 N.O'Le gton, DE 94 anuel lones, WR 1 n, DT 97 C. ter	3 22 R.Bu Sillislee, S McCray, L ary, WR & J.Worthy 5 B.Tate, Bryant, D uffalo Bills eattle Sea	t, WR 11 P.Harvin, sh, S 27 D.Williams, 36 J.Meeks, S 38 S S 65 G.Sanborn, T 8 M.Goodwin, LB 9 - <b>Did Not Play</b> — - <b>Not Active</b> — T 66 S.Henderson, Γ 99 M.Dareus (31) 54V shawks	, CB .Brov 71 C 0 S.L C 67	19 W.Powell, CB 21 30 C.White, RB 31 wn, LB 50 R.Humber, Kouandjio, G 72 .awson, DT 92	K 4 S.Hausch J.Lane, RB 2 40 T.Powell, K.Pierre-Lou DT 90 J.Ree QB 2 T.Boyk CB 21 D.Ellio M.Bennett, 1 (made () & miss S.Hauschka 1 14 7 oring Plays	hka, 2 C.I LB <sup>2</sup> is, LI d, DI 	Prosise, FS 23 H D.McDonald S 59 J.Tripp, T E 91 C.Marsh, S 31 K.Chance B.Sowell, TE 8 2 3	R 10 P.Richardson, <sup>1</sup> S.Terrell, CB 27 N.T         J, FB 46 W.Tukuafu,         73 J.Webb, TE 81 N         DT 92 S.Siliga, DE 9         - Did Not Play         - Not Active         ellor, RB 34 T.Rawls,         82 L.Willson         (49)         3       4         0       8	horp LS 4 I.Var 7 D.I	e, RB 36 A.Col 8 N.Frese, LB Inett, TE 86 B. Moore D R.Odhiambo, D R.Odhiambo, 0	llins, SS 58 William , DE 72 Total 25 31
V.Robey-0 I.Williams 51 B.Spike R.Groy, T A.Washing QB 3 E.Ma QB 7 Ca.J G.Christia D.Carpent /ISITOR: HOME: eam	Coleman, RE S, RB 35 M.G es, LB 56 L. E 84 N.O'Le gton, DE 94 anuel lones, WR 1 n, DT 97 C. ter Bi Se	3 22 R.Bu Sillislee, S McCray, L ary, WR & J.Worthy 5 B.Tate, Bryant, D uffalo Bills eattle Sea Time	t, WR 11 P.Harvin, sh, S 27 D.Williams, 36 J.Meeks, S 38 S S 65 G.Sanborn, T 8 M.Goodwin, LB 9 - <b>Did Not Play</b> — - <b>Not Active</b> — T 66 S.Henderson, T 99 M.Dareus (31) 54V (31) 54V shawks Play Descriptior	, CB .Brov 71 C 0 S.L C 67 WR	19 W.Powell, CB 21 30 C.White, RB 31 wn, LB 50 R.Humber, .Kouandjio, G 72 .awson, DT 92 ' P.Lewis, TE 87 Field Goals	K 4 S.Hauscl J.Lane, RB 2 40 T.Powell, K.Pierre-Lou DT 90 J.Ree QB 2 T.Boyk CB 21 D.Ellic M.Bennett, T (made () & miss S.Hauschka 1 14 7 oring Plays	hka, 2 C.I LB <sup>2</sup> is, LI d, DI 	Prosise, FS 23 H D.McDonald S 59 J.Tripp, T E 91 C.Marsh, S 31 K.Chance B.Sowell, TE 8 2 3	R 10 P.Richardson, <sup>1</sup> S.Terrell, CB 27 N.T         J, FB 46 W.Tukuafu,         73 J.Webb, TE 81 N         DT 92 S.Siliga, DE 9         - Did Not Play         - Not Active         ellor, RB 34 T.Rawls,         82 L.Willson         (49)         3       4         0       8	horp LS 4 I.Var 7 D.I	e, RB 36 A.Col 8 N.Frese, LB Inett, TE 86 B. Moore D R.Odhiambo, 0 R.Odhiambo, 0 0	llins, SS 58 William , DE 72 Total 25 31 Hom
N.Robey-( Williams I B.Spike C.Groy, T A.Washing QB 3 E.Ma QB 7 Ca.J G.Christia D.Carpent /ISITOR: HOME: eam	Coleman, RE S, RB 35 M.G es, LB 56 L. E 84 N.O'Le gton, DE 94 anuel lones, WR 1 n, DT 97 C. ter Bi Se Qtr	3 22 R.Bu Sillislee, S McCray, L ary, WR & J.Worthy 5 B.Tate, Bryant, D uffalo Bills eattle Sea Time 13:32	t, WR 11 P.Harvin, ' sh, S 27 D.Williams, 36 J.Meeks, S 38 S 5 65 G.Sanborn, T 8 M.Goodwin, LB 9 - <b>Did Not Play</b> — - <b>Not Active</b> — T 66 S.Henderson, T 99 M.Dareus (31) 54V (31) 54V shawks Play Descriptior T.Taylor 3 yd. run	, CB .Brov 71 C 0 S.L C 67 VR	19 W.Powell, CB 21 30 C.White, RB 31 wn, LB 50 R.Humber, Kouandjio, G 72 .awson, DT 92 7 P.Lewis, TE 87 Field Goals Field Goals	K 4 S.Hauscl J.Lane, RB 2 40 T.Powell, K.Pierre-Lou DT 90 J.Ree QB 2 T.Boyk CB 21 D.Ellic M.Bennett, T (made () & miss S.Hauschka 1 14 7 oring Plays 	hka, 2 C.I LB <sup>2</sup> is, LI d, DI 	Prosise, FS 23 H D.McDonald S 59 J.Tripp, T E 91 C.Marsh, S 31 K.Chance B.Sowell, TE 8 2 3	R 10 P.Richardson, <sup>1</sup> S.Terrell, CB 27 N.T         J, FB 46 W.Tukuafu,         73 J.Webb, TE 81 N         DT 92 S.Siliga, DE 9         - Did Not Play         - Not Active         ellor, RB 34 T.Rawls,         82 L.Willson         (49)         3       4         0       8	horp LS 4 I.Var 7 D.I	e, RB 36 A.Col 8 N.Frese, LB Inett, TE 86 B. Moore 0 R.Odhiambo, 0 R.Odhiambo, 0 Visitor	llins, SS 58 William , DE 72 Total 25 31 Hom
N.Robey-( N.Williams I B.Spike C.Groy, T A.Washing QB 3 E.Ma QB 7 Ca.J G.Christia D.Carpent /ISITOR: HOME: eam ills eahawks	Coleman, RE S, RB 35 M.G es, LB 56 L. E 84 N.O'Le gton, DE 94 anuel lones, WR 1 n, DT 97 C. ter Bu Se Qtr 1	3 22 R.Bu Sillislee, S McCray, L ary, WR & J.Worthy 5 B.Tate, Bryant, D uffalo Bills eattle Sea Time 13:32 12:21	t, WR 11 P.Harvin, ', sh, S 27 D.Williams, 36 J.Meeks, S 38 S S 65 G.Sanborn, T 8 M.Goodwin, LB 9 - <b>Did Not Play</b> — - <b>Not Active</b> — T 66 S.Henderson, T 99 M.Dareus (31) 54V (31) 54V shawks Play Description T.Taylor 3 yd. run R.Wilson 3 yd. run	, CB .Brov 71 C 0 S.L C 67 VR VR	19 W.Powell, CB 21 30 C.White, RB 31 wn, LB 50 R.Humber, .Kouandjio, G 72 .awson, DT 92 7 P.Lewis, TE 87 Field Goals Field Goals Carpenter kick) (1-3,	K 4 S.Hauscl J.Lane, RB 2 40 T.Powell, K.Pierre-Lou DT 90 J.Ree QB 2 T.Boyk CB 21 D.Ellic M.Bennett, T (made () & miss S.Hauschka 1 14 7 oring Plays 5.fo) 0:04) , 1:11)	hka, , 2 С. LB <sup>2</sup> is, LI d, DI 	Prosise, FS 23 H D.McDonald S 59 J.Tripp, T 91 C.Marsh, 53 J.Hunt S 31 K.Chance B.Sowell, TE 8 2 3 21	R 10 P.Richardson, <sup>1</sup> S.Terrell, CB 27 N.T         J, FB 46 W.Tukuafu,         73 J.Webb, TE 81 N         DT 92 S.Siliga, DE 9         - Did Not Play         - Not Active         ellor, RB 34 T.Rawls,         82 L.Willson         (49)         3       4         0       8	horp LS 4 I.Var 7 D.I	e, RB 36 A.Col 8 N.Frese, LB Inett, TE 86 B. Moore D R.Odhiambo, D R.Odhiambo, 0 Visitor 7	llins, SS 58 William , DE 72 Total 25 31 Hom
N.Robey-0 J.Williams 51 B.Spike R.Groy, T A.Washing QB 3 E.Ma QB 7 Ca.J G.Christia D.Carpent VISITOR: HOME: eam ills eahawks ills	Coleman, RE S, RB 35 M.G es, LB 56 L. E 84 N.O'Le gton, DE 94 anuel lones, WR 1 n, DT 97 C. ter Bu Se Qtr 1 1	3 22 R.Bu Sillislee, S McCray, L ary, WR & J.Worthy 5 B.Tate, Bryant, D uffalo Bills eattle Sea Time 13:32 12:21 2:21	t, WR 11 P.Harvin, ' sh, S 27 D.Williams, 36 J.Meeks, S 38 S S 65 G.Sanborn, T 8 M.Goodwin, LB 9 - <b>Did Not Play</b> — - <b>Not Active</b> — T 66 S.Henderson, T 99 M.Dareus (31) 54V (31) 54V (31) 54V Play Description T.Taylor 3 yd. run R.Wilson 3 yd. run J.Hunter 5 yd. pas	, CB .Brov 71 C 0 S.L C 67 VR VR	19 W.Powell, CB 21 30 C.White, RB 31 wn, LB 50 R.Humber, .Kouandjio, G 72 .awson, DT 92 ' P.Lewis, TE 87 Field Goals Field Goals Sc ctra Point) (Drive I Carpenter kick) (1-3, Hauschka kick) (3-58 om T.Taylor (D.Carpe	K 4 S.Hauscl J.Lane, RB 2 40 T.Powell, K.Pierre-Lou DT 90 J.Ree QB 2 T.Boyk CB 21 D.Ellic M.Bennett, T (made () & miss S.Hauschka 1 14 7 oring Plays 5.ffo) 0:04) , 1:11) nter kick) (17-75,1	hka, , 2 C.I LB <sup>2</sup> is, LI d, DI 	Prosise, FS 23 H D.McDonald S 59 J.Tripp, T 91 C.Marsh, 53 J.Hunt S 31 K.Chance B.Sowell, TE 8 2 3 21	R 10 P.Richardson, <sup>1</sup> S.Terrell, CB 27 N.T         J, FB 46 W.Tukuafu,         73 J.Webb, TE 81 N         DT 92 S.Siliga, DE 9         - Did Not Play         - Not Active         ellor, RB 34 T.Rawls,         82 L.Willson         (49)         3       4         0       8	horp LS 4 I.Var 7 D.I	e, RB 36 A.Col 8 N.Frese, LB Inett, TE 86 B. Moore 0 R.Odhiambo, 0 R.Odhiambo, 0 Visitor 7 7 7	llins, SS 58 William , DE 72 Tota 25 31 Hom
N.Robey-0 I.Williams 51 B.Spike R.Groy, T A.Washing QB 3 E.Ma QB 7 Ca.J G.Christia D.Carpent /ISITOR: HOME: eam ills eahawks ills eahawks	Coleman, RE S, RB 35 M.G es, LB 56 L. E 84 N.O'Le gton, DE 94 anuel Iones, WR 1 n, DT 97 C. Eter Bu Se Qtr 1 1 1 1	3 22 R.Bu Sillislee, S McCray, L ary, WR & J.Worthy 5 B.Tate, Bryant, D uffalo Bills eattle Sea Time 13:32 12:21 2:21 14:54	t, WR 11 P.Harvin, J sh, S 27 D.Williams, 36 J.Meeks, S 38 S S 65 G.Sanborn, T 8 M.Goodwin, LB 9 - <b>Did Not Play</b> — - <b>Not Active</b> — T 66 S.Henderson, T 99 M.Dareus (31) 54V (31) 54V (31) 54V S hawks Play Description T.Taylor 3 yd. run R.Wilson 3 yd. run J.Hunter 5 yd. pas J.Graham 17 yd. p	, CB .Brov 71 C 0 S.L C 67 VR N (E) n (D.Q n (S.I Sss fro pass	19 W.Powell, CB 21 30 C.White, RB 31 wn, LB 50 R.Humber, .Kouandjio, G 72 .awson, DT 92 7 P.Lewis, TE 87 Field Goals Field Goals Sc ctra Point) (Drive 1 Carpenter kick) (1-3, Hauschka kick) (3-58	K 4 S.Hausch J.Lane, RB 2 40 T.Powell, K.Pierre-Lou DT 90 J.Ree QB 2 T.Boyk CB 21 D.Ellic M.Bennett, T (made () & miss S.Hauschka 1 14 7 oring Plays 	hka, , 2 C.I LB <sup>2</sup> is, LI d, DI 	Prosise, FS 23 H D.McDonald S 59 J.Tripp, T 91 C.Marsh, 53 J.Hunt S 31 K.Chance B.Sowell, TE 8 2 3 21	R 10 P.Richardson, <sup>1</sup> S.Terrell, CB 27 N.T         J, FB 46 W.Tukuafu,         73 J.Webb, TE 81 N         DT 92 S.Siliga, DE 9         - Did Not Play         - Not Active         ellor, RB 34 T.Rawls,         82 L.Willson         (49)         3       4         0       8	horp LS 4 I.Var 7 D.I	e, RB 36 A.Col 8 N.Frese, LB Inett, TE 86 B. Moore D R.Odhiambo, 0 0 Visitor 7 7 14	llins, SS 58 William , DE 72 Tota 25 31 Hom
N.Robey-0 N.Williams 1 B.Spike C.Groy, TI A.Washing QB 3 E.Ma QB 7 Ca.J G.Christia D.Carpent /ISITOR: HOME: eam ills eahawks ills	Coleman, RE S, RB 35 M.G es, LB 56 L. E 84 N.O'Le gton, DE 94 anuel lones, WR 1 n, DT 97 C. ter Bi Se Qtr 1 1 1 2	3 22 R.Bu Sillislee, S McCray, L ary, WR & J.Worthy 5 B.Tate, Bryant, D uffalo Bills eattle Sea Time 13:32 12:21 14:54 9:32	t, WR 11 P.Harvin, J sh, S 27 D.Williams, 36 J.Meeks, S 38 S S 65 G.Sanborn, T 8 M.Goodwin, LB 9 - <b>Did Not Play</b> — - <b>Not Active</b> — T 66 S.Henderson, T 99 M.Dareus (31) 54V (31) 54V (31) 54V S hawks Play Description T.Taylor 3 yd. run R.Wilson 3 yd. run J.Hunter 5 yd. pas J.Graham 17 yd. p D.Carpenter 31 yd	, CB .Brov 71 C 0 S.L C 67 C 67 WR N (E) ss frc pass J. Fie	19 W.Powell, CB 21 30 C.White, RB 31 wn, LB 50 R.Humber, Kouandjio, G 72 awson, DT 92 7 P.Lewis, TE 87 Field Goals <b>Field Goals</b> Carpenter kick) (1-3, Hauschka kick) (3-58 om T.Taylor (D.Carpe from R.Wilson (S.Har eld Goal (12-62, 5:22)	K 4 S.Hausch J.Lane, RB 2 40 T.Powell, K.Pierre-Lou DT 90 J.Ree QB 2 T.Boyk CB 21 D.Ellic M.Bennett, T (made () & miss S.Hauschka 1 14 7 oring Plays cinfo) 0:04) , 1:11) nter kick) (17-75,1 uschka kick) (5-65,	hka, , 2 C.I LB <sup>2</sup> is, LI d, DI 	Prosise, FS 23 H D.McDonald S 59 J.Tripp, T 91 C.Marsh, 53 J.Hunt S 31 K.Chance B.Sowell, TE 8 2 3 21	R 10 P.Richardson, <sup>1</sup> S.Terrell, CB 27 N.T         J, FB 46 W.Tukuafu,         73 J.Webb, TE 81 N         DT 92 S.Siliga, DE 9         - Did Not Play         - Not Active         ellor, RB 34 T.Rawls,         82 L.Willson         (49)         3       4         0       8	horp LS 4 I.Var 7 D.I	e, RB 36 A.Col 8 N.Frese, LB Inett, TE 86 B. Moore D R.Odhiambo, O R.Odhiambo, Visitor 7 7 14 14	llins, SS 58 William , DE 72 70 70 8 31 Hom 1 1
N.Robey-0 J.Williams 51 B.Spike R.Groy, T A.Washing QB 3 E.Ma QB 7 Ca.J G.Christia D.Carpent /ISITOR: HOME: eahawks ills eahawks ills eahawks	Coleman, RE S, RB 35 M.G es, LB 56 L. E 84 N.O'Le gton, DE 94 anuel lones, WR 1 n, DT 97 C. ter Bu Se Qtr 1 1 1 2 2 2	3 22 R.Bu Sillislee, S McCray, L ary, WR & J.Worthy 5 B.Tate, Bryant, D uffalo Bills eattle Sea Time 13:32 12:21 14:54 9:32 4:29	t, WR 11 P.Harvin, ' sh, S 27 D.Williams, 36 J.Meeks, S 38 S 5 65 G.Sanborn, T 8 M.Goodwin, LB 9 - <b>Did Not Play</b> — - <b>Not Active</b> — T 66 S.Henderson, T 99 M.Dareus (31) 54V (31) 54V (31) 54V (31) 54V S hawks Play Description T.Taylor 3 yd. run R.Wilson 3 yd. run J.Hunter 5 yd. pas J.Graham 17 yd. p D.Carpenter 31 yc C.Michael 3 yd. run	, CB .Brov 71 C 0 S.L C 67 C 67 VR VR N (E) a (D.0 a (S.I) c (	19 W.Powell, CB 21 30 C.White, RB 31 wn, LB 50 R.Humber, Kouandjio, G 72 awson, DT 92 7 P.Lewis, TE 87 Field Goals Field Goals Carpenter kick) (1-3, Hauschka kick) (3-58 om T.Taylor (D.Carpe from R.Wilson (S.Hau eld Goal (12-62, 5:22) Hauschka kick) (3-40	K 4 S.Hauscl J.Lane, RB 2 40 T.Powell, K.Pierre-Lou DT 90 J.Ree QB 2 T.Boyk CB 21 D.Ellic M.Bennett, T (made () & miss S.Hauschka 1 14 7 oring Plays cinfo) 0:04) , 1:11) nter kick) (17-75,1 uschka kick) (5-65, ) 0, 1:42)	hka, , 2 C.I LB <sup>2</sup> is, LI d, DI iin, C ott, S <b>r</b> 78 <b>ed)</b> -	Prosise, FS 23 H D.McDonald 3 59 J.Tripp, T E 91 C.Marsh, 53 J.Hunt S 31 K.Chance B.Sowell, TE 8 2 3 21	R 10 P.Richardson, <sup>1</sup> S.Terrell, CB 27 N.T         J, FB 46 W.Tukuafu,         73 J.Webb, TE 81 N         DT 92 S.Siliga, DE 9         - Did Not Play         - Not Active         ellor, RB 34 T.Rawls,         82 L.Willson         (49)         3       4         0       8	horp LS 4 I.Var 7 D.I	e, RB 36 A.Col 8 N.Frese, LB Inett, TE 86 B. Moore 0 R.Odhiambo, 0 0 <b>Visitor</b> 7 7 14 14 14 17	llins, SS 58 William , DE 72 70tal 25 31 Hom 1 1 2 2 31
N.Robey-( J.Williams 51 B.Spike R.Groy, T A.Washing QB 3 E.Ma QB 7 Ca.J G.Christia D.Carpent VISITOR: HOME:	Coleman, RE S, RB 35 M.G es, LB 56 L. E 84 N.O'Le gton, DE 94 anuel lones, WR 1 n, DT 97 C. ter Bu Se Qtr 1 1 1 2 2 2 2	3 22 R.Bu Sillislee, S McCray, L ary, WR & J.Worthy 5 B.Tate, Bryant, D uffalo Bills eattle Sea Time 13:32 12:21 14:54 9:32 4:29 1:00	t, WR 11 P.Harvin, ' sh, S 27 D.Williams, 36 J.Meeks, S 38 S 5 65 G.Sanborn, T 8 M.Goodwin, LB 9 - <b>Did Not Play</b> — - <b>Not Active</b> — T 66 S.Henderson, T 99 M.Dareus (31) 54V (31) 54V (31) 54V S hawks Play Description T.Taylor 3 yd. run R.Wilson 3 yd. run J.Hunter 5 yd. pas J.Graham 17 yd. p D.Carpenter 31 yc C.Michael 3 yd. ru J.Graham 18 yd. p	, CB .Brov 71 C 0 S.L C 67 C 67 VR VR I (E) a (D.C D (S.I Ss fro D (S.I Ss fro D (S.I Ss fro D (S.I Ss fro D (S.I S) S (S) C (	19 W.Powell, CB 21 30 C.White, RB 31 wn, LB 50 R.Humber, Kouandjio, G 72 awson, DT 92 7 P.Lewis, TE 87 Field Goals <b>Field Goals</b> Carpenter kick) (1-3, Hauschka kick) (3-58 om T.Taylor (D.Carpe from R.Wilson (S.Har eld Goal (12-62, 5:22)	K 4 S.Hauscl J.Lane, RB 2 40 T.Powell, K.Pierre-Lou DT 90 J.Ree QB 2 T.Boyk CB 21 D.Ellic M.Bennett, T (made () & miss S.Hauschka S.Hauschka 1 14 7 oring Plays (info) 0:04) , 1:11) nter kick) (17-75,1 J.schka kick) (5-65, ) 0, 1:42) J.schka kick) (6-68,	hka, , 2 C.I LB <sup>2</sup> is, LI d, DI iin, C ott, S <b>r</b> 78 <b>ed)</b> -	Prosise, FS 23 H D.McDonald 3 59 J.Tripp, T E 91 C.Marsh, 53 J.Hunt S 31 K.Chance B.Sowell, TE 8 2 3 21	R 10 P.Richardson, <sup>1</sup> S.Terrell, CB 27 N.T         J, FB 46 W.Tukuafu,         73 J.Webb, TE 81 N         DT 92 S.Siliga, DE 9         - Did Not Play         - Not Active         ellor, RB 34 T.Rawls,         82 L.Willson         (49)         3       4         0       8	horp LS 4 I.Var 7 D.I	e, RB 36 A.Col 8 N.Frese, LB mett, TE 86 B. Moore 0 R.Odhiambo, 0 0 <b>Visitor</b> 7 7 14 14 14 17 17	llins, SS 58 William: , DE 72 Total 25 31

# **National Football League Game Summary**

NFL Copyright © 2016 by The National Football League. All rights reserved. This summary and play-by-play is for the express purpose of assisting media in their coverage of the game; any other use of this material is prohibited without the written permission of the National Football League. Updated: 11/8/2016

Paid Attendance: 69,084

Time: 3:15

### Buffalo Bills vs Seattle Seahawks 11/7/2016 at CenturyLink Field

# **Final Individual Statistics**

	E	Buffal	o Bills	5								Sea	attle S	eaha	wks				
RUSHING			ATT	YDS	AVG		LG	TD	RUSH	ING				ATT	YDS	AVG	I	LG	TD
L.McCoy			21	85	4.0		15	0	T.Lock	ett				1	13	13.0		13	0
T.Taylor			8	43	5.4		16	1	R.Wils	on				3	10	3.3		8	1
M.Gillislee			8	32	4.0		9	1	C.Pros	ise				3	9	3.0		4	0
J.Felton			1	2	2.0		2	0	C.Mich	ael				5	1	0.2		3	1
Total			38	162	4.3		16	2	Total					12	33	2.8		13	2
PASSING	ATT	СМР	YDS	SK/YD	TD	LG I	IN	RT	PASS	ING		ATT	СМР	YDS	SK/YD	TD	LG I	N	RT
T.Taylor	38	27	289	5/26	1	29	1	90.8	R.Wils	on		26	20	282	4/37	2	50	0	137.0
J.Williams	1	0	0	0/0	0	0	0	39.6											
Total	39	27	289	5/26	1	29	1	88.5	Total			26	20	282	4/37	2	50	0	137.0
PASS RECEIVING		TAR	REC	YDS	AVG		LG	TD	PASS	RECE	IVING		TAR	REC	YDS	AVG	I	LG	TD
R.Woods		13	10	162	16.2		29	0	J.Grah	am			8	8	103	12.9	:	18	2
M.Goodwin		5	4	43	10.8		15	0	D.Bald	win			6	6	89	14.8		50	0
L.McCoy		5	4	35	8.8		15	0	J.Kear	se			4	2	36	18.0		20	0
C.Clay		4	3	9	3.0		6	0	T.Lock	ett			2	1	17	17.0		17	0
R.Bush		2	2	22	11.0		14	0	B.Willi	ams			2	1	16	16.0		16	0
M.Gillislee		2	2	4	2.0		6	0	P.Rich	ardso	n		1	1	15	15.0		15	0
W.Powell		1	1	9	9.0		9	0	C.Pros	ise			1	1	6	6.0		6	0
J.Hunter		1	1	5	5.0		5	1											
J.Felton		1	0	0	0.0		0	0											
Total		34	27	289	10.7		29	1	Total				24	20	282	14.1		50	2
INTERCEPTIONS			NO	YDS	AVG		LG	TD	INTE	RCEP	TIONS			NO	YDS	AVG	I	LG	TD
									R.Sher	man				1	31	31.0		31	0
Total			0	0	0		0	0	Total					1	31	31.0		31	0
PUNTING	NO	YDS	AVG	NET	ТВ	IN	20	LG	PUNT	ING		NO	YDS	AVG	NET	ТВ	IN	20	LG
C.Schmidt	3	98	32.7	26.0	0		1	36	J.Ryar			3	142	47.3	32.3	0		1	62
									[BLOC	KED]		1	0		0.0	0		0	0
Total	3	98	32.7	26.0	0		1	36	Total			4	142	35.5	32.3	0		1	62
PUNT RETURNS		NO	YDS	AVG	FC		LG	TD	PUNT	RET	JRNS		NO	YDS	AVG	FC	I	LG	TD
R.Bush		2	13	6.5	1		13	0	T.Lock	ett			2	20	10.0	0		22	0
									[OUT	OF BC	UNDS]		1	0	0.0	0		0	0
Total		2	13	6.5	1		13	0	Total				2	20	10.0	0		22	0
KICKOFF RETURNS		NO	YDS	AVG	FC		LG	TD	KICK	OFF R	ETURNS		NO	YDS	AVG	FC	I	LG	TD
R.Bush		1	13	13.0	0		13	0	T.Lock	ett			1	43	43.0	0		43	0
[TOUCHBACK]		5	0	0.0	0		0	0	B.Willi	ams			1	12	12.0	0		12	0
									C.Mars	sh			1	10	10.0	0		10	0
									[TOUC	HBAC	:K]		2	0	0.0	0		0	0
Total		1	13	13.0	0		13	0	Total				3	65	21.7	0		43	0
Buffalo Bills																			
FUMBLES					LOS		ov	VN-REC			FORCE	-	P-REC	YDS	TD	OUT	-BDS	-	
Total				0		0		0	0	0		0	0	0	0		0		
Seattle Seat	nawks				_					_					_	_			
FUMBLES					LOS		OV	/N-REC			FORCE		P-REC	YDS	TD	OUT	-BDS	-	
Total				0		0		0	0	0		0	0	0	0		0		

# **Final Team Statistics**

	Visitor Bills	Home Seahawks
TOTAL FIRST DOWNS	30	19
By Rushing	11	4
By Passing	16	13
By Penalty	3	2
THIRD DOWN EFFICIENCY	12-17-71%	2-7-29%
FOURTH DOWN EFFICIENCY	0-1-0%	0-0-0%
TOTAL NET YARDS	425	278
Total Offensive Plays (inc. times thrown passing)	82	42
Average gain per offensive play	5.2	6.6
NET YARDS RUSHING	162	33
Total Rushing Plays	38	12
Average gain per rushing play	4.3	2.8
Tackles for a loss-number and yards	2-3	1-2
NET YARDS PASSING	263	245
Times thrown - yards lost attempting to pass	5-26	4-37
Gross yards passing	289	282
PASS ATTEMPTS-COMPLETIONS-HAD INTERCEPTED	39-27-1	26-20-0
Avg gain per pass play (inc.# thrown passing)	6.0	8.2
KICKOFFS Number-In End Zone-Touchbacks	5-3-2	6-6-5
PUNTS Number and Average	3-32.7	4-35.5
Had Blocked	0	1
FGs - PATs Had Blocked	0-0	0-0
Net Punting Average	26.0	32.3
TOTAL RETURN YARDAGE (Not Including Kickoffs)	13	51
No. and Yards Punt Returns	2-13	2-20
No. and Yards Kickoff Returns	1-13	3-65
No. and Yards Interception Returns	0-0	1-31
PENALTIES Number and Yards	11-115	10-75
FUMBLES Number and Lost	0-0	0-0
TOUCHDOWNS	3	4
Rushing	2	2
Passing	1	2
EXTRA POINTS Made-Attempts	3-3	4-4
Kicking Made-Attempts	2-2	4-4
Rushing Made-Attempts	1-1	0-0
FIELD GOALS Made-Attempts	1-2	1-1
RED ZONE EFFICIENCY	3-5-60%	4-4-100%
GOAL TO GO EFFICIENCY	3-5-60%	2-2-100%
SAFETIES	0	0
FINAL SCORE	25	31
TIME OF POSSESSION	40:17	19:43

# **Ball Possession And Drive Chart**

Βι	Iffalo Bi	ls										
#	Time Recd	Time Lost		How Ball Obtained	Drive Began	# Play	Yds Gain	Yds Pen	Net Yds	1st Down	Last Scrm	How Given Up
1	13:36	13:32	0:04	Blocked Punt	SEA 3	1	3	0	3	1	* SEA 3	Touchdown
2	12:21	2:21	10:00	Kickoff	BUF 25	17	80	-5	75	6	* SEA 5	Touchdown
3	14:54	9:32	5:22	Kickoff	BUF 25	12	57	5	62	5	* SEA 13	Field Goal
4	7:18	6:11	1:07	Punt	BUF 21	3	1	5	6	0	BUF 27	Punt
5	4:29	2:19	2:10	Kickoff	BUF 13	3	18	-11	7	0	BUF 20	Punt
6	1:00	0:00	1:00	Kickoff	BUF 25	7	50	-10	40	2	SEA 35	Missed FG
7	15:00	10:18	4:42	Kickoff	BUF 25	8	48	0	48	3	SEA 27	Interception
8	6:15	14:26	6:49	Punt	BUF 18	13	102	-20	82	6	* SEA 1	Touchdown
9	9:49	3:14	6:35	Kickoff	BUF 25	11	41	-11	30	3	SEA 45	Punt
10	2:41	0:13	2:28	Punt	BUF 40	9	25	20	45	4	* SEA 15	Downs

(314) Average BUF 31

Se	attle Se	ahawks										
#	Time Recd	Time Lost	Time Ho Poss Ob		Drive Began	# Play	Yds Gain	Yds Pen	Net Yds	1st Down	Last Scrm	How Given Up
1	15:00	13:36	1:24 Kic	ckoff	SEA 25	3	7	0	7	0	SEA 32	Blocked Punt
2	13:32	12:21	1:11 Kic	ckoff	SEA 42	3	58	0	58	2	* BUF 3	Touchdown
3	2:21	14:54	2:27 Kic	ckoff	SEA 35	5	60	5	65	4	* BUF 17	Touchdown
4	9:32	7:18	2:14 Kic	ckoff	SEA 27	4	9	0	9	1	SEA 36	Punt
5	6:11	4:29	1:42 Pur	nt	BUF 40	3	31	9	40	4	* BUF 3	Touchdown
6	2:19	1:00	1:19 Pur	int	SEA 32	6	73	-5	68	4	* BUF 18	Touchdown
7	10:18	6:15	4:03 Int	terception	SEA 27	7	18	0	18	2	SEA 45	Punt
8	14:26	9:49	4:37 Kic	ckoff	SEA 25	8	30	14	44	2	BUF 31	Field Goal
9	3:14	2:41	0:33 Pur	nt	SEA 18	3	-7	0	-7	0	SEA 11	Punt
10	0:13	0:00	0:13 Do	owns	SEA 15	1	-1	0	-1	0	SEA 15	End of Game

(306) Average SEA 31

\* inside opponent's 20

Time of	Possession by Quarter	1st	2nd	3rd	4th	ОТ	Total
Visitor	Buffalo Bills	10:04	9:39	10:57	9:37		40:17
Home	Seattle Seahawks	4:56	5:21	4:03	5:23		19:43
Kickoff	Drive NoStart Average	Bills: 6 -	BUF 23	Sea	hawks: 5 -	SEA 31	

## **Final Defensive Statistics**

Buffalo Bills			R	egular	Defens	ive Pl	ays					S	Special <sup>·</sup>	Team	S			Misc		
	TKL	AST	СОМВ	SK	/ YDS	TFL	Q	IN	PD	FF	FR	TKL	AST	FF	FR	BL	TKL	AST	FF	FR
C.Graham	3	3	6	0	0	1	0	0	0	0	0	1	0	0	0	0	0	0	0	0
P.Brown	1	5	6	0	0	0	0	0	0	0	0	0	0	0	0	0	0	0	0	0
K.Williams	3	1	4	1	9	1	1	0	0	0	0	0	0	0	0	0	0	0	0	0
R.Blanton	1	3	4	0	0	0	0	0	0	0	0	0	0	0	0	0	0	0	0	0
J.Hughes	3	0	3	1	10	1	1	0	0	0	0	0	0	0	0	1	0	0	0	0
C.White	2	1	3	0	0	0	0	0	0	0	0	0	1	0	0	0	0	0	0	0
S.Gilmore	2	1	3	0	0	0	0	0	0	0	0	0	0	0	0	0	0	0	0	0
L.Alexander	1	2	3	1	6	1	3	0	0	0	0	0	0	0	0	0	0	0	0	0
R.Darby	1	1	2	0	0	0	0	0	1	0	0	0	0	0	0	0	0	0	0	0
Z.Brown	0	2	2	0	0	0	1	0	0	0	0	0	0	0	0	0	0	0	0	0
S.Lawson	1	0	1	1	12	1	1	0	0	0	0	0	0	0	0	0	0	0	0	0
K.Seymour	1	0	1	0	0	0	0	0	0	0	0	0	0	0	0	0	0	0	0	0
N.Robey-Coleman	1	0	1	0	0	0	0	0	0	0	0	0	0	0	0	0	0	0	0	0
J.Worthy	0	1	1	0	0	0	0	0	0	0	0	0	0	0	0	0	0	0	0	0
J.Meeks	0	0	0	0	0	0	0	0	0	0	0	1	0	0	0	0	0	0	0	0
M.Gillislee	0	0	0	0	0	0	0	0	0	0	0	1	0	0	0	0	0	0	0	0
R.Humber	0	0	0	0	0	0	0	0	0	0	0	0	1	0	0	0	0	0	0	0
W.Powell	0	0	0	0	0	0	0	0	0	0	0	0	1	0	0	0	0	0	0	0
L.McCray	0	0	0	0	0	0	0	0	0	0	0	0	1	0	0	0	0	0	0	0
M.Goodwin	0	0	0	0	0	0	0	0	0	0	0	0	0	0	0	0	1	0	0	0
Total	20	20	40	4	37	5	7	0	1	0	0	3	4	0	0	1	1	0	0	0

### TKL = Tackle AST = Assist COMB = Combined QH=QB Hit IN = Interception PD = Pass Defense FF = Forced Fumble FR = Fumble Recovery

Seattle Seahawks			R	egular	Defens	ive Pla	iys					S	pecial <sup>·</sup>	Team	S			Misc		
	TKL	AST	СОМВ	SK	/ YDS	TFL (	QН	IN	PD	FF	FR	TKL	AST	FF	FR	BL	TKL	AST	FF	FR
B.Wagner	8	8	16	0.5	5	0	3	0	0	0	0	0	0	0	0	0	0	0	0	0
K.McCray	8	5	13	0	0	0	0	0	1	0	0	0	0	0	0	0	0	0	0	0
K.Wright	7	4	11	1	1	1	2	0	0	0	0	0	0	0	0	0	0	0	0	0
E.Thomas	2	7	9	0	0	0	0	0	0	0	0	0	0	0	0	0	0	0	0	0
B.Coyle	4	4	8	1	1	1	1	0	0	0	0	0	0	0	0	0	0	0	0	0
D.Shead	4	4	8	0	0	0	0	0	0	0	0	0	0	0	0	0	0	0	0	0
R.Sherman	1	4	5	0	0	0	0	1	1	0	0	0	0	0	0	0	0	0	0	0
J.Lane	2	1	3	0	0	0	0	0	0	0	0	0	0	0	0	0	0	0	0	0
D.Moore	2	1	3	0	0	2	0	0	0	0	0	0	0	0	0	0	0	0	0	0
C.Avril	1	2	3	1.5	10.5	1	3	0	0	0	0	0	0	0	0	0	0	0	0	0
F.Clark	0	3	3	1	8.5	0	3	0	0	0	0	0	0	0	0	0	0	0	0	0
J.Reed	1	1	2	0	0	0	0	0	0	0	0	0	0	0	0	0	0	0	0	0
A.Rubin	1	0	1	0	0	0	0	0	0	0	0	0	0	0	0	0	0	0	0	0
T.McDaniel	0	1	1	0	0	0	0	0	0	0	0	0	0	0	0	0	0	0	0	0
S.Siliga	0	1	1	0	0	0	0	0	0	0	0	0	0	0	0	0	0	0	0	0
N.Thorpe	0	0	0	0	0	0	0	0	0	0	0	1	1	0	0	0	0	0	0	0
S.Terrell	0	0	0	0	0	0	0	0	0	0	0	1	0	0	0	0	0	0	0	0
K.Pierre-Louis	0	0	0	0	0	0	0	0	0	0	0	0	1	0	0	0	0	0	0	0
Total	41	46	87	5	26	5	12	1	2	0	0	2	2	0	0	0	0	0	0	0

# **First Half Summary**

		Р	ERIOD SCORES		TIME OF POSSESSION		
Bills			14 3 = 17	Bills	19:43		
Seahawks			7 21 = 28	Seahawks	10:17		
				——————————————————————————————————————			
Team	Qtr	Time	Play Description (Extra P	oint) (Drive Info)		Visitor	Home
Bills	1	13:32	T.Taylor 3 yd. run (D.Carper	nter kick) (1-3, 0:04)		7	0
Seahawks	1	12:21	R.Wilson 3 yd. run (S.Hausc	hka kick) (3-58, 1:11)		7	7
Bills	1	2:21	J.Hunter 5 yd. pass from T.T	Taylor (D.Carpenter kick) (17-75	10:00)	14	7
Seahawks	2	14:54	J.Graham 17 yd. pass from	R.Wilson (S.Hauschka kick) (5-6	5, 2:27)	14	14
Bills	2	9:32	D.Carpenter 31 yd. Field Go	al (12-62, 5:22)		17	14
Seahawks	2	4:29	C.Michael 3 yd. run (S.Haus	chka kick) (3-40, 1:42)		17	21
Seahawks	2	1:00	J.Graham 18 yd. pass from	R.Wilson (S.Hauschka kick) (6-68	3, 1:19)	17	28

	Buffalo Bills	Seattle Seahawks
TOTAL FIRST DOWNS	14	15
First Downs Rushing-Passing-by Penalty	5 - 8 - 1	3 - 11 - 1
THIRD DOWN EFFICIENCY	6-9-67%	1-3-33%
TOTAL NET YARDS	209	238
Total Offensive Plays	41	24
NET YARDS RUSHING	82	19
NET YARDS PASSING	127	219
Gross Yards Passing	135	229
Times thrown-yards lost attempting to pass	2-8	1-10
Pass Attempts-Completions-Had Intercepted	21 - 13 - 0	17 - 14 - 0
Punts-Number and Average	2 - 35.5	2 - 21.5
Penalties-Number and Yards	7 - 60	6 - 45
Fumbles-Number and Lost	0 - 0	0 - 0
Red Zone Efficiency	2-3-67%	4-4-100%
Average Drive Start	BUF 34	SEA 37

Buffalo Bills
---------------

Seattle Seahawks

RUSHING			ATT	YDS	AV	G	LG	TD	RUSHING			ATT	YDS	AV	G	LG	TD
L.McCoy			10	49	4.	9	15	0	T.Lockett			1	13	13.	0	13	0
T.Taylor			5	17	3.	4	5	1	R.Wilson			1	3	3.	0	3	1
M.Gillislee			2	14	7.	0	9	0	C.Prosise			1	2	2.	0	2	0
J.Felton			1	2	2.	0	2	0	C.Michael			3	1	0.	3	3	1
Total			18	82	4.	6	15	1	Total			6	19	3.	2	13	2
PASSING	ATT	СМР	YDS	SK/YD	TD	LG	IN	RT	PASSING	ATT	СМР	YDS	SK/YD	TD	LG	IN	RT
T.Taylor	20	13	135	2/8	1	29	0	101.0	R.Wilson	17	14	229	1/10	2	50	0	158.0
J.Williams	1	0	0	0/0	0	0	0	39.6									
Total	21	13	135	2/8	1	29	0	96.3	Total	17	14	229	1/10	2	50	0	158.0
PASS RECEIVING		TAR	REC	YDS	AV	G	LG	TD	PASS RECEIVING		TAR	REC	YDS	AV	G	LG	TD
R.Woods		5	4	82	20.	5	29	0	J.Graham		6	6	94	15.	7	18	2
C.Clay		4	3	9	3.	0	6	0	D.Baldwin		4	4	76	19.	0	50	0
R.Bush		2	2	22	11.	0	14	0	J.Kearse		3	2	36	18.	0	20	0
L.McCoy		2	1	11	11.	0	11	0	T.Lockett		1	1	17	17.	0	17	0
M.Goodwin		1	1	8	8.	0	8	0	C.Prosise		1	1	6	6.	0	6	0
J.Hunter		1	1	5	5.	0	5	1									
M.Gillislee		1	1	-2	-2.	0	-2	0									
Total		16	13	135	10.	4	29	1	Total		15	14	229	16.	4	50	2
Buffalo Bills				Regu	lar D	efens	sive	Plays		Special	Teams			r	1isc		

# **First Half Summary**

											-									
	TKL	AST	СОМВ	SK	/ YDS	TFL	Q	IN	PD	FF	FR	TKL	AST	FF	FR	BL	TKL	AST	FF	FR
C.Graham	2	1	3	0	0	0	0	0	0	0	0	1	0	0	0	0	0	0	0	0
P.Brown	1	2	3	0	0	0	0	0	0	0	0	0	0	0	0	0	0	0	0	0
S.Gilmore	2	0	2	0	0	0	0	0	0	0	0	0	0	0	0	0	0	0	0	0
J.Hughes	2	0	2	1	10	1	1	0	0	0	0	0	0	0	0	1	0	0	0	0
Total	7	3	10	1	10	1	1	0	0	0	0	1	0	0	0	1	0	0	0	0

Seattle Seahawks			R	egular	Defensi	ive Pla	ays					s	pecial	Team	IS			Misc		
	TKL	AST	СОМВ	SK	/ YDS	TFL	QH	IN	PD	FF	FR	TKL	AST	FF	FR	BL	TKL	AST	FF	FR
B.Wagner	5	4	9	0	0	0	0	0	0	0	0	0	0	0	0	0	0	0	0	0
K.McCray	4	3	7	0	0	0	0	0	1	0	0	0	0	0	0	0	0	0	0	0
E.Thomas	2	4	6	0	0	0	0	0	0	0	0	0	0	0	0	0	0	0	0	0
K.Wright	2	2	4	0	0	0	0	0	0	0	0	0	0	0	0	0	0	0	0	0
Total	13	13	26	0	0	0	0	0	1	0	0	0	0	0	0	0	0	0	0	0

	Buffalo Bills vs Seattle Seahawks at CenturyLink Field	
Play By Play	First Quarter	11/7/2016
BUF wins the coin t	oss and elects to defer. SEA elects to Receive, and BUF elects to defend the north goal.	
D.Carpenter kicks 6	5 yards from BUF 35 to end zone, Touchback.	
Seattle Seahawks a	t 15:00	
1-10-SEA 25	(15:00) R.Wilson pass short left to D.Baldwin pushed ob at SEA 34 for 9 yards (K.Seymour).	
2-1-SEA 34	(14:30) C.Michael right tackle to SEA 32 for -2 yards (J.Worthy; P.Brown).	
3-3-SEA 32	(13:51) (Shotgun) R.Wilson pass incomplete short right [Z.Brown].	
4-3-SEA 32	(13:45) J.Ryan punt is BLOCKED by J.Hughes, Center-N.Frese, ball out of bounds at SEA 3.	
Buffalo Bills at 13:	36	
1-3-SEA 3	(13:36) (Shotgun) T.Taylor left end for 3 yards, TOUCHDOWN.	R1
	D.Carpenter extra point is GOOD, Center-G.Sanborn, Holder-C.Schmidt.	
	BUF 7 SEA 0, 1 plays, 3 yards, 0:04 drive, 1:28 elapsed	
D.Carpenter kicks 6	6 yards from BUF 35 to SEA -1. T.Lockett to SEA 42 for 43 yards (J.Meeks).	
eattle Seahawks a	t 13:32, (1st play from scrimmage 13:25)	
1-10-SEA 42	(13:25) (Shotgun) R.Wilson pass short right to D.Baldwin pushed ob at SEA 47 for 5 yards (S.Gilmore).	
2-5-SEA 47	(12:58) R.Wilson pass deep middle to D.Baldwin to BUF 3 for 50 yards (R.Darby).	P1
	Timeout #1 by BUF at 12:26.	
1-3-BUF 3	(12:26) R.Wilson right end for 3 yards, TOUCHDOWN.	R2
	S.Hauschka extra point is GOOD, Center-N.Frese, Holder-J.Ryan.	
	BUF 7 SEA 7, 3 plays, 58 yards, 1:11 drive, 2:39 elapsed	
Hauschka kicks 6	5 yards from SEA 35 to end zone, Touchback.	
Buffalo Bills at 12:		
1-10-BUF 25	(12:21) T.Taylor pass short right to C.Clay pushed ob at BUF 25 for no gain (B.Coyle).	
2-10-BUF 25	(11:46) (Shotgun) T.Taylor left end to BUF 30 for 5 yards (K.McCray).	
		P2
3-5-BUF 30	(11:08) (Shotgun) T.Taylor pass short right to M.Goodwin pushed ob at BUF 38 for 8 yards (J.Lane).	P2
<u>1-10-BUF 38</u>	(10:48) (Shotgun) R.Groy reported in as eligible. PENALTY on BUF-T.Taylor, Delay of Game, 5 yards, enforced at BUF 38 - No Play.	
1-15-BUF 33	(10:14) (Shotgun) R.Groy reported in as eligible. T.Taylor sacked at BUF 32 for -1 yards (B.Coyle).	
2-16-BUF 32	(9:35) L.McCoy left tackle to BUF 38 for 6 yards (E.Thomas; D.Shead).	Da
3-10-BUF 38	(8:52) (Shotgun) T.Taylor pass short right to R.Woods pushed ob at SEA 49 for 13 yards (K.McCray).	P3
<u>1-10-SEA 49</u>	(8:08) (Shotgun) L.McCoy left tackle to SEA 45 for 4 yards (B.Wagner; K.Wright).	
2-6-SEA 45	(7:25) (Shotgun) M.Gillislee left end to SEA 40 for 5 yards (B.Wagner).	
3-1-SEA 40	(6:46) (Shotgun) M.Gillislee up the middle to SEA 31 for 9 yards (K.Wright).	R4
<u>1-10-SEA 31</u>	(6:08) (Shotgun) T.Taylor pass incomplete deep right to R.Woods.	
2-10-SEA 31	(6:01) (Shotgun) L.McCoy right end to SEA 20 for 11 yards (B.Wagner; E.Thomas).	R5
<u>1-10-SEA 20</u>	(5:34) (Shotgun) T.Taylor pass short right to C.Clay to SEA 14 for 6 yards (K.McCray; K.Wright).	
2-4-SEA 14	(5:01) (Shotgun) T.Taylor left end to SEA 11 for 3 yards (B.Wagner).	
3-1-SEA 11	(4:24) J.Felton up the middle to SEA 9 for 2 yards (R.Sherman; B.Coyle).	R6
<u>1-9-SEA 9</u>	(3:43) (Shotgun) T.Taylor scrambles left end pushed ob at SEA 5 for 4 yards (K.Wright).	
2-5-SEA 5	(3:08) (Shotgun) L.McCoy up the middle to SEA 5 for no gain (C.Avril; T.McDaniel).	
3-5-SEA 5	(2:24) (Shotgun) T.Taylor pass short right to J.Hunter for 5 yards, TOUCHDOWN.	Р7
	D.Carpenter extra point is GOOD, Center-G.Sanborn, Holder-C.Schmidt.	
	BUF 14 SEA 7, 17 plays, 75 yards, 10:00 drive, 12:39 elapsed	
D.Carpenter kicks 4	2 yards from BUF 35 to SEA 23. B.Williams to SEA 35 for 12 yards (R.Humber; W.Powell).	I
eattle Seahawks a	t 2:21, (1st play from scrimmage 2:15)	
1-10-SEA 35	(2:15) T.Lockett right end to SEA 48 for 13 yards (J.Hughes).	R3
<u>1-10-SEA 48</u>	(2:15) (Shotgun) PENALTY on BUF-L. Alexander, Neutral Zone Infraction, 5 yards, enforced at SEA 48 - No Play.	
1-5-BUF 47	(1:18) (Shotgun) R.Wilson pass short left to T.Lockett to BUF 30 for 17 yards (C.Graham).	P4
1-10-BUF 30	(:47) C.Michael right tackle to BUF 30 for no gain (K.Williams).	
<u>1-10-D01</u> 50		

		Bu	ffalo B	sills vs	Seatt	le Seah	nawks at Cent	turyLink Field	
END OF QUARTER			First Downs				Efficiencies		
	Score	Poss	R	Р	Х	Т	3 Down	4 Down	
Buffalo Bills	14	10:04	4	3	0	7	5/5	0/0	
Seattle Seahawks	7	4:56	2	3	0	5	0/1	0/0	

Play By Play	Second Quarter	11/7/203
Seattle Seahawks co		
<u>1-10-BUF 17</u>	(15:00) (Shotgun) R.Wilson pass deep right to J.Graham for 17 yards, TOUCHDOWN [L.Alexander].	P
	Penalty on BUF-R.Blanton, Defensive Pass Interference, declined.	
	S.Hauschka extra point is GOOD, Center-N.Frese, Holder-J.Ryan.	]
	BUF 14 SEA 14, 5 plays, 65 yards, 1 penalty, 2:27 drive, 0:06 elapsed	
	5 yards from SEA 35 to end zone, Touchback.	
Buffalo Bills at 14:		D
1-10-BUF 25	(14:54) (Shotgun) T.Taylor pass short left to R.Woods to 50 for 25 yards (E.Thomas).	Р
<u>1-10-50</u>	(14:14) (Shotgun) L.McCoy left end to SEA 42 for 8 yards (J.Reed; D.Shead).	
2-2-SEA 42	(13:36) (Shotgun) L.McCoy right tackle to SEA 42 for no gain (B.Wagner).	D
3-2-SEA 42	(12:59) (Shotgun) L.McCoy right tackle to SEA 40 for 2 yards (B.Wagner).	R
<u>1-10-SEA 40</u>	(12:19) (Shotgun) T.Taylor scrambles right end pushed ob at SEA 38 for 2 yards (K.McCray).	VI
1 10 65 4 22	PENALTY on SEA-R.Sherman, Defensive Holding, 5 yards, enforced at SEA 38.	X1
<u>1-10-SEA 33</u>	(11:58) (Shotgun) T.Taylor pass short right to R.Bush ran ob at SEA 19 for 14 yards (E.Thomas).	P1
<u>1-10-SEA 19</u>	(11:25) (Shotgun) R.Groy reported in as eligible. T.Taylor pass incomplete short left.	D1
2-10-SEA 19	(11:19) (Shotgun) T.Taylor pass short right to L.McCoy to SEA 8 for 11 yards (E.Thomas; R.Sherman).	P1
<u>1-8-SEA 8</u>	(10:33) Direct snap to L.McCoy. L.McCoy right tackle to SEA 6 for 2 yards (J.Reed).	
	Timeout #2 by BUF at 09:58.	
2-6-SEA 6	(9:58) (Shotgun) T.Taylor pass incomplete short right to L.McCoy.	
3-6-SEA 6	(9:51) (Shotgun) T.Taylor sacked at SEA 13 for -7 yards (sack split by C.Avril and F.Clark).	
4-13-SEA 13	(9:35) D.Carpenter 31 yard field goal is GOOD, Center-G.Sanborn, Holder-C.Schmidt.	
O.Carpenter kicks 4	BUF 17 SEA 14, 12 plays, 62 yards, 1 penalty, 5:22 drive, 5:28 elapsed           8 yards from BUF 35 to SEA 17. C.Marsh to SEA 27 for 10 yards (L.McCray; C.White).	
•	t 9:32, (1st play from scrimmage 9:28)	
1-10-SEA 27	(9:28) R.Wilson pass short right to J.Graham to SEA 44 for 17 yards (P.Brown; R.Darby).	Р
1-10-SEA 44	(8:48) R.Wilson pass incomplete deep right to J.Kearse (R.Darby).	
2-10-SEA 44	(8:41) C.Prosise up the middle to SEA 46 for 2 yards (L.Alexander; K.Williams).	
3-8-SEA 46	(8:02) (Shotgun) R.Wilson sacked at SEA 36 for -10 yards (J.Hughes).	
4-18-SEA 36	(7:27) J.Ryan punts 43 yards to BUF 21, Center-N.Frese. R.Bush to BUF 21 for no gain (N.Thorpe).	
uffalo Bills at 7:1	8	
1-10-BUF 21	(7:18) (Shotgun) L.McCoy right end to BUF 22 for 1 yard (K.McCray; D.Shead).	
2-9-BUF 22	(6:41) (Shotgun) T.Taylor pass incomplete short left to C.Clay (K.McCray).	
3-9-BUF 22	(6:35) (Shotgun) T.Taylor pass incomplete deep middle to M.Goodwin.	
	PENALTY on SEA-C. Avril, Defensive Offside, 5 yards, enforced at BUF 22 - No Play.	
3-4-BUF 27	(6:28) (Shotgun) T.Taylor pass incomplete short right.	
4-4-BUF 27	(6:21) C.Schmidt punts 35 yards to SEA 38, Center-G.Sanborn. T.Lockett to BUF 18 for 44 yards (R.Blanton; C.Schmidt).	
	Buffalo challenged the runner was in bounds ruling, and the play was REVERSED. C.Schmidt punts 35 yards to SEA 38, Center-G.Sanborn. T.Lockett ran ob at BUF 40 for 22 yards (M.Gillislee).	
eattle Seahawks a		
1-10-BUF 40	(6:11) R.Wilson pass deep middle to J.Kearse to BUF 24 for 16 yards (S.Gilmore) [L.Alexander].	Р
<u>1-10-BUF 24</u>	(5:39) R.Wilson pass short right to D.Baldwin pushed ob at BUF 12 for 12 yards (P.Brown).	F
<u>1-10-BUF 12</u>	(5:06) C.Michael right tackle to BUF 10 for 2 yards (L.Alexander).	
	PENALTY on SEA-G.Fant, Clipping, 15 yards, enforced at BUF 12 - No Play.	
1-25-BUF 27	(4:38) (Shotgun) R.Wilson pass incomplete deep right to D.Baldwin.	
	PENALTY on BUF-R.Darby, Defensive Pass Interference, 24 yards, enforced at BUF 27 - No Play.	X1
<u>1-3-BUF 3</u>	(4:33) G.Gilliam reported in as eligible. C.Michael right end for 3 yards, TOUCHDOWN.	R1
	S.Hauschka extra point is GOOD, Center-N.Frese, Holder-J.Ryan.	
	BUF 17 SEA 21, 3 plays, 40 yards, 1 penalty, 1:42 drive, 10:31 elapsed	

#### Buffalo Bills at 4:29, (1st play from scrimmage 4:21)

1-10-BUF 13 (4:21) (Shotgun) M.Gillislee right tackle to BUF 14 for 1 yard (D.Moore).

	Buffalo Bills vs Seattle Seahawks at CenturyLink Field	
	PENALTY on BUF-C.Glenn, Offensive Holding, 6 yards, enforced at BUF 13 - No Play.	
1-16-BUF 7	(3:56) (Shotgun) T.Taylor pass short middle to C.Clay to BUF 10 for 3 yards (B.Wagner).	
2-13-BUF 10	(3:14) (Shotgun) T.Taylor pass incomplete deep right.	
3-13-BUF 10	(3:09) (Shotgun) PENALTY on BUF-T.Taylor, Delay of Game, 5 yards, enforced at BUF 10 - No Play.	
3-18-BUF 5	(3:09) (Shotgun) L.McCoy left end to BUF 20 for 15 yards (D.Shead; K.McCray).	
4-3-BUF 20	(2:29) C.Schmidt punts 36 yards to SEA 44, Center-G.Sanborn. T.Lockett to SEA 42 for -2 yards (C.Graham).	
	PENALTY on SEA-D.Moore, Offensive Holding, 10 yards, enforced at SEA 42.	
Seattle Seahawks at	2:19	
1-10-SEA 32	(2:19) R.Wilson pass short left to J.Graham pushed ob at SEA 47 for 15 yards (N.Robey-Coleman).	P12
Two-Minute Warning		
<u>1-10-SEA 47</u>	(2:00) (Shotgun) PENALTY on SEA-J.Graham, False Start, 5 yards, enforced at SEA 47 - No Play.	
1-15-SEA 42	(2:00) (Shotgun) R.Wilson pass deep left to J.Kearse ran ob at BUF 38 for 20 yards.	P13
1-10-BUF 38	(1:50) (No Huddle, Shotgun) R.Wilson pass short left to C.Prosise pushed ob at BUF 32 for 6 yards (C.Graham).	
2-4-BUF 32	(1:48) (Shotgun) R.Wilson pass incomplete short right.	
3-4-BUF 32	(1:45) (Shotgun) R.Wilson pass short middle to J.Graham to BUF 18 for 14 yards (R.Blanton; C.Graham).	P14
<u>1-10-BUF 18</u>	(1:05) (Shotgun) R.Wilson pass deep middle to J.Graham for 18 yards, TOUCHDOWN.	P15
	S.Hauschka extra point is GOOD, Center-N.Frese, Holder-J.Ryan.	
	BUF 17 SEA 28, 6 plays, 68 yards, 1:19 drive, 14:00 elapsed	
S.Hauschka kicks 65	yards from SEA 35 to end zone, Touchback.	
Buffalo Bills at 1:00		
1-10-BUF 25	(1:00) (Shotgun) T.Taylor pass short middle to M.Gillislee to BUF 23 for -2 yards (B.Wagner; F.Clark).	
	Timeout #1 by SEA at 00:48.	
2-12-BUF 23	(:48) (Shotgun) T.Taylor pass deep middle to R.Woods to SEA 48 for 29 yards (K.McCray).	P13
<u>1-10-SEA 48</u>	(:27) (No Huddle, Shotgun) T.Taylor pass incomplete deep left [C.Avril].	

P14

2-10-SEA 35 (:01) (Field Goal formation) D.Carpenter 54 yard field goal is No Good, Wide Right, Center-G.Sanborn, Holder-C.Schmidt.

(:11) (Shotgun) T.Taylor pass short middle to R.Woods to SEA 35 for 15 yards (B.Wagner; E.Thomas).

PENALTY on SEA-R.Sherman, Defensive Offside, 5 yards, enforced at SEA 35 - No Play. Unabated to the kicker.

(:01) (Field Goal formation) PENALTY on BUF-D.Carpenter, Delay of Game, 5 yards, enforced at SEA 30 - No Play.

Timeout #4 by BUF at 00:03. Trainer came on to the field to attend to #2. Charged 4th timeout to #2. He has to leave for next play

(:03) D.Carpenter 53 yard field goal is No Good, Short, Center-G.Sanborn, Holder-C.Schmidt.

(:20) (Shotgun) T.Taylor pass short middle to R.Bush ran ob at SEA 40 for 8 yards. PENALTY on BUF-W.Powell, Illegal Block Above the Waist, 10 yards, enforced at SEA 40.

END OF QUARTER		Time	First Downs				Efficiencies	
	Score	Poss	R	Р	Х	Т	3 Down	4 Down
Buffalo Bills	17	9:39	1	5	1	7	1/4	0/0
Seattle Seahawks	28	5:21	1	8	1	10	1/2	0/0

(:03) J.Williams spiked the ball to stop the clock.

Timeout #3 by BUF at 00:03.

2-10-SEA 48

1-10-SEA 35

1-5-SEA 30

2-5-SEA 30

2-12-50

<b>Buffalo Bills</b>	vs Seattle	Seahawks a	t CenturyI	ink Field

## **Third Quarter**

Play By Play

Seattle Seahawks

28

4:03

1 1

0 2

1/2

0/0

11/7/2016

BUF elects to Receive	e, and SEA elects to defend the North goal.	
S.Hauschka kicks 65	yards from SEA 35 to end zone, Touchback.	
Buffalo Bills at 15:00	0	
1-10-BUF 25	(15:00) (Shotgun) T.Taylor pass short left to M.Goodwin ran ob at BUF 40 for 15 yards (D.Shead).	P15
<u>1-10-BUF 40</u>	(14:21) (Shotgun) T.Taylor pass short left to M.Gillislee to BUF 46 for 6 yards (B.Coyle).	
2-4-BUF 46	(13:45) (Shotgun) T.Taylor right end to BUF 48 for 2 yards (K.Wright).	
3-2-BUF 48	(13:02) (Shotgun) T.Taylor pass short right to L.McCoy to SEA 47 for 5 yards (K.Wright).	P16
1-10-SEA 47	(12:18) (Shotgun) T.Taylor pass short left to R.Woods to SEA 38 for 9 yards (B.Wagner; B.Coyle).	
2-1-SEA 38	(11:40) (Shotgun) M.Gillislee left tackle to SEA 31 for 7 yards (A.Rubin).	R17
1-10-SEA 31	(11:05) (Shotgun) T.Taylor pass short left to L.McCoy to SEA 27 for 4 yards (D.Shead).	
2-6-SEA 27	(10:30) (Shotgun) T.Taylor pass deep right intended for R.Woods INTERCEPTED by R.Sherman at SEA -4. R.Sherman pushed ob at SEA 27 for 31 yards (M.Goodwin).	
Seattle Seahawks at		
1-10-SEA 27	(10:18) C.Michael left tackle to SEA 27 for no gain (S.Gilmore; L.Alexander).	
2-10-SEA 27	(9:45) (Shotgun) R.Wilson pass short right to D.Baldwin pushed ob at SEA 33 for 6 yards (C.White).	DIC
3-4-SEA 33	(9:10) (Shotgun) R.Wilson scrambles left end to SEA 41 for 8 yards (J.Hughes).	R16
<u>1-10-SEA 41</u>	(8:27) (Shotgun) R.Wilson pass short right to B.Williams to BUF 43 for 16 yards (R.Blanton; C.White).	P17
<u>1-10-BUF 43</u>	(7:45) (Shotgun) R.Wilson pass incomplete short right to T.Lockett.	
2-10-BUF 43	(7:39) C.Michael right tackle to BUF 43 for no gain (K.Williams).	
3-10-BUF 43	(6:59) (Shotgun) R.Wilson sacked at SEA 45 for -12 yards (S.Lawson).	
4-22-SEA 45	(6:23) J.Ryan punts 37 yards to BUF 18, Center-N.Frese, fair catch by R.Bush.	
Buffalo Bills at 6:15		
1-10-BUF 18	(6:15) L.McCoy left end to BUF 22 for 4 yards (K.Wright).	
2-6-BUF 22	(5:34) (Shotgun) T.Taylor pass incomplete short left to M.Goodwin [K.Wright].	
3-6-BUF 22	(5:29) (Shotgun) T.Taylor pass short right to M.Goodwin pushed ob at BUF 35 for 13 yards (J.Lane) [B.Wagner].	P18
<u>1-10-BUF 35</u>	(5:03) (Shotgun) L.McCoy up the middle to BUF 47 for 12 yards (D.Moore; E.Thomas).	R19
<u>1-10-BUF 47</u>	(4:28) (Shotgun) L.McCoy right tackle to SEA 49 for 4 yards (E.Thomas; R.Sherman).	
2-6-SEA 49	(3:50) (Shotgun) T.Taylor pass short right to R.Woods to SEA 39 for 10 yards (B.Wagner).	P20
	PENALTY on BUF-R.Woods, Taunting, 15 yards, enforced between downs.	
<u>1-10-BUF 46</u>	(3:19) (Shotgun) M.Gillislee left tackle to BUF 48 for 2 yards (S.Siliga; K.McCray).	
2-8-BUF 48	(2:46) (Shotgun) T.Taylor pass short left to M.Goodwin ran ob at SEA 45 for 7 yards.	
3-1-SEA 45	(2:16) (Shotgun) T.Taylor pass short middle to R.Woods to SEA 30 for 15 yards (E.Thomas; J.Lane).	P21
<u>1-10-SEA 30</u>	(1:30) (Shotgun) L.McCoy right end to SEA 24 for 6 yards (R.Sherman; K.McCray).	
2-4-SEA 24	(:57) T.Taylor pass short left to L.McCoy to SEA 9 for 15 yards (K.McCray).	P22
<u>1-9-SEA 9</u>	(:57) PENALTY on BUF, Offensive 12 On-field, 5 yards, enforced at SEA 9 - No Play.	
END OF QUARTER		
<b>Buffalo Bills</b>	Score <sup>Poss</sup> R P X T 3 Down 4 Down 17 10:57 2 6 0 8 3/3 0/0	

## **Fourth Quarter**

Play By Play

Buffalo Bills continued.

Buffalo Bills continue	xd.	
1-14-SEA 14	(15:00) (Shotgun) T.Taylor pass short left to R.Woods pushed ob at SEA 1 for 13 yards (B.Coyle).	
2-1-SEA 1	(14:28) R.Groy reported in as eligible. M.Gillislee left guard for 1 yard, TOUCHDOWN. BUF-E.Wood was injured during the play. He is Out.	R23
	TWO-POINT CONVERSION ATTEMPT. T.Taylor rushes up the middle. ATTEMPT SUCCEEDS. The Replay Official reviewed the runner broke the plane ruling, and the play was Upheld. The ruling on the field stands. BUF 25 SEA 28, 13 plays, 82 yards, 6:49 drive, 0:34 elapsed	
D.Carpenter kicks 65	yards from BUF 35 to end zone, Touchback.	
Seattle Seahawks at	14:26	
1-10-SEA 25	(14:26) D.Baldwin right end pushed ob at SEA 26 for 1 yard (J.Hughes; C.White).	
	PENALTY on SEA-D.Baldwin, Illegal Motion, 5 yards, enforced at SEA 25 - No Play.	
1-15-SEA 20	(13:57) (Shotgun) R.Wilson pass short middle to D.Baldwin to SEA 27 for 7 yards (C.White).	
2-8-SEA 27	(13:19) (Shotgun) R.Wilson pass short middle to J.Graham to SEA 37 for 10 yards (C.Graham; P.Brown).	P18
<u>1-10-SEA 37</u>	(12:43) C.Prosise up the middle to SEA 41 for 4 yards (C.Graham; P.Brown).	
2-6-SEA 41	(12:07) R.Wilson pass incomplete short left to B.Williams.	
3-6-SEA 41	(11:58) (Shotgun) J.Britt to SEA 35 for -6 yards. FUMBLES, recovered by SEA-R.Wilson at SEA 35. R.Wilson pass incomplete deep right to D.Baldwin. PENALTY on BUF-N.Robey-Coleman, Defensive Pass Interference, 24 yards, enforced at SEA 41 - No Play.	X19
<u>1-10-BUF 35</u>	(11:53) (Shotgun) R.Wilson sacked at BUF 41 for -6 yards (L.Alexander).	A19
2-16-BUF 41	(11:09) (Shotgun) R.Wilson pass short right to J.Graham to BUF 36 for 5 yards (Z.Brown).	
2-10-001-41	PENALTY on SEA-J.Kearse, Illegal Motion, 5 yards, enforced at BUF 41 - No Play.	
2-21-BUF 46		
3-6-BUF 31	<ul><li>(10:41) (Shotgun) R.Wilson pass short right to P.Richardson to BUF 31 for 15 yards (R.Blanton).</li><li>(10:00) (Shotgun) R.Wilson pass incomplete deep right to J.Kearse.</li></ul>	
4-6-BUF 31	(9:54) S.Hauschka 49 yard field goal is GOOD, Center-N.Frese, Holder-J.Ryan.	
4-0-BOI 51	BUF 25 SEA 31, 8 plays, 44 yards, 1 penalty, 4:37 drive, 5:11 elapsed	
S Hauschka kicks 65	yards from SEA 35 to end zone, Touchback.	
Buffalo Bills at 9:49	yards from 5EAX 55 to one zone, Fotonback.	
1-10-BUF 25	(9:49) L.McCoy left tackle to BUF 25 for no gain (K.McCray).	
2-10-BUF 25	(9:10) (Shotgun) T.Taylor pass short left to W.Powell to BUF 34 for 9 yards (D.Shead).	
3-1-BUF 34	Seattle challenged the pass completion ruling, and the play was Upheld. The ruling on the field stands. (Timeout #1.) (8:34) (Shotgun) M.Gillislee up the middle to BUF 37 for 3 yards (K.Wright; B.Coyle).	R24
<u>1-10-BUF 37</u>	(8:04) (Shotgun) L.McCoy right guard to BUF 40 for 3 yards (B.Wagner).	
2-7-BUF 40	(7:26) (Shotgun) T.Taylor scrambles left end ran ob at SEA 44 for 16 yards (D.Shead).	R25
<u>1-10-SEA 44</u>	(6:57) (Shotgun) L.McCoy right tackle to SEA 37 for 7 yards (B.Wagner; K.Wright).	
2-3-SEA 37	(6:31) (Shotgun) M.Gillislee right guard to SEA 35 for 2 yards (B.Wagner; B.Coyle).	
3-1-SEA 35	(5:54) (Shotgun) M.Gillislee right guard to SEA 32 for 3 yards (K.McCray).	R26
<u>1-10-SEA 32</u>	(5:11) (Shotgun) T.Taylor pass incomplete short middle to J.Felton.	
2-10-SEA 32	(5:06) (Shotgun) L.McCoy left end to SEA 32 for no gain (K.McCray).	
3-10-SEA 32	(4:16) (Shotgun) T.Taylor pass short middle to R.Woods to SEA 24 for 8 yards (E.Thomas).	
	PENALTY on BUF-C.Glenn, Tripping, 11 yards, enforced at SEA 32 - No Play.	
3-21-SEA 43	(4:05) (Shotgun) L.McCoy up the middle to SEA 45 for -2 yards (D.Moore).	
4-23-SEA 45	(3:22) C.Schmidt punts 27 yards to SEA 18, Center-G.Sanborn, out of bounds.	
Seattle Seahawks at	3:14	
1-10-SEA 18	(3:14) R.Wilson pass short left to J.Graham to SEA 17 for -1 yards (C.Graham).	
	Timeout #1 by BUF at 03:04.	
2-11-SEA 17	(3:04) C.Prosise right tackle to SEA 20 for 3 yards (P.Brown; Z.Brown).	
	Timeout #2 by BUF at 02:59.	
3-8-SEA 20	(2:59) (Shotgun) R.Wilson sacked at SEA 11 for -9 yards (K.Williams). Timeout #3 by BUF at 02:53.	
4-17-SEA 11	(2:53) J.Ryan punts 62 yards to BUF 27, Center-N.Frese. R.Bush to BUF 40 for 13 yards (K.Pierre-Louis; N.Thorpe).	
Buffalo Bills at 2:41		
1-10-BUF 40	(2:41) (Shotgun) T.Taylor pass short left to R.Woods to SEA 49 for 11 yards (R.Sherman).	P27
<u>1-10-SEA 49</u>	(2:09) (Shotgun) L.McCoy up the middle to 50 for -1 yards (D.Moore).	

Two-Minute Warnin	g	
2-11-50	(2:00) (Shotgun) T.Taylor sacked at BUF 40 for -10 yards (sack split by B.Wagner and F.Clark).	
3-21-BUF 40	(1:25) (Shotgun) T.Taylor pass deep right to R.Woods ran ob at SEA 38 for 22 yards [B.Wagner].	P28
<u>1-10-SEA 23</u>	PENALTY on SEA-B.Wagner, Roughing the Passer, 15 yards, enforced at SEA 38. Penalty on SEA-J.Lane, Defensive Holding, declined. (1:17) (Shotgun) T.Taylor scrambles right end to SEA 15 for 8 yards (K.Wright).	X29
2-2-SEA 15	(1:09) (Shotgun) PENALTY on SEA-F.Clark, Defensive Offside, 5 yards, enforced at SEA 15 - No Play. unabated to qb	X30
<u>1-10-SEA 10</u>	(1:09) (Shotgun) L.McCoy right tackle to SEA 7 for 3 yards (B.Wagner).	
	Timeout #2 by SEA at 01:01.	
2-7-SEA 7	(1:01) (Shotgun) T.Taylor sacked at SEA 8 for -1 yards (K.Wright).	
	Timeout #3 by SEA at 00:52.	
3-8-SEA 8	(:52) (Shotgun) T.Taylor sacked at SEA 15 for -7 yards (C.Avril).	
4-15-SEA 15	(:20) (Shotgun) T.Taylor pass incomplete short middle to R.Woods [F.Clark].	

#### Seattle Seahawks at 0:13

1-10-SEA 15 (:13) R.Wilson kneels to SEA 14 for -1 yards.

END OF QUARTER		Time	First Downs				Efficiencies		
	Score	Poss	R	Р	Х	Т	3 Down	4 Down	
Buffalo Bills	25	9:37	4	2	2	8	3/5	0/1	
Seattle Seahawks	31	5:23	0	1	1	2	0/2	0/0	

## **Miscellaneous Statistics Report**

Buffalo Bills vs Seattle Seahawks

11/7/2016 at CenturyLink Field

### Ten Longest Plays for Buffalo Bills

Yards	Qtr	Play Start	Play Description
37	4	3-21-BUF 40	(1:25) (Shotgun) T.Taylor pass deep right to R.Woods ran ob at SEA 38 for 22 yards [B.Wagner]. PENALTY on SEA-B.Wagner, Roughing the Passer, 15 yards, enforced at SEA 38. Penalty on SEA-J.Lane, Defensive Holding, declined.
29	2	2-12-BUF 23	(:48) (Shotgun) T.Taylor pass deep middle to R.Woods to SEA 48 for 29 yards (K.McCray).
25	2	1-10-BUF 25	(14:54) (Shotgun) T.Taylor pass short left to R.Woods to 50 for 25 yards (E.Thomas).
16	4	2-7-BUF 40	(7:26) (Shotgun) T.Taylor scrambles left end ran ob at SEA 44 for 16 yards (D.Shead).
15	2	3-18-BUF 5	(3:09) (Shotgun) L.McCoy left end to BUF 20 for 15 yards (D.Shead; K.McCray).
15	2	2-12-50	(:11) (Shotgun) T.Taylor pass short middle to R.Woods to SEA 35 for 15 yards (B.Wagner; E.Thomas).
15	3	1-10-BUF 25	(15:00) (Shotgun) T.Taylor pass short left to M.Goodwin ran ob at BUF 40 for 15 yards (D.Shead).
15	3	3-1-SEA 45	(2:16) (Shotgun) T.Taylor pass short middle to R.Woods to SEA 30 for 15 yards (E.Thomas; J.Lane).
15	3	2-4-SEA 24	(:57) T.Taylor pass short left to L.McCoy to SEA 9 for 15 yards (K.McCray).
14	2	1-10-SEA 33	(11:58) (Shotgun) T.Taylor pass short right to R.Bush ran ob at SEA 19 for 14 yards (E.Thomas).

### Ten Longest Plays for Seattle Seahawks

Yards	Qtr	Play Start	Play Description
50	1	2-5-SEA 47	(12:58) R.Wilson pass deep middle to D.Baldwin to BUF 3 for 50 yards (R.Darby).
20	2	1-15-SEA 42	(2:00) (Shotgun) R.Wilson pass deep left to J.Kearse ran ob at BUF 38 for 20 yards.
18	2	1-10-BUF 18	(1:05) (Shotgun) R.Wilson pass deep middle to J.Graham for 18 yards, TOUCHDOWN.
17	1	1-5-BUF 47	(1:18) (Shotgun) R.Wilson pass short left to T.Lockett to BUF 30 for 17 yards (C.Graham).
17	2	1-10-BUF 17	(15:00) (Shotgun) R.Wilson pass deep right to J.Graham for 17 yards, TOUCHDOWN [L.Alexander].
17	2	1-10-SEA 27	(9:28) R.Wilson pass short right to J.Graham to SEA 44 for 17 yards (P.Brown; R.Darby).
16	2	1-10-BUF 40	(6:11) R.Wilson pass deep middle to J.Kearse to BUF 24 for 16 yards (S.Gilmore) [L.Alexander].
16	3	1-10-SEA 41	(8:27) (Shotgun) R.Wilson pass short right to B.Williams to BUF 43 for 16 yards (R.Blanton; C.White).
15	2	1-10-SEA 32	(2:19) R.Wilson pass short left to J.Graham pushed ob at SEA 47 for 15 yards (N.Robey-Coleman).
15	4	2-21-BUF 46	(10:41) (Shotgun) R.Wilson pass short right to P.Richardson to BUF 31 for 15 yards (R.Blanton).

Touchdown Sco	ring Information	Offense	Defense	Special Teams
VISITOR	Buffalo Bills	3	0	0
HOME	Seattle Seahawks	4	0	0

Playe	er Scoring Information														
Club	Player	TD	Rush TD	Rec K TD	O TD	Punt In TD	t TD	Fum TD	Misc TD	FG	ХР	2Pt Rush	2Pt Rec	Sfty	Points
BUF	T.Taylor	0	1	0	0	0	0	0	0	0	0	1	0	0	8
BUF	M.Gillislee	0	1	0	0	0	0	0	0	0	0	0	0	0	6
BUF	J.Hunter	0	0	1	0	0	0	0	0	0	0	0	0	0	6
BUF	D.Carpenter	0	0	0	0	0	0	0	0	1	2	0	0	0	5
SEA	J.Graham	0	0	2	0	0	0	0	0	0	0	0	0	0	12
SEA	S.Hauschka	0	0	0	0	0	0	0	0	1	4	0	0	0	7
SEA	R.Wilson	0	1	0	0	0	0	0	0	0	0	0	0	0	6
SEA	C.Michael	0	1	0	0	0	0	0	0	0	0	0	0	0	6

Possession Detail	First H	alf	Second	Half	Game		
	Visitor	Home	Visitor	Home	Visitor	Home	
Largest Lead	7	11	0	6	7	11	
Drives Leading	2	1	0	4	2	5	
Time of Possession Leading	1:11	1:19	0:00	9:26	1:11	10:45	
Largest Deficit	-11	-7	-6	0	-11	-7	
Drives Trailing	2	4	4	0	6	4	
Time of Possession Trailing	3:10	7:34	20:34	0:00	23:44	7:34	
Times Score Tied Up		2		0		2	
Lead Changes		4		0		4	

# **Playtime Percentage**

Percent of playtime per player on offense, defense and special teams

<b>Buffalo</b>	Bills
----------------	-------

Ringen     G     Site			Per Buffalo Bill		me per pla	yer on	offense, defense and	•	<i>ams</i> attle Seahaw	/ks		
J Miller     G     86     10%     -     5     18%     Galilam     T     47     10%     -     5     18%       J Mile     T     86     10%     -     5     18%     Galilam     C     47     10%     -     5     18%       C Glavn     T     86     10%     -     5     18%     Graft     C     47     10%     -     5     18%       C Glavn     T     82     9%     -     -     6     67at     7     64     7     18%     1       R Moods     WR     67     7%     -     -     7     1     4%     28%     -     3     1       R Moods     WR     67     7%     -     1     4%     1					Defense Special Teams			Offense			Special Teams	
J Milis     T     86     10%     J Brit     C     47     10%     J Brit     C     47     10%     J Brit     S     18%     J Brit     C     47     10%     J Brit     J Br	R Incognito	G	86 100%		5	18%	M Glowinski	G	47 100%		10	36%
Celonin     T     86     10%     S     6 Ted     G     47     10%     5     18%       Taylor     Q8     85     9%     S     F     6 Rant     T     47     10%     5     18%       RWoods     W8     67     2%     S     S     S     S     N     10%       RWoods     W8     67     7%     S     I     S     Graham     Te     42     9%     I     I       MGoodwin     W8     64     7%     S     I     V     Daskam     WR     40     8%     I     I       MGoodwin     W8     42     4%     S     I     1     I <td>J Miller</td> <td>G</td> <td>86 100%</td> <td></td> <td>5</td> <td>18%</td> <td>G Gilliam</td> <td>т</td> <td>47 100%</td> <td></td> <td>5</td> <td>18%</td>	J Miller	G	86 100%		5	18%	G Gilliam	т	47 100%		5	18%
Taylor     QB     SD     99%     Image: SD	J Mills	т	86 100%		5	18%	J Britt	С	47 100%		5	18%
C Cay     TE     82     95%	C Glenn	т	86 100%		5	18%	G Ifedi	G	47 100%		5	18%
R woods     WR     67     78%     Verture     Jaraha     Te     42     89%       L MCCoy     R8     67     78%     Verture     Baldwin     WR     40     85%     3     11%       M Goodwin     WR     42     75%     Verture     J Kasse     WR     40     85%     25     5%     2     8%     25%	T Taylor	QB	85 99%				G Fant	т	47 100%		5	18%
R Moods     NR     67     78%     ·     ·     J Grahm     TE     42     98%       L MCOO     C     63     73%     ·     ·     Badavin     NR     40     55%     ·     S       M Goodwin     NR     40     55%     ·     Forbise     RR     78     S     S     S     S       M Goodwin     NR     40     55%     ·     Nonether     RR     26     S     S     S     S       M Guisson     G     20     30%     ·     ·     S     Nonether     RR     28     S   <	C Clay	TE	82 95%				R Wilson	QB	47 100%			
L McCoy     R8     64     74%	R Woods	WR	67 78%				J Graham	TE				
M Goodwin       WR       WR       48       56%       56%       57       18%       C Prosise       R R       27       57%       58       29%         W Powell       WR       42       49%       58       18%       C Prosise       R R       26       55%       55       18%       C Prosise       R R       26       55%       55       18%       C Prosise       R R       26       55%       55       18%       C Prosise       R R       28       25%       C Prosise       R R       21       24%       55       18%         M Gillislee       R B       24       29%       28%       S Willians       TE       10       21%       2 %       23       82%         N OLeary       TE       17       20%       R B       8       29%       10       36%       10%       01       2%       11       4%         D Oucarbie       DE       1       1%       2       4%       10%       20%       10%       20%       10%       20%       10%       20%       10%       20%       10%       20%       10%       20%       10%       20%       10%       20%       10%       20%       20	L McCoy	RB	64 74%				D Baldwin	WR			3	11%
W Powell       WR       42       49%       5       18%       C Prosise       RR       26       5 7.6       5 7.6       5 7.6       5 7.6         R Groy       G       26       30%       1       2%       5       18%       C Prosise       RR       26       5 7.6       5 7.6       5 7.6       5 7.6         J Hunter       WR       26       20%       28%       Vannett       TE       10       28%       5 7.6       18%       6       21%         J Feton       FB       23       27%       -       6       21%       W Tukuafu       FB       8       17%       1       4%       21       24%       7%       1       4%       21%       4%       11       4%       11%       4%       11%       1%       1%       1%       1%       1%       2%       2%       7%       1       4%       1% <td>E Wood</td> <td>С</td> <td>63 73%</td> <td></td> <td></td> <td></td> <td>J Kearse</td> <td>WR</td> <td>40 85%</td> <td></td> <td></td> <td></td>	E Wood	С	63 73%				J Kearse	WR	40 85%			
W PowellWR4249%···· ·518%C ProsiseR2655%R GroyG2620%···NametR1838%······38%J HunterWR2428%···ValueNametTE1021%···2382%J FeltonR2327%······NametTE1021%···14%P HarvinWR2327%······PikhardsonWR817%···14%N OllearyTE11%···2424%···14%1%14%N OllearyTE11%···1426%···14%1%	M Goodwin	WR	48 56%		1	4%	T Lockett	WR	27 57%		8	29%
R Goy     G     26     30%     1     2%     5     18%     C Michael     R     18     38%       J Huter     WR     2     280     280     1     9     32%     1     Nannett     TE     10     21%     5     18%       M Gillide     RB     2     280     27%     5     10%     800     11     29     32%     800     11     10     21%     5     18%       J Felton     RB     2     27%     24%     5     800     10%     10     21%     10     30%       J Floton     RB     8     2     24%     10%     30%     10%     10%     30%       R bush     RB     1     17     23     24%     10%     36%     Kutory     RB     2     46     10%     2       B Spikes     LB     1     10%     2     10%     36%     Kutory     RB     1     2%     10%     10%       C Schnidt     R     1     10%     2     10%     8     2%     10%     10%     10%       G Sahor     L     1     10%     2     46%     2%     10%     10%     11% <t< td=""><td>W Powell</td><td>WR</td><td>42 49%</td><td></td><td>5</td><td></td><td></td><td></td><td>26 55%</td><td></td><td></td><td></td></t<>	W Powell	WR	42 49%		5				26 55%			
A Gillislee       RB       24       28%       J Felton       RB       23       B Willams       TE       10       20%       J Felton       RB       23       R Sch       23%       R Willams       TE       10       20%       J Felton       RB       R3       17%       J Rohardson       WR       21       24%       J M       Willams       RB       J M       23       R Sch       L       11       4%         N Cleary       RE       17       20%       -       8       9%       10       36%       14000       1       2%       14%       11%	R Groy	G	26 30%	1 2%	5	18%						
M Gilislee     RB     24     29%     ·     9     32%     B Williams     TE     10     21%     ·     23     82%       J Felton     FB     23     27%     ·     6     21%     ·     10     84%     75%     ·     6     21%     ·     10     92%       P Harvin     FR     10     21%     21%     21%     21%     ·     11     4%       N OLeary     FR     18     8     9     ·     ·     10     36%     26%     74%     74%     74%     75%     75%     75%       R Bush     RB     18     9     ·     10     36%     74%     74%     74%     76% <th< td=""><td>J Hunter</td><td>WR</td><td>26 30%</td><td></td><td></td><td></td><td>N Vannett</td><td>TE</td><td>12 26%</td><td></td><td>5</td><td>18%</td></th<>	J Hunter	WR	26 30%				N Vannett	TE	12 26%		5	18%
J Felton       FB       23       27%       6       21%       V Tukuafu       FB       8       17%	M Gillislee	RB	24 28%		9	32%						
P Harvin       WR       VI       VIII       VIIII       VIIIII       VIIIIIIIIIIIIIIIIIIIIIIIIIIIIIIIIIIII	J Felton	FB	23 27%		6	21%						
N O Leary       TE       I       20%        8       29%       T McEvoy       WR       2       4%        3       11%         R Bush       RB       RB       1       1%       23       4%       10       3%       12%       10       3%       12%       10       3%       12%       10%	P Harvin	WR	21 24%									
R BushRBB9%1036%J WebbT12%518L DouzbleDE11%2%1%36%A CollinsRB12%5537%B SpikesLB11%12%1%50%KCcayaSS81010%37%C KouandjoT11%12%1%610%518%C SchnidtP11%1%2%1%1%1%1%1%1%C SchnidtP11%1%2%1%1%1%1%1%1%C SanbornLS11%1%2%1%1%1%1%1%1%J WillamsRS11%1%2%1%1%1%1%1%1%P BrownRS-4710%82%2%1%1%1%1%1%1%A BlantonPS-4710%82%2%1% </td <td>N O'Leary</td> <td>TE</td> <td>17 20%</td> <td></td> <td>8</td> <td>29%</td> <td></td> <td></td> <td></td> <td></td> <td></td> <td></td>	N O'Leary	TE	17 20%		8	29%						
L DouzableDe11%2349%1036%A CollinsRB12%B SpikesLB11%12%1450%KuCraySS86100%932%C KoundjioT11%	R Bush	RB	8 9%		10	36%	,					
B SpikesLBIII<	L Douzable	DE	1 1%	23 49%	10	36%					Ū	2070
C Kouandjio         T         1         1%         10         36%         K Wright         LB         86         100%         5         18%           C Schmidt         P         1         1%         8         2%         Buggner         LB         86         100%         5         18%           G Sanborn         LS         1         1%         88         2%         FS         85         9%         1         4%           J Williams         RB         1         1%         R         2%         Chomas         FS         85         9%         1         4%           C Graham         FS         47         100%         8         2%         D Shead         CB         6%         0         1%         CArrit         DE         68         9%         1         4%           L Alexander         LB         4         9%         1         4%         1%         2%         2%         2%         2         7%           G Silmore         CB         3         81%         9         3         1%         2%         Akubin         DT         43         5%         2         7%         1%         6%	B Spikes	LB	1 1%	1 2%	14	50%			2 2/0	86 100%	Q	32%
C Schmidt       P       1       1%       8       2%       B Wagner       LB       86       10%       5       18%         G Sanborn       LS       1       1%       2%       2%       E Thomas       FS       85       9%       1       4%         J Williams       RB       1       1%       R Sherman       CB       84       98%       5       18%         C Graham       FS       47       100%       8       29%       D Shead       CB       84       98%       5       18%         P Brown       LB       47       100%       8       29%       D Shead       CB       84       98%       5       18%         R Blanton       FS       46       98%       5       18%       D E       CArril<       DE       67       7%       1       4%         S Gilmore       CB       45       96%       3       1%       Aubin       DT       45       5%       18%         G Silmore       CB       45       96%       3       1%       Aubin       DT       43       5%       13       4%         J Hughes       LB       38       81%	C Kouandjio	Т	1 1%		10	36%						
G SanbornLS11%82%F ThomasFS859%14%J WilliamsRB11%R29%R ShermanCB8498%518%C GrahamFS47100%829%D SheadCB8498%518%P BrownLB47100%829%CAvrilDE6879%14%R BlantonFS4698%518%FCarkDE6778%14%S GilmoreCB44596%518%JaneCB55%518%S GilmoreCB44596%518%AkubinDT4552%27%Z BrownLB4881%932%T McDanielDT4350%518%J HughesLB3881%27%B CoyleLB3743%2071%C WhiteCB2349%621%S SligaDT3338%311%J WorthyDT2247%518%S SligaDT3338%311%J WorthyDT2349%612%S SligaDT3338%311%J WorthyDT247%518%S CerrellFS119%2071%J WorthyDT18 <td>C Schmidt</td> <td>Р</td> <td>1 1%</td> <td></td> <td>8</td> <td>29%</td> <td>-</td> <td></td> <td></td> <td></td> <td></td> <td></td>	C Schmidt	Р	1 1%		8	29%	-					
J WilliamsRB111/4R ShermanCB849845184C GrahamFS47100%8298D SheadCB84980P BrownLB47100%8298C AvrilDE6879%R BlantonFS4698%5188F ClarkDE6778%14%L AlexanderLB4698%518%J LaneCB528%27%S GimoreCB4596%311%AkubinDT4552%27%Z BrownLB3881%932%T McDanielDT4350%518%J HughesLB3881%27%B ColeLB3743%2071%J HughesLB3881%27%B ColeLB3743%2071%J WorthyDT2247%518%C MarshDE3138%311%J WorthyDT2247%518%J ReedDT2226%518%J WorthyDT1838%-D McDonaldLB-1657%J WorthyDT1838%-D McDonaldLB-1657%J WorthyDT1328%-D McDonaldLB-16 <td>G Sanborn</td> <td>LS</td> <td>1 1%</td> <td></td> <td>8</td> <td>29%</td> <td></td> <td></td> <td></td> <td></td> <td></td> <td></td>	G Sanborn	LS	1 1%		8	29%						
C Graham       FS       47 10%       8       29%       D Shead       CB       64       98%       U         P Brown       LB       47 10%       8       29%       C Avril<       DE       68       98%       1       4%         R Blanton       FS       46       98%       13       4%       F Cark       DE       68       78%       1       4%         L Alexander       LB       46       98%       5       18%       F Cark       DE       68       5%       13       4%         S Gilnore       CB       45       96%       3       11%       Aubin       DT       45       5%       2       7%         Z Brown       LB       38       81%       9       32       7McDaniel       DT       43       5%       18%         J Hughes       LB       38       81%       2       7%       B Cole       LB       37       43%       4       44%         J Hughes       LB       38       81%       2       7%       B Cole       DB       040       D1       33%       20       71%         J Worthy       DT       28       47%       58	J Williams	RB	1 1%									
P BrownLB47100%8829% 2 MailC AvrilDE6879%R BlantonFS4698%1346% F ClarkFC RAKDE6778%14%L AlexanderLB4698%518% F ClarkLaneCB5159%1346%S GilmoreCBCB4596%311% 	C Graham	FS		47 100%	8	29%					5	1070
R BlantonFS4698%1346%L AlexanderLB4698%518%F ClarkDE6778%14%S GilmoreCB4796%311%ARubinDT4552%27%Z BrownLB3881%932%T McDanielDT4350%518%J HughesLB3881%27%B GoyleLB3743%2071%C WhiteCB2757%1864%D MooreDE3743%414%N RobeyCB2349%621%S SiligaDT3338%311%J WorthyDT2247%518%C MarshDE3136%2279%R DarbyCB1940%518%C MarshDE3136%2279%A WashingtonDT1838%2518%11%2071%K SeymourCB1338%12411%2071%J MeeksSS1338%111%2071%J MeeksSS128%11%1%1%1%J MeeksSS128%11%1%1%5J MeeksSS12%1554%1%1%1%1%<	P Brown	LB		47 100%	8	29%						
L Alexander       LB       46       98%       5       18%       Jane       CB       5       99%       13       46%         S Gilmore       CB       45       96%       3       1%       Alubin       DT       45       52%       2       7%         Z Brown       LB       38       81%       9       32%       TMcDaniel       DT       43       50%       5       18%         J Hughes       LB       38       81%       9       32%       TMcDaniel       DT       43       50%       5       18%         C White       CB       27       57%       18       64%       DMoore       DE       37       43%       4       14%         N Robey       CB       23       49%       6       21%       SIiga       DT       33       8%       3       11%         J Worthy       DT       22       47%       5       18%       CMarsh       DE       31       36%       22       79%         R Darby       CB       19       40%       5       18%       CMarsh       DE       31       36%       20       71%         K Seymour       CB	R Blanton	FS		46 98%	13	46%					1	4%
S GilmoreCB4596%311% 1000000000000000000000000000000000000	L Alexander	LB		46 98%	5							
k Williams       D1       42       89%       5       18%         Z Brown       LB       38       81%       9       32%       T McDaniel       DT       43       50%       5       18%         J Hughes       LB       38       81%       2       7%       B Coyle       LB       37       43%       20       71%         C White       CB       27       57%       18       64%       D Moore       DE       37       43%       4       14%         N Robey       CB       23       49%       6       21%       S Sliga       DT       33       38%       3       11%         J Worthy       DT       22       47%       5       18%       C Marsh       DE       31       36%       22       79%         R Darby       CB       19       40%       5       18%       J Reed       DT       22       26%       5       18%         K Seymour       CB       15       32%       12       43%       N Thorpe       CB       17       61%         S Lawson       DE       13       28%       12       43%       J Tripp       LB       15       5	S Gilmore	CB		45 96%	3	11%						
2 Brown       LB       38       81%       9       32%       B Coyle       LB       37       43%       20       71%         J Hughes       LB       38       81%       2       7%       B Coyle       LB       37       43%       20       71%         C White       CB       27       57%       18       64%       D Moore       DE       37       43%       4       14%         N Robey       CB       23       49%       6       21%       5 Siliga       DT       33       38%       3       11%         J Worthy       DT       22       47%       5       18%       C Marsh       DE       31       36%       22       79%         R Darby       CB       19       40%       5       18%       J Reed       DT       22       26%       5       18%         A Washington       DT       18       38%       12       43%       N Thorpe       CB       1       1%       20       71%         S Lawson       DE       13       2%       12       43%       N Thorpe       LB       1       51%       54%         J Meeks       SS       1 </td <td>K Williams</td> <td>DT</td> <td></td> <td>42 89%</td> <td>5</td> <td>18%</td> <td></td> <td></td> <td></td> <td></td> <td></td> <td></td>	K Williams	DT		42 89%	5	18%						
J Hughes       LB       38       81%       2       7%       Description       37       43%       4       14%         C White       CB       27       57%       18       64%       Description       Description       37       43%       4       14%         N Robey       CB       23       49%       6       21%       S Siliga       DT       33       38%       3       11%         J Worthy       DT       22       47%       5       18%       C Marsh       DE       31       36%       22       79%         R Darby       CB       DT       22       47%       5       18%       C Marsh       DE       31       36%       22       79%         A Washington       DT       18       38%       7       5 Terrell       FS       1       1%       20       71%         K Seymour       CB       DE       33       84%       12       43%       N Thorpe       CB       1       1%       64%         S Lawson       DE       13       28%       14       64%       J Tripp       LB       15       54%         J Meeks       SS       1       2%<	Z Brown	LB		38 81%	9	32%						
N Robey       CB       27       57%       18       64%         N Robey       CB       23       49%       6       21%       S Siliga       DT       33       38%       3       11%         J Worthy       DT       22       47%       5       18%       C Marsh       DE       31       36%       22       79%         R Darby       CB       19       40%       5       18%       J Reed       DT       22       26%       5       18%         A Washington       DT       18       38%       -       -       S Terrell       FS       1       1%       20       71%         K Seymour       CB       15       32%       12       43%       N Thorpe       CB       -       18       64%         S Lawson       DE       13       28%       -       D McDonald       LB       -       16       57%         J Meeks       SS       1       2%       19       64%       J Tripp       LB       -       16       57%         J Meeks       SS       1       2%       19       64%       Ferret-Louis       LB       -       11       39%	J Hughes	LB		38 81%	2	7%						
N Robey       CB       2.5       4.9%       6       2.1%       C Marsh       DE       31       36%       22       79%         J Worthy       DT       22       47%       5       18%       C Marsh       DE       31       36%       22       79%         R Darby       CB       19       40%       5       18%       J Reed       DT       22       26%       5       18%         A Washington       DT       18       38%       5       Terrell       FS       1       1%       20       71%         K Seymour       CB       15       32%       12       43%       N Thorpe       CB       1       1%       20       71%         S Lawson       DE       13       28%       12       43%       N Thorpe       CB       17       61%         L McCray       LB       3       6%       18       64%       J Tripp       LB       15       54%         J Meeks       SS       1       2%       19       68%       K Pierre-Louis       LB       11       39%         D Williams       SS       1       2%       15       54%       S Hauschka       K </td <td>C White</td> <td>CB</td> <td></td> <td>27 57%</td> <td>18</td> <td></td> <td></td> <td></td> <td></td> <td></td> <td></td> <td></td>	C White	CB		27 57%	18							
J Worthy       D1       22       47%       5       18%         R Darby       CB       19       40%       5       18%       J Reed       DT       22       26%       5       18%         A Washington       DT       18       38%       S Terrell       FS       1       1%       20       71%         K Seymour       CB       15       32%       12       43%       N Thorpe       CB       1       1%       20       71%         S Lawson       DE       13       28%       12       43%       N Thorpe       CB       1       1%       20       71%         J Meeks       DE       13       28%       1       0 McDonald       LB       17       61%         J Meeks       SS       1       2%       19       68%       K Pierre-Louis       LB       15       54%         D Williams       SS       1       2%       15       54%       S Hauschka       K       11       39%         R Humber       LB       46       16       70well       FS       10       36%         S Brown       FS       18       64%       70well       FS	N Robey	CB		23 49%	6	21%	-					
K DarbyCBFS11%2071%A WashingtonDT1838%FSFS11%2071%K SeymourCB1532%1243%N ThorpeCB1864%S LawsonDE1328%D McDonaldLB1761%L McCrayLB36%1864%J TrippLB1657%J MeeksSS12%1968%K Pierre-LouisLB1554%D WilliamsSS12%1554%S HauschkaK1139%R HumberLB	J Worthy	DT		22 47%	5							
K VestilitieD ID I </td <td>R Darby</td> <td>CB</td> <td></td> <td>19 40%</td> <td>5</td> <td>18%</td> <td></td> <td></td> <td></td> <td></td> <td></td> <td></td>	R Darby	CB		19 40%	5	18%						
K SeynodiCB1332%I243%S LawsonDE1328%D McDonaldLB1761%L McCrayLB36%1864%J TrippLB1657%J MeeksSS12%1968%K Pierre-LouisLB1554%D WilliamsSS12%1554%S HauschkaK1139%R HumberLB1864%T PowellFS1036%S BrownFS1450%J RyanP932%	A Washington	DT		18 38%						1 1%		
L McCray       LB       3       6%       18       64%       J Tripp       LB       16       57%         J Meeks       SS       1       2%       19       68%       K Pierre-Louis       LB       15       54%         D Williams       SS       1       2%       15       54%       S Hauschka       K       11       39%         R Humber       LB       18       64%       T Powell       FS       10       36%         S Brown       FS       14       50%       J Ryan       P       9       32%	K Seymour	CB		15 32%	12	43%						
J Meeks       SS       1       2%       19       68%       K Pierre-Louis       LB       15       54%         D Williams       SS       1       2%       15       54%       S Hauschka       K       11       39%         R Humber       LB       IB       18       64%       T Powell       FS       10       36%         S Brown       FS       I4       50%       J Ryan       P       9       32%												
D Williams       SS       1       2%       15       54%       S Hauschka       K       11       39%         R Humber       LB       18       64%       T Powell       FS       10       36%         S Brown       FS       14       50%       J Ryan       P       9       32%	L McCray											
R Humber         LB         18         64%         T Powell         FS         10         36%           S Brown         FS         14         50%         J Ryan         P         9         32%												
S Brown         FS         14         50%         J Ryan         P         9         32%				1 2%								
D Carpenter K 10 36% N Frese LS 8 29%												
	D Carpenter	K			10	36%	IN Frese	LS			8	29%