

## JLAR SEASON WEEK

# NEW ENGLAND PATRIOTS AT CLEVELAND BROWNS

#### **MEDIA SCHEDULE**

#### WEDNESDAY, OCTOBER 5

8:15 a.m. 9:00-9:15 a.m.

11:45 a.m.-12:30 p.m. Approx. 12:45 p.m. 3:30 p.m. 3:40 p.m.

Media Check-In at Blue Gate and Media Workroom Opens Bill Belichick Press Conference Player Availability (Open Locker Room) Media Availability at Practice Cody Kessler Conference Call Hugh Jackson Conference Call

#### THURSDAY, OCTOBER 6

11:00 a.m.

Media Check-In at Blue Gate and Media Workroom Opens 11:45 a.m.-12:30 p.m. Player Availability (Open Locker Room) Approx. 12:45 p.m. Media Availability at Practice

#### FRIDAY, OCTOBER 7

8:30 a.m.

9:15-9:30 a.m. Approx. 12:10 p.m. Approx. 2:00 p.m.

Media Check-In at Blue Gate and Media Workroom Opens Bill Belichick Press Conference Media Availability at Practice Player Availability (Open Locker Room)

#### SATURDAY, OCTOBER 8

Team Travel to Cleveland - No Media Availability

#### SUNDAY, OCTOBER 9

1:00 p.m.

Patriots at Cleveland Browns

#### **2016 PATRIOTS SCHEDULE**

REGULAR SEASON (3	-1)			
Sun., Sept. 11	at	Arizona	23-21	W
Sun., Sept. 18		Miami	31-24	W
Thu., Sept. 22		Houston	27-0	W
Sun., Oct. 2		Buffalo	0-16	L
Sun., Oct. 9	at	Cleveland	1:00 p.m.	CBS*
Sun., Oct. 16		Cincinnati	1:00 p.m.	CBS*
Sun., Oct. 23	at	Pittsburgh	4:25 p.m.	CBS*
Sun., Oct. 30	at	Buffalo	1:00 p.m.	CBS*
Sun., Nov. 6		BYE WEEK		
Sun., Nov. 13		Seattle	8:30 p.m.	NBC*
Sun., Nov. 20	at	San Francisco	4:25 p.m.	CBS*
Sun., Nov. 27	at	N.Y. Jets	8:30 p.m.	NBC*
Sun., Dec. 4		Los Angeles	1:00 p.m.	FOX*
Mon., Dec. 12		Baltimore	8:30 p.m.	ESPN
Sun., Dec. 18	at	Denver	4:25 p.m.	CBS*
Sat., Dec 24		N.Y. Jets	1:00 p.m.	CBS
Sun., Jan. 1	at	Miami	1:00 p.m.	CBS*
*Game time and network	sub	ject to possible flexib	ole scheduling adj	ustment

## **2016 AFC EAST STANDINGS**

TEAM	W	L	Т	PCT.	PF	PA
NEW ENGLAND	3	1	0	.750	81	61
Buffalo Bills	2	2	0	.500	87	68
New York Jets	1	3	0	.250	79	105
Miami Dolphins	1	3	Ω	250	71	89

#### **GAME SUMMARY**

#### NEW ENGLAND PATRIOTS (3-1) at CLEVELAND BROWNS (0-4) Sunday, Oct 9, 2016 • FirstEnergy Stadium (67,431) • 1:00 p.m. ET

The New England Patriots will look to get back in the win column this Sunday when they travel to face the Cleveland Browns

After a 3-0 start, the Patriots lost last Sunday at home, 16-0, to the Buffalo Bills. Since the beginning of 2003, the Patriots are 40-6 (.869) in regular season games following a loss.

This Sunday's game is the first of three straight games against AFC North opponents for the Patriots. New England will return to Gillette Stadium following the Cleveland game to host the Cincinnati Bengals on Oct. 16 and then travel to face the Pittsburgh Steelers on Oct. 23. The Patriots will round out their schedule against the AFC North when they host the Baltimore Ravens on Monday Night Football on Dec. 12.

#### BROADCAST INFORMATION

TELEVISION: This week's game will be broadcast by CBS and can be seen locally on WBZ-TV Channel 4 in Boston. Greg Gumbel will handle play-by-play duties with Trent Green as the color analyst. Jamie Erdahl will work the sidelines. The game will be produced by Jim Rikhoff and directed by Suzanne Smith.

NATIONAL RADIO: This week's game will be broadcast to a national audience on Westwood One Sports. John Sadak and Mike Mayock will call the game.

LOCAL RADIO: 98.5 FM, The Sports Hub, is the flagship station for the Patriots Radio Network. Play-by-play broadcaster Bob Socci will call the action along with former Patriots quarterback Scott Zolak, who will provide color analysis. Produced by Marc Cappello.

#### **OCTOBER FEST**

The Patriots are an NFL-best 49-17 in the month of October since the 2000 season. The Patriots are 29-5 at home during that time in October and 20-12 on the road.

#### MOST WINS IN OCTOBER SINCE 2000

Team	W	L	Т	Pct.
New England Patriots	49	17	0	.742
Pittsburgh Steelers	45	18	0	.714
New York Giants	42	21	0	.667
New Orleans Saints	41	24	0	.631
Indianapolis Colts	39	22	0	.639
Green Bay Packers	38	21	0	.644
Denver Broncos	38	25	Ω	603

# **WEEK 5** HIGHLIGHTS

PAGE 15: Tom Brady is on the verge of setting one franchise record and tying an NFL record.

PAGE 21: The New England Patriots own an excellent record coming off a loss.

PAGE 28: Bill Belichick needs one more win to become the fourth head coach with 250 career victories.

PAGE 44: Rob Gronkowski is inching closer to the franchise touchdown record.

#### MEDIA CONTACTS

#### PATRIOTS MEDIA RELATIONS OFFICE: 508-384-4203

Stacey James, Vice President of Media Relations, staceyi@patriots.com, 508-326-6868 Aaron Salkin, Director of Media Relations, aarons@patriots.com, 508-326-6870 Michael Jurovaty, Asst. Director of Media Relations, mjurovaty@patriots.com, 508-326-6187 Cecily Faenza, Social Media Manager, cecilyf@patriots.com, 774-254-7917 Mark Robbins, Media Relations Coordinator, markr@patriots.com, 508-431-7175





WON 3, LOST 1		
09/11 W 23-21	at Arizona	64,864
09/18 W 31-24	Miami	66,829
09/22 W 27- 0	Houston	66,829
10/02 L 0-16	Buffalo	66 <b>,</b> 829
10/09	at Cleveland	l
10/16	Cincinnati	
10/23	at Pittsburg	rh
10/30	at Buffalo	
11/13	Seattle	
11/20	at San Franc	
11/27	at New York	Jets
12/04	Los Angeles	
12/12	Baltimore	
12/18	at Denver	
12/24	New York Jet	S
01/01	at Miami N.E.	Onn
TOTAL FIRST DOWN		Opp. 87
Rushing	29	
Passing	40	
Penalty	7	
3rd Down: Made	/Att 22/56	24/52
3rd Down Pct.		.3 46.2
4th Down: Made	/Att 2/3	0/4
4th Down Pct.	66	0.0
POSSESSION AVG.	30:48	29:12
TOTAL NET YARDS	1385	1463
Avg. Per Game	346	
Total Plays	252	
Avg. Per Play		5.5 5.6
NET YARDS RUSHIN		
Avg. Per Game	135	
Total Rushes	130	94
NET YARDS PASSIN	G 843	1058
NET YARDS PASSIN Avg. Per Game	G 843 210	1058 1.8 264.5
NET YARDS PASSIN Avg. Per Game Sacked/Yards L	G 843 210 ost 8/53	1058 1.8 264.5 7/42
NET YARDS PASSIN Avg. Per Game Sacked/Yards L Gross Yards	G 843 210 ost 8/53 896	1058 264.5 7/42 1100
NET YARDS PASSIN Avg. Per Game Sacked/Yards L Gross Yards Att./Completio	G 843 210 ost 8/53 896 ns 114/76	1058 1.8 264.5 7/42 1100 162/107
NET YARDS PASSIN Avg. Per Game Sacked/Yards L Gross Yards Att./Completio Completion Pct	G 843 210 ost 8/53 896 ns 114/76	1058 264.5 7/42 1100 162/107 66.0
NET YARDS PASSIN Avg. Per Game Sacked/Yards L Gross Yards Att./Completio Completion Pct Had Intercepte	G 843 210 ost 8/53 896 ns 114/76 . 666 d 0	1058 1.8 264.5 7/42 1100 162/107 167 66.0 3
NET YARDS PASSIN Avg. Per Game Sacked/Yards L Gross Yards Att./Completio Completion Pct	G 843 210 ost 8/53 896 ns 114/76	1058 264.5 7/42 1100 162/107 66.0 3 19/44.0
NET YARDS PASSIN Avg. Per Game Sacked/Yards L Gross Yards Att./Completio Completion Pct Had Intercepte PUNTS/AVERAGE	G 843 210 ost 8/53 896 ns 114/76 d 0 19/45	1058 264.5 7/42 1100 162/107 66.0 3 64 19/44.0 11 19/38.3
NET YARDS PASSIN Avg. Per Game Sacked/Yards L Gross Yards Att./Completion Completion Pct Had Intercepte PUNTS/AVERAGE NET PUNTING AVG.	G 843 210 ost 8/53 896 ns 114/76 d 0 19/44 27/223	1058 264.5 7/42 1100 162/107 6.7 66.0 3 3.4 19/44.0 119/38.3 23/210
NET YARDS PASSIN Avg. Per Game Sacked/Yards L Gross Yards Att./Completion Completion Pct Had Intercepte PUNTS/AVERAGE NET PUNTING AVG. PENALTIES/YARDS	G 843 210 ost 8/53 896 ns 114/76 d 0 19/44 27/223	1058 264.5 7/42 1100 162/107 .7 66.0 3 3.4 19/44.0 .1 19/38.3 23/210 6/4
NET YARDS PASSIN Avg. Per Game Sacked/Yards L Gross Yards Att./Completion Completion Pct Had Intercepte PUNTS/AVERAGE NET PUNTING AVG. PENALTIES/YARDS FUMBLES/BALL LOS	G 843 210 ost 8/53 896 ns 114/76 d 0 19/44 27/223 T 12/4	1058 264.5 7/42 1100 162/107 6.7 66.0 3 6.4 19/44.0 11 19/38.3 23/210 6/4 7
NET YARDS PASSIN Avg. Per Game Sacked/Yards L Gross Yards Att./Completio Completion Pct Had Intercepte PUNTS/AVERAGE NET PUNTING AVG. PENALTIES/YARDS FUMBLES/BALL LOS TOUCHDOWNS	G 843 210 ost 8/53 896 ns 114/76 d 0 19/45 19/44 27/223 T 12/4	1058 264.5 7/42 1100 162/107 66.0 3 4.4 19/44.0 1.1 19/38.3 23/210 6/4 7 2 5
NET YARDS PASSIN Avg. Per Game Sacked/Yards L Gross Yards Att./Completion Pct Had Intercepte PUNTS/AVERAGE NET PUNTING AVG. PENALTIES/YARDS FUMBLES/BALL LOS TOUCHDOWNS Rushing Passing Returns	G 843 210 ost 8/53 896 ns 114/76 . 66 d 19/45 19/44 27/223 T 12/4	1058 264.5 7/42 1100 162/107 66.0 3 4.4 19/44.0 11 19/38.3 23/210 6/4 7 2 5 0
NET YARDS PASSIN Avg. Per Game Sacked/Yards L Gross Yards Att./Completion Pct Had Intercepte PUNTS/AVERAGE NET PUNTING AVG. PENALTIES/YARDS FUMBLES/BALL LOS TOUCHDOWNS Rushing Passing Returns * SCORE BY PERIO	G 843 210 ost 8/53 896 ns 114/76 d 19/45 19/44 27/223 T 12/4 00 DS Q1 Q2	1058 264.5 7/42 1100 162/107 66.0 3 4 19/44.0 11 19/38.3 23/210 6/4 7 2 5 0 Q3 Q4 OT PTS
NET YARDS PASSIN Avg. Per Game Sacked/Yards L Gross Yards Att./Completion Pct Had Intercepte PUNTS/AVERAGE NET PUNTING AVG. PENALTIES/YARDS FUMBLES/BALL LOS TOUCHDOWNS Rushing Passing Returns * SCORE BY PERIO	G 843 210 ost 8/53 896 ns 114/76 . 66 d 19/45 19/44 27/223 T 12/4  00 00 00 00 00 00 00 00 00 00 00 00 0	1058 264.5 7/42 1100 162/107 6.7 66.0 3 4 19/44.0 11 19/38.3 23/210 6/4 7 2 5 0 23 Q4 OT PTS 24 13 0 81
NET YARDS PASSIN Avg. Per Game Sacked/Yards L Gross Yards Att./Completion Pct Had Intercepte PUNTS/AVERAGE NET PUNTING AVG. PENALTIES/YARDS FUMBLES/BALL LOS TOUCHDOWNS Rushing Passing Returns * SCORE BY PERIO TEAM OPPONENTS	G 843 210 ost 8/53 896 ns 114/76 . 66 d 19/45 27/223 T 12/4  5 0 DS Q1 Q2 34 10 7 16	1058 264.5 7/42 1100 162/107 6.7 66.0 3 4 19/44.0 11 19/38.3 23/210 6/4 7 2 5 0 23/210 6/4 7 2 5 0 0 23/210 6/4 7 22/21 0 0 0 0 0 0 0 0 0 0 0 0 0
NET YARDS PASSIN Avg. Per Game Sacked/Yards L Gross Yards Att./Completion Completion Pct Had Intercepte PUNTS/AVERAGE NET PUNTING AVG. PENALTIES/YARDS TOUCHDOWNS Rushing Passing Returns * SCORE BY PERIO TEAM OPPONENTS	G 843 210 ost 8/53 896 ns 114/76 . 66 d 19/45 27/223 T 12/4 5 00S Q1 Q2 34 10 7 16 O-Ru-Pa-Rt K-	1058 264.5 7/42 1100 162/107 7 7 7 66.0 3 8.4 19/44.0 11 19/38.3 23/210 6/4 7 22 5 0  Q3 Q4 OT PTS 24 13 0 81 17 21 0 61 PAT FG S PTS
NET YARDS PASSIN Avg. Per Game Sacked/Yards L Gross Yards Att./Completion Completion Pct Had Intercepte PUNTS/AVERAGE NET PUNTING AVG. PENALTIES/YARDS FUMBLES/BALL LOS TOUCHDOWNS Rushing Passing Returns * SCORE BY PERIO	G 843 210 0st 8/53 896 ns 114/76 . 66 d 0 19/45 19/44 27/223 T 12/4  5 20 00 00 00 00 00 00 00 00 00 00 00 00	1058 264.5 7/42 1100 162/107 7 66.0 3 4.4 19/44.0 11 19/38.3 23/210 6/4 7 6.2 5 0 0 0 0 0 0 0 0 0 0 0 0 0 0 0 0 0 0
NET YARDS PASSIN Avg. Per Game Sacked/Yards L Gross Yards Att./Completion Pct Had Intercepte PUNTS/AVERAGE NET PUNTING AVG. PENALTIES/YARDS FUMBLES/BALL LOS TOUCHDOWNS Rushing Passing Returns * SCORE BY PERIO TEAM OPPONENTS * SCORING Gostkowski Blount	G 843 210 0st 8/53 896 ns 114/76 d 19/45 19/44 27/223 T 12/4 50 0DS Q1 Q2 34 10 7 16 D-Ru-Pa-Rt K- 0 0 0 0 9 4 4 0 0	1058 264.5 7/42 1100 162/107 7 66.0 3 4.4 19/44.0 11 19/38.3 23/210 6/4 7 7 22 5 0 0 0 0 0 0 0 0 0 0 0 0 0 0 0 0 0
NET YARDS PASSIN Avg. Per Game Sacked/Yards L Gross Yards Att./Completion Pct Had Intercepte PUNTS/AVERAGE NET PUNTING AVG. PENALTIES/YARDS FUMBLES/BALL LOS TOUCHDOWNS Rushing Passing Returns * SCORE BY PERIO TEAM OPPONENTS * SCORING Gostkowski Blount Amendola	G 843 210 0st 8/53 896 ns 114/76 . 66 d 0 19/45 19/44 27/223 T 12/4  5 20 00 00 00 00 00 00 00 00 00 00 00 00	1058 264.5 7/42 1100 162/107 66.0 3 4.4 19/44.0 1.1 19/38.3 23/210 6/4 7 6.2 2 5 0 0 24 13 0 81 17 21 0 61 PAT FG S PTS 19/49 6/8 0 27 0 24 0 12
NET YARDS PASSIN Avg. Per Game Sacked/Yards L Gross Yards Att./Completion Pct Had Intercepte PUNTS/AVERAGE NET PUNTING AVG. PENALTIES/YARDS FUMBLES/BALL LOS TOUCHDOWNS Rushing Passing Returns * SCORE BY PERIO TEAM OPPONENTS * SCORING Gostkowski Blount	G 843 210 ost 8/53 896 ns 114/76 d 19/45 19/44 27/223 T 12/4  DS Q1 Q2 34 10 7 16 D-Ru-Pa-Rt K- 0 0 0 0 9 4 4 0 0 2 0 2 0	1058 264.5 7/42 1100 162/107 66.0 3 4.4 19/44.0 1.1 19/38.3 23/210 6/4 7 6.2 2 5 0 0 24 13 0 81 17 21 0 61 PAT FG S PTS 19/49 6/8 0 27 0 24 0 12
NET YARDS PASSIN Avg. Per Game Sacked/Yards L Gross Yards Att./Completion Pct Had Intercepte PUNTS/AVERAGE NET PUNTING AVG. PENALTIES/YARDS FUMBLES/BALL LOS TOUCHDOWNS Rushing Passing Returns  * SCORE BY PERIO TEAM OPPONENTS  * SCORING Gostkowski Blount Amendola Bennett	G 843 210 ost 8/53 896 ns 114/76 d 19/45 27/223 T 12/4 27/223 T 12/4 00 DS Q1 Q2 34 10 7 16 D-Ru-Pa-Rt K- 0 0 0 0 0 9 4 4 0 0 0 2 0 2 0 1 0 1 0	1058 264.5 7/42 1100 162/107 66.0 3 4.4 19/44.0 1.1 19/38.3 23/210 6/4 7 6.2 2 5 0 24 13 0 81 17 21 0 61 PAT FG S PTS 0 24 0 12 0 6
NET YARDS PASSIN Avg. Per Game Sacked/Yards L Gross Yards Att./Completion Pct Had Intercepte PUNTS/AVERAGE NET PUNTING AVG. PENALTIES/YARDS FUMBLES/BALL LOS TOUCHDOWNS Rushing Passing Returns  * SCORE BY PERIO TEAM OPPONENTS  * SCORING Gostkowski Blount Amendola Bennett Brissett	G 843 210 ost 8/53 896 ns 114/76 . 66 d 19/45 19/44 27/223 T 12/4  DS Q1 Q2 34 10 7 16  D-Ru-Pa-Rt K- 0 0 0 0 9 4 4 0 0 2 0 2 0 0 1 0 1 0 1 1 0 0 1 0 1 0	1058 264.5 7/42 1100 162/107 6.7 66.0 3 4.4 19/44.0 11 19/38.3 23/210 6/4 7 6.7 6.9 24 5 0   24 13 0 81 17 21 0 61  PAT FG S PTS  7 0 24 0 12 0 6 6 0 6
NET YARDS PASSIN Avg. Per Game Sacked/Yards L Gross Yards Att./Completion Completion Pct Had Intercepte PUNTS/AVERAGE NET PUNTING AVG. PENALTIES/YARDS TOUCHDOWNS Rushing Passing Returns  * SCORE BY PERIO TEAM OPPONENTS  * SCORING Gostkowski Blount Amendola Bennett Brissett Hogan	G 843 210 0st 8/53 896 ns 114/76 d 19/45 19/44 27/223 T 12/4 0 0 0 0 0 0 0 0 0 0 0 0 0 0 0 0 0 0 0	1058 264.5 7/42 1100 162/107 6.7 66.0 3 4.4 19/44.0 11 19/38.3 23/210 6/4 7 22 5 0   Q3 Q4 OT PTS 24 13 0 81 17 21 0 61  PAT FG S PTS // 9 6/ 8 0 27 0 24 0 12 0 6 0 6 0 6
NET YARDS PASSIN Avg. Per Game Sacked/Yards L Gross Yards Att./Completion Pct Had Intercepte PUNTS/AVERAGE NET PUNTING AVG. PENALTIES/YARDS FUMBLES/BALL LOS TOUCHDOWNS Rushing Passing Returns * SCORE BY PERIO TEAM OPPONENTS * SCORING GOSTKOWSKI Blount Amendola Bennett Brissett Hogan TEAM	G 843 210 0st 8/53 896 ns 114/76 d 19/45 19/44 27/223 T 12/4  DS Q1 Q2 34 10 7 16 D-Ru-Pa-Rt K- 0 0 0 0 0 9 4 4 0 0 2 0 2 0 1 0 1 0 1 0 0 1 0 1 0 0 1 0 9 5 4 0 9 7 2 5 0 7	1058 264.5 7/42 1100 162/107 7 66.0 3 4.4 19/44.0 11 19/38.3 23/210 6/4 7 6.2 2 5 0 Q3 Q4 OT PTS 24 13 0 81 17 21 0 61 17 21 0 61 17 21 0 61 17 21 0 61 17 21 0 61 17 21 0 61 17 21 0 61 17 21 0 61 18 9 6/8 0 27 0 24 0 12 0 6 0 6 0 6
NET YARDS PASSIN Avg. Per Game Sacked/Yards L Gross Yards Att./Completion Pct Had Intercepte PUNTS/AVERAGE NET PUNTING AVG. PENALTIES/YARDS FUMBLES/BALL LOS TOUCHDOWNS Rushing Passing Returns  * SCORE BY PERIO TEAM OPPONENTS  * SCORING Gostkowski Blount Amendola Bennett Brissett Hogan TEAM OPPONENTS 2-Pt Conv: TM O- SACKS: Sheard 3,	G 843 210 ost 8/53 896 ns 114/76 . 66 d 19/45 19/44 27/223 T 12/4  DS Q1 Q2 34 10 7 16  D-Ru-Pa-Rt K- 0 0 0 0 9 4 4 0 0 2 0 2 0 1 0 1 0 1 1 0 0 1 0 1 0 1 1 0 0 1	1058 264.5 7/42 1100 162/107 7 66.0 3 4.4 19/44.0 11 19/38.3 23/210 6/4 7 6.2 2 5 0 Q3 Q4 OT PTS 24 13 0 81 17 21 0 61 17 21 0 61 17 21 0 61 17 21 0 61 17 21 0 61 17 21 0 61 17 21 0 61 17 21 0 61 18 9 6/8 0 27 0 24 0 12 0 6 0 6 0 6
NET YARDS PASSIN Avg. Per Game Sacked/Yards L Gross Yards Att./Completion Completion Pct Had Intercepte PUNTS/AVERAGE NET PUNTING AVG. PENALTIES/YARDS TOUCHDOWNS Rushing Passing Returns * SCORE BY PERIO TEAM OPPONENTS * SCORING Gostkowski Blount Amendola Bennett Brissett Hogan TEAM OPPONENTS 2-Pt Conv: TM O- SACKS: Sheard 3, Valentine 1, TM	G 843 210 ost 8/53 896 ns 114/76 . 66 d 19/45 19/44 27/223 T 12/4  DS Q1 Q2 34 10 7 16 D-Ru-Pa-Rt K- 0 0 0 0 0 4 4 0 0 2 0 2 0 1 0 1 0 1 1 0 0 1 0 1 0 9 5 4 0 9 7 2 5 0 0, OPP 0-0 Branch 1, Co	1058 264.5 7/42 1100 162/107 7 66.0 3 6.4 19/44.0 11 19/38.3 23/210 6/4 7 7 22 5 0  Q3 Q4 OT PTS 24 13 0 81 17 21 0 61 PAT FG S PTS 7 9 6/8 0 27 0 24 0 12 0 6 0 6 0 6 0 6 0 6 0 6 0 6 0 6 0 6 0 6
NET YARDS PASSIN Avg. Per Game Sacked/Yards L Gross Yards Att./Completion Completion Pct Had Intercepte PUNTS/AVERAGE NET PUNTING AVG. PENALTIES/YARDS TOUCHDOWNS Rushing Passing Returns * SCORE BY PERIO TEAM OPPONENTS * SCORING Gostkowski Blount Amendola Bennett Brissett Hogan TEAM OPPONENTS 2-Pt Conv: TM O- SACKS: Sheard 3, Valentine 1, TM FUM/LOST: Brisse	G 843 210 ost 8/53 896 ns 114/76 . 66 d 19/45 19/44 27/223 T 12/4  DS Q1 Q2 34 10 7 16 D-Ru-Pa-Rt K- 0 0 0 0 0 4 4 0 0 2 0 2 0 1 0 1 0 1 1 0 0 1 0 1 0 9 5 4 0 9 7 2 5 0 7 0, OPP 0-0 Branch 1, Co 7, OPP 8 tt 3/1, Amend	1058 264.5 7/42 1100 162/107 7 66.0 3 4 19/44.0 11 19/38.3 23/210 6/4 7 6 2 5 0  23 Q4 OT PTS 24 13 0 81 17 21 0 61 PAT FG S PTS 7 0 24 0 12 0 6 0 6 0 6 0 6 0 6 0 6 0 6 0 6 0 6 0 6
NET YARDS PASSIN Avg. Per Game Sacked/Yards L Gross Yards Att./Completion Completion Pct Had Intercepte PUNTS/AVERAGE NET PUNTING AVG. PENALTIES/YARDS TOUCHDOWNS Rushing Passing Returns * SCORE BY PERIO TEAM OPPONENTS * SCORING Gostkowski Blount Amendola Bennett Brissett Hogan TEAM OPPONENTS 2-Pt Conv: TM O- SACKS: Sheard 3, Valentine 1, TM	G 843 210 ost 8/53 896 ns 114/76 . 66 d 19/45 19/44 27/223 T 12/4  DS Q1 Q2 34 10 7 16 D-Ru-Pa-Rt K- 0 0 0 0 0 4 4 0 0 2 0 2 0 1 0 1 0 1 1 0 0 1 0 1 0 9 5 4 0 9 7 2 5 0 7 0, OPP 0-0 Branch 1, Co 7, OPP 8 tt 3/1, Amend	1058 264.5 7/42 1100 162/107 7 66.0 3 4 19/44.0 11 19/38.3 23/210 6/4 7 6 2 5 0  23 Q4 OT PTS 24 13 0 81 17 21 0 61 PAT FG S PTS 7 0 24 0 12 0 6 0 6 0 6 0 6 0 6 0 6 0 6 0 6 0 6 0 6

* RUSHING			No	. Yo	ie.	Avg	Long	TD
Blount			88	35		4.0	41t	4
Brissett			16		3	5.2	27t	1
J. White			12		7	3.9	16	0
Edelman			7		1	4.4	9	0
Garoppolo			4		2	3.0	10	0
Foster			1	1	7	7.0	7	0
Bennett			1		6	6.0	6	0
Bolden			1		4	4.0	4	0
TEAM		1	.30	54		4.2	41t	5
OPPONENTS			94	40		4.3	45	2
* RECEIVING			No.			Avg	Long	TD
Edelman			19	19		.0.3	23	0
Bennett			15	24		6.5	58	1
J. White			13	10		7.8	21	0
Amendola			9	11		3.2	32	2
				12			32 37t	_
Hogan			8			.5.3		1
Mitchell			3	/	4	8.8	28 4	0
Blount			2	1	5	1.3	_	
Bolden			1			7.5	13	0
R. Gronkowski			1	1		1.0	11	0
Garoppolo Foster			1		3 2	3.0	3 2	0
TEAM			76	89		1.8	58	4
OPPONENTS		1	.07	110		.0.3	39	5
								_
THILICELLIONS		r	<mark>lo.</mark>	Yds		lvg	Long	TD
Collins Harmon			2	31		5.5	18 0	0
TEAM			3	31			18	0
OPPONENTS			0	31		.3	18	0
* PUNTING	No	. Yds	-	\vg	Net	TB	In L	
Allen	19	863					10 58	
TEAM	19	863		5.4	44.1		10 58	
	19				38.3			
OPPONENTS  * PUNT RETURNS	19	836 <b>Ret</b>		1.0	ds.	Avg		TD
Amendola		Rei			55	6.9		0
C. Jones		4			33	8.3		0
TEAM		12			88	7.3		0
OPPONENTS		12		-	26	6.5		0
* KICKOFF RETURNS			٥.	Yds			Long	TD
			4	80		.0	26	0
C. Jones								
Slater TEAM			1 5	18 98		3.0 3.6	18 26	0
			э 8			5.9		
OPPONENTS		1 10		127			21	0
* FIELD GOALS		1-19		-29	30-3			<del>50+</del>
Gostkowski		0 / 0	2/		2/			L/1
TEAM		0 / 0	2/		2/			L/1
OPPONENTS		0/0	1/		1/			0/0
Gostkowski: (47G,5						4G, 2	25G) (4	₽8N
OPP: (47N)(27G)()(	34G	, 43G,	4/1	N, 44	( <del>.</del>			

* PASSING	Att	Cmp	Yds	Cmp%	Yds/Att	TD	TD%	Int	Int%	Long	Sack/	Lost	Rating
Garoppolo	59	42	496	71.2	8.41	4	6.8	0	0.0	37t	2/	7	119.0
Brissett	55	34	400	61.8	7.27	0	0.0	0	0.0	58	6/	46	83.9
TEAM	114	76	896	66.7	7.86	4	3.5	0	0.0	58	8/	53	102.1
OPPONENTS	162	107	1100	66.0	6.79	5	3.1	3	1.9	39	7/	42	88.0



# **2016 Defensive Statistics**

Tackle Statistics based on Play-by-Play

PLAYER	T/	ACKLES			SACKS		IN	TERCE	PTIO	NS		FUM	BLES			SP. TEAMS				
Name	TT	UT	Α	S	Yds	QH	Int	Yds	TD	PD	FF	FR	Yds	TD	TT	UT	Α	FF	FR	
Logan Ryan	34	28	6	0.0	0.0	0	0	0	0	2	1	0	0	0	0	0	0	0	0	
Jamie Collins	29	17	12	1.0	8.0	1	2	31	0	3	0	0	0	0	0	0	0	0	0	
Devin McCourty	21	19	2	0.0	0.0	0	0	0	0	1	0	0	0	0	1	1	0	0	0	
Patrick Chung	20	12	8	0.0	0.0	0	0	0	0	0	0	0	0	0	1	1	0	0	0	
Malcolm Butler	19	15	4	0.0	0.0	0	0	0	0	4	0	0	0	0	0	0	0	0	0	
Alan Branch	13	7	6	1.0	0.0	1	0	0	0	0	0	0	0	0	0	0	0	0	0	
Jabaal Sheard	11	11	0	3.0	23.0	4	0	0	0	2	0	0	0	0	0	0	0	0	0	
Chris Long	11	7	4	1.0	8.0	3	0	0	0	2	0	1	0	0	0	0	0	0	0	
Jonathan Freeny	10	6	4	0.0	0.0	0	0	0	0	0	1	0	0	0	0	0	0	0	0	
Vincent Valentine	9	4	5	1.0	3.0	1	0	0	0	0	0	0	0	0	0	0	0	0	0	
Shea McClellin	9	5	4	0.0	0.0	0	0	0	0	0	0	0	0	0	0	0	0	0	0	
Trey Flowers	9	4	5	0.0	0.0	2	0	0	0	1	0	1	0	0	0	0	0	0	0	
Dont'a Hightower	9	4	5	0.0	0.0	2	0	0	0	1	0	0	0	0	0	0	0	0	0	
Malcom Brown	8	4	4	0.0	0.0	0	0	0	0	0	0	0	0	0	0	0	0	0	0	
Anthony Johnson	5	3	2	0.0	0.0	1	0	0	0	0	0	0	0	0	0	0	0	0	0	
Duron Harmon	3	3	0	0.0	0.0	0	1	0	0	1	0	0	0	0	0	0	0	0	1	
Justin Coleman	3	3	0	0.0	0.0	0	0	0	0	2	0	0	0	0	0	0	0	0	0	
Cyrus Jones	3	1	2	0.0	0.0	0	0	0	0	0	0	0	0	0	0	0	0	0	0	
Barkevious Mingo	1	1	0	0.0	0.0	0	0	0	0	0	0	0	0	0	2	2	0	0	0	
Elandon Roberts	1	0	1	0.0	0.0	0	0	0	0	0	0	0	0	0	0	0	0	0	0	
Matthew Slater	0	0	0	0.0	0.0	0	0	0	0	0	0	0	0	0	3	2	1	0	0	
Jonathan Jones	0	0	0	0.0	0.0	0	0	0	0	0	0	0	0	0	1	1	0	0	0	
Jordan Richards	0	0	0	0.0	0.0	0	0	0	0	0	0	0	0	0	0	0	0	0	1	
Brandon Bolden	0	0	0	0.0	0.0	0	0	0	0	0	0	0	0	0	2	2	0	1	0	
Nate Ebner	0	0	0	0.0	0.0	0	0	0	0	0	0	0	0	0	3	2	1	1	0	
	228	154	74	7.0	42.0	15	3	31	0	19	2	2	0	0	13	11	2	2	2	

FUMBLE	S - LOST	(12-4)		
			Own	
	No.	Lost	Rec	O.B.
Danny Amendola	2	1	1	0
LeGarrette Blount	2	1	0	1
Brandon Bolden	0	0	1	0
Jacoby Brissett	3	1	1	0
Julian Edelman	1	0	0	1
Jimmy Garoppolo	2	1	0	0
Cyrus Jones	2	0	2	0
James White	0	0	1	0
	12	4	6	2

MISC. OFFENSIVE STATS												
Tkl Ast FF FR												
Danny Amendola	1	0	0	0								
Marcus Cannon	1	0	0	0								
Joe Thuney	1	0	0	0								
	3	0	0	0								

	KEY
TT-Total Tackles	Int/Yds-Interceptions/Yards Returned
UT-Unassisted Tackles	PD-Passes Defensed
A-Assisted Tackles	FF-Forced Fumbles

BLOC	KED KICK	(S	
	XP	FG	Р
Totals	0	0	0

# NEW ENGLAND PATRIOTS 2016 STATS PACK PATRIOTS PARTICIPATION

13			_		Air I	.10	13 6	'AK	110.	IFA	110	/1 <b>4</b>								
•	Re	gular		on		ı	_			ı			ı					ı	ı	ı
Player	8	gs	DNP	INA	at PIT	MIA	ноп	BUF	at CLE	CIN	at PIT	at BUF	SEA	at SF	at NYJ	₹	BAL	at DEN	Z Y	at MIA
Allen, Ryan	4	0	0	0	sub	sub	sub	sub	-10		-10	- 10		10	10			10		10
Amendola, Danny	4	1	0	0	sub	sub	sub	WR												
Andrews, David	4	4	0	0	С	С	С	С												
Bennett, Martellus	4	4	0	0	TE	TE	TE	TE												
Blount, LeGarrette	4	4	0	0	RB	RB	RB	RB												
Bolden, Brandon	4	0	0	0	sub	sub	sub	sub												
Brady, Tom	0	0	0	0																
Branch, Alan	4	4	0	0	DT	DT	DT	DT												
Brissett, Jacoby	3	2	1	0	dnp	sub	QB	QB												
Brown, Malcom	4	4	0	0	DT	DT	DT	DT												
Butler, Malcolm	4	4	0	0	LCB	LCB	LCB	LCB												
Cannon, Marcus	4	4	0	0	RT	RT	RT	RT												
Cardona, Joe	4	0	0	0	sub	sub	sub	sub												
Chung, Patrick	4	4	0	0	S	S	S	S												
Coleman, Justin	4	1	0	0	sub	DB	sub	sub												
Collins, Jamie	4	4	0	0	LB	LB	LB	LB												
Cooper, Jonathan	0	0	0	4	Х	Х	Χ	Х												
Derby, AJ	2	0	0	2	sub	Χ	Χ	sub												
Develin, James	4	0	0	0	sub	sub	sub	sub												
Ebner, Nate	4	0	0	0	sub	sub	sub	sub												
Edelman, Julian	4	4	0	0	WR	WR	WR	WR												
Fleming, Cameron	4	3	0	0	RT	TE	TE	sub												
Flowers, Trey	4	0	0	0	sub	sub	sub	sub												
Foster, D.J.	1	0	0	3	Χ	sub	Х	Х												
Freeny, Jonathan	4	4	0	0	LB	LB	LB	LB												
Garoppolo, Jimmy	2	2	0	2	QB	QB	X	X												
Gostkowski, Stephen	4	0	0	0	sub	sub	sub	sub												
Gronkowski, Rob	2	0	0	2	X	X	sub	sub												
Harbor, Clay	3	0	0	1	Х	sub	sub	sub												
Harmon, Duron	4	1	0	0	sub	sub	DB	sub												
Hightower, Dont'a	2	2	0	2	LB	Х	Χ	LB												
Hogan, Chris	4	4	0	0	WR	WR	WR	WR												
Johnson, Anthony	2	0	0	1	sub	Х	sub													
Jones, Cyrus	4	0	0	0	sub	sub	sub	sub												
Jones, Jonathan	4	0	0	0	sub	sub	sub	sub												
Karras, Ted	4	1	0	0	RG	sub	sub	sub												
King, Brandon	4	0	0	0	sub	sub	sub	sub												
Long, Chris	4	4	0	0	LE	LE	LE	LE												
Mason, Shaq	4	3	0	0	sub		RG													
McClellin, Shea	4	0	0	0	sub	sub	sub													
McCourty, Devin	4	4	0	0	S	S	S	S												
Mingo, Barkevious	4	0	0	0		sub	sub													
Mitchell, Malcolm	4	1	0	0	WR		sub													
Ninkovich, Rob	0	0	0	0																
Richards, Jordan	4	0	0	0	sub	sub	sub	sub												
Roberts, Elandon	1	0	1	2	Χ	sub	sub	Х												
Rowe, Eric	0	0	0	4	Χ	Χ	Χ	Х												
Ryan, Logan	4	4	0	0	RCB		RCB	RCB												
Scruggs, Greg	0	0	0	1				Х												
Sheard, Jabaal	4	4	0	0	RE	RE	RE	RE												
Slater, Matthew	4	0	0	0		sub	sub	_												
Solder, Nate	3	3	0	1	Χ	LT	LT	LT												
Thuney, Joe	4	4	0	0	LG	LG	LG	LG												
Valentine, Vincent	4	0	0	0		sub	sub													
Waddle, LaAdrian	1	0	0	3	sub	X	X	X												
White, James	4	0	0	0		sub	sub													
Totals	182	88	2	28	1	1				ı	·		1	1	1	1	1	I	I	I
X - inactive / CAPS - star					<b>-</b>															

X - inactive / CAPS - starters / sub - played / dnp - did not play / PS - Practice Squad



# NEW ENGLAND PATRIOTS 2016 STATS PACK GAME-BY-GAME STARTERS

						2016 OFF	ENSIVE ST	ARTERS BY G	AME				
Date	Ор	ponent	WR	LT	LG	С	RG	RT	TE	WR	QB	RB	TE
	09/11 at	Arizona	C. Hogan	C. Fleming	J. Thuney	D. Andrews	T. Karras	M. Cannon	M. Benett	J. Edelman	J. Garoppolo	L. Blount	M. Mitchell (WR)
	09/18	Miami	C. Hogan	N. Solder	J. Thuney	D. Andrews	S. Mason	M. Cannon	M. Benett	J. Edelman	J. Garoppolo	L. Blount	C. Fleming
	09/22	Houston	C. Hogan	N. Solder	J. Thuney	D. Andrews	S. Mason	M. Cannon	M. Benett	J. Edelman	J. Brissett	L. Blount	C. Fleming
	10/02	Buffalo	C. Hogan	N. Solder	J. Thuney	D. Andrews	S. Mason	M. Cannon	M. Benett	J. Edelman	J. Brissett	L. Blount	D. Amendola (WR)
	10/09 at	Cleveland											
	10/16	Cincinnati											
	10/23 at	Pittsburgh											
	10/30 at	Buffalo											
	11/13	Seattle											
	11/20 at	San Francisco											
	11/27 at	N.Y. Jets											
	12/04	Los Angeles											
	12/12	Baltimore											
	12/18 at	Denver											
	12/24	N.Y. Jets											
	01/01 at	Miami							_				
								ARTERS BY G					
Date		ponent	LE	DT	DT	RE	LB	LB	LB	LCB	RCB	S	S
	09/11 at	Arizona	C. Long	A. Branch	M. Brown	J. Sheard	J. Collins	D. Hightower	J. Freeny	M. Butler	L. Ryan	P. Chung	D. McCourty
	09/18	Miami	C. Long	A. Branch	M. Brown	J. Sheard	J. Collins	J. Freeny	J. Coleman (DB)	M. Butler	L. Ryan	P. Chung	D. McCourty
	09/22	Houston	C. Long	A. Branch	M. Brown	J. Sheard	J. Collins	J. Freeny	D. Harmon (DB)	M. Butler	L. Ryan	P. Chung	D. McCourty
	10/02	Buffalo	C. Long	A. Branch	M. Brown	J. Sheard	J. Collins	D. Hightower	J. Freeny	M. Butler	L. Ryan	P. Chung	D. McCourty
	10/09 at	Cleveland											
	10/16	Cincinnati											
	10/23 at	Pittsburgh											
	10/30 at	Buffalo											
	11/13	Seattle											
	11/20 at	San Francisco											
	11/27 at	N.Y. Jets											
	12/04	Los Angeles											
	12/12	Baltimore											
	12/18 at	Denver											
	12/24 01/01 at	N.Y. Jets											
		Miami											



# **2016 NEW ENGLAND PATRIOTS ROSTER**

AS OF OCTOBER 4, 2016

				ALPH	ABETICAL	ROS	TER		
#	NAME	POS	HT	WT	BORN	YR	COLLEGE	H.S. HOMETOWN	
6	Allen, Ryan	Р	6-2	220	2/28/1990	4	Louisiana Tech	Salem, Ore.	3
80	Amendola, Danny	WR	5-11	190	11/2/1985	8	Texas Tech	The Woodlands, Texas	6
60	Andrews, David	С	6-3	295	7/10/1992	2	Georgia	Johns Creek, Ga.	7
88	Bennett, Martellus	TE	6-6	275	3/10/1987	9	Texas A&M	Taylor, Texas	10
29	Blount, LeGarrette	RB	6-0	250	12/5/1986	7	Oregon	Perry, Fla.	1:
38	Bolden, Brandon	RB	5-11	220	1/26/1990	5	Mississippi	Baton Rouge, La.	1
12	Brady, Tom	QB	6-4	225	8/3/1977	17	Michigan	San Mateo, Calif.	1:
97	Branch, Alan	DL	6-6	350	12/29/1984	10	Michigan	Rio Ranch. N.M.	18
7	Brissett, Jacoby	QB	6-4	235	12/11/1993	R	North Carolina State	West Palm Beach, Fla.	19
90	Brown, Malcom	DL	6-2	320	2/2/1994	2	Texas	Brenham, Texas	2
21	Butler, Malcolm	СВ	5-11	190	3/2/1990	3	West Alabama	Vicksburg, Miss.	2
61	Cannon, Marcus	OL	6-5	335	5/6/1988	6	Texas Christian	Odessa, Texas	2
49	Cardona, Joe	LS	6-3	245	4/16/1992	2	Navy	El Cajon, Calif.	2
23	Chung, Patrick	s	5-11	215	8/19/1987	8	Oregon	Rancho Cucamonga, Calif.	2
22	Coleman, Justin	DB	5-11	190	3/27/1993	2	Tennessee	Brunswick, Ga.	26
91	Collins, Jamie	LB	6-3	250	10/20/1989	4	Southern Mississippi	McCall Creek, Miss.	2
65	Cooper, Jonathan	G	6-2	310	1/19/1990	4	North Carolina	Wilmington, N.C.	28
86	Derby, AJ	TE	6-5	255	9/20/1991	2	Arkansas	Iowa City, Iowa	29
46	Develin, James	FB	6-3	255	7/23/1988	4	Brown	Gilbertsville, Pa.	30
43	Ebner, Nate	DB	6-0	220	12/14/1988	5	Ohio State	Dublin, Ohio	3
11	Edelman, Julian	WR	5-10	200	5/22/1986	8	Kent State	Redwood City, Calif.	32
71	Fleming, Cameron	OL	6-6	320	9/3/1992	3	Stanford	Houston, Texas	36
98	Flowers, Trey	DL	6-2	265	8/16/1993	2	Arkansas	Huntsville, Al.	3
27	Foster, D.J.	RB	6-0	195	11/22/1993	R	Arizona State	Scottsdale, Ariz.	38
55	Freeny, Jonathan	LB	6-2	255	6/15/1989	5	Rutgers	Coconut Creek, Fla.	43
10	Garoppolo, Jimmy	QB	6-2	225	11/2/1991	3	Eastern Illinois	Arlington, III.	46
3	Gostkowski, Stephen	K	6-1	215	1/28/1984	11	Memphis	Madison, Miss.	49
87	Gronkowski, Rob	TE	6-6	265	5/14/1989	7	Arizona	Pittsburgh, Pa.	50
30	Harmon, Duron	DB	6-1	205	1/24/1991	4	Rutgers	Magnolia, Del.	5
54	Hightower, Dont'a	LB	6-3	265	3/12/1990	5	Alabama	Lewisburg, Tenn.	52
15	Hogan, Chris	WR	6-1	210	10/24/1988	4	Monmouth	Ramapo, N.J.	54
24	Jones, Cyrus	СВ	5-10	200	11/29/1993	R	Alabama	Baltimore, Md.	5
31	Jones, Jonathan	DB	5-10	190	9/20/1993	R	Auburn	Carrollton, Ga.	58
75	Karras, Ted	G	6-4	305	3/15/1993	R	Illinois	Indianapolis, Ind.	60
36	King, Brandon	DB	6-2	220	6/8/1993	2	Auburn	Alabaster, Ala.	6
95	Long, Chris	DE	6-3	270	3/28/1985	9	Virginia	Charlottesville, Va.	62
69	Mason, Shaq	OL	6-1	310	8/28/1993	2	Georgia Tech	Columbia, Tenn.	6.
58	McClellin, Shea	LB	6-3	250	8/1/1989	5	Boise State	Marsing, Idaho	68
32	McCourty, Devin	DB	5-10	195	8/13/1987	7	Rutgers	Montvale, N.J.	69
51	Mingo, Barkevious	LB	6-4	240	10/4/1990	4	LSU	West Monroe, La.	7
19	Mitchell, Malcolm	WR	6-1	200	7/20/1993	R	Georgia	Valdosta, Ga.	7
50	Ninkovich, Rob	DE	6-2	260	2/1/1984	11	Purdue	Blue Island, Ill.	7
37	Richards, Jordan	DB	5-11	210	1/21/1993	2	Stanford	Folsom, Calif.	80
52	Roberts, Elandon	LB	6-0	235	4/22/1994	R	Houston	Port Arthur, Texas	83
25	Rowe, Eric	DB	6-1	205	10/3/1992	2	Utah	Klein, Texas	86
26	Ryan, Logan	CB	5-11	195	2/9/1991	4	Rutgers	Voorhees, N.J.	8
83	Scruggs, Greg	TE	6-3	277	8/17/1990	5	Louisville	Cincinnati, Ohio	88
93	Sheard, Jabaal	DL	6-3	265	5/10/1989	6	Pittsburgh	Hollywood, Fla.	90
18	Slater, Matthew	WR	6-0	205	9/9/1985	9	UCLA	Anaheim, Calif.	9
77	Solder, Nate	T	6-8	325	4/12/1988	6	Colorado	Buena Vista, Colo.	9:
62	Thuney, Joe	OL	6-5	305	11/18/1992	R	North Carolina State	Centerville, Ohio	9
99	Valentine, Vincent	DT	6-3	320	2/23/1994	R	Nebraska	Edwardsville, Ill.	9
68	Waddle, LaAdrian	OL	6-6	315	7/21/1991	4	Texas Tech	Columbus, Texas	98
28	White, James	RB	5-10	205	2/3/1992	3	Wisconsin	Ft. Lauderdale, Fla.	99
20	write, Jailles	RD	J-10	200	21311992	J	AAISCOLISILI	i i. Laudeidale, Fia.	9

6	Ryan Allen	Р
7	Jacoby Brissett	QB
10	Jimmy Garoppolo	QB
11	Julian Edelman	WR
12	Tom Brady	QB
15	Chris Hogan	WR
18	Matthew Slater	WR
19	Malcolm Mitchell	WR
21	Malcolm Butler	СВ
22	Justin Coleman	DB
23	Patrick Chung	S
24	Cyrus Jones	CB
25	Eric Rowe	DB
26	Logan Ryan	CB
-	D.J. Foster	
27		RB
28	James White	RB
29	LeGarrette Blount	RB
30	Duron Harmon	DB
31	Jonathan Jones	DB
32	Devin McCourty	DB
36	Brandon King	DB
37	Jordan Richards	DB
38	Brandon Bolden	RB
43	Nate Ebner	DB
46	James Develin	FB
49	Joe Cardona	LS
50	Rob Ninkovich	DE
51	Barkevious Mingo	LB
52	Elandon Roberts	LB
54	Dont'a Hightower	LB
55	Jonathan Freeny	LB
58	Shea McClellin	LB
60	David Andrews	С
61	Marcus Cannon	OL
62	Joe Thuney	OL
65	Jonathan Cooper	G
68	LaAdrian Waddle	OL
69	Shaq Mason	OL
71	Cameron Fleming	OL
75	Ted Karras	G
77	Nate Solder	T
80	Danny Amendola	WR
83	Greg Scruggs	TE
86	AJ Derby	TE
87	Rob Gronkowski	TE
88	Martellus Bennett	TE
90	Malcom Brown	DL
90	Jamie Collins	LB
-		DL
93	Jabaal Sheard	DE
95	Chris Long	
97	Alan Branch	DL
98	Trey Flowers	DL
99	Vincent Valentine	DT
	PRACTICE SQUAD	
- "	NAME	DOC

NUMERICAL ROSTER

#### PRACTICE SQUAD

	PRACTICE SQUAD							
#	NAME	POS	HT	WT	BORN	ΥR	COLLEGE	H.S. HOMETOWN
64	Barker, Chris	OL	6-2	275	8/3/1990	2	Nevada	Etiwanda, Calif.
44	Gause, Quentin	LB	6-0	243	10/30/1992	R	Rutgers	Rochester, N.Y.
92	Grissom, Geneo	DL	6-4	265	6/4/1992	2	Oklahoma	Hutchinson, Kan.
47	Gronkowski, Glenn	RB	6-3	234	3/25/1993	R	Kansas State	Williamsville, N.Y.
74	Hamilton, Woodrow	DL	6-3	315	12/20/1992	R	Mississippi	Raleigh, Miss.
96	Johnson, Anthony	DL	6-2	295	1/24/1993	2	Lousiana State	New Orleans, La.
16	Lucien, Devin	WR	6-2	200	6/26/1993	R	Arizona State	Encino, Calif.
34	Sankey, Bishop	RB	5-10	209	9/15/1992	3	Washington	Spokane, Wash.
42	Sunseri, Vinnie	DB	6-0	210	9/27/1993	3	Alabama	Tuscaloosa, Ala.
84	White, DeAndrew	WR	6-0	192	10/16/1991	2	Alabama	Houston, Texas

# Anthony Johnson RESERVE/P.U.P.

RB

DB

LB

RB

OL

DL

WR

Bishop Sankey

Vinnie Sunseri

Quentin Gause

Chris Barker Woodrow Hamilton

Glenn Gronkowski

DeAndrew White

34

42

44

64

74

92

	RESERVE/P.U.P							
#	NAME	POS	HT	WT	BORN	YR	COLLEGE	H.S. HOMETOWN
63	Jackson, Tre'	G	6-4	320	12/14/1992	2	Florida State	Jesup, Ga.
33	Lewis, Dion	RB	5-8	195	9/27/1990	5	Pittsburgh	Blairstown, N.J.
76	Vollmer, Sebastian	T	6-8	320	7/10/1984	8	Houston	Kaarst, Germany

#	NAME	POS
33	Dion Lewis	RB
63	Tre' Jackson	G
76	Sebastian Vollmer	Т

#### HEAD COACH: BILL BELICHICK

**ASSISTANTS:** Steve Belichick, Safeties; Josh Boyer, Cornerbacks; Moses Cabrera, Head Strength and Conditioning; Brian Daboll, Tight Ends; Brendan Daly, Defensive Line; Ivan Fears, Running Backs; Brian Flores, Linebackers; James Hardy, Assistant Strength and Conditioning; Joe Judge, Special Teams; Josh McDaniels, Offensive Coordinator/Quarterbacks; Chad O'Shea, Wide Receivers; Matt Patricia, Defensive Coordinator; Dante Scarnecchia, Offensive Line; Jerry Schuplinski, Assistant Quarterbacks; Ray Ventrone, Asst. Special Teams.



October 4, 2016										
#	NAME	POS	HT	WT	AGE	YR	COLLEGE	HOW ACQ.		
3	Stephen Gostkowski	K	6-1	215	32	11	Memphis	D4b-06		
6	Ryan Allen	Р	6-2	220	26	4	Louisiana Tech	FA-13		
7	Jacoby Brissett	QB	6-4	235	22	R	North Carolina State	D3B-16		
10	Jimmy Garoppolo	QB	6-2	225	24	3	Eastern Illinois	D2-14		
11	Julian Edelman	WR	5-10	200	30	8	Kent State	D7a-09		
12	Tom Brady	QB	6-4	225	39	17	Michigan	D6b-00		
15	Chris Hogan	WR	6-1	210	27	4	Monmouth	RFA (BUF)-16		
18	Matthew Slater	WR	6-0	205	31	9	UCLA	D5-08		
19	Malcolm Mitchell	WR	6-1	200	23	R	Georgia	D4-16		
21	Malcolm Butler	CB	5-11	190	26	3	West Alabama	FA-14		
22	Justin Coleman	DB	5-11	190	23	2	Tennessee	FA-15		
23	Patrick Chung	S	5-11	215	29	8	Oregon	FA-13		
24	Cyrus Jones	CB	5-11	200	22	R	Alabama	D2-16		
25	,	DB	5-10 6-1	200	22 24	к 2	Alabama Utah	*		
	Eric Rowe					4		TR (PHI)-16		
26	Logan Ryan	СВ	5-11	195	25		Rutgers	D3a-13		
27	D.J. Foster	RB	6-0	195	22	R	Arizona State	FA-16		
28	James White	RB	5-10	205	24	3	Wisconsin	D4b-14		
29	LeGarrette Blount	RB	6-0	250	29	7	Oregon	FA-14		
30	Duron Harmon	DB	6-1	205	25	4	Rutgers	D3b-13		
31	Jonathan Jones	DB	5-10	190	23	R	Auburn	FA-16		
32	Devin McCourty	DB	5-10	195	29	7	Rutgers	D1-10		
36	Brandon King	DB	6-2	220	23	2	Auburn	FA-15		
37	Jordan Richards	DB	5-11	210	23	2	Stanford	D2-15		
38	Brandon Bolden	RB	5-11	220	26	5	Mississippi	FA-12		
43	Nate Ebner	DB	6-0	220	27	5	Ohio State	D6-12		
46	James Develin	FB	6-3	255	28	4	Brown	FA-12		
49	Joe Cardona	LS	6-3	245	24	2	Navy	D5-15		
50	Rob Ninkovich	DE	6-2	260	32	11	Purdue	FA-09		
51	Barkevious Mingo	LB	6-4	240	25	4	Louisiana State	TR (CLE)-16		
52	Elandon Roberts	LB	6-0	235	22	R	Houston	D6b-16		
54	Dont'a Hightower	LB	6-3	265	26	5	Alabama	D1b-12		
55	Jonathan Freeny	LB	6-2	255	27	5	Rutgers	FA-15		
58	Shea McClellin	LB	6-3	250	27	5	Boise State	UFA (CHI)-16		
60	David Andrews	С	6-3	295	24	2	Georgia	FA-15		
61	Marcus Cannon	OL	6-5	335	28	6	Texas Christian	D5a-11		
62	Joe Thuney	OL	6-5	305	23	R	North Carolina State	D3a-16		
65	Jonathan Cooper	G	6-2	310	26	4	North Carolina	TR (ARI)-16		
68	LaAdrian Waddle	OL	6-6	315	25	4	Texas Tech	CW (DET)-15		
69	Shaq Mason	OL	6-1	310	23	2	Georgia Tech	D4c-15		
71	Cameron Fleming	OL	6-6	320	24	3	Stanford	D4c-14		
75	Ted Karras	G	6-4	305	23	R	Illinois	D6c-16		
77	Nate Solder	T	6-8	325	28	6	Colorado	D1-11		
80	Danny Amendola	WR	5-11	190	30	8	Texas Tech	UFA (STL)-13		
83	Greg Scruggs	TE	6-3	277	26	5	Cincinnati, Ohio	FA-16		
86	AJ Derby	TE	6-5	255	25	2	Arkansas	D6b-15		
87	Rob Gronkowski	TE	6-6	265	27	7	Arizona	D2a-10		
88	Martellus Bennett	TE	6-6	275	29	9	Texas A&M	TR (CHI)-16		
90	Malcom Brown	DL	6-2	320	22	2	Texas	D1-15		
91	Jamie Collins	LB	6-3	250	26	4	Southern Mississippi	D2a-13		
93	Jabaal Sheard	DL	6-3	265	26 27	6	Pittsburgh	UFA (CLE)-15		
95		DE	6-3	270	31	9	Virginia	FA-16		
95	Chris Long Alan Branch	DL	6-6	350	31	9 10	Michigan	FA-16 FA-14		
_				265	23	2				
98	Trey Flowers	DL	6-2				Arkansas	D4a-15		
99	Vincent Valentine	DT	6-3	320	22	R	Nebraska	D3c-16		

#### PRACTICE SQUAD

PKA	LITCE SQUAD								
#	NAME	POS	HT	WT	AGE	YR	COLLEGE	HOW ACQ.	
16	Devin Lucien	WR	6-2	200	23	R	Arizona State	D7-16	
34	Bishop Sankey	RB	5-10	209	24	3	Washington	FA-16	
42	Vinnie Sunseri	DB	6-0	210	23	3	Alabama	FA-16	
44	Quentin Gause	LB	6-0	243	23	R	Rutgers	FA-16	
47	Glenn Gronkowski	RB	6-3	234	23	R	Kansas State	FA-16	
64	Chris Barker	OL	6-2	275	26	2	Nevada	FA-16	
74	Woodrow Hamilton	DL	6-3	315	23	R	Mississippi	FA-16	
84	DeAndrew White	WR	6-0	192	24	2	Alabama	FA-16	
92	Geneo Grissom	DL	6-4	265	24	2	Oklahoma	D3-15	
96	Anthony Johnson	DL	6-2	295	23	2	Louisiana State	FA-16	

#### RESERVE/P.U.P.

KESE	EKVE/P.U.P.							
#	NAME	POS	HT	WT	AGE	YR	COLLEGE	HOW ACQ.
33	Dion Lewis	RB	5-8	195	26	5	Pittsburgh	FA-15
63	Tre' Jackson	G	6-4	320	23	2	Florida State	D4b-15
76	Sebastian Vollmer	Т	6-8	320	32	8	Houston	D2d-09



# 2016 POSITIONAL ROSTER October 4, 2016

	•				October 4, 20			
					DEFENSE (2			
#	NAME	POS	HT	WT	BORN	YR	COLLEGE	H.S. HOMETOWN
	SIVE LINE (7)	D.		250	12/20/1001	40	A4: 1:	D: D . I . N. M.
97	Branch, Alan	DL	6-6	350	12/29/1984	10	Michigan	Rio Rancho, N.M.
90 98	Brown, Malcom	DL DL	6-2 6-2	320	2/2/1994	2	Texas	Brenham, Texas Huntsville, Ala.
95	Flowers, Trey Long, Chris	DE	6-3	265 275	8/16/1993 3/28/1985	9	Arkansas Virgina	Charlottesville, Va.
50	Ninkovich, Rob	DE	6-2	260	2/1/1984	11	Purdue	Blue Island, Ill.
93	Sheard, Jabaal	DL	6-3	265	5/10/1989	6	Pittsburgh	Hollywood, Fla.
99	Valentine, Vincent	DT	6-3	320	2/23/1994	R	Nebraska	Edwardsville, Ill.
	ACKER (6)				_,,			
91	Collins, Jamie	LB	6-3	250	10/20/1989	4	Southern Mississippi	McCall Creek, Miss.
55	Freeny, Jonathan	LB	6-2	255	6/15/1989	5	Rutgers	Coconut Creek, Fla.
54	Hightower, Dont'a	LB	6-3	265	3/12/1990	5	Alabama	Lewisburg, Tenn.
58	McClellin, Shea	LB	6-3	250	8/1/1989	5	Boise State	Marsing, Idaho
51	Mingo, Barkevious	LB	6-4	240	10/4/1990	4	Louisiana State	West Monroe, La.
52	Roberts, Elandon	LB	6-0	235	4/22/1994	R	Houston	Port Arthur, Texas
DEFEN	SIVE BACK (12)							
21	Butler, Malcolm	CB	5-11	190	3/2/1990	3	West Alabama	Vicksburg, Miss.
23	Chung, Patrick	S	5-11	215	8/19/1987	8	Oregon	Rancho Cucamonga, Calif.
22	Coleman, Justin	DB	5-11	190	3/27/1993	2	Tennessee	Brunswick, Ga.
43	Ebner, Nate	DB	6-0	220	12/14/1988	5	Ohio State	Dublin, Ohio
30	Harmon, Duron	DB	6-1	205	1/24/1991	4	Rutgers	Magnolia, Del.
24	Jones, Cyrus	СВ	5-10	200	11/29/1993	R	Alabama	Baltimore, Md.
31	Jones, Jonathan	DB	5-10	190	9/20/1993	R	Auburn	Carrollton, Ga.
36	King, Brandon	DB	6-2	220	6/8/1993	2	Auburn	Alabaster, Ala.
32	McCourty, Devin	DB	5-10	195	8/13/1987	7	Rutgers	Montvale, N.J.
37	Richards, Jordan	DB	5-11	210	1/21/1993	2	Stanford	Folsom, Calif.
25 26	Rowe, Eric	DB CB	6-1	205	10/3/1992	2 4	Utah Rutgers	Klein, Texas
20	Ryan, Logan	CB	5-11	195	2/9/1991 <b>OFFENSE (2</b>		Ruigers	Voorhees, N.J.
#	NAME	POS	HT	WT	BORN	YR	COLLEGE	H.S. HOMETOWN
	SIVE LINE (9)	103		***	DOKN	111	COLLEGE	II.S. HOMETOWN
60	Andrews, David	С	6-3	295	7/10/1992	2	Georgia	Johns Creek, Ga.
61	Cannon, Marcus	OL	6-5	335	5/6/1988	6	Texas Christian	Odessa, Texas
65	Cooper, Jonathan	G	6-2	310	1/19/1990	4	North Carolina	Wilmington, N.C.
71	Fleming, Cameron	OL	6-6	320	9/3/1992	3	Stanford	Houston, Texas
75	Karras, Ted	G	6-4	305	3/15/1993	R	Illinois	Indianapolis, Ind.
69	Mason, Shaq	OL	6-1	310	8/28/1993	2	Georgia Tech	Columbia, Tenn.
77	Solder, Nate	Т	6-8	325	4/12/1988	6	Colorado	Buena Vista, Co.
62	Thuney, Joe	OL	6-5	305	11/18/1992	R	North Carolina State	Centerville, Ohio
68	Waddle, LaAdrian	OL	6-6	315	7/21/1991	4	Texas Tech	Columbus, Texas
	TERBACK (3)				, ,			,
7	Brissett, Jacoby	QB	6-4	235	12/11/1993	R	North Carolina State	West Palm Beach, Fla.
12	Brady, Tom	QB	6-4	225	8/3/1977	17	Michigan	San Mateo, Calif.
10	Garoppolo, Jimmy	QB	6-2	225	11/2/1991	3	Eastern Illinois	Arlington Heights, Ill.
WIDE	RECEIVER (5)							
80	Amendola, Danny	WR	5-11	190	11/2/1985	8	Texas Tech	The Woodlands, Texas
11	Edelman, Julian	WR	5-10	200	5/22/1986	8	Kent State	Redwood City, Calif.
15	Hogan, Chris	WR	6-1	210	10/24/1988	4	Monmouth	Ramapo, N.J.
19	Mitchell, Malcolm	WR	6-1	200	7/20/1993	R	Georgia	Valdosta, Ga.
18	Slater, Matthew	WR	6-0	205	9/9/1985	9	UCLA	Anaheim, Calif.
	ING BACK (5)							
29	Blount, LeGarrette	RB	6-0	250	12/5/1986	7	Oregon	Perry, Fla.
38	Bolden, Brandon	RB	5-11	220	1/26/1990	5	Mississippi	Baton Rouge, La.
46	Develin, James	FB	6-3	255	7/23/1988	4	Brown	Gilbertsville, Pa.
27	Foster, D.J.	RB	6-0	195	11/22/1993	R	Arizona State	Scottsdale, Ariz.
28	White, James	RB	5-10	205	2/3/1992	3	Wisconsin	Ft. Lauderdale, Fla.
	END (4)			275	2/10/1007	^	T 40 M	Today Tayas
88	Bennett, Martellus	TE	6-6	275	3/10/1987	9	Texas A&M	Taylor, Texas
86 97	Derby, AJ	TE	6-5	255	9/20/1991	2	Arkansas	Iowa City, Iowa
87	Gronkowski, Rob	TE	6-6	265	5/14/1989	7	Arizona Louisville	Pittsburgh, Pa.
83	Scruggs, Greg	TE	6-3	277	8/17/1990 SPECIALISTS	5	LOUISVIIIE	Cincinnati, Ohio
#	NAME	POS	нт	WT	BORN	YR	COLLEGE	H.S. HOMETOWN
	ALISTS (3)	103	111		BOKN	IIK	0011101	III. III. III. III. III. III. III. III
6	Allen, Ryan	Р	6-2	220	2/28/1990	4	Louisiana Tech	Salem, Ore.
49	Cardona, Joe	LS	6-3	245	4/16/1992	2	Navy	El Cajon, Calif.
3	Gostkowski, Stephen	K	6-1	215	1/28/1984	11	Memphis	Madison, Miss.
,	sociality occurrent	- '\	<u> </u>	213	RESERVE/PU		cp	7.00.00.17 . 11001
#	NAME	POS	нт	WT	BORN	YR	COLLEGE	H.S. HOMETOWN
	VE/PUP (3)	. 00						
63	Jackson, Tre'	G	6-4	320	12/14/1992	2	Florida State	Jesup, Ga.
33	Lewis, Dion	RB	5-8	195	9/27/1990	5	Pittsburgh	Blairstown, N.J.
76	Vollmer, Sebastian	Т	6-8	320	7/10/1984	8	Houston	Kaarst, Germany
		-	_			_		



# How The Patriots Were Built

UPDATED:	: October 4, 2016		WATVEDC (1) /	DOONTE AND EIDET VEAD
<u>YEAR</u> 2000	<b>DRAFTEES (29)</b> Tom Brady (6b)	VETERAN FREE AGENTS (11)	WAIVERS (1) / <u>TRADES (4)</u>	ROOKIE AND FIRST-YEAR FREE AGENTS (9)
2006	Stephen Gostkowski (4b)			
	(12)			
2008	Matthew Slater (5)			
2009	Julian Edelman (7a)	Rob Ninkovich (5) (NO)		
		```		
2010	Devin McCourty (1) Rob Gronkowski (2a)			
2011	Nate Solder (1) Marcus Cannon (5a)			
2012	Dont'a Hightower (1b) Nate Ebner (6)			Brandon Bolden (fa) James Develin (fa) (CIN)
				5 48 (6)
2013	Jamie Collins (2a) Logan Ryan (3a) Duron Harmon (3b)	Danny Amendola (fa) (DAL)		Ryan Allen (fa)
2014	Timere Comments (2)	La Carratta Diamet (6-) (TEN)		Malaalaa Butlay (Ga)
2014	Jimmy Garoppolo (2) James White (4b) Cameron Fleming (4c)	LeGarrette Blount (fa) (TEN) Alan Branch (2) (ARI) Patrick Chung (2) (NE)		Malcolm Butler (fa)
2015	Malagae Braum (1)	Janathan Francis (fa) (MIA)	La Advisa Maddla (fa) CM (DET)	David Andrews (fe)
2015	Malcom Brown (1) Jordan Richards (2) Trey Flowers (4a) Shaq Mason (4c) Joe Cardona (5) AJ Derby (6b)	Jonathan Freeny (fa) (MIA) Jabaal Sheard (2) (CLE)	LaAdrian Waddle (fa) CW (DET)	David Andrews (fa) Justin Coleman (fa) (MIN) Brandon King (fa)
2016	Cyrus Jones (2)	Chris Hogan (fa) (SF)	Martellus Bennett (2) (tr-CHI)	D.J. Foster (fa)
2016	Joe Thuney (3a) Jacoby Brissett (3b) Vincent Valentine (3c) Malcolm Micthell (4) Elandon Roberts (6b) Ted Karras (6c)	Chris Hogan (1a) (SF) Chris Long (1) (STL) Shea McClellin (1) (CHI) Greg Scruggs (7) (SEA)	Jonathan Cooper (1) (tr-ARI) Barkevious Mingo (1) (tr-CLE) Eric Rowe (2) (tr-PHI)	Jonathan Jones (fa)

**NOTE:** Team in parenthesis is the player's prior team

(#) – indicates round drafted

(fa) – indicates non-drafted free agents

RESERVE/PUP: (3)

Tre' Jackson (4b) Dion Lewis (5) (PHI) Sebastian Vollmer (2d)



# **UNOFFICIAL DEPTH CHART**

	Unofficial depth cha	art compiled by Patriots me		
			ENSE	
WR:	15 Chris Hogan	80 Danny Amendola	18 Matthew Slater	
LT:	77 Nate Solder	68 LaAdrian Waddle		
LG:	62 Joe Thuney	69 Shaq Mason		
C:	60 David Andrews	75 Ted Karras		
RG:	65 Jonathan Cooper	75 Ted Karras		
RT:	61 Marcus Cannon	71 Cameron Fleming		
TE:	87 Rob Gronkowski	88 Martellus Bennett	86 AJ Derby	83 Greg Scruggs
WR:	11 Julian Edelman	19 Malcolm Mitchell		
QB:	10 Jimmy Garoppolo	7 Jacoby Brissett		
RB:	28 James White	46 James Develin		
RB:	29 LeGarrette Blount	38 Brandon Bolden	27 D.J. Foster	
			ENSE	
LE:	95 Chris Long	98 Trey Flowers		
DT:	97 Alan Branch	99 Vincent Valentine		
DT:	90 Malcom Brown	99 Vincent Valentine		
RE:	93 Jabaal Sheard	98 Trey Flowers		
LB:	91 Jamie Collins	51 Barkevious Mingo		
LB:	54 Dont'a Hightower	52 Elandon Roberts		
LB:	55 Jonathan Freeny	58 Shea McClellin		
RCB:	26 Logan Ryan	24 Cyrus Jones	25 Eric Rowe	
LCB:	21 Malcolm Butler	22 Justin Coleman	31 Jonathan Jones	
S:	23 Patrick Chung	30 Duron Harmon	37 Jordan Richards	
S:	32 Devin McCourty	43 Nate Ebner	36 Brandon King	
		SPECIA	L TEAMS	
K:	3 Stephen Gostkowski			
D.	6 Dyan Allan			

6 Ryan Allen P:

H: 6 Ryan Allen

PR: 80 Danny Amendola 24 Cyrus Jones 11 Julian Edelman

KR: 24 Cyrus Jones 18 Matthew Slater

49 Joe Cardona LS:

PRONUNCIATION GOIDE				
Danny Amendola	am-men-DOLE-uh	Dont'a Hightower	don-TAY	
LeGarrette Blount	LUH-gare-et BLUNT	Ted Karras	CARE-us	
Jacoby Brissett	briss-ETTE	Barkevious Mingo	bar-KEY-vee-us	
Joe Cardona	car-DOAN-a	Jabaal Sheard	juh-BALL SHEERD	
Stephen Gostkowski	aost-COW-ski	Joe Thunev	TOO-nee	



# **2016 TRANSACTIONS**

#### UPDATED: October 4, 2016

TANILLARY 20	116	
JANUARY, 20 1/25/2016	Barker, Chris	Signed to a future contract
1/25/2016	Carter, DeAndre	Signed to a future contract
1/25/2016	Iosefa, Joey	Signed to a future contract
1/25/2016	Melvin, Rashaan	Signed to a future contract
1/25/2016	Milton, Keavon	Signed to a future contract
1/25/2016	Thompson, Cedric	Signed to a future contract
1/25/2016	Vaughters, James	Signed to a future contract
1/25/2016	Vereen, Brock	Signed to a future contract
1/26/2016	Vellano, Joe	Signed to a future contract
FEBRUARY, 2	2016	
2/17/2016	Johnson, Leonard	Released
MARCH 2014	£	
MARCH, 2016 3/2/2016	Chandler, Scott	Released
3/2/2016	LaFell, Brandon	Released
3/4/2016	Fleming, Darius	Released
3/9/2016	Humber, Ramon	Signed
3/9/2016	Fletcher, Dane	Released
3/11/2016	Hogan, Chris	Signed
3/11/2016	Kearse, Frank	Signed
3/15/2016	Ebner, Nate	Re-signed
3/15/2016	Cooper, Jonathan	Acquired Via Trade (Arizona)
3/15/2016	Jones, Chandler Bennett, Martellus	Traded to Arizona Acquired Via Trade (Chicago)
3/17/2016		
3/18/2016 3/18/2016	Brown, Donald Long, Chris	Signed Signed
3/18/2016	McClellin, Shea	Signed
3/24/2016	Washington, Nate	Signed
3/30/2016	Biggers, E.J.	Signed
ADDTI 2016		
<b>APRIL, 2016</b> 4/4/2016	Harbor Clay	Cianad
4/4/2016	Harbor, Clay Knighton, Terrance	Signed Signed
4/7/2016	Kuhn, Markus	Signed
4/11/2016	Gaffney, Tyler	Released
4/12/2016	Blount, LaGarrette	Signed
4/12/2016	Coleman, Justin	Signed
4/12/2016	King, Brandon	Signed
4/13/2016	Easley, Dominique	Released
4/14/2016	Gaffney, Tyler	Signed
4/15/2016	Jones, Chris Kitchen, Ishmaa'ily	Released Released
4/15/2016 4/22/2016	Steward, Tony	Signed
4/22/2016	Yount, Christian	Signed
4/29/2016	Jones, Cyrus	Drafted
4/29/2016	Thuney, Joe	Drafted
4/29/2016	Brissett, Jacoby	Drafted
4/29/2016	Valentine, Jacoby	Drafted
4/30/2016	Mitchell, Malcolm	Drafted
4/30/2016	Grugier-Hill, Kamu	Drafted
4/30/2016	Roberts, Elandon	Drafted
4/30/2016 4/30/2016	Karras, Ted Lucien, Devin	Drafted Drafted
7/30/2010	Lucien, Devin	Dialted
MAY, 2016		
5/2/2016	Melvin Rashaan	Released
5/2/2016	Vaughters, James	Released
5/6/2016 5/6/2016	Jones, Cyrus Thuney, Joe	Signed/Draft Choice Signned/Draft Choice
5/6/2016	Valentine, Vincent	Signed/Draft Choice
5/6/2016	Mitchell, Malcolm	Signed/Draft Choice
5/6/2016	Grugier-Hill, Kamu	Signed/Draft Choice
5/6/2016	Roberts, Elandon	Signed/Draft Choice
5/6/2016	Karras, Ted	Signed/Draft Choice
5/6/2016	Lucien, Devin	Signed/Draft Choice
5/6/2016	Bentley, V'Angeloa	Signed
5/6/2016	Foster, D.J.	Signed
5/6/2016	Hamilton, Woodrow	Signed
5/6/2016	Johnson, D.J.	Signed
5/6/2016	Jones, Jonathan	Signed
5/6/2016 5/6/2016	LeBlanc, Cre'von Scheu, Steven	Signed Signed
	Williams, Bryce	
5/6/2016 5/6/2016	Iosefa, Joey	Signed Released
5/9/2016	Johnson, Anthony	Signed
5/9/2016	Bostic, Jonathan	Traded to Detroit
5/11/2016	Steward, Tony	Released
5/13/2016	Iosefa, Joey	Signed
TIME 2016		
<b>JUNE, 2016</b> 6/10/2016	Williams, Michael	Released
6/16/2016	Bissett, Jacoby	Signed/Draft Choice

JULY, 2016	1-h C 1	Delegand
7/21/2016 7/21/2016	Johnson, C.J. Yount, Christian	Released Released
7/24/2016	Kerbyson, Kyler	Signed
7/24/2016	Sunseri, Vinnie	Signed
7/27/2016	Halapio, Jon	Signed
7/27/2016	Pascoe, Bear	Signed
AUCUST 20	16	
8/14/2016	Kerbyson, Kyler	Released
8/16/2016	Vereen, Brock	Released
8/22/2016	Bentley, V'Angelo	Released
8/22/2016	Pascoe, Bear	Released
8/22/2016	Thompson, Cedric	Released
8/23/2016 8/23/2016	Biggers, E.J. Brown, Donald	Released Released
8/23/2016	Kearse, Frank	Released
8/24/2016	Washington, Nate	Released
8/25/2016	Mingo, Barkevious	Acquired Via Trade (Cleveland)
8/29/2016	Knighton, Terrance	Released
8/29/2016	Strork, Bryan	Released
8/29/2016 8/30/2016	Jackson, Tre' Humber, Ramon	Placed on Reserve/P.U.P. Released
8/30/2016	Milton, Keavon	Released
8/30/2016	Scheu, Steven	Released
8/30/2016	Lewis, Dion	Placed on Reserve/P.U.P.
8/30/2016	Vollmer, Sebastian	Placed on Reserve/P.U.P.
SEPTEMBER	2016	
9/3/2016	Barker, Chris	Released
9/3/2016	Carter, DeAndre	Released
9/3/2016	Dobson, Aaron	Released
9/3/2016	Gaffney, Tyler	Released
9/3/2016 9/3/2016	Grissom, Geneo Grugier-Hill, Kamu	Released Released
9/3/2016	Halapio, Jon	Released
9/3/2016	Hamilton, Woodrow	Released
9/3/2016	Harper, Chris	Released
9/3/2016	Iosefa, Joey	Released
9/3/2016 9/3/2016	Johnson, Rufus Kuhn, Markus	Released Released
9/3/2016	LeBlanc, Cre'von	Released
9/3/2016	Lucien, Devin	Released
9/3/2016	Martin, Keshawn	Released
9/3/2016	Roberts, Darryl	Released
9/3/2016 9/3/2016	Snyder, Kevin Sunseri, Vinnie	Released Released
9/3/2016	Vellano, Joe	Released
9/3/2016	Williams, Bryce	Released
9/4/2016	Barker, Chris	Signed to the practice squad
9/4/2016	DeBord, Clay	Signed to the practice squad
9/4/2016 9/4/2016	Grissom, Geneo Hamilton, Woodrow	Signed to the practice squad Signed to the practice squad
9/4/2016	Johnson, Rufus	Signed to the practice squad
9/4/2016	Lucien, Devin	Signed to the practice squad
9/5/2016	Sankey, Bishop	Signed to the practice squad
9/5/2016	Street, Devin	Signed to the practice squad
9/6/2016	Hilton, Mike	Signed to the practice squad
9/6/2016 9/7/2016	Sunseri, Vinnie Rowe, Eric	Signed to the practice squad Acquired Via Trade (Philadelphia)
9/7/2016	Kline, Josh	Released
9/7/2016	Gause, Quentin	Signed to the practice squad
9/7/2016	Johnson, Rufus	Released from the practice squad
9/13/2016	Hilton, Mike	Released from the practice squad
9/14/2016	White, DeAndrew	Signed to the practice squad
9/15/2017	Silberman, Ian DeBord, Clay	Signed to the practice squad Released from the practice squad
9/15/2017 9/26/2017	Johnson, Anthony	Released Released
9/27/2016	Hughes III, John	Signed
9/27/2016	Brown, Da'Ron	Signed to the practice squad
9/28/2016 9/28/2016	Johnson, Anthony Silberman, Ian	Signed to the practice squad Released from the practice squad
2/20/2010	Shoeiman, Ian	receased from the practice squad
OCTOBER, 2		
10/1/2016	Scruggs, Greg	Signed
10/1/2016	Gronkowski, Glenn	Signed to the practice squad
10/1/2016 10/1/2016	Hughes III, John	Released from the practice squad
10/1/2016	Brown, Da'Ron Harbor, Clay	Released from the practice squad Released
, -,	/	





#### SERIES HISTORY





The Patriots and Browns will meet for the 24th time overall, including one postseason meeting, when the clubs square off on Sunday.

The Teams will be playing against each other for the first time since a 27-26 victory by the Patriots at Gillette Stadium on Dec. 8, 2013. It will be the Patriots first visit to Cleveland since losing, 34-14, at FirstEnergy Stadium. That loss was one of only two losses the Patriots had during the 2010 regular season.

Cleveland leads the all-time series with a 13-10 mark, including the one postseason game when the Bill Belichick-led Browns claimed a 20-13 victory over the Patriots on New Year's Day, 1995 in a Wild Card Playoff game at Cleveland's Municipal Stadium

The Patriots are 4-8 overall in games played in Cleveland, including a 2-2 record at Cleveland Browns Stadium.

Cleveland is 5-6 all-time against the Patriots in games played in New England, including 0-3 at Gillette Stadium following losses in 2003 and 2007. Overall, the Browns have lost four straight times in New England.

#### REGULAR SEASON - BROWNS 12, PATRIOTS 10

Date	Result	Score	H/A	<u>Stadium</u>
11/21/71	L	7-27	Α	Cleveland Municipal
11/10/74	L	14-21	Н	Schaefer Stadium
09/26/77	L OT	27-30	Α	Cleveland Municipal
09/07/80	W	34-17	Н	Schaefer Stadium
11/21/82	L	7-10	Α	Cleveland Municipal
11/20/83	L	0-30	Н	Sullivan Stadium
10/07/84	W	17-16	Α	Cleveland Municipal
10/06/85	L	20-24	Α	Cleveland Municipal
10/04/87	L	10-20	Н	Sullivan Stadium
09/08/91	L	0-20	Н	Foxboro Stadium
10/25/92	L	17-19	Н	Foxboro Stadium
12/19/93	W	20-17	Α	Cleveland Municipal
11/06/94	L	6-13	Α	Cleveland Municipal
09/03/95	W	17-14	Н	Foxboro Stadium
10/03/99	W	19-7	Α	Cleveland Browns
11/12/00	L	11-19	Α	Cleveland Browns
12/09/01	W	27-16	Н	Foxboro Stadium
10/26/03	W	9-3	Н	Gillette Stadium
12/05/04	W	42-15	Α	Cleveland Browns
10/07/07	W	34-17	Н	Gillette Stadium
11/07/10	L	14-34	Α	Cleveland Browns
12/08/13	W	27-26	W	Gillette Stadium

#### **PLAYOFFS - BROWNS 1, PATRIOTS 0**

<u>Date</u>	Result	Score	<u> </u>	<u>Stadium</u>
01/01/95	L	13-20	Α	Cleveland Municipal

#### SERIES BREAKDOWN

#### (INCLUDING PLAYOFFS)

Overall Record 1	0-13
Record in New England	. 6-5
Schaefer/Sullivan/Foxboro Stadium	3-5
Gillette Stadium	3-0
Record in Cleveland	. 4-8
Cleveland Municipal Stadium	2-6
Cleveland Browns Stadium	2-2
Bill Belichick vs. Cleveland	5-2

#### **PATRIOTS VS. AFC NORTH**

This week's game is the Patriots' first of four meetings against the AFC North, including the first of three straight games against the North division. The last time the Patriots played all four AFC North teams in a season was in 2013, when they compiled a 3-1 record against the division. The Patriots will host Cincinnati next week (10/16) before traveling to Pittsburgh (10/23). The Patriots will wrap up AFC North play when they host Baltimore on Monday Night Football on Dec. 12. New England is 42-36 against AFC North teams overall in the regular season and 5-4 in the postseason. The Patriots are 20-6 against the AFC North since the NFL realignment in 2002, including 4-1 against Cleveland.

#### TALE OF THE TAPE

2016 Regular Season	New England	Cleveland
Record	3-1	0-4
Divisional Standings	1st	4th
Total Yards Gained	1,385	1,485
Total Offense (Rank)	346.3 (19t)	371.3 (12)
Rush Offense	135.5 (3)	149.3 (1)
Pass Offense	210.8 (28)	222.0 (25t)
Points Per Game	20.3 (21)	18.5 (26)
Total Yards Allowed	1,463	1,512
Total Defense (Rank)	365.8 (19)	378.0 (22)
Rush Defense	101.3 (15)	118.3(24)
Pass Defense	264.5 (20)	259.8 (16)
Points Allowed/Game	15.3 (4)	28.8 (27)
Possession Avg.	30:48	28:13
Sacks Allowed/Yards Lost	8/53	11/64
Sacks Made/Yards	7/42	6/43
Total Touchdowns Scored	9	8
Penalties Against/Yards	27/223/149	32/266
Punts/Avg.	19/45.4	16/47.2
Turnover Differential	+3 (6t)	-1 (18t)

#### PASSING PERFROMANCES

Tom Brady is slated to start against Cleveland for the seventh time in his career.

#### TOM BRADY VS. CLEVELAND (5-1)

<u>Date</u>	H/A	Α	С	Yd	%	TD	1	Rt	W/L	Score
12/09/01	Н	28	19	218	.679	0	2	61.3	W	27-16
10/26/03	Н	33	20	259	.606	0	0	85.3	W	9-3
12/05/04	Α	20	11	157	.550	1	1	76.5	W	42-15
10/07/07	Н	38	22	265	.579	3	0	.579	W	34-17
11/07/10	Α	36	19	224	.528	2	0	90.5	L	14-34
12/08/13	Н	52	32	418	.615	2	1	91.7	W	27-26
Total		207	123	1541	.594	8	4	87.4		5-1





#### LAST MEETING: PATRIOTS 27, CLEVELAND 26

#### December 8, 2013 ★ Gillette Stadium

	1	2	3	4	Final
Cleveland Browns	3	3	13	7	- 26
New England Patriots	0	0	11	16	- 27

Tom Brady threw two touchdown passed in the final 61 seconds of the game to rally the Patriots to a 27-26 come-from-behind win over the Cleveland Browns, as the Patriots improved to a 10-3 record.

The Patriots trailed 6-0 at halftime. It was the fifth time in six games that they were behind at intermission. The Patriots deficit grew to 19-3 when WR Josh Gordon scored on an 80-yard catch and run with 1:25 left in the third quarter.

RB Shane Vereen's 6-yard touchdown run and a subsequent 2-point conversion cut the lead to 19-14 with six seconds left in the third quarter. New England fell behind 26-14 when QB Jason Campbell threw his third touchdown pass on a 4-yarder to TE Jordan Cameron with 2:39 left to play.

The Patriots responded on the next series when Brady followed a 23-yard pass to WR Julian Edelman with a 19-yard pass to Edelman to get into Cleveland territory. A combination of short passes from Brady to RB Shane Vereen and Edelman helped get in position for a 2-yard touchdown pass to Edelman to make it 26-21 with 1:01 left to play.

The Patriots then executed a successful onside kick that was recovered by CB Kyle Arrington at the Cleveland 40-yard line. After a 10-yard pass from Brady to WR Danny Amendola, Cleveland CB Leon McFadden was called for pass interference on a pass into the end zone to give the Patriots a first down at the 1-yard line with 35 seconds to play. On the next play, Brady connected with Amendola on 1-yard pass to give the Patriots a 27-26 lead.

After a failed two-point play, Cleveland took the ensuing kick and moved to the 40-yard line where K Billy Cundiff missed on a 58-yard field goal try with one second to play.

Brady finished the game with 418 yards passing but completed just 7-of-19 pass attempts for 95 yards in the first half. He was 25-of-33 for 323 yards with two touchdowns in a big second half.

Vereen finished with 12 receptions for 153 receptions, setting single-game franchise records for most receptions and most receiving yards by a running back. Vereen's 153 receiving yards topped the 53-year old franchise running back record of 124 receiving yards, achieved by Dick Christy against the Oakland Raiders on Nov. 4, 1960.

The Patriots had only one of their first six first half drives reach Cleveland territory, but that drive stalled at the Cleveland 37-yard line. Cleveland took a 3-0 lead after taking the opening kickoff into New England territory, resulting in a 43-yard field goal. Later in the first quarter, Brady was intercepted by Cleveland at the 44-yard line, leading to a second Browns field goal early in the second quarter.

Campbell, who finished with 391 passing yards and three touchdowns, had a 40-yard touchdown pass to TE Gary Barnidge in the third quarter and his 80-yarder to Gordon to take a 19-3 lead.

The Patriots scored on their final five drives to secure the win.

#### CONNECTIONS

#### **CLEVELAND TIES**

- ★ Patriots DL John Hughes III went to Cincinnati and is originally from Gahanna, Ohio.
- ★ New England DB Nate Ebner went to Ohio State and grew up in Dublin, Ohio.
- ★ Patriots OL Joe Thuney is originally from Centerville, Ohio.
- ★ New England cornerbacks coach Josh Boyer is originally from Heath, Ohio. He was a four-year starter at Muskingum College and later served as a graduate assistant at University of Dayton.

#### **FORMER PATRIOTS**

- ★ Cleveland DB Don Jones played nine games for New England in 2014.
- ★ The brother of Browns WR Andrew Hawkins, Artell Hawkins, played for the Patriots from 2005-06.
- ★ Browns running backs coach Kirby Wilson coached running backs in New England from 1997-99.

#### **FORMER BROWNS**

- ★ Patriots head coach Bill Belichick was the head coach of the Browns from 1991-95.
- $\bigstar$   $\,$  New England tight ends coach Brian Daboll was the Browns offensive coordinator from 2009-10.
- ★ Patriots LB Barkevious Mingo played for the Browns from 2013-15, totaling 110 tackles.
- ★ New England DL John Hughes III played for the Browns from 2012-16 and amassed 109 tackles and 5.5 sacks during his time in Cleveland.
- ★ Patriots DL Jabaal Sheard Originally was originally drafted by Cleveland in the second round (37th overall) of the 2011 NFL Draft and played for the Browns through the 2014 season.

#### FORMER NFL TEAMMATES

- ★ Cleveland senior offensive assistant/wide receivers Al Saunders and offensive quality control/assistant wide receivers Bob Saunders worked in Kansas City when Patriots wide receivers coach Chad O'Shea worked for the Chiefs.
- ★ Browns OL John Greco also played with Patriots DE Chris Long in St. Louis, as well as with Patriots WR Danny Amendola during his time with the Rams.
- ★ Browns WR Andrew Hawkins and Patriots FB James Develin were teammates in Cincinnati during the 2011 season.
- ★ Cleveland DB Don Jones and and DB Jamar Taylor were defensive teammates with Patriots LB Jonathan Freeny at the Miami Dolphins.
- ★ Browns DL Stephen Paea and QB Josh McCown played with Patriots TE Martellus Bennett and LB Shea McClellin at the Chicago Bears.
- ★ Cleveland OL Shon Coleman, WR Ricardo Louis and DT Gabe Wright were teammates with DB Jonathan Jones at Auburn.
- ★ Browns P Britton Colquitt played for the Broncos when Patriots offensive coordinator Josh McDaniels was the head coach in Denver.
- ★ Cleveland K Cody Parkey and Patriots DB Eric Rowe were teammates in Philadelphia.
- ★ Patriots TE Clay Harbor and Browns OL Austin Pasztor were teammates at the Jacksonville Jaguars.

#### FORMER COLLEGE TEAMMATES

- ★ Cleveland OL Alvin Bailey played with Patriots TE AJ Derby and DL Trey Flowers at Arkansas.
- ★ Browns LB Tank Carder and Patriots OL Marcus Cannon were teammates at Texas Christian.
- ★ Cleveland DB Jamar Taylor and Patriots LB Shea McClellin were defensive teammates at Boise State.
- ★ Browns LB Nate Orchard and Patriots DB Eric Rowe were defensive teammates at Utah.
- ★ Cleveland **WR Terrelle Pryor Sr.** and Patriots **DB Nate Ebner** were teammates at Ohio State.
- ★ Browns LB Joe Schobert and Patriots RB James White were teammates at Wisconsin.
- ★ Cleveland associate head coach/offense Pep Hamilton coached at Stanford when Patriots DB Jordan Richards played for the team.





#### Bills 16, Patriots 0

#### October 2, 2016 \* Gillette Stadium

	1	2	3	4	Final
Buffalo Bills	7	6	3	0	- 16
New England Patriots	0	0	0	0	- 0

The Buffalo Bills handed the New England Patriots their first ever shutout loss at Gillette stadium with a 16-0 victory.

The first play of the game pretty much summed up the Patriots day. Rookie QB Jacoby Brissett, who made his second straight start, completed a short pass to WR Julian Edelman who turned the play into a 90-yard catch-and-run. However, the play was negated by a pass interference penalty against the Patriots.

The Bills responded with scoring drives on their first three offensive series for a 13-0 first half lead, Buffalo marched on a 12-play, 65-yard drive that ended with a 7-yard touchdown pass from QB Tyrod Taylor to RB LeSean McCoy for a 7-0 first-quarter lead. A 10-play, 52-yard drive ended with a 34-yard field goal early in the second quarter for a 10-0 lead. Buffalo moved 71 yards on the next series before settling for a 43-yard field goal to go in front, 13-0.

Taylor finished the game 27-of-39 for 246 yards with one touchdown and directed a unit that converted 7-of-15 third downs. New England was 1-of-12 on third down attempts.

New England squandered their only scoring opportunity in the first half after a fumble deep inside Buffalo territory. Brissett connected with TE Martellus Bennett on a 58-yard pass play for a first down at the Bills 17-yard line. The Patriots reached the 8-yard line before a holding call pushed them back to the 18. On the next play, Brissett scrambled up the middle before being hit and fumbling the ball to Buffalo.

New England drove into Buffalo territory three more times in the second half, but the drives resulted in a missed field goal, a turnover on downs and the last drive was on the final minutes of the game.

Brissett made his second straight start after QB Jimmy Garoppolo was a game day inactive due to a shoulder injury. He finished 17-of-27 for 205 yards with no touchdowns and no interceptions.

The Patriots allowed 16 first downs by Buffalo in the first half and managed just two first downs. The Patriots had nine penalties and had a total of five fumbles in the game.



#### PATRIOTS SHUT OUT

The Patriots were shut out for the 21st time in team history and for the first time since a 21-0 loss at Miami on Dec. 10, 2006. It is the first time the Patriots were shutout at home since losing 6-0 to the New York Jets on Nov. 28, 1993.



#### **BENNETT GOES OVER 100**

Bennett had his fourth career 100-yard game and his second of the 2016 season after finishing with five receptions for 109 yards. Bennett also had 114 yards receiving vs. Miami on Sept. 18, 2015.

#### BENNETT SETS CAREER LONG

TE Martellus Bennett caught a 58-yard pass from QB Jacoby Brissett in the second quarter. It is a career long for Bennett. His previous long was a 43-yard reception on Nov. 17, 2013, vs. Baltimore when he played for Chicago.

#### GRONKOWSKI PASSES COATES

Rob Gronkowski became the seventh Patriots player to reach 5,000 receiving yards with the team last season and entered the 2016 season tied with Ben Coates with 5,555 receiving yards all-time among NFL tight ends. Gronkowski [5,566] needs 161 receiving yards in 2016 to move past Irving Fryar (5,726) into fourth place on the Patriots all-time receiving yards list.

#### LINEUP NOTES

#### LB DANT'A HIGHTOWER RETURNS TO THE LINEUP

LB Dont'a Hightower returned to action after missing two games due to injury. He finished the game with eight total tackles and one quarterback hit.

#### QB JACOBY BRISSETT MAKES SECOND STRAIGHT START

2016 third-round draft pick QB Jacoby Brissett made his second straight start. He finished 17-of-27 for 205 yards.

#### WR DANNY AMENDOLA MAKES FIRST START OF 2016

WR Danny Amendola made his start of the season when the Patriots opened in a three-wide-out set.



#### **PATRIOTS**

- \*The Patriots can pass the Oakland Raiders (1973-1977) as the only team to advance to six straight Conference Championship games.
- \*The Patriots have won seven straight division titles (2009-15) to match the Los Angeles Rams (1973-79) for the most consecutive division titles and look to pass that mark in 2016.
- \*The Patriots have 15 straight winning seasons and need one more to tie the San Francisco 49ers (1983-98) and the Dallas Cowboys (1970-85) for the most consecutive winning seasons at 16 since the 1970 merger.
- \*The Patriots have participated in a postseason game for seven straight seasons and can become the fifth team in NFL history to play in a postseason game in at least eight consecutive seasons in 2016.
- \*The Patriots have advanced in the postseason for five straight seasons and need to advance in the postseason in 2016 to match the record of six straight seasons of postseason advancement by the Dallas Cowboys (1991-96).

#### **BILL BELICHICK**

- \*Bill Belichick (6) needs to reach one more Super Bowl as a head coach to break a tie with Don Shula (6) for the most conference titles.
- \*Belichick has four Super Bowl wins as a head coach to match Pittsburgh's Chuck Noll for the most wins. With one more Super Bowl win, Belichick will have the most wins by a head coach in Super Bowl history.
- \*Belichick is tied with Tom Landry and Don Shula with 13 division titles and needs one more division title to set the record for most among all head coaches.
- \*Bill Belichick is tied with Curly Lambeau for fourth place with 226 regular seasons wins and needs one more to pass him for sole possession of fourth place. He is behind Don Shula (328), George Halas (318) and Tom Landry (250).
- \*Belichick's Patriots teams have twice recorded five straight years of playoff advancement (2003-07 and 2011-15), tying the NFL record. If the Patrioits advance in 2016, they will set the NFL record by a head coach. John Harbaugh (2008-12), Mike Holmgren (1993-97), John Madden (1973-77) and Andy Reid (2000-04) also won a playoff game in five consecutive seasons.

#### TOM BRADY

- \* Tom Brady (172) needs eight more wins to become just the third NFL quarterback with 180 career regular-season wins to join Brett Favre (186) and Peyton Manning (186).
- \*Brady has 194 wins overall (172 in the regular season and 22 in the postseason) and needs seven more wins to become the all-time leader for most wins by an NFL quarterback. Peyton Manning (200: 186 in the regular season and 14 in the postseason) and Brett Favre (199: 186 in the regular season and 13 in the postseason) have the most wins in NFL history by a starting quarterback.
- \*If Brady reaches 30 or more touchdowns passes in 2016, he will become just the fourth player in NFL history with 30 or more touchdown passes in seven seasons, joining Brett Favre [9], Peyton Manning [9] and Drew Brees [8].
- \*Brady is tied with Peyton Manning with four seasons with 35 or more touchdowns and needs to reach 35 touchdowns in 2016 for his fifth season with 35 or more touchdowns to become the all-time leader in this category.
- \*Brady enters the 2016 season fifth on the NFL's all-time list with 58,028 career passing yards and needs 1,972 yards to become the fifth NFL player to reach 60,000 passing yards.
- \*Brady has passed for 4,000 yards eight times in his career and if he reaches 4,000 yards in 2016, he will be the third player to reach nine seasons with 4,000 yards, joining Peyton Manning [14] and Drew Brees [10].
- \*Brady led the NFL with 36 touchdowns passes in 2015, his fourth time leading the NFL in touchdowns. He tied Drew Brees, Len Dawson, Brett Favre, Peyton Manning, Johnny Unitas and Steve Young for most seasons leading the NFL in touchdown passes.

#### **TOM BRADY (CONT.)**

\*Brady will play in his 17th season in 2016 and become the longest tenured Patriots player, surpassing the 16 seasons by Steve Grogan (1975-90).

\*Brady's 17 seasons with one team will tie for the most by an NFL quarterback with John Brodie (San Francisco) and Dan Marino (Miami).

#### STEPHEN GOSTKOWSKI

- \*If Stephen Gostkowski leads the NFL in scoring in 2016, he will set the NFL mark for most seasons leading the NFL in scoring with six, moving past Don Hutson (5) and Gino Cappelletti (5). Gostkowski has led the NFL in scoring in 2008, 2012, 2013, 2014 and 2015.
- \*Stephen Gostkowski has led the NFL in scoring in each of the last four seasons (2012-15). He can become just the second player to lead the NFL in scoring in five straight seasons in 2016, joining Don Hutson (1940-44).
- $^*\mbox{ln}$  2015, Gostkowski became the first NFL player with four seasons of 150 or more points and can add to that in 2016.
- \*Gostkowski has the best field goal percentage in NFL history from 50 yards or more (78.3 percent (18-of-23).
- \*Gostkowski [4] needs one more 30-field goal season to tie David Akers and John Carney for the most in NFL history with five seasons of 30 or more field goals.
- \*Gostkowski has led the NFL in field goals three times (2008, 2013 and 2014). If he leads the NFL in field goals in 2016, he will join Lou Groza (5), Jack Manders (4), Ward Cuff (4) and Mark Moseley (4) as the only NFL players to lead the NFL in field goals in at least four seasons.

#### ROB GRONKOWSKI

- \*Rob Gronkowski has 66 overall touchdowns and needs three touchdowns in 2016 to move past Stanley Morgan [68] to become the all-time leader in touchdowns scored for the Patriots.
- \*Gronkowski (65) needs 3 receiving touchdowns to move past Stanley Morgan (67) to become the all-time leader in receiving touchdowns for the Patriots.
- \*With 5,566 receiving yards, Gronkowski needs 161 more yards in 2016 to move past Irving Fryar (5,726) into fourth place on the Patriots all-time receiving yards list.
- \*Gronkowski needs one more 1,000-yard season to join Tony Gonzalez and Jason Witten for the most 1,000-yard seasons by an NFL tight end with four.
- \*Gronkowski has an NFL-leading five seasons with 10 or more touchdowns by a tight end and can add to his record in 2016.
- \*Gronkowski enters the 2016 season with 64 touchdown receptions from Tom Brady, the second-most TD receptions from a QB and a tight end, behind the 78 by Philip Rivers and Antonio Gates. The 64 TD connections are the 8th most overall.
- $\star$ Gronkowski enters the 2016 season with 20 100-yard games, tied with Jason Witten for the fifth most among all NFL tight ends.
- \*Gronkowski has 5,566 receiving yards and needs 742 yards to move past Steve Jordan (6,307) for 10th place all-time among tight ends.

# 

# TEAM NOTES





# KRAFT

#### News & Notes

Since Robert Kraft purchased the team in 1994, the Patriots have experienced one of the most dramatic turnarounds in the history of sports. Now in his 23rd season of ownership, Kraft has transformed one of the league's least successful clubs into what observers view as a model NFL franchise. In the five seasons immediately preceding his purchase (1989-93), the Patriots were a moribund team, winning just 19 of 80 games (.238 pct.) and logging the worst record in the NFL over that span. When he bought the franchise on Jan. 21, 1994, Kraft



Knoft Ena

announced his intention to bring a championship to New England, a tall order considering the team's previous success rate. But under Kraft's leadership, the Patriots have won more division titles (15), conference crowns (7) and Super Bowl championships (4) than any other NFL team. Super Bowl XLIX was the seventh Super Bowl appearance since Kraft purchased the team, a period during which no other team has earned more than four berths. In Kraft's 22 seasons, the Patriots have qualified for the playoffs 17 times, more than doubling the franchise's accomplishments during its first 34 seasons.

	1960-93	1989-93	1994-16
Overall Record	225-276-9	19-61	269-125
Winning Pct.	.450	.238	.683
Super Bowl Titles	0	0	4
Conference Titles	1	0	7
Division Titles	3	0	15
Playoff Seasons	6	0	17
Playoff Record	4-6	_	25-13
Home Playoff Games	1	0	21
Home Playoff Record	0-1	-	18-3

#### **A CHAMPIONSHIP TRADITION**

#### **MULTIPLE LEAGUE CHAMPIONSHIPS SINCE 2001**

	LEAGUE	TITLES		
Los Angeles Galaxy	MLS	5		
New England Patriots	NFL	<mark>4</mark>		
Los Angeles Lakers	NBA			
San Antonio Spurs	NBA	4		
		3		
	MLB			
HIGHEST WINNING PERCENTAGE IN MAJOR PROFESSIONAL				
SPORT	S SINCE 1994 (Regula	r Season)		

o. o o					
TEAM L	EAGUE	PCT			
San Antonio Spurs	NBA	.691			
New England Patriots	NFL	.685			
Detroit Red Wings	NHL	.653			
Green Bay Packers	NFL	.644			
Pittsburgh Steelers	NFL	.631			
Denver Broncos	NFL	.615			

#### **244 GAME SELLOUT STREAK**

In the early 1990's, the Patriots seemed destined for relocation until Robert Kraft's purchase of the team rejuvenated local interest. In 1991, the season ticket base was just 17,635, barely enough to support the club. Now, the season tickets are capped and more than 50,000 fans are on a season ticket waiting list. The Patriots have sold out 244 consecutive home games, including playoff and preseason games (dating back to the 1994 season opener).

#### SINCE ROBERT KRAFT PURCHASED THE TEAM IN 1994

TOTAL VICTORIES SINCE 1994 (Regular Season)	
New England Patriots Green Bay Packers	244
Green Bay Packers	228
Pittsburgh Steelers	224
Denver Broncos	219
Indianapolis Colts	214
TOTAL VICTORIES SINCE 1994 (Incl. Postseason)	
New England Patriots	269
Green Bay Packers	246
Pittsburgh Steelers	
Denver Broncos	
Indianapolis Colts	228
Philadelphia Eagles	207

#### MOST HOME VICTORIES SINCE 1994 (Incl. Postseason)

New England Patriots			
Green Bay Packers			
Pittsburgh Steelers	 	1	139
Denver Broncos	 	1	136
Indianapolis Colts	 	1	128

#### WINNING PERCENTAGE SINCE 1994 (Incl. Postseason)

			•	•
TEAM	W	L	T	PCT.
New England Patriots	269	125	0	.683
Green Bay Packers	246	141	1	.635
Pittsburgh Steelers	242	143	1	.628
Denver Broncos	233	146	0	.615
Indianapolis Colts	228	157	0	.592
Baltimore Ravens	191	155	1	.552
Philadelphia Eagles	207	169	2	.550

#### SUPER BOWL CHAMPIONSHIPS SINCE 1994

New England Patriots4
Denver Broncos
Baltimore Ravens
Green Bay Packers2
Pittsburgh Steelers2
N.Y. Giants

#### **CONFERENCE CHAMPIONSHIPS SINCE 1994**

New England Patriots7
Pittsburgh Steelers4
Denver Broncos4
Green Bay Packers
N.Y. Giants
Seattle Seahawks

#### **DIVISION CHAMPIONSHIPS SINCE 1994**

New England Patriots	15
Green Bay Packers	11
Pittsburgh Steelers	11
Indianapolis Colts	10

#### **PLAYOFF VICTORIES SINCE 1994**

New England Patriots	20
Pittsburgh Steelers	18
Green Bay Packers	18
Baltimore Ravens	15
Denver Broncos	14
Indianapolis Colts	14
San Francisco 49ers	12
Seattle Seahawks	12

#### PLAYOFF GAMES PLAYED SINCE 1994

New England Patriots38
Green Bay Packers
Pittsburgh Steelers 30
Indianapolis Colts
Philadelphia Eagles
Baltimore Ravens
Denver Broncos
Seattle Seahawks
San Francisco 49ers

#### **PLAYOFF SEASONS SINCE 1994**

New England Patriots	17
Green Bay Packers	17
Indianapolis Colts	16
Pittsburgh Steelers	14
Philadelphia Eagles	12
Denver Broncos	12

#### **PLAYOFF WINNING PERCENTAGE SINCE 1994**

TEAM	W	L	PCT.
New England Patriots	25 .	13 .	658
Baltimore Ravens	15.	8	
N.Y. Giants	10.	6	
Denver Broncos	14.	9	609
Pittsburgh Steelers	18.	12	
St. Louis Rams	6 .	4	
New Orleans Saints		5	





#### ESTABLISHING A WINNING TRADITION

Kraft's winning percentage with the Patriots (.683) since taking over the team in 1994 is the highest among all owners/ownership groups with at least 200 wins (regular and postseason) with one team. He is just one of five owners with at least 200 wins and a winning percentage over .600.

	J 1	J	
OWNER	TEAM	YEARS	WINNING PCT.
Robert Kraft	Patriots	1994-present	.683
Eddie DeBartalo, Jr.	49ers	1977-1999	.636
Clint Murchison, Jr.	Cowboys	1960-1983	.634
Pat Bowlen	Denver	1984-present	.614
Joe Robbie	Dolphins	1966-1989	.609

#### **ALL-TIME POSTSEASON WINS BY AN OWNER**

Robert Kraft has 25 career postseason wins, which is the third-most in NFL history.

WINS	OWNERSHIP
34	The Rooney Family, Pittsburgh (1933-present)
32	Green Bay Packers (1919-present)
25	Robert Kraft, New England (1994-present)
24	the Mara Family, N.Y. Giants (1925-present)
22	Eddie DeBartalo, Jr., San Francisco (1977-1999)
21	Al Davis, Oakland/Los Angeles (1972-2011)
21	Bowlen Family, Denver (1984-present)

#### QB STABILITY

Since 1994, the Patriots have had 15 quarterbacks on their active roster. Of this group, only four quarterbacks have started a regular-season or post-season game for the club, the fewest total of any team in the NFL. Only Drew Bledsoe and Tom Brady have started on Opening Weekend for New England.

<u>Team</u>	Starting QBs since 1994	Opening Day QBs since 1996
New England	5	3
Green Bay	5	2 6
N.Y. Giants	7	6
Pittsburgh	12	7
San Diego	12	6
Houston**	13	5
Indianapolis	13	4
Cincinnati	13	7
New Orleans	14	6
Seattle	15	6
Carolina	15	7
Kansas City	15	7
Jacksonville	16	8
Atlanta	16	6
Detroit	17	7
Denver	18	7
Buffalo	18	10
San Francisco	18	8
Tennessee	18	7
Tampa Bay	18	10
Philadelphia	18	10
Baltimore*	19	9
N.Y. Jets	19	8
Miami	20	8
Minnesota	21	11
Washington	21	11
Dallas	22	6
Arizona	23	11
Los Angeles	23	8
Chicago	25	8
Oakland	25	11
Cleveland	29	14

<sup>\*</sup> Since 1996

#### A MODEL OF CONSISTENCY

With Bill Belichick in his 17th season as head coach, the Patriots have had just three head coaches since 1994, the fewest number by far of any AFC East team.

HEAD COACHES SINCE 1994	
3	
8	
9	
11	
	<b>3</b> 8 9

#### **COACHING CONSISTENCY**

Since Kraft took ownership of the team in 1994, the Patriots have had just three head coaches - Bill Parcells (1994-1996), Pete Carroll (1997-1999) and current head coach Bill Belichick (2000-present). The only team with fewer head coaches since 1994 is the Pittsburgh Steelers, who have had two - Bill Cowher (1992-2006) and Mike Tomlin (2007-present).

TEAM	HEAD COACHES SINCE 1994
Pittsburgh	2
New England	3
Baltimore Ravens*	3
* Since 1996	

NFL Average of new head coaches per team since 1994	Patriots Patriots
6.3	3

#### MILESTONE WIN FOR KRAFT

The victory over the New York Jets [12/21/14] was the 250th win under Robert Kraft. His 250 wins in his first 368 total games tied Chicago's George Halas for the fastest an owner has reached 250 victories.

#### **CONTINUITY BREEDS SUCCESS**

New England is the second team (1970s Pittsburgh Steelers) in NFL history – and first in 35 years – to win four Super Bowls with the same owner (Robert Kraft), head coach (Bill Belichick) and quarterback (Tom Brady).

# KRAFT PRODUCES MORE WINS THAN EVERY OTHER PATRIOTS OWNER COMBINED

The Patriots have 269 wins overall under Robert Kraft. He has produced more victories than every other Patriots owner combined. Under Kraft, the Patriots are 269-125 overall since he purchased the team in 1994. Kraft's predecessors in the owner's office went 225-276-9 in the 34 years prior to his purchase of the team.

<sup>\* \*</sup> Since 2002



# IN HISTORY

JANUARY 1, 1995

The Browns have called home to its newest field at FirstEnergy Stadium since it opened on the grounds of the old Cleveland Municipal Stadium in 1999.


When the Patriots travel to Cleveland to take on the Browns this week, they'll being stepping foot on the same grounds of the old Cleveland Municipal Stadium, the city's former multi-purpose park that served as home to the Browns for nearly 50 years. Cleveland's current playing field, most recently renamed, FirstEngery Stadium, opened on the grounds of the old arena in 1999. The Browns and Patriots share a history that dates back to November 21, 1971, the first time New England ever kicked off against Cleveland. That 1971 regular season matchup between the two teams was played at Municipal Stadium, but when the Browns and Patriots played each other for the last time on the historic field, a lot was on the line. On January 1, 1995, Cleveland hosted New England in the 1994 AFC Wild Card Game at Cleveland Municipal Stadium. The Patriots fell 20-13 in the contest after taking a lead early in the second quarter on a 60-yard drive led by quarterback Drew Bledsoe. New England scored the game's first touchdown on the end of that series when Bledsoe found running back Leroy Thompson in the end zone on the end of a 13yard pass. The Browns quickly came back with a 51-yard drive to take the 10-7 lead before New England responded with a 23-yard Matt Bahr field goal to tie the game before the half, but the comeback just wasn't enough. For one last time against the Patriots, home field advantage at Cleveland Municipal Stadium prevailed.





#### FINAL SCORE, A FINAL TIME

	1	2	3	4	FINAL
NE	0	10	0	3	13
CLE	3	7	7	3	20





#### Patriots Plan to Celebrate 15th Anniversary of the 2001 Super Bowl Season

#### PATRIOTS ANNOUNCE SERIES OF INITIATIVES THROUGHOUT 2016 SEASON

The New England Patriots will introduce a series of initiatives throughout the 2016 season to celebrate the 15th anniversary of the 2001 Super Bowl Championship team. The season-long celebration kicked off with a special content series that gives fans the opportunity to relive that magical season. The weekly features will run throughout the 2016 season and culminate on Dec. 4 with a special reunion of the 2001 team during a halftime ceremony of the Patriots game against the Los Angeles Rams at Gillette Stadium.

The Patriots claimed the first Super Bowl championship in its 42-year history on Feb. 3, 2002, with a 20-17 win over the St. Louis Rams in Super Bowl XXXVI in New Orleans.

The drama of Super Bowl XXXVI rivaled any pro football championship game up to that point. It began with the Patriots, much to the surprise of the TV broadcasters, choosing to be introduced as a team rather than the traditional introduction of individual players. The Patriots then went on to capture its first world championship in thrilling fashion over the heavily favored Rams, as Super Bowl XXXVI was the first to ever be won on the game's final play.

Fans will relive the moments that made 2001 so special through the following Patriots content:

#### VIDEO VIGNETTES

The Patriots will launch a series of video vignettes on the Patriots Twitter (@Patriots) and Facebook (New England Patriots) accounts as well as on the team's website (www.patriots.com). The vignettes will feature key stories from the 2001 season, including the Tom Brady/ Drew Bledsoe debate, the infamous Snow Bowl game against the Oakland Raiders in the AFC Divisional playoffs and the events surrounding Super Bowl XXXVI in New Orleans.



(From Right to Left) ESPNBoston's Mike Reiss, The Hall at Patriot Place's Bryan Morry, the Boston Herald's Ron Borges, CSNNE's Tom Curran and Patriots play-by-play voice Bob Socci discuss highlights from the 2001 season.

#### THE HALL AT PATRIOT PLACE

The Hall at Patriot Place presented by Raytheon will have a special exhibit dedicated to the 2001 season beginning in the fall. The exhibit will feature artifacts and images from the 2001 season.



#### PATRIOTS ALL-ACCESS

The Emmy Award-winning TV show, "Patriots All-Access," will feature "Where Are They Now" segments with many of the key players from that champion-ship team, including Richard Seymour and Lawyer Milloy. Also included in the show will be "Remember When" videos of the 13 best memories from the 2001 season.

#### PATRIOTS FOOTBALL WEEKLY

Patriots Football Weekly, the official newspaper of the New England Patriots, will run season-long posters of images from the 2001 season.









#### **DIVISIONAL DOMINANCE**

The New England Patriots own a 72-22 (.766) record in regular-season AFC East games since the beginning of the 2001 season, compiling the best intra-division record of any team in the NFL.

#### NFL'S TOP DIVISIONAL RECORDS SINCE 2001

Team	W	L	T	Pct.
New England	72	22	0	.766
Indianapolis	67	26	0	.720
Green Bay	65	28	1	.697
Pittsburgh	65	30	0	.684

#### **AFC EAST DIVISIONAL RECORDS SINCE 2001**

<u>Team</u>	W	L	T	Pct.	Div. Titles	Years Years
New England	72	22	0	.774	13	2001, 03-07, 09-15
N.Y. Jets	44	49	0	.473	1	2002
Miami	37	56	0	.398	1	2008
Buffalo	35	59	0	.372	0	_

The New England Patriots have won 12 division titles and have 12 playoff berths since realignment in 2002, most in the NFL.

#### MOST DIVISION TITLES SINCE 2002 REALIGNMENT

Team	Division Titles	Playoff Berths
New England	12	12
Indianapolis	9	12
Green Bay	8	11
Pittsburgh	6	9
Philadelphia	6	8

# **ROAD WARRIORS**

Since the start of the 2000 season, the Patriots have the best regular-season road record in the NFL.

TEAM	RECORD	PCT.
New England	84-45	.651
Philadelphia	79-49-1	.616
Indianapolis	77-53	.592
Pittsburgh	74-56	.569

#### **DECADE OF DOMINANCE**

The Patriots regular-season record of 137-43 (.761) over the past 10 seasons is the best in the NFL. Over the past 10 years, only five NFL teams have posted a winning percentage of .600 or better. The Patriots are the only team over .700.

REST RECORDS SINCE 2005

	DEG! NEGO!	IDO OIIVOL	2000	
<u>Team</u>	W	L	T	Pct.
New England	137	43	0	.761
Indianapolis	119	61	0	.661
Pittsburgh	114	66	0	.633
Denver	111	69	0	.617
Green Bay	110	68	1	.617
Baltimore	104	76	0	.578
Seattle	104	76	0	.578
San Diego	102	78	0	.567

#### WINNING THE CLOSE ONES

Since 2001, the New England Patriots own the NFL's best record (including postseason) in games decided by three points or fewer. The Patriots are the only team with a winning percentage above .700 in those games. New England is 7-2 in those close games in the playoffs, the only defeats are a 17-14 loss to the N.Y. Giants in Super Bowl XLII and a 20-18 loss in the 2014 AFC Cg=hampionship game at Denver.

## BEST RECORD IN GAMES DECIDED BY 3 POINTS OR FEWER (SINCE 2001; Playoffs Included)

Team	W	L	Т	Win Pct
New England Patriots	39	16	0	.709
Indianapolis Colts	40	19	0	.678
Denver Broncos	35	22	0	.614
Chicago Bears	30	20	0	.600
Atlanta Falcons	34	25	1	.575

#### THE GREAT EIGHT

The Patriots have the most overall wins among the original eight AFL teams.

#### OVERALL VICTORY TOTAL OF ORIGINAL AFL TEAMS (REGULAR AND POSTSEASON)

TEAM	W	Ĺ	T
New England Patriots	494	401	9
Denver Broncos	483	405	10
Oakland Raiders	472	416	11

#### A DOZEN W'S

The Patriots have won at least 12 games 10 times in team history, including six straight from 2010-15. San Francisco owns the NFL record with thirteen 12-win seasons since the NFL merger.

#### MOST CONSECUTIVE 12-WIN SEASONS SINCE 1970 MERGER

Indianapolis Colts	7 (2003-09)
New England Patriots	6 (2010-15)
Dallas Cowbovs	4 (1992-95)

#### 12-WIN SEASONS SINCE 1970 MERGER

1. San Francisco	13
2. Dallas	11
3. Denver	11
4. New England	10
5. Pittsburgh	9
6. Indianapolis	8

#### **BOUNCE BACK PATS**

Since the beginning of 2003, the Patriots are 40-6 (.870) in regular-season games following a loss. They have dropped back-to-back regular season games in 2006, 2009, 2011, 2012 and 2015 (twice). As a starter in his career, Tom Brady is 41-10 in games following a loss.





#### PROTECTING THE BALL

Since 2008, the Patriots lead the NFL with 50 games without turning the ball over. The Patriots are 45-5 in those games.

# ZERO TURNOVER GAMES (SINCE 2008)

Rk	Team	Zero-Turnover Games
1.	New England	50
2.	Green Bay	46
3.	San Francisco	43
4.	Kansas City	41
5t.	Baltimore	36
5t	Indianapolis	36

#### STELLAR INTER-CONFERENCE RECORD

The New England Patriots own a 46-11 (.807) record vs. NFC teams since realignment in 2002, the best inter-conference record in the NFL during that time.

#### NFL'S BEST INTER-CONFERENCE RECORD SINCE 2002

Team	W	L	Т	Pct.
New England	46	11	0	.807
Pittsburgh	39	18	1	.681
Indianapolis	36	21	0	.632
Denver	36	22	0	.614
Baltimore	34	22	0	.607
Cincinnati	34	20	2	.625
Philadelphia	34	23	1	.595



#### STINGY DEFENSE SHINES AGAIN

The Patriots defense allowed 19.7 points per game in 2015, marking the 10th season since 2001 that the team kept opponents under 20 points per game, tied with Baltimore and Pittsburgh for the most in the NFL over that span.

SEASONS ALLOWING 20 POINTS PER GAME OR FEWER SINCE 2001

Team	Seasons	<u>Years</u>
New England	10	2001, 2003-04, 2006-10, 2014-15
Baltimore	10	2001, 2003-06, 2008-11, 2014
Pittsburgh	10	2001, 2004-08, 2010-12, 2015
Miami	8	2001-03, 2005-06, 2008, 2011-12

#### MOST SACKS UNDER BELICHICK

The Patriots recorded 49 sacks in 2015, the sixth-most in team history.

MOST SINGLE SEASON SACKS IN PATRIOTS HISTORY

1. Boston Patriots, 1963	66
2. New England Patriots, 1977	58
3. New England Patriots, 1979	57
4. New England Patriots, 1984	55
5. New England Patriots, 1985	51
6. New England Patriots, 2015	49
Bold & Highlighted- NFL leader	

#### **UNDEFEATED MONTHS**

The Patriots finished the month of September with a 3-0 record for their 22nd undefeated since the 2000 season, the most in the NFL during that time period. Indianapolis is second with 15 undefeated months during that time.

## PATRIOTS UNDEFEATED MONTHS SINCE THE 2000 SEASON (NOT INCLUDING JANUARY)

2001 - December

2003 - October, November, December

2004 - September, November

2005 - December

2006 - October

2007 - September, October, November, December

2008 - December

2010 - October, December

2011 - December

2012 - November

2013 - September 2014 - October

2015 - September, October

2016 - September



#### TAKING CARE OF BALL PAYS OFF

Since 2002, the Patriots are an NFL-best 105-16 when throwing no interceptions.

TEAM	<b>GAMES WITH</b>	O INTS	W-L-T	WIN PCT.
New Engla	and	121	105-16-0	.868
Kansas Ci	ty	110	69-41-0	.627
San Franc	isco	103	74-28-1	.723
Jacksonvil	le	101	61-40-0	.604
Philadelph	ia	100	72-28-0	.720
Indianapol	is	99	83-16-0	.838
San Diego		96	71-25-0	.740
Baltimore		93	78-15-0	.839
Denver		93	74-19-0	.796
Tennesse	9	90	65-25-0	.722

#### **SCORING PACE**

The Patriots finished third in the NFL with 465 points in 2015, the sixth most in team history. They finished third in the NFL with 52 touchdowns in 2015, tied for the fifth-most in team history.

MOST PATRIOTS TD/SEASON	MOST PATRIOTS PTS / SEASON
75 in 2007	589 in 2007
67 in 2012	557 in 2012
65 in 2010	518 in 2010
61 in 2011	513 in 2011
52 in 2014	468 in 2014
52 in 2015	465 in 2015
52 in 1980	444 in 2013
52 in 1961	
50 in 2009	





# PROLIFIC

#### COMBINATION



Rob Gronkowski and Tom Brady have connected on 64 touchdown passes, the second-most touchdown connections between a quarterback and a tight end in NFL history.

Quarterback	Tight End	Team TD Cont	nections
Philip Rivers	Antonio Gates	San Diego	78
Tom Brady	Rob Gronkowski	New England	64
Drew Brees	Jimmy Graham	New Orleans	51
Drew Bledsoe	Ben Coates	New England	45
Peyton Manning	Dallas Clark	Indianapolis	44
Sonny Jurgensen	Jerry Smith	Washington	43
Dan Fouts	Kellen Winslow	San Diego	41
John Elway	Shannon Sharpe	Denver	41
Ben Roethlisberge	r Heath Miller	Pittsburgh	41

#### **TOP-10 TEAM**

The Patriots offense (4th) and defense (9th) both finished in the Top 10 in 2015. The last time the Patriots offense and defense finished in the top 10 in the same season was 2008 when the offense finished No. 5 and the defense No. 10.

# PATRIOTS SEASONS WITH A TOP 10 OFFENSE AND TOP 10 DEFENSE (SINCE 1970 MERGER)

2015	Offense-6	Defense-9
2008	Offense-5	Defense-10
2007	Offense-1	Defense-4
2004	Offense-7	Defense-9
1985	Offense-9	Defense-7
1980	Offense-10	Defense-8
1979	Offense-8	Defense-3
1978	Offense-1	Defense-9

#### RECORD SCORING STREAK

The Patriots set an NFL record by scoring in 38 consecutive quarters from Week 1 to Week 11 in 2015.

#### THE MOST CONSECUTIVE REGULATION QUARTERS WITH AT LEAST ONE POINT:

<u>Team</u>	Year(s)	Consec. quarters with points scored
New England	2015	38
St. Louis	1999-2000	31
Indianapolis	2005	31
New England	1993-94	27
Kansas City	2002	27
Oakland	2002	27

#### **RUSH TO VICTORY**

Since 2000, New England is 43-1 in the regular season when a Patriot eclipses 100 yards rushing. The only loss during the Bill Belichick era came at Miami on Dec. 20, 2004, when Corey Dillon rushed for 121 yards on 26 carries and the Patriots lost to the Dolphins, 29-28. Since then. New England is 29-0 with a 100-yard rusher.

#### **PATRIOTS**

- \*The 2015 Patriots matched the Oakland Raiders (1973-1977) as only the second team in NFL history to advance to five straight conference championship games.
- \*The Patriots have won seven straight division titles (2009-15) to match the Los Angeles Rams (1973-79) for the most consecutive division titles in NFL history.



# PATRIOTS Notes of Interest

#### TEAM

#### **PATRIOTS 2016 CAPTAINS**

The Patriots 2016 team captains were elected by their teammates.

#### **OFFENSE**

★ TE Rob Gronkowski

#### **DEFENSE**

★ LB Dont'a Hightower and DB Devin McCourty

#### **SPECIAL TEAMS**

★ Matthew Slater

McCourty and Slater were elected captains for a sixth time, while Gronkowski and Hightower are first-time team captains.

#### **SEVEN STRAIGHT DIV. TITLES**

The Patriots have won seven straight AFC East titles, the longest streak in AFC East history. The Patriots have won 13 of the last 15 division crowns and join the Los Angeles Rams [7: 1973-79] for the most consecutive divisiton titles.

#### MOST CONSECUTIVE DIVISION TITLES

Team	Division	Titles	Years
New England Patriots	AFC East	7	2009-15
Los Angeles Rams	NFC West	7	1973-79
Pittsburgh Steelers	AFC Central	6	1974-79
Minnesota Vikings	NFC Central	6	1973-78
Dallas Cowboys	NFL Capitol/NFC East	6	1966-71
Cleveland Browns	American/Eastern Conf.	6	1950-55
New England Patriots	AFC East	5	2003-07
Denver Broncos	AFC West	5	2011-15
Indianapolis Colts	AFC South	5	2003-07
Dallas Cowboys	NFC East	5	1992-96
San Francisco 49ers	NFC West	5	1986-90
Chicago Bears	NFC Central	5	1984-88
Oakland Raiders	AFC West	5	1972-76

#### SUCCESS WITH BALL SECURITY

In 2014, the Super Bowl champion Patriots and the NFC North champion Packers had only 13 giveaways, tied for the third fewest giveaways in a 16-game season in NFL history. The 2015 Patriots had the fewest giveaways in the NFL with 14. The Patriots are one of seven teams to have as few as 14 turnovers in a 16-game season, joining: Seattle (2014), Indianapolis (2013), Washington (2012), Green Bay (2011), Kansas City (2010) and the New York Giants (1990).

#### **FEWEST GIVEAWAYS IN 16-GAME SEASON**

2011 San Francisco	10
2010 New England	10
2014 Green Bay	13
2014 New England	13
2008 Miami	13
2008 New York Giants	13

#### BILL BELICHICK

#### WINNING SEASONS

Belichick (15 straight winning seasons) has the second-most consecutive winning seasons all time, trailing only Tom Landry with 20.

#### MOST CONSEC. DIVISION TITLES

Bill Belichick is the first NFL coach to lead his team to seven consecutive division titles. Paul Brown (1950-55), Tom Landry (1966-71), Bud Grant (1973-78) and Chuck Noll (1974-79) led their teams to six straight titles.

#### NFL COACHES WITH THE MOST CONSECUTIVE DIVISION TITLES

Head Coach	Teams	Consecutive Division Titles
Bill Belichick	Patriots	7 (2009-2015)
Paul Brown	Cleveland	6 (1950-1955)
Tom Landry	Dallas	6 (1966-1971)
Bud Grant	Minnesota	6 (1973-1978)
Chuck Noll	Pittsburgh	6 (1974-1979)

#### **POSTSEASON SUCCESS**

Belichick (23 playoff wins) passed Tom Landry (20) for the most postseason wins as a head coach.

#### **MOVING ON UP**

Belichick (249 overall career wins) moved past Curly Lambeau (229) for sole possession of fourth place on the NFL's all-time list.

#### **CAREER WINS**

Bill Belichick has 226 career regular-season wins, tied for fourth all-time in NFL history.

HEAD COACH	CAREER WINS
Don Shula	328
George Halas	318
Tom Landry	250
Bill Belichick	226
Curly Lambeau	226

#### 1ST-TIME QBS 6-0 UNDER BELICHICK

Under head coach Bill Belichick, rookie quarterbacks are now 6-0 in their first career starts after QB Jacoby Brissett picked up a 27-0 win in his first start.

Game	<u>Score</u>
Cleveland at LA Rams (9/20/93)	28-16 (W)
Cleveland at Cincinnati (10/29/95)	29-26 (W)
Patriots vs. Indianapolis (9/30/01)	44-13 (W)
Patriots at NY Jets (9/14/08)	19-10 (W)
Patriots at Arizona (9/11/16)	23-21 (W)
Patriots vs. Houston (9/22/16)	27-0 (W)
	Oeveland at LA Rams (9/20/93)  Cleveland at Cincinnati (10/29/95)  Patriots vs. Indianapolis (9/30/01)  Patriots at NY Jets (9/14/08)  Patriots at Arizona (9/11/16)



# PATRIOTS Notes of Interest

#### TOM BRADY

#### RECORD TITLE HOLDER

Tom Brady earned his NFL record 13th division championship in 2015.

# QUARTERBACK CAREER DIVISION TITLES Tom Brady 13

Peyton Manning	12
Joe Montana	9
Brett Favre	8
Terry Bradshaw	7
John Elway	7

#### MOST CONSEC. DIV. TITLES

Tom Brady set an NFL record by leading the Patriots to their seventh straight division title.

#### NFL RECORD FOR MOST CONSECUTIVE DIVISION TITLES BY A STARTING QB

<u>Player</u>	Team	Consecutive Division Titles
Tom Brady	Patriots	7 (2009-2015)
Terry Bradshaw	Steelers	6 (1974-1979)
Fran Tarkenton	Vikings	6 (1973-1978)

#### **TOUCHDOWN TOM**

Brady is fourth all-time with 428 career touchdowns, and is one of five NFL players to reach 400 touchdown passes.

#### **300-YARD GAMES**

Brady is third all-time with 71 career 300-yard passing games. Drew Brees [98] and Peyton Manning [93] are the only quarterbacks in front of him.

#### 30 TD PASSES

Brady (36) reached 30 touchdown passes in 2015 and is just the fourth player in NFL history with at least 30 or more touchdown passes in six seasons. His 36 touchdowns led the NFL in 2015.

#### 4.000-YARD PASSING SEASON

Brady (4,770) reached 4,000 passing yards in 2015. It is his eighth 4,000-yard season to join Peyton Manning (14) and Drew Brees (10) as the only players with at least 104,000-yard seasons.

#### PLAYER OF THE WEEK

Brady (25) needs two more AFC Offensive Player of the Week honors to tie Peyton Manning (27) for the most player of the week honors in NFL history.

#### **12-WIN SEASONS**

Since entering the NFL in 2000, Tom Brady's teams have reached 12 regular-season wins in 10 different seasons, second all-time, behind Peyton Manning.

#### STARTING QBS WITH THE MOST 12-WIN REGULAR SEASONS IN NFL HISTORY

PLAYER	SEASONS
Peyton Manning	12
Tom Brady	10
Brett Favre	6
John Elway	4
Jim Kelly	4

#### STEPHEN GOSTKOWSKI

#### KICKING INTO THE RECORD BOOKS

Gostkowski became the Patriots all-time scoring leader, passing Adam Vinatieri (1,158), with a 35-yard field goal vs. Miami (12/14/14).

#### PATRIOTS ALL-TIME LEADING SCORERS

1,357
1,158
1,130
692
442

#### **NFL SCORING LEADER**

Stephen Gostkowski led the NFL with 151 points in 2015, the ninth highest total in NFL history. He is the first NFL player to have four seasons of 150 or more points - 158 in 2013, 156 in 2014, 153 in 2012 and 151 in 2015.

#### ROB GRONKOWSKI

#### **GRONK REACHES 1,000**

Gronkowski (1,176) reached (1,000) receiving yards for the third time in his career in 2015. He is the sixth NFL tight end with at least three career (1,000) yard seasons.

# FIRST WITH S

Gronkowski became the first tight end in NFL history to have five seasons with 10 or more touchdowns after reaching double-digit touchdowns in 2015.

#### NFL TIGHT ENDS WITH MOST 10-PLUS TOUCHDOWN SEASONS

#### Rob Gronkowski 5-2010 (10), 2011 (18), 2012 (11), 2014 (11), 2015 (11)

Antonio Gates	4
Tony Gonzalez	3
Jimmy Graham	3
Dallas Clark	2
Vernon Davis	2
Shannon Sharpe	2
Wesley Walls	2
Julius Thomas	2



#### PATRIOTS ARE MOST FREQUENT SUPER BOWL TEAM OVER LAST 32

The Patriots have won eight conference championships since the 1984 season and have more conference titles than any other team over the last 32 years (since 1984). Additionally, the Patriots' seven conference titles over the last 27 years are two more than the next closest team and New England's six conference titles over the last 17 years are more than any other team.

Most Super Bowl Wins in Last 12 Seasons (2004-2015)
New England
Pittsburgh
Most Super Bowl Wins in Last 22 Seasons (1994-2015)
New England
Denver
Pittsburgh
Green Bay
N.Y. Giants
Baltimore
/ Outer realis
Most Super Bowl Wins in Last 32 Seasons (1984-2015)
New England
N.Y. Giants
San Francisco4
Dallas
Denver
4 Other Teams
6 Other Teams

New England	
Denver	
Pittsburgh	
N.Y. Giants	
Seattle	
7 Other Teams	
Most Conference Championships	
in Last 12 Seasons (2004-2015	
New England	
Pittsburgh	
Seattle	
Denver	
Indianapolis	
N.Y. Giants	
8 Other Teams	
Most Conference Championships	
in Last 17 Seasons (1999-2015	
New England	
Pittsburgh	
N.Y. Giants	
Seattle	

Most Conference Championships in Last 22 Seasons (1994-2015)
New England
Pittsburgh
Denver
Green Bay
N.Y. Giants
Seattle
5 Other Teams
Most Conference Championships in Last 27 Seasons (1989-2015)
New England
Denver
Buffalo
N.Y. Giants
Pittsburgh
3 Uther Teams
Most Conference Championships in Last 32 Seasons (1984-2015) New England
Denver
N.Y. Giants
San Francisco
Buffalo
Pittsburgh
3 Other Teams

#### HAVE YOU DONE FOR ME LATELY?

Since the 2011 season, the Patriots have maintained their spot atop the NFL in terms of regular season winning percentage and regular season points scored. Since the beginning of the 2011 season, the Patriots have the NFL's highest winning percentage and scored the most points in the NFL. The Patriots also have the NFL's second highest winning percentage since 2012 and have scored the most points since 2012. **HIGHEST WINNING PERCENTAGE SINCE 2011** 

TEAM	W	L	Т	PCT.	PF	PA
New England	64	20	0	.762	2528	1700
Denver	62	22	0	.738	2344	1792
Green Bay	58	24	1	.705	2339	1861
Seattle	56	28	0	.667	2046	1376
Cincinnati	54	29	1	.649	2027	1653
Pittsburgh	52	31	0	.625	2007	1678
San Francisco	50	34	1	.595	1817	1608
Carolina	48	35	1	.577	2077	1833

IEAIVI	VV	L		PG1.	PF	<u>PA</u>
New England	64	20	0	.762	2528	1700
Denver	62	22	0	.738	2344	1792
Green Bay	58	24	1	.705	2339	1861
Seattle	56	28	0	.667	2046	1376
Cincinnati	54	29	1	.649	2027	1653
Pittsburgh	52	31	0	.625	2007	1678
San Francisco	50	34	1	.595	1817	1608
Carolina	48	35	1	.577	2077	1833

HIGHEST WINNING F	PERCE	NTAG	E SINC	Œ 2012		
TEAM	W	L	Т	PCT.	PF	PA
Denver	54	14	0	.794	2035	1402
New England	51	17	0	.750	2015	1358
Seattle	49	19	0	.721	1725	1061
Cincinnati	45	22	1	.669	1683	1330
Green Bay	43	23	1	.649	1779	1502
Carolina	42	25	1	.625	1671	1404
Indianapolis	42	26	0	.618	1647	1625
Arizona	40	28	0	.588	1520	1373
Pittsburah	40	28	0	.588	1682	1451

HIGHEST WINNING	PERCE	NTAG	E SIN	CE 2013		
TEAM	W	L	T	PCT.	PF	PA
Denver	41	11	0	.788	1554	1113
New England	39	13	0	.750	1458	1027
Seattle	38	14	0	.731	1313	816
Carolina	35	16	1	.683	1314	1041
Cincinnati	35	16	0	.683	1292	1010
Arizona	35	17	1	.673	1270	1016
Kansas City	33	19	0	.635	1271	965

MOST POINTS SCORED SINCE 2011	
Team	Points
New England	<u> 2528</u>
Denver	2344
Green Bay	2339
New Orleans	2345
Carolina	2077
Philadelphia	2061
Seattle	
Cincinnati	2027
Dallas	2027

MOST POINTS SCORED SINCE 2012	
Team	Points
Denver	2035
New England	
New Orleans	
Green Bay	
Seattle	
Cincinnati	
Carolina	1671
Philadelphia	1665

MOST POINTS SCORED SINCE 2013	
Team	Points
Denver	1554
New England	1458
Philadelphia	1385
Green Bay	1346
Pittsburgh	1346
New Orleans	
Seattle	1313
Cincinnati	1292





#### NUMBERS

The Patriots forced two fumbles on kickoffs in the 27-0 win vs. Houston on sept. 22, 2016.

4

Bennett had his fourth career 100-yard game and his second of the 2016 season after finishing with five receptions for 109 yards vs. Buffalo (10/2/16). Bennett also had 109 yards receiving vs. Miami (9/18/16).

Stephen Gostkowski executed a successful onside kick vs. Washington (11/08/15) and vs. Philadelphia (12/06/15). It was his third (Cleveland -12/08/13 and the fourth in team history. The first came when Jim Lee Hunt recovered a Gino Cappelletti kick at the end of the first half in a 26-10 win vs. the NY Jets (9/27/64).

Rob Gronkowski had five 100-yard games in 2015. The NFL record for most 100-yard games by a tight end in a season is six by Tony Gonzalez (2004 and 2000) and Jimmy Graham (2013). Gronkowski also had five in 2011.

The Patriots became the first team in NFL history in 2014 to earn five straight first-round byes and extended that record with their sixth straight bye in 2015. Dallas and San Francisco earned four straight byes from 1992 through 1995 and Denver earned four straight from 2012-15.

The Patriots and Green Bay Packers are the only teams that have made the playoffs in each of the last seven seasons (2009-2015).

The Patriots have now had at least one rookie free agent make the team in 13 straight seasons (D.J. Foster and Jonathan Jones), the second-longest streak to 17 by Indianapolis.

The Patriots have gone 15 straight seasons without being swept by a division opponent after beating each of the AFC East teams in 2015, extending the longest such streak since the 1970 NFL merger.

16

The Patriots have scored in the final possessions of the first half and the opening possession of the second half 16 times since 2009, first in the NFL. New Orleans is second with 14 such scoring drives.

<u>21.6</u>

The Patriots special teams in 2016 have the best kickoff unit in the NFL, holding their opponent to an NFL-low starting possession average at the 21.6-yard line. .

The Patriots have won 22 straight home games against non-division AFC opponents. Their last loss to a non-division AFC team was a 33-10 loss vs. Pittsburgh on Nov. 30, 2008.

Following a perfect 3-0 record in September in 2016, the Patriots now have

22 undefeated months since 2000, the most in the NFL. Indianapolis is second with 15.

<u>43-1</u>

Since 2000, the Patriots are 43-1 when a Patriots player eclipses 100 yards rushing. The only loss during the Bill Belichick era was on Dec. 20, 2004, in a 29-28 Miami win. Since then, the Patriots are 29-0 with a 100-yard rusher.

<u>46-11</u>

Since realignment in 2002, the Patriots have the best inter-conference record in the NFL. 57

Stephen Gostkowski tied a team record with a 57-yard field goal at Dallas on

Oct. 11, 2015.

Rob Gronkowski and Tom Brady have connected on 64 touchdown passes. It is the second-most connections between a quarterback and a tight end in NFL history and is eighth overall.

The Patriots have won 83 straight home games when leading at halftime, adding to their NFL record. The last time the Patriots lost at home after leading at halftime was on Dec. 24, 2000, vs. Miami when they lost 27-24 after leading 21-17 at halftime.

#### TOM BRADY BY THE NUMBERS

<u>6</u>

Brady won his sixth conference title to pass John Elway (5) for most Super Bowl apprearances by a quarterback and matched DL Mike Lodish for the most Super Bowls played. Lodish played in six (four with Buffalo and two with Denver).

#### TOM BRADY BY THE NUMBERS (continued)

Brady joined Terry Bradshaw and Joe Montana as the only QBs with four Super Bowl wins. Only Hall of Fame DL Charles Haley (5) has more in NFL history.

<u>6</u>

Brady now has six seasons with 30 or more touchdown passes.

<u> 10</u>

Brady played in his 10th conference championship game in 2015 to match Gene Upshaw and George Blanda for the most conference championship game appearances.

<u>13</u>

The number of division championships won by Tom Brady, the most division titles ever by a quarterback. Peyton Manning is second with 12.

16

Brady set a Super Bowl record with 16 straight pass completions in Super Bowl XLVI vs. the New York Giants.

The longest streak of consecutive pass completions by Brady in a regular season game (Sept. 10, 2015 vs. Pittsburgh), a team record.

<u>92.0</u>

The percent of guarterback keepers converted by Brady (103 of 112) for first downs (77-of-82 on third-and-2 or less and 26-of-30 on fourth-and-2 or less).

172

Brady has 172 career regular-season wins with the Patriots, the most wins by a starting quarterback with one team. Brett Favre is second with 160 with Green Bay.

#### THE KRAFT ERA

4

The number of Super Bowl championships the Patriots have won since Robert Kraft purchased the team in 1994. That mark is the highest total in the NFL over that span.

The number of conference championships the Patriots have won since Robert Kraft purchased the team in 1994, setting a new NFL record for most conference championships as an owner.

The number of division championships won by the Patriots since Kraft purchased the team in 1994.

17

The number of playoff seasons earned by the Patriots in the 22 seasons since Robert Kraft purchased the team.

38

The number of playoff games the Patriots have appeared in since 1994, the most in the NFL. Green Bay has the second most with 33.

244

The number of consecutive home games that have been sold out, including all playoff and preseason games dating back to the 1994 season opener.

269

The number of games the Patriots have won since Robert Kraft purchased the franchise in 1994. Prior to Kraft's ownership, the team had won 225 total games in its entire 34-year history from 1960-93.

#### BELICHICK ERA

4

Bill Belichick has won four Super Bowls as a head coach to match Chuck Noll for the most Super Bowl wins by a head coach in NFL history.

4

Bill Belichick is the first coach to lead his team to four 500-point seasons [2007, 2010-12].

Bill Belichick (249 wins) passed Curly Lambeau (229 wins) for sole possession of fourth place on the NFL wins list.

Super Bowl XLIX was Belichick's ninth Super Bowl overall, including six as a head coach and three as an assistant coach.

13

The number of 11-win seasons by Bill Belichick to tie Don Shula's 13.






#### 22ND SEASON AS HEAD COACH • 42ND NFL SEASON

Overall Record: 249-124 (.668) • Regular Season: 226-114 (.665) • Postseason: 23-10 (.697)

With Patriots overall (2000-16): 212-79 [.729]

**Super Bowl Titles:** 6 (86, 90, 01, 03, 04, 14) • **Conf. Titles:** 9 (86, 90, 96, 01, 03, 04, 07, 11, 14) **Division Titles:** 20 (75, 78, 86, 89, 90, 96, 98, 01, 03, 04, 05, 06, 07, 09, 10, 11, 12, 13, 14, 15)



Bill Belichick is the only head coach in NFL history to win three Super Bowl titles in a four-year span. He won more regular season games (123) and more games overall (136) during a 10-year stretch (2002-11) than any other coach in NFL history. In the 2007 season, Belichick led the Patriots to the fourth undefeated and untied regular season in NFL history and the first since the NFL established a 16-game schedule in 1978. His 42 consecutive years as an NFL coach are second in NFL history to 44 by Tennessee's Dick LeBeau.



#### **AMONG THE GREAT**

Bill Belichick has recorded 249 career wins, which is fourth in NFL history. Belichick owns a career winning percentage of .668, which is second all-time, behind George Halas (.682).

## TOP WINNING PERCENTAGE AMONG HEAD COACHES WITH AT LEAST 160 WINS (INCL. POSTSEASON)

HEAD COACH	TEAM(S)	YEARS	W	L	T	PCT.
George Halas	CHI	1920-29,33-41,46-55,58-67	324	151	31	.682
BILL BELICHICK	CLE/NE	1991-95,00-16	249	124	0	.668
Don Shula	BAL/MIA	1963-95	347	173	6	.666
Curly Lambeau	GB/CHI/WAS	1921-53	229	134	22	.630

NOTE: Winning percentage calculated using current NFL rules, counting a tie as a half-win, half-loss.

#### MOVING ON UP

Bill Belichick is in fourth place on the NFL wins list with 249 career wins.

#### MOST WINS NFL COACHES

HEAD COACH	TEAM(S)	YEARS	W	L	T
Don Shula	BAL/MIA	1963-95	347	173	6
George Halas	CHI	1920-29, 33-41, 46-55, 58-67	324	151	31
Tom Landry	DAL	1960-88	270	178	6
BILL BELICHICK	CLE/NE	1991-95,00-16	249	124	0
Curly Lambeau	GB/CHI/W	/AS1921-53	229	134	22

NOTE: Winning percentage calculated using current NFL rules, counting a tie as a half-win, half-loss.

# SUPER SUCCESS

Bill Belichick has won four Super Bowls, matching Chuck Noll for the most by a head coach. He is the only coach to win four Super Bowls in the post-1993 salary cap era.

MOST SUPER BOWL VICTORIES

HEAD COACH	TEAM	TITLES	SEASONS
Bill Belichick	New England	4	2001, 2003, 2004, 2014
Chuck Noll	Pittsburgh	4	1974, 1975, 1978, 1979
Joe Gibbs	Washington	3	1982, 1987, 1991
Bill Walsh	San Francisco	3	1981, 1984, 1988

#### MOST CONSEC. DIVISION TITLES

NOTE: Sorted by most recent championship. Super Bowls have determined NFL champion since 1966.

Bill Belichick is the first NFL coach to lead his team to seven consecutive division titles. Paul Brown (1950-55), Tom Landry (1966-71), Bud Grant (1973-78) and Chuck Noll (1974-79) led their teams to six straight titles.

#### NFL COACHES WITH THE MOST CONSECUTIVE DIVISION TITLES

Head Coach	Teams	Consecutive Division Titles
Bill Belichick	Patriots	7 (2009-2015)
Paul Brown	Cleveland	6 (1950-1955)
Tom Landry	Dallas	6 (1966-1971)
Bud Grant	Minnesota	6 (1973-1978)
Chuck Noll	Pittsburgh	6 (1974-1979)

#### **ELITE COMPANY**

Bill Belichick is one of five NFL head coaches to win four or more championships since the league began postseason play in 1933, but the only one to win three in four years. Belichick joined an exclusive club in which each of the four other members has been enshrined in the Pro Football Hall of Fame.

HEAD COACHES WITH FOUR OR MORE NFL TITLES (Listed alphabetically)

HEAD COACH	CHAMPIONSHIP TEAM(S)
Bill Belichick	Patriots (SB XXXVI, XXXVIII, XXXIX, XLIX)
George Halas	Chicago Bears (1921, 33, 40, 41, 46, 63)
Curly Lambeau	Green Bay Packers (1929, 30, 31, 36, 39, 44)
Vince Lombardi	Green Bay Packers (1961, 62, 65, SB I, II)
Chuck Noll	Pittsburgh Steelers (SB IX, X, XIII, XIV)

#### **3X COACH OF THE YEAR**

The Associated Press named Bill Belichick the NFL's Coach of the Year in 2010, the third time that Belichick earned the honor. He was also named Coach of the Year following the 2003 and 2007 seasons, joining Don Shula [4-time winner] and Chuck Knox as the only three-time winners.





#### **CAREER MILESTONE FOR BELICHICK**

Belichick (226) is just the sixth NFL head coach to reach 200 career regular-season victories, joining Don Shula (328), George Halas (318), Tom Landry (250), Curly Lambeau (226) and Marty Schottenheimer (200).

#### NUMBER OF GAMES TO 200 REGULAR-SEASON WINS

282 Don Shula

288 George Halas

300 Curly Lambeau

#### 306 Bill Belichick

319 Tom Landry

327 Marty Schottenheimer

Head Coach	Teams W	'-L-T (regular season)
Don Shula	Colts/Dolphins	328-156-6
George Halas	Bears	318-148-6
Tom Landry	Cowboys	250-162-6
Bill Belichick	Browns/Patriots	226-114-0
Curly Lambeau	Packers/Cardinals/Redski	ns 226-132-22

#### **BETTER THAN AVERAGE**

Bill Belichick has led the Patriots to 15 straight winning seasons (2001-2015), second all-time, behind 20 by Tom Landry (1966-85).

#### MOST CONSECUTIVE SEASONS WITH A WINNING RECORD

HEAD COACH	TEAM	YEARS
Tom Landry	Dallas	20 - 1966-1985
Bill Belichick	New England	15 - 2001-2015
Curly Lambeau	Green Bay	14 - 1934-1947
Curly Lambeau	Green Bay	12 - 1921-1932
George Halas	Chicago	10 - 1933-1942
John Madden	Oakland	10 - 1969-1978

#### **10-WIN SEASONS**

Bill Belichick has coached the Patriots to 13 straight seasons with 10 or more wins, adding to his NFL record streak. In 2011, Belichick became the first coach in NFL history with nine straight seasons with at least 10 victories. George Seifert has the second most consecutive 10-win seasons with eight from 1989-1996 for San Francisco.

#### 11 ON 13

Bill Belichick tied Don Shula for most 11-win seasons in NFL history after leading the Patriots to 11 wins in 2015. Belichich has twelve 11-win seasons with New England and one with Cleveland

#### NFL HEAD COACHES WITH THE MOST 11-WIN SEASONS

Bill Belichick	13
Don Shula	13
Tom Landry	10

#### **A DOZEN TIMES 10**

Bill Belichick owns the NFL record among head coaches with 10 seasons of  $12\ \mathrm{or}\ \mathrm{more}\ \mathrm{wins}.$ 

#### NFL HEAD COACHES WITH THE MOST 12-WIN SEASONS

Head Coach	Team(s)	12-win Seasons
Bill Belichick	NE	10
Don Shula	BAL, MIA	8
Tony Dungy	IND	6
Tom Landry	DAL	6
Marty Schottenheimer	CLE, KC, SD	5

#### **BELICHICK'S DIVISIONAL SUCCESS**

# HEAD COACHES WITH THE HIGHEST WINNING PERCENTAGE AGAINST DIVISION OPPONENTS

#### (SINCE 1970 - MINIMUM 60 GAMES)

Head Coach	Teams	W-L-T	Win Pct.
Mike McCarthy	Green Bay	44-17-1	.718
George Allen L	A Rams, Washington	42-18-2	.700
Bud Grant	Minnesota	69-31-1	.688
Tom Landry	Dallas	101-46-0	.687
Bill Belichick	Cleveland/Patriots	89-45-0	.664
Marty Schottenheimer	CLE/KC/SD/WAS	95-51-0	.651

#### THE HEAD COACHES WITH THE MOST WINS AGAINST DIVISION OPPONENTS SINCE 1970

Head Coach	Teams	Wins vs. Div. Opponents
Don Shula	Miami	132
Tom Landry	Dallas	101
Dan Reeves	DEN/NYG/ATL	95
Marty Schottenheimer	CLE/KĆ/SD/WAS	95
Bill Belichick	CLE/Patriots	89

#### **BELICHICK'S PATRIOTS RENAISSANCE**

Once head coach Bill Belichick implemented his coaching design on the Patriots, his approach has given him the best record of any NFL head coach who has coached over 40 games since 2001 (including the postseason).

#### **NFL COACHES' RECORDS SINCE 2001**

TEAM	W	L	<u> </u>	PCT.
New England	207	68	0	.753
Tampa Bay/Indianapolis	101	41	0	.711
San Francisco	49	22	1	.688
Arizona	36	19	0	.655
Pittsburgh	70	35	1	.665
Green Bay	114	63	1	.643
Pittsburgh	101	58	0	.635
Seattle	70	41	0	.631
Baltimore	90	57	0	.612
Indianapolis	45	29	0	.608
	Tampa Bay/Indianapolis San Francisco Arizona Pittsburgh Green Bay Pittsburgh Seattle Baltimore	New England         207           Tampa Bay/Indianapolis         101           San Francisco         49           Arizona         36           Pittsburgh         70           Green Bay         114           Pittsburgh         101           Seattle         70           Baltimore         90	New England         207         68           Tampa Bay/Indianapolis         101         41           San Francisco         49         22           Arizona         36         19           Pittsburgh         70         35           Green Bay         114         63           Pittsburgh         101         58           Seattle         70         41           Baltimore         90         57	New England         207         68         0           Tampa Bay/Indianapolis         101         41         0           San Francisco         49         22         1           Arizona         36         19         0           Pittsburgh         70         35         1           Green Bay         114         63         1           Pittsburgh         101         58         0           Seattle         70         41         0           Baltimore         90         57         0

#### **ABOVE THE CENTURY MARK**

Bill Belichick has an overall record of 249-123. He joins Don Shula and George Halas as the only coaches with 100 more wins than losses.

#### MOST WINS NFL COACHES

HEAD COACH	TEAM(S)	RECORD
Don Shula	BAL, MIA	347-173-6
George Halas	Chicago	324-151-31
Bill Belichick	CLE, NE	249-123-0

#### 500+ FOR THREE STRAIGHT YEARS

Bill Belichick is the first head coach in NFL history to lead a team to three straight 500-point seasons (2010-12). The Patriots are the first franchise in NFL history to score 500 or more points in four seasons (2007-589, 2010-518, 2011-513 and 2012-557). St. Louis is the only other team to have done it three times (1999-526, 2000-540, 2001-503).

#### **MANNING ON BELICHICK**

#### Peyton Manning on Bill Belichick

"Coach Belichick is the best coach that I've ever competed against. I think it's safe to say he'll go down as the greatest NFL coach of all-time. His teams are always well-coached, always well-disciplined, and you know it's going to be a 60-minute fight. To me, that speaks to his coaching."





#### POSTSEASON PROWESS

#### BEST POSTSEASON RECORDS IN NFL HISTORY

(minimum of 10 games)

COACH	TEAM(S)	W	L	PCT.
Vince Lombardi	GB/WAS	9	1	.900
Tom Flores	Oakland	8	3	.727
Bill Walsh	San Francisco	10	4	.714
Joe Gibbs	Washington	17	7	.708
Bill Belichick	CLE/NE	23	10	.697
Jimmv Johnson	DAL/MIA	9	4	.692

#### MOST POSTSEASON GAMES AS A HEAD COACH **GAMES**

HEAD COACH

36

Tom Landry (Dallas) Don Shula (Baltimore/Miami) 36 Bill Belichick (Cleveland/New England) 33

#### PLAYOFF SUCCESS

#### MOST PLAYOFF WINS BY AN NFL HEAD COACH

HEAD COACH	. IEAM[S]	WINS
Bill Belichick	Cleveland Browns, NE Patriots	23
Tom Landry	. Dallas Cowboys	20
Don Shula	. Baltimore Colts, Miami Dolphins	19
Joe Gibbs	. Washington Redskins	17
Chuck Noll	. Pittsburgh Steelers	16

#### **DIVISION TITLES RECORD**

Bill Belichick guided the Patriots to the AFC East title in 2015. His 13 division titles are the most by a head coach since the 1970 merger. Don Shula is second with 11 division titles since the merger. Overall, Belichicks 13 division titles tie Shula and Tom Landry for the most division titles among all NFL head coaches.

#### FIRST WITH 14 WINS IN 4 SEASONS

Bill Belichick guided the Patriots to an NFL-best 14-2 record in 2010, becoming the first head coach ever to win at least 14 regular-season games in four separate seasons. Only four other coaches — San Francisco's George Seifert [3], Washington's Joe Gibbs [2], Chicago's Mike Ditka [2] and Miami's Don Shula (2) — have more than one 14-win season.

#### **NINE SB APPEARANCES ARE A RECORD**

Super Bowl XLIX was Bill Belichick's ninth Super Bowl in his career, the most appearances by an NFL coach in history.

#### MOST SUPER BOWL APPEARANCES AS A HEAD COACH OR ASSISTANT

HEAD COACH	SUPER BOWLS
Bill Belichick	9 (six as a head coach)
Dan Reeves	7 (four as a head coach)
Don Shula	6 (six as head coach)
Tom Landry	5 (five as a head coach)
Chuck Noll	5 (four as a head coach)
Marv Levy	5 (four as a head coach)

#### **GOOD IN DECEMBER**

Bill Belichick is 56-12 (.823) in December with New England, the best record in December among head coaches with one team in NFL history (min. 25 games). George Seifert is second (27-6, .818).

#### 10 CONFERENCE CHAMPIONSHIP GAMES

Bill Belichick reached his 10th conference championship game as a head coach in 2015, to match the 10 by Tom Landry since the 1970 merger.

Head Coach	Conference Championships
Bill Belichick	10
Tom Landry	10
Don Shula	7
Chuck Noll	7
John Madden	6
Bill Cowher	6






# BRADY

#### **CAREER NOTES**

Tom Brady has quarterbacked the Patriots to victories in 172 of his 223 career regular season starts, compiling a .771 winning percentage and giving him the best record of any quarterback in the Super Bowl era (since 1966). Brady's 155 career wins in his first 200 starts are the most in NFL history. Peyton Manning is second with 136 wins in his first 200 career starts.



#### RECORDING SUCCESS

TOP WINNING PERCENTAGE IN SUPER BOWL ERA (Since 1966, Minimum 50 Starts, Regular Season Only)

PLAYER	TEAM(S)	YEARS	W	L	Τ	PCT.
TOM BRADY	NE	2000-16	172	51	0	.771
Roger Staubach	DAL	1969-79	85	29	0	.746
Russell Wilson	SEA	2012-16	49	19	0	.721
Joe Montana	SF/KC	1979-94	117	47	0	.713

#### ACTIVE QUARTERBACKS WINNING PERCENTAGE

Minimum 32 Starts (two full seasons), Regular Season Only

QUARTERBACK	TEAM(S)	W	L	T	PCT.
TOM BRADY	NE	172	51	0	.771
Russell Wilson	SEA	49	19	0	.721
Aaron Rodgers	GB	82	40	0	.672
Ben Roethlisberger	PIT	116	57	0	.671
Andy Dalton	CIN	52	28	1	.648
Joe Flacco	BAL	78	48	0	.619
Andrew Luck	IND	36	23	0	.610
Tony Romo	DAL	78	49	0	.614
Matt Ryan	ATL	77	53	0	.592
Cam Newton	CAR	46	35	1	.567

#### TEN AFC CHAMPIONSHIP GAME APPEARANCES

The Patriots have reached 10 conference championship game in the Tom Brady -Bill Belichick era (since 2001 with Brady starting at QB). By omitting the season Brady missed due to injury in 2008, the Patriots have made 10 title games in the 14 seasons with Brady as the starter.

#### **APPROACHING WINS RECORD**

#### MOST CAREER WINS BY AN NFL QUATERBACK (REGULAR SEASON AND POSTSEASON)

Quarterback	Teams	Wins
Peyton Manning	IND/DEN	200 (186 reg. season/14 postseason)
Brett Favre	ATL/GB/NYJ/MIN	199 (186 reg. season/13 postseason)
Tom Brady	NE	194 (172 reg. season/22 postseason)
John Elway	DEN	162 (148 reg. season/14 postseason)

#### SIX 30-TD SEASONS

Brady has six 30-touchdown seasons overall. The only other Patriots quarter-back to have a 30-touchdown season was Vito "Babe" Parilli in 1964 when he led the AFL with 31. Brady is the fourth quarterback in NFL history to have 30 or more touchdown passes in at least six seasons and the fifth quarterback in NFL history with three or more straight seasons with 30 or more touchdowns.

## MOST SEASONS WITH 30-PLUS TOUCHDOWN PASSES

Brett Favre	9
Peyton Manning	9
Drew Brees	
TOM BRADY	6
Aaron Rodgers	5
Dan Marino	4
Tony Romo	4
Philip Rivers	4
Eli Manning	
Kurt Warner	

#### THREE-PLUS STRAIGHT 30 TOUCHDOWN SEASONS

I UUULHUUWIN SEASUNS
Drew Brees 8 (2008-2015)
Brett Favre 5 (1994-98)
Peyton Manning5 (2009-10, 12-14)
TOM BRADY 3 (2010-2012)
Dan Marino 3 (1984-86)

#### PILING UP THE WINS

Brady is one of three NFL quarterbacks with at least 170 career wins. (Regular season only)

RK	NAME	W	L	T	PCT.
1.	Brett Favre	186	112	0	.624
2.	Peyton Manning	186	79	0	.702
3.	Tom Brady	172	51	0	.771
4.	John Elway	148	82	1	.643
5.	Dan Marino	147	93	Ο.	613
6.	Drew Brees	125	95	0	.568
7.	Fran Tarkenton	124	109	6	.531
8.	Johnny Unitas	119	64	4	.647
9.	Joe Montana	117	47	0	.713
10.	Ben Roethlisberger	116	57	0	.671
11.	Terry Bradshaw	107	51	0	.677
12.	Warren Moon	102	101	0	.510

#### **FOUR 35-TD SEASONS**

Brady, who led the NFL in 2015 with 36 touchdowns, joined Peyton Manning as the only NFL players in history with at least 35 touchdowns passes in four different seasons.

QBS WITH THE MOST 35+ PASSING TOUCHDOWNS IN NFL HISTORY

<mark>15)</mark>
14)





#### BRADY ONE OF TEN

#### NFL PLAYERS TO AVG. 250 YARDS PER GAME

(Minimum 50 Games)			
PLAYER	TEAM	YARDS/GAME	
Drew Brees	SD/NO	281.3	
Peyton Manning	IND// DEN	270.5	
Matt Ryan			
Kurt Warner			
Tom Brady	ŃE	257.9	
Aaron Rodgers	GB	255.9	
Dan Marino	Miami	253.6	
Philip Rivers	SD	253.3	
Ben Roethlisberger.	PIT	252.1	
Carson Palmer			

#### **BRADY AT 4,000**

Brady (4,770) reached 4,000 passing yards for the eighth time in his career. ALL-TIME 4,000 YARD PASSING SEASONS

Peyton Manning 14 10 Drew Brees Tom Brady 8 Philip Rivers 6 Dan Marino

Brett Favre

6

Carson Palmer, Aaron Rodgers, Matt Ryan, Eli Manning and Matthew Stafford

#### PATRIOTS TOP PASSING YARDS/SEASON

Yards	Player	Year
5,235	Tom Brady	2011
4,827	Tom Brady	2012
4,806	Tom Brady	2007
4,770	Tom Brady	2015
4,555	Drew Bledsoe	1994
4,398	Tom Brady	2009
4,343	Tom Brady	2013
4,110	Tom Brady	2005
4,109	Tom Brady	2014
4,086	Drew Bledsoe	1996

#### 24 CAREER 4-TD GAMES

Brady has thrown four or more touchdowns in 24 games - 19 four-TD games, three five-TD games and two six-TD games. The Patriots are 23-1 when Brady throws four or more TD passes.

#### **MOST GAMES WITH 4+ TOUCHDOWN PASSES**

<u>PLAYER</u>	4+ ID GAMES
1. Peyton Manning	35
2. Drew Brees	28
3. Tom Brady	<mark>24</mark>
4. Brett Favre	23
5. Dan Marino	21
6. Johnny Unitas	17

#### **MOST GAMES WITH 4+ TDS AND NO INTERCEPTIONS**

141001	CHIVIED VVII
PLAYER	GAMES
Tom Brady	19
Drew Brees	19
Peyton Manning	18
Brett Favre	12

#### SIX FOR SIX-PLUS

Brady has thrown six touchdowns in a game two times and is one of eight NFL players to have thrown at least six touchdowns in a game two times. Brady threw six touchdowns at Miami (10/21/07) and vs. Tennessee (10/18/09).

#### NFL PLAYERS WITH AT LEAST TWO 6+TD GAMES

	PLAYER	6+ TD GAMES
	Peyton Manning	3 (Two 6 TD games and one 7 TD Game)
	George Blanda	2 games with 7 touchdowns
	Y.A. Tittle	2 (1 game with 7 and 1 with 6 TDs)
	Drew Brees	2 (1 game with 7 and 1 with 6 TDs)
	Tom Brady	2 games with 6 touchdowns
	Charley Johnson	2 games with 6 touchdowns
ı	Ben Roethlisberger	2 games with 6 touchdowns
	Aaron Rodgers	2 games with 6 touchdowns



Tom Brady (58,028) became the sixth NFL quarterback to reach 50,000 passing yards in the win vs. Cincinnati on Oct. 5, 2014. He moved past John Elway into fifth place all-time in a win vs. Denver (11/2/14).

<u>Player</u>	Passing yards
1. Peyton Manning	71,940
2. Brett Favre	71,838
3. Drew Brees	62,172
4. Dan Marino	61,361
5. Tom Brady	58,028
6. John Elway	51,475
7. Warren Moon	49,325
8. Fran Tarkenton	47,003
9. Vinny Testaverde	46,233
10.Eli Manning	45,373

#### A GOOD RATIO

Brady ranks first in touchdown-to-interception ratio among quarterbacks with 400 career TD passes. He ranks third in TD-to-INT ratio overall, behind only Aaron Rodgers and Russell Wilson.

#### BRADY TOPS 400 CLUB IN TD/INT RATIO NEL All-Time Dank in Darenthese

	10000		
Player	Touchdowns	Interceptions	s Ratio
Tom Brady	428 (4)	150 (55)	2.85 (3)
Peyton Manning	539 (1)	251 (9)	2.15 (5)
Drew Brees	438 (3)	208 (24)	2.11 (8)
Dan Marino	420 (5)	252 (8)	1.67 (21t)
Brett Favre	508 (2)	336 (1)	1.51 (31)

#### 400-TD CLUB

Tom Brady is one of five NFL players with at least 400 career touchdowns. MOST CAREER TOUCHDOWN PASSES

(regular season only) Bold indicates active players

(regular season orny) bola male	auco acuivo piayoro
AME	TOUCHDOWNS
eyton Manning	539
rett Favre	508
rew Brees	438
om Brady	428
an Marino	420
ran Tarkenton	342
ohn Elway	300
i Manning	298
/arren Moon	291
ohnny Unitas	290
֡	AME eyton Manning rett Favre rew Brees om Brady an Marino ran Tarkenton ohn Elway i Manning /arren Moon ohnny Unitas

#### **BRADY HAS RECORD FOR TDS WITH ONE TEAM**

Brady is third in NFL history in all-time touchdown passes (regular season and playoffs) and ranks first for most touchdowns with one team.

ALL-TIME TOLICHDOWN PASS LEADERS (INCLUDING PLAYOFFS)

ALL-I IIVIE	ALL-TIME TOUCHDOWN PASS LEADERS (INCLUDING PLATURES)								
<u>Player</u>	Years	Team(s)	Total TD	Reg. Season	<b>Playoffs</b>				
Peyton Manning	1998-Present	IND/DEN	579	539	40				
Brett Favre	1991-2010	ATL/GB/NYJ/MIN	552	508	44				
Tom Brady	2000-Present	NE	484	428	56				
Drew Brees	2001-Present	SD/NO	462	438	24				
Dan Marino	1983-1999	MIÁ	452	420	32				
Fran Tarkenton	1961-1978	MIN/NYG	353	342	11				
John Elway	1983-1998	DEŃ	327	300	27				
Joe Montána	1979-1994	SF/KC	318	273	45				

#### MOST TOUCHDOWN PASSES WITH ONE TEAM (INCLUDING PLAYOFFS)

Player	Years	Team(s)		Reg. Season	
Tom Brady	2000-Preser	nt NE	484	428	56
Brett Favre	1992-2007	GB	481	442	39
Dan Marino	1983-1999	MIA	452	420	32
Peyton Manning	1998-2010	IND	428	399	29



#### **ECLIPSING 3K**

Brady (4,770) once again reached 3,000 yards in 2015 for his 13th 3,000-yard season.

#### NFL RECORD FOR MOST 3,000-YARD SEASONS

18 Brett Favre
16 Peyton Manning
13 Tom Brady
13 Drew Brees
13 Dan Marino
12 John Elway

#### FRANCHISE LEADING PASSER

#### PATRIOTS ALL-TIME LEADING PASSERS

PLAYER	YEARS	ATT	COMP	YARDS
Tom Brady	2000-16	7,792	4,953	58,028
Drew Bledsoe	1993-01	4,518	2,544	29,657
Steve Grogan	1975-90	3,593	1,879	26,886

#### **NFL FRANCHISE WINS LEADER**

Tom Brady has 172 career regular-season wins with the Patriots, the most by a starting quarterback with one team. Brady made his 208th career start against Pittsburgh (9/10/15) when he won his 161st game. It took Brett Favre 253 starts to reach 160 wins.

#### MOST WINS AS A STARTING QUARTERBACK FOR ONE TEAM

Player	Wins	<u>Team</u>
Tom Brady	172	New England
Brett Favre	160	Green Bay
John Elway	148	Denver
Dan Marino	147	Miami
Pevton Manning	141	Indianapolis

#### **BRADY RACKS UP PASSING YARDS**

Brady has 71 NFL games with 300 or more yards passing and the Patriots are 59-12 in those games. He is one of three players with 70 300-yard games.

NFL QUARTERBACK 300-YARD GAMES (\*ACTIVE)

# PLAYER 300-YARD GAMES Drew Brees\* 98 Peyton Manning 93

reytorriviaririiriy	55
Tom Brady*	71
Dan Marino	63
Brett Favre	62
Kurt Warner	52
Dan Fouts	51
Warren Moon	49
Ben Roethlisberger*	47
Philip Rivers*	47

Brady had a career-best eleven 300-yard games in the 2011 season, tied for third in NFL history behind Drew Brees (13 in 2011) and Peyton Manning (12 in 2013). He had seven 300-yard games in 2015.

# TOP QB HOME STARTING RECORDS (MIN. 75 STARTS) SINCE 1970 MERGER (INCLUDES POSTSEASON)

PLAYER	TEAM(S)	W	L	Т	PCT.
Tom Brady	NE	112	18	0	.862
Terry Bradshaw	PIT	<i>7</i> 5	14	0	.843
John Flway	DEN	104	25	Ω	806

#### 39 GAME-WINNING DRIVES

Brady has 39 game-winning drives in the fourth quarter or overtime in the regular season.

MOST GAME WINNING DRIVES IN THE FOURTH QUARTER OR OVERTIME
(Regular Season)

(riogalar ecasori)						
	PLAYER	TEAMS	4TH QTR GAME-	<b>WINNING DRIVES</b>		
	1. Peyton Manning	IND/DEN	5	53		
	2. Dan Marino	Miami	4	47		
	3. Brett Favre	GB/NYJ/MIN	4	43		
	4. John Elway	Denver	4	40		
	5. Tom Brady	New England	3	<mark>39</mark>		
	6. Drew Brees	SD/NO	3	36		
	7. Warren Moon	HOU/MIN/SE	A/KC 3	35		

#### **BRADY'S COMEBACKS**

Brady has engineered 49 career game-winning performances to lead his team to a victory from a fourth-quarter deficit or tie.

to a victory from a fourth-quarter deficit or tie.  TIME REMAINING PASSING STATISTICS										
DATE		000		REMAINII						
DATE	-	OPP.	SCORE	IN REG.	ATT	<u>CMP</u>	YDS	<u>TD</u>	<u>INT</u>	FINAL
11/15/15	at	NYG	17-23	15:00	18	11	193	1	1	27-26
10/25/15		NYJ	16-17	15:00	17	14	150	2	0	30-23
02/01/15		SEA**	14-24	15:00	15	13	124	2	0	28-24
01/10/15		BAL*	28-28	15:00	8	9	72	1	0	35-31
12/21/14	at	NYJ	10-13	15:00	6	3	26	0	1	17-13
12/07/14	at	SD	13-14	15:00	8	7	112	1	0	23-14
12/08/13		CLE	3-19	15:00	20	16	142	2	0	27-26
12/01/13	at	HOU	21-24	15:00	12	8	87	0	0	34-31
11/24/13		DEN	21-24	15:00	19	12	100	1	0	(ot) 34-31
10/13/13		NO	23-27	1:13	5	7	70	1	0	30-27
09/08/13	at	BUF	20-21	4:31	7	7	36	0	0	23-21
10/21/12		NYJ	23-26	1:37	9	13	95	0	0	(ot) 29-26
09/30/12	at	BUF	21-21	15:00	7	4	78	2	0	52-28
01/22/12		BAL*	16-20	15:00	6	3	20	0	1	23-20
12/24/11		MIA	17-17	15:00	11	8	120	0	0	27-24
10/16/11		DAL	13-16	5:13	9	11	87	1	0	20-16
12/19/10		GB	21-27	13:49	6	5	82	1	0	31-27
11/25/10	at	DET	24-24	15:00	5	5	86	2	0	45-24
10/17/10		BAL	10-20	14:53	24	16	156	1	1	(ot) 23-20
09/14/09		BUF	13-24	5:32	13	11	112	2	0	25-24
12/29/07	at	NYG	23-28	15:00	12	8	130	1	0	38-35
12/03/07	at	BAL	17-24	14:25	17	7	113	1	0	27-24
11/25/07		PHI	24-28	15:00	16	11	109	0	0	31-28
11/04/07	at	IND	10-20	9:42	10	8	144	2	0	24-20
01/14/07	at	SD*	13-21	8:35	14	9	122	1	1	24-21
12/03/06		DET	13-21	13:07	15	14	101	0	0	28-21
11/26/06		CHI	10-10	14:46	7	6	98	1	0	17-13
09/10/06		BUF	14-17	15:00	6	3	58	0	1	19-17
11/13/05	at	MIA	15-16	2:53	2	2	76	1	0	23-16
10/30/05		BUF	7-16	10:07	4	4	69	0	0	21-16
10/09/05	at	ATL	28-28	3:52	2	2	17	0	0	31-28
09/25/05	at	PIT	10-13	14:19	12	12	167	0	0	23-20
02/06/05		PHI**	14-14	15:00	4	2	33	0	0	24-21
10/03/04	at	BUF	17-17	15:00	4	2	8	1	0	31-17
02/01/04		CAR**	29-29	1:08	5	4	47	0	0	32-29
01/10/04		TEN*	14-14	15:00	11	6	27	0	0	17-14
11/30/03	at	IND	31-31	10:21	6	3	31	1	0	38-34
11/23/03	at	HST	13-20	3:11	14	10	133	1	0	(ot) 23-20
11/03/03	at	DEN	23-26	2:51	4	5	58	1	0	30-26
10/19/03	at	MIA	13-13	15:00	10	7	147	1	0	(ot) 19-13
10/05/03		TEN	24-27	4:40	1	1	15	0	0	38-30
12/29/02		MIA	13-24	4:59	13	8	69	1	0	(ot) 27-24
11/10/02	at	CHI	19-30	5:16	14	9	116	2	0	33-30
09/22/02		KC	38-38	0:00	5	4	46	0	0	(ot) 41-38
02/03/02		STL**	17-17	1:21	8	5	53	0	Ō	20-17
01/19/02		OAK*	3-13	15:00	27	20	138	0	0	(ot) 16-13
12/16/01	at	BUF	6-9	5:57	13	9	116	0	0	(ot) 12-9
12/02/01		NYJ	14-16	15:00	7	6	56	0	Ō	17-16
10/14/01		SD	16-26	8:48	18	13	130	1	0	(ot) 29-26





#### LATE GAME WINNER

Brady now has seven career games in which he threw a game-winning touchdown pass in the final minute of the game to turn a Patriots deficit into a Patriots win.

11/10/02 at Chicago\* W 33-30

The Patriots trailed 30-25 when Brady threw a 20-yard touchdown to David Patten with 21 seconds left to give the Patriots a 33-30 win.

\*-Champaign, III.

11/3/03 at Denver W 30-26

The Patriots trailed 26-23 when Brady threw an 18-yard touchdown to David Givens with 30 seconds left to give the Patriots a 30-26 win.

12/3/07 at Baltimore W 27-24

The Patriots trailed 24-20 when Brady threw an 8-yard touchdown to Jabar Gaffney with 44 seconds left to give the Patriots a 27-24 win.

9/14/09 vs. Buffalo W 25-24

The Patriots trailed 24-19 when Brady threw a 16-yard touchdown to Ben Watson with 50 seconds left to give the Patriots a 25-24 win.

10/16/11 vs. Dallas W 20-16

The Patriots trailed 16-13 when Brady threw an 8-yard touchdown pass to Aaron Hernandez with 22 seconds left to give the Patriots a 20-16 win.

10/13/13 vs. New Orleans W 30-27

The Patriots trailed 27-23 when Brady threw a 17-yard touchdown pass to Kenbrell Thompkins with five seconds left to give the Patriots a 30-27 win.

12/08/13 vs. Cleveland W 27-26

The Patriots trailed 26-21 when Brady threw a 1-yard touchdown pass to Danny Amendola with 31 seconds left to give the Patriots a 27-26 win.

#### THREE TD: NO INT

Tom Brady is second in NFL history with 45 games with three or more touchdowns and no interceptions. The Patriots are 43-2 (.956) in such games.

#### PLAYER MOST GAMES WITH 3+ TD PASSES AND 0 INT.

Peyton Manning	51
Tom Brady	45
Drew Brees	38
Brett Favre	36
Aaron Rodgers	33

#### TOM BRADY'S RECORD AS A STARTER

	REG. SEASON	PLAYOFFS	TOTAL
Overall	172-51	22-9	194-60
Home:	97-15.	15-3.	112-18
Road:	75-37.	7-6*.	82-42
By Yardage Tota	I		
Less than 200:	35-16.	4-1.	39-17
200-299:	78-23.	11-5.	89-28
300 or more:	59-12.	7-3.	66-15
Other Records			
On Artificial Turf:.	108-16.	11-5.	119-21
Temp Below 40:.	35-6.	12-2.	
Thanksgiving or la	ater: 63-17 .		85-26
Leading at Halftin	ne: 132-16.	15-4.	147-20
Leading after 3 G	ltrs:141-9.	14-3.	155-12
Overtime:	9-4.	1-0.	
Passer rating >10		11-0.	107-6
*-Includes six Super B	owls at neutral sites		

#### RECORD TITLE HOLDER

Tom Brady earned his NFL record 13th division championship in 2015.

QUARTERBACK

CAREER DIVISION TITLES

#### 

#### **12-WIN SEASONS**

Since entering the NFL in 2000, Tom Brady's teams have reached 12 regular-season wins in 10 different seasons, second all-time, behind Peyton Manning.

STARTING QBS WITH THE MOST 12-WIN REGULAR SEASONS IN NFL HISTORY
SEASONS

<u>PLAYER</u>	SEASOI
Peyton Manning	11
Tom Brady	10
Brett Favre	6
John Elway	4
Jim Kelly	4

#### **MOST WINS IN 200 STARTS**

Brady had 155 career regular-season wins in his first 200 regular-season starts (.775 win pct.). Peyton Manning is second with 136 victories in his first 200 starts.

#### MOST WINS BY A STARTING QB THROUGH 200 REGULAR SEASON STARTS

Quarterback	Wins Through 200 Starts
Tom Brady	155
Peyton Manning	136
Dan Marino	125
John Elway	124

#### SIXTH TO REACH 4,000 COMPLETIONS

Tom Brady is one of six players in NFL history to reach 4,000 completions.

MOST PASS COMPLETIONS IN NFL HISTORY

1. Brett Favre	6,300
2. Peyton Manning	6,125
3. Drew Brees	5,481
4. Dan Marino	4,967
5. Tom Brady	4,953
6. John Elway	4,123
7. Warren Moon	3,988

#### THIRD FASTEST TO 4,000 COMPLETIONS

Tom Brady has now completed 4,953 passes over his career in the regular season, becoming just the sixth player (third fastest) in NFL history to achieve the feat.

#### **GAMES PLAYED TO 4,000 CAREER COMPLETIONS**

Drew Brees	169
Peyton Manning	183
Tom Brady	187
Dan Marino	193
Brett Favre	196
John Elway	227

#### **BRADY HAS SIXTH-BEST QB RATING**

PLAYER	YEARS	TEAM	RATING
Aaron Rodgers	2005-16	Green Bay	104.0
Russell Wilson	2012-16	Seattle	101.6
Tony Romo	2004-16	Dallas	97.1
Steve Young	1985-99	TB/SF	96.8
Peyton Manning	1998-15	IND/DEN	96.5
Tom Brady	2000-16	Patriots	96.4
Drew Brees	2001-16	SD/NO	95.9





#### MOST TD THROWS COACH/QB TANDEM

Tom Brady has thrown 428 career touchdowns under head coach Bill Belichick, the most touchdowns among any head coach/starting quarterback tandem.

#### MOST TDS/QB TANDEMS (Regular Season Only)

(ga.a.		,,
Quarterback/Head Coach	Team	<u>Touchdowns</u>
Tom Brady/Bill Belichick	NE	428
Dan Marino/Don Shula	MIA	352
Drew Brees/Sean Payton	NO	315
Len Dawson/Hank Stram	KC	232

#### **BRADY UNDEFEATED AGAINST 7**

Brady is undefeated against seven teams – Atlanta (4-0), Chicago (4-0), Dallas (4-0), Detroit (4-0), Jacksonville (5-0), Minnesota (4-0) and Tampa Bay (3-0). Brady is most successful against Buffalo, with a 25-3 career record and the non-divisional team he has beaten the most is Indianapolis (9-3).

#### NO PLACE LIKE HOME

Tom Brady made his 100th career home start against Chicago on Oct. 26, 2014. The win over Chicago gave Brady an 87-13 home record in his first 100 home starts, the best in NFL history since the merger for a quarterback with at least 50 starts.

# BEST HOME REGULAR SEASON STARTING RECORDS (MINIMUM 40 STARTS)

<u>Player</u>	Record
Tom Brady	97-15 (.866)
Terry Bradshaw	67-12 (.848)
Roger Staubach	49-10 (.831)
John Elway	92-23 (.805)
Aaron Rodgers	48-12(.800)
Joe Flacco	48-15 (.762)

#### BEST HOME REGULAR SEASON STARTING RECORD IN FIRST 100 STARTS

<u>Player</u>	Record
Tom Brady	87-13 (.870)
Brett Favre	82-18 (.820)
John Elway	77-23 (.770)
Peyton Manning	74-26 (.740)

#### WINNINGEST COACH/QB TANDEM

Bill Belichick and Tom Brady have the best winning percentage and most wins for a head coach/starting quarterback tandem since the 1970 merger.

#### WINNINGEST COACH/QB TANDEMS SINCE 1970

(Regular Season Only - by winning percentage)

Quarterback/Head Coach	Team	W	L	Т	Pct.
Tom Brady/Bill Belichick	NE	172	51	0	.771
Ken Stabler/John Madden	OAK	60	19	1	.756
Jim McMahon/Mike Ditka	CHI	46	15	0	.754
Peyton Manning/Tony Dungy	IND	73	24	0	.753
WINNINGEST COACH/QB TANDE	MS SINC	E 1970			

#### (Regular Season Only - by victories)

Quarterback/Head Coach	Team	W	L	T	Pct.
Tom Brady/Bill Belichick	NE	172	51	0	.771
Dan Marino/Don Shula	MIA	116	68	0	.630
Terry Bradshaw/Chuck Noll	PIT	107	51	0	.601

#### MOST STARTS UNDER ONE HC

Tom Brady made his 185th career start at Carolina on Nov. 18, 2013, all under Bill Belichick. It is the most starts by a quarterback under one head coach in NFL history. Brady surpassed Dan Marino, who had 184 career starts under head coach Don Shula. Brady now has 223 career starts under Belichick.

#### 13 GAMES WITH 300 YARDS, 4 TDS & 0 INTS

Tom Brady had his 13th NFL game with 300 yards, four touchdowns and no interceptions vs. Miami (10/29/15), second in NFL history to the 15 such games by Drew Brees.

#### **BRADY BEATS BUFFALO**

Tom Brady owns a 25-3 record against the Buffalo Bills and has more wins against Buffalo than any other NFL team. The New York Jets are second with 21 wins.

#### MOST WINS BY A STARTING QUARTERBACK AGAINST AN OPPONENT

<u>Player</u>	<u>Wins</u>
Brett Favre	26 wins against Detroit
Tom Brady	25 wins against Buffalo
Brett Favre	23 wins against Chicago
Dan Marino	22 wins against Indianapolis

#### NFL RECORD FOR ATTEMPTS BETWEEN INTS

Tom Brady attempted 358 consecutive regular-season passes without an interception, a streak spanning from Oct. 17, 2010-Sept. 1, 2011. Brady eclipsed Bernie Kosar's record on Dec. 26, 2010 at Buffalo.

#### MOST CONSECUTIVE PASS ATTEMPTS WITHOUT AN INTERCEPTION

358	Tom Brady (Patriots)	2010-11
312	Alex Smith (Kansas City)	2015
308	Bernie Kosar (Cleveland)	1990-91
294	Bart Starr (Green Bay)	1964-65
279	Jeff George (IND/ATL)	1993-94
277	Rich Gannon (Oakland)	2001
271	Jason Campbell (Washington)	2007-08

#### **SECOND IN DISTINCT HONOR**

Tom Brady has earned 25 AFC Player of the Week honors, second in NFL history Peyton Manning's 27 honors. Brady was named AFC Offensive Player of the Week for Week 8 in 2015 and was named AFC Offensive Player of the Month for September in 2015. That mark is tied with Manning for the most player of the month honors with eight.

#### **CAREER PLAYER OF THE WEEK AWARDS**

<u>Player</u>	Career	Team I	<b>POW Awards</b>	
Peyton Manning	1998-present	Colts/Broncos	27	
Tom Brady	2000-present	Patriots	25	
Dan Marino	1983-1999	Dolphins	18	
Brett Favre	1991-2010	Packers, Jets, Vikin	gs 16	
John Elway	1983-1998	Broncos	15	

# BIG IN DECEMBER

Tom Brady is 50-10 (.833) in December, the second-best record in December among quarterbacks with at least 20 starts. Roger Staubach is first [17-3, .850]. Among active quarterbacks, Philip Rivers is second with a 32-12 record (.727)





#### **MOST GAMES PLAYED AS A PATRIOT**

Tom Brady passed Bruce Armstrong at Dallas (10/11/15) with his 213th game played in a Patriot uniform.

<u>Player</u>	Games Player		
Tom Brady	225		
Bruce Armstrong	212		
Julius Adams	206		

#### SECOND PATRIOT WITH 200 STARTS

Tom Brady (223) is the second New England Patriots player to start in at least 200 games. Patriots Hall of Fame OL Bruce Armstrong started in 212 games during his career.

#### 200-PLUS STARTS

Tom Brady is one of nine NFL quarterbacks with at least 200 career starts in the regular season.

#### MOST NFL STARTS BY AN NFL QUARTERBACK

<u>Player</u>	<u>Starts</u>
Brett Favre	298
Peyton Manning	265
Dan Marino	240
Fran Tarkenton	239
John Elway	231
Tom Brady	223
Drew Brees	220
Vinny Testaverde	214
Warren Moon	203

#### **ELITE COMPANY**

Tom Brady (223 starts in the regular season and 30 postseason starts) and Pro Football Hall of Famer Jerry Rice [284 regular season starts and 29 postseason starts) are the only NFL players with at least 200 regular-season starts and at least 25 postseason starts.

#### **MOST VALUABLE PLAYERS**

MOST ASSOCIATED PRESS NFL MVP AWARDS

Peyton Manning 5\*

Brett Favre 3

Tom Brady 2\* (2007 and 2010)

Joe Montana 2 Aaron Rodgers 2\*

Johnny Unitas 2 Kurt Warner 2

Steve Young 2

\*Active



#### **BRADY GOES LONG**

Brady owns eight of the 10 4,000-yard passing seasons in Patriots history.

#### PATRIOTS TOP PASSING YARDS/SEASON

YARDS	PLAYER	YEAR
5,235	Tom Brady	2011
4,827	Tom Brady	2012
4,806	Tom Brady	2007
4,770	Tom Brady	2015
4,555	Drew Bledsoe	1994
4,398	Tom Brady	2009
4,343	Tom Brady	2013
4,110	Tom Brady	2005
4,109	Tom Brady	2014
4,086	Drew Bledsoe	1996

#### BRADY WINS TOUCHDOWN CROWN

Tom Brady finished the 2015 season with an NFL-leading 36 touchdowns. Brady has led the league in touchdown passes four times in his career (2002-28 tds, 2007-50 tds, 2010-36-tds and 2015-36-tds) and ties Drew Brees, Len Dawson, Brett Favre, Peyton Manning, Johnny Unitas and Steve Young for the most seasons leading the league in touchdown passes with four.

#### CAREER HIGH COMPLETIONS

Tom Brady set a career high in completions in 2015 with 402. Brady's previous best was 401 completions in 2011 and 2012. Brady (3) joins Drew Brees [7], Peyton Manning [3] and Matt Ryan [3] for the most seasons with 400 completions.



#### **BRADY THROWS FOR SECOND-HIGHEST TOTAL**

Tom Brady threw for 466 yards at Buffalo (9/20/15), marking the seventh time in Brady's career that he has eclipsed the 400-yard mark, the second-highest single-game mark of his career and the most ever against Buffalo, eclipsing the 464 yards by George Blanda in 1961.

MOST PASSING YARDS IN A GAME IN PATRIOTS HISTORY

Player	Date	Орр	Att	Cmp	Yds	TD	Int
Tom Brady	9/12/11	MIÁ	48	32	517	4	1
Tom Brady	9/20/15	BUF	59	38	466	3	0
Tom Brady	12/16/12	SF	65	36	443	1	2
Tom Brady	11/03/13	PITT	33	23	432	4	0
Drew Bledsoe	11/13/94	MIN	70	45	426	3	0
Drew Bledsoe	11/23/98	MIA	54	28	423	2	2
Tom Brady	9/18/11	SD	40	31	423	3	0





#### **50-YARD DOUBLE DOWN**

Brady has thrown at least two 50-yard passes in the same game nine times in his career. His career best came in 2009 with three 50-yard strikes in one

#### BRADY'S GAMES WITH AT LEAST TWO 50-YARD PASSES

10/9/05 @ Atlanta -55t (3Q) Bethel Johnson -51 (1Q) Deion Branch

## 1/14/06 @ Denver \*AFC Divisional Playoff Round -73 (4Q) Deion Branch

-51 (2Q) Andre' Davis

#### 12/31/06 @ Tennessee

-62t (3Q) Reche Caldwell -52 (1Q) Corey Dillon

#### 12/9/07 vs. Pittsburgh

-63t (2Q) Randy Moss -56t (3Q) Jabar Gaffney >Flea-flicker w/R. Moss

#### 11/15/09 @ Indianapolis

-63t (2Q) Randy Moss -55 (1Q) Randy Moss

#### 12/06/09 @ Miami

-58t (1Q) Randy Moss -58 (2Q) Wes Welker -81t (3Q) Sam Aiken

#### 11/22/12 @ NY Jets

-83t (2Q) Shane Vereen -56t (2Q) Julian Edelman

11/03/13 vs. Pittsburgh -57 (2Q) Danny Amendola -81t(4Q) Aaron Dobson

11/15/15 at New York Giants -76t (4Q) Rob Gronkowski -54(4Q) Brandon LaFell

#### PASSING YARD PACE

Tom Brady owns one of the eight 5,000-yard passing seasons in NFL history.

#### MOST PASSING YARDS IN A SEASON

Player	Yards
Peyton Manning (2013)	5,477
Drew Brees (2011)	5,476
Tom Brady (2011)	5,235
Drew Brees (2012)	5,177
Drew Brees (2013)	5,162
Dan Marino (1984)	5,084
Drew Brees (2008)	5,069
Matthew Stafford (2011)	5,038

## SPREADING THE WEALTH

Brady completed passes to 10 different receivers in the win at Buffalo [10/12/14]. It was the 10th time in his career he has completed passes to 10 different receivers in a game and the first time since 12/8/13 vs. Cleveland.

#### **BRADY TD PASS RATE**

Tom Brady threw for 50 touchdown passes in 2007.

#### QUARTERBACKS WITH 40 OR MORE TOUCHDOWN PASSES IN A SEASON

<u>Player</u>	Touchdown Passes
Peyton Manning (2013)	55
Tom Brady (2007)	50
Peyton Manning (2004)	49
Dan Marino (1984)	48
Drew Brees (2011)	46
Aaron Rodgers (2011)	45
Dan Marino (1986)	44
Drew Brees (2012)	43
Matthew Stafford (2011)	41
Kurt Warner (1999)	41
Andrew Luck (2014)	40

#### THE BRADY SIX

Tom Brady was the seventh quarterback selected in the 2000 NFL Draft

#### QUARTERBACKS TAKEN IN THE 2000 NFL DRAFT

Rd	Pick	Player	Taken By
1	18	Chad Pennington	NY Jets
3	65	Giovanni Carmazzi	San Francisco
3	75	Chris Redman	Baltimore
5	163	Tee Martin	Pittsburgh
6	168	Marc Bulger	New Orleans
6	183	Spergon Wynn	Cleveland
6	199	Tom Brady	New England

## **BRADY HANGS 50**

Brady and the Patriots knocked off Jacksonville, 51-17, on Sept. 27, 2015, the eighth time that New England scored at least 50 points in a game started by Brady, the most in NFL history. Pro Football Hall of Famer Len Dawson (6) is second. Brady's eight 50-point games are more than 20 current teams have in their entire history.

Date	Opponent	Score
10/28/07	vs. Washington	52-7
11/18/07	at Buffalo	56-10
10/18/09	vs. Tennessee	59-0
9/30/12	at Buffalo	52-28
11/18/12	vs. Indianapolis	59-24
11/03/13	vs. Pittsburgh	55-31
10/26/14	vs. Chicago	51-23
9/27/15	vs. Jacksonville	51-17

#### 300 IN A HALF

Brady had his fourth 300-yard half and his third 300-yard second half after throwing for 323 yards in the second half vs. Cleveland on Dec. 8, 2013.

YARDS	GAME	HALF
367	vs. San Francisco (12-16-12)	2nd half
345	vs. Tennessee (10-18-09)	1st half
323	vs. Cleveland (12-08-13)	2nd half
306	at Miami (9-12-11)	2nd half





#### **BRADY MOVES UP POSTSEASON LISTS**

Tom Brady threw three touchdown passes in the 2014 AFC Divisional Playoff game vs. Baltimore (01/10/15) to move past Joe Montana (45) for the most touchdown passes in the postseason with 46. Brady had a franchise record of 367 yards against the Ravens. He became the all-time postseason passing leader in the AFC title win.

leader in the AFC title win.

NFL ALL-TIME LEADERS: POSTSEASON TOUCHDOWN PASSES

THE ALL TIME LEADERS. I COTOLACCIA TOCCHIDOWN TACCEC			
PLAYER	TEAM	TOUCHDOWNS	
Tom Brady	New England	56	
Joe Montana	San Fran./Kansas City	45	
Brett Favre	Green Bay/Minnesota	44	
Peyton Manning	Indianapólis/Denver	40	
Dan Marino 👅	Miami	40 32	
Kurt Warner	St. Louis/Arizona	31	
Terry Bradshaw	Pittsburgh	30	

#### NFL ALL-TIME LEADERS: POSTSEASON TD PASSES, SINGLE GAME

PLAYER	TEAM	GAME	TOUCHDOWNS
Tom Brady	NE	AFC-D: NE vs. DEN '11	6
Daryle Lamonica	OAK	AFC-D: OAK vs. HOU '69	6
Steve Young	SF	SB: SF vs. SD '94	6

#### NFL ALL-TIME LEADERS: POSTSEASON PASSING YARDS

PLAYER	TEAM	YARDS
Tom Brady	New England	7,957
Peyton Manning	Indianapolis/Denver	7,339
Brett Favre	Green Bay/Minnesota	5,855
Joe Montana	San Fra <u>n</u> ./Kansas City	5,772
John Elway	Denver	4,964
Dan Marino	Miami	4,510

NFL ALL-TIME LEADERS: POSTSEASON COMPLETIONS

PLAYER	TEAM	COMPLETIONS
Tom Brady	New England	738
Peyton Manning	Indianapolis/Denver	649
Brétt Favre	Green Bay/Minnesota	481
Joe Montana	San Fran. // Kansas City	460

#### NFL ALL-TIME LEADERS: POSTSEASON COMP. PCT., SINGLE GAME

PLAYER	TEAM	GAME	COMP PCT.
Tom Brady	NE_	AFC-D: NE vs. JAX '07	92.9 (26-28)
Phil Simms	ŅYG	SB: NYG vs. DEN, '86	88.0 (22-25)
Kurt Warner	ARI	NFC-WC: ARI vs. GB '09	87.9 (29-33)

#### MOST 300-YARD GAMES, POSTSEASON HISTORY

111001 000		
PLAYER	TEAM	300-YARD GAMES
Tom Brady	New England	10
Peyton Manning	Indianapolis/Denver	9
Joé Montana	SF/Kansas City	6
Kurt Warner	STL/Arizona *	6
Drew Brees	San Diegó/New Orleans	6
Dan Fouts	San Diego	5

#### NFL ALL-TIME LEADERS: POSTSEASON TO PASSES, CONSECUTIVE GAMES

PLAYER	TEAM	GAMES
Brett Favre	GB/MIN	20 (1995-2009)
Tom Brady	ΝE	18 (2001-2011)
Dan Marino	MIA	13 (1983-1995)

#### **BRADY IN POSTSEASON**

With the win in Super Bowl XLIX and another MVP Award, Brady is now tied for most Super Bowl wins as a QB and most Super Bowl MVP awards.

#### **QBs WITH 3 OR MORE SUPER BOWL VICTORIES**

PLAYER	TEAM	WINS
Tom Brady	NE	4
Terry Bradshav	v PIT	4
Joe Montana	SF	4
Troy Aikman	DAL	3

#### PLAYERS WITH MULTIPLE SUPER BOWL MVP AWARDS

PLAYER	TEAM	<b>MVPS</b>
Tom Brady	NE	3
Joe Montana	SF	3
Terry Bradshaw	PIT	2
Bart Starr	GB	2
Eli Manning	NYG	2

#### **BRADY HAS MOST PLAYOFF WINS**

Tom Brady is the winningest quarterback in NFL playoff history among signal callers who have made at least 10 starts.

#### MOST PLAYOFF WINS BY STARTING QB IN NFL HISTORY

WOOTTENTON	WINTED TOTALLING GENE	THE FINOTOTIO
PLAYER	TEAM	PLAYOFF WINS
Tom Brady	New England	22
Joe Montana	San Fran./K.C.	16
Terry Bradshaw	Pittsburgh	14
John Elway	Denver	14
Peyton Manning	Indianapolis/Denver	14
Brett Favre	Green Bay	13
Troy Aikman	Dallas	11
Roger Staubach	Dallas	11
Ben Roethlisberger	Pittsburgh	11

## HIGHEST PLAYOFF WIN PCT. BY STARTING QB IN NFL HISTORY (Minimum 10 Starts)

PLAYER	TEAM	W	L	PCT		
Bart Starr	Green Bay	9	1	.900		
Jim Plunkett	Oak./L.A. Raiders	8	2	.800		
Terry Bradshaw	Pittsburgh	14	5	.737		
Troy Aikman	Dallas	11	4	.733		
Eli Manning	NY Giants	8	3	.727		
Tom Brady	New England	22	9	.710		
Joe Montana	San Fran./K.C.	16	7	.696		
Kurt Warner	St. Louis/Arizona	9	4	.692		
John Elway	Denver <sup>'</sup>	14	7	.667		
Joe Flaccó	Baltimore	10	5	.667		
Ben Roethlisberger	Pittsburgh	11	6	.647		
MOST DI AVOSE STADTE DV A QUADTEDDACK						

#### MOST PLAYOFF STARTS BY A QUARTERBACK

PLAYER	TEAM	STARTS
Tom Brady	New England	31
Peyton Manning	Indianapolis/Denver	27
Brett Favre	Green Bay/Minnesota	24
Joe Montana	San Fran./Kansas City	23
John Elway	Denver	21

#### **BRADY IN THE SUPER BOWL**

Brady is the all-time leader in Super Bowl passing yards (1,605) and with his four touchdowns in Super Bowl XLIX, increased his Super Bowl touchdown total to 13, to move past Joe Montana (11) for the most touchdown passes in Super Bowl history. Brady's six Super Bowl starts are the most among all quaterbacks in NFL history.

#### **SUPER BOWL PASSING YARDS**

PLAYER	ATT	COMP	YARDS
Tom Brady	247	164	1,605
Kurt Warner	132	83	1,156
Joe Montana	122	83	1,142
John Elway	152	76	1,128
Peyton Manning	155	103	1,001
Terry Bradshaw	84	49	932

#### SUPER BOWL PASSING TOUCHDOWNS

PLAYER	APPEARANCES	TDS		
Tom Brady	6	13		
Joe Montana	4	11		
Terry Bradshaw	4	9		
Roger Staubach	4	8		
Kurt Warner	3	6		
Steve Young	2	6		
SUPER BOWL STARTS BY A QUARTERBACK				

STARTING QB	TEAM	#	APPEARANCES
Tom Brady	NE	6	XXXVI, XXXVIII, XXXIX, XLII,
			XLVI, XLIX
John Elway	DEN	5	XXI, XXII, XXIV, XXXII, XXXIII
Terry Bradshaw	PIT	4	IX, X, XIII, XIV
Jim Kelly	BUF	4	XXV, XXVI, XXVII, XXVIII
Peyton Manning	IND/DEN	4	XLI, XLIV, XLVIII, 50
Joe Montana	SF <sup>′</sup>	4	XVI. XIX. XXIII. XXIV

VI, X, XII, XIII

DAL

Roger Staubach





#### BRADY'S SIX CONFERENCE TITLES ARE THE MOST OF ANY STARTING QB IN SUPER BOWL ERA

The 2014 AFC Championship was Tom Brady's sixth conference title as a starting quarterback, passing John Elway for the most conference titles in NFL history during the Super Bowl Era (since 1966).

#### MOST CONFERENCE CHAMPIONSHIPS AS A STARTING QUARTERBACK IN SUPER BOWL ERA

11100	MOST SOME EMERGE SHAMI ISNOTH CASA CHAMINES COAMENDASK IN SOME EMBOWE EMA				
STARTING QB	TEAM	#	SEASONS	SUPER BOWL APPEARANCES	
Tom Brady	New England	6	2001, 2003, 2004, 2007, 2011, 2014	XXXVI, XXXVIII, XXXIX, XLII,	
	_			XLVI, XLIX	
John Elway	Denver	5	1986, 1987, 1989, 1997, 1998	XXI, XXII, XXIV, XXXII, XXXIII	
Terry Bradshaw	Pittsburgh	4	1974, 1975, 1978, 1979	IX, X, XIII, XIV	
Jim Kelly	Buffalo	4	1990, 1991, 1992, 1993	XXV, XXVI, XXVII, XXVIII	
Joe Montana	San Francisco	4	1981, 1984, 1988, 1989	XVI, XIX, XXIII, XXIV	
Roger Staubach	Dallas	4	1971, 1975, 1977, 1978	VI, X, XII, XIII	
Peyton Manning	Indianapolis/Denver	4	2006, 2009, 2013, 2015	XLI, XLIV, XLVIII, 50	
Troy Aikman	Dallas <sup>'</sup>	3	1992, 1993, 1995	XXXVII, XXXVIII, XXX	
Bob Griese	Miami	3	1971, 1972, 1973	VI, VII, VIII	
Ben Roethlisberger	Pittsburgh	3	2005, 2008, 2010	XL, XLIII, XLV	
Fran Tarkenton	Minnesota	3	1973, 1974, 1976	VII, IX, XI	
Kurt Warner	St. Louis/Arizona	3	1999, 2001, 2008	XXXIV, XXXVI, XLIII	

#### **SUPER COMBINATION**

New England head coach Bill Belichick and quarterback Tom Brady won their sixth conference championship together in 2014, Three other coach/quarterback duos have qualified for four Super Bowls - Dallas' Tom Landry and Roger Staubach; Buffalo's Marv Levy and Jim Kelly, and Pittsburgh's Chuck Noll and Terry Bradshaw.

#### MOST CONFERENCE CHAMPIONSHIPS BY A HEAD COACH-QUARTERBACK TANDEM

QUARTERBACK	HEAD COACH	TEAM	CONFER	PENCE TITLES YEARS
Tom Brady	Bill Belichick	New England	6	2001, 2003, 2004, 2007, 2011, 2014
Roger Staubach	Tom Landry	Dallas	4	1971, 1975, 1977, 1978
Jim Kelly	Marv Levy <sup>*</sup>	Buffalo	4	1990, 1991, 1992, 1993
Terry Bradshaw	Cuck Noll	Pittsburgh	4	1974, 1975, 1978, 1979

# DIVISION

#### TITLES

13

Tom Brady added to his NFL record with his 13th division championship in 2015 Peyton Manning has the second-most with 12 division titles.

Quarterback	Career Division Titles
Tom Brady	13
Peyton Manning	12
Joe Montana	9
Brett Favre	8
Terry Bradshaw	7
John Elway	7

# BRADY SETS NFL RECORD FOR MOST CONSECUTIVE DIVISION TITLES

Tom Brady set an NFL record by leading the Patriots to their seventh straight division title in 2015.

Player	Team	Cons. Division Titles
Tom Brady	Patriots	7 (2009-15)
Terry Bradshaw	Steelers	6 (1974-79)
Fran Tarkenton	Vikinas	6 (1973-78)

#### BRADY SET NFL RECORD FOR MOST CONSECUTIVE COMPLETIONS IN SUPER BOWL HISTORY

In Super Bowl XLVI, Brady completed a record 16 straight passes to set a new Super Bowl record. The previous record was held by Joe Montana, who had 13 straight completions in Super Bowl XXIV.

# BRADY TIES NFL RECORD WITH HIS 10TH CONFERENCE CHAMPIONSHIP

Tom Brady appeared in his 10th conference championship game in 2015 to tie Gene Upshaw and George Blanda for the most conference championship game appearances.

#### **BRADY POSTSEASON GAMES**

The 2015 playoff game vs. Denver was Tom Brady's 31th postseason game, the most in NFL history.

<u>Player</u>	Teams	Postseason Games
Tom Brady	Patriots	31
Adam Vinatieri	NE/IND	30
Jerry Rice	SF/OAK/SEA	29
D.D. Lewis	Dallas	27
Peyton Manning	IND/DEN	27
GOO	DD THINGS	<b>COME IN THREES</b>

Tom Brady threw for three or more touchdowns in all three 2014

postseason games with three vs. Baltimore, three vs. Indianapolis and four in the Super Bowl vs. Seattle. Brady now has eight postseason games with three or more touchdown passes. Only Joe Montana has more three TD-pass playoff games since the merger than Tom Brady's seven. Brady is 8-0 in those games.

#### Most 3 Pass TD Playoff Games - Since Merger

Joe Montana	9
Tom Brady	8
Peyton Manning	6
Brett Favre	6







#### **FOOTBALL FAMILY**

David Andrews is the nephew of long-time NFL head coach and player Dan Reeves

Andrews said the bond between the two is still strong and he still seeks Reeves' advice.

"Not many people in my family know what it's like to play in the NFL," he told the *Boston Globe.* "So he's kind of the only one I can bounce things off or someone who might understand what it's like, so it's definitely cool."



#### **WEARING TROY BROWN'S #80 JERSEY**

When Danny Amendola joined the Patriots in the 2013 offseason, he was assigned jersey #80, the same number worn by Patriots' Hall of Famer Troy Brown, who finished his career as the team's all-time leading receiver and is punt returner.

Said Amendola on wearing Brown's jersey #80: "I talked to (Troy Brown) a little bit before I came here. I told him he's one of the greatest ever, and it's an honor to wear No. 80. I'm going to try to represent it the best I can."



#### BENNETT GETS CREATIVE

Martellus, who prefers to go by 'Marty," is known for his sense of humor, creativity and charismatic personality.

- ★ Bennett has a spot in his home that he calls the "Imagination Lounge." In this area, he develops creative projects including an animated feature film and a children's book series, "Hey A.J.!" featuring a character based on his daughter, Jett.
- $\star$  He credits Tim Burton, Dr. Seuss, Pixar and Dreamworks as his creative inspirations.
- ★ Martellus keeps a journal on his nightstand so he can record his never-ending flow of imaginative thoughts. He told *Chicago Magazine*, "My mind is like a theme park, because it's fun and there's lots of cool stuff and you can take rides."



#### **BLOUNT-FORCED TRAUMA**

RB LeGarrette Blount gained 105 yards rushing against Houston, a week after gaining 123 yards vs. Miami. It was his 12th NFL 100-yard rushing game in the regular season and he has now rushed for over 100 yards in back-to-back games three times.

#### 2010 Tampa Bay

12/19/10 vs. Detroit - 110 yards 12/26/10 vs. Seattle - 164 yards

#### 2011 Tampa Bay

11/20/11 at Green Bay - 107 yards 11/27/11 at Tennessee - 103 yards

#### 2016 Patriots

Dlavor

09/18/16 vs. Miami – 123 yards 09/22/16 vs. Houston – 105 yards



#### BETTER THAN AVERAGE

RB Brandon Bolden's 8.6-yard average at Buffalo [9/30/12] is tied for the third highest ever in a single game for the Patriots among running backs with at least 15 rushing attempts. Bolden earned the FedEx Ground Player of the Week for his performance.

#### ${\bf HIGHEST\ RUSHING\ AVERAGE/SINGLE\ GAME}$

(MIN. 15 RUSHING ATTEMPTS)

I layer	Average
Curtis Martin	9.6 (17-164 vs. Washington, Oct. 13, 1996)
Tony Collins	9.2 (23-212 vs. N.Y. Jets, Sept. 18, 1983)
Sammy Morris	8.6 (16-138 vs. Denver, Oct. 20, 2008)
Jim Nance	8.6 (17-146 at Houston, Dec. 11, 1966)
Brandon Bolden	8.6 (16-137 at Buffalo, Sept. 30, 2012)
Stevan Ridley	8.5 (15-127 at St. Louis, Oct. 28, 2012)

#### **BOLDEN FORCES THE ISSUE**

RB Brandon Bolden forced a fumble on a first-quarter kickoff vs. Houston [9/22] that was recovered by S Duron Harmon. It was Bolden's third career forced fumble on a kickoff.

He forced a fumble on a kickoff vs. Cincinnati [10/5/14] that was returned 9-yards for a touchdown by DB Kyle Arrington. He also forced a fumble on a kickoff at the New York Giants [11/15/15].





#### **FOOTBALL FAMILY TRADITION**

Bolden's grandfather, Frank Pitts, played 10 years in the NFL (1965-74) as a receiver for Kansas City, Cleveland and Oakland. He was with Kansas City for two Super Bowls, losing Super Bowl I and winning Super Bowl IV. Said Bolden about his grandfather, "I remember being six years old, him popping in a highlight film of Super Bowl I and IV. I've seen that tape at least 500 times."

#### **BOLDEN BLOCK PARTY**

Brandon Bolden blocked his first NFL punt in the win at San Diego [12/7/14] to give the Patriots a first down at the Chargers 25-yard line. It was the Patriots first blocked punt since Patrick Chung blocked a punt at Miami on Oct. 4, 2010.



#### **OVERCOMING ADVERSITY**


On April 20, 2011, just days before Texas Christian offensive line prospect Marcus Cannon was to enter the NFL Draft, he was diagnosed with non-Hodgkin's lymphoma, a treatable form of cancer found in lymph tissue. A little more than one week later, the Patriots selected Cannon in the fifth round [138th overall] of the draft with the knowledge of his illness. The Patriots placed Cannon on the Reserve/Non Football Injury list to start the 2011 season while he received treatment and recovered. Cannon was activated to the 53-man roster later that year and is now in his fifth season with the team. Cannon made a full recovery and was named the Patriots 2011 Ed Block Courage Award winner - an annual award presented to select players in the National Football League who are voted by their teammates as role models of inspiration, sportsmanship and courage.



#### **EDELMAN VERY RECEPTIVE**

Julian Edelman has 276 receptions over the last four seasons (2013-16), is the seventh most in the NFL over that time frame.

<u>Player</u>	Receptions
Antonio Brown (PIT)	403
Demaryius Thomas (DEN)	329
Julio Jones (ATL)	303
Brandon Marshall (DEN/MIA/CHI/N	NYJ) 286
A.J. Green (CIN)	285
Larry Fitzgerald (ARI)	279
Julian Edelman (NE)	277



#### RECORD RETURNER

WR Julian Edelman set a franchise record with his fourth career punt returned for a touchdown when he returned a punt 84 yards for a touchdown vs. Denver on Nov. 2, 2014. He set a franchise record with a 94-yard punt returned for a touchdown vs. Miami [1/2/11]. The previous longest punt return was an 89-yard touchdown return by Mike Haynes vs. Buffalo [11/7/76]. Edelman also returned punts for touchdowns vs. Kansas City [11/21/11 - 72 yards] and vs. Indianapolis [11/18/12 - 68 yards]. Edelman is now tied for third-most punt return touchdowns in the NFL since 2010.

Most Punt Return Touchdowns/Patriots Career

#### 4 Julian Edelman

- 3 Troy Brown
- 3 Irving Fryar 2 Mike Haynes
  - MOST PUNT RETURN TOUCHDOWNS IN THE NFL SINCE 2010

CHI/ATL/BAL	7
SD/NÓ/PHI	5
NE	4
ARZ	4
PIT	4
MIN	4
LA	3
SF/CAR/ARZ	3
KC/TEN/SD	3
BUF/PHI	3
´ GB	3
CLE/SD	3
ŃYG	3
	SĎ/NÓ/PHI  NE ARZ ARZ MIN LA SF/CAR/ARZ KC/TEN/SD BUF/PHI GB CLE/SD

#### ANOTHER TEAM RECORD

Edelman had a 47-yard run in the fourth quarter vs. Indianapolis (11/18/12). It is the longest run ever by a Patriots receiver, topping Troy Brown's 35-yard run vs. Tampa Bay on (9/3/00).

#### **NOT YOUR AVERAGE RETURNER**

Edelman has returned 142 punts for 1,697 yards during his career and is tied for first in team history and seventh in NFL history with a 12.0 average.

## HIGHEST PUNT RETURN AVERAGE, PATRIOTS CAREER (20 Returns)

DI	Don't Dt Arm	V
<u>Player</u>	Punt Rt Avg.	<u>Year</u>
Julian Edelman	12.0	2009-15 (142-1,697)
Mack Herron	12.0	1973-75 (74-888)
Carl Garrett	11.3	1969-72 (43-487)
Wes Welker	10.4	2007-12 (114-1,185)

HIGHEST PUNT RETURN AVERAGE IN THE NFL

	(75 Returns)	
Player	Punt Rt Avg.	Year
George McAfee (Chicago)	12.8 (112-1,431)	[1940-41, 1945-1950]
Jack Christiansen (Detroit)	12.8 (85-1,084)	(1951-58)
Claude Gibson (SD/OAK)	12.6 (110-1,381)	(1961-65)
Bill Dudley (PITT/DEN/WAS)	12.2 (124-1,515)	(1942-53)
Rick Upchurch (DEN)	12.1 (248-3,008)	(1975-83)
Travis Benjamin (CLE/SD)	12.1 (76-916)	2012-present)(
Julian Edelman (NE)	12.0 (142-1,697)	(2009-present)
Devin Hester (CHI/ATL/BAL)	12.0 (298-3,580)	(2006-present)
Desmond Howard (WAS/JAC/GB/OAK/DET)	11.9 (244-2,895)	(1992-2002)
Billy Johnson (HOU/ATL/WAS)	11.8 (282-3,317)	(1974-88)

#### FROM STANDOUT QB TO WR

Edelman began his college football career with a year at the College of San Mateo [Calif.] before transferring to Kent State where as a senior he completed 56 percent of his passes [153 of 275 passes for 1,820 yards) with 13 touchdowns. He was also the leading rusher, gaining 1,551 yards on 215 attempts [an average of 7.5 yards per carry] and scoring 13 touchdowns. His offensive numbers broke Kent State's single-season record for total offense set by Joshua Cribbs in 2003. Said head coach Bill Belichick on the versatility of Edelman: "He played the quarterback position in college at Kent State and all the positions really that he's played in the NFL – covering kicks, returning kicks, slot receiver, outside receiver, slot defender – he didn't do any of those things in college. I think that really speaks to his versatility and how much he's grown as a player and how many things he's learned how to do that he really didn't have much experience with in college. I'd say that's pretty unusual, especially to be as competent in them as he is."





#### **EDELMAN'S BIG RETURN**

Edelman owns 13 career punt returns of 30 yards or more.

#### MOST 30-YARD PUNT RETURNS IN PATRIOTS HISTORY

<u>Player</u>	30-yard returns
Troy Brown	14
<mark>Julian Edelman</mark>	13
Irving Fryar	13
Mike Haynes	13

#### **EDELMAN HITS THE CENTURY MARK**

Edelman finished the 2013 season fourth in the NFL with 105 receptions to join Wes Welker (2007-09, 11-12) and Troy Brown (2001) as the only Patriots to reach 100 receptions in a season. Edelman finished eighth in the NFL in 2014 with 92 receptions despite missing the final two games. He joins Troy Brown and Wes Welker as the only Patriots with consecutive 90-catch seasons.

#### PATRIOTS PLAYERS WITH 100 RECEPTIONS

Player	Receptions	Season
Wes Welker	123	2009
Wes Welker	122	2011
Wes Welker	118	2012
Wes Welker	112	2007
Wes Welker	111	2008
Julian Edelman	105	2013
Troy Brown	101	2001

#### BEST PUNT RETURN AVERAGE IN A SEASON

Edelman has the two best punt return averages in a single season in New England history. In 2010, Edelman led the AFC and finished second in the NFL with a 15.3 punt return average. Chicago's Devin Hester led the NFL with a 17.1-yard average.

#### PATRIOTS BEST PUNT RETURN AVERAGE/SEASON

	[MIN. 15 RETURNS]	
PLAYER	PR AVG.	YEAR
Julian Edelman	15.5	2012
Julian Edelman	15.3	2010
Mack Herron	14.8	1974
Troy Brown	14.2	2001

#### RETURNS PILING UP

Julian Edelman is tied for third place in team history with 142 punt returns.

#### MOST PUNT RETURNS IN PATRIOTS HISTORY

MOST TOTAL TIETOTING IN TATTIOTO THOTO		
Player	Punt Returns	
1. Troy Brown	252	
2. Irving Fryar	206	
3t. David Meggett	142	
3t. Julian Edelman	142	
5. Wes Welker	114	
6. Mike Haynes	111	

Edelman is in third place in team history with 1,697 punt return yards.

#### MOST PUNT RETURN YARDS IN PATRIOTS HISTORY

Player	Punt Return Yards
1. Troy Brown	2,625
2. Irving Fryar	2,055
3. Julian Edelman	<mark>1,697</mark>
3. David Meggett	1,438
5. Wes Welker	1,185

#### **EDELMAN ECLIPSES 1,000-YARDS**

Edelman finished the 2013 season with 1,056 receiving yards to become the 10th Patriots player to register a 1,000-yard season. He finished the 2014 season with 972 yards despite missing the final two games.

#### 1,000-YARD RECEIVING SEASONS IN PATRIOTS HISTORY

Player	Yards	Seasor
Wes Welker	1,569	2011
Randy Moss	1,493	2007
Stanley Morgan	1,491	1986
Wes Welker	1,354	2012
Wes Welker	1,348	2009
Rob Gronkowski	1,327	2011
Randy Moss	1,264	2009
Troy Brown	1,199	2001
Rob Gronkowski	1,176	2015
Wes Welker	1,175	2007
Ben Coates	1,174	1994
Wes Welker	1,165	2008
Terry Glenn	1,147	1999
Terry Glenn	1,132	1996
Rob Gronkowski	1,124	2014
Julian Edelman	1,056	2013
Stanley Morgan	1,029	1981
Irving Fryar	1,014	1991
Harold Jackson	1,013	1979
Randy Moss	1,008	2008
Stanley Morgan	1,002	1979

#### EDELMAN TAKES HIS FATHER'S ADVICE

If there is one thing Julian Edelman has never lacked, it's athletic ability. A dual-threat quarterback at Kent State and former baseball standout in high school, Edelman once wowed Toronto Blue Jays players with his impressive footwork while fielding ground balls in an appearance at batting practice in 2011.

This natural ability may have been overlooked by NFL scouts, who let him fall to the Patriots in the seventh round of the 2009 NFL Draft. Edelman remains focused on the lessons his father, Frank Edelman, taught him at a young age. "I'm still constantly trying to learn," Edelman told *The Boston Herald.* "My dad always put it in my head, when you're green, you're growing, when you're ripe, you're lost. When you're done learning, you're done."



#### **GAROPPOLO MAKES FIRST START**

Jimmy Garoppolo became just the fifth quarterback in the last 30 years to make his first regular-season start in a season-opening night game (Sept. 11, vs. Cardinals). Aaron Rodgers was the last (2008, win vs. Minnesota), with Philip Rivers (2006), David Carr (2002) and Brian Griese (1999) before him. Garoppolo finished 24-of-33 for 264 yards with one touchdown.







#### RECEIVING YARDS RECORD



Rob Gronkowski finished the 2011 season with 1,327 receiving yards, surpassing San Diego's Kellen Winslow's 1980 record of 1,290 receiving yards for most receiving yards in a season by a tight end. Gronkowski [1,176] reached 1,000 yards for the third time in 2015 and had 11 touchdowns in 2015 for his fifth season with 10 or more touchdowns. The 1,176 yards led all tight ends in 2015 and is 10th all-time for a tight end in NFL history.

#### MOST RECEIVING YARDS BY TIGHT END IN THE NFL

<u>Player</u>	Yards	Year
Rob Gronkowski	1,327	2011
Jimmy Graham (NO)	1,310	2011
Kellen Winslow (SD)	1,290	1980
Tony Gonzalez (KC)	1,258	2004
Todd Christensen (Raiders)	1,247	1983
Jimmy Graham (NO)	1,215	2013
Jackie Smith (STL)	1,205	1967
Tony Gonzalez (KC)	1,203	2000
Pete Retzlaff (PHI)	1,190	1965
Rob Gronkowski	1,176	2015

#### MOST RECEIVING YARDS BY A PATRIOTS TIGHT END

Player	Yards	Year
Rob Gronkowski	1,327	2011
Rob Gronkowski	1,176	2015
Ben Coates	1,174	1994
Rob Gronkowski	1,158	2015
Rob Gronkowski	1,124	2014
Ben Coates	915	1995
Aaron Hernandez	910	2011
Marv Cook	808	1991
Don Hasselbeck	808	1981

#### MOST RECEPTIONS BY A PATRIOTS TIGHT END

<u>Player</u>	Rec.	Year
Ben Coates	96	1994
Rob Gronkowski	90	2011
Ben Coates	84	199
Rob Gronkowski	82	2014
Marv Cook	82	1991

#### **GRONKOWSKI JOINS ELITE TE CLUB**

Rob Gronkowski eclipsed 1,000 yards receiving and 10+ touchdowns for the third time in his career in 2015 and is the only tight end in NFL history with three 1,000-yard and double-digit TD seasons.

#### TIGHT ENDS WITH TWO 1,000-YARD RECEIVING AT 10+TD SEASONS

Player, Team	Season	Rec. Yards	<u>Touchdowns</u>
Rob Gronkowski, NE	2011	1,327	17
Jimmy Graham, NO	2011	1,310	11
Jimmy Graham, NO	2013	1,215	16
Rob Gronkowski, NE	2015	1,176	11
Rob Gronkowski, NE	2014	1,124	12

#### FIRST TE WITH FIVE 10-PLUS TD SEASONS

Gronkowski is the first tight end in NFL history with five seasons of 10 or more touchdowns after reaching 11 touchowns in 2015.

## NFL TIGHT ENDS WITH MOST 10-PLUS TOUCHDOWN SEASONS Rob Gronkowski 5 10-2010, 18 -2011, 11-2012,12-2014, 11-2015)

Antonio Gates	4	
Tony Gonzalez	3	
Jimmy Graham	3	
Dallas Clark	2	
Vernon Davis	2	
Shannon Sharp	2	
Wesley Walls	2	
Julius Thomas	2	

#### MOST 10-PLUS TOUCHDOWN SEASONS / PATRIOTS HISTORY

## **5 Rob Gronkowski – 2010-12, 2014-15** 3 Randy Moss – 2007-09

- 3 Coreý Dillon 2004-06
- 2 BenJarvus Green-Ellis 2010-11
- 2 Curtis Martin 1995-96
- 2 Stanley Morgan 1979, 1986

#### GRONKOWSKI REACHES 1,000

Rob Gronkowski (1,176) reached 1,000 yards in 2015 for the third time in his career. he is one of six NFL tight ends with at least three 1,000-yard seasons. NFL TIGHT ENDS WITH AT LEAST TWO 1,000-YARD SEASONS

Tony Gonzalez	4
Jasón Witten	4
Rob Gronkowski	3
Kellen Winslow, Sr.	3
Shannon Sharpe	3
Todd Christensen	3
Antonio Gates	2
Jimmy Graham	2
Ozzie Newsome	2
Grea Olsen	2

#### TIGHT END TD RECORD

Gronkowski set an NFL record for most touchdowns by a tight end with 18 overall touchdowns in 2011 (17 receiving and 1 rushing).

#### MOST TOTAL TDs BY A TIGHT END IN A SINGLE NFL SEASON

18	Rob Gronkowski	NE	2011 (17 pass, 1 rush
16	Jimmy Graham	NO	2013 (16 pass)
13	Tyler Éifert	CIN	2015 (13 pass)
13	Vernon Davis	SF	2013 (13 pass)
13	Vernon Davis	SF	2009 (13 pass)
13	Antonio Gates	SD	2004 (13 pass)

#### MOST TO RECEPTIONS BY A TIGHT END IN A SINGLE NFL SEASON

Rob Gronkowski	NE	2011
Jimmy Graham	NO	2013
Tyler Éifert	CIN	2015
Vernon Davis	SF	2013
Vernon Davis	SF	2009
Antonio Gates	SD	2004
	Jimmy Graham Tyler Eifert Vernon Davis Vernon Davis	Jimmy Graham NO Tyler Eifert CIN Vernon Davis SF Vernon Davis SF

Gronkowski now has 65 career touchdown receptions, third all-time by a tight end.

#### MOST TOUCHDOWN RECEPTIONS BY AN NFL TIGHT END

<u>Player</u>	Total Career TDs
Tony Gonzalez	111
Antonio Gates	105
Rob Gronkowski	65
Shannon Sharpe	62
Jerry Smith	60
Jason Witten	60
Vernon Davis	55





#### FIRST TIGHT END TO SCORE A RUSH TD

Gronkowski scored a 2-yard touchdown on a lateral from Tom Brady in the third quarter vs. Indianapolis (12/4/11), becoming the first tight end in Patriots history to score a rushing touchdown. Gronkowski is the first NFL tight end to score a rushing touchdown since Tennessee's Bo Scaife had a 31-yard scoring run against Baltimore on Nov. 12, 2006. He is the first tight end since the 1970 merger to have two receiving touchdowns and a rushing touchdown in the same game.

#### SPECIAL CONNECTION

Rob Gronkowski and Tom Brady have connected on 64 touchdown passes, the most TD connections in Patriots history.

#### THE MOST TD CONNECTIONS IN PATRIOTS HISTORY

<u>Quarterback</u>	Player	TD Connections
Tom Brady	Rob Gronkowski	<mark>64</mark>
Drew Bledsoe	Ben Coates	45
Tom Brady	Randy Moss	39
Steve Grogan	Stanley Morgan	39



#### **DIVIDE AND GRONK-ER**

Rob Gronkowski has 66 career touchdowns overall (65 receiving, 1 rushing), which ranks second in team history to the 68 total touchdowns by Stanley Morgan. He stands alone with the most TDs by a Patriots tight end.

#### MOST CAREER TOUCHDOWNS BY A PATRIOTS PLAYER

Player	Touchdowns
1. Stanley Morgan	68 (67 rec, 1 ret)
2. Rob Gronkowski	66 (65, rec, 1 rush)
3. Ben Coates	50
4. Randy Moss	50
<ol><li>Sam Cunningham</li></ol>	n 49
6. Jim Nance	46
7. Tony Collins	44

#### MOST TOUCHDOWN RECEPTIONS BY A PATRIOTS PLAYER

<u>Player</u>	<u>Touchdowns</u>
1. Stanley Morgan	67
2. Rob Gronkowski	65
2. Ben Coates	50
2. Randy Moss	50

#### MOST RECEIVING TOUCHDOWNS BY A PATRIOTS TIGHT END

Player	TD	<u>Years</u>
Rob Gronkowski	65	2010-Present
Ben Coates	50	1991-99
Russ Francis	28	1975-80, 87-88
Ben Watson	20	2004-09

#### **BRADY TO GRONK ON REPEAT**

#### THE MOST TD CONNECTIONS BETWEEN A QB AND A TE IN NFL HISTORY

<u>Quarterback</u>	Tight End	Team	TD Connections
Philip Rivers	Antonio Gates	San Diego	78
Tom Brady	Rob Gronkowski	New England	d <b>64</b>
Drew Brees	Jimmy Graham	New Orleans	51
Drew Bledsoe	Ben Coates	New England	l 45
Peyton Manning	Dallas Clark	Indianapolis	44
Sonny Jurgensen	Jerry Smith	Washington	43
Dan Fouts	Kellen Winslow	San Diego	41
John Elway	Shannon Sharpe	Denver	41
Ben Roethlisberger	Heath Miller	Pittsburgh	41
BRADY TO GRONK - 9TH PLACE ALL-TIME			

Quarterback	Receiver	Touchdown Connections
Peyton Manning	Marvin Harrison	112
Steve Young	Jerry Rice	85
Dan Marino	Mark Clayton	79
Philip Rivers	Antonio Gates	78
Drew Brees	Marques Colston	72
Peyton Manning	Reggie Wayne	67
Jim Kelly	Andre Reed	65
Tom Brady	Rob Gronkowski	64
Johnny Unitas	Raymond Berry	63
Brett Favre	Antonio Freeman	57

#### **GRONK REACHES 5,000 YARDS**

Gronkowski (5,566) became the seventh Patriots player to reach 5,000 yards. He reached 5,000 yards in his 72nd NFL game to become the second fastest tight end to reach 5,000 yards. Kellen Winslow reached 5,000 yards in his 69th NFL game.

#### **GRONKOWSKI SETS TEAM RECORD**

Gronkowski has 5,566 career receiving yards and moved past Ben Coates (5,471) for the most receiving yards by a tight end in Patriots history. Overall, Gronkowski is fifth in team history. Irving Fryar is fourth with 5,726 yards.





#### **300 RECEPTIONS FOR GRONK**

TE Rob Gronkowski (381) is one of 10 Patriots players to reach 300 career receptions and is currently sixth on the Patriots reception list. Kevin Faulk is fifth with 431 receptions.

#### THREE STRAIGHT 10-TD SEASONS

Gronkowski had three straight 10-touchdown seasons (10 in 2010, 18 in 2011 and 11 in 2012). Gronkowski joins Randy Moss (2007, 2008 and 2009) and Corey Dillon (2004, 2005, 2006) as the only Patriots with three straight 10-plus touchdown seasons. He is the first Patriots with five 10-plus touchdown seasons overall after reaching 11 touchdowns in 2015.

**CONSECUTIVE 10-PLUS TD SEASONS / PATRIOTS HISTORY** 

#### 3 Rob Gronkowski - 2010, 2011, 2012

- 3 Randy Moss 2007, 2008, 2009
- 3 Corey Dillon 2004, 2005, 2006
- 2 BenJarvus Green-Ellis 2010, 2011
- 2 Curtis Martin 1995, 1996

MOST 10-PLUS TOUCHDOWN SEASONS / PATRIOTS HISTORY

#### 5 Rob Gronkowski - 2010, 2011, 2012, 2014 and 2015

- 3 Randy Moss 2007, 2008, 2009
- 3 Corey Dillon 2004, 2005, 2006
- 2 BenJarvus Green-Ellis 2010, 2011
- 2 Curtis Martin 1995, 1996
- 2 Stanley Morgan 1979, 1986

#### **DOUBLE-DIGIT TD SEASONS**

Gronkowski is the first tight end in NFL history to have three straight 10-plus touchdown seasons

CONSECUTIVE 10-PLUS TD SEASON BY A TE/NFL HISTORY

3 Rob Gronkowski 10 in 2010, 18 in 2011, 11 in 2012 2 Antonio Gates 13 in 2004 and 10 in 2005

Rob Gronkowski became the fifth NFL tight end with 60 career touchdowns (65 receiving and 1 rushing). He reached the feat in just 70 games, the fastest among all tight ends that have 60 career touchdowns.

#### NFL TIGHT ENDS WITH AT LEAST 60 TOUCHDOWNS

Player	Total Career TDs	Games to 60 TDs
Tony Gonzalez	111	154
Antonio Gates	105	110
Rob Gronkowski	66	70
Shannon Sharpe	62	199
Jerry Smith	60	151
Jason Witten	60	207

#### **GRONK THIRD FASTEST 60 TD REC.**

Rob Gronkowski became the third fastest player in NFL history to total at least 60 receiving touchdowns, reaching the milestone in his 71st career regular season game. Gronkowski is the fastest tight end to reach the milestone.

#### PLAYERS TO REACH 60 CAREER TOLICHDOWN CATCHES IN THE FEWEST GAMES

P	layer	Team	Fewest Games to 60 Rec.TDs
L	ance Alworth	San Diego	64
J	erry Rice	San Francisco	69
R	ob Gronkowski	Patriots	71
Т	ommy McDonald	l Philadelphia	75
В	ob Hayes	Dallas	78
R	andy Moss	Minnesota	78

#### **GRONK NETS 20TH 100-YD GAME**

Gronkowski matched his personal best with five 100-yard games in 2015. He also had five in 2011. The Patriots record for most 100-yard games in a season is nine by Randy Moss (2007) and Stanley Morgan (1986). The NFL record for most 100-yard games in a season by a tight end is six by Tony Gonzalez (2004 and 2000) and Jimmy Graham (2013).

#### MOST 100-YARD RECEIVING GAMES IN PATRIOTS HISTORY

Stanley Morgan	38
Wes Welker	28
Rob Gronkowski	20
Randy Moss	18

#### MOST 100-YARD GAMES BY A PATRIOTS TIGHT END

Player	100-Yard Games
Rob Gronkowski	20
Ren Coates	Q

#### MOST 100-YARD GAMES BY A TIGHT END IN NFL HISTORY

Player	100-Yard Games
Tony Gonzalez	31
Kellen Winslow	24
Jackie Smith	22
Antonio Gates	21
Rob Gronkowski	20
Jason Witten	20
Shannoin Sharpe	19

#### **GRONK GOES OVER 100 AGAIN**

Gronkowski matched his personal best with five 100-yard games in 2015. He also had five in 2011. The NFL record for most 100-yard games in a season by a tight end is six by Tony Gonzalez (2004 and 2000) and Jimmy Graham (2013). The Patriots record for most 100-yard games in a season is nine by Randy Moss (2007) and Stanley Morgan (1986).

#### MOST 100-YARD RECEIVING GAMES IN A SINGLE SEASON BY A TE

<u>Player</u>	Season	100-Yard Games
Tony Gonzalez	2004	6
Tony Gonzalez	2000	6
Jimmy Graham	2013	6
Rob Gronkowski	2015	5
Rob Gronkowski	2011	5

#### MOST TD CATCHES BY A PATS TE

#### MOST TO CATCHES IN A SEASON BY A PATRIOTS TE

<u>Player</u>	Year	Rec	Yds	Avg	Lg	TD
Rob Gronkowski	2011	90	1327	14.7	52t	17
Rob Gronkowski	2014	82	1,124	13.7	46t	12
Rob Gronkowski	2015	72	1,176	16.3	76T	11
Rob Gronkowski	2012	55	790	14.4	41	11
Rob Gronkowski	2010	42	546	13	28	10
Ben Coates	1996	62	682	11	84t	9

Gronkowski finished the 2011 season with 90 receptions, posting the 15th 45 season with 90 or more receptions by a tight end in NFL history





#### SECOND TO ONE

Gronkowski finished the 2011 season with 18 overall touchdowns (17 receiving, 1 rushing), passing Curtis Martin (17 overall in 1996) for the second highest single-season total in Patriots history.

#### PATRIOTS RECORD BOOK / MOST TOUCHDOWNS IN A SEASON

<u>Player</u>	Season	TDs
Randy Moss	2007	23
Rob Gronkowski	2011	18
Curtis Martin	1996	17

#### FINDING A WAY TO SCORE

Rob Gronkowski has the highest touchdown per reception percentage in NFL history among players with at least 200 receptions and 50 touchdowns since the 1970 merger.

Player, Team	Rec	TD	Pct
Rob Gronkowski, New England	381	65	17.1
Mike Quick, Philadelphia	363	61	16.8
Wesley Walker, New York Jets	438	71	16.2
Randy Moss, MIN, OAK, NE, TEN, SF	982	156	15.9

#### **ALL-PURPOSE PLAYER**

In 2011, Gronkowski became the second tight end in NFL history to rush for a touchdown, catch a touchdown, record a tackle and return a kickoff in the same season. Bo Scaife was the first to accomplish the feat in 2006 with Tennessee.

#### IN GOOD COMPANY

In 2011, Rob Gronkowski joined Dallas Clark, Jimmy Graham, Tony Gonzalez and Todd Christensen, as the only tight ends in NFL history with 90-plus receptions, 1,000-plus yards and 10-plus touchdown receptions in a single season. TIGHT ENDS WITH 90-PLUS RECEPTIONS, 1000-PLUS YARDS AND 10-PLUS TOUCHDOWNS IN A SEASON

<u>Player</u>	Rec.	Yards	TDs	Year
Rob Gronkowski (NE)	90	1,327	17	2011
Jimmy Graham (NO)	99	1,310	11	2011
Dallas Clark (IND)	100	1,106	10	2009
Tony Gonzalez (KC)	96	1,058	10	2008
Todd Christensen (LAR)	92	1,247	12	1983

#### **MOST TDS SINCE 2010**

Gronkowski's 65 touchdown receptions since the start of the 2010 season are the most in the NFL. His 66 overall touchdowns during that time are also the most, in front of Arian Foster (65) and Marshawn Lynch (65).

#### MOST TOUCHDOWN RECEPTIONS SINCE 2010

<u>Player</u>	Touchdowns
Rob Gronkowski	<b>65</b>
Calvin Johnson	62
Dez Bryant	60
Brandon Marshall	55
Jimmy Graham	54

## MOST TOUCHDOWNS RECEPTIONS BY A TIGHT END SINCE 2010 aver Touchdowns

<u>Player</u>	Touch
Rob Gronkowski	65
Jimmy Graham	54
Antonio Gates	46
Greg Olsen	36
Vernon Davis	33
Jason Witten	33
Julias Thomas	30
Tony Gonzalez	29

#### **END ZONE DOUBLE DOWN**

Gronkowski's seven games with two or more touchdowns in 2011 are an NFL record for a tight end. Antonio Gates [San Diego in 2004] and Jerry Smith [Washington in 1967] each had four two-touchdown games. Gronkowski has 14 such games in his NFL career.

#### MOST GAMES WITH 2+ TD RECEPTIONS/SEASON

8	Randy Moss (Patriots)	2007
7	Rob Gronkowski (Patriots)	2011
7	Cris Carter (Minnesota)	1995
7	Jerry Rice (San Francisco)	1987

#### FOUR 3+ TD GAMES

With his three touchdowns against Pittsburgh (9/10/15), Gronkowski tied the Patriots record for most games with three or more touchdowns (4). His four three-touchdown performances are also most in the NFL since 2010.

#### MOST GAMES WITH THREE OR MORE TDS (REGULAR SEASON)

4	Rob Gronkowski
4	Randy Moss
2	Billy Lott
2	Curtis Martin
2	Larry Garron
2	Sam Cunningham

#### MOST THREE-TD GAMES SINCE 2010

•••		,	
Player	Team	Games with three or n	nore Rec. TDs.
Ron Gronkowski	Patriots		4
Victor Cruz	NY Giants		2
Vincent Jackson	San Diego,	Tampa Bay	2
Brandon Marshall	Miami, Chio	cago, NY Jets	2
Jordy Nelson	Green Bay		2
Demaryius Thomas	Denver		2







#### **UNCONVENTIONAL JOUNEY**

Despite a successful three-year lacrosse career at Penn State, Hogan, also a standout football player in high school, said that playing college football was always in the back of his mind. Having redshirted his sophomore year of lacrosse, Hogan had an extra year of athletic eligibility following his fourth academic year at Penn State. As the football itch still lurked in the back of his mind, Chris played his final year of eligibility with the Monmouth football team, and at the end of the season, joined in on some workouts with teammates who were training for the NFL Combine.

"I honestly didn't know if I had what it took to play in the NFL," Hogan wrote in the Tribune. "Still, it was one of those things where I didn't want to look back in five years and be like, 'Man, I wish I would've tried."

Chris did not get invited to compete in that year's Combine, but turned heads during a Pro Day held at Fordham. Later that summer, he signed with the San Francisco 49ers as an undrafted free agent.



#### LIKE FATHER LIKE SON

Matthew Slater is one of 10 sons of Hall of Fame members to be drafted in NFL history.

#### HALL OF FAME FATHERS WITH SONS DRAFTED IN THE NFL

#### Jackie Slater (class of 2001) - son, Matthew Slater (NE)

Bobby Bell (class of 1983) – son, Bobby Bell (NYJ)

Tony Dorsett (class of 1994) - son, Anthony Dorsett (HOU)

Bob Griese (class of 1990) – son, Brian Griese (DEN)

Russ Grimm (class of 2010) – son, Cody Grimm (TB)

Howie Long (class of 2000) – son, Chris Long (STL)

son, Kyle Long (CHI)

Bruce Matthews (class of 2007) - son, Jake Matthews (ATL)

Don Shula (class of 1997) - son, Mike Shula (TB)

Kellen Winslow (class of 1995) - son, Kellen Winslow (CLE)

#### ALL-STAR COMBINATION

Matthew Slater was voted to his fifth straight Pro Bowl in 2015. His father, Jackie Slater, went to seven Pro Bowls. The Slater family's 12 combined Pro Bowls are the second most among father-son contingents to have been voted to at least one Pro Bowl each.

#### MOST FATHER AND SON PRO BOWL SELECTIONS

<u>Players</u>	<u>Pro Bowls</u>
Archie (2), Peyton (14) and Eli Manning (3)	19
Jackie (7) and Matthew Slater (5)	12

#### **ELECTED TEAM LEADER**

Patriots wide receiver Matthew Slater has been named to five straight Pro Bowls (2011-15) for his special teams work, but perhaps more revealing of his value to New England is the fact that he was elected a captain by his teammates for the sixth straight season in 2016.

The special teams ace was willing to share his advice on being a great captain with high school football players in a story published by *The Boston Globe*. "I think first and foremost, you have to be able to put others before yourself. Being a captain and leadership is about serving, and to me, that means a great deal of sacrifice – putting aside personal agendas for the greater common goal. Leadership is equated with sacrifice. I think you have to be willing to do whatever it takes for the unit to succeed. I think you need to lead by example. A lot of times, it's about what you do, not what you say."

#### SLATER'S EMERGENCE WAS SPECIAL

Bill Belichick acknowledged Matthew Slater's role as a gunner on special teams: "Matt is one of the best in the league," Belichick said. "Any time the punt return team has to double somebody, that makes it one less guy they can use somewhere else in the return. He almost always draws two guys out there unless they're in an eight-man rush. Most of the time, there's two guys out there — fourth-and-short, where they're trying to protect the box — but he draws a lot of double teams, and deservedly so. He does an outstanding job of covering punts."



#### WHITE HAS CAREER DAY

James White set career highs with 10 receptions and 115 receiving yards vs. Philadelphia (12/6/15). White's 115 receiving yards are the second-highest such total for a Patriots running back since the 1970 AFL-NFL merger, trailing only Shane Vereen's team-record 153 receiving yards vs. Cleveland on Dec. 8, 2013. White's 10 catches are the third highest such total of the Bill Belichick era for a running back (since 2000), trailing only Shane Vereen's club record 12 catches vs. Cleveland on Dec. 8, 2013, and Kevin Faulk's 11 catches vs. Tampa Bay on Sept. 3, 2000.

#### PATRIOTS HISTORY / MOST RECEIVING YARDS IN A GAME BY A RUNNING BACK

<u>Player</u>	Date	Орр	Rec
Shane Vereen	12/8/2013	Cle	153
Dick Christy	11/4/1960	Oak	124
Joe Johnson	11/25/1960	Hou	123
James White	12/6/2015	Phi	115
Larry Garron	12/11/1966	Hou	113
Tony Collins	10/27/1985	TB	109
Kevin Faulk	11/10/2002	Chi	109
Kevin Faulk	11/23/2003	Hou	108
Billy Lott	10/22/1961	Buf	108

#### PATRIOTS HISTORY / MOST RECEPTIONS IN A GAME BY A RUNNING BACK

<u>Player</u>	Date	Орр	Rec
Shane Vereen	12/8/2013	CLV	12
Tony Collins	11/29/1987	PHI	11
Kevin Faulk	9/3/2000	TB	11
Leroy Thompson	11/13/1994	MIN	11
James White	12/6/2015	PHI	10
Tony Collins	11/16/1986	LA Rams	10
Tony Collins	9/28/1986	DEN	9
Kevin Faulk	12/29/2002	MIA	9








#### WHAT'S IN A NAME

During his rookie season in 2014, Malcolm Butler was nicknamed "Strap" by teammate Jamie Collins, alluding to his ability to so closely cover receivers on the field. Last year, some teammates started calling him "Scrap" for his scrappy style of play, giving Butler two unique, albeit similar-sounding, nicknames..



#### **JAMIE COLLINS' JOURNEY**



The road to the NFL has been anything but easy for linebacker and 2013 second-round draft pick Jamie Collins. The youngest of five siblings growing up in Meadville, Miss., Collins lost both of his parents when he was six years old and was raised by one of his sisters, who was in her mid 20s.

Collins turned to football as an outlet to help him through the tough times. "It means a lot. It's my living," Collins told *The Boston Herald.* "It kept me on track." Collins' resiliency in dealing with adversity has made a lasting impact on fellow Mississippi native and former Patriots RB Stevan

Ridley, who grew up 30 miles west of Meadville in Natchez, Miss., and got to know Collins through a family friend. "What I've known about him, he really has been a strong person," Ridley told the *Herald*. "Anybody that's gone through the things that he's gone through and can still find a way to be successful on the football field, you have to be mentally tough. That's what he's kind of done as a teammate here. He's come in here and accepted his role and did a pretty good job as a rookie."

#### **COLLINS SETS CAREER HIGH**

LB Jamie Collins set a career high with 2 1/2 sacks in the win at Buffalo on Sept. 20, 2015. It was his second career multi-sack game. He registered his first NFL two-sack game at San Diego [12/7/14].

#### **TEAM LEADER**

Collins had a standout second season in 2014. He led the team in total tackles (109), forced fumbles (4) and fumble recoveries (2), and tied for the team lead in interceptions (2).

#### **COLLINS CAME TO PLAY**

Collins notched an interception his second straight game vs. Houston [9/22/16], bringing his regular-season interception total to five. He has two additional interceptions in the postseason. Collins also finished with an personal-best of 14 total tackles in the Texans game, besting his previous high of 13 vs. NY Jets on Oct. 16, 2014 and at Green Bay on Nov. 30, 2014.

#### **COLLINS BLOCKS FIRST XP SINCE 2008**

LB Jamie Collins blocked a fourth quarter extra point at Indianapolis (10/18/15). It was the Patriots first blocked extra point since Vince Wilfork blocked a PAT at Oakland on Dec. 14, 2008. It is Collins' second blocked kick. He blocked a field goal attempt vs. Miami on Dec. 14, 2014.



#### MAKING THE OLYMPICS



On July 18, Nate Ebner was selected to the 2016 U.S. Olympic Rugby squad and after he was given an excused leave of absence from his football obligations in Foxboro, suited up for Team USA in Rio de Janeiro in August. The Dublin, Ohio native was introduced to the sport of rugby around the age of six and developed a passion and a talent that stemmed from his father and role model, Jeff Ebner, who played the game at the University of Minnesota. Nate did not play football in high school but was a two-time MVP of the USA Rugby team at the Junior World Cup and a standout on the U19 and U20 national teams.

Although his parents were divorced, Nate and his father remained very close. "We were super tight," Nate told the Boston Globe. "I would put my father-son relationship against anyone's. He taught me how to be a man." The two often spent time working together at the family's auto reclamation business, Ebner & Sons in Springfield, Ohio, and would also train in the gym together behind the motto, "Finish Strong," - a message Jeff always preached to his son.

Nate played rugby at Ohio State during his first two years of college, but as an All-American on the school's club team, he decided to walk on to the Buckeyes football team and finish his career with his sights set on reaching the NFL.

#### WON CHAMPIONSHIP/OLYMPIANS

Player	Olympics	Event/ Results	Pro Football Champs.
Jim Thorpe	Stockholm 1912	Pentathlon, decathlon	1916, 17, 1919
		2x Gold Medal	w/ Canton Bulldogs
Jack Torrance	Berlin 1936	Shot put. Placed 5th	1940 w/ Chicago Bears
Clyde Scott	London 1948	110 hurdles, Silver Medal	1948, 1949
			w/ Philadelphia
Bob Hayes	1964 Tokyo	100m, 4x100m relay	1971 Super Bowl w/ Dallas
	, ,	2xew Gold Medal	·
Michael Carter	1984 Los Angeles	Shot put, Silver Medal	1985, 1989, 1990
	<u> </u>	' '	SBs w/ San Francisco
James Trapp	1992 Barcelona	4x100, alternate	2000 SB w/ Baltimore
Nate Ebner	2016 Rio	U.S. Rugby team	2014 SB w/ New England







#### **WEARING BRUSCHI'S JERSEY #54**

As a first round draft pick, Dont'a Hightower is used to high expectations. Hightower went to training camp with jersey #45 but was switched to jersey #54 prior to the start of his rookie year in 2012. Former LB Tedy Bruschi wore #54 for 13 seasons.

Hightower understands the importance of the number and hopes to live up to its legacy. "I definitely feel honored to be able to wear this number," Hightower said. "I've read that Tedy didn't want it to be retired and he hoped another



linebacker would come in and be able to wear this number and be able to play as well. I feel honored. Tedy was a great player, and he means a lot to this organization. I'm definitely proud to be able to wear this number."

#### HIGHTOWER HAS A CAREER FIRST

LB Dont'a Hightower registered his first career two-sack game at Minnesota [09/14/14].

#### **HIGHTOWER SETS CAREER HIGH**

LB Dont'a Hightower registered a 9-yard sack of Green Bay QB Aaron Rodgers [11/30/14] in the second quarter to set a career high with  $4\frac{1}{2}$  sacks in 2014. He finished the year with six. His previous best was four sacks as a rookie in 2012.



#### THE SKINNY ON LONG

- ★ In 2013, Long climbed Mt. Kilamanjaro with former teammate James Hall. While on the trip, Chris noticed the horrible water conditions facing the children and natives to Tanzania. Through his charitable organization, the Chris Long Foundation, Long started the Waterboys Initiative to help raise money and build wells in East Africa that could provide a source of clean water in poor areas.
- ★ Chris's brother, two-time Pro Bowler Kyle Long, plays for the Chicago Bears, while his father, a Charlestown, Mass. Native, Pro Football Hall of Famer and eight-time Pro Bowler, Howie Long, played 13 seasons for the Oakland Raiders. Long's youngest brother, Howie Jr., is a personnel assistant for the Raiders.



#### DOUBLE TROUBLE: DB DEVIN McCOURTY

After being selected by the Patriots in the first round of the 2010 NFL Draft, DB Devin McCourty became part of a select group in league history. McCourty's identical twin brother, Jason, is a cornerback with Tennessee, selected in the sixth round of the 2009 NFL Draft. The two are the 12th set of twins to play in the NFL. Devin redshirted for the 2005 season and therefore was a year behind his brother in eligibility. McCourty is the second twin to suit up for the Patriots, after CB Kato Serwanga was a member of the team from 1998-2000. His twin brother, Wasswa, played for San Francisco and Minnesota from 1999-2001. According to McCourty's mother, the two can only be told apart by tiny scars on their faces left by chickenpox. The McCourty twins are one of two active sets of twins playing in the NFL.

Current Twins Playing in the NFL

Devin (NE) and Jason McCourty (TEN)

Maurkice (PIT) and Mike Pouncey (MIA)

#### McCOURTY GOES LONG

Devin McCourty had a 104-yard kickoff return for a touchdown vs. N.Y. Jets (10/21/12), the second longest kickoff return in team history. Ellis Hobbs has the longest in team history with a 108-yard return for a touchdown at N.Y. Jets on Sept. 9, 2007. He was named AFC Special Teams Player of the Week for his performance.

Longest Kickoff return in Patriots History

Ellis Hobbs 108TD at New York Jets [9-9-07] **Devin McCourty** 104TD vs. New York Jets [10-21-12]

#### IN GOOD COMPANY

Devin McCourty earned Associated Press All-Pro Second Team honors at safety in 2013. He also earned Second Team All-Pro Honors as a rookie in 2010 when he played cornerback. McCourty joins Pro Football Hall of Famers Rod Woodson and Ronnie Lott as the only NFL players to earn All-Pro honors at both safety and cornerback.







#### A NOSE FOR THE FOOTBALL



Ninkovich has more opponent fumble recoveries [14] over the last six seasons [2010-2015] than any other NFL player. J.J. Watt is second during that time with 13 opponent fumble recoveries.

#### WHERE DID HE COME FROM?

Rob Ninkovich's journey to the Patriots was not easy. He entered the league as a fifth-round pick by the Saints in 2006 and was waived four times by New Orleans and Miami before landing in New England on Aug. 2, 2009. He spent the 2009 offseason trying to make the New Orleans team as a long snapper. Before coming to the Patriots, he had appeared in just eight games over three seasons. He doubled that total in his first year in New England, appearing in 15 games in 2009 and his role on the team has grown since, earning a starting role at linebacker in 2010 and 2011 before moving to a starting role on the defensive line in 2011.

#### CAREER DAY IN BUFFALO

Ninkovich finished with a three-sack game for the first time in his career in the win at Buffalo (10/12/14), He has had two two-sack performances - vs. Miami (1/2/11) and at Carolina (11/18/13).

#### **CRAZY EIGHTS**

Ninkovich had eight sacks in three consecutive seasons from 2012-14, becoming the first Patriots player to have at least eight sacks in three consecutive seasons since Pro Football Hall of Famer Andre Tippett achieved the feat from 1985-87 (1985,  $16\frac{1}{2}$ , 1986,  $9\frac{1}{2}$  and 1987,  $12\frac{1}{2}$ ).

#### NINKOVICH SCORED AS A TE IN COLLEGE

Ninkovich played some at tight end in college at Purdue and caught two touchdown passes with a 2-yard touchdown pass from Buffalo QB Kyle Orton and a 1-yard touchdown pass from former New York Giants and Indianapolis QB Curtis Painter.

# DB LOGAN RYAN AND DB DURON HARMON

#### **CLASSMATES REUNITE IN NEW ENGLAND**

Defensive backs Logan Ryan and Duron Harmon are used to working together. Ryan and Harmon began their college football careers together as members of the same recruiting class at Rutgers University and developed a close friendship during their four years in Piscataway, N.J. As fate would have it, Ryan and Harmon would begin their NFL journeys together as well when the Patriots selected the two defensive backs just eight picks apart in the third round of the 2013 NFL Draft.

Reunited once again, the former Scarlet Knights are excited and eager to make their mark, just as they did at Rutgers. "We talked before the draft and said how good it would be to play on the same team again, and for it to happen again, it's exciting and it's a blessing," Harmon told *The Boston Globe.* "It's great [we're contributing], because at the end of the day you want to play, and to contribute to a team like this, it's fun."

#### **RYAN RETURNS... TO SCHOOL**

When Logan Ryan decided to leave Rutgers and enter the NFL Draft after his redshirt junior season in 2012, he made a promise to his parents that after his rookie year, he would return to school and earn his degree.

Ryan kept his promise and graduated in the spring of 2014 with a degree in labor relations and a minor in psychology.

"I committed to Rutgers, not only as a football player, but as a student, so I was going to make sure I finished that end too," Ryan told NJ.com.

"It's a big accomplishment in my life. I held my word to my parents and stuck with it and I'm fortunate. It took a lot of work, but I was able to go back and finish and walk in graduation."

#### RYAN'S FIRST PICK FOR SIX

Ryan returned his first NFL interception 79 yards for a touchdown N.Y. Jets on Oct. 20, 2013. The last Patriots player to return their first career interception for a touchdown was Kyle Arrington in 2010. The last rookie Patriots player to return their first career interception for a touchdown was James Sanders in 2005:

#### PATRIOTS PLAYERS TO RETURN THEIR FIRST CAREER INT FOR A TD

Season	Player	INT TD Yds
2013	Logan Ryan	<mark>79</mark>
2010	Gary Guyton	59
2010	Kyle Arrington	36
2005	James Sanders	39
2003	Asante Samuel	55
1999	Andy Katzenmoyer	59
1996	Willie McGinest	46
1992	Chris Singleton	82
1967	John Charles	35
1963	Jim Hunt	78
1961	Don Webb	27

#### LOGAN RYAN THE BALL HAWK

Logan Ryan has the sixth-most interceptions by a cornerback since 2013.

#### MOST INTERCEPTIONS BY A CORNERBACK SINCE 2013

<u>Player</u>	Interceptions
Richard Sherman	16
Trumaine Johnson	14
Aqib Talib	14
Brent Grimes	13
Marcus Peters	12
Logan Ryan	11



#### **CONSECUTIVE EXTRA POINTS**

Stephen Gostkowski is first in NFL history for most consecutive extra points made in the regular season..

#### Most Consecutive (Kicking) PATS

472	Stephen Gostkowski, NE, 2006-16
422	Matt Stover, BAL, IND1996-2009
371	Jason Elam, DEN, 1993-2002
371	Jeff Wilkins, STL, 1999-2007
360	Jay Feely, ATL, NYG, MIA, NYJ, ARZ, CHI, 2002-14



#### FRANCHISE SCORING LEADER

K Stephen Gostkowski became the Patriots all-time leader in points, passing Adam Vinatieri in 2014.

<u>Player</u>	Points Points
Stephen Gostkowski	1,357
Adam Vinatieri	1,158
Gino Cappelletti	1,130

# TEAM FG RECORD

Stephen Gostkowski moved past Adam Vinatieri (263) to become the Patriots all-time leader with 282 career field goals.

## MOST FIELD GOALS IN PATRIOTS HISTORY Stephen Gostkowski 282

Stephen Gostkowski	282
Adam Vinatieri	263
Gino Cappelletti	176
John Smith	128

#### **EVEN STEPHEN**

Gostkowski has connected on 87.3 percent of his regular-season field goal attempts in his career, the best percentage in Patriots history. Additionally, Gostkowski's 87.3 field goal percentage is fourth-best among NFL kickers all-time. [Minimum 100 field goals]

#### PATRIOTS ALL-TIME LEADERS / FIELD GOAL PCT.

#### (Minimum 50 Attempts)

<u>Player</u>	Years	FGIVI	FGA	Pct.
Stephen Gostkowski	2006-16	282	323	.873
Adam Vinatieri	1996-05	263	321	.819
Matt Bahr	1993-95	55	72	.764

#### NFL ALL-TIME LEADERS / FIELD GOAL PCT.

	(Mir	nimum 50 Attempts	)	
Player	Years	FGM	FGA	Pct.
Dan Bailey	2011-16	152	169	89.9
Justin Tucker	2012-16	141	159	88.7
Steven Hauschka	2008-16	166	190	87.4
Stephen Gostkowski	2006-16	282	323	87.3
Mike Vanderjagt	1998-06	230	266	86.5
Nate Kaeding	2004-12	181	210	86.2
Rob Bironas	2005-13	239	279	85.7
Shayne Graham	2001-15	277	324	85.5
Robbie Gould	2005-15	276	323	85.4
Matt Bryant	2002-16	308	361	85.3
Blair Walsh	2012-16	129	153	84.3

# DISTANCE

#### PPOFICIENCY

78.3%

Stephen Gostkowski has made 78.3 percent of his field goals (18-for-23) from 50 yards or more, converting the highest percentage of 50-plus yard field goal attempts in NFL history (minimum 15 attempts).

HIGHEST FIELD GOAL DERGENTAGE FROM 50 YARDS

	/#TIPE!!OF!#I	LILITORVIOU	
Player	FGM	FGA	PCt
Stephen Gostkowski	18	23	78.3
Matt Prater	31	40	77.5
Don Bailey	23	31	74.2
Robbie Gould	23	31	74.2

#### **NFL SCORING LEADER**

Stephen Gostkowski finished first in the NFL in 2015 with 151 points. Gostkowski has led the NFL in scoring for four straight seasons and is the first NFL player with four seasons of 150 or more points.

#### Patriots Record for Most Points in a Season

158 Stephen	Gostkowski,	2013
-------------	-------------	------

156 Stephen Gostkowski, 2014

155 Gino Cappelletti, 1964 (includes 7 TDs)

153 Stephen Gostkowski, 2012

151 Stephen Gostkowski, 2015

148 Stephen Gostkowski, 2008

147 Gino Cappelletti, 1961

143 Stephen Gostkowski, 2011

#### NFL Record for Most Points by a Kicker

166 David Akers (SF) in 2011

164 Gary Anderson (MIN) in 1998

163 Jeff Wilkins (STL in 2003

161 Mark Moseley (WAS) in 1983

158 Stephen Gostkowski (NE) in 2013

157 Mike Vanderjagt (Indianapolis) in 2003

156 Stephen Gostkowski (NE) in 2014

153 Stephen Gostkowski (NE) in 2012

151 Stephen Gostkowsk (NE) in 2015

## 1,000-POINT BENCHMARK

Stephen Gostkowski (1,357) reached the 1,000 point mark in only his 119th career game. He is the only kicker in NFL history to reach 1,000 career points in less than 120 career games played.

#### KICKERS TO REACH 1,000 POINTS IN FEWEST GAMES:

<u>Player</u>	Points	Games
Stephen Gostkowski	1,009	119
Mike Vanderjagt	1,004	126
Jason Elam	1,003	132
Ryan Longwell	1,002	136
Jan Stenerud	1,002	136

#### GOSTKOWSKI HAS TEAM MARK

Gostkowski scored at least one point in 142 games, a franchise record. He set the new record in a win vs. Denver on Nov. 24, 2013. The record ended in the shit out loss vs. Buffalo on Oct. 2, 2016.

Patriots Record for Most Consecutive Games Scored

142	Stephen Gostkowski (12/17/06- present)
101	Adam Vinatieri (11/24/96-12/29/02)
101	John Smith (09/28/75-10/02/80)

#### **FIVE-TIME LEAGUE LEADER**

Gostkowski led the NFL in scoring for the fourth straight season in 2015. He led the NFL with 151 points in 2015,156 points in 2014, 158 points in 2013, 153 points in 2012 and 148 points in 2008. He joins Don Hutson and Gino Cappelletti as the only players to lead the NFL in scoring five times.

#### NFL Record for Most Seasons Leading the League in Scoring

#### 5 Stephen Gostkowski (2008, 2012-15)

- 5 Don Hutson Green Bay (1940-44)
- 5 Gino Cappelletti Patriots (1961, 1963-66)
- 3 Earl Clark, Portsmouth (1932), Detroit (1935-36)
- 3 Pat Harder, Chicago Cardinals (1947-49)
- 3 Paul Hornung, Green Bay (1959-61)

#### **GOSTKOWSKI GAME WINNERS**

Gostkowski has seven career regular-season game-winning kicks and one in the playoffs.

#### **GOSTKOWSKI'S CAREER GAME-WINNING FIELD GOALS**

TIME LEFT	DISTANCE	FINAL SCORE	OPP	DATE
3:44 4th	32	23-21	ARI	09/11/2016
0:01 4th	54	27-16	NYG	11/15/2015
3:12 4th	53	34-31	HOU	12/01/2013
1:56, OT	31	34-31	DEN	11/24/2013
0:05, 4th	35	23-21	BUF	09/08/2013
1:56, OT	35	23-20	BAL	10/17/2010
11:02 OT	48	29-26	NYJ	10/21/2012
1:10, 4th	31	24-21	SD	01/14/2007*
*Postseason				

#### **GOSTKOWSKI BREAKS HIS OWN TEAM RECORD**

Gostkowski set a Patriots franchise record with 38 field goals in 2013 and now owns the top four field goal seasons in team history.

#### MOST FIELD GOALS MADE IN A SEASON/PATRIOTS

	,	
<u>Player</u>	Field Goals	Year
Stephen Gostkowski	38	2013
Stephen Gostkowski	36	2008
Stephen Gostkowski	35	2014
Stephen Gostkowski	33	2015
Tony Franklin	32	1986
Adam Vinatieri	31	2004
Adam Vinatieri	31	1998

#### **ON THE MARK**

Gostkowski made 94.6 percent of his field goals in 2014 (35-of-37), setting a new team record for field goal percenatge in a single season.

#### PATRIOTS BEST FIELD GOAL PCT./SEASON

(Minimum 30 Attempts)				
Player	Years	FGM	FGA	Pct.
Stephen Gostkowski	2014	35	37	.946
Adam Vinatieri	2004	31	33	.939
Stephen Gostkowski	2013	38	41	.927
Stephen Gostkowski	2015	33	36	.917
Stephen Gostkowski	2008	36	40	.900
Adam Vinatieri	2002	27	30	.900

#### **GOSTKOWSKI KICKS CAREER-LONG FG**

Gostkowski connected on a career-long 57-yard field goal at Dallas on Oct. 11, 2015 to tie a franchise record. Adam Vinatieri kicked a 57-yarder at Chicago on Nov. 10, 2002. Gostkowski's previous long was a 54-yader vs. New Orleans [10/13/13].

#### **30-PLUS FIELD GOAL SEASONS**

Stephen Gostkowski is just the sixth player in NFL history to make 30 or more field goals in at least four different seasons after reaching 30 field goal for the third straight season in 2015.

Player	Team	Years	Seasons
John Carney	NYG/NO/SD	1993-94, 1999, 2002, 0	8 5
David Akers	SF/PHI	2002, 2008-11	5
Stephen Gostkowski	NE	2008, 2013-15	4
Adam Vinatieri	IND/NE	1998, 2004, 2013-14	4
Jay Feely	ARI/NYJ/NYG/ATL	2002, 05, 09, 13	4
Matt Stover	BAL	2000-01, 03, 05	4

#### FIFTH-MOST FGS IN A SEASON

#### MOST FIELD GOALS MADE IN A SEASON/NFL

<u>Player</u>	Field Goals	<u>Year</u>
David Akers (San Francisco)	44	2011
Neil Rackers (Arizona)	40	2005
Olindo Mare (Miami)	39	1999
Jeff Wilkins (St. Louis)	39	2003
Stephen Gostkowski (Patriots)	38	2013
Justin Tucker (Baltimore)	38	2013

#### MOST 50-YARD FIELD GOALS IN TEAM HISTORY

Gostkowski has the most 50-yard field goals in New England history.

PATRIOTS RECORD FOR MOST 50 YARD FIELD GOALS

<u>Player</u>	Years	FGM	FGA	Pct.
Stephen Gostkov	vski 2006-16	18	23	78.3
Adam Vinatieri	1996-2005	8	17	47.1
Tony Franklin	1984-87	3	6	50.0

#### MOST 50-YARD FGS IN A SEASON

Gostkowski was 5-of-6 on 50 yard field goals in 2013, the most by a Patriots player in a single season and was 4-of-5 from 50 yards in 2015. The NFL record for most successful 50-yard field goals in a season is 10 by Blair Walsh in 2012 with Minnesota.

#### KICKING A CAREER HIGH

Stephen Gostkowski made five field goals vs. Cincinnati (10/5/14), setting a new single-game career high. Gostkowski's five field goals tied the second highest single-game total in Patriots history, trailing only Gino Cappelletti's six successful field goals on Oct. 4, 1964. The last time a Patriots player had five field goals in a game was on Nov.14, 2004, when Adam Vinatieri had five field goals vs. Buffalo.

#### TWO FROM 50-PLUS

Gostkowski drilled a 51-yard field goal and a 53-yarder vs. Arizona (9/16/12) and connected on two 53-yard field goals at Houston on (12/1/13). He is the first Patriots player to have two 50-yard field goals in the same game.

#### RYAN COMES UP BIG

P Ryan Allen had six of his seven punts downed inside the 20-yard line and helped hold Houston (9/22) to no punt return yards. He landed punts at the 11, 10, 10 14, 5 and 4. His only punt that did not land inside the 20, was downed at the 20-yard line. Ryan's previous best was five punts inside the 20-yard line on Oct. 6, 2013 at Cincinnati. He was named AFC Special Teams Player of the Week for his performance.





#### ANNUAL ACHIEVEMENT

The Patriots have won more than half of their games for 15 consecutive seasons; the first team to win more than half of their games in 15 straight seasons since free agency began in 1993. Additionally, the Patriots are the only team in the NFL to have recorded nine or more wins in each of the last 15 seasons.

#### MOST CONSECUTIVE WINNING SEASONS (SINCE 1970 MERGER)

 San Francisco (1983-98)
 16

 Dallas (1970-85)
 16

 New England (2001-15)
 15

 Oakland (1970-80)
 11

#### MOST CONSECUTIVE WINNING SEASONS ALL-TIME

 Dallas (1966-85)
 20

 San Francisco (1983-98)
 16

 Oakland (1965-80)
 16

 New England (2001-15)
 15

 Chicago (1930-44)
 15

 Green Bay (1934-47)
 14

 Cleveland (1957-69)
 13

#### MOST SEASONS OF 9+ WINS SINCE 2001

New England	15
Indianapolis	12
Green Bay	11
Pittsburgh	11
Philadelphia	10
Baltimore	10

#### **CONSECUTIVE PLAYOFF SEASONS**

The Patriots have have made the playoffs for seven consecutive seasons, two behind the NFL record held by Dallas and Indianapolis

MOST CONSECUTIVE PLAYOFF SEASONS/NFL HISTORY

9 Dallas Cowboys [1975-83] Indianapolis Colts (2002-10 8 Pittsbudrgh Steelers (1972-79) Los Angeles Rams (1973-80) 7 New England Patriots (2009-15)

Green Bay Packers (2009-15)

Houston Óilers (1987-93)

#### **MODEL OF CONSISTENCY**

The Patriots have 30 winning seasons since the 1970 merger.

MOST WINNING SEASONS SINCE THE 1970 MERGER

 1. Pittsburgh
 33

 2. New England
 30

 2. Dallas
 30

 4. Miami
 29

 5t. Minnesota
 28

 7. San Francisco
 26

#### PATRIOTS WIN 10 AGAIN IN 2015

New England reached at least 10 regular-season wins for 13 consecutive seasons, joining San Francisco (16) as the only teams to accomplish the feat.

Team

Years

Consecutive Seasons with 10+ Wins

 San Francisco
 1983-1998
 16

 New England
 2003-2015
 13

 Indianapolis
 2002-2010
 9

 Dallas
 1975-1981
 7

## DIVISIONAL DOMINANCE I

The Patriots have the highest winning percentage vs. division opponents from November until the end of the season since 2002.

Team	W	L	T	Pct.
New England	35	11	0	.761
Indianapolis	37	12	0	.755
Green Bay	37	16	1	.698
Pittsburgh	38	17	0	.691
San Diego	32	18	0	.640

#### STRONG IN THE SECOND HALF

Since 2001, the Patriots have done a remarkable job of finishing the season strong, compiling an NFL-best 89-27 [.767] record in games on or after Thanksgiving.

#### PATRIOTS BEFORE AND AFTER THANKSGIVING SINCE 2001

Season	Pre-Thanksgiving	Post-Thanksgiving	Overall
2001	5-5 (.500)	9-0 (1.000)	14-5*
2002	6-5 (.545)	3-2 (.600)^	9-7
2003	9-2 (818)	8-0 (1.000)	17-2*
2004	9-1 (̀.900́)	8-1 (.889)	17-2*
2005	6-4 (.600)	5-3 (.625)	11-7*
2006	7-3 (.700)	7-2 (.777)	14-5*
2007	10-Ò (1.0ÓO)	8-1 (̀.889j́	18-1*
2008	7-4 (.636)	4-1 (.800)	11-5
2009	7-3 (.700)	3-4 (.429)	10-7*
2010	8-2 (ì.800)	6-1 (้.857)^	14-3*
2011	7-3 (.700)	8-1 (.889)	15-4*
2012	7-3 (.700)	6-2 (.750)^	13-5*
2013	8-3 (.727)	5-2 (.833)	13-5*
2014	9-2 ((.818)	6-2 (.750)	15-4*
2015	10-0 (1.000)	3-5 (.375)	<u> 13-5*</u>
Totals	115-40 (.742)	89-27 (.767)	204-67

<sup>\*-</sup>Includes playoffs ^Includes games played on Thanksgiving

## BEST RECORDS ON OR AFTER THANKSGIVING SINCE 2001

(Includes regular-season and playoff games)

W	L	T	Pct.
89	27	0	.767
72	35	0	.673
66	41	0	.617
62	39	0	.596
56	39	0	.589
	<b>89</b> 72 66 62	<b>89 27</b> 72 35 66 41 62 39	<b>89 27 0</b> 72 35 0 66 41 0 62 39 0

#### **NFL'S BEST AT HOME**

Since Gillette Stadium opened in 2002, the Patriots own the NFL's best record at home overall. The Patriots own an overall record of 97-18 (.843) at home in regular season games and a 111-21 (.841) record including playoffs.

#### **BEST HOME RECORDS SINCE 2002**

(including playoffs) <u>Team</u> New England n .841 Indianapolis 91 34 0 .728 .718 Seattle 89 35 0 Pittsburgh 88 34 .720 Baltimore 85 33 0 .720 Green Bay 84 37 .693 Denver 84 39 0 .683 San Diego 74 45 0 .622 74 43 0 .632 Minnesota 72 47 0 .605 Arizona Philadelphia 72 51 0 .585

#### SHARP AT GILLETTE

The Patriots concluded a 20-game home winning streak with a 24-20 loss to the New York Giants on Nov. 6, 2011. It was the longest home win streak in team history. The Patriots own an overall record of 97-18 (.843) at Gillette Stadium in regular season games. The NFL record for most consecutive home victories is 27, achieved by Miami from 1971-74.

#### HIGHEST HOME WINNING PCT. SINCE 1970 (MINIMUM 25 GAMES):

Team	Stadium	W-L-T	WIN PCT.
New England	Gillette Stadium	97-18-0	.843
Miami	Orange Bowl	101-22-1	.819
Minnesota	Metropolitan Stadiur	n 64-23-1	.733
Pittsburgh	Heinz Field	89-32-1	.734
LA Rams	Memorial Coliseum	53-20-2	.726
I ONICEST HOM	IE WINNING STDEAK		ICTODY (DE

## LONGEST HOME WINNING STREAK/PATRIOTS HISTORY (REG. SEASON) Streak First Win Last Win

Streak	First Win	Last Win
20	Dec. 12, 2008	Oct. 16, 2011
18	Dec. 29, 2002	Sept. 8, 2005
16	Dec. 30, 2012	Dec. 28, 2014
12	Nov. 26, 2006	Sept. 7, 2008
10	Sept. 18, 1976	Oct. 30, 1977





#### FORCING THE ISSUE

The Patriots lead the NFL with a +176 turnover margin since the 1994 season.

#### **NFL TURNOVER MARGIN SINCE 1994**

Rank	Team	Turnover Margin
1.	New England	+179
2.	Kansas City	+110
3.	Green Bay	+93

#### WHAT'S THE POINT?

During the past 16 seasons, the Patriots defense has always ranked higher in points allowed than in yards allowed except for 2007, when both ranked fourth and in 2015.

	Avg. Points Allowed	Avg. Yds Allowed
2015	19.7 (10)	339.4 (9)
2014	19.5 (8)	344.1 (13)
2013	21.1 (10)	373.1 (26)
2012	20.7 (9t)	373.3 (25)
2011	21.4 (15)	411.1 (31)
2010	19.6 (8)	365.5 (25)
2009	17.8 (5)	320.2 (11)
2008	19.3 (8)	309.0 (10)
2007	17.1 (4)	288.3 (4)
2006	14.8 (2)	294.4 (6)
2005	21.1 (17)	330.2 (26)
2004	16.3 (2t)	310.6 (9)
2003	14.9 (1)	291.6 (7)
2002	21.6 (17)	336.1 (23)
2001	17.0 (6)	334.5 (24)
2000	21.1 (17)	334.6 (20)

#### **TOP 10 OFFENSE**

Since the 1970 merger, the Patriots offense has finished in the top 10 a total of 20 times, including 10 times under Bill Belichick. The 2015 Patriots offense is ranked sixth (374.4)

Year	Rank
2015	6 (374.4)
2013	7 (384.5)
2012	1 (427.9)
2011	2 (428.0)
2010	8 (363.8)
2009	3 (397.3)
2008	5 (365.4)
2007	1 (411.3)
2005	7 (352.0
2004	7 (411.3)

#### **TOP OFFENSE**

The Patriots had finished in the top-10 in offense for seven straight seasons (2007-13), second only to the nine straight by New Orleans (2006-14).

The NFL record for the most consecutive seasons finishing in the top-10 in offense since the merger in 1970 is the San Francisco 49ers with 15 (1982-96).

#### IN A RUSH FOR THE END ZONE

Since 2003, the Patriots are the only team to average more than one rushing touchdown per game. The Patriots have 230 rushing touchdowns in 212 games

## RUSHING TOUCHDOWNS SINCE 2003 (REGULAR SEASON)

(	,
New England	230
Kansas City	212
San Diego	206
Minnesota	205
Philadelphia	201
Carolina	197
New Orleans	189

#### HISTORIC SCORING CLIP

The Patriots had a historic scoring output over a three-game span in October and November 2014. New England tied a team record by scoring 40 or more points in three consecutive games from Oct. 26 to Nov. 16. The Patriots also scored 40 or more in three straight games in 2007. The Patriots have scored 40 or more points 62 times in team history, including 35 times since Bill Belichick became head coach in 2000. and 19 times since 2010.

#### PATRIOTS HISTORY / MOST CONSECUTIVE GAMES WITH 40+ POINTS

<u>Gm</u>	Year	Game 1	Game 2	Game 3
3	2014	10/26/14 (51-23 v. CHI)	11/02/14 (43-21 v. DEN)	11/16/14 (42-20 @ IND)
3	2007	10/14/07 (48-27 @ DAL)	10/21/07 (49-28 @ MIA)	10/28/07 (52-7 v. WAS)
2	1962	09/21/62 (41-16 v. DEN)	10/06/62 (43-14 @ NYT)	, , , , ,
2	2002	09/15/02 (44-7 @ NYJ)	09/22/02 (41-38 v. KC)	
2	2008	12/14/08 (49-26 @ OAK)	12/21/08 (47-7 v. ARZ)	
2	2010	11/25/10 (45-24 @ DET)	12/06/10 (45-3 v. NYJ)	
2	2012	11/18/12 (59-24 v. IND)	11/22/12 (49-19 @ NÝJ)	
2	2015	09/20/15 (40-32 @ BUF)	09/27/15 (51-17 vs. JAĆK)	
		, , ,	, , ,	

#### **SCORING FLURRY**

The Patriots scored three touchdowns in a 57-second span during the final two minutes of the first half against Chicago on Oct. 26, 2014 to turn a 17-7 lead into a 38-7 cushion. It was the fastest three-touchdown flurry in the NFL since the Patriots had three touchdowns in 52 seconds against the New York Jets on Nov. 22, 2012. The Patriots are one of three teams to score three touchdowns in under a minute since the 1970 merger, and are the only team to have achieved the feat twice.

#### NFL TEAMS TO SCORE THREE TDS IN LESS THAN 1 MINUTE

2014 New England Patriots vs. Chicago Bears (10-26-14) 2012 New England Patriots at New York Jets (11-22-12) 2002 Seattle Seahawks vs. Minnesota Vikings (9-29-02) 1998 Atlanta Falcons vs. Carolina Panthers (10-4-98)

#### HOW THE PATRIOTS SCORED THREE TOUCHDOWNS IN 57 SECONDS:

- ★ Rob Gronkowski got the scoring started by hauling in a 2-yard touchdown pass from Tom Brady with 1:57 left in the first half to make the score 24-7 and cap off a 10-play, 80-yard drive.
- ★ After the Patriots defense forced a quick three-and-out, a 42-yard Julian Edelman punt return gave New England possession at the Chicago 9-yard line, and Brady found Brandon LaFell for a 9-yard touchdown on the next play to give the Patriots a 31-7 lead with 1:07 left in the first half.
- ★ On the Bears' first play following the LaFell touchdown, Zach Moore forced a Jay Cutler fumble that was recovered by Rob Ninkovich and returned for a 15yard touchdown and a 38-7 Patriots lead with 55 seconds left in the first half.

#### A COMEBACK FOR THE AGES

The Patriots came back from a 24-point deficit to defeat the Broncos, 34-31, in overtime in a Sunday Night Football matchup on Nov. 24, 2013, marking the largest comeback win in team history, after trailing 24-0 at halftime.

New England's previous best comeback win was from a 23-0 deficit to win, 38-23, vs. Seattle (9/16/84). The Patriots also came back from 22 points down to win at the New York Giants, 23-22 (12/21/96). The Patriots have come from 21 points down to win four times, most recently vs. Buffalo (1/1/12).





#### PATRIOTS IN THE PLAYOFFS

The Patriots have qualified for the playoffs 23 times in their 56-year history. Seventeen of those playoff berths have come in the 22 seasons since Robert Kraft purchased the team in 1994, a dramatic contrast to the six total playoff berths the team earned in its first 34 years of existence. The Patriots have won 18 division crowns, including 13 in the last 15 seasons, and have qualified as a Wild Card team four times (1976, 1985, 1994 and 1998). The Patriots also qualified for the playoffs in 1982 during the strike season.

#### PATRIOTS PLAYOFF SEASONS (23)

	I AIIIIOIOI		0_,,00.	(,
<u>Year</u>	How Qualified	Seed	Record	Result
2015	Division Champions	2	1-1	AFC Championship Game
2014	Division Champions	1	3-0	Super Bowl Champions
2013	Division Champions	2	1-1	AFC Championship Game
2012	Division Champions	2	1-1	AFC Championship Game
2011	Division Champions	1	2-1	AFC Champions
2010	Division Champions	1	0-1	AFC Divisional Round
2009	Division Champions	3	0-1	Wild Card Round
2007	Division Champions	1	2-1	AFC Champions
2006	Division Champions	4	2-1	AFC Championship Game
2005	Division Champions	4	1-1	AFC Divisional Round
2004	Division Champions	2	3-0	Super Bowl Champions
2003	Division Champions	1	3-0	Super Bowl Champions
2001	Division Champions	2	3-0	Super Bowl Champions
1998	Wild Card	6	0-1	Wild Card Round
1997	Division Champions	3	1-1	AFC Divisional Round
1996	Division Champions	2	2-1	AFC Champions
1994	Wild Card	5	0-1	Wild Card Round
1986	Division Champions	3	0-1	AFC Divisional Round
1985	Wild Card	5	3-1	AFC Champions
1982*	16-Team Format	7	0-1	First Round
1978	Division Champions	2	0-1	AFC Divisional Round
1976	Wild Card	4	0-1	AFC Divisional Round
<u>1963</u>	Division Champions	_	1-1	AFL Championship Game
* Ctrike Veen		20	10 Doco	nd

<sup>\*-</sup>Strike Year 29-19 Record

#### MOST PLAYOFF WINS IN A DECADE

The Patriots won 14 playoff games in the decade from 2000-09, tying the 1970s Pittsburgh Steelers and Dallas Cowboys for the most playoff victories by any NFL team in either the 1930s, 1940s, 1950s, 1960s, 1970s, 1980s, 1990s or 2000s.

#### MOST PLAYOFF VICTORIES IN A DECADE

<u>Team</u>	Decade	Playoff Wil	ns Championships
New England	2000s	14	2001, 2003, 2004
Dallas	1970s	14	1971, 1977
Pittsburgh	1970s	14	1974, 1975, 1978, 1979
San Francisco	1980s	13	1981, 1984, 1988, 1989
Dallas	1990s	12	1992, 1993, 1995
Washington	1980s	11	1982, 1987
Buffalo	1990s	10	-
Pittsburgh	2000s	10	2005, 2008
Green Bay	1960s	9	1961, 1962, 1965, 1966, 1967
Green Bay	1990s	9	1996

#### **TITLE TOWN**

The Patriots have now won the AFC East for seven straight seasons, besting the five straight the team won from 2003-07 for the longest streak in AFC East division history. The Patriots have won 13 of the last 15 division crowns. The Patriots have won 15 division titles in the 22 seasons since Robert Kraft bought the team in 1994.

#### MOST CONSECUTIVE AFC EAST TITLES

Team	Streak	Years
New England Patriots	7	2009-15
New England Patriots	5	2003-07
Buffalo Bills	4	1988-91
Miami Dolphins	4	1981, 1983-85*
Miami Dolphins	4	1971-74
Baltimore Colts	3	1975-77
Buffalo Bills	3	1964-66@
+D . 4000 . 'I .I	NITE I III I	1.1

\*Due to 1982 strike, the NFL played just a nine-game season and the standings were not divided into divisions that season.

@AFL

The Patriots join the Los Angeles Rams (1973-79) as the only teams to win seven straight division titles. won seven straight NFC West titles.

#### MOST CONSECUTIVE DIVISION TITLES

Team	Division	Titles	Years
New England Patriots	AFC East	7	2009-15
Los Angeles Rams	NFC West	7	1973-79
Pittsburgh Steelers	AFC Central	6	1974-79
Minnesota Vikings	NFC Central	6	1973-78
Dallas Cowboys	NFL Capitol/NFC East	6	1966-71
Cleveland Browns	American/Eastern Conf.	6	1950-55
New England Patriots	AFC East	5	2003-07
Denver Broncos	AFC West	5	2011-15
Indianapolis Colts	AFC South	5	2003-07
Dallas Cowboys	NFC East	5	1992-96
San Francisco 49ers	NFC West	5	1986-90
Chicago Bears	NFC Central	5	1984-88
Oakland Raiders	AFC West	5	1972-76

# HOME DOMINANCE

The Patriots have an 18-4 (.818) all-time record in home playoff games. The Patriots' .818 winning percentage at home in the postseason is second among teams with at least 10 home playoff games.

TEAM	RECORD	PCT.
Seattle	11-2	.846
New England	18 <del>-4</del>	.818
Oakland	19-5	.792
Green Bay	17-5	.773
Denver	17-5	.773
Buffalo	10-3	.769
Washington	13-5	.722
Dallas	20-8	.714





#### **ALL-TIME PLAYOFF RESULTS**

The Patriots have compiled a 29-19 record in their 48 playoff games and their .604 playoff winning percentage is tied for the second-best in NFL history among teams that have played at least 15 playoff games.

#### PATRIOTS PLAYOFF RECORD BY ROUND

Round	Record
First Round*	0-1
Wild Card Round	4-3
Divisional Round	13-6
AFC Championship	8-4
AFL Championship	0-1
Super Bowl	4-4
Total	29-19

\*1982 Strike Season

#### ALL-TIME BEST NFL PLAYOFF RECORDS (Minimum 15 Postseason Games)

Team Wins osses Win Pct. Baltimore Ravens .652 15 8 New England/Boston Patriots 29 19 .604 Green Bay Packers 32 21 .604 .600 San Francisco 49ers 30 20 Carolina Panthers 9 .600 6 Pittsburgh Steelers 34 23 .596 Oakland/L.A. Raiders 25 18 .581 Dallas Cowboys .567 34

#### MOST POSTSEASON WINS ALL-TIME

26

Team	Wins
Dallas Cowboys	34
Pittsburgh Steelers	34
Green Bay Packers	32
San Francisco 49ers	30
New England Patriots	29
Oakland Raiders	25

#### A GOOD PLAYOFF RUN

Teams to win at least one playoff game in five consecutive postseasons (since the 1970 merger)

Team	Consecuitve seasons	Years	Wins
Dallas	6	1991-96	12
Patriots	5	2011-15	8
Patriots	5	2003-07	11
Baltimore	5	2008-12	9
Philadelphia	5	2000-04	7
Green Bay	5	1993-97	9
Oakland	5	1973-77	7

#### 2015 AFC EAST CHAMPIONS

The Patriots claimed the AFC East Division title for the seventh consecutive season and for the 15th time under Robert Kraft.

<b>DIVISION CHAMPIONSHIPS SINCE 1</b>	99
New England Patriots	.15
Pittsburgh Steelers	.11
Green Bay Packers	.11
Indianapolis Colts	.10

#### **FIVE STRAIGHT CONFERENCE CHAMPIONSHIP GAMES**

The Patriots advanced to the AFC Championship for the fifth striaght season in 2015, joining Oakland as the only teams to reach five straight conference championship

#### NFL TEAMS WITH AT LEAST THREE CONSECUTIVE CONFERENCE CHAMPIONSHIP GAME APPEARANCES SINCE 1970 MERGER

CHAIN ICITORII CANE AT LATINITOLO CITTOL 1070 INLITOLIT				
Team	Years	Results		
New England Patriots	(5) 2011-2015	(2-3) W, L, L,W, L		
Oakland Raiders	(5) 1973-1977	(1-4) L, L, L, W, L		
Philadelphia Eagles	(4) 2001-2004	1-3] L, L, L, W		
Buffalo Bills	(4) 1990-1993	(4-0) W, W, W, W		
Dallas Cowboys	(4) 1970-1973	(2-2) W, W, L, L		
Dallas Cowboys	(4) 1992-1995	(3-1) W, W, L, W		
San Francisco 49ers	(3) 2011-2013	(1-2) L, W, L		
Dallas Cowboys	(3) 1980-1982	(O-3) L, L, L		
Green Bay Packers	(3) 1995-1997	(2-1) L, W, W		
Miami Dolphins	(3) 1971-1973	(3-0) W, W, W		
Pittsburgh Steelers	(3) 1974-1976	`(2-1) W, W, L		
San Francisco 49ers	(3) 1992-1994	`(1-2) L, L, W		
San Francisco 49ers	(3) 1988-1990	(2-1) W, W, L		
St. Louis Rams	(3) 1974-1976	(O-3) L, L, L		

#### ALL-TIME SUPER BOWL BERTHS

New England advanced to its eighth Super Bowl in franchise history in 2014, a total that is tied with Dallas, Denver and Pittsburgh for the most Super Bowl berths

TEAM	SUPER BOWLS
New England Patriots	
Dallas Cowboys	8
Denver Broncos	8
Pittsburgh Steelers	8
San Francisco 49ers	6
GR NYG OAK WAS MIA	5





The Patriots Football Network (PFN) is the full portfolio of media offerings from the three-time Super Bowl Champion New England Patriots. PFN provides Patriots content produced both in-house and with media partners spanning print, television, radio and the Internet.

#### PATRIOTS ALL ACCESS

The Emmy Award-winning "Patriots All-Access" airs weekly throughout the season on WBZ-TV Channel 4 in Boston and regional affiliates in Hartford, Providence and Springfield, MA, Burlington, VT Portland and Bangor ME. "Patriots All-Access" features exclusive behind-the-scenes access and in-depth weekly features on Patriots players and personnel. Hosted by WBZ's Steve Burton, the show features weekly sit-downs with Bill Belichick including the popular "Belestrator" segment where the coach breaks down upcoming opponents with Scott Zolak. The program airs Fridays from 7 p.m.-8 p.m. on WBZ-TV and Sunday from 9 a.m.-10 a.m. on myTV38 in Boston. Check local listings for airtime.



"Patriots All-Access" airs Fridays from 7-8 p.m. on WBZ-TV and Sunday from 9-10 a.m. on myTV38 in Boston. Check local listings for airtime. Check your local listings for airtime.

#### TOTALLY PATRIOTS

WGCH....Greenwich

WINE....Brookfield



Totally Patriots is a unique, one-of-a-kind Patriots show aimed for the next generation of Patriots fans. This weekly, youth-oriented football show allows school-aged fans unprecedented access to their favorite players, enabling them to ask questions in a relaxed informal setting.

#### PATRIOTS TODAY AND PATRIOTS THIS WEEK

PATRIOTS TODAY: Available daily at Patriots.com.

PATRIOTS THIS Week: Insider information. Passionate debate. Timely analysis. That's what "Patriots This Week" delivers. The show, hosted by Bob Socci with former Patriots Scott Zolak and Matt Chatham, is a fastpaced, half-hour of football talk. From breaking down the previous contest to game planning the next opponent, there's no better way to get ready for football than "Patriots This Week" - every Friday night at 10:30 p.m. on Comcast SportsNet

#### PATRIOTS.COM

Patriots.com features daily updates and exclusive content from the writers of Patriots Football Weekly, offering everything from breaking news to player features and the popular "Ask PFW" postings.

#### **VIDEO**

The first professional sports team website to offer streaming video provides Patriots fans with a variety of exclusive video content. Visitors can choose their channel and watch exclusive video from news to cheerleaders. Patriots.com also features video of every Patriots press conference, including postgame press conferences and Coach Belichick's weekday media updates.

#### **AUDIO**

Patriots Web Radio programming is available exclusively on Patriots. com beginning at noon each day, Monday through Friday. Kicking off the programming lineup is PFW In Progress, a daily online program that features candid commentary from the writers of Patriots Football Weekly. Following PFW In Progress is Patriots Playbook, hosted by John Rooke, featuring items from around the NFL. Fantasy Football Champs and Football Nation round out the Patriots.com radio lineup. Patriots. com also offers streaming audio of every Patriots press conference, as well as archives of Patriots.com Radio shows and exclusive podcasts.

#### PATIROTS MONDAY ON WEEL

WEEI Sports Radio broadcasts Patriots Monday each week, offering fans unique insight and analysis from Coach Belichick and Tom Brady in addition to other Patriots players. WEEI will broadcast Patriots Monday live from Gillette Stadium each Monday, kicking off with Dennis & Callahan at 6 a.m.

#### PATRIOTS FRIDAY ON WAAF

WAAF broadcasts Patriots Friday each week, offering fans a look ahead at the weekend's game, match ups and rivalries. Various Patriots players will be featured on air.WAAF will broadcast Patriots Fridays each week throughout the season with Greg Hill from the Hill-Man Morning Radio Show.

## 98.5 THE SPORTS HUB PATRIOTS **RADIO NETWORK**

98.5 The Sports Hub is the Patriots' flagship station, broadcasting every Patriots game across its FM radio network and featuring broadcasting duo Bob Socci and Scott Zolak. Three hours prior to kickoff, during halftime and after the game, Marc Bertrand and Chris Gasper will be serving up all the pregame and postgame news and notes, including live sound from the postgame press conferences.



1280 AM

WHTK....Rochester

FLAGSHIP STATION		New Hampshire		
98.5 FM	WFNQNashua	106.3 FM		
ts	WPKQNorth Conwa	y103.7 FM		
98.5 FM	WSAK Hampton	102.1 FM		
		99.1 FM		
		98.3 FM		
		1490 AM		
		98.7 FM		
	WXXKLebanon	100.5 FM		
	Vermont			
		101.3 FM		
1490 AM				
		92.7 FM		
102.9 FM				
92.9 FM	•			
1390 AM				
		630 AM		
	VVEAINProvidence	99.7 FM		
	New York			
		104.9 FM		
102.3 FIVI	WENUGlens Falls	1410 AM		
	98.5 FM  18.5 FM  102.1 FM  1420 AM  1280 AM  1230 AM  1420 AM  95.3 FM  1480 AM  100.1 FM  95.1 FM  1490 AM  102.9 FM  98.5 FM  92.9 FM  1390 AM  1080 AM  1080 AM  1080 AM  1080 AM  1080 AM  1080 AM	98.5 FM WFNQ Nashua WPKQ North Conwa 98.5 FM WSAK Hampton 102.1 FM WSHK Portsmouth/Dow 1280 AM WNNH Concord WNNH Laconia 1420 AM WEMJ Laconia 1420 AM WINQ Keene 95.3 FM WXXK Lebanon WONT Rutland WPFN Burlington WDVT Burlington WWVT Brattleboro WRFK Barre/Montpeliet WSTJ St. Johnsbury 92.9 FM 1390 AM WPRO Providence WEAN Providence WEAN Providence WEAN Providence WEM WINU Albany		

1490 AM

940 AM