

NEW ENGLAND PATRIOTS AT ARIZONA CARDINALS



MEDIA SCHEDULE

MONDAY, SEPTEMBER 5 10-10:15 a.m. Bill

.m.	Bill Belichick Conference Call

TUESDAY, SEPTEMBER 6

8:15 a.m.	Media Check-In at Blue Gate and
	Media Workroom Opens
9:00-9:15 a.m.	Bill Belichick Press Conference
11:45 a.m12:30 p.m.	Player Availability (Open Locker Room)
Approx. 12:50 p.m.	Media Availability at Practice

WEDNESDAY, SEPTEMBER 7

11:00 a.m.	Media Check-In at Blue Gate and
	Media Workroom Opens
11:45 a.m12:30 p.m.	Player Availability (Open Locker Room)
TBD	Jimmy Garoppolo Press Conference
Approx. 12:50 p.m.	Media Availability at Practice

THURSDAY, SPETEMBER 8

8:30 a.m.	Media Check-In at Blue Gate and
	Media Workroom Opens
9:15-9:30 a.m.	Bill Belichick Press Conference
Approx. 12:10 p.m.	Media Availability at Practice
Approx. 2:00 p.m.	Player Availability (Open Locker Room)

FRIDAY, SEPTEMBER 9 TBD

2016 PATRIOTS SCHEDULE

PRESEASON (3-1)				
Thur., Aug. 11		New Orleans	34-22	W
Thur., Aug. 18		Chicago	23-22	W
Fri., Aug.26		Carolina	19-17	W
Thu., Sept. 1		N.Y. Giants	9-17	L
REGULAR SEASON				
Sun., Sept. 11	at	Arizona	8:30 p.m.	NBC
Sun., Sept. 18		Miami	1:00 p.m.	CBS
Thu., Sept. 22		Houston	8:25 p.m.	
			CBS/NFLN/	
Sun., Oct. 2		Buffalo	1:00 p.m.	CBS
Sun., Oct. 9	at	Cleveland	1:00 p.m.	CBS*
Sun., Oct. 16		Cincinnati	1:00 p.m.	CBS*
Sun., Oct. 23	at	Pittsburgh	4:25 p.m.	CBS*
Sun., Oct. 30	at	Buffalo	1:00 p.m.	CBS*
Sun., Nov. 6		BYE WEEK		
Sun., Nov. 13		Seattle	8:30 p.m.	NBC*
Sun., Nov. 20	at	San Francisco	4:25 p.m.	CBS*
Sun., Nov. 27	at	N.Y. Jets	8:30 p.m.	NBC*
Sun., Dec. 4		Los Angeles	1:00 p.m.	FOX*
Mon., Dec. 12		Baltimore	8:30 p.m.	ESPN
Sun., Dec. 18	at	Denver	4:25 p.m.	CBS*
Sat., Dec 24		N.Y. Jets	1:00 p.m.	CBS
Sun., Jan. 1	at	Miami	1:00 p.m.	CBS*
*Game time and netwo	rk sub	ject to possible fle	xible scheduling a	ljustment
901P APC 1	1	T TIMAL	CTANDIN	ICC

2015 AFC EAST FINAL STANDINGS

TEAM * NEW ENGLAND	W	L	T	PCT.	PF 465	PA 315	
NEVV LIVOLAND	16		U	./ 50	405	313	
New York Jets	10	6	0	.625	387	314	
Buffalo Bills	8	8	0	.500	379	359	
Miami Dolphins	6	10	0	.375	310	389	
*Clinched Division							

GAME SUMMARY

NEW ENGLAND PATRIOTS (0-0) at ARIZONA CARDINALS (0-0) Sunday, Sept. 11, 2016 • University of Phoenix Stadium (65,500) • 8:30 p.m. ET

Sunday, Sept. 11, 2016 • University of Phoenix Stadium (55,500) • 8:30 p.m. E1 The New England Patriots will kickoff this week in a nationallytelevised game on Sunday Night Football on the road against the Arizona Cardinals. It will be the Patriots first-ever visit to University of Phoenix Stadium to face the Cardinals. The Patriots have played two Super Bowls in the stadium, Super Bowl XLII on Feb. 3, 2008 and Super Bowl XLIX on Feb. 1, 2015.

Patriots QB Jimmy Garoppolo is set to become just the fifth quarterback in the last 30 years to make his first regular-season start in a season-opening night game (Sept. 11, vs. Cardinals). Aaron Rodgers was the last (2008, win vs. Minnesota), with Philip Rivers (2006), David Carr (2002) and Brian Griese (1999) before him.

BROADCAST INFORMATION

TELEVISION: This week's game will be broadcast by NBC and can be seen locally on WH-DH-TV Channel 7 in Boston. Al Michaels will handle play-by-play duties with Cris Collinsworth as the color analyst. Michele Tafoya will work the sidelines. The game will be produced by Fred Gaudelli and directed by Drew Esocoff.

NATIONAL RADIO: This week's game will be broadcast to a national audience on Westwood One Sports. Kevin Kugler and James Lofton will call the game.

LOCAL RADIO: 98.5 FM, The Sports Hub, is the flagship station for the Patriots Radio Network. Play-by-play broadcaster Bob Socci will call the action along with former Patriots quarterback Scott Zolak, who will provide color analysis. Produced by Marc Cappello.

PATRIOTS LOOK TO KICK OFF ANOTHER SUCCESSFUL SEASON

The 2016 New England Patriots have the chance to set or tie several NFL team records, including:

- ➤ The Patriots have posted a winning record for 15 consecutive seasons. With nine or more wins in 2016, New England will tie the San Francisco 49ers (1983-98) and Dallas Cowboys (1970-85) for the most consecutive winning seasons with 16.
- >> If New England wins the AFC East in 2016, they will surpass the Los
- Angeles Rams (1973-79) with an NFL-record eighth consecutive division title. The Patriots can pass the Oakland Raiders (1973-77) as the only team to advance to six straight Conference Championship Games.

1 HIGHL	

PAGE 10: The F	Patriots own the NFL's best inter-conference record
since	re-alignment in 2002.
PAGE 12: Patric	ots opening day notes
PAGE 17: Flash	back to the last time the Patriots played at University of
Phoer	nix Stadium.
PAGE 22: Rob (Gronkowski is inching closer to the franchise
touch	idown record.

MEDIA CONTACTS

PATRIOTS MEDIA RELATIONS OFFICE: 508-384-4203

Stacey James, Vice President of Media Relations, staceyj@patriots.com, 508-326-6868 Aaron Salkin, Director of Media Relations, aarons@patriots.com, 508-326-6870 Michael Jurovaty, Asst. Director of Media Relations, mjurovaty@patriots.com, 508-326-6187 Cecily Faenza, Social Media Manager, cecilyf@patriots.com, 774-254-7917 Mark Robbins, Media Relations Coordinator, markr@patriots.com, 508-431-7175

GILLETTE STADIUM • ONE PATRIOT PLACE • FOXBOROUGH, MA 02035 TEL: 508-384-9105 • FAX: 508-543-9053 PATRIOTS.COM • HTTP://MEDIA.PATRIOTS.COM





2016 Preseason Offensive Statistics

						_	
WON 3, LOST 1		cc 000	* RUSHING	No.		Avg Lo	
	w Orleans		Gaffney Blount	35 25		.3 44	
	icago Carolina	,	Brissett	20		.8 14	
	: New York Gian		Bolden	6		.7 24	
		. aqC	Foster	11		.8 9	
TOTAL FIRST DOWNS	76	80	White			.3 6	
Rushing	20	23	Brady	2	9 4	.5 10	0
Passing	51	48	Iosefa	6	7 1	.2 2	2 0
Penalty	5	9	Garoppolo	4	3 0	.8 4	1 0
3rd Down: Made/At	t 13/51	25/61	TEAM	103	417 4	.0 44	lt 3
3rd Down Pct.	25.5	41.0	OPPONENTS	113		.7 34	
4th Down: Made/At		3/5	* RECEIVING	No.		vg Loi	-
4th Down Pct.	40.0	60.0	Derby	15		.6 26	
POSSESSION AVG.	29:07	30:54	Foster	12		.9 30	
TOTAL NET YARDS	1400	1404	Hogan	12 9		.4 33	
Avg. Per Game Total Plays	350.0 259	351.0 285	Dobson Bennett	9		.3 38 .9 20	
Avg. Per Play	5.4	4.9	Gaffney	5		.6 8	
NET YARDS RUSHING	417	423	White	4		.3 50	
Avg. Per Game	104.3	105.8	Mitchell	4		.8 24	
Total Rushes	103	113	Edelman	4	34 8	.5 20	0 (
NET YARDS PASSING	983	981	Carter	4	26 6	.5 12	2t 1
Avg. Per Game	245.8	245.3	Lucien	3	39 13	.0 20	0 (
Sacked/Yards Lost	11/52	7/51	Blount	3	16 5	.3 11	0
Gross Yards	1035	1032	Scheu	2		.0 14	
Att./Completions	145/93	165/88	Harbor	2		.5 19	
Completion Pct.	64.1	53.3	Martin	2		.0 9	
Had Intercepted	1	7	Bolden	1		.0 17	
PUNTS/AVERAGE NET PUNTING AVG.	23/44.4 23/37.9	24/45.6 24/36.5	Washington Iosefa	1		.0 8	
PENALTIES/YARDS	30/261	28/236	Harper	1		.0 2	
FUMBLES/BALL LOST	5/3	7/3	B. Williams	1		.0 (
TOUCHDOWNS	9	9	TEAM			.1 50	
Rushing	3	3	OPPONENTS	88	1032 11	.7 59	9t 6
Passing	4	6	* INTERCEPTIONS	No.	Yds Av	g Loi	ng TD
Returns	2	0	Collins	1	43 43.	0 43	3t 1
* SCORE BY PERIODS	Q1 Q2 Q3	Q4 OT PTS	Harmon	1	23 23.	0 2	3 0
TEAM	17 32 20	16 0 85	4	1	22 22.	0 22	2 0
OPPONENTS	19 11 10	38 0 78	C. Jones	1	14 14.		
	Ru-Pa-Rt K-PAT	FG S PTS	LeBlanc	1	00.		0 0
	0 0 0 3/3	8/10 0 27		1	0 0.		
Blount 2 Hogan 1	2 0 0 0 1 0		Ryan TEAM	1 7	0 0. 102 14.	0 (
Hogan 1 Carter 1						G 11	
Collins 1							
	0 1 0		OPPONENTS	1	0 0.	0 (0 (
	0 0 1	0 6	* PUNTING 1	1 No.Yds A	0 0. <mark>.vg Net</mark>	0 (TB In) () Lg B
Derby 1	0 0 1 0 1 0	060	* PUNTING P Allen 2	1 No. Yds A 23 1021 44	0 0. vg Net .4 37.9	0 (TB In 0 7) 0 Lg B 53 0
	0 0 1	060	* PUNTING P Allen 2 TEAM 2	1 No.Yds A	0 0. vg Net .4 37.9 .4 37.9	0 (TB In 0 7 0 7) () Lg B
Derby 1 Flowers 1	0 0 1 0 1 0 0 0 1	0 6 0 6 0 6	* PUNTING P Allen 2 TEAM 2	1 No. Yds A 23 1021 44 23 1021 44	0 0. vg Net .4 37.9 .4 37.9 .6 36.5	0 (TB In 0 7 0 7) 0 Lg B 53 0 53 0 61 0
Derby 1 Flowers 1 Gaffney 1 Martin 1	0 0 1 0 1 0 0 0 1 1 0 0 0 1 0 1 0	0 6 0 6 0 6 0 6 0 6	* PUNTINGAllenZEAMOPPONENTS	1 No. Yds A 23 1021 44 23 1021 44 24 1095 45	0 0. vg Net .4 37.9 .4 37.9 .6 36.5 Vds P	0 0 TB In 0 7 0 7 1 2 Vg Loo) 0 Lg B 53 0 53 0 61 0
Derby 1 Flowers 1 Gaffney 1 Martin 1	0 0 1 0 1 0 0 0 1 1 0 0 0 1 0 1 0	0 6 0 6 0 6 0 6 0 6 0 6 0 2	* PUNTING N Allen 2 TEAM 2 OPPONENTS 2 * PUNT RETURNS	1 No. Yds A 23 1021 44 23 1021 44 24 1095 45 Ret FC	0 0. vg Net .4 37.9 .4 37.9 .6 36.5 <u>Yds P</u> 143 2	0 0 TB In 0 7 1 2 NG LOD 0.4 6	0 0 Lg B 53 0 53 0 61 0 ng TD
Derby 1 Flowers 1 Gaffney 1 Martin 1 White 0 TEAM 9 OPPONENTS 9	0 0 1 0 1 0 0 0 1 1 0 0 0 1 0 0 1 0 0 0 3 4 2 3/3 3 6 0 2/2	0 6 0 6 0 6 0 6 0 6 0 2 8/10 0 85 4/5 0 78	* PUNTING N Allen 2 TEAM 2 OPPONENTS 2 * PUNT RETURNS C. Jones Foster Bentley	1 No. Yds A 23 1021 44 23 1021 44 24 1095 45 Ret FC 7 1 3 0 1 1	0 0. vg Net .4 37.9 .4 37.9 .6 36.5 Vds P 143 2 32 1 12 1	0 0 TB In 0 7 1 2 NG Log 0.4 6 0.7 2 2.0 1	Lg B 53 0 53 0 61 0 1g TD 50 0 16 0 2 0
Derby 1 Flowers 1 Gaffney 1 Martin 1 White 0 TEAM 9 OPPONENTS 9 2-Pt Conv: Hogan, W	0 0 1 0 1 0 0 0 1 1 0 0 0 1 0 0 0 0 3 4 2 3/3 3 6 0 2/2 Thite, TM 2-6, 0	0 6 0 6 0 6 0 6 0 2 8/10 0 85 4/ 5 0 78 OPP 5-7	* PUNTING N Allen 2 TEAM 2 OPPONENTS 2 * PUNT RETURNS 2 C. Jones Foster Bentley Harper	1 No. Yds A 23 1021 44 23 1021 44 24 1095 45 Ret FC 7 1 3 0 1 1 1 1	0 0. vg Net .4 37.9 .4 37.9 .6 36.5 Vds Z 143 2 32 1 12 1 13 1	0 0 TB In 0 7 1 2 NG LOD 0.4 0 0.7 2 2.0 1 3.0	Lg B 53 0 53 0 61 0 10 0 10 0 10 0 10 0 10 0 10 0 10 0 11 0 12 0 13 0
Derby 1 Flowers 1 Gaffney 1 Martin 1 White 0 TEAM 9 OPPONENTS 9 2-Pt Conv: Hogan, W SACKS: Flowers 2.5,	0 0 1 0 1 0 0 0 1 1 0 0 0 1 0 0 0 0 3 4 2 3/3 3 6 0 2/2 Thite, TM 2-6, 6 Grissom 1.5, 9	0 6 0 6 0 6 0 2 8/10 85 4/ 5 0 78 OPP 5-7 Collins 1,	* PUNTING N Allen 2 TEAM 2 OPPONENTS 2 * PUNT RETURNS 2 C. Jones Foster Foster Bentley Harper Edelman	1 No. Yds A 23 1021 44 23 1021 44 24 1095 45 Ret FC 7 1 3 0 1 1 1 1 0 1	0 0. vg Net .4 37.9 .4 37.9 .6 36.5 Vds P 143 2 32 1 12 1 13 1 0	0 (TB In 0 7 1 2 vg Lob 0.4 (0.7 (2.0 1) 3.0 (Lg B 53 0 53 0 61 0 10 0 10 0 10 0 10 0 10 0 10 0 10 0 11 0 12 0 13 0
Derby 1 Flowers 1 Gaffney 1 Martin 1 White 0 TEAM 9 OPPONENTS 9 2-Pt Conv: Hogan, W SACKS: Flowers 2.5, Hightower 1, A. Joh	0 0 1 0 1 0 0 0 1 1 0 0 0 1 0 0 0 0 3 4 2 3/3 3 6 0 2/2 Thite, TM 2-6, 6 Grissom 1.5, 6 mson 1, TM 7, 6	0 6 0 6 0 6 0 2 8/10 0 85 4/5 0 78 DPP 5-7 Collins 1, DPP 11	* PUNTING N Allen 2 TEAM 2 OPPONENTS 2 * PUNT RETURNS 2 C. Jones Foster Bentley Harper Edelman TEAM	1 No. Yds A 23 1021 44 23 1021 44 24 1095 45 Ret FC 7 1 3 0 1 1 1 1 1 1 1 2 4	0 0. vg Net .4 37.9 .4 37.9 .6 36.5 Vds 2 143 2 32 1 12 1 13 1 0 200 1	0 () TB In 0 7 0 7 1 2 vg Loo 0.4 () 0.7 () 2.0 () 3.0 () 6.7 ()	D 0 Lg B 53 0 53 0 61 0 lg TD 50 0 16 0 12 0 13 0 0 50 0
Derby 1 Flowers 1 Gaffney 1 Martin 1 White 0 TEAM 9 OPPONENTS 9 2-Pt Conv: Hogan, W SACKS: Flowers 2.5, Hightower 1, A. Joh FUM/LOST: Bennett 1	0 0 1 0 1 0 0 0 1 1 0 0 0 1 0 0 0 0 3 4 2 3/3 3 6 0 2/2 White, TM 2-6, 6 Grissom 1.5, 6 inson 1, TM 7, 6 /1, Blount 1/0	0 6 0 6 0 6 0 2 8/10 0 85 4/ 5 0 78 DPP 5-7 Collins 1, DPP 11	* PUNTING N Allen 2 TEAM 2 OPPONENTS 2 * PUNT RETURNS 2 C. Jones Foster Bentley Harper Edelman TEAM OPPONENTS 0PPONENTS	1 No. Yds A 23 1021 44 23 1021 44 24 1095 45 Ret FC 7 1 3 0 1 1 1 1 1 1 0 1 12 4 16 5	0 0. vg Net .4 37.9 .4 37.9 .6 36.5 Vds Z 143 2 32 1 12 1 12 1 0 200 1 149	0 () TB In 0 7 1 2 vg Loo 0.4 () 0.7 2 2.0 1 3.0 2 6.7 () 9.3 4	D D Lg B 53 0 53 0 61 0 10 10 10 10 10 10 10 10 10 10 11 0 12 0 13 0 0 50 0 18 0
Derby 1 Flowers 1 Gaffney 1 Martin 1 White 0 TEAM 9 OPPONENTS 9 2-Pt Conv: Hogan, W SACKS: Flowers 2.5, Hightower 1, A. Joh	0 0 1 0 1 0 0 0 1 1 0 0 0 1 0 0 0 0 3 4 2 3/3 3 6 0 2/2 White, TM 2-6, 6 Grissom 1.5, 6 inson 1, TM 7, 6 /1, Blount 1/0	0 6 0 6 0 6 0 2 8/10 0 85 4/ 5 0 78 DPP 5-7 Collins 1, DPP 11	* PUNTING N Allen 2 TEAM 2 OPPONENTS 2 * PUNT RETURNS 2 * FONT RETURNS 2 Bentley 1 Harper Edelman TEAM 0PPONENTS * KICKOFF RETURNS	1 No. Yds A 23 1021 44 23 1021 44 24 1095 45 Ret FC 7 1 3 0 1 1 1 1 1 1 1 2 1 1 2 4 16 5	0 0. vg Net .4 37.9 .4 37.9 .6 36.5 Vds Z 143 2 32 1 12 1 13 1 0 200 1 149 Vds Av	0 () TB In 0 7 1 2 vg Lon 0.4 () 0.4 () 0.4 () 0.7 2 2.0 1 3.0 2 6.7 () 9.3 4 rg Lon	Lg B 53 0 53 0 61 0 hg TD 50 0 .2 0 .3 0 .3 0 .4 0 .5 0 .5 0 .6 0 .2 0 .3 0 0 .50 0 .8 0 .7 TD
Derby 1 Flowers 1 Gaffney 1 Martin 1 White 0 TEAM 9 OPPONENTS 9 2-Pt Conv: Hogan, W SACKS: Flowers 2.5, Hightower 1, A. Joh FUM/LOST: Bennett 1	0 0 1 0 1 0 0 0 1 1 0 0 0 1 0 0 0 0 3 4 2 3/3 3 6 0 2/2 White, TM 2-6, 6 Grissom 1.5, 6 inson 1, TM 7, 6 /1, Blount 1/0	0 6 0 6 0 6 0 2 8/10 0 85 4/ 5 0 78 DPP 5-7 Collins 1, DPP 11	* PUNTING N Allen 2 TEAM 2 OPPONENTS 2 * PUNT RETURNS 2 C. Jones Foster Bentley Harper Edelman TEAM OPPONENTS * * KICKOFF RETURNS Bentley	1 No. Yds A 23 1021 44 23 1021 44 24 1095 45 Ret FC 7 1 3 0 1 1 1 1 1 1 0 1 12 4 16 5 No. 4	0 0. vg Net .4 37.9 .6 36.5 Vds <i>P</i> 143 2 32 1 12 1 13 1 0 200 1 149 Vds Av 81 20.	0 () TB In 0 7 0 7 1 2 vy Lon 0.4 () 0.7 2 2.0 1 3.0 2 6.7 () 9.3 4 vy Lon 3.2 2	Lg B 53 0 53 0 61 0 ng TD 50 0 60 0 22 0 53 0 54 0 55 0 56 0 56 0 57 0 58 0 59 TD 2 0
Derby 1 Flowers 1 Gaffney 1 Martin 1 White 0 TEAM 9 OPPONENTS 9 2-Pt Conv: Hogan, W SACKS: Flowers 2.5, Hightower 1, A. Joh FUM/LOST: Bennett 1	0 0 1 0 1 0 0 0 1 1 0 0 0 1 0 0 0 0 3 4 2 3/3 3 6 0 2/2 White, TM 2-6, 6 Grissom 1.5, 6 inson 1, TM 7, 6 /1, Blount 1/0	0 6 0 6 0 6 0 2 8/10 0 85 4/ 5 0 78 DPP 5-7 Collins 1, DPP 11	* PUNTING N Allen 2 TEAM 2 OPPONENTS 2 * PUNT RETURNS 2 C. Jones Foster Bentley Harper Edelman TEAM OPPONENTS * * KICKOFF RETURNS Bentley Develin Develin	1 No. Yds A 23 1021 44 23 1021 44 24 1095 45 Ret FC 7 1 3 0 1 1 1 1 0 1 1 2 4 16 5 No. 4 1	0 0. vg Net .4 37.9 .4 37.9 .6 36.5 Yds P 143 2 32 1 12 1 13 1 0 200 1 149 Yds Av 81 20. 10 10.	0 () TB In 0 7 0 7 1 2 vy Lon 0.4 () 0.7 2 2.0 1 3.0 2 6.7 () 9.3 4 y Lon 3 22 0 10 10 10 10 10 10 10 10 10 10	D 0 Lg B 53 0 53 0 53 0 61 0 10 10 10 10 10 10 10 10 11 10 12 0 13 0 0 50 0 18 0 19 TD 2 0 0 0
Derby 1 Flowers 1 Gaffney 1 Martin 1 White 0 TEAM 9 OPPONENTS 9 2-Pt Conv: Hogan, W SACKS: Flowers 2.5, Hightower 1, A. Joh FUM/LOST: Bennett 1	0 0 1 0 1 0 0 0 1 1 0 0 0 1 0 0 0 0 3 4 2 3/3 3 6 0 2/2 White, TM 2-6, 6 Grissom 1.5, 6 inson 1, TM 7, 6 /1, Blount 1/0	0 6 0 6 0 6 0 2 8/10 0 85 4/ 5 0 78 DPP 5-7 Collins 1, DPP 11	* PUNTING N Allen 2 TEAM 2 OPPONENTS 2 * PUNT RETURNS 2 C. Jones Foster Bentley Harper Edelman TEAM OPPONENTS * * KICKOFF RETURNS Bentley	1 No. Yds A 23 1021 44 23 1021 44 24 1095 45 Ret FC 7 1 3 0 1 1 1 1 1 1 0 1 12 4 16 5 No. 4	0 0. vg Net .4 37.9 .6 36.5 Vds <i>P</i> 143 2 32 1 12 1 13 1 0 200 1 149 Vds Av 81 20.	0 (TB In 0 7 1 2 vg Lon 0.4 (0.7 2.0 1 3.0 1 6.7 (9 .3 4 7 9 .3 4 7 1 1 1 1 1 1 1 1	0 0 Lg B 53 53 0 53 0 53 0 53 0 53 0 53 0 53 0 53 0 53 0 54 0 55 0 56 0 57 TD 50 0 50 0 50 0 50 0 50 0 50 0 50 0
Derby 1 Flowers 1 Gaffney 1 Martin 1 White 0 TEAM 9 OPPONENTS 9 2-Pt Conv: Hogan, W SACKS: Flowers 2.5, Hightower 1, A. Joh FUM/LOST: Bennett 1	0 0 1 0 1 0 0 0 1 1 0 0 0 1 0 0 0 0 3 4 2 3/3 3 6 0 2/2 White, TM 2-6, 6 Grissom 1.5, 6 inson 1, TM 7, 6 /1, Blount 1/0	0 6 0 6 0 6 0 2 8/10 0 85 4/ 5 0 78 DPP 5-7 Collins 1, DPP 11	* PUNTING N Allen 2 TEAM 2 OPPONENTS 2 * PUNT RETURNS 2 C. Jones Foster Bentley Harper Edelman TEAM OPPONENTS * * KICKOFF RETURNS Bentley Develin Foster	1 No. Yds A 23 1021 44 23 1021 44 24 1095 45 Ret FC 7 1 3 0 1 1 1 1 1 1 0 1 12 4 16 No. 4 1 1 1	0 0. vg Net .4 37.9 .4 37.9 .6 36.5 Vds P 143 22 32 1 12 1 13 1 0 2000 1 149 Vds Av 81 20. 10 10. 25 25.	0 (0 TB In 0 7 1 2 vg Lon 0.4 (0 0.7 2.0 1 3.0 1 6.7 (0 9.3 4 rg Lon 0.4 0 2 0 2 0 1 0 1 0 7 0 7 1 2 0 7 0 7 0 7 0 7 0 7 0 7 0 7 0 7	Lg B 53 0 53 0 53 0 61 0 ng TD 50 0 60 0 62 0 13 0 0 53 0 13 0 0 148 0 159 TD 20 0 50 0 50 0
Derby 1 Flowers 1 Gaffney 1 Martin 1 White 0 TEAM 9 OPPONENTS 9 2-Pt Conv: Hogan, W SACKS: Flowers 2.5, Hightower 1, A. Joh FUM/LOST: Bennett 1	0 0 1 0 1 0 0 0 1 1 0 0 0 1 0 0 0 0 3 4 2 3/3 3 6 0 2/2 White, TM 2-6, 6 Grissom 1.5, 6 inson 1, TM 7, 6 /1, Blount 1/0	0 6 0 6 0 6 0 2 8/10 0 85 4/ 5 0 78 DPP 5-7 Collins 1, DPP 11	* PUNTING N Allen 2 TEAM 2 OPPONENTS 2 * PUNT RETURNS 2 C. Jones Foster Bentley Harper Edelman TEAM OPPONENTS * * KICKOFF RETURNS Bentley Develin Foster Slater TEAM OPPONENTS	1 No. Yds A 23 1021 44 23 1021 44 24 1095 45 Ret FC 7 1 3 0 1 1 1 1 1 1 1 2 4 16 5 No. 4 1 1 7 8	0 0. vg Net .4 37.9 .6 36.5 Vds <i>P</i> 143 2 32 1 12 1 12 1 13 1 0 200 1 149 Vds Av 81 20. 10 10. 25 25. 24 24. 140 20. 187 23.	0 (0 TB In 0 7 1 2 vg Long 3 0 2 rg Long 3 22 0 10 0 2 2 0 10 0 3 22 0 10 0 2 2 0 2 2 0 10 0 3 2 0 10 0 2 0 2 0 2 0 2 0 2 0 2 0 2 0	0 0 Lg B 53 0 53 0 61 0 10 TD 50 0 12 0 13 0 0 13 0 0 13 0 0 13 0 0 14 0 15 0 14 0 15 0 14 0 15 0
Derby 1 Flowers 1 Gaffney 1 Martin 1 White 0 TEAM 9 OPPONENTS 9 2-Pt Conv: Hogan, W SACKS: Flowers 2.5, Hightower 1, A. Joh FUM/LOST: Bennett 1	0 0 1 0 1 0 0 0 1 1 0 0 0 1 0 0 0 0 3 4 2 3/3 3 6 0 2/2 White, TM 2-6, 6 Grissom 1.5, 6 inson 1, TM 7, 6 /1, Blount 1/0	0 6 0 6 0 6 0 2 8/10 0 85 4/ 5 0 78 DPP 5-7 Collins 1, DPP 11	* PUNTING N Allen 2 TEAM 2 OPPONENTS 2 * PUNT RETURNS 2 C. Jones Foster Bentley Harper Edelman TEAM OPPONENTS * * KICKOFF RETURNS Bentley Develin Foster Slater TEAM OPPONENTS * FIELD GOALS	1 No. Yds A 23 1021 44 23 1021 44 24 1095 45 Ret FC 7 1 3 0 1 1 1 1 1 1 1 2 4 16 5 No. 4 1 1 7 8 1-19 20-	0 0. vg Net .4 37.9 .6 36.5 Vds <i>I</i> 143 2 32 1 12 1 13 1 0 200 1 149 Vds Av 81 20. 10 10. 25 25. 24 24. 140 20. 187 23. 29 30-35	0 0 0 TB In 0 7 1 2 vg Lon 0.4 6 0.7 2 2.0 1 3.0 2 g Lon 3.0 2 g Lon 3.2 2 0 1 0.2 4 0.2 5 0 2 2.0 1 3.0 2 0.2 5 0.2 4 0.2 5 0.2 5 0	D 0 Lg B 53 0 53 0 53 0 61 0 10 TD 10 12 12 0 13 0 14 0 15 0 16 0 17 0 18 0 19 TD 2 0 10 0 12 0 13 0 14 0 14 0 15 0 16 0 17 0 18 0 10 0 10 0 10 0 10 0 10 0 10 0 10 0 10 0 10 0
Derby 1 Flowers 1 Gaffney 1 Martin 1 White 0 TEAM 9 OPPONENTS 9 2-Pt Conv: Hogan, W SACKS: Flowers 2.5, Hightower 1, A. Joh FUM/LOST: Bennett 1	0 0 1 0 1 0 0 0 1 1 0 0 0 1 0 0 0 0 3 4 2 3/3 3 6 0 2/2 White, TM 2-6, 6 Grissom 1.5, 6 inson 1, TM 7, 6 /1, Blount 1/0	0 6 0 6 0 6 0 2 8/10 0 85 4/ 5 0 78 DPP 5-7 Collins 1, DPP 11	* PUNTING N Allen 2 TEAM 2 OPPONENTS 2 * PUNT RETURNS 2 C. Jones Foster Bentley Harper Edelman TEAM OPPONENTS * * KICKOFF RETURNS Bentley Develin Foster Slater TEAM OPPONENTS * FIELD GOALS Gostkowski	1 No. Yds A 23 1021 44 23 1021 44 24 1095 45 Ret FC 7 1 3 0 1 1 1 1 1 1 1 2 4 16 5 No. 4 1 1 7 8 1-19 20- 0/ 0 3/	0 0. vg Net 4 37.9 6 36.5 Vds <i>I</i> 143 2 32 1 12 1 13 1 0 200 1 149 Vds Av 81 20. 10 10. 25 25. 24 24. 140 20. 187 23. 29 30-39 3 3/ 4	0 0 0 TB In 0 7 1 2 vg Lon 0.4 6 0.7 2 2.0 1 3.0 2 g Lon 3 22 g Lon 3 22 0 10 0 25 0 24 0 25 0	D O Lg B 53 0 53 0 53 0 53 0 53 0 53 0 53 0 53 0 53 0 53 0 10 10 10 10 12 0 13 0 14 0 15 0 14 0 15 0 14 0 15 0 16 0 17 10
Derby 1 Flowers 1 Gaffney 1 Martin 1 White 0 TEAM 9 OPPONENTS 9 2-Pt Conv: Hogan, W SACKS: Flowers 2.5, Hightower 1, A. Joh FUM/LOST: Bennett 1	0 0 1 0 1 0 0 0 1 1 0 0 0 1 0 0 0 0 3 4 2 3/3 3 6 0 2/2 White, TM 2-6, 6 Grissom 1.5, 6 inson 1, TM 7, 6 /1, Blount 1/0	0 6 0 6 0 6 0 2 8/10 0 85 4/ 5 0 78 DPP 5-7 Collins 1, DPP 11	* PUNTING N Allen 2 TEAM 2 OPPONENTS 2 * PUNT RETURNS 2 C. Jones Foster Bentley Harper Edelman TEAM OPPONENTS * * KICKOFF RETURNS Bentley Develin Foster Slater TEAM OPPONENTS * KIEKOFF RETURNS Gostkowski TEAM	1 No. Yds A 23 1021 44 23 1021 44 24 1095 45 Ret FC 7 1 3 00 1 1 1 1 1 1 1 1 1 2 4 16 5 No. 4 1 1 7 8 1-19 20- 0/ 0 3/ 0/ 0 3/	0 0. vg Net 4 37.9 4 37.9 6 36.5 Vds P 143 22 32 1 12 1 13 1 0 200 1 149 Vds Av 81 20. 10 10. 25 25. 24 24. 140 20. 187 23. 29 30-32 3 3/4 3 3/4	0 (0 TB In 0 7 1 2 vg Lon 0.4 (6) 0.4 (6) 0.4 (7) 1 2 vg Lon 0.4 (7) 0.4 (7) 0.7 (7) 0.4 (7) 0.7 (7) 0.4 (7) 0.7 (7) 0.4 (7) 0.7 (7) 0.7 (7) 0.4 (7) 0.7 (7) 0.7 (7) 0.4 (7) 0.7 (7) 0.7 (7) 0.7 (7) 0.4 (7) 0.7 (7) 0.2 (7)	D O Lg B 53 0 53 0 53 0 53 0 53 0 53 0 53 0 61 0 53 0 54 0 55 0 53 0 54 0 55 0 56 0 57 0 58 0 59 0 50 0 50 0 50 0 50 0 50 0 50 0 50 0 50 0 50 0 50 0 50 0 50 0 50 0 50 0 50 0 >50
Derby 1 Flowers 1 Gaffney 1 Martin 1 White 0 TEAM 9 OPPONENTS 9 2-Pt Conv: Hogan, W SACKS: Flowers 2.5, Hightower 1, A. Joh FUM/LOST: Bennett 1 Bolden 1/1, Foster	0 0 1 0 1 0 0 0 1 1 0 0 0 1 0 0 0 0 3 4 2 3/3 3 6 0 2/2 Thite, TM 2-6, Grissom 1.5, Grissom 1.5, Grissom 1.5, Grissom 1.7, M 7, Grisson 1, TM 7, Grisson 1, Garoppolo	0 6 0 6 0 6 0 2 8/10 0 85 4/ 5 0 78 0PP 5-7 Collins 1, 0PP 11 , 1/0	* PUNTING N Allen 2 TEAM 2 OPPONENTS 2 * PUNT RETURNS 2 C. Jones Foster Bentley Harper Edelman TEAM OPPONENTS * * KICKOFF RETURNS Bentley Develin Foster Slater TEAM OPPONENTS * FIELD GOALS Gostkowski TEAM OPPONENTS	1 No. Yds A 23 1021 44 23 1021 44 24 1095 45 Ret FC 7 1 3 00 1 1 1 1 1 1 1 1 1 2 4 16 5 No. 4 1 1 7 8 1-19 20- 0/ 0 3/ 0/ 0 3/ 0/ 0 3/ 0/ 0 2/	0 0. vg Net .4 37.9 .4 37.9 .6 36.5 Vds 2 143 2 32 1 12 1 13 1 0 2000 1 149 Vds Av 81 20. 10 10. 25 25. 24 24. 140 20. 187 23. 29 30-32 3 3/ 4 3 3/ 4 2 2/ 2	0 (0 TB In 0 7 1 2 vg Lon 0.4 (6) 0.4 (6) 0.4 (7) 1 2 vg Lon 0.4 (7) 0.4 (7) 0.7 (7) 0.4 (7) 0.4 (7) 0.7 (7) 0.4 (7) 0.7 (7) 0.4 (7) 0.7 (7) 0.4 (7) 0.7 (7) 0.4 (7) 0.7 (7) 0.4 (7) 0.7 (7) 0.7 (7) 0.7 (7) 0.4 (7) 0.7 (7) 0.2 (7)	D O Lg B 53 0 53 0 53 0 53 0 53 0 53 0 53 0 53 0 53 0 53 0 10 10 10 10 12 0 13 0 14 0 15 0 14 0 15 0 14 0 15 0 16 0 17 10
Derby 1 Flowers 1 Gaffney 1 Martin 1 White 0 TEAM 9 OPPONENTS 9 2-Pt Conv: Hogan, W SACKS: Flowers 2.5, Hightower 1, A. Joh FUM/LOST: Bennett 1	0 0 1 0 1 0 0 0 1 1 0 0 0 1 0 0 0 0 3 4 2 3/3 3 6 0 2/2 White, TM 2-6, 6 Grissom 1.5, 6 inson 1, TM 7, 6 /1, Blount 1/0	0 6 0 6 0 6 0 2 8/10 0 85 4/ 5 0 78 0PP 5-7 Collins 1, 0PP 11 , 1/0	* PUNTING N Allen 2 TEAM 2 OPPONENTS 2 * PUNT RETURNS 2 Foster 5 Bentley 4 Harper 2 Edelman 7 TEAM 2 OPPONENTS * * KICKOFF RETURNS 8 Bentley 1 Develin Foster Slater 7 TEAM 0 OPPONENTS * * FIELD GOALS Gostkowski TEAM 0 OPPONENTS *	1 No. Yds A 23 1021 44 23 1021 44 24 1095 45 Ret FC 7 1 3 0 1 1 1 1 1 1 1 2 4 16 5 No. 4 1 1 7 8 1-19 20- 0 / 0 3/ 0 / 0 2/ ng Sack/Lost	0 0. vg Net .4 37.9 .4 37.9 .6 36.5 Vds 2 143 2 32 1 12 1 13 1 0 2000 1 149 Vds Av 81 20. 10 10. 25 25. 24 24. 140 20. 187 23. 29 30-32 3 3/ 4 3 3/ 4 2 2/ 2	0 (0 TB In 0 7 1 2 vg Lon 0.4 (6) 0.4 (6) 0.4 (7) 1 2 vg Lon 0.4 (7) 0.4 (7) 0.7 (7) 0.4 (7) 0.4 (7) 0.7 (7) 0.4 (7) 0.7 (7) 0.4 (7) 0.7 (7) 0.4 (7) 0.7 (7) 0.4 (7) 0.7 (7) 0.4 (7) 0.7 (7) 0.7 (7) 0.7 (7) 0.4 (7) 0.7 (7) 0.2 (7)	0 0 Lg B 53 0 53 0 53 0 53 0 53 0 53 0 53 0 61 0 53 0 61 0 53 0 54 0 55 0 50 0 >50
Derby 1 Flowers 1 Gaffney 1 Martin 1 White 0 TEAM 9 OPPONENTS 9 2-Pt Conv: Hogan, W SACKS: Flowers 2.5, Hightower 1, A. Joh FUM/LOST: Bennett 1 Bolden 1/1, Foster * PASSING Brissett Garoppolo	0 0 1 0 1 0 0 0 1 1 0 0 0 1 0 0 0 0 3 4 2 3/ 3 3 6 0 2/ 2 Thite, TM 2-6, 6 Grissom 1.5, 6 (J, Blount 1/0) 1/1, Garoppolo Att Cmp Yds 56 38 38 54 36 40	Cmp% Yds/At 7 67.9 6.91 6 6.7 7.52	* PUNTING N Allen 2 TEAM 2 OPPONENTS 2 * PUNT RETURNS 2 C. Jones 5 Foster 5 Bentley 4 Harper 6 Edelman 7 TEAM 0 OPPONENTS * * KICKOFF RETURNS 8 Bentley 9 Develin Foster Foster 5 Slater 7 TEAM 0 OPPONENTS * * FIELD GOALS 6 Gostkowski 7 TEAM 0 OPPONENTS * * FIELD GOALS 6 TEAM 0 OPPONENTS *	1 No. Yds A 23 1021 44 23 1021 44 24 1095 45 Ret FC 7 1 3 0 1 1 1 1 1 1 1 1 1 1 1 2 4 16 5 No. 4 1 1 7 8 1-19 20- 0/ 0 3/ 0/ 0 3/ 0/ 0 3/ 0/ 0 2/ 19 Sack/Loss 6 6/ 17 5 3/ 24	0 0. vg Net .4 37.9 .6 36.5 Yds <i>I</i> 143 2 32 1 12 1 13 1 0 200 1 149 Yds Av 81 20. 10 10. 25 25. 24 24. 140 20. 10 10. 25 25. 24 24. 140 20. 187 23. 29 30-39 3 3/4 3 3/4 2 2/2 Rating 93.4 95.1	0 (0 TB In 0 7 1 2 vg Lon 0.4 (6) 0.4 (6) 0.4 (7) 1 2 vg Lon 0.4 (7) 0.4 (7) 0.7 (7) 0.4 (7) 0.4 (7) 0.7 (7) 0.4 (7) 0.7 (7) 0.4 (7) 0.7 (7) 0.4 (7) 0.7 (7) 0.4 (7) 0.7 (7) 0.4 (7) 0.7 (7) 0.7 (7) 0.7 (7) 0.4 (7) 0.7 (7) 0.2 (7)	0 0 Lg B 53 0 53 0 53 0 53 0 53 0 53 0 53 0 61 0 53 0 61 0 53 0 54 0 55 0 50 0 >50
Derby 1 Flowers 1 Gaffney 1 Martin 1 White 0 TEAM 9 OPPONENTS 9 2-Pt Conv: Hogan, W SACKS: Flowers 2.5, Hightower 1, A. Joh FUM/LOST: Bennett 1 Bolden 1/1, Foster * PASSING Brissett Garoppolo Brady	0 0 1 0 1 0 0 0 1 1 0 0 0 1 0 0 0 0 3 4 2 3/3 3 6 0 2/2 Thite, TM 2-6, G Grissom 1.5, G Inson 1, TM 7, G /1, Blount 1/0 1/1, Garoppolo Att Cmp Yds 56 38 38 54 36 40 35 19 24	Cmp% Yds/AA Cmp% Yds/A Cmp% Yds/A Cmp% f Cmp% f C	* PUNTING N Allen 2 TEAM 2 OPPONENTS 2 * PUNT RETURNS 2 C. Jones Foster Foster Bentley Harper Edelman TEAM 0PPONENTS * KICKOFF RETURNS Bentley Develin Foster Slater TEAM OPPONENTS * FIELD GOALS Gostkowski TEAM OPPONENTS * TIELD 0.00 0.05 1 1.8 0 0.00 2.6 1 1.9 0 0.05 5.7 1 2.9 38	1 No. Yds A 23 1021 44 23 1021 44 24 1095 45 Ret FC 7 1 3 0 1 1 1 1 1 1 1 1 1 1 1 1 1 1 1 2 4 16 5 No. 4 1 1 1 1 7 8 8 1-19 20- 0/ 0 3/ 0/ 0 3/ 0/ 0 3/ 0/ 0 2/ 1 1 1 1 1 1 1 1 1 1 1 1 1 1 1 1 1 1 1	0 0. vg Net .4 37.9 .4 37.9 .6 36.5 Vds P 143 2 32 1 12 1 13 1 0 200 1 149 Vds Av 81 20. 10 10. 25 25. 24 24. 140 20. 187 23. 29 30-32 3 3/ 4 3 3/ 4 2 2/ 2 Rating 93.4 95.1 83.3	0 (0 TB In 0 7 1 2 vg Lon 0.4 (6) 0.4 (6) 0.4 (7) 1 2 vg Lon 0.4 (7) 0.4 (7) 0.7 (7) 0.4 (7) 0.4 (7) 0.7 (7) 0.4 (7) 0.7 (7) 0.4 (7) 0.7 (7) 0.4 (7) 0.7 (7) 0.4 (7) 0.7 (7) 0.4 (7) 0.7 (7) 0.7 (7) 0.7 (7) 0.4 (7) 0.7 (7) 0.2 (7)	0 0 Lg B 53 0 53 0 53 0 53 0 53 0 53 0 53 0 61 0 53 0 61 0 53 0 54 0 55 0 50 0 >50
Derby 1 Flowers 1 Gaffney 1 Martin 1 White 0 TEAM 9 OPPONENTS 9 2-Pt Conv: Hogan, W SACKS: Flowers 2.5, Hightower 1, A. Joh FUM/LOST: Bennett 1 Bolden 1/1, Foster * PASSING Brissett Garoppolo	0 0 1 0 1 0 0 0 1 1 0 0 0 1 0 0 0 0 3 4 2 3/ 3 3 6 0 2/ 2 Thite, TM 2-6, 6 Grissom 1.5, 6 (J, Blount 1/0) 1/1, Garoppolo Att Cmp Yds 56 38 38 54 36 40	Cmp% Yds/At 7 67.9 6.91 6 6.7 7.52 7 64.1 7.14	* PUNTING N Allen 2 TEAM 2 OPPONENTS 2 * PUNT RETURNS 2 C. Jones Foster Bentley Harper Edelman TEAM OPPONENTS * * KICKOFF RETURNS Bentley Develin Foster Slater TEAM OPPONENTS * FIELD GOALS Gostkowski TEAM OPPONENTS * FIELD GOALS Gostkowski TEAM OPPONENTS * 1 1.8 0 0.0 26 1 1.9 0.0 56 2 5.7 1 2.9 38 4 2.8 1 0.7 56	1 No. Yds A 23 1021 44 23 1021 44 24 1095 45 Ret FC 7 1 3 0 1 1 1 1 1 1 1 2 4 16 5 No. 4 1 1 7 8 1-19 20- 0/ 0 3/ 0/ 0 2/ Mg Sack/Lost 5 6/ 17 3 / 24 1 1 7 8	0 0. vg Net .4 37.9 .6 36.5 Yds <i>I</i> 143 2 32 1 12 1 13 1 0 200 1 149 Yds Av 81 20. 10 10. 25 25. 24 24. 140 20. 10 10. 25 25. 24 24. 140 20. 187 23. 29 30-39 3 3/4 3 3/4 2 2/2 Rating 93.4 95.1	0 (0 TB In 0 7 1 2 vg Lon 0.4 (6) 0.4 (6) 0.4 (7) 1 2 vg Lon 0.4 (7) 0.4 (7) 0.7 (7) 0.4 (7) 0.4 (7) 0.7 (7) 0.4 (7) 0.7 (7) 0.4 (7) 0.7 (7) 0.4 (7) 0.7 (7) 0.4 (7) 0.7 (7) 0.4 (7) 0.7 (7) 0.7 (7) 0.7 (7) 0.4 (7) 0.7 (7) 0.2 (7)	0 0 Lg B 53 0 53 0 53 0 53 0 53 0 53 0 53 0 61 0 53 0 61 0 53 0 54 0 55 0 50 0 >50



2016 Preseason Defensive Statistics

Tackle Statistics based on Play-by-Play

PLAYER	T/	ACKLES			SACKS		IN	TERCE	PTIO	NS		FUM	BLES			SP	. TEAI	4S	
Name	ΤΤ	UT	Α	S	Yds	QH	Int	Yds	TD	PD	FF	FR	Yds	TD	TT	UT	Α	FF	FR
Elandon Roberts	18	10	8	0.0	0.0	1	0	0	0	0	0	0	0	0	1	1	0	0	0
Trev Flowers	15	6	9	2.5	27.0	4	0	Õ	Õ	0	1	1	17	1	1	1	Õ	Õ	0
Justin Coleman	14	11	3	0.0	0.0	0	Ő	Õ	õ	0	1	Ō	0	0	1	1	õ	õ	õ
Jamie Collins	13	11	2	1.0	10.0	Ő	1	43	1	1	1	Ő	0	0	0	0	Ő	Ő	Ő
Cre'von LeBlanc	12	10	2	0.0	0.0	0	1	0	0	3	0	Ő	0	0	0	Ő	Ő	Ő	Ő
Rufus Johnson	12	7	5	0.0	0.0	2	0	0	0	1	0	0	0	0	0	0	0	0	0
Ramon Humber	11	7	4	0.0	0.0	0	0	Õ	Õ	0	Õ	Õ	Õ	Õ	Ő	Õ	Õ	Õ	0
Geneo Grissom	10	6	4	1.5	5.0	3	0	Ő	õ	0	õ	õ	Ő	Ő	4	3	1	õ	ŏ
Duron Harmon	9	5	4	0.0	0.0	0	1	23	Õ	1	1	Õ	Õ	Õ	0	0	0	Õ	0
Jordan Richards	9	6	3	0.0	0.0	Ő	1	0	Ő	1	0	Ő	Ő	Ő	3	1	2	Ő	ŏ
Joe Vellano	9	3	6	0.0	0.0	2	0	0	0	0	0	0	0	0	0	0	0	0	0
Darryl Roberts	9	6	3	0.0	0.0	0	0	0	Ő	1	Ő	Ő	0	0	1	1	Ő	Ő	Ő
Malcom Brown	8	4	4	0.0	0.0	0	0	0	0	0	0	Ő	0	0	0	0	Ő	0	0
Jonathan Jones	8	5	3	0.0	0.0	0	0	0	0	2	0	0	0	0	1	1	0	0	0
Cyrus Jones	8	6	2	0.0	0.0	0	1	14	0	1	0	1	0	0	0	0	0	0	0 0
Vinnie Sunseri	7	3	4	0.0	0.0	0	0	0	0	0	0	0	0	0	3	2	1	0	0
Woodrow Hamilton	6	1	5	0.0	0.0	0	0	0	0	0	0	0	0	0	0	0	0	0	0
Vincent Valentine	6	4	2	0.0	0.0	2	0	0	0	0	0	0	0	0	0	0	0	0	0
Dont'a Hightower	6	4	2	1.0	6.0	1	0	0	0	0	0	0	0	0	0	0	0	0	0
Barkevious Mingo	6	5	1	0.0	0.0	2	0	0	0	0	0	0	0	0	0	0	0	0	0
Malcolm Butler	5	5	0	0.0	0.0	0	0	0	0	3	0	0	0	0	0	0	0	0	0
Markus Kuhn	5	2	3	0.0	0.0	1	0	0	0	0	0	0	0	0	0	0	0	0	0
Kevin Snyder	5	2	3	0.0	0.0	0	0	0	0	0	0	0	0	0	1	0	1	0	0
Shea McClellin	4	2	1	0.0	0.0	0	0	0	0	0	0	0	0	0	0	0	0	0	0
Cedric Thompson	4	2	2	0.0	0.0	0	0	0	0	0	0	0	0	0	1	1	0	0	0
Kamu Grugier-Hill	4	2	2	0.0	0.0	0	0	0	0	1	0	0	0	0	4	1	3	0	0
Patrick Chung	4	2	2	0.0	0.0	0	0	0	0	0	0	0	0	0	0	0	0	0	0
Anthony Johnson	4	2	2	1.0	0.0 3.0	2	0	0	0	0 1	0	1	0	0	0	0	0	0	0
Alan Branch	3	2	2	0.0	0.0	2	0	0	0	1	0	0	0	0	0	0	0	0	0
Nate Ebner	3	2	1	0.0	0.0	0	0	0	0	0	0	0	0	0	0 1	0 1	0	0	0
Jabaal Sheard	2	1	1	0.0	0.0	0	0	0	0	0	1	0	0	0	0	0	0	0	0
E.J. Biggers	2	2	0	0.0	0.0	0	0	0	0	0	0	0	0	0	0	0	0	0	0
E.J. biggers Devin McCourty	2	2	1	0.0	0.0	0	1	22	0	0 1	0	0	0	0	0	0	0	0	0
,	2	2	0	0.0	0.0	0	0	22	0	1	0	0	0	0	0	0	0	0	0
Chris Long	2		-			-	0	0	0	-	-	0	0	0	-	0	-	-	-
Jonathan Freeny	_	1	1	0.0	0.0	0	-	-	-	0	0		-	-	1	-	1	0	0
Logan Ryan	1	1	0	0.0	0.0	0	1	0	0	1	0	0	0	0	0	0	0	0	0
Brock Vereen	1	0	1	0.0	0.0	0	0	0	0	0	0	0	0	0	0	0	0	0	0
Brandon Bolden	0	0	0	0.0	0.0	0	0	0	0	0	0	0	0	0	1	1	0	0	0
Clay Harbor	0	0	0	0.0	0.0	0	0	0	0	0	0	0	0	0	1	1	0	0	0
AJ Derby	0	0	0	0.0	0.0	0	0	0	0	0	0	0	0	0	2	1	1	0	0
Steven Scheu	0	0	0	0.0	0.0	0	0	0	0	0	0	0	0	0	1	1	0	0	0
Brandon King	0	0	0	0.0	0.0	0	0	0	0	0	0	0	0	0	3	1	2	0	0
	249	153	96	7.0	33.0	20	7	102	1	20	5	3	17	1	31	19	12	0	0

FUMBLES - LOST (5-3)									
		Own							
	No.	Lost	Rec	О.В.					
Martellus Bennett	1	1	0	0					
Brandon Bolden	1	1	0	0					
LeGarrette Blount	1	0	1	0					
D.J. Foster	1	1	0	0					
Jimmy Garoppolo	1	0	0	0					
James White	0	0	1	0					
	5	3	2	0					

			_						
MISC. OFFENSIVE STATS									
	Tkl	Ast	FF	FR					
Brandon Bolden	1	0	0	0					
Aaron Dobson	1	0	0	0					
Josh Kline	1	0	0	0					
Joe Thuney	1	0	0	0					
	4	0	0	0					

TT-Total Tackles
UT-Unassisted Tackles
A-Assisted Tackles

Г

KEY Int/Yds-Interceptions/Yards Returned PD-Passes Defensed FF-Forced Fumbles

BLOCKED KICKS					
	XP	FG	Ρ		
Totals	0	0	0		



2016 New England Patriots Roster

AS OF SEPTEMBER 5, 2016

# NAME POS HT WT BORN YR. COLLECE H.S. HOMENOWN # NAME 6 Allen, Kyan P 6-22 22/21909 4 Losiana Tech The Woodland, Texas 6 7 325 7/10/1992 2 Georgia Jains Creak, Ga. 7 Jains Creak, Ga. 7 Jains Greak, Ga. 10 Jinmy Garoppol 10 Jinmy Garoppol 10 Jinmy Garoppol 10 Jinas Greak, Ga. 11 Juias Greak, Ga. 12 Tim Brady, Jians King, Jians King	OSTER
80 Amendola, Damy WK 5-11 190 1/1/2/1985 8 Texas Tech The Woodlands, Texas 6 6 Rym Alter 80 Bennett, Martellus TE 6-6 225 3/10/1987 9 Texas A&M Taylor, Texas 1 Jacoby Brissett 12 Badker, Brandon R8 5-11 220 1/2/5/198 7 Oregon Perry, Fa. 1 Jalan Edefam 12 Branch, Alan DL 6-6 250 1/2/9/1984 1 Michgan Ran Ranch, NM. 18 Matcolm Michell 13 Bulker, Maicom CB 5-11 190 3/2/1990 3 West Alabama Vicksym, Miss. 22 Jauin Coleman 14 Burker, Maicom CB 5-11 190 3/2/1990 3 West Alabama Vicksym, Miss. 22 Jauin Coleman 19 Matcom Michell 22 Jauin Coleman 22 Jauin Coleman 22 Jauin Coleman 22 Jauin Coleman 22 Jauin C	POS
60 Andrews, David C 6-3 295 7/10/1992 2 Georgia Joinso Creek, Ga. 7 1.acoby Brissel 88 Bennett, Martsllus TE 6-6 275 3/10/1997 7 Dregon Perry, Fla. 10 Julian Edelman 138 Bolden, Brandon R8 5-11 220 1/25/1986 7 Oregon Perry, Fla. 12 Tom Brady 13 Badden, Brandon R8 5-11 220 1/25/1980 7 Mississipi Batton Rouge, La 12 Tom Brady 19 Brown, Maicom DL 6-6 320 1/25/1980 1 With Span Noth Carolina State Brentan, Nas. 12 Matcom Mitchell 19 Brown, Maicom DL 6-2 320 2/21/1992 1 Tom Span 2 Julian Coleman 2 Julian Mitchell 2 <td>ski K</td>	ski K
88 Bennett, Marchulus TE 6-6 275 3/10/1987 9 Texas A&M Taylor, Texas 10 Jimmy Garopool 29 Biount, LeGarretts R8 6-0 250 1/2/5/1986 7 Oregon Perry, Fia. 11 Julian Edeman 12 Brack, Tom Q8 6-4 225 8/3/1977 17 Michigan San Mates, Calif. 15 Chris Hogan 7 Branch, Alan DL 6-2 220 2/2/1994 1 Michigan San Mates, Calif. 15 Chris Hogan 7 Branch, Alan DL 6-2 220 2/2/1994 2 North Carolina State West Phalbacan, Mis. 22 Julian Kells, Miscon 28 Patrick Chrung 8 Butter, Malcolm CB 5-11 100 3/2/1980 3 West Alabama Vick San, Calif, Chrung 29 Patrick Chrung 20 Chrung, Patrick S 5-11 25 7/2/1980 S Naves Christin Mades, Calif, Chru	Р
29 Biount, LeGarrette RB 6 - 0 250 12/5/1986 7 Oregon Perry, Fa. 11 Julian Edelman 38 Bolden, Brandon R8 5 - 11 220 1/26/1990 5 Missispipi Baton Rouge, La. 12 Tom Brady 39 Branch, Alan DL 6 - 330 12/25/1990 10 Michigan Roi Anch, N.M. 18 Matthew Slater 90 Brown, Malcom DL 6 - 2 320 2/21994 2 Texas Bitter, Matchin Mission Mitchell 19 Butter, Matchin CB 5 - 11 190 3/211990 West Alabara Ucksburg, Miss. 22 Julian Coleman 21 Butter, Matchin CB 5 - 11 215 6 / 130/1979 2 Texas Direchtan, Texas 23 Patrick Ching 22 Julian Coleman 23 1/27 D. J. Foster 22 Collens, Justin DB 5 - 11 20 Syr1/1993 2 Texas Dirochin	QB
38 Bolden, Brandon RB 5-11 220 1/22/(1990) 5 Mississipni Batary, Rouge, La. 12 Tom Rouge, La. 12 Brady, Tom QB 6-4 225 6/3/(1977) 17 Michigan San Mateo, Calif. 15 Chris Hogan 7 Brack, Aan DL 6-2 220 2/2/1994 2 Texas Brenham, Texas 19 Malcolm Mitchell 8 Butter, Malcolm CB 5-11 190 3/2/1994 2 Next Alabama VickSurg, Miss. 22 Justin Coleman 16 Canton, Marcus OL 6-5 325 5/10/1986 6 Texas Christian Viex Alabama Viex Mathigan, China 23 Patrick Ching 22 Coleman, Justin DB 5-11 210 3/2/1987 3 Tennessee Brunswick, Ga. 27 D.J. Foster 21 Coleman, Justin DB 5-3 25 7/2/1989 4 Katama Iowanthanian 3 Jamathani	QB
12 Brady, Tom QB 6-4 225 §/3/197 17 Michigan Sam Nateo, Calif. 15 Chris Hogan 97 Brinch, Alan DL 6-6 350 12/29/1984 10 Michigan Rio Ranch. N.M. 18 Matthew Slater 97 Briter, Malcolm DL 6-2 230 22/1994 2 Texas Brethy, Miss. 19 Malcolm Mitchell 90 Bruter, Malcolm Canon, Marcus OL 6-5 325 5/6/1988 6 Texas Brethy, Miss. 22 Justin Coleman 21 Califor, Janie B 5-11 215 8/19/1987 8 Oregon Rancho Cucamonga, Calif. 28 Logan Ryan 22 Colins, Jamie B 5-11 215 8/19/1987 8 Oregon Rancho Cucamonga, Calif. 28 Logan Ryan 22 Colins, Jamie B 6-11 190 3/27/1993 2 Tenneswicssippin MicCall Creak, Miss. 28 Logan Ryan<	WR
97 Branch, Alan D.L 6-6 350 12/29/1984 10 Michigan Risect, Jacoby Bitsect, Jacoby QB 6-4 235 12/11/1993 R North Carolina State West Palm Beach, Fia. Birenhan, Texas 12 Matcoim Mitchell 21 Butler, Malcoim CB 6-11 190 3/2/1990 3 West Alabama Vicksburg, Miss. 22 Justin Coloman, Justin 23 Alacim Butler 40 Cardona, Joe L5 6-3 325 6/(16/19/19) 4 Southern Mississippi Acadona, Colin, Calin, Cal	QB
7 Brisset, Jacoby Brown, Malcom QB 6-4 235 12/11/1994 2 Texas West Palm Beach, Fla. Brenham, Texas 19 Malcolm Blutler 21 Butter, Malcolm CB 5-11 190 3/2/1990 3 Vest Alabama Vicksburg, Miss. 22 2 Justin Coleman 61 Cannon, Marcus OL 6-5 245 4/16/1992 2 Navy El Cajon, Calif. 22 Duptin Coleman 22 Coleman, Justin DB 5-11 19 3/27/1993 2 Tennessee Brunswick, Ga. 27 D.J. Foster 22 Coleman, Justin DB 5-11 190 3/27/1993 2 Tennessee Brunswick, Ga. 27 D.J. Foster 21 Collins, Jamie LB 6-3 255 7/23/1984 4 Southern Mississippi McCall Creek, Miss. 30 Duron Harmon 42 Ebrere, Nate DB 5-10 200 5/22/1986 8 Kent State Redwood City, Calif. 31	WR
90 Brown, Malcolm DL 6-2 320 2/2/1994 2 Texas Brenham, Texas 21 Malcolm Ucksburg, Miss. 21 Butler, Malcolm CB 5-11 190 3/2/1990 3 West Alabama Vicksburg, Miss. 22 Justin Coleman 40 Cardona, Joe LS 6-3 325 6/19/1987 8 Oregon Rancho Cucamonga, Calif. 24 Cyrus Jones 22 Coleman, Justin DB 5-11 190 3/27/1993 2 Tennessee Brunswick, Ga. 27 D.J. Foster 91 Collins, Jamie LB 6-3 255 9/20/1991 2 Arkanasa Texas Divalino, Nic. 29 LeGarrette Bloun 65 Derby, A1 TE 6-5 255 9/20/1991 2 Arkanasa Justin Jonathan Jones 30 Duron Harron 86 Derby, A1 TE 6-5 220 2/21/19/1938 A kanasas Huttsville, A1. 38 Brandon King	WR
21 Butler, Malcolm CB 5-11 190 3/2/190 3 West Alabama Vickaburg, Miss. 22 Justin Coleman 61 Cannon, Marcus OL 6-5 255 5/6/1988 6 Texas Christian Odessa, Texas 23 Patrick Chung 22 Columa, Justin DB 5-11 190 3/2/1997 Tennessee Brunswick, Ga. 22 Logan Ryan 21 Collins, Jamie LB 6-3 255 1/20/1989 4 Southern Mississippi McCall Creek, Miss. 29 Logarette Bloun 65 Cooper, Jonathan G 6-2 255 7/23/1988 4 Brown Gilbertsville, Pa. 31 Jonathan Jones 71 Flemina, Julian WR 5-10 200 5/22/1998 8 Kenthy, Low 36 Brandon King 71 Flemina, Julian WR 5-10 200 5/22/1998 8 Kenthy, Lin 38 Brandon King 72 Foster, D.J.	WR
61 Cannon, Marcus OL 6-5 335 5/6/1988 6 Texas Christian Odessa, Texas 23 Patrick Chung 49 Cardona, De LS 6-3 245 4/16/1992 2 Navy El Cajon, Calif. 24 Cyrus Jones 22 Coleman, Justin DB 5-11 215 6/19 7 Franessee Brunswick, Ga. 27 D.J. Foster 91 Colins, Jamie B 6-3 250 1/2/1998 4 Southern Mississippi McCall Creek, Miss. 28 James White 65 Cooper, Jonathan G 6-2 310 1/19/1990 4 North Carolina Wilmington, N.C. 29 LeGarrette Bloun 64 Devin, Mae DB 6-1 250 1/2/1/1988 5 Notio State Dubin, Ohio 32 Devin McCourty 11 Edeman, Julan WR 50 225 6/16/1983 2 Arkansas Huston, Texas 37 Jordan Richats	CB
49 Cardona, Joe LS 6-3 245 4/16/1992 2 Navy El Cajon, Calif. 24 Cyrus Jones 23 Chung, Patrick S 5-11 125 8/19/1987 8 Oregon Rancho Cucamonga, Calif. 26 Logan Ryan 24 Collins, Jamie LB 6-3 250 10/20/1989 4 Southern Mississippi McCall Creek, Miss. 28 James White 65 Cooper, Jonathan G 6-2 310 1/19/1990 4 North Carolina Wilmigton, N.C. 29 LeGarrette Bloun 65 Cooper, Jonathan G 6-2 310 1/19/1989 4 North Carolina Wilmigton, N.C. 29 LeGarrette Bloun 65 Cooper, Janthan G 6-3 205 7/3/1984 4 Brown Gilbertsville, Pa. 31 Jonathan Jones 71 Edeman, Justin WR 5-10 200 5/22/1986 8 Kent State Relwood City, Calif. 38 Brandon King 71 Fleemer, Nate DB 6 22 56	DB
49 Cardona, Joe LS 6-3 245 4/16/1992 2 Navy El Cajon, Calif. 24 Cyrus Jones 23 Chung, Patrick S 5-11 215 8/19/1987 8 Oregon Rancho Cucamonga, Calif. 26 Logan Ryan 22 Collema, Justin DB 6-3 250 10/20/1989 4 Southern Mississippi McCall Creek, Miss. 28 Logan Ryan 65 Cooper, Jonathan G 6-2 310 1/19/1990 4 North Carolina Wilmigton, N.C. 29 LeGarrette Bloun 65 Cooper, Jonathan G 6-2 310 1/19/1990 4 North Carolina Wilmigton, N.C. 29 LeGarrette Bloun 64 Develin, James FB 6-3 255 7/23/1988 4 Brown Gilbertsville, Pa. 31 Jonathan Jones 71 Edeman, Justin WR 5-10 200 5/22/1996 8 Kent State Relwood City, Calif. 38 Brandon King 71 Edeman, Justin UR 5-10 20 5/	S
23 Chung, Patrick S 5-11 215 8/19/1987 8 Oregon Rancho Cucamonga, Calif. 26 Logan Ryan 22 Coleman, Justin DB 5-11 19 3/27/1993 2 Tennessee Brunswick, Ga. 27 D.J. Foster 81 Collins, Jamie LB 6-3 250 1/20/1994 4 North Carolina Wilmington, N.C. 28 James White 86 Derby, AJ TE 6-5 255 7/23/1984 Brown Gilbertsville, Pa. 31 Jonathan Jones 43 Ebner, Nate DB 6-0 220 1/2/1/1984 5 Ohio State Dublin, Ohio 32 Derin McCourty 11 Edeman, Julian WR 5-10 200 5/27/1986 8 Kent State Redwood City, Calif. 36 Brandon King 27 Foster, D.J. RB 6-0 195 1/22/1993 S karizona Stationd Mation, Niss. 37 Jordan Richards 38 Br	CB
22 Coleman, Justin DB 5-11 190 3/27/1993 2 Tennessee Brunswick, Ga. 27 D.J. Foster 91 Collins, Jamie LB 6-3 250 10/20/1989 4 Southern Mississippi McCall Creek, Miss. 28 James White 65 Cooper, Jonathan G 6-2 310 1/19/1990 4 North Carolina Willington, N.C. 29 LeaGarrette Biloun 46 Develin, James FB 6-3 255 7/23/1988 4 Brown Gilbertsville, Pa. 31 Jonathan Jones 43 Ener, Nate DB 6-0 200 5/2/2/1986 8 Kent State Dublin, Ohio 32 Devin McCourty 11 Edeman, Julian WR 5-10 200 5/2/2/1986 8 Kent State Redwood City, Calif. 36 Brandon King 27 Foster, Jo. RB 6-0 195 11/2/2/1993 R Artzona Pittsburgh, Pa. 43 Nate Ebner	СВ
91 Collins, Jamie LB 6-3 250 10/20/1989 4 Southern Mississippi McCall Creek, Miss. 28 James White 65 Cooper, Jonathan G 6-2 310 1/19/1990 4 North Carolina Wilmington, N.C. 29 LeGarrette Bloun 66 Dervy, AJ TE 6-5 255 9/20/1991 2 Arkansas Jowa City, Jowa 30 Duron Harmon 64 Develin, James FB 6-3 255 7/23/1988 4 Brown Gilbertsville, Pa. 31 Jonathan Jones 71 Fleming, Cameron OL 6-6 220 5/2/1995 8 Kert State Redwood City, Calif. 36 Brandon Ridg 71 Foster, D.J. RB 6-0 11/2/1991 8 Arizona State Scottsdale, Ariz. 43 Nate Ebner 75 Freery, Jonathan LB 6-2 225 f15/1989 7 Arizona Ariington, Ill. 49 Joecardona	RB
65 Cooper, Jonathan G 6-2 310 1/19/1990 4 North Carolina Wilmington, N.C 29 LeGarrette Bloun 86 Derby, AJ TE 6-5 255 9/20/1991 2 Arkansas Jowa City, Iowa 30 Duron Harmon 43 Ebner, Nate DB 6-0 220 12/14/1988 5 Ohio State Dublin, Ohio 30 Duron Harmon 11 Edeman, Julian WR 5-10 200 5/22/1986 8 Kent State Redwood City, Calif. 36 Brandon King 27 Foster, D.J. RB 6-0 195 11/12/1993 R Arkansas Huntsville, Al. 38 Brandon King 26 Freeny, Jonathan LB 6-2 225 6/15/1989 5 Rutgers Coconut Creek, Fla. 46 Jatees Develin 36 Gostkowski, Stephen K 6-1 215 1/24/1991 3 Eastern Illinois Arkington, Ill. 49 Joe Cardona <td>RB</td>	RB
86 Derby, AJ TE 6-5 255 9/20/1991 2 Arkansas Iowa City, Iowa 30 Duron Harmon 46 Develin, James FB 6-3 255 7/23/1988 4 Brown Gilbertsville, Pa. 31 Jonathan Jones 47 Ebner, Nate DB 6-0 220 12/14/1985 5 Ohio State Dublin, Ohio 32 Devin McCourty 11 Edelman, Julian WR 5-10 200 5/22/1986 8 Kent State Redwood City, Calif. 36 Brandon King 71 Fleming, Cameron OL 6-6 320 9/3/1992 3 Stanford Houston, Texas 37 Jordan Richards 86 Flowers, Trey DL 6-2 225 6/15/1989 5 Rutgers Coconut Creek, Fla. 46 James Develin 10 Garokowski, Rob TE 6-6 225 1/2/1987 A Rizona Pittsburgh, Pa. 51 Barkevious Ming 31	
46 Develin, James FB 6-3 255 7/23/1988 4 Brown Gilbertsville, Pa. 31 Jonathan Jones 43 Ebner, Nate DB 6-0 220 12/14/1988 5 Ohio State Dublin, Ohio 32 Devin McCourty 11 Edelman, Julian WR 5-10 00 5/21/1986 8 Kent State Redwood City, Calif. 36 Brandon King 71 Fleming, Cameron OL 6-2 226 8/16/1993 2 Arkansas Huntsville, Al. 38 Brandon King 71 Foster, D.J. RB 6-0 195 11/22/1993 R Arizona State Scottsdale, Ariz. 43 Nate Ebner 50 Freeny, Jonathan LB 6-2 225 11/21/1991 3 Eastern Illinois Arlington, Ill. 49 Joc Cardona 10 Garoppolo, Jimmy QB 6-2 225 11/21/1981 1 Memphi Madison, Miss. 50 Rob Nikovich 7 Grokowski, Stephen K 6-1 205 5/14/1987 <	DB
43 Ebner, Nate DB 6-0 220 1/1/1/1988 5 Ohio State Dublin, Ohio 32 Devin McCourty 11 Edeman, Julian WR 5-10 200 5/22/1986 8 Kent State Redwood City, Calif. 36 Brandon King 71 Fleming, Cameron OL 6-6 320 9/3/1992 3 Stanford Houston, Texas 37 Jordan Richards 86 Flowers, Trey DL 6-2 255 6/16/1993 2 Arkansas Huntsville, Al. 48 Brandon Bolden 7 Foster, D.J. RB 6-0 195 11/22/1993 R Arizona State Scottsdale, Ariz. 43 Nate Ebner 10 Garoppolo, Jimmy QB 6-2 225 fi/21/1991 3 Eastern Illinois Arington, Ill. 49 Joe Cardona 3 Gostkowski, Rob TE 6-6 265 5/14/1989 7 Arizona Pittsburgh, Pa. 51 Barandon Riobars	DB
11 Edelman, Julian WR 5-10 200 5/22/1986 8 Kent State Redwood City, Calif. 71 Fleming, Cameron OL 6-6 320 9/3/1992 3 Stanford Houston, Texas 36 Brandon King 98 Flowers, Trey DL 6-2 265 8/16/1993 2 Arkansas Huntsville, Al. 38 Brandon King 55 Freeny, Jonathan LB 6-2 255 6/15/1989 5 Rutgers Coconut Creek, Fla. 43 Nate Ebner 10 Garoppolo, Jimmy QB 6-2 225 11/2/1991 3 Eastern Illinois Arligton, Ill. 49 Joe Cardona 3 Gostkowski, Stephen K 6-1 215 1/24/1984 11 Metgers Magnolia, Del. 50 Rob Ninkovich 34 Harbor, Clay TE 6-3 265 3/12/1990 5 Alabama Lewisburg, Tenn. 58 Shea McClellin 96 Jones, Ornus <td>DB</td>	DB
71 Fleming, Cameron OL 6-6 320 9/3/1992 3 Stanford Houston, Texas 37 Jordan Richards 98 Flowers, Trey DL 6-2 265 8/16/1993 2 Arkanasas Huntsville, Al. 38 Brandon Bolden 27 Foster, D.J. RB 6-0 195 11/22/1993 R Arizona State Scottsdale, Ariz. 43 Nate Ebner 10 Garoppolo, Jimmy QB 6-2 225 6/16/1989 F Rutgers Coconut Creek, Fla. 46 James Develin 3 Gostkowski, Stephen K 6-1 215 1/28/1984 11 Memphis Madison, Miss. 50 Rob Ninkovich 87 Gronkowski, Rob TE 6-6 240 7/1/1987 7 Misconia Pittsburgh, Pa. 51 Barkevious Mingy 81 Harbor, Clay TE 6-3 265 3/12/1990 5 Alabama Lewisburg, Tenn. 55 Jonathan Freeny 54 Hightower, Dont'a LB 6-2 255 1/24/1983 <t< td=""><td>DB</td></t<>	DB
98 Flowers, Trey DL 6-2 265 8/16/1993 2 Arkansas Huntsville, Al. 38 Brandon Bolden 27 Foster, D.J. RB 6-0 195 11/22/1993 R Arizona State Scottsdale, Ariz. 43 Nate Ebner 10 Garoppolo, Jimmy QB 6-2 225 f1/1/1989 5 Rulgers Coconul Creek, Fla. 46 James Develin 10 Garoppolo, Jimmy QB 6-2 225 f1/1/1989 7 Arizona Pittsburgh, Pa. 50 Rob Ninkovich 87 Gronkowski, Rob TE 6-6 265 5/14/1989 7 Arizona Pittsburgh, Pa. 51 Barkevious Mingo 30 Harbor, Clay TE 6-3 265 3/12/1990 5 Alabama Lewisburg, Tenn. 55 Jonathan Freeny 58 Shead McClellin 96 Johnson, Anthony DL 6-2 295 1/24/1993 2 Louisiana State New Orleans, La.	DB
27 Foster, D.J. RB 6-0 195 11/22/1993 R Arizona State Scottsdale, Ariz. 43 Nate Ebner 55 Freeny, Jonathan LB 6-2 255 6/15/1889 5 Rutgers Coconut Creek, Fla. 46 James Develin 10 Garopolo, Jimmy QB 6-2 225 11/2/1991 3 Eastern Illinois Arlington, Ill. 46 James Develin 3 Gostkowski, Stephen K 6-1 215 1/2/1987 7 Arizona Pittsburgh, Pa. 50 Rob Ninkovich 81 Harbor, Clay TE 6-3 265 3/12/1990 7 Arizona Pittsburgh, Pa. 51 Barkevious Mingo 54 Hightower, Dont'a LB 6-3 265 3/12/1990 5 Alabama Lewisburg, Tenn. 55 Jonathan Freeny 58 Shead McClellin 96 Johnson, Anthony DL 6-2 295 1/24/1993 2 Louisiana State New Orleans, La. 61 Marcus Cannon 62 Joe Thuney 65 Jonathan Coper	RB
55 Freeny, Jonathan LB 6-2 255 6/15/1989 5 Rutgers Coconut Creek, Fla. 46 James Develin 10 Garoppolo, Jimmy QB 6-2 225 11/2/1991 3 Eastern Illinois Arlington, Ill. 49 Joe Cardona 3 Gostkowski, Stephen K 6-1 215 1/28/1984 11 Memphis Madison, Miss. 50 Rob Ninkovich 87 Gronkowski, Rob TE 6-6 265 5/14/1989 7 Arizona Pittsburgh, Pa. 51 Barkevious Mingo 30 Harmon, Duron DB 6-1 205 1/24/1991 4 Rutgers Magnolia, Del. 52 Elandon Roberts 54 Hightower, Dont'a LB 6-3 265 3/12/1990 5 Alabama Lewisburg, Tenn. 58 Shea McClellin 60 David Andrews 54 Jonathan Freeny 54 Hightower, Dont'a LB 6-3 205 3/15/1993 R Alabama Battimore, Md. 61 Marcus Cannon 51 Jones, Jon	DB
10 Garoppolo, Jimmy QB 6-2 225 11/2/1991 3 Eastern Illinois Artington, Ill. 49 Joe Cardona 3 Gostkowski, Stephen K 6-1 215 1/28/1984 11 Memphis Madison, Miss. 50 Rob Ninkovich 81 Harbor, Clay TE 6-6 265 5/14/1989 7 Arizona Pittsburgh, Pa. 51 Barkevious Minggi 30 Harmon, Duron DB 6-1 205 1/2/1991 4 Rutgers Magnolia, Del. 52 Elandon Roberts 54 Hightower, Dont'a LB 6-3 265 3/12/1990 5 Alabama Lewisburg, Tenn. 58 Shea McClellin 96 Johnson, Anthony DL 6-2 295 1/2/4/1993 2 Louisiana State New Orleans, La. 60 David Andrews 24 Jones, Cyrus CB 5-10 200 11/29/1993 R Aluburn Carrollton, Ga. 61 Macus Cannon 13 Jones, Jonathan DB 6-2 220 6/8/1993	FB
3 Gostkowski, Stephen K 6-1 215 1/28/1984 11 Memphis Madison, Miss. 50 Rob Ninkovich 87 Gronkowski, Rob TE 6-6 265 5/14/1989 7 Arizona Pittsburgh, Pa. 51 Barkevious Minge 30 Harbor, Clay TE 6-3 240 7/2/1987 7 Missouri State Dwight, Ill. 52 Elandon Roberts 30 Harmon, Duron DB 6-1 205 1/24/1991 4 Rutgers Magnolia, Del. 54 Dont'a Hightower, Dont'a LB 6-3 265 3/12/1990 5 Alabama Lewisburg, Tenn. 55 Jonta Haip Treeny 54 Jones, Cyrus CB 5-10 200 1/24/1983 4 Monmouth Ramapo, N.J. 60 David Andrews 24 Jones, Oyrus CB 5-10 200 1/29/1993 R Alabama Baltimore, Md. 61 Marcus Cannon 31 Jones, Jonathan DB <td>LS</td>	LS
87 Gronkowski, Rob TE 6-6 265 5/14/1989 7 Arizona Pittsburgh, Pa. 51 Barkevious Minge 81 Harbor, Clay TE 6-3 240 7/2/1987 7 Missouri State Dwight, Ill. 52 Elandon Roberts 30 Harmon, Duron DB 6-1 205 1/24/1991 4 Rutgers Magnolia, Del. 54 Hightower, Dont'a LB 6-3 265 3/12/1990 5 Alabama Lewisburg, Tenn. 55 Jonathan Freeny 15 Hogan, Chris WR 6-1 210 10/24/1988 4 Monmouth Ramapo, N.J. 60 David Andrews 61 Marcus Cannon 55 Jonathan Freeny 15 Hogan, Chris WR 6-1 200 11/29/1993 R Alabama Baltimore, Md. 61 Marcus Cannon 62 Joe Thuney 15 Karras, Ted G 6-4 305 3/15/1993 R Illinois Indianapolis, Ind. 65 Joe Thuney 65 Jonathan Cooper Joe Shuney 65 Jo	DE
81 Harbor, Clay TE 6-3 240 7/2/1987 7 Missouri State Dwight, II. 52 Elandon Roberts 30 Harmon, Duron DB 6-1 205 1/24/1991 4 Rutgers Magnolia, Del. 54 Dont'a LB 6-3 265 3/12/1990 5 Alabama Lewisburg, Tenn. 55 Jonathan Freeny 15 Hogan, Chris WR 6-1 210 10/24/1988 4 Monmouth Ramapo, N.J. 58 Shea McClellin 96 Johnson, Anthony DL 6-2 295 1/24/1993 R Alabama Baltimore, Md. 60 David Andrews 24 Jones, Cyrus CB 5-10 200 11/29/1993 R Alabama Baltimore, Md. 61 Marcus Cannon 31 Jones, Cyrus CB 5-10 200 11/29/1993 R Illinois Indianapolis, Ind. 65 Jonathan Cooper 36 King, Brandon DB 6-2 220 6/8/1993 2 Auburn Alabaser, Ala. 67 Josh K	
30 Harmon, Duron DB 6-1 205 1/24/1991 4 Rutgers Magnolia, Del. 54 Dont'a Hightower 54 Hightower, Dont'a LB 6-3 265 3/12/1990 5 Alabama Lewisburg, Tenn. 55 Jonathan Freeny 15 Hogan, Chris WR 6-1 210 10/24/1988 4 Monmouth Ramapo, N.J. 58 Shea McClellin 96 Johnson, Anthony DL 6-2 295 1/24/1993 2 Louisiana State New Orleans, La. 60 David Andrews 24 Jones, Cyrus CB 5-10 200 11/29/1993 R Alabama Baltimore, Md. 61 Marcus Cannon 31 Jones, Jonathan DB 5-10 190 9/20/1993 R Aluburn Carrollton, Ga. 62 Joe Thuney 36 King, Brandon DB 6-2 220 6/8/1993 2 Auburn Alabaster, Ala. 67 Josh Kline 68 <t< td=""><td>LB</td></t<>	LB
54 Hightower, Dont'a LB 6-3 265 3/12/1990 5 Alabama Lewisburg, Tenn. 55 Jonathan Freeny 15 Hogan, Chris WR 6-1 210 10/24/1988 4 Monmouth Ramapo, N.J. 58 Shea McClellin 96 Johnson, Anthony DL 6-2 295 1/24/1993 2 Louisiana State New Orleans, La. 60 David Andrews 24 Jones, Jonathan DB 5-10 200 11/29/1993 R Alabama Baltimore, Md. 61 Marcus Cannon 31 Jones, Jonathan DB 5-10 190 9/20/1993 R Aluburn Carrollton, Ga. 62 Joe Thuney 36 King, Brandon DB 6-2 220 6/8/1993 2 Auburn Alabaster, Ala. 67 Josh Kline 67 Kline, Josh OL 6-3 300 12/29/1989 4 Kent State Mason, Ohio 68 LaAdrian Waddle 69 <	LB
15 Hogan, Chris WR 6-1 210 10/24/1988 4 Monmouth Ramapo, N.J. 58 Shea McClellin 96 Johnson, Anthony DL 6-2 295 1/24/1993 2 Louisiana State New Orleans, La. 60 David Andrews 24 Jones, Cyrus CB 5-10 200 11/29/1993 R Alabama Baltimore, Md. 61 Marcus Cannon 31 Jones, Jonathan DB 5-10 190 9/20/1993 R Auburn Carrollton, Ga. 62 Joe Thuney 75 Karras, Ted G 6-4 305 3/15/1993 R Illinois Indianapolis, Ind. 65 Jonathan Cooper 36 King, Brandon DB 6-2 220 6/8/1993 2 Auburn Alabaster, Ala. 67 Josh Kline 67 Kline, Josh OL 6-3 300 12/29/1989 4 Kent State Mason, Ohio 68 LaAdrian Waddle 95 Long, Chris DE 6-3 250 8/1/1985 9 Virginia </td <td>LB</td>	LB
96 Johnson, Anthony DL 6-2 295 1/24/1993 2 Louisiana State New Orleans, La. 60 David Andrews 24 Jones, Cyrus CB 5-10 200 11/29/1993 R Alabama Baltimore, Md. 61 Marcus Cannon 31 Jones, Jonathan DB 5-10 190 9/20/1993 R Auburn Carrollton, Ga. 62 Joe Thuney 75 Karras, Ted G 6-4 305 3/15/1993 R Illinois Indianapolis, Ind. 62 Joe Thuney 36 King, Brandon DB 6-2 220 6/8/1993 2 Auburn Alabaster, Ala. 67 Josh Kline 67 Kline, Josh OL 6-3 300 12/29/1989 4 Kent State Mason, Ohio 68 LaAdrian Waddle 95 Long, Chris DE 6-3 270 3/28/1985 9 Virginia Charlottesville, Va. 71 Cameron Fleming 58 </td <td>LB</td>	LB
24 Jones, Cyrus CB 5-10 200 11/29/1993 R Alabama Baltimore, Md. 61 Marcus Cannon 31 Jones, Jonathan DB 5-10 190 9/20/1993 R Auburn Carrollton, Ga. 62 Joe Thuney 75 Karras, Ted G 6-4 305 3/15/1993 R Illinois Indianapolis, Ind. 65 Jonathan Cooper 36 King, Brandon DB 6-2 220 6/8/1993 2 Auburn Alabaster, Ala. 67 Josh Kline 67 Kline, Josh OL 6-3 300 12/29/1989 4 Kent State Mason, Ohio 68 LaAdrian Waddle 95 Long, Chris DE 6-3 270 3/28/1985 9 Virginia Charlottesville, Va. 69 Shaq Mason 69 Mason, Shaq OL 6-1 310 8/28/1993 2 Georgia Tech Columbia, Tenn. 71 Cameron Hening 58 McClellin, Shea LB 6-3 250 8/13/1987 7 Rutgers <td>C</td>	C
31 Jones, Jonathan DB 5-10 190 9/20/1993 R Auburn Carrollton, Ga. 62 Joe Thuney 75 Karras, Ted G 6-4 305 3/15/1993 R Illinois Indianapolis, Ind. 65 Jonathan Cooper 36 King, Brandon DB 6-2 220 6/8/1993 2 Auburn Alabaster, Ala. 67 Josh Kline 67 Kline, Josh OL 6-3 300 12/29/1989 4 Kent State Mason, Ohio 68 LaAdrian Waddle 95 Long, Chris DE 6-3 270 3/28/1985 9 Virginia Charlottesville, Va. 69 Shaq Mason 69 Mason, Shaq OL 6-1 310 8/28/1993 2 Georgia Tech Columbia, Tenn. 71 Cameron Fleming 58 McClellin, Shea LB 6-3 250 8/1/1989 5 Boise State Marsing, Idaho 75 Ted Karras 32	OL
75 Karras, Ted G 6-4 305 3/15/1993 R Illinois Indianapolis, Ind. 65 Jonathan Cooper 36 King, Brandon DB 6-2 220 6/8/1993 2 Auburn Alabaster, Ala. 67 Josh Kline 67 Kline, Josh OL 6-3 300 12/29/1989 4 Kent State Mason, Ohio 68 LaAdrian Waddle 95 Long, Chris DE 6-3 270 3/28/1985 9 Virginia Charlottesville, Va. 69 Shaq Mason 69 Mason, Shaq OL 6-1 310 8/28/1993 2 Georgia Tech Columbia, Tenn. 71 Cameron Fleming 58 McClellin, Shea LB 6-3 250 8/1/1989 5 Boise State Marsing, Idaho 75 Ted Karras 32 McCourty, Devin DB 5-10 195 8/13/1987 7 Rutgers Montyale, N.J. 77 Nate Solder 51 Mingo, Barkevious LB 6-4 240 10/4/11990 4 LSU </td <td>OL</td>	OL
36 King, Brandon DB 6-2 220 6/8/1993 2 Auburn Alabaster, Ala. 67 Josh Kline 67 Kline, Josh OL 6-3 300 12/29/1989 4 Kent State Mason, Ohio 68 LaAdrian Waddle 69 Shaq Mason 71 Cameron Fleming 58 McClellin, Shea LB 6-3 250 8/11/1989 5 Boise State Marsing, Idaho 75 Ted Karras 77 Nate Solder 51 Mingo, Barkevious LB 6-4 240 10/4/1990 4 LSU West Monroe, La. 80 Danny Amendola 19 Mitchell, Malcolm WR 6-1 200 7/20/1993 R Georgia Valdosta, Ga. 81 Clay Harbor 50 Ninkovich, Rob DE 6-2 260 2/1/1984 11 Purdue Blue Island, Ill. 86 AJ Derby <td>G</td>	G
67 Kline, Josh OL 6-3 300 12/29/1989 4 Kent State Mason, Ohio 68 LaAdrian Waddle 95 Long, Chris DE 6-3 270 3/28/1985 9 Virginia Charlottesville, Va. 69 Shaq Mason 69 Mason, Shaq OL 6-1 310 8/28/1993 2 Georgia Tech Columbia, Tenn. 71 Cameron Fleming 58 McClellin, Shea LB 6-3 250 8/11/1989 5 Boise State Marsing, Idaho 75 Ted Karras 32 McCourty, Devin DB 5-10 195 8/13/1987 7 Rutgers Montvale, N.J. 77 Nate Solder 51 Mingo, Barkevious LB 6-4 240 10/4/1990 4 LSU West Monroe, La. 80 Danny Amendola 19 Mitchell, Malcolm WR 6-1 200 7/20/1993 R Georgia Valdosta, Ga. 81 Clay Harbor 50 </td <td>OL</td>	OL
95 Long, Chris DE 6-3 270 3/28/1985 9 Virginia Charlottesville, Va. 69 Shaq Mason 69 Mason, Shaq OL 6-1 310 8/28/1993 2 Georgia Tech Columbia, Tenn. 71 Cameron Fleming 58 McClellin, Shea LB 6-3 250 8/1/1989 5 Boise State Marsing, Idaho 75 Ted Karras 32 McCourty, Devin DB 5-10 195 8/13/1987 7 Rutgers Montvale, N.J. 77 Nate Solder 51 Mingo, Barkevious LB 6-4 240 10/4/1990 4 LSU West Monroe, La. 80 Danny Amendola 19 Mitchell, Malcolm WR 6-1 200 7/20/1993 R Georgia Valdosta, Ga. 81 Clay Harbor 50 Ninkovich, Rob DE 6-2 260 2/1/1984 11 Purdue Blue Island, Ill. 86 AJ Derby	OL
69 Mason, Shaq OL 6-1 310 8/28/1993 2 Georgia Tech Columbia, Tenn. 71 Cameron Fleming 58 McClellin, Shea LB 6-3 250 8/1/1989 5 Boise State Marsing, Idaho 75 Ted Karras 32 McCourty, Devin DB 5-10 195 8/13/1987 7 Rutgers Montvale, N.J. 77 Nate Solder 51 Mingo, Barkevious LB 6-4 240 10/4/1990 4 LSU West Monroe, La. 80 Danny Amendola 19 Mitchell, Malcolm WR 6-1 200 7/20/1993 R Georgia Valdosta, Ga. 81 Clay Harbor 50 Ninkovich, Rob DE 6-2 260 2/1/1984 11 Purdue Blue Island, Ill. 86 AJ Derby	OL
58 McClellin, Shea LB 6-3 250 8/1/1989 5 Boise State Marsing, Idaho 75 Ted Karras 32 McCourty, Devin DB 5-10 195 8/13/1987 7 Rutgers Montvale, N.J. 77 Nate Solder 51 Mingo, Barkevious LB 6-4 240 10/4/1990 4 LSU West Monroe, La. 80 Danny Amendola 19 Mitchell, Malcolm WR 6-1 200 7/20/1993 R Georgia Valdosta, Ga. 81 Clay Harbor 50 Ninkovich, Rob DE 6-2 260 2/1/1984 11 Purdue Blue Island, Ill. 86 AJ Derby	OL
32 McCourty, Devin DB 5-10 195 8/13/1987 7 Rutgers Montvale, N.J. 77 Nate Solder 51 Mingo, Barkevious LB 6-4 240 10/4/1990 4 LSU West Monroe, La. 80 Danny Amendola 19 Mitchell, Malcolm WR 6-1 200 7/20/1993 R Georgia Valdosta, Ga. 81 Clay Harbor 50 Ninkovich, Rob DE 6-2 260 2/1/1984 11 Purdue Blue Island, Ill. 86 AJ Derby	G
51 Mingo, Barkevious LB 6-4 240 10/4/1990 4 LSU West Monroe, La. 80 Danny Amendola 19 Mitchell, Malcolm WR 6-1 200 7/20/1993 R Georgia Valdosta, Ga. 81 Clay Harbor 50 Ninkovich, Rob DE 6-2 260 2/1/1984 11 Purdue Blue Island, Ill. 86 AJ Derby	T
19 Mitchell, Malcolm WR 6-1 200 7/20/1993 R Georgia Valdosta, Ga. 81 Clay Harbor 50 Ninkovich, Rob DE 6-2 260 2/1/1984 11 Purdue Blue Island, Ill. 86 AJ Derby	
50 Ninkovich, Rob DE 6-2 260 2/1/1984 11 Purdue Blue Island, Ill. 86 AJ Derby	WR
	TE
I C Richards I UR F11 110 1/1/1007 1 Prostovel Poleone Calif. I 07 Deb Creationalia	TE
	TE
52 Roberts, Elandon LB 6-0 235 4/22/1994 R Houston Port Arthur, Texas 88 Martellus Bennett	TE
26 Ryan, Logan CB 5-11 195 2/9/1991 4 Rutgers Voorhees, N.J. 90 Malcom Brown	DL
93Sheard, JabaalDL6-32655/10/19896PittsburghHollywood, Fla.91Jamie Collins	LB
18 Slater, Matthew WR 6-0 205 9/9/1985 9 UCLA Anaheim, Calif.	DL
77 Solder, Nate T 6-8 325 4/12/1988 6 Colorado Buena Vista, Colo. 95 Chris Long	DE
62 Thuney, Joe OL 6-5 305 11/18/1992 R North Carolina State Centerville, Ohio 96 Anthony Johnson	DL
99 Valentine, Vincent DT 6-3 320 2/23/1994 R Nebraska Edwardsville, Ill. 97 Alan Branch	DL
68 Waddle, LaAdrian OL 6-6 315 7/21/1991 4 Texas Tech Columbus, Texas 98 Trey Flowers	DL
28 White, James RB 5-10 205 2/3/1992 3 Wisconsin Ft. Lauderdale, Fla. 99 Vincent Valentine	DT

	RESERVE/P.U.P									RESERVE/P.U.P	·.
#	NAME	POS	HT	WΤ	BORN	YR	COLLEGE	H.S. HOMETOWN	#	NAME	POS
63	Jackson, Tre'	G	6-4	320	12/14/1992	2	Florida State	Jesup, Ga.	33	Dion Lewis	RB
33	Lewis, Dion	RB	5-8	195	9/27/1990	5	Pittsburgh	Blairstown, N.J.	63	Tre' Jackson	G
76	Vollmer, Sebastian	Т	6-8	320	7/10/1984	8	Houston	Kaarst, Germany	76	Sebastian Vollmer	Т

HEAD COACH: BILL BELICHICK

ASSISTANTS: Steve Belichick, Safeties; Josh Boyer, Cornerbacks; Moses Cabrera, Head Strength and Conditioning; Brian Daboll, Tight Ends; Brendan Daly, Defensive Line; Ivan Fears, Running Backs; Brian Flores, Linebackers; James Hardy, Assistant Strength and Conditioning; Joe Judge, Special Teams; Josh McDaniels, Offensive Coordinator/Quarterbacks; Chad O'Shea, Wide Receivers; Matt Patricia, Defensive Coordinator; Dante Scarnecchia, Offensive Line; Jerry Schuplinski, Assistant Quarterbacks; Ray Ventrone, Asst. Special Teams.

2016 NUMERICAL ROSTER

September 5, 2016									
#	NAME	POS	HT	WT	AGE	YR	COLLEGE	HOW ACQ.	
3	Stephen Gostkowski	K	6-1	215	32	11	Memphis	D4b-06	
6	Ryan Allen	Р	6-2	220	26	4	Louisiana Tech	FA-13	
7	Jacoby Brissett	QB	6-4	235	22	R	North Carolina State	D3B-16	
10	Jimmy Garoppolo	QB	6-2	225	24	3	Eastern Illinois	D2-14	
11	Julian Edelman	WR	5-10	200	30	8	Kent State	D7a-09	
12	Tom Brady	QB	6-4	225	39	17	Michigan	D6b-00	
15	Chris Hogan	WR	6-1	210	27	4	Monmouth	RFA (BUF)-16	
18	Matthew Slater	WR	6-0	205	30	9	UCLA	D5-08	
19	Malcolm Mitchell	WR	6-1	200	23	R	Georgia	D4-16	
21	Malcolm Butler	CB	5-11	190	26	3	West Alabama	FA-14	
22	Justin Coleman	DB	5-11	190	23	2	Tennessee	FA-15	
23	Patrick Chung	S	5-11	215	29	8	Oregon	FA-13	
24	Cyrus Jones	CB	5-10	200	22	R	Alabama	D2-16	
26	Logan Ryan	CB	5-11	195	25	4	Rutgers	D3a-13	
27	D.J. Foster	RB	6-0	195	22	R	Arizona State	FA-16	
28	James White	RB	5-10	205	24	3	Wisconsin	D4b-14	
29	LeGarrette Blount	RB	6-0	250	29	7	Oregon	FA-14	
30	Duron Harmon	DB	6-1	205	25	4	Rutgers	D3b-13	
31	Jonathan Jones	DB	5-10	190	22	R	Auburn	FA-16	
32	Devin McCourty	DB	5-10	195	29	7	Rutgers	D1-10	
36	Brandon King	DB	6-2	220	23	2	Auburn	FA-15	
37	Jordan Richards	DB	5-11	210	23	2	Stanford	D2-15	
38	Brandon Bolden	RB	5-11	220	26	5	Mississippi	FA-12	
43	Nate Ebner	DB	6-0	220	27	5	Ohio State	D6-12	
46	James Develin	FB	6-3	255	28	4	Brown	FA-12	
49	Joe Cardona	LS	6-3	245	24	2	Navy	D5-15	
50	Rob Ninkovich	DE	6-2	260	32	11	Purdue	FA-09	
51	Barkevious Mingo	LB	6-4	240	25	4	Louisiana State	TR (CLE)-16	
52	Elandon Roberts	LB	6-0	235	22	R	Houston	D6b-16	
54	Dont'a Hightower	LB	6-3	265	26	5	Alabama	D1b-12	
55	Jonathan Freeny	LB	6-2	255	27	5	Rutgers	FA-15	
58	Shea McClellin	LB	6-3	250	27	5	Boise State	UFA (CHI)-16	
60	David Andrews	C	6-3	295	24	2	Georgia	FA-15	
61	Marcus Cannon	OL	6-5	335	28	6	Texas Christian	D5a-11	
62	Joe Thuney	OL	6-5	305	23	R	North Carolina State	D3a-16	
65	Jonathan Cooper	G	6-2	310	26	4	North Carolina	TR (ARI)-16	
67	Josh Kline	OL	6-3	300	26	4	Kent State	FA-13	
68	LaAdrian Waddle	OL	6-6	315	25	4	Texas Tech	CW (DET)-15	
69	Shaq Mason	OL	6-1	310	23	2	Georgia Tech	D4c-15	
71	Cameron Fleming	OL	6-6	320	24	3	Stanford	D4c-14	
75	Ted Karras	G	6-4	305	23	R	Illinois	D6c-16	
77	Nate Solder	Т	6-8	325	28	6	Colorado	D1-11	
80	Danny Amendola	WR	5-11	190	30	8	Texas Tech	UFA (STL)-13	
81	Clay Harbor	TE	6-3	240	29	7	Missouri State	UFA (JAC)-16	
86	AJ Derby	TE	6-5	255	24	2	Arkansas	D6b-15	
87	Rob Gronkowski	TE	6-6	265	27	7	Arizona	D2a-10	
88	Martellus Bennett	TE	6-6	275	29	9	Texas A&M	TR (CHI)-16	
90	Malcom Brown	DL	6-2	320	22	2	Texas	D1-15	
91	Jamie Collins	LB	6-3	250	26	4	Southern Mississippi	D2a-13	
93	Jabaal Sheard	DL	6-3	265	20	6	Pittsburgh	UFA (CLE)-15	
95	Chris Long	DE	6-3	270	31	9	Virginia	FA-16	
96	Anthony Johnson	DL	6-2	295	23	2	Louisiana State	FA-16	
97	Alan Branch	DL	6-6	350	31	10	Michigan	FA-14	
98	Trey Flowers	DL	6-2	265	23	2	Arkansas	D4a-15	
99 99	Vincent Valentine	DT	6-3	320	23	R	Nebraska	D3c-16	
23		וס	0-J	520	22	N		D3C 10	

RESERVE/P.U.P.

#	NAME	POS	HT	WT	AGE	YR	COLLEGE	HOW ACQ.	
33	Dion Lewis	RB	5-8	195	25	5	Pittsburgh	FA-15	
63	Tre' Jackson	G	6-4	320	23	2	Florida State	D4b-15	
76	Sebastian Vollmer	Т	6-8	320	32	8	Houston	D2d-09	



September 5, 2016 POSITIONAL ROSTER

September 5, 2016								
	<u>-</u>				DEFENSE (2			
# DEFEN	NAME ISIVE LINE (8)	POS	HT	WT	BORN	YR	COLLEGE	H.S. HOMETOWN
97	Branch, Alan	DL	6-6	350	12/29/1984	10	Michigan	Rio Rancho, N.M.
90	Brown, Malcom	DL	6-2	320	2/2/1994	2	Texas	Brenham, Texas
98	Flowers, Trey	DL	6-2	265	8/16/1993	2	Arkansas	Huntsville, Ala.
96	Johnson, Anthony	DL	6-2	317	1/24/1993	2	Louisiana State	New Orleans, La.
95	Long, Chris	DE	6-3	275	3/28/1985	9	Virgina	Charlottesville, Va.
50	Ninkovich, Rob	DE	6-2	260	2/1/1984	11	Purdue	Blue Island, Ill.
93	Sheard, Jabaal	DL	6-3	265	5/10/1989	6	Pittsburgh	Hollywood, Fla.
99	Valentine, Vincent	DT	6-3	320	2/23/1994	R	Nebraska	Edwardsville, Ill.
	ACKER (6)				10/20/1000			
91	Collins, Jamie	LB	6-3	250	10/20/1989	4	Southern Mississippi	McCall Creek, Miss.
55 54	Freeny, Jonathan Hightower, Dont'a	LB LB	6-2 6-3	255 265	6/15/1989 3/12/1990	5 5	Rutgers Alabama	Coconut Creek, Fla. Lewisburg, Tenn.
58	McClellin, Shea	LB	6-3	205	8/1/1989	5	Boise State	Marsing, Idaho
50	Mingo, Barkevious	LB	6-4	240	10/4/1990	4	Louisiana State	West Monroe, La.
52	Roberts, Elandon	LB	6-0	235	4/22/1994	R	Houston	Port Arthur, Texas
DEFEN	ISIVE BACK (11)							
21	Butler, Malcolm	CB	5-11	190	3/2/1990	3	West Alabama	Vicksburg, Miss.
23	Chung, Patrick	S	5-11	215	8/19/1987	8	Oregon	Rancho Cucamonga, Calif.
22	Coleman, Justin	DB	5-11	190	3/27/1993	2	Tennessee	Brunswick, Ga.
43	Ebner, Nate	DB	6-0	220	12/14/1988	5	Ohio State	Dublin, Ohio
30	Harmon, Duron	DB	6-1	205	1/24/1991	4	Rutgers	Magnolia, Del.
24 31	Jones, Cyrus Jones, Jonathan	CB DB	5-10 5-10	200 190	11/29/1993 9/20/1993	R R	Alabama Auburn	Baltimore, Md. Carrollton, Ga.
31	King, Brandon	DB	6-2	220	6/8/1993	к 2	Auburn	Alabaster, Ala.
32	McCourty, Devin	DB	5-10	195	8/13/1987	7	Rutgers	Montvale, N.J.
37	Richards, Jordan	DB	5-11	210	1/21/1993	2	Stanford	Folsom, Calif.
26	Ryan, Logan	CB	5-11	195	2/9/1991	4	Rutgers	Voorhees, N.J.
	, , 3				OFFENSE (2	27)	5	
#	NAME	POS	HT	WT	BORN	YR	COLLEGE	H.S. HOMETOWN
	ISIVE LINE (10)							
60	Andrews, David	С	6-3	295	7/10/1992	2	Georgia	Johns Creek, Ga.
61	Cannon, Marcus	OL	6-5	335	5/6/1988	6	Texas Christian	Odessa, Texas
65	Cooper, Jonathan	G	6-2	310	1/19/1990	4	North Carolina	Wilmington, N.C.
71	Fleming, Cameron	OL G	6-6	320	9/3/1992	3	Stanford	Houston, Texas
75 67	Karras, Ted Kline, Josh	OL	6-4 6-3	305 300	3/15/1993 12/29/1989	R 4	Illinois Kent State	Indianapolis, Ind. Mason, Ohio
69	Mason, Shaq	OL	6-1	310	8/28/1993	2	Georgia Tech	Columbia, Tenn.
77	Solder, Nate	T	6-8	325	4/12/1988	6	Colorado	Buena Vista, Co.
62	Thuney, Joe	OL	6-5	305	11/18/1992	R	North Carolina State	Centerville, Ohio
68	Waddle, LaAdrian	OL	6-6	315	7/21/1991	4	Texas Tech	Columbus, Texas
QUAR	TERBACK (3)							
7	Brissett, Jacoby	QB	6-4	235	12/11/1993	R	North Carolina State	West Palm Beach, Fla.
12	Brady, Tom	QB	6-4	225	8/3/1977	17	Michigan	San Mateo, Calif.
10	Garoppolo, Jimmy	QB	6-2	225	11/2/1991	3	Eastern Illinois	Arlington Heights, Ill.
	RECEIVER (5)	WD.	F 11	100	11/2/1005	0	Taura Tash	The Weedlands, Taure
80	Amendola, Danny	WR	5-11	190	11/2/1985	8	Texas Tech	The Woodlands, Texas
11 15	Edelman, Julian Hogan, Chris	WR WR	5-10 6-1	200 210	5/22/1986 10/24/1988	8 4	Kent State Monmouth	Redwood City, Calif. Ramapo, N.J.
19	Mitchell, Malcolm	WR	6-1	200	7/20/1993	R	Georgia	Valdosta, Ga.
18	Slater, Matthew	WR	6-0	205	9/9/1985	9	UCLA	Anaheim, Calif.
	ING BACK (5)			200	5, 5, 2500	2		
29	Blount, LeGarrette	RB	6-0	250	12/5/1986	7	Oregon	Perry, Fla.
38	Bolden, Brandon	RB	5-11	220	1/26/1990	5	Mississippi	Baton Rouge, La.
46	Develin, James	FB	6-3	255	7/23/1988	4	Brown	Gilbertsville, Pa.
27	Foster, D.J.	RB	6-0	195	11/22/1993	R	Arizona State	Scottsdale, Ariz.
28	White, James	RB	5-10	205	2/3/1992	3	Wisconsin	Ft. Lauderdale, Fla.
	END (4)							
88	Bennett, Martellus	TE	6-6	275	3/10/1987	9	Texas A&M	Taylor, Texas
86	Derby, AJ	TE	6-5	255	9/20/1991	2	Arkansas	Iowa City, Iowa
87 01	Gronkowski, Rob	TE	6-6	265	5/14/1989	7 7	Arizona Miccouri Stato	Pittsburgh, Pa.
81	Harbor, Clay	TE	6-3	240	7/2/1987 SPECIALIST		Missouri State	Dwight, Ill.
#	NAME	POS	HT	wт	BORN	YR	COLLEGE	H.S. HOMETOWN
	ALISTS (3)	105						
6	Allen, Ryan	Р	6-2	220	2/28/1990	4	Louisiana Tech	Salem, Ore.
49	Cardona, Joe	LS	6-3	245	4/16/1992	2	Navy	El Cajon, Calif.
3	Gostkowski, Stephen	K	6-1	215	1/28/1984	11	Memphis	Madison, Miss.
					RESERVE/PU	P (3)		
#	NAME	POS	НТ	WT	BORN	YR	COLLEGE	H.S. HOMETOWN
	VE/PUP (3)							
63	Jackson, Tre'	G	6-4	320	12/14/1992	2	Florida State	Jesup, Ga.
33	Lewis, Dion	RB	5-8	195	9/27/1990	5	Pittsburgh	Blairstown, N.J.
76	Vollmer, Sebastian	Т	6-8	320	7/10/1984	8	Houston	Kaarst, Germany



How THE PATRIOTS WERE BUILT

DATED: September 5, 2016

<u>(EAR</u> 2000	DRAFTEES (29) Tom Brady (6b)	<u>VETERAN FREE AGENTS (12)</u>	WAIVERS (1) / <u>TRADES (3)</u>	ROOKIE AND FIRST-YEAR <u>FREE AGENTS (10)</u>
2006	Stephen Gostkowski (4b)			
2008	Matthew Slater (5)			
2009	Julian Edelman (7a)	Rob Ninkovich (5) (NO)		
2010	Devin McCourty (1) Rob Gronkowski (2a)			
2011	Nate Solder (1) Marcus Cannon (5a)			
2012	Dont'a Hightower (1b) Nate Ebner (6)			Brandon Bolden (fa) James Develin (fa) (CIN)
2013	Jamie Collins (2a) Logan Ryan (3a) Duron Harmon (3b)	Danny Amendola (fa) (DAL)		Ryan Allen (fa) Josh Kline (fa)
2014	Jimmy Garoppolo (2) James White (4b) Cameron Fleming (4c)	LeGarrette Blount (fa) (TEN) Alan Branch (2) (ARI) Patrick Chung (2) (NE)		Malcolm Butler (fa)
2015	Malcom Brown (1) Jordan Richards (2) Trey Flowers (4a) Shaq Mason (4c) Joe Cardona (5) AJ Derby (6b)	Jonathan Freeny (fa) (MIA) Jabaal Sheard (2) (CLE)	LaAdrian Waddle (fa) CW (DET)	David Andrews (fa) Justin Coleman (fa) (MIN) Brandon King (fa)
	a a (0)			
2016	Cyrus Jones (1) Joe Thuney (3a) Jacoby Brissett (3b) Vincent Valentine (3c) Malcolm Micthell (4) Elandon Roberts (6b) Ted Karras (6c)	Clay Harbor (4) (PHI) Chris Hogan (fa) (SF) Anthony Johnson (fa) (MIA) Chris Long (1) (STL) Shea McClellin (1) (CHI)	Martellus Bennett (2) (tr-CHI) Jonathan Cooper (1) (tr-ARI) Barkevious Mingo (1) (tr-CLE)	D.J. Foster (fa) Jonathan Jones (fa)
– indica	am in parenthesis is the play ates round drafted ates non-drafted free agents		RESERVE/PUP: (3) Tre' Jackson (4b) Dion Lewis (5) (PHI)	

Sebastian Vollmer (2d)



UNDFFICIAL DEPTH CHART

Unofficial depth chart compiled by Patriots media relations

			FENSE	
WR:	80 Danny Amendola	15 Chris Hogan	18 Matthew Slater	
LT:	77 Nate Solder	68 LaAdrian Waddle		
LG:	67 Josh Kline	69 Shaq Mason	62 Joe Thuney	
C:	60 David Andrews	67 Josh Kline	75 Ted Karras	
RG:	65 Jonathan Cooper	<u>75</u> Ted Karras		
RT:	61 Marcus Cannon	71 Cameron Fleming		
TE:	87 Rob Gronkowski	88 Martellus Bennett	81 Clay Harbor	86 AJ Derby
WR:	11 Julian Edelman	19 Malcolm Mitchell		
QB:	10 Jimmy Garoppolo	7 Jacoby Brissett		
RB:	28 James White	46 James Develin		
RB:	29 LeGarrette Blount	38 Brandon Bolden	<u>27</u> D.J. Foster	
LE:	95 Chris Long	98 Trey Flowers	FENSE	
DT:	97 Alan Branch	96 Anthony Johnson		
DT:	90 Malcom Brown	99 Vincent Valentine		
RE:	93 Jabaal Sheard	98 Trey Flowers		
LB:	91 Jamie Collins	51 Barkevious Mingo		
LB:	54 Dont'a Hightower	52 Elandon Roberts		
LB:	55 Jonathan Freeny	58 Shea McClellin		
	26 Logan Ryan	24 Cyrus Jones		
LCB:	21 Malcolm Butler	22 Justin Coleman	<u>31</u> Jonathan Jones	
S:	23 Patrick Chung	30 Duron Harmon	37 Jordan Richards	
S:	32 Devin McCourty	43 Nate Ebner	36 Brandon King	
		SPECI	AL TEAMS	
К:	3 Stephen Gostkowski			
P:	6 Ryan Allen			
H:	6 Ryan Allen			
PR:	11 Julian Edelman	80 Danny Amendola	24 Cyrus Jones	
KR:	80 Danny Amendola	18 Matthew Slater		
LS:	49 Joe Cardona	DDONUNCI		
LeGar Jacob Joe C	y Amendola rtte Blount y Brissett ardona en Gostkowski	am-men-DOLE-uh LUH-gare-et BLUNT briss-ETTE car-DOAN-a gost-COW-ski	ATION GUIDE Dont'a Hightower Ted Karras Barkevious Mingo Jabaal Sheard Joe Thuney	don-TAY CARE-us bar-KEY-vee-us juh-BALL SHEERD TOO-nee



2016 TRANSACTIONS

UPDATED: September 5, 2016

JANUARY, 2016

JANUARY, 20	16	
1/25/2016	Barker, Chris	Signed to a future contract
1/25/2016 1/25/2016	Carter, DeAndre Iosefa, Joey	Signed to a future contract Signed to a future contract
1/25/2016	Melvin, Rashaan	Signed to a future contract
1/25/2016	Milton, Keavon	Signed to a future contract
1/25/2016	Thompson, Cedric	Signed to a future contract
1/25/2016	Vaughters, James	Signed to a future contract
1/25/2016	Vereen, Brock	Signed to a future contract
1/26/2016	Vellano, Joe	Signed to a future contract
FEBRUARY, 2 2/17/2016	016 Johnson, Leonard	Released
		Released
MARCH, 2010 3/2/2016	6 Chandler, Scott	Released
3/2/2016	LaFell, Brandon	Released
3/4/2016	Fleming, Darius	Released
3/9/2016	Humber, Ramon	Signed
3/9/2016	Fletcher, Dane	Released
3/11/2016 3/11/2016	Hogan, Chris Kearse, Frank	Signed Signed
3/15/2016	Ebner, Nate	Re-signed
3/15/2016	Cooper, Jonathan	Acquired Via Trade (Arizona)
3/15/2016	Jones, Chandler	Traded to Arizona
3/17/2016	Bennett, Martellus	Acquired Via Trade (Chicago)
3/18/2016	Brown, Donald	Signed
3/18/2016 3/18/2016	Long, Chris McClellin, Shea	Signed Signed
3/24/2016	Washington, Nate	Signed
3/30/2016	Biggers, E.J.	Signed
APRIL, 2016		
4/4/2016	Harbor, Clay	Signed
4/4/2016	Knighton, Terrance	Signed
4/7/2016	Kuhn, Markus	Signed
4/11/2016 4/12/2016	Gaffney, Tyler Blount, LaGarrette	Released Signed
4/12/2016	Coleman, Justin	Signed
4/12/2016	King, Brandon	Signed
4/13/2016	Easley, Dominique	Released
4/14/2016	Gaffney, Tyler	Signed
4/15/2016 4/15/2016	Jones, Chris Kitchen, Ishmaa'ily	Released Released
4/22/2016	Steward, Tony	Signed
4/22/2016	Yount, Christian	Signed
4/29/2016	Jones, Cyrus	Drafted
4/29/2016	Thuney, Joe	Drafted
4/29/2016 4/29/2016	Brissett, Jacoby Valentine, Jacoby	Drafted Drafted
4/30/2016	Mitchell, Malcolm	Drafted
4/30/2016	Grugier-Hill, Kamu	Drafted
4/30/2016	Roberts, Elandon	Drafted
4/30/2016 4/30/2016	Karras, Ted Lucien, Devin	Drafted Drafted
1/50/2010	Edelen, Devin	Dialica
MAY, 2016		
5/2/2016	Melvin Rashaan	Released
5/2/2016 5/6/2016	Jones, Cyrus	Released Signed/Draft Choice
5/6/2016	Thuney, Joe	Signned/Draft Choice
5/6/2016	Valentine, Vincent	Signed/Draft Choice
5/6/2016	Mitchell, Malcolm	Signed/Draft Choice
5/6/2016	Grugier-Hill, Kamu	Signed/Draft Choice
5/6/2016 5/6/2016	Roberts, Elandon Karras, Ted	Signed/Draft Choice Signed/Draft Choice
5/6/2016	Lucien, Devin	Signed/Draft Choice
5/6/2016	Bentley, V'Angeloa	Signed
5/6/2016	Foster, D.J.	Signed
5/6/2016 5/6/2016	Hamilton, Woodrow Johnson, D.J.	Signed Signed
5/6/2016	Jones, Jonathan	Signed
5/6/2016	LeBlanc, Cre'von	Signed
5/6/2016	Scheu, Steven	Signed
5/6/2016	Williams, Bryce	Signed
5/6/2016	Iosefa, Joey	Released
5/9/2016 5/9/2016	Johnson, Anthony Bostic, Jonathan	Signed Traded to Detroit
5/11/2016	Steward, Tony	Released
5/13/2016	Iosefa, Joey	Signed
JUNE, 2016		
6/10/2016	Williams, Michael	Released
6/16/2016	Bissett, Jacoby	Signed/Draft Choice

JULY, 2016 7/21/2016 lobr

JULY, 2016		
7/21/2016	Johnson, C.J.	Released
7/21/2016	Yount, Christian	Released
7/24/2016	Kerbyson, Kyler	Signed
7/24/2016	Sunseri, Vinnie	Signed
7/27/2016	Halapio, Jon	Signed
7/27/2016	Pascoe, Bear	Signed
,,2,,2010	ruscoc, bear	Signed
AUGUST, 20	16	
8/14/2016	Kerbyson, Kyler	Released
8/16/2016	Vereen, Brock	Released
8/22/2016	Bentley, V'Angelo	Released
8/22/2016	Pascoe, Bear	Released
8/22/2016	Thompson, Cedric	Released
8/23/2016	Biggers, E.J.	Released
8/23/2016	Brown, Donald	Released
8/23/2016	Kearse, Frank	Released
8/24/2016	Washington, Nate	Released
8/25/2016	Mingo, Barkevious	Acquired \
8/29/2016	Knighton, Terrance	Released
8/29/2016	Strork, Bryan	Released
8/29/2016	Jackson, Tre'	Placed on
8/30/2016	Humber, Ramon	Released
8/30/2016	Milton, Keavon	Released
8/30/2016	Scheu, Steven	Released
8/30/2016	Lewis, Dion	Placed on
8/30/2016	Vollmer, Sebastian	Placed on
0/50/2010	Volimer, Sebuscian	nacca on
SEPTEMBER	, 2016	
9/3/2016	Barker, Chris	Released
9/3/2016	Carter, DeAndre	Released
9/3/2016	Dobson, Aaron	Released
9/3/2016	Gaffney, Tyler	Released
9/3/2016	Grissom, Geneo	Released
9/3/2016	Grugier-Hill, Kamu	Released
9/3/2016	Halapio, Jon	Released
9/3/2016	Hamilton, Woodrow	Released
9/3/2016	Harper, Chris	Released
9/3/2016	Iosefa, Joey	Released
9/3/2016	Johnson, Rufus	Released
9/3/2016	Kuhn, Markus	Released
9/3/2016	LeBlanc, Cre'von	Released
9/3/2016	Lucien, Devin	Released
9/3/2016	Martin, Keshawn	Released
9/3/2016	Roberts, Darryl	Released
9/3/2016	Snyder, Kevin	Released
9/3/2016	Sunseri, Vinnie	Released
9/3/2016	Vellano, Joe	Released
9/3/2016	Williams, Bryce	Released
-,-,		

Via Trade (Cleveland) n Reserve/P.U.P. on Reserve/P.U.P. on Reserve/P.U.P.





Ν NY Giants

SERIES HISTOR



The Patriots will open the season against the defending NFC West Champion Arizona Cardinals for the first time in team history. This week's game will be the Patriots first time ever facing the Cardinals at University of Phoenix Stadium. The Patriots have played two games at that stadium, Super Bowl XLII and Super Bowl XLIX. This week's game will be the Patriots first trip to Arizona to face the Cardinals since a 23-12 win on Sept. 19, 2004, at Sun Devil Stadium and their first trip to the stadium since the Super Bowl XLIX victory.

The Patriots will be opening the season against an NFC team for the fifth time in team history and for the first time since 2000 when they opened the season at home against Tampa Bay on Sept. 3, 2000, a 21-16 loss in head coach Bill Belichick's first ever game as head coach of the Patriots.

After a 1-6 series start against Arizona, New England won the next five games before losing the 2012 home opener, 20-18, at Gillette Stadium on Sept. 16, 2012 - the last meeting between the two teams.

The Patriots have faced the Cardinals three times during Bill Belichick's tenure as head coach (2000-present).

SERIES BREAKDOWN

REGULAR SEASON - CARDINALS 7, PATRIOTS 6

Date	Result	Score	H/A	Stadium
11/08/70	L	0-31	A	Busch Stadium
11/02/75	L	17-24	А	Busch Stadium
09/10/78	W	16-6	А	Busch Stadium
11/29/81	L	20-27	Н	Schaefer Stadium
12/02/84	L	10-33	Н	Sullivan Stadium
11/25/90	L	14-34	А	Sun Devil Stadium
09/29/91	L	10-24	А	Sun Devil Stadium
10/10/93	W	23-21	Α	Sun Devil Stadium
09/15/96	W	31-0	Н	Foxboro Stadium
10/31/99	W	27-3	А	Sun Devil Stadium
09/19/04	W	23-12	Α	Sun Devil Stadium
12/21/08	W	47-7	Н	Gillette stadium
09/16/12	L	18-20	Н	Gillette Stadium

Note: Franchise located in St. Louis from 1960-87. Named Phoenix Cardinals from 1988-94.

ARIZONA, 7, NEW ENGLAND 6

Home Record
Schaefer Stadium
Sullivan Stadium
Foxboro Stadium
Gillette Stadium
Road Record
Busch Stadium
Sun Devil Stadium
Bill Belichick vs. Arizona

GAROPPOLO TO MAKE 1ST START

Jimmy Garoppolo is set to become just the fifth quarterback in the last 30 years to make his first regular-season start in a season-opening night game (Sept. 11, vs. Cardinals). Aaron Rodgers was the last (2008, win vs. Minnesota), with Philip Rivers (2006), David Carr (2002) and Brian Griese (1999) before him.

10

PATRIOTS VS. NFC

The New England Patriots own a 45-11 (.804) record vs. NFC teams since realignment in 2002, the best inter-conference record in the NFL during that time.

NFL'S BEST INTER-CONFERENCE RECORD SINCE 2002					
Team	W	L	Т	Pct.	
New England	45	11	0	.804	
Pittsburgh	38	17	1	.688	
Indianapolis	36	20	0	.643	
Baltimore	34	22	0	.607	
Cincinnati	34	20	2	.625	
Denver	34	22	0	.607	

BEST RECORD IN LAST DECADE

The Patriots record of 124-36 (.775) over the past 10 seasons is the best in the NFL. Over the past 10 years, only four NFL teams have posted a winning percentage of .600 or better.

	BE	BEST RECORDS SINCE 2006			
<u>Team</u>	W	L	Т	Pct.	
New England	124	36	0	.775	
Green Bay	104	55	1	.653	
Indianapolis	104	56	0	.650	
Pittsburgh	100	60	Ο	.625	
Baltimore	95	65	0	.594	
Denver	94	66	0	.588	
New Orleans	94	66	0	.588	

BEST ROAD RECORD LAST DECADE

The Patriots have the best road record in the NFL since 2006 with a 55-25 record, including a .688 winning percentage.

	(REGULAR SEASON)			
<u>Team</u>	Wins	Losses	Ties	Pct.
New England	55	25	0	.688
Indianapolis	46	34	0	.575
Dallas	45	35	0	.563
Green Bay	45	35	0	.563
Philadelphia	45	34	1	.569
Denver	43	37	0	.538
New Orleans	43	37	0	.538

37

0

.538

43

TALE OF	THE TAPE	
2015 Regular Season	New England	Arizona
Record	12-4	13-3
Divisional Standings	1st	1st
Total Yards Gained	5,991	6,533
Total Offense (Rank)	374.4 (6)	408.3 (1)
Rush Offense	87.8 (30)	119.8 (8)
Pass Offense	286.7 (5)	288.5 (2)
Points Per Game	29.0 (3)	30.5 (2)
Touchdowns Scored	52	58
Third Down Conversion Pct.	40.9	47.0
Team Passer Rating	101.9	100.9
Total Yards Allowed	5,431	5,147
Total Defense (Rank)	339.4 (9)	321.7 (5)
Rush Defense	98.8 (9)	91.3 (6)
Pass Defense	240.7 (17)	230.4 (8)
Points Allowed/Game Touchdowns Allowed	19.7 (10) 36	19.6 (7t) 34
	37.3	35.7
Third Down Defense (Pct.)	33/36	28/31
Field Goals Made/Attempted Possession Avg.	30:08	32:04
Sacks Allowed/Yards Lost	38/225	27/159
Sacks Made/Yards	49/358	36/270
Passing TD/Int. (Off.)	36/7	35/13
Passing TD/Int. (Def.)	24/12	24/19
Penalties Against/Yards	96/859	94/758
Punts/Avg.	74/45.4	61/42.2
Takeaway/Giveaway Ratio	+7 (5t)	+9 (4)
· · · · · · · · · · · · · · · · · · ·	· ()	= ()





LAST MEETING: CARDINALS 20, PATRIOTS 18

September 16, 2012 ★ Gillette Stadium					
	1	2	3	4	Final
Arizona Cardinals	6	0	7	7	- 20
New England Patriots	3	3	3	9	- 18

The New England Patriots missed a potential game-winning field goal when K Stephen Gostkowski's 42-yard field attempt sailed wide left with one second left to play, giving Arizona a 20-18 win against the Patriots and ending the Patriots streak of 10 straight home openers at Gillette stadium.

The Patriots were in position to win the game after LB Brandon Spikes forced a fumble on a hit of RB Ryan Williams, allowing DT Vince Wilfork to recover at the Arizona 30-yard line with 1:01 remaining in regulation. On the second play after the turnover, a 30-yard touchdown run by RB Danny Woodhead was nullified by a holding call against TE Rob Gronkowski. New England then moved to the 24-yard line where QB Tom Brady spiked the ball to stop the clock and set up the game-winning field goal. Gostkowski, who made four field goal in the game, including two 50-yard field goals, had his 42-yard attempt sail wide to the left.

Trailing 20-12 with under six minutes to play, Brady completed 8-of-10 passes for 84 yards capped by a 5-yard touchdown pass to Gronkowski with 2:06 to play. But Brady's 2-point play that would have tied the game was broken up in the end zone.

An interception on New England's first offensive play from scrimmage and a blocked punt in the third quarter helped lead to 10 Arizona points.

After the Cardinals took a 3-0 lead on the game's first possession, Brady's first pass attempt was tipped in the air and intercepted by CB Patrick Peterson at the New England 36-yard line to help set up a field goal for a 6-0 lead.

New England tied the game at the break with a 46 and a 34-yard field goal by Gostkowski, and then took the second half kickoff in a drive that resulted in a 51-yard field goal for a 9-6 lead. On the Patriots next possession, P Zoltan Mesko's punt was blocked by LB Quentin Groves, allowing the Cardinals to take over at the New England 2-yard line. QB Kevin Kolb, who started in place of the injured John Skelton, completed a 2-yard touchdown pass to WR Andre Roberts to give Arizona a 13-9 lead.

Kolb engineered a 9-play, 75-yard drive at the end of the third quarter that resulted in a 5-yard touchdown run in the fourth quarter for a 20-9 lead. Gostkowski tied a career-high with a 53-yard field goal in the fourth quarter with just under seven minutes to play to cut the Arizona lead to 20-12.

CONNECTIONS

NEW ENGLAND TIES

★ Arizona defensive coordinator James Bettcher was the linebackers/special teams coordinator at the University of New Hampshire in 2011, helping the Wildcats rank in the top 20 nationally in both punt return and punt coverage.

- Cardinals S Tyvon Branch went to the University of Connecticut.
- Cardinals G John Wetzel played at Boston College.
- Arizona rookie G Cole Toner went to Harvard.

ARIZONA TIES

★ Patriots RB D.J. Foster went to Arizona State and is originally from Scottsdale, Ariz.

Patriots TE Rob Gronkowski attended the University of Arizona.

CONNECTIONS (CONTINUED)

FORMER PATRIOTS

★ OLB Chandler Jones was originally drafted as a first-round pick by the Patriots in 2012 and played for New England through the 2015 season. He made 52 starts during his time with the team and recorded 217 tackles, 36 sacks, 10 forced fumbles, two fumble recoveries, one INT and eight passes defensed. His 36 sacks rank second only to Hall of Famer Andre Tippett for the most by a Patriots player in his first four NFL seasons.

FORMER CARDINALS

DL Alan Branch played for the Cardinals from 2007-10.

G Jonathan Cooper played for Arizona from 2013-15.

FORMER NFL TEAMMATES

★ Cardinals G Evan Mathis played with Patriots FB James Develin in Cincinnati as well as with Clay Harbor and Dion Lewis in Philadelphia.

★ Cardinals TE Jermaine Gresham and QB Carson Palmer played with Patriots FB James Develin at the Cincinnati Bengals.

FORMER COLLEGE TEAMMATES

★ Patriots CB Cyrus Jones played with Arizona DT Ed Stinson at Alabama. Patriots LB Dont'a Hightower and Stinson were also defensive teammates at Alabama from 2010-11.

Patriots DL Anthony Johnson was defensive teammates with Cardinals ILB Lammar Louis, S Tyrann Mathieu, and ILB Kevin Minter at Louisiana State.

★ Patriots **G Jonathan Cooper** and **OLB Kareem Martin** were teammates at North Carolina from 2010-12.

★ New England OL Cameron Fleming and DB Jordan Richards played with Cardinals DE Josh Mauro and RB Stepfan Taylor at Stanford.

 Patriots DL Malcom Brown played with Arizona OLB Alex Okafor and WR Jaxon Shipley at Texas.

★ Patriots CB Cyrus Jones and LB Dont'a Hightower played for Alabama while Cardinals offensive assistant Kevin Garver worked for the Crimson Tide.

★ Cardinals strength and conditioning coach Buddy Morris worked at the University of Pittsburgh while Patriots DL Jabaal Sheard and RB Dion Lewis played for the Panthers.

★ Cardinals special teams coordinator Amos Jones coached special teams, linebackers and outside linebackers at Mississippi State when Patriots special teams coach Joe Judge was a graduate assistant.



PATS VS. NFC IN OPERNERS

TRIUT

Opening Day

The Patriots will be opening the season against an NFC team for the fifth time in team history and for the first time since 2000 when they opened the season at home against Tampa Bay on sept. 3, 2000, a 21-16 loss in head coach Bill Belichick's first ever game as head coach of the Patriots.

PATRIOTS VS. NFC IN SEASON OPENERS (1-3)						
Year	Date	Opponent	Score			
1978	09/03	vs. Washington	14-16 (L)			
1985	09/08	vs. Green Bay	26-20 (Ŵ)			
1992	09/13	at LA Rams	0-14 (L)			
2000	09/03	vs. Tampa Bay	16-21 (L)			

SEASON-OPENING SUPERLATIVES

RUSHING YARDS							
Year	Name	Opponent	No	Yds	Avg	LG	TD
1982	Tony Collins	Baltimore	21	137	6.5	54	0
2012	Stevan Ridley	Tennessee	21	125	6.0	17	1
1977	S. Cunningham	Kansas City	23	105	4.6	11	0
1995	Curtis Martin	Cleveland	19	102	5.4	30	1
2013	Shane Vereen	Buffalo	14	101	7.2	21	0
1983	R. Weathers	Baltimore	6	100	16.7	77	1

RECEIVING YARDS							
Year	Name	Opponent	No	Yds	Avg	LG	TD
2007	Randy Moss	N.Y. Jets	9	183	20.3	51	1
1994	Ben Ćoates	Miami	8	161	20.1	62	2
2011	Wes Welker	Miami	8	160	20.0	99t	2
1989	Cedric Jones	N.Y. Jets	8	148	18.5	36	0
2009	Randv Moss	Buffalo	12	141	11.8	31	0

PASSING YARDS							
Year	Name	Opponent	Att	Com	Yds	TD	Int
2011	Tom Brady	Miami	48	32	517	4	1
1994	Drew Bledsoe	Miami	51	32	421	4	2
2009	Tom Brady	Buffalo	53	39	378	2	1
1999	Drew Bledsoe	N.Y. Jets	30	21	340	1	1
1997	Drew Bledsoe	San Diego	39	26	340	4	0

Tom Brady's 517 yards passing in the Miami game in 2011 on kickoff weekend was the second best passing day on kickoff weekend in NFL history. Norm Van Brocklin passed for 554 yards for the Los Angeles Rams vs. the New York Yanks on Sept. 28, 1951.

OPENING DA	AY RE	CORI	DS F	OR PATS
	W	L	Т	Pct. Streak
New England Patriots	31	25	0	.554 W-1
Bill Belichick	14	7	Ο	.667 L-1

SEASON OPENERS SINCE 2002

te Opp W/L Score Game Notes

09/10/15 vs. Pit W 28-21 On the night the Patriots celebrated the 2014 Super Bowl win one last time with pregame festivities that included the unveiling of the Super Bowl XLIX banner, QB Tm Brady and TE Rob Gronkowski put on a show by connecting on three touchdown passes to help the Patriots earn a 28-21 victory in a Thursday Night NFL Kickoff Game. **09/07/14 at Mia 1 20-33** New England Let on kickoff work

(B)/**O7**/**14 at Mia L 20-33** New England lost on kickoff weekend for the first time in 10 years after squandering a 20-10 halftime lead in a 33-20 loss at Miami. The Dolphins scored 23 unanswered points in the second half, forced two fumbles on sacks of QB Tom Brady by DE Cameron Wake to lead to 10 points. Miami also limited the patriots to just five first downs and 67 total yards in the second half.

Og/O8/13 at BufW23-13Tom Brady helped the Patriotsovercome a 21-17 fourth quarter deficit by marching the Patriots 49 yards in12 plays to set up a game-winning 35-yard field goal by K Stephen Gostkowskiwith 5 seconds to play for a 23-21 win. During the game-wining drive, Bradytwice completed passes to convert on third down to WR Danny Amendola.Og/O9/12 at TenW34-13

D9/09/12 at Ten W 34-13The Patriots' defense held the Titans to just 20 yards rushing on 16 attempts, including holding RB Chris Johnson to only four yards. Rookie DE Chandler Jones forced a fumble on a sack and fellow rookie LB Dont'a Hightower recovered the loose ball and scored on a 6-yard return. RB Stevan Ridley gained 125 yards on 21 carries.

09/12/11 at Mia W 38-24 Tom Brady threw for a team-record 517 yards and four touchdowns, including a 99-yard touchdown pass to Wes Welker, and the Patriots started with a victory for the eighth consecutive season.

SFASON	OPENERS S	SINCE 2002

Notes

Date	Орр	W/L	Score	<u>Game Notes</u>
09/12/	10 vs. Cin.	Ŵ	38-24	The Patriots took a commanding
				n Brandon Tate took the second half
kickoff 97	' yards for a	a touchdow	n.	
	09 vs. Buf.		25-24	Tom Brady threw 2 TDs in the final
2 minute	s to rally the	e Pats from	ı a 24-13 d	eficit.
<mark>09/07/</mark>	08 vs. KC	W	17-10	The Patriots won their 20th con-
secutive r	regular-seas	son game.		
	07 at NYJ	W	<mark>38-14</mark>	Randy Moss totals 183 yards in
Patriots o	lebut.			
	06 vs. BUF		<mark>19-17</mark>	Fourth-quarter safety by Ty War-
ren provi	des winning	points.		
<mark>09/08/</mark>	05 vs. OAK	W	30-20	Patriots unveil third Super Bowl
banner in	Thursday r	night opene	r.	
	04 vs. IND		27-24	Willie McGinest sack leads to
missed C	olts FG in fir	nal minute.		
<mark>09/07/</mark>	03 at BUF	L	0-31	Loss sparks 17 wins in next 18 en
route to S	Super Bowl	win.		
<mark>09/09/</mark>	02 vs. PIT	W	30-14	Patriots win Gillette Stadium
opener, fi	rst champio	onship banr	ner raised.	

PATRIOTS ON SUNDAY NIGHT The Patriots own a 25-17 record overall on Sunday Night Football. The Patriots were 2-1 in 2015 after a 34-27 win at Indianapolis on Oct. 18, a 30-24 overtime loss at Denver on Nov. 29 and a 27-6 win at Houston on Dec. 13.

NBC (13-8)	OPPONENT	SCORE
DATE 09/24/06 11/07/06 09/16/07 11/18/07 11/25/07 10/12/08 11/02/08 11/14/10 12/19/10 11/13/10 12/19/10 11/13/11 09/23/12 12/16/12 09/29/13 11/25/13 11/25/13 10/05/14 11/16/14 12/07/14 10/18/15 11/29/15 12/13/15	vs. DEN vs. IND vs. SD at BUF vs. PHI at SD at IND at IND at IND at PIT vs. GB at NYJ at BAL vs. SF at ATL vs. SF at ATL vs. DEN vs. CIN at IND at IND at ED at IND at IND at DEN at HOU	7-17 L 20-27 L 38-14 W 56-10 W 31-28 W 10-30 L 15-18 L 34-35 L 39-26 W 31-27 W 37-16 W 30-31 L 34-41 L 30-23 W 34-31 W (0T) 43-17 W 42-20 W 23-14 W 34-27 W 24-30 L (0T) 27-6 W
ESPN (9-6) DATE	OPPONENT	SCORE
11/08/87 11/08/87 11/20/88 12/10/89 11/27/94 12/01/96 09/26/99 12/05/99 11/18/01 11/17/02 12/22/02 11/16/03 11/14/04 10/30/05	at NYG at MIA at MIA at MIA at MIA at SD vs. IND vs. NYG vs. DAL vs. STL at OAK vs. NYJ vs. DAL vs. BUF vs. BUF	10-17 L 6-3 W 10-31 L 20-30 L 12-10 W 45-7 W 29-6 W 16-14 W 13-6 W 17-24 L 20-27 L 17-30 L 12-0 W 29-6 W 21-16 W
	OPPONENT	SCORE
10/04/92 09/26/93 10/18/95 10/27/96 09/14/97	at NYJ at NYJ vs. DEN vs. BUF vs. NYJ	21-30 L 7-45 L 3-37 L 28-25 W 27-24 W ot
ABC (1-0) DATE	OPPONENT	SCORE
09/24/78	at OAK	21-14 W



PATRIOTS

*The Patriots can pass the Oakland Raiders (1973-1977) as the only team to advance to six straight Conference Championship games.

*The Patriots have won seven straight division titles (2009-15) to match the Los Angeles Rams (1973-79) for the most consecutive division titles and look to pass that mark in 2016.

*The Patriots have 15 straight winning seasons and need one more to tie the San Francisco 49ers (1983-98) and the Dallas Cowboys (1970-85) for the most consecutive winning seasons at 16 since the 1970 merger.

*The Patriots have participated in a postseason game for seven straight seasons and can become the fifth team in NFL history to play in a postseason game in at least eight consecutive seasons in 2016.

*The Patriots have advanced in the postseason for five straight seasons and need to advance in the postseason in 2016 to match the record of six straight seasons of postseason advancement by the Dallas Cowboys (1991-96).

BILL BELICHICK

*Bill Belichick (6) needs to reach one more Super Bowl as a head coach to break a tie with Don Shula (6) for the most conference titles.

*Belichick has four Super Bowl wins as a head coach to match Pittsburgh's Chuck Noll for the most wins. With one more Super Bowl win, Belichick will have the most wins by a head coach in Super Bowl history.

*Belichick is tied with Tom Landry and Don Shula with 13 division titles and needs one more division title to set the record for most among all head coaches.

*Bill Belichick enters the 2016 season in fifth place overall with 223 regular season wins and needs four more regular season wins to move past Curly Lambeau (226) for fourth place overall, behind Don Shula (328), George Halas (318) and Tom Landry (250).

*Belichick's Patriots teams have twice recorded five straight years of playoff advancement (2003-07 and 2011-15), tying the NFL record. If the Patrioits advance in 2016, they will set the NFL record by a head coach. John Harbaugh (2008-12), Mike Holmgren (1993-97), John Madden (1973-77) and Andy Reid (2000-04) also won a playoff game in five consecutive seasons.

TOM BRADY

* Tom Brady (172) needs eight more wins to become just the third NFL quarterback with 180 career regular-season wins to join Brett Favre (186) and Peyton Manning (186).

*Brady has 194 wins overall (172 in the regular season and 22 in the postseason) and needs seven more wins to become the all-time leader for most wins by an NFL quarterback. Peyton Manning (200: 186 in the regular season and 14 in the postseason) and Brett Favre (199: 186 in the regular season and 13 in the postseason) have the most wins in NFL history by a starting quarterback.

*Brady enters the 2016 season tied for third place with Drew Brees with 428 career touchdowns.

*If Brady reaches 30 or more touchdowns passes in 2016, he will become just the fourth player in NFL history with 30 or more touchdown passes in seven seasons, joining Brett Favre (9), Peyton Manning (9) and Drew Brees (8).

*Brady is tied with Peyton Manning with four seasons with 35 or more touchdowns and needs to reach 35 touchdowns in 2016 for his fifth season with 35 or more touchdowns to become the all-time leader in this category.

*Brady enters the 2016 season fifth on the NFL's all-time list with 58,028 career passing yards and needs 1,972 yards to become the fifth NFL player to reach $60,\!000$ passing yards.

*Brady has passed for 4,000 yards eight times in his career and if he reaches 4,000 yards in 2016, he will be the third player to reach nine seasons with 4,000 yards, joining Peyton Manning (14) and Drew Brees (10).

*Brady led the NFL with 36 touchdowns passes in 2015, his fourth time leading the NFL in touchdowns. He tied Drew Brees, Len Dawson, Brett Favre,

TOM BRADY (CONT.) Peyton Manning, Johnny Unitas and Steve Young for most seasons leading the NFL in touchdown passes.

*Brady will play in his 17th season in 2016 and become the longest tenured Patriots player, surpassing the 16 seasons by Steve Grogan (1975-90).

*Brady's 17 seasons with one team will tie for the most by an NFL quarterback with John Brodie (San Francisco) and Dan Marino (Miami).

STEPHEN GOSTKOWSKI

*If Stephen Gostkowski leads the NFL in scoring in 2016, he will set the NFL mark for most seasons leading the NFL in scoring with six, moving past Don Hutson (5) and Gino Cappelletti (5). Gostkowski has led the NFL in scoring in 2008, 2012, 2013, 2014 and 2015.

*Stephen Gostkowski has led the NFL in scoring in each of the last four seasons (2012-15). He can become just the second player to lead the NFL in scoring in five straight seasons in 2016, joining Don Hutson (1940-44).

* In 2015, Gostkowski became the first NFL player with four seasons of 150 or more points and can add to that in 2016.

*Gostkowski enters the 2016 season with the best field goal percentage in NGL history from 50 yards or more (77.3 percent (17-of-22).

*Gostkowski (4) needs one more 30-field goal season to tie David Akers and John Carney for the most in NFL history with five seasons of 30 or more field goals.

*Gostkowski has led the NFL in field goals three times (2008, 2013 and 2014). If he leads the NFL in field goals in 2016, he will join Lou Groza (5), Jack Manders (4), Ward Cuff (4) and Mark Moseley (4) as the only NFL players to lead the NFL in field goals in at least four seasons.

ROB GRONKOWSKI

*Rob Gronkowski has 66 overall touchdowns and needs three touchdowns in 2016 to move past Stanley Morgan (68) to become the all-time leader in touchdowns scored for the Patriots.

*Rob Gronkowski has 66 overall touchdowns and needs three touchdowns in 2016 to move past Stanley Morgan (68) to become the all-time leader in touchdowns scored for the Patriots.

*Gronkowski (65) needs 3 receiving touchdowns to move past Stanley Morgan (67) to become the all-time leader in receiving touchdowns for the Patriots.

*With 5,555 receiving yards, Gronkowski needs 172 more yards in 2016 to move past Irving Fryar into fourth place on the Patriots all-time receiving vards list.

*Gronkowski needs one more 1,000-yard season to join Tony Gonzalez and Jason Witten for the most 1,000-yard seasons by an NFL tight end with four.

*Gronkowski has an NFL-leading five seasons with 10 or more touchdowns by a tight end and can add to his record in 2016.

*Gronkowski enters the 2016 season with 64 touchdown receptions from Tom Brady, the second-most TD receptions from a QB and a tight end, behind the 74 by Philip Rivers and Antonio Gates. The 64 TD connections are the 8th most overall.

*Gronkowski enters the 2016 season with 20 100-yard games, tied with Jason Witten for the fifth most among all NFL tight ends.

*Gronkowski enters the 2016 season with 5,555 receiving yards and tied for 20th with Ben Coates for the most receiving yards by an NFL tight end. He needs 753 yards to move past Steve Jordan (6,307) for 10th place all-time among tight ends.

INDIVIDUAL S. TEAM NOTES





Since Robert Kraft purchased the team in 1994, the Patriots have experienced one of the most dramatic turnarounds in the history of sports. Now in his 23rd season of ownership, Kraft has transformed one of the league's least successful clubs into what observers view as a model NFL franchise. In the five seasons immediately preceding his purchase (1989-93), the Patriots were a moribund team, winning just 19 of 80 games [.238 pct.] and logging the worst record in the NFL over that span. When he bought the franchise on Jan. 21, 1994, Kraft



News

OBERT

2

announced his intention to bring a championship to New England, a tall order considering the team's previous success rate. But under Kraft's leadership, the Patriots have won more division titles (15), conference crowns (7) and Super Bowl championships (4) than any other NFL team. Super Bowl XLIX was the seventh Super Bowl appearance since Kraft purchased the team, a period during which no other team has earned more than four berths. In Kraft's 22 seasons, the Patriots have qualified for the playoffs 17 times, more than doubling the franchise's accomplishments during its first 34 seasons.

	Pre-Kraft <u>1960-93</u>	Pre-Kraft <u>1989-93</u>	Kraft Era <u>1994-15</u>
Overall Record	225-276-9	19-61	266-124
Winning Pct.	.450	.238	.682
Super Bowl Titles	0	0	4
Conference Titles	1	0	7
Division Titles	3	0	15
Playoff Seasons	6	0	17
Playoff Record	4-6	-	25-13
Home Playoff Games	1	0	21
Home Playoff Record	O-1	-	18-3

A CHAMPIONSHIP TRADITION

MULTIPLE LEAGUE CHAMPIONSHIPS SINCE 2001

TEAM	LEAGUE	TITLES
Los Angeles Galaxy	MLS	
New England Patriots	NFL	
Los Angeles Lakers	NBA	
San Antonio Spurs	NBA	
San Francisco Giants	MLB	
HIGHEST WINNING	PERCENTAGE IN N	AJOR PROFESSIONAL
SPORTS	SINCE 1994 (Regi	ular Season)
TEAM	LEAGUE	PCT
San Antonio Spurs	NBA	
New England Patriots	NFL	

Detroit Red Wings	NHL	
Green Bay Packers	NFL	
Pittsburgh Steelers	NFL	

241 GAME SELLOUT STREAK

In the early 1990's, the Patriots seemed destined for relocation until Robert Kraft's purchase of the team rejuvenated local interest. In 1991, the season ticket base was just 17,635, barely enough to support the club. Now, the season tickets are capped and more than 50,000 fans are on a season ticket waiting list. The Patriots have sold out 239 consecutive home games, including playoff and preseason games (dating back to the 1994 season opener).

SINCE ROBERT KRAFT PURCHASED **THE TEAM IN 1994**

TOTAL VICTORIES SINCE 1994 (Regular Season)

TOTAL VICTORIES SINCE 1994 [Regular Season]	
New England Patriots Green Bay Packers	
Green Bay Packers	
Pittsburgh Steelers	
Denver Broncos	
Indianapolis Colts	
TOTAL VICTORIES SINCE 1994 (Incl. Postseason)	
New England Patriots	
New England Patriots	
New England Patriots	<mark>266</mark> 244
New England Patriots Green Bay Packers	
New England Patriots Green Bay Packers Pittsburgh Steelers	266 244 239 229
New England Patriots Green Bay Packers Pittsburgh Steelers Denver Broncos	

MOST HOME VICTORIES SINCE 1994 (Incl. Postseason)

Notes

New England Patriots	<mark>153</mark>
Green Bay Packers	144
Pittsburgh Steelers	137
Denver Broncos	134
Indianapolis Colts	127

WINNING PERCENTAGE SINCE 1994 (Incl. Postseason)

				,
TEAM	W	L	Т	PCT.
New England Patriots	266	124	0	.682
Green Bay Packers	244	140	1	.635
Pittsburgh Steelers	239	142	1	.627
Denver Broncos	229	146	0	.611
Indianapolis Colts	227	154	0	.596
Baltimore Ravens	188	154	1	.550
Philadelphia Eagles	204	169	2	.547
SUPER BOWL C	HAMPIO	NSHIPS	S SINC	E 1994

SUPER BOWL CHAMPIONSHIPS New England Patriots	
Denver Broncos	
Baltimore Ravens	
Green Bay Packers	
Pittsburgh Steelers	
N.Y. Giants	
CONFERENCE CHAMPIONSHIPS	
New England Patriots.	<mark>7</mark>
Pittsburgh Steelers	
Denver Broncos	4
Green Bay Packers	
N.Y. Giants	
Seattle Seahawks	
DIVISION CHAMPIONSHIPS SI	
New England Patriots	
Green Bay Packers Pittsburgh Steelers	
Indianapolis Colts	
PLAYOFF VICTORIES SINCE	
New England Patriots.	
Pittsburgh Steelers	
Green Bay Packers	
Baltimore Ravens	
Denver Broncos	
Indianapolis Colts	
San Francisco 49ers	
Seattle Seahawks	
PLAYOFF GAMES PLAYED SIN	
New England Patriots	
Green Bay Packers Pittsburgh Steelers	
Indianapolis Colts	
Philadelphia Eagles	
Baltimore Bavens	
Denver Broncos	
Seattle Seahawks	
San Francisco 49ers	
PLAYOFF SEASONS SINCE	
New England Patriots	
Green Bay Packers	
Indianapolis Colts	
Pittsburgh Steelers	
Philadelphia Eagles	
Denver Broncos	
PLAYOFF WINNING PERCENTAGE	SINCE 1994
W L	

TEAM	W	L	PCT.	
New England Patriots	25	13	658	
Baltimore Ravens	15	8		
N.Y. Giants	10	6		
Denver Broncos				
Pittsburgh Steelers	18	12		15
St. Louis Rams	6	4		
New Orleans Saints	7	5		



ROBERT **KRAFT** Chairman & CEO

ESTABLISHING A WINNING TRADITION

Kraft's winning percentage with the Patriots (.682) since taking over the team in 1994 is the highest among all owners/ownership groups with at least 200 wins (regular and postseason) with one team. He is just one of five owners with at least 200 wins and a winning percentage over .600.

TEAM	YEARS	WINNING PCT.		
Patriots	1994-present	.682		
49ers	1977-1999	.636		
Cowboys	1960-1983	.634		
Denver	1984-2015	.612		
Dolphins	1966-1989	.609		
	TEAM Patriots 49ers Cowboys Denver	TEAMYEARSPatriots1994-present49ers1977-1999Cowboys1960-1983Denver1984-2015		

ALL-TIME POSTSEASON WINS BY AN OWNER

Robert Kraft has 25 career postseason wins, which is the third-most in NFL history.

110001 y.	
WINS	OWNERSHIP
34	The Rooney Family, Pittsburgh (1933-present)
32	Green Bay Packers (1919-present)
25	Robert Kraft, New England (1994-present)
24	the Mara Family, N.Y. Giants (1925-present)
22	Eddie DeBartalo, Jr., San Francisco (1977-1999)
21	Al Davis, Oakland/Los Angeles (1972-2011)
21	Bowlen Family, Denver (1984-present)

QB STABILITY

Since 1994, the Patriots have had 15 quarterbacks on their active roster. Of this group, only four quarterbacks have started a regular-season or postseason game for the club, the fewest total of any team in the NFL. Only Drew Bledsoe and Tom Brady have started on Opening Weekend for New England.

* Since 1996 * * Since 2002

A MODEL OF CONSISTENCY

With Bill Belichick in his 16th season as head coach, the Patriots have had just three head coaches since 1994, the fewest number by far of any AFC East team.

AFC EAST TEAM	HEAD COACHES SINCE 1994	
New England	3	
N.Y. Jets	8	
Buffalo	9	
Miami	11	

COACHING CONSISTENCY

Since Kraft took ownership of the team in 1994, the Patriots have had just three head coaches - Bill Parcells (1994-1996), Pete Carroll (1997-1999) and current head coach Bill Belichick (2000-present). The only team with fewer head coaches since 1994 is the Pittsburgh Steelers, who have had two - Bill Cowher (1992-2006) and Mike Tomlin (2007-present).

TEAM	HEAD COACHES SINCE 1994
Pittsburgh	2
New England	3
Baltimore Ravens* * Since 1996	3

NFL Average of new head coaches per team since 1994	Patriots
6.3	3

MILESTONE WIN FOR KRAFT

The victory over the New York Jets (12/21/14) was the 250th win under Robert Kraft. His 250 wins in his first 368 total games tied Chicago's George Halas for the fastest an owner has reached 250 victories.

CONTINUITY BREEDS SUCCESS

New England is the second team (1970s Pittsburgh Steelers) in NFL history – and first in 35 years – to win four Super Bowls with the same owner (Robert Kraft), head coach (Bill Belichick) and quarterback (Tom Brady).

KRAFT PRODUCES MORE WINS THAN EVERY OTHER PATRIOTS OWNER COMBINED

The Patriots have 266 wins overall under Robert Kraft. He has produced more victories than every other Patriots owner combined. Under Kraft, the Patriots are 266-124 overall since he purchased the team in 1994. Kraft's predecessors in the owner's office went 225-276-9 in the 34 years prior to his purchase of the team.

16



New England has never played the Cardinals at University of Phoenix Stadium, but the Patriots are no strangers to the Glendale, Ariz. field.

The last time the Patriots played the Cardinals on the road, the team called home to Sun Devil Stadium in Tempe, but the last time New England stood on Arizona's most recent home ground at University of Phoenix Stadium, it was covered in red, white and blue confetti. The Patriots certainly won't be strangers to the turf when they travel to the Grand Canyon State in their 2016 season opener Sunday night. Just over 18 months ago, they were holding up the Lombardi trophy following their Super Bowl XLIX Championship on that same Glendale, Arizona field. The February 1, 2015 game marked the second Super Bowl hosted at University of Phoenix Stadium since its 2006 opening, both of which New England competed in. With a 28-24 fourth-guarter lead over Seattle as seconds expired in the 2014 Championship game, the Patriots had to hold off the Seahawks for one last drive. Seattle reached the one-yard line before Malcolm Butler picked off a Russell Wilson pass intended for Ricardo Lockette to seal the victory in one of the most dramatic Super Bowl finishes in recent history. As they travel to the same spot to open up the regular season Sunday night, the Patriots will look to keep that Arizona win streak alive.

KEY STATISTICS NE Patriots Seattle Seahawks Total Net Yards 377 396 57 Net Rushing Yards 162 320 Net Passing Yards 234 37/50Completions/Attempts 12/214-4 Extra Points 3-3 2 Turnovers 1 5/36 Penalties (Yards) 7/70 28 Final Score 24



SCORING SUMMARY

<u>Qtr</u>	Time	Tm	Detail	SEA	NWE
2	9:47	Patriots	B. LaFell 11 yard pass from Tom Brady (S. Gostkowski kick)	Ο	7
2	2:16	Seahawks	M. Lynch 3 yard rush (S. Hauschka kick)	7	7
2	0:31	Patriots	R.Gronkowski 22 yard pass from Tom Brady (S.Gostkowski kick)	7	14
2	0:02	Seahawks	C. Matthews 11 yard pass from R. Wilson (S. Hauschka kick)	14	14
З	11:09	Seahawks	S. Hauschka 27 yard field goal	17	14
З	4:54	Seahawks	D. Baldwin 3 yard pass from R. Wilson (S. Hauschka kick)	24	14
4	7:55	Patriots	D.Amendola 4 yard pass from T.Brady (S. Gostkowski kick)	24	21
4	2:02	Patriots	J. Edelman 3 yard pass from Tom Brady (S. Gostkowski kick)	24	28





17



Patriots Plan to Celebrate 15th Anniversary of the 2001 Super Bowl Season

PATRIOTS ANNOUNCE SERIES OF INITIATIVES THROUGHOUT 2016 SEASON

The New England Patriots will introduce a series of initiatives throughout the 2016 season to celebrate the 15th anniversary of the 2001 Super Bowl Championship team. The season-long celebration kicked off with a special content series that gives fans the opportunity to relive that magical season. The weekly features will run throughout the 2016 season and culminate on Dec. 4 with a special reunion of the 2001 team during a halftime ceremony of the Patriots game against the Los Angeles Rams at Gillette Stadium.

The Patriots claimed the first Super Bowl championship in its 42-year history on Feb. 3, 2002, with a 20-17 win over the St. Louis Rams in Super Bowl XXXVI in New Orleans.

The drama of Super Bowl XXXVI rivaled any pro football championship game up to that point. It began with the Patriots, much to the surprise of the TV broadcasters, choosing to be introduced as a team rather than the traditional introduction of individual players. The Patriots then went on to capture its first world championship in thrilling fashion over the heavily favored Rams, as Super Bowl XXXVI was the first to ever be won on the game's final play.

Fans will relive the moments that made 2001 so special through the following Patriots content:

VIDEO VIGNETTES

The Patriots will launch a series of video vignettes on the Patriots Twitter (@Patriots) and Facebook (New England Patriots) accounts as well as on the team's website (www.patriots.com). The vignettes will feature key stories from the 2001 season, including the Tom Brady/Drew Bledsoe debate, the infamous Snow Bowl game against the Oakland Raiders in the AFC Divisional playoffs and the events surrounding Super Bowl XXXVI in New Orleans.



(From Right to Left) ESPNBoston's Mike Reiss, The Hall at Patriot Place's Bryan Morry, the Boston Herald's Ron Borges, CSNNE's Tom Curran and Patriots play-by-play voice Bob Socci discuss highlights from the 2001 season.



The Hall at Patriot Place presented by Raytheon will have a special exhibit dedicated to the 2001 season beginning in the fall. The exhibit will feature artifacts and images from the 2001 season.



PATRIOTS ALL-ACCESS

The Emmy Award-winning TV show, "Patriots All-Access," will feature "Where Are They Now" segments with many of the key players from that championship team, including Richard Seymour and Lawyer Milloy. Also included in the show will be "Remember When" videos of the 13 best memories from the 2001 season.

PATRIOTS FOOTBALL WEEKLY

Patriots Football Weekly, the official newspaper of the New England Patriots, will run season-long posters of images from the 2001 season.









DIVISIONAL DOMINANCE

The New England Patriots own a 71-21 (.772) record in regular-season AFC East games since the beginning of the 2001 season, compiling the best intra-division record of any team in the NFL.

NFL'S TOP DIVISIONAL RECORDS SINCE 2001

Team	W	L	Т	Pct.
New England	71	21	0	.772
Indianapolis	67	25	0	.728
Green Bay	64	27	1	.701
Pittsburgh	64	30	0	.681

AFC EAST DIVISIONAL RECORDS SINCE 2001

Team	W	L	<u> </u>	Pct.	Div. Titles	Years
New England	71	21	0	.772	13	2001, 03-07, 09-15
N.Y. Jets	43	49	0	.467	1	2002
Miami	37	55	0	.402	1	2008
Buffalo	34	58	0	.370	0	-

The New England Patriots have won 12 division titles and have 12 playoff berths since realignment in 2002, most in the NFL.

MOST DIVISION TITLES SINCE 2002 REALIGNMENT

Team	Division Titles	Playoff Berths
New England	12	12
Indianapolis	9	12
Green Bay	8	11
Pittsburgh	6	9
Philadelphia	6	8

ROAD WARRIORS

Since the start of the 2000 season, the Patriots have the best regular-season road record in the NFL.

TEAM	RECORD	PCT.
New England	83-45	.648
Philadelphia	78-49-1	.613
Indianapolis	77-51	.602
Pittsburgh	73-55	.570

DECADE OF DOMINANCE

The Patriots regular-season record of 134-42 (.761) over the past 10 seasons is the best in the NFL. Over the past 10 years, only five NFL teams have posted a winning percentage of .600 or better. The Patriots are the only team over .700.

147			
VV	<u> </u>	<u> </u>	Pct.
134	42	0	.761
118	58	0	.670
111	65	0	.631
108	67	1	.616
107	69	0	.608
101	75	0	.574
101	75	0	.574
101	75	0	.574
	118 111 108 107 101 101	134 42 118 58 111 65 108 67 107 69 101 75 101 75	134 42 0 118 58 0 111 65 0 108 67 1 107 69 0 101 75 0 101 75 0

WINNING THE CLOSE ONES

Since 2001, the New England Patriots own the NFL's best record (including postseason) in games decided by three points or fewer. The Patriots are the only team with a winning percentage above .700 in those games. New England is 7-1 in those close games in the playoffs, the only defeat is a 17-14 loss to the N.Y. Giants in Super Bowl XLII.

BEST RECORD IN GAMES DECIDED BY 3 POINTS OR FEWER (SINCE 2001; Playoffs Included)

Team	w	L	т	Win Pct
New England Patriots	38	15	0	.717
Indianapolis Colts	40	18	0	.689
Denver Broncos	33	22	0	.600
Chicago Bears	29	20	0	.592
Atlanta Falcons	34	25	1	.575

THE GREAT EIGHT

The Patriots have the most overall wins among the original eight AFL teams.

OVERALL VICTORY TOTAL OF ORIGINAL AFL TEAMS

(REGULAR AND POSTSEASON)						
TEAM	W	L	<u> </u>			
New England Patriots	491	400	9			
Denver Broncos	479	405	10			
Oakland Raiders	469	415	11			

A DOZEN W'S

The Patriots have won at least 12 games 10 times in team history, including six straight from 2010-15. San Francisco owns the NFL record with thirteen 12-win seasons since the NFL merger.

MOST CONSECUTIVE 12-WIN SEASONS SINCE 1970 MERGER

Indianapolis Colts	7 (2003-09)
New England Patriots	6 (2010-15)
Dallas Cowboys	4 (1992-95)

12-WIN SEASONS SINCE 1970 MERGER

1. San Francisco	13
2. Dallas	11
3. Denver	11
4. New England	10
5. Pittsburgh	9
6. Indianapolis	8

PROTECTING THE BALL

Since 2008, the Patriots lead the NFL with 49 games without turning the ball over. The Patriots are 44-5 in those games.

ZERO TURNOVER GAMES (SINCE 2008) Zero-Turnover Games gland 49

1.	New England	49
2.	Green Bay	44
З.	San Francisco	43
4.	Kansas City	41
5.	Baltimore	36

Team

Rk

BOUNCE BACK PATS

Since the beginning of 2003, the Patriots are 39-6 (.867) in regular-season games following a loss. They have dropped back-to-back regular season games in 2006, 2009, 2011, 2012 and 2015 (twice). As a starter in his career, Tom Brady is 41-10 in games following a loss.





STELLAR INTER-CONFERENCE RECORD

The New England Patriots own a 45-11 (.804) record vs. NFC teams since realignment in 2002, the best inter-conference record in the NFL during that time.

NFL'S BEST INTER-CONFERENCE RECORD SINCE 2002

Team	W	L	т	Pct.
New England	45	11	0	.804
Pittsburgh	38	17	1	.688
Indianapolis	36	20	0	.643
Baltimore	34	22	0	.607
Cincinnati	34	20	2	.625
Denver	34	22	0	.607



STINGY DEFENSE SHINES AGAIN

The Patriots defense allowed 19.7 points per game in 2015, marking the 10th season since 2001 that the team kept opponents under 20 points per game, tied with Baltimore and Pittsburgh for the most in the NFL over that span. **SEASONS ALLOWING 20 POINTS PER GAME OR FEWER SINCE 2001**

Team	Seasons	Years
New England	10	2001, 2003-04, 2006-10, 2014-15
Baltimore	10	2001, 2003-06, 2008-11, 2014
Pittsburgh	10	2001, 2004-08, 2010-12, 2015
Miami	8	2001-03, 2005-06, 2008, 2011-12

SACK STREAK

The Patriots recorded at least one sack in every game in 2015. The Patriots also finished with a sack in every game in 1979, 1977, 1973 and 1963. They enter 2016 with a streak of 29 straight games with at least one sack, the longest streak in the NFL. The last time the Patriots failed to record a sack was vs. Oakland on Sept. 21, 2014.

DEFENSE ALLOWS JUST 15 RUSH YARDS

The Patriots allowed the Dolphins (10/29/15) to gain just 15 yards rushing, the fourth-lowest opponent rushing total in Patriots history and the fewest rushing yards allowed by the team since allowing 14 to Buffalo on Dec. 11, 2005.

FEWEST RUSHING YARDS ALLOWED IN PATRIOTS HISTORY

Date	Орр.	Att	Yds	Avg
12/17/1961	SD	16	2	0.1
10/11/1998	KC	11	14	1.3
12/11/2005	Buf	12	14	1.2
10/29/2015	Mia	13	15	1.2
11/1/1963	Hou	12	19	1.6
11/16/2014	Ind	16	19	1.2
12/4/1988	Sea	19	20	1.1
9/9/2012	Ten	16	20	1.3
9/22/1963	Oak	10	24	2.4
12/11/1977	Mia	19	25	1.3

MOST SACKS UNDER BELICHICK

The Patriots recorded 49 sacks in 2015, the sixth-most in team history. MOST SINGLE SEASON SACKS IN PATRIOTS HISTORY

1. Boston Patriots, 1963	
2. New England Patriots, 1977	
3. New England Patriots, 1979	57
4. New England Patriots, 1984	55
5. New England Patriots, 1985	51
6. New England Patriots, 2015	49
Bold & Highlighted- NFL leader	

20



RED HOT RED ZONE New England's offense strung together a lot of long drives in 2015.

New England's offense strung together a lot of long drives in 2015. The Patriots finished second to Arizona and Carolina with 61 red-zone possessions and second with 334 points. The Patriots best production in the red zone under Bill Belichick was in 2007 and 2011 with 72 red zone posessions.

NFL TEAM OFFENSE INSIDE THE 20				
Team	Poss.	TD	FG	Pts.
Arizona	63	38	22	327
Carolina	63	43	16	346
New England	61	40	18	334
Cincinnati	58	38	12	302

TAKING CARE OF BALL PAYS OFF

Since 2002, the Patriots are an NFL-best 102-15 when throwing no interceptions.

TEAM GAMES	WITH O INTS	W-L-T	WIN PCT.
New England	117	102-15-0	.872
Kansas City	108	68-40-0	.630
San Francisco	102	73-28-1	.721
Jacksonville	100	60-40-0	.600
Indianapolis	98	83-15-0	.847
Philadelphia	97	69-28-0	.711
San Diego	93	70-23-0	.753
Baltimore	92	77-15-0	.837
Denver	91	72-19-0	.791
Tennessee	90	65-25-0	.722

SCORING PACE

The Patriots finished third in the NFL with 465 points in 2015, the sixth most in team history. The Patriots finished third in the NFL with 52 touchdowns in 2015, tied for the fifth-most in team history.

MOST PATRIOTS TD/SEASON	MOST PATRIOTS PTS / SEASON
75 in 2007	589 in 2007
67 in 2012	557 in 2012
65 in 2010	518 in 2010
61 in 2011	513 in 2011
52 in 2014	468 in 2014
52 in 2015	465 in 2015
52 in 1980	444 in 2013
52 in 1961	
50 in 2009	





PROLIFIC

Rob Gronkowski and Tom Brady have connected on 64 touchdown passes, the second-most touchdown connections between a quarterback and a tight end in NFL history.

Quarterback	TigheEnd	Team TD Con	nections
Philip Rivers	Antonio Gates	San Diego	77
Tom Brady	Rob Gronkowski	New England	64
Drew Brees	Jimmy Graham	New Orleans	51
Drew Bledsoe	Ben Coates	New England	45
Peyton Manning	Dallas Clark	Indianapolis	44
Sonny Jurgensen	Jerry Smith	Washington	43
Dan Fouts	Kellen Winslow	San Diego	41
John Elway	Shannon Sharpe	Denver	41
Ben Roethlisberge	r Heath Miller	Pittsburgh	41

TOP-10 TEAM

The Patriots offense (4th) and defense (9th) both finished in the Top 10 in 2015. The last time the Patriots offense and defense finished in the top 10 in the same season was 2008 when the offense finished No. 5 and the defense No. 10.

PATRIOTS SEASONS WITH A TOP 10 OFFENSE AND TOP 10 DEFENSE (SINCE 1970 MERGER)

Offense-6	Defense-9		
Offense-5	Defense-10		
Offense-1	Defense-4		
Offense-7	Defense-9		
Offense-9	Defense-7		
Offense-10	Defense-8		
Offense-8	Defense-3		
Offense-1	Defense-9		
	Offense-6 Offense-5 Offense-1 Offense-7 Offense-9 Offense-10 Offense-8		

RECORD SCORING STREAK

The Patriots set an NFL record by scoring in 38 consecutive quarters from Week 1 to Week 11 in 2015.

THE MOST CONSECUTIVE REGULATION QUARTERS WITH AT LEAST ONE POINT:

<u>Team</u>	Year(s)	(s) Consec. quarters with points scored	
New England	2015	38	
St. Louis	1999-2000	31	
Indianapolis	2005	31	
New England	1993-94	27	
Kansas City	2002	27	
Oakland	2002	27	

RUSH TO VICTORY

Since 2000, New England is 41-1 in the regular season when a Patriot eclipses 100 yards rushing. The only loss during the Bill Belichick era came at Miami on Dec. 20, 2004, when Corey Dillon rushed for 121 yards on 26 carries and the Patriots lost to the Dolphins, 29-28. Since then, New England is 28-0 with a 100-yard rusher.

2015 NOTES OF INTEREST

BILL BELICHICK

★ Bill Belichick (246) moved past Curly Lambeau (229) for fourth place all-time on the NFL wins list. Tom Landry is in third place with 270 total wins.

★ Belichick (23) moved past Tom Landry (20) and now has the most postseason wins by any head coach.

★ Belichick has led the Patriots to 15 consecutive winning records (2001-15), second all-time, behind 20 by Tom Landry (1966-85).

TOM BRADY

★Tom Brady (4,770) reached 4,000 yards passing in 2015 for his eighth 4,000-yard passing season. He joined Peyton Manning (14) and Drew Brees (10) as the only players with at least eight 4,000-yard seasons.

 \star Brady has 172 regular season wins with the Patriots, the most wins by a quarterback with one team. Brett Favre is second with 160 wins with Green Bay.

★ Brady (223) is one of nine NFL quarterbacks with 200 career starts. His 155 wins in his first 200 starts are the most in NFL history. Peyton Manning is second with 136 wins in his first 200 starts.

JULIAN EDELMAN

★ Edelman has a 12.0 career punt return average, third in the NFL since the 1970 merger, Rick Upchurch (12.1) and Devin Hester (12.1 avg.).

ROB NINKOVICH

 \star Rob Ninkovich has 14 fumble recoveries since 2010, the most of any player in the NFL over that time. J.J. Watt is second with 12.

STEPHEN GOSTKOWSKI

★ Stephen Gostkowski led the NFL with 151 points in 2015, the fourth straight season that he led the NFL in scoring. He also led the NFL in scoring in 2008. He joined Don Hutson (5) and Gino Cappelletti (5) as the only NFL players to lead the NFL in scoring in at least five seasons.

FAMILY AFFAIR

 \bigstar There are four New England Patriots with a brother that is an active player in the NFL:

- Martellus Bennett (Michael Bennett, SEA)
- Rob Gronkowski (Glenn Gronkowski, BUF)
- Chris Long (Kyle Long, CHI)
- Devin McCourty (Jason McCourty, TEN)
- Brock Vereen (Shane Vereen, NYG)





PATRIOTS

*The 2015 Patriots matched the Oakland Raiders (1973-1977) as only the second team in NFL history to advance to five straight conference championship games.

*The Patriots have won seven straight division titles (2009-15) to match the Los Angeles Rams (1973-79) for the most consecutive division titles in NFL history.

2015 HONORS & AWARDS

QB TOM BRADY

- ★ NFL Pro Bowl (11th selection)
- * AFC Offensive Player of the Month (September)
- ★ AFC Offensive Player of the Week (8)
- ★ Pro Football Writers Association All-AFC Team

DL MALCOM BROWN

★ Pro Football Writers Association All-Rookie Team

CB MALCOLM BUTLER

- ★ NFL Pro Bowl (1st selection) LB JAMIE COLLINS
- ★ Associated Press All-Pro: Second Team
- ★ NFL Pro Bowl (1st selection)

K STEPHEN GOSTKOWSKI

- ★ Associated Press All-Pro: First Team
- ★ NFL Pro Bowl (4th selection)
- ★ AFC Special Teams Player of the Month (September)
- ★ AFC Special Teams Player of the Week (7)
- ★ AFC Special Teams Player of the Week (10)
- ★ Pro Football Writers Association All-NFL Team

TE ROB GRONKOWSKI

- ★ Associated Press All-Pro: First Team
- ★ NFL Pro Bowl (4th selection)
- ★ Pro Football Writers Association All-NFL Team
- DE CHANDLER JONES
- ★ NFL Pro Bowl (1st selection)

ST MATTHEW SLATER

★ NFL Pro Bowl (5th selection)

BILL BELICHICK

*Belichick has led the Patriots to 15 straight winning seasons, the second most consecutive winning seasons all-time to the 20 by Tom Landry.

*Belichick is the first head coach to lead his team to seven straight division titles (2009-15). Paul Brown (1950-55), Tom Landry (1966-71), Bud Grant (1973-78) and Chuck Noll (1974-79) all led their team to six straight division titles.

*Belichick has 13 division titles as a head coach to tie Tom Landry and Don Shula for the most division titles among all head coaches.

*Bill Belichick (2007 and 2015) and Don Shula (1972 and 1984) are the only two head coaches to lead their teams to starts of 10-0 or better in the Super Bowl era.

TOM BRADY

CONSISTENT WINNER

Tom Brady has 172 career regular-season wins with the Patriots, the most wins by a starting quarterback with one team.

<u>QUARTERBACK</u>	TEAM	CAREER WINS
Tom Brady	New England	172
Brett Favre	Green Bay	160
John Elway	Denver	148
Dan Marino	Miami	147
Peyton Manning	Indianapolis	141

TOM BRADY (CONT.)

*Brady played in his 16th season with the Patriots, tying former Patriots QB Steve Grogan (1975-90) for most seaons with the Patriots.

*Brady (428) became the fourth NFL player to ever reach 400 career touch down passes vs. Jacksonville (9/27/15).

*Brady (36) reached 30 touchdown passes in 2015, to become just the fourth player in NFL history with at least 30 or more touchdown passes in six seasons.

*Brady (4,770) reached 4,000 passing yards in 2015 to become just the third player in NFL history with at least eight 4,000-yard passing seasons.

*Brady has now played in 225 career games with the Patriots, moving past Bruce Armstrong (212) for most games played in Patriots history. He has started in 223 games and moved past Armstrong (212) for most starts in Patriots history.

*Tom Brady made his 14th opening day start with the Patriots in 2015. The only NFL quarterbacks with more opening day starts with one team are John Elway (16 with Denver), Dan Marino (16 with Miami) and Brett Favre (15 with Green Bay).

*Tom Brady (2007 and 2015) and Peyton Manning (2005 and 2009) are the only Super Bowl era quarterbacks to lead their teams to two 10-0 or better starts to a season.

STEPHEN GOSTKOWSKI

*Gostkowski (276) moved past Adam Vinatieri (263) for the most field goals in team history.

* Gostkowski moved past Matt Stover (422) and is first in NFL history with 463 consecutive regular-season extra points.

ROB GRONKOWSKI

EXCLUSIVE

Rob Gronkowski became the second Patriots player with 60 career touchdowns and the fifth NFL tight end with 60 touchdowns. He reached 60 touchdowns in 70 games, the fastest among all tight ends.

MOST TOUCHDOWNS BY PATRIOTS PLAYER

<u>Player</u>	<u>Touchdowns</u>	
Stanley Morgan	68 (67-rec, 1-rt)	
Rob Gronkowski	66 (65-rec, 1 rush)	
Ben Coates	50 (50-rec)	
Randy Moss	50 (50-rec)	

*Gronkowski (65) needs three receiving touchdowns to move past Stanley Morgan (67) to become the all-time leader in receiving touchdowns for the Patriots.

*Gronkowski became the seventh Patriots player to reach 5,000 receiving yards (5,555). He reached 5,000 yards in his 72nd NFL game to become the second fastest tight end to reach 5,000 yards. Kellen Winslow reached 5,000 yards in his 69th game.



TEAM

PATRIOTS

Notes of Interest

PATRIOTS 2015 CAPTAINS

The Patriots 2015 team captains were elected by their teammates.

OFFENSE

★ QB Tom Brady, T Nate Solder and OL Ryan Wendell

DEFENSE

★ LB Jerod Mayo, S Devin McCourty and DL Rob Ninkovich SPECIAL TEAMS

★ Matthew Slater

Brady was chosen as a captain for the 14th straight season. Mayo served his seventh season as a captain. McCourty and Slater were captains for a fifth time. Ninkovich was a captain for the second time, while Solder and Wendell were first-time team captains.

SEVEN STRAIGHT TITLE

The Patriots have won seven straight AFC East titles, the longest streak in AFC East history. The Patriots have won 13 of the last 15 division crowns and join the Los Angeles Rams (7: 1973-79) for the most consecutive divisiton titles.

MOST CONSECUTIVE DIVISION TITLES

Team	Division	Titles	Years
New England Patriots	AFC East	7	2009-15
Los Angeles Rams	NFC West	7	1973-79
Pittsburgh Steelers	AFC Central	6	1974-79
Minnesota Vikings	NFC Central	6	1973-78
Dallas Cowboys	NFL Capitol/NFC East	6	1966-71
Cleveland Browns	American/Eastern Conf.	6	1950-55
New England Patriots	AFC East	5	2003-07
Denver Broncos	AFC West	5	2011-15
Indianapolis Colts	AFC South	5	2003-07
Dallas Cowboys	NFC East	5	1992-96
San Francisco 49ers	NFC West	5	1986-90
Chicago Bears	NFC Central	5	1984-88
Oakland Raiders	AFC West	5	1972-76

SUCCESS WITH BALL SECURITY

In 2014, the Super Bowl champion Patriots and the NFC North champion Packers had only 13 giveaways, tied for the third fewest giveaways in a 16game season in NFL history. The 2015 Patriots had the fewest giveaways in the NFL with 14. The Patriots are one of seven teams to have as few as 14 turnovers in a 16-game season, joining: Seattle (2014), Indianapolis (2013), Washington (2012), Green Bay (2011), Kansas City (2010) and the New York Giants (1990).

FEWEST GIVEAWAYS IN 16-GAME SEASON

2011 San Francisco	10
2010 New England	10
2014 Green Bay	13
2014 New England	13
2008 Miami	13
2008 New York Giants	13

BILL BELICHICK

WINNING SEASONS

Belichick (15 straight winning seasons) has the second-most consecutive winning seasons all time, trailing only Tom Landry with 20.

MOST CONSEC. DIVISION TITLES

Bill Belichick is the first NFL coach to lead his team to seven consecutive division titles. Paul Brown (1950-55), Tom Landry (1966-71), Bud Grant (1973-78) and Chuck Noll (1974-79) led their teams to six straight titles.

NFL COACHES WITH THE MOST CONSECUTIVE DIVISION TITLES

Head Coach	Teams	Consecutive Division Titles
Bill Belichick	Patriots	7 (2009-2015)
Paul Brown	Cleveland	6 (1950-1955)
Tom Landry	Dallas	6 (1966-1971)
Bud Grant	Minnesota	6 (1973-1978)
Chuck Noll	Pittsburgh	6 (1974-1979)

POSTSEASON SUCCESS

Belichick (23 playoff wins) passed Tom Landry (20) for the most postseason wins as a head coach.

MOVING ON UP

Belichick (246 overall career wins) moved past Curly Lambeau (229) for sole possession of fourth place on the NFL's all-time list.

CAREER WINS

Bill Belichick has 223 career regular-season wins, fifth all-time in NFL history.

HEAD COACH	CAREER WINS
Don Shula	328
George Halas	318
Tom Landry	250
Curly Lambeau	226
Bill Belichick	223

TOM BRADY

RECORD TITLE HOLDER

Tom Brady earned his NFL record 13th division championship in 2015.

QUARTERBACK	CAREER DIVISION TITLES
Tom Brady	13
Peyton Manning	12
Joe Montana	9
Brett Favre	8
Terry Bradshaw	7
John Elway	7





MOST CONSEC. DIV. TITLES

Tom Brady set an NFL record by leading the Patriots to their seventh straight division title.

NFL RECORD FOR MOST CONSECUTIVE DIVISION TITLES BY A START			
	<u>Player</u>	Team	Consecutive Division Titles
	Tom Brady	Patriots	7 (2009-2015)
	Terry Bradshaw	Steelers	6 (1974-1979)
	Fran Tarkenton	Vikings	6 (1973-1978)

TOUCHDOWN TOM

Brady is tied with Drew Brees for third all-time with 428 career touchdowns, and is one of five NFL players to reach 400 touchdown passes.

300-YARD GAMES

Brady is third all-time with 71 career 300-yard passing games. Drew Brees (96) and Peyton Manning (93) are the only quarterbacks in front of him.

30 TD PASSES

Brady (36) reached 30 touchdown passes in 2015 and is just the fourth player in NFL history with at least 30 or more touchdown passes in six seasons. His 36 touchdowns led the NFL in 2015.

4,000-YARD PASSING SEASON

Brady (4,770) reached 4,000 passing yards in 2015. It is his eighth 4,000yard season to join Peyton Manning (14) and Drew Brees (10) as the only players with at least 10 4,000-yard seasons.

PLAYER OF THE WEEK

Brady (25) needs two more AFC Offensive Player of the Week honors to tie Peyton Manning (27) for the most player of the week honors in NFL history.

12-WIN SEASONS

Since entering the NFL in 2000, Tom Brady's teams have reached 12 regular-season wins in 10 different seasons, second all-time, behind Peyton Manning.

STARTING QBS WITH THE MOST 12-WIN REGULAR SEASONS IN NFL HISTORY

PLAYER	SEASONS
Peyton Manning	12
Tom Brady	10
Brett Favre	6
John Elway	4
Jim Kelly	4

STEPHEN GOSTKOWSKI

KICKING INTO THE RECORD BOOKS

Gostkowski became the Patriots all-time scoring leader, passing Adam Vinatieri (1,158), with a 35-yard field goal vs. Miami (12/14/14).

PATRIOTS ALL-TIME LEADING SCORERS

1. Stephen Gostkowski	1,330
2. Adam Vinatieri	1,158
3. Gino Cappelletti	1,130
4. John Smith	692
5. Tony Franklin	442
3. Gino Cappelletti 4. John Smith 5. Tony Franklin	692

NFL SCORING LEADER

Stephen Gostkowski led the NFL with 151 points in 2015, the ninth highest total in NFL history. He is the first NFL player to have four seasons of 150 or more points - 158 in 2013, 156 in 2014, 153 in 2012 and 151 in 2015.

ROB GRONKOWSKI

GRONK REACHES 1,000

Gronkowski (1,176) reached 1,000 receiving yards for the third time in his career in 2015. He is the sixth NFL tight end with at least three career 1,000 yard seasons.



Gronkowski became the first tight end in NFL history to have five seasons with 10 or more touchdowns after reaching double-digit touchdowns in 2015.

NFL TIGHT ENDS WITH MOST 10-PLUS TOUCHDOWN SEASONS ob Gronkowski 5-2010 (10), 2011 (18), 2012 (11), 2014 (11), 2015 (11)

ROD Gronkowski	2-6
Antonio Gates	4
Tony Gonzalez	З
Jimmy Graham	З
Dallas Clark	2
Vernon Davis	2
Shannon Sharpe	2
Wesley Walls	2
Julius Thomas	2

RECEPTIONS STREAK

Gronkowski has a streak of 80 consecutive regular-season games with a reception - every regular season game of his career since 2010.

LONGEST CURRENT STREAKS OF CONSECUTIVE GAMES WITH A RECEPTION BY TIGHT ENDS

119 Jason Witten (Dallas) <mark>80 Rob Gronkowski</mark>



PATRIOTS ARE MOST FREQUENT SUPER BOWL TEAM OVER LAST 32

Success

The Patriots have won eight conference championships since the 1984 season and have more conference titles than any other team over the last 32 years (since 1984). Additionally, the Patriots' seven conference titles over the last 27 years are two more than the next closest team and New England's six conference titles over the last 17 years are more than any other team.

PATRIOTS

Most Super Bowl Wins

in Last 12 Seasons (2004-2015)								
New England								
Pittsburgh								
N.Y. Giants								
6 Other Teams								

Most Super Bowl Wins

in Last 22 Seasons (1994-2015)										
New England										
Denver										
Pittsburgh										
Green Bay										
N.Y. Giants										
Baltimore										
7 Other Teams										

Most Super Bowl Wins

in Last 32 Seasons (1984-2015)											
New England											
N.Y. Giants											
San Francisco											
Dallas											
Denver											
4 Other Teams											
6 Other Teams											

Most Conference Championships in Last 9 Seasons (2007-2015)

uee e eeueee (_eee, _e, e,
New England
Denver
Pittsburgh
N.Y. Giants
Seattle
7 Other Teams

Most Conference Championships in Last 12 Seasons (2004-2015)

New England										
Pittsburgh										
Seattle										
Denver										
Indianapolis										
N.Y. Giants										
8 Other Teams										

Most Conference Championships

in Last 17 Seasons (1999-2015)									
New England 6									
Pittsburgh									
N.Y. Giants									
Seattle									
5 other teams									

Most Conference Championships ast 22 Seasons (1994-201

in Last 22 Seasons (1994-2015)										
New England										
Pittsburgh										
Denver										
Green Bay										
N.Y. Giants										
Seattle										
5 Other Teams										

Most Conference Championships - ----

in Last 27 Seasons (1989-2015)															
New England															 . 7
Denver															.5
Buffalo															.4
N.Y. Giants															.4
Pittsburgh															.4
3 Other Teams							•								.З

Most Conference Championships ~~ ~ 140

in Last 32 Seasons (1984-2015)										
New England										
Denver										
N.Y. Giants										
San Francisco										
Buffalo										
Pittsburgh										
3 Other Teams										

WHAT YOU DONE FOR ME LATELY?

Since the 2011 season, the Patriots have maintained their spot atop the NFL in terms of regular season winning percentage and regular season points scored. Since the beginning of the 2011 season, the Patriots have the NFL's highest winning percentage and scored the most points in the NFL. The Patriots also have the NFL's second highest winning percentage since 2012 and have scored the most points since 2012. **HIGHEST WINNING PERCENTAGE SINCE 2011**

MOST POINTS SCORED SINCE 2011

TEAM	W	L	Т	PCT.	PF	PA	•
New England	61	19	0	.763	2447	<u>1639</u>	1
Denver	58	22	0	.725	2233	1728	(
Green Bay	56	23	1	.706	2264	1794	1
Seattle	53	27	0	.663	1967	1322	1
Cincinnati	52	27	1	.656	1949	1571	
San Francisco	49	30	1	.619	1727	1501	(
Pittsburgh	49	31	0	.613	1899	1598	
Carolina	47	32	1	.594	1968	1715	1

HIGHEST WINNING PERCENTAGE SINCE 2012

<u>PCT. PF PA</u>
.781 1924 1338
.750 1934 1297
.719 1646 1007
.680 1605 1248
.648 1704 1435
.648 1562 1286
.641 1539 1500
.609 1428 1297
.578 1574 1371

HIGHEST WINNING PERCENTAGE SINCE 2013

W	L	Т	PCT.	PF	PA
37	11	0	.771	1443	1049
36	12	0	.750	1377	<u>966</u>
35	13	0	.729	1234	762
34	13	1	.719	1205	913
34	14	0	.708	1178	936
33	14	1	.698	1214	928
31	17	0	.646	1188	873
	37 36 35 34 34 34 33	37 11 36 12 35 13 34 13 34 14 33 14	37 11 0 36 12 0 35 13 0 34 13 1 34 14 0 33 14 1	37 11 0 .771 36 12 0 .750 35 13 0 .729 34 13 1 .719 34 14 0 .708 33 14 1 .698	37 11 0 .771 1443 36 12 0 .750 1377 35 13 0 .729 1234 34 13 1 .719 1205 34 14 0 .708 1178 33 14 1 .698 1214

Team	Points
New England	2447
Green Bay	2264
Denver	2233
New Orleans	2231
Philadelphia	1969
Carolina	1968
Seattle	1967
Cincinnati	1949
Dallas	1926

MOST POINTS SCORED SINCE 2012

	-	_	_	_		-	_	 	 _	_	 _	_	 _							
Team																		F	Poir	nts
New England									 										19	<mark>34</mark>
Denver																				
Green Bay																				
New Orleans.																			16	84
Seattle																				
Cincinnati																				
Pittsburgh																				
Philadelphia .																			15	73

MOST POINTS SCORED SINCE 2013

		_	_			-	 _						 	_		_						
Team																						Points
Denver																						. 1443
New England																						
Philadelphia .																						. 1293
Green Bay																						. 1271
Pittsburgh																						
Seattle																						
New Orleans.																						
Cincinnati	•		·	·	·	·		·	·	·	·	·			·	·	·	·				. 1214





BY THE NUMBERS

4 Stephen Gostkowski executed a successful onside kick vs. Washington (11/08/15) and vs. Philadelphia (12/06/15). It was his third (Cleveland - 12/08/13) and the fourth in team history. The first came when Jim Lee Hunt recovered a Gino Cappelletti kick at the end of the first half in a 26-10 win vs. the NY Jets (9/27/64).

The 2015 Patriots were the fourth defending Super Bowl Champion to start the season with a record of 10-0 or better, joining Green Bay (2011;13-0), Denver (1998;13-0) and San Francisco (1990;10-0).

5 Rob Gronkowski had five 100-yard games in 2015. The NFL record for most 100-yard games by a tight end in a season is six by Tony Gonzalez (2004 and 2000) and Jimmy Graham (2013). Gronkowski also had five in 2011.

The Patriots became the first team in $\rm \overline{NFL}$ history in 2014 to earn five straight first-round byes and extended that record with their sixth straight bye in 2015. Dallas and San Francisco earned four straight byes from 1992 through 1995 and Denver earned four straight from 2012-2015. \underline{Z}

The Patriots had seven Pro Bowl players in 2015 (Tom Brady, Malcolm Butler, Jamie Collins, Stephen Gostkowski, Rob Gronkowski, Chandler Jones and Matthew Slater) and have now had at least five selections in seven straight seasons.

11 The Patriots lead the NFL with 11 first-round byes since the current NFL playoff format was instituted in 1990.

<u>13</u> The Patriots have now had at least one rookie free agent make the team in 13 straight seasons (D.J. Foster and Jonathan Jones), the second-longest streak to 17 by Indianapolis.

 $\begin{array}{c} \underline{15} \\ \text{The Patriots have gone 15 straight seasons without being swept by a division opponent after beating each of the AFC East teams in 2015, extending the longest such streak since the 1970 NFL merger. \\ \underline{16} \\ \end{array}$

The Patriots have scored in the final possessions of the first half and the opening possession of the second half 16 times since 2009, first in the NFL. New Orleans is second with 14 such scoring drives.

<u>21</u>

The Patriots have won 21 straight home games against non-division AFC opponents. Their last loss to a non-division AFC team was a 33-10 loss vs. Pittsburgh on Nov. 30, 2008.

<u>38</u>

The Patriots set an NFL record by scoring in 38 straight quarters from 9/10/15 to 11/23/15.

 $\frac{41-1}{1}$ Since 2000, the Patriots are 41-1 when a Patriots player eclipses 100 yards rushing. The only loss during the Bill Belichick era was on Dec. 20, 2004 in a 29-28 Miami win. Since then, the Patriots are 27-0 with a 100-yard rusher. $\frac{45-11}{1}$

Since realignment in 2002, the Patriots have the best inter-conference record in the NFL.

57 Stephen Gostkowski tied a team record with a 57-yard field goal at Dallas on Oct. 11, 2015.

<u>64</u>

Rob Gronkowski and Tom Brady have connected on 64 touchdown passes. It is the second-most connections between a quarterback and a tight end in NFL history and is eighth overall.

<u>81</u>

The Patriots have won 81 straight home games when leading at halftime, adding to their NFL record. The last time the Patriots lost at home after leading at halftime was on Dec. 24, 2000, vs. Miami when they lost 27-24 after leading 21-17 at halftime.

<u>115</u>

RB James White had a career-best 10 rec. for 115 yards vs. Philadelphia (12/06/15). His 115 yards were the fourth best for a RB in Pats history and his 10 rec. tied for fifth-most by a Pats RB.

TOM BRADY BY THE NUMBERS

<u>6</u> Brady won his sixth conference title to pass John Elway (5) for most Super Bowl apprearances by a quarterback and matched DL Mike Lodish for the most Super Bowls played. Lodish played in six (four with Buffalo and two with Denver).

TOM BRADY BY THE NUMBERS (continued)

Brady joined Terry Bradshaw and Joe Montana as the only QBs with four Super Bowl wins. Only Hall of Fame DL Charles Haley (5) has more in NFL history.

<u>6</u> Brady now has six seasons with 30 or more touchdown passes. <u>10</u>

Brady played in his 10th conference championship game in 2015 to match Gene Upshaw and George Blanda for the most conference championship game appearances.

<u>13</u>

The number of division championships won by Tom Brady, the most division titles ever by a quarterback. Peyton Manning is second with 12.

Brady set a Super Bowl record with 16 straight pass completions in Super Bowl XLVI vs. the New York Giants. <u>19</u>

The longest streak of consecutive pass completions by Brady in a regular season game (Sept. 10, 2015 vs. Pittsburgh), a team record.

<u>92.0</u> The percent of quarterback keepers converted by Brady (103 of 112) for first downs (77-of-82 on third-and-2 or less and 26-of-30 on fourth-and-2 or less).

<u>172</u>

Brady has 172 career regular-season wins with the Patriots, the most wins by a starting quarterback with one team. Brett Favre is second with 160 with Green Bay.

THE KRAFT ERA

<u>4</u>

The number of Super Bowl championships the Patriots have won since Robert Kraft purchased the team in 1994. That mark is the highest total in the NFL over that span.

<u>7</u>

The number of conference championships the Patriots have won since Robert Kraft purchased the team in 1994, setting a new NFL record for most conference championships as an owner.

<u>15</u>

The number of division championships won by the Patriots since Kraft purchased the team in 1994.

<u>17</u>

The number of playoff seasons earned by the Patriots in the 22 seasons since Robert Kraft purchased the team.

<u>38</u>

The number of playoff games the Patriots have appeared in since 1994, the most in the NFL. Green Bay has the second most with 33.

241 ames t

The number of consecutive home games that have been sold out, including all playoff and preseason games dating back to the 1994 season opener.

266

The number of games the Patriots have won since Robert Kraft purchased the franchise in 1994. Prior to Kraft's ownership, the team had won 225 total games in its entire 34-year history from 1960-93.

THE BELICHICK ERA

<u>4</u>

Bill Belichick has won four Super Bowls as a head coach to match Chuck Noll for the most Super Bowl wins by a head coach in NFL history. $\underline{4}$

Bill Belichick is the first coach to lead his team to four 500-point seasons (2007, 2010-12).

<u>4</u> Bill Belichick (246 wins) passed Curly Lambeau (229 wins) for sole possession of fourth place on the NFL wins list.

<u>9</u>

Super Bowl XLIX was Belichick's ninth Super Bowl overall, including six as a head coach and three as an assistant coach.

The number of 11-win seasons by Bill Belichick to tie Don Shula's 13.

26



TEAM OFFENSE

CATEGORY	STAT	LEAGUE/YEAR	RANK
Points	465	NFL in 2015	Зrd
Points	465	Team History	6th
First Downs	347	NFL in 2015	5th
First Downs	347	Team History	9th
3rd Down Conversions	88	NFL in 2015	13th
3rd Down Conversions	88	Team History	T-23rd
3rd Down Percentage	40.9	NFL in 2015	11th
Touchdowns	52	Team History	T-5th
Touchdowns	52	NFL in 2015	Зrd
Total Yards	5,991	Team History	6th
Passing Yards	4,812	Team History	4th
Passing Yards	4,812	NFL in 2015	4th
Passing First Downs	229	NFL in 2015	6th
Passing First Downs	229	Team History	5th
Pass Completions	404	Team History	2nd
Pass Completions	404	NFL in 2015	7th
Passer Rating	101.9	NFL in 2015	4th
Passer Rating	101.9	Team History	4th
Touchdown Passes	36	Team History	4th
Touchdown Passes	36	NFL in 2015	T-1st
Completion Percentage	64.2	Team History	6th
Turnovers	14	NFL in 2015	1st
Turnovers	14	Team History	Зrd
Turnover Differential	Plus-7	NFL in 2015	T-5th
Red Zone Scoring Pct.	95.1	NFL in 2015	3rd
			0.4

TEAM DEFENSE

CATEGORY	STAT	LEAGUE/YEAR	RANK
Points Allowed	315	NFL in 2015	10th
Rushing TDs Allowed	8	Team History	T-8th
Rushing TDs Allowed	8	NFL in 2015	T-6th
Sacks	49	NFL in 2015	2nd
Forced Fumbles	20	NFL in 2015	T-2nd
Rushing Yards Allowed	1,580	NFL in 2015	9th
Opp. Completion Percenta	age 60.6	NFL in 2015	10th
Opp. Passer Rating	87.0	NFL in 2015	13th
Opp. Points Per Game	19.7	NFL in 2015	10th
4th Down Percentage	44.0	NFL in 2015	T-10th

DANNY AMENDOLA

CATEGORY	STAT	League/year	RANK
Yards Per Punt Return	12.0	NFL in 2015	1st*
*minimum 20 returns			

TOM BRADY

CATEGORY	STAT	LEAGUE/YEAR	RANK
Passer Rating	102.2	NFL in 2015	4th
Passer Rating	102.2	Team History	4th
Passing Touchdowns	36	Team History	T-3rd
Passing Touchdowns	36	NFL in 2015	1st
Pass Completions	402	Team History	1st
Pass Completions	402	NFL in 2015	4th
Pass Attempts	624	Team History	5th
Pass Attempts	624	NFL in 2015	3rd
Passing Yards	4,770	Team History	4th
Passing Yards	4,770	NFL in 2015	Зrd
Interception Percentage	1.1	Team History	2nd
Interception Percentage	1.1	NFL in 2015	1st
Passing 1st Downs	228	Team History	5th
Passing 1st Downs	228	NFL in 2015	T-3rd

JAMIE COLLINS

CATEGORY	STAT	League/year	RANK
Forced Fumbles	5	NFL in 2015	1st
Forced Fumbles	5	Team History	T-1st

STEPHEN GOSTKOWSKI

	OTAT		DAAU
CATEGORY	STAT	LEAGUE/YEAR	RANK
Points	151	NFL in 2015	1st
Points	151	Team History	4th
Points	151	NFL History	9th
Field Goals Made	33	NFL in 2015	T-2nd
Field Goals Made	33	Team History	4th
Field Goal Percentage	91.7	Team History	4th
Field Goal Percentage	91.7	NFL in 2015	T-5th
Field Goals Attempted	36	NFL in 2015	T-5th
Field Goals Attempted	36	Team History	6th
Extra Points Made	52	NFL in 2015	3rd
Extra Points Made	52	Team History	4th
Field Goals 40+ Yards	16	Team History	T-1st
Field Goals 40+ Yards	16	NFL in 2015	1st

ROB GRONKOWSKI

CATEGORY	STAT	LEAGUE/YEAR	BANK
Receiving Yards	1,176	Tight Ends in 2015	1st
Receiving Yards	1,176	Tight Ends, Team History	2nd
Receiving Yards	1,176	Tight Ends, NFL History	10th
Receiving Yards Per Game	78.4	Tight Ends in 2015	1st
Receiving Yards Per Game	78.4	Tight Ends, Team History	2nd
Receiving Touchdowns	11	Tight Ends in 2015	T-2nd
Receiving Touchdowns	11	Team History	T-6th
Receiving Touchdowns	11	NFL in 2015	T-7th
Receiving Touchdowns	11	Tight Ends, NFL History	T-15th
Receptions	72	Tight Ends in 2015	T-8th
Receptions	72	Tight Ends, Team History	7th
Receptions Per Game	4.8	Tight Ends in 2015	7th
Receptions Per Game	4.8	Tight Ends, Team History	7th
Receiving 1st Downs	52	Tight Ends in 2015	T-2nd
Receiving 1st Downs	52	NFL in 2015	T-16th
Receiving 1st Downs	52	Team History	T-16th
25+ Yard Receptions	16	Tight Ends in 2015	1st
25+ Yard Receptions	16	Tight Ends, Team History	1st
25+ Yard Receptions	16	Tight Ends, NFL History	1st

CHANDLER JONES

CATEGORY	STAT	League/year	RANK
Sacks	12.5	NFL in 2015	5th
Sacks	12.5	Team History	T-3rd
Sack Yardage	89.5	NFL in 2015	6th
Forced Fumbles	4	NFL in 2015	T-2nd
Forced Fumbles	4	Team History	T-5th
	MATTHEW	/ SLATER	

CATEGORY STAT LEAGUE/YEAR RANK Special Teams Tackles 17 NFL in 2015 T-4th

JAMES WHITE

CATEGORY	STAT	LEAGUE/YEAR	RANK
Receiving Yards	410	Running Backs in 2015	9th
Receiving Yards Per Game	29.3	Running Backs in 2015	10th
Receiving Touchdowns	4	Running Backs in 2015	T-2nd
Yards Per Reception	10.3	Running Backs in 2015	4th
25+ Yard Receptions	4	Running Backs in 2015	T-1st

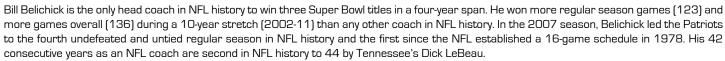




22ND SEASON AS HEAD COACH • 42ND NFL SEASON

Overall Record: 246-123 [.667] • Regular Season: 223-113 [.664] • Postseason: 23-10 [.697] With Patriots overall (2000-15): 209-78 (.728)

Super Bowl Titles: 6 [86, 90, 01, 03, 04, 14] • Conf. Titles: 9 [86, 90, 96, 01, 03, 04, 07, 11, 14] Division Titles: 20 (75, 78, 86, 89, 90, 96, 98, 01, 03, 04, 05, 06, 07, 09, 10, 11, 12, 13, 14, 15)





AMONG THE GREAT

Bill Belichick has recorded 246 career wins, which is fourth in NFL history. Belichick owns a career winning percentage of .667, which is second all-time, behind George Halas (.682).

TOP WINNING PERCENTAGE AMONG HEAD COACHES WITH AT LEAST 160 WINS (INCL. POSTSEASON)

HEAD COACH	TEAM(S)	YEARS	W	L	T PCT.
George Halas	CHI	1920-29,33-41,46-55,58-67	324	151	31 .682
BILL BELICHICK	CLE/NE	1991-95,00-15	246	123	0.667
Don Shula	BAL/MIA	1963-95	347	173	6.666
Curly Lambeau	GB/CHI/WAS	1921-53	229	134	22 .630
NOTE M		A NEL AND A		1 10 1	1.101

NOTE: Winning percentage calculated using current NFL rules, counting a tie as a half-win, half-loss.

MOVING ON UP

Bill Belichick is in fourth place on the NFL wins list with 246 career wins.

MUST WINS NFL CUACHES					
HEAD COACH	TEAM(S)	YEARS	W	L	Т
Don Shula	BAL/MIA	1963-95	347	173	6
George Halas	CHI	1920-29, 33-41, 46-55, 58-67	324	151	31
Tom Landry	DAL	1960-88	270	178	6
BILL BELICHICK	CLE/NE	1991-95,00-15	246	123	0
Curly Lambeau	GB/CHI/W	/AS1921-53	229	134	22

NOTE: Winning percentage calculated using current NFL rules, counting a tie as a half-win, half-loss.

PER SUCCE

Bill Belichick has won four Super Bowls, matching Chuck Noll for the most by a head coach. He is the only coach to win four Super Bowls in the post-1993 salary cap era. MOST SUPER BOWL VICTORIES

HEAD COACH	TEAM	TITLES	<u>SEASONS</u>	
Bill Belichick	New England	4	2001, 2003, 2004, 2014	
Chuck Noll	Pittsburgh	4	1974, 1975, 1978, 1979	
Joe Gibbs	Washington	3	1982, 1987, 1991	
Bill Walsh	San Francisco) З	1981, 1984, 1988	
NOTE: Sorted by most recent championship. Super Bowls have determined NFL champion since 1966.				

MOST CONSEC. DIVISION TITLES

Bill Belichick is the first NFL coach to lead his team to seven consecutive division titles. Paul Brown (1950-55), Tom Landry (1966-71), Bud Grant (1973-78) and Chuck Noll (1974-79) led their teams to six straight titles.

NFL COACHES WITH THE MOST CONSECUTIVE DIVISION TITLES

<u>Head Coach</u>	Teams	Consecutive Division Titles
Bill Belichick	Patriots	7 (2009-2015)
Paul Brown	Cleveland	6 (1950-1955)
Tom Landry	Dallas	6 (1966-1971)
Bud Grant	Minnesota	6 (1973-1978)
Chuck Noll	Pittsburgh	6 (1974-1979)

ELITE COMPANY

Bill Belichick is one of five NFL head coaches to win four or more championships since the league began postseason play in 1933, but the only one to win three in four years. Belichick joined an exclusive club in which each of the four other members has been enshrined in the Pro Football Hall of Fame.


HEAD COACHES WITH FOUR OR MORE NFL TITLES (Listed alphabetically) HEAD COACH CHAMPIONSHIP TEAM(S)

Bill Belichick George Halas Curly Lambeau Vince Lombardi Chuck Noll

Patriots (SB XXXVI, XXXVIII, XXXIX, XLIX) Chicago Bears (1921, 33, 40, 41, 46, 63) Green Bay Packers (1929, 30, 31, 36, 39, 44) Green Bay Packers (1961, 62, 65, SB I, II) Pittsburgh Steelers (SB IX, X, XIII, XIV)

3X COACH OF THE YEAR

The Associated Press named Bill Belichick the NFL's Coach of the Year in 2010, the third time that Belichick earned the honor. He was also named Coach of the Year following the 2003 and 2007 seasons, joining Don Shula (4-time winner) and Chuck Knox as the only three-time winners.





BIII NEWS 2 NOTES

CAREER MILESTONE FOR BELICHICK

Belichick (223) is just the sixth NFL head coach to reach 200 career regular-season victories, joining Don Shula (328), George Halas (318), Tom Landry (250), Curly Lambeau (226) and Marty Schottenheimer (200).

NUMBER OF GAMES TO 200 REGULAR-SEASON WINS

282 Don Shula 288 George Halas 300 Curly Lambeau 306 Bill Belichick 319 Tom Landry

327 Marty Schottenheimer

Head Coach	Teams V	/-L-T (regular season)
Don Shula	Colts/Dolphins	328-156-6
George Halas	Bears	318-148-6
Tom Landry	Cowboys	250-162-6
Curly Lambeau	Packers/Cardinals/Redsk	ins 226-132-22
Bill Belichick	Browns/Patriots	223-113-0

BETTER THAN AVERAGE

Bill Belichick has led the Patriots to 15 straight winning seasons (2001-2015), second all-time, behind 20 by Tom Landry (1966-85).

MOST CONSECUTIVE SEASONS WITH A WINNING RECORD

HEAD COACH	TEAM	YEARS
Tom Landry	Dallas	20 - 1966-1985
Bill Belichick	New England	15 - 2001-2015
Curly Lambeau	Green Bay	14 - 1934-1947
Curly Lambeau	Green Bay	12 - 1921-1932
George Halas	Chicago	10 - 1933-1942
John Madden	Oakland	10 - 1969-1978

10-WIN SEASONS

Bill Belichick has coached the Patriots to 13 straight seasons with 10 or more wins, adding to his NFL record streak. In 2011, Belichick became the first coach in NFL history with nine straight seasons with at least 10 victories. George Seifert has the second most consecutive 10-win seasons with eight from 1989-1996 for San Francisco.

11 ON 13

Bill Belichick tied Don Shula for most 11-win seasons in NFL history after leading the Patriots to 11 wins in 2015. Belichich has twelve 11-win seasons with New England and one with Cleveland

NFL HEAD COACHES WITH THE MOST 11-WIN SEASONS

Bill Belichick	13
Don Shula	13
Tom Landrv	10

Don Dhala	
Tom Landry	1

DOZEN TIMES Δ

Bill Belichick owns the NFL record among head coaches with 10 seasons of 12 or more wins.

NFL HEAD COACHES WITH THE MOST 12-WIN SEASONS

Head Coach	Team(s)	12-win Seasons
Bill Belichick	NE	10
Don Shula	BAL, MIA	8
Tony Dungy	IND	6
Tom Landry	DAL	6
Marty Schottenheimer	CLE, KC, SD	5

BELICHICK'S DIVISIONAL SUCCESS

HEAD COACHES WITH THE HIGHEST WINNING PERCENTAGE AGAINST DIVISION OPPONENTS

(SINCE 1970 - MINIMUM 60 GAMES)				
Head Coach	Teams	W-L-T	Win Pct.	
George Allen	LA Rams, Washington	42-18-2	.700	
Bud Grant	Minnesota	69-31-1	.688	
Bill Belichick	Cleveland/Patriots	88-44-0	.667	
Marty Schottenheir	mer CLE/KC/SD/WAS	95-51-0	.651	

THE HEAD COACHES WITH THE MOST WINS AGAINST DIVISION OPPONENTS SINCE 1970

Head Coach	Teams	Wins vs. Div. Opponents
Don Shula	Miami	132
Tom Landry	Dallas	101
Dan Reeves	DEN/NYG/ATL	95
Marty Schottenheimer	CLE/KC/SD/WAS	95
Bill Belichick	CLE/Patriots	88

BELICHICK'S PATRIOTS RENAISSANCE

Once head coach Bill Belichick implemented his coaching design on the Patriots, his approach has given him the best record of any NFL head coach who has coached over 40 games since 2001 (including the postseason).

NFL COACHES' RECORDS SINCE 2001					
COACH	TEAM	W	L	<u> </u>	PCT.
Bill Belichick	New England	204	67	0	.753
Tony Dungy	Tampa Bay/Indianapolis	101	41	0	.711
Jim Harbaugh	San Francisco	49	22	1	.688
Bruce Arians	Arizona	35	16	0	.686
Bill Cowher	Pittsburgh	70	35	1	.665
Mike McCarthy	Green Bay	112	62	1	.643
Mike Tomlin	Pittsburgh	98	57	0	.632
Pete Carroll	Seattle	68	40	0	.630
Chuck Pagano	Indianapolis	44	26	0	.629

ABOVE THE CENTURY MARK

Bill Belichick has an overall record of 246-122. He joins Don Shula and George Halas as the only coaches with 100 more wins than losses.

	MOST WINS NFL COACHES	
HEAD COACH	TEAM(S)	RECORD
Don Shula	BAL, MIA	347-173-6
George Halas	Chicago	324-151-31
Bill Belichick	CLE, NE	246-122-0

500+ FOR THREE STRAIGHT YEARS

Bill Belichick is the first head coach in NFL history to lead a team to three straight 500-point seasons (2010-12). The Patriots are the first franchise in NFL history to score 500 or more points in four seasons (2007-589, 2010-518, 2011-513 and 2012-557). St. Louis is the only other team to have done it three times (1999-526, 2000-540, 2001-503).

MANNING ON BELICHICK

Peyton Manning on Bill Belichick

"Coach Belichick is the best coach that I've ever competed against. I think it's safe to say he'll go down as the greatest NFL coach of all-time. His teams are always well-coached, always well-disciplined, and you know it's going to be a 60-minute fight. To me, that speaks to his coaching."





POSTSEASON PROWESS

BEST POSTSEASON RECORDS IN NFL HISTORY

(minimum of 10 games)				
COACH	TEAM(S)	W	L	PCT.
Vince Lombardi	GB/WAS	9	1	.900
Tom Flores	Oakland	8	З	.727
Bill Walsh	San Francisco	10	4	.714
Joe Gibbs	Washington	17	7	.708
Bill Belichick	CLE/NE	23	10	.697
Jimmy Johnson	DAL/MIA	9	4	.692

MOST POSTSEASON GAMES AS A HEAD COACH HEAD COACH GAMES

Tom Landr	y (Dallas)	36
Don Shula	(Baltimore/Miami)	36

	/	,	
Bill Belichick	(Cleveland	/New Eng	gland) 33

PLAYOFF SUCCESS

MOST	PLAYOFF WINS BY AN NFL HEAD	СОАСН
HEAD COACH	TEAM(S)	WINS
Bill Belichick	Cleveland Browns, NE Patriots	23
Tom Landry	. Dallas Cowboys	20
Don Shula	. Baltimore Colts, Miami Dolphins .	19
Joe Gibbs	. Washington Redskins	17
Chuck Noll	. Pittsburgh Steelers	16

DIVISION TITLES RECORD

Bill Belichick guided the Patriots to the AFC East title in 2015. His 13 division titles are the most by a head coach since the 1970 merger. Don Shula is second with 11 division titles since the merger. Overall, Belichicks 13 division titles tie Shula and Tom Landry for the most division titles among all NFL head coaches.

FIRST WITH 14 WINS IN 4 SEASONS

Bill Belichick guided the Patriots to an NFL-best 14-2 record in 2010, becoming the first head coach ever to win at least 14 regular-season games in four separate seasons. Only four other coaches — San Francisco's George Seifert (3), Washington's Joe Gibbs (2), Chicago's Mike Ditka (2) and Miami's Don Shula (2) — have more than one 14-win season.

NINE SB APPEARANCES ARE A RECORD

Super Bowl XLIX was Bill Belichick's ninth Super Bowl in his career, the most appearances by an NFL coach in history.

MOST SUPER BOWL APPEARANCES AS A HEAD COACH OR ASSISTANT

HEAD COACH	SUPER BOWLS
Bill Belichick	9 (six as a head coach)
Dan Reeves	7 (four as a head coach)
Don Shula	6 (six as head coach)
Tom Landry	5 (five as a head coach)
Chuck Noll	5 (four as a head coach)
Marv Levy	5 (four as a head coach)

GOOD IN DECEMBER

Bill Belichick is 56-12 (.823) in December with New England, the best record in December among head coaches with one team in NFL history (min. 25 games). George Seifert is second (27-6, .818).

10 CONFERENCE CHAMPIONSHIP GAMES

 Bill Belichick reached his 10th conference championship game as a head coach in 2015, to match the 10 by Tom Landry since the 1970 merger.

 Head Coach
 Conference Championships

Head Coach	Conference Cham
Bill Belichick	10
Tom Landry	10
Don Shula	7
Chuck Noll	7
John Madden	6
Bill Cowher	6





OFFENSIVE



WEARING TROY BROWN'S #80 JERSEY

When Danny Amendola joined the Patriots in the 2013 offseason, he was assigned jersey #80, the same number worn by Patriots' Hall of Famer Troy Brown, who finished his career as the team's all-time leading receiver and is punt returner.

Said Amendola on wearing Brown's jersey #80: "I talked to (Troy Brown) a little bit before I came here. I told him he's one of the greatest ever, and it's an honor to wear No. 80. I'm going to try to represent it the best I can."

AMENDOLA GOES OVER 100 YARDS

WR Danny Amendola had his seventh 100-yard day and his fifth with the Patriots after finishing with nine receptions for 117 yards vs. Buffalo (11/23/15). It was his second of 2015 (105 at Indianapolis 10-18-15). He had three 100-yard games in 2013 during his first season with the Patriots.



BETTER THAN AVERAGE

RB Brandon Bolden's 8.6-yard average at Buffalo (9/30/12) is tied for the third highest ever in a single game for the Patriots among running backs with at least 15 rushing attempts. Bolden earned the FedEx Ground Player of the Week for his performance.

HIGHEST RUSHING AVERAGE/SINGLE GAME (MIN. 15 RUSHING ATTEMPTS)

<u>Player</u>	<u>Average</u>
Curtis Martin	9.6 (17-164 vs. Washington, Oct. 13, 1996)
Tony Collins	9.2 (23-212 vs. N.Y. Jets, Sept. 18, 1983)
Sammy Morris	8.6 (16-138 vs. Denver, Oct. 20, 2008)
Jim Nance	8.6 (17-146 at Houston, Dec. 11, 1966)
Brandon Bolden	8.6 (16-137 at Buffalo, Sept. 30, 2012)
Stevan Ridley	8.5 (15-127 at St. Louis, Oct. 28, 2012)

FOOTBALL FAMILY TRADITION

Bolden's grandfather, Frank Pitts, played 10 years in the NFL (1965-74) as a receiver for Kansas City, Cleveland and Oakland. He was with Kansas City for two Super Bowls, losing Super Bowl I and winning Super Bowl IV. Said Bolden about his grandfather, "I remember being six years old, him popping in a highlight film of Super Bowl I and IV. I've seen that tape at least 500 times."

BOLDEN BLOCK PARTY

Brandon Bolden blocked his first NFL punt in the win at San Diego (12/7/14) to give the Patriots a first down at the Chargers 25-yard line. It was the Patriots first blocked punt since Patrick Chung blocked a punt at Miami on Oct. 4, 2010.



OVERCOMING ADVERSITY


On April 20, 2011, just days before Texas Christian offensive line prospect Marcus Cannon was to enter the NFL Draft, he was diagnosed with non-Hodgkin's lymphoma, a treatable form of cancer found in lymph tissue. A little more than one week later, the Patriots selected Cannon in the fifth round (138th overall) of the draft with the knowledge of his illness. The Patriots placed Cannon on the Reserve/Non Football Injury list to start the 2011 season while he received treatment and recovered. Cannon was activated to the 53-man roster later that year and is now in his fifth season with the team. Cannon made a full recovery and was named the Patriots 2011 Ed Block Courage Award winner - an annual award presented to select players in the National Football League who are voted by their teammates as role models of inspiration, sportsmanship and courage.



EDELMAN VERY RECEPTIVE

Julian Edelman has 258 receptions over the last three seasons (2013-15), the fifth most in the NFL over that time frame.

<u>Player</u>	Receptions
Antonio Brown (PIT)	375
Demaryius Thomas (DEN)	308
Julio Jones (ATL)	281
Brandon Marshall (DEN/MIA/CHI/N	iyj) 270
Julian Edelman (NE)	258



RECORD RETURNER

WR Julian Edelman set a franchise record with his fourth career punt returned for a touchdown when he returned a punt 84 yards for a touchdown vs. Denver on Nov. 2, 2014. He set a franchise record with a 94-yard punt returned for a touchdown vs. Miami (1/2/11). The previous longest punt return was an 89-yard touchdown return by Mike Haynes vs. Buffalo (11/7/76). Edelman also returned punts for touchdowns vs. Kansas City (11/21/11 - 72 yards) and vs. Indianapolis (11/18/12 - 68 yards). Edelman is now tied for third-most punt return touchdowns in the NFL since 2010.

Most Punt Return Touchdowns/Patriots Career

<mark>4 Julian Edelman</mark>

3 Troy Brown

3 Irving Fryar

2 Mike Haynes

MOST PUNT RETURN TOUCHDOWNS IN THE NFL SINCE 2010 Devin Hester CHI/ATL 7

Devin Hester	CHI/AIL	
Darren Sproles	SD/NÓ/PHI	5
Julian Edelman	NE	4
Patrick Peterson	ARZ	4
Antonio Brown	PIT	4
Tavon Austin	STL	З
Ted Ginn, Jr.	SF/CAR/ARZ	З
Dexter McCluster	TEN	З
Leodis McKelvin	BUF	З
Micah Hyde	GB	З
Travis Benjamin	CLE	3
Marcus Sherels	MIN	З
Dwayne Harris	NYG	З



OFFENSIVE

ANOTHER TEAM RECORD

Edelman had a 47-yard run in the fourth quarter vs. Indianapolis [11/18/12]. It is the longest run ever by a Patriots receiver, topping Troy Brown's 35-yard run vs. Tampa Bay on [9/3/00].

NOT YOUR AVERAGE RETURNER

Edelman has returned 142 punts for 1,697 yards during his career and is tied for first in team history and seventh in NFL history with a 12.0 average.

HIGHEST PUNT RET	URN AVERAGE, PATRIOT	S CAREER
	(20 Returns)	
Dlavon	Dunt Dt Ava	Voon

Player	Punt Rt Avg.	Year
Julian Edelman	12.0	2009-15 (142-1,697)
Mack Herron	12.0	1973-75 (74-888)
Carl Garrett	11.3	1969-72 (43-487)
Wes Welker	10.4	2007-12 (114-1,185)
HIGHEST PUN	T RETURN AVERA	GE IN THE NFL
	(75 Returns)	
<u>Player</u>	Punt Rt Avg.	Year
George McAfee (Chicago)	12.8 (112-1,43	1) (1940-41, 1945-1950)
Jack Christiansen (Detroit)	12.8 (85-1,084) (1951-58)
Claude Gibson (SD/OAK)	12.6 (110-1,38	1) (1961-65)
Bill Dudley (PITT/DEN/WAS)	12.2 (124-1,51	
Rick Upchurch (DEN)	12.1 (248-3,00	8) (1975-83)
Devin Hester (Chicago/Atlanta)	12.1 (290-3,51	5) (2006-present)
Julian Edelman (NE)	12.0 (142-1,69	7) (2009-present)
Desmond Howard (WAS/JAC/GB/OAK/DE		
Billy Johnson (HOU/ATL/WAS	6) 11.8 (282-3,31	7) (1974-88)

FROM STANDOUT QB TO WR

Edelman began his college football career with a year at the College of San Mateo [Calif.] before transferring to Kent State where as a senior he completed 56 percent of his passes (153 of 275 passes for 1,820 yards) with 13 touchdowns. He was also the leading rusher, gaining 1,551 yards on 215 attempts (an average of 7.5 yards per carry) and scoring 13 touchdowns. His offensive numbers broke Kent State's single-season record for total offense set by Joshua Cribbs in 2003. Said head coach Bill Belichick on the versatility of Edelman: "He played the quarterback position in college at Kent State and all the positions really that he's played in the NFL – covering kicks, returning kicks, slot receiver, outside receiver, slot defender – he didn't do any of those things in college. I think that really speaks to his versatility and how much he's grown as a player and how many things he's learned how to do that he really didn't have much experience with in college. I'd say that's pretty unusual, especially to be as competent in them as he is."

EDELMAN'S BIG RETURN

Edelman owns 13 career punt returns of 30 yards or more.

MOST 30-YARD PUNT RETURNS IN PATRIOTS HISTORY

Player	30-yard returns
Troy Brown	14
Julian Edelman	13
Irving Fryar	13
Mike Havnes	13

EDELMAN HITS THE CENTURY MARK

Edelman finished the 2013 season fourth in the NFL with 105 receptions to join Wes Welker (2007-09, 11-12) and Troy Brown (2001) as the only Patriots to reach 100 receptions in a season. Edelman finished eighth in the NFL in 2014 with 92 receptions despite missing the final two games. He joins Troy Brown and Wes Welker as the only Patriots with consecutive 90-catch seasons.

PATRIOTS PLAYERS WITH 100 RECEPTIONS			
Player	Receptions	<u>Season</u>	
Wes Welker	123	2009	
Wes Welker	122	2011	
Wes Welker	118	2012	
Wes Welker	112	2007	
Wes Welker	111	2008	
Julian Edelman	105	2013	
Troy Brown	101	2001	

BEST PUNT RETURN AVERAGE IN A SEASON

Edelman has the two best punt return averages in a single season in New England history. In 2010, Edelman led the AFC and finished second in the NFL with a 15.3 punt return average. Chicago's Devin Hester led the NFL with a 17.1-yard average.

PATRIOTS BEST PUNT RETURN AVERAGE/SEASON

	(MIN. 15 RETURNS)	
PLAYER	PR AVG.	YEAR
Julian Edelman	15.5	2012
Julian Edelman	15.3	2010
Mack Herron	14.8	1974
Troy Brown	14.2	2001

EDELMAN TAKES HIS FATHER'S ADVICE

If there is one thing Julian Edelman has never lacked, it's athletic ability. A dual-threat quarterback at Kent State and former baseball standout in high school, Edelman once wowed Toronto Blue Jays players with his impressive footwork while fielding ground balls in an appearance at batting practice in 2011.

This natural ability may have been overlooked by NFL scouts, who let him fall to the Patriots in the seventh round of the 2009 NFL Draft. Edelman remains focused on the lessons his father, Frank Edelman, taught him at a young age. "I'm still constantly trying to learn," Edelman told *The Boston Herald*. "My dad always put it in my head, when you're green, you're growing, when you're ripe, you're lost. When you're done learning, you're done."



OFFENSIVE Notes

RETURNS PILING UP

Julian Edelman is tied for third place in team history with 142 punt returns.

MOST PUNT RETURNS IN PATRIOTS HISTORY Player Punt Returns

<u>Player</u>	Punt Retu
1. Troy Brown	252
2. Irving Fryar	206
3t. David Meggett	142
<mark>3t. Julian Edelman</mark>	142
5. Wes Welker	114
6. Mike Haynes	111

Edelman is in third place in team history with 1,697 punt return yards.

MOST PUNT RETURN YARDS IN PATRIOTS HISTORY


<u>Player</u>	Punt Return Yards
1. Troy Brown	2,625
2. Irving Fryar	2,055
3. Julian Edelman	1,697
3. David Meggett	1,438
5. Wes Welker	1,185

EDELMAN ECLIPSES 1,000-YARDS

Edelman finished the 2013 season with 1,056 receiving yards to become the 10th Patriots player to register a 1,000-yard season. He finished the 2014 season with 972 yards despite missing the final two games.

1,000-YARD	DECENTING	CEACONIC I		
1.UUU-YARU	RECEIVING	SEASUINS I	NPAIRUIS	HISTURY
.,				

I,UUU-TARD RE	CEIVING SEASONS	IN PATRICIS HISTC
<u>Player</u>	Yards	Season
Wes Welker	1,569	2011
Randy Moss	1,493	2007
Stanley Morgan	1,491	1986
Wes Welker	1,354	2012
Wes Welker	1,348	2009
Rob Gronkowski	1,327	2011
Randy Moss	1,264	2009
Troy Brown	1,199	2001
Rob Gronkowski	1,176	2015
Wes Welker	1,175	2007
Ben Coates	1,174	1994
Wes Welker	1,165	2008
Terry Glenn	1,147	1999
Terry Glenn	1,132	1996
Rob Gronkowski	1,124	2014
Julian Edelman	1,056	2013
Stanley Morgan	1,029	1981
Irving Fryar	1,014	1991
Harold Jackson	1,013	1979
Randy Moss	1,008	2008
Stanley Morgan	1,002	1979





GAROPPOLO FIRSTS

Jimmy Garoppolo saw his first game action at Kansas City (9/29/14) and engineered a 7-play, 81-yard drive that included a 37-yard pass to WR Brandon LaFell before he culminated the drive with a 13-yard touchdown pass to TE Rob Gronkowski.



PATRIOTS JOTES



RECEIVING YARDS RECORD



Rob Gronkowski finished the 2011 season with 1,327 receiving yards, surpassing San Diego's Kellen Winslow's 1980 record of 1,290 receiving yards for most receiving yards in a season by a tight end. Gronkowski [1,176] reached 1,000 yards for the third time in 2015 and had 11 touchdowns in 2015 for his fifth season with 10 or more touchdowns. The 1,176 yards led all tight ends in 2015 and is 10th all-time for a tight end in NFL history.

MOST RECEIVING YARDS BY TIGHT END IN THE NFL

<u>Player</u>	Yards	Year
Rob Gronkowski	1,327	2011
Jimmy Graham (NO)	1,310	2011
Kellen Winslow (SD)	1,290	1980
Tony Gonzalez (KC)	1,258	2004
Todd Christensen (Raiders)	1,247	1983
Jimmy Graham (NO)	1,215	2013
Jackie Smith (STL)	1,205	1967
Tony Gonzalez (KC)	1,203	2000
Pete Retzlaff (PHI)	1,190	1965
Rob Gronkowski	1,176	2015

MOST RECEIVING YARDS BY A PATRIOTS TIGHT END

Player	Yards	Year
Rob Gronkowski	1,327	2011
Rob Gronkowski	1,176	2015
Ben Coates	1,174	1994
Rob Gronkowski	1,158	2015
Rob Gronkowski	1,124	2014
Ben Coates	915	1995
Aaron Hernandez	910	2011
Marv Cook	808	1991
Don Hasselbeck	808	1981

MOST RECEPTIONS BY A PATRIOTS TIGHT END

<u>Player</u>	Rec.	Year
Ben Coates	96	1994
Rob Gronkowski	90	2011
Ben Coates	84	199
Rob Gronkowski	82	2014
Marv Cook	82	1991

GRONKOWSKI JOINS ELITE TE CLUB

Rob Gronkowski eclipsed 1,000 yards receiving and 10+ touchdowns for the third time in his career in 2015 and is the only tight end in NFL history with three 1,000-yard and double-digit TD seasons.

TIGHT ENDS WITH TWO 1,000-YARD RECEIVING AT 10+TD SEASONS				
<u>Player, Team</u>	Season	Rec. Yards	<u>Touchdowns</u>	
Rob Gronkowski, NE	2011	1,327	17	
Jimmy Graham, NO	2011	1,310	11	
Jimmy Graham, NO	2013	1,215	16	
Rob Gronkowski, NE	2015	1,176	11	
Rob Gronkowski, NE	2014	1,124	12	

FIRST TE WITH FIVE 10-PLUS TD SEASONS

Gronkowski is the first tight end in NFL history with five seasons of 10 or more touchdowns after reaching 11 touchowns in 2015.

NFL TIGHT ENDS WITH MOST 10-PLUS TOUCHDOWN SEASONS Gronkowski 5 10-2010, 18 -2011, 11-2012,12-2014, 11-2015)

Rob Gronkowski	5.
Antonio Gates	4
Tony Gonzalez	З
Jimmy Graham	З
Dallas Clark	2
Vernon Davis	2
Shannon Sharp	2
Wesley Walls	2
Julius Thomas	2

MOST 10-PLUS TOUCHDOWN SEASONS / PATRIOTS HISTORY 5 Rob Gronkowski – 2010-12, 2014-15 3 Randy Moss – 2007-09

- 3 Corey Dillon 2004-06
- 2 BenJarvus Green-Ellis 2010-11
- 2 Curtis Martin 1995-96
- 2 Stanley Morgan 1979, 1986

GRONKOWSKI REACHES 1,000

Rob Gronkowski (1,176) reached 1,000 yards in 2015 for the third time in his career. he is one of six NFL tight ends with at least three 1,000-yard seasons. NFL TIGHT ENDS WITH AT LEAST TWO 1,000-YARD SEASONS

Tony Gonzalez	4
Jason Witten	4
Rob Gronkowski	3
Kellen Winslow, Sr.	З
Shannon Sharpe	3
Todd Christensen	3
Antonio Gates	2
Jimmy Graham	2
Ozzie Newsome	2
Greg Olsen	2

TIGHT END TD RECORD

Gronkowski set an NFL record for most touchdowns by a tight end with 18 overall touchdowns in 2011 (17 receiving and 1 rushing).

	MOST TOTAL TDs BY	A TIGHT EN	ID IN A SING	LE NFL SE	ASON
<mark>18</mark>	Rob Gronkowski	NE	2011	(17 pass,	1 rush)
16	Jimmy Graham	NO	2013	(16 pass)	
13	Tyler Éifert	CIN	2015 (′	Ì3 pass) í	
13	Vernon Davis	SF		(13 pass)	
13	Vernon Davis	SF	2009	(13 pass)	
13	Antonio Gates	SD		(13 pass)	

MOST TD RECEPTIONS BY A TIGHT END IN A SINGLE NFL SEASON

17	Rob Gronkowski	NE	2011
16	Jimmy Graham	NO	2013
13	Tyler Éifert	CIN	2015
13	Vernon Davis	SF	2013
13	Vernon Davis	SF	2009
13	Antonio Gates	SD	2004



Gronkowski now has 65 career touchdown receptions, third all-time by a tight end.

MOST TOUCHDOWN RECEPTIONS BY AN NFL TIGHT END

<u>Player</u>	<u> Total Career TDs</u>
Tony Gonzalez	111
Antonio Gates	104
Rob Gronkowski	65
Shannon Sharpe	62
Jerry Smith	60
Jason Witten	60
Vernon Davis	55



PATRIOTS OFFENSIVE NOTES

FIRST TIGHT END TO SCORE A RUSH TD

Gronkowski scored a 2-yard touchdown on a lateral from Tom Brady in the third quarter vs. Indianapolis (12/4/11), becoming the first tight end in Patriots history to score a rushing touchdown. Gronkowski is the first NFL tight end to score a rushing touchdown since Tennessee's Bo Scaife had a 31-yard scoring run against Baltimore on Nov. 12, 2006. He is the first tight end since the 1970 merger to have two receiving touchdowns and a rushing touchdown in the same game.

SPECIAL CONNECTION

Rob Gronkowski and Tom Brady have connected on 64 touchdown passes, the most TD connections in Patriots history.

THE MOST TD CONNECTIONS IN PATRIOTS HISTORY

<u>Quarterback</u>	Player	TD Connections
Tom Brady	Rob Gronkowski	<mark>64</mark>
Drew Bledsoe	Ben Coates	45
Tom Brady	Randy Moss	39
Steve Grogan	Stanley Morgan	39



DIVIDE AND GRONK-ER

Rob Gronkowski has 66 career touchdowns overall (65 receiving, 1 rushing), which ranks second in team history to the 68 total touchdowns by Stanley Morgan. He stands alone with the most TDs by a Patriots tight end.

MOST CAREER TOUCHDOWNS BY A PATRIOTS PLAYER

MOOT OATLETTTO	
<u>Player</u>	<u>Touchdowns</u>
1. Stanley Morgan	68 (67 rec, 1 ret)
2. Rob Gronkowski	i 66 (65, rec, 1 rush)
3. Ben Coates	50
4. Randy Moss	50
5. Sam Cunninghar	n 49
6. Jim Nance	46
7. Tony Collins	44
•	

MOST TOUCHDOWN RECEPTIONS BY A PATRIOTS PLAYER

Player	Touchdowns
1. Stanley Morgan	67
2. Rob Gronkowski	65
2. Ben Coates	50

2. Randy Moss 50

MOST RECEIVING TOUCHDOWNS BY A PATRIOTS TIGHT END

<u>Player</u>	TD	Years
Rob Gronkowski	65	2010-Present
Ben Coates	50	1991-99
Russ Francis	28	1975-80, 87-88
Ben Watson	20	2004-09

BRADY TO GRONK ON REPEAT

THE MOST TD CONNECTIONS BETWEEN A QB AND A TE IN NFL HISTORY Quarterback Tight End Team **TD Connections** Philip Rivers Antonio Gates San Diego 77 Tom Brady Rob Gronkowski **New England** 64 Jimmy Graham New Orleans Drew Brees 51 Drew Bledsoe Ben Coates New England 45 Peyton Manning Dallas Clark Indianapolis 44 Sonny Jurgensen Washington 43 Jerry Smith Dan Fouts Kellen Winslow San Diego 41 Shannon Sharpe 41 John Elway Denver Ben Roethlisberger Heath Miller Pittsburgh 41 BRADY TO GRONK - 9TH PLACE ALL-TIME **Quarterback** Receiver Touchdown Connections Peyton Manning 112 Marvin Harrison Steve Young 85 Jerry Rice Dan Marino Mark Clayton 79 Philip Rivers Antonio Gates 77 Drew Brees Marques Colston 72 Reggie Wayne 67 Peyton Manning Jim Kelly Andre Reed 65 Tom Brady Rob Gronkowski 64 Johnny Unitas Raymond Berry 63 Brett Favre Antonio Freeman 57

GRONK REACHES 5,000 YARDS

Gronkowski (5,555) became the seventh Patriots player to reach 5,000 yards. He reached 5,000 yards in his 72nd NFL game to become the second fastest tight end to reach 5,000 yards. Kellen Winslow reached 5,000 yards in his 69th NFL game.

GRONKOWSKI SETS TEAM RECORD

Gronkowski has 5,555 career receiving yards and moved past Ben Coates (5,471) for the most receiving yards by a tight end in Patriots history. Overall, Gronkowski is fifth in team history. Irving Fryar is fourth with 5,726 yards.



OFFENSIVE

300 RECEPTIONS FOR GRONK

TE Rob Gronkowski (380) is one of 10 Patriots players to reach 300 career receptions and is currently sixth on the Patriots reception list. Kevin Faulk is fifth with 431 receptions.

THREE STRAIGHT 10-TD SEASONS

Gronkowski had three straight 10-touchdown seasons [10 in 2010, 18 in 2011 and 11 in 2012]. Gronkowski joins Randy Moss (2007, 2008 and 2009) and Corey Dillon (2004, 2005, 2006) as the only Patriots with three straight 10-plus touchdown seasons. He is the first Patriots with five 10-plus touchdown seasons overall after reaching 11 touchdowns in 2015. **CONSECUTIVE 10-PLUS TD SEASONS / PATRIOTS HISTORY**

3 Rob Gronkowski - 2010, 2011, 2012

3 Randy Moss – 2007, 2008, 2009 3 Corey Dillon – 2004, 2005, 2006

2 BenJarvus Green-Ellis - 2010, 2011

2 Curtis Martin - 1995, 1996

MOST 10-PLUS TOUCHDOWN SEASONS / PATRIOTS HISTORY

5 Rob Gronkowski – 2010, 2011, 2012, 2014 and 2015

3 Randy Moss – 2007, 2008, 2009 3 Corey Dillon – 2004, 2005, 2006 2 BenJarvus Green-Ellis – 2010, 2011 2 Curtis Martin – 1995, 1996

2 Stanley Morgan – 1979, 1986

DOUBLE-DIGIT TD SEASONS

Gronkowski is the first tight end in NFL history to have three straight 10-plus touchdown seasons.

CONSECUTIVE 10-PLUS TD SEASON BY A TE/NFL HISTORY

<mark>3 Rob Gronkowski</mark> 2 Antonio Gates

10 in 2010, 18 in 2011, 11 in 2012 13 in 2004 and 10 in 2005

60 TD CLUB

Rob Gronkowski became the fifth NFL tight end with 60 career touchdowns (65 receiving and 1 rushing). He reached the feat in just 70 games, the fastest among all tight ends that have 60 career touchdowns.

NFL TIGHT ENDS WITH AT LEAST 60 TOUCHDOWNS

<u>Player</u>	Total Career TDs	<u>Games to 60 TDs</u>
Tony Gonzalez	111	154
Antonio Gates	103	110
Rob Gronkowski	66	70
Shannon Sharpe	62	199
Jerry Smith	60	151
Jason Witten	60	207

GRONKOWSKI IS STREAKING

Gronkowski has caught at least one pass in all 80 regular-season games that he has played in his career. The only game that Gronkowski has played in at the NFL level where he did not have at least one reception was the 2012 AFC Divisional Playoff game vs. Houston when he left the game in the first quarter with an injury.

LONGEST CURRENT STREAKS OF CONSECUTIVE GAMES WITH A RECEPTION BY TIGHT ENDS 119 Jason Witten (Dallas) 80 Rob Gronkowski (New England)

GRONK THIRD FASTEST 60 TD REC.

Rob Gronkowski became the third fastest player in NFL history to total at least 60 receiving touchdowns, reaching the milestone in his 71st career regular season game. Gronkowski is the fastest tight end to reach the milestone.

PLAYERS TO REACH 60 CAREER TOUCHDOWN CATCHES IN THE FEWEST GAMES

<u>Player</u>	Team	Fewest Games to 60 Rec.TDs
Lance Alworth	San Diego	64
Jerry Rice	San Francisco	69
Rob Gronkowski	Patriots	71
Tommy McDonald	Philadelphia	75
Bob Hayes	Dallas	78
Randy Moss	Minnesota	78

GRONK NETS 20TH 100-YD GAME

Gronkowski matched his personal best with five 100-yard games in 2015. He also had five in 2011. The Patriots record for most 100-yard games in a season is nine by Randy Moss (2007) and Stanley Morgan (1986). The NFL record for most 100-yard games in a season by a tight end is six by Tony Gonzalez (2004 and 2000) and Jimmy Graham (2013).

MOST 100-YARD RECEIVING GAMES IN PATRIOTS HISTORY

Stanley Morgan	38
Wes Welker	28
Rob Gronkowski	20
Randy Moss	18

MOST 100-YARD GAMES BY A PATRIOTS TIGHT END

<u>Player</u>	100-Yard Games
Rob Gronkowski	20
Ben Coates	9

MOST 100-YARD GAMES BY A TIGHT END IN NFL HISTORY

<u>Player</u>	<u>100-Yard Games</u>
Tony Gonzalez	31
Kellen Winslow	24
Jackie Smith	22
Antonio Gates	21
Rob Gronkowski	20
Jason Witten	20
Shannoin Sharpe	19

GRONK GOES OVER 100 AGAIN

Gronkowski matched his personal best with five 100-yard games in 2015. He also had five in 2011. The NFL record for most 100-yard games in a season by a tight end is six by Tony Gonzalez (2004 and 2000) and Jimmy Graham (2013). The Patriots record for most 100-yard games in a season is nine by Randy Moss (2007) and Stanley Morgan (1986).

MOST 100-YARD RECEIVING GAMES IN A SINGLE SEASON BY A TE

<u>Player</u>	S eason	100-Yard Games
Tony Gonzalez	2004	6
Tony Gonzalez	2000	6
Jimmy Graham	2013	6
Rob Gronkowski	2015	5
Rob Gronkowski	2011	5

MOST TD CATCHES BY A PATS TE

MOST TD CATCHES IN A SEASON BY A PATRIOTS TE								
<u>Player</u>	Year	Rec	Yds	Avg	Lg	TD		
Rob Gronkowski	2011	90	1327	14.7	52t	17		
Rob Gronkowski	2014	82	1,124	13.7	46t	12		
Rob Gronkowski	2015	72	1,176	16.3	76T	11		
Rob Gronkowski	2012	55	790	14.4	41	11		
Rob Gronkowski	2010	42	546	13	28	10		
Ben Coates	1996	62	682	11	84t	9		
Ben Coates	1996	62	682	11	84t	5		

Gronkowski finished the 2011 season with 90 receptions, posting the 15th season with 90 or more receptions by a tight end in NFL history



OFFENSIVE

SECOND TO ONE

Gronkowski finished the 2011 season with 18 overall touchdowns (17 receiving, 1 rushing), passing Curtis Martin (17 overall in 1996) for the second highest single-season total in Patriots history.

PATRIOTS RECORD BOOK / MOST TOUCHDOWNS IN A SEASON

<u>Player</u>	Season	TDs
Randy Moss	2007	23
Rob Gronkowski	2011	<mark>18</mark>
Curtis Martin	1996	17

FINDING A WAY TO SCORE

Rob Gronkowski has the highest touchdown per reception percentage in NFL history among players with at least 200 receptions and 50 touchdowns since the 1970 merger.

<u>Player, Team</u>	Rec	TD	Pct
Rob Gronkowski, New England	380	65	17.1
Mike Quick, Philadelphia	363	61	16.8
Wesley Walker, New York Jets	438	71	16.2
Randy Moss, MIN, OAK, NE, TEN, SF	982	156	15.9

SCORING EARLY AND OFTEN

Gronkowski has 66 touchdowns in 79 career games through five seasons, averaging 0.835 touchdowns per game, which is good for the eighth highest touchdown per game rate in NFL history.

MOST TDS PER GAME (MIN: 50 GAMES)			
<u>Player</u>	TDs	Games	Rate
Jim Brown	126	118	1.068
LaDainian Tomlinson	162	170	0.953
Steve Van Buren	77	83	0.928
Shaun Alexander	112	123	0.911
Don Hutson	105	116	0.905
Arian Foster	68	76	0.895
Adrian Peterson	102	120	0.850
Rob Gronkowski	66	80	0.825

ALL-PURPOSE PLAYER

In 2011, Gronkowski became the second tight end in NFL history to rush for a touchdown, catch a touchdown, record a tackle and return a kickoff in the same season. Bo Scaife was the first to accomplish the feat in 2006 with Tennessee.

IN GOOD COMPANY

In 2011, Rob Gronkowski joined Dallas Clark, Jimmy Graham, Tony Gonzalez and Todd Christensen, as the only tight ends in NFL history with 90-plus receptions, 1,000-plus yards and 10-plus touchdown receptions in a single season. TIGHT ENDS WITH 90-PLUS RECEPTIONS, 1000-PLUS YARDS AND 10-PLUS TOUCHDOWNS IN A SEASON

<u>Player</u>	Rec.	Yards	TDs	Year
Rob Gronkowski (NE)	90	1,327	17	2011
Jimmy Graham (NO)	99	1,310	11	2011
Dallas Clark (IND)	100	1,106	10	2009
Tony Gonzalez (KC)	96	1,058	10	2008
Todd Christensen (LAR)	92	1,247	12	1983

MOST TDS SINCE 2010

Gronkowski's 65 touchdown receptions since the start of the 2010 season are the most in the NFL. His 66 overall touchdowns during that time are also the most, in front of Arian Foster (65) and Marshawn Lynch (65).

	CHDUVVIN RECEPTIONS SINCE 2010
Player	Touchdowns
Rob Gronkowski	65
Calvin Johnson	62
Dez Bryant	59
Brandon Marshall	54
Jimmy Graham	53
MOST TOUCHDOWN	IS RECEPTIONS BY A TIGHT END SINCE 2010
Player	Touchdowns
Rob Gronkowski	65 65
Jimmy Graham	53
Antonio Gates	45
Greg Olsen	34
Vernon Davis	33
Jason Witten	33
Tony Gonzalez	29

END ZONE DOUBLE DOWN

29

Gronkowski's seven games with two or more touchdowns in 2011 are an NFL record for a tight end. Antonio Gates (San Diego in 2004) and Jerry Smith (Washington in 1967) each had four two-touchdown games. Gronkowski has 14 such games in his NFL career.

MOST GAMES WITH 2+ TD RECEPTIONS/SEASON

8	Randy Moss (Patriots)	2007
7	Rob Gronkowski (Patriots)	2011
7	Cris Carter (Minnesota)	1995
7	Jerry Rice (San Francisco)	1987

FOUR 3+ TD GAMES

With his three touchdowns against Pittsburgh (9/10/15), Gronkowski tied the Patriots record for most games with three or more touchdowns (4). His four three-touchdown performances are also most in the NFL since 2010.

MOST GAMES WITH THREE OR MORE TDS (REGULAR SEASON)

- 4 Rob Gronkowski
- 4 Randy Moss

Julias Thomas

- 2 Billy Lott
- 2 Curtis Martin
- 2 Larry Garron
- 2 Sam Cunningham

MOST THREE-TD GAMES SINCE 2010

<u>Player</u>	Team	Games with three or more	Rec. TDs.
Ron Gronkowski	Patriots		4
Victor Cruz	NY Giants		2
Vincent Jackson	San Diego,T	ampa Bay	2
Brandon Marshall	Miami, Chica	ago, NY Jets	2
Jordy Nelson	Green Bay		2
Demaryius Thomas	Denver		2



PATRIOTS OFFENSIVE NOTES

ALL IN THE FAMILY

Gronkowski grew up playing football against his brothers in the backyard. Two of his brothers have NFL playing experience. Dan Gronkowski, finished the 2011 season with Cleveland after spending part of the season with the Patriots. He also spent time with Detroit (2009) and Denver (2010). Chris was with San Diego in 2013 after spending 2012 with Denver, 2010 with Dallas and 2011 with Indianapolis. The youngest Gronkowski brother, Glenn, is a rookie on the Buffalo Bills. The Gronkowskis are among 23 different sets of three brothers to have played in the NFL and join nine other families with at least three brothers in the NFL playing at the same time.

Family	Brothers	Yr. in NFL at Same Time
Gronkowski	Rob, Dan, Chris	2010-2011
Baldinger	Brian, Gary, Rich	1986-88, 90-92
Browner	Joey, Keith, Ross	1984-87
Olsen	Merlin, Phil, Orrin	1976
Saul	Rich, Bill, Ron	1970
Richardson	Gloster, Tom, Willie	1969
Rooney	Bill, Cobb, Joe	1924-27
Kinderdine	Hobby, Shine, Walt	1924
Nesser	Al, Frank, Fred, John	, Phil, Ted 1921



LIKE FATHER LIKE SON

Matthew Slater is one of 10 sons of Hall of Fame members to be drafted in NFL history.

HALL OF FAME FATHERS WITH SONS DRAFTED IN THE NFL Jackie Slater (class of 2001) - son, Matthew Slater (NE)

Bobby Bell (class of 1983) – son, Bobby Bell (NYJ)

Bobby Bell (class of 1983) – son, Bobby Bell (NYJ) Tony Dorsett (class of 1994) – son, Anthony Dorsett (HOU) Bob Griese (class of 1990) – son, Brian Griese (DEN) Russ Grimm (class of 2010) – son, Cody Grimm (TB) Howie Long (class of 2000) – son, Chris Long (STL) son, Kyle Long (CHI)

Bruce Matthews (class of 2007) – son, Jake Matthews (ATL) Don Shula (class of 1997) – son, Mike Shula (TB) Kellen Winslow (class of 1995) – son, Kellen Winslow (CLE)

ALL-STAR COMBINATION

Matthew Slater was voted to his fifth straight Pro Bowl in 2015. His father, Jackie Slater, went to seven Pro Bowls. The Slater family's 12 combined Pro Bowls are the second most among father-son contingents to have been voted to at least one Pro Bowl each.

MOST FATHER AND SON PRO BOWL SELECTIONS

<u>Players</u>	Pro Bowls
Archie (2), Peyton (14) and Eli Manning (3)	19
Jackie (7) and Matthew Slater (5)	12

ELECTED TEAM LEADER

Patriots wide receiver Matthew Slater has been named to five straight Pro Bowls (2011-15) for his special teams work, but perhaps more revealing of his value to New England is the fact that he was elected a captain by his teammates for the fifth straight season in 2015.

The special teams ace was willing to share his advice on being a great captain with high school football players in a story published by *The Boston Globe*. "I think first and foremost, you have to be able to put others before yourself. Being a captain and leadership is about serving, and to me, that means a great deal of sacrifice – putting aside personal agendas for the greater common goal. Leadership is equated with sacrifice. I think you have to be willing to do whatever it takes for the unit to succeed. I think you need to lead by example. A lot of times, it's about what you do, not what you say."

SLATER'S EMERGENCE WAS SPECIAL

Bill Belichick acknowledged Matthew Slater's role as a gunner on special teams: "Matt is one of the best in the league," Belichick said. "Any time the punt return team has to double somebody, that makes it one less guy they can use somewhere else in the return. He almost always draws two guys out there unless they're in an eight-man rush. Most of the time, there's two guys out there — fourth-and-short, where they're trying to protect the box — but he draws a lot of double teams, and deservedly so. He does an outstanding job of covering punts."



WHITE HAS CAREER DAY

James White set career highs with 10 receptions and 115 receiving yards vs. Philadelphia (12/6/15). White's 115 receiving yards are the second-highest such total for a Patriots running back since the 1970 AFL-NFL merger, trailing only Shane Vereen's team-record 153 receiving yards vs. Cleveland on Dec. 8, 2013. White's 10 catches are the third highest such total of the Bill Belichick era for a running back (since 2000), trailing only Shane Vereen's club record 12 catches vs. Cleveland on Dec. 8, 2013, and Kevin Faulk's 11 catches vs. Tampa Bay on Sept. 3, 2000.

PATRIOTS HISTORY / MOST RECEIVING YARDS IN A GAME BY A RUNNING BACK

Player	Date	Opp	Rec
Shane Vereen	12/8/2013	Cle	153
Dick Christy	11/4/1960	Oak	124
Joe Johnson	11/25/1960	Hou	123
James White	12/6/2015	Phi	115
Larry Garron	12/11/1966	Hou	113
Tony Collins	10/27/1985	TB	109
Kevin Faulk	11/10/2002	Chi	109
Kevin Faulk	11/23/2003	Hou	108
Billy Lott	10/22/1961	Buf	108

PATRIOTS HISTORY / MOST RECEPTIONS IN A GAME BY A RUNNING BACK

<u>Player</u>	Date	Opp	Rec
Shane Vereen	12/8/2013	CLV	12
Tony Collins	11/29/1987	PHI	11
Kevin Faulk	9/3/2000	TB	11
Leroy Thompson	11/13/1994	MIN	11
James White	12/6/2015	PHI	10
Tony Collins	11/16/1986	LA Rams	10
Tony Collins	9/28/1986	DEN	9
Kevin Faulk	12/29/2002	MIA	9



DEFENSIVE



JAMIE COLLINS' JOURNEY



The road to the NFL has been anything but easy for linebacker and 2013 second-round draft pick Jamie Collins. The youngest of five siblings growing up in Meadville, Miss., Collins lost both of his parents when he was six years old and was raised by one of his sisters, who was in her mid 20s.

Collins turned to football as an outlet to help him through the tough times. "It means a lot. It's my living." Collins told *The Boston Herald.* "It kept me on track." Collins' resiliency in dealing with adversity has made a lasting impact on fellow Mississippi native and former Patriots RB Stevan

Ridley, who grew up 30 miles west of Meadville in Natchez, Miss., and got to know Collins through a family friend. "What I've known about him, he really has been a strong person," Ridley told the *Herald*. "Anybody that's gone through the things that he's gone through and can still find a way to be successful on the football field, you have to be mentally tough. That's what he's kind of done as a teammate here. He's come in here and accepted his role and did a pretty good job as a rookie."

COLLINS RECORDS FIRST INT

LB Jamie Collins intercepted a Kyle Orton pass in the win at Buffalo (10/12/14), marking his first regular-season interception. He had his second of the year at the Jets on Dec. 21, 2014. His first career pick came in the 2013 AFC Divisional Playoff vs. Indianapolis (1/11/14).

COLLINS SETS CAREER HIGH

LB Jamie Collins set a career high with 2 1/2 sacks in the win at Buffalo on Sept. 20, 2015. It was his second career multi-sack game. He registered his first NFL two-sack game at San Diego (12/7/14).

TEAM LEADER

Collins had a standout second season in 2014. He led the team in total tackles (109), forced fumbles (4) and fumble recoveries (2), and tied for the team lead in interceptions (2).

COLLINS BLOCKS FIRST XP SINCE 2008

LB Jamie Collins blocked a fourth quarter extra point at Indianapolis (10/18/15). It was the Patriots first blocked extra point since Vince Wilfork blocked a PAT at Oakland on Dec. 14, 2008. It is Collins' second blocked kick. He blocked a field goal attempt vs. Miami on Dec. 14, 2014.





MAKING THE OLYMPICS



On July 18, Nate Ebner was selected to the 2016 U.S. Olympic Rugby squad and after he was given an excused leave of absence from his football obligations in Foxboro, suited up for Team USA in Rio de Janeiro in August. The Dublin, Ohio native was introduced to the sport of rugby around the age of six and developed a passion and a talent that stemmed from his father and role model, Jeff Ebner, who played the game at the University of Minnesota. Nate did not play football in high school but was a two-time MVP of the USA Rugby team at the Junior World Cup and a standout on the U19 and U20 national teams.

Although his parents were divorced, Nate and his father remained very close. "We were super tight," Nate told the Boston Globe. "I would put my fatherson relationship against anyone's. He taught me how to be a man." The two often spent time working together at the family's auto reclamation business, Ebner & Sons in Springfield, Ohio, and would also train in the gym together behind the motto, "Finish Strong," - a message Jeff always preached to his son.

Nate played rugby at Ohio State during his first two years of college, but as an All-American on the school's club team, he decided to walk on to the Buckeyes football team and finish his career with his sights set on reaching the NFL.

WON CHAMPIONSHIP/OLYMPIANS				
Player	Olympics	Event/ Results	Pro Football Champs.	
Jim Thorpe	Stockholm 1912	Pentathlon, decathlon	1916, 17, 1919	
		2x Gold Medal	w/ Canton Bulldogs	
Jack Torrance	Berlin 1936	Shot put. Placed 5th	1940 w/ Chicago Bears	
Clyde Scott	London 1948	110 hurdles, Silver Medal	1948, 1949	
			w/ Philadelphia	
<mark>Bob Hayes</mark>	1964 Tokyo	100m, 4x100m relay	1971 Super Bowl w/ Dallas	
		2xew Gold Medal	· · ·	
Michael Carter	1984 Los Angeles	Shot put, Silver Medal	1985, 1989, 1990	
		•	SBs w/ San Francisco	
James Trapp	1992 Barcelona	4x100, alternate	2000 SB w/ Baltimore	
Nate Ebner	2016 Rio	U.S. Rugby team	2014 SB w/ New England	



WEARING BRUSCHI'S JERSEY #54

As a first round draft pick, Dont'a Hightower is used to high expectations. Hightower went to training camp with jersey #45 but was switched to jersey #54 prior to the start of his rookie year in 2012. Former LB Tedy Bruschi wore #54 for 13 seasons.

Hightower understands the importance of the number and hopes to live up to its legacy. "I definitely feel honored to be able to wear this number," Hightower said. "I've read that Tedy didn't want it to be retired and he hoped another



linebacker would come in and be able to wear this number and be able to play as well. I feel honored. Tedy was a great player, and he means a lot to this organization. I'm definitely proud to be able to wear this number."





HIGHTOWER HAS A CAREER FIRST

LB Dont'a Hightower registered his first career two-sack game at Minnesota [09/14/14].

HIGHTOWER SETS CAREER HIGH

LB Dont'a Hightower registered a 9-yard sack of Green Bay QB Aaron Rodgers [11/30/14] in the second quarter to set a career high with $4\frac{1}{2}$ sacks in 2014. He finished the year with six. His previous best was four sacks as a rookie in 2012



DOUBLE TROUBLE: DB DEVIN McCOURTY

After being selected by the Patriots in the first round of the 2010 NFL Draft, DB Devin McCourty became part of a select group in league history. Mc-Courty's identical twin brother, Jason, is a cornerback with Tennessee, selected in the sixth round of the 2009 NFL Draft. The two are the 12th set of twins to play in the NFL. Devin redshirted for the 2005 season and therefore was a year behind his brother in eligibility. McCourty is the second twin to suit up for the Patriots, after CB Kato Serwanga was a member of the team from 1998-2000. His twin brother, Wasswa, played for San Francisco and Minnesota from 1999-2001. According to McCourty's mother, the two can only be told apart by tiny scars on their faces left by chickenpox. The McCourty twins are one of two active sets of twins playing in the NFL.

Current Twins Playing in the NFL

Devin (NE) and Jason McCourty (TEN) Maurkice (PIT) and Mike Pouncey (MIA)

McCOURTY GOES LONG

Devin McCourty had a 104-yard kickoff return for a touchdown vs. N.Y. Jets (10/21/12), the second longest kickoff return in team history. Ellis Hobbs has the longest in team history with a 108-yard return for a touchdown at N.Y. Jets on Sept. 9, 2007. He was named AFC Special Teams Player of the Week for his performance.

Longest Kickoff return in Patriots History

Ellis Hobbs	108TD at New York Jets (9-9-07)
Devin McCourty	104TD vs. New York Jets (10-21-12)

IN GOOD COMPANY

Devin McCourty earned Associated Press All-Pro Second Team honors at safety in 2013. He also earned Second Team All-Pro Honors as a rookie in 2010 when he played cornerback. McCourty joins Pro Football Hall of Famers Rod Woodson and Ronnie Lott as the only NFL players to earn All-Pro honors at both safety and cornerback.



A NOSE FOR THE FOOTBALL



Ninkovich has more opponent fumble recoveries (14) over the last six seasons (2010-2015) than any other NFL player. J.J. Watt is second during that time with 12 opponent fumble recoveries.

CAREER DAY IN BUFFALO

Ninkovich finished with a three-sack game for the first time in his career in the win at Buffalo (10/12/14), He has had two two-sack performances - vs. Miami (1/2/11) and at Carolina (11/18/13).

WHERE DID HE COME FROM?

Rob Ninkovich's journey to the Patriots was not easy. He entered the league as a fifth-round pick by the Saints in 2006 and was waived four times by New Orleans and Miami before landing in New England on Aug. 2, 2009. He spent the 2009 offseason trying to make the New Orleans team as a long snapper. Before coming to the Patriots, he had appeared in just eight games over three seasons. He doubled that total in his first year in New England, appearing in 15 games in 2009 and his role on the team has grown since, earning a starting role at linebacker in 2010 and 2011 before moving to a starting role on the defensive line in 2011.

CRAZY EIGHTS

Ninkovich had eight sacks in three consecutive seasons from 2012-14, becoming the first Patriots player to have at least eight sacks in three consecutive seasons since Pro Football Hall of Famer Andre Tippett achieved the feat from 1985-87 (1985, 16½, 1986, 9½ and 1987, 12½).

NINKOVICH SCORED AS A TE IN COLLEGE

Ninkovich played some at tight end in college at Purdue and caught two touchdown passes with a 2-yard touchdown pass from Buffalo QB Kyle Orton and a 1-yard touchdown pass from former New York Giants and Indianapolis QB Curtis Painter.



DEFENSIVE

DB LOGAN RYAN AND DB DURON HARMON

CLASSMATES REUNITE IN NEW ENGLAND

Defensive backs Logan Ryan and Duron Harmon are used to working together. Ryan and Harmon began their college football careers together as members of the same recruiting class at Rutgers University and developed a close friendship during their four years in Piscataway, N.J. As fate would have it, Ryan and Harmon would begin their NFL journeys together as well when the Patriots selected the two defensive backs just eight picks apart in the third round of the 2013 NFL Draft.

Reunited once again, the former Scarlet Knights are excited and eager to make their mark, just as they did at Rutgers. "We talked before the draft and said how good it would be to play on the same team again, and for it to happen again, it's exciting and it's a blessing," Harmon told *The Boston Globe.* "It's great [we're contributing], because at the end of the day you want to play, and to contribute to a team like this, it's fun."

RYAN RETURNS... TO SCHOOL

When Logan Ryan decided to leave Rutgers and enter the NFL Draft after his redshirt junior season in 2012, he made a promise to his parents that after his rookie year, he would return to school and earn his degree.

Ryan kept his promise and graduated in the spring of 2014 with a degree in labor relations and a minor in psychology.

"I committed to Rutgers, not only as a football player, but as a student, so I was going to make sure I finished that end too," Ryan told NJ.com.

"It's a big accomplishment in my life. I held my word to my parents and stuck with it and I'm fortunate. It took a lot of work, but I was able to go back and finish and walk in graduation."

RYAN'S FIRST PICK FOR SIX

Ryan returned his first NFL interception 79 yards for a touchdown N.Y. Jets on Oct. 20, 2013. The last Patriots player to return their first career interception for a touchdown was Kyle Arrington in 2010. The last rookie Patriots player to return their first career interception for a touchdown was James Sanders in 2005:

PATRIOTS PLAYERS TO RETURN THEIR FIRST CAREER INT FOR A TD

Season	Player	INT TD Yds
2013	Logan Ryan	<mark>79</mark>
2010	Gary Guyton	59
2010	Kyle Arrington	36
2005	James Sanders	39
2003	Asante Samuel	55
1999	Andy Katzenmoyer	59
1996	Willie McGinest	46
1992	Chris Singleton	82
1967	John Charles	35
1963	Jim Hunt	78
1961	Don Webb	27

LOGAN RYAN THE BALL HAWK

Logan Ryan intercepted his fourth pass of 2015 vs. Washington (11/08/15). He is tied for the fourth-most interceptions by a cornerback since 2013.

MOST INTERCEPTIONS BY A CORNERBACK SINCE 2013

<u>Player</u>	Interceptions
Richard Sherman	14
Brent Grimes	13
Trumaine Johnson	13
Logan Ryan	11
Aqib Talib	11





PATRIOTS **SPECIAL TEAMS** NOTES



CONSECUTIVE EXTRA POINTS

Stephen Gostkowski is first in NFL history for most consecutive extra points made in the regular season..

Most Consecutive (Kicking) PATS

100000000	Secure (Nicking) FATO
<mark>463</mark>	Stephen Gostkowski, NE, 2006-15
422	Matt Stover, BAL, IND1996-2009
371	Jason Elam, DEN, 1993-2002
371	Jeff Wilkins, STL, 1999-2007
360	Jay Feely, ATL, NYG, MIA, NYJ, ARZ, CHI, 2002-14



FRANCHISE SCORING LEADER

K Stephen Gostkowski became the Patriots all-time leader in points, passing Adam Vinatieri in 2014.

Player	Points
Stephen Gostkowski	1,330
Adam Vinatieri	1,158
Gino Cappelletti	1,130

FEAM FG RECORD

Stephen Gostkowski moved past Adam Vinatieri (263) to become the Patriots all-time leader with 276 career field goals.

MOST FIELD GOALS IN PATRIOTS	HISTORY
Stephen Gostkowski	276
Adam Vinatieri	263
Gino Cappelletti	176
John Smith	128

EVEN STEPHEN

Gostkowski has connected on 87.3 percent of his regular-season field goal attempts in his career, the best percentage in Patriots history. Additionally, Gostkowski's 87.3 field goal percentage is third-best among NFL kickers alltime. (Minimum 100 field goals)

PATRIOTS ALL-TIME LEADERS / FIELD GOAL PCT.

	(Minimum	50 Attempts)		
<u>Player</u>	Years	FGM	FGA	Pct.
Stephen Gostkowski	2006-15	276	316	.873
Adam Vinatieri	1996-05	263	321	.819
Matt Bahr	1993-95	55	72	.764

NFL ALL-TIME LEADERS / FIELD GOAL PCT.

	(Min	imum 50 Attempts	5)	
<u>Player</u>	Years	FGM	FGA	Pct.
Dan Bailey	2011-15	144	159	90.6
Justin Tucker	2012-15	130	148	87.8
Stephen Gostkowski	2006-15	276	316	87.3
Steven Hauschka	2008-15	158	182	86.8
Mike Vanderjagt	1998-06	230	266	86.5
Nate Kaeding	2004-12	181	210	86.2
Rob Bironas	2005-13	239	279	85.7
Shayne Graham	2001-15	277	324	85.5
Robbie Gould	2005-15	276	323	85.4
Blair Walsh	2012-15	121	142	85.2
Matt Bryant	2002-15	300	353	85.0

DISTANCE



Stephen Gostkowski has made 77.3 percent of his field goals (17-for-22) from 50 yards or more, converting the highest percentage of 50-plus yard field goal attempts in NFL history (minimum 15 attempts).

עובאד הבינים המאות הבמבות וואמים המאות המעועים

Player	FGM	FGA	PCt.
Stephen Gostkowski	17	22	77.3
Matt Prater	29	38	76.3
Don Bailey	21	29	72.4

NFL SCORING LEADER

Stephen Gostkowski finished first in the NFL in 2015 with 151 points. Gostkowski has led the NFL in scoring for four straight seasons and is the first NFL player with four seasons of 150 or more points.

Patriots Record for Most Points in a Season

- 158 Stephen Gostkowski, 2013
- 156 Stephen Gostkowski, 2014
- Gino Cappelletti, 1964 (includes 7 TDs) 155
- 153 Stephen Gostkowski, 2012
- 151 Stephen Gostkowski, 2015
- Stephen Gostkowski, 2008 148
- Gino Cappelletti, 1961 147
- 143 Stephen Gostkowski, 2011

NFL Record for Most Points by a Kicker

- 166 David Akers (SF) in 2011
- 164 Gary Anderson (MIN) in 1998
- 163 Jeff Wilkins (STL in 2003
- 161 Mark Moseley (WAS) in 1983
- 158 Stephen Gostkowski (NE) in 2013
- 157 Mike Vanderjagt (Indianapolis) in 2003
- Stephen Gostkowski (NE) in 2014 156
- 153 Stephen Gostkowski (NE) in 2012
- 151 Stephen Gostkowsk (NE) in 2015

1,000-POINT BENCHMARK

Stephen Gostkowski (1,330) reached the 1,000 point mark in only his 119th career game. He is the only kicker in NFL history to reach 1,000 career points in less than 120 career games played.

KICKERS TO REACH 1,000 POINTS IN FEWEST GAMES:
--

Player	Points	Games
Stephen Gostkowski	1,009	119
Mike Vanderjagt	1,004	126
Jason Elam	1,003	132
Ryan Longwell	1,002	136
Jan Stenerud	1,002	136

GOSTKOWSKI EXTENDS TEAM MARK

Gostkowski has scored at least one point in 139 games, a franchise record. He set the new record in a win vs. Denver on Nov. 24, 2013. ate Depend for Most Conceptive Comes (

Patriots	Record for Most Consecutive Games Scored
139	Stephen Gostkowski (12/17/06- present)

Adam Vinatieri (11/24/96-12/29/02) 101

John Smith (09/28/75-10/02/80)



101

k



SPECIAL TEAMS

FIVE-TIME LEAGUE LEADER

Gostkowski led the NFL in scoring for the fourth straight season in 2015. He led the NFL with 151 points in 2015,156 points in 2014, 158 points in 2013, 153 points in 2012 and 148 points in 2008. He joins Don Hutson and Gino Cappelletti as the only players to lead the NFL in scoring five times.

NFL Record for Most Seasons Leading the League in Scoring

5 Stephen Gostkowski (2008, 2012-15)

- 5 Don Hutson Green Bay (1940-44)
- 5 Gino Cappelletti Patriots (1961, 1963-66)
- 3 Earl Clark, Portsmouth (1932), Detroit (1935-36)
- 3 Pat Harder, Chicago Cardinals (1947-49)
- 3 Paul Hornung, Green Bay (1959-61)

GOSTKOWSKI GAME WINNERS

Gostkowski has six career regular-season game-winning kicks and one in the playoffs.

GOSTKOWSKI'S CAREER GAME-WINNING FIELD GOALS

TIME LEFT	DISTANCE	FINAL SCORE	OPP	DATE
0:01 4th	54	27-16	NYG	11/15/2015
3:12 4th	53	34-31	HOU	12/01/2013
1:56, OT	31	34-31	DEN	11/24/2013
0:05, 4th	35	23-21	BUF	09/08/2013
1:56, OT	35	23-20	BAL	10/17/2010
11:02 OT	48	29-26	NYJ	10/21/2012
1:10, 4th	31	24-21	SD	01/14/2007*
*Postseason				

^ Postseason

GOSTKOWSKI BREAKS HIS OWN TEAM RECORD

Gostkowski set a Patriots franchise record with 38 field goals in 2013 and now owns the top four field goal seasons in team history.

MOST FIELD GOALS MADE IN A SEASON/PATRIOTS

<u>Player</u>	Field Goals	Year
Stephen Gostkowski	38	2013
Stephen Gostkowski	36	2008
Stephen Gostkowski	35	2014
Stephen Gostkowski	33	2015
Tony Franklin	32	1986
Adam Vinatieri	31	2004
Adam Vinatieri	31	1998
Stephen Gostkowski Stephen Gostkowski Tony Franklin Adam Vinatieri	35 33 32 31	2014 2015 1986 2004

ON THE MARK

Gostkowski made 94.6 percent of his field goals in 2014 (35-of-37), setting a new team record for field goal percenatge in a single season.

PATRIOTS BEST FIELD GOAL PCT./SEASON

	(Minimum 3	O Attempts)		
<u>Player</u>	Years	FGM	FGA	Pct.
Stephen Gostkowski	2014	35	37	.946
Adam Vinatieri	2004	31	33	.939
Stephen Gostkowski	2013	38	41	.927
Stephen Gostkowski	2015	33	36	.917
Stephen Gostkowski	2008	36	40	.900
Adam Vinatieri	2002	27	30	.900

GOSTKOWSKI KICKS CAREER-LONG FG

Gostkowski connected on a career-long 57-yard field goal at Dallas on Oct. 11, 2015 to tie a franchise record. Adam Vinatieri kicked a 57-yarder at Chicago on Nov. 10, 2002. Gostkowski's previous long was a 54-yader vs. New Orleans (10/13/13).

30-PLUS FIELD GOAL SEASONS

Stephen Gostkowski is just the sixth player in NFL history to make 30 or more field goals in at least four different seasons after reaching 30 field goal for the third straight season in 2015.

Player	Team	Years	<u>Seasons</u>
John Carney	NYG/NO/SD	1993-94, 1999, 2002, 0	8 5
David Akers	SF/PHI	2002, 2008-11	5
Stephen Gostkowski	NE	2008, 2013-15	4
Adam Vinatieri	IND/NE	1998, 2004, 2013-14	4
Jay Feely	ARI/NYJ/NYG/ATL	2002, 05, 09, 13	4
Matt Stover	BAL	2000-01, 03, 05	4

FIFTH-MOST	FGS IN	A SEASON	
MOST FIELD GOALS	6 MADE IN A 9	SEASON/NFL	

Field Goals	Year
44	2011
40	2005
39	1999
39	2003
) 38	2013
38	2013
	44 40 39 39 38

MOST 50-YARD FIELD GOALS IN TEAM HISTORY

Gostkowski has the most 50-yard field goals in New England history.

PATRIO	IS RECORD FOR	MOST 50	YARD FIEL	D GOALS
<u>Player</u>	Years	FGM	FGA	Pct.
Stephen Gostkows	ski 2006-15	17	22	77.3
Adam Vinatieri	1996-2005	8	17	47.1
Tony Franklin	1984-87	3	6	50.0

MOST 50-YARD FGS IN A SEASON

Gostkowski was 5-of-6 on 50 yard field goals in 2013, the most by a Patriots player in a single season and was 4-of-5 from 50 yards in 2015. The NFL record for most successful 50-yard field goals in a season is 10 by Blair Walsh in 2012 with Minnesota.

AFC SPECIAL TEAMS PLAYER OF THE MONTH

Gostkowski was named AFC Special Teams Player of the Month for September in 2015. It is the third time in his career that he has received the honor. He was a perfect 7-of-7 on field goal attempts and 14-for-14 on extra points. He also finished the month of September first in the points [35] and touchbacks [18].

KICKING A CAREER HIGH

Stephen Gostkowski made five field goals vs. Cincinnati (10/5/14), setting a new single-game career high. Gostkowski's five field goals tied the second highest single-game total in Patriots history, trailing only Gino Cappelletti's six successful field goals on Oct. 4, 1964. The last time a Patriots player had five field goals in a game was on Nov.14, 2004, when Adam Vinatieri had five field goals vs. Buffalo.

TWO FROM 50-PLUS

Gostkowski drilled a 51-yard field goal and a 53-yarder vs. Arizona (9/16/12) and connected on two 53-yard field goals at Houston on (12/1/13). He is the first Patriots player to have two 50-yard field goals in the same game.



REFERENCE NOTES

ANNUAL ACHIEVEMENT

The Patriots have won more than half of their games for 15 consecutive seasons; the first team to win more than half of their games in 15 straight seasons since free agency began in 1993. Additionally, the Patriots are the only team in the NFL to have recorded nine or more wins in each of the last 15 seasons.

MOST CONSECUTIVE WINNING SEASONS (SINCE 1970 MERGER)

16
16
15
11

MOST CONSECUTIVE WINNING SEASONS ALL-TIME

Dallas (1966-85)	20
San Francisco (1983-98)	16
Oakland (1965-80)	16
New England (2001-15)	15
Chicago (1930-44)	15
Green Bay (1934-47)	14
Cleveland (1957-69)	13

MOST SEASONS OF 9+ WINS SINCE 2001

New England	15
Indianapolis	12
Green Bay	11
Pittsburgh	11
Philadelphia	10
Baltimore	10

CONSEC PLAYOFF SEASONS

The Patriots have have made the playoffs for seven consecutive seasons, two behind the NFL record held by Dallas and Indianapolis

MOST CONSECUTIVE PLAYOFF SEASONS/NFL HISTORY

9 Dallas Cowboys (1975-83) Indianapolis Colts (2002-10

7

- 8 Pittsbudrgh Steelers (1972-79)
- Los Angeles Rams (1973-80)
- New England Patriots (2009-15) Green Bay Packers (2009-15)
 - Houston Oilers (1987-93)

MODEL OF CONSISTENCY

The Patriots have 30 winning seasons since the 1970 merger. MOST WINNING SEASONS SINCE THE 1970 MERGER

11001	
1. Pittsburgh	33
2. New England	30
2. Dallas	30
4. Miami	29
5t. Denver	28
5t. Minnesota	28
7. San Francisco	26

PATRIOTS WIN 10 AGAIN IN 2015

New England reached at least 10 regular-season wins for 13 consecutive seasons, joining San Francisco (16) as the only teams to accomplish the feat. Team Years Consecutive Seasons with 10+ Wins

Years Consecut	tive Seasons with 10+
1983-1998	16
2003-2015	13
2002-2010	9
1975-1981	7
	1983-1998 2003-2015 2002-2010

DIVISIONAL DOMINANCE I

The Patriots have the highest winning percentage vs. division opponents from November until the end of the season since 2002.

Team	W	L	Т	Pct.
New England	35	11	0	.761
Indianapolis	37	12	0	.755
Green Bay	37	16	1	.698
Pittsburgh	38	17	0	.691
San Diego	32	18	0	.640

STRONG IN THE SECOND HALF

Since 2001, the Patriots have done a remarkable job of finishing the season strong, compiling an NFL-best 89-27 (.767) record in games on or after Thanksgiving.

PATRIC	DTS BEFORE AND AFTER	R THANKSGIVING SINC	E 2001
Season	Pre-Thanksgiving	Post-Thanksgiving	Overall
2001	5-5 (.500)	9-0 (1.000)	14-5*
2002	6-5 (.545)	3-2 (.600)^	9-7
2003	9-2 (818)	8-0 (1.000)	17-2*
2004	9-1 (.900)	8-1 (.889)	17-2*
2005	6-4 (.600)	5-3 (.625)	11-7*
2006	7-3 (.700)	7-2 (.777)	14-5*
2007	10-0 (1.000)	8-1 (.889)	18-1*
2008	7-4 (.636)	4-1 (.800)	11-5
2009	7-3 (.700)	3-4 (.429)	10-7*
2010	8-2 (.800)	6-1 (.857)^	14-3*
2011	7-3 (.700)	8-1 (.889)	15-4*
2012	7-3 (.700)	6-2 (.750)^	13-5*
2013	8-3 (.727)	5-2 (.833)	13-5*
2014	9-2 ((.818)	6-2 (.750)	15-4*
2015	10-0 (1.000)	3-5 (.375)	<u>13-5*</u>
Totals	115-40 (.742)	89-27 (.767)	204-67

*-Includes playoffs ^Includes games played on Thanksgiving

BEST RECORDS ON OR AFTER THANKSGIVING SINCE 2001 (Includes regular-season and playoff games)

(. ogaiai		in anna praye
W	L	Т	Pct.
89	27	0	.767
72	35	0	.673
66	41	0	.617
62	39	0	.596
56	39	0	.589
	89 72 66 62	89 27 72 35 66 41 62 39	89 27 0 72 35 0 66 41 0 62 39 0

NFL'S BEST AT HOME

Since Gillette Stadium opened in 2002, the Patriots own the NFL's best record at home overall. The Patriots own an overall record of 95-17 (.848) at home in regular season games and a 109-20 (.845) record including playoffs.

	BEST	HOME REC (includin	ORDS SI	
Team	W	L	T	Pct.
New England	109	20	0	.844
Indianapolis	90	33	0	.732
Seattle	87	35	0	.713
Pittsburgh	86	34	1	.715
Baltimore	84	32	0	.724
Green Bay	83	37	1	.690
Denver	82	39	0	.678
San Diego	73	44	0	.624
Minnesota	72	43	0	.626
Arizona	71	45	0	.612
Philadelphia	70	51	0	.579

SHARP AT GILLETTE

The Patriots concluded a 20-game home winning streak with a 24-20 loss to the New York Giants on Nov. 6, 2011. It was the longest home win streak in team history. The Patriots own an overall record of 95-17 [.848] at Gillette Stadium in regular season games. The NFL record for most consecutive home victories is 27, achieved by Miami from 1971-74.

HIGHEST HOME WINNING PCT. SINCE 1970 (MINIMUM 25 GAMES):

Team	Stadium	W-L-T	WIN PCT.
New England	Gillette Stadium	95-17-0	.848
Miami	Orange Bowl ′	101-22-1	.819
Minnesota	Metropolitan Stadium	64-23-1	.733
Pittsburgh	Heinz Field	87-32-1	.729
LA Rams	Memorial Coliseum	53-20-2	.726
LONGEST HOME	WINNING STREAK/P	ATRIOTS HI	STORY (REG. SEASON)
Streak	First Win	Last Win	
<u>Streak</u> 20	First Win Dec. 12, 2008	<u>Last Win</u> Oct. 16, 2	011
20	Dec. 12, 2008	Oct. 16, 2	005
20 18	Dec. 12, 2008 Dec. 29, 2002	Oct. 16, 2 Sept. 8, 2	005 2014
20 18 16	Dec. 12, 2008 Dec. 29, 2002 Dec. 30, 2012	Oct. 16, 2 Sept. 8, 2 Dec. 28, 2	005 2014 008





PATRIOTS REFERENCE NOTES

FORCING THE ISSUE

The Patriots lead the NFL with a +176 turnover margin since the 1994 season.

	NFL TURNOVER MARGIN SINCE 1994			
Rank	Team Turnover Margin			
1.	New England	+176		
2.	Kansas City	+107		
З.	Green Bay	+93		

WHAT'S THE POINT?

During the past 16 seasons, the Patriots defense has always ranked higher in points allowed than in yards allowed except for 2007, when both ranked fourth and in 2015.

	Avg. Points Allowed	Avg. Yds Allowed
2015	19.7 (10)	339.4 (9)
2014	19.5 (8)	344.1 (13)
2013	21.1 (10)	373.1 (26)
2012	20.7 (9t)	373.3 (25)
2011	21.4 (15)	411.1 (31)
2010	19.6 (8)	365.5 (25)
2009	17.8 (5)	320.2 (11)
2008	19.3 (8)	309.0 (10)
2007	17.1 (4)	288.3 (4)
2006	14.8 (2)	294.4 (6)
2005	21.1 (17)	330.2 (26)
2004	16.3 (2t)	310.6 (9)
2003	14.9 (1)	291.6 (7)
2002	21.6 (17)	336.1 (23)
2001	17.0 (6)	334.5 (24)
2000	21.1 (17)	334.6 (20)

TOP 10 OFFENSE

Since the 1970 merger, the Patriots offense has finished in the top 10 a total of 20 times, including 10 times under Bill Belichick. The 2015 Patriots offense is ranked sixth (374.4)

Year	Rank
2015	6 (374.4)
2013	7 (384.5)
2012	1 (427.9)
2011	2 (428.0)
2010	8 (363.8)
2009	3 (397.3)
2008	5 (365.4)
2007	1 (411.3)
2005	7 (352.0
2004	7 (411.3)

TOP OFFENSE

The Patriots had finished in the top-10 in offense for seven straight seasons (2007-13), second only to the nine straight by New Orleans (2006-14). The NFL record for the most consecutive seasons finishing in the top-10 in offense since the merger in 1970 is the San Francisco 49ers with 15 (1982-96).

IN A RUSH FOR THE END ZONE

Since 2003, the Patriots and Kansas City are the only teams to average more than one rushing touchdown per game. The Patriots have 225 rushing touchdowns in 208 games.

RUSHING TOUCHDOWNS SINCE 2003 (REGULAR SEASON) New England 225

New England	220
Kansas City	210
Minnesota	204
San Diego	200
Philadelphia	196
Carolina	195
Seattle	185

HISTORIC SCORING CLIP

The Patriots had a historic scoring output over a three-game span in October and November 2014. New England tied a team record by scoring 40 or more points in three consecutive games from Oct. 26 to Nov. 16. The Patriots also scored 40 or more in three straight games in 2007. The Patriots have scored 40 or more points 62 times in team history, including 35 times since Bill Belichick became head coach in 2000, and 19 times since 2010.

PATRIOTS HISTORY / MOST CONSECUTIVE GAMES WITH 40+ POINTS

Gm	Year	Game 1	Game 2	Game 3
3	2014	10/26/14 (51-23 v. CHI)	11/02/14 (43-21 v. DEN)	11/16/14 (42-20 @ IND)
3	2007	10/14/07 (48-27 @ DAL)	10/21/07 (49-28 @ MIA)	10/28/07 (52-7 v. WAS)
2	1962	09/21/62 (41-16 v. DEN)	10/06/62 (43-14 @ NYT)	
2	2002	09/15/02 (44-7 @ NYJ)	09/22/02 (41-38 v. KC)	
2	2008	12/14/08 (49-26 @ OAK)	12/21/08 (47-7 v. ARZ)	
2	2010	11/25/10 (45-24 @ DET)	12/06/10 (45-3 v. NYJ)	
2	2012	11/18/12 (59-24 v. IND)	11/22/12 (49-19 @ NYJ)	
2	2015	09/20/15 (40-32 @ BUF)	09/27/15 (51-17 vs. JACK)	

SCORING FLURRY

The Patriots scored three touchdowns in a 57-second span during the final two minutes of the first half against Chicago on Oct. 26, 2014 to turn a 17-7 lead into a 38-7 cushion. It was the fastest three-touchdown flurry in the NFL since the Patriots had three touchdowns in 52 seconds against the New York Jets on Nov. 22, 2012. The Patriots are one of three teams to score three touchdowns in under a minute since the 1970 merger, and are the only team to have achieved the feat twice.

NFL TEAMS TO SCORE THREE TDS IN LESS THAN 1 MINUTE

2014 New England Patriots vs. Chicago Bears (10-26-14) 2012 New England Patriots at New York Jets (11-22-12) 2002 Seattle Seahawks vs. Minnesota Vikings (9-29-02) 1998 Atlanta Falcons vs. Carolina Panthers (10-4-98)

HOW THE PATRIOTS SCORED THREE TOUCHDOWNS IN 57 SECONDS:

★ Rob Gronkowski got the scoring started by hauling in a 2-yard touchdown pass from Tom Brady with 1:57 left in the first half to make the score 24-7 and cap off a 10-play, 80-yard drive.

★ After the Patriots defense forced a quick three-and-out, a 42-yard Julian Edelman punt return gave New England possession at the Chicago 9-yard line, and Brady found Brandon LaFell for a 9-yard touchdown on the next play to give the Patriots a 31-7 lead with 1:07 left in the first half.

★ On the Bears' first play following the LaFell touchdown, Zach Moore forced a Jay Cutler fumble that was recovered by Rob Ninkovich and returned for a 15-yard touchdown and a 38-7 Patriots lead with 55 seconds left in the first half.

A COMEBACK FOR THE AGES

The Patriots came back from a 24-point deficit to defeat the Broncos, 34-31, in overtime in a Sunday Night Football matchup on Nov. 24, 2013, marking the largest comeback win in team history, after trailing 24-0 at halftime.

New England's previous best comeback win was from a 23-0 deficit to win, 38-23, vs. Seattle (9/16/84). The Patriots also came back from 22 points down to win at the New York Giants, 23-22 (12/21/96). The Patriots have come from 21 points down to win four times, most recently vs. Buffalo (1/1/12).



PATRIOTS PLAYOFF NOTES

PATRIOTS IN THE PLAYOFFS

The Patriots have qualified for the playoffs 23 times in their 56-year history. Seventeen of those playoff berths have come in the 22 seasons since Robert Kraft purchased the team in 1994, a dramatic contrast to the six total playoff berths the team earned in its first 34 years of existence. The Patriots have won 18 division crowns, including 13 in the last 15 seasons, and have qualified as a Wild Card team four times (1976, 1985, 1994 and 1998). The Patriots also qualified for the playoffs in 1982 during the strike season.

PATRIOTS PLAYOFF SEASONS (23) How Qualified Year Seed Record Result 2015 Division Champions AFC Championship Game 2 1-1 2014 **Division Champions** 1 3-0 Super Bowl Champions 2013 **Division Champions** 2 1-1 AFC Championship Game 2012 AFC Championship Game **Division Champions** 2 1-1 2011 **Division Champions** 2-1 AFC Champions 1 2010 **Division Champions** <u>0-1</u> AFC Divisional Round 1 2009 **Division Champions** З 0-1 Wild Card Round 2007 **Division Champions** 1 2-1 **AFC Champions** 2006 **Division Champions** 4 2-1 AFC Championship Game 2005 **Division Champions** 1-1 AFC Divisional Round 4 2004 **Division Champions** 2 3-0 Super Bowl Champions 2003 **Division Champions** 1 3-0 Super Bowl Champions 2001 **Division Champions** 2 3-0 Super Bowl Champions 1998 6 Wild Card Round Wild Card D-1 1997 **Division Champions** З AFC Divisional Round 1-1 1996 **Division Champions** 2 2-1 AFC Champions 1994 Wild Card 5 0-1 Wild Card Round 1986 **Division Champions** З 0-1 AFC Divisional Round 5 1985 Wild Card 3-1 **AFC Champions** 16-Team Format First Round 1982* 7 D-1 2 D-1 AFC Divisional Round 1978 **Division Champions** 1976 Wild Card 4 O-1 AFC Divisional Round Division Champions 1-1 AFL Championship Game 1963

*-Strike Year

29-19 Record

MOST PLAYOFF WINS IN A DECADE

The Patriots won 14 playoff games in the decade from 2000-09, tying the 1970s Pittsburgh Steelers and Dallas Cowboys for the most playoff victories by any NFL team in either the 1930s, 1940s, 1950s, 1960s, 1970s, 1980s, 1990s or 2000s.

MOST PLAYOFF VICTORIES IN A DECADE

Team	Decade	Playoff Wi	ns Championships
New England	2000s	14	2001, 2003, 2004
Dallas	1970s	14	1971, 1977
Pittsburgh	1970s	14	1974, 1975, 1978, 1979
San Francisco	1980s	13	1981, 1984, 1988, 1989
Dallas	1990s	12	1992, 1993, 1995
Washington	1980s	11	1982, 1987
Buffalo	1990s	10	-
Pittsburgh	2000s	10	2005, 2008
Green Bay	1960s	9	1961, 1962, 1965, 1966, 1967
Green Bay	1990s	9	1996

TITLE TOWN

The Patriots have now won the AFC East for seven straight seasons, besting the five straight the team won from 2003-07 for the longest streak in AFC East division history. The Patriots have won 13 of the last 15 division crowns. The Patriots have won 15 division titles in the 22 seasons since Robert Kraft bought the team in 1994.

MOST CONSECUTIVE AFC EAST TITLES

leam	Streak	Years
New England Patriots	7	2009-15
New England Patriots	5	2003-07
Buffalo Bills	4	1988-91
Miami Dolphins	4	1981, 1983-85*
Miami Dolphins	4	1971-74
Baltimore Colts	3	1975-77
Buffalo Bills	3	1964-66@

*Due to 1982 strike, the NFL played just a nine-game season and the standings were not divided into divisions that season. @AFL

The Patriots join the Los Angeles Rams (1973-79) as the only teams to win seven straight division titles. won seven straight NFC West titles.

MOST CONSECUTIVE DIVISION TITLES							
Team	Titles	Years					
New England Patriots	AFC East	7	2009-15				
Los Angeles Rams	NFC West	7	1973-79				
Pittsburgh Steelers	AFC Central	6	1974-79				
Minnesota Vikings	NFC Central	6	1973-78				
Dallas Cowboys	NFL Capitol/NFC East	6	1966-71				
Cleveland Browns	American/Eastern Conf.	6	1950-55				
New England Patriots	AFC East	5	2003-07				
Denver Broncos	AFC West	5	2011-15				
Indianapolis Colts	AFC South	5	2003-07				
Dallas Cowboys	NFC East	5	1992-96				
San Francisco 49ers	NFC West	5	1986-90				
Chicago Bears	NFC Central	5	1984-88				
Oakland Raiders	AFC West	5	1972-76				

HOME DOMINANCE

The Patriots have an 18-4 (.818) all-time record in home playoff games. The Patriots' .818 winning percentage at home in the postseason is second among teams with at least 10 home playoff games.

TEAM	RECORD	PCT.
Seattle	11-2	.846
New England	18-4	.818
Oakland	19-5	.792
Green Bay	17-5	.773
Denver	17-5	.773
Buffalo	10-3	.769
Washington	13-5	.722
Dallas	20-8	.714



PATRIOTS PLAYOFF NOTES

ALL-TIME PLAYOFF RESULTS

The Patriots have compiled a 29-19 record in their 48 playoff games and their .604 playoff winning percentage is tied for the second-best in NFL history among teams that have played at least 15 playoff games. **PATRIOTS PLAYOFF RECORD BY ROUND**

TRIOTS PLAYOFF RECORD BY	ROUND
Round	Record
First Round*	0-1
Wild Card Round	4-3
Divisional Round	13-6
AFC Championship	8-4
AFL Championship	D-1
Super Bowl	4-4
Total	29-19
*1982 Strike Season	

ALL-TIME BEST NFL PLAYOFF RECORDS (Minimum 15 Postseason Games)

Team		Wins	Losses	Win Pct.						
Baltimore Ravens		15	8	.652						
New England/Boston Patriots		29	19	.604						
Green Bay Packer	S	32	21	.604						
San Francisco 49	ers	30	20	.600						
Carolina Panthers	3	9	6	.600						
Pittsburgh Steele	rs	34	23	.596						
Oakland/L.A. Raiders		25	18	.581						
Dallas Cowboys		34	26	.567						
	MOST POSTSE	ASON WIN	IS ALL-TIME							
	Team		Wins							
	Dallas Cowboys		34							
	Pittsburgh Steel	ers	34							
	Green Bay Pack	ers	32							
	San Francisco 4	9ers	30							
	New England Pa	atriots	29							
	Oakland Raiders	;	25							

A GOOD PLAYOFF RUN

Teams to win at least one playoff game in five consecutive postseasons

	(since the 1970 merger)				
Team	Consecuitve seasons	Years	Wins		
Dallas	6	1991-96	12		
Patriots	5	2011-15	8		
Patriots	5	2003-07	11		
Baltimore	5	2008-12	9		
Philadelphia	5	2000-04	7		
Green Bay	5	1993-97	9		
Oakland	5	1973-77	7		

2015 AFC EAST CHAMPIONS

The Patriots claimed the AFC East Division title for the seventh consecutive season and for the 15th time under Robert Kraft.

DIVISION CHAMPIONSHIPS SINCE	1994
New England Patriots	.15
Pittsburgh Steelers	11
Green Bay Packers	.11
Indianapolis Colts	.10

FIVE STRAIGHT CONFERENCE CHAMPIONSHIP GAMES

The Patriots advanced to the AFC Championship for the fifth striaght season in 2015, joining Oakland as the only teams to reach five straight conference championship games.

NFL TEAMS WITH AT LEAST THREE CONSECUTIVE CONFERENCE CHAMPIONSHIP GAME APPEARANCES SINCE 1970 MERGER

leam	Years	Results
New England Patriots	(5) 2011-2015	(2-3) W, L, L,W, L
Oakland Raiders	(5) 1973-1977	[1-4] L, L, L, W, L
Philadelphia Eagles	(4) 2001-2004	(1-3) L, L, L, W
Buffalo Bills	(4) 1990-1993	(4-0) W, W, W, W
Dallas Cowboys	(4) 1970-1973	(2-2) W, W, L, L
Dallas Cowboys	(4) 1992-1995	(3-1) Ŵ, W, L, W
San Francisco 49ers	(3) 2011-2013	(1-2) L, W, L
Dallas Cowboys	(3) 1980-1982	(0-3) L, L, L
Green Bay Packers	(3) 1995-1997	(2-1) L, W, W
Miami Dolphins	(3) 1971-1973	(3-0) W, W, W
Pittsburgh Steelers	(3) 1974-1976	(2-1) W, W, L
San Francisco 49ers	(3) 1992-1994	(1-2) L, L, W
San Francisco 49ers	(3) 1988-1990	(2-1) Ŵ, W, L
St. Louis Rams	(3) 1974-1976	Č(Ó-3) L, L, L

ALL-TIME SUPER BOWL BERTHS

New England advanced to its eighth Super Bowl in franchise history in 2014, a total that is tied with Dallas, Denver and Pittsburgh for the most Super Bowl berths.

TEAM	5	31	J	P	EF	R	В	0	V	VI	_S
New England Patriots											.8
Dallas Cowboys											8
Denver Broncos											8
Pittsburgh Steelers											
San Francisco 49ers											
GB, NYG, OAK, WAS, MIA											5





The **Patriots Football Network (PFN)** is the full portfolio of media offerings from the three-time Super Bowl Champion New England Patriots. PFN provides Patriots content produced both in-house and with media partners spanning print, television, radio and the Internet.

PATRIOTS ALL ACCESS

The Emmy Award-winning "Patriots All-Access" airs weekly throughout the season on WBZ-TV Channel 4 in Boston and regional affiliates in Hartford, Providence and Springfield, MA, Burlington, VT Portland and Bangor ME. "Patriots All-Access" features exclusive behind-the-scenes access and in-depth weekly features on Patriots players and personnel. Hosted by WBZ's Steve Burton, the show features weekly sit-downs with Bill Belichick including the popular "Belestrator" segment where the coach breaks down upcoming opponents with Scott Zolak. The program airs Fridays from 7 p.m.-8 p.m. on WBZ-TV and Sunday from 9 a.m.-10 a.m. on myTV38 in Boston. Check local listings for airtime.



"Patriots All-Access" airs Fridays from 7-8 p.m. on **WBZ-TV** and Sunday from 9-10 a.m. on **myTV38** in Boston. **Check local listings for airtime.** Check your local listings for airtime.

TOTALLY PATRIOTS

TOTALLY

Totally Patriots is a unique, one-of-a-kind Patriots show aimed for the next generation of Patriots fans. This weekly, youth-oriented football show allows school-aged fans unprecedented access to their favorite players, enabling them to ask questions in a relaxed informal setting.

PATRIOTS TODAY AND PATRIOTS THIS WEEK

PATRIOTS TODAY: Available daily at Patriots.com.

PATRIOTS THIS Week: Insider information. Passionate debate. Timely analysis. That's what "Patriots This Week" delivers. The show, hosted by Bob Socci with former Patriots Scott Zolak and Matt Chatham, is a fastpaced, half-hour of football talk. From breaking down the previous contest to game planning the next opponent, there's no better way to get ready for football than "Patriots This Week" — every Friday night at 10:30 p.m. on Comcast SportsNet

PATRIOTS.COM

NEWS

Patriots.com features daily updates and exclusive content from the writers of *Patriots Football Weekly*, offering everything from breaking news to player features and the popular "Ask PFW" postings.

VIDEO

The first professional sports team website to offer streaming video provides Patriots fans with a variety of exclusive video content. Visitors can choose their channel and watch exclusive video from news to cheerleaders. Patriots.com also features video of every Patriots press conference, including postgame press conferences and Coach Belichick's weekday media updates.

audio

Patriots Web Radio programming is available exclusively on Patriots. com beginning at noon each day, Monday through Friday. Kicking off the programming lineup is PFW In Progress, a daily online program that features candid commentary from the writers of Patriots Football Weekly. Following PFW In Progress is Patriots Playbook, hosted by John Rooke, featuring items from around the NFL. Fantasy Football Champs and Football Nation round out the Patriots.com radio lineup. Patriots. com also offers streaming audio of every Patriots press conference, as well as archives of Patriots.com Radio shows and exclusive podcasts.

PATIROTS MONDAY ON WEEI

WEEI Sports Radio broadcasts Patriots Monday each week, offering fans unique insight and analysis from Coach Belichick and Tom Brady in addition to other Patriots players. WEEI will broadcast Patriots Monday live from Gillette Stadium each Monday, kicking off with Dennis & Callahan at 6 a.m.

PATRIOTS FRIDAY ON WAAF

WAAF broadcasts Patriots Friday each week, offering fans a look ahead at the weekend's game, match ups and rivalries. Various Patriots players will be featured on air.WAAF will broadcast Patriots Fridays each week throughout the season with Greg Hill from the Hill-Man Morning Radio Show.

98.5 THE SPORTS HUB PATRIOTS RADIO NETWORK

98.5 The Sports Hub is the Patriots' flagship station, broadcasting every Patriots game across its FM radio network and featuring broadcasting duo Bob Socci and Scott Zolak. Three hours prior to kickoff, during halftime and after the game, Marc Bertrand and Chris Gasper will be serving up all the pregame and postgame news and notes, including live sound from the postgame press conferences.



WBZ-FMBoston Massachuset	
WBZ-FM. Boston WAQYSpringfield WBECPittsfield WPKZFitchburg WNAWNorth Adams WBSMNew Bedford WPVQGreenfield WSARFall River WWFXWorcester WXTKHyannis WMRCMilford	98.5 FM 102.1 FM 1420 AM 1280 AM 1230 AM 1420 AM 95.3 FM 1480 AM 100.1 FM 95.1 FM 1490 AM
Maine	
WBLM Portland WEBB Augusta	102.9 FM 98.5 FM

/EBB Augusta	98.5 FM
/EZQBangor	92.9 FM
/EGP Presque Isle	1390 AM

Connecticu

	CONNECTIC	6
WTIC	Hartford	1080 AM
WINY	Putnam	1350 AM
WMOS .	New London	102.3 FM
WGCH	Greenwich	1490 AM
WINE	Brookfield	940 AM

Vew	Ham	pshire	

ſ

WHTK Rochester

FNQNa	shua .	106.3 FM
PKQNo	rth Conway	103.7 FM
SAK Hai	mpton	102.1 FM
SHK Port	:smouth/Dove	r105.3 FM
NNHCor		
LNHLac		98.3 FM
EMJLac	conia	1490 AM
INQKee	ene	98.7 FM
XXK Leb	anon	100.5 FM

Vermont

WCPVBurlington	101.3 FM					
WDVTRutland	94.5 FM					
WIKENewport	1490 AM					
WKVTBrattleboro	92.7 FM					
WRFK Barre/Montpelier	107.1 FM					
WSTJ St. Johnsbury						
Rhode Island						
WPROProvidence	630 AM					
WEAN Providence	99.7 FM					
New York						
WINU Albany	104.9 FM					
WENUGlens Falls	1410 AM					
	14 IU AIVI					

1280 AM



WINNINGEST PRO SPORTS TEAM SINCE 1994

PATRIOTS ARE SECOND WINNINGEST PRO SPORTS FRANCHISE SINCE 1994

Since the 1994 season, the Patriots have won 68.5 percent of their regular season games (241-111), the second highest winning percentage in major American professional sports over that period. Since 1994, there have been 145 franchises that have fielded teams in the five major American sports leagues (NFL, MLB, NBA, NHL and MLS).

SECOND HIGHEST WINNING PERCENTAGE IN MAJOR AMERICAN PROFESSIONAL SPORTS, 1994-PRESENT

(Regular Season – Includes National Football League, Major League Baseball, National Basketball Association, National Hockey League and Major League Soccer)

Records updated through games of September 5, 2016

Rk	Team	Lg.	W	L	T/OTL	PCT.
1	San Antonio Spurs	NBA	1213	543	0	0.691
2	New England Patriots	NFL	241	111	0	0.685
3	Detroit Red Wings	NHL	963	458	233	0.653
4	Green Bay Packers	NFL	226	125	1	0.643
5	Pittsburgh Steelers	NFL	221	130	1	0.629
6	Denver Broncos	NFL	215	137	0	0.611
7	Indianapolis Colts	NFL	213	139	0	0.605
8	New Jersey Devils	NHL	872	558	224	0.595
9	New York Yankees	MLB	2127	1436	0	0.597
10	Los Angeles Lakers	NBA	1044	712	0	0.595
11	Dallas Stars	NHL	863	565	226	0.590
11	Philadelphia Flyers	NHL	828	558	255	0.582
13	Colorado Avalanche/Quebec Nordiques	NHL	853	592	209	0.579
14	Utah Jazz	NBA	1013	743	0	0.577
15	Seattle Sounders FC	MLS	118	80	58	0.574
16	St. Louis Blues	NHL	832	589	232	0.574
17	Oklahoma City/Seattle Thunder	NBA	1007	749	0	0.573
18	Dallas Mavericks	NBA	1005	751	0	0.572
19	Miami Heat	NBA	997	749	0	0.571
20	Los Angeles Galaxy	MLS	305	214	136	0.569
21	Pittsburgh Penguins	NHL	836	618	199	0.566
22	Boston Bruins	NHL	808	594	252	0.565
23	San Jose Sharks	NHL	822	609	223	0.564
23	Atlanta Braves	MLB	2026	1607	0	0.558
25	Houston Rockets	NBA	979	777	0	0.558
26	Washington Capitals	NHL	808	621	224	0.557
27	Phoenix Suns	NBA	976	780	0	0.556
28	Indiana Pacers	NBA	973	782	0	0.554
28	Vancouver Canucks	NHL	799	621	234	0.554
30	Philadelphia Eagles	NFL	193	157	1	0.551
31	Ottawa Senators	NHL	798	629	227	0.551
32	Nashville Predators	NHL	645	521	184	0.546
32 34	Boston Red Sox	MLB	1979	1655	0	0.545
	Anaheim Ducks	NHL	786	640	228	0.544
35	St. Louis Cardinals	MLB NFL	1969	1661	0 1	0.542
36	Baltimore Ravens		173	146	239	0.542
37 38	Chicago Blackhawks	NHL NBA	771 950	635	239	0.541
38	Portland TrailBlazers		950 790	806 657	207	0.541 0.540
38 38	New York Rangers	NHL	790 777			
	Montreal Canadiens	NHL		652	225	0.538
41 42	Minnesota Wild	NHL NFL	558 188	469 163	169 1	0.537 0.536
42 43	San Francisco 49ers	NFL			0	
43 44	Seattle Seahawks	MLB	188 1938	164 1695	0	0.534 0.533
44 45	Los Angeles Dodgers Minnesota Vikings	NFL	1938	1695	0 1	0.533
45 46		NFL	187	164	0	0.533
46 47	Dallas Cowboys Buffalo Sabres	NFL	760	672	0 222	0.528
47 48	Los Angeles/Anaheim/CA Angels	MLB	1911	1724	0	0.527
48 49	Cleveland Indians	MLB	1911	1724	0	0.526
49 50	San Francisco Giants	MLB	1907	1722	0	0.525
50		IILD	1903	1/20	U	0.524

NOTES: This analysis uses NFL rules when calculating winning percentage, counting ties as a half-win and a half-loss. For NHL teams, overtime losses (OTL) and ties from 2001-2004 (the NHL abolished ties in 2005-2006 and instituted a shootout system) are counted as ties when calculating winning percentage. **The Miami Fusion were contracted following the 2001 MLS season.*

HIGHEST WINNING PERCENTAGE AMONG BOSTON-AREA MAJOR PROFESSIONAL SPORTS TEAMS, 1994-PRESENT

(Rankings listed below are each team's overall ranking among the 145 major American pro sports teams)

Records updated through games of January 27, 2016

Rank	Team	Lg.	w	L	T/OTL	Pct.
2	New England Patriots	NFL	241	111	0	0.685
22	Boston Bruins	NHL	808	594	252	0.565
32	Boston Red Sox	MLB	1979	1655	0	0.545
84	Boston Celtics	NBA	867	888	0	0.494
104	New England Revolution	MLS	246	279	132	0.475