

# MEDIA SCHEDULE

Media Check-In at Blue Gate and

**Bill Belichick Press Conference** 

Patriots player availability immediately

after practice (as players exit the field)

Patriots player availability immediately

after practice (as players exit the field)

Media Dinner (Media Workroom)

Media Dinner (Media Workroom)

Media Check-In at Blue Gate and

Bill Belichick Press Conference

Patriots/Bears joint practice

Patriots/Bears joint practice

Media Workroom Opens

Patriots/Bears joint practice

Media Workroom Opens

			_
MONDAY,	ALIC	IICT	15
NUCINDAT,	AUG	031	10
12:00 p.m	٦.		

1:00-1:15 p.m. 1:30-3:45 p.m. Approx. 3:45 p.m.

Approx 4:30 p.m.

TUESDAY, AUGUST 16 12:00 p.m.

1:00-1:15 p.m. 1;30-3:45 p.m. 1:30-4:00 p.m. Approx. 3:45 p.m.

Approx 4:30 p.m.

WEDNESDAY, AUGU	IST 17
12:30 p.m.	Media Check-In at Blue Gate and
	Media Workroom Opens
1:30-3:30 p.m.	Patriots/Bears joint practice
Approx. 3:30 p.m.	Patriots player availability immediately
	after practice (as players exit the field)

#### THURSDAY, AUGUST 18 8:00 p.m.

New England Patriots vs. Chicago Bears

#### FRIDAY, AUGUST 19 4:00 p.m.

Bill Belichick Conference Call

# 2016 PATRIOTS SCHEDULE

PRESEASON (1-0)				
Thur., Aug. 11		New Orleans	34-22	w
Thur., Aug. 18		Chicago	8:00 p.m.	WBZ
Fri., Aug.26	at	Carolina	7:30 p.m.	WBZ
Thu., Sept. 1	at	N.Y. Giants	7:00 p.m.	WBZ
<b>REGULAR SEASON (C</b>	)-0)			
Sun., Sept. 11	at	Arizona	8:30 p.m.	NBC
Sun., Sept. 18		Miami	1:00 p.m.	CBS
Thu., Sept. 22		Houston	8:25 p.m.	
			CBS/NFLN/	Twitter
Sun., Oct. 2		Buffalo	1:00 p.m.	CBS
Sun., Oct. 9	at	Cleveland	1:00 p.m.	CBS*
Sun., Oct. 16		Cincinnati	1:00 p.m.	CBS*
Sun., Oct. 23	at	Pittsburgh	4:25 p.m.	CBS*
Sun., Oct. 30	at	Buffalo	1:00 p.m.	CBS*
Sun., Nov. 6		BYE WEEK		
Sun., Nov. 13		Seattle	8:30 p.m.	NBC*
Sun., Nov. 20		San Francisco	4:25 p.m.	CBS*
Sun., Nov. 27	at	N.Y. Jets	8:30 p.m.	NBC*
Sun., Dec. 4		Los Angeles	1:00 p.m.	FOX*
Mon., Dec. 12		Baltimore	8:30 p.m.	ESPN
Sun., Dec. 18	at	Denver	4:25 p.m.	CBS*
Sat., Dec 24		N.Y. Jets	1:00 p.m.	CBS
Sun., Jan. 1	at	Miami	1:00 p.m.	CBS*
*Game time and networl	( sub	ject to possible fle	xible scheduling ad	justment

# **2015 AFC EAST FINAL STANDINGS**

TEAM * NEW ENGLAND	W 12	L 4	T	PCT.	<b>PF</b> 465	PA 315	
New York Jets	10	6	n	625	387	314	
NEW TOIL DELS	10	U	U	.020	007	014	
Buffalo Bills	8	8	0	.500	379	359	
Miami Dolphins	6	10	0	.375	310	389	
*Clinched Division							

# GAME SUMMARY

NEW ENGLAND PATRIOTS (1-0) vs. CHICAGO BEARS (0-1) Thursday, Aug. 18, 2016 • Gillette Stadium (66,829) • 8:00 p.m. ET

After opening the preseason with a 34-22 victory over the New Orleans Saints last Thursday, the Patriots will host the Chicago Bears in a Week 2 preseason matchup.

The Patriots will hold joint practice sessions for the second straight week when Bears travel to practice against the Patriots on Mon., Aug. 15, Tue., Aug. 16 and Wed., Aug. 17 prior to their Week 2 game on Thu., Aug. 18 at Gillette Stadium.

The 2016 season marks the fifth straight year that the Patriots will hold joint practice sessions. In 2015, the Patriots travel to west Virginia to practice with the Saints. In 2014, the Patriots held joint sessions at Washington and at home against Philadelphia. In 2013, the patriots traveled to Philadelphia and hosted Tampa Bay. In 2012, the Patriots hosted New Orleans and traveled to Tampa Bay.

## BROADCAST INFORMATION

TELEVISION: This week's game will be broadcast by the Patriots Preseason Television Network and can be seen in every New England state, as well as Alaska and Hawaii. The pre-season network's flagship station is **WBZ-TV CBS** in Boston. WBZ-TV's **Dan Roche** provides play-by-play and is joined by former Patriots tight end Christian Fauria in the broadcast booth. Former Patriots linebacker Matt Chatham will provide sideline analysis along with WBZ-TV's Steve Burton. Patriots Football Weekly's beatwriters Paul Perillo and Andy Hart will also provide insight and analysis.

#### PATRIOTS PRESEASON TELEVISION NETWORK

Massachusetts		Rhode Island	
Boston, Mass.	WBZ-TV Ch. 4	Providence, R.I.	WPRI-TV Ch. 12
Springfield, Mass.	WWLP-TV Ch. 22	Vermont	
Connecticut		Burlington, Vt.	WCAX-TV Ch. 3
Hartford, Conn.	WTNH-TV Ch. 8	<u>Alaska</u>	
<u>Maine</u>		Anchorage, Alaska	KYUR-TV Ch. 13
Portland, Maine	WMTW-TV Ch. 8	Fairbanks, Alaska	KATN-TV Ch. 2
Bangor, Maine	WVII-TV Ch. 7	Juneau, Alaska	KJUD-TV Ch. 8
<u>New Hampshire</u>		<u>Hawaii</u>	
Manchester, N.H.	WMUR-TV Ch. 9	Honolulu, Hawaii	KFVE-TV Ch. 5

RADIO: 98.5 FM, The Sports Hub, is the flagship station for the Patriots Radio Network. A complete listing of the network's 40 stations can be found in this press release. Playby-play broadcaster Bob Socci will call the action along with former Patriots guarterback Scott Zolak, who will provide color analysis. The games are produced by Marc Cappello.

## PATRIOTS LOOK TO KICK OFF ANOTHER SUCCESSFUL SEASON

The 2016 New England Patriots have the chance to set or tie several NFL team records, including:

- The Patriots have posted a winning record for 15 consecutive seasons. With nine or more wins in 2016, New England will tie the San Francisco 49ers (1983-98) and Dallas Cowboys (1970-85) for the most consecutive winning seasons with 16.
- If New England wins the AFC East in 2016, they will surpass the Los
- Angeles Rams (1973-79) with an NFL-record eighth consecutive division title. >> The Patriots can pass the Oakland Raiders (1973-77) as the only team to
- advance to six straight Conference Championship Games.

## MEDIA CONTACTS

#### PATRIOTS MEDIA RELATIONS OFFICE: 508-384-4203

Stacey James, Vice President of Media Relations, staceyj@patriots.com, 508-326-6868 Aaron Salkin, Director of Media Relations, aarons@patriots.com, 508-326-6870 Michael Jurovaty, Asst. Director of Media Relations, mjurovaty@patriots.com, 508-326-6187 Cecily Faenza, Social Media Manager, cecilyf@patriots.com, 774-254-7917 Mark Robbins, Media Relations Coordinator, markr@patriots.com, 508-431-7175

GILLETTE STADIUM • ONE PATRIOT PLACE • FOXBOROUGH, MA 02035 TEL: 508-384-9105 • FAX: 508-543-9053 PATRIOTS.COM • HTTP://MEDIA.PATRIOTS.COM





# **2016 Preseason Offensive Statistics**

WON 1, LOST 0			* RUSHING	No.	Yds	Avg	Long	TD
08/11 W 34-22 N	New Orleans	66,829	Gaffney	9	64	7.1	44t	1
08/18 C	Chicago		Bolden	4	33	8.3	24	0
08/26 a	t Carolina		Blount	9	20	2.2	12	1
	at New York Gia	nts	Brissett	2	19	9.5	14	0
	N.E.	Opp.	White	3	12	4.0	6	0
TOTAL FIRST DOWNS	18	26	Garoppolo	1	4	4.0	4	0
Rushing	7	8	Iosefa	2	-1	5	1	0
Passing	10	14	TEAM	30	151	5.0	44t	2
Penalty	1	4	OPPONENTS	30	78	2.6	9	2
3rd Down: Made/A		6/13	* RECEIVING	No.	Yds	Avg	Long	TD
3rd Down Pct.	21.4	46.2	Mitchell	4	55	13.8	24	0
4th Down: Made/A		0/0	Derby	3	47	15.7	24	0
4th Down Pct.	50.0	0.0	Bennett	3	33	11.0	14	0
POSSESSION AVG.	26:00	34:00		3	33 27	9.0	15	0
	362	369	Dobson	2	27	3.5	8	0
TOTAL NET YARDS		369.0	Gaffney	2	6	3.0	° 5	
Avg. Per Game	362.0		Carter		-			0
Total Plays	63	76	White	1	56	56.0	56	0
Avg. Per Play	5.7	4.9 78	TEAM	18 29	231	12.8	56	0
NET YARDS RUSHING	151		OPPONENTS	-	313	10.8	37	1
Avg. Per Game	151.0	78.0	* INTERCEPTIONS		Yds	Avg	Long	TD
Total Rushes	30	30	Collins	1		43.0	43t	1
NET YARDS PASSING	211	291	LeBlanc	1	0	0.0	0	0
Avg. Per Game	211.0	291.0	TEAM	2		21.5	43t	1
Sacked/Yards Los		2/22	OPPONENTS	0	0			0
Gross Yards	231	313	* PUNTING No			et TB	In Lo	<u> </u>
Att./Completions		44/29	Allen 7				1 50	
Completion Pct.	58.1	65.9	TEAM 7				1 50	
Had Intercepted	0	2	OPPONENTS 5	221 44	.2 41	.4 0	0 54	0
PUNTS/AVERAGE	7/45.3	5/44.2	* PUNT RETURNS	Ret FC	Yds	Avg	Long	TD
NET PUNTING AVG.	7/29.7	5/41.4	Bentley	1 0	12	12.0	) 12	0
PENALTIES/YARDS	7/79	9/93	C. Jones	1 1	2	2.0	) 2	0
FUMBLES/BALL LOST	0/0	4/2	TEAM	2 1	14	7.0		0
TOUCHDOWNS	4	3	OPPONENTS	7 0	109	15.6	5 48	0
Rushing	2	2	* KICKOFF RETURNS	No.	Yds	Avg I	long	TD
Passing	0	1	Bentley	3	61 3	20.3	22	0
Returns	2	0	TEAM	3	61 3	20.3	22	0
* SCORE BY PERIODS	S Q1 Q2 Q3	Q4 OT PTS	OPPONENTS	3	69	23.0	30	0
TEAM	8 9 7	10 0 34	* FIELD GOALS	1-19 20-	29 30	-39 4(	)-49 5	50+
OPPONENTS	8 8 0	6 0 22	Gostkowski	0/0 0/	0 1	/ 1 1	/ 1 0	)/0
* SCORING TD-	-Ru-Pa-Rt K-PAI	FG S PTS	TEAM	0/0 0/	0 1	/ 1 1	L/ 1 (	0/0
Gostkowski 0	0 0 0 2/2		OPPONENTS	0/0 0/			)/00	
Blount 1	1 0 0 2/2	,	Gostkowski: (38G,45G)	5/ 5 0/	5 0	,	., 0 0	/ 1
Collins 1	0 0 1	0 6	TM: (38G, 45G)					
Flowers 1	0 0 1	0 6	OPP: (50N)					
Gaffney 1	1 0 0	0 6	011. (0014)					
White 0	0 0 0	0 2						
TEAM 4	2 0 2 2/2	2/2034						
OPPONENTS 3	2 1 0 0/0	0/10 22						
2-Pt Conv: White,	, .	., .						
SACKS: Flowers 1,								
FUM/LOST:	SIISSON I, IN	2, 011 2						
1 011/ 11051.								

* PASSING	Att	Cmp	Yds	Cmp%	Yds/Att	TD	TD%	Int	Int%	Long	Sack/	Lost	Rating
Garoppolo	18	11	168	61.1	9.33	0	0.0	0	0.0	56	2/	20	91.9
Brissett	13	7	63	53.8	4.85	0	0.0	0	0.0	24	0/	0	67.1
TEAM	31	18	231	58.1	7.45	0	0.0	0	0.0	56	2/	20	81.5
OPPONENTS	44	29	313	65.9	7.11	1	2.3	2	4.5	37	2/	22	75.3



# **2016 Preseason Defensive Statistics**

Tackle Statistics based on Play-by-Play

PLAYER	T/	ACKLES	5		SACKS		IN	TERCE	PTIO	NS		FUM	BLES			SP	. TEA	MS	
Name	TT	UT	Α	S	Yds	QH	Int	Yds	TD	PD	FF	FR	Yds	TD	TT	UT	Α	FF	FR
Ramon Humber	6	5	1	0.0	0.0	0	0	0	0	0	0	0	0	0	0	0	0	0	0
Trey Flowers	5	4	1	1.0	18.0	2	0	0	0	0	1	1	17	1	1	1	0	0	0
Cre'von LeBlanc	5	4	1	0.0	0.0	0	1	0	0	2	0	0	0	0	0	0	0	0	0
Jonathan Jones	5	2	3	0.0	0.0	0	0	0	0	1	0	0	0	0	0	0	0	0	0
Shea McClellin	4	3	1	0.0	0.0	0	0	0	0	0	0	0	0	0	0	0	0	0	0
Elandon Roberts	4	2	2	0.0	0.0	0	0	0	0	0	0	0	0	0	1	1	0	0	0
Cedric Thompson	4	2	2	0.0	0.0	0	0	0	0	0	0	0	0	0	1	1	0	0	0
Jamie Collins	3	2	1	0.0	0.0	0	1	43	1	1	0	0	0	0	0	0	0	0	0
Cyrus Jones	3	2	1	0.0	0.0	0	0	0	0	0	0	1	0	0	0	0	0	0	0
Kamu Grugier-Hill	3	1	2	0.0	0.0	0	0	0	0	1	0	0	0	0	2	0	2	0	0
Justin Coleman	3	1	2	0.0	0.0	0	0	0	0	0	0	0	0	0	0	0	0	0	0
Woodrow Hamilton	3	0	3	0.0	0.0	0	0	0	0	0	0	0	0	0	0	0	0	0	0
Joe Vellano	2	1	1	0.0	0.0	1	0	0	0	0	0	0	0	0	0	0	0	0	0
Jabaal Sheard	2	1	1	0.0	0.0	0	0	0	0	0	1	0	0	0	0	0	0	0	0
Malcom Brown	2	1	1	0.0	0.0	0	0	0	0	0	0	0	0	0	0	0	0	0	0
Kevin Snyder	2	1	1	0.0	0.0	0	0	0	0	0	0	0	0	0	0	0	0	0	0
Rufus Johnson	2	1	1	0.0	0.0	0	0	0	0	0	0	0	0	0	0	0	0	0	0
Vincent Valentine	2	1	1	0.0	0.0	0	0	0	0	0	0	0	0	0	0	0	0	0	0
Geneo Grissom	1	1	0	1.0	0.0	1	0	0	0	0	0	0	0	0	1	1	0	0	0
Duron Harmon	1	1	0	0.0	0.0	0	0	0	0	0	1	0	0	0	0	0	0	0	0
Patrick Chung	1	1	0	0.0	0.0	0	0	0	0	0	0	0	0	0	0	0	0	0	0
Dont'a Hightower	1	1	0	0.0	0.0	0	0	0	0	0	0	0	0	0	0	0	0	0	0
Alan Branch	1	1	0	0.0	0.0	0	0	0	0	0	0	0	0	0	0	0	0	0	0
Chris Long	1	1	0	0.0	0.0	0	0	0	0	0	0	0	0	0	0	0	0	0	0
E.J. Biggers	1	1	0	0.0	0.0	0	0	0	0	0	0	0	0	0	0	0	0	0	0
Darryl Roberts	1	0	1	0.0	0.0	0	0	0	0	0	0	0	0	0	1	1	0	0	0
Jordan Richards	1	0	1	0.0	0.0	0	0	0	0	0	0	0	0	0	2	0	2	0	0
Vinnie Sunseri	1	0	1	0.0	0.0	0	0	0	0	0	0	0	0	0	0	0	0	0	0
Brock Vereen	1	0	1	0.0	0.0	0	0	0	0	0	0	0	0	0	0	0	0	0	0
AJ Derby	0	0	0	0.0	0.0	0	0	0	0	0	0	0	0	0	2	1	1	0	0
Steven Scheu	0	0	0	0.0	0.0	0	0	0	0	0	0	0	0	0	1	1	0	0	0
Brandon King	0	0	0	0.0	0.0	0	0	0	0	0	0	0	0	0	1	0	1	0	0
	71	41	30	2.0	0.0	4	2	43	1	5	3	2	17	1	13	7	6	0	0

FUMBLES	- LOST	(0-0)	0	
	No.	Lost	Own Rec	0.B.
	0	0	0	0
MISC. OFF	ENSIVE	STATS	5	

E STATS	5	
Ast	FF	FR
0	0	0
		Ast FF

				KEY
TT-Total Tackle	es			Int/Yds-Interceptions/Yards Returned
UT-Unassisted	Tackles			PD-Passes Defensed
A-Assisted Tac	kles			FF-Forced Fumbles
BLO	CKED KICK	S		
	XP	FG	Ρ	
Totals	0	0	0	



# AS OF AUGUST 14, 2016

UNCL         DOI         DOI <thdoi< th=""> <thdoi< th=""></thdoi<></thdoi<>					UGUST 14, 2016	AS OF						V	
6         Address, Darw, Data         P         6         2 (2012)         4         Lossing Tch Data         Steen, Ga.         3         Steen, Ga.         7         4         Address, Ga.         4         1         Address, Address, Ga.         4         1         Address, Address, Ga.         4         1         Address, Addres, Address, Address, Address, A	OSTER									μт	DOS	# NAME	#
Box         Address, Dersy         With         5-11         100         11/2/180         8         Trans Tech         The Woodhands, Toass         6         8         8         7         30000 jiii jiii jiii jiii jiii jiii jiii													
64         Bits, Chris.         Col.         6.2         30.         March         Bits, Chris.         P         V Association           9         Berthy, Vicado         D3         5.10         100         11/1199         11         Internation         10         Jammy GarcyCore           9         Berthy, Vicado         D3         5.10         100         11/1199         11         Internation         10         Jammy GarcyCore           9         Berthy, Vicado         D3         5.10         200         1/1199         11         Market, Chris.         11         Jammy GarcyCore           10         Berthy, Thomas         10         1.4         1.4         Christer State         11         Debardy GarcyCore           11         Berthy, Market         10         1.4         1.4         Christer State         11         Debardy GarcyCore           12         Berthy, Market         10         1.4         1.4         State         11         Debardy GarcyCore           13         Berthy, Market         10         1.4         Debardy GarcyCore         11         Debardy Market         11         Debardy Market           14         Berthy, Market         1.4         Debardy Market <t< td=""><td>P</td><td></td><td></td><td></td><td></td><td></td><td></td><td></td><td>190</td><td>5-11</td><td>WR</td><td></td><td></td></t<>	P								190	5-11	WR		
B         B         B         Control, Marchulas         TE         6 - 6         29         20/10/197         9         Toosa AMM         Toylor, Teas         10         Juling regregation           39         Bordsy, Vices         Call - 0         10         13/10/18         R         Intelling         Call - 0/19         All - 0/19         All - 0/19         All - 0/19           39         Bordsy, Marchulas         Call - 0         23         Signappinon	Q					-						,	
9         Betty, Vorgeb         DB         5-10         100         1/1/190         R         Instain         Convend, Chen         11         Land Statum           28         Boyst, L. Garretto         88         6.4         20         10/10/10         21         Torn Boxy           29         Boxt, L. Garretto         88         6.4         22         1/1/19/20         7         Montpart           29         Boxt, Alam         D         C. Garretto         Statum         Statuu	DI QI												
jack         Barr, L.J.         Cal.         6.4         9.00 (12):197         8.         Wettern Merlingen         Noch Marin Black, Ru.J.         1.1         Tembody.           38         Bohrt, Bondon         88         5.1         220         126/1190         5.         Messigapi         Sim Hooky, L.J.         13         Dehodra Some           7         Besser, Jondon         88         5.1         220         127         Tembody.         14         Center Mergen           7         Besser, Jondon         88         5.0         220         126         Center Control         16         Center Control         17         Tembody.           8         Bour, Machem         C.B.         2.0         221/19/10         1         Word Machem         10         Action Machem           9         Control, Low         K.S.         1.0         221/19/10         1         Word Machem         10         Action Machem           10         Control, Low         K.S.         1.0         221/19/10         1         Word Machem         10         Action Machem           12         Control, Low         K.S.         10         Action Machem         1         Action Machem         10         Action Machem	, Qi W												
Sea         Badon, Barch, Alm         RB         5-11         220         1/2/1990         S         Mussiagui         Baton, Man, Calif.         File	QI												
12         Barko, Tam         GB         64         52         37,977         17         Mittigen         Sam Mates, Catr.         18         16         Development           7         Branch, Akm         GB         64         350         22,71993         18         North Carolina Solar         North Caro	W		3	1		Oregon		12/5/1986	250	6-0	RB		
97         Brain, Aan         D.         6         6         6         10         10         Particle         Paritite         Paritite <td>W</td> <td></td> <td>,</td> <td></td>	W											,	
2         Signit, Scopy         QB         6         4         20         12/11/2013         R         North Carolina State         West Phalm Beach, Ris.         11         Handhousse           10         Boren, Makom         CL         6         20         2/11/94         2         Tosas         Bernian, Tosas         18         Mattern Obsain           11         Boren, Makom         CL         6         3         2         Tosas         West Alatama         Voidabary, Mas.         18         Mattern Obsain           12         Corter, Durbo         CL         6         3         3         West Alatama         Voidabary, Mas.         2         Cryuz, Master, Mas.         2         Cryuz, Master, Mass.         2         Cryuz, Master, Chang, Master, Mas	W											11	
j+l         Born, Doubl         Ref         Statu         J         Bits         Match         J         Sinth         Dist         J         Sinth         Dist         J         Match         Bits         J         Sinth         Dist         J         Match         Match         Match         Match         Match         J         J         Match	W											,	
1         Eller, Matcolm         CB         6.1         315         Vietshap, Mas.         Vietshap, Mas.         2         Justoch Ruber           10         Cantor, Noros         CL         6.5         335         Systems         B Coport, Calif.         32         Justoch Ruber         32         Casto, Lokade         Vietshap, Mas.         32         Casto, Lokade         Vietshap, Mas.         32         Coport, Calif.         33         Colif.         34         Colif         34	W											, ,	
51         Carton, Marcua         0.         6-5         325         Str/1288         6         Tozac Dress, Mary         Deckes, Trans.         22         Just Action           11         Carton, Marcua         0.         6-11         216         Stranmento Statu	W	Malcolm Mitchell			Brenham, Texas	Texas	2	2/2/1994					
ep         Carbon, Jone         LS         6-5         254         4/16/1929         2         Narry         El Capin, Calif.         21         Caluma, Patrick         23         Clave, Rain         CB         24         Cytue         24         24         24         24         24         24         24         24         24         24         24 <th24< t<="" td=""><td>CE</td><td></td><td></td><td></td><td>-</td><td></td><td></td><td></td><td></td><td></td><td></td><td></td><td></td></th24<>	CE				-								
13         Carber, Dekndre         WR         5-8         100         47/10/1992         1         Social         Sin Jose, Calif.         24         Clump, Particle Carbon, Calif.         24         Clump, Particle Carbon, Calif.         24         Clump, Particle Carbon, Calif.         24         Clump, Nume         18         6-7         200         17/11/1994         24         Temessee         Binnewick, Cal.         27         D Ling Particle           10         Colins, Jonathan         6         6-3         200         17/11/1994         4         North Carbon         27         D Ling Particle           11         Edebran, Julan         0         6-3         200         5/2/1994         4         North Carbon         27         D Ling Particle           12         Dobon, Aaron         WR         6-3         200         5/2/1994         5         North Carbon         23         D Carbon         27         D Carbon         28         North Carbon         28         Anaras         Huntowin, A.         29         D Carbon         27         D Carbon         27         D Carbon         27         D Carbon         28	DE											,	
23         Churg, Farck         S         6         6         Cogen         Parcho Cuzenong, Call         7         2         Excession         7           91         Collins, Jamie         18         6-3         20         10/20198         2         Terrease         Parcelo Cuzenong, Call         2         Ligan Park           91         Collins, Jamie         18         6-3         200         10/201994         4         Nethol Coreina         2         10         Parcelo Cuzenong, Call         2         10         Park Poberts           17         Debon, Aaron         WB         6-3         200         200         12/14/198         5         Ohio Sale         Duahn, WL.         30         Duann Hermon           18         Edemon, Julian         WL         6         200         200         12/14/198         5         Ohio Sale         Duahn, WL.         30         Duann Hermon           10         Garogoob, Airriny         CB         6-6         205         9/1192         3         Sanford         Houston, Mass         30         Duahn, Mu.         30         Duann Hermon           10         Garogoob, Airriny         CB         6-4         255         9/1192         3         San	CE	-				,						,	
11         Colline, Jannel         LB         6-3         250         1/2/2/1989         4         Souther Messingpi         Mocal Treek, Mis.         27         0         Derry Roberts           86         Detry, AJ         TE         6-5         255         9/2/1/1918         5         Beown         Diver Link, Janes         2         A Dames         Vitington, Nucl.           17         Doborn, Azron         WR         6-3         255         7/2/1/1918         5         Beown         Collectivelik, Pa.         23         Janes Withe           17         Doborn, Azron         WR         6-6         220         7/2/1/1918         5         Goldmen, Treus, Mis.         23         Doran Hammon           18         Doranter, Markan         WR         6-6         220         7/2/1/1918         5         Cocard, Cocker, Fa.         33         Dorant Hammon           27         Order, D., Markan         R         6-0         220         7/2/1/1918         3         Souther Maxan         34         Dorant Hammon           36         Grinterry, Markan         R         6-10         220         4/2/1/191         3         Souther Maxan         35         Cervon LeBlanc         36         Derant Hammon	DI											,	
G S Coper, Jonathan         G Go Coper, Jonathan         G Go Zoper, Jonathan         Weimington, N.C.         27 o D.J. Foster           G Devin, James         FB         G-3         255         7/2/1989         4         North Carloin         Weimington, N.C.         27 o D.J. Foster           G Devin, James         FB         G-3         255         7/2/1989         4         Brown         Gillerstellie, Pa.         29         LeGarnette Blauxt           G Devin, James         DB         G-0         220         Z/2/1998         5         Ninshall         Dublar, M.V.         30         Donathra Index           G Dervin, James         DB         G-0         220         Z/2/1993         3         Sandrof         Honshall         Ninshall         30         Donathra Index           G Dervin, James         Diff         Chrone         James Mark         Sandrof         Sandrof         James Mark	CE	Logan Ryan	6	2	Brunswick, Ga.	Tennessee	2	3/27/1993					
B6         Derby, AJ         TE         6-5         255         9/2/19/21         2         Atamas         Down Clip, Low         22         James VHb           17         Dobson, Aaron         WR         6-3         255         7/2/19/88         6         Brown, Kurk         0.00         0.01	DI											,	
46         Develan, James         FB         6-3         255         7/23/1981         4         Brown         Cillectraille, PA.         29         LeGamette Blount           13         Ebrer, Nate         DB         6-3         255         7/23/1981         4         Marshall         29         LeGamette Blount         30         Jonarham.Ames           14         Eteleman, Julian         WR         5-10         200         7/23/1981         8         Kert State         Dublin, (Na         32         Dorn McCourty           17         Fleming, Cameron         0.6         6-2         200         7/21/1981         8         Antona State         Scattadia, Aliz.         33         Don Lewis           20         o Foater, D.J.         88         6-0         155         11/22/1993         8         Antona State         Scattadia, Aliz.         38         Deradorn Kiro,           20         Graspook, Jimmy         0.6         6-2         220         Schroline Jimmin         Hatora, State         38         Brandon Biden           22         Graspook, Jimmy         0.6         6-2         220         Schroline Jimmin         Hatora, State         38         Brandon Biden           23         Graspook, Jimmy	RI												
17         Dockon, Aaron         WR         6-3         205         7/22/1991         4         Marshell         Duckin, Ohio         33         Ducen Index, WX.         53         DucenI													
43         Ebber, Nalen         WB         6-0         220         12/1/1988         5         Ohio State         Dublin, Ohio         31         Jonatian Jones           71         Fleming, Cameon         OL         6-6         320         9/2/1992         3         Stanford         Houtshi, Al.         33         Donal Brown           70         Forker, Trey         DL         6-6         205         9/2/1993         R         Artanasa         Huntshik, Al.         33         Donal Brown           70         Forker, Jonathan         LB         6-2         26         6/19199         R         Artanasa         Cocont Censk, Fila.         35         Order Norker, State         State         Cocont Censk, Fila.         36         0 dargerb, Nan.         38         Brandon King         38         Brandon King         38         Brandon Cing         38         Brandon	DE											,	
71         Fenning, Cameon         OL         6-6         320         9/3/1992         3         Stanford         Huutsvin, Huutsvin, L         33         Donal Brown           70         o Folser, D.J.         RB         6-0         195         11/22/1993         R         Artanasa         Statutson, Texis         35         Octaffley, Tyler         RB         6-0         195         11/22/1993         R         Artanasa         Consol         36         Octaffley, Tyler         RB         6-0         220         4/20/191         3         Stanford	DI		1	3	,	Ohio State		12/14/1988				,	
98         Flower, Trey         DL         6.2         265         Priory, Lonalhan         14         50         Carlword, Park           55         Freery, Jonathan         LB         6.4         255         6/15/198         5         Reparts         Concul Creek, Fla.         30         0         7/6         Cathword, Park         31         0         7/6         Cathword, Park         31         0         7/6         Cathword, Park         32         Cathword, Park         33         0         7/6         Cathword, Park         33         1         Cathword, Park         33         1         Cathword, Park         33         1         Cathword, Park         33         1         Cathword, Park         33         2         Cathword, Park         34         Cathword,	DI											,	
27         0         RB         6-0         155         11/22/19/33         R. Artons State         Scottsdia, Artz.         55         5         5         5         5         1000000000000000000000000000000000000	RI												
15         Freery, Jonathan         LB         6.2         255         of 151999         5         Rugers         Coccout Creek File.         All           10         Garoppok, Jimmy         QB         6.2         225         11/211991         3         Ensem linicis         Arington, II.         37         Jordan Richards           10         Garoppok, Jimmy         QB         6.2         225         11/211991         3         Eastern linicis         Marington, II.         37         Jordan Richards           12         Grackowski, Rob         TE         6.2         205         6/419992         2         Oklahoma         Hutchinson, Kan.         39         E.1. Biggers           14         Hamiton, Quon         L6         2.2         05         16/1994         R         Eastern linicis         Honoxlu, Hawai         42         Virme Sumeri           14         Hamon, Duon         DB         6.1         205         17/41991         4         Rugers         Magrolin, Del.         44         48         Berrow Norma           15         Hoign, Ouron         DB         6.1         205         17/21987         Nate Enberr         44         48         Agroup Misson         50         Jordat Hiphower <td>RI</td> <td></td>	RI												
16         0         Cardingy, Yier         RB         6.0         220         4/201991         3         Sprind         <	RI		-										
10         Garappico, Jimmy         QB         6.2         2.2         51 / 128/1991         3         Easter linicia         Arington, IL         97         Jordan Richards           92         Grissom, Geneo         DL         6.4         255         6/1/1992         2         Oklahoma         Hutchinson, Kan.         39         E1. Biggers           92         Grissom, Geneo         DL         6.4         255         6/1/1992         2         Oklahoma         Hutchinson, Kan.         39         E1. Biggers           91         Haladon, Ouno         DL         6.2         20         6/61/1994         R         Eastern linicis         Horokul, Hawai         42         Virnie Sumeri           10         Harmon, Ouron         DL         6.3         315         12/2/1987         Misson State         Diriki, Hawai         44         Harmon, Culf.         46         James Develin         46         James Develin         46         James Develin         46         James Develin         48         6 Roy CWistani         48         6 Roy CWistani </td <td>DI</td> <td></td> <td></td> <td></td> <td></td> <td>-</td> <td></td> <td></td> <td></td> <td></td> <td></td> <td></td> <td></td>	DI					-							
92         Gradowski Rob         DL         6-4         255         6//1992         2         Okahoma         Hutchinson, Kan.         39         E.J. Biggers           8         Gradiev-Hill, Karnu         LB         6-2         220         6/1471904         R         Eastern Illinois         Horobulu, Havaii         42         Virnie Sursenti           74         d hamilton, Unodrow         DL         6-3         315         12/201192         R         Mississippi         Raleigh, Miss.         44         Steven Scheu           10         Hamor, Duron         DB         6-1         226         1/2/119191         4         Rugers, Magnala, DL         45         Kernik Singler           14         Hager, Chris         WR         5-11         226         1/2/4/1981         4         Magnar, Dain, Calif.         46         46         Janes: Develin           15         Hogan, Chris         WR         5-11         226         1/2/4/1981         4         Momouth         Ramapo, NJ.         46         46         47         Josef, Josef, Josef, Josef, Josef         49         Josef, Josef, Josef, Josef         40         Josef, Josef, Josef, Josef         42         Josef, Josef, Josef         40         Josef, Josef, Josef, Josef         48	DI												
87         Condowski, Rob.         TE         6.6         265         6/14/1980         7         Atoma         Pittsburgh, Pa         41         Cedic: Thompson.           89         o Halapio, Jon         OL         6-2         200         6/21/1981         1         Florida         St. Petersburgh, Pla         42         Viruse Surgeri           81         Halapio, Jon         OL         6-3         200         7/21/1987         7         Missouri Sate         Dwight, Jll         44         Steven Scheur           81         Halapio, Cay         TE         6-3         204         7/21/1987         7         Missouri Sate         Dwight, Jll         45         Kewin Snyder           14         Halpro, Chris         WR         5-11         185         10/21/1918         4         Momouth         Ramapo, NJ         48         6         0/24 Villamms           15         Holder, Chory         RB         6-1         201         10/21/1918         4         Momouth         Ramapo, NJ         48         0         0/24 Villamms           15         Holder, Namou         LB         6-11         201         10/21/1918         2         Indicisate         Daisa, Daisate         Daisa, Daisate	RI												
48         6 Crugier-Hill Kamu         LB         6.2         220         6/2/1991         4         Featershino, Konovic         42         Vinis Surgeri           74         d Hamilton, Woodow         DL         6.2         200         6/2/1992         R         Mississippi         Featershino, S.         44         Steven Schwei           10         Harbor, Clay         TE         6.3         315         1/2/1/1991         4         Ruger, Steven Schwei         44         Steven Schwei           14         Harbor, Clay         TE         6.3         265         3/1/2/1990         5         Alabama         Lewisburg, Tern.         46         James Gruger-Hill           14         Harber, Chris         WR         6.1         210         10/2/1/1983         4         Hormouth         Ramapo, Nan.         48         Jaces Corna           15         Humber, Ramon         LS         6.1         210         10/1/3/1983         4         Hormouth, Renerican Samoa         50         Rob Mithowich           16         Jonesdo, Arthory         DL         6.1         210         11/2/1/1993         2         Ionelia State         Jaes, Foas         LL         50         Rob Mithowich         50         Jonelia Harborich	CE											,	
99         0 Habelo, Jon         OL         6-3         20         202(3/197)         1         Findia         St. Pettenburg, Fin.         43         Nate Ener.           41         Harbor, City         TE         6-3         240         7/2/1987         7         Missuit State         Divigit, III.         43         Nate Ener.           30         Harmor, Duron         DB         6-1         205         1/2/1993         1         California         Encino, Calif.         44         Mare Column           54         Hightower, Dont'a         LB         6-3         255         Rissuit State         Magnola, Dail         44         der Same Column           51         Hoga, Ouris         WR         6-1         225         R/1/1992         Ababran         Levisour, Tern.         44         der Same Column           63         Jackson, Tre'         G         6-4         320         1/2/1/1992         2         Ionida State         Jackson, Same         510         Bor Pore Villiamis           50         d Johnson, Rufus         LB         5-10         190         9/2/1/193         R         Alabam         Sattron, Ga.         53         Ramon Humber           71         Jones, Jonathan         DB	n S Di				-								
14       d Hamibo, Woodow       DL       6-3       315       12/201/92       R       Mississippi       Balejh, Miss_       44       Steven Schue         18       Harbor, Cary       TE       6-3       205       11/2/1/1931       4       Rudgers       Magnola, Del.       46       James Develin         14       Harper, Chris       WR       S-11       185       12/1/1931       5       Alabama       Lewisburg, Tern.       48       6       Asma Gruger-Hill         14       Harper, Chris       WR       6-1       210       10/2/1/198       4       Mormouth       Ramapo, N.J.       48       6       Asma Gruger-Hill         15       Honger, Chris       WR       6-1       210       10/2/1/198       4       Mormouth       Ramapo, N.J.       48       0       Barne Gruger-Hill         15       Honger, Chris       WR       6-1       210       10/2/1/198       4       Mormouth       Ramapo, N.J.       48       0       Barne Gruger-Hill       48       0       Barne Gruger-Hill       48       Barne Gruger-Hill       48       D       Barne Gruger-Hill       49       Jore Chris       10       Jore Chris       10       Jore Chris       10       10       10 <td>DI</td> <td></td>	DI												
11         Harbor, Clay         TE         6-3         240         7/2/1987         7         Missouri Sate         Dought, Del.           14         Harper, Chris         WR         5-11         125         12/2/1991         1         California         Endo., Calif.         44         diames Develin         47         Joey Josefa           15         Hogan, Chris         WR         6-1         210         10/2/1988         4         Monrouth         Ramop, N.J.         48         d Karm Grupt-Hill           15         Hogan, Chris         WR         6-1         215         10/2/1983         4         Monrouth         Ramop, N.J.         48         d Karm Grupt-Hill         48         d Karm Grupt-Hill         48         Charpin Park, Minn.         49         Joec, Caradona         52         Elandon Roberts         50         Rob Minkovch         52         Elandon Roberts         50         Roberts         52         Elandon Roberts         50         Roberts         52         Elandon Roberts         50         Alonson, Rufus         LB         5-10         9         9/20/1993         R         Alubra         Caradona         52         Elandon Roberts         50         Alonsharn Freery         50         Alonsharn Endona         56 <td>TE</td> <td></td>	TE												
14         Hurger, Chris         WR         5-11         185         12/7/1993         1         California         Endo. Colif.         47         Jorg Viseria           54         Hightower, Dont'a         LB         6-3         265         31/21/91         5         Alabama         Lewidburg, Tenn.         48         6         Km Gruger-Hill           53         Hurnber, Ramon         LB         5-11         235         Birlo1187         8         North Dakota State         Champian, N.J         49         Joec Cardona           53         Jackson, Tre'         G         6.4         320         12/14/1992         2         Fload State         Jesup, Ga.         52         Elandon Roberts           54         Johnson, Rufus         LB         6.5         280         8/29/1990         2         Tarleton State         Dalas, Texas         54         Donta' Hightower           54         Jones, Orwus         CB         5.10         100         11/2/9/198         R         Alabama         Batimore, Mal.         58         Sheat McClellin           75         Karas, Frank         DL         6.5         310         10/28/1983         R         Auburn         Cardotand state         58         Mato, Ga.	LE											,	
14         Hightbower, Dontha         LB         6-3         265         3/12/1990         5         Alabama         Lewishung, Tern         48         d Kaming, Grugier-Hill           15         Hogan, Chris         WR         6-11         210         10/24/1988         4         Monmouth         Ramapo, N.J.         48         o Bryce Williams           47         Losefa, Joey         RB         6-0         245         6/19/1992         1         Harwait         Pago Pago, American Samoa         50         Rob Ninkovich           63         Jackson, Rufus         LB         6-5.2         28         R/21/1992         2         Louislans State         New Oheans, La.         50         Ramon Humber           24         Jones, Ornathan         DB         5-10         200         11/29/1993         R         Alabama         Baturn         Carrollton, Ga.         58         Shea McClellin           75         Karas, Ted         G         6-4         305         3/19/1993         R         Malabama         Surverson, Ohio         68         Shea McClellin         59         Jontahan Freeny           74         Kains, Jash         DL         6-4         305         3/19/1993         R         Auburn         Auba	FE	James Develin					4	1/24/1991				,	
15         Hogan, Chris         WR         6-1         210         10/24/1986         4         Monmouth         Ramon, N.J.         48         0 Bryce Williams           53         Humber, Ramon         LB         5-11         235         8/10/1987         8         North Dakta State         Pago Pago, American Samoa         49         Joe Cartona           63         Jackson, Tre'         G         6-4         320         12/14/1992         2         Forida State         Jeson, Ca.         52         Bohnikovich           59         Johnson, Authory         DL         6-2         295         12/24/1993         2         Tarteton State         Dalabama         Baltimore, Md.         52         Elandon Roberts           51         Jones, Cyrus         CB         5-10         200         11/29/1993         R         Auburn         Cartonanab, Ga.         59         d Aluta, Johnson         58         Shea MoClellin           72         Kearse, Frank         DL         6-5         300         12/29/1989         K Kent State         Mason, Con.         62         Joe Thurey         59         d Aluta, Johnson         59         d Aluta, Johnson         59         d Aluta, Johnson         59         d Aluta, Johnson         50	RI												
53         Humber, Ramon         LB         5-11         23.5         81/10/1987         8         North Dakota State         Chango Pago, American Samoa         49         Joe Cardona           47         losefa, Joey         RB         6-0         245         6/19/1991         1         Hawai         Pago Pago, American Samoa         50         Rob Ninkovich           53         Johnson, Anthony         DL         6-2         29.5         1/24/1993         2         Louisiana State         New Polerans, La.         53         Ramon Humber           24         Jones, Cyrus         CB         5-10         200         11/29/1993         R         Alabama         Baltonic         Nonthoko Kaltonic         53         Jonathan Freenry           71         Jones, Cyrus         CB         5-10         100         19.02/1993         R         Auburn         Carrolina, Ga.         58         Neb Ninkovich           72         Kearse, Frank         DL         6-5         310         10/28/1988         Auburn         Alabama A&M         Savannah, Ga.         60         David Andrews           67         Kilne, Josh         OL         6-3         305         1/2/1968         Temple         Windosr, Com.         61         Macoca	I LE TE				-								
47       Iosefa, Joey       RB       6-0       245       6/19/1991       1       Hawaii       Pago Pago, American Samoa       50       Rob Ninkovich         63       Jackson, Tre'       G       6-4       320       12/14/1992       2       Florida State       New Orleans, La.       52       Eladon Roberts       53       Ramon Humber         59       Jones, Cyruis       LB       6-5       280       8/28/1990       2       Tarleton State       Dallas, Texas       54       Dorra Hightower       55       Saman Humber         31       Jones, Cyruis       CB       5-10       200       12/16/1993       R       Auburn       Camulton, Ga.       55       Somathan Freeny         72       Kearse, Frank       DL       6-5       310       10/28/1988       6       Alabama       Savannah, Ga.       60       David Andrews       61       Marcus Camon       63       62       Jones, La, Jones, Jonathan Freeny       53       Jones, La, Jones, Jonathan Freeny       53       Jones, La, Jones, Jones, Ind.       59       Jones, La, Jones, Jones, Ind.       50       Actins, Jones, Ind.       50       Actins, Jones, Ind.       50       Actins, Jones, Jones	LS												
63       Jackson, Tre'       G       6-4       320       12/14/1992       2       Fordis State       Jexy, Ga.       52       Elandon Roberts         65       d Johnson, Anthony       DL       6-5       289       1/24/1993       2       Louisians State       New Orleans, La.       53       Ramon Humber         24       Jones, Cyrus       CB       5-10       200       1/24/1993       R       Alabama       Ballas, Texas         24       Jones, Cyrus       CB       5-10       200       1/24/1993       R       Alabama       Ballas, Texas         24       Jones, Cyrus       CB       5-10       200       1/29/1993       R       Alabama       Ballas, Texas         27       Karas, Ted       G       6-4       305       3/15/1983       R       Milmois       Indinapolis, Ind.       59       9       Anthos       60       David, Andrews       60       David, Andrews       61       Marcus Cannon       62       David, Andrews       61       Marcus Cannon       62       David, Andrews       63       Tre' Jackson       64       Chis       57/4/196       8       Tendia, Katatic       Belle Glade, Fla.       64       Chis       50       Jonathan Freeny       63	DI												
59       d Johnson, Rufus       LB       6-5       280       8/28/1990       2       Tarteton State       Dallas, Texas       54       Donts, Cyrus       CB       5-10       200       11/29/1993       R       Alabama       Baltimore, Md.       55       Jonathan Freeny       55       Jonathan Freeny         75       Karas, Ted       G       6-4       305       3/15/1993       R       Illinois       Indianapolis, Ind.       59       d Streat McClelin,         75       Karas, Frank       DL       6-5       310       0/2/29/1983       R       Illinois       Indianapolis, Ind.       59       d Streat McClelin,         76       Kilne, Josh       OL       6-3       300       12/29/1989       4       Kent State       Mason, Ohio       61       Marcus Cannon       62       Joe Thurey         94       Kuhn, Markus       DL       6-4       315       5/(1986       5       North Carolina State       Weinheim, Germany       63       Tre' Jackson         95       Leglanc, Crevon       CB       5-11       190       7/25/1994       R       Fiorida Attantic       Bele Glade, Fia.       65       o Anthony Johnson         95       Long, Chris       DE       6-3	LE												63
24         Jones, Cyrus         CB         5-10         200         11/29/1993         R         Alabama         Baltimore, Md.         55         Jonathan         55         Jonathan         50           31         Jones, Jonathan         DB         5-10         109         9/20/1993         R         Auburn         Carrollton, Ga.         58         Shea McClellin           75         Karras, Ted         G         6-4         305         3/15/1993         R         Auburn         Carrollton, Ga.         59         dottalaplo           36         d King, Brandon         DB         6-2         220         6/8/1993         2         Auburn         Alabaster, Ala.         60         David Andrews           67         Kine, Josh         OL         6-3         300         12/29/1989         4         Kent State         Mason, Ohio         61         Marcus Cannon         62         Joe Thurey         64         Chris Barker         63         Tor 4/Jackson         64         Chris Barker         65         Jonathan Cooper         65         Jonathan Cooper         66         Parocus Cannon         65         Jonathan Cooper         65         Jonathan Cooper         65         Jonathan Cooper         66         Baryan Stork	LE	Ramon Humber			New Orleans, La.	Louisiana State		1/24/1993					
31         Jones, Jonathan         DB         5-10         190         9/20/1993         R         Auburn         Carrollton, Ga.         56         Shea McClellin           75         Karas, Ted         G         6-4         305         3/15/1993         R         Illinois         Indianapolis, Ind.         59         d         Auburn           36         d King, Brandon         DB         6-2         220         6/8/1993         2         Auburn         Alabaster, Ala.         60         David Andrews           67         Kline, Josh         OL         6-3         305         7/4/1866         8         Temple         Windsor, Conn.         62         Joe Thuney           94         Kuhn, Markus         DL         6-4         315         5/6/1986         5         North Carolina State         Weinheim, Germany         63         Tre' Jackson           95         Lewis, Dion         RB         5-8         192         9/27/1990         5         Pitsburgh         Blairstown, N.J.         65         Anthony Johrson           94         Matrin, Keshawn         WR         5-11         190         7/20/1993         R         Artzona State         Encino, Calif.         65         Anthony Johrson	LE											,	
75       Karras, Ted       G       6-4       305       3/15/1993       R       Illinois       Indianapolis, Ind.       59       d Rufus Johnson         72       Kearse, Frank       DL       6-5       310       10/22/1989       6       Alabama A&M       Savannah, Ga.       60       David Andrews         67       Kline, Josh       OL       6-3       300       12/29/1989       4       Kent State       Mason, Ohio       61       Marcus Cannon       62       Joe Thuney         94       Kuhn, Markus       DL       6-4       315       5/(1986       8       Temple       Windsor, Conn.       62       Joe Thuney       63       Tre' Jackson         35       LeBlanc, CreVon       CB       5-11       190       7/25/1994       R       Florida Atlantic       Belle Glade, Fla.       66       d Anthory Johnson       65       o Jonathan Cooper         16       Lucien, Devin       WR       6-2       200       6/26/1993       R       Arizona State       Weistand, Mich.       66       By anya Stork       67       Joe Halapio       68       Ladrian Waddle       69       Shaq Mason         16       Lucien, Devin       WR       6-2       200       8/191897	LE			_									
72       Kearse, Frank       DL       6-5       310       10/28/1988       6       Alabama A&M       Savannah, Ga.       59       o       Jon Halapio         36       d King, Brandon       DB       6-2       220       6/8/1993       2       Auburn       Alabaster, Ala.       60       David Andrews         96       Knighton, Terrance       DT       6-3       305       7/4/1986       8       Temple       Windsor, Conn.       62       Joe Thurey       63       Tre Jackson         94       Kuhn, Markus       DL       6-4       315       5/6/1986       5       North Carolina State       Windsor, Conn.       62       Joe Thurey       63       Tre Jackson         35       Lewis, Dion       RB       5-8       195       9/27/1990       5       Pittsburgh       Blairstown, N.J.       65       0 Anthron Johnson         93       Lewis, Dion       WR       5-11       195       3/15/1990       5       Michigan State       Westland, Mich.       66       Bryan Stork         69       Macourt, Keshawn       WR       5-11       195       8/13/189       7       Rutgers       Montvale, N.J.       70       Joe Vellano       71       Carenon Fleming <t< td=""><td>LE</td><td></td><td></td><td></td><td></td><td></td><td></td><td></td><td></td><td></td><td></td><td></td><td></td></t<>	LE												
67         Kline, Josh         OL         6-3         300         12/29/1989         4         Kent State         Mason, Ohio         61         Marcus Cannon           96         Knighton, Terrance         DT         6-3         355         7/4/1986         8         Temple         Windsor, Conn.         62         Joe Thuney           96         Kuhn, Markus         DL         6-4         315         5/6/1966         5         North Carolina State         Weinheim, Germany         63         Tre' Jackson           31         Lewis, Dion         RB         5-8         195         9/27/1990         5         Pittsburgh         Blairstown, N.J.         65         6         Anthony Johnson           95         Long, Chris         DE         6-3         270         3/28/1968         9         Virginia         Charlottswille, Va.         65         Jonathan Cooper           16         Lucien, Devin         WR         6-2         200         6/26/1993         R         Arizona State         Encino, Calif.         66         Bryan Stork           82         Martin, Keshawn         WR         6-1         100         8/28/1990         5         Boise State         Mortvale, N.J.         70         Joe Vellano	OL												
96         Knighton, Terrance         DT         6-3         355         7/4/1986         8         Temple         Windsor, Conn.         62         Joe Thury           94         Kuhn, Markus         DL         6-4         315         5/6/1986         5         North Carolina State         Weinheim, Germany         63         Tré Jackson           35         LeBlanc, Cre'von         CB         5-11         190         7/25/1994         R         Florida Atlantic         Belle Glade, Fla.         63         Tré Jackson           36         Lucien, Devin         RE         5-8         195         9/27/1990         5         Pittsburgh         Blairstown, N.J.         65         d Anthony Johnson           16         Lucien, Devin         WR         6-2         200         6/26/1993         R         Arizona State         Encino, Calif.         65         Joash Kline           94         Mason, Shaq         OL         6-1         310         8/28/1993         2         Georgia Tech         Columbia, Tenn.         68         LaAdrian Waddle           58         McCourty, Devin         DB         5-10         195         8/13/1987         7         Rutgers         Montvale, N.J.         70         Joe Vellano <td>C</td> <td>David Andrews</td> <td>0</td> <td>e</td> <td>Alabaster, Ala.</td> <td>Auburn</td> <td>2</td> <td>6/8/1993</td> <td>220</td> <td>6-2</td> <td>DB</td> <td>6 d King, Brandon</td> <td>36</td>	C	David Andrews	0	e	Alabaster, Ala.	Auburn	2	6/8/1993	220	6-2	DB	6 d King, Brandon	36
94         Kuhn, Markus         DL         6-4         315         5/6/1986         5         North Carolina State         Weinheim, Germany         63         Tre' Jackson           35         LeBlanc, Crevon         CB         5-11         190         7/25/1994         R         Florida Atlantic         Belle Glade, Fla.         64         Chris Barker           95         Long, Chris         DE         6-3         270         3/28/1985         9         Virginia         Charlottesville, Va.         65         d Anthony Johnson           82         Martin, Keshawn         WR         6-2         200         6/26/1993         R         Arizona State         Encino, Calif.         66         Bryan Stork           82         Martin, Keshawn         WR         6-1         130         8/28/1993         2         Georgia Tech         Columbia, Tenn.         68         LaAdrian Waddle           84         McClellin, Shea         LB         6-3         250         8/1/189         5         Boise State         Martin, Karkavon         0L         6-4         320         6/23/1990         3         Louisiana-Monroe         Canton, Texas         71         Cameron Fleming           19         Mitchell, Malcolm         WR <td< td=""><td>OL</td><td></td><td></td><td></td><td></td><td></td><td></td><td></td><td></td><td></td><td></td><td></td><td></td></td<>	OL												
35         LeBlanc, Cre'von         CB         5-11         190         7/25/1994         R         Florida Atlantic         Belle Glade, Fla.         64         Chris Barker           33         Lewis, Dion         RB         5-8         195         9/27/1990         5         Pittsburgh         Blairstown, N.J.         65         d Anthony Johnson           95         Long, Chris         DE         6-3         270         3/28/1985         9         Virginia         Charlottesville, Va.         65         Jonathan Cooper           16         Lucien, Devin         WR         6-2         200         6/26/1993         R         Arizona State         Encino, Caiff.         66         Bryan Stork           69         Mason, Shaq         OL         6-1         310         8/28/1993         2         Georgia Tech         Columbia, Tenn.         68         LaAdrian Waddle         69         Shaq, Mason           32         McCourty, Devin         DB         5-10         195         8/13/1987         7         Rutgers         Montvale, N.J.         70         Joe Vellano         71         Cameron Fleming           34         McKeull, Malcolm         WR         6-1         200         7/20/1993         R         Geo	0												
33         Lewis, Dion         RB         5-8         195         9/27/1990         5         Pittsburgh         Blairstown, N.J.         65         d Anthony Johnson           95         Long, Chris         DE         6-3         270         3/28/1985         9         Virginia         Chariottesville, Va.         65         d Anthony Johnson           16         Lucien, Devin         WR         6-2         200         6/28/1993         R         Arizona State         Encino, Calif.         66         Bryan Stork           82         Martin, Keshawn         WR         5-11         195         3/15/1990         5         Michigan State         Westland, Mich.         67         Josh Kline           69         Mason, Shaq         OL         6-1         310         8/28/1993         2         Georgia         Marsing, Idaho         69         Shaq Mason           74         o Milton, Keavon         OL         6-4         320         6/23/1990         3         Louisiana-Monroe         Canton, Texas         71         Cameron Fleming           79         Mitchell, Malcolm         WR         6-1         200         7/20/1983         R         Feorgia         Valdosta, Ga.         72         Frank Kearse	G											. ,	
95         Long, Chris         DE         6-3         270         3/28/1985         9         Virgina         Charlottesville, Va.         65         o Jonathan Cooper           16         Lucien, Devin         WR         6-2         200         6/26/1993         R         Arizona State         Encino, Calif.         66         Bryan Stork           82         Martin, Keshawn         WR         5-11         195         3/15/1990         5         Michigan State         Encino, Calif.         66         Bryan Stork           68         Mason, Shaq         OL         6-1         310         8/28/1993         2         Georgia Tech         Columbia, Tenn.         68         LaAdrian Waddle           58         McClellin, Shea         LB         6-3         250         8/1/1989         7         Rutgers         Montvale, N.J.         70         Joe Vellano           74         Milton, Keavon         OL         6-4         320         6/23/1990         3         Louisiana-Monroe         Cantton, Texas         71         Cameron Fleming           74         Mitchell, Malcolm         WR         6-1         200         7/20/193         R         Georgia         Valdosta, Ga.         72         Frank Kearse												,	
B2         Martin, Keshawn         WR         5-11         195         3/15/1990         5         Michigan State         Westland, Mich.         67         Josh Kline           69         Mason, Shaq         OL         6-1         310         8/28/1993         2         Georgia Tech         Columbia, Tenn.         68         LaAdrian Waddle         69         Shaq Mason           32         McCourty, Devin         DB         5-10         195         8/13/1987         7         Rugers         Montvale, N.J.         70         Joe Vellano           74         o         Mitchell, Malcolm         WR         6-1         200         7/20/1993         R         Georgia         Valdosta, Ga.         71         Cameron Fleming           73         Nichcell, Malcolm         WR         6-1         200         7/20/1993         R         Georgia         Valdosta, Ga.         72         Frank Kearse           74         o         Keavon         DE         6-2         260         2/21/1984         11         Purdue         Blue Island, III.         74         6 Reavon Milton           75         Roberts, DarryI         DB         6-0         235         4/22/1994         R         Houston         Port Arthur, Tex	G				,	-							
69       Mason, Shaq       OL       6-1       310       8/28/1993       2       Georgia Tech       Columbia, Tenn.       68       LaAdrian Waddle         58       McClellin, Shea       LB       6-3       250       8/1/1989       5       Boise State       Marsing, Idaho       69       Shaq Mason         74       o Milton, Keavon       OL       6-4       320       6/23/1990       3       Louisiana-Monroe       Canton, Texas       71       Cameron Fleming         19       Mitchell, Malcolm       WR       6-1       200       7/20/1993       R       Georgia       Valdosta, Ga.       72       Frank Kearse         50       Ninkovich, Rob       DE       6-2       260       2/1/1994       11       Purdue       Blue Island, III.       74       Keavon Milton         37       Richards, Jordan       DB       5-11       210       1/21/1993       2       Stanford       Folson, Calif.       75       Ted Karsa         27       d Roberts, Darryl       DB       6-0       190       1/1/26/1990       2       Marshall       Lakeland, Fla.       76       Sebastian Vollmer         27       d Roberts, Elandon       LB       6-0       255       5/10/1989	0				Encino, Calif.	Arizona State	R		200	6-2	WR		
58         McClellin, Shea         LB         6-3         250         8/1/1989         5         Boise State         Marsing, Idaho         69         Shaq Mason           32         McCourty, Devin         DB         5-10         195         8/13/1987         7         Rutgers         Montvale, N.J.         70         Joe Vellano           74         o         Mitton, Keavon         OL         6-4         320         6/23/1990         3         Louisiana-Monroe         Canton, Texas         71         Cameron Fleming           19         Mitchell, Malcolm         WR         6-1         200         7/20/1993         R         Georgia         Valdosta, Ga.         72         Frank Kearse           50         Ninkovich, Rob         DE         6-2         260         2/1/1984         11         Purde         Blue Island, Ill.         74         Kearsa           27         d Roberts, Daryl         DB         5-11         11/12/1993         2         Stanford         Folson, Calif.         75         Ted Karas           26         Ryan, Logan         CB         5-11         195         2/9/1991         4         Rutgers         Voorhees, N.J.         80         Danny Amendola           44	0											,	
32         McCourty, Devin         DB         5-10         195         8/13/1987         7         Rutgers         Montvale, N.J.         70         Joe Vellano           74         o         Miton, Keavon         OL         6-4         320         6/23/1990         3         Louisiana-Monroe         Canton, Texas         71         Cameron Fleming           19         Mitchell, Malcolm         WR         6-1         200         7/20/1993         R         Georgia         Valdosta, Ga.         72         Frank Kearse           50         Ninkovich, Rob         DE         6-2         260         2/1/1984         II         Purdue         Blue Island, III.         74         o Keavon Mitton           73         Richards, Jordan         DB         5-11         210         1/21/1993         2         Stanford         Folson, Calif.         75         Ted Avaras           72         d Roberts, Darryl         DB         6-0         235         4/22/1994         R         Houston         Port Arthur, Texas         77         Nate Solder           26         Ryan, Logan         CB         5-11         195         2/9/1991         4         Rutgers         Voorhees, N.J.         80         Danry Amendola <td></td>													
74 o Milton, Keavon       OL       6-4       320       6/23/1990       3       Louisiana-Monroe       Canton, Texas       71       Cameron Fleming         19       Mitchell, Malcolm       WR       6-1       200       7/20/1993       R       Georgia       Valdosta, Ga.       72       Frank Kearse         50       Ninkovich, Rob       DE       6-2       260       2/1/1993       R       Freeno State       El Cajon, Calif.       74       o Keavon Milion         37       Richards, Jordan       DB       5-11       210       1/21/1993       2       Stanford       Folson, Calif.       75       Ted Karas         27       d Roberts, Darryl       DB       6-0       190       1/12/1/1993       2       Stanford       Folson, Calif.       75       Ted Karas         26       Ryan, Logan       CB       5-11       195       2/9/1991       4       Rutgers       Voorhees, NJ.       80       Danry Amendola         44       Scheu, Steven       TE       6-5       255       5/7/1992       R       Vanderbilt       Evansville, Ind.       81       Clay Harbor         18       Slater, Matthew       WR       6-0       205       9/9/1985       9       UCLA <td>O D</td> <td></td>	O D												
19       Mitchell, Malcolm       WR       6-1       200       7/20/1993       R       Georgia       Valdosia, Ga.       72       Frank Kearse         50       Ninkovich, Rob       DE       6-2       260       2/1/1984       11       Purdue       Blue Island, III.       74       o Keavon Milton         83       Pascoe, Bear       TE       6-5       265       2/23/1984       8       Fresno State       El Cajon, Calif.       74       o Keavon Milton         73       Richards, Jordan       DB       5-11       10       1/21/1993       2       Stanford       Folsom, Calif.       75       Ted Karras         72       d Roberts, Darryl       DB       6-0       190       11/26/1990       2       Marshall       Lakeland, Fla.       76       Sebastian Vollmer         72       Roberts, Elandon       LB       6-0       235       4/22/1994       R       Houston       Port Arthur, Texas       77       Nate Solder         26       Ryan, Logan       CB       5-11       195       2/9/1991       4       Rutgers       Voorhees, N.J.       80       Danny Amendola         14       Scheu, Steven       TE       6-5       255       7/1/1992       R													
B3         Pascoe, Bear         TE         6-5         265         2/23/1986         8         Fresno State         El Cajon, Calif.         74         d Woodrow Hamilton           37         Richards, Jordan         DB         5-11         210         1/21/1993         2         Stanford         Folsom, Calif.         75         Ted Karras           27         d Roberts, DarryI         DB         6-0         190         11/26/1990         2         Marshall         Lakeland, Fla.         76         Sebastian Vollmer           26         Roberts, DarryI         DB         6-0         235         4/22/1994         R         Houston         Port Arthur, Texas         77         Nate Solder           26         Ryan, Logan         CB         5-11         195         2/9/1991         4         Rutgers         Voorhees, N.J.         80         Danry Amendola           44         Scheu, Steven         TE         6-5         255         7/7/1992         R         Vanderbilt         Evansville, Ind.         81         Clay Harbor           33         Shaer, Mathew         WR         6-0         205         9/9/1985         9         UCLA         Anaheim, Calif.         83         Bear Pascoe <t< td=""><td>D</td><td>Frank Kearse</td><td>2</td><td></td><td></td><td>Georgia</td><td></td><td>7/20/1993</td><td></td><td></td><td></td><td>9 Mitchell, Malcolm</td><td></td></t<>	D	Frank Kearse	2			Georgia		7/20/1993				9 Mitchell, Malcolm	
37         Richards, Jordan         DB         5-11         210         1/21/1993         2         Stanford         Folson, Calif.         75         Ted Karras           27         d Roberts, Daryl         DB         6-0         190         11/26/1990         2         Marshall         Lakeland, Fia.         76         Sebastian Vollmer           52         Roberts, Elandon         LB         6-0         235         4/22/1994         R         Houston         Port Arthur, Texas         77         Nate Solder           26         Ryan, Logan         CB         5-11         52         7/7/1992         R         Varderbilt         Evansville, Ind.         80         Danny Amendola           44         Scheu, Steven         TE         6-5         255         7/7/1992         R         Varderbilt         Evansville, Ind.         81         Clay Harbor           93         Shaerd, Jabaal         DL         6-3         265         5/10/1989         6         Pittsburgh         Hollywood, Fla.         82         Keshawn Marin           18         Slater, Matthew         WR         6-0         205         9/9/1985         9         UCLA         Anaheim, Calif.         83         Bear Pascoe <t< td=""><td>0</td><td></td><td></td><td></td><td></td><td></td><td></td><td></td><td></td><td></td><td></td><td></td><td></td></t<>	0												
27         d Roberts, Darryl         DB         6-0         190         11/26/1990         2         Marshall         Lakeland, Fla.         76         Sebastian Vollmer           52         Roberts, Elandon         LB         6-0         235         4/22/1994         R         Houston         Port Arthur, Texas         77         Nate Solder           26         Ryan, Logan         CB         5-11         195         2/9/1991         4         Rutgers         Voorhees, N.J.         80         Danny Amendola           44         Scheu, Steven         TE         6-5         255         7/7/1992         R         Varderbilt         Evansville, Ind.         81         Clay Harbor           93         Sheard, Jabaal         DL         6-3         265         5/10/1989         6         Pittsburgh         Hollywood, Fla.         82         Keshawn Martin           18         Slater, Matthew         WR         6-0         205         9/9/1985         9         UCLA         Anaheim, Calif.         83         Bear Pascoe           45         Snyder, Kevin         LB         6-2         245         7/25/1992         1         Rutgers         Mechanicsburg, Pa.         84         Nate Washington													
52         Roberts, Elandon         LB         6-0         235         4/22/1994         R         Houston         Port Arthur, Texas         77         Nate Solder           26         Ryan, Logan         CB         5-11         195         2/9/1991         4         Rutgers         Voorhees, N.J.         80         Danny Amendola           44         Scheu, Steven         TE         6-5         255         7/7/1992         R         Vaderbilt         Evansville, Ind.         81         Clay Harbor           93         Sheard, Jabaal         DL         6-3         255         5/10/1989         6         Pittsburgh         Hollywood, Fla.         82         Keshavn Martin           18         Slater, Mathew         WR         6-0         205         9/9/1985         9         UCLA         Anaheim, Calif.         83         Bear Pascoe           45         Snyder, Kevin         LB         6-2         245         7/25/1992         1         Rutgers         Mechanicsburg, Pa.         84         Nate Washington           77         Solder, Nate         T         6-8         325         4/12/1988         6         Colorado         Buena Vista, Colo.         86         AJ Derby           68	G r T			_								,	
26         Ryan, Logan         CB         5-11         195         2/9/1991         4         Rutgers         Voorhees, N.J.         80         Danny Amendola           44         Scheu, Steven         TE         6-5         255         7/7/1992         R         Vanderbit         Evansville, Ind.         81         Clay Harbor           93         Sheard, Jabaal         DL         6-3         255         5/10/1986         6         Ittsburgh         Hollywood, Fla.         82         Keshawn Martin           18         Slater, Matthew         WR         6-0         205         9/9/1985         9         UCLA         Anaheim, Calif.         83         Bear Pascoe           45         Snyder, Kevin         LB         6-2         245         7/12/1986         Colorado         Buena Vista, Colo.         86         A) Detby           66         Stork, Bryan         OL         6-4         310         11/15/1990         3         Florida State         Vero Beach, Fla.         87         Rob Gronkowski           42         Sunseri, Vinnie         DB         6-0         210         9/27/193         3         Alabama         Tuscaloosa, Ala.         88         Martellus Bennett           41         Th	r I T				,							, ,	
44         Scheu, Steven         TE         6-5         255         7/7/1992         R         Vanderbilt         Evansville, Ind.         81         Clay Harbor           93         Sheard, Jabaal         DL         6-3         265         5/10/1989         6         Pittsburgh         Hollywood, Fla.         82         Keshawn Martin           18         Slater, Matthew         WR         6-0         205         9/9/1985         9         UCLA         Anaheim, Calif.         83         Bear Pascoe           45         Snyder, Kevin         LB         6-2         245         7/25/1992         1         Rutgers         Mcchanicsburg, Pa.         84         Nate Washington           66         Stork, Bryan         OL         6-4         310         1/1/5/1990         3         Florida State         Vero Beach, Fla.         87         Rob Gronkowski           42         Sunseri, Vinnie         DB         6-0         210         9/27/1993         3         Alabama         Tuscaloosa, Ala.         88         Martellus Bennett           41         Thompson, Cedric         S         6-0         210         2/10/19/193         Minnesota         Calipatria, Calif.         90         Malcom Brown           62<													
18         Slater, Matthew         WR         6-0         205         9/9/1985         9         UCLA         Anaheim, Calif.         83         Bear Pascoe           45         Snyder, Kevin         LB         6-2         245         7/25/1992         1         Rutgers         Mechanicsburg, Pa.         84         Nate Washington           75         Solder, Nate         T         6-8         325         4/12/1986         6         Colorado         Buena Vista, Colo.         86         AJ Derby           66         Stork, Bryan         OL         6-4         310         11/15/1990         3         Florida State         Vero Beach, Fla.         87         Rob Gronkowski           42         Sunseri, Vinnie         DB         6-0         210         9/27/193         3         Alabama         Tuscaloosa, Ala.         88         Martellus Bennett           41         Thompson, Cedric         S         6-0         210         2/10/1993         Minesota         Centerville, Ohio         90         Malcom Brown           62         Thuney, Joe         OL         6-5         305         11/18/1992         R         North Carolina State         Centerville, Ohio         91         Jamie Collins	Т	Clay Harbor	1	8	Evansville, Ind.	Vanderbilt		7/7/1992	255	6-5	TE	4 Scheu, Steven	44
45         Snyder, Kevin         LB         6-2         245         7/25/1992         1         Rutgers         Mechanicsburg, Pa.         84         Nate Washington           77         Solder, Nate         T         6-8         325         4/12/1988         6         Colorado         Buena Vista, Colo.         86         AJ Derby           66         Stork, Bryan         OL         6-4         310         1/1/5/1990         3         Florida State         Vero Beach, Fla.         87         Rob Gronkowski           42         Sunseri, Vinnie         DB         6-0         210         9/27/1993         3         Alabama         Tuscaloosa, Ala.         88         Martellus Bennett           41         Thompson, Cedric         S         6-0         210         2/10/1993         Ninnesota         Caligatria, Calif.         90         Malcom Brown           62         Thuney, Joe         OL         6-5         305         1/1/8/1992         R         North Carolina State         Centerville, Ohio         91         Jamie Collins	W												
77         Solder, Nate         T         6-8         325         4/12/1988         6         Colorado         Buena Vista, Colo.         86         A.J Derby           66         Stork, Bryan         OL         6-4         310         11/15/1990         3         Florida State         Vero Beach, Fla.         87         Rob Gronkowski           42         Sunseri, Vinnie         DB         6-0         210         9/27/1993         3         Alabama         Tuscaloosa, Ala.         88         Martellus Bennett           41         Thompson, Cedric         S         6-0         210         2/10/1993         1         Minnesota         Calipatria, Calif.         90         Malcom Brown           62         Thuney, Joe         OL         6-5         305         11/18/1992         R         North Carolina State         Centerville, Ohio         91         Jamie Collins	TE												
66         Stork, Bryan         OL         6-4         310         11/15/1990         3         Florida State         Vero Beach, Fla.         87         Rob Gronkowski           42         Sunseri, Vinnie         DB         6-0         210         9/27/1993         3         Alabama         Tuscaloosa, Ala.         88         Martellus Bennett           41         Thompson, Cedric         S         6-0         210         2/10/1993         1         Minnesota         Calipatria, Calif.         90         Malcom Brown           62         Thumey, Joe         OL         6-5         305         11/18/1992         R         North Carolina State         Centerville, Ohio         91         Jamie Collins	W TE												
42         Sunseri, Vinnie         DB         6-0         210         9/27/1993         3         Alabama         Tuscaloosa, Ala.         88         Martellus Bennett           41         Thompson, Cedric         S         6-0         210         2/10/1993         1         Minnesota         Calipatria, Calif.         90         Malcom Brown           62         Thuney, Joe         OL         6-5         305         11/18/1992         R         North Carolina State         Centerville, Ohio         91         Jamie Collins	TI	,											
41         Thompson, Cedric         S         6-0         210         2/10/1993         1         Minnesota         Calipatria, Calif.         90         Malcom Brown           62         Thuney, Joe         OL         6-5         305         11/18/1992         R         North Carolina State         Centerville, Ohio         91         Jamie Collins													
	D	Malcom Brown	C	ę	Calipatria, Calif.	Minnesota		2/10/1993		6-0		1 Thompson, Cedric	
00 Valentine Vincent DT 6-3 320 2/23/1004 P Nehracka Edwardsville III 02 Cases Crissen	LE											<i>,,</i>	
	D	Geneo Grissom			Edwardsville, Ill.	Nebraska	R	2/23/1994	320	6-3	DT		99
70         Vellano, Joe         DL         6-2         300         10/30/1988         2         Maryland         Rexford, N.Y.         93         Jabaal Sheard           25         Vereen, Brock         DB         5-11         200         8/17/1992         2         Minnesota         Valencia, Calif.         94         Markus Kuhn	D											· ·	
25         Vereen, Brock         DB         5-11         200         8/17/1992         2         Minnesota         Valencia, Calif.         94         Markus Kuhn           76         Vollmer, Sebastian         T         6-8         320         7/10/1984         8         Houston         Kaarst, Germany         95         Chris Long	DI											,	
68 Waldle, LaAdrian OL 6-6 315 7/21/1991 4 Texas Tech Columbus, Texas 96 Terrance Knighton		-										,	
84 Washington, Nate WR 6-1 185 8/28/1983 12 Tiffin Toledo, Ohio 97 Alan Branch	D												
28         White, James         RB         5-10         205         2/3/1992         3         Wisconsin         Ft. Lauderdale, Fla.         98         Trey Flowers	D												
48 o Williams, Bryce TE 6-6 260 2/24/1993 R East Carolina Winston-Salem, N.C. 99 Vincent Valentine	D	Vincent Valentine	9	9	Winston-Salem, N.C.	East Carolina	R	2/24/1993	260	6-6	TE	8 o Williams, Bryce	48

#### HEAD COACH: BILL BELICHICK

ASSISTANTS: Steve Belichick, Safeties; Josh Boyer, Cornerbacks; Moses Cabrera, Head Strength and Conditioning; Brian Daboll, Tight Ends; Brendan Daly, Defensive Line; Ivan Fears, Running Backs; Brian Flores, Linebackers; James Hardy, Assistant Strength and Conditioning; Joe Judge, Special Teams; Josh McDaniels, Offensive Coordinator/Quarterbacks; Chad O'Shea, Wide Receivers; Matt Patricia, Defensive Coordinator; Dante Scarnecchia, Offensive Line; Jerry Schuplinski, Assistant Quarterbacks; Ray Ventrone, Asst. Special Teams.

# **2016 NUMERICAL ROSTER**

	August 14, 2016							
#	NAME	POS	HT	WT	AGE	YR	COLLEGE	HOW ACQ.
3 6	Stephen Gostkowski Ryan Allen	K P	6-1 6-2	215 220	32 26	11 4	Memphis Louisiana Tech	D4b-06 FA-13
7	Jacoby Brissett	QB	6-4	220	20	R	North Carolina State	D3B-16
9	V'Angelo Bentley	DB	5-10	190	22	R	Illinois	FA-16
10	Jimmy Garoppolo	QB	6-2	225	24	3	Eastern Illinois	D2-14
11	Julian Edelman	WR	5-10	200	30	8	Kent State	D7a-09
12	Tom Brady	QB	6-4	225	39	17	Michigan	D6b-00
13	DeAndre Carter	WR	5-8	190	23	1	Sacramento State	FA-15
14	Chris Harper	WR	5-11	185	22	1	California	FA-15
15 16	Chris Hogan	WR WR	6-1	210	27 23	3 R	Monmouth	RFA (BUF)-16
16	Devin Lucien Aaron Dobson	WR	6-2 6-3	200 205	23 25	к 4	Arizona State Marshall	D7-16 D2b-13
17	Matthew Slater	WR	6-0	205	30	9	UCLA	D5-08
19	Malcolm Mitchell	WR	6-1	200	23	R	Georgia	D4-16
21	Malcolm Butler	CB	5-11	190	26	3	West Alabama	FA-14
22	Justin Coleman	DB	5-11	190	23	2	Tennessee	FA-15
23	Patrick Chung	S	5-11	215	28	8	Oregon	FA-13
24	Cyrus Jones	CB	5-10	200	22	R	Alabama	D2-16
25	Brock Vereen	DB	5-11	200	23	2	Minnesota	FA-15
26	Logan Ryan	CB	5-11	195	25 25	4	Rutgers	D3a-13
	Darryl Roberts D.J. Foster	DB RB	6-0 6-0	190 195	25	R	Marshall Arizona State	D7a-15 FA-16
27 0	James White	RB	5-10	205	22	3	Wisconsin	D4b-14
29	LeGarrette Blount	RB	6-0	250	29	7	Oregon	FA-14
30	Duron Harmon	DB	6-1	205	25	4	Rutgers	D3b-13
31	Jonathan Jones	DB	5-10	190	22	R	Auburn	FA-16
32	Devin McCourty	DB	5-10	195	29	7	Rutgers	D1-10
33	Dion Lewis	RB	5-8	195	25	5	Pittsburgh	FA-15
34	Donald Brown	RB	5-10	205	29	8	Connecticut	FA-16
35	Cre'von LeBlanc	CB	5-11	190	22	R	Florida Atlantic	FA-16
	Tyler Gaffney Brandon King	RB	6-0	220	25	3	Stanford	CW (CAR)-14
36 d 37	Brandon King Jordan Richards	DB DB	6-2 5-11	220 210	23 23	2 2	Auburn Stanford	FA-15 D2-15
38	Brandon Bolden	RB	5-11	210	25	5	Mississippi	FA-12
39	E.J. Biggers	CB	6-0	190	20	8	Western Michigan	UFA (PHI)-16
41	Cedric Thompson	S	6-0	210	23	1	Minnesota	FA-15
42	Vinnie Sunseri	DB	6-0	210	22	3	Alabama	FA-16
43	Nate Ebner	DB	6-0	220	27	5	Ohio State	D6-12
44	Steven Scheu	TE	6-5	255	24	R	Vanderbilt	FA-16
45	Kevin Snyder	LB	6-2	245	24	1	Rutgers	FA-15
46	James Develin	FB	6-3	255	28	4	Brown	FA-12
47	Joey Iosefa	RB	6-0	245	25	1	Hawaii	FA-15
	Kamu Grugier-Hill	LB TE	6-2 6-6	220 260	22 23	R R	Eastern Illinois East Carolina	D6a-15 FA-16
40 0	Bryce Williams Joe Cardona	LS	6-3	260	23 24	к 2	Navy	D5-15
50	Rob Ninkovich	DE	6-2	245	32	11	Purdue	FA-09
52	Elandon Roberts	LB	6-0	235	22	R	Houston	D6b-16
53	Ramon Humber	LB	5-11	235	29	8	North Dakota State	FA-16
54	Dont'a Hightower	LB	6-3	265	26	5	Alabama	D1b-12
55	Jonathan Freeny	LB	6-2	255	27	5	Rutgers	FA-15
58	Shea McClellin	LB	6-3	250	27	5	Boise State	UFA (CHI)-16
	Rufus Johnson	LB	6-5	280	25	2	Tarleton State	FA-15
	Jon Halapio	OL	6-2	320	25	1	Florida	FA-16
60	David Andrews	C	6-3	295	24	2	Georgia	FA-15
61 62	Marcus Cannon Joe Thunev	OL OL	6-5 6-5	335 305	28 23	6 R	Texas Christian North Carolina State	D5a-11 D3a-16
63	Tre' Jackson	G	6-4	303	23	2	Florida State	D3a-10 D4b-15
64	Chris Barker	OL	6-2	300	26	2	Nevada	CW (MIA)-13
	Anthony Johnson	DL	6-2	295	23	2	Louisiana State	FA-16
	Jonathan Cooper	G	6-2	310	26	4	North Carolina	TR (ARI)-16
66	Bryan Stork	OL	6-4	310	25	3	Florida State	D4a-14
67	Josh Kline	OL	6-3	300	26	4	Kent State	FA-13
68	LaAdrian Waddle	OL	6-6	315	25	4	Texas Tech	CW (DET)-15
69	Shaq Mason	OL	6-1	310	22	2	Georgia Tech	D4c-15
70	Joe Vellano	DL	6-2	300	27	2	Maryland	FA-16
71 72	Cameron Fleming Frank Kearse	OL DL	6-6	320	23	3	Stanford Alabama A&M	D4c-14
	Frank Kearse Keavon Milton	OL	6-5 6-4	310 320	27 26	6 3	Alabama A&M Louisiana-Monroe	UFA (WAS)-16 FA-15
	Woodrow Hamilton	DL	6-3	320	20	R	Mississippi	FA-15 FA-16
75	Ted Karras	G	6-4	305	23	R	Illinois	D6c-16
76	Sebastian Vollmer	T	6-8	320	32	8	Houston	D2d-09
77	Nate Solder	Т	6-8	325	28	6	Colorado	D1-11
80	Danny Amendola	WR	5-11	190	30	8	Texas Tech	UFA (STL)-13
81	Clay Harbor	TE	6-3	240	29	7	Missouri State	UFA (JAC)-16
82	Keshawn Martin	WR	5-11	195	26	5	Michigan State	TR (HOU)-15
83	Bear Pascoe	TE	6-5	265	30	8	Fresnoe State	FA-16
84 86	Nate Washington	WR	6-1	185	32	12	Tiffin	UFA (HOU)-16
86 87	AJ Derby Rob Gropkowski	TE	6-5 6-6	255	24 27	2 7	Arkansas Arizona	D6b-15
87 88	Rob Gronkowski Martellus Bennett	TE TE	6-6 6-6	265 275	27 29	9	Arizona Texas A&M	D2a-10 TR (CHI)-16
90	Martelius Bernett Malcom Brown	DL	6-2	320	29	2	Texas	D1-15
91	Jamie Collins	LB	6-3	250	26	4	Southern Mississippi	D2a-13
92	Geneo Grissom	DL	6-4	265	24	2	Oklahoma	D3-15
	Jabaal Sheard	DL	6-3	265	27	6	Pittsburgh	UFA (CLE)-15
93		DL	6-4	315	30	5	North Carolina State	UFA (NYG)-16
	Markus Kuhn	DL						
93 94 95	Chris Long	DE	6-3	270	31	9	Virginia	FA-16
93 94 95 96	Chris Long Terrance Knighton	DE DT	6-3	355	30	8	Temple	UFA (WAS)-16
93 94 95 96 97	Chris Long Terrance Knighton Alan Branch	DE DT DL	6-3 6-6	355 350	30 31	8 10	Temple Michigan	UFA (WAS)-16 FA-14
93 94 95 96	Chris Long Terrance Knighton	DE DT	6-3	355	30	8	Temple	UFA (WAS)-16



# **2016 POSITIONAL ROSTER**

_	V				August 14, 2	016		
#	NAME	POS	нт	wт	DEFENSE (4 BORN	11) YR	COLLEGE	H.S. HOMETOWN
	SIVE LINE (14)	POS		VV I	BOKN	IK	COLLEGE	H.S. HOMETOWN
97	Branch, Alan	DL	6-6	350	12/29/1984	10	Michigan	Rio Rancho, N.M.
90 98	Brown, Malcom Flowers, Trey	DL DL	6-2 6-2	320 265	2/2/1994 8/16/1993	2 2	Texas Arkansas	Brenham, Texas Huntsville, Ala.
92	Grissom, Geneo	DL	6-4	265	6/4/1992	2	Oklahoma	Hutchinson, Kan.
74 d	Hamilton, Woodrow Johnson, Anthony	DL	6-3	315	12/20/1992	R	Mississippi	Raleigh, Miss. New Orleans, La.
65 d 72	Kearse, Frank	DL DL	6-2 6-5	317 310	1/24/1993 10/28/1988	2 6	Louisiana State Alabama A&M	Savannah, Ga.
96	Knighton, Terrance	DT	6-3	355	7/4/1986	8	Temple	Windsor, Conn.
94 95	Kuhn, Markus Long, Chris	DL DE	6-4 6-3	315 275	5/6/1986	5 9	North Carolina State Virgina	Weinheim, Germany Charlottesville, Va.
50	Ninkovich, Rob	DE	6-2	260	3/28/1985 2/1/1984	11	Purdue	Blue Island, Ill.
93	Sheard, Jabaal	DL	6-3	265	5/10/1989	6	Pittsburgh	Hollywood, Fla.
99 70	Valentine, Vincent Vellano, Joe	DT DL	6-3 6-2	320 300	2/23/1994 10/30/1988	R 2	Nebraska Maryland	Edwardsville, Ill. Rexford, N.Y.
	ACKER (9)	DL	02	500	10/50/1500	2	naryana	Nexion, N.T.
91	Collins, Jamie	LB	6-3	250	10/20/1989	4	Southern Mississippi	McCall Creek, Miss.
55 48 d	Freeny, Jonathan Grugier-Hill, Kamu	LB LB	6-2 6-2	255 220	6/15/1989 5/16/1994	5 R	Rutgers Eastern Illinois	Coconut Creek, Fla. Honolulu, Hawaii
54	Hightower, Dont'a	LB	6-3	265	3/12/1990	5	Alabama	Lewisburg, Tenn.
53	Humber, Ramon	LB	5-11	235	8/10/1987	8	North Dakota State	Champlin Park, Minn.
59 d 58	Johnson, Rufus McClellin, Shea	LB LB	6-5 6-3	280 250	8/28/1990 8/1/1989	2 5	Tarleton State Boise State	Dallas, Texas Marsing, Idaho
52	Roberts, Elandon	LB	6-0	235	4/22/1994	R	Houston	Port Arthur, Texas
45 DEEEN	Snyder, Kevin	LB	6-2	245	7/25/1992	1	Rutgers	Mechanicsburg, Pa.
9	SIVE BACK (18) Bentley, V'Angelo	DB	5-10	190	11/4/1993	R	Illinois	Cleveland, Ohio
39	Biggers, E.J.	CB	6-0	190	6/13/1987	8	Western Michigan	North Miami Beach, Fla.
21	Butler, Malcolm	CB	5-11	190 215	3/2/1990	3	West Alabama Oregon	Vicksburg, Miss. Bancho Cucamonga, Calif
23 22	Chung, Patrick Coleman, Justin	S DB	5-11 5-11	215 190	8/19/1987 3/27/1993	8 2	Oregon Tennessee	Rancho Cucamonga, Calif. Brunswick, Ga.
43	Ebner, Nate	DB	6-0	220	12/14/1988	5	Ohio State	Dublin, Ohio
30	Harmon, Duron Jones, Cvrus	DB	6-1 5-10	205	1/24/1991	4 P	Rutgers	Magnolia, Del. Baltimore, Md.
24 31	Jones, Cyrus Jones, Jonathan	CB DB	5-10 5-10	200 190	11/29/1993 9/20/1993	R R	Alabama Auburn	Baltimore, Md. Carrollton, Ga.
36 d	King, Brandon	DB	6-2	220	6/8/1993	2	Auburn	Alabaster, Ala.
35	LeBlanc, Cre'von McCourty, Devin	CB	5-11	190	7/25/1994	R 7	Florida Atlantic	Belle Glade, Fla. Montvale, N.J.
32 37	Richards, Jordan	DB DB	5-10 5-11	195 210	8/13/1987 1/21/1993	2	Rutgers Stanford	Folsom, Calif.
27 d	Roberts, Darryl	DB	6-0	190	11/26/1990	2	Marshall	Lakeland, Fla.
26 42	Ryan, Logan	CB DB	5-11 6-0	195 210	2/9/1991	4 3	Rutgers Alabama	Voorhees, N.J. Tuscaloosa, Ala.
42	Sunseri, Vinnie Thompson, Cedric	S	6-0	210	9/27/1993 2/10/1993	1	Minnesota	Calipatria, Calif.
35	Vereen, Brock	DB	5-11	200	8/17/1992	2	Minnesota	Valencia, Calif.
#	NAME	POS	нт	wт	OFFENSE (4 BORN	16) YR	COLLEGE	H.S. HOMETOWN
	SIVE LINE (16)							
60 64	Andrews, David	C OL	6-3 6-2	295 300	7/10/1992	2	Georgia Nevada	Johns Creek, Ga. Etiwanda, Calif.
61	Barker, Chris Cannon, Marcus	OL	6-5	335	8/3/1990 5/6/1988	6	Texas Christian	Odessa, Texas
65 o	Cooper, Jonathan	G	6-2	310	1/19/1990	4	North Carolina	Wilmington, N.C.
71 59 o	Fleming, Cameron Halapio, Jon	OL OL	6-6 6-2	320 320	9/3/1992 6/23/1991	3 1	Stanford Florida	Houston, Texas St. Petersburg, Fla.
63	Jackson, Tre'	G	6-4	320	12/14/1992	2	Florida State	Jesup, Ga.
75	Karras, Ted	G	6-4	305	3/15/1993	R	Illinois	Indianapolis, Ind.
67 69	Kline, Josh Mason, Shaq	OL OL	6-3 6-1	300 310	12/29/1989 8/28/1993	4 2	Kent State Georgia Tech	Mason, Ohio Columbia, Tenn.
	Milton, Keavon	OL	6-4	320	6/23/1990	3	Lousiana-Monroe	Canton, Texas
77	Solder, Nate	Т	6-8	325	4/12/1988	6	Colorado	Buena Vista, Co.
66 62	Stork, Bryan Thuney, Joe	OL OL	6-4 6-5	310 305	11/15/1990 11/18/1992	3 R	Florida State North Carolina State	Vero Beach, Fla. Centerville, Ohio
76	Vollmer, Sebastian	T	6-8	320	7/10/1984	8	Houston	Kaarst, Germany
68 011APT	Waddle, LaAdrian ERBACK (3)	OL	6-6	315	7/21/1991	4	Texas Tech	Columbus, Texas
7	Brissett, Jacoby	QB	6-4	235	12/11/1993	R	North Carolina State	West Palm Beach, Fla.
12	Brady, Tom	QB	6-4	225	8/3/1977	17	Michigan	San Mateo, Calif.
10 WIDE F	Garoppolo, Jimmy RECEIVER (11)	QB	6-2	225	11/2/1991	3	Eastern Illinois	Arlington Heights, Ill.
80	Amendola, Danny	WR	5-11	190	11/2/1985	8	Texas Tech	The Woodlands, Texas
13	Carter, DeAndre	WR	5-8	190	4/10/1993	1	Sacramento State	San Jose, Calif.
17 11	Dobson, Aaron Edelman, Julian	WR WR	6-3 5-10	205 200	7/23/1991 5/22/1986	4 8	Marshall Kent State	Dunbar, W.V. Redwood City, Calif.
14	Harper, Chris	WR	5-11	185	12/7/1993	1	California	Encino, Calif.
15	Hogan, Chris	WR	6-1	210	10/24/1988	4 P	Monmouth Arizona State	Ramapo, N.J. Encino, Calif.
16 82	Lucien, Devin Martin, Keshawn	WR WR	6-2 5-11	200 195	6/26/1993 3/15/1990	R 5	Arizona State Michigan State	Encino, Calif. Westland, Mich.
19	Mitchell, Malcolm	WR	6-1	200	7/20/1993	R	Georgia	Valdosta, Ga.
18 84	Slater, Matthew Washington, Nate	WR WR	6-0 6-1	205 185	9/9/1985	9 12	UCLA Tiffin	Anaheim, Calif. Tolodo, Obio
	NG BACK (9)	VVIK	0-1	105	8/28/1983	12	10000	Toledo, Ohio
29	Blount, LeGarrette	RB	6-0	250	12/5/1986	7	Oregon	Perry, Fla.
38 34	Bolden, Brandon Brown, Donald	RB RB	5-11 5-10	220 205	1/26/1990 4/11/1987	5 8	Mississippi Connecticut	Baton Rouge, La. Red Bank, N.J.
46	Develin, James	FB	6-3	255	7/23/1988	4	Brown	Gilbertsville, Pa.
27 o	Foster, D.J.	RB	6-0	195	11/22/1993	R	Arizona State	Scottsdale, Ariz.
36 o 47 o	Gaffney, Tyler Iosefa, Joey	RB RB	6-0 6-0	220 245	4/20/1991 6/19/1991	3 R	Stanford Hawaii	San Diego, Calif. Pago Pago, American Samoa
33	Lewis, Dion	RB	6-0 5-8	245 195	9/27/1990	5	Pittsburgh	Blairstown, N.J.
28	White, James	RB	5-10	205	2/3/1992	3	Wisconsin	Ft. Lauderdale, Fla.
TIGHT 88	END (7) Bennett, Martellus	TE	6-6	275	3/10/1987	9	Texas A&M	Taylor, Texas
88 86	Derby, AJ	TE	6-5	275	3/10/1987 9/20/1991	2	Arkansas	Iowa City, Iowa
87	Gronkowski, Rob	TE	6-6	265	5/14/1989	7	Arizona	Pittsburgh, Pa.
81 83	Harbor, Clay Pascoe, Bear	TE TE	6-3 6-5	240 265	7/2/1987 2/23/1986	7 8	Missouri State Fresno State	Dwight, Ill. El Cajon, Calif.
44	Scheu, Steven	TE	6-5	255	7/7/1992	R	Vanderbilt	Evansville, Ind.
48 o	Williams, Bryce	TE	6-6	260	2/24/1993	R	East Carolina	Winston-Salem, N.C.
#	NAME	POS	нт	wт	SPECIALISTS BORN	5 (3) YR	COLLEGE	H.S. HOMETOWN
SPECIA	LISTS (3)							
6 49	Allen, Ryan Cardona, Joe	P LS	6-2 6-3	220 245	2/28/1990 4/16/1992	4 2	Louisiana Tech Navy	Salem, Ore. El Cajon, Calif.
3	Gostkowski, Stephen	K	6-1	245	1/28/1984	11	Memphis	Madison, Miss.



# How THE PATRIOTS WERE BUILT

UPDATED: August 14, 2016

PDATED	: August 14, 2016			
<u>YEAR</u> 2000	DRAFTEES (37) Tom Brady (6b)	VETERAN FREE AGENTS (23)	WAIVERS (2) / <u>TRADES (3)</u>	ROOKIE AND FIRST-YEAR <u>FREE AGENTS (25)</u>
2006	Stephen Gostkowski (4b)			
2008	Matthew Slater (5)			
2009	Sebastian Vollmer (2d) Julian Edelman (7a)	Rob Ninkovich (5) (NO)		
2010	Devin McCourty (1) Rob Gronkowski (2a)			
2011	Nate Solder (1) Marcus Cannon (5a)			
2012	Dont'a Hightower (1b) Nate Ebner (6)			Brandon Bolden (fa) James Develin (fa) (CIN)
2013	Jamie Collins (2a) Aaron Dobson (2b) Logan Ryan (3a) Duron Harmon (3b)	Danny Amendola (fa) (DAL)		Ryan Allen (fa) Josh Kline (fa)
2014	Jimmy Garoppolo (2) Bryan Stork (4a) James White (4b) Cameron Fleming (4c)	LeGarrette Blount (fa) (TEN) Alan Branch (2) (ARI) Patrick Chung (2) (NE)	Tyler Gaffney (6) CW (CAR)	Malcolm Butler (fa)
2015	Malcom Brown (1) Jordan Richards (2) Geneo Grissom (3) Trey Flowers (4a) Tre' Jackson (4b) Shaq Mason (4c) Joe Cardona (5) AJ Derby (6b) Darryl Roberts (7a)	Jonathan Freeny (fa) (MIA) Dion Lewis (5) (PHI) Jabaal Sheard (2) (CLE)	Keshawn Martin (4) (tr-HOU) LaAdrian Waddle (fa) CW (DET)	David Andrews (fa) Justin Coleman (fa) (MIN) Chris Harper (fa) Rufus Johnson (6) (NO) Brandon King (fa) Kevin Snyder (fa) (DET)
2016	Cyrus Jones (1) Joe Thuney (3a) Jacoby Brissett (3b) Vincent Valentine (3c) Malcolm Micthell (4) Kamu Grugier-Hill (6a) Elandon Roberts (6b) Ted Karras (6c) Devin Lucien (7)	E.J. Biggers (7) (TB) Donald Brown (1) (IND) Clay Harbor (4) (PHI) Chris Hogan (fa) (SF) Ramon Humber (fa) (IND) Anthony Johnson (fa) (MIA) Frank Kearse (7) (MIA) Terrance Knighton (3) (JAC) Markus Kuhn (7) (NYG) Chris Long (1) (STL) Shea McClellin (1) (CHI) Bear Pascoe (6) (SF) Vinnie Sunseri (5) (NO) Joe Vellano (fa) Nate Washington (fa) (PIT)	Martellus Bennett (2) (tr-CHI) Jonathan Cooper (1) (tr-ARI)	Chris Barker (fa) (MIA) V'Angelo Bentley (fa) DeAndre Carter (fa) (BAL) D.J. Foster (fa) Jon Halapio (6) (NE) Woodrow Hamilton (fa) Joey Iosefa (7) (TB) Jonathan Jones (fa) Cre'von LeBlanc (fa) Keavon Milton (fa) (NO) Steven Scheu (fa) Cedric Thompson (5) (MIA) Brock Vereen (4) (CHI) Bryce Williams (fa)

NOTE: Team in parenthesis is the player's prior team

(#) – indicates round drafted

(fa) - indicates non-drafted free agents



# **UNDFFICIAL DEPTH CHART**

	Unofficial depth ch	nart compiled by Patriots n		
			ENSE	
WR:	80 Danny Amendola	84 Nate Washington	15 Chris Hogan 13 DeAndre Carter	18 Matthew Slater 16 Devin Lucien
LT:	77 Nate Solder	68 LaAdrian Waddle		
LG:	67 Josh Kline	69 Shaq Mason	64 Chris Barker	59 Jon Halapio <u>62</u> <u>Joe Thuney</u>
C:	66 Bryan Stork	60 David Andrews		
RG:	65 Jonathan Cooper	63 Tre' Jackson	75 Ted Karras	
RT:	76 Sebastian Vollmer	61 Marcus Cannon	71 Cameron Fleming	74 Keavon Milton
TE:	87 Rob Gronkowski	88 Martellus Bennett 86 AJ Derby	81 Clay Harbor <u>44</u> <u>Steven Scheu</u>	83 Bear Pascoe <u>48</u> Bryce Williams
WR:	11 Julian Edelman	82 Keshawn Martin	17 Aaron Dobson	14 Chris Harper 19 <u>Malcolm Mitchell</u>
QB:	12 Tom Brady	10 Jimmy Garoppolo	7 Jacoby Brissett	
RB:	33 Dion Lewis	28 James White	46 James Develin	36 Tyler Gaffney 47 Joey losefa
RB:	29 LeGarrette Blount	38 Brandon Bolden	34 Donald Brown	27 D.J. Foster
	50 Dah Nishaviah			
LE:	50 Rob Ninkovich	95 Chris Long	98 Trey Flowers	70 (
DT:	97 Alan Branch	96 Terrance Knighton	72 Frank Kearse	70 Joe Vellano <u>65</u> <u>Anthony Johnson</u>
DT:	90 Malcom Brown	94 Markus Kuhn	99 Vincent Valentine	74 Woodrow Hamilton
RE:	93 Jabaal Sheard	92 Geneo Grissom		
LB:	91 Jamie Collins	59 Rufus Johnson	48 Kamu Grugier-Hill	
LB:	54 Dont'a Hightower	53 Ramon Humber	52 Elandon Roberts	
LB:	55 Jonathan Freeny	58 Shea McClellin	45 Kevin Snyder	
RCB:	26 Logan Ryan	39 E.J. Biggers	24 Cyrus Jones	9 <u>V'Angelo Bentley</u> 35 <u>Cre'von LeBlanc</u>
LCB:	21 Malcolm Butler	22 Justin Coleman	27 Darryl Roberts	31 Jonathan Jones
S:	23 Patrick Chung	30 Duron Harmon	37 Jordan Richards	42 Vinnie Sunseri 41 Cedric Thompson
S:	32 Devin McCourty	43 Nate Ebner	36 Brandon King	25 Brock Vereen
	2 Charles Costlessed		AL TEAMS	
К:	3 Stephen Gostkowski			
P:	6 Ryan Allen			
H:	6 Ryan Allen		00 Kashaun Martin	04.0
PR:	11 Julian Edelman	80 Danny Amendola	82 Keshawn Martin	24 Cyrus Jones
KR:	80 Danny Amendola	18 Matthew Slater	82 Keshawn Martin	
LS:	49 Joe Cardona	PRONUNCT	ATION GUIDE	
Danny	y Amendola	am-men-DOLE-uh	Joey losefa	YO-sef-ah
V'Ang	elo Bentley	vee-AN-juh-low	Ted Karras	CARE-us
	rtte Blount y Brissett	LUH-gare-et BLUNT briss-ETTE	Frank Kearse Markus Kuhn	KEERSE COON
	ardona	car-DOAN-a	Cre'von LeBlanc	CRAY-vawn
	en Gostkowski	gost-COW-ski	Devin Lucien	LOU-see-en
	o Grissom	GEE-no	Keavon Milton	KEY-von
Jon Ha	alapio a Hightower	hal-ah-PEE-oh don-TAY	Steven Scheu Jabaal Sheard	SHOY juh-BALL SHEERD
	Grugier-Hill	KAH-moo GREW-jay HILL	Joe Thuney	TOO-nee



# **2016 TRANSACTIONS**

#### UPDATED: August 14, 2016

#### J

JANUARY, 20	16	
1/25/2016	Barker, Chris	Signed to a future contract
1/25/2016	Carter, DeAndre	Signed to a future contract
		-
1/25/2016	Iosefa, Joey	Signed to a future contract
1/25/2016	Melvin, Rashaan	Signed to a future contract
1/25/2016	Milton, Keavon	Signed to a future contract
1/25/2016	Thompson, Cedric	Signed to a future contract
1/25/2016	Vaughters, James	Signed to a future contract
1/25/2016	Vereen, Brock	Signed to a future contract
1/26/2016	Vellano, Joe	Signed to a future contract
FEBRUARY, 2	016	
2/17/2016	Johnson, Leonard	Released
MARCH, 2016		
3/2/2016	Chandler, Scott	Released
3/2/2016	LaFell, Brandon	Released
3/4/2016	Fleming, Darius	Released
3/9/2016	Humber, Ramon	Signed
3/9/2016	Fletcher, Dane	Released
3/11/2016	Hogan, Chris	Signed
3/11/2016	Kearse, Frank	Signed
3/15/2016	Ebner, Nate	Re-signed
3/15/2016	Cooper, Jonathan	Acquired Via Trade (Arizona)
3/15/2016	Jones, Chandler	Traded to Arizona
3/17/2016 3/18/2016	Bennett, Martellus Brown, Donald	Acquired Via Trade (Chicago) Signed
3/18/2016	Long, Chris	Signed
3/18/2016	McClellin, Shea	Signed
3/24/2016	Washington, Nate	Signed
3/30/2016	Biggers, E.J.	Signed
5/55/2010	5.99010/ 2.51	olgiloa
APRIL, 2016		
4/4/2016	Harbor, Clay	Signed
4/4/2016	Knighton, Terrance	Signed
4/7/2016	Kuhn, Markus	Signed
4/11/2016	Gaffney, Tyler	Released
4/12/2016	Blount, LaGarrette	Signed
4/12/2016	Coleman, Justin	Signed
4/12/2016	King, Brandon	Signed
4/13/2016	Easley, Dominique	Released
4/14/2016	Gaffney, Tyler	Signed
4/15/2016	Jones, Chris	Released
4/15/2016	Kitchen, Ishmaa'ily	Released
4/22/2016	Steward, Tony	Signed Signed
4/22/2016 4/29/2016	Yount, Christian Jones, Cyrus	Drafted
4/29/2016	Thuney, Joe Brissett, Jacoby	Drafted Drafted
4/29/2016 4/29/2016	Valentine, Jacoby	Drafted
4/30/2016	Mitchell, Malcolm	Drafted
4/30/2016	Grugier-Hill, Kamu	Drafted
4/30/2016	Roberts, Elandon	Drafted
4/30/2016	Karras, Ted	Drafted
4/30/2016	Lucien, Devin	Drafted
	,	
MAY, 2016		
5/2/2016	Melvin Rashaan	Released
5/2/2016	Vaughters, James	Released
5/6/2016	Jones, Cyrus	Signed/Draft Choice
5/6/2016	Thuney, Joe	Signned/Draft Choice
5/6/2016	Valentine, Vincent	Signed/Draft Choice
5/6/2016	Mitchell, Malcolm	Signed/Draft Choice
5/6/2016	Grugier-Hill, Kamu	Signed/Draft Choice
5/6/2016	Roberts, Elandon	Signed/Draft Choice
5/6/2016	Karras, Ted	Signed/Draft Choice
5/6/2016	Lucien, Devin	Signed/Draft Choice
5/6/2016	Bentley, V'Angeloa	Signed
5/6/2016	Foster, D.J.	Signed
5/6/2016	Hamilton, Woodrow	Signed
5/6/2016	Johnson, D.J.	Signed
5/6/2016	Jones, Jonathan	Signed
5/6/2016	LeBlanc, Cre'von	Signed
5/6/2016	Scheu, Steven	Signed
5/6/2016	Williams, Bryce	Signed
5/6/2016	Iosefa, Joey	Released
5/9/2016	Johnson, Anthony	Signed
5/9/2016	Bostic, Jonathan	Traded to Detroit
5/11/2016	Steward, Tony	Released
5/13/2016	Iosefa, Joey	Signed
JUNE 2010		
JUNE, 2016 6/10/2016	Williams, Michael	Released

# JULY, 2016

7/21/2016 7/21/2016 7/24/2016	Johnson, C.J. Yount, Christian	Released Released
7/24/2016	Kerbyson, Kyler Sunseri, Vinnie	Signed Signed
7/27/2016 7/27/2016	Halapio, Jon Pascoe, Bear	Signed Signed

AUGUST, 2016 8/14/2016 Kerbyson, Kyler

Released





#### SERIES HISTORY



This week's game will be the 16th meeting overall between the Patriots and Bears (including Super Bowl XX), and just the third time in the preseason. The Patriots beat the Bears in the previous two preseason meetings, in 1972 and 2003 in Foxborough.

The two teams last met in the regular season on Oct. 26, 2014 with the Patriots taking a  $51\mathchar`-23$  victory.

The Patriots hold a 9-3 overall lead in the regular-season series, but Chicago claimed a victory in the teams' only postseason matchup, taking a 46-10 decision in Super Bowl XX following the 1985 season. Since Super Bowl XX, the Patriots have recorded a 7-1 record against Chicago and held the Bears to a touchdown or less in four games.

One of the more memorable games between the two teams was in 2002 when the Bears played their home games at the University of Illinois during the remodeling of Soldier Field.

The Patriots staged one of the most memorable comebacks in team history, rallying from a 27-6 deficit late in the third quarter to pull out for a 33-30 win that was clinched on a 20-yard touchdown pass from Tom Brady to David Patten with 21 seconds left in the game.

PRESEASON - PATRIOTS 2, BEARS 0						
Date	Result	Score	H/A	Stadium		
08/20/72	W	27-17	Н	Schaefer Stadium		
09/27/03	W	38-23	Н	Gillette Stadium		
	REGULAR SI	EASON - PA		9, SAINTS 4		
<u>Date</u>	Result	Score	<u> </u>	<u>Stadium</u>		
10/21/73	W	13-10	А	Soldier Field		
10/14/79	W	27-7	А	Soldier Field		
12/05/82	L	13-26	А	Soldier Field		
09/15/85	L	7-20	А	Soldier Field		
10/30/88	W	30-7	Н	Sullivan Stadium		
12/24/94	W	13-3	А	Soldier Field		
09/21/97	W	31-3	Н	Foxboro Stadium		
12/10/00	L	17-24	А	Soldier Field		
11/10/02	W	33-30	А	Memorial Stadium(Champaign,III.)		
11/26/06	W	17-13	Н	Gillette Stadium		
12/12/10	W	36-7	А	Soldier Field		
10/26/14	W	51-23	Н	Gillette Stadium		

PLAYOFFS - BEARS 1, PATRIOTS 0							
Date	Result	Score	H/A	Stadium			
10/21/73	W	13-10	A	Soldier Field			

# LAST REGULAR SEASON MEETING: PATRIOTS 51, BEARS 23

October 26, 2014 ★ Gillette Stadium

	1	2	3	4	Final
Chicago Bears	0	7	8	8	- 23
New England Patriots	7	31	7	6	- 51

The New England Patriots stayed on a roll with a 51-23 victory over the Chicago Bears for their fourth straight win of the season and their 13th straight home victory.

QB Tom Brady led Patriots to scores on their first six offensive drives. The defense added a score in the second quarter and New England built a 45-7 lead early in the third quarter. Brady had one of his most efficient games, completing 30-of-35 passes for 354 yards with five touchdowns for a completion percentage of 85.7, the second-highest of his career.

The Patriots scored three touchdowns in a 57-second span during the final two minutes of the first half to turn a 17-7 lead into a 38-7 cushion. It was the fastest three-touchdown flurry in the NFL since the Patriots had three touchdowns in 52 seconds against the New York Jets on Nov. 22, 2012.

TE Rob Gronkowski got the scoring flurry started by hauling in a 2-yard touchdown pass from Brady with 1:57 left in the first half to make the score 24-7 and cap a 10-play, 80-yard drive. After the Patriots defense forced a quick three-and-out, a 42-yard punt return by WR Julian Edelman gave the Patriots possession at the Chicago 9-yard line, and Brady found WR Brandon LaFell for a 9-yard touchdown on the next play for a 31-7 lead with 1:07 left in the first half. On the Bears' first play following the LaFell touchdown, DL Zach Moore forced Chicago QB Jay Cutler to fumble on a sack. DE Rob Ninkovich recovered the fumble and returned it 15 yards for a touchdown and a 38-7 lead with 55 seconds left in the first half.

The Patriots opened the game with a 5-play, 55-yard drive that ended when Brady connected with Gronkowski on a 6-yard touchdown pass. Gronkowski had a monster game, finishing with nine receptions for 149 yards and three touchdown receptions.

New England's second possession was a 17-play, 68-yard drive that took 7:05 off the clock and ended in the second quarter with a 33-yard field goal for a 10-0 lead. A 21-yard pass from Brady to Gronkowski on a third-and18 helped a drive on the next series that ended in a 1-yard touchdown pass from Brady to TE Tim Wright for a 17-0 lead.

The Bears responded on the ensuing drive with a touchdown drive and set the stage for the Patriots three touchdowns in the final two minutes for a 38-7 halftime lead.

Brady connected with Gronkowski on a 46-yard touchdown pass early in the third quarter to extend New England's lead to 45-7.

Chicago scored on consecutive drives at the end of the third quarter and the beginning of the fourth quarter, but K Stephen Gostkowski added two field goals in the fourth quarter to complete the scoring.

It marked the seventh time in Brady's career that he led the team to 50 points in a game that he started, an NFL record. He had been tied with Hall of Famer Len Dawson with six 50-point games.

LaFell set career high marks with 11 receptions for 124 yards.





TALE OF	THE TAPE	
2015 Regular Season	New England	New Orleans
Record	12-4	7-9
Divisional Standings	1st	3rd
Total Yards Gained	5,991	6,461
Total Offense (Rank)	374.4 (6)	403.8 (2)
Rush Offense	87.8 (30)	93.2 (24)
Pass Offense	286.7 (5)	310.6 (1)
Points Per Game	29.0 (3)	25.5 (8)
Touchdowns Scored	52	51
Third Down Conversion Pct.	40.9	47.7
Team Passer Rating	101.9	100.6
Total Yards Allowed	5,431	6,620
Total Defense (Rank)	339.4 (9)	413.8 (31)
Rush Defense	98.8 (9)	129.8 (31)
Pass Defense	240.7 (17)	284.0 (31)
Points Allowed/Game	19.7 (10)	29.8 (32)
Touchdowns Allowed	36	59
Third Down Defense (Pct.)	37.3	40.3
Field Goals Made/Attempted	33/36	18/26
Possession Avg.	30:08	31:11
Sacks Allowed/Yards Lost	38/225	32/235
Sacks Made/Yards	49/358	31/211
Passing TD/Int. (Off.)	36/7	32/12
Passing TD/Int. (Def.)	24/12	45/9
Penalties Against/Yards	96/859	130/1112
Punts/Avg.	74/45.4	67/44.9
Takeaway/Giveaway Ratio	+7 (5t)	+3 (15)

#### CONNECTIONS

#### NEW ENGLAND TIES

★ **TE Ben Braunecker** played at Harvard and in 2015, among numerous other honors, was named to the All-lvy League first team after leading the Crimson with 48 receptions for 850 yards and eight touchdowns on the season.

★ Offensive line Coach Dave Magazu was born in Taunton, Mass., played at Springfield College, and spent the 1999-2002 seasons as the offensive line coach at Boston College.

★ Linebackers coach Glenn Pires was born in New Bedford, Mass. and played football at Springfield College. He started his coaching career as an assistant coach at Melrose High School

★ Offensive assistant Ben McDaniels is the younger brother of Patriots offensive coordinator Josh McDaniels.

★ Defensive quality control coach Sean Desai went to high school in Shelton, Conn. and spent the 2012 season as the running backs coach/special teams coordinator at Boston College.

Bears OL Kyle Long is the younger brother of Patriots DE Chris Long.

#### CHICAGO TIES

★ New England DB V'Angelo Bentley and G Ted Karras went to college at Illinois. For the Fighting Illini, Bentley played in 46 career games with 32 starts and registered 132 tackles, one sack, two interceptions, 11 passes defensed, two fumble recoveries and one forced fumble. As a senior captain in 2015, Karras was named All-Big Ten third team by the media and All-Big Ten honorable mention by the coaches.

★ **QB Jimmy Garoppolo** and **LB Kamu Grugier-Hill** attended Eastern Illinois. Garoppolo also grew up in Arlington, Ill., and with the Panthers, started all 45 games that he appeared in, completing 1,047-of-1,668 passes for 13,151 yards, 118 touchdowns and 51 interceptions.

**TE Clay Harbor** grew up in Dwight, III.

- DE Rob Ninkovich is originally from Blue Island, III.
- DT Vincent Valentine grew up in Edwardsville, III.

★ Patriots defensive line coach Brendan Daly coached tight ends at Illinois State in 2004.

#### FORMER PATRIOTS

★ DL Akiem Hicks made 13 appearances for New England during the 2015 season.

#### CONNECTIONS (CONTINUED)

 $\star$  **QB Brian Hoyer** spent the 2009-11 seasons on the Patriots roster behind QB Tom Brady.

 $\star$  **G Ted Larsen** was drafted by the Patriots in the sixth round of the 2010 NFL Draft.

#### FORMER BEARS

★ Patriots running backs coach Ivan Fears coached the Chicago receivers from 1993-98.

- New England **TE Martellus Bennett** played for the Bears from 2013-15.
- Patriots LB Shea McClellin played in Chicago from 2012-15.
- New England DB Brock Vereen played for the Bears from 2014-15.

#### FORMER NFL TEAMMATES

★ Patriots G Jonathan Cooper played with Bears LB Sam Acho, OL Bobby Massie and TE Rob Housler at the Arizona Cardinals.

 New England DT Terrance Knighton played with Bears DL Mitch Unrein, LB Danny Trevathan, LS Aaron Brewer and LB Lamin Barrow at the Denver Broncos.

★ Patriot linebackers Ramon Humber and Rufus Johnson were teammates with Chicago OL Nick Becton and DL Akiem Hicks in New Orleans.

★ Patriots RB Donald Brown played with Bears WR Eddie Royal at the San Diego Chargers.

★ Patriots WR Nate Washington and Chicago receiver Mac Mariani were teammates on the Tennessee Titans during the 2010-11 seasons.

★ New England's Alan Branch and Chris Hogan were teammates with Chicago TE Tony Moeaki during the 2013 season at the Buffalo Bills, while Patriots OL Keavon Milton played with Moeaki during the following season at the Seattle Seahawks.

**Branch and Milton** also played with Bears **TE Greg Scruggs** in Seattle.

**LB Ramon Humber** and **DE Rob Ninkovich** were defensive teammates with Bears **DB Tracy Porter** at the New Orleans Saints.

 New England WR Chris Hogan and Bears WR Deonte Thompson were of fensive teammates in Buffalo during the 2014 season.

 Patriots tight ends coach Brian Daboll was the offensive coordinator for the Chiefs when Bears WR Joshua Bellamy and TE Tony Moeaki played in Kansas City.
 New England offensive coordinator Josh McDaniels was the head coach of

the Denver Broncos when Chicago WR Eddie Royal played for the team.

 Patriots DT Terrance Knighton played for the Broncos when Chicago head coach John Fox was the head coach in Denver.

★ Patriots WR Nate Washington also played under Bears offensive coordinator Dowell Loggains when he was the offensive coordinator for the Tennessee Titans in 2013.

Washington was with also with the Titans when Chicago quarterbacks coach Dave Ragone was the wide receivers coach in Tennessee.

★ Chicago offensive assistant Ben McDaniels worked as an offensive assistant and quarterbacks coach at the Denver Broncos under his brother, Patriots offensive coordinator Josh McDaniels, while Josh was the head coach of the Broncos from 2009-10.

★ Bears defensive line coach Jay Rodgers spent the 2009-14 seasons on the Broncos coaching staff while Patriots DT Terrance Knighton played in Denver from 2013-14 and New England's offensive coordinator Josh McDaniels was the head coach of the Broncos from 2009-10.

★ Bears defensive backs coach Ed Donatell also coached under New England's McDaniels in Denver when he was the Broncos secondary coach from 2009-10.

#### FORMER COLLEGE TEAMMATES

★ Bears linebackers coach Glenn Pires worked stints as a grad assistant and defensive line coach at Syracuse while Patriots running backs coach Ivan Fears coached receivers for the Orange.

★ Patriots G Tre Jackson and OL Bryan Stork were teammates with Bears DL Eddie Goldman and Christian Jones at Florida State.

 Patriots DL Anthony Johnson played with Bears LB Lamin Barrow and DL Ego Ferguson at Louisiana State.

 New England WR Keshawn Martin offensive teammates at Michigan State.

★ Bears DB Demontre Hurst and Patriots DL Geneo Grissom were defensive teammates at Oklahoma.



# PATRIOTS 34, SAINTS 22

#### August 11, 2016 ★ Gillette Stadium

······································						
	1	2	3	4	Final	
New Orleans Saints	8	8	0	6	- 22	
New England Patriots	8	9	7	10	- 34	
		· · · ·				

The New England Patriots defense forced four turnovers that were converted into 22 points in a 34-22 victory over the New Orleans Saints in the 2016 preseason-opener.

LB Jamie Collins returned a pick 43 yards for a touchdown in the first quarter, and DL Trey Flowers forced a fumble on a sack and returned it 17 yards for a touchdown in the fourth quarter. Rookie free agent CB Cre'von LeBlanc intercepted a Saints pass in the end zone in the third quarter. The Patriot took advantage of the turnover by moving to the New Orleans 44-yard line where RB Tyler Gaffney scored on a 44-yard run.

QB Jimmy Garoppolo started the game and played the entire first half, finishing 11-of-18 for 168 yards. Third-round draft pick QB Jacoby Brissett played the entire second half and completed 7-of-13 passes for 63 yards.

The Saints first two offensive drives ended in turnovers. On the third play of the game, DL Jabaal Sheard forced a fumble that was recovered by rookie CB Cyrus Jones. On the Saints second possession, Collins returned a pick for a touchdown to give the Patriots the lead.

After the Saints took a 16-8 lead early in the second quarter, Garoppolo connected with RB James white on a short pass that resulted in a 56-yard gain. That play set up a 1-yuard touchdown run by RB LeGarrette Blount to close the gap to 16-14.

The Patriots took a 17-16 lead before the half on a 38-yard field goal by K Stephen Gostkowski.

Gaffney's 44-yard touchdown run midway through the third quarter made it 24-16 New England. The Saints made it 24-22 early in the fourth quarter, but Flowers strip sack and a 45-yard Gostkowski field goal made it 34-22.

# GAROPPOLO MAKES THE START

Jimmy Garoppolo made his second preseason start and played the entire first half, finishing 11-of-18 for 168 yards. His first preseason start was on Aug. 14, 2014 vs. the New York Giants when he played the entire game and finished 22-of-42 for 284 yards with one touchdown and one interception.

## PATRIOTS DEBUTS

Of the 16 veteran players that are new to the Patriots in 2016, 11 of them made their debut in a Patriots uniform: DB E.J. Biggers, TE Clay Harbor, LB Ramon Humber, DL Terrance Knighton, DL Markus Kuhn, DL Chris Long, LB Shea McClellin, TE Bear Pascoe, WR Nate Washington, TE Martellus Bennett and DB Vinnie Sunseri.

#### DRAFT PICKS SEE FIRST GAME ACTION

All nine of the Patriots 2016 draft picks played in the game with second-round pick CB Cyrus Jones and third-round pick OL Joe Thuney in the starting lineups. Jones started at right cornerback for Logan Ryan, while Thuney started at left guard for Josh Kline.

#### MASON MAKESTHE START

Shaq Mason started at right guard. As a rookie in 2015, he started 10 games at left guard.

#### STARTING BLOCKS

With Jones and Thuney in the starting lineup, New England has now had at least one rookie in the starting lineup in the preseason opener for eight straight seasons.

2016 – second-round pick CB Cyrus Jones and third-round pick OL Joe Thuney. 2015 – first-round pick DL Malcom Brown, fourth-round picks OL Tre' Jackson and OL Shaq Mason, seventh-round pick DB Darryl Roberts and rookie free agent OL David Andrews.

2014 - Rookie free agents TE Asa Watson and CB Malcolm Butler

- 2013 second-round WR Aaron Dobson
- 2012 first-round picks DE Chandler Jones and LB Dont'a Hightower .

2011 - first-round pick T Nate Solder and fifth-round pick TE Lee Smith

2010 - first-round pick CB Devin McCourty and second-round pick LB Brandon Spikes started against on defense, while second-round pick TE Rob Gronkowski and fourth-round pick TE Aaron Hernandez started on offense. 2009 – sixth-round pick DL Myron Pryor

#### FORCING THE ISSUE

1.] DL Jabaal Sheard forced a fumble on the first drive that was recovered by rookie Cyrus Jones to end the Saints first drive.

2.] LB Jamie Collins picked off a pass from Saints QB Garrett Grayson and returned it 43 yards for a touchdown in the first quarter. Collins has recorded three regular season interceptions and two postseason interceptions in his career. He has one career touchdown, returning a fumble 14 yards for a touchdown at the New York Jets on Dec. 27, 2015.

3.) Rookie free agent CB Cre' von LeBlanc picked off a QB Luke Mc-Cown pass in the end zone to end a Saints drive in the third quarter. The Patriots took over and scored on the drive when RB Tyler Gaffney ran it into the end zone on a 44-yard run.

4.) In the fourth quarter DL Trey Flowers forced a fumble on an 18-yard sack and returned the fumble 17 yards for a touchdown.

# **DEVELIN RETURNS**

FB James Develin made a successful return to action after missing all of last season with a leg injury suffered in a preseason game at Carolina (8/28).

# WHITE GOES LONG

James White caught a short pass from Jimmy Garoppolo in the second quarter and turned the play into a 56-yard gain to the 1-yard line to set up a touchdown. White has one 50-yard reception in the regular season. He connected with Tom Brady for a 68-yard gain at Miami in the 2015 regular season finale on Jan. 3, 2016.

## BRISSETT PLAYS SECOND HALF

Second-round draft pick QB Jacoby Brissett entered the game in the second half and played the rest of the way, finishing 7-of-13 for 63 yards.

# **GAFFNEY HITS PAYDIRT**

RB Tyler Gaffney scored on a 44-yard touchdown run in the third quarter. Gaffney finished the game with 9 rushing attempts for 64 yards and a touchdown. He also caught 2 passes for 7 yards.



#### PATRIOTS

\*The Patriots can pass the Oakland Raiders (1973-1977) as the only team to advance to six straight Conference Championship games.

\*The Patriots have won seven straight division titles (2009-15) to match the Los Angeles Rams (1973-79) for the most consecutive division titles and look to pass that mark in 2016.

\*The Patriots have 15 straight winning seasons and need one more to tie the San Francisco 49ers (1983-98) and the Dallas Cowboys (1970-85) for the most consecutive winning seasons at 16 since the 1970 merger.

\*The Patriots have participated in a postseason game for seven straight seasons and can become the fifth team in NFL history to play in a postseason game in at least eight consecutive seasons in 2016.

\*The Patriots have advanced in the postseason for five straight seasons and need to advance in the postseason in 2016 to match the record of six straight seasons of postseason advancement by the Dallas Cowboys (1991-96).

#### BILL BELICHICK

\*Bill Belichick (6) needs to reach one more Super Bowl as a head coach to break a tie with Don Shula (6) for the most conference titles.

\*Belichick has four Super Bowl wins as a head coach to match Pittsburgh's Chuck Noll for the most wins. With one more Super Bowl win, Belichick will have the most wins by a head coach in Super Bowl history.

\*Belichick is tied with Tom Landry and Don Shula with 13 division titles and needs one more division title to set the record for most among all head coaches.

\*Belichick's Patriots teams have twice recorded five straight years of playoff advancement (2003-07 and 2011-15), tying the NFL record. If the Patrioits advance in 2016, they will set the NFL record by a head coach. John Harbaugh (2008-12), Mike Holmgren (1993-97), John Madden (1973-77) and Andy Reid (2000-04) also won a playoff game in five consecutive seasons.

#### TOM BRADY

\* Tom Brady (172) needs eight more wins to become just the third NFL quarterback with 180 career regular-season wins to join Brett Favre (186) and Peyton Manning (186).

\*Brady has 194 wins overall (172 in the regular season and 22 in the postseason) and needs seven more wins to become the all-time leader for most wins by an NFL quarterback. Peyton Manning (200: 186 in the regular season and 14 in the postseason) and Brett Favre (199: 186 in the regular season and 13 in the postseason) have the most wins in NFL history by a starting quarterback.

 $^{*}\mbox{Brady}$  enters the 2016 season tied for third place with Drew Brees with 428 career touchdowns.

\*If Brady reaches 30 or more touchdowns passes in 2016, he will become just the fourth player in NFL history with 30 or more touchdown passes in seven seasons, joining Brett Favre (9), Peyton Manning (9) and Drew Brees (8).

\*Brady is tied with Peyton Manning with four seasons with 35 or more touchdowns and needs to reach 35 touchdowns in 2016 for his fifth season with 35 or more touchdowns.

\*Brady enters the 2016 season fifth on the NFL's all-time list with 58,028 career passing yards and needs 1,972 yards to become the fifth NFL player to reach 60,000 passing yards.

\*Brady has passed for 4,000 yards eight times in his career and if he reaches 4,000 yards in 2016, he will be the third player to reach nine seasons with 4,000 yards, joining Peyton Manning [14] and Drew Brees [10].

\*Brady led the NFL with 36 touchdowns passes in 2015, his fourth time leading the NFL in touchdowns. He tied Drew Brees, Len Dawson, Brett Favre, Peyton Manning, Johnny Unitas and Steve Young for most seasons leading the NFL in touchdown passes.

#### TOM BRADY (CONT.)

\*Brady will play in his 17th season in 2016 and become the longest tenured Patriots player, surpassing the 16 seasons by Steve Grogan (1975-90).

\*Brady's 17 seasons with one team will tie for the most by an NFL quarterback with John Brodie (San Francisco) and Dan Marino (Miami).

# STEPHEN GOSTKOWSKI

\*If Stephen Gostkowski leads the NFL in scoring in 2016, he will set the NFL mark for most seasons leading the NFL in scoring with six, moving past Don Hutson (5) and Gino Cappelletti (5). Gostkowski has led the NFL in scoring in 2008, 2012, 2013, 2014 and 2015.

\*Stephen Gostkowski has led the NFL in scoring in each of the last four seasons (2012-15). He can become just the second player to lead the NFL in scoring in five straight seasons in 2016, joining Don Hutson (1940-44).

\*In 2015, Gostkowski became the first NFL player with four seasons of 150 or more points and can add to that in 2016.

\* Gostkowski enters the 2016 season with the best field goal percentage in NGL history from 50 yards or more (77.3 percent (17-of-22).

\*Gostkowski (4) needs one more 30-field goal season to tie David Akers and John Carney for the most in NFL history with five seasons of 30 or more field goals.

\*Gostkowski has led the NFL in field goals three times (2008, 2013 and 2014). If he leads the NFL in field goals in 2016, he will join Lou Groza (5), Jack Manders (4), Ward Cuff (4) and Mark Moseley (4) as the only NFL players to lead the NFL in field goals in at least four seasons.

#### ROB GRONKOWSKI

\*Rob Gronkowski has 66 overall touchdowns and needs three touchdowns in 2016 to move past Stanley Morgan (68) to become the all-time leader in touchdowns scored for the Patriots.

\*Rob Gronkowski has 66 overall touchdowns and needs three touchdowns in 2016 to move past Stanley Morgan (68) to become the all-time leader in touchdowns scored for the Patriots.

\*Gronkowski (65) needs 3 receiving touchdowns to move past Stanley Morgan (67) to become the all-time leader in receiving touchdowns for the Patriots.

\*With 5,555 receiving yards, Gronkowski needs 172 more yards in 2016 to move past Irving Fryar into fourth place on the Patriots alltime receiving yards list.

\*Gronkowski needs one more 1,000-yard season to join Tony Gonzalez and Jason Witten for the most 1,000-yard seasons by an NFL tight end with four.

\*Gronkowski has an NFL-leading five seasons with 10 or more touchdowns by a tight end and can add to his record in 2016.

\*Gronkowski enters the 2016 season with 64 touchdown receptions from Tom Brady, the second-most TD receptions from a QB and a tight end, behind the 74 by Philip Rivers and Antonio Gates. The 64 TD connections are the 8th most overall.

\*Gronkowski enters the 2016 season with 20 100-yard games, tied with Jason Witten for the fifth most among all NFL tight ends.

\*Gronkowski enters the 2016 season with 5,555 receiving yards and tied for 20th with Ben Coates for the most receiving yards by an NFL tight end. He needs 753 yards to move past Steve Jordan (6,307) for 10th place all-time among tight ends.

# INDIVIDUAL S. TEAM NOTES





Since Robert Kraft purchased the team in 1994, the Patriots have experienced one of the most dramatic turnarounds in the history of sports. Now in his 23rd season of ownership, Kraft has transformed one of the league's least successful clubs into what observers view as a model NFL franchise. In the five seasons immediately preceding his purchase (1989-93), the Patriots were a moribund team, winning just 19 of 80 games [.238 pct.] and logging the worst record in the NFL over that span. When he bought the franchise on Jan. 21, 1994, Kraft



News

OBERT

2

announced his intention to bring a championship to New England, a tall order considering the team's previous success rate. But under Kraft's leadership, the Patriots have won more division titles [15], conference crowns (7) and Super Bowl championships (4) than any other NFL team. Super Bowl XLIX was the seventh Super Bowl appearance since Kraft purchased the team, a period during which no other team has earned more than four berths. In Kraft's 22 seasons, the Patriots have qualified for the playoffs 17 times, more than doubling the franchise's accomplishments during its first 34 seasons.

	Pre-Kraft 1960-93	Pre-Kraft 1989-93	Kraft Era 1994-15
Overall Record	225-276-9	19-61	266-124
Winning Pct.	.450	.238	.682
Super Bowl Titles	0	0	4
Conference Titles	1	0	7
Division Titles	3	0	15
Playoff Seasons	6	0	17
Playoff Record	4-6	-	25-13
Home Playoff Games	1	0	21
Home Playoff Record	O-1	-	18-3

# A CHAMPIONSHIP TRADITION

**MULTIPLE LEAGUE CHAMPIONSHIPS SINCE 2001** 

TEAM	LEAGUE	TITLES
Los Angeles Galaxy	MLS	
New England Patriots	NFL	
Los Angeles Lakers	NBA	
San Antonio Spurs	NBA	
Boston Red Sox		
San Francisco Giants	MLB	
HIGHEST WINNING F	PERCENTAGE IN MA	JOR PROFESSIONAL
	GINCE 1994 (Regula	ır Season)
TEAM	LEAGUE	PCT
San Antonio Spurs	NBA	
New England Patriots	NEI	685

Detroit Red Wings	NHL	
Green Bay Packers	NFL	643
Pittsburgh Steelers	NFL	
Denver Broncos	NFL	

# 239 GAME SELLOUT STREAK

In the early 1990's, the Patriots seemed destined for relocation until Robert Kraft's purchase of the team rejuvenated local interest. In 1991, the season ticket base was just 17,635, barely enough to support the club. Now, the season tickets are capped and more than 50,000 fans are on a season ticket waiting list. The Patriots have sold out 239 consecutive home games, including playoff and preseason games (dating back to the 1994 season opener).

# SINCE ROBERT KRAFT PURCHASED **THE TEAM IN 1994**

#### TOTAL VICTORIES SINCE 1994 (Regular Season)

TOTAL VICTORIES SINCE 1994 (Regular Season)	
New England Patriots Green Bay Packers	<mark>241</mark>
Green Bay Packers	
Pittsburgh Steelers	
Denver Broncos	
Indianapolis Colts	213
TOTAL VICTORIES SINCE 1994 (Incl. Postseason)	
New England Patriots	<mark>266</mark>
Green Bay Packers	244
New England Patriots Green Bay Packers Pittsburgh Steelers	244
Green Bay Packers	
Green Bay Packers Pittsburgh Steelers	
Green Bay Packers Pittsburgh Steelers Denver Broncos	

#### MOST HOME VICTORIES SINCE 1994 (Incl. Postseason)

Notes

New England Patriots	<mark>153</mark>
Green Bay Packers	144
Pittsburgh Steelers	137
Denver Broncos	134
Indianapolis Colts	127

#### WINNING PERCENTAGE SINCE 1994 (Incl. Postseason)

				,
TEAM	W	L	Т	PCT.
New England Patriots	266	124	0	.682
Green Bay Packers	244	140	1	.635
Pittsburgh Steelers	239	142	1	.627
Denver Broncos	229	146	0	.611
Indianapolis Colts	227	154	0	.596
Baltimore Ravens	188	154	1	.550
Philadelphia Eagles	204	169	2	.547
SUPER BOWL C	HAMPIO	NSHIPS	S SINC	E 1994

SUPER BUWL CHAMPIONSHIPS SINCE 1994
New England Patriots
Denver Broncos
Baltimore Ravens
Green Bay Packers2
Pittsburgh Steelers2
N.Y. Giants
CONFERENCE CHAMPIONSHIPS SINCE 1994
New England Patriots7
Pittsburgh Steelers4
Denver Broncos
Green Bay Packers
N.Y. Giants
Seattle Seahawks
DIVISION CHAMPIONSHIPS SINCE 1994
New England Patriots
Green Bay Packers
Pittsburgh Steelers
Indianapolis Colts
•
PLAYOFF VICTORIES SINCE 1994
New England Patriots
Pittsburgh Steelers
Green Bay Packers
Baltimore Ravens
Denver Broncos
Indianapolis Colts
San Francisco 49ers
Seattle Seahawks
PLAYOFF GAMES PLAYED SINCE 1994
New England Patriots
Green Bay Packers
Pittsburgh Steelers
Indianapolis Colts
Philadelphia Eagles 23
Baltimore Ravens 23
Denver Broncos 23
Seattle Seahawks 22
San Francisco 49ers 21
PLAYOFF SEASONS SINCE 1994
New England Patriots17
Green Bay Packers 17
Indianapolis Colts
Pittsburgh Steelers
Philadelphia Eagles
Denver Broncos
PLAYOFF WINNING PERCENTAGE SINCE 1994
W L

TEAM	W	L	PCT.	
New England Patriots	25	13	658	
Baltimore Ravens	15	8		
N.Y. Giants	10	6		
Denver Broncos				
Pittsburgh Steelers	18	12		15
St. Louis Rams	6	4		
New Orleans Saints	7	5		



# ROBERT **KRAFT** Chairman & CEO

# ESTABLISHING A WINNING TRADITION

Kraft's winning percentage with the Patriots (.682) since taking over the team in 1994 is the highest among all owners/ownership groups with at least 200 wins (regular and postseason) with one team. He is just one of five owners with at least 200 wins and a winning percentage over .600.

	51	5	
OWNER	TEAM	YEARS	WINNING PCT.
Robert Kraft	Patriots	1994-present	.682
Eddie DeBartalo, Jr.	49ers	1977-1999	.636
Clint Murchison, Jr.	Cowboys	1960-1983	.634
Pat Bowlen	Denver	1984-2015	.612
Joe Robbie	Dolphins	1966-1989	.609

#### ALL-TIME POSTSEASON WINS BY AN OWNER

Robert Kraft has 25 career postseason wins, which is the third-most in NFL history.

riiscory.	
WINS	OWNERSHIP
34	The Rooney Family, Pittsburgh (1933-present)
32	Green Bay Packers (1919-present)
25	Robert Kraft, New England (1994-present)
24	the Mara Family, N.Y. Giants (1925-present)
22	Eddie DeBartalo, Jr., San Francisco (1977-1999)
21	Al Davis, Oakland/Los Angeles (1972-2011)
21	Bowlen Family, Denver (1984-present)

# QB STABILITY

Since 1994, the Patriots have had 15 quarterbacks on their active roster. Of this group, only four quarterbacks have started a regular-season or postseason game for the club, the fewest total of any team in the NFL. Only Drew Bledsoe and Tom Brady have started on Opening Weekend for New England.

Team	Starting QBs since 1994	Opening Day QBs since 1996
New England	4	<b>2</b> 2
Green Bay	4	
N.Y. Giants	7	6
Houston * *	10	4
Pittsburgh	12	8
San Diego	12	5
Indianapolis	13	5
Cincinnati New Orleans	14	8 7
	15 15	7
Seattle Carolina	15	9
Kansas City	15	8
Atlanta	15	6
Denver	16	6
Buffalo	16	9
Jacksonville	16	9
San Francisco	17	7
Philadelphia	17	11
Detroit	17	6
Tennessee	18	8
Tampa Bay	18	11
Baltimore*	19	9
N.Y. Jets	19	8
Minnesota	19	10
Miami	20	8
Dallas	21	5
Washington	21 23	13 8
St. Louis Arizona	23	13
Oakland	23	8
Chicago	24	9
Cleveland	27	14
	27	14

\* Since 1996 \* \* Since 2002

## A MODEL OF CONSISTENCY

With Bill Belichick in his 16th season as head coach, the Patriots have had just three head coaches since 1994, the fewest number by far of any AFC East team.

AFC EAST TEAM	HEAD COACHES SINCE 1994	
New England	3	
N.Y. Jets	8	
Buffalo	9	
Miami	11	

## COACHING CONSISTENCY

Since Kraft took ownership of the team in 1994, the Patriots have had just three head coaches - Bill Parcells (1994-1996), Pete Carroll (1997-1999) and current head coach Bill Belichick (2000-present). The only team with fewer head coaches since 1994 is the Pittsburgh Steelers, who have had two - Bill Cowher (1992-2006) and Mike Tomlin (2007-present).

TEAM	HEAD COACHES SINCE 1994
Pittsburgh	2
New England	3
Baltimore Ravens* * Since 1996	3

NFL Average of new head coaches per team since 1994	<b>Patriots</b>
6.3	3

# MILESTONE WIN FOR KRAFT

The victory over the New York Jets (12/21/14) was the 250th win under Robert Kraft. His 250 wins in his first 368 total games tied Chicago's George Halas for the fastest an owner has reached 250 victories.

## CONTINUITY BREEDS SUCCESS

New England is the second team (1970s Pittsburgh Steelers) in NFL history – and first in 35 years – to win four Super Bowls with the same owner (Robert Kraft), head coach (Bill Belichick) and quarterback (Tom Brady).

# KRAFT PRODUCES MORE WINS THAN EVERY OTHER PATRIOTS OWNER COMBINED

The Patriots have 266 wins overall under Robert Kraft. He has produced more victories than every other Patriots owner combined. Under Kraft, the Patriots are 266-124 overall since he purchased the team in 1994. Kraft's predecessors in the owner's office went 225-276-9 in the 34 years prior to his purchase of the team.



# Patriots Plan to Celebrate 15th Anniversary of the 2001 Super Bowl Season

# PATRIOTS ANNOUNCE SERIES OF INITIATIVES THROUGHOUT 2016 SEASON

The New England Patriots will introduce a series of initiatives throughout the 2016 season to celebrate the 15th anniversary of the 2001 Super Bowl Championship team. The season-long celebration kicked off with a special content series that gives fans the opportunity to relive that magical season. The weekly features will run throughout the 2016 season and culminate on Dec. 4 with a special reunion of the 2001 team during a halftime ceremony of the Patriots game against the Los Angeles Rams at Gillette Stadium.

The Patriots claimed the first Super Bowl championship in its 42-year history on Feb. 3, 2002, with a 20-17 win over the St. Louis Rams in Super Bowl XXXVI in New Orleans.

The drama of Super Bowl XXXVI rivaled any pro football championship game up to that point. It began with the Patriots, much to the surprise of the TV broadcasters, choosing to be introduced as a team rather than the traditional introduction of individual players. The Patriots then went on to capture its first world championship in thrilling fashion over the heavily favored Rams, as Super Bowl XXXVI was the first to ever be won on the game's final play.

Fans will relive the moments that made 2001 so special through the following Patriots content:

# VIDEO VIGNETTES

The Patriots will launch a series of video vignettes on the Patriots Twitter (@Patriots) and Facebook (New England Patriots) accounts as well as on the team's website (www.patriots.com). The vignettes will feature key stories from the 2001 season, including the Tom Brady/Drew Bledsoe debate, the infamous Snow Bowl game against the Oakland Raiders in the AFC Divisional playoffs and the events surrounding Super Bowl XXXVI in New Orleans.



(From Right to Left) ESPNBoston's Mike Reiss, The Hall at Patriot Place's Bryan Morry, the Boston Herald's Ron Borges, CSNNE's Tom Curran and Patriots play-by-play voice Bob Socci discuss highlights from the 2001 season.



The Hall at Patriot Place presented by Raytheon will have a special exhibit dedicated to the 2001 season beginning in the fall. The exhibit will feature artifacts and images from the 2001 season.



# PATRIOTS ALL-ACCESS

The Emmy Award-winning TV show, "Patriots All-Access," will feature "Where Are They Now" segments with many of the key players from that championship team, including Richard Seymour and Lawyer Milloy. Also included in the show will be "Remember When" videos of the 13 best memories from the 2001 season.

# PATRIOTS FOOTBALL WEEKLY

*Patriots Football Weekly*, the official newspaper of the New England Patriots, will run season-long posters of images from the 2001 season.









# DIVISIONAL DOMINANCE

The New England Patriots own a 71-21 [.772] record in regular-season AFC East games since the beginning of the 2001 season, compiling the best intra-division record of any team in the NFL.

#### NFL'S TOP DIVISIONAL RECORDS SINCE 2001

Team	W	L	Т	Pct.
New England	71	21	0	.772
Indianapolis	67	25	0	.728
Green Bay	64	27	1	.701
Pittsburgh	64	30	0	.681

#### AFC EAST DIVISIONAL RECORDS SINCE 2001

Team	W	L	<u> </u>	Pct.	Div. Titles	Years
New England	71	21	0	.772	13	2001, 03-07, 09-15
N.Y. Jets	43	49	0	.467	1	2002
Miami	37	55	0	.402	1	2008
Buffalo	34	58	0	.370	0	

The New England Patriots have won 12 division titles and have 12 playoff berths since realignment in 2002, most in the NFL.

#### MOST DIVISION TITLES SINCE 2002 REALIGNMENT

Team	Division Titles	Playoff Berths
New England	12	12
Indianapolis	9	12
Green Bay	8	11
Pittsburgh	6	9
Philadelphia	6	8

# **ROAD WARRIORS**

Since the start of the 2000 season, the Patriots have the best regular-season road record in the NFL.

.648
.613
.602
.570

## DECADE OF DOMINANCE

The Patriots regular-season record of 134-42 [.761] over the past 10 seasons is the best in the NFL. Over the past 10 years, only five NFL teams have posted a winning percentage of .600 or better. The Patriots are the only team over .700.

DEGT RECOR		2005	
W	L	Т	Pct.
134	42	0	.761
118	58	0	.670
111	65	0	.631
108	67	1	.616
107	69	0	.608
101	75	0	.574
101	75	0	.574
101	75	0	.574
	W 134 118 111 108 107 101 101	W         L           134         42           118         58           111         65           108         67           107         69           101         75           101         75	134         42         0           118         58         0           111         65         0           108         67         1           107         69         0           101         75         0           101         75         0

18

#### WINNING THE CLOSE ONES

Since 2001, the New England Patriots own the NFL's best record (including postseason) in games decided by three points or fewer. The Patriots are the only team with a winning percentage above .700 in those games. New England is 7-1 in those close games in the playoffs, the only defeat is a 17-14 loss to the N.Y. Giants in Super Bowl XLII.

#### BEST RECORD IN GAMES DECIDED BY 3 POINTS OR FEWER (SINCE 2001; Playoffs Included)

Team	w	L	т	Win Pct
New England Patriots	38	15	0	.717
Indianapolis Colts	40	18	0	.689
Denver Broncos	33	22	0	.600
Chicago Bears	29	20	0	.592
Atlanta Falcons	34	25	1	.575

#### THE GREAT EIGHT

The Patriots have the most overall wins among the original eight AFL teams.

#### OVERALL VICTORY TOTAL OF ORIGINAL AFL TEAMS

(REGULAR AND POSTSEASON)						
TEAM	W	L	<u> </u>			
New England Patriots	491	400	9			
Denver Broncos	479	405	10			
Oakland Raiders	469	415	11			

# A DOZEN W'S

The Patriots have won at least 12 games 10 times in team history, including six straight from 2010-15. San Francisco owns the NFL record with thirteen 12-win seasons since the NFL merger.

#### MOST CONSECUTIVE 12-WIN SEASONS SINCE 1970 MERGER

Indianapolis Colts	7 (2003-09)
New England Patriots	6 (2010-15)
Dallas Cowboys	4 (1992-95)

#### 12-WIN SEASONS SINCE 1970 MERGER

1. S	an Francisco	13
2. D	allas	11
3. D	lenver	11
<mark>4. N</mark>	lew England	10
5. P	ittsburgh	9
6. Ir	Idianapolis	8

## PROTECTING THE BALL

Since 2008, the Patriots lead the NFL with 49 games without turning the ball over. The Patriots are 44-5 in those games.

#### ZERO TURNOVER GAMES (SINCE 2008) Team Zero-Turnover Games New England 49

ч.	New England	49
2.	Green Bay	44
З.	San Francisco	43
4.	Kansas City	41
5.	Baltimore	36

#### **BOUNCE BACK PATS**

Since the beginning of 2003, the Patriots are 39-6 (.867) in regular-season games following a loss. They have dropped back-to-back regular season games in 2006, 2009, 2011, 2012 and 2015 (twice). As a starter in his career, Tom Brady is 41-10 in games following a loss.





## **STELLAR INTER-CONFERENCE RECORD**

The New England Patriots own a 45-11 (.804) record vs. NFC teams since realignment in 2002, the best inter-conference record in the NFL during that time.

#### NFL'S BEST INTER-CONFERENCE RECORD SINCE 2002

Team	W	L	Т	Pct.
New England	45	11	0	.804
Pittsburgh	38	17	1	.688
Indianapolis	36	20	0	.643
Baltimore	34	22	0	.607
Cincinnati	34	20	2	.625
Denver	34	22	0	.607



# STINGY DEFENSE SHINES AGAIN

The Patriots defense allowed 19.7 points per game in 2015, marking the 10th season since 2001 that the team kept opponents under 20 points per game, tied with Baltimore and Pittsburgh for the most in the NFL over that span. **SEASONS ALLOWING 20 POINTS PER GAME OR FEWER SINCE 2001** 

Team	Seasons	Years
New England	10	2001, 2003-04, 2006-10, 2014-15
Baltimore	10	2001, 2003-06, 2008-11, 2014
Pittsburgh	10	2001, 2004-08, 2010-12, 2015
Miami	8	2001-03, 2005-06, 2008, 2011-12

# SACK STREAK

The Patriots recorded at least one sack in every game in 2015. The Patriots also finished with a sack in every game in 1979, 1977, 1973 and 1963. They enter 2016 with a streak of 29 straight games with at least one sack, the longest streak in the NFL. The last time the Patriots failed to record a sack was vs. Oakland on Sept. 21, 2014.

# DEFENSE ALLOWS JUST 15 RUSH YARDS

The Patriots allowed the Dolphins (10/29/15) to gain just 15 yards rushing, the fourth-lowest opponent rushing total in Patriots history and the fewest rushing yards allowed by the team since allowing 14 to Buffalo on Dec. 11, 2005.

#### FEWEST RUSHING YARDS ALLOWED IN PATRIOTS HISTORY

Date	Орр.	Att	Yds	Avg
12/17/1961	SD	16	2	0.1
10/11/1998	KC	11	14	1.3
12/11/2005	Buf	12	14	1.2
10/29/2015	Mia	13	15	<b>1.2</b>
11/1/1963	Hou	12	19	1.6
11/16/2014	Ind	16	19	1.2
12/4/1988	Sea	19	20	1.1
9/9/2012	Ten	16	20	1.3
9/22/1963	Oak	10	24	2.4
12/11/1977	Mia	19	25	1.3

# MOST SACKS UNDER BELICHICK

The Patriots recorded 49 sacks in 2015, the sixth-most in team history. MOST SINGLE SEASON SACKS IN PATRIOTS HISTORY

NOOT DINOLL DEADON DA	
1. Boston Patriots, 1963	66
2. New England Patriots, 1977	58
3. New England Patriots, 1979	57
4. New England Patriots, 1984	55
5. New England Patriots, 1985	51
6. New England Patriots, 2015	49
Bold & Highlighted- NFL leader	



# **RED HOT RED ZONE** New England's offense strung together a lot of long drives in 2015.

New England's offense strung together a lot of long drives in 2015. The Patriots finished second to Arizona and Carolina with 61 red-zone possessions and second with 334 points. The Patriots best production in the red zone under Bill Belichick was in 2007 and 2011 with 72 red zone posessions.

NFL TEAM OFFENSE INSIDE THE 20				
Team	Poss.	TD	FG	Pts.
Arizona	63	38	22	327
Carolina	63	43	16	346
New England	61	40	18	334
Cincinnati	58	38	12	302

# TAKING CARE OF BALL PAYS OFF

Since 2002, the Patriots are an NFL-best 102-15 when throwing no interceptions.

TEAM GAMES	WITH O INTS	W-L-T	WIN PCT.
New England	117	102-15-0	.872
Kansas City	108	68-40-0	.630
San Francisco	102	73-28-1	.721
Jacksonville	100	60-40-0	.600
Indianapolis	98	83-15-0	.847
Philadelphia	97	69-28-0	.711
San Diego	93	70-23-0	.753
Baltimore	92	77-15-0	.837
Denver	91	72-19-0	.791
Tennessee	90	65-25-0	.722

# SCORING PACE

The Patriots finished third in the NFL with 465 points in 2015, the sixth most in team history. The Patriots finished third in the NFL with 52 touchdowns in 2015, tied for the fifth-most in team history.

MOST PATRIOTS TD/SEASON	MOST PATRIOTS PTS / SEASON
75 in 2007	589 in 2007
67 in 2012	557 in 2012
65 in 2010	518 in 2010
61 in 2011	513 in 2011
52 in 2014	468 in 2014
52 in 2015	465 in 2015
52 in 1980	444 in 2013
52 in 1961	
50 in 2009	





# PROLIFIC

Rob Gronkowski and Tom Brady have connected on 64 touchdown passes, the second-most touchdown connections between a quarterback and a tight end in NFL history.

Quarterback	TightEnd	Team TD Con	nections
Philip Rivers	Antonio Gates	San Diego	77
Tom Brady	Rob Gronkowski	New England	64
Drew Brees	Jimmy Graham	New Orleans	51
Drew Bledsoe	Ben Coates	New England	45
Peyton Manning	Dallas Clark	Indianapolis	44
Sonny Jurgensen	Jerry Smith	Washington	43
Dan Fouts	Kellen Winslow	San Diego	41
John Elway	Shannon Sharpe	Denver	41
Ben Roethlisberge	r Heath Miller	Pittsburgh	41

## TOP-10 TEAM

The Patriots offense (4th) and defense (9th) both finished in the Top 10 in 2015. The last time the Patriots offense and defense finished in the top 10 in the same season was 2008 when the offense finished No. 5 and the defense No. 10.

#### PATRIOTS SEASONS WITH A TOP 10 OFFENSE AND TOP 10 DEFENSE (SINCE 1970 MERGER)

	(	
2015	Offense-6	Defense-9
2008	Offense-5	Defense-10
2007	Offense-1	Defense-4
2004	Offense-7	Defense-9
1985	Offense-9	Defense-7
1980	Offense-10	Defense-8
1979	Offense-8	Defense-3
1978	Offense-1	Defense-9

## **RECORD SCORING STREAK**

The Patriots set an NFL record by scoring in 38 consecutive quarters from Week 1 to Week 11 in 2015.

#### THE MOST CONSECUTIVE REGULATION QUARTERS WITH AT LEAST ONE POINT:

<u>Team</u>	Year(s)	Consec. quarters with points scored
New England	2015	38
St. Louis	1999-2000	31
Indianapolis	2005	31
New England	1993-94	27
Kansas City	2002	27
Oakland	2002	27

# RUSH TO VICTORY

Since 2000, New England is 41-1 in the regular season when a Patriot eclipses 100 yards rushing. The only loss during the Bill Belichick era came at Miami on Dec. 20, 2004, when Corey Dillon rushed for 121 yards on 26 carries and the Patriots lost to the Dolphins, 29-28. Since then, New England is 28-0 with a 100-yard rusher.

# **2015 NOTES OF INTEREST**

#### BILL BELICHICK

★ Bill Belichick (246) moved past Curly Lambeau (229) for fourth place all-time on the NFL wins list. Tom Landry is in third place with 270 total wins.

★ Belichick (23) moved past Tom Landry (20) and now has the most postseason wins by any head coach.

★ Belichick has led the Patriots to 15 consecutive winning records (2001-15), second all-time, behind 20 by Tom Landry (1966-85).

#### TOM BRADY

★Tom Brady (4,770) reached 4,000 yards passing in 2015 for his eighth 4,000-yard passing season. He joined Peyton Manning (14) and Drew Brees (10) as the only players with at least eight 4,000-yard seasons.

★ Brady has 172 regular season wins with the Patriots, the most wins by a quarterback with one team. Brett Favre is second with 160 wins with Green Bay.

★ Brady (223) is one of nine NFL quarterbacks with 200 career starts. His 155 wins in his first 200 starts are the most in NFL history. Peyton Manning is second with 136 wins in his first 200 starts.

#### JULIAN EDELMAN

★ Edelman has a 12.0 career punt return average, third in the NFL since the 1970 merger, Rick Upchurch (12.1) and Devin Hester (12.1 avg.).

#### ROB NINKOVICH

 $\star$  Rob Ninkovich has 14 fumble recoveries since 2010, the most of any player in the NFL over that time. J.J. Watt is second with 12.

#### STEPHEN GOSTKOWSKI

★ Stephen Gostkowski led the NFL with 151 points in 2015, the fourth straight season that he led the NFL in scoring. He also led the NFL in scoring in 2008. He joined Don Hutson (5) and Gino Cappelletti (5) as the only NFL players to lead the NFL in scoring in at least five seasons.

#### FAMILY AFFAIR

 $\bigstar$  There are four New England Patriots with a brother that is an active player in the NFL:

- Martellus Bennett (Michael Bennett, SEA)
- Rob Gronkowski (Glenn Gronkowski, BUF)
- Chris Long (Kyle Long, CHI)
- Devin McCourty (Jason McCourty, TEN)
- Brock Vereen (Shane Vereen, NYG)





#### PATRIOTS

\*The 2015 Patriots matched the Oakland Raiders (1973-1977) as only the second team in NFL history to advance to five straight conference championship games.

\*The Patriots have won seven straight division titles (2009-15) to match the Los Angeles Rams (1973-79) for the most consecutive division titles in NFL history.

# 2015 HONORS & AWARDS

#### **QB TOM BRADY**

- ★ NFL Pro Bowl (11th selection)
- \* AFC Offensive Player of the Month (September)
- ★ AFC Offensive Player of the Week (8)
- ★ Pro Football Writers Association All-AFC Team

#### DL MALCOM BROWN

★ Pro Football Writers Association All-Rookie Team

#### CB MALCOLM BUTLER

- ★ NFL Pro Bowl (1st selection) LB JAMIE COLLINS
- ★ Associated Press All-Pro: Second Team
- Associated Press AirPro. Secondary
   MFL Pro Bowl (1st selection)

#### K STEPHEN GOSTKOWSKI

- \* Associated Press All-Pro: First Team
- \* NFL Pro Bowl (4th selection)
- \* AFC Special Teams Player of the Month (September)
- ★ AFC Special Teams Player of the Week [7]
- ★ AFC Special Teams Player of the Week (10)
- ★ Pro Football Writers Association All-NFL Team

#### TE ROB GRONKOWSKI

- ★ Associated Press All-Pro: First Team
- ★ NFL Pro Bowl (4th selection)
- ★ Pro Football Writers Association All-NFL Team
- **DE CHANDLER JONES**
- ★ NFL Pro Bowl (1st selection)

#### ST MATTHEW SLATER

★ NFL Pro Bowl (5th selection)

## BILL BELICHICK

\*Belichick has led the Patriots to 15 straight winning seasons, the second most consecutive winning seasons all-time to the 20 by Tom Landry.

\*Belichick is the first head coach to lead his team to seven straight division titles (2009-15). Paul Brown (1950-55), Tom Landry (1966-71), Bud Grant (1973-78) and Chuck Noll (1974-79) all led their team to six straight division titles.

\*Belichick has 13 division titles as a head coach to tie Tom Landry and Don Shula for the most division titles among all head coaches.

\*Bill Belichick (2007 and 2015) and Don Shula (1972 and 1984) are the only two head coaches to lead their teams to starts of 10-0 or better in the Super Bowl era.

## TOM BRADY

# CONSISTENT WINNER

Tom Brady has 172 career regular-season wins with the Patriots, the most wins by a starting quarterback with one team.

QUARTERBACK	TEAM	CAREER WINS
Tom Brady	New England	172
Brett Favre	Green Bay	160
John Elway	Denver	148
Dan Marino	Miami	147
Peyton Manning	Indianapolis	141

#### TOM BRADY (CONT.)

\*Brady played in his 16th season with the Patriots, tying former Patriots QB Steve Grogan (1975-90) for most seaons with the Patriots.

\*Brady (428) became the fourth NFL player to ever reach 400 career touch down passes vs. Jacksonville (9/27/15).

\*Brady (36) reached 30 touchdown passes in 2015, to become just the fourth player in NFL history with at least 30 or more touchdown passes in six seasons.

\*Brady (4,770) reached 4,000 passing yards in 2015 to become just the third player in NFL history with at least eight 4,000-yard passing seasons.

\*Brady has now played in 225 career games with the Patriots, moving past Bruce Armstrong (212) for most games played in Patriots history. He has started in 223 games and moved past Armstrong (212) for most starts in Patriots history.

\*Tom Brady made his 14th opening day start with the Patriots in 2015. The only NFL quarterbacks with more opening day starts with one team are John Elway (16 with Denver), Dan Marino (16 with Miami) and Brett Favre (15 with Green Bay).

\*Tom Brady (2007 and 2015) and Peyton Manning (2005 and 2009) are the only Super Bowl era quarterbacks to lead their teams to two 10-0 or better starts to a season.

#### STEPHEN GOSTKOWSKI

\*Gostkowski (276) moved past Adam Vinatieri (263) for the most field goals in team history.

\* Gostkowski moved past Matt Stover (422) and is first in NFL history with 463 consecutive regular-season extra points.

ROB GRONKOWSKI

EXCLUSIVE

Patriots player with 60 career touchdowns and the fifth NFL tight end with 60 touchdowns. He reached 60 touchdowns in 70 games, the fastest among all tight ends.

#### MOST TOUCHDOWNS BY PATRIOTS PLAYER

Player	<u>Touchdowns</u>
Stanley Morgan	68 (67-rec, 1-rt)
Rob Gronkowski	66 (65-rec, 1 rush)
Ben Coates	50 (50-rec)
Randy Moss	50 (50-rec)

\*Gronkowski (65) needs three receiving touchdowns to move past Stanley Morgan (67) to become the all-time leader in receiving touchdowns for the Patriots.

\*Gronkowski became the seventh Patriots player to reach 5,000 receiving yards (5,555). He reached 5,000 yards in his 72nd NFL game to become the second fastest tight end to reach 5,000 yards. Kellen Winslow reached 5,000 yards in his 69th game.





# TEAM

# PATRIOTS 2015 CAPTAINS

The Patriots 2015 team captains were elected by their teammates.

#### **OFFENSE**

★ QB Tom Brady, T Nate Solder and OL Ryan Wendell

DEFENSE

★ LB Jerod Mayo, S Devin McCourty and DL Rob Ninkovich SPECIAL TEAMS

★ Matthew Slater

Brady was chosen as a captain for the 14th straight season. Mayo served his seventh season as a captain. McCourty and Slater were captains for a fifth time. Ninkovich was a captain for the second time, while Solder and Wendell were first-time team captains.

# SEVEN STRAIGHT TITLE

The Patriots have won seven straight AFC East titles, the longest streak in AFC East history. The Patriots have won 13 of the last 15 division crowns and join the Los Angeles Rams (7: 1973-79) for the most consecutive divisiton titles.

#### MOST CONSECUTIVE DIVISION TITLES

Division	Titles	Years
AFC East	7	2009-15
NFC West	7	1973-79
AFC Central	6	1974-79
NFC Central	6	1973-78
NFL Capitol/NFC East	6	1966-71
American/Eastern Conf.	6	1950-55
AFC East	5	2003-07
AFC West	5	2011-15
AFC South	5	2003-07
NFC East	5	1992-96
NFC West	5	1986-90
NFC Central	5	1984-88
AFC West	5	1972-76
	AFC East NFC West AFC Central NFC Central NFL Capitol/NFC East American/Eastern Conf. AFC East AFC West AFC South NFC East NFC West NFC Central	AFC East7NFC West7AFC Central6NFC Central6NFL Capitol/NFC East6American/Eastern Conf.6AFC East5AFC West5AFC South5NFC East5NFC West5NFC West5NFC West5NFC West5NFC Central5

# SUCCESS WITH BALL SECURITY

In 2014, the Super Bowl champion Patriots and the NFC North champion Packers had only 13 giveaways, tied for the third fewest giveaways in a 16game season in NFL history. The 2015 Patriots had the fewest giveaways in the NFL with 14. The Patriots are one of seven teams to have as few as 14 turnovers in a 16-game season, joining: Seattle (2014), Indianapolis (2013), Washington (2012), Green Bay (2011), Kansas City (2010) and the New York Giants (1990).

#### FEWEST GIVEAWAYS IN 16-GAME SEASON

2011 San Francisco	10
2010 New England	10
2014 Green Bay	13
2014 New England	13
2008 Miami	13
2008 New York Giants	13

# **BILL BELICHICK**

# WINNING SEASONS

Belichick (15 straight winning seasons) has the second-most consecutive winning seasons all time, trailing only Tom Landry with 20.

## MOST CONSEC. DIVISION TITLES

Bill Belichick is the first NFL coach to lead his team to seven consecutive division titles. Paul Brown (1950-55), Tom Landry (1966-71), Bud Grant (1973-78) and Chuck Noll (1974-79) led their teams to six straight titles.

#### NFL COACHES WITH THE MOST CONSECUTIVE DIVISION TITLES

Head Coach	Teams	Consecutive Division Titles
Bill Belichick	Patriots	7 (2009-2015)
Paul Brown	Cleveland	6 (1950-1955)
Tom Landry	Dallas	6 (1966-1971)
Bud Grant	Minnesota	6 (1973-1978)
Chuck Noll	Pittsburgh	6 (1974-1979)

## POSTSEASON SUCCESS

Belichick (23 playoff wins) passed Tom Landry (20) for the most postseason wins as a head coach.

# MOVING ON UP

Belichick (246 overall career wins) moved past Curly Lambeau (229) for sole possession of fourth place on the NFL's all-time list.

#### **CAREER WINS**

Bill Belichick has 223 career regular-season wins, fifth all-time in NFL history.

HEAD COACH	CAREER WINS
Don Shula	328
George Halas	318
Tom Landry	250
Curly Lambeau	226
Bill Belichick	223

# TOM BRADY

## RECORD TITLE HOLDER

Tom Brady earned his NFL record 13th division championship in 2015.

QUARTERBACK	CAREER DIVISION TITLES
Tom Brady	13
Peyton Manning	12
Joe Montana	9
Brett Favre	8
Terry Bradshaw	7
John Elway	7





# MOST CONSEC. DIV. TITLES

Tom Brady set an NFL record by leading the Patriots to their seventh straight division title.

NFL RECORD FOR M	OST CONSECUT	five division titles by a starting qe
<u>Player</u>	Team	Consecutive Division Titles
Tom Brady	Patriots	7 (2009-2015)
Terry Bradshaw	Steelers	6 (1974-1979)
Fran Tarkenton	Vikings	6 (1973-1978)

# TOUCHDOWN TOM

Brady is tied with Drew Brees for third all-time with 428 career touchdowns, and is one of five NFL players to reach 400 touchdown passes.

# 300-YARD GAMES

Brady is third all-time with 71 career 300-yard passing games. Drew Brees (96) and Peyton Manning (93) are the only quarterbacks in front of him.

# **30 TD PASSES**

Brady (36) reached 30 touchdown passes in 2015 and is just the fourth player in NFL history with at least 30 or more touchdown passes in six seasons. His 36 touchdowns led the NFL in 2015.

# 4,000-YARD PASSING SEASON

Brady (4,770) reached 4,000 passing yards in 2015. It is his eighth 4,000yard season to join Peyton Manning (14) and Drew Brees (10) as the only players with at least 10 4,000-yard seasons.

# PLAYER OF THE WEEK

Brady (25) needs two more AFC Offensive Player of the Week honors to tie Peyton Manning (27) for the most player of the week honors in NFL history.

# **12-WIN SEASONS**

Since entering the NFL in 2000, Tom Brady's teams have reached 12 regular-season wins in 10 different seasons, second all-time, behind Peyton Manning.

#### STARTING QBS WITH THE MOST 12-WIN REGULAR SEASONS IN NFL HISTORY

PLAYER	SEASONS
Peyton Manning	12
Tom Brady	10
Brett Favre	6
John Elway	4
Jim Kelly	4

# **STEPHEN GOSTKOWSKI**

# KICKING INTO THE RECORD BOOKS

Gostkowski became the Patriots all-time scoring leader, passing Adam Vinatieri (1,158), with a 35-yard field goal vs. Miami (12/14/14).

#### PATRIOTS ALL-TIME LEADING SCORERS

1. Stephen Gostkowski	1,330
2. Adam Vinatieri	1,158
3. Gino Cappelletti	1,130
4. John Smith	692
5. Tony Franklin	442

# NFL SCORING LEADER

Stephen Gostkowski led the NFL with 151 points in 2015, the ninth highest total in NFL history. He is the first NFL player to have four seasons of 150 or more points - 158 in 2013, 156 in 2014, 153 in 2012 and 151 in 2015.

# **ROB GRONKOWSKI**

# **GRONK REACHES 1,000**

Gronkowski (1,176) reached 1,000 receiving yards for the third time in his career in 2015. He is the sixth NFL tight end with at least three career 1,000 yard seasons.



Gronkowski became the first tight end in NFL history to have five seasons with 10 or more touchdowns after reaching double-digit touchdowns in 2015.

#### NFL TIGHT ENDS WITH MOST 10-PLUS TOUCHDOWN SEASONS ob Gronkowski 5-2010 (10), 2011 (18), 2012 (11), 2014 (11), 2015 (11)

ROD Gronkowski	2-6
Antonio Gates	4
Tony Gonzalez	З
Jimmy Graham	З
Dallas Clark	2
Vernon Davis	2
Shannon Sharpe	2
Wesley Walls	2
Julius Thomas	2

## **RECEPTIONS STREAK**

Gronkowski has a streak of 80 consecutive regular-season games with a reception - every regular season game of his career since 2010.

#### LONGEST CURRENT STREAKS OF CONSECUTIVE GAMES WITH A RECEPTION BY TIGHT ENDS

119 Jason Witten (Dallas) <mark>80 Rob Gronkowski</mark>



# PATRIOTS Sustaining Success

#### PATRIOTS ARE MOST FREQUENT SUPER BOWL TEAM OVER LAST 32

The Patriots have won eight conference championships since the 1984 season and have more conference titles than any other team over the last 32 years (since 1984). Additionally, the Patriots' seven conference titles over the last 27 years are two more than the next closest team and New England's six conference titles over the last 17 years are more than any other team.

#### Most Super Bowl Wins

in Last 12 Seasons (2004-2015)	
New England	
Pittsburgh	
N.Y. Giants	
6 Other Teams	

# Most Super Bowl Wins

in Last 22 Seasons (1994-2015)								
New England								
Denver								
Pittsburgh								
Green Bay								
N.Y. Giants								
Baltimore								
7 Other Teams								

#### Most Super Bowl Wins

TEAM

Denver

Seattle

Green Bay

Cincinnati

Pittsburgh

Carolina

San Francisco

New England

in Last 32 Seasons (1984-2015)															
New England .															. 4
N.Y. Giants															.4
San Francisco .															.4
Dallas															.З
Denver															.З
4 Other Teams															.2
6 Other Teams															. 1

#### Most Conference Championships in Last 9 Seasons (2007-2015)

uee e eeueee (_eee, _e, e,
New England
Denver
Pittsburgh
N.Y. Giants
Seattle
7 Other Teams

#### Most Conference Championships in Last 12 Seasons (2004-201່5)

New England
Pittsburgh
Seattle
Denver
Indianapolis
N.Y. Giants
8 Other Teams

## Most Conference Championships

in Last 17 Seasons (1999-2015)
New England 6
Pittsburgh
N.Y. Giants
Seattle
5 other teams

#### Most Conference Championships net 22 Seasone (199/-201

n Last 22 Seasons (1994-2015)
New England
Pittsburgh
Denver
Green Bay
N.Y. Giants
Seattle
5 Other Teams

#### Most Conference Championships

	in Las	st 27	Seasons	(1989-2015	)
--	--------	-------	---------	------------	---

New England											. 7
Denver											.5
Buffalo											.4
N.Y. Giants											.4
Pittsburgh											.4
3 Other Teams	3			•							.З

#### Most Conference Championships ~~ ~ 140

n Last 32 Seasons (1984-2015)
New England
Denver
N.Y. Giants
San Francisco
3uffalo
Pittsburgh
3 Other Teams

<mark>. . . . . . . . . . . . . . . . 2447</mark>

. . . . . . . 1969

. . . . . . 1968

Points

#### WHAT HAVE YOU DONE FOR ME LATELY?

Since the 2011 season, the Patriots have maintained their spot atop the NFL in terms of regular season winning percentage and regular season points scored. Since the beginning of the 2011 season, the Patriots have the NFL's highest winning percentage and scored the most points in the NFL. The Patriots also have the NFL's second highest winning percentage since 2012 and have scored the most points since 2012. **HIGHEST WINNING PERCENTAGE SINCE 2011** 

#### MOST POINTS SCORED SINCE 2011

PCT.	PF	PA	Team
.763	2447	<mark>1639</mark>	New England
.725	2233	1728	Green Bay
.706	2264	1794	Denver
.663	1967	1322	New Orleans
.656	1949	1571	Philadelphia
.619	1727	1501	Carolina
.613	1899	1598	Seattle
.594	1968	1715	Cincinnati
			Dallas

# 47 **HIGHEST WINNING PERCENTAGE SINCE 2012**

W L

58 22

30

32

61 19

56 23

53 27

52 27

49

49 31

	LINGE					
TEAM	W	L	Т	PCT.	PF	PA
Denver	50	14	0	.781	1924	1338
New England	48	16	0	.750	1934	1297
Seattle	46	18	0	.719	1646	1007
Cincinnati	43	20	1	.680	1605	1248
Green Bay	41	22	1	.648	1704	1435
Carolina	41	22	1	.648	1562	1286
Indianapolis	41	23	0	.641	1539	1500
Arizona	39	25	0	.609	1428	1297
Pittsburgh	37	27	0	.578	1574	1371

Т

0

0

1

Π

1

1

0

1

#### **HIGHEST WINNING PERCENTAGE SINCE 2013**

TEAM	W	L	Т	PCT.	PF	PA
Denver	37	11	0	.771	1443	1049
New England	36	12	0	.750	1377	<b>966</b>
Seattle	35	13	0	.729	1234	762
Carolina	34	13	1	.719	1205	913
Arizona	34	14	0	.708	1178	936
Cincinnati	33	14	1	.698	1214	928
Kansas City	31	17	0	.646	1188	873

#### . . . . . . . . . . . . . . . 1967 . . . . . . . . . . . . . . . . 1926

#### MOST POINTS SCORED SINCE 2012

Team														Ρ	oints
New England						 									<mark>1934</mark>
Denver															1924
Green Bay															
New Orleans.															
Seattle															
Cincinnati															
Pittsburgh															
Philadelphia .															1573

#### MOST POINTS SCORED SINCE 2013

Team																											Ρ	oints
Denver																												1443
New England																												
Philadelphia .																												
Green Bay																												
Pittsburgh																												
Seattle																												
New Orleans. Cincinnati																												
ununnau	·	·	·	·	·	·	·	·	·	·	·	·	·	·	·	·	·	·	·	·	·	·	·	·	·	·	·	1614





#### TOM BRADY BY THE NUMBERS (continued) NUMBERS 4 4 Stephen Gostkowski executed a successful onside kick vs. Washington Brady joined Terry Bradshaw and Joe Montana as the only QBs with four Super (11/08/15) and vs. Philadelphia (12/06/15). It was his third (Cleveland Bowl wins. Only Hall of Fame DL Charles Haley (5) has more in NFL history. - 12/08/13 and the fourth in team history. The first came when Jim Lee 6 Hunt recovered a Gino Cappelletti kick at the end of the first half in a 26-10 Brady now has six seasons with 30 or more touchdown passes. win vs. the NY Jets (9/27/64). <u>10</u> Brady played in his 10th conference championship game in 2015 to match The 2015 Patriots were the fourth defending Super Bowl Champion to start Gene Upshaw and George Blanda for the most conference championship game the season with a record of 10-0 or better, joining Green Bay (2011;13-0), appearances. Denver (1998;13-0) and San Francisco (1990;10-0). <u>13</u> <u>5</u> The number of division championships won by Tom Brady, the most division Rob Gronkowski had five 100-yard games in 2015. The NFL record for most titles ever by a quarterback. Peyton Manning is second with 12. 100-yard games by a tight end in a season is six by Tony Gonzalez (2004 and 16 2000) and Jimmy Graham (2013). Gronkowski also had five in 2011. Brady set a Super Bowl record with 16 straight pass completions in Super Bowl XLVI vs. the New York Giants. The Patriots became the first team in NFL history in 2014 to earn five straight <u>19</u> first-round byes and extended that record with their sixth straight bye in 2015. Dallas and San Francisco earned four straight byes from 1992 through 1995 The longest streak of consecutive pass completions by Brady in a regular seaand Denver earned four straight from 2012-2015. son game (Sept. 10, 2015 vs. Pittsburgh), a team record. 7 <u>92.0</u> The Patriots had seven Pro Bowl players in 2015 (Tom Brady, Malcolm But-The percent of guarterback keepers converted by Brady (103 of 112) for first ler, Jamie Collins, Stephen Gostkowski, Rob Gronkowski, Chandler Jones and downs (77-of-82 on third-and-2 or less and 26-of-30 on fourth-and-2 or less). Matthew Slater) and have now had at least five selections in seven straight 172 seasons. Brady has 172 career regular-season wins with the Patriots, the most wins by a starting quarterback with one team. Brett Favre is second with 160 with Green Bay. The Patriots scored on each of their first nine drives before taking a knee to run out the clock in the win vs. Jacksonville (9/27/15), the first time in team THE KRAFT ERA history that has occured. 11 4 The Patriots lead the NFL with 11 first-round byes since the current NFL playoff The number of Super Bowl championships the Patriots have won since Robert format was instituted in 1990. Kraft purchased the team in 1994. That mark is the highest total in the NFL <u>15</u> over that span. The Patriots have gone 15 straight seasons without being swept by a division opponent after beating each of the AFC East teams in 2015, extending the 7 longest such streak since the 1970 NFL merger. The number of conference championships the Patriots have won since Robert 16 Kraft purchased the team in 1994, setting a new NFL record for most confer-The Patriots have scored in the final possessions of the first half and the openence championships as an owner. ing possession of the second half 16 times since 2009, first in the NFL. New <u>15</u> Orleans is second with 14 such scoring drives. The number of division championships won by the Patriots since Kraft pur-21 The Patriots have won 21 straight home games against non-division AFC opchased the team in 1994. ponents. Their last loss to a non-division AFC team was a 33-10 loss vs. Pitts-17 burgh on Nov. 30, 2008. The number of playoff seasons earned by the Patriots in the 22 seasons since 38 Robert Kraft purchased the team. The Patriots set an NFL record by scoring in 38 straight quarters from 38 9/10/15 to 11/23/15. The number of playoff games the Patriots have appeared in since 1994, the 41-1 Since 2000, the Patriots are 41-1 when a Patriots player eclipses 100 yards most in the NFL. Green Bay has the second most with 33. rushing. The only loss during the Bill Belichick era was on Dec. 20, 2004 in a 239 29-28 Miami win. Since then, the Patriots are 27-0 with a 100-yard rusher. The number of consecutive home games that have been sold out, including all <u>45-11</u> playoff and preseason games dating back to the 1994 season opener. Since realignment in 2002, the Patriots have the best inter-conference record in the NFL. 266 57 The number of games the Patriots have won since Robert Kraft purchased Stephen Gostkowski tied a team record with a 57-yard field goal at Dallas on the franchise in 1994. Prior to Kraft's ownership, the team had won 225 total Oct. 11, 2015. games in its entire 34-year history from 1960-93. 64 Rob Gronkowski and Tom Brady have connected on 64 touchdown passes. It is the second-most connections between a quarterback and a tight end in NFL THE BELICHICK ERA history and is eighth overall. <u>81</u> 4 The Patriots have won 81 straight home games when leading at halftime, add-Bill Belichick has won four Super Bowls as a head coach to match Chuck Noll ing to their NFL record. The last time the Patriots lost at home after leading at for the most Super Bowl wins by a head coach in NFL history. halftime was on Dec. 24, 2000, vs. Miami when they lost 27-24 after leading <u>4</u> 21-17 at halftime. Bill Belichick is the first coach to lead his team to four 500-point seasons <u>115</u> (2007, 2010-12). RB James White had a career-best 10 rec. for 115 yards vs. Philadelphia (12/06/15). His 115 yards were the fourth best for a RB in Pats history and 4 his 10 rec. tied for fifth-most by a Pats RB.

# TOM BRADY BY THE NUMBERS

<u>6</u> Brady won his sixth conference title to pass John Elway (5) for most Super Bowl apprearances by a quarterback and matched DL Mike Lodish for the most Super Bowls played. Lodish played in six (four with Buffalo and two with Denver). Bill Belichick (246 wins) passed Curly Lambeau (229 wins) for sole possession of fourth place on the NFL wins list.

Super Bowl XLIX was Belichick's ninth Super Bowl overall, including six as a head coach and three as an assistant coach.

<u>13</u>

The number of 11-win seasons by Bill Belichick to tie Don Shula's 13.

25



# **TEAM OFFENSE**

CATEGORY	STAT	LEAGUE/YEAR	RANK
Points	465	NFL in 2015	Зrd
Points	465	Team History	6th
First Downs	347	NFL in 2015	5th
First Downs	347	Team History	9th
3rd Down Conversions	88	NFL in 2015	13th
3rd Down Conversions	88	Team History	T-23rd
3rd Down Percentage	40.9	NFL in 2015	11th
Touchdowns	52	Team History	T-5th
Touchdowns	52	NFL in 2015	3rd
Total Yards	5.991	Team History	6th
Passing Yards	4,812	Team History	4th
Passing Yards	4.812	NFL in 2015	4th
Passing First Downs	229	NFL in 2015	6th
Passing First Downs	229	Team History	5th
Pass Completions	404	Team History	2nd
Pass Completions	404	NFL in 2015	7th
Passer Rating	101.9	NFL in 2015	4th
	101.9		4th
Passer Rating Touchdown Passes		Team History	
	36	Team History	4th
Touchdown Passes	36	NFL in 2015	T-1st
Completion Percentage	64.2	Team History	6th
Turnovers	14	NFL in 2015	1st
Turnovers	_14_	Team History	_ 3rd
Turnover Differential	Plus-7	NFL in 2015	T-5th
Red Zone Scoring Pct.	95.1	NFL in 2015	3rd

# **TEAM DEFENSE**

CATEGORY	STAT	LEAGUE/YEAR	RANK
Points Allowed	315	NFL in 2015	10th
Rushing TDs Allowed	8	Team History	T-8th
Rushing TDs Allowed	8	NFL in 2015	T-6th
Sacks	49	NFL in 2015	2nd
Forced Fumbles	20	NFL in 2015	T-2nd
Rushing Yards Allowed	1,580	NFL in 2015	9th
Opp. Completion Percenta	age 60.6	NFL in 2015	10th
Opp. Passer Rating	87.0	NFL in 2015	13th
Opp. Points Per Game	19.7	NFL in 2015	10th
4th Down Percentage	44.0	NFL in 2015	T-10th

## DANNY AMENDOLA

CATEGORY	STAT	LEAGUE/YEAR	RANK
Yards Per Punt Return	12.0	NFL in 2015	1st*
*minimum 20 returns			

# TOM BRADY

CATEGORY	STAT	LEAGUE/YEAR	RANK
Passer Rating	102.2	NFL in 2015	4th
Passer Rating	102.2	Team History	4th
Passing Touchdowns	36	Team History	T-3rd
Passing Touchdowns	36	NFL in 2015	1st
Pass Completions	402	Team History	1st
Pass Completions	402	NFL in 2015	4th
Pass Attempts	624	Team History	5th
Pass Attempts	624	NFL in 2015	Зrd
Passing Yards	4,770	Team History	4th
Passing Yards	4,770	NFL in 2015	Зrd
Interception Percentage	1.1	Team History	2nd
Interception Percentage	1.1	NFL in 2015	1st
Passing 1st Downs	228	Team History	5th
Passing 1st Downs	228	NFL in 2015	T-3rd

# JAMIE COLLINS

CATEGORY	STAT	LEAGUE/YEAR	RANK
Forced Fumbles	5	NFL in 2015	1st
Forced Fumbles	5	Team History	T-1st

# STEPHEN GOSTKOWSKI

CATEGORY	STAT	LEAGUE/YEAR	RANK
Points	151	NFL in 2015	1st
Points	151	Team History	4th
Points	151	NFL History	9th
Field Goals Made	33	NFL in 2015	T-2nd
Field Goals Made	33	Team History	4th
Field Goal Percentage	91.7	Team History	4th
Field Goal Percentage	91.7	NFL in 2015	T-5th
Field Goals Attempted	36	NFL in 2015	T-5th
Field Goals Attempted	36	Team History	6th
Extra Points Made	52	NFL in 2015	Зrd
Extra Points Made	52	Team History	4th
Field Goals 40+ Yards	16	Team History	T-1st
Field Goals 40+ Yards	16	NFL in 2015	1st

# ROB GRONKOWSKI

	0747		DANU
CATEGORY	STAT	LEAGUE/YEAR	RANK
Receiving Yards	1,176	Tight Ends in 2015	1st
Receiving Yards	1,176	Tight Ends, Team History	2nd
Receiving Yards	1,176	Tight Ends, NFL History	10th
Receiving Yards Per Game	78.4	Tight Ends in 2015	1st
Receiving Yards Per Game	78.4	Tight Ends, Team History	2nd
Receiving Touchdowns	11	Tight Ends in 2015	T-2nd
Receiving Touchdowns	11	Team History	T-6th
Receiving Touchdowns	11	NFL in 2015	T-7th
Receiving Touchdowns	11	Tight Ends, NFL History	T-15th
Receptions	72	Tight Ends in 2015	T-8th
Receptions	72	Tight Ends, Team History	7th
Receptions Per Game	4.8	Tight Ends in 2015	7th
Receptions Per Game	4.8	Tight Ends, Team History	7th
Receiving 1st Downs	52	Tight Ends in 2015	T-2nd
Receiving 1st Downs	52	NFL in 2015	T-16th
Receiving 1st Downs	52	Team History	T-16th
25+ Yard Receptions	16	Tight Ends in 2Ó15	1st
25+ Yard Receptions	16	Tight Ends, Team History	1st
25+ Yard Receptions	16	Tight Ends, NFL History	1st

## CHANDLER JONES

CATEGORY	STAT	League/year	RANK
Sacks	12.5	NFL in 2015	5th
Sacks	12.5	Team History	T-3rd
Sack Yardage	89.5	NFL in 2015	6th
Forced Fumbles	4	NFL in 2015	T-2nd
Forced Fumbles	4	Team History	T-5th
		rounn noodry	1 0011

# MATTHEW SLATERCATEGORYSTATLEAGUE/YEARRANKSpecial Teams Tackles17NFL in 2015T-4th

# JAMES WHITE

CATEGORY	STAT	LEAGUE/YEAR	RANK
Receiving Yards	410	Running Backs in 2015	9th
Receiving Yards Per Game	29.3	Running Backs in 2015	10th
Receiving Touchdowns	4	Running Backs in 2015	T-2nd
Yards Per Reception	10.3	Running Backs in 2015	4th
25+ Yard Receptions	4	Running Backs in 2015	T-1st

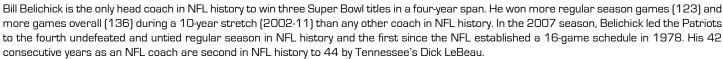




#### 22ND SEASON AS HEAD COACH • 42ND NFL SEASON

Overall Record: 246-123 [.667] • Regular Season: 223-113 [.664] • Postseason: 23-10 [.697] With Patriots overall (2000-15): 209-78 (.728)

Super Bowl Titles: 6 [86, 90, 01, 03, 04, 14] • Conf. Titles: 9 [86, 90, 96, 01, 03, 04, 07, 11, 14] Division Titles: 20 (75, 78, 86, 89, 90, 96, 98, 01, 03, 04, 05, 06, 07, 09, 10, 11, 12, 13, 14, 15)





# AMONG THE GREAT

Bill Belichick has recorded 246 career wins, which is fourth in NFL history. Belichick owns a career winning percentage of .667, which is second all-time, behind George Halas (.682).

#### TOP WINNING PERCENTAGE AMONG HEAD COACHES WITH AT LEAST 160 WINS (INCL. POSTSEASON)

HEAD COACH	TEAM(S)	YEARS	W	L	Т	PCT.
George Halas	CHI	1920-29,33-41,46-55,58-67	324	151	31	.682
BILL BELICHICK	CLE/NE	1991-95,00-15	246	123	0	.667
Don Shula	BAL/MIA	1963-95	347	173	6	.666
Curly Lambeau	GB/CHI/WAS	1921-53	229	134	22	.630
NOTE		A NEL AND A		1 10 1	1 10	

NOTE: Winning percentage calculated using current NFL rules, counting a tie as a half-win, half-loss.

# MOVING ON UP

Bill Belichick is in fourth place on the NFL wins list with 246 career wins.

MUST WINS NFL CUACHES					
HEAD COACH	TEAM(S)	YEARS	W	L	Т
Don Shula	BAL/MIA	1963-95	347	173	6
George Halas	CHI	1920-29, 33-41, 46-55, 58-67	324	151	31
Tom Landry	DAL	1960-88	270	178	6
BILL BELICHICK	CLE/NE	1991-95,00-15	246	123	0
Curly Lambeau	GB/CHI/W	AS1921-53	229	134	22

NOTE: Winning percentage calculated using current NFL rules, counting a tie as a half-win, half-loss.

# PER SUCCE

Bill Belichick has won four Super Bowls, matching Chuck Noll for the most by a head coach. He is the only coach to win four Super Bowls in the post-1993 salary cap era. MOST SUPER BOWL VICTORIES

HEAD COACH	TEAM	TITLES	SEASONS
Bill Belichick	New England	4	2001, 2003, 2004, 2014
Chuck Noll	Pittsburgh	4	1974, 1975, 1978, 1979
Joe Gibbs	Washington	3	1982, 1987, 1991
Bill Walsh	San Francisco	3	1981, 1984, 1988
NOTE: Sorted by most re	cent championship. Si	uper Bowls h	ave determined NFL champion since 1966.

## MOST CONSEC. DIVISION TITLES

Bill Belichick is the first NFL coach to lead his team to seven consecutive division titles. Paul Brown (1950-55), Tom Landry (1966-71), Bud Grant (1973-78) and Chuck Noll (1974-79) led their teams to six straight titles.

#### NFL COACHES WITH THE MOST CONSECUTIVE DIVISION TITLES

<u>Head Coach</u>	Teams	Consecutive Division Titles
Bill Belichick	Patriots	7 (2009-2015)
Paul Brown	Cleveland	6 (1950-1955)
Tom Landry	Dallas	6 (1966-1971)
Bud Grant	Minnesota	6 (1973-1978)
Chuck Noll	Pittsburgh	6 (1974-1979)

# **ELITE COMPANY**

Bill Belichick is one of five NFL head coaches to win four or more championships since the league began postseason play in 1933, but the only one to win three in four years. Belichick joined an exclusive club in which each of the four other members has been enshrined in the Pro Football Hall of Fame.


#### HEAD COACHES WITH FOUR OR MORE NFL TITLES (Listed alphabetically) HEAD COACH CHAMPIONSHIP TEAM(S)

**Bill Belichick** George Halas Curly Lambeau Vince Lombardi Chuck Noll

Patriots (SB XXXVI, XXXVIII, XXXIX, XLIX) Chicago Bears (1921, 33, 40, 41, 46, 63) Green Bay Packers (1929, 30, 31, 36, 39, 44) Green Bay Packers (1961, 62, 65, SB I, II) Pittsburgh Steelers (SB IX, X, XIII, XIV)

# **3X COACH OF THE YEAR**

The Associated Press named Bill Belichick the NFL's Coach of the Year in 2010, the third time that Belichick earned the honor. He was also named Coach of the Year following the 2003 and 2007 seasons, joining Don Shula (4-time winner) and Chuck Knox as the only three-time winners.





# BILL BELICHICK News & Notes

## **CAREER MILESTONE FOR BELICHICK**

Belichick (223) is just the sixth NFL head coach to reach 200 career regular-season victories, joining Don Shula (328), George Halas (318), Tom Landry (250), Curly Lambeau (226) and Marty Schottenheimer (200).

#### NUMBER OF GAMES TO 200 REGULAR-SEASON WINS

282 Don Shula 288 George Halas 300 Curly Lambeau **306 Bill Belichick** 319 Tom Landry

327 Marty Schottenheimer

Head Coach	Teams V	<u>V-L-T (regular season)</u>
Don Shula	Colts/Dolphins	328-156-6
George Halas	Bears	318-148-6
Tom Landry	Cowboys	250-162-6
Curly Lambeau	Packers/Cardinals/Redsk	ins 226-132-22
Bill Belichick	Browns/Patriots	223-113-0

# **BETTER THAN AVERAGE**

Bill Belichick has led the Patriots to 15 straight winning seasons (2001-2015), second all-time, behind 20 by Tom Landry (1966-85).

#### MOST CONSECUTIVE SEASONS WITH A WINNING RECORD

HEAD COACH	TEAM	YEARS
Tom Landry	Dallas	20 - 1966-1985
Bill Belichick	New England	15 - 2001-2015
Curly Lambeau	Green Bay	14 - 1934-1947
Curly Lambeau	Green Bay	12 - 1921-1932
George Halas	Chicago	10 - 1933-1942
John Madden	Oakland	10 - 1969-1978

## **10-WIN SEASONS**

Bill Belichick has coached the Patriots to 13 straight seasons with 10 or more wins, adding to his NFL record streak. In 2011, Belichick became the first coach in NFL history with nine straight seasons with at least 10 victories. George Seifert has the second most consecutive 10-win seasons with eight from 1989-1996 for San Francisco.

#### 11 ON 13

Bill Belichick tied Don Shula for most 11-win seasons in NFL history after leading the Patriots to 11 wins in 2015. Belichich has twelve 11-win seasons with New England and one with Cleveland

#### NFL HEAD COACHES WITH THE MOST 11-WIN SEASONS

Bill Belichick	13
Don Shula	13

Tom Landry 10

#### <u>A DOZEN TIMES 10</u>

Bill Belichick owns the NFL record among head coaches with 10 seasons of 12 or more wins.

#### NFL HEAD COACHES WITH THE MOST 12-WIN SEASONS

Head Coach	Team(s)	12-win Seasons
Bill Belichick	NE	10
Don Shula	BAL, MIA	8
Tony Dungy	IND	6
Tom Landry	DAL	6
Marty Schottenheimer	CLE, KC, SD	5

28

#### BELICHICK'S DIVISIONAL SUCCESS HEAD COACHES WITH THE HIGHEST WINNING PERCENTAGE AGAINST

DIVISION OPPONENTS

Head Coach	Teams	W-L-T	Win Pct.	
George Allen L	A Rams, Washington	42-18-2	.700	
Bud Grant	Minnesota	69-31-1	.688	
Bill Belichick	Cleveland/Patriots	88-44-0	.667	
Marty Schottenheimer	CLE/KC/SD/WAS	95-51-0	.651	

## THE HEAD COACHES WITH THE MOST WINS AGAINST DIVISION OPPONENTS SINCE 1970

Head Coach	Teams	Wins vs. Div. Opponents
Don Shula	Miami	132
Tom Landry	Dallas	101
Dan Reeves	DEN/NYG/ATL	95
Marty Schottenheimer	CLE/KC/SD/WAS	95
Bill Belichick	CLE/Patriots	88

#### **BELICHICK'S PATRIOTS RENAISSANCE**

Once head coach Bill Belichick implemented his coaching design on the Patriots, his approach has given him the best record of any NFL head coach who has coached over 40 games since 2001 (including the postseason).

NFL COACHES' RECORDS SINCE 2001					
COACH	TEAM	W	L	Т	PCT.
Bill Belichick	New England	204	67	0	.753
Tony Dungy	Tampa Bay/Indianapolis	101	41	0	.711
Jim Harbaugh	San Francisco	49	22	1	.688
Bruce Arians	Arizona	35	16	0	.686
Bill Cowher	Pittsburgh	70	35	1	.665
Mike McCarthy	Green Bay	112	62	1	.643
Mike Tomlin	Pittsburgh	98	57	0	.632
Pete Carroll	Seattle	68	40	0	.630
Chuck Pagano	Indianapolis	44	26	0	.629

# ABOVE THE CENTURY MARK

Bill Belichick has an overall record of 246-122. He joins Don Shula and George Halas as the only coaches with 100 more wins than losses.

	MOST WINS NFL COACHES	
HEAD COACH	TEAM(S)	RECORD
Don Shula	BAL, MIA	347-173-6
George Halas	Chicago	324-151-31
Bill Belichick	CLE, NE	246-122-0

# **500+ FOR THREE STRAIGHT YEARS**

Bill Belichick is the first head coach in NFL history to lead a team to three straight 500-point seasons (2010-12). The Patriots are the first franchise in NFL history to score 500 or more points in four seasons (2007-589, 2010-518, 2011-513 and 2012-557). St. Louis is the only other team to have done it three times (1999-526, 2000-540, 2001-503).

# MANNING ON BELICHICK

#### Peyton Manning on Bill Belichick

"Coach Belichick is the best coach that I've ever competed against. I think it's safe to say he'll go down as the greatest NFL coach of all-time. His teams are always well-coached, always well-disciplined, and you know it's going to be a 60-minute fight. To me, that speaks to his coaching."





#### **POSTSEASON PROWESS**

#### BEST POSTSEASON RECORDS IN NFL HISTORY

(minimum of 10 games)				
COACH	TEAM(S)	W	L	PCT.
Vince Lombardi	GB/WAS	9	1	.900
Tom Flores	Oakland	8	З	.727
Bill Walsh	San Francisco	10	4	.714
Joe Gibbs	Washington	17	7	.708
Bill Belichick	CLE/NE	23	10	.697
Jimmy Johnson	DAL/MIA	9	4	.692

#### MOST POSTSEASON GAMES AS A HEAD COACH HEAD COACH GAMES

Tom Landr	y (Dallas)	36
Don Shula	(Baltimore/Miami)	36

	,		
Bill Belichick	(Cleveland	/New Eng	gland) 33

# PLAYOFF SUCCESS

MOST	PLAYOFF WINS BY AN NFL HEAD	СОАСН
HEAD COACH	TEAM(S)	WINS
Bill Belichick	Cleveland Browns, NE Patriots	<mark>23</mark>
Tom Landry	. Dallas Cowboys	20
Don Shula	. Baltimore Colts, Miami Dolphins	19
Joe Gibbs	. Washington Redskins	17
Chuck Noll	. Pittsburgh Steelers	16

# **DIVISION TITLES RECORD**

Bill Belichick guided the Patriots to the AFC East title in 2015. His 13 division titles are the most by a head coach since the 1970 merger. Don Shula is second with 11 division titles since the merger. Overall, Belichicks 13 division titles tie Shula and Tom Landry for the most division titles among all NFL head coaches.

# FIRST WITH 14 WINS IN 4 SEASONS

Bill Belichick guided the Patriots to an NFL-best 14-2 record in 2010, becoming the first head coach ever to win at least 14 regular-season games in four separate seasons. Only four other coaches — San Francisco's George Seifert (3), Washington's Joe Gibbs (2), Chicago's Mike Ditka (2) and Miami's Don Shula (2) — have more than one 14-win season.

#### NINE SB APPEARANCES ARE A RECORD

Super Bowl XLIX was Bill Belichick's ninth Super Bowl in his career, the most appearances by an NFL coach in history.

#### MOST SUPER BOWL APPEARANCES AS A HEAD COACH OR ASSISTANT

HEAD COACH	SUPER BOWLS
Bill Belichick	9 (six as a head coach)
Dan Reeves	7 (four as a head coach)
Don Shula	6 (six as head coach)
Tom Landry	5 (five as a head coach)
Chuck Noll	5 (four as a head coach)
Marv Levy	5 (four as a head coach)

# **GOOD IN DECEMBER**

Bill Belichick is 56-12 (.823) in December with New England, the best record in December among head coaches with one team in NFL history (min. 25 games). George Seifert is second (27-6, .818).

## **10 CONFERENCE CHAMPIONSHIP GAMES**

 Bill Belichick reached his 10th conference championship game as a head coach in 2015, to match the 10 by Tom Landry since the 1970 merger.

 Head Coach
 Conference Championships

Head Coach	Conference Cham
Bill Belichick	10
Tom Landry	10
Don Shula	7
Chuck Noll	7
John Madden	6
Bill Cowher	6








#### CAREER NOTES

Tom Brady has quarterbacked the Patriots to victories in 172 of his 223 career regular season starts, compiling a .771 winning percentage and giving him the best record of any quarterback in the Super Bowl era (since 1966). Brady's 155 career wins in his first 200 starts are the most in NFL history. Peyton Manning is second with 136 wins in his first 200 career starts.





# **RECORDING SUCCESS**

TOP WINNING PERCENTAGE IN SUPER BOWL ERA

(Since 1966, Minimum 50 Starts, Regular Season Only)						
PLAYER	TEAM(S)	YEARS	W	L	Т	PCT.
TOM BRADY	NE	2000-15	172	51	0	.771
Roger Staubach	DAL	1969-79	85	29	0	.746
Russell Wilson	SEA	2012-15	46	18	0	.719
Joe Montana	SF/KC	1979-94	117	47	0	.713

#### ACTIVE QUARTERBACKS WINNING PERCENTAGE

Minimum 32 Starts (two full seasons), Regular Season Only QUARTERBACK TEAM(S) W L T PCT.					
	TEAM(S)	W	L	Т	PCT.
TOM BRADY	NE	172	51	0	.771
Russell Wilson	SEA	46	18	0	.719
Aaron Rodgers	GB	80	39	0	.672
Ben Roethlisberger	PIT	113	56	0	.669
Andy Dalton	CIN	50	26	1	.656
Andrew Luck	IND	35	20	0	.636
Joe Flacco	BAL	75	47	0	.615
Tony Romo	DAL	78	49	0	.614
Matt Ryan	ATL	74	52	0	.587
Cam Newton	CAR	45	32	1	.583

#### TEN AFC CHAMPIONSHIP GAME APPEARANCES

The Patriots have reached 10 conference championship game in the Tom Brady - Bill Belichick era (since 2001 with Brady starting at QB). By omitting the season Brady missed due to injury in 2008, the Patriots have made 10 title games in the 14 seasons with Brady as the starter..

# APPROACHING WINS RECORD

#### MOST CAREER WINS BY AN NFL QUATERBACK (REGULAR SEASON AND POSTSEASON)

	LOOLAN OLAOON	
Quarterback	Teams	Wins
Peyton Manning	IND/DEN	200 (186 reg. season/14 postseason)
Brett Favre	ATL/GB/NYJ/MIN	199 (186 reg. season/13 postseason)
Tom Brady	NE	194 (172 reg. season/22 postseason)
John Elway	DEN	162 (148 reg. season/14 postseason)

# SIX 30-TD SEASONS

Brady has six 30-touchdown seasons overall. The only other Patriots quarterback to have a 30-touchdown season was Vito "Babe" Parilli in 1964 when he led the AFL with 31. Brady is the fourth quarterback in NFL history to have 30 or more touchdown passes in at least six seasons and the fifth quarterback in NFL history with three or more straight seasons with 30 or more touchdowns.

#### MOST SEASONS WITH 30-PLUS TOUCHDOWN PASSES

Brett Favre	9
Peyton Manning	9
Drew Brees	8
TOM BRADY	6
Aaron Rodgers	5
Dan Marino	4
Tony Romo	4
Philip Rivers	4
Eli Manning	
Kurt Warner	

# PILING UP THE WINS

Brady is one of three NFL quarterbacks with at least 170 career wins.

(Regular season only)					
<u>RK</u>	NAME	W	L	Т	PCT.
1.	Brett Favre	186	112	Ο	.624
2.	Peyton Manning	186	79	0	.702
3.	Tom Brady	172	51	0	.771
4.	John Elway	148	82	1	.643
5.	Dan Marino	147	93	Ο.	613
6t.	Fran Tarkenton	124	109	6	.531
6t.	Drew Brees	124	92	0	.572
8.	Johnny Unitas	119	64	4	.647
9.	Joe Montana	117	47	0	.713
10.	Ben Roethlisberger	113	56	0	.669
11.	Terry Bradshaw	107	51	0	.677
12.	Warren Moon	102	101	Ο	.510

# FOUR 35-TD SEASONS

Brady, who led the NFL in 2015 with 36 touchdowns, joined Peyton Manning as the only NFL players in history with at least 35 touchdowns passes in four different seasons.

QBS WITH THE MOST 35+ PASSING TOUCHDOWNS IN NFL HISTORY			
PLAYER	<u>35+ TD SEASONS</u>		
Tom Brady	4 (50 in 2007, 36 in 2010, 39 in 2011, 36 2015)		
Peyton Manning	4 (49 in 2004, 37 in 2012, 55 in 2013, 39 in 2014)		
Brett Favre	3 (38 in 1995, 39 in 1996 and 35 in 1997)		
Drew Brees	3 (46 in 2011, 43 in 2012 and 39 in 2013)		
Aaron Rodgers	3 (45 in 2011, 39 in 2012 and 38 in 2014).		





#### BRADY ONE OF TEN

#### NFL PLAYERS TO AVG. 250 YARDS PER GAME

(Minimum 50 Games)				
PLAYER	TEAM	YARDS/GAME		
Drew Brees	SD/NO			
Peyton Manning	IND'/ DEN			
Kurt Warner	STĹ/ARI			
Matt Ryan	ÁTL			
Tom Brady	NE	257.9		
Aaron Rodgers	GB			
Dan Marino	Miami			
Philip Rivers	SD			
Ben Roethlisberger				
Carson Palmer				

#### **BRADY AT 4.000**

Brady (4,770) reached 4,000 passing yards for the eighth time in his career. ALL-TIME 4,000 YARD PASSING SEASONS

< <u>∟∟-</u> । IIVIL 4,	UUU TAND P	AJJING JLAJ	
14	Peyton Mar	ning	
10	Drew Brees	3	
8	Tom Brady		
7	Philip Rivers	6	
6	Dan Marino	1	
6	Brett Favre		
5	Carson Palr	ner, Aaron Roc	lgers,
	Matt Ryan,	Eli Manning and	Matthew
	Stafford	0	
PATRIOTS	TOP PASSIN	IG YARDS/SE	ASON
Yards	Player	,	Year
5,235	Tom Brady		2011
4,827	Tom Brady		2012
4,806	Tom Brady		2007
1 770	Tama Davada		0045

4,806	Iom Brady	2007
4,770	Tom Brady	2015
4,555	Drew Bledsoe	1994
4,398	Tom Brady	2009
4,343	Tom Brady	2013
4,110	Tom Brady	2005
4,109	Tom Brady	2014
4,086	Drew Bledsoe	1996

#### 24 CAREER 4-TD GAMES

Brady has thrown four or more touchdowns in 24 games - 19 four-TD games, three five-TD games and two six-TD games. The Patriots are 23-1 when Brady throws four or more TD passes.

#### MOST GAMES WITH 4+ TOUCHDOWN PASSES **GAMES**

4+ TD (	
35	
27	
24	
23	
21	
17	
	27 24 23 21

#### MOST GAMES WITH 4+ TDS AND NO INTERCEPTIONS

PLAYER	GAMES
Tom Brady	19
Peyton Manning	18
Drew Brees	18
Brett Favre	12
Drew Brees	18

## SIX FOR SIX-PLUS

Brady has thrown six touchdowns in a game two times and is one of eight NFL players to have thrown at least six touchdowns in a game two times. Brady threw six touchdowns at Miami (10/21/07) and vs. Tennessee (10/18/09).

NFL PLAYERS WITH AT LEAST TWO 6+TD GAMES	

PLAYER	6+ TD GAMES		
Peyton Manning	3 (Two 6 TD games and one 7 TD Game)		
George Blanda	2 games with 7 touchdowns		
Y.A. Tittle	2 (1 game with 7 and 1 with 6 TDs)		
Drew Brees	2 (1 game with 7 and 1 with 6 TDs)		
Tom Brady	2 games with 6 touchdowns		
Charley Johnson	2 games with 6 touchdowns		
Ben Roethlisberger	2 games with 6 touchdowns		
Aaron Rodgers	2 games with 6 touchdowns		



# 50.000 YAR

Tom Brady (58,028) became the sixth NFL quarterback to reach 50,000 passing yards in the win vs. Cincinnati on Oct. 5, 2014. He moved past John Elway into fifth place all-time in a win vs. Denver (11/2/14).

<u>Player</u>	Passing yards
1. Peyton Manning	71,940
2. Brett Favre	71,838
3. Dan Marino	61,361
4. Drew Brees	60,903
5. Tom Brady	58,028
6. John Elway	51,475
7. Warren Moon	49,325
8. Fran Tarkenton	47,003
9. Vinny Testaverde	46,233
10.Drew Bledsoe	44,611

#### A GOOD RATIO

Brady ranks first in touchdown-to-interception ratio among quarterbacks with 400 career TD passes. He ranks third in TD-to-INT ratio overall, behind only Aaron Rodgers and Russell Wilson.

# BRADY TOPS 400 CLUB IN TD/INT RATIO

	NFL All-Time Rank in Parentheses		
Player	Touchdowns	Interception	s Ratio
Tom Brady	428 (3t)	150 (55)	2.85 (3)
Peyton Manning	539 (1)	251 (9)	2.15 (5)
Drew Brees	428 (3t)	205 (24)	2.09 (9)
Dan Marino	420 (5)	252 (8)	1.67 (21)
Brett Favre	508 (2)	336 (1)	1.51 (30)

#### **400-TD CLUB**

Tom Brady is one of five NFL players with at least 400 career touchdowns. MOST CAREER TOUCHDOWN PASSES

	(regular season only) Bold i	ndicates active players
RANK	NAME	TOUCHDOWNS
1.	Peyton Manning	539
2.	Brett Favre	508
3t.	Tom Brady	428
3t.	Drew Brees	428
5.	Dan Marino	420
6.	Fran Tarkenton	342
7.	John Elway	300
8.	Eli Manning	294
9.	Warren Moon	291
10.	Johnny Unitas	290

#### BRADY HAS RECORD FOR TDS WITH ONE TEAM

Brady is third in NFL history in all-time touchdown passes (regular season and playoffs) and ranks first for most touchdowns with one team.

JASS LEADERS	(INCLUD	ING PLAYOF	+Sj
Team(s)	Total TD	Reg. Season	<b>Playoffs</b>
IND/DEN	579	539	40
ATL/GB/NYJ/MIN	552	508	44
NÉ	484	428	56
MIA	452	420	32
SD/NO	452	428	24
MÍN/NYG	353	342	11
DEŃ	327	300	27
SF/KC	318	273	45
	Team(s) IND/DEN ATL/GB/NYJ/MIN NE MIA SD/NO MIN/NYG DEN	Total TD           IND/ DEN         579           ATL/68/NYJ/MIN         552           NE         484           MIA         452           SD/NO         452           MIN/NYG         353           DEN         327	ATL/GB/NYJ/MIN 552 508 NE 484 428 MIA 452 420 SD/NO 452 428 MIN/NYG 353 342 DEN 327 300

# MOST TOUCHDOWN PASSES WITH ONE TEAM (INCLUDING PLAYOFFS)

<u>Player</u>	Years 1	[eam(s)	<u>Total TD</u> Reg	<u>q. Season I</u>	<u>Playoffs</u>	
Tom Brady	2000-Present	NE	484	428	56	31
Brett Favre	1992-2007	GB	481	442	39	91
Dan Marino	1983-1999	MIA	452	420	32	
Peyton Manning	1998-2010	IND	428	399	29	





## ECLIPSING 3K

Brady (4,770) once again reached 3,000 yards in 2015 for his 13th 3,000-yard season.

#### NFL RECORD FOR MOST 3,000-YARD SEASONS

- 18 Brett Favre16 Peyton Manning
- 13 Tom Brady
- 13 Drew Brees
- 13 Dan Marino
- 12 John Elway

# FRANCHISE LEADING PASSER

PATRIOTS ALL-TIME LEADING PASSERS				3
PLAYER	YEARS	ATT	COMP	YARDS
Tom Brady	2000-15	7,792	4,953	58,028
Drew Bledsoe	1993-01	4,518	2,544	29,657
Steve Grogan	1975-90	3,593	1,879	26,886

# NFL FRANCHISE WINS LEADER

Tom Brady has 172 career regular-season wins with the Patriots, the most by a starting quarterback with one team. Brady made his 208th career start against Pittsburgh (9/10/15) when he won his 161st game. It took Brett Favre 253 starts to reach 160 wins.

#### MOST WINS AS A STARTING QUARTERBACK FOR ONE TEAM

Player	Wins	Team
Tom Brady	172	New England
Brett Favre	160	Green Bay
John Elway	148	Denver
Dan Marino	147	Miami
Peyton Manning	141	Indianapolis

# **BRADY RACKS UP PASSING YARDS**

Brady has 71 NFL games with 300 or more yards passing and the Patriots are 59-12 in those games. He is one of three players with 70 300-yard games. NFL QUARTERBACK 300-YARD GAMES (\*ACTIVE)

#### PLAYER 300-YARD GAMES

Drew Brees*	96
Peyton Manning*	93
Tom Brady*	71
Dan Marino	63
Brett Favre	62
Kurt Warner	52
Dan Fouts	51
Warren Moon	49
Tony Romo*	46

Brady had a career-best eleven 300-yard games in the 2011 season, tied for third in NFL history behind Drew Brees (13 in 2011) and Peyton Manning (12 in 2013). He had seven 300-yard games in 2015.

TOP QB HO SINCE	DME STA 1970 M					RTS)
PLAYER	TEAM(S)	W	L	Т	PCT.	
Tom Brady	NE	112	18	0	.862	
Terry Bradshaw	PIT	75	14	0	.843	
John Elway	DEN	104	25	0	.806	

## **39 GAME-WINNING DRIVES**

Brady has 39 game-winning drives in the fourth quarter or overtime in the regular season.

#### MOST GAME WINNING DRIVES IN THE FOURTH QUARTER OR OVERTIME (Regular Season)

PLAYER	TEAMS	4TH QTR GAME-WINNING DRIVES
1. Peyton Manning	IND/DEN	53
2. Dan Marino	Miami	47
3. Brett Favre	GB/NYJ/MIN	43
4. John Elway	Denver	40
5. Tom Brady	New England	<mark>39</mark>
6t. Warren Moon	HOU/MIN/SE	A/KC 35
6t. Drew Brees	SD/NO	35

#### **BRADY'S COMEBACKS**

Brady has engineered 49 career game-winning performances to lead his team to a victory from a fourth-quarter deficit or tie.

TIME REMAINING PASSING STATISTICS									
DATE	OPP.	SCORE	IN REG.	ATT	CMP	YDS	TD	INT	FINAL
11/15/15 at	NYG	17-23	15:00	18	11	193	1	1	27-26
10/25/15	NYJ	16-17	15:00	17	14	150	2	0	30-23
02/01/15	SEA**	14-24	15:00	15	13	124	2	0	28-24
01/10/15	BAL*	28-28	15:00	8	9	72	1	0	35-31
, ,	NYJ	10-13	15:00	6	3	26	0	1	17-13
12/07/14 at	SD	13-14	15:00	8	7	112	1	0	23-14
12/08/13	CLE	3-19	15:00	20	16	142	2	0	27-26
12/01/13 at	HOU	21-24	15:00	12	8	87	0	0	34-31
11/24/13	DEN	21-24	15:00	19	12	100	1	0	(ot) 34-31
10/13/13	NO	23-27	1:13	5	7	70	1	0	30-27
09/08/13 at	BUF	20-21	4:31	7	7	36	0	0	23-21
10/21/12	NYJ	23-26	1:37	9	13	95	0	0	(ot) 29-26
09/30/12 at	BUF	21-21	15:00	7	4	78	2	0	52-28
01/22/12	BAL*	16-20	15:00	6	3	20	0	1	23-20
12/24/11	MIA	17-17	15:00	11	8	120	0	0	27-24
10/16/11	DAL	13-16	5:13	9	11	87	1	0	20-16
12/19/10	GB	21-27	13:49	6	5	82	1	0	31-27
, ,	DET	24-24	15:00	5	5	86	2	0	45-24
10/17/10	BAL	10-20	14:53	24	16	156	1	1	(ot) 23-20
09/14/09	BUF	13-24	5:32	13	11	112	2	0	25-24
12/29/07 at	NYG	23-28	15:00	12	8	130	1	0	38-35
12/03/07 at		17-24	14:25	17	7	113	1	0	27-24
11/25/07	PHI	24-28	15:00	16	11	109	0	0	31-28
11/04/07 at	IND	10-20	9:42	10	8	144	2	0	24-20
01/14/07 at		13-21	8:35	14	9	122	1	1	24-21
12/03/06	DET	13-21	13:07	15	14	101	0	0	28-21
11/26/06	CHI	10-10	14:46	7	6	98	1	0	17-13
09/10/06	BUF	14-17	15:00	6	3	58	0	1	19-17
11/13/05 at		15-16	2:53	2	2	76	1	0	23-16
10/30/05	BUF	7-16	10:07	4	4	69	0	0	21-16
10/09/05 at		28-28	3:52	2	2	17	0	0	31-28
09/25/05 at		10-13	14:19	12	12	167	0	0	23-20
02/06/05	PHI**	14-14	15:00	4	2	33	0	0	24-21
10/03/04 at		17-17	15:00	4	2	8	1	0	31-17
02/01/04	CAR**	29-29	1:08	5	4	47	0	0	32-29
01/10/04	TEN*	14-14	15:00	11	6	27	0	0	17-14
11/30/03 at		31-31	10:21	6	3	31	1	0	38-34
11/23/03 at		13-20	3:11	14	10	133	1	0	(ot) 23-20
11/03/03 at		23-26	2:51	4	5	58	1	0	30-26
, ,	MIA	13-13	15:00	10	7	147	1	0	(ot) 19-13
10/05/03	TEN	24-27	4:40	1	1	15	0	0	38-30
12/29/02	MIA	13-24	4:59	13	8	69	1	0	(ot) 27-24
, ,	CHI	19-30	5:16	14	9	116	2	0	33-30
09/22/02	KC	38-38	0:00	5	4	46	0	0	(ot) 41-38
02/03/02	STL**	17-17	1:21	8	5	53	0	0	20-17
01/19/02	OAK*	3-13	15:00	27	20	138	0	0	(ot) 16-13
, ,	BUF	6-9	5:57	13	9	116	0	0	(ot) 12-9
, ,	NYJ	14-16	15:00	7	6	56	0	0	17-16
10/14/01	SD SD	16-26	8:48 still the end of	18 • the ger	13 	130 Janel Die	1		(ot) 29-26
^-Statistics are fr	orn the ti	me notea ul	iui uie ena O	une gar		NUTIAL PIA	yuns ^	oupe	DUWI





# LATE GAME WINNER

# Brady now has seven career games in which he threw a game-winning touchdown pass in the final minute of the game to turn a Patriots deficit into a Patriots win. $\frac{11/10/02}{\text{at Chicago}^*} = \frac{W}{33-30}$

The Patriots trailed 30-25 when Brady threw a 20-yard touchdown to David Patten with 21 seconds left to give the Patriots a 33-30 win. \*-Champaign, III.

#### <u>11/3/03 at Denver W 30-26</u>

The Patriots trailed 26-23 when Brady threw an 18-yard touchdown to David Givens with 30 seconds left to give the Patriots a 30-26 win.

#### <u>12/3/07 at Baltimore W 27-24</u>

The Patriots trailed 24-20 when Brady threw an 8-yard touchdown to Jabar Gaffney with 44 seconds left to give the Patriots a 27-24 win.

#### 9/14/09 vs. Buffalo W 25-24

The Patriots trailed 24-19 when Brady threw a 16-yard touchdown to Ben Watson with 50 seconds left to give the Patriots a 25-24 win.

#### 10/16/11 vs. Dallas W 20-16

The Patriots trailed 16-13 when Brady threw an 8-yard touchdown pass to Aaron Hernandez with 22 seconds left to give the Patriots a 20-16 win.

#### 10/13/13 vs. New Orleans W 30-27

The Patriots trailed 27-23 when Brady threw a 17-yard touchdown pass to Kenbrell Thompkins with five seconds left to give the Patriots a 30-27 win.

#### 12/08/13 vs. Cleveland W 27-26

The Patriots trailed 26-21 when Brady threw a 1-yard touchdown pass to Danny Amendola with 31 seconds left to give the Patriots a 27-26 win.

# THREE TD; NO INT

Tom Brady is second in NFL history with 45 games with three or more touchdowns and no interceptions. The Patriots are 43-2 (.956) in such games.

#### PLAYER MOST GAMES WITH 3+ TD PASSES AND 0 INT.

Peyton Manning	51
Tom Brady	<b>45</b>
Drew Brees	37
Brett Favre	36
Aaron Rodgers	32

Joe Montana

# TOM BRADY'S RECORD AS A STARTER

Overall	REG. SEASON 172-51	PLAYOFFS 22-9	<i>TOTAL</i> 194-60
			0c-4c
By Yardage Tota			
Less than 200:			39-17
200-299:			89-28
300 or more:			66-15
Other Records			
On Artificial Turf:	108-16		119-21
Temp Below 40:			
Thanksgiving or la	ater:63-17		85-26
Leading at Halftin	ne: 132-16		147-20
Leading after 3 G	trs:141-9		155-12
Overtime:		1-0	
	00.0: 96-6		107-6
*-Includes six Super E	Bowls at neutral sites		

#### RECORD TITLE HOLDER

9

# Tom Brady earned his NFL record 13th division championship in 2015. QUARTERBACK CAREER DIVISION TITLES Tom Brady 13 Peyton Manning 12

#### **12-WIN SEASONS**

Since entering the NFL in 2000, Tom Brady's teams have reached 12 regular-season wins in 10 different seasons, second all-time, behind Peyton Manning.

#### STARTING QBS WITH THE MOST 12-WIN REGULAR SEASONS IN NFL HISTORY PLAYER SEASONS

PLAYER	SEASONS
Peyton Manning	11
Tom Brady	10
Brett Favre	6
John Elway	4
Jim Kelly	4

	STARTS

Brady had 155 career regular-season wins in his first 200 regular-season starts (.775 win pct.). Peyton Manning is second with 136 victories in his first 200 starts.

#### MOST WINS BY A STARTING QB THROUGH 200 REGULAR SEASON STARTS Quarterback Wins Through 200 Starts

VVIIIS THEOUGH 200
155
136
125
124

#### SIXTH TO REACH 4,000 COMPLETIONS

#### Tom Brady is one of six players in NFL history to reach 4,000 completions. MOST PASS COMPLETIONS IN NEL HISTORY

NUST FASS CONFLETIONS	
1. Brett Favre	6,300
2. Peyton Manning	6,125
3. Drew Brees	5,365
4. Dan Marino	4,967
5. Tom Brady	<mark>4,953</mark>
6. John Elway	4,123
7. Warren Moon	3,988

## THIRD FASTEST TO 4,000 COMPLETIONS

Tom Brady has now completed 4,953 passes over his career in the regular season, becoming just the sixth player (third fastest) in NFL history to achieve the feat.

#### GAMES PLAYED TO 4,000 CAREER COMPLETIONS

Drew Brees	169
Peyton Manning	183
Tom Brady	187
Dan Marino	193
Brett Favre	196
John Elway	227

# BRADY HAS SIXTH-BEST QB RATING

PLAYER	YEARS	TEAM	RATING
Aaron Rodgers	2005-15	Green Bay	104.1
Russell Wilson	2012-15	Seattle	101.8
Tony Romo	2004-15	Dallas	97.1
Steve Young	1985-99	TB/SF	96.8
Peyton Manning	1998-15	IND/DEN	96.5
Tom Brady	2000-15	Patriots	<u>96.4</u>
Drew Brees	2001-15	SD/NO	95.8





# MOST TD THROWS COACH/QB TANDEM

Tom Brady has thrown 428 career touchdowns under head coach Bill Belichick, the most touchdowns among any head coach/starting quarterback tandem.

MOST TE	MOST TDS/QB TANDEMS				
(Regula	(Regular Season Only)				
Quarterback/Head Coach	Team	<u>Touchdowns</u>			
Tom Brady/Bill Belichick	NE	<mark>428</mark>			
Dan Marino/Don Shula	MIA	352			
Drew Brees/Sean Payton	NO	305			
Len Dawson/Hank Stram	KC	232			

# **BRADY UNDEFEATED AGAINST 7**

Brady is undefeated against seven teams – Atlanta (4-0), Chicago (4-0), Dallas (4-0), Detroit (4-0), Jacksonville (5-0), Minnesota (4-0) and Tampa Bay (3-0). Brady is most successful against Buffalo, with a 25-3 career record and the non-divisional team he has beaten the most is Indianapolis (9-3).

# NO PLACE LIKE HOME

Tom Brady made his 100th career home start against Chicago on Oct. 26, 2014. The win over Chicago gave Brady an 87-13 home record in his first 100 home starts, the best in NFL history since the merger for a quarterback with at least 50 starts.

#### BEST HOME REGULAR SEASON STARTING RECORDS (MINIMUM 40 STARTS)

<u>Player</u>	Record
Tom Brady	97-15 (.866)
Terry Bradshaw	67-12 (.848)
Roger Staubach	49-10 (.831)
John Elway	92-23 (.805)
Aaron Rodgers	47-12(.797)
Joe Flacco	47-14 (.770)

#### BEST HOME REGULAR SEASON STARTING RECORD IN FIRST 100 STARTS

<u>Player</u>	Record
Tom Brady	87-13 (.870)
Brett Favre	82-18 (.820)
John Elway	77-23 (.770)
Peyton Manning	74-26 (.740)

## WINNINGEST COACH/QB TANDEM

Bill Belichick and Tom Brady have the best winning percentage and most wins for a head coach/starting quarterback tandem since the 1970 merger.

#### WINNINGEST COACH/QB TANDEMS SINCE 1970

(Regular Season Only - by winning percentage)					
<u>Quarterback/Head Coach</u>	Team	W	L	Т	Pct.
Tom Brady/Bill Belichick	NE	172	51	0	.771
Ken Stabler/John Madden	OAK	60	19	1	.756
Jim McMahon/Mike Ditka	CHI	46	15	Ο	.754
Peyton Manning/Tony Dungy	IND	73	24	0	.753
WINNINGEST COACH/QB TANDEMS SINCE 1970					
(Regular Season Only - by victories)					
<u>Quarterback/Head Coach</u>	Team	W	L	T	Pct.
Tom Brady/Bill Belichick	NE	172	51	0	.771
Dan Marino/Don Shula	MIA	116	68	0	.630
Terry Bradshaw/Chuck Noll	PIT	107	51	Ο	.601

# MOST STARTS UNDER ONE HC

Tom Brady made his 185th career start at Carolina on Nov. 18, 2013, all under Bill Belichick. It is the most starts by a quarterback under one head coach in NFL history. Brady surpassed Dan Marino, who had 184 career starts under head coach Don Shula. Brady now has 223 career starts under Belichick.

## 13 GAMES WITH 300 YARDS, 4 TDS & 0 INTS

Tom Brady had his 13th NFL game with 300 yards, four touchdowns and no interceptions vs. Miami (10/29/15), second in NFL history to the 15 such games by Drew Brees.

#### **BRADY BEATS BUFFALO**

Tom Brady owns a 25-3 record against the Buffalo Bills and has more wins against Buffalo than any other NFL team. The New York Jets are second with 21 wins.

#### MOST WINS BY A STARTING QUARTERBACK AGAINST AN OPPONENT

<u>Player</u>	Wins
Brett Favre	26 wins against Detroit
Tom Brady	25 wins against Buffalo
Brett Favre	23 wins against Chicago
Dan Marino	22 wins against Indianapolis

# NFL RECORD FOR ATTEMPTS BETWEEN INTS

Tom Brady attempted 358 consecutive regular-season passes without an interception, a streak spanning from Oct. 17, 2010-Sept. 1, 2011. Brady eclipsed Bernie Kosar's record on Dec. 26, 2010 at Buffalo.

NUS	I CONSECUTIVE PASS ATTEMPTS WI	THUUT AN	INTER
358	Tom Brady (Patriots)	2010-11	
312	Alex Smith (Kansas City)	2015	
308	Bernie Kosar (Cleveland)	1990-91	
294	Bart Starr (Green Bay)	1964-65	
279	Jeff George (IND/ATL)	1993-94	
277	Rich Gannon (Oakland)	2001	
271	Jason Campbell (Washington)	2007-08	

#### SECOND IN DISTINCT HONOR

Tom Brady has earned 25 AFC Player of the Week honors, second in NFL history Peyton Manning's 27 honors. Brady was named AFC Offensive Player of the Week for Week 8 in 2015 and was named AFC Offensive Player of the Month for September in 2015. That mark is tied with Manning for the most player of the month honors with eight.

CAREER PLAYER OF THE WEEK AWARDS			
<u>Player</u>	Career	Team	POW Awards
Pevton Manning	1998-present	Colts/Broncos	27

Peyton Manning	1998-present	Colts/Broncos	27
Tom Brady	2000-present	Patriots	25
Dan Marino	1983-1999	Dolphins	18
Brett Favre	1991-2010	Packers, Jets, Vikings	16
John Elway	1983-1998	Broncos	15

# **BIG IN** DECEMBER

Tom Brady is 50-10 (.833) in December, the second-best record in December among quarterbacks with at least 20 starts. Roger Staubach is first (17-3, .850). Among active quarterbacks, Philip Rivers is second with a 32-12 record (.727)





# **BRADY IS STREAKING**

Tom Brady has a streak of 124 consecutive starts and is the only quarterback in NFL history with two separate streaks of 100-plus starts.

#### MOST CONSECUTIVE STARTS BY AN NFL QB (INCLUDING POSTSEASON)

<u>Games</u>	QB
321	Brett Favre (1992-2010)
227	Peyton Manning (1998-2011)
194	Eli Manning (2004-present)
169	Philip Rivers (2006-present)
137	Joe Flacco (2008-2015)
128	Tom Brady (2001-2008)
126	Tom Brady (2009-present)
123	Ron Jaworski (1977-1984)
110	Joe Ferguson (1977-1984)

# MOST GAMES PLAYED AS A PATRIOT

Tom Brady passed Bruce Armstrong at Dallas (10/11/15) with his 213th game played in a Patriot uniform.

3		
Player	Games Played	
Tom Brady	225	
Bruce Armstrong	212	
Julius Adams	206	

# SECOND PATRIOT WITH 200 STARTS

Tom Brady (223) is the second New England Patriots player to start in at least 200 games. Patriots Hall of Fame OL Bruce Armstrong started in 212 games during his career.

# 200-PLUS STARTS

Tom Brady is one of nine NFL quarterbacks with at least 200 career starts in the regular season.

#### MOST NFL STARTS BY AN NFL QUARTERBACK

Player	<b>Starts</b>
Brett Favre	298
Peyton Manning	265
Dan Marino	240
Fran Tarkenton	239
John Elway	231
Tom Brady	223
Drew Brees	216
Vinny Testaverde	214
Warren Moon	203

# ANOTHER 100 STRAIGHT STARTS

Tom Brady made his 100th consecutive regular-season start against Dallas (10/11/15) and is the first NFL quarterback to start 100 consecutive regular season games twice.

MOST CONSECUTIVE STARTS IN THE REGULAR SEASON/QUARTERBACK

Player	Consecutive Starts
Brett Favre	297
Peyton Manning	208
*Eli Manning	183
*Philip Rivers	160
Joe Flacco	122
Ron Jaworski	116
*Tom Brady	112
Tom Brady	111
Joe Ferguson	107
*Active Streak	

# **ELITE COMPANY**

Tom Brady (223 starts in the regular season and 30 postseason starts) and Pro Football Hall of Famer Jerry Rice (284 regular season starts and 29 postseason starts) are the only NFL players with at least 200 regular-season starts and at least 25 postseason starts.

# MOST VALUABLE PLAYERS

MOST ASSOCIATED PRESS NFL MVP AWARDS Peyton Manning 5\* Brett Favre 3 Tom Brady 2\* (2007 and 2010) Joe Montana 2 Aaron Rodgers 2\* Johnny Unitas 2 Kurt Warner 2 Steve Young 2 \*Active



# **BRADY GOES LONG**

Brady owns eight of the 10 4,000-yard passing seasons in Patriots history.

<u>PATRIOTS TO</u>	<u> </u>	<u>SEASON</u>
YARDS	PLAYER	YEAR
5,235	Tom Brady	2011
4,827	Tom Brady	2012
4,806	Tom Brady	2007
4,770	Tom Brady	2015
4,555	Drew Bledsoe	1994
4,398	Tom Brady	2009
4,343	Tom Brady	2013
4,110	Tom Brady	2005
4,109	Tom Brady	2014
4,086	Drew Bledsoe	1996

#### BRADY WINS TOUCHDOWN CROWN

Tom Brady finished the 2015 season with an NFL-leading 36 touchdowns. Brady has led the league in touchdown passes four times in his career (2002-28 tds, 2007-50 tds, 2010-36-tds and 2015-36-tds) and ties Drew Brees, Len Dawson, Brett Favre, Peyton Manning, Johnny Unitas and Steve Young for the most seasons leading the league in touchdown passes with four.

## CAREER HIGH COMPLETIONS

Tom Brady set a career high in completions in 2015 with 402. Brady's previous best was 401 completions in 2011 and 2012. Brady (3) joins Drew Brees (7), Peyton Manning (3) and Matt Ryan (3) for the most seasons with 400 completions.

35







# **BRADY THROWS FOR SECOND-HIGHEST TOTAL**

Tom Brady threw for 466 yards at Buffalo (9/20/15), marking the seventh time in Brady's career that he has eclipsed the 400-yard mark, the second-highest single-game mark of his career and the most ever against Buffalo, eclipsing the 464 yards by George Blanda in 1961.

WUST PASSING TARDS IN A GAME IN PATRICTS HISTORT							
Player	Date	Opp	Att	Cmp	Yds	TD	Int
Tom Brady	9/12/11	MIĂ	48	32	517	4	1
Tom Brady	9/20/15	BUF	59	38	466	З	0
Tom Brady	12/16/12	SF	65	36	443	1	2
Tom Brady	11/03/13	PITT	33	23	432	4	0
Drew Bledsoe	11/13/94	MIN	70	45	426	З	0
Drew Bledsoe	11/23/98	MIA	54	28	423	2	2
Tom Brady	9/18/11	SD	40	31	423	З	0

#### **50-YARD DOUBLE DOWN**

Brady has thrown at least two 50-yard passes in the same game nine times in his career. His career best came in 2009 with three 50-yard strikes in one game.

#### BRADY'S GAMES WITH AT LEAST TWO 50-YARD PASSES 10/9/05 @ Atlanta

- -55t (3Q) Bethel Johnson
- -51 (1Q) Deion Branch
- 1/14/06 @ Denver \*AFC Divisional Playoff Round 73 (4Q) Deion Branch
  - -51 (2Q) Andre' Davis

#### 12/31/06 @ Tennessee

-62t (3Q) Reche Caldwell -52 (1Q) Corey Dillon

#### 12/9/07 vs. Pittsburgh

-63t (2Q) Randy Moss

-56t (3Q) Jabar Gaffney >Flea-flicker w/R. Moss

## 11/15/09 @ Indianapolis

-63t (2Q) Randy Moss -55 (1Q) Randy Moss

#### 12/06/09 @ Miami

- -58t (1Q) Randy Moss -58 (2Q) Wes Welker -81t (3Q) Sam Aiken
- 11/22/12 @ NY Jets

-83t (2Q) Shane Vereen -56t (2Q) Julian Edelman

#### 11/03/13 vs. Pittsburgh -57 (2Q) Danny Amendola

-81t(4Q) Aaron Dobson

#### 11/15/15 at New York Giants -76t (4Q) Rob Gronkowski -54(4Q) Brandon LaFell

36

#### PASSING YARD PACE

Tom Brady owns one of the eight 5,000-yard passing seasons in NFL history.

#### MOST PASSING YARDS IN A SEASON

<u>Player</u>	Yards
Peyton Manning (2013)	5,477
Dréw Brees (2011)	5,476
Tom Brady (2011)	5,235
Drew Brees (2012)	5,177
Drew Brees (2013)	5,162
Dan Marino (1984)	5,084
Drew Brees (2008)	5,069
Matthew Stafford (2011)	5,038

#### BRADY TD PASS RATE

Tom Brady threw for 50 touchdown passes in 2007.

#### QUARTERBACKS WITH 40 OR MORE TOUCHDOWN PASSES IN A SEASON

<u>Player</u>	<u>Touchdown Passes</u>
Peyton Manning (2013)	55
Tom Brady (2007)	50
Peyton Manning (2004)	49
Dan Marino (1984)	48
Drew Brees (2011)	46
Aaron Rodgers (2011)	45
Dan Marino (1986)	44
Drew Brees (2012)	43
Matthew Stafford (2011)	41
Kurt Warner (1999)	41
Andrew Luck (2014)	40

#### BRADY

#### Tom Brady was the seventh quarterback selected in the 2000 NFL Draft OLIADTEDRACKS TAKEN IN THE 2000 NEL DOAET

QUARTERBACKS TAKEN IN THE 2000 NEL DRAFT				
Rd	Pick	Player	<u>Taken By</u>	
1	18	Chad Pennington	NY Jets	
3	65	Giovanni Carmazzi	San Francisco	
3	75	Chris Redman	Baltimore	
5	163	Tee Martin	Pittsburgh	
6	168	Marc Bulger	New Orleans	
6	183	Spergon Wynn	Cleveland	
6	199	Tom Brady	New England	

#### **BRADY HANGS 50**

Brady and the Patriots knocked off Jacksonville, 51-17, on Sept. 27, 2015, the eighth time that New England scored at least 50 points in a game started by Brady, the most in NFL history. Pro Football Hall of Famer Len Dawson (6) is second. Brady's eight 50-point games are more than 20 current teams have in their entire history.

Date	Opponent	Score
10/28/07	vs. Washington	52-7
11/18/07	at Buffalo	56-10
10/18/09	vs. Tennessee	59-0
9/30/12	at Buffalo	52-28
11/18/12	vs. Indianapolis	59-24
11/03/13	vs. Pittsburgh	55-31
10/26/14	vs. Chicago	51-23
9/27/15	vs. Jacksonville	51-17

## SPREADING THE WEALTH

Brady completed passes to 10 different receivers in the win at Buffalo (10/12/14). It was the 10th time in his career he has completed passes to 10 different receivers in a game and the first time since 12/8/13 vs. Cleveland.

# **300 IN A HALF**

Brady had his fourth 300-yard half and his third 300-yard second half after throwing for 323 yards in the second half vs. Cleveland on Dec. 8, 2013.

YARDS	GAME	HALF
367	vs. San Francisco (12-16-12)	2nd half
345	vs. Tennessee (10-18-09)	1st half
323	vs. Cleveland (12-08-13)	2nd half
306	at Miami (9-12-11)	2nd half



## TOM BRADY

#### **BRADY MOVES UP POSTSEASON LISTS**

Tom Brady threw three touchdown passes in the 2014 AFC Divisional Playoff game vs. Baltimore [01/10/15] to move past Joe Montana (45) for the most touchdown passes in the postseason with 46. Brady had a franchise record of 367 yards against the Ravens. He became the all-time postseason passing leader in the AFC title win.

NFL ALL-TIME	E LEADERS: POSTSEASON TOUCHE	OWN PASSES
PLAYER	TEAM	TOUCHDOWNS
Tom Brady	New England	<b>56</b> 45
Joe Montana	San Fran./Kansas City Green Bay/Minnesota Indianapolis/Denver	45
Brett Favre	Green Bay/Minnesota	44
Peyton Manning Dan Marino	Indianapolis/Denver	40
	Miami	32
Kurt Warner	St. Louis/Arizona	31
Terry Bradshaw	Pittsburgh	30
	LEADERS: POSTSEASON TD PASSES	
PLAYER	TEAM GAME	TOUCHDOWNS
PLAYER Tom Brady	TEAM GAME NE ΔEC-D: NE vs. DEN '11	TOUCHDOWNS
PLAYER Tom Brady	TEAM GAME NE ΔEC-D: NE vs. DEN '11	TOUCHDOWNS
PLAYER	TEAM GAME NE ΔEC-D: NE vs. DEN '11	
PLAYER Tom Brady Daryle Lamonica Steve Young	TEAMGAMENEAFC-D: NE vs. DEN '11OAKAFC-D: OAK vs. HOU '69SFSB: SF vs. SD '94	TOUCHDOWNS 6 6 6
PLAYER Tom Brady Daryle Lamonica Steve Young NFL ALL-TI	TEAM         GAME           NE         AFC-D: NE vs. DEN '11           OAK         AFC-D: OAK vs. HOU '69           SF         SB: SF vs. SD '94           IME LEADERS: POSTSEASON PASS	TOUCHDOWNS 6 6 6 6
PLAYER Tom Brady Daryle Lamonica Steve Young NFL ALL-TI PLAYER	TEAM GAME NE AFC-D: NE vs. DEN '11 OAK AFC-D: OAK vs. HOU '69 SF SB: SF vs. SD '94 ME LEADERS: POSTSEASON PASS TEAM	TOUCHDOWNS 6 6 6 6 1NG YARDS YARDS
PLAYER Tom Brady Daryle Lamonica Steve Young NFL ALL-TI	TEAM         GAME           NE         AFC-D: NE vs. DEN '11           OAK         AFC-D: OAK vs. HOU '69           SF         SB: SF vs. SD '94           IME LEADERS: POSTSEASON PASS	TOUCHDOWNS 6 6 6 6

YARDS
7,957
7,339
5,855
5,772
4,964
4,510

## NFL ALL-TIME LEADERS: POSTSEASON COMPLETIONSPLAYERTEAMCOMPLETIONSTom BradyNew England738Peyton ManningIndianapolis/ Denver649Brett FavreGreen Bay/ Minnesota481Joe MontanaSan Fran./ Kansas City460

## NFL ALL-TIME LEADERS: POSTSEASON COMP. PCT., SINGLE GAMEPLAYERTEAMGAMECOMP PCT.Tom BradyNEAFC-D: NE vs. JAX '0792.9 (26-28)Phil SimmsNYGSB: NYG vs. DEN, '8688.0 (22-25)Kurt WarnerARINFC-WC: ARI vs. GB '0987.9 (29-33)

MOST 300-YARD GAMES, POSTSEASON HISTORY

	ILAW	
Tom Brady	New England	10
Peyton Manning	Indianapolis/Denver	9
Joé Montana Kurt Warner	SF/Kansas City STL/Arizona	6 6
Drew Brees	San Diego/New Orleans	6
Dan Fouts	San Diego	5
	5	
NFL ALL-TIME LEAD	DERS: POSTSEASON TO PASSES.	CONSECUTIVE GAMES

NFL ALL-TIME LEADER	RS: POSTSEASON TO PASSES	, CONSECUTIVE GAMES
PLAYER	TEAM	GAMES
Brett Favre	GB/MIN	20 (1995-2009)
Tom Brady	ŃE	18 (2001-2011)
Dan Marino	MIA	13 (1983-1995)

#### BRADY IN POSTSEASON

With the win in Super Bowl XLIX and another MVP Award, Brady is now tied for most Super Bowl wins as a QB and most Super Bowl MVP awards.

	R MORE SUPER BOWL VICTO	
PLAYER	TEAM	WINS
	NE	4
Terry Bradshav		4
ooo momomouna	SF	4
Troy Aikman	DAL	3
PLAYER Tom Brady	H MULTIPLE SUPER BOWL M TEAM NE	VP AWARDS <u>MVPS</u> 3
Joe Montana Terry Bradshav Bart Starr		322

#### BRADY HAS MOST PLAYOFF WINS

Tom Brady is the winningest quarterback in NFL playoff history among signal callers who have made at least 10 starts.

#### MOST PLAYOFF WINS BY STARTING QB IN NFL HISTORY

PLAYER	TEAM	PLAYOFF WINS
Tom Brady	New England	22
Joe Montana	San Fran./K.C.	16
Terry Bradshaw	Pittsburgh	14
John Elway	Denver	14
Peyton Manning	Indianapolis/Denver	14
Brett Favre	Green Bay	13
Troy Aikman	Dallas	11
Roger Staubach	Dallas	11
Ben Roethlisberger	Pittsburah	11

#### HIGHEST PLAYOFF WIN PCT. BY STARTING QB IN NFL HISTORY

(Minimum 10 Starts)						
PLAYER	TEAM	W	L	PCT		
Bart Starr	Green Bay	9	1	.900		
Jim Plunkett	Oak./L.A. Raiders	8	2	.800		
Terry Bradshaw	Pittsburgh	14	5	.737		
Troy Aikman	Dallas	11	4	.733		
Eli Manning	NY Giants	8	З	.727		
Tom Brady	New England	22	9	.710		
Joe Montana	San Fran./K.C.	16	7	.696		
Kurt Warner	St. Louis/Arizona	9	4	.692		
John Elway	Denver	14	7	.667		
Joe Flacco	Baltimore	10	5	.667		
Ben Roethlisberger	Pittsburgh	11	6	.647		
MOST P	LAYOFF STARTS B	A QUAR	TERBA	CK		
PLAYER	TEAM			STARTS		
Tama Dua du	New Caster			04		

Tom Brady	New England	31
Peyton Manning	Indianapolis/Denver	27
Brett Favre	Green Bay/Minnesota	24
Joe Montana	San Fran. / Kansas City	23
John Elway	Denver	21

#### **BRADY IN THE SUPER BOWL**

Brady is the all-time leader in Super Bowl passing yards (1,605) and with his four touchdowns in Super Bowl XLIX, increased his Super Bowl touchdown total to 13, to move past Joe Montana (11) for the most touchdown passes in Super Bowl history. Brady's six Super Bowl starts are the most among all quaterbacks in NFL history.

#### SUPER BOWL PASSING YARDS

PLAYER	ATT	COMP	YARDS
Tom Brady	247	164	1,605
Kurt Warner	132	83	1,156
Joe Montana	122	83	1,142
John Elway	152	76	1,128
Peyton Manning	155	103	1,001
Terry Bradshaw	84	49	932

SUPER BOWL PASSING TOUCHDOWNS					
PLAYER	APPEARANCES	TDS			
Tom Brady	6	13			
Joe Montana	4	11			
Terry Bradshaw	4	9			
Roger Staubach	4	8			
Kurt Warner	3	6			
Steve Young	2	6			

#### SUPER BOWL STARTS BY A QUARTERBACK

STARTING QB	TEAM	#	APPEARANCES
Tom Brady	NE	6	XXXVI, XXXVIII, XXXIX, XLII,
			XLVI, XLIX
John Elway	DEN	5	XXI, XXII, XXIV, XXXII, XXXIII
Terry Bradshaw	PIT	4	IX, X, XIII, XIV
Jim Kelly	BUF	4	XXV, XXVI, XXVII, XXVIII
Peyton Manning	IND/DEN	4	XLI, XLIV, XLVIII, 50
Joe Montana	SF	4	XVI, XIX, XXIII, XXIV
Roger Staubach	DAL	4	VI, X, XII, XIII





#### BRADY'S SIX CONFERENCE TITLES ARE THE MOST OF ANY STARTING QB IN SUPER BOWL ERA

The 2014 AFC Championship was Tom Brady's sixth conference title as a starting quarterback, passing John Elway for the most conference titles in NFL history during the Super Bowl Era (since 1966).

#### MOST CONFERENCE CHAMPIONSHIPS AS A STARTING QUARTERBACK IN SUPER BOWL ERA

STARTING QB	TEAM	#	SEASONS	SUPER BOWL APPEARANCES
Tom Brady	New England	6	2001, 2003, 2004, 2007, 2011, 2014	XXXVI, XXXVIII, XXXIX, XLII,
				XLVI, XLIX
John Elway	Denver	5	1986, 1987, 1989, 1997, 1998	XXI, XXII, XXIV, XXXII, XXXIII
Terry Bradshaw	Pittsburgh	4	1974, 1975, 1978, 1979	IX, X, XIII, XIV
Jim Kelly	Buffalo	4	1990, 1991, 1992, 1993	XXV, XXVI, XXVII, XXVIII
Joe Montana	San Francisco	4	1981, 1984, 1988, 1989	XVI, XIX, XXIII, XXIV
Roger Staubach	Dallas	4	1971, 1975, 1977, 1978	VI, X, XII, XIII
Peyton Manning	Indianapolis/Denver	4	2006, 2009, 2013, 2015	XLI, XLIV, XLVIII, 50
Troy Aikman	Dallas	З	1992, 1993, 1995	XXXVII, XXXVIII, XXX
Bob Griese	Miami	З	1971, 1972, 1973	VI, VII, VIII
Ben Roethlisberger	Pittsburgh	З	2005, 2008, 2010	XL, XLIII, XLV
Fran Tarkenton	Minnesota	З	1973, 1974, 1976	VII, IX, XI
Kurt Warner	St. Louis/Arizona	З	1999, 2001, 2008	XXXIV, XXXVI, XLIII
	,			· ·

#### SUPER COMBINATION

New England head coach Bill Belichick and quarterback Tom Brady won their sixth conference championship together in 2014, Three other coach/ quarterback duos have qualified for four Super Bowls - Dallas' Tom Landry and Roger Staubach; Buffalo's Marv Levy and Jim Kelly; and Pittsburgh's Chuck Noll and Terry Bradshaw.

MOST CONFERENCE CHAMPIONSHIPS BY A HEAD COACH-QUARTERBACK TANDEM				
QUARTERBACK HEAD COACH TEAM CONFERENCE TITLES YEAR			NCE TITLES YEARS	
Tom Brady	Bill Belichick	New England	6	2001, 2003, 2004, 2007, 2011, 2014
Roger Staubach	Tom Landry	Dallas	4	1971, 1975, 1977, 1978
Jim Kelly	Marv Levy	Buffalo	4	1990, 1991, 1992, 1993
Terry Bradshaw	Cuck Noll	Pittsburgh	4	1974, 1975, 1978, 1979

## DIVISION



Tom Brady added to his NFL record with his 13th division championship in 2015 Peyton Manning has the second-most with 12 division titles.

Quarterback	Career Division Titles
Tom Brady	13
Peyton Manning	12
Joe Montana	9
Brett Favre	8
Terry Bradshaw	7
John Elway	7

#### BRADY SETS NFL RECORD FOR MOST CONSECUTIVE DIVISION TITLES

Tom Brady set an NFL record by leading the Patriots to their seventh straight division title in 2015.

<u>Player</u>	Team	Cons. Division Titles
Tom Brady	Patriots	7 (2009-15)
Terry Bradshaw	Steelers	6 (1974-79)
Fran Tarkenton	Vikings	6 (1973-78)

#### BRADY SET NFL RECORD FOR MOST CONSECUTIVE COMPLETIONS IN SUPER BOWL HISTORY

In Super Bowl XLVI, Brady completed a record 16 straight passes to set a new Super Bowl record. The previous record was held by Joe Montana, who had 13 straight completions in Super Bowl XXIV.

#### BRADY TIES NFL RECORD WITH HIS 10TH CONFERENCE CHAMPIONSHIP

Tom Brady appeared in his 10th conference championship game in 2015 to tie Gene Upshaw and George Blanda for the most conference championship game appearances.

#### BRADY POSTSEASON GAMES

The 2015 playoff game vs. Denver was Tom Brady's 31th postseason game, the most in NFL history.

<u>Player</u>	Teams	Postseason Games
Tom Brady	Patriots	31
Adam Vinatieri	NE/IND	30
Jerry Rice	SF/OAK/SEA	29
D.D. Lewis	Dallas	27
Peyton Manning	IND/DEN	27
GO	DD THINGS	COME IN THREES

Tom Brady threw for three or more touchdowns in all three 2014 postseason games with three vs. Baltimore, three vs. Indianapolis and four in the Super Bowl vs. Seattle. Brady now has eight postseason games with three or more touchdown passes. Only Joe Montana has more three TD-pass playoff games since the merger than Tom Brady's seven. Brady is 8-0 in those games.

#### Most 3 Pass TD Playoff Games - Since Merger

Joe Montana	9
Tom Brady	8
Peyton Manning	6
Brett Favre	6

3





#### WEARING TROY BROWN'S #80 JERSEY

When Danny Amendola joined the Patriots in the 2013 offseason, he was assigned jersey #80, the same number worn by Patriots' Hall of Famer Troy Brown, who finished his career as the team's all-time leading receiver and is punt returner.

Said Amendola on wearing Brown's jersey #80: "I talked to (Troy Brown) a little bit before I came here. I told him he's one of the greatest ever, and it's an honor to wear No. 80. I'm going to try to represent it the best I can."

AMENDOLA GOES OVER 100 YARDS

WR Danny Amendola had his seventh 100-yard day and his fifth with the Patriots after finishing with nine receptions for 117 yards vs. Buffalo (11/23/15). It was his second of 2015 (105 at Indianapolis 10-18-15). He had three 100-yard games in 2013 during his first season with the Patriots.



#### **BETTER THAN AVERAGE**

RB Brandon Bolden's 8.6-yard average at Buffalo (9/30/12) is tied for the third highest ever in a single game for the Patriots among running backs with at least 15 rushing attempts. Bolden earned the FedEx Ground Player of the Week for his performance.

#### HIGHEST RUSHING AVERAGE/SINGLE GAME (MIN. 15 RUSHING ATTEMPTS)

<u>Player</u>	<u>Average</u>
Curtis Martin	9.6 (17-164 vs. Washington, Oct. 13, 1996)
Tony Collins	9.2 (23-212 vs. N.Y. Jets, Sept. 18, 1983)
Sammy Morris	8.6 (16-138 vs. Denver, Oct. 20, 2008)
Jim Nance	8.6 (17-146 at Houston, Dec. 11, 1966)
Brandon Bolden	8.6 (16-137 at Buffalo, Sept. 30, 2012)
Stevan Ridley	8.5 (15-127 at St. Louis, Oct. 28, 2012)

#### FOOTBALL FAMILY TRADITION

Bolden's grandfather, Frank Pitts, played 10 years in the NFL (1965-74) as a receiver for Kansas City, Cleveland and Oakland. He was with Kansas City for two Super Bowls, losing Super Bowl I and winning Super Bowl IV. Said Bolden about his grandfather, "I remember being six years old, him popping in a highlight film of Super Bowl I and IV. I've seen that tape at least 500 times."

#### **BOLDEN BLOCK PARTY**

Brandon Bolden blocked his first NFL punt in the win at San Diego (12/7/14) to give the Patriots a first down at the Chargers 25-yard line. It was the Patriots first blocked punt since Patrick Chung blocked a punt at Miami on Oct. 4, 2010.



#### OVERCOMING ADVERSITY

On April 20, 2011, just days before Texas Christian offensive line prospect Marcus Cannon was to enter the NFL Draft, he was diagnosed with non-Hodgkin's lymphoma, a treatable form of cancer found in lymph tissue. A little more than one week later, the Patriots selected Cannon in the fifth round [138th overall] of the draft with the knowledge of his illness. The Patriots placed Cannon on the Reserve/Non Football Injury list to start the 2011 season while he received treatment and recovered. Cannon was activated to the 53-man roster later that year and is now in his fifth season with the team. Cannon made a full recovery and was named the Patriots 2011 Ed Block Courage Award winner - an annual award presented to select players in the National Football League who are voted by their teammates as role models of inspiration, sportsmanship and courage.



#### EDELMAN VERY RECEPTIVE

Julian Edelman has 258 receptions over the last three seasons (2013-15), the fifth most in the NFL over that time frame.

Player	Receptions
Antonio Brown (PIT)	375
Demaryius Thomas (DEN)	308
Julio Jones (ATL)	281
Brandon Marshall (DEN/MIA/CHI/N	iyj) 270
Julian Edelman (NE)	258



#### **RECORD RETURNER**

WR Julian Edelman set a franchise record with his fourth career punt returned for a touchdown when he returned a punt 84 yards for a touchdown vs. Denver on Nov. 2, 2014. He set a franchise record with a 94-yard punt returned for a touchdown vs. Miami (1/2/11). The previous longest punt return was an 89-yard touchdown return by Mike Haynes vs. Buffalo (11/7/76). Edelman also returned punts for touchdowns vs. Kansas City (11/21/11 - 72 yards) and vs. Indianapolis (11/18/12 - 68 yards). Edelman is now tied for third-most punt return touchdowns in the NFL since 2010.

Most Punt Return Touchdowns/Patriots Career

<mark>4 Julian Edelman</mark>

- 3 Troy Brown
- 3 Irving Fryar

2 Mike Haynes

MOST PUNT RETURN TOUCHDOWNS IN THE NFL SINCE 2010
evin Hester CHL/ATI 7

Devin Hester	LHI/AIL	/
Darren Sproles	SD/NO/PHI	5
Julian Edelman	NE	4
Patrick Peterson	ARZ	4
Antonio Brown	PIT	4
Tavon Austin	STL	З
Ted Ginn, Jr.	SF/CAR/ARZ	З
Dexter McCluster	TEN	З
Leodis McKelvin	BUF	З
Micah Hyde	GB	З
Travis Benjamin	CLE	З
Marcus Sherels	MIN	З
Dwayne Harris	NYG	З



#### ANOTHER TEAM RECORD

Edelman had a 47-yard run in the fourth quarter vs. Indianapolis [11/18/12]. It is the longest run ever by a Patriots receiver, topping Troy Brown's 35-yard run vs. Tampa Bay on [9/3/00].

#### NOT YOUR AVERAGE RETURNER

Edelman has returned 142 punts for 1,697 yards during his career and is tied for first in team history and seventh in NFL history with a 12.0 average.

HIGHEST PUNT RETU	JRN AVERAGE, PATRIOT	S CAREER
	(20 Returns)	
Discourse	During Die Ause	V

<u>Player</u>	Punt Rt Avg.	Year
Julian Edelman	12.0	2009-15 (142-1,697)
Mack Herron	12.0	1973-75 (74-888)
Carl Garrett	11.3	1969-72 (43-487)
Wes Welker	10.4	2007-12 (114-1,185)
HIGHEST PUN	T RETURN AVERA	GE IN THE NFL
	(75 Returns)	
<u>Player</u>	Punt Rt Avg.	Year
George McAfee (Chicago)	12.8 (112-1,43	1) (1940-41, 1945-1950)
Jack Christiansen (Detroit)	12.8 (85-1,084)	) (1951-58)
Claude Gibson (SD/OAK)	12.6 (110-1,38	1) (1961-65)
Bill Dudley (PITT/DEN/WAS)	12.2 (124-1,51	5) (1942-53)
Rick Upchurch (DEN)	12.1 (248-3,00	8) (1975-83)
Devin Hester (Chicago/Atlanta)	12.1 (290-3,51)	5) (2006-present)
Julian Edelman (NE)	12.0 (142-1,69	7) (2009-present)
Desmond Howard (WAS/JAC/GB/OAK/DE	T) 11.9 (244-2,89	5) (1992-2002)
Billy Johnson (HOU/ATL/WAS	6) 11.8 (282-3,31	7) (1974-88)

#### FROM STANDOUT QB TO WR

Edelman began his college football career with a year at the College of San Mateo [Calif.] before transferring to Kent State where as a senior he completed 56 percent of his passes (153 of 275 passes for 1,820 yards) with 13 touchdowns. He was also the leading rusher, gaining 1,551 yards on 215 attempts (an average of 7.5 yards per carry) and scoring 13 touchdowns. His offensive numbers broke Kent State's single-season record for total offense set by Joshua Cribbs in 2003. Said head coach Bill Belichick on the versatility of Edelman: "He played the quarterback position in college at Kent State and all the positions really that he's played in the NFL – covering kicks, returning kicks, slot receiver, outside receiver, slot defender – he didn't do any of those things in college. I think that really speaks to his versatility and how much he's grown as a player and how many things he's learned how to do that he really didn't have much experience with in college. I'd say that's pretty unusual, especially to be as competent in them as he is."

#### EDELMAN'S BIG RETURN

Edelman owns 13 career punt returns of 30 yards or more.

#### MOST 30-YARD PUNT RETURNS IN PATRIOTS HISTORY

Player	30-yard returns
Troy Brown	14
Julian Edelman	13
Irving Fryar	13
Mike Havnes	13

#### EDELMAN HITS THE CENTURY MARK

Edelman finished the 2013 season fourth in the NFL with 105 receptions to join Wes Welker (2007-09, 11-12) and Troy Brown (2001) as the only Patriots to reach 100 receptions in a season. Edelman finished eighth in the NFL in 2014 with 92 receptions despite missing the final two games. He joins Troy Brown and Wes Welker as the only Patriots with consecutive 90-catch seasons.

P	PATRIOTS PLAYERS WITH 100 RECEPTIONS	
Player	Receptions	Season
Wes Welker	123	2009
Wes Welker	122	2011
Wes Welker	118	2012
Wes Welker	112	2007
Wes Welker	111	2008
Julian Edelman	105	2013
Troy Brown	101	2001

#### **BEST PUNT RETURN AVERAGE IN A SEASON**

Edelman has the two best punt return averages in a single season in New England history. In 2010, Edelman led the AFC and finished second in the NFL with a 15.3 punt return average. Chicago's Devin Hester led the NFL with a 17.1-yard average.

#### PATRIOTS BEST PUNT RETURN AVERAGE/SEASON

(MIN. 15 RETURNS)			
PLAYER	PR AVG.	YEAR	
Julian Edelman	15.5	2012	
Julian Edelman	15.3	2010	
Mack Herron	14.8	1974	
Troy Brown	14.2	2001	

#### EDELMAN TAKES HIS FATHER'S ADVICE

If there is one thing Julian Edelman has never lacked, it's athletic ability. A dual-threat quarterback at Kent State and former baseball standout in high school, Edelman once wowed Toronto Blue Jays players with his impressive footwork while fielding ground balls in an appearance at batting practice in 2011.

This natural ability may have been overlooked by NFL scouts, who let him fall to the Patriots in the seventh round of the 2009 NFL Draft. Edelman remains focused on the lessons his father, Frank Edelman, taught him at a young age. "I'm still constantly trying to learn," Edelman told *The Boston Herald*. "My dad always put it in my head, when you're green, you're growing, when you're ripe, you're lost. When you're done learning, you're done."



## OFFENSIVE NOTES

#### **RETURNS PILING UP**

Julian Edelman is tied for third place in team history with 142 punt returns.

### MOST PUNT RETURNS IN PATRIOTS HISTORY Player Punt Returns

<u>Player</u>	Punt Retu
1. Troy Brown	252
2. Irving Fryar	206
3t. David Meggett	142
<mark>3t. Julian Edelman</mark>	142
5. Wes Welker	114
6. Mike Haynes	111

Edelman is in third place in team history with 1,697 punt return yards.

#### MOST PUNT RETURN YARDS IN PATRIOTS HISTORY


<u>Player</u>	Punt Return Yards
1. Troy Brown	2,625
2. Irving Fryar	2,055
3. Julian Edelman	<b>1,697</b>
3. David Meggett	1,438
5. Wes Welker	1,185

#### EDELMAN ECLIPSES 1,000-YARDS

Edelman finished the 2013 season with 1,056 receiving yards to become the 10th Patriots player to register a 1,000-yard season. He finished the 2014 season with 972 yards despite missing the final two games.

1,000-YARD	DECENTING	CEACONIC I		
1.UUU-YARU	RECEIVING	SEASUINS I	NPAIRUIS	HISTURY
.,				

1,000-TARD RECEIVING SEASONS IN PATRICTS HISTO				
<u>Player</u>	Yards	Season		
Wes Welker	1,569	2011		
Randy Moss	1,493	2007		
Stanley Morgan	1,491	1986		
Wes Welker	1,354	2012		
Wes Welker	1,348	2009		
Rob Gronkowski	1,327	2011		
Randy Moss	1,264	2009		
Troy Brown	1,199	2001		
Rob Gronkowski	1,176	2015		
Wes Welker	1,175	2007		
Ben Coates	1,174	1994		
Wes Welker	1,165	2008		
Terry Glenn	1,147	1999		
Terry Glenn	1,132	1996		
Rob Gronkowski	1,124	2014		
Julian Edelman	1,056	2013		
Stanley Morgan	1,029	1981		
Irving Fryar	1,014	1991		
Harold Jackson	1,013	1979		
Randy Moss	1,008	2008		
Stanley Morgan	1,002	1979		





#### **GAROPPOLO FIRSTS**

Jimmy Garoppolo saw his first game action at Kansas City (9/29/14) and engineered a 7-play, 81-yard drive that included a 37-yard pass to WR Brandon LaFell before he culminated the drive with a 13-yard touchdown pass to TE Rob Gronkowski.



## PATRIOTS OTES



#### RECEIVING YARDS RECORD



Rob Gronkowski finished the 2011 season with 1,327 receiving yards, surpassing San Diego's Kellen Winslow's 1980 record of 1,290 receiving yards for most receiving yards in a season by a tight end. Gronkowski [1,176] reached 1,000 yards for the third time in 2015 and had 11 touchdowns in 2015 for his fifth season with 10 or more touchdowns. The 1,176 yards led all tight ends in 2015 and is 10th all-time for a tight end in NFL history.

#### MOST RECEIVING YARDS BY TIGHT END IN THE NFL

Player	Yards	Year
Rob Gronkowski	1,327	2011
Jimmy Graham (NO)	1,310	2011
Kellen Winslow (SD)	1,290	1980
Tony Gonzalez (KC)	1,258	2004
Todd Christensen (Raiders)	1,247	1983
Jimmy Graham (NO)	1,215	2013
Jackie Smith (STL)	1,205	1967
Tony Gonzalez (KC)	1,203	2000
Pete Retzlaff (PHI)	1,190	1965
Rob Gronkowski	1,176	2015

#### MOST RECEIVING YARDS BY A PATRIOTS TIGHT END

Player	Yards	Year
Rob Gronkowski	1,327	2011
Rob Gronkowski	1,176	2015
Ben Coates	1,174	1994
Rob Gronkowski	1,158	2015
Rob Gronkowski	1,124	2014
Ben Coates	915	1995
Aaron Hernandez	910	2011
Marv Cook	808	1991
Don Hasselbeck	808	1981

#### MOST RECEPTIONS BY A PATRIOTS TIGHT END

<u>Player</u>	Rec.	Year
Ben Coates	96	1994
Rob Gronkowski	90	2011
Ben Coates	84	199
Rob Gronkowski	82	2014
Marv Cook	82	1991

#### **GRONKOWSKI JOINS ELITE TE CLUB**

Rob Gronkowski eclipsed 1,000 yards receiving and 10+ touchdowns for the third time in his career in 2015 and is the only tight end in NFL history with three 1,000-yard and double-digit TD seasons.

TIGHT ENDS WITH TWO 1,000-YARD RECEIVING AT 10+TD SEASONS				
<u>Player, Team</u>	Season	Rec. Yards	<u>Touchdowns</u>	
Rob Gronkowski, NE	2011	1,327	17	
Jimmy Graham, NO	2011	1,310	11	
Jimmy Graham, NO	2013	1,215	16	
Rob Gronkowski, NE	2015	1,176	11	
Rob Gronkowski, NE	2014	1,124	12	

#### FIRST TE WITH FIVE 10-PLUS TD SEASONS

Gronkowski is the first tight end in NFL history with five seasons of 10 or more touchdowns after reaching 11 touchowns in 2015.

### NFL TIGHT ENDS WITH MOST 10-PLUS TOUCHDOWN SEASONS Gronkowski 5 10-2010, 18 -2011, 11-2012,12-2014, 11-2015)

Rob Gronkowski	5
Antonio Gates	4
Tony Gonzalez	З
Jimmy Graham	З
Dallas Clark	2
Vernon Davis	2
Shannon Sharp	2
Wesley Walls	2
Julius Thomas	2

#### MOST 10-PLUS TOUCHDOWN SEASONS / PATRIOTS HISTORY 5 Rob Gronkowski – 2010-12, 2014-15 3 Randy Moss – 2007-09

- 3 Corey Dillon 2004-06
- 2 BenJarvus Green-Ellis 2010-11
- 2 Curtis Martin 1995-96
- 2 Stanley Morgan 1979, 1986

#### **GRONKOWSKI REACHES 1,000** |-] n'

Rob Gronkowski (1,176) reached 1,000 yards in 2015 for the third time in his career. he is one of six NFL tight ends with at least three 1,000-yard seasons. NFL TIGHT ENDS WITH AT LEAST TWO 1,000-YARD SEASONS

Tony Gonzalez	4
Jason Witten	4
Rob Gronkowski	3
Kellen Winslow, Sr.	З
Shannon Sharpe	3
Todd Christensen	3
Antonio Gates	2
Jimmy Graham	2
Ozzie Newsome	2
Greg Olsen	2

#### TIGHT END TD RECORD

Gronkowski set an NFL record for most touchdowns by a tight end with 18 overall touchdowns in 2011 (17 receiving and 1 rushing).

	MOST TOTAL TDs BY	A TIGHT EN	D IN A SING	ILE NFL SE	ASON
18	Rob Gronkowski	NE	2011	(17 pass,	1 rush)
16	Jimmy Graham	NO		(16 pass)	
13	Tyler Éifert	CIN	2015 (*	13 pass)	
13	Vernon Davis	SF	2013`	(13 pass)	
13	Vernon Davis	SF	2009	(13 pass)	
13	Antonio Gates	SD	2004	(13 pass)	

#### MOST TD RECEPTIONS BY A TIGHT END IN A SINGLE NFL SEASON

17	Rob Gronkowski	NE	2011
16	Jimmy Graham	NO	2013
13	Tyler Éifert	CIN	2015
13	Vernon Davis	SF	2013
13	Vernon Davis	SF	2009
13	Antonio Gates	SD	2004



Gronkowski now has 65 career touchdown receptions, third all-time by a tight end.

#### MOST TOUCHDOWN RECEPTIONS BY AN NFL TIGHT END

Player	<u> Total Career TDs</u>
Tony Gonzalez	111
Antonio Gates	104
Rob Gronkowski	65
Shannon Sharpe	62
Jerry Smith	60
Jason Witten	60
Vernon Davis	55





## PATRIOTS OFFENSIVE NOTES

#### FIRST TIGHT END TO SCORE A RUSH TD

Gronkowski scored a 2-yard touchdown on a lateral from Tom Brady in the third quarter vs. Indianapolis (12/4/11), becoming the first tight end in Patriots history to score a rushing touchdown. Gronkowski is the first NFL tight end to score a rushing touchdown since Tennessee's Bo Scaife had a 31-yard scoring run against Baltimore on Nov. 12, 2006. He is the first tight end since the 1970 merger to have two receiving touchdowns and a rushing touchdown in the same game.

#### SPECIAL CONNECTION

Rob Gronkowski and Tom Brady have connected on 64 touchdown passes, the most TD connections in Patriots history.

#### THE MOST TD CONNECTIONS IN PATRIOTS HISTORY

Quarterback	Player	TD Connections
Tom Brady	Rob Gronkowski	<mark>64</mark>
Drew Bledsoe	Ben Coates	45
Tom Brady	Randy Moss	39
Steve Grogan	Stanley Morgan	39



#### **DIVIDE AND GRONK-ER**

Rob Gronkowski has 66 career touchdowns overall (65 receiving, 1 rushing), which ranks second in team history to the 68 total touchdowns by Stanley Morgan. He stands alone with the most TDs by a Patriots tight end.

#### MOST CAREER TOUCHDOWNS BY A PATRIOTS PLAYER

MOOT OANEEN TO	CONDOMINO DI ATAINOTOT
<u>Player</u>	Touchdowns
1. Stanley Morgan	68 (67 rec, 1 ret)
2. Rob Gronkowski	66 (65, rec, 1 rush)
3. Ben Coates	50
<ol><li>Randy Moss</li></ol>	50
5. Sam Cunninghan	n 49
6. Jim Nance	46
7. Tony Collins	44

#### MOST TOUCHDOWN RECEPTIONS BY A PATRIOTS PLAYER

Player	Touchdowns
1. Stanley Morgan	67
2. Rob Gronkowski	65
2. Ben Coates	50

#### 2. Randy Moss 50

#### MOST RECEIVING TOUCHDOWNS BY A PATRIOTS TIGHT END

<u>Player</u>	TD	Years
Rob Gronkowski	65	2010-Present
Ben Coates	50	1991-99
Russ Francis	28	1975-80, 87-88
Ben Watson	20	2004-09

#### BRADY TO GRONK ON REPEAT

#### THE MOST TD CONNECTIONS BETWEEN A QB AND A TE IN NFL HISTORY Quarterback Tight End Team **TD Connections** Philip Rivers Antonio Gates San Diego 77 Tom Brady Rob Gronkowski **New England** 64 Jimmy Graham New Orleans Drew Brees 51 Drew Bledsoe Ben Coates New England 45 Peyton Manning Dallas Clark Indianapolis 44 Sonny Jurgensen Washington 43 Jerry Smith Dan Fouts Kellen Winslow San Diego 41 Shannon Sharpe 41 John Elway Denver Ben Roethlisberger Heath Miller Pittsburgh 41 BRADY TO GRONK - 9TH PLACE ALL-TIME **Quarterback** Receiver Touchdown Connections Peyton Manning 112 Marvin Harrison Steve Young 85 Jerry Rice Dan Marino Mark Clayton 79 Philip Rivers Antonio Gates 77 Drew Brees Marques Colston 72 Reggie Wayne 67 Peyton Manning Jim Kelly Andre Reed 65 Tom Brady Rob Gronkowski 64 Johnny Unitas Raymond Berry 63 Brett Favre Antonio Freeman 57

#### GRONK REACHES 5,000 YARDS

Gronkowski (5,555) became the seventh Patriots player to reach 5,000 yards. He reached 5,000 yards in his 72nd NFL game to become the second fastest tight end to reach 5,000 yards. Kellen Winslow reached 5,000 yards in his 69th NFL game.

#### **GRONKOWSKI SETS TEAM RECORD**

Gronkowski has 5,555 career receiving yards and moved past Ben Coates (5,471) for the most receiving yards by a tight end in Patriots history. Overall, Gronkowski is fifth in team history. Irving Fryar is fourth with 5,726 yards.



#### **300 RECEPTIONS FOR GRONK**

TE Rob Gronkowski (380) is one of 10 Patriots players to reach 300 career receptions and is currently sixth on the Patriots reception list. Kevin Faulk is fifth with 431 receptions.

#### THREE STRAIGHT 10-TD SEASONS

Gronkowski had three straight 10-touchdown seasons (10 in 2010, 18 in 2011 and 11 in 2012). Gronkowski joins Randy Moss (2007, 2008 and 2009) and Corey Dillon (2004, 2005, 2006) as the only Patriots with three straight 10-plus touchdown seasons. He is the first Patriots with five 10-plus touchdown seasons overall after reaching 11 touchdowns in 2015. **CONSECUTIVE 10-PLUS TD SEASONS / PATRIOTS HISTORY** 

#### 3 Rob Gronkowski - 2010, 2011, 2012

3 Randy Moss – 2007, 2008, 2009 3 Corey Dillon – 2004, 2005, 2006 2 BenJarvus Green-Ellis – 2010, 2011

2 Curtis Martin - 1995. 1996

#### MOST 10-PLUS TOUCHDOWN SEASONS / PATRIOTS HISTORY

5 Rob Gronkowski - 2010, 2011, 2012, 2014 and 2015

3 Randy Moss – 2007, 2008, 2009 3 Corey Dillon – 2004, 2005, 2006 2 BenJarvus Green-Ellis – 2010, 2011 2 Curtis Martin – 1995, 1996

2 Stanley Morgan – 1979, 1986

#### DOUBLE-DIGIT TD SEASONS

Gronkowski is the first tight end in NFL history to have three straight 10-plus touchdown seasons.

#### CONSECUTIVE 10-PLUS TD SEASON BY A TE/NFL HISTORY

<mark>3 Rob Gronkowski</mark> 2 Antonio Gates

#### **10 in 2010, 18 in 2011, 11 in 2012** 13 in 2004 and 10 in 2005

60 TD CLUB

Rob Gronkowski became the fifth NFL tight end with 60 career touchdowns (65 receiving and 1 rushing). He reached the feat in just 70 games, the fastest among all tight ends that have 60 career touchdowns.

#### NFL TIGHT ENDS WITH AT LEAST 60 TOUCHDOWNS

<u>Player</u>	Total Career TDs	<u>Games to 60 TDs</u>
Tony Gonzalez	111	154
Antonio Gates	103	110
Rob Gronkowski	66	70
Shannon Sharpe	62	199
Jerry Smith	60	151
Jason Witten	60	207

#### **GRONKOWSKI IS STREAKING**

Gronkowski has caught at least one pass in all 80 regular-season games that he has played in his career. The only game that Gronkowski has played in at the NFL level where he did not have at least one reception was the 2012 AFC Divisional Playoff game vs. Houston when he left the game in the first quarter with an injury.

LONGEST CURRENT STREAKS OF CONSECUTIVE GAMES WITH A RECEPTION BY TIGHT ENDS 119 Jason Witten (Dallas) 80 Rob Gronkowski (New England)

#### **GRONK THIRD FASTEST 60 TD REC.**

Rob Gronkowski became the third fastest player in NFL history to total at least 60 receiving touchdowns, reaching the milestone in his 71st career regular season game. Gronkowski is the fastest tight end to reach the milestone.

#### PLAYERS TO REACH 60 CAREER TOUCHDOWN CATCHES IN THE FEWEST GAMES

<u>Player</u>	Team	Fewest Games to 60 Rec.TDs
Lance Alworth	San Diego	64
Jerry Rice S	San Francisco	69
Rob Gronkowski	Patriots	71
Tommy McDonald	Philadelphia	75
Bob Hayes	Dallas	78
Randy Moss	Minnesota	78

#### GRONK NETS 20TH 100-YD GAME

Gronkowski matched his personal best with five 100-yard games in 2015. He also had five in 2011. The Patriots record for most 100-yard games in a season is nine by Randy Moss (2007) and Stanley Morgan (1986). The NFL record for most 100-yard games in a season by a tight end is six by Tony Gonzalez (2004 and 2000) and Jimmy Graham (2013).

#### MOST 100-YARD RECEIVING GAMES IN PATRIOTS HISTORY

Stanley Morgan	38
Wes Welker	28
Rob Gronkowski	20
Randy Moss	18

#### MOST 100-YARD GAMES BY A PATRIOTS TIGHT END

Player	100-Yard Games
Rob Gronkowski	20
Ben Coates	9

#### MOST 100-YARD GAMES BY A TIGHT END IN NFL HISTORY

<u>Player</u>	<u>100-Yard Games</u>
Tony Gonzalez	31
Kellen Winslow	24
Jackie Smith	22
Antonio Gates	21
Rob Gronkowski	20
Jason Witten	20
Shannoin Sharpe	19

#### **GRONK GOES OVER 100 AGAIN**

Gronkowski matched his personal best with five 100-yard games in 2015. He also had five in 2011. The NFL record for most 100-yard games in a season by a tight end is six by Tony Gonzalez (2004 and 2000) and Jimmy Graham (2013). The Patriots record for most 100-yard games in a season is nine by Randy Moss (2007) and Stanley Morgan (1986).

#### MOST 100-YARD RECEIVING GAMES IN A SINGLE SEASON BY A TE

<u>Player</u>	Season	100-Yard Games
Tony Gonzalez	2004	6
Tony Gonzalez	2000	6
Jimmy Graham	2013	6
Rob Gronkowski	2015	5
Rob Gronkowski	2011	5

#### MOST TD CATCHES BY A PATS TE

MOST T	D CATCH	ES IN A	SEASON B	Y A PATF	RIOTS 1	E
Player	Year	Rec	Yds	Avg	Lg	TD
Rob Gronkowski	2011	90	1327	14.7	52t	17
Rob Gronkowski	2014	82	1,124	13.7	46t	12
Rob Gronkowski	2015	72	1,176	16.3	76T	11
Rob Gronkowski	2012	55	790	14.4	41	11
Rob Gronkowski	2010	42	546	13	28	10
Ben Coates	1996	62	682	11	84t	9

Gronkowski finished the 2011 season with 90 receptions, posting the 15th season with 90 or more receptions by a tight end in NFL history



#### SECOND TO ONE

Gronkowski finished the 2011 season with 18 overall touchdowns (17 receiving, 1 rushing), passing Curtis Martin (17 overall in 1996) for the second highest single-season total in Patriots history.

#### PATRIOTS RECORD BOOK / MOST TOUCHDOWNS IN A SEASON

<u>Player</u>	Season	TDs
Randy Moss	2007	23
Rob Gronkowski	2011	<mark>18</mark>
Curtis Martin	1996	17

#### FINDING A WAY TO SCORE

Rob Gronkowski has the highest touchdown per reception percentage in NFL history among players with at least 200 receptions and 50 touchdowns since the 1970 merger.

<u>Player, Team</u>	Rec	TD	Pct
Rob Gronkowski, New England	380	65	17.1
Mike Quick, Philadelphia	363	61	16.8
Wesley Walker, New York Jets	438	71	16.2
Randy Moss, MIN, OAK, NE, TEN, SF	982	156	15.9

#### SCORING EARLY AND OFTEN

Gronkowski has 66 touchdowns in 79 career games through five seasons, averaging 0.835 touchdowns per game, which is good for the eighth highest touchdown per game rate in NFL history.

MOST TDS PER GAME (MIN: 50 GAMES)			
<u>Player</u>	TDs	Games	Rate
Jim Brown	126	118	1.068
LaDainian Tomlinson	162	170	0.953
Steve Van Buren	77	83	0.928
Shaun Alexander	112	123	0.911
Don Hutson	105	116	0.905
Arian Foster	68	76	0.895
Adrian Peterson	102	120	0.850
Rob Gronkowski	66	80	0.825

#### ALL-PURPOSE PLAYER

In 2011, Gronkowski became the second tight end in NFL history to rush for a touchdown, catch a touchdown, record a tackle and return a kickoff in the same season. Bo Scaife was the first to accomplish the feat in 2006 with Tennessee.

#### IN GOOD COMPANY

In 2011, Rob Gronkowski joined Dallas Clark, Jimmy Graham, Tony Gonzalez and Todd Christensen, as the only tight ends in NFL history with 90-plus receptions, 1,000-plus yards and 10-plus touchdown receptions in a single season. TIGHT ENDS WITH 90-PLUS RECEPTIONS, 1000-PLUS YARDS AND 10-PLUS TOUCHDOWNS IN A SEASON

<u>Player</u>	Rec.	Yards	TDs	Year
Rob Gronkowski (NE)	90	1,327	17	2011
Jimmy Graham (NO)	99	1,310	11	2011
Dallas Clark (IND)	100	1,106	10	2009
Tony Gonzalez (KC)	96	1,058	10	2008
Todd Christensen (LAR)	92	1,247	12	1983

#### MOST TDS SINCE 2010

Gronkowski's 65 touchdown receptions since the start of the 2010 season are the most in the NFL. His 66 overall touchdowns during that time are also the most, in front of Arian Foster (65) and Marshawn Lynch (65).

MUSTTUU	CHDOWN RECEPTIONS SINCE 2010
<u>Player</u>	Touchdowns
Rob Gronkowski	<mark>65</mark>
Calvin Johnson	62
Dez Bryant	59
Brandon Marshall	54
Jimmy Graham	53
MOST TOUCHDOWN	IS RECEPTIONS BY A TIGHT END SINCE 2010
Player	Touchdowns
Rob Gronkowski	<mark>65</mark>
Jimmy Graham	53
Antonio Gates	45
Greg Olsen	34
Vernon Davis	33
Jason Witten	33
Tony Gonzalez	29
,	

#### END ZONE DOUBLE DOWN

29

Gronkowski's seven games with two or more touchdowns in 2011 are an NFL record for a tight end. Antonio Gates (San Diego in 2004) and Jerry Smith (Washington in 1967) each had four two-touchdown games. Gronkowski has 14 such games in his NFL career.

#### MOST GAMES WITH 2+ TD RECEPTIONS/SEASON

8	Randy Moss (Patriots)	2007
7	Rob Gronkowski (Patriots)	2011
7	Cris Carter (Minnesota)	1995
7	Jerry Rice (San Francisco)	1987

#### FOUR 3+ TD GAMES

With his three touchdowns against Pittsburgh (9/10/15), Gronkowski tied the Patriots record for most games with three or more touchdowns (4). His four three-touchdown performances are also most in the NFL since 2010.

#### MOST GAMES WITH THREE OR MORE TDS (REGULAR SEASON)

- 4 Rob Gronkowski
- 4 Randy Moss

Julias Thomas

- 2 Billy Lott
- 2 Curtis Martin 2 Larry Garron
- Larry Garron
   Sam Cunningham
- 2 Sam Cunningham

#### MOST THREE-TD GAMES SINCE 2010

<u>Player</u>	Team	Games with three or more	Rec. TDs.
Ron Gronkowski	Patriots		4
Victor Cruz	NY Giants		2
Vincent Jackson	San Diego,Ta	ampa Bay	2
Brandon Marshall	Miami, Chica	go, NY Jets	2
Jordy Nelson	Green Bay		2
Demaryius Thomas	Denver		2



## PATRIOTS OFFENSIVE NOTES

#### ALL IN THE FAMILY

Gronkowski grew up playing football against his brothers in the backyard. Two of his brothers have NFL playing experience. Dan Gronkowski, finished the 2011 season with Cleveland after spending part of the season with the Patriots. He also spent time with Detroit (2009) and Denver (2010). Chris was with San Diego in 2013 after spending 2012 with Denver, 2010 with Dallas and 2011 with Indianapolis. The youngest Gronkowski brother, Glenn, is a rookie on the Buffalo Bills. The Gronkowskis are among 23 different sets of three brothers to have played in the NFL and join nine other families with at least three brothers in the NFL playing at the same time.

Family	Brothers	Yr. in NFL at Same Time
Gronkowski	Rob, Dan, Chris	2010-2011
Baldinger	Brian, Gary, Rich	1986-88, 90-92
Browner	Joey, Keith, Ross	1984-87
Olsen	Merlin, Phil, Orrin	1976
Saul	Rich, Bill, Ron	1970
Richardson	Gloster, Tom, Willie	1969
Rooney	Bill, Cobb, Joe	1924-27
Kinderdine	Hobby, Shine, Walt	1924
Nesser	Al, Frank, Fred, John	, Phil, Ted 1921



#### LIKE FATHER LIKE SON

Matthew Slater is one of 10 sons of Hall of Fame members to be drafted in NFL history.

#### HALL OF FAME FATHERS WITH SONS DRAFTED IN THE NFL Jackie Slater (class of 2001) - son, Matthew Slater (NE)

Bobby Bell (class of 1983) – son, Bobby Bell (NYJ)

Bobby Bell (class of 1983) – son, Bobby Bell (NYJ) Tony Dorsett (class of 1994) – son, Anthony Dorsett (HOU) Bob Griese (class of 1990) – son, Brian Griese (DEN) Russ Grimm (class of 2010) – son, Cody Grimm (TB) Howie Long (class of 2000) – son, Chris Long (STL) son, Kyle Long (CHI)

Bruce Matthews (class of 2007) – son, Jake Matthews (ATL) Don Shula (class of 1997) – son, Mike Shula (TB) Kellen Winslow (class of 1995) – son, Kellen Winslow (CLE)

#### ALL-STAR COMBINATION

Matthew Slater was voted to his fifth straight Pro Bowl in 2015. His father, Jackie Slater, went to seven Pro Bowls. The Slater family's 12 combined Pro Bowls are the second most among father-son contingents to have been voted to at least one Pro Bowl each.

#### MOST FATHER AND SON PRO BOWL SELECTIONS

<u>Players</u>	Pro Bowls
Archie (2), Peyton (14) and Eli Manning (3)	19
Jackie (7) and Matthew Slater (5)	12

#### ELECTED TEAM LEADER

Patriots wide receiver Matthew Slater has been named to five straight Pro Bowls (2011-15) for his special teams work, but perhaps more revealing of his value to New England is the fact that he was elected a captain by his teammates for the fifth straight season in 2015.

The special teams ace was willing to share his advice on being a great captain with high school football players in a story published by *The Boston Globe.* "I think first and foremost, you have to be able to put others before yourself. Being a captain and leadership is about serving, and to me, that means a great deal of sacrifice – putting aside personal agendas for the greater common goal. Leadership is equated with sacrifice. I think you have to be willing to do whatever it takes for the unit to succeed. I think you need to lead by example. A lot of times, it's about what you do, not what you say."

#### SLATER'S EMERGENCE WAS SPECIAL

Bill Belichick acknowledged Matthew Slater's role as a gunner on special teams: "Matt is one of the best in the league," Belichick said. "Any time the punt return team has to double somebody, that makes it one less guy they can use somewhere else in the return. He almost always draws two guys out there unless they're in an eight-man rush. Most of the time, there's two guys out there — fourth-and-short, where they're trying to protect the box — but he draws a lot of double teams, and deservedly so. He does an outstanding job of covering punts."



#### WHITE HAS CAREER DAY

James White set career highs with 10 receptions and 115 receiving yards vs. Philadelphia (12/6/15). White's 115 receiving yards are the second-highest such total for a Patriots running back since the 1970 AFL-NFL merger, trailing only Shane Vereen's team-record 153 receiving yards vs. Cleveland on Dec. 8, 2013. White's 10 catches are the third highest such total of the Bill Belichick era for a running back (since 2000), trailing only Shane Vereen's club record 12 catches vs. Cleveland on Dec. 8, 2013, and Kevin Faulk's 11 catches vs. Tampa Bay on Sept. 3, 2000.

#### PATRIOTS HISTORY / MOST RECEIVING YARDS IN A GAME BY A RUNNING BACK

Player	Date	Opp	Rec
Shane Vereen	12/8/2013	Cle	153
Dick Christy	11/4/1960	Oak	124
Joe Johnson	11/25/1960	Hou	123
James White	12/6/2015	Phi	115
Larry Garron	12/11/1966	Hou	113
Tony Collins	10/27/1985	TB	109
Kevin Faulk	11/10/2002	Chi	109
Kevin Faulk	11/23/2003	Hou	108
Billy Lott	10/22/1961	Buf	108

#### PATRIOTS HISTORY / MOST RECEPTIONS IN A GAME BY A RUNNING BACK

<u>Player</u>	Date	Орр	Rec
Shane Vereen	12/8/2013	CLV	12
Tony Collins	11/29/1987	PHI	11
Kevin Faulk	9/3/2000	TB	11
Leroy Thompson	11/13/1994	MIN	11
James White	12/6/2015	PHI	10
Tony Collins	11/16/1986	LA Rams	10
Tony Collins	9/28/1986	DEN	9
Kevin Faulk	12/29/2002	MIA	9



### PATRIOTS EFENSIVE NOTES



#### JAMIE COLLINS' JOURNEY



The road to the NFL has been anything but easy for linebacker and 2013 second-round draft pick Jamie Collins. The youngest of five siblings growing up in Meadville, Miss., Collins lost both of his parents when he was six years old and was raised by one of his sisters, who was in her mid 20s

Collins turned to football as an outlet to help him through the tough times. "It means a lot. It's my living," Collins told The Boston Herald. "It kept me on track." Collins' resiliency in dealing with adversity has made a lasting impact on fellow Mississippi native and former Patriots RB Stevan

Ridley, who grew up 30 miles west of Meadville in Natchez, Miss., and got to know Collins through a family friend. "What I've known about him, he really has been a strong person," Ridley told the Herald. "Anybody that's gone through the things that he's gone through and can still find a way to be successful on the football field, you have to be mentally tough. That's what he's kind of done as a teammate here. He's come in here and accepted his role and did a pretty good job as a rookie.'

#### COLLINS RECORDS FIRST INT

LB Jamie Collins intercepted a Kyle Orton pass in the win at Buffalo (10/12/14), marking his first regular-season interception. He had his second of the year at the Jets on Dec. 21, 2014. His first career pick came in the 2013 AFC Divisional Playoff vs. Indianapolis (1/11/14).

#### COLLINS SETS CAREER HIGH

LB Jamie Collins set a career high with 2 1/2 sacks in the win at Buffalo on Sept. 20, 2015. It was his second career multi-sack game. He registered his first NFL two-sack game at San Diego (12/7/14).

#### **TEAM LEADER**

Collins had a standout second season in 2014. He led the team in total tackles (109), forced fumbles (4) and fumble recoveries (2), and tied for the team lead in interceptions (2).

#### **COLLINS BLOCKS FIRST XP SINCE 2008**

LB Jamie Collins blocked a fourth guarter extra point at Indianapolis (10/18/15). It was the Patriots first blocked extra point since Vince Wilfork blocked a PAT at Oakland on Dec. 14, 2008. It is Collins' second blocked kick. He blocked a field goal attempt vs. Miami on Dec. 14, 2014.



## **LB DONT'A HIGHTOWER**

#### WEARING BRUSCHI'S JERSEY #54

As a first round draft pick, Dont'a Hightower is used to high expectations. Hightower went to training camp with jersey #45 but was switched to jersey #54 prior to the start of his rookie year in 2012. Former LB Tedy Bruschi wore #54 for 13 seasons

Hightower understands the importance of the number and hopes to live up to its legacy. "I definitely feel honored to be able to wear this number," Hightower said. "I've read that Tedy didn't want it to be retired and he hoped another



linebacker would come in and be able to wear this number and be able to play as well. I feel honored. Tedy was a great player, and he means a lot to this organization. I'm definitely proud to be able to wear this number."

#### **HIGHTOWER HAS A CAREER FIRST**

LB Dont'a Hightower registered his first career two-sack game at Minnesota (09/14/14).

#### **HIGHTOWER SETS CAREER HIGH**

LB Dont'a Hightower registered a 9-yard sack of Green Bay QB Aaron Rodgers (11/30/14) in the second guarter to set a career high with  $4\frac{1}{2}$  sacks in 2014. He finished the year with six. His previous best was four sacks as a rookie in 2012.



#### DOUBLE TROUBLE: DB DEVIN McCOURTY

After being selected by the Patriots in the first round of the 2010 NFL Draft, DB Devin McCourty became part of a select group in league history. Mc-Courty's identical twin brother, Jason, is a cornerback with Tennessee, selected in the sixth round of the 2009 NFL Draft. The two are the 12th set of twins to play in the NFL. Devin redshirted for the 2005 season and therefore was a year behind his brother in eligibility. McCourty is the second twin to suit up for the Patriots, after CB Kato Serwanga was a member of the team from 1998-2000. His twin brother, Wasswa, played for San Francisco and Minnesota from 1999-2001. According to McCourty's mother, the two can only be told apart by tiny scars on their faces left by chickenpox. The McCourty twins are one of two active sets of twins playing in the NFL.

#### Current Twins Playing in the NFL Devin (NE) and Jason McCourty (TEN)

Maurkice (PIT) and Mike Pouncey (MIA)



## PATRIOTS DEFENSIVE NOTES

#### McCOURTY GOES LONG

Devin McCourty had a 104-yard kickoff return for a touchdown vs. N.Y. Jets (10/21/12), the second longest kickoff return in team history. Ellis Hobbs has the longest in team history with a 108-yard return for a touchdown at N.Y. Jets on Sept. 9, 2007. He was named AFC Special Teams Player of the Week for his performance.

#### Longest Kickoff return in Patriots History

Ellis Hobbs	108TD at New York Jets (9-9-07)
Devin McCourty	104TD vs. New York Jets (10-21-12)

#### IN GOOD COMPANY

Devin McCourty earned Associated Press All-Pro Second Team honors at safety in 2013. He also earned Second Team All-Pro Honors as a rookie in 2010 when he played cornerback. McCourty joins Pro Football Hall of Famers Rod Woodson and Ronnie Lott as the only NFL players to earn All-Pro honors at both safety and cornerback.



#### A NOSE FOR THE FOOTBALL



Ninkovich has more opponent fumble recoveries [14] over the last six seasons [2010-2015] than any other NFL player. J.J. Watt is second during that time with 12 opponent fumble recoveries.

#### CAREER DAY IN BUFFALO

Ninkovich finished with a three-sack game for the first time in his career in the win at Buffalo (10/12/14), He has had two two-sack performances - vs. Miami (1/2/11) and at Carolina (11/18/13).

#### WHERE DID HE COME FROM?

Rob Ninkovich's journey to the Patriots was not easy. He entered the league as a fifth-round pick by the Saints in 2006 and was waived four times by New Orleans and Miami before landing in New England on Aug. 2, 2009. He spent the 2009 offseason trying to make the New Orleans team as a long snapper. Before coming to the Patriots, he had appeared in just eight games over three seasons. He doubled that total in his first year in New England, appearing in 15 games in 2009 and his role on the team has grown since, earning a starting role at linebacker in 2010 and 2011 before moving to a starting role on the defensive line in 2011.

#### CRAZY EIGHTS

Ninkovich had eight sacks in three consecutive seasons from 2012-14, becoming the first Patriots player to have at least eight sacks in three consecutive seasons since Pro Football Hall of Famer Andre Tippett achieved the feat from 1985-87 (1985,  $16\frac{1}{2}$ , 1986,  $9\frac{1}{2}$  and 1987,  $12\frac{1}{2}$ ).

#### NINKOVICH SCORED AS A TE IN COLLEGE

Ninkovich played some at tight end in college at Purdue and caught two touchdown passes with a 2-yard touchdown pass from Buffalo QB Kyle Orton and a 1-yard touchdown pass from former New York Giants and Indianapolis QB Curtis Painter.



#### CLASSMATES REUNITE IN NEW ENGLAND

Defensive backs Logan Ryan and Duron Harmon are used to working together. Ryan and Harmon began their college football careers together as members of the same recruiting class at Rutgers University and developed a close friendship during their four years in Piscataway, N.J. As fate would have it, Ryan and Harmon would begin their NFL journeys together as well when the Patriots selected the two defensive backs just eight picks apart in the third round of the 2013 NFL Draft.

Reunited once again, the former Scarlet Knights are excited and eager to make their mark, just as they did at Rutgers. "We talked before the draft and said how good it would be to play on the same team again, and for it to happen again, it's exciting and it's a blessing," Harmon told *The Boston Globe.* "It's great [we're contributing], because at the end of the day you want to play, and to contribute to a team like this, it's fun."

#### **RYAN RETURNS... TO SCHOOL**

When Logan Ryan decided to leave Rutgers and enter the NFL Draft after his redshirt junior season in 2012, he made a promise to his parents that after his rookie year, he would return to school and earn his degree.

Ryan kept his promise and graduated in the spring of 2014 with a degree in labor relations and a minor in psychology.

"I committed to Rutgers, not only as a football player, but as a student, so I was going to make sure I finished that end too," Ryan told NJ.com.

"It's a big accomplishment in my life. I held my word to my parents and stuck with it and I'm fortunate. It took a lot of work, but I was able to go back and finish and walk in graduation."



## PATRIOTS DEFENSIVE NOTES

#### RYAN'S FIRST PICK FOR SIX

Ryan returned his first NFL interception 79 yards for a touchdown N.Y. Jets on Oct. 20, 2013. The last Patriots player to return their first career interception for a touchdown was Kyle Arrington in 2010. The last rookie Patriots player to return their first career interception for a touchdown was James Sanders in 2005:

#### PATRIOTS PLAYERS TO RETURN THEIR FIRST CAREER INT FOR A TD

Season	Player	INT TD Yds
2013	Logan Ryan	79
2010	Gary Guyton	59
2010	Kyle Arrington	36
2005	James Sanders	39
2003	Asante Samuel	55
1999	Andy Katzenmoyer	59
1996	Willie McGinest	46
1992	Chris Singleton	82
1967	John Charles	35
1963	Jim Hunt	78
1961	Don Webb	27

#### LOGAN RYAN THE BALL HAWK

Logan Ryan intercepted his fourth pass of 2015 vs. Washington (11/08/15). He is tied for the fourth-most interceptions by a cornerback since 2013.

#### MOST INTERCEPTIONS BY A CORNERBACK SINCE 2013

<u>Player</u>	Interceptions
Richard Sherman	14
Brent Grimes	13
Trumaine Johnson	13
Logan Ryan	11
Aqib Talib	11





# SPECIAL TEAMS



#### CONSECUTIVE EXTRA POINTS

Stephen Gostkowski is first in NFL history for most consecutive extra points made in the regular season.

Most Consecutive (Kicking) PATS

MOSt Consecutive [Ricking] FATO		
463	Stephen Gostkowski, NE, 2006-15	
422	Matt Stover, BAL, IND1996-2009	
371	Jason Elam, DEN, 1993-2002	
371	Jeff Wilkins, STL, 1999-2007	
360	Jay Feely, ATL, NYG, MIA, NYJ, ARZ, CHI, 2002-14	



#### FRANCHISE SCORING LEADER

K Stephen Gostkowski became the Patriots all-time leader in points, passing Adam Vinatieri in 2014.

Player	Points
Stephen Gostkowski	1,330
Adam Vinatieri	1,158
Gino Cappelletti	1,130

## FEAM FG RECORD

Stephen Gostkowski moved past Adam Vinatieri (263) to become the Patriots all-time leader with 276 career field goals.

MOST FIELD GOALS IN PATRIOTS	HISTORY
Stephen Gostkowski	276
Adam Vinatieri	263
Gino Cappelletti	176
John Smith	128

#### **EVEN STEPHEN**

Gostkowski has connected on 87.3 percent of his regular-season field goal attempts in his career, the best percentage in Patriots history. Additionally, Gostkowski's 87.3 field goal percentage is third-best among NFL kickers all-time. [Minimum 100 field goals]

#### PATRIOTS ALL-TIME LEADERS / FIELD GOAL PCT.

(Minimum 50 Attempts)				
<u>Player</u>	Years	FGM	FGA	Pct.
Stephen Gostkowski	2006-15	276	316	.873
Adam Vinatieri	1996-05	263	321	.819
Matt Bahr	1993-95	55	72	.764

#### NFL ALL-TIME LEADERS / FIELD GOAL PCT.

	(Min	imum 50 Attempts	i)	
<u>Player</u>	Years	FGM	FGA	Pct.
Dan Bailey	2011-15	144	159	90.6
Justin Tucker	2012-15	130	148	87.8
Stephen Gostkowski	2006-15	276	316	87.3
Steven Hauschka	2008-15	158	182	86.8
Mike Vanderjagt	1998-06	230	266	86.5
Nate Kaeding	2004-12	181	210	86.2
Rob Bironas	2005-13	239	279	85.7
Shayne Graham	2001-15	277	324	85.5
Robbie Gould	2005-15	276	323	85.4
Blair Walsh	2012-15	121	142	85.2
Matt Bryant	2002-15	300	353	85.0

## DISTANCE



Stephen Gostkowski has made 77.3 percent of his field goals (17-for-22) from 50 yards or more, converting the highest percentage of 50-plus yard field goal attempts in NFL history (minimum 15 attempts).

HIGHEST FIELD GOAL DEBOENTAGE FROM SO YARDS

Player	FGM	FGA	PCt.
Stephen Gostkowski	17	22	77.3
Matt Prater	29	38	76.3
Don Bailey	21	29	72.4

#### NFL SCORING LEADER

Stephen Gostkowski finished first in the NFL in 2015 with 151 points. Gostkowski has led the NFL in scoring for four straight seasons and is the first NFL player with four seasons of 150 or more points.

#### Patriots Record for Most Points in a Season

- 158 Stephen Gostkowski, 2013
- 156 Stephen Gostkowski, 2014
- 155 Gino Cappelletti, 1964 (includes 7 TDs)
- 153 Stephen Gostkowski, 2012
- 151 Stephen Gostkowski, 2015
- 148 Stephen Gostkowski, 2008
- 147 Gino Cappelletti, 1961
- 143 Stephen Gostkowski, 2011

#### NFL Record for Most Points by a Kicker

- 166 David Akers (SF) in 2011
- 164 Gary Anderson (MIN) in 1998
- 163 Jeff Wilkins (STL in 2003
- 161 Mark Moseley (WAS) in 1983
- 158 Stephen Gostkowski (NE) in 2013
- 157 Mike Vanderjagt (Indianapolis) in 2003
- 156 Stephen Gostkowski (NE) in 2014
- 153 Stephen Gostkowski (NE) in 2012
- 151 Stephen Gostkowsk (NE) in 2015

#### 1,000-POINT BENCHMARK

Stephen Gostkowski (1,330) reached the 1,000 point mark in only his 119th career game. He is the only kicker in NFL history to reach 1,000 career points in less than 120 career games played.

<b>KICKERS TO REAC</b>	H 1,000 POINTS	IN FEWEST GAMES:
------------------------	----------------	------------------

Player	Points	Games
Stephen Gostkowski	1,009	119
Mike Vanderjagt	1,004	126
Jason Elam	1,003	132
Ryan Longwell	1,002	136
Jan Stenerud	1,002	136

#### **GOSTKOWSKI EXTENDS TEAM MARK**

Gostkowski has scored at least one point in 139 games, a franchise record. He set the new record in a win vs. Denver on Nov. 24, 2013.

Patriots	Record for Most Consecutive Games Scored
139	Stephen Gostkowski (12/17/06- present)

#### 101 Adam Vinatieri (11/24/96-12/29/02)

101 John Smith (09/28/75-10/02/80)

50



# SPECIAL TEAMS

#### FIVE-TIME LEAGUE LEADER

Gostkowski led the NFL in scoring for the fourth straight season in 2015. He led the NFL with 151 points in 2015,156 points in 2014, 158 points in 2013, 153 points in 2012 and 148 points in 2008. He joins Don Hutson and Gino Cappelletti as the only players to lead the NFL in scoring five times.

#### NFL Record for Most Seasons Leading the League in Scoring

#### 5 Stephen Gostkowski (2008, 2012-15)

- 5 Don Hutson Green Bay (1940-44)
- 5 Gino Cappelletti Patriots (1961, 1963-66)
- 3 Earl Clark, Portsmouth (1932), Detroit (1935-36)
- 3 Pat Harder, Chicago Cardinals (1947-49) 3 Paul Hornung, Green Bay (1959-61)

#### GOSTKOWSKI GAME WINNERS

Gostkowski has six career regular-season game-winning kicks and one in the playoffs.

#### GOSTKOWSKI'S CAREER GAME-WINNING FIELD GOALS

TIME LEFT	DISTANCE	FINAL SCORE	OPP	DATE
0:01 4th	54	27-16	NYG	11/15/2015
3:12 4th	53	34-31	HOU	12/01/2013
1:56, OT	31	34-31	DEN	11/24/2013
0:05, 4th	35	23-21	BUF	09/08/2013
1:56, OT	35	23-20	BAL	10/17/2010
11:02 OT	48	29-26	NYJ	10/21/2012
1:10, 4th	31	24-21	SD	01/14/2007*
*Postseason				

#### GOSTKOWSKI BREAKS HIS OWN TEAM RECORD

Gostkowski set a Patriots franchise record with 38 field goals in 2013 and now owns the top four field goal seasons in team history.

#### MOST FIELD GOALS MADE IN A SEASON/PATRIOTS

<u>Player</u>	Field Goals	Year
Stephen Gostkowski	38	2013
Stephen Gostkowski	36	2008
Stephen Gostkowski	35	2014
Stephen Gostkowski	33	2015
Tony Franklin	32	1986
Adam Vinatieri	31	2004
Adam Vinatieri	31	1998
Stephen Gostkowski Stephen Gostkowski Tony Franklin Adam Vinatieri	<b>35</b> <b>33</b> 32 31	<b>2014</b> <b>2015</b> 1986 2004

#### **ON THE MARK**

Gostkowski made 94.6 percent of his field goals in 2014 (35-of-37), setting a new team record for field goal percenatge in a single season.

#### PATRIOTS BEST FIELD GOAL PCT./SEASON

	(Minimum 3	O Attempts)		
<u>Player</u>	Years	FGM	FGA	Pct.
Stephen Gostkowski	2014	35	37	.946
Adam Vinatieri	2004	31	33	.939
Stephen Gostkowski	2013	38	41	.927
Stephen Gostkowski	2015	33	36	.917
Stephen Gostkowski	2008	36	40	.900
Adam Vinatieri	2002	27	30	.900

#### GOSTKOWSKI KICKS CAREER-LONG FG

Gostkowski connected on a career-long 57-yard field goal at Dallas on Oct. 11, 2015 to tie a franchise record. Adam Vinatieri kicked a 57-yarder at Chicago on Nov. 10, 2002. Gostkowski's previous long was a 54-yader vs. New Orleans (10/13/13).

#### **30-PLUS FIELD GOAL SEASONS**

Stephen Gostkowski is just the sixth player in NFL history to make 30 or more field goals in at least four different seasons after reaching 30 field goal for the third straight season in 2015.

<u>Player</u>	Team	Years	<u>Seasons</u>
John Carney	NYG/NO/SD	1993-94, 1999, 2002, 0	8 5
David Akers	SF/PHI	2002, 2008-11	5
Stephen Gostkowski	NE	2008, 2013-15	4
Adam Vinatieri	IND/NE	1998, 2004, 2013-14	4
Jay Feely	ARI/NYJ/NYG/ATL	2002, 05, 09, 13	4
Matt Stover	BAL	2000-01, 03, 05	4

<u>Player</u>	Field Goals	Year
David Akers (San Francisco)	44	2011
Neil Rackers (Arizona)	40	2005
Olindo Mare (Miami)	39	1999
Jeff Wilkins (St. Louis)	39	2003
Stephen Gostkowski (Patriots)	38	2013
Justin Tucker (Baltimore)	38	2013

#### MOST 50-YARD FIELD GOALS IN TEAM HISTORY

Gostkowski has the most 50-yard field goals in New England history.

PATRIOT	S RECORD FOR	MOST 50	ARD FIEL	D GOALS
<u>Player</u>	Years	FGM	FGA	Pct.
Stephen Gostkows	ki 2006-15	17	22	<b>77.3</b>
Adam Vinatieri	1996-2005	8	17	47.1
Tony Franklin	1984-87	3	6	50.0

#### MOST 50-YARD FGS IN A SEASON

Gostkowski was 5-of-6 on 50 yard field goals in 2013, the most by a Patriots player in a single season and was 4-of-5 from 50 yards in 2015. The NFL record for most successful 50-yard field goals in a season is 10 by Blair Walsh in 2012 with Minnesota.

#### AFC SPECIAL TEAMS PLAYER OF THE MONTH

Gostkowski was named AFC Special Teams Player of the Month for September in 2015. It is the third time in his career that he has received the honor. He was a perfect 7-of-7 on field goal attempts and 14-for-14 on extra points. He also finished the month of September first in the points [35] and touchbacks [18].

#### **KICKING A CAREER HIGH**

Stephen Gostkowski made five field goals vs. Cincinnati (10/5/14), setting a new single-game career high. Gostkowski's five field goals tied the second highest single-game total in Patriots history, trailing only Gino Cappelletti's six successful field goals on Oct. 4, 1964. The last time a Patriots player had five field goals in a game was on Nov.14, 2004, when Adam Vinatieri had five field goals vs. Buffalo.

#### TWO FROM 50-PLUS

Gostkowski drilled a 51-yard field goal and a 53-yarder vs. Arizona (9/16/12) and connected on two 53-yard field goals at Houston on (12/1/13). He is the first Patriots player to have two 50-yard field goals in the same game.



### PATRIOTS KE NOTES

#### ANNUAL ACHIEVEMENT

The Patriots have won more than half of their games for 15 consecutive seasons; the first team to win more than half of their games in 15 straight seasons since free agency began in 1993. Additionally, the Patriots are the only team in the NFL to have recorded nine or more wins in each of the last 15 seasons.

#### MOST CONSECUTIVE WINNING SEASONS (SINCE 1970 MERGER)

16	
16	
15	
11	
	16 <b>15</b>

#### MOST CONSECUTIVE WINNING SEASONS ALL-TIME

Dallas (1966-85)	20
San Francisco (1983-98)	16
Oakland (1965-80)	16
New England (2001-15)	15
Chicago (1930-44)	15
Green Bay (1934-47)	14
Cleveland (1957-69)	13

#### MOST SEASONS OF 9+ WINS SINCE 2001

New England	15
Indianapolis	12
Green Bay	11
Pittsburgh	11
Philadelphia	10
Baltimore	10

#### CONSEC PLAYOFF SEASONS

The Patriots have have made the playoffs for seven consecutive seasons, two behind the NFL record held by Dallas and Indianapolis

MOST CONSECUTIVE PLAYOFF SEASONS/NFL HISTORY

9 Dallas Cowboys (1975-83) Indianapolis Colts (2002-10

7

- 8 Pittsbudrgh Steelers (1972-79)
- Los Angeles Rams (1973-80)
- New England Patriots (2009-15) Green Bay Packers (2009-15)
  - Houston Óilers (1987-93)

#### MODEL OF CONSISTENCY

The Patriots have 30 winning seasons since the 1970 merger. MOST WINNING SEASONS SINCE THE 1970 MERGER

1. Pittsburgh	33
2. New England	30
2. Dallas	30
4. Miami	29
5t. Denver	28
5t. Minnesota	28
7 San Francisco	26

#### PATRIOTS WIN 10 AGAIN IN 2015

New England reached at least 10 regular-season wins for 13 consecutive seasons, joining San Francisco (16) as the only teams to accomplish the feat. Wins

Years Consecut	tive Seasons with 10+
1983-1998	16
2003-2015	13
2002-2010	9
1975-1981	7
	1983-1998 2003-2015 2002-2010

#### **DIVISIONAL DOMINANCE I**

The Patriots have the highest winning percentage vs. division opponents from November until the end of the season since 2002.

	Team	W	L	Т	Pct.
	New England	35	11	0	.761
	Indianapolis	37	12	0	.755
	Green Bay	37	16	1	.698
-	Pittsburgh	38	17	0	.691
52	San Diego	32	18	0	.640

#### STRONG IN THE SECOND HALF

Since 2001, the Patriots have done a remarkable job of finishing the season strong, compiling an NFL-best 89-27 (.767) record in games on or after Thanksgiving.

PATRIC	<b>DTS BEFORE AND AFTER</b>	R THANKSGIVING SINC	E 2001
Season	Pre-Thanksgiving	Post-Thanksgiving	<b>Overall</b>
2001	5-5 (.500)	9-0 (1.000)	14-5*
2002	6-5 (.545)	3-2 (.600)^	9-7
2003	9-2 (818)	8-0 (1.000)	17-2*
2004	9-1 (.900)	8-1 (.889)	17-2*
2005	6-4 (.600)	5-3 (.625)	11-7*
2006	7-3 (.700)	7-2 (.777)	14-5*
2007	10-0 (1.000)	8-1 (.889)	18-1*
2008	7-4 (.636)	4-1 (.800)	11-5
2009	7-3 (.700)	3-4 (.429)	10-7*
2010	8-2 (.800)	6-1 (.857)^	14-3*
2011	7-3 (.700)	8-1 (.889)	15-4*
2012	7-3 (.700)	6-2 (.750)^	13-5*
2013	8-3 (.727)	5-2 (.833)	13-5*
2014	9-2 ((.818)	6-2 (.750)	15-4*
2015	10-0 (1.000)	3-5 (.375)	<u>13-5*</u>
Totals	115-40 (.742)	89-27 (.767)	204-67

\*-Includes playoffs ^Includes games played on Thanksgiving

#### BEST RECORDS ON OR AFTER THANKSGIVING SINCE 2001 (Includes regular-season and playoff games)

W	Ĺ	Т	Pct.
89	27	0	.767
72	35	0	.673
66	41	0	.617
62	39	0	.596
56	39	0	.589
	<b>89</b> 72 66 62	<b>89 27</b> 72 35 66 41 62 39	89         27         0           72         35         0           66         41         0           62         39         0

#### NFL'S BEST AT HOME

Since Gillette Stadium opened in 2002, the Patriots own the NFL's best record at home overall. The Patriots own an overall record of 95-17 (.848) at home in regular season games and a 109-20 (.845) record including playoffs.

	BEST	HOME REC (includin	ORDS SI	
Team	W	L	T	Pct.
New England	109	20	0	.844
Indianapolis	90	33	0	.732
Seattle	87	35	0	.713
Pittsburgh	86	34	1	.715
Baltimore	84	32	0	.724
Green Bay	83	37	1	.690
Denver	82	39	0	.678
San Diego	73	44	0	.624
Minnesota	72	43	0	.626
Arizona	71	45	0	.612
Philadelphia	70	51	0	.579

#### SHARP AT GILLETTE

The Patriots concluded a 20-game home winning streak with a 24-20 loss to the New York Giants on Nov. 6. 2011. It was the longest home win streak in team history. The Patriots own an overall record of 95-17 (.848) at Gillette Stadium in regular season games. The NFL record for most consecutive home victories is 27, achieved by Miami from 1971-74.

#### HIGHEST HOME WINNING PCT. SINCE 1970 (MINIMUM 25 GAMES):

Team	Stadium	W-L-T	WIN PCT.
New England	Gillette Stadium	95-17-0	.848
Miami	Orange Bowl 2	101-22-1	.819
Minnesota	Metropolitan Stadium	64-23-1	.733
Pittsburgh	Heinz Field	87-32-1	.729
LA Rams	Memorial Coliseum	53-20-2	.726
LONGEST HOME	WINNING STREAK/P	ATRIOTS HIS	STORY (REG. SEASON)
Streak	First Win	Last Win	
20	Dec. 12, 2008	Oct. 16, 2	011
20 18	Dec. 12, 2008 Dec. 29, 2002	,	
		Oct. 16, 2 Sept. 8, 2 Dec. 28, 2	205
18	Dec. 29, 2002	Sept. 8, 2	205 2014
18 16	Dec. 29, 2002 Dec. 30, 2012	Sept. 8, 2 Dec. 28, 2	205 2014 208





## PATRIOTS REFERENCE NOTES

#### FORCING THE ISSUE

The Patriots lead the NFL with a +176 turnover margin since the 1994 season.

	NFL TURNOVER MARGIN SINCE 1994			
Rank	Team	Turnover Margin		
1.	New England	+176		
2.	Kansas City	+107		
З.	Green Bay	+93		

#### WHAT'S THE POINT?

During the past 16 seasons, the Patriots defense has always ranked higher in points allowed than in yards allowed except for 2007, when both ranked fourth and in 2015.

	Avg. Points Allowed	Avg. Yds Allowed
2015	19.7 (10)	339.4 (9)
2014	19.5 (8)	344.1 (13)
2013	21.1 (10)	373.1 (26)
2012	20.7 (9t)	373.3 (25)
2011	21.4 (15)	411.1 (31)
2010	19.6 (8)	365.5 (25)
2009	17.8 (5)	320.2 (11)
2008	19.3 (8)	309.0 (10)
2007	17.1 (4)	288.3 (4)
2006	14.8 (2)	294.4 (6)
2005	21.1 (17)	330.2 (26)
2004	16.3 (2t)	310.6 (9)
2003	14.9 (1)	291.6 (7)
2002	21.6 (17)	336.1 (23)
2001	17.0 (6)	334.5 (24)
2000	21.1 (17)	334.6 (20)

#### TOP 10 OFFENSE

Since the 1970 merger, the Patriots offense has finished in the top 10 a total of 20 times, including 10 times under Bill Belichick. The 2015 Patriots offense is ranked sixth (374.4)

Year	Rank
2015	6 (374.4)
2013	7 (384.5)
2012	1 (427.9)
2011	2 (428.0)
2010	8 (363.8)
2009	3 (397.3)
2008	5 (365.4)
2007	1 (411.3)
2005	7 (352.0
2004	7 (411.3)

#### TOP OFFENSE

The Patriots had finished in the top-10 in offense for seven straight seasons (2007-13), second only to the nine straight by New Orleans (2006-14). The NFL record for the most consecutive seasons finishing in the top-10 in offense since the merger in 1970 is the San Francisco 49ers with 15 (1982-96).

#### IN A RUSH FOR THE END ZONE

Since 2003, the Patriots and Kansas City are the only teams to average more than one rushing touchdown per game. The Patriots have 225 rushing touchdowns in 208 games.

#### RUSHING TOUCHDOWNS SINCE 2003 (REGULAR SEASON) New England 225

	EEJ
Kansas City	210
Minnesota	204
San Diego	200
Philadelphia	196
Carolina	195
Seattle	185

#### HISTORIC SCORING CLIP

The Patriots had a historic scoring output over a three-game span in October and November 2014. New England tied a team record by scoring 40 or more points in three consecutive games from Oct. 26 to Nov. 16. The Patriots also scored 40 or more in three straight games in 2007. The Patriots have scored 40 or more points 62 times in team history, including 35 times since Bill Belichick became head coach in 2000, and 19 times since 2010.

#### PATRIOTS HISTORY / MOST CONSECUTIVE GAMES WITH 40+ POINTS

Gm	Year	Game 1	Game 2	Game 3
3	2014	10/26/14 (51-23 v. CHI)	11/02/14 (43-21 v. DEN)	11/16/14 (42-20 @ IND)
3	2007	10/14/07 (48-27 @ DAL)	10/21/07 (49-28 @ MIA)	10/28/07 (52-7 v. WAS)
2	1962	09/21/62 (41-16 v. DEN)	10/06/62 (43-14 @ NYT)	
2	2002	09/15/02 (44-7 @ NYJ)	09/22/02 (41-38 v. KC)	
2	2008	12/14/08 (49-26 @ OAK)	12/21/08 (47-7 v. ARZ)	
2	2010	11/25/10 (45-24 @ DET)	12/06/10 (45-3 v. NYJ)	
2	2012	11/18/12 (59-24 v. IND)	11/22/12 (49-19 @ NYJ)	
2	2015	09/20/15 (40-32 @ BUF)	09/27/15 (51-17 vs. JAĆK)	

#### SCORING FLURRY

The Patriots scored three touchdowns in a 57-second span during the final two minutes of the first half against Chicago on Oct. 26, 2014 to turn a 17-7 lead into a 38-7 cushion. It was the fastest three-touchdown flurry in the NFL since the Patriots had three touchdowns in 52 seconds against the New York Jets on Nov. 22, 2012. The Patriots are one of three teams to score three touchdowns in under a minute since the 1970 merger, and are the only team to have achieved the feat twice.

#### NFL TEAMS TO SCORE THREE TDS IN LESS THAN 1 MINUTE

2014 New England Patriots vs. Chicago Bears (10-26-14) 2012 New England Patriots at New York Jets (11-22-12) 2002 Seattle Seahawks vs. Minnesota Vikings (9-29-02) 1998 Atlanta Falcons vs. Carolina Panthers (10-4-98)

#### HOW THE PATRIOTS SCORED THREE TOUCHDOWNS IN 57 SECONDS:

★ Rob Gronkowski got the scoring started by hauling in a 2-yard touchdown pass from Tom Brady with 1:57 left in the first half to make the score 24-7 and cap off a 10-play, 80-yard drive.

★ After the Patriots defense forced a quick three-and-out, a 42-yard Julian Edelman punt return gave New England possession at the Chicago 9-yard line, and Brady found Brandon LaFell for a 9-yard touchdown on the next play to give the Patriots a 31-7 lead with 1:07 left in the first half.

★ On the Bears' first play following the LaFell touchdown, Zach Moore forced a Jay Cutler fumble that was recovered by Rob Ninkovich and returned for a 15-yard touchdown and a 38-7 Patriots lead with 55 seconds left in the first half.

#### A COMEBACK FOR THE AGES

The Patriots came back from a 24-point deficit to defeat the Broncos, 34-31, in overtime in a Sunday Night Football matchup on Nov. 24, 2013, marking the largest comeback win in team history, after trailing 24-0 at halftime.

New England's previous best comeback win was from a 23-0 deficit to win, 38-23, vs. Seattle (9/16/84). The Patriots also came back from 22 points down to win at the New York Giants, 23-22 (12/21/96). The Patriots have come from 21 points down to win four times, most recently vs. Buffalo (1/1/12).



### PATRIOTS PLAYOFF NOTES

#### PATRIOTS IN THE PLAYOFFS

The Patriots have qualified for the playoffs 23 times in their 56-year history. Seventeen of those playoff berths have come in the 22 seasons since Robert Kraft purchased the team in 1994, a dramatic contrast to the six total playoff berths the team earned in its first 34 years of existence. The Patriots have won 18 division crowns, including 13 in the last 15 seasons, and have qualified as a Wild Card team four times (1976, 1985, 1994 and 1998). The Patriots also qualified for the playoffs in 1982 during the strike season.

#### PATRIOTS PLAYOFF SEASONS (23) How Qualified Year Seed Record Result 2015 Division Champions AFC Championship Game 2 1-1 2014 **Division Champions** 1 3-0 Super Bowl Champions 2013 **Division Champions** 2 1-1 AFC Championship Game 2012 2 AFC Championship Game **Division Champions** 1-1 2011 **Division Champions** 1 2-1 AFC Champions 2010 Division Champions <u>0-1</u> AFC Divisional Round 1 2009 **Division Champions** З 0-1 Wild Card Round 2007 **Division Champions** 1 2-1 **AFC Champions** 2006 **Division Champions** 4 2-1 AFC Championship Game 2005 **Division Champions** 1-1 AFC Divisional Round 4 2004 **Division Champions** 2 3-0 Super Bowl Champions 2003 **Division Champions** 1 3-0 Super Bowl Champions 2001 **Division Champions** 2 3-0 Super Bowl Champions 1998 Wild Card 6 Wild Card Round D-1 1997 **Division Champions** З AFC Divisional Round 1-1 1996 **Division Champions** 2 2-1 AFC Champions 1994 Wild Card 5 0-1 Wild Card Round 1986 **Division Champions** З 0-1 AFC Divisional Round 5 1985 Wild Card 3-1 **AFC Champions** 16-Team Format 7 First Round 1982\* D-1 2 D-1 AFC Divisional Round 1978 **Division Champions** 1976 Wild Card 4 O-1 AFC Divisional Round Division Champions 1-1 AFL Championship Game 1963

\*-Strike Year

29-19 Record

#### MOST PLAYOFF WINS IN A DECADE

The Patriots won 14 playoff games in the decade from 2000-09, tying the 1970s Pittsburgh Steelers and Dallas Cowboys for the most playoff victories by any NFL team in either the 1930s, 1940s, 1950s, 1960s, 1970s, 1980s, 1990s or 2000s.

#### MOST PLAYOFF VICTORIES IN A DECADE

Team	Decade	Playoff Wi	ns Championships
New England	2000s	14	2001, 2003, 2004
Dallas	1970s	14	1971, 1977
Pittsburgh	1970s	14	1974, 1975, 1978, 1979
San Francisco	1980s	13	1981, 1984, 1988, 1989
Dallas	1990s	12	1992, 1993, 1995
Washington	1980s	11	1982, 1987
Buffalo	1990s	10	-
Pittsburgh	2000s	10	2005, 2008
Green Bay	1960s	9	1961, 1962, 1965, 1966, 1967
Green Bay	1990s	9	1996

#### TITLE TOWN

The Patriots have now won the AFC East for seven straight seasons, besting the five straight the team won from 2003-07 for the longest streak in AFC East division history. The Patriots have won 13 of the last 15 division crowns. The Patriots have won 15 division titles in the 22 seasons since Robert Kraft bought the team in 1994.

#### MOST CONSECUTIVE AFC EAST TITLES

leam	Streak	Years
New England Patriots	7	2009-15
New England Patriots	5	2003-07
Buffalo Bills	4	1988-91
Miami Dolphins	4	1981, 1983-85*
Miami Dolphins	4	1971-74
Baltimore Colts	3	1975-77
Buffalo Bills	3	1964-66@

\*Due to 1982 strike, the NFL played just a nine-game season and the standings were not divided into divisions that season. @AFL

The Patriots join the Los Angeles Rams (1973-79) as the only teams to win seven straight division titles. won seven straight NFC West titles.

MUST CONSECUTIVE DIVISION TITLES						
Team	Division	Titles	Years			
New England Patriots	AFC East	7	2009-15			
Los Angeles Rams	NFC West	7	1973-79			
Pittsburgh Steelers	AFC Central	6	1974-79			
Minnesota Vikings	NFC Central	6	1973-78			
Dallas Cowboys	NFL Capitol/NFC East	6	1966-71			
Cleveland Browns	American/Eastern Conf.	6	1950-55			
New England Patriots	AFC East	5	2003-07			
Denver Broncos	AFC West	5	2011-15			
Indianapolis Colts	AFC South	5	2003-07			
Dallas Cowboys	NFC East	5	1992-96			
San Francisco 49ers	NFC West	5	1986-90			
Chicago Bears	NFC Central	5	1984-88			
Oakland Raiders	AFC West	5	1972-76			

## HOME DOMINANCE

The Patriots have an 18-4 (.818) all-time record in home playoff games. The Patriots' .818 winning percentage at home in the postseason is second among teams with at least 10 home playoff games.

TEAM	RECORD	PCT.
Seattle	11-2	.846
New England	18-4	.818
Oakland	19-5	.792
Green Bay	17-5	.773
Denver	17-5	.773
Buffalo	10-3	.769
Washington	13-5	.722
Dallas	20-8	.714



## PATRIOTS PLAYOFF NOTES

#### ALL-TIME PLAYOFF RESULTS

The Patriots have compiled a 29-19 record in their 48 playoff games and their .604 playoff winning percentage is tied for the second-best in NFL history among teams that have played at least 15 playoff games. PATRIOTS PLAYOFF RECORD BY ROUND

FRIOTS PLAYOFF RECORD BY ROUND				
Round	Record			
First Round*	D-1			
Wild Card Round	4-3			
Divisional Round	13-6			
AFC Championship	8-4			
AFL Championship	0-1			
Super Bowl	4-4			
Total	29-19			
*1982 Strike Season				

#### ALL-TIME BEST NFL PLAYOFF RECORDS (Minimum 15 Postseason Games)

	(Minimum 15 Postseason Games)					
Team		Wins	Losses	Win Pct.		
Baltimore Ravens		15	8	.652		
<mark>New England/Bo</mark>	ston Patriots	29	19	.604		
Green Bay Packer	S	32	21	.604		
San Francisco 49	ers	30	20	.600		
Carolina Panthers	6	9	6	.600		
Pittsburgh Steeler	rs	34	23	.596		
Oakland/L.A. Raid	lers	25	18	.581		
Dallas Cowboys		34	26	.567		
	MOST POSTSE	<b>SON WIN</b>	IS ALL-TIME			
	<u>Team</u>		Wins			
	Dallas Cowboys		34			
	Pittsburgh Steel	ers	34			
	Green Bay Pack	ers	32			
	San Francisco 4	9ers	30			
	New England Pa	atriots	29			
	Oakland Raiders		25			

#### A GOOD PLAYOFF RUN

Teams to win at least one playoff game in five consecutive postseasons

	(since the 1970 merger)				
Team	Consecuitve seasons	Years	Wins		
Dallas	6	1991-96	12		
Patriots	5	2011-15	8		
Patriots	5	2003-07	11		
Baltimore	5	2008-12	9		
Philadelphia	5	2000-04	7		
Green Bay	5	1993-97	9		
Oakland	5	1973-77	7		

#### 2015 AFC EAST CHAMPIONS

The Patriots claimed the AFC East Division title for the seventh consecutive season and for the 15th time under Robert Kraft.

DIVISION CHAMPIONSHIPS SINCE	1994
New England Patriots	15
Pittsburgh Steelers	11
Green Bay Packers	
Indianapolis Colts	10

#### FIVE STRAIGHT CONFERENCE CHAMPIONSHIP GAMES

The Patriots advanced to the AFC Championship for the fifth striaght season in 2015, joining Oakland as the only teams to reach five straight conference championship games.

#### NFL TEAMS WITH AT LEAST THREE CONSECUTIVE CONFERENCE CHAMPIONSHIP GAME APPEARANCES SINCE 1970 MERGER

leam	Years	Results
New England Patriots	(5) 2011-2015	(2-3) W, L, L,W, L
Oakland Raiders	(5) 1973-1977	[1-4] L, L, L, W, L
Philadelphia Eagles	(4) 2001-2004	(1-3) L, L, L, W
Buffalo Bills	(4) 1990-1993	(4-0) W, W, W, W
Dallas Cowboys	(4) 1970-1973	(2-2) W, W, L, L
Dallas Cowboys	(4) 1992-1995	(3-1) Ŵ, W, L, W
San Francisco 49ers	(3) 2011-2013	(1-2) L, W, L
Dallas Cowboys	(3) 1980-1982	(0-3) L, L, L
Green Bay Packers	(3) 1995-1997	(2-1) L, W, W
Miami Dolphins	(3) 1971-1973	(3-0) W, W, W
Pittsburgh Steelers	(3) 1974-1976	(2-1) W, W, L
San Francisco 49ers	(3) 1992-1994	(1-2) L, L, W
San Francisco 49ers	(3) 1988-1990	(2-1) Ŵ, W, L
St. Louis Rams	(3) 1974-1976	Č(Ó-3) L, L, L

#### ALL-TIME SUPER BOWL BERTHS

New England advanced to its eighth Super Bowl in franchise history in 2014, a total that is tied with Dallas, Denver and Pittsburgh for the most Super Bowl berths.

TEAM	S	U	P	EI	R	В	0	V	VI	LS
New England Patriots										.8
Dallas Cowboys										
Denver Broncos										
Pittsburgh Steelers										
San Francisco 49ers										
GB, NYG, OAK, WAS, MIA										5





The Patriots Football Network (PFN) is the full portfolio of media offerings from the three-time Super Bowl Champion New England Patriots. PFN provides Patriots content produced both in-house and with media partners spanning print, television, radio and the Internet.

#### PATRIOTS ALL ACCESS

The Emmy Award-winning "Patriots All-Access" airs weekly throughout the season on WBZ-TV Channel 4 in Boston and regional affiliates in Hartford, Providence and Springfield, MA, Burlington, VT Portland and Bangor ME. "Patriots All-Access" features exclusive behind-the-scenes access and in-depth weekly features on Patriots players and personnel. Hosted by WBZ's Steve Burton, the show features weekly sit-downs with Bill Belichick including the popular "Belestrator" segment where the coach breaks down upcoming opponents with Scott Zolak. The program airs Fridays from 7 p.m.-8 p.m. on WBZ-TV and Sunday from 9 a.m.-10 a.m. on myTV38 in Boston. Check local listings for airtime.



"Patriots All-Access" airs Fridays from 7-8 p.m. on WBZ-TV and Sunday from 9-10 a.m. on myTV38 in Boston. Check local listings for airtime. Check your local listings for airtime.

TOTALLY PATRIOTS



Totally Patriots is a unique, one-of-a-kind Patriots show aimed for the next generation of Patriots fans. This weekly, youth-oriented football show allows school-aged fans unprecedented access to their favorite players, enabling them to ask questions in a relaxed informal setting.

#### PATRIOTS TODAY AND PATRIOTS THIS WEEK

#### PATRIOTS TODAY: Available daily at Patriots.com.

PATRIOTS THIS Week: Insider information. Passionate debate. Timely analysis. That's what "Patriots This Week" delivers. The show, hosted by Bob Socci with former Patriots Scott Zolak and Matt Chatham, is a fastpaced, half-hour of football talk. From breaking down the previous contest to game planning the next opponent, there's no better way to get ready for football than "Patriots This Week" - every Friday night at 10:30 p.m. on Comcast SportsNet

#### PATRIOTS.COM

#### NEWS

Patriots.com features daily updates and exclusive content from the writers of Patriots Football Weekly, offering everything from breaking news to player features and the popular "Ask PFW" postings.

#### VIDEO

The first professional sports team website to offer streaming video provides Patriots fans with a variety of exclusive video content. Visitors can choose their channel and watch exclusive video from news to cheerleaders. Patriots.com also features video of every Patriots press conference, including postgame press conferences and Coach Belichick's weekday media updates.

#### AUDIO

Patriots Web Radio programming is available exclusively on Patriots. com beginning at noon each day, Monday through Friday. Kicking off the programming lineup is PFW In Progress, a daily online program that features candid commentary from the writers of Patriots Football Weekly. Following PFW In Progress is Patriots Playbook, hosted by John Rooke, featuring items from around the NFL. Fantasy Football Champs and Football Nation round out the Patriots.com radio lineup. Patriots. com also offers streaming audio of every Patriots press conference, as well as archives of Patriots.com Radio shows and exclusive podcasts.

#### PATIROTS MONDAY ON WEEL

WEEI Sports Radio broadcasts Patriots Monday each week, offering fans unique insight and analysis from Coach Belichick and Tom Brady in addition to other Patriots players. WEEI will broadcast Patriots Monday live from Gillette Stadium each Monday, kicking off with Dennis & Callahan at 6 a.m.

#### PATRIOTS FRIDAY ON WAAF

WAAF broadcasts Patriots Friday each week, offering fans a look ahead at the weekend's game, match ups and rivalries. Various Patriots players will be featured on air.WAAF will broadcast Patriots Fridays each week throughout the season with Greg Hill from the Hill-Man Morning Radio Show.

#### 98.5 THE SPORTS HUB PATRIOTS **RADIO NETWORK**

98.5 The Sports Hub is the Patriots' flagship station, broadcasting every Patriots game across its FM radio network and featuring broadcasting duo Bob Socci and Scott Zolak. Three hours prior to kickoff, during halftime and after the game, Marc Bertrand and Chris Gasper will be serving up all the pregame and postgame news and notes, including live sound from the postgame press conferences.



FLAGSHIP STAT	rion
WBZ-FMBoston	98.5 FM
Massachuset	ts
	98.5 FM
WAQYSpringfield	102.1 FM
WBEC Pittsfield	1420 AM
WPKZFitchburg	1280 AM
WNAWNorth Adams	1230 AM
WBSM New Bedford	1420 AM
WPVQGreenfield	95.3 FM
WSARFall River	1480 AM
WWFX Worcester	100.1 FM
WXTK Hyannis	95.1 FM
WXTK Hyannis WMRC Milford	1490 AM
Maine	
WBLMPortland	102.9 FM
	985 FM

/EBB Augusta	98.5 FM
/EZQBangor	92.9 FM
/EGP Presque Isle	1390 AM

#### Connecticut

1080 AM
1350 AM
102.3 FM
1490 AM
940 AM

Vew	Ham	pshir	е

r

WHTK . . . . Rochester

FNQ	.Nashua 📩	106.3	FM
PKQ	.North Conway	103.7	FM
SAK	.Hampton	102.1	FM
SHK	.Portsmouth/Dove	r105.3	FM
NNH	.Concord	99.1	FΜ
LNH		98.3	FΜ
EMJ	.Laconia	1490	AM
inq	.Keene	98.7	FΜ
ХХК	.Lebanon	100.5	FM

#### Vermont

WCPVBurlington	101.3 FM			
WDVT Rutland	94.5 FM			
WIKE Newport	1490 AM			
WKVT Brattleboro	92.7 FM			
WRFK Barre/Montpelier				
WSTJ St. Johnsbury	/ 1340 AM			
Rhode Islan WPROProvidence WEANProvidence	d 630 AM 99.7 FM			
New York				
WINU Albany	104.9 FM			
WENUGlens Falls	1410 AM			

1280 AM