

NEW ENGLAND PATRIOTS

# 



AFC WILD CARD PLAYOFF
NEW ENGLAND PATRIOTS VS. TENNESSEE TITANS







## **TABLE OF CONTENTS**

IE	AM INFORMATION	
	Game Summary	3
	Broadcast Information	
	Media Schedule	3
	2019 Patriots Schedule	3
	2019 AFC East Standings	3
	2019 Regular-Season Statistics	
	2019 Player Participation	6
	2019 Game-By-Game Starters	7
	Rosters & Depth Chart	
	Matchup Notes	15
	What to Watch for in the Playoffs	
	Projected Contributors	
	Patriots Pro Bowlers	
IN	DIVIDUAL AND TEAM NOTES	
	Robert Kraft	25
	Patriots Playoff Notes	27
	Patriots Playoff Inside the Numbers	33
	Team & Individual Rankings	34
	Patriots Team Notes	
	Home Dominance	41
	Inside the Numbers	42
	Bill Belichick	43
	Tom Brady	46
	Tom Brady Playoff Notes	55
	Patriots Offensive Notes	57
	Patriots Defensive Notes	63
	Patriots Reference Notes	66
	Patriots Football Network	68

### **SECTION II**

2019 Patriots Stats Pack

### **SECTION III**

2019 Game Summaries



### **NEW ENGLAND PATRIOTS**

# GAMERELEASE

# AFC WILD CARD PLAYOFF NEW ENGLAND PATRIOTS VS. TENNESSEE TITANS



### **MEDIA SCHEDULE**

### **ALL TIMES ARE APPROXIMATE**

### **TUESDAY, DECEMBER 31**

**11:45 a.m.** Media workroom opens

**12:45 p.m.** Patriots head coach Bill Belichick

press availability

1:30 p.m. Media availability at practice Approximate time for player

availability (Patriots locker room)

### **WEDNESDAY, JANUARY 1**

11:30 a.m.
12:30 p.m.
4 p.m.
Media availability at practice
Approximate time for player
availability (Patriots locker room)

### **THURSDAY, JANUARY 2**

**10 a.m.** Media workroom opens

11 a.m. Patriots head coach Bill Belichick

press availability

11:55 a.m. Media availability at practice
1:40 p.m. Approximate time for player

availability (Patriots locker room)

### FRIDAY, JANUARY 3 No media availability

### **SATURDAY, JANUARY 4**

8:15 p.m. Patriots vs. Tennessee Titans

### **2019 PATRIOTS SCHEDULE**

### REGULAR SEASON (12-4)

Sun., Sept. 8		Pittsburgh	33-3	W
Sun, Sept. 15	at	Miami	43-0	W
Sun., Sept. 22		N.Y. Jets	30-14	W
Sun., Sept. 29	at	Buffalo	16-10	W
Sun., Oct. 6	at	Washington	33-7	W
Thu., Oct. 10		N.Y. Giants	35-14	W
Mon., Oct. 21	at	N.Y. Jets	33-0	W
Sun., Oct. 27		Cleveland	27-13	W
Sun., Nov. 3	at	Baltimore	20-37	L
Sun., Nov. 10		BYE WEEK		
Sun., Nov. 17	at	Philadelphia	17-10	W
Sun., Nov. 24		Dallas	13-9	W
Sun., Dec. 1	at	Houston	22-28	L
Sun., Dec. 8		Kansas City	16-23	L
Sun., Dec. 15	at	Cincinnati	34-13	W
Sat., Dec. 21		Buffalo	24-17	W
Sun., Dec. 29		Miami	24-27	L

### **2019 AFC EAST STANDINGS**

TEAM	W	L	T	PCT.	PF	PA
Z NEW ENGLAND	12	4	0	.750	420	225
Y Buffalo Bills	10	6	0	.625	314	259
New York Jets	7	9	0	.438	276	359
Miami Dolphine	5	11	Ω	313	306	191

Z--: Clinched Division

Y--: Clinched Playoff Berth

### **GAME SUMMARY**

### **NEW ENGLAND PATRIOTS (12-4) VS. TENNESSEE TITANS (9-7)**

Saturday, Jan. 4 • Gillette Stadium (65,878) • 8:15 p.m. ET

The New England Patriots finished as the third seed in the AFC Playoff Field following a 12-4 finish in the 2019 regular season. New England has now qualified for the playoffs for the 27th time in franchise history (21 under Robert Kraft), the 17th time under head coach Bill Belichick and for the 11th consecutive season overall. The Patriots will host the Tennessee Titans in the first round of the playoffs. It will mark the fourth time the two teams have met in the postseason and the first postseason meeting since New England beat Tennessee, 35-14, in an AFC Divisional Playoff game at Gillette Stadium on Jan. 13, 2018.

### **BROADCAST INFORMATION**

**TELEVISION:** This week's game will be broadcast by **CBS** and can be seen locally on **WBZ-TV Channel 4. Jim Nantz** will handle play-by-play duties with **Tony Romo** as the color analyst. **Tracy Wolfson** will work from the sidelines. The game will be produced by **Jim Rikhoff** and directed by **Mike Arnold**.

**NATIONAL RADIO:** Saturday's game will be broadcast to a national audience on **Westwood One. Mike Tirico** will call the game with **Tony Boselli** providing analysis. **Laura Okmin** will report from the sidelines.

**LOCAL RADIO:** 98.5 The Sports Hub is the flagship station for the Patriots Radio Network. A complete listing of the network's 38 stations can be found in this press release. Play-by-play broadcaster **Bob Socci** will call the action along with former Patriots quarterback **Scott Zolak**, who will provide color analysis. The games are produced by **Marc Cappello**.

### **CONTINUED PLAYOFF ADVANCEMENT**

The New England Patriots have won at least one playoff game for eight consecutive seasons, dating back to the 2011 season.

### TEAMS TO WIN AT LEAST ONE PLAYOFF GAME IN CONSECUTIVE SEASONS

Team	Years	Consec. Seasons	Wins
New England	2011-18	8	16
Dallas	1991-96	6	12
Seattle	2012-16	5	8
New England	2003-07	5	11
Baltimore	2008-12	5	9
Philadelphia	2000-04	5	7
Green Bay	1993-97	5	9
Oakland	1973-77	5	7

### **PLAYOFF HIGHLIGHTS**

**PAGE 15:** New England Patriots vs. Tennessee Titans matchup notes

**PAGE 18:** What to look for in the playoffs **PAGE 27:** New England Patriots playoff notes

PAGE 33: Patriots playoff Inside the Numbers

### **MEDIA CONTACTS**

Stacey James, Vice President of Media Relations, staceyj@patriots.com, 508-326-6868

Aaron Salkin, Director of Media Relations, aarons@patriots.com, 508-326-6870

Michael Jurovaty, Asst. Director of Media Relations, mjurovaty@patriots.com, 508-326-6187

Anne Noland, Communications Strategist, annen@patriots.com, 508-431-7773



# **2019 FINAL REGULAR SEASON OFFENSIVE STATISTICS**

WON 12, LOST 4				* RUSHING	No	. Yds	Avg	Long TD
09/08 W 33- 3	Pittsk	ourgh	65,878	Michel	247	912	3.7	26 7
09/15 W 43- 0	at Mia			Burkhead	65	302	4.6	33t 3
09/22 W 30-14	N.Y.	Jets	65,878	White	67	263	3.9	32 1
09/29 W 16-10	at Buf	falo	70,317	Bolden	15	68	4.5	21 3
10/06 W 33- 7		shington	76,483		5	49	9.8	18 0
10/10 W 35-14	N.Y. G		65,878		26	34	1.3	17 3
10/21 W 33- 0	at N.Y	. Jets	78,523	Edelman	8	27	3.4	9 0
10/27 W 27-13	Clevel	and		Dorsett	3	21	7.0	9 0
11/03 L 20-37	at Bal	ltimore	71,157	Harris	4	12	3.0	13 0
11/17 W 17-10	at Phi	lladelphia	69,796	Sanu LG	3	11	3.7	8 0
11/24 W 13- 9	Dallas	3	65,878	Sanu TM	1	8	8.0	8 0
12/01 L 22-28	at Hou	iston	72,025	Brown	1	5	5.0	5 0
12/08 L 16-23	Kansas	City	65,878	Develin	2	3	1.5	2 0
12/15 W 34-13	at Cir	ncinnati	57,066	Gordon TM	1	1	1.0	1 0
12/21 W 24-17	Buffal	.0	65,878	Stidham	2	-2	-1.0	-1 0
12/29 L 24-27	Miami		65,878	TEAM	447	1703	3.8	33t 17
	N	I.E.	Opp.	OPPONENTS	365	1528	4.2	65t 7
TOTAL FIRST DOWN:	S	338	261	* RECEIVING	No	. Yds	Avg	Long TD
Rushing		110	72	Edelman	100	1117	11.2	44 6
Passing		197	150	White	72	645	9.0	59 5
Penalty		31	39	Sanu LG	59	520	8.8	28 2
3rd Down: Made	/ A + +	87/227	47/195	Sanu TM	26	207	8.0	22 1
3rd Down Pct.	/ALL	38.3	24.1	Dorsett	29	397	13.7	58t 5
4th Down: Made	/ 7\ + +	6/15	8/22	Burkhead	27	279	10.3	32 0
4th Down Pct.	, ALL	40.0	36.4	Meyers	26	359	13.8	35 0
POSSESSION AVG.		31:42	28:18	Gordon TM	20	287	14.4	44 1
TOTAL NET YARDS		5664	4414	Watson IM	17	173	10.2	26 0
Avg. Per Game		354.0	275.9	LaCosse	13	131	10.2	24 1
Total Plays		1095	948	Harry	13	105	8.8	18 2
Avg. Per Play		5.2	948	Michel	12	94	7.8	19 0
	c	1703	1528	Michel Bolden	9	111	12.3	19 U 29t 1
NET YARDS RUSHING	G				9			
Avg. Per Game		106.4	95.5	Izzo Brown	6	114 56	19.0	41 1
Total Rushes	_	447	365		4 2	56 34	14.0	20t 1 29 0
NET YARDS PASSING	G	3961	2886	Olszewski			17.0	
Avg. Per Game		247.6	180.4	E. Roberts	1	38	38.0	38t 1
Sacked/Yards L	ost	28/192	47/328	Johnson	1	5	5.0	5 0
Gross Yards		4153	3214	Tomlinson TM	1	1	1.0	1 0
Att./Completion		520/378	536/303	TEAM		4153	11.0	59 25
Completion Pct		61.0	56.5	OPPONENTS		3214	10.6	64t 13
Had Intercepte	d	9	25	* INTERCEPTIONS		Yds		Long TD
PUNTS/AVERAGE		81/44.9	90/42.8	Gilmore	6	126	21.0	64t 2
NET PUNTING AVG.		81/41.3	90/39.5	D. McCourty	5	49	9.8	24 0
PENALTIES/YARDS		94/828	107/920	Jackson	5	39	7.8	19 0
FUMBLES/BALL LOS'	T	13/6	26/11	Collins	3	85	28.3	69t 1
TOUCHDOWNS								
		49	25	Harmon	2	27	13.5	27 0
Rushing		17	7	J. McCourty	2 1	16	16.0	16 0
		17 25			2			
Rushing		17	7	J. McCourty	2 1	16	16.0	16 0 6 0 5 0
Rushing Passing	DS (	17 25 7 <b>Q1 Q2 Q3</b>	7 13 5 <b>Q4 OT PTS</b>	J. McCourty Simon Guy T. Brooks	2 1 1 1 1	16 6	16.0	16 0 6 0 5 0 0 0
Rushing Passing Returns * SCORE BY PERIO	<mark>DS (</mark>	17 25 7 <b>Q1 Q2 Q3</b>	7 13 5 <b>Q4 OT PTS</b> 98 0 420	J. McCourty Simon Guy T. Brooks TEAM	2 1 1 1	16 6 5	16.0 6.0 5.0	16 0 6 0 5 0
Rushing Passing Returns * SCORE BY PERIO	11	17 25 7 <b>Q1 Q2 Q3</b>	7 13 5 <b>Q4 OT PTS</b> 98 0 420	J. McCourty Simon Guy T. Brooks	2 1 1 1 1	16 6 5 0	16.0 6.0 5.0 0.0	16 0 6 0 5 0 0 0
Rushing Passing Returns * SCORE BY PERIO TEAM OPPONENTS	11	17 25 7 21 Q2 Q3 .8 97 107 16 82 51	7 13 5 <b>Q4 OT PTS</b> 98 0 420	J. McCourty Simon Guy T. Brooks TEAM	2 1 1 1 1 25 9	16 6 5 0 353 211	16.0 6.0 5.0 0.0 14.1	16 0 6 0 5 0 0 0 69t 3
Rushing Passing Returns * SCORE BY PERIO TEAM OPPONENTS * SCORING T	11 4	17 25 7 21 Q2 Q3 .8 97 107 !6 82 51 a-Rt K-PAT	7 13 5 <b>Q4 OT PTS</b> 98 0 420 46 0 225 <b>FG S PTS</b>	J. McCourty Simon Guy T. Brooks TEAM OPPONENTS	2 1 1 1 25 9 <b>No. Yds</b>	16 6 5 0 353 211	16.0 6.0 5.0 0.0 14.1 23.4	16 0 6 0 5 0 0 0 69t 3 62 2
Rushing Passing Returns * SCORE BY PERIO TEAM OPPONENTS * SCORING T Folk	11 4 <b>D-Ru-P</b> a	17 25 7 21 Q2 Q3 8 97 107 16 82 51 a-Rt K-PAT 0 0 12/12	7 13 5 7 7 7 7 7 7 7 7 7 7 7 7 7 7 7 7 7 7	J. McCourty Simon Guy T. Brooks TEAM OPPONENTS * PUNTING	2 1 1 1 25 9 <b>No. Yds</b>	16 6 5 0 353 211 <b>Avg</b> 1	16.0 6.0 5.0 0.0 14.1 23.4 Net TB	16 0 6 0 5 0 0 0 69t 3 62 2 In Lg B
Rushing Passing Returns  * SCORE BY PERIO TEAM OPPONENTS  * SCORING T Folk Michel	11 4 <b>D-Ru-Pa</b> 0 0 0	17 25 7 21 Q2 Q3 8 97 107 16 82 51 a-Rt K-PAT 0 0 12/12 0 0	7 13 5 7 7 7 7 7 7 7 7 7 7 7 7 7 7 7 7 7 7	J. McCourty Simon Guy T. Brooks TEAM OPPONENTS * PUNTING Bailey	2 1 1 1 1 25 9 No. Yds 81 3638 44	16 6 5 0 353 211 <b>Avg</b> 1 1.9 41	16.0 6.0 5.0 0.0 14.1 23.4 Net TB 3 6	16 0 0 5 0 0 69t 3 62 2 1n Lg B 36 65 0
Rushing Passing Returns * SCORE BY PERIO TEAM OPPONENTS * SCORING T Folk Michel Edelman	11 4 <b>D-Ru-Pa</b> 0 0 0 7 7 0	17 25 7 21 Q2 Q3 8 97 107 16 82 51 a-Rt K-PAT 0 0 12/12 0 0 5 0	7	J. McCourty Simon Guy T. Brooks TEAM OPPONENTS PUNTING Bailey TEAM	2 1 1 1 1 1 2 5 9 No. Yds 81 3638 44 81 3638 44 90 3848 42	16 6 5 0 353 211 <b>Avg</b> 1 1.9 41 2.8 39	16.0 6.0 5.0 0.0 14.1 23.4 Net TB .3 6 .3 6	16 0 6 0 5 0 0 0 69t 3 62 2  In Lg B 36 65 0 36 65 0 29 63 4
Rushing Passing Returns * SCORE BY PERIO TEAM OPPONENTS * SCORING T Folk Michel Edelman White	11 <b>D-Ru-Pa</b> 0 0 0 7 7 0 6 0 6	17 25 7 21	7	J. McCourty Simon Guy T. Brooks TEAM OPPONENTS * PUNTING Bailey TEAM OPPONENTS * PUNT RETURNS	2 1 1 1 1 25 9 No. Yds 81 3638 44 81 3638 44 90 3848 42 Ret FC	16 6 5 0 353 211 <b>Avg</b> 1 1.9 41 1.9 41 2.8 39	16.0 6.0 5.0 0.0 14.1 23.4 Net TB 3 6 3 6 9.5 3	16 0 6 0 5 0 0 0 69t 3 62 2 In Lg B 36 65 0 36 65 0 29 63 4 Long TD
Rushing Passing Returns * SCORE BY PERIO TEAM OPPONENTS * SCORING T Folk Michel Edelman White Gostkowski	11 <b>D-Ru-Pa</b> 0 0 0 7 7 0 6 0 6 6 1 5	17 25 7 7 21 Q2 Q3 8 97 107 8 8 2 51 8 F-PAT 0 0 12/12 0 5 0 0 0 11/15	7 13 5 5 5 5 5 5 5 5 5 5 5 5 5 5 5 5 5 5	J. McCourty Simon Guy T. Brooks TEAM OPPONENTS PUNTING Bailey TEAM OPPONENTS	2 1 1 1 1 1 2 5 9 No. Yds 81 3638 44 81 3638 44 90 3848 42	16 6 5 0 353 211 <b>Avg</b> 1 1.9 41 1.9 41 2.8 39 <b>C</b> Yds	16.0 6.0 5.0 0.0 14.1 23.4 Net TB 3 6 3 6 3 6 3 6 3 6 5 3	16 0 6 0 5 0 0 0 69t 3 62 2 In Lg B 36 65 0 36 65 0 29 63 4 Long TD 22 0
Rushing Passing Returns  * SCORE BY PERIO TEAM OPPONENTS  * SCORING T Folk Michel Edelman White Gostkowski	D-Ru-Pa 0 0 0 7 7 0 6 0 6 6 1 5	17 25 7 21	7 13 5 5 5 5 5 5 5 5 5 5 5 5 5 5 5 5 5 5	J. McCourty Simon Guy T. Brooks TEAM OPPONENTS * PUNTING Bailey TEAM OPPONENTS * * PUNT RETURNS Olszewski	2 1 1 1 1 25 9 No. Yds 81 3638 44 81 3638 44 90 3848 42 Ret F(	16 6 5 0 353 211 Avg 1 1.9 41 1.9 41 2.8 39 C Yds 5 179 9 56	16.0 6.0 5.0 0.0 14.1 23.4 Net TB 3 63 65 3 8 Avg	16 0 6 0 5 0 0 0 69t 3 62 2 In Lg E 36 65 0 29 63 4 Long TD 22 0 114 0
Rushing Passing Returns * SCORE BY PERIO TEAM OPPONENTS * SCORING T Folk Michel Edelman White Gostkowski Dorsett Nugent	D-Ru-Pa 0 0 0 7 7 0 6 0 6 6 1 5 0 0 0	17 25 7 7 21 Q2 Q3 8.8 97 107 16 82 51 8-PAT 0 12/12 0 0 0 5 0 0 0 0 11/15 0 0 0 0 15/16 0 0 0 15/16	T	J. McCourty Simon Guy T. Brooks TEAM OPPONENTS  * PUNTING Bailey TEAM OPPONENTS  * PUNT RETURNS Olszewski Sanu LG	2 1 1 1 1 25 9 No. Yds . 81 3638 44 90 3848 42 Ret F( 20 F(	16 6 5 0 353 211 <b>Avg</b> 1 1.9 41 1.9 41 2.8 39 5 <b>Yds</b> 5 179 9 56	16.0 6.0 5.0 0.0 14.1 23.4 Net TB 3 6 6.5 3 8 Avg 9 9.0 6 5.6 6 6.0	16 0 6 0 5 0 0 0 69t 3 62 2 In Lg B 36 65 0 36 65 0 29 63 4 Lorg TD 22 0 114 0
Rushing Passing Returns * SCORE BY PERIO TEAM OPPONENTS * SCORING T Folk Michel Edelman White Gostkowski Dorsett Nugent Bolden	D-Ru-Pa 0 0 0 7 7 0 6 0 6 6 1 5 0 0 0 5 0 5	17 25 7 21	T	J. McCourty Simon Guy T. Brooks TEAM OPPONENTS  * PUNTING Bailey TEAM OPPONENTS  * PUNT RETURNS Olszewski Sanu LG Sanu LG Sanu TM Burkhead	2 1 1 1 1 1 25 9	16 6 5 0 353 211 <b>Avg</b> 1 1.9 41 1.9 41 1.9 41 2.8 39 5 <b>Yds</b> 5 179 9 54	16.0 6.0 5.0 0.0 14.1 23.4 Net TB 3 6 0.5 3 8 Avg 5 5.6 6 6.0	16 0 6 0 5 0 0 0 69t 3 62 2 In Lg B 36 65 0 29 63 4 Long TD 22 0 14 0 14 0
Rushing Passing Returns * SCORE BY PERIO TEAM OPPONENTS * SCORING T Folk Michel Edelman White Gostkowski Dorsett Nugent Bolden Brady	11 D-Ru-Pa 0 0 0 7 7 0 6 0 6 6 1 5 0 0 0 5 0 5 0 0 0 4 3 1 3 3 0	17 25 7 21	7 13 5 5 5 5 5 5 5 5 5 5 5 5 5 5 5 5 5 5	J. McCourty Simon Guy T. Brooks TEAM OPPONENTS * PUNTING Bailey TEAM OPPONENTS * PUNT RETURNS Olszewski Sanu LG Sanu TM	2 1 1 1 1 25 9 No. Yds 81 3638 44 90 3848 42  Ret F 20 16 10 9 9 9 0 0 1 29 26	16 6 5 0 353 211 <b>Avg</b> 1 1.9 41 1.9 41 1.9 56 <b>Yds</b> 5 175 9 54 9 54 9 54	16.0 6.0 5.0 0.0 14.1 23.4 Net TB 3 6 0.5 3 8 Avg 9 9.0 6 6.0 6 5.6 8 8.0	16 0 6 0 5 0 0 0 69t 3 62 2 In Lg B 36 65 0 29 63 4 Long TD 22 0 14 0
Rushing Passing Returns * SCORE BY PERIO TEAM OPPONENTS * SCORING T Folk Michel Edelman White Gostkowski Dorsett Nugent Bolden Brady Burkhead	D-Ru-Pa 0 0 0 0 7 7 0 6 0 6 6 1 5 0 0 0 0 0 0 4 3 1 3 3 0	17 25 7 21	T	J. McCourty Simon Guy T. Brooks TEAM OPPONENTS FUNTING Bailey TEAM OPPONENTS FUNT RETURNS Olszewski Sanu LG Sanu TM Burkhead TEAM OPPONENTS	2 1 1 1 1 25 9 No. Yds 81 3638 44 81 3638 44 90 3848 42 Ret F6 20 16 10 9 9 9 0 1 29 9 28 16	16 6 5 0 353 211 Avg 1 1.9 41 1.9 41 1.9 41 2.8 39 C Yds 56 9 56 9 54 1.9 56 9 53 1.9 56 9 53 1.9 56 1.9 56 1.0 5	16.0 6.0 5.0 0.0 14.1 23.4 Net TB 3 6 3 6 3 6 5 3 8 Avg 9 9.0 6 5.6 6 6.0 95 3	16 0 6 0 5 0 0 0 69t 3 62 2 2 In Lg B 36 65 0 36 65 0 29 63 4 Long TD 14 0 14 0 14 0 17 0
Rushing Passing Returns * SCORE BY PERIO TEAM OPPONENTS * SCORING T Folk Michel Edelman White Gostkowski Dorsett Nugent Bolden Brady Burkhead Gilmore	11 D-Ru-Pa 0 0 0 7 7 0 6 0 6 6 1 5 0 0 0 5 0 5 0 0 0 4 3 1 3 3 0	17 25 7 21 Q2 Q3 8 97 107 86 82 51 1	T	J. McCourty Simon Guy T. Brooks TEAM OPPONENTS * PUNTING Bailey TEAM OPPONENTS * PUNT RETURNS Olszewski Sanu LG Sanu TM Burkhead TEAM	2 1 1 1 1 1 1 2 5 9	16 5 0 353 211 Avg 1 1.9 41 1.9 41 1.9 41 1.9 41 1.9 41 1.9 56 5 179 6 56 6 233 8 175 Yds	16.0 6.0 5.0 0.0 14.1 23.4 Net TB 3 6 6.3 6 9.5 3 8 Avg 6 6.0 6 6.0 6 6.0 6 6.0 6 6.0	16 0 6 0 5 0 0 0 69t 3 62 2 In Lg B 36 65 0 36 65 0 29 63 4 Long TD 14 0 14 0 14 0 12 0 17 0 oon
Rushing Passing Returns * SCORE BY PERIO TEAM OPPONENTS * SCORING T Folk Michel Edelman White Gostkowski Dorsett Nugent Bolden Brady Burkhead Gilmore Harry	111 4 D-Ru-Ps 0 0 0 0 6 0 6 6 1 5 0 0 0 0 5 0 5 0 0 0 0 4 3 1 3 1 3 3 0 3 3 3 0 2 0 0 2 0 2	17 25 7 21	T	J. McCourty Simon Guy T. Brooks TEAM OPPONENTS  * PUNTING Bailey TEAM OPPONENTS  * PUNT RETURNS Olszewski Sanu LG Sanu LG Sanu LG Sanu LG Burkhead TEAM OPPONENTS  * KICKOFF RETUR Bolden	2 1 1 1 1 1 1 25 9 9 1 1 1 1 1 1 1 1 1 1 1 1 1 1 1 1 1	16 6 5 0 353 211 Avg 1 1.9 41 1.9 41 1.9 41 1.9 41 1.9 41 1.9 41 1.9 41 1.9 41 1.9 41 1.9 43 1.9 43	16.0 6.0 5.0 0.0 14.1 23.4 Net TB 3 6 3.5 3 8 Avg 9 9.0 6 6.0 6 6.3 Avg I 22.4	16 0 0 6 0 0 0 0 0 0 69t 3 62 2 2 1
Rushing Passing Returns * SCORE BY PERIO TEAM OPPONENTS * SCORING T Folk Michel Edelman White Gostkowski Dorsett Nugent Bolden Brady Burkhead Gilmore Harry Sanu LG	111 4 D-Ru-Pa 0 0 0 0 6 0 6 6 1 5 0 0 0 0 5 0 0 0 4 3 1 3 3 0 4 3 1 3 3 0 2 0 0 2 2 0 2 2 0 2	17 25 7 21	7 13 5 5 5 5 5 5 5 5 5 5 5 5 5 5 5 5 5 5	J. McCourty Simon Guy T. Brooks TEAM OPPONENTS * PUNTING Bailey TEAM OPPONENTS * FUNT RETURNS Olszewski Sanu LG Sanu TM Burkhead TEAM OPPONENTS * KICKOFF RETUR Bolden White	2 1 1 1 1 1 1 25 9	16 6 5 0 353 211 Avg 1 1.9 41 1.9 41 1.9 41 1.9 41 1.9 41 1.9 54 0 54 0 54 0 54 1.9 54 1.9 54 1.9 54 1.9 54 1.9 54 1.9 55 1.9	16.0 6.0 5.0 0.0 14.1 23.4 Net TB 3 6 6.5 3 8 Avg 0 9.0 6.6.0 6.6.3 Avg I 22.4	16 0 0 6 0 0 0 0 0 0 0 0 0 0 0 0 0 0 0 0
Rushing Passing Returns * SCORE BY PERIO TEAM OPPONENTS * SCORING T Folk Michel Edelman White Gostkowski Dorsett Nugent Bolden Brady Burkhead Gilmore Harry Sanu LG Sanu TM	D-Ru-Pe  0 0 0 0  7 7 0  6 0 6 1 5  0 0 0 0  5 0 5  0 0 0  4 3 1  3 3 0  2 0 0  2 2 0 2  2 2 0 2	17 25 7 21 Q2 Q3 8 97 107 66 82 51 3-Rt K-PAT 0 0 12/12 0 0 0 0 11/15 0 0 0 0 15/16 0 0 0 0 0 0 0 15/16 0	Table   Tabl	J. McCourty Simon Guy T. Brooks TEAM OPPONENTS * PUNTING Bailey TEAM OPPONENTS * PUNT RETURNS Olszewski Sanu LG Sanu TM Burkhead TEAM OPPONENTS * KICKOFF RETURNS Bolden White Edelman	2 1 1 1 1 1 25 9 No. Yds 81 3638 44 81 3638 44 81 3638 44 90 3848 42 Ret FC 20 16 10 9 9 9 9 9 9 9 9 9 9 9 9 9 9 9 9 9 9	16 6 5 0 353 211 <b>Avg</b> 1 1.9 41 1.9 41 2.8 39 <b>C Yds</b> 5 179 6 56 6 233 8 175 <b>Yds</b> 515 515 41	16.0 6.0 5.0 0.0 14.1 23.4 Net TB 3 6 6.3 5 Avg 6.5 6.6 6.6 6.0 6.6 6.0 6.6 6.3 Avg I 22.4 20.5 19.0	16 0 6 0 0 0 0 69t 3 62 2 <b>In Lq E</b> 36 65 0 36 65 0 29 63 4 <b>Long TD</b> 22 0 14 0 14 0 17 0 17 0 38 0 20 0 38 0 21 0
Rushing Passing Returns * SCORE BY PERIO TEAM OPPONENTS * SCORING T Folk Michel Edelman White Gostkowski Dorsett Nugent Bolden Brady Burkhead Gilmore Harry Sanu LG Sanu TM Brown	11 20 D-Ru-Pa 7 7 0 6 0 6 6 1 5 0 0 0 5 0 0 0 5 0 0 0 4 3 1 3 3 0 3 3 0 2 0 0 2 2 0 2 1 0 1 1 0 1 1 0 1	17 25 7 21 Q2 Q3 8 97 107 16 82 51 0 0 12/12 0 0 0 12/12 0 0 0 11/15 0 0 0 15/16 0 0 0 0 15/16 0 0 0 0 15/16 0 0 0 0 0 0 0 0 0 0 0 0 0 0 0 0 0 0 0	Table   Tabl	J. McCourty Simon Guy T. Brooks TEAM OPPONENTS  * PUNTING Bailey TEAM OPPONENTS  * FUNT RETURNS Olszewski Sanu LG Sanu LG Sanu LG Sanu LG Sanu LG Burkhead TEAM OPPONENTS  * KICKOFF RETUR Bolden White Edelman TEAM	2 1 1 1 1 1 1 25 9 No. Yds . 81 3638 44 81 3638 44 90 3848 42 Ret FV 20 16 10 9 9 0 1 29 26 28 18 RNS No. 23 2 1 26	16 6 5 0 353 211 <b>Avg</b> 1 1.9 41 1.9 41 1.9 56 5 179 9 56 0 56 0 54 0 56 175 175 175 175 175 175 175 175 175 175	16.0 6.0 5.0 0.0 14.1 23.4 6.3 6.3 6.5 6.5 6.6 6.0 6.6 6.0 6.6 7 8 8.0 7 8 8 8 0 22.4 20.5	16 0 0 6 0 0 0 0 0 0 0 0 0 0 0 0 0 0 0 0
Rushing Passing Returns * SCORE BY PERIO TEAM OPPONENTS * SCORING T Folk Michel Edelman White Gostkowski Dorsett Nugent Bolden Brady Burkhead Gilmore Harry Sanu LG Sanu TM Brown Collins	D-Ru-Pa D-Ru-Pa O C O C O C O C O C O C O C O C O C O C	17 25 7 21	7 13 5 5 5 5 5 5 5 5 5 5 5 5 5 5 5 5 5 5	J. McCourty Simon Guy T. Brooks TEAM OPPONENTS  * PUNTING Bailey TEAM OPPONENTS  * PUNT RETURNS Olszewski Sanu LG Sanu TM Burkhead TEAM OPPONENTS  * KICKOFF RETUF Bolden White Edelman TEAM OPPONENTS	2 1 1 1 1 1 1 25 9	16 6 5 0 353 211 <b>Avg</b> 1 1.9 41 2.8 39 <b>C</b> Yds 5 6 179 6 233 8 175 <b>Yds</b> 5 41 19 575 607	16.0 6.0 5.0 0.0 14.1 23.4 1.3 6.3 6.3 6.5 6.5 6.6 6.0 6.6 6.6 8.0 6.6 6.3 22.4 20.5 19.0 22.1 20.9	16 0 0 6 0 0 0 0 0 0 0 0 0 0 0 0 0 0 0 0
Rushing Passing Returns * SCORE BY PERIO TEAM OPPONENTS * SCORING T Folk Michel Edelman White Gostkowski Dorsett Nugent Bolden Brady Burkhead Gilmore Harry Sanu LG Sanu TM Brown Collins Gordon TM	11 4 D-Ru-Pe 0 0 0 0 7 7 7 0 6 0 6 6 1 5 0 0 0 0 5 0 0 0 4 3 1 3 3 3 0 4 3 3 3 2 0 0 2 2 0 2 2 0 2 1 0 1 1 0 0 1 1 0 0 1 1 0 0 0	17 25 7 21 Q2 Q3 8 97 107 16 82 51 1	Table   Tabl	J. McCourty Simon Guy T. Brooks TEAM OPPONENTS FUNTING Bailey TEAM OPPONENTS FUNT RETURNS Olszewski Sanu LG Sanu TM Burkhead TEAM OPPONENTS KICKOFF RETUR Bolden White Edelman TEAM OPPONENTS FIELD GOALS	2 1 1 1 1 1 1 25 9	16 6 5 0 353 211 1.9 41	16.0 6.0 5.0 0.0 14.1 23.4 Net TB .3 6 .3 6 .5 3 8 Avg .6 9.0 6 6.3 7 Avg I 22.4 20.5 19.0 22.1 20.9	16 0 0 6 0 0 0 0 0 0 0 0 0 0 0 0 0 0 0 0
Rushing Passing Returns * SCORE BY PERIO TEAM OPPONENTS * SCORING T Folk Michel Edelman White Gostkowski Dorsett Nugent Bolden Brady Burkhead Gilmore Harry Sanu LG Sanu TM Brown Collins Gordon TM Hightower	11 4 D-Ru-Pe 0 0 0 0 7 7 7 0 6 0 6 6 1 5 0 0 0 5 0 0 0 5 0 0 0 3 1 3 3 3 0 2 0 0 2 2 0 2 2 0 2 2 1 0 1 1 0 0 1 1 0 0 1 1 0 0 0	17 25 7 21 Q2 Q3 8 97 107 86 82 51 1	T	J. McCourty Simon Guy T. Brooks TEAM OPPONENTS FUNTING Bailey TEAM OPPONENTS FUNT RETURNS Olszewski Sanu LG Sanu LG Sanu TM Burkhead TEAM OPPONENTS FKICKOFF RETURN Bolden White Edelman TEAM OPPONENTS FFILLD GOALS Folk	2 1 1 1 1 1 2 5 9	16 6 5 0 3533 211 19 41 19 575 607 607 6 5 3 3 175	16.0 6.0 5.0 0.0 14.1 23.4 6.3 6.5 9.5 9.0 6.6 6.6 6.6 6.6 6.6 7 8 8.0 7 8 8 8.0 7 8 8 8 9 9 9 9 9 9 9 9 9 9 9 9 9 9 9 9	16 0 6 0 0 0 0 0 69t 3 62 2 Tn Lg Eg 36 65 0 36 65 0 22 0 14 0 14 0 14 0 14 0 17 0 22 0 14 0 17 0 22 0 14 0 17 0 20 0 38 0 40 0 38 0 40 0
Rushing Passing Returns * SCORE BY PERIO TEAM OPPONENTS * SCORING T Folk Michel Edelman White Gostkowski Dorsett Nugent Bolden Brady Burkhead Gilmore Harry Sanu LG Sanu LG Sanu TM Brown Collins Gordon TM Hightower Izzo	D-Ru-Pa 0 0 0 0 7 7 7 0 6 6 1 5 0 0 0 0 5 0 5 0 0 0 4 3 3 3 0 2 2 0 2 2 0 2 2 0 2 1 1 0 1 1 0 0 1 1 0 0 1 1 0 0 1 1 0 1 1 0 1	17 25 7 21	Table   Tabl	J. McCourty Simon Guy T. Brooks TEAM OPPONENTS  * PUNTING Bailey TEAM OPPONENTS  * PUNT RETURNS Olszewski Sanu LG Sanu LG Sanu LG Burkhead TEAM OPPONENTS  * KICKOFF RETUR Bolden White Edelman TEAM OPPONENTS  * FIELD GOALS Folk Gostkowski	2 1 1 1 1 1 1 25 9 9 No. Yds . 81 3638 44 90 3848 42 Ret F( 20 16 29 26 28 16 No. 23 2 1 26 29 1 1 1 9 20 22 1 1 5 5 5 0 0 0 3 5 3 5 5 6 0 0 0 3 5 3 5 5 6 0 0 0 3 5 5 5 6 6 0 0 0 3 5 5 5 6 6 0 0 0 3 5 5 5 6 6 0 0 0 3 5 5 5 6 6 0 0 0 3 5 5 5 6 6 0 0 0 3 5 5 6 6 0 0 0 3 5 5 6 6 0 0 0 3 5 5 6 6 0 0 0 3 5 5 6 6 0 0 0 3 5 5 6 6 0 0 0 3 5 5 6 6 0 0 0 3 5 5 6 6 0 0 0 3 5 5 6 6 0 0 0 3 5 5 6 6 0 0 0 3 5 5 6 6 0 0 0 3 5 5 6 6 0 0 0 3 5 5 6 6 0 0 0 3 5 6 6 6 6 6 6 6 6 6 6 6 6 6 6 6 6 6 6	16 6 5 0 3353 211 14.9 41 14.9 41 14.9 41 14.9 41 14.9 41 14.9 41 15.9 41 15.9 41 15.9 41 15.9 41 15.9 41 15.9 41 15.9 41 15.9 55.8 51.5 51.5 51.5 51.5 51.5 51.5 51.5	16.0 6.0 5.0 0.0 14.1 23.4 6.3 6.3 6.5 6.5 6.6 6.0 6.6 6.0 6.6 7 8 8 0 9 0 1 22.4 20.5 1 9 0 22.1 20.9 33 4/3	16 0 0 6 0 0 0 0 0 0 0 0 0 0 0 0 0 0 0 0
Rushing Passing Returns  * SCORE BY PERIO TEAM OPPONENTS  * SCORING T Folk Michel Edelman White Gostkowski Dorsett Nugent Bolden Brady Burkhead Gilmore Harry Sanu LG Sanu TM Brown Collins Gordon TM Hightower Izzo LaCosse	D-Ru-Pe 0 0 0 0 0 7 7 7 0 6 0 6 6 1 5 0 0 0 0 5 0 0 0 4 3 3 3 0 4 3 3 0 2 0 0 2 0 0 2 1 0 1 1 0 1 1 0 0 1 1 0 0 1 1 0 0 1 1 0 0 1 1 0 1	17 25 7 21 Q2 Q3 8 97 107 16 82 51 3 RK F-PAT 0 0 12/12 0 0 0 0 11/15 0 0 0 0 15/16 0 0 0 0 2 2 0 0 0 0 0 0 1 0	Table   Tabl	J. McCourty Simon Guy T. Brooks TEAM OPPONENTS FUNTING Bailey TEAM OPPONENTS FUNT RETURNS Olszewski Sanu LG Sanu TM Burkhead TEAM OPPONENTS KICKOFF RETUR Bolden White Edelman TEAM OPPONENTS FIELD GOALS Folk Gostkowski Nugent	2 1 1 1 1 1 1 25 9    No. Yds 9    81 3638 44 81 3638 44 90 3848 42    Ret F	16 6 5 0 353 211 1.9 41	16.0 6.0 5.0 0.0 14.1 23.4 Net TB 3.6 3.5 8 Avg 9.0 6.6.3 6.6.3 Avg I 22.4 20.5 19.0 22.1 20.9 39.40-4 3 4/3 3 1/	16 0 0 6 0 0 0 0 0 0 0 0 0 0 0 0 0 0 0 0
Rushing Passing Returns * SCORE BY PERIO TEAM OPPONENTS * SCORING T Folk Michel Edelman White Gostkowski Dorsett Nugent Bolden Brady Burkhead Gilmore Harry Sanu LG Sanu TM Brown Collins Gordon TM Hightower Izzo LaCosse E. Roberts	D-Ru-Fe 0 0 0 0 7 7 0 6 1 5 0 0 0 6 4 3 1 3 3 0 4 3 1 3 3 0 2 0 2 1 0 1 1 0 1 1 0 1 1 0 1 1 0 1 1 0 1 1 0 1 1 0 1	17 25 7 21 Q2 Q3 8 97 107 66 82 51 3-Rt K-PAT 0 0 12/12 0 0 0 0 11/15 0 0 0 0 15/16 0 0 0 0 0 0 0 15/16 0	Table   Tabl	J. McCourty Simon Guy T. Brooks TEAM OPPONENTS FOUNTING Bailey TEAM OPPONENTS FOUNT RETURNS Olszewski Sanu LG Sanu LG Sanu LG Sanu LG White Belden White Edelman TEAM OPPONENTS FFIELD GOALS Folk Gostkowski Nugent Nugent Forbath TM	2 1 1 1 1 1 25 9    No. Yds 81 3638 44 81 3638 44 90 3848 42    Ret FC 20 16 10 9 9 9 10 10 10 10 10 10 10 10 10 10 10 10 10	16 6 5 0 3 353 3 175 41 1.9 41	16.0 6.0 6.0 0.0 14.1 23.4 8.3 6 9.5 9 9.0 5 6 6 6 6 6 6 8 8 0 6 6 6 7 1 9 1 9 1 9 1 9 1 9 1 9 1 9 1 9 1 9 1	16 0 0 6 0 0 0 0 0 0 0 0 0 0 0 0 0 0 0 0
Rushing Passing Returns * SCORE BY PERIO TEAM ODPPONENTS * SCORING T Folk Michel Edelman White Gostkowski Dorsett Nugent Bolden Brady Burkhead Gilmore Harry Sanu LG Sanu LG Sanu TM Brown Collins Gordon TM Hightower Izzo LaCosse E. Roberts Slater	D-Ru-Pa  0 0 0 0  7 7 0 0  6 1 5  0 0 0 0  5 0 5  0 0 0  4 3 1  3 3 0  2 0 0  2 0 0  2 1 0 1  1 0 0 1	17 25 7 21	Table   Tabl	J. McCourty Simon Guy T. Brooks TEAM OPPONENTS  * PUNTING Bailey TEAM OPPONENTS  * FUNT RETURNS Olszewski Sanu LG Sanu LG Sanu LG Sanu LG Burkhead TEAM OPPONENTS  * KICKOFF RETUR Bolden White Edelman TEAM OPPONENTS  * FIELD GOALS Folk Gostkowski Nugent Forbath TM TEAM	2 1 1 1 1 1 1 2 5 9 9	16 6 6 5 0 353 211 14.9 41 14.9 41 14.9 41 15.9 41 16.9 41 16.9 41 17.9 41 17.9 41 17.9 41 17.9 17.9 17.9 17.9 17.9 17.9 17.9 17.	16.0 6.0 5.0 0.0 14.1 23.4 6.3 6.3 6.5 6.5 6.6 6.0 6.6 6.0 6.6 7 8 8.0 7 8 8 8 9 9 0 2 2 1 9 0 2 1 9 0 1 9 1 9 0 7 9 5 7 1 9 7 9 7 9 7 7 9 7 7 9 7 7 7 7 7 7 7	16 0 0 6 0 0 0 0 0 0 0 0 0 0 0 0 0 0 0 0
Rushing Passing Returns  * SCORE BY PERIO TEAM OPPONENTS  * SCORING T Folk Michel Edelman White Gostkowski Dorsett Nugent Bolden Brady Burkhead Gilmore Harry Sanu LG Sanu TM Brown Collins Gordon TM Hightower Izzo LaCosse E. Roberts Slater Van Noy	D-Ru-Pe 0 0 0 0 0 7 7 7 0 6 0 6 1 5 0 0 0 0 5 0 0 0 4 3 1 3 3 3 0 2 0 0 2 0 0 0 2 1 0 1 1 0 1 1 0 0 1 1 0 0 1 1 0 0 1 1 0 0 1 1 0 0 1 1 0 0 1 1 0 0 1 1 0 0 1 1 0 0 1 1 0 0 1 1 0 0 1 1 0 0 1 1 0 0 0	17 25 7 21 Q2 Q3 8 97 107 16 82 51 3 Rt K-PAT 0 0 12/12 0 0 0 0 11/15 0 0 0 0 15/16 0 0 0 0 0 0 0 15/16 0 0 0 0 0 0 0 15/16 0	Table   Tabl	J. McCourty Simon Guy T. Brooks TEAM OPPONENTS FOUNTING Bailey TEAM OPPONENTS FOUNT RETURNS Olszewski Sanu LG Sanu LG Sanu LG Sanu LG White Belden White Edelman TEAM OPPONENTS FFIELD GOALS Folk Gostkowski Nugent Nugent Forbath TM	2 1 1 1 1 1 25 9    No. Yds 81 3638 44 81 3638 44 90 3848 42    Ret FC 20 16 10 9 9 9 10 10 10 10 10 10 10 10 10 10 10 10 10	16 6 6 5 0 353 211 14.9 41 14.9 41 14.9 41 15.9 41 16.9 41 16.9 41 17.9 41 17.9 41 17.9 41 17.9 17.9 17.9 17.9 17.9 17.9 17.9 17.	16.0 6.0 5.0 0.0 14.1 23.4 6.3 6.3 6.5 6.5 6.6 6.0 6.6 6.0 6.6 7 8 8.0 7 8 8 8 9 9 0 2 2 1 9 0 2 1 9 0 1 9 1 9 0 7 9 5 7 1 9 7 9 7 9 7 7 9 7 7 9 7 7 7 7 7 7 7	16 0 0 6 0 0 0 0 0 0 0 0 0 0 0 0 0 0 0 0
Rushing Passing Returns * SCORE BY PERIO TEAM OPPONENTS  * SCORING T Folk Michel Edelman White Gostkowski Dorsett Nugent Bolden Brady Burkhead Gilmore Harry Sanu LG Sanu TM Brown Collins Gordon TM Hightower Izzo LaCosse E. Roberts Slater Van Noy Winovich	D-Ru-Fe 0 0 0 0 7 7 0 6 1 5 0 0 0 0 7 7 0 6 1 5 0 0 0 0 4 3 1 3 3 3 0 2 0 2 0 2 1 0 1 1 0 1 1 0 1 1 0 1 1 0 1 1 0 0 1 0	17 25 7 21 Q2 Q3 8 8 97 107 8 6 82 51 3 - Ret K-PAT 0 0 12/12 0 0 0 0 11/15 0 0 0 15/16 0 0 0 0 0 15/16 0 0 0 0 0 0 0 1 1 0	7   13   5   5   5   5   5   5   5   5   5	J. McCourty Simon Guy T. Brooks TEAM OPPONENTS  * PUNTING Bailey TEAM OPPONENTS  * FUNT RETURNS Olszewski Sanu LG Sanu LG Sanu LG Sanu LG Burkhead TEAM OPPONENTS  * KICKOFF RETUR Bolden White Edelman TEAM OPPONENTS  * FIELD GOALS Folk Gostkowski Nugent Forbath TM TEAM	2 1 1 1 1 1 1 2 5 9 9	16 6 6 5 0 353 211 14.9 41 14.9 41 14.9 41 15.9 41 16.9 41 16.9 41 17.9 41 17.9 41 17.9 41 17.9 17.9 17.9 17.9 17.9 17.9 17.9 17.	16.0 6.0 5.0 0.0 14.1 23.4 6.3 6.3 6.5 6.5 6.6 6.0 6.6 6.0 6.6 7 8 8.0 7 8 8 8 9 9 0 2 2 1 9 0 2 1 9 0 1 9 1 9 0 7 9 5 7 1 9 7 9 7 9 7 7 9 7 7 9 7 7 7 7 7 7 7	16 0 0 6 0 0 0 0 0 0 0 0 0 0 0 0 0 0 0 0
Rushing Passing Returns * SCORE BY PERIO TEAM OPPONENTS * SCORING T Folk Michel Edelman White Gostkowski Dorsett Nugent Bolden Brady Burkhead Gilmore Harry Sanu LG Sanu LG Sanu LG Sanu TM Brown Collins Gordon TM Hightower Izzo LaCosse E. Roberts Slater Van Noy Winovich Forbath TM	D-Ru-Pa 0 0 0 0 0 0 0 0 0 0 0 0 0 0 0 0 0 0 0	17 25 7 21	Table   Tabl	J. McCourty Simon Guy T. Brooks TEAM OPPONENTS  * PUNTING Bailey TEAM OPPONENTS  * FUNT RETURNS Olszewski Sanu LG Sanu LG Sanu LG Sanu LG Burkhead TEAM OPPONENTS  * KICKOFF RETUR Bolden White Edelman TEAM OPPONENTS  * FIELD GOALS Folk Gostkowski Nugent Forbath TM TEAM	2 1 1 1 1 1 1 2 5 9 9	16 6 6 5 0 0 353 211 1.9 41 1.9 41 1.9 41 6 6 179 6 6 6 179 6 6 6 179 6 6 6 179 6 7 6 6 7 6 7 6 7 6 7 6 7 6 7 6 7 6 7	16.0 6.0 5.0 0.0 14.1 23.4 6.3 6.3 6.5 6.5 6.6 6.0 6.6 6.0 6.6 7 8 8.0 7 8 8 8 9 9 0 2 2 1 9 0 2 1 9 0 1 9 1 9 0 7 9 5 7 1 9 7 9 7 9 7 7 9 7 7 9 7 7 7 7 7 7 7	16 0 0 6 0 0 0 0 0 0 0 0 0 0 0 0 0 0 0 0
Rushing Passing Returns  * SCORE BY PERIO TEAM OPPONENTS  * SCORING T Folk Michel Edelman White Gostkowski Dorsett Nugent Bolden Brady Burkhead Gilmore Harry Sanu LG Sanu TM Brown Collins Gordon TM Hightower Izzo LaCosse E. Roberts Slater Van Noy Winovich Forbath TM TEAM 4	D-Ru-Pa  0 0 0 0  7 7 7 0  6 0 1 5  0 0 0 0  5 0 0 0  4 3 1  3 3 3 0  2 0 0  2 0 0 0  1 1 0 1  1 0 0 1  1 0 0 1  1 0 0 0  1 1 0 0  1 0 0 0  1 0 0 0  9 17 25	17 25 7 21	7	J. McCourty Simon Guy T. Brooks TEAM OPPONENTS  * PUNTING Bailey TEAM OPPONENTS  * FUNT RETURNS Olszewski Sanu LG Sanu LG Sanu LG Sanu LG Burkhead TEAM OPPONENTS  * KICKOFF RETUR Bolden White Edelman TEAM OPPONENTS  * FIELD GOALS Folk Gostkowski Nugent Forbath TM TEAM	2 1 1 1 1 1 1 2 5 9 9	16 6 6 5 0 0 353 211 1.9 41 1.9 41 1.9 41 6 6 179 6 6 6 179 6 6 6 179 6 6 6 179 6 7 6 6 7 6 7 6 7 6 7 6 7 6 7 6 7 6 7	16.0 6.0 5.0 0.0 14.1 23.4 6.3 6.3 6.5 6.5 6.6 6.0 6.6 6.0 6.6 7 8 8.0 7 8 8 8 9 9 0 2 2 1 9 0 2 1 9 0 1 9 1 9 0 7 9 5 7 1 9 7 9 7 9 7 7 9 7 7 9 7 7 7 7 7 7 7	16 0 0 6 0 0 0 0 0 0 0 0 0 0 0 0 0 0 0 0
Rushing Passing Returns * SCORE BY PERIO TEAM OPPONENTS * SCORING T Folk Michel Edelman White Gostkowski Dorsett Nugent Bolden Brady Burkhead Gilmore Harry Sanu LG Sanu TM Brown Collins Gordon TM Hightower Izzo LaCosse E. Roberts Slater Van Noy Winovich Forbath TM TEAM 4 OPPONENTS 2	D-Ru-Pa 0 0 0 0 7 7 0 6 6 1 5 0 0 0 0 7 7 0 0 4 3 1 3 3 0 0 4 3 1 1 0 1 1 0 1 1 0 1 1 0 0 1 0 0 1 0	17 25 27 21 Q2 Q3 .8 97 107 .8 97 107 .8 108 2 51 .8 1	T	J. McCourty Simon Guy T. Brooks TEAM OPPONENTS  * PUNTING Bailey TEAM OPPONENTS  * FUNT RETURNS Olszewski Sanu LG Sanu LG Sanu LG Sanu LG Burkhead TEAM OPPONENTS  * KICKOFF RETUR Bolden White Edelman TEAM OPPONENTS  * FIELD GOALS Folk Gostkowski Nugent Forbath TM TEAM	2 1 1 1 1 1 1 2 5 9 9	16 6 6 5 0 0 353 211 1.9 41 1.9 41 1.9 41 6 6 179 6 6 6 179 6 6 6 179 6 6 6 179 6 7 6 6 7 6 7 6 7 6 7 6 7 6 7 6 7 6 7	16.0 6.0 5.0 0.0 14.1 23.4 6.3 6.3 6.5 6.5 6.6 6.0 6.6 6.0 6.6 7 8 8.0 7 8 8 8 9 9 0 2 2 1 9 0 2 1 9 0 1 9 1 9 0 7 9 5 7 1 9 7 9 7 9 7 7 9 7 7 9 7 7 7 7 7 7 7	16 0 0 6 0 0 0 0 0 0 0 0 0 0 0 0 0 0 0 0
Rushing Passing Returns * SCORE BY PERIO TEAM OPPONENTS  * SCORING T Folk Michel Edelman White Gostkowski Dorsett Nugent Bolden Brady Burkhead Gilmore Harry Sanu LG Sanu TM Brown Collins Gordon TM Hightower Izzo LaCosse E. Roberts Slater Van Noy Winovich Forbath TM TEAM 4 OPPONENTS 2.2 2-Pt Conv: Edelm.	D-Ru-Pa 0 0 0 0 7 7 0 6 6 1 5 0 0 0 0 7 7 0 0 4 3 1 3 3 0 0 4 3 1 1 0 1 1 0 1 1 0 1 1 0 0 1 0 0 1 0	17 25 7 21	7 13 5 5 5 5 5 5 5 5 5 5 5 5 5 5 5 5 5 5	J. McCourty Simon Guy T. Brooks TEAM OPPONENTS FUNTING Bailey TEAM OPPONENTS FUNT RETURNS Olszewski Sanu LG Sanu LG Sanu LG Sanu LG Sanu LG Sanu EM Burkhead TEAM OPPONENTS FILLD GOALS FOLK Gostkowski Nugent Forbath TM TEAM OPPONENTS	2 1 1 1 1 25 9 No. Yds 81 3638 44 90 3848 42  Ret pr 20 16 10 5 9 5 0 1 129 26 28 16 No. 23 2 1 26 29 1-19 20-22 1/ 1 5 / 5 0/ 0 3 / 3 0/ 0 3 / 4 0/ 0 1 / 1 1/ 1 12/13 1/ 1 3 / 3	16 6 5 0 353 211 14.9 41 14.9	16.0 6.0 0.0 14.1 23.4 6.3 6.5 9.0 5.5 8 Avg 9 9.0 6.6 6.6 6.6 8 8.0 6.7 22.4 20.5 19.0 22.1 20.9 33 4/ 3 1/ 3 0/ 9 5/1 6 7/	16 0 0 6 0 0 0 0 0 0 0 0 0 0 0 0 0 0 0 0
Rushing Passing Returns  * SCORE BY PERIO TEAM OPPONENTS  * SCORING T Folk Michel Edelman White Gostkowski Dorsett Nugent Bolden Brady Burkhead Gilmore Harry Sanu LG Sanu TM Brown Collins Gordon TM Hightower Izzo LaCosse E. Roberts Slater Van Noy Winovich Forbath TM TEAM 4 OPPONENTS 2 -PT CONY: Edelm.	D-Ru-Pa 0 0 0 0 7 7 0 6 6 1 5 0 0 0 0 7 7 0 0 4 3 1 3 3 0 0 4 3 1 1 0 1 1 0 1 1 0 1 1 0 0 1 0 0 1 0	17 25 7 21	7 13 5 7 13 5 7 7 13 5 7 7 13 5 7 7 13 5 7 7 13 5 7 14 17 10 14 14 12 17 19 10 12 17 19 10 17 19 10 17 19 10 12 17 19 10 10 10 10 10 10 10 10 10 10 10 10 10	J. McCourty Simon Guy T. Brooks TEAM OPPONENTS FUNTING Bailey TEAM OPPONENTS FUNT RETURNS Olszewski Sanu IG Sanu TM Burkhead TEAM OPPONENTS KICKOFF RETURNS Bolden White Edelman TEAM OPPONENTS FIELD GOALS Folk Gostkowski Nugent Forbath TM TEAM OPPONENTS	2 1 1 1 1 1 2 5 9	16 6 6 5 0 353 1 1 9 41 1 9 41 1 1 9 41 1 1 9 41 1 1 9 41 1 1 9 41 1 1 9 41 1 1 9 41 1 1 9 41	16.0 6.0 6.0 7.0 14.1 23.4 Net TB .3 6 .5 3 8 Avg 9 9.0 6 6.0 8 8.0 8 8.0 8 8.0 8 22.4 20.5 19.0 22.1 3 4/ 3 0/ 0 0/ 9 5/1 6 7/	16 0 0 6 0 0 0 0 0 0 0 0 0 0 0 0 0 0 0 0
Rushing Passing Returns * SCORE BY PERIO TEAM OPPONENTS * SCORING T Folk Michel Edelman White Gostkowski Dorsett Nugent Bolden Brady Burkhead Gilmore Harry Sanu LG Sanu TM Brown Collins Gordon TM Hightower Izzo LaCosse E. Roberts Slater Van Noy Winovich Forbath TM TEAM 4 OPPONENTS 2 2-Pt Conv: Edelm ** PASSING Brady	D-Ru-Pa 0 0 0 0 7 7 0 6 6 1 5 0 0 0 0 7 7 0 0 4 3 1 3 3 0 0 4 3 1 1 0 1 1 0 1 1 0 1 1 0 0 1 0 0 1 0	17 25 7 21	7   13   5   5   5   5   5   5   5   5   5	J. McCourty Simon Guy T. Brooks TEAM OPPONENTS FUNTING Bailey TEAM OPPONENTS FUNT RETURNS Olszewski Sanu LG Sanu TM Burkhead TEAM OPPONENTS KICKOFF RETURNS Bolden White Edelman TEAM OPPONENTS FIELD GOALS Folk Gostkowski Nugent Forbath TM TEAM OPPONENTS TEAM OPPONENTS FOR TEAM OPPONENTS FOR TEAM OPPONENTS	2 1 1 1 1 1 1 2 5 9    No. Yds	16 6 6 5 0 3 5 3 1 5 1 5 1 5 1 5 1 5 1 5 1 5 1 5 1	16.0 6.0 6.0 7.0 14.1 23.4 Net TB 3.6 3.5 8 Avg 9.0 6.6.3 8.0 6.6.3 Avg I 22.4 20.5 19.0 22.1 20.9 39.40-4 3 4/ 3 1/ 3 1/ 6 7/	16 0 0 6 0 0 0 0 0 0 0 0 0 0 0 0 0 0 0 0
Rushing Passing Returns  * SCORE BY PERIO TEAM OPPONENTS  * SCORING T Folk Michel Edelman White Gostkowski Dorsett Nugent Bolden Brady Burkhead Gilmore Harry Sanu LG Sanu TM Brown Collins Gordon TM Hightower Izzo LaCosse E. Roberts Slater Van Noy Winovich Forbath TM TEAM 4 OPPONENTS 2 -PT CONY: Edelm.	D-Ru-Pa 0 0 0 0 7 7 0 6 6 1 5 0 0 0 0 7 7 0 0 4 3 1 3 3 0 0 4 3 1 1 0 1 1 0 1 1 0 1 1 0 0 1 0 0 1 0	17 25 7 21 Q2 Q3 8 97 107 8 897 107 14 8 8 97 107 15 8 8 97 107 16 8 8 97 107 16 8 8 97 107 16 9 0 12/12 16 0 0 11/15 16 0 0 0 11/15 17 10 0 1 1 1 1 1 1 1 1 1 1 1 1 1 1 1 1	7   13   5   5   5   5   5   5   5   5   5	J. McCourty Simon Guy T. Brooks TEAM OPPONENTS FOUNTING Bailey TEAM OPPONENTS FOUNT RETURNS Olszewski Sanu LG Sanu TM Burkhead TEAM OPPONENTS FKICKOFF RETURNS OPPONENTS FFIELD GOALS FOLK Gostkowski Nugent TEAM OPPONENTS FORDALS FO	2   1   1   1   1   1   25   9     No. Yds   1   3638   44   90   3848   42   Ret F(	16 6 6 5 0 3 353 3 175 41 19 575 607 607 6 3 8 7 7 6 6 7 6 7 6 7 6 7 6 7 6 7 6 7 6 7	16.0 6.0 6.0 7.0 14.1 23.4 8.3 6.3 6.5 9.0 9.0 6.6 6.6 6.6 6.3 8.0 6.6 6.6 6.3 8.0 7 8.0 9.0 9.0 9.0 9.0 9.0 9.0 9.0 9.0 9.0 9	16 0 6 0 0 5 0 0 0 0 0 0 0 0 0 0 0 0 0 0
Rushing Passing Returns  * SCORE BY PERIO TEAM OPPONENTS  * SCORING T Folk Michel Edelman White Gostkowski Dorsett Nugent Bolden Brady Burkhead Gilmore Harry Sanu LG Sanu TM Brown Collins Gordon TM Hightower Izzo LaCosse E. Roberts Slater Van Noy Winovich Forbath TM TEAM 4 OPPONENTS 2 -Pt Conv: Edelm  * PASSING Brady Stidham Edelman	D-Ru-Pa 0 0 0 0 7 7 0 6 6 1 5 0 0 0 0 7 7 0 0 4 3 1 3 3 0 0 4 3 1 1 0 1 1 0 1 1 0 1 1 0 0 1 0 0 1 0	17 25 7 21	7 13 5 5	J. McCourty Simon Guy T. Brooks TEAM OPPONENTS ** PUNTING Bailey TEAM OPPONENTS  ** FUNT RETURNS Olszewski Sanu LG Sanu LG Sanu LG Sanu TM Burkhead TEAM OPPONENTS  ** KICKOFF RETUF Bolden White Edelman TEAM OPPONENTS  ** FIELD GOALS Folk Gostkowski Nugent Forbath TM TEAM OPPONENTS  ** FIELD GOALS FOR TEAM OPPONENTS  ** FIELD GOALS FOR TEAM OPPONENTS  ** FIELD GOALS FOR TEAM OPPONENTS  ** FIELD GOALS OPPONENTS  ** FIELD GOALS OPPONENTS  ** FOR TEAM OPPONENTS  ** FOR TEAM OPPONENTS  ** OPP	2   1   1   1   1   1   25   9	16 6 6 5 0 0 353 211 14.9 41 14.9 41 14.9 41 15.9 41 15.9 41 15.9 41 15.9 41 17.9 17.8 17.8 17.8 17.8 17.8 17.8 17.8 17.8	16.0 6.0 5.0 0.0 14.1 23.4 6.3 6.5 6.5 6.6 6.6 6.6 6.8 8.0 6.6 6.3 Avg I 22.4 20.5 19.0 22.1 20.9 33 40-4 3 1/ 3 0/ 9 5/1 6 7/	16 0 0 6 0 0 0 0 0 0 0 0 0 0 0 0 0 0 0 0
Rushing Passing Returns * SCORE BY PERIO TEAM OPPONENTS * SCORING T Folk Michel Edelman White Gostkowski Dorsett Nugent Bolden Brady Burkhead Gilmore Harry Sanu LG Sanu TM Brown Collins Gordon TM Hightower Izzo LaCosse E. Roberts Slater Van Noy Winovich Forbath TM TEAM 4 OPPONENTS 2 2-Pt Conv: Edelme * PASSING Brady	D-Ru-Pa 0 0 0 0 7 7 0 6 6 1 5 0 0 0 0 7 7 0 0 4 3 1 3 3 0 0 4 3 1 1 0 1 1 0 1 1 0 1 1 0 0 1 0 0 1 0	17 25 7 21	7   13   5   5   5   5   5   5   5   5   5	J. McCourty Simon Guy T. Brooks TEAM OPPONENTS FUNTING Bailey TEAM OPPONENTS FUNT RETURNS Olszewski Sanu LG Sanu TM Burkhead TEAM OPPONENTS KICKOFF RETURNS Bolden White Edelman TEAM OPPONENTS FIELD GOALS Folk Gostkowski Nugent FORDANT FORDANT TEAM OPPONENTS TEAM OPPONENTS	2   1   1   1   1   1   1   25   9     No. Yds   81 3638 44   81 3638 44   90 3848 42   Ret F(	16 6 6 5 0 353 3 175 3 1	16.0 6.0 6.0 0.0 14.1 23.4 Net TB 3 6 9.0 6 5.6 6 6.3 Avg I 22.4 20.5 19.0 22.1 20.9 39 40-4 3 4/ 3 0/ 0 0/ 9 5/1 6 7/	16 0 6 0 0 5 0 0 0 0 0 0 0 0 0 0 0 0 0 0
Rushing Passing Returns  * SCORE BY PERIO TEAM OPPONENTS  * SCORING T Folk Michel Edelman White Gostkowski Dorsett Nugent Bolden Brady Burkhead Gilmore Harry Sanu LG Sanu TM Brown Collins Gordon TM Hightower Izzo LaCosse E. Roberts Slater Van Noy Winovich Forbath TM TEAM 4 OPPONENTS 2 -Pt Conv: Edelm  * PASSING Brady Stidham Edelman	D-Ru-Pa 0 0 0 0 7 7 0 6 6 1 5 0 0 0 0 7 7 0 0 4 3 1 3 3 0 0 4 3 1 1 0 1 1 0 1 1 0 1 1 0 0 1 0 0 1 0	17 25 7 21 Q2 Q3 8 97 107 8 97 107 14-Rt K-PAT 0 0 12/12 0 0 0 0 11/15 0 0 0 15/16 0 0 0 0 0 15/16 0 0 0 0 0 15/16 0 0 0 0 0 15/16 0 0 0 0 1 0 0 0 0 0 0 0 0 1 0 0 0 0 0 0 0 0 0 0	7   13   5   5   5   5   5   5   5   5   5	J. McCourty Simon Guy T. Brooks TEAM OPPONENTS FOUNTING Bailey TEAM OPPONENTS FOUNT RETURNS Olszewski Sanu LG Sanu TM Burkhead TEAM OPPONENTS KICKOFF RETURNS Bolden White Edelman TEAM OPPONENTS FFIELD GOALS FOIK Gostkowski Nugent TEAM OPPONENTS FOR TEAM OPPONE	2 1 1 1 1 1 1 2 5 9 9 8 1 3 638 44 90 3848 42 8 16 90 3848 42 8 16 90 3848 42 8 16 90 3848 42 90 3848 42 90 3848 42 90 3848 42 90 3848 42 90 3848 42 90 3848 42 90 3848 42 90 3848 42 90 3848 42 90 1 1 1 1 5 5 5 5 9 1 1 1 1 1 1 1 1 1 1 1	16 6 6 5 0 353 3 175 3 1	16.0 6.0 5.0 0.0 14.1 23.4 6.3 6.5 6.5 6.6 6.6 6.6 6.8 8.0 6.6 6.3 Avg I 22.4 20.5 19.0 22.1 20.9 33 40-4 3 1/ 3 0/ 9 5/1 6 7/	16 0 0 6 0 0 0 0 0 0 0 0 0 0 0 0 0 0 0 0
Rushing Passing Returns  * SCORE BY PERIO TEAM OPPONENTS  * SCORING T Folk Michel Edelman White Gostkowski Dorsett Nugent Bolden Brady Burkhead Gilmore Harry Sanu IG Sanu TM Brown Collins Gordon TM Hightower Izzo LaCosse E. Roberts Slater Van Noy Winovich TEAM 4 OPPONENTS 2. 2-Pt Conv: Edelm.  * PASSING Brady Stidham Edelman White	D-Ru-Pa 0 0 0 0 7 7 0 6 6 1 5 0 0 0 0 7 7 0 0 4 3 1 3 3 0 0 4 3 1 1 0 1 1 0 1 1 0 1 1 0 0 1 0 0 1 0	17 25 7 21 Q2 Q3 8 97 107 8 97 107 14-Rt K-PAT 0 0 12/12 0 0 0 0 11/15 0 0 0 15/16 0 0 0 0 0 15/16 0 0 0 0 0 15/16 0 0 0 0 0 15/16 0 0 0 0 1 0 0 0 0 0 0 0 0 1 0 0 0 0 0 0 0 0 0 0	7   13   5   5   5   5   5   5   5   5   5	J. McCourty Simon Guy T. Brooks TEAM OPPONENTS FUNTING Bailey TEAM OPPONENTS FUNT RETURNS Olszewski Sanu LG Sanu TM Burkhead TEAM OPPONENTS KICKOFF RETURNS Bolden White Edelman TEAM OPPONENTS FIELD GOALS Folk Gostkowski Nugent FORDANT FORDANT TEAM OPPONENTS	2 1 1 1 1 1 1 2 5 9 9 8 1 3 638 44 90 3848 42 8 16 90 3848 42 8 16 90 3848 42 8 16 90 3848 42 90 3848 42 90 3848 42 90 3848 42 90 3848 42 90 3848 42 90 3848 42 90 3848 42 90 3848 42 90 3848 42 90 1 1 1 1 5 5 5 5 9 1 1 1 1 1 1 1 1 1 1 1	16 6 6 5 0 3 353 179 41 1.9 41 1.9 41 1.9 41 1.9 41 1.9 41 1.9 41 1.9 41 1.9 41 1.9 41 1.9 41 1.9 41 1.9 41 1.9 41 1.9 41 1.9 41 1.9 41 1.9 41 1.9 41 1.9 575 41 1.9	16.0 6.0 6.0 7.0 14.1 23.4 8.3 6.3 6.5 9.5 9.0 6.6 6.6 6.6 6.3 8.0 6.6 7.0 8.0 9.0 9.0 9.0 9.0 9.0 9.0 9.0 9.0 9.0 9	16 0 0 6 0 0 0 0 0 0 0 0 0 0 0 0 0 0 0 0



# **2019 FINAL REGULAR SEASON DEFENSIVE STATISTICS**

PLAYER	Т	ACKLE	S		SACKS		IN	ITERCE	PTIO	NS		FUM	BLES		SP. TEAMS				
Name	TT	UT	Α	S	Yds	QH	Int	Yds	TD	PD	FF	FR	Yds	TD	π	UT	Α	FF	FR
Jamie Collins Sr.	82	57	25	7.0	54.5	11	3	85	1	7	3	1	0	0	1	1	0	0	0
Dont'a Hightower	72	47	25	5.5	42.5	12	0	0	0	4	0	1	26	1	0	0	0	0	0
Danny Shelton	62	31	31	3.0	24.0	6	0	0	0	0	1	0	0	0	0	0	0	0	0
Lawrence Guy	61	36	25	3.0	21.0	5	1	5	0	1	0	2	0	0	0	0	0	0	0
Devin McCourty	60	46	14	0.0	0.0	0	5	49	0	7	2	1	0	0	0	0	0	0	0
Kyle Van Noy	55	39	16	6.5	42.5	12	0	0	0	3	3	2	22	1	0	0	0	0	0
Patrick Chung	53	39	14	0.0	0.0	0	0	0	0	3	0	0	0	0	0	0	0	0	0
Stephon Gilmore	53	44	9	0.0	0.0	0	6	126	2	20	0	1	0	0	0	0	0	0	0
Jonathan Jones	51	38	13	0.0	0.0	0	0	0	0	8	2	0	0	0	2	1	1	0	0
John Simon	43	28	15	4.0	24.0	7	1	6	0	4	1	0	0	0	1	0	1	0	0
Jason McCourty	39	31	8	0.0	0.0	0	1	16	0	6	0	0	0	0	1	0	1	0	0
Ja'Whaun Bentley	37	24	13	0.0	0.0	1	0	0	0	1	0	0	0	0	5	4	1	0	0
J.C. Jackson	36	29	7	0.0	0.0	1	5	39	0	10	0	0	0	0	0	0	0	0	0
Elandon Roberts	29	20	9	1.0	11.0	3	0	0	0	2	0	0	0	0	0	0	0	0	0
Deatrich Wise Jr.	27	22	5	2.0	12.0	10	0	0	0	0	1	0	0	0	0	0	0	0	0
Adam Butler	25	17	8	6.0	35.5	8	0	0	0	4	0	0	0	0	0	0	0	0	0
Duron Harmon	23	18	5	0.0	0.0	2	2	27	0	3	0	0	0	0	0	0	0	0	0
Terrence Brooks	21	14	7	0.0	0.0	3	1	0	0	3	0	0	0	0	2	2	0	0	0
Chase Winovich	20	12	8	5.5	37.5	10	0	0	0	0	0	0	0	0	6	5	1	0	0
Shilique Calhoun	9	6	3	0.0	0.0	3	0	0	0	0	1	0	0	0	0	0	0	0	0
Michael Bennett	5	4	1	2.5	22.5	4	0	0	0	1	0	0	0	0	0	0	0	0	0
Joejuan Williams	4	3	1	0.0	0.0	0	0	0	0	1	0	0	0	0	1	1	0	0	0
Byron Cowart	2	1	1	0.0	0.0	0	0	0	0	0	0	0	0	0	0	0	0	0	0
Gunner Olszewski	0	0	0	0.0	0.0	0	0	0	0	0	0	0	0	0	1	1	0	0	0
Team	0	0	0	1.0	1.0	0	0	0	0	0	0	0	0	0	0	0	0	0	0
Jordan Richards	0	0	0	0.0	0.0	0	0	0	0	0	0	0	0	0	2	2	0	0	0
Rex Burkhead	0	0	0	0.0	0.0	0	0	0	0	0	0	0	0	0	5	4	1	0	0
Justin Bethel	0	0	0	0.0	0.0	0	0	0	0	0	0	0	0	0	6	5	1	0	1
Joe Cardona	0	0	0	0.0	0.0	0	0	0	0	0	0	0	0	0	2	0	2	0	0
Nate Ebner	0	0	0	0.0	0.0	0	0	0	0	0	0	0	0	0	8	7	1	0	0
Matthew Slater	0	0	0	0.0	0.0	0	0	0	0	0	0	0	0	0	10	7	3	0	1
Jake Bailey	0	0	0	0.0	0.0	0	0	0	0	0	0	0	0	0	1	1	0	0	0
Brandon Bolden	0	0	0	0.0	0.0	0	0	0	0	0	0	0	0	0	8	7	1	1	0
Stephen Gostkowski	0	0	0	0.0	0.0	0	0	0	0	0	0	0	0	0	3	3	0	0	0
	869	606	263	47.0	328.0	98	25	353	3	88	14	8	48	2	65	51	14	1	2

FUMBLES -	LOST	(13-6	)								
	Own										
	No.	Lost	Rec	O.B.							
Tom Brady	4	1	5	0							
Rex Burkhead	1	1	0	0							
Julian Edelman	3	1	0	1							
Sony Michel	2	1	1	0							
Gunner Olszewski	1	1	0	0							
Joe Thuney	1	0	0	0							
James White	1	1	0	0							
	13	6	6	1							

MISC. OFFENSIVE ST	TATS			
	Tkl	Ast	FF	FR
Tom Brady	1	0	0	0
James Develin	1	0	0	0
Julian Edelman	1	0	0	0
Shaq Mason	1	0	0	0
Sony Michel	1	0	0	0
Mohamed Sanu Sr.	1	0	0	0
James White	1	0	0	0
	7	0	0	0

	KEY
TT-Total Tackles	Int/Yds-Interceptions/Yards Returned
UT-Unassisted Tackles	PD-Passes Defensed
A-Assisted Tackles	FF-Forced Fumbles

BLOCKED KICKS													
XP FG													
Brandon Bolden	0	0	1										
Nate Ebner	0	0	1										
J.C. Jackson	0	0	1										
Matthew Slater	0	0	1										
Totals	0	0	4										



### NEW ENGLAND PATRIOTS 2019 STATS PACK PATRIOTS PARTICIPATION

13	Reg	gular	Sea		 ]			AIX			110									
Player	ď	gs	DNP	INA	ΡΙ	MIA	CYN	BUF	WAS	NYG	CYN	CLE	BAL	PHI	DAL	НОО	Š	CIN	BUF	MIA
Player	٥	G	Δ	Π	4	at M	Z	at B	at W	Z	at N	Ö	at B,	at P	۵	at H	¥	at C	•	Σ
Bailey, Jake	16	0	0	0	sub	sub	sub	sub	sub	sub	sub	sub	sub	sub	sub	sub	sub	sub	sub	sub
Benenoch, Caleb	0	0	0	2			Х	Χ												
Bennett, Michael	6	1	0	1	RE	sub	sub	sub	sub	sub	X									
Bentley, Ja'Whaun Bethel, Justin	16 9	2	0	0	sub	sub	sub	LB	sub	sub	sub	sub	sub	LB	sub	sub	sub	sub	sub	sub
Bolden, Brandon	15	2	0	1	sub	Х	RB	sub	sub	sub	sub	sub	sub	sub RB	sub	sub	sub sub	sub	sub sub	sub
Brady, Tom	16	16	0	0	QB	QB	QB	QB	QB	QB	QB	QB	QB	QB	QB	QB	QB	QB	QB	QB
Brooks, Terrence	15	0	0	1	sub	sub	sub	sub	sub	sub	sub	sub	sub	sub	sub	sub	sub	sub	sub	X
Brown, Antonio	1	0	0	0		sub														
Burkhead, Rex	13	1	0	3	sub	sub	RB	sub	Χ	Χ	Х	sub	sub	sub	sub	sub	sub	sub	sub	sub
Butler, Adam	16	2	0	0	sub	RE	sub	sub	RE	sub	sub	sub	sub	sub	sub	sub	sub	sub	sub	sub
Calhoun, Shilique	15	1	0	1	LE	sub	X	sub	sub	sub	sub	sub	sub	sub	sub	sub	sub	sub	sub	sub
Carnon, Marcus	15 16	15 0	0	0	RT	X	RT	RT	RT	RT	RT	RT	RT	RT	RT	RT	RT	RT	RT	RT
Cardona, Joe Chung, Patrick	13	12	0	3	sub	sub	sub	sub S	sub	sub S	sub	sub	sub	sub	sub	sub	sub	sub S	sub S	sub
Collins Sr., Jamie	16	15	0	0	LB	sub	LB	LB	LB	LB	LB	LB	LB	LB	LB	LB	sub	LB	LB	LB
Cowart, Byron	5	0	0	11	Х	sub	sub	X	X	X	sub	X	sub	Х	sub	Х	Х	Х	X	X
Cunningham, Korey	1	0	2	13	Х	sub	X	X	X	Х	X	dnp	X	X	X	X	X	X	X	dnp
Develin, James	2	2	0	1	FB	FB	Х													
Dorsett II, Phillip	14	4	0	2	sub	sub	sub	sub	sub	Χ	WR	WR	WR	WR	Χ	sub	sub	sub	sub	sub
Ebner, Nate	14	0	0	2	sub	sub	Χ	sub	Χ	sub	sub	sub	sub	sub	sub	sub	sub	sub	sub	sub
Edelman, Julian	16	13	0	0	WR	WR	WR	WR	WR	sub	WR	WR	WR	WR	WR	sub	WR	WR	WR	sub
Eluemunor, Jermaine	10	0	1	5	sub	Χ	sub	sub	dnp	sub	sub	sub	sub	sub	sub	Х	sub	Χ	Χ	Χ
Ferentz, James	15	2	1	0	sub	sub	sub	sub	sub	sub	sub	RG	sub	dnp	sub	sub	C	sub	sub	sub
Folk, Nick Forbath, Kai	7	0	0	0									sub	sub	sub		sub	sub	sub	sub
Gilmore, Stephon	16	16	0	0	RCB	RCB	RCB	RCB	RCB	RCB	DCD	DCD	DCD.	DCD.	RCB	sub	RCB	DCD	DCD	DCD
Gordon, Josh	6	6	0	1	WR	WR	WR	WR	WR	WR	Х	KCD	KCD	KCD	KCD	KCD	KCD	KCD	KCD	KCD
Gostkowski, Stephen	4	0	0	0	sub	sub	sub	sub	VVIX	VVIC										
Guy, Lawrence	16	16	0	0	DT	LE	LE	LE	LE	LE	LE	LE	LE	LE	LE	LE	LE	LE	LE	LE
Harmon, Duron	16	8	0	0	sub	sub	sub	sub	S	sub	S	sub	sub	sub	DB	DB	DB	DB	DB	DB
Harris, Damien	2	0	0	14	Χ	Χ	sub	Χ	Χ	Χ	sub	Χ	Χ	Χ	Χ	Χ	Χ	Χ	Χ	Χ
Harry, N'Keal	7	5	0	1									Χ	sub	WR	WR	sub	WR	WR	WR
Hightower, Dont'a	15	15	0	1	LB	LB	LB	Χ	LB	LB	LB	LB	LB	LB	LB	LB	LB	LB	LB	LB
Izzo, Ryan	6	4	1	9	TE	sub	TE	TE	sub	TE	X	X	dnp	X	X	X	X	X	X	X
Jackson, J.C. Johnson, Jakob	16 4	6	0	0	sub	sub	sub	sub	sub	sub	sub	sub	sub	sub	LCB	LCB	LCB	LCB	LCB	LCB
Jones, Jonathan	15	9	0	1	DB	S	sub	FB DB	FB sub	FB DB	sub	DB	DB	S	sub	sub	DB	sub	Х	sub
Karras, Ted	15	15	0	1	C	C	С	С	С	С	С	С	С	C	С	С	Х	С	C	С
Kessler, Cody	0	0	0	11	Ŭ			Х	Х	Х			Х	Х	Х	Х	X	Х	Х	Х
LaCosse, Matt	11	8	1	4	dnp	TE	Х	sub	TE	TE	Х	Х	Х	sub	sub	TE	TE	TE	TE	TE
Mason, Shaq	15	15	0	1	RG	RG	RG	RG	RG	RG	RG	Χ	RG	RG	RG	RG	RG	RG	RG	RG
McCourty, Devin	16	16	0	0	S	S	S	S	S	S	S	S	S	S	S	S	S	S	S	S
McCourty, Jason	12	10	0	4	-	LCB	LCB	LCB	LCB	LCB	LCB	LCB	LCB	LCB	Х	Χ	sub	Χ	sub	Х
Melifonwu, Obi	0	0	0	1	X										I					
Meyers, Jakobi Michel, Sony	15 16	1 14	0	0	sub	Х	sub	sub	sub	sub	_	sub	_	sub	WR	sub	sub	sub	sub	-
Newhouse, Marshall	15	9	0	0	RB	RB RT	sub LT	RB LT	RB LT	RB LT	RB LT	RB LT	sub	RB LT	RB sub	RB sub	RB sub	RB sub	RB sub	RB sub
Nugent, Mike	4	0	0	0		ΚI	LI	LI	sub	sub	_		LI	LI	Sub	Sub	Sub	Sub	Sub	Sub
Olszewsi, Gunner	8	0	0	2	sub	sub	sub	sub	sub	sub		sub	Х	Х						
Richards, Jordan	3	0	0	0	545	545	545	545	sub	sub	sub	545								
Roberts, Elandon	16	4	0	0	sub	LB	LB	sub	LB	sub	LB	sub	sub	sub	sub	sub	sub	sub	sub	sub
Sanu Sr., Mohamed	8	6	0	1								sub	WR	sub	Х	WR	WR	WR	WR	WR
Shelton, Danny	16	14	0	0	sub	DT	DT	DT	DT	DT	DT	DT	DT	DT	DT	DT	sub	DT	DT	DT
Simon, John	16	12	0	0	LB	sub		RE	sub	RE	sub	RE	RE	sub	RE	RE	RE	RE	RE	RE
Slater, Matthew	16	0	0	0	sub	sub		sub	sub	sub	_	sub	_	sub	sub	sub	sub	sub	sub	sub
Stidham, Jarrett Thomas, Demaryius	3	0	13	1	dnp	dnp	sub	dnp	sub	dnp	sub	dnp	dnp	dnp	dnp	dnp	dnp	anp	dnp	dnp
Thuney, Joe	16	16	0	0	LG	LG	LG	LG	LG	LG	LG	LG	LG	LG	LG	LG	LG	LG	LG	LG
Tomlinson, Eric	2	2	0	0	20	-0	LU	LU	LU		TE	TE	-0	LU		LU	LU	-0	LO	-20
Van Noy, Kyle	15	14	0	1	Х	LB	sub	LB	LB	LB	LB	LB	LB	LB	LB	LB	LB	LB	LB	LB
Watson, Ben	10	8	0	0			,				TE	TE	TE	TE	TE	TE	TE	sub	sub	TE
White, James	15	1	0	1	sub	sub	Χ	sub	sub	sub	sub	sub		sub	sub	sub	sub	sub	sub	
Williams, Joejuan	9	0	0	7	Χ	Χ	sub	Χ	sub	Χ	sub	Χ	Χ	sub	sub	sub	Χ	sub	sub	sub
Winovich, Chase	16	0	0	0	sub	sub	sub	sub	sub	sub	sub	sub	-	sub	sub	sub	sub	sub	sub	sub
Wise Jr., Deatrich	14	3	1	1	sub	Χ	sub	sub	sub	sub	RE	sub	dnp	RE	sub	sub	DT	sub	sub	_
Wynn, Isaiah	8 716	8	0	111	LT	LT									LT	LT	LT	LT	LT	LT
Totals	716	352	20	111					DC											

X - inactive / CAPS - starters / sub - played / dnp - did not play / PS - Practice Squad

KEY:

Not on active roster



### NEW ENGLAND PATRIOTS 2019 STATS PACK GAME-BY-GAME STARTERS

					2019 OFF	ENSIVE START	ERS BY GAME					
Date Op	ponent	WR	LT	LG	С	RG	RT	TE	WR	QB	RB	TE
09/08	Pittsburgh	J. Gordon	I. Wynn	J. Thuney	T. Karras	S. Mason	M. Cannon	R. Izzo	J. Edelman	T. Brady	S. Michel	J. Develin (FB)
09/15 at	Miami	J. Gordon	I. Wynn	J. Thuney	T. Karras	S. Mason	M. Newhouse	M. LaCosse	J. Edelman	T. Brady	S. Michel	J. Develin (FB)
09/22	N.Y. Jets	J. Gordon	M. Newhouse	J. Thuney	T. Karras	S. Mason	M. Cannon	R. Izzo	J. Edelman	T. Brady	B. Bolden	R. Burkhead (RB)
09/29 at	Buffalo	J. Gordon	M. Newhouse	J. Thuney	T. Karras	S. Mason	M. Cannon	R. Izzo	J. Edelman	T. Brady	S. Michel	J. Johnson (FB)
10/06 at	Washington	J. Gordon	M. Newhouse	J. Thuney	T. Karras	S. Mason	M. Cannon	M. LaCosse	J. Edelman	T. Brady	S. Michel	J. Johnson (FB)
10/10	N.Y. Giants	J. Gordon	M. Newhouse	J. Thuney	T. Karras	S. Mason	M. Cannon	M. LaCosse	J. Johnson (FB)	T. Brady	S. Michel	R. Izzo
10/21 at	N.Y. Jets	P. Dorsett II	M. Newhouse	J. Thuney	T. Karras	S. Mason	M. Cannon	B. Watson	J. Edelman	T. Brady	S. Michel	E. Tomlinson
10/27	Cleveland	P. Dorsett II	M. Newhouse	J. Thuney	T. Karras	J. Ferentz	M. Cannon	B. Watson	J. Edelman	T. Brady	S. Michel	E. Tomlinson
11/03 at	Baltimore	P. Dorsett II	M. Newhouse	J. Thuney	T. Karras	S. Mason	M. Cannon	B. Watson	J. Edelman	T. Brady	J. White	M. Sanu Sr. (WR)
11/17 at	Philadelphia	P. Dorsett II	M. Newhouse	J. Thuney	T. Karras	S. Mason	M. Cannon	B. Watson	J. Edelman	T. Brady	S. Michel	B. Bolden (RB)
11/24	Dallas	N.Harry	I. Wynn	J.Thuney	T. Karras	S. Mason	M. Cannon	B. Watson	J. Edelman	T. Brady	S. Michel	J. Meyers (WR)
12/01 at	Houston	N.Harry	I. Wynn	J. Thuney	T. Karras	S. Mason	M. Cannon	B. Watson	M. Sanu	T. Brady	S. Michel	B. Watson
12/08	Kansas City	M. Sanu Sr.	I. Wynn	J. Thuney	J. Ferentz	S. Mason	M. Cannon	B. Watson	J. Edelman	T. Brady	S. Michel	M. LaCosse
12/15 at	Cincinnati	M. Sanu Sr.	I. Wynn	J. Thuney	T. Karras	S. Mason	M. Cannon	M. LaCosse	J. Edelman	T. Brady	S. Michel	N. Harry (WR)
12/21	Buffalo	M. Sanu Sr.	I. Wynn	J. Thuney	T. Karras	S. Mason	M. Cannon	M. LaCosse	J. Edelman	T. Brady	S. Michel	N. Harry (WR)
12/29	Miami	M. Sanu Sr.	I. Wynn	J. Thuney	T. Karras	S. Mason	M. Cannon	B. Watson	N. Harry	T. Brady	S. Michel	M. LaCosse
						ENSIVE START						
	ponent	LE	DT	RE	LB	LB	LB	LB	LCB	RCB	S	S
09/08	Pittsburgh	S. Calhoun	L. Guy	M. Bennett	J. Simon	D. Hightower	J. Collins Sr.	J. Jones (DB)	J. McCourty	S. Gilmore	P. Chung	D. McCourty
09/15 at	Miami	L. Guy	D. Shelton	A. Butler	K. Van Noy	D. Hightower	J. Collins Sr.	E. Roberts	J. McCourty	S. Gilmore	J. Jones	D. McCourty
09/22	N.Y. Jets	L. Guy	D. Shelton	J. Simon	E. Roberts	D. Hightower	J. Collins Sr.	J. Jones (DB)	J. McCourty	S. Gilmore	P. Chung	D. McCourty
09/29 at	Buffalo	L. Guy	D. Shelton	J. Simon	K. Van Noy	J. Bentley	J. Collins Sr.	J. Jones (DB)	J. McCourty	S. Gilmore	P. Chung	D. McCourty
10/06 at	Washington	L. Guy	D. Shelton	A. Butler	K. Van Noy	D. Hightower	J. Collins Sr.	E. Roberts	J. McCourty	S. Gilmore	D. Harmon	D. McCourty
10/10	N.Y. Giants	L. Guy	D. Shelton	J. Simon	K. Van Noy	D. Hightower	J. Collins Sr.	J. Jones (DB)	J. McCourty	S. Gilmore	P. Chung	D. McCourty
10/21 at	N.Y. Jets	L. Guy	D. Shelton	D. Wise Jr.	K. Van Noy	D. Hightower	<ol><li>J. Collins Sr.</li></ol>	E. Roberts	J. McCourty	S. Gilmore	D. Harmon	D. McCourty
10/27	Cleveland	L. Guy	D. Shelton	J. Simon	K. Van Noy	D. Hightower	J. Collins Sr.	J. Jones (DB)	J. McCourty	S. Gilmore	P. Chung	D. McCourty
11/03 at	Baltimore	L. Guy	D. Shelton	J. Simon	K. Van Noy	D. Hightower	J. Collins Sr.	J. Jones (DB)	J. McCourty	S. Gilmore	P. Chung	D. McCourty
11/17 at	Philadelphia	L. Guy	D. Shelton	D. Wise Jr.	K. Van Noy	D. Hightower	J. Collins Sr.	J. Bentley	J. McCourty	S. Gilmore	J. Jones	D. McCourty
11/24	Dallas	L. Guy	D. Shelton	J. Simon	K. Van Noy	D. Hightower	J. Collins Sr.	D. Harmon (DB)	J. Jackson	S. Gilmore	P. Chung	D. McCourty
12/01 at	Houston	L. Guy	D. Shelton	J. Simon	K. Van Noy	D. Hightower	J. Collins Sr.	D. Harmon (DB)	J. Jackson	S. Gilmore	P. Chung	D. McCourty
12/08	Kansas City	L. Guy	D. Wise Jr.	J. Simon	K. Van Noy	D. Hightower	J. Jones (DB)	D. Harmon (DB)	J. Jackson	S. Gilmore	P. Chung	D. McCourty
12/15 at	Cincinnati	L. Guy	D. Shelton	J. Simon	K. Van Noy	D. Hightower	J. Collins Sr.	D. Harmon (DB)	J. Jackson	S. Gilmore	P. Chung	D. McCourty
12/21	Buffalo	L. Guy	D. Shelton	J. Simon	K. Van Noy	D. Hightower	J. Collins Sr.	D. Harmon (DB)	J. Jackson	S. Gilmore	P. Chung	D. McCourty
12/29	Miami	L. Guy	D. Shelton	J. Simon	K. Van Noy	D. Hightower	J. Collins Sr.	D. Harmon (DB)	J. Jackson	S. Gilmore	P. Chung	D. McCourty



# 2019 NEW ENGLAND PATRIOTS ROSTER AS OF DECEMBER 31, 2019

				ALPH	IABETICAL	ROS	TER			NUMERICAL ROST	ΓER
#	NAME	POS	нт	WT	BORN	YR	COLLEGE	H.S. HOMETOWN	#	NAME	- 1
7	Bailey, Jake	Р	6-2	205	6/18/1997	R	Stanford	Solana Beach, Calif.	2	Nick Folk	
51	Bentley, Ja'Whaun	LB	6-2	255	8/24/1996	2	Purdue	Glenarden, Md.	4	Jarrett Stidham	
29	Bethel, Justin	DB	6-0	200	6/17/1990	8	Presbyterian	Blythewood, S.C.	6	Cody Kessler	
38	Bolden, Brandon	RB	5-11	220	1/26/1990	8	Mississippi	Baton Rouge, La.	7	Jake Bailey	
12	Brady, Tom	QB	6-4	225	8/3/1977	20	Michigan	San Mateo, Calif.	11	Julian Edelman	
25	Brooks, Terrence	DB	5-11	205	3/2/1992	6	Florida State	Dunnellon, Fla.	12	Tom Brady	
34	Burkhead, Rex	RB	5-10	215	7/2/1990	7	Nebraska	Plano, Texas	13	Phillip Dorsett II	
70	Butler, Adam	DL	6-5	300	4/12/1994	3	Vanderbilt	Duncanville, Texas	14	Mohamed Sanu Sr.	
90	Calhoun, Shilique	LB	6-4	260	3/20/1992	4	Michigan State	Middletown, N.J.	15	N'Keal Harry	
61	Cannon, Marcus	OL	6-6	335	5/6/1988	9	Texas Christian	Odessa, Texas	16	Jakobi Meyers	
49	Cardona, Joe	LS	6-3	245	4/16/1992	5	Navy	El Cajon, Calif.	18	Matthew Slater	
23	Chung, Patrick	S	5-11	215	8/19/1987	11	Oregon	Rancho Cucamonga, Calif.	21	Duron Harmon	
58	Collins Sr., Jamie	LB	6-3	255	10/20/1989	7	Southern Mississippi	McCall Creek, Miss.	23	Patrick Chung	
99	Cowart, Byron	DL	6-3	300	5/20/1996	R	Maryland	Tampa, Fla.	24	Stephon Gilmore	
74		OL	6-6	311	5/17/1995	2	Cincinnati		25	Terrence Brooks	
	Cunningham, Korey							Montevallo, Ala.			
13	Dorsett II, Phillip	WR	5-10	192	1/5/1993	5	Miami (Fla.)	Ft. Lauderdale, Fla.	26	Sony Michel	
43	Ebner, Nate	DB	6-0	215	12/14/1988	8	Ohio State	Dublin, Ohio	27	J.C. Jackson	
11	Edelman, Julian	WR	5-10	198	5/22/1986	11	Kent State	Redwood City, Calif.	28	James White	
65	Eluemunor, Jermaine	OL	6-4	335	12/13/1994	3	Texas A&M	Rockaway, N.J.	29	Justin Bethel	
66	Ferentz, James	OL	6-2	300	6/5/1989	4	lowa	Iowa City, Iowa	30	Jason McCourty	
2	Folk, Nick	K	6-1	222	11/15/1984	12	Arizona	Sherman Oaks, Calif.	31	Jonathan Jones	
24	Gilmore, Stephon	CB	6-1	202	9/19/1990	8	South Carolina	Rock Hill, S.C.	32	Devin McCourty	
93	Guy, Lawrence	DL	6-4	315	3/17/1990	9	Arizona State	Las Vegas, Nev.	33	Joejuan Williams	
21	Harmon, Duron	DB	6-1	205	1/24/1991	7	Rutgers	Magnolia, Del.	34	Rex Burkhead	
37	Harris, Damien	RB	5-11	213	2/11/1997	R	Alabama	Richmond, Ky.	37	Damien Harris	
15	Harry, N'Keal	WR	6-4	225	12/17/1997	R	Arizona State	Chandler, Ariz.	38	Brandon Bolden	
54	Hightower, Dont'a	LB	6-3	260	3/12/1990	8	Alabama	Lewisburg, Tenn.	43	Nate Ebner	
85	Izzo, Ryan	TE	6-5	255	12/21/1995	2	Florida State	Sparta, N.J.	49	Joe Cardona	
27	Jackson, J.C.	DB	6-1	198	11/17/1995	2	Maryland	Immokalee, Fla.	50	Chase Winovich	
31	Jones, Jonathan	DB	5-10	190	9/20/1993	4	Auburn	Carrollton, Ga.	51	Ja'Whaun Bentley	
75	Karras, Ted	OL	6-4	305	3/15/1993	4	Illinois	Indianapolis, Ind.	52	Elandon Roberts	
6	Kessler, Cody	QB	6-1	215	5/11/1993	4	Southern California	Bakersfield, Calif.	53	Kyle Van Noy	
83	LaCosse, Matt	TE	6-6	255	9/21/1992	4	Illinois	Naperville, III.	54	Dont'a Hightower	
69	Mason, Shaq	OL	6-1	310	8/28/1993	5	Georgia Tech	Columbia, Tenn.	55	John Simon	
32	McCourty, Devin	DB	5-10	195	8/13/1987	10	Rutgers	Nyack, N.Y.	58	Jamie Collins Sr.	
30	McCourty, Jason	CB	5-11	195	8/13/1987	11	Rutgers	Nyack, N.Y.	61	Marcus Cannon	
16	Meyers, Jakobi	WR	6-2	200	11/9/1996	R	North Carolina State	Lithonia, Ga.	62	Joe Thuney	
			5-11			2			65		
26 72	Michel, Sony	RB		215	2/17/1995		Georgia	Plantation, Fla.		Jermaine Eluemunor	
	Newhouse, Marshall	OL	6-4	330	9/29/1988	10	Texas Christian	Dallas, Texas	66	James Ferentz	
52	Roberts, Elandon	LB	6-0	238	4/22/1994	4	Houston	Port Arthur, Texas	69	Shaq Mason	
14	Sanu Sr., Mohamed	WR	6-2	210	8/22/1989	8	Rutgers	South Brunswick, N.J.	70	Adam Butler	
71	Shelton, Danny	DL	6-2	345	8/20/1993	5	Washington	Auburn, Wash.	71	Danny Shelton	
55	Simon, John	DE	6-2	260	10/14/1990	7	Ohio State	Youngstown, Ohio	72	Marshall Newhouse	
18	Slater, Matthew	WR	6-0	205	9/9/1985	12	UCLA	Anaheim, Calif.	74	Korey Cunningham	
4	Stidham, Jarrett	QB	6-3	215	8/8/1996	R	Auburn	Stephenville, Texas	75	Ted Karras	
62	Thuney, Joe	OL	6-5	308	11/18/1992	4	North Carolina State	Centerville, Ohio	76	Isaiah Wynn	
53	Van Noy, Kyle	LB	6-3	250	3/26/1991	6	Brigham Young	Reno, Nev.	83	Matt LaCosse	
84	Watson, Ben	TE	6-3	255	12/18/1980	16	Georgia	Rock Hill, S.C.	84	Ben Watson	
28	White, James	RB	5-10	205	2/3/1992	6	Wisconsin	Ft. Lauderdale, Fla.	85	Ryan Izzo	
33	Williams, Joejuan	CB	6-3	212	12/6/1997	R	Vanderbilt	Nashville, Tenn.	90	Shilique Calhoun	
50	Winovich, Chase	DL	6-3	250	4/19/1995	R	Michigan	Jefferson Hills, Pa.	91	Deatrich Wise Jr.	
91	Wise Jr., Deatrich	DL	6-5	275	7/26/1994	3	Arkansas	Carrollton, Texas	93	Lawrence Guy	
76	Wynn, Isaiah	OL	6-2	310	12/9/1995	2	Georgia	St. Petersburg, Fla.	99	Byron Cowart	
,,,	,, 1501011	OL	0 2	310	12/0/1000		oco.giu	Sa . etcisbuig, i id.	33	Sylvii Oowait	
DD 4 63	TICE COLLAD									DDACTICE COUAD	

7	Jake Bailey	P
11	Julian Edelman	WR
12	Tom Brady	QB
13	Phillip Dorsett II	WR
14	Mohamed Sanu Sr.	WR
15	N'Keal Harry	WR
16	Jakobi Meyers	WR
18	Matthew Slater	WR
21	Duron Harmon	DB
23	Patrick Chung	s
24	Stephon Gilmore	СВ
25	Terrence Brooks	DB
26	Sony Michel	RB
27	J.C. Jackson	DB
28	James White	RB
29	Justin Bethel	DB
30	Jason McCourty	CB
31	Jonathan Jones	DB
32	Devin McCourty	DB
33	Joejuan Williams	CB
34	Rex Burkhead	RB
37	Damien Harris	RB
38	Brandon Bolden	RB
43	Nate Ebner	DB
49	Joe Cardona	LS
50	Chase Winovich	DL
51	Ja'Whaun Bentley	LB
52	Elandon Roberts	LB
53	Kyle Van Noy	LB
54	Dont'a Hightower	LB
55	John Simon	DE
58	Jamie Collins Sr.	LB
61	Marcus Cannon	OL
62	Joe Thuney	OL
65	Jermaine Eluemunor	OL
66	James Ferentz	OL
69	Shaq Mason	OL
70	Adam Butler	DL
71	Danny Shelton	DL
72	Marshall Newhouse	OL
74	Korey Cunningham	OL
75	Ted Karras	OL
76	Isaiah Wynn	OL
83	Matt LaCosse	TE
84	Ben Watson	TE
85	Ryan Izzo	TE
90	Shilique Calhoun	LB
91	Deatrich Wise Jr.	DL
93	Lawrence Guy	DL
99	Byron Cowart	DL
	PRACTICE SQUAD	
#	NAME	POS

QB

PRACTICE SOLIAD

PRAC	PRACTICE SQUAD								
#	NAME	POS	HT	WT	BORN	YR	COLLEGE	H.S. HOMETOWN	
10	Adeboyejo, Quincy	WR	6-3	200	5/26/1995	2	Mississippi	Cedar Hill, Texas	
96	Bower, Tashawn	DL	6-5	250	2/18/1995	3	Louisiana State	Somerville, N.J.	
59	Hall, Terez	LB	6-2	235	11/18/1996	R	Missouri	Lithonia, Ga.	
45	Lee, Eric	DL	6-3	260	8/6/1994	3	South Florida	Daphne, Ala.	
35	Pickett, Adarius	DB	5-11	198	9/5/1996	R	UCLA	El Cerrito, Calif.	
17	Ross, Devin	WR	5-9	192	8/12/1995	1	Colorado	Los Angeles, Calif.	
92	Thurman, Nick	DL	6-4	305	6/12/1995	1	Houston	Dallas, Texas	
68	Toran, Najee	OL	6-2	305	11/15/1995	1	UCLA	Houston, Texas	

u.u.zoz u gumz
NAME
Quincy Adeboyejo

17         Devin Ross         WF           35         Adarius Pickett         DB           45         Eric Lee         DL           59         Terez Hall         LB           68         Najee Toran         OL           92         Nick Thurman         DL	#	NAME	POS
35         Adarius Pickett         DB           45         Eric Lee         DL           59         Terez Hall         LB           68         Najee Toran         OL           92         Nick Thurman         DL	10	Quincy Adeboyejo	WR
45         Eric Lee         DL           59         Terez Hall         LB           68         Najee Toran         OL           92         Nick Thurman         DL	17	Devin Ross	WR
59         Terez Hall         LB           68         Najee Toran         OL           92         Nick Thurman         DL	35	Adarius Pickett	DB
68 Najee Toran OL 92 Nick Thurman DL	45	Eric Lee	DL
92 Nick Thurman DL	59	Terez Hall	LB
	68	Najee Toran	OL
06 Tachawa Rower DI	92	Nick Thurman	DL
30 Tasilawii Dowei DL	96	Tashawn Bower	DL

RESERVE/INJURED

#	NAME	POS	HT	WT	BORN	YR	COLLEGE	H.S. HOMETOWN
60	Andrews, David	С	6-3	300	7/10/1992	5	Georgia	Johns Creek, Ga.
58	Davis, Keionta	DL	6-4	280	3/1/1994	3	Tennessee-Chattanooga	Chattanooga, Tenn.
46	Develin, James	FB	6-3	255	7/23/1988	7	Brown	Gilbertsville, Pa.
64	Froholdt, Hjalte	OL	6-5	310	8/20/1996	R	Arkansas	Bradenton, Fla.
42	Gant, Malik	DB	6-2	203	5/29/1997	R	Marshall	Washington, D.C.
3	Gostkowski, Stephen	K	6-1	215	1/28/1984	14	Memphis	Madison, Miss.
47	Johnson, Jakob	FB	6-3	255	12/15/1994	1	Tennessee	Stuttgart, Germany
36	King, Brandon	LB	6-2	220	6/8/1993	5	Auburn	Alabaster, Ala.
80	Olszewski, Gunner	WR	6-0	190	11/26/1996	R	Bemidji State	Alvin, Texas
95	Rivers, Derek	DE	6-5	250	5/9/1994	3	Youngstown State	Kinston, N.C.
41	Ross, D'Angelo	DB	5-9	190	10/29/1996	R	New Mexico	La Puente, Calif.
47 36 80 95	Johnson, Jakob King, Brandon Olszewski, Gunner Rivers, Derek	FB LB WR DE	6-3 6-2 6-0 6-5	255 220 190 250	12/15/1994 6/8/1993 11/26/1996 5/9/1994	1 5 R 3	Tennessee Auburn Bemidji State Youngstown State	Stuttgart, Germany Alabaster, Ala. Alvin, Texas Kinston, N.C.

|--|

	RESERVE/INJURED	
#	NAME	POS
3	Stephen Gostkowski	K
36	Brandon King	LB
41	D'Angelo Ross	DB
42	Malik Gant	DB
46	James Develin	FB
47	Jakob Johnson	FB
58	Keionta Davis	DL
60	David Andrews	С
64	Hjalte Froholdt	OL
80	Gunner Olszewski	WR
95	Derek Rivers	DE

PRACTICE SQUAD RESERVE/INJURED

#	NAME	POS	HT	WT	BORN	YR	COLLEGE	H.S. HOMETOWN
22	Melifonwu, Obi	DB	6-4	224	4/5/1994	3	Connecticut	Grafton, Mass.

### PRACTICE SQUAD RESERVE/INJURED

#	NAME	PUS
22	Obi Melifonwu	СВ

### RESERVE/NON-FOOTBALL INJURY

#	NAME	POS	HT	WT	BORN	YR	COLLEGE	H.S. HOMETOWN
63	Cajuste, Yodny	OL	6-5	310	2/21/1996	R	West Virginia	Miami, Fla.

### RESERVE/NON-FOOTBALL INJURY

#	NAME	POS
63	Yodny Cajuste	OL

### HEAD COACH: BILL BELICHICK

ASSISTANTS: Cam Achord, Assistant Special Teams; Steve Belichick, Secondary, Safeties; Bret Bielema, Defenisve Line; Moses Cabrera, Head Strength and Conditioning; Nick Caley, Tight Ends; DeMarcus Covington, Outside Linebackers; Ivan Fears, Running Backs; Joe Judge, Special Teams Coordinator/Wide Receivers; Mick Lombardi, Assistant Quarterbacks; Deron Mayo, Assistant Strength and Conditioning; Jerod Mayo, Inside Linebackers; Josh McDaniels, Offensive Coordinator/Quarterbacks; Mike Pellegrino, Cornerbacks; Cole Popovich, Assistant Running Backs; Dante Scarnecchia, Offensive Line.



	<u> </u>			De	cember 3	1, 2019		
#	NAME	POS	HT	WT	AGE	YR	COLLEGE	HOW ACQ.
2	Nick Folk	K	6-1	222	35	12	Arizona	FA-19
4	Jarrett Stidham	QB	6-3	215	23	R	Auburn	D4b-19
6	Cody Kessler	QB	6-1	215	26	4	Southern California	FA-19
7	Jake Bailey	P	6-2	205	22	R	Stanford	D5b-19
11	Julian Edelman	WR	5-10	198	33	11	Kent State	D7a-09
12	Tom Brady	QB	6-4	225	42	20	Michigan	D6b-00
13	Phillip Dorsett II	WR	5-10	192	26	5	Miami (Fla.)	TR (IND)-17
14	Mohamed Sanu Sr.	WR	6-2	210	30	8	Rutgers	TR (ATL)-19
15	N'Keal Harry	WR	6-4	225	22	R	Arizona State	D1-19
16	Jakobi Meyers	WR	6-2	200	23	R	North Carolina State	FA-19
18	Matthew Slater	WR	6-0	205	34	12	UCLA	D5-08
21	Duron Harmon	DB	6-1	205	28	7	Rutgers	D3b-13
23	Patrick Chung	S	5-11	215	32	11	Oregon	FA-14
24	Stephon Gilmore	СВ	6-1	202	29	8	South Carolina	UFA (BUF)-17
25	Terrence Brooks	DB	5-11	205	27	6	Florida State	UFA (NYJ)-19
26	Sony Michel	RB	5-11	215	24	2	Georgia	D1b-18
27	J.C. Jackson	DB	6-1	198	24	2	Maryland	FA-18
28	James White	RB	5-10	205	27	6	Wisconsin	D4b-14
29	Justin Bethel	DB	6-0	200	29	8	Presbyterian	FA-19
30	Jason McCourty	СВ	5-11	195	32	11	Rutgers	TR (CLE)-18
31	Jonathan Jones	DB	5-10	190	26	4	Auburn	FA-16
32	Devin McCourty	DB	5-10	195	32	10	Rutgers	D1-10
33	Joejuan Williams	CB	6-3	212	22	R	Vanderbilt	D2-19
34	Rex Burkhead	RB	5-10	215	29	7	Nebraska	UFA (CIN)-17
37	Damien Harris	RB	5-10	213	22	R	Alabama	D3b-19
38	Brandon Bolden	RB	5-11	220	29	8	Mississippi	UFA (MIA)-19
43	Nate Ebner	DB	6-0	215	31	8	Ohio State	D6-12
49	Joe Cardona	LS	6-3	245	27	5	Navy	D5-15
50	Chase Winovich	DL	6-3	250	24	R	Michigan	D3a-19
51	Ja'Whaun Bentlev	LB	6-2	255	23	2	Purdue	D5-19 D5-18
52	Elandon Roberts	LB	6-0	238	25	4	Houston	D6b-16
53		LB	6-3	250	28	6		
54	Kyle Van Noy Dont'a Hightower	LB	6-3	260	29	8	Brigham Young Alabama	TR (DET)-16 D1b-12
55	John Simon	DE	6-2	260	29	7	Ohio State	FA-18
58			6-3	255		7		
	Jamie Collins Sr.	LB			30		Southern Mississippi	FA-19
61	Marcus Cannon	OL	6-6	335	31	9	Texas Christian	D5a-11
62	Joe Thuney	OL	6-5	308	27	4	North Carolina State	D3a-16
65	Jermaine Eluemunor	OL	6-4	335	25	3	Texas A&M	TR (BAL)-19
66	James Ferentz	OL	6-2	300	30	4	Iowa	FA-17
69	Shaq Mason	OL	6-1	310	26	5	Georgia Tech	D4c-15
70	Adam Butler	DL	6-5	300	25	3	Vanderbilt	FA-17
71	Danny Shelton	DL	6-2	345	26	5	Washington	FA-19
72	Marshall Newhouse	OL	6-4	330	31	10	Texas Christian	FA-19
74	Korey Cunningham	OL	6-6	311	24	2	Cincinnati	TR (ARI)-19
75	Ted Karras	OL	6-4	305	26	4	Illinois	D6c-16
76	Isaiah Wynn	OL	6-2	310	24	2	Georgia	D1a-18
83	Matt LaCosse	TE	6-6	255	27	4	Illinois	FA-19
84	Ben Watson	TE	6-3	255	39	16	Georgia	FA-19
85	Ryan Izzo	TE	6-5	255	24	2	Florida State	D7c-18
90	Shilique Calhoun	LB	6-4	260	27	4	Michigan State	FA-19
91	Deatrich Wise Jr.	DL	6-5	275	25	3	Arkansas	D4-17
93	Lawrence Guy	DL	6-4	315	29	9	Arizona State	UFA (BAL)-17
99	Byron Cowart	DL	6-3	300	23	R	Maryland	D5a-19

### PRACTICE SQUAD

#	NAME	POS	HT	WT	AGE	YR	COLLEGE	HOW ACQ.
10	Quincy Adeboyejo	WR	6-3	200	24	2	Mississippi	FA-19
17	Devin Ross	WR	5-9	192	24	1	Colorado	FA-19
35	Adarius Pickett	DB	5-11	198	23	R	UCLA	FA-19
45	Eric Lee	DL	6-3	260	25	3	South Florida	FA-19
59	Terez Hall	LB	6-2	235	23	R	Missouri	FA-19
68	Najee Toran	OL	6-2	305	24	1	UCLA	FA-19
92	Nick Thurman	DL	6-4	305	24	1	Houston	FA-19
96	Tashawn Bower	DL	6-5	250	24	3	Louisiana State	FA-19

### RESERVE/INJURED

#	NAME	POS	HT	WT	AGE	YR	COLLEGE	DATE
3	Stephen Gostkowski	K	6-1	215	35	14	Memphis	(10/2/2019)
36	Brandon King	LB	6-2	220	26	5	Auburn	(8/25/2019)
41	D'Angelo Ross	DB	5-9	190	23	R	New Mexico	(8/13/2019)
42	Malik Gant	DB	6-2	203	22	R	Marshall	(8/31/2019)
46	James Develin	FB	6-3	255	31	7	Brown	(9/23/2019)
47	Jakob Johnson	FB	6-3	255	25	1	Tennessee	10/14/2019)
58	Keionta Davis	DL	6-4	280	25	3	Tennessee-Chattanooga	(8/26/2019)
60	David Andrews	С	6-3	300	27	5	Georgia	(8/31/2019)
64	Hjalte Froholdt	OL	6-5	310	23	R	Arkansas	(8/31/2019)
80	Gunner Olszewski	WR	6-0	190	23	R	Bemidji State	(11/19/19)
95	Derek Rivers	DE	6-5	250	25	3	Youngstown State	(8/31/2019)

### PRACTICE SQUAD RESERVE/INJURED

#	NAME	POS	HT	WT	AGE	YR	COLLEGE	DATE
22	Obi Melifonwu	DB	6-4	224	25	3	Connecticut	(11/16/2019)

|--|

#	NAME	POS	HT	WT	AGE	YR	COLLEGE	DATE
63	Yodny Cajuste	OI	6-5	310	23	R	West Virginia	(8/31/2019)



# 2019 Positional Roster

## NAME   POS   HT   WT   BORN   W   COLLEGE   H.S. HOMETOWN		A				December 31,	2019		
						DEFENSE (2	24)		
20			POS	нт	WT	BORN	YR	COLLEGE	H.S. HOMETOWN
99 Cowet, Byrnol DL G-3 300 S/20/1995 R. Maryland Tampa, File 130 Guy, Lawrence DL G-64 315 3/17/1990 9 Artono State Las Vospas, Nov. 71 Shelten, Danny DL G-2 365 8/20/1993 5 Weshington Auburn, Wash. 71 Shelten, Danny DL G-2 365 8/20/1993 5 Weshington Auburn, Wash. 71 Shelten, Danny DL G-2 365 8/20/1995 R. McHoligan Jefferson Hills, Pot. 70 Chiu State Variation, Times and Committed C			DL	6-5	300	4/12/1994	3	Vanderbilt	Duncanville, Texas
1   Shelton, Danny									
55   Simon, John   DE   6-2   Zeig   101/41/990   7   Ohio Solet   Youngstown, Ohio   11   Wise Jr., Destrich   DL   6-5   Z75   7/26/1994   3   Arkanass   Carrollinn, Tocas   The Intellecture   Destrict	93	Guy, Lawrence	DL	6-4	315	3/17/1990		Arizona State	Las Vegas, Nev.
10   Wise								-	
19   Wes F., Destrich   Destrich   Destrich   Destrick   Destric									- '
								-	
Semilleg.   18			DL	0-3	2/3	7/20/1994	3	Alkalisas	Carrollon, Texas
Second			LB	6-2	255	8/24/1996	2	Purdue	Glenarden, Md.
September   Sept	90	Calhoun, Shilique	LB	6-4	260	3/20/1992	4	Michigan State	Middletown, N.J.
Separation   Color		,				10/20/1989		* * *	
Say Now, Nye									
DEFENSIVE BACK (11)   29   Bethel, Justin   DB   6-0   200   6/17/1990   8   Presbyterian   Blythewood, S.C.									
29   Bethel, Justim   D8   6-0   200   6/17/1990   8   Prestlyteriam   Blythewcood, S.C.		** *	LD	0-3	230	3/20/1991	U	brigham roung	Keno, Nev.
23			DB	6-0	200	6/17/1990	8	Presbyterian	Blythewood, S.C.
33   Ebner, Nate   D8   6-0   215   12/14/1988   8   Ohio State   Dublin, Ohio, Ohio		Brooks, Terrence		5-11	205	3/2/1992	6	Florida State	Dunnellon, Fla.
24   Gilmore, Stephon   CB   6-1   202   9/19/1999   7   Rutgers   Magnolia, Del.								_	Rancho Cucamonga, Calif.
22   Alarson, Duron   DB   6-1   205   1/24/1991   7   Rutgers   Magnolia, Del.   Immolece, Fla.   31   Jones, Jonathan   DB   5-10   190   9/20/1993   4   Auhrum   Carroltino, Ga.   32   McCaurty, Devin   DB   5-10   195   8/13/1987   11   Rutgers   Nyack, N.Y.   30   McCaurty, Jasson   CB   6-3   212   12/6/1997   R   Rutgers   Nyack, N.Y.   Nyac									
27   Jackson, J.C.   DB   6-1   198   11/17/1995   2   Manyland   Immodelec, Fla.									
31   Jones, Jonathan   DB   5-10   190   9/20/1993   4   Auburn   Carrolton, Ga.		,						-	,
McCourty, Devin   DB   5-10   195   8/13/1987   10   Rudgers   Nyack, N.Y.								·	
# NAME POS HT WT BORN YR COLLEGE H.S. HOMETOWN OFFENSE (12)  ## NAME POS HT WT BORN YR COLLEGE H.S. HOMETOWN OFFENSE (12)  ## Cannon, Marcus OL 6-6 331 57/1995 2 Cincinnali Montavalo, Ala.  ## Cannon, Marcus OL 6-6 311 57/1995 2 Cincinnali Montavalo, Ala.  ## Cannon, Marcus OL 6-6 311 57/1995 2 Cincinnali Montavalo, Ala.  ## Cannon, Marcus OL 6-6 311 57/1995 2 Cincinnali Montavalo, Ala.  ## Cannon, Marcus OL 6-6 311 57/1995 4 Iowa Iowa City, Iowa City, Iowa Iowa City, Iowa Iowa City,		McCourty, Devin					10		
# NAME POS HT WT BORN YR COLLEGE H.S.HOMETOWN OFFENSIVE LINE (9) 61 Cannon, Marcus OL 6-6 335 5/6/1988 9 Texas Christian Odessa, Toxas 74 Cunningham, Korey OL 6-6 331 5/17/1995 2 Cincinnati Montavalko, Ala. 65 Eluemunor, Jermaine OL 6-4 335 12/13/1994 3 Texas A&M Rockaway, N.J. 75 Karras, Ted OL 6-4 305 3/16/1993 4 Illinois Carlos City, Iowa 109 Alboro, Shaq shall OL 6-1 310 8/28/1993 5 Georgia Tech Columbia, Tenn. 22 Newhouse, Marshall OL 6-4 330 9/29/1988 10 Texas Christian Dallas, Texas 62 Thurey, Joe OL 6-5 308 11/18/1992 4 North Carolina State Carlos Christian Dallas, Texas 64 North Carolina State Carlos Christian								-	
# NAME POS HT WT BORN YR COLLEGE H.S. HONETOWN OFFENSIVE LINE (9) 61 Cannon, Marcus OL 6-6 335 5/6/1988 9 Texas Christian Odessa, Texas At Cannon, Marcus OL 6-6 311 5/17/1995 2 Cincinnail Montavalo, Ala, Cannon, Marcus OL 6-6 311 5/17/1995 2 Cincinnail Montavalo, Ala, Cannon, Marcus OL 6-6 311 5/17/1995 2 Cincinnail Montavalo, Ala, Cannon, Marcus OL 6-1 310 8/28/1999 4 lowa lowa City, Iowa Cit	33	Williams, Joejuan	СВ	6-3	212			Vanderbilt	Nashville, Tenn.
OFFENSIVE LINE (9)	#	NAME	POS	нт	WT			COLLEGE	H.S. HOMETOWN
61   Cannon, Marcus   OL   6-6   335   516/1988   9   Texas Christian   Odessa, Texas   Odes						BORN			IND. HOMETOWN
65   Eluemunor, Jemmaine   OL   6-4   335   12/13/1994   3   Texas A&M   Rockaway, N.J.			OL	6-6	335	5/6/1988	9	Texas Christian	Odessa, Texas
Farentz, James									,
TS   Karras, Ted									•
69 Mason, Shaq									•
Responsible   OL   6-4   330   9/29/1988   10   Texas Christian   Dallas, Texas   Centerville, Ohio   76   Wynn, Isaiah   OL   6-2   310   12/9/1995   2   Georgia   St. Petersburg, Fla.									
62 Thuney, Joe   76 Wynn, Isalah   76 Wynn, Isalah   76 Wynn, Isalah   77 O Wynn, Isalah   78 OUARTERBACK (3)   78 Brady, Tom   78 OB 64   79 OB 65   79 OB 67   79 OB 67 OB 70   79 OB 67   79 OB 67 OB 70   79 OB 7 79 OB 70   79 OB 70   79 OB								-	
QUARTERBACK (3)  12 Brady, Tom	62		OL	6-5	308		4	North Carolina State	
12 Brady, Tom QB 6-1 215 8/3/1977 20 Michigan San Mateo, Calif. 6 Kessler, Cody QB 6-1 215 8/8/1996 R A Uburn Stephenville, Texas WIDE RECEIVER (6) 13 Dorsett II, Phillip WR 5-10 198 5/22/1986 11 Kent State Redwood City, Calif. 15 Harry, N'Keal WR 6-1 225 12/17/1997 R Arizona State Chandler, Ariz. 15 Mary, Breez, Jakobi WR 6-2 200 11/9/1996 R North Carolina State Chandler, Ariz. 16 Meyers, Jakobi WR 6-2 200 11/9/1996 R North Carolina State Chandler, Ariz. 18 Slater, Mothawed WR 6-2 201 11/9/1996 R North Carolina State Lithonia, Ga. 14 Sanu Sr., Mohamed WR 6-2 201 8/22/1989 8 Rutgers South Brunswick, N.J. 18 Slater, Matthew WR 6-0 205 9/9/1985 12 UCLA Anaheim, Calif. RUNNING BACK (5) 13 Bolden, Brandon RB 5-11 220 1/26/1990 8 Mississippi Baton Rouge, La. 4 Burkhead, Rex RB 5-10 215 7/2/1990 7 Nebraska Plano, Texas 37 Harris, Damien RB 5-11 213 2/11/1997 R Alabama Richmond, Ky. 26 Michel, Sony RB 5-11 213 2/11/1997 R Alabama Richmond, Ky. 28 White, James RB 5-10 205 2/3/1992 6 Wisconsin Ft. Lauderdale, Fla. 11GHT END (3) 15 Izzo, Ryan TE 6-5 255 12/21/1995 2 Florida State Sparta, N.J. 38 LacCosse, Matt TE 6-6 255 9/21/1992 4 Millinois Naperville, Illi. 84 Watson, Ben TE 6-3 255 12/18/1990 16 Georgia Rock Hill, S.C. SPECIALISTS (3)  # NAME POS HT WT BORN YR COLLEGE H.S. HOMETOWN  SPECIALISTS (3)  # NAME POS HT WT BORN YR COLLEGE H.S. HOMETOWN  SPECIALISTS (3)  # NAME POS HT WT BORN YR COLLEGE H.S. HOMETOWN  RESERVE/INJURED (11)  60 Andrews, David C 6-3 300 7/10/1992 5 Georgia Johns Creek, Ga. Andrews, David, James FB 6-3 255 7/23/1988 7 Brown Gibbertswille, Pa. 44 Brown, Johns, Joh		•	OL	6-2	310	12/9/1995	2	Georgia	St. Petersburg, Fla.
6 Kessler, Cody 4 Stidham, Jarrett QB 6-3 215 8/8/1996 R Auburn Stehenfield, Calif. 4 Stidham, Jarrett QB 6-3 215 8/8/1996 R Auburn Stehenfield, Calif. Tedeman, Julian Dorsett II, Phillip WR 5-10 192 1/5/1993 5 Miami (Fla.) 11 Edelman, Julian WR 5-10 198 5/22/1986 11 Kent State Redwood City, Calif. 15 Harry, N'Keal WR 6-4 225 12/17/1997 R Arizona State Chandler, Ariz. 16 Meyers, Jakobi WR 6-2 200 11/19/1996 R North Carolina State Chandler, Ariz. 16 Meyers, Jakobi WR 6-2 200 11/19/1996 R North Carolina State Chandler, Ariz. 18 Slater, Matthew WR 6-0 205 9/9/1985 12 UCLA Anaheim, Calif. NUNNING BACK (5) 38 Bolden, Brandon RB 5-11 220 1/26/1990 8 Mississippi Baton Rouge, La. 34 Burkhead, Rex RB 5-10 215 7/2/1990 7 Nebraska Plano, Texas 37 Harris, Damien RB 5-11 215 2/17/1997 R Alabama Plano, Texas 38 White, James RB 5-10 215 7/2/1990 2 Georgia Plantation, Fla. 26 Michel, Sony RB 5-11 215 2/17/1995 2 Georgia Plantation, Fla. 27 White, James RB 5-10 205 2/3/1992 2 Georgia Plantation, Fla. 38 LaCosse, Matt TE 6-6 255 9/21/1992 4 Illinois Naperville, Illi 39 Lacosse, Matt TE 6-6 255 9/21/18/1990 16 Georgia Rock Hill, S.C.  SPECIALISTS (3) 7 Bailey, Jake P 6-2 205 6/18/1997 R Stanford Solana Beach, Calif. 4 Watson, Ben TE 6-3 255 12/18/1990 16 Georgia Rock Hill, S.C.  SPECIALISTS (3) 7 Bailey, Jake P 6-2 205 6/18/1997 R Stanford Solana Beach, Calif. 4 Gardona, Joe LS 6-3 245 4/16/1992 5 Navy El Cajon, Calif. 4 Gardona, Joe LS 6-3 245 4/16/1992 5 Navy El Cajon, Calif. 5 Feight, Nick R 6-1 212 11/15/1984 12 Arizona Sherman Oaks, Calif. 4 Gardona, Joe LS 6-3 255 7/23/1988 7 Brown Gilbertsville, Pa. 4 MAME POS HT WT BORN YR COLLEGE H.S. HOMETOWN  RESERVE/INJURED (11) 4 GARDAM RESERVE/INJURED (11) 5 Georgia Johns Creek, Ga. 5 Davis, Keionta DL 6-4 280 3/1/1994 12 Arizona Sherman Oaks, Calif. 5 Gootkowski, Stephen K 6-1 215 1/2/8/1988 1 H Memphis Madison, Miss. 4 Johnson, Jakob FB 6-3 255 12/16/1994 1 Tennessee Chattanooga Chattanooga, Tenn. 4 Gootkowski, Stephen K 6-1 215 1/2/8/1989 R Remigilistate Alvin, Texas 5 Gootkowsk									
## Stidham, Jarrett QB		• • • • • • • • • • • • • • • • • • • •	-					-	
## NAME POS HT   Phillip   WR   5-10   192   15/51993   5   Miami (Fla.)   Ft. Lauderdale, Fla.			-						
11   Edelman, Julian   WR   5-10   198   5/22/1986   11   Kent State   Redwood City, Calif.			ζ-			-, -,			,
15 Harry, N'Keal WR 6-4 225 12/17/1997 R Arizona State Chandler, Ariz. 16 Meyers, Jakobi WR 6-2 200 11/9/1996 R North Carolina State Lithonia, Ga. 18 Slater, Matthew WR 6-0 205 9/9/1985 12 UCLA Anaheim, Calif. 18 Slater, Matthew WR 6-0 205 9/9/1985 12 UCLA Anaheim, Calif. RUNNING BACK (5) 38 Bolden, Brandon RB 5-11 220 1/26/1990 8 Mississippi Baton Rouge, La. 34 Burkhead, Rex RB 5-10 215 7/2/1990 7 Nebraska Plano, Texas 37 Harris, Damien RB 5-11 213 2/11/1997 R Alabama Richmond, Ky. 28 White, James RB 5-11 215 2/17/1995 2 Georgia Plantation, Fla. 28 White, James RB 5-10 205 2/3/1992 6 Wisconsin Pt. Lauderdale, Fla. TIGHT END (3) 85 Izzo, Ryan TE 6-5 255 12/21/1995 2 Florida State Sparta, N.J. 83 LaCosse, Matt TE 6-6 255 9/21/1992 4 Illinois Naperville, Illi. 84 Watson, Ben TE 6-3 255 12/18/1990 16 Georgia Rock Hill, S.C.  ***SPECIALISTS (3)**  ****SPECIALISTS (3)**  ****SPECIALISTS (3)**  ****SPECIALISTS (3)**  ****SPECIALISTS (3)**  ****SPECIALISTS (3)**  *****SPECIALISTS (3)**  *****SPECIALISTS (3)**  *****SPECIALISTS (3)**  *****PRESERVE/INJURED (11)**  ********************************	13	Dorsett II, Phillip	WR	5-10	192	1/5/1993	5	Miami (Fla.)	Ft. Lauderdale, Fla.
16         Meyers, Jakobi         WR         6-2         200         11/9/1996         R         North Carolina State         Lithonia, Ga.           14         Sanu Sr., Mohamed         WR         6-2         210         8/22/1989         8         Rutgers         South Brunswick, N.J.           18         Slater, Matthew         WR         6-0         205         9/9/1985         12         UCLA         Anaheim, Calif.           RUNNING BACK (S)         Baton Ronge, La.         8         5-11         220         1/26/1990         8         Mississippi         Baton Rouge, La.           38         Burkhead, Rex         RB         5-11         215         7/2/1990         7         Nebraska         Plano, Texas           37         Harris, Damien         RB         5-11         215         2/17/1995         2         Georgia         Plantation, Fla,           26         Michel, Sony         RB         5-11         215         2/17/1995         2         Georgia         Plantation, Fla,           28         White, James         RB         5-10         215         2/17/1995         2         Florida State         Sparta, NJ.           80         LaCosose, Matt         TE         6-6									**
14 Sanu Sr., Mohamed WR 6-2 210 8/22/1989 8 Rutgers South Brunswick, N.J. 18 Slater, Matthew WR 6-0 205 9/9/1985 12 UCLA Anaheim, Calif.  RINNING BACK (5)  38 Bolden, Brandon RB 5-11 220 1/26/1990 8 Mississippi Baton Rouge, La. 34 Burkhead, Rex RB 5-10 215 7/2/1990 7 Nebraska Plano, Texas 37 Harris, Damien RB 5-11 213 2/11/1997 R Alabama Richmond, Ky. 26 Michel, Sony RB 5-11 215 2/17/1995 2 Georgia Plantation, Fla, 28 White, James RB 5-10 205 2/3/1992 6 Wisconsin Ft. Lauderdale, Fla.  TIGHT END (3) 85 Izzo, Ryan TE 6-5 255 12/21/1995 2 Florida State Sparta, N.J. 83 LaCosse, Matt TE 6-6 255 9/21/1992 4 Illinois Naperville, Illi. 84 Watson, Ben TE 6-3 255 12/18/1980 16 Georgia Rock Hill, S.C.  ***PECIALISTS (3)**  # NAME POS HT WT BORN YR COLLEGE H.S. HOMETOWN  SPECIALISTS (3)  7 Bailey, Jake P 6-2 205 6/18/1997 R Stanford Solana Beach, Calif. 49 Cardona, Joe LS 6-3 245 4/16/1992 5 Navy El Cajon, Calif. 49 Cardona, Joe LS 6-3 245 4/16/1992 5 Navy El Cajon, Calif. 49 Cardona, Joe LS 6-3 245 4/16/1992 5 Navy El Cajon, Calif. 49 Cardona, Joe LS 6-3 245 4/16/1992 5 Navy El Cajon, Calif. 49 Cardona, Joe LS 6-3 245 4/16/1992 5 Navy El Cajon, Calif. 49 Cardona, Joe LS 6-3 245 4/16/1992 5 Navy El Cajon, Calif. 49 Cardona, Joe LS 6-3 245 4/16/1992 5 Navy El Cajon, Calif. 49 Cardona, Joe LS 6-3 245 4/16/1992 5 Navy El Cajon, Calif. 40 Andrews, David C 6-3 300 7/10/1992 5 Georgia Johns Creek, Ga. 58 Davis, Kelonta DL 6-4 280 3/1/1994 3 Tennessee-Chattanooga Chattanooga, Tenn. 46 Develin, James FB 6-3 255 7/23/1988 7 Brown Gilbertsville, Pa. 47 Alames FB 6-3 255 12/15/1994 1 Memphis Madison, Miss. 47 Johnson, Jakob FB 6-3 255 12/15/1994 1 Tennessee Stuttgart, Germany 48 Golskowski, Stephen K 6-1 215 1/28/1996 R Bemidji State Alvin, Texas 49 Reserve/Non-Football Indure. 40 Olszewski, Gunner WR 6-0 190 11/26/1996 R Bemidji State Alvin, Texas 49 Reserve/Non-Football Indure. 40 Olszewski, Gunner WR 6-0 190 11/26/1996 R Bemidji State Alvin, Texas 40 Olszewski, Gunner WR 6-0 190 11/26/1996 R Remidji State Alvin, Texas									,
18   Slater, Matthew   WR   6-0   205   9/9/1985   12   UCLA   Anaheim, Calif.   RUNNING BACK (S)									
RUNNING BACK (5)   38   Bolden, Brandon   RB   5-11   220   1/26/1990   8   Mississippi   Baton Rouge, La.		,						-	
34   Burkhead, Rex   RB   5-10   215   7/2/1990   7   Nebraska   Plano, Texas   37   Harris, Damien   RB   5-11   213   2/11/1997   R   Alabama   Richmond, Ky.   26   Michel, Sony   RB   5-11   215   2/17/1995   2   Georgia   Plantation, Fla, 28   White, James   RB   5-10   205   2/3/1992   6   Wisconsin   Ft. Lauderdale, Fla.   TIGHT END (3)						.,.,			,
Alabama									<del>-</del> ·
26 Michel, Sony RB 5-11 215 2/17/1995 2 Georgia Plantation, Fla, 28 White, James RB 5-10 205 2/3/1992 6 Wisconsin Ft. Lauderdale, Fla. TIGHT END (3)  85 Izzo, Ryan TE 6-5 255 12/21/1995 2 Florida State Sparta, N.J. 83 LaCosse, Matt TE 6-6 255 9/21/1992 4 Illinois Naperville, Illi. 84 Watson, Ben TE 6-3 255 12/18/1980 16 Georgia Rock Hill, S.C. SPECIALISTS (3)  # NAME POS HT WT BORN YR COLLEGE H.S. HOMETOWN  SPECIALISTS (3)  7 Bailey, Jake P 6-2 205 6/18/1997 R Stanford Solana Beach, Calif. 49 Cardona, Joe LS 6-3 245 4/16/1992 5 Navy El Cajon, Calif. 49 Cardona, Joe LS 6-3 245 4/16/1992 5 Navy El Cajon, Calif. 2 Folk, Nick K 6-1 222 11/15/1984 12 Arizona Sherman Oaks, Calif. RESERVE/INJURED (11)  # NAME POS HT WT BORN YR COLLEGE H.S. HOMETOWN  RESERVE/INJURED (11)  60 Andrews, David C 6-3 300 7/10/1992 5 Georgia Johns Creek, Ga. Charlews, David C 6-4 280 3/1/1994 3 Tennessee-Chattanooga Chattanooga, Tenn. 46 Develin, James FB 6-3 255 7/23/1988 7 Brown Gilbertsville, Pa. 64 Froholdt, Hjalte OL 6-5 310 8/20/1996 R Arkansas Bradenton, Fla. 42 Gant, Malik DB 6-2 203 5/29/1997 R Marshall Washington, D.C. 64 27 Johnson, Jakob FB 6-3 255 12/15/1994 1 Tennessee Stuttgart, Germany 36 King, Brandon LB 6-2 220 6/8/1993 5 Auburn Alabaster, Ala. 80 Olszewski, Gunner WR 6-0 190 11/26/1996 R Bemidji State Alvin, Texas 95 Rivers, Derek DE 6-5 250 5/9/1994 3 Youngstown State Kinston, N.C. 41 Ross, D'Angelo DB 5-9 190 10/29/1996 R New Mexico LaPuente, Calif.									
# NAME POS HT WT BORN YR COLLEGE H.S. HOMETOWN  # NAME POS HT WT BORN YR COLLEGE H.S. HOMETOWN  # NAME POS HT WT BORN YR COLLEGE H.S. HOMETOWN  ***RESERVE/INJURED** (11)**  ***RAME POS HT WT BORN YR COLLEGE H.S. HOMETOWN  ***RESERVE/INJURED** (11)**  ***RAME POS HT WT BORN YR COLLEGE H.S. HOMETOWN  ***POS H									-
# NAME POS HT WT BORN YR COLLEGE H.S. HOMETOWN  #* NAME POS HT WT BORN YR COLLEGE H.S. HOMETOWN  *** PRESERVE/INJURED (11)**  *** NAME POS HT WT BORN YR COLLEGE H.S. HOMETOWN  *** POS HT WT BORN YR COLLEGE H.S. HOMETOWN  *** NAME POS HT WT BORN YR COLLEGE H.S. HOMETOWN  *** PECIALISTS (3)**  7 Bailey, Jake P 6-2 205 6/18/1997 R Stanford Solana Beach, Calif. 49 Cardona, Joe LS 6-3 245 4/16/1992 5 Navy El Cajon, Calif. 2 Folk, Nick K 6-1 222 11/15/1984 12 Arizona Sherman Oaks, Calif. 2 Folk, Nick K 6-1 222 11/15/1984 12 Arizona Sherman Oaks, Calif. 2 Folk, Nick K 6-1 222 11/19/1984 12 Arizona Sherman Oaks, Calif. 3 Davis, Keionta DL 6-4 280 3/1/1994 3 Tennessee-Chattanooga Chattanooga, Tenn. 46 Develin, James FB 6-3 255 7/23/1988 7 Brown Gilbertsville, Pa. 64 Froholdt, Hjalte OL 6-5 310 8/20/1996 R Arkansas Bradenton, Fla. 42 Gant, Malik DB 6-2 203 5/29/1997 R Marshall Washington, D.C. 3 Gostkowski, Stephen K 6-1 215 1/28/1984 14 Memphis Madison, Miss. 47 Johnson, Jakob FB 6-3 255 12/15/1994 1 Tennessee Stuttgart, Germany 36 King, Brandon LB 6-2 220 6/8/1993 5 Auburn Alabaster, Ala. 80 Olszewski, Gunner WR 6-0 190 11/26/1996 R Bemidji State Alvin, Texas 95 Rivers, Derek DB 6-5 250 5/9/1994 3 Youngstown State Kinston, N.C. LaPuente, Calif. RESERVE/NON-FOOTBALL INJURY (1)		-						•	
85         Izzo, Ryan         TE         6-5         255         12/21/1995         2         Florida State         Sparta, N.J.           83         LaCosse, Matt         TE         6-6         255         9/21/1992         4         Illinois         Naperville, Illi.           84         Watson, Ben         TE         6-3         255         12/18/1980         16         Georgia         Rock Hill, S.C.           SPECIALISTS (3)           ** NAME         POS         HT         WT         BORN         YR         COLLEGE         H.S. HOMETOWN           SPECIALISTS (3)           7         Bailey, Jake         P         6-2         205         6/18/1997         R         Stanford         Solana Beach, Calif.           49         Cardona, Joe         LS         6-3         245         4/16/1992         5         Navy         El Cajon, Calif.           49         Cardona, Joe         LS         6-3         245         4/16/1992         12         Arizona         Sherman Oaks, Calif.           **** Name         POS         HT         WT         BORN         YR         COLLEGE         H.S. HOMETOWN           *** NAME			ND.	5 10	200	-10,100	Ü	56015	Lauder dailey i lui
# NAME POS HT WT BORN YR COLLEGE H.S. HOMETOWN  SPECIALISTS (3)  # NAME POS HT WT BORN YR COLLEGE H.S. HOMETOWN  SPECIALISTS (3)  7 Bailey, Jake P 6-2 205 6/18/1997 R Stanford Solana Beach, Calif. 49 Cardona, Joe LS 6-3 245 4/16/1992 5 Navy El Cajon, Calif. 2 Folk, Nick K 6-1 222 11/15/1984 12 Arizona Sherman Oaks, Calif.  # NAME POS HT WT BORN YR COLLEGE H.S. HOMETOWN  RESERVE/INJURED (11)  60 Andrews, David C 6-3 300 7/10/1992 5 Georgia Johns Creek, Ga. 58 Davis, Keionta DL 6-4 280 3/1/1994 3 Tennessee-Chattanooga Chattanooga, Tenn. 46 Develin, James FB 6-3 255 7/23/1988 7 Brown Gilbertsville, Pa. 64 Froholdt, Hjalte OL 6-5 310 8/20/1996 R Arkansas Bradenton, Fla. 42 Gant, Malik DB 6-2 203 5/29/1997 R Marshall Washington, D.C. 3 Gostkowski, Stephen K 6-1 215 1/28/1984 14 Memphis Madison, Miss. 47 Johnson, Jakob FB 6-3 255 12/15/1994 1 Tennessee Stuttgart, Germany 36 King, Brandon LB 6-2 220 6/8/1993 5 Auburn Alabaster, Ala. 80 Olszewski, Gunner WR 6-0 190 11/26/1996 R Bemidji State Alvin, Texas 95 Rivers, Derek DE 6-5 250 5/9/1994 3 Youngstown State Kinston, N.C. 41 Ross, D'Angelo DB 5-9 190 10/29/1996 R New Mexico LaPuente, Calif.	85	Izzo, Ryan							
# NAME POS HT WT BORN YR COLLEGE H.S. HOMETOWN  SPECIALISTS (3)  7 Bailey, Jake P 6-2 205 6/18/1997 R Stanford Solana Beach, Calif. 49 Cardona, Joe LS 6-3 245 4/16/1992 5 Navy El Cajon, Calif. 2 Folk, Nick K 6-1 222 11/15/1984 12 Arizona Sherman Oaks, Calif. 2 Folk, Nick K 6-1 222 11/15/1984 12 Arizona Sherman Oaks, Calif. 2 Folk, Nick K 6-1 222 11/15/1984 12 Arizona Sherman Oaks, Calif. 2 Folk, Nick K 6-1 222 11/15/1984 12 Arizona Sherman Oaks, Calif. 3 FESERVE/INJURED (11)  # NAME POS HT WT BORN YR COLLEGE H.S. HOMETOWN  RESERVE/INJURED (11)  60 Andrews, David C 6-3 300 7/10/1992 5 Georgia Johns Creek, Ga. 58 Davis, Keionta DL 6-4 280 3/1/1994 3 Tennessee-Chattanooga Chattanooga, Tenn. 46 Develin, James FB 6-3 255 7/23/1988 7 Brown Gilbertsville, Pa. 64 Froholdt, Hjalte OL 6-5 310 8/20/1996 R Arkansas Bradenton, Fla. 42 Gant, Malik DB 6-2 203 5/29/1997 R Marshall Washington, D.C. 3 Gostkowski, Stephen K 6-1 215 1/28/1984 14 Memphis Madison, Miss. 47 Johnson, Jakob FB 6-3 255 12/15/1994 1 Tennessee Stuttgart, Germany 36 King, Brandon LB 6-2 200 6/8/1993 5 Auburn Alabaster, Ala. 80 Olszewski, Gunner WR 6-0 190 11/26/1996 R Bemidji State Alvin, Texas 95 Rivers, Derek DE 6-5 250 5/9/1994 3 Youngstown State Kinston, N.C. 41 Ross, D'Angelo DB 5-9 190 10/29/1996 R New Mexico LaPuente, Calif.									
# NAME POS HT WT BORN YR COLLEGE H.S. HOMETOWN  SPECIALISTS (3)  7 Bailey, Jake P 6-2 205 6/18/1997 R Stanford Solana Beach, Calif. 49 Cardona, Joe LS 6-3 245 4/16/1992 5 Navy El Cajon, Calif. 2 Folk, Nick K 6-1 222 11/15/1984 12 Arizona Sherman Oaks, Calif.  ***RESERVE/INJURED (11)  # NAME POS HT WT BORN YR COLLEGE H.S. HOMETOWN  RESERVE/INJURED (11)  60 Andrews, David C 6-3 300 7/10/1992 5 Georgia Johns Creek, Ga. 58 Davis, Keionta DL 6-4 280 3/1/1994 3 Tennessee-Chattanooga Chattanooga, Tenn. 46 Develin, James FB 6-3 255 7/23/1988 7 Brown Gilbertsville, Pa. 64 Froholdt, Hjalte OL 6-5 310 8/20/1996 R Arkansas Bradenton, Fla. 42 Gant, Malik DB 6-2 203 5/29/1997 R Marshall Washington, D.C. 3 Gostkowski, Stephen K 6-1 215 1/28/1984 14 Memphis Madison, Miss. 47 Johnson, Jakob FB 6-3 255 12/15/1994 1 Tennessee Stuttgart, Germany 36 King, Brandon LB 6-2 220 6/8/1993 5 Auburn Alabaster, Ala. 80 Olszewski, Gunner WR 6-0 190 11/26/1996 R Bemidji State Alvin, Texas 95 Rivers, Derek DE 6-5 250 5/9/1994 3 Youngstown State Kinston, N.C. 41 Ross, D'Angelo DB 5-9 190 10/29/1996 R New Mexico LaPuente, Calif.	84	vvatson, Ben	IE	6-3	255			Georgia	KOCK HIII, S.C.
SPECIALISTS (3)   7	#	NAME	POS	нт	WT			COLLEGE	H.S. HOMETOWN
7         Bailey, Jake         P         6-2 bill         205 bill         6/18/1997 bill         R Stanford         Solana Beach, Calif.           49         Cardona, Joe         LS         6-3 bill         245 bill         4/16/1992 bill         5 Navy         El Cajon, Calif.           RESERVE/INJURED (11)           *** NAME         POS         HT         WT         BORN         YR         COLLEGE         H.S. HOMETOWN           RESERVE/INJURED (11)           60         Andrews, David         C         6-3 bill         300 bill         7/10/1992 bill         5 Georgia         Johns Creek, Ga.           58         Davis, Keionta         DL         6-4 bill         280 bill         3/1/1994 bill         3 Tennessee-Chattanooga         Chattanooga, Tenn.           46         Develin, James         FB         6-3 bill         255 bill         7/23/1988 bill         7 Brown         Gilbertsville, Pa.           64         Froholdt, Hjalte         OL         6-5 bill         310 bill         8/20/1996 bill         R Arkansas         Bradenton, Fla.           42         Gant, Malik         DB         6-2 bill         203 bill         5/29/1997 bill         R Marshall         Washington, D.C.           3						John			MO HOLETONIA
49 Cardona, Joe LS 6-3 245 4/16/1992 5 Navy El Cajon, Calif. 2 Folk, Nick K 6-1 222 11/15/1984 12 Arizona Sherman Oaks, Calif.  ***RESERVE/INJURED (11)  ****** ***MAME*** ***POS******************************			Р	6-2	205	6/18/1997	R	Stanford	Solana Beach, Calif.
# NAME POS HT WT BORN YR COLLEGE H.S. HOMETOWN  RESERVE/INJURED (11)  60 Andrews, David C 6-3 300 7/10/1992 5 Georgia Johns Creek, Ga. 58 Davis, Keionta DL 6-4 280 3/1/1994 3 Tennessee-Chattanooga Chattanooga, Tenn. 46 Develin, James FB 6-3 255 7/23/1988 7 Brown Gilbertsville, Pa. 64 Froholdt, Hjalte OL 6-5 310 8/20/1996 R Arkansas Bradenton, Fla. 42 Gant, Malik DB 6-2 203 5/29/1997 R Marshall Washington, D.C. 3 Gostkowski, Stephen K 6-1 215 1/28/1984 14 Memphis Madison, Miss. 47 Johnson, Jakob FB 6-3 255 12/15/1994 1 Tennessee Stuttgart, Germany 36 King, Brandon LB 6-2 220 6/8/1993 5 Auburn Alabaster, Ala. 80 Olszewski, Gunner WR 6-0 190 11/26/1996 R Bemidji State Alvin, Texas 95 Rivers, Derek DE 6-5 250 5/9/1994 3 Youngstown State Kinston, N.C. 41 Ross, D'Angelo DB 5-9 190 10/29/1996 R New Mexico LaPuente, Calif.						4/16/1992			* '
# NAME POS HT WT BORN YR COLLEGE H.S. HOMETOWN  RESERVE/INJURED (11)  60 Andrews, David C 6-3 300 7/10/1992 5 Georgia Johns Creek, Ga.  88 Davis, Keionta DL 6-4 280 3/1/1994 3 Tennessee-Chattanooga Chattanooga, Tenn.  46 Develin, James FB 6-3 255 7/23/1988 7 Brown Gilbertsville, Pa.  64 Froholdt, Hjalte OL 6-5 310 8/20/1996 R Arkansas Bradenton, Fla.  42 Gant, Malik DB 6-2 203 5/29/1997 R Marshall Washington, D.C.  3 Gostkowski, Stephen K 6-1 215 1/28/1984 14 Memphis Madison, Miss.  47 Johnson, Jakob FB 6-3 255 12/15/1994 1 Tennessee Stuttgart, Germany  36 King, Brandon LB 6-2 220 6/8/1993 5 Auburn Alabaster, Ala.  80 Olszewski, Gunner WR 6-0 190 11/26/1996 R Bemidji State Alvin, Texas  95 Rivers, Derek DE 6-5 250 5/9/1994 3 Youngstown State Kinston, N.C.  41 Ross, D'Angelo DB 5-9 190 10/29/1996 R New Mexico LaPuente, Calif:	2	Folk, Nick	K	6-1					Sherman Oaks, Calif.
RESERVE/INJURED (11)           60         Andrews, David         C         6-3         300         7/10/1992         5         Georgia         Johns Creek, Ga.           58         Davis, Keionta         DL         6-4         280         3/1/1994         3         Tennessee-Chattanooga Chattanooga, Tenn.           46         Develin, James         FB         6-3         255         7/23/1988         7         Brown         Gilbertsville, Pa.           64         Froholdt, Hjalte         OL         6-5         310         8/20/1996         R         Arkansas         Bradenton, Fla.           42         Gant, Malik         DB         6-2         203         5/29/1997         R         Marshall         Washington, D.C.           3         Gostkowski, Stephen         K         6-1         215         1/28/1984         14         Memphis         Madison, Miss.           47         Johnson, Jakob         FB         6-3         255         12/15/1994         1         Tennessee         Stuttgart, Germany           36         King, Brandon         LB         6-2         220         6/8/1993         5         Auburn         Alabaster, Ala.           80         Olszewski, Gunner	#	NAME	POS	шт					H S HOMETOWN
60         Andrews, David         C         6-3         300         7/10/1992         5         Georgia         Johns Creek, Ga.           58         Davis, Keionta         DL         6-4         280         3/1/1994         3         Tennessee-Chattanooga         Chattanooga, Tenn.           46         Develin, James         FB         6-3         255         7/23/1988         7         Brown         Gilbertsville, Pa.           64         Froholdt, Hjalte         OL         6-5         310         8/20/1996         R         Arkansas         Bradenton, Fla.           42         Gant, Malik         DB         6-2         203         5/29/1997         R         Marshall         Washington, D.C.           3         Gostkowski, Stephen         K         6-1         215         1/28/1984         14         Memphis         Madison, Miss.           47         Johnson, Jakob         FB         6-3         255         12/15/1994         1         Tennessee         Stuttgart, Germany           36         King, Brandon         LB         6-2         220         6/8/1993         5         Auburn         Alabaster, Ala.           80         Olszewski, Gunner         WR         6-0         190 <td></td> <td></td> <td>PUS</td> <td></td> <td>W</td> <td>BURN</td> <td>TK</td> <td>COLLEGE</td> <td>NO. HOMETOWN</td>			PUS		W	BURN	TK	COLLEGE	NO. HOMETOWN
58         Davis, Keionta         DL         6-4         280         3/1/1994         3         Tennessee-Chattanooga         Chattanooga, Tenn.           46         Develin, James         FB         6-3         255         7/23/1988         7         Brown         Gilbertsville, Pa.           64         Froholdt, Hjalte         OL         6-5         310         8/20/1996         R         Arkansas         Bradenton, Fla.           42         Gant, Malik         DB         6-2         203         5/29/1997         R         Marshall         Washington, D.C.           3         Gostkowski, Stephen         K         6-1         215         1/28/1984         14         Memphis         Madison, Miss.           47         Johnson, Jakob         FB         6-3         255         12/15/1994         1         Tennessee         Stuttgart, Germany           36         King, Brandon         LB         6-2         220         6/8/1993         5         Auburn         Alabaster, Ala.           80         Olszewski, Gunner         WR         6-0         190         11/26/1996         R         Bemidji State         Alvin, Texas           95         Rivers, Derek         DE         6-5         250			С	6-3	300	7/10/1992	5	Georgia	Johns Creek, Ga.
64         Froholdt, Hjalte         OL         6-5         310         8/20/1996         R         Arkansas         Bradenton, Fla.           42         Gant, Malik         DB         6-2         203         5/29/1997         R         Marshall         Washington, D.C.           3         Gostkowski, Stephen         K         6-1         215         1/28/1984         14         Memphis         Madison, Miss.           47         Johnson, Jakob         FB         6-3         255         12/15/1994         1         Tennessee         Stuttgart, Germany           36         King, Brandon         LB         6-2         220         6/8/1993         5         Auburn         Alabaster, Ala.           80         Olszewski, Gunner         WR         6-0         190         11/26/1996         R         Bemidji State         Alvin, Texas           95         Rivers, Derek         DE         6-5         250         5/9/1994         3         Youngstown State         Kinston, N.C.           41         Ross, D'Angelo         DB         5-9         190         10/29/1996         R         New Mexico         LaPuente, Calif.	58	Davis, Keionta	DL				3	_	Chattanooga, Tenn.
42         Gant, Mallik         DB         6-2         203         5/29/1997         R         Marshall         Washington, D.C.           3         Gostkowski, Stephen         K         6-1         215         1/28/1984         14         Memphis         Madison, Miss.           47         Johnson, Jakob         FB         6-3         255         12/15/1994         1         Tennessee         Stuttgart, Germany           36         King, Brandon         LB         6-2         220         6/8/1993         5         Auburn         Alabaster, Ala.           80         Olszewski, Gunner         WR         6-0         190         11/26/1996         R         Bemidji State         Alvin, Texas           95         Rivers, Derek         DE         6-5         250         5/9/1994         3         Youngstown State         Kinston, N.C.           41         Ross, D'Angelo         DB         5-9         190         10/29/1996         R         New Mexico         LaPuente, Calif.									
3         Gostkowski, Stephen         K         6-1         215         1/28/1984         14         Memphis         Madison, Miss.           47         Johnson, Jakob         FB         6-3         255         12/15/1994         1         Tennessee         Stuttgart, Germany           36         King, Brandon         LB         6-2         220         6/8/1993         5         Auburn         Alabaster, Ala.           80         Olszewski, Gunner         WR         6-0         190         11/26/1996         R         Bemidji State         Alvin, Texas           95         Rivers, Derek         DE         6-5         250         5/9/1994         3         Youngstown State         Kinston, N.C.           41         Ross, D'Angelo         DB         5-9         190         10/29/1996         R         New Mexico         LaPuente, Calif.		•							
47         Johnson, Jakob         FB         6-3         255         12/15/1994         1         Tennessee         Stuttgart, Germany           36         King, Brandon         LB         6-2         220         6/8/1993         5         Auburn         Alabaster, Ala.           80         Olszewski, Gunner         WR         6-0         190         11/26/1996         R         Bemidji State         Alvin, Texas           95         Rivers, Derek         DE         6-5         250         5/9/1994         3         Youngstown State         Kinston, N.C.           41         Ross, D'Angelo         DB         5-9         190         10/29/1996         R         New Mexico         LaPuente, Calif.   RESERVE/NON-FOOTBALL INJURY (1)									
36         King, Brandon         LB         6-2         220         6/8/1993         5         Auburn         Alabaster, Ala.           80         Olszewski, Gunner         WR         6-0         190         11/26/1996         R         Bemidji State         Alvin, Texas           95         Rivers, Derek         DE         6-5         250         5/9/1994         3         Youngstown State         Kinston, N.C.           41         Ross, D'Angelo         DB         5-9         190         10/29/1996         R         New Mexico         LaPuente, Calif.    RESERVE/NON-FOOTBALL INJURY (1)									
80         Olszewski, Gunner         WR         6-0         190         11/26/1996         R         Bemidji State         Alvin, Texas           95         Rivers, Derek         DE         6-5         250         5/9/1994         3         Youngstown State         Kinston, N.C.           41         Ross, D'Angelo         DB         5-9         190         10/29/1996         R         New Mexico         LaPuente, Calif.           RESERVE/NON-FOOTBALL INJURY (1)									
95         Rivers, Derek         DE         6-5         250         5/9/1994         3         Youngstown State         Kinston, N.C.           41         Ross, D'Angelo         DB         5-9         190         10/29/1996         R         New Mexico         LaPuente, Calif.           RESERVE/NON-FOOTBALL INJURY (1)									
RESERVE/NON-FOOTBALL INJURY (1)								-	
	41	Ross, D'Angelo	DB						LaPuente, Calif.
# NAME POS HT WT BORN YR COLLEGE H.S. HOMETOWN		NAME	200						II C HOMETOWN
RESERVE/NFI (1)			POS	HT	WT	BORN	YR	COLLEGE	H.S. HOMETOWN
63 Cajuste, Yodny OL 6-5 310 2/21/1996 R West Virginia Miami, Fla.			OI	6-5	310	2/21/1996	R	West Virginia	Miami, Fla.



# How The Patriots Were Built

UPDATED:	December 31, 2019		WATUEDG (0) /	DOOLUTE AND EIROT VEAR
<u>YEAR</u> 2000	DRAFTEES (26) Tom Brady (6b)	VETERAN FREE AGENTS (16)	WAIVERS (0) / TRADES (7)	ROOKIE AND FIRST-YEAR FREE AGENTS (4)
2008	Matthew Slater (5)			
2009	Julian Edelman (7a)			
2010	Devin McCourty (1)			
2011	Marcus Cannon (5a)			
2012	Dont'a Hightower (1b) Nate Ebner (6)			
2013	Duron Harmon (3b)			
2014	James White (4b)	Patrick Chung (2) (NE)		
2015	Shaq Mason (4c) Joe Cardona (5)			
2016	Joe Thuney (3a) Elandon Roberts (6b) Ted Karras (6c)		Kyle Van Noy (2) (tr-DET)	Jonathan Jones (fa)
2017	Deatrich Wise Jr. (4)	Rex Burkhead (6) (CIN) Stephon Gilmore (1) (BUF) Lawrence Guy (7) (GB)	Phillip Dorsett II (1) (tr-IND)	Adam Butler (fa)
2018	Isaiah Wynn (1a) Sony Michel (1b) Ja'Whaun Bentley (5) Ryan Izzo (7c)	James Ferentz (fa) (HOU) John Simon (4) (BAL)	Jason McCourty (6) (tr-CLE) Danny Shelton (1) (tr-CLE)	J.C. Jackson (fa)
2019	N'Keal Harry (1) Joejuan Williams (2) Chase Winovich (3a) Damien Harris (3b) Jarrett Stidham (4b) Byron Cowart (5a) Jake Bailey (5b)	Justin Bethel (6) (ARI) Brandon Bolden (fa) (NE) Terrence Brooks (3) (BAL) Shilique Calhoun (3) (OAK) Jamie Collins Sr. (2) (NE) Nick Folk (6) (DAL) Cody Kessler (3) (CLE) Matt LaCosse (fa) (NYG) Marshall Newhouse (5) (GB) Ben Watson (1) (NE)	Korey Cunningham (7) (tr-ARI) Jermaine Eluemunor (fa) (tr-BAL) Mohamed Sanu Sr. (3) (tr-ATL)	Jakobi Meyers (fa)
(#) – indica	m in parenthesis is the planates ates round drafted ates non-drafted free agent	· ·	RESERVE/NFI LIST Yodny Cajuste (3c)	RESERVE/INJURED LIST David Andrews (fa) Keionta Davis (fa) James Develin (fa) (CIN) Hjalte Froholdt (4a) Malik Gant (fa) Stephen Gostkowski (4b) Jakob Johnson (fa) Brandon King (fa) Gunner Olszewski (fa) Derek Rivers (3a) D'Angelo Ross (fa)

# **UNOFFICIAL DEPTH CHART**

Unofficial depth chart compiled by Patriots media relations

	Unomiciai depth chart	complied by Patriots media	
WR:	13 Phillip Dorsett II	OFFEN  15 N'Keal Harry	SE 16 Jakobi Meyers
LT:	76 Isaiah Wynn	72 Marshall Newhouse	74 Korey Cunningham
LG:	62 Joe Thuney	65 Jermaine Eluemunor	
C:	75 Ted Karras	66 James Ferentz	
RG:	69 Shaq Mason	66 James Ferentz	
RT:	61 Marcus Cannon	74 Korey Cunningham	
TE:	84 Ben Watson	83 Matt LaCosse	85 Ryan Izzo
WR:	11 Julian Edelman	14 Mohamed Sanu Sr.	18 Matthew Slater
QB:	12 Tom Brady	4 Jarrett Stidham	6 Cody Kessler
RB:	26 Sony Michel	38 Brandon Bolden	37 Damien Harris
RB:	28 James White	34 Rex Burkhead	
LE:	93 Lawrence Guy	91 Deatrich Wise Jr.	SE
DT:	71 Danny Shelton	70 Adam Butler	99 Byron Cowart
RE:	55 John Simon	50 Chase Winovich	33 Bylon Gowart
LB:	58 Jamie Collins Sr.	90 Shilique Calhoun	
LB:	54 Dont'a Hightower	51 Ja'Whaun Bentley	
LB:	52 Elandon Roberts	51 Ja'Whaun Bentley	
LB:	53 Kyle Van Noy	90 Shilique Calhoun	
	24 Stephon Gilmore	31 Jonathan Jones	33 Joejuan Williams
	30 Jason McCourty	27 J.C. Jackson	29 Justin Bethel
S:	23 Patrick Chung	21 Duron Harmon	25 Terrence Brooks
S:	32 Devin McCourty	43 Nate Ebner	
	·	SPECIAL T	<b>TEAMS</b>
K:	2 Nick Folk		
P:	7 Jake Bailey		
H:	7 Jake Bailey		
PR:	14 Mohamed Sanu Sr.	11 Julian Edelman	
KR:	38 Brandon Bolden	18 Matthew Slater	

	PRONUM	NICATION GUID
Pontloy	io M/HAN	Tod Korros

49 Joe Cardona

Ja'Whaun Bentley	ja-WHAN	Ted Karras	CARE-us
Shilique Calhoun	sha-LEEK cal-HOON	Matt LaCosse	la-COSS
Joe Cardona	car-DOAN-a	Sony Michel	SO-nee mih-SHELL
Byron Cowart	COW-ert	Elandon Roberts	EE-lan-don
Phillip Dorsett II	door-SET	Jarrett Stidham	STID-um
Jermaine Eluemunor	eh-LOO-muh-nor	Joe Thuney	TOO-nee
James Ferentz	FAIR-ins	Joejuan Williams	joe-WAHN
Stephon Gilmore	steph-AHN	Chase Winovich	WIN-o-vich
N'Keal Harry	nuh-KEEL	Deatrich Wise Jr.	DEE-tritch
Damien Harris	day-MEE-en	Isaiah Wynn	eye-ZAY-ah WIN
Dont'a Hightower	don-TAY		



# 2019 TRANSACTIONS

UPDATED: December 31, 2019

	340	
<b>FEBRUARY 20</b> 2/5/2019	Croston, Cole	Signed to a future contract
2/5/2019	Eldrenkamp, Jake	Signed to a future contract
2/5/2019 2/5/2019	Etling, Danny Harris, Trent	Signed to a future contract Signed to a future contract
2/5/2019	Herron, Frank	Signed to a future contract
2/5/2019 2/5/2019	Howard, A.J. Mathews, Ryker	Signed to a future contract Signed to a future contract
2/5/2019	Munson, Calvin	Signed to a future contract
2/5/2019 2/5/2019	Parry, David Patterson, Damoun	Signed to a future contract Signed to a future contract
2/5/2019	Skipper, Dan	Signed to a future contract
MARCH 2019		
3/4/2019 3/4/2019	Allen, Dwayne Andrews, Darren	Released Released
3/14/2019	Bennett, Michael	Acquired Via Trade (Philadelphia)
3/14/2019 3/14/2019	Bolden, Brandon	Signed Re-signed
3/15/2019	McCourty, Jason Brooks, Terrence	Signed
3/15/2019	Ellington, Bruce Harris, Maurice	Signed Signed
3/15/2019 3/15/2019	LaCosse, Matt	Signed Signed
3/15/2019 3/15/2019	Pennel Jr., Mike Simon, John	Signed Re-signed
3/15/2019	Clayborn, Adrian	Released
3/19/2019 3/22/2019	Dorsett, Phillip Allen, Ryan	Re-signed Re-signed
3/24/2019	Gronkowski, Rob	Announced his retirement
APRIL 2019		
4/1/2019	Lang, Cedrick	Signed
4/8/2019 4/10/2019	Johnson, Jakob Gostkowski, Stephen	Signed Re-signed
4/10/2019	Seferian-Jenkins, Austin	Signed
4/16/2019 4/16/2019	Jones, Jonathan Thomas, Demaryius	Re-signed Signed
4/25/2019	Harry, N'Keal	Drafted
4/26/2019 4/26/2019	Williams, Joejuan Winovich, Chase	Drafted Drafted
4/26/2019	Harris, Damien	Drafted
4/26/2019 4/27/2019	Cajuste, Yodny Frohodt, Hjalte	Drafted Drafted
4/27/2019	Stidham, Jarrett	Drafted
4/27/2019 4/27/2019	Cowart, Byron Bailey, Jake	Drafted Drafted
4/27/2019	Webster, Ken	Drafted
4/29/2019	Hollister, Jacob	Traded to Seattle
MAY 2019	Anderson Calvin	Signed
<b>MAY 2019</b> 5/2/2019 5/2/2019	Anderson, Calvin Beck, Andrew	Signed Signed
5/2/2019 5/2/2019 5/2/2019	Beck, Andrew Brossette, Nick	Signed Signed
5/2/2019 5/2/2019	Beck, Andrew Brossette, Nick Calhoun, Shilique	Signed Signed Signed
5/2/2019 5/2/2019 5/2/2019 5/2/2019 5/2/2019 5/2/2019	Beck, Andrew Brossette, Nick Calhoun, Shilique Davis, Ryan Gant, Malik	Signed Signed Signed Signed Signed
5/2/2019 5/2/2019 5/2/2019 5/2/2019 5/2/2019	Beck, Andrew Brossette, Nick Calhoun, Shilique Davis, Ryan	Signed Signed Signed Signed
5/2/2019 5/2/2019 5/2/2019 5/2/2019 5/2/2019 5/2/2019 5/2/2019 5/2/2019 5/2/2019	Beck, Andrew Brossette, Nick Calhoun, Shilique Davis, Ryan Gant, Malik Gauthier, Tyler Hall, Terez Meyers, Jakobi	Signed
5/2/2019 5/2/2019 5/2/2019 5/2/2019 5/2/2019 5/2/2019 5/2/2019 5/2/2019 5/2/2019 5/2/2019 5/2/2019	Beck, Andrew Brossette, Nick Calhoun, Shilique Davis, Ryan Gant, Malik Gauthier, Tyler Hall, Terez Meyers, Jakobi Ross, D'Angelo St. Louis, Tyree	Signed Signed Signed Signed Signed Signed Signed Signed
5/2/2019 5/2/2019 5/2/2019 5/2/2019 5/2/2019 5/2/2019 5/2/2019 5/2/2019 5/2/2019 5/2/2019 5/2/2019 5/2/2019	Beck, Andrew Brossette, Nick Calhoun, Shilique Davis, Ryan Gant, Malik Gauthier, Tyler Hall, Terez Meyers, Jakobi Ross, D'Angelo St. Louis, Tyree Inurman, Nick	Signed
5/2/2019 5/2/2019 5/2/2019 5/2/2019 5/2/2019 5/2/2019 5/2/2019 5/2/2019 5/2/2019 5/2/2019 5/2/2019	Beck, Andrew Brossette, Nick Calhoun, Shilique Davis, Ryan Gant, Malik Gauthier, Tyler Hall, Terez Meyers, Jakobi Ross, D'Angelo St. Louis, Tyree	Signed
5/2/2019 5/2/2019 5/2/2019 5/2/2019 5/2/2019 5/2/2019 5/2/2019 5/2/2019 5/2/2019 5/2/2019 5/2/2019 5/2/2019 5/2/2019 5/2/2019 5/2/2019 5/2/2019 5/8/2019	Beck, Andrew Brossette, Nick Calhoun, Shilique Davis, Ryan Gant, Malik Gauthier, Tyler Hall, Terez Meyers, Jakobi Ross, D'Angelo St. Louis, Tyree I hurman, Nick Mathews, Ryker Ubosi, Xavier Ellington, Bruce	Signed Released Released
5/2/2019 5/2/2019 5/2/2019 5/2/2019 5/2/2019 5/2/2019 5/2/2019 5/2/2019 5/2/2019 5/2/2019 5/2/2019 5/2/2019 5/2/2019 5/2/2019 5/2/2019	Beck, Andrew Brossette, Nick Calhoun, Shilique Davis, Ryan Gant, Malik Gauthier, Tyler Hall, Terez Meyers, Jakobi Ross, D'Angelo St. Louis, Tyree I nurman, Nick Mathews, Ryker Ubosi, Xavier Ellington, Bruce Watson, Ben Bailey, Jake	Signed
5/2/2019 5/2/2019 5/2/2019 5/2/2019 5/2/2019 5/2/2019 5/2/2019 5/2/2019 5/2/2019 5/2/2019 5/2/2019 5/2/2019 5/2/2019 5/8/2019 5/10/2019 5/10/2019 5/10/2019	Beck, Andrew Brossette, Nick Calhoun, Shilique Davis, Ryan Gant, Malik Gauthier, Tyler Hall, Terez Meyers, Jakobi Ross, D'Angelo St. Louis, Tyree I hurman, Nick Mathews, Ryker Ubosi, Xavier Ellington, Bruce Watson, Ben Bailey, Jake Cajuste, Yodny	Signed Released Signed Released Signed Signed/Draft Choice
5/2/2019 5/2/2019 5/2/2019 5/2/2019 5/2/2019 5/2/2019 5/2/2019 5/2/2019 5/2/2019 5/2/2019 5/2/2019 5/2/2019 5/2/2019 5/8/2019 5/8/2019 5/10/2019 5/10/2019 5/10/2019 5/10/2019 5/10/2019	Beck, Andrew Brossette, Nick Calhoun, Shilique Davis, Ryan Gant, Malik Gauthier, Tyler Hall, Terez Meyers, Jakobi Ross, D'Angelo St. Louis, Tyree Ihurman, Nick Mathews, Ryker Ubosi, Xavier Ellington, Bruce Watson, Ben Bailey, Jake Cajuste, Yodny Cowart, Byron Froholdt, Hjalte	Signed Signed/Draft Choice Signed/Draft Choice Signed/Draft Choice
5/2/2019 5/2/2019 5/2/2019 5/2/2019 5/2/2019 5/2/2019 5/2/2019 5/2/2019 5/2/2019 5/2/2019 5/2/2019 5/2/2019 5/2/2019 5/8/2019 5/8/2019 5/10/2019 5/10/2019 5/10/2019 5/10/2019 5/10/2019 5/10/2019 5/10/2019	Beck, Andrew Brossette, Nick Calhoun, Shilique Davis, Ryan Gant, Malik Gauthier, Tyler Hall, Terez Meyers, Jakobi Ross, D'Angelo St. Louis, Tyree Inurman, Nick Mathews, Ryker Ubosi, Xavier Ellington, Bruce Watson, Ben Bailey, Jake Cajuste, Yodny Cowart, Byron Froholdt, Hjalte Stidham, Jarrett	Signed Released Signed Signed Signed/Draft Choice Signed/Draft Choice Signed/Draft Choice Signed/Draft Choice Signed/Draft Choice
5/2/2019 5/2/2019 5/2/2019 5/2/2019 5/2/2019 5/2/2019 5/2/2019 5/2/2019 5/2/2019 5/2/2019 5/2/2019 5/2/2019 5/2/2019 5/6/2019 5/8/2019 5/10/2019 5/10/2019 5/10/2019 5/10/2019 5/10/2019 5/10/2019 5/10/2019 5/10/2019 5/10/2019	Beck, Andrew Brossette, Nick Calhoun, Shilique Davis, Ryan Gant, Malik Gauthier, Tyler Hall, Terez Meyers, Jakobi Ross, D'Angelo St. Louis, Tyree Inurman, Nick Mathews, Ryker Ubosi, Xavier Ellington, Bruce Watson, Ben Bailey, Jake Cajuste, Yodny Cowart, Byron Froholdt, Hjalte Stidham, Jarrett Webster, Ken Williams, Joejuan	Signed Released Signed/Draft Choice
5/2/2019 5/2/2019 5/2/2019 5/2/2019 5/2/2019 5/2/2019 5/2/2019 5/2/2019 5/2/2019 5/2/2019 5/2/2019 5/2/2019 5/2/2019 5/8/2019 5/10/2019 5/10/2019 5/10/2019 5/10/2019 5/10/2019 5/10/2019 5/10/2019 5/10/2019 5/10/2019 5/10/2019 5/10/2019 5/10/2019 5/10/2019 5/10/2019 5/10/2019 5/10/2019	Beck, Andrew Brossette, Nick Calhoun, Shilique Davis, Ryan Gant, Malik Gauthier, Tyler Hall, Terez Meyers, Jakobi Ross, D'Angelo St. Louis, Tyree Inurman, Nick Mathews, Ryker Ubosi, Xavier Ellington, Bruce Watson, Ben Bailey, Jake Cajuste, Yodny Cowart, Byron Froholdt, Hjalte Stidham, Jarrett Webster, Ken Williams, Joejuan Inman, Dontrelle	Signed Choice Signed/Draft Choice
5/2/2019 5/2/2019 5/2/2019 5/2/2019 5/2/2019 5/2/2019 5/2/2019 5/2/2019 5/2/2019 5/2/2019 5/2/2019 5/2/2019 5/6/2019 5/8/2019 5/10/2019 5/13/2019	Beck, Andrew Brossette, Nick Calhoun, Shilique Davis, Ryan Gant, Malik Gauthier, Tyler Hall, Terez Meyers, Jakobi Ross, D'Angelo St. Louis, Tyree I hurman, Nick Mathews, Ryker Ubosi, Xavier Ellington, Bruce Watson, Ben Bailey, Jake Cajuste, Yodny Cowart, Byron Froholdt, Hjalte Stidham, Jarrett Webster, Ken Williams, Joejuan Inman, Dontrelle Veldheer, Jared Anderson, Calvin	Signed Released Signed Signed/Praft Choice Signed/Draft Choice Signed Signed Signed Signed Signed Released
5/2/2019 5/2/2019 5/2/2019 5/2/2019 5/2/2019 5/2/2019 5/2/2019 5/2/2019 5/2/2019 5/2/2019 5/2/2019 5/2/2019 5/2/2019 5/2/2019 5/8/2019 5/10/2019 5/10/2019 5/10/2019 5/10/2019 5/10/2019 5/10/2019 5/10/2019 5/10/2019 5/10/2019 5/10/2019 5/10/2019 5/13/2019 5/13/2019 5/13/2019	Beck, Andrew Brossette, Nick Calhoun, Shilique Davis, Ryan Gant, Malik Gauthier, Tyler Hall, Terez Meyers, Jakobi Ross, D'Angelo St. Louis, Tyree Inurman, Nick Mathews, Ryker Ubosi, Xavier Ellington, Bruce Watson, Ben Bailey, Jake Cajuste, Yodny Cowart, Byron Froholdt, Hjalte Stidham, Jarrett Webster, Ken Williams, Joejuan Inman, Dontrelle Veldheer, Jared Anderson, Calvin Ubosi, Xavier	Signed Falcased Signed Signed/Draft Choice Signed/Draft Choice Signed/Draft Choice Signed/Draft Choice Signed/Draft Choice Signed/Draft Choice Signed Signed Signed Signed Released Released Released
5/2/2019 5/2/2019 5/2/2019 5/2/2019 5/2/2019 5/2/2019 5/2/2019 5/2/2019 5/2/2019 5/2/2019 5/2/2019 5/2/2019 5/6/2019 5/8/2019 5/10/2019 5/10/2019 5/10/2019 5/10/2019 5/10/2019 5/10/2019 5/10/2019 5/10/2019 5/10/2019 5/10/2019 5/10/2019 5/10/2019 5/10/2019 5/10/2019 5/10/2019 5/10/2019 5/10/2019 5/10/2019 5/13/2019 5/13/2019 5/13/2019 5/13/2019 5/15/2019 5/15/2019	Beck, Andrew Brossette, Nick Calhoun, Shilique Davis, Ryan Gant, Malik Gauthier, Tyler Hall, Terez Meyers, Jakobi Ross, D'Angelo St. Louis, Tyree 1 hurman, Nick Mathews, Ryker Ubosi, Xavier Ellington, Bruce Watson, Ben Bailey, Jake Cajuste, Yodny Cowart, Byron Froholdt, Hjalte Stidham, Jarrett Webster, Ken Williams, Joejuan Inman, Dontrelle Veldheer, Jared Anderson, Calvin Ubosi, Xavier Harry, N'Keal Collins Sr., Jamie	Signed Released Signed Released Signed/Draft Choice Signed Signed Released Released Released Signed Signed/Draft Choice Signed Signed Signed Signed Released Signed/Draft Choice Signed Signed Signed/Draft Choice
5/2/2019 5/2/2019 5/2/2019 5/2/2019 5/2/2019 5/2/2019 5/2/2019 5/2/2019 5/2/2019 5/2/2019 5/2/2019 5/2/2019 5/2/2019 5/8/2019 5/10/2019 5/10/2019 5/10/2019 5/10/2019 5/10/2019 5/10/2019 5/10/2019 5/10/2019 5/10/2019 5/10/2019 5/13/2019 5/13/2019 5/13/2019 5/15/2019 5/15/2019 5/15/2019 5/15/2019 5/15/2019	Beck, Andrew Brossette, Nick Calhoun, Shilique Davis, Ryan Gant, Malik Gauthier, Tyler Hall, Terez Meyers, Jakobi Ross, D'Angelo St. Louis, Tyree Inurman, Nick Mathews, Ryker Ubosi, Xavier Ellington, Bruce Watson, Ben Bailey, Jake Cajuste, Yodny Cowart, Byron Froholdt, Hjalte Stidham, Jarrett Webster, Ken Williams, Joejuan Inman, Dontrelle Veldheer, Jared Anderson, Calvin Ubosi, Xavier Harry, N'Keal Collins Sr., Jamie Herron, Frank	Signed Released Signed Signed/Draft Choice Signed Signed Released Released Released Released Released Released
5/2/2019 5/2/2019 5/2/2019 5/2/2019 5/2/2019 5/2/2019 5/2/2019 5/2/2019 5/2/2019 5/2/2019 5/2/2019 5/2/2019 5/6/2019 5/8/2019 5/10/2019 5/10/2019 5/10/2019 5/10/2019 5/10/2019 5/10/2019 5/10/2019 5/10/2019 5/10/2019 5/10/2019 5/13/2019 5/13/2019 5/15/2019 5/15/2019 5/15/2019 5/15/2019 5/15/2019 5/15/2019 5/15/2019 5/15/2019 5/15/2019 5/15/2019 5/15/2019 5/20/2019	Beck, Andrew Brossette, Nick Calhoun, Shilique Davis, Ryan Gant, Malik Gauthier, Tyler Hall, Terez Meyers, Jakobi Ross, D'Angelo St. Louis, Tyree 1 hurman, Nick Mathews, Ryker Ubosi, Xavier Ellington, Bruce Watson, Ben Bailey, Jake Cajuste, Yodny Cowart, Byron Froholdt, Hjalte Stidham, Jarrett Webster, Ken Williams, Joejuan Inman, Dontrelle Veldheer, Jared Anderson, Calvin Ubosi, Xavier Harry, N'Keal Collins Sr., Jamie Herron, Frank Shelton, Danny Eldrenkamp, Jake	Signed Released Signed Signed/Draft Choice Signed Signed Released
5/2/2019 5/2/2019 5/2/2019 5/2/2019 5/2/2019 5/2/2019 5/2/2019 5/2/2019 5/2/2019 5/2/2019 5/2/2019 5/2/2019 5/2/2019 5/2/2019 5/2/2019 5/6/2019 5/10/2019 5/10/2019 5/10/2019 5/10/2019 5/10/2019 5/10/2019 5/10/2019 5/10/2019 5/10/2019 5/10/2019 5/10/2019 5/10/2019 5/10/2019 5/10/2019 5/10/2019 5/10/2019 5/10/2019 5/10/2019 5/10/2019 5/13/2019 5/13/2019 5/15/2019 5/16/2019 5/16/2019 5/20/2019 5/20/2019 5/20/2019	Beck, Andrew Brossette, Nick Calhoun, Shilique Davis, Ryan Gant, Malik Gauthier, Tyler Hall, Terez Meyers, Jakobi Ross, D'Angelo St. Louis, Tyree Inurman, Nick Mathews, Ryker Ubosi, Xavier Ellington, Bruce Watson, Ben Bailey, Jake Cajuste, Yodny Cowart, Byron Froholdt, Hjalte Stidham, Jarrett Webster, Ken Williams, Joejuan Inman, Dontrelle Veldheer, Jared Anderson, Calvin Ubosi, Xavier Harry, N'Keal Collins Sr., Jamie Herron, Frank Shelton, Danny Eldrenkamp, Jake Veldheer, Jared	Signed Released Signed Signed/Draft Choice Signed Signed Signed Released Reserve/Retired
5/2/2019 5/2/2019 5/2/2019 5/2/2019 5/2/2019 5/2/2019 5/2/2019 5/2/2019 5/2/2019 5/2/2019 5/2/2019 5/2/2019 5/2/2019 5/6/2019 5/10/2019 5/10/2019 5/10/2019 5/10/2019 5/10/2019 5/10/2019 5/10/2019 5/10/2019 5/13/2019 5/13/2019 5/13/2019 5/15/2019 5/16/2019 5/16/2019 5/16/2019 5/16/2019 5/16/2019 5/16/2019 5/16/2019 5/16/2019 5/20/2019 5/20/2019 5/20/2019 5/20/2019 5/20/2019	Beck, Andrew Brossette, Nick Calhoun, Shilique Davis, Ryan Gant, Malik Gauthier, Tyler Hall, Terez Meyers, Jakobi Ross, D'Angelo St. Louis, Tyree 1 hurman, Nick Mathews, Ryker Ubosi, Xavier Ellington, Bruce Watson, Ben Bailey, Jake Cajuste, Yodny Cowart, Byron Froholdt, Hjalte Stidham, Jarrett Webster, Ken Williams, Joejuan Inman, Dontrelle Veldheer, Jared Anderson, Calvin Ubosi, Xavier Harry, N'Keal Collins Sr., Jamie Herron, Frank Shelton, Danny Eldrenkamp, Jake	Signed Released Signed Signed/Draft Choice Signed Signed Released
5/2/2019 5/2/2019 5/2/2019 5/2/2019 5/2/2019 5/2/2019 5/2/2019 5/2/2019 5/2/2019 5/2/2019 5/2/2019 5/2/2019 5/2/2019 5/2/2019 5/2/2019 5/2/2019 5/10/2019 5/20/2019 5/20/2019 5/20/2019 5/20/2019	Beck, Andrew Brossette, Nick Calhoun, Shilique Davis, Ryan Gant, Malik Gauthier, Tyler Hall, Terez Meyers, Jakobi Ross, D'Angelo St. Louis, Tyree I nurman, Nick Mathews, Ryker Ubosi, Xavier Ellington, Bruce Watson, Ben Bailey, Jake Cajuste, Yodny Cowart, Byron Froholdt, Hjalte Stidham, Jarrett Webster, Ken Williams, Joejuan Inman, Dontrelle Veldheer, Jared Anderson, Calvin Ubosi, Xavier Harry, N'Keal Collins Sr., Jamie Herron, Frank Shelton, Danny Eldrenkamp, Jake Veldheer, Jared Olszewski, Gunner	Signed Released Signed Signed/Draft Choice Signed Signed Signed Released Signed Released Signed Released Signed Released Signed Reserve/Retired Signed Released Signed
5/2/2019 5/2/2019 5/2/2019 5/2/2019 5/2/2019 5/2/2019 5/2/2019 5/2/2019 5/2/2019 5/2/2019 5/2/2019 5/2/2019 5/2/2019 5/2/2019 5/2/2019 5/10/2019 5/13/2019 5/15/2019 5/16/2019 5/20/2019 5/20/2019 5/20/2019 5/23/2019	Beck, Andrew Brossette, Nick Calhoun, Shilique Davis, Ryan Gant, Malik Gauthier, Tyler Hall, Terez Meyers, Jakobi Ross, D'Angelo St. Louis, Tyree Inurman, Nick Mathews, Ryker Ubosi, Xavier Ellington, Bruce Watson, Ben Bailey, Jake Cajuste, Yodny Cowart, Byron Froholdt, Hjalte Stidham, Jarrett Webster, Ken Williams, Joejuan Inman, Dontrelle Veldheer, Jared Anderson, Calvin Ubosi, Xavier Harry, N'Keal Collins Sr., Jamie Herron, Frank Shelton, Danny Eldrenkamp, Jake Veldheer, Jared Olszewski, Gunner	Signed Released Signed Signed/Draft Choice Signed Signed Released Released Released Released Released Released Released Reserve/Retired Signed

<b>JULY 2019</b> 7/24/2019	Kendricks, Lance	Signed
7/24/2019	Schwenke, Brian Dielman, J.J.	Reserve/Retired
7/26/2019		Signed
7/29/2019 7/30/2019	Dielman, J.J. Ivey, Martez	Reserve/Retired Signed
7/30/2019	Croston, Cole	Released
AUGUST 201	19	
8/2/2019	Meredith, Cameron	Signed
8/12/2019 8/12/2019	Croston, Cole Ross, D'Angelo	Signed Released
8/13/2019	Saubert, Eric	Acquired Via Trade (Atlanta)
8/13/2019 8/13/2019	Etling, Danny Ross, D'Angelo	Released Placed on Reserve/Injured
8/18/2019	Inman, Dontrelle	Released
8/20/2019 8/25/2019	Allen, Ryan Davis, Keionta	Released Released
8/25/2019	Harris, Maurice	Released
8/25/2019 8/25/2019	King, Brandon Martin, Robert	Placed on Reserve/Injured Signed
8/25/2019	Wright III, Scooby	Signed
8/26/2019	Pennel Jr., Mike	Released
8/26/2019 8/26/2019	Martin, Robert Davis, Keionta	Released Placed on Reserve/Injured
8/29/2019	Cunningham, Korey	Acquired Via Trade (Arizona)
8/29/2019 8/31/2019	Eluemunor, Jermaine Bodine, Russell	Acquired Via Trade (Baltimore) Acquired Via Trade (Buffalo)
8/31/2019	Dawson Jr., Duke	Traded to Denver
8/31/2019 8/31/2019	Andrews, David Froholdt, Hjalte	Placed on Reserve/Injured Placed on Reserve/Injured
8/31/2019	Gant, Malik	Placed on Reserve/Injured
8/31/2019 8/31/2019	Rivers, Derek Cajuste, Yodny	Placed on Reserve/Injured Placed on Non-Football Injury List
8/31/2019	Meredith, Cameron	Placed on Reserve/PUP List
8/31/2019 8/31/2019	Anderson, Stephen Beck, Andrew	Released Released
8/31/2019	Berrios, Braxton	Released
8/31/2019 8/31/2019	Croston, Cole Davis, Ryan	Released Released
8/31/2019	Ferentz, James	Released
8/31/2019 8/31/2019	Gauthier, Tyler Hall, Terez	Released Released
8/31/2019	Harris, Trent	Released
8/31/2019 8/31/2019	Howard, A.J. Hoyer, Brian	Released Released
8/31/2019	Ivey, Martez	Released
8/31/2019 8/31/2019	Johnson, Jakob Kamalu, Ufomba	Released Released
8/31/2019	Lang, Cedrick	Released
8/31/2019	Munson, Calvin	Released
8/31/2019 8/31/2019	Parry, David Patterson, Damoun	Released Released
8/31/2019	Sam, Christian Saubert, Eric	Released Released
8/31/2019 8/31/2019	Skipper, Dan	Released
8/31/2019	St. Louis, Tyree	Released
8/31/2019 8/31/2019	Thomas, Demaryius Thurman, Nick	Released Released
8/31/2019 8/31/2019	Webster, Ken Wright III, Scooby	Released Released
		Released
<b>SEPTEMBER</b> 9/1/2019	2019 Crossen, Keion	Traded to Houston
9/1/2019	Anderson, Stephen	Signed to the practice squad
9/1/2019 9/1/2019	Hall, Terez Johnson, Jakob	Signed to the practice squad Signed to the practice squad
9/1/2019	Kamalu, Ufomba	Signed to the practice squad
9/1/2019 9/1/2019	Munson, Calvin St. Louis, Tyree	Signed to the practice squad Signed to the practice squad
9/1/2019	Skipper, Dan	Signed to the practice squad
9/1/2019 9/2/2019	Thurman, Nick Thomas, Demaryius	Signed to the practice squad Signed
9/2/2019	Harry, N'Keal	Placed on Reserve/Injured
9/2/2019 9/2/2019	Gossett, Colby Green, Gerri	Signed to the practice squad Signed to the practice squad
9/2/2019	Toran, Najee	Signed to the practice squad
9/2/2019 9/6/2019	St. Louis, Tyree Ferentz, James	Released from the practice squad Signed
9/6/2019	Bodine, Russell	Released
9/9/2019 9/9/2019	Brown, Antonio	Signed Released
9/9/2019	Melifonwu, Obi Kendricks, Lance	Released
9/9/2019	Anderson, Stephen	Released from the practice squad Traded to N.Y. Jets
9/11/2019 9/11/2019	Thomas, Demaryius Newhouse, Marshall	Signed
9/11/2019 9/11/2019	Brooks, Nate Melifonwu, Obi	Signed to the practice squad Signed to the practice squad
9/11/2019	Gossett, Colby	Released from the practice squad
9/17/2019	Benenoch, Caleb	Signed
9/17/2019	Wynn, Isaiah	Placed on Reserve/Injured



# 2019 TRANSACTIONS

9/20/2019	Wright III, Scooby	Signed to the practice squad
9/20/2019	Green, Gerri	Released from the practice squa
9/20/2019	Brown, Antonio	Released
9/21/2019	Johnson, Jakob	Signed from the practice squad
9/23/2019	Develin, James	Placed on Reserve//Injured
9/25/2019	Kessler, Cody	Signed
9/25/2019	Vander Laan, Jason	Signed to the practice squad

### OCTOBER 2019

•	CIODLIN 20.		
	10/1/2019	Benenoch, Caleb	Released
	10/1/2019	Meredith, Cameron	Released
	10/1/2019	Wright III, Scooby	Released
	10/2/2019	Richards, Jordan	Signed
	10/2/2019	Gostkowski, Stephen	Placed on Reserve/Injured
	10/2/2019	McKnight, Kelvin	Signed to the practice squad
	10/3/2019	Nugent, Mike	Signed
	10/4/2019	Koo,Younghoe	Signed to the practice squad
	10/4/2019	McKnight, Kelvin	Released from the practice squad
	10/7/2019	Watson, Ben	Released
	10/14/2019	Johnson, Jakob	Placed on Reserve/Injured
	10/15/2019	Tomlinson, Eric	Signed
	10/15/2019	Watson, Ben	Signed
	10/15/2019	Kessler, Cody	Released
	10/15/2019	Gauthier, Tyler	Signed to the practice squad
	10/15/2019	Ross, Devin	Signed to the practice squad
	10/15/2019	Koo,Younghoe	Released from the practice squad
	10/15/2019	Vander Laan, Jason	Released from the practice squad
	10/23/2019	Bethel, Justin	Signed
	10/23/2019	Sanu Sr., Mohamed	Acquired Via Trade (Atlanta)
	10/23/2019	Monteiro, Aaron	Signed to the practice squad
	10/23/2019	Richards, Jordan	Released
	10/23/2019	Gordon, Josh	Placed on Reserve/Injured
	10/25/2019	Bennett, Michael	Traded to Dallas
	10/28/2019	Kessler, Cody	Signed
	10/29/2019	Nugent, Mike	Released
	10/29/2019	Tomlinson, Eric	Released
	10/29/2019	Monteiro, Aaron	Released from the practice squad
	10/30/2019	Folk, Nick	Signed
	10/31/2019	Gordon, Josh	Released

### NOVEMBER 2019

11/2/2019	Harry, N'Keal	Actiavted to the 53-man roster
11/16/2019	Melifonwu, Obi	Placed on Practice Squad Reserve/Injure
11/19/2019	Wynn, Isaiah	Actived to the 53-man roster
11/19/2019	Olszewski, Gunner	Placed on Reserve/Injured
11/20/2019	Adeboyejo, Quincy	Signed to the practice squad
11/21/2019	Bower, Tashawn	Signed to the practice squad
11/29/2019	Forbath, Kai	Signed
11/29/2019	Folk, Nick	Released

### DECEMBER 2019

Huggins, Albert	Claimed off Waivers (Philadelphia)
Forbath, Kai	Released
Folk, Nick	Signed
Huggins, Albert	Released
Gable, Josh	Signed to the practice squad
Lee, Éric	Signed to the practice squad
Pickett, Adarius	Signed to the practice squad
Gable, Josh	Released from the practice squad
	Forbath, Kai Folk, Nick Huggins, Albert Gable, Josh Lee, Eric Pickett, Adarius

### **SERIES HISTORY**

The New England Patriots and Tennessee Titans (formerly the Houston Oilers) will square off for the 44th time since the two charter members of the American Football League began play in 1960. The Patriots and Oilers played twice each year from 1960-1969, and have played 23 times since the AFL-NFL merger in 1970. In those 23 post-merger games, the Patriots are 15-8, including a 2-1 record in the postseason.

The Patriots and the Tennessee franchise have met three times in the postseason. In 1978, the Houston Oilers beat New England 31-14 in an AFC Divisional matchup at Schaefer Stadium in Foxborough, the Patriots first ever home playoff game. The Patriots beat Tennessee, 17-14 in a 2003 AFC Divisional Playoff game and then again 35-14 in a 2017 AFC Divisional Playoff game. Both of those games were played at Gillette Stadium.

New England leads the overall regular season and postseason series, 25-17-1. The last game between the clubs came last season when the Patriots traveled to Tennessee and lost, 34-10, on Nov. 11, 2018. The teams met this past summer in the preseason and held joint practice sessions together at the Titans practice facility prior to the Week 2 preseason game.

### **REGULAR SEASON • PATRIOTS 23, TITANS/OILERS 16,**

		1 TIE		
DATE	RESULT	SCORE	H/A	STADIUM
11/25/60	L	10-24	Н	Boston University Field
12/18/60	L	21-37	Α	Jeppesen Stadium
10/13/61	T	31-31	Н	Boston University Field
11/12/61	L	15-27	Α	Jeppesen Stadium
09/16/62	W	34-21	Н	Boston University Field
11/18/62	L	17-21	Α	Jeppesen Stadium
11/01/63	W	45-3	Н	Fenway Park
12/08/63	W	46-28	Α	Jeppesen Stadium
11/06/64	W	25-24	Н	Fenway Park
11/29/64	W	34-17	Α	Jeppesen Stadium
09/19/65	L	10-31	Α	Rice Stadium
12/18/65	W	42-14	Н	Fenway Park
11/13/66	W	27-21	Н	Fenway Park
12/11/66	W	38-14	Α	Rice Stadium
11/05/67	W	18-7	Н	Fenway Park
11/26/67	L	6-27	Α	Rice Stadium
10/13/68	L	0-16	Н	Fenway Park
12/15/68	L	17-45	Α	The Astrodome
11/02/69	W	24-0	Н	B.C. Alumni Stadium
12/14/69	L	23-27	Α	The Astrodome
11/07/71	W	28-20	Н	Schaefer Stadium
11/25/73	W	32-0	Α	The Astrodome
09/21/75	L	0-7	Н	Schaefer Stadium
11/12/78	L	23-26	Н	Schaefer Stadium
11/10/80	L	34-38	Α	The Astrodome
10/18/81	W	38-10	Н	Schaefer Stadium
11/28/82	W	29-21	Н	Schaefer Stadium
10/18/87	W	21-7	Α	The Astrodome
09/25/88	L	6-31	Α	The Astrodome
10/08/89	W	23-13	Н	Sullivan Stadium
09/22/91	W	24-20	Н	Foxboro Stadium
10/17/93	L	14-28	Н	Foxboro Stadium
09/20/98	W	27-16	Н	Foxboro Stadium
12/16/02	L	7-24	Α	The Coliseum
10/05/03	W	38-30	Н	Gillette Stadium
12/31/06	W	40-23	Α	LP Field
10/18/09	W	59-0	Н	Gillette Stadium
09/09/12	W	34-13	Α	LP Field
12/20/15	W	33-16	Н	Gillette Stadium
11/11/18	L	10-34	Α	Nissan Stadium

Notes: Franchise located in Houston from 1960-96, Named Tennessee Oilers from 1997-98.

### POSTSEASON • PATRIOTS 2, TITANS/OILERS 1

DATE	RESULT	SCORE	H/A	STADIUM
12/31/78	L	14-31	Н	Schaefer Stadium
01/10/04	W	17-14	Н	Gillette Stadium
01/13/18	W	35-14	Н	Gillette Stadium

.E O	1=1/	(PE

2019 Regular Season	New England	Tennessee
Record	12-4	9-7
Divisional Standings	1st	2nd
Total Yards Gained	5,664	5,805
Total Offense (Rank)	354.0 (15)	362.8 (12)
Rush Offense	106,4 (18)	138.9 (3)
Pass Offense	247.6 (8)	223.9 (21)
Points Per Game	26.3 (7)	25.1 (10)
Total Yards Allowed	4,414	5,752
Total Defense	275.9 (1)	359.5 (21)
Rush Defense	95.5 (6)	104.5(12)
Pass Defense	180.4 (2)	255.0 (24)
Points Allowed/Game	14.1 (1)	20.7 (12)
Possession Avg.	31.42	28:31
Sacks Allowed/Yards Lost	28/192	56/374
Sacks Made/Yards	47/328	43/276
Passing TD/Int (off.)	25/9	29/8
Passing TD/Int (def.)	13/25	25/14
Total Touchdowns	49	54
Penalties Against/Yards	94/828	99/932
Punts/Avg.	81/44.9	78/47.1
Field Goals Made/Att.	27/34	8/18
Takeaway/Giveaway Ratio	+21 (1)	+6 (9)

### **PASSING PERFORMANCES**

Tom Brady will face the Tennessee Titans for the third time in the playoffs and eighth time overall. Overall, Brady is 7-2 against Tennessee and 2-0 in the postseason, with both wins coming at Gillette Stadium.

### TOM BRADY VS. TENNESSEE (5-2) REGULAR SEASON

<b>DATE</b> 12/16/02	<b>ATT</b> 29	<b>CMP</b> 14	<b>YDS</b> 134	<b>PCT</b> .483	<b>TD</b> 0	<b>INT</b>	<b>RT</b> 47.2	<b>W/L</b> L	<b>SCORE</b> 7-24
10/05/03	31	17	219	.548	1	0	88.0	W	38-30
12/31/06	24	15	225	.625	1	0	107.1	W	40-23
10/18/09	34	29	380	.853	6	0	152.8	W	59-0
09/09/12	31	23	236	.742	2	0	117.1	W	34-13
12/20/15	35	23	267	.657	2	0	107.7	W	33-16
11/11/18	41	21	254	.512	0	0	70.6	L	10-34
TOTALS	225	142	1,715	.631	12	1	102.4		5-2

### TOM BRADY VS. TENNESSEE (2-0) PLAYOFFS

DATE	ATT	CMP	YDS	PCT	TD	INT	LG	W/L	SCORE
01/10/04	41	21	201	.512	1	0	73.3	W	17-14
01/13/18	53	35	337	.660	3	0	102.5	W	35-14
TOTALS	94	56	<b>538</b>	596	4	0	80 8		2-0

### LAST REGULAR-SEASON MEETING: TITANS 34, PATRIOTS 10

### **NOVEMBER 11, 2018 • NISSAN STADIUM**

	1	2	3	4	Final
New England Patriots	3	7	0	0	10
Tennessee Titans	17	7	3	7	34

### **SCORING SUMMARY**

### First Quarter:

TEN: J.Smith 4 yd. pass from M.Mariota (R.Succop kick) (7-40, 3:31)

NE: S.Gostkowski 52 yd. Field Goal (7-41, 2:10)

TEN: C.Davis 23 yd. pass from M.Mariota (R.Succop kick) (9-78, 3:21)

TEN: R.Succop 33 yd. Field Goal (5-34, 1:36)

### Second Quarter:

NE: J.Develin 1 yd. run (S.Gostkowski kick) (10-75, 4:46)

TEN: D.Henry 1 yd. run (R.Succop kick) (8-37, 4:17)

### **Third Quarter:**

TEN: R.Succop 31 yd. Field Goal (10-78, 4:51)

### **Fourth Quarter:**

TEN: D.Henry 10 yd. run (R.Succop kick) (6-58, 3:35)

TEAM STATISTICS	NE	TEN
First Downs	16	23
Rushes-Yds	40-65	36-150
Passing Yds (Net)	284	385
Passes Comp-Att-Int	43-23-0	25-17-0
Total Offense Plays-Yds	65-284	63-385
Punt Returns-Yards	2-30	3-42
Kickoff Returns-Yards	3-74	2-78
Interception Returns-Yards	0-0	0-0
Punts (Number-Avg)	6-49.7	5-48.2
Fumbles-Lost	0-0	3-0
Penalties-Yards	4-31	4-35
Possession Time	27:03	32:57
Third-Down Conversions	3-15	5-12
Fourth-Down Conversions	2-3	0-0
Red-Zone Scores-Chances	1-1	4-6
Sacks By: Number-Yards	2-14	3-23

Attendance: 69,363

**RUSHING: NE -** S.Michel 11-31, C.Patterson 4-11, B.Hoyer 1-2, J.Develin 1-1, T.Brady 1-0, J.White 1--5. **TEN -** D.Henry 11-58, D.Lewis 20-57, M.Mariota 2-21, D. Fluellen 3-14

**PASSING:** NE - T.Brady 41-21-254 0 TD/0 INT, B. Hoyer 1-1-7 0 TD/0 INT, J.Edelman 1-1-6 0 TD/0 INT. **TEN** - M.Mariota 24-16-228, 2 TD/0 INT, D.Jennings 1-1-21 0 TD/0 INT.

**RECEIVING: NE** - J.Edelman 9-104, J.White 5-31, J.Gordon 4-81, P.Dorsett 2-18, J.Hollister 1-17, D.Allen 1-10, T.Brady 1-6. **TEN** - C.Davis 7-125, J.Smith 3-45, C.Batson 2-36, D.Lewis 2-11, M.Mariota 1-21, A. Firkser 1-11, D.Jennings 1-0.

### 2017 AFC DIVISIONAL PLAYOFF: NEW ENGLAND 35, TENNESSEE 14

### JANUARY 13, 2018 • GILLETTE STADIUM

	1	2	3	4	Final
Tennessee Titans	7	0	0	7	14
New England Patriots	0	21	7	7	35

### **SCORING SUMMARY**

### First Quarter:

TEN: C.Davis 15 yd. pass from M.Mariota (R.Succop kick) (11-95, 5:17)

### Second Quarter:

NE: J.White 5 yd. pass from T.Brady (S.Gostkowski kick) (7-73, 2:56)

NE: J.White 6 yd. run (S.Gostkowski kick) (6-48, 1:56)

NE: C.Hogan 4 yd. pass from T.Brady (S.Gostkowski kick) (16-91, 5:18)

### Third Quarter:

NE: B.Bolden 2 yd. run (S.Gostkowski kick) (9-56, 4:20)

### Fourth Quarter:

NE: R.Gronkowski 4 yd. pass from T.Brady (S.Gostkowski kick) (15-90, 6:58)

TEN: C.Davis 11 yd. pass from M.Mariota (R.Succop kick) (16-80, 3:53)

TEAM STATISTICS	TEN	NE
First Downs	15	31
Rushes-Yds	16-65	27-101
Passing Yds (Net)	254 (202)	337 (337)
Passes Comp-Att-Int	37-20-0	53-35-0
Total Offense Plays-Yds	61-267	80-438
Punt Returns-Yards	1-0	3-27
Kickoff Returns-Yards	4-83	1-27
Interception Returns-Yards	0-0	0-0
Punts (Number-Avg)	7-45.1	4-42.3
Fumbles-Lost	0-0	0-0
Penalties-Yards	10-62	4-37
Possession Time	27:04	32:56
Third-Down Conversions	5-15	11-17
Fourth-Down Conversions	2-3	0-0
Red-Zone Scores-Chances	2-2	5-5
Sacks By: Number-Yards	8-52	0-0

Attendance: 65,878

**RUSHING: NE -** D.Lewis 15-62, B.Bolden 4-27, J.White 4-11, T.Brady 1-2, B.Hoyer 3--1. **TEN -** M.Mariota 4-37, D.Henry 12-28.

**PASSING:** NE - T.Brady 53-35-337 3 TD/0 INT. **TEN -** M.Mariota 37-22-254, 2 TD/0 INT.

**RECEIVING:** NE - D.Amendola 11-112, D.Lewis 9-79, R.Gronkowski 6-81, J.White 4-29, B.Cooks 3-32, C.Hogan 1-4, J.Hollister 1-1. **TEN** - E.Decker 6-85, C.Davis 5-63, D.Walker 3-49, R.Matthews 3-27, D.Henry 3-21, T.Taylor 1-5, J.Smith 1-4.

### **CONNECTIONS**

### **FORMER COLLEGE TEAMMATES**



NE RB Damien Harris - (2015-18)\*\* TEN RB Derrick Henry - (2012-15)\*\* TEN LB Rashaan Evans - (2014-17)\*\*



NE DL Coach Bret Bielema - (2013-17) NE DL Deatritch Wise Jr. (2012-16) TEN WR Cody Hollister (2014-16)



NE DB Jonathan Jones - (2012-15) TEN LB Daren Bates - (2009-12)



NE OL Shaq Mason - (2011-14) TEN OLB Coach Shane Bowen - G.A. (2010-11)



NE WR Julian Edelman - (2006-08) TEN Asst. S&C Coach Brian Bell - (2002-06) TEN Asst. ST Coach Matt Edwards - DL Coach (2006-10)



NE LB Shilique Calhoun - (2011-15) TEN OT Jack Conklin - (2012-15)



NE DE John Simon - (2009-12) NE DB Nate Ebner - (2009-11) TEN HC Mike Vrabel - LB/DL Coach (2011-13) TEN DB Coach Shane Bowen - G.A. (2012)



NE DB Devin McCourty - (2005-09) NE DB Jason McCourty - (2005-08) NE DB Duron Harmon - (2009-12) NE WR Mohamed Sanu - (2009-11) TEN CB Logan Ryan - (2010-12)



NE RB Coach Ivan Fears - WR Coach (1980-90) TEN WR Coach Rob Moore - (1987-89)



NE WR Matthew Slater - (2004-07) TEN OL Coach Keith Carter (2001-05)



NE QB Cody Kessler - (2012-15) TEN CB Adoree' Jackson - (2014-16)



NE DL Adam Butler - (2012-16) NE CB Joejuan Williams - (2016-18) TEN RB Khari Blasingame - (2015-18)

(\*) Denotes number of National Championships won at the University

### TENNESSEE TIES

Head Coach Bill Belichick - Born in Nashville, Tenn

LB Dont'a Hightower - Hometown: Lewisburg, Tenn.

DL Adam Butler - College: Vanderbilt University (2012-16)

OL Shaq Mason - College: Columbia, Tenn.

DB Joejuan Williams - Hometown: Nashville, Tenn.; College: Vanderbilt University (2016-18)

### **NEW ENGLAND TIES**

Running Backs coach Tony Dews: Coaching: Holy Cross (2003)

Quality Control Coach Chandler Henley - College: Yale (2002-06); Coaching: Yale (2015-17)

OLB Harold Landry III - College: Boston College (2014-17)

TE Anthony Firkser - College: Harvard (2013-15)

WR Kalif Raymond - College: Holy Cross (2012-15)

WR Tajae Sharpe - College: University of Massachusetts (2012-15)

### **FORMER PATRIOTS**

GM Jon Robinson - Personnel and Scouting (2002-13)

Head Coach Mike Vrabel - Linebacker (2001-08)

Defensive Coordinator Dean Pees - Linebackers/Defensive Coordinator (2004-09)

Cornerback Logan Ryan - Defensive Back (2013-16)

Cornerback Malcolm Bulter - Defensive Back (2014-17)

Running Back Dion Lewis - Running Back (2015-17)

Wide Receiver Cody Hollister - (2017-18)

Guard Jamil Douglas - Offensive Lineman (2016-17)

### **FORMER NFL TEAMMATES**

DL Danny Shelton (2015-17) LB Jamie Collins Sr. (2016-18)



WR Darius Jennings (2015) K Greg Joseph (2018)

LB Shilique Calhoun (2016-18) OL Marshall Newhouse (2017)



LB Daren Bates (2016) WR Rashard Davis (2018)

DB Terrence Brooks (2017-18)



WR Kalif Raymond (2017)

RB Brandon Bolden (2018)



QB Ryan Tannehill (2012-18)

DE John Simon (2014-16)



LB Coach Mike Vrabel (2014-17)
Def. Asst. Shane Bowen (2016)
Off. Asst. Pat O'Hara (2015-17)
C Ben Jones (2012-15)
Asst. S&C Coach Brian Bell (2015-17)

Off. Asst. Mick Lombardi (2013-16)



CB Tramaine Brock Sr. (2010-16)

CB Stephon Gilmore (2012-16)



WR Coach Rob Moore (2014)

K Nick Folk (2017)



OL Kevin Pamphile (2014-17) WR Adam Humphries (2015-18)

HC Josh McDaniels (2009-10) TE Matt LaCosse (2017-18)



Asst. ST Coach Craig Aukerman (2010) LB Wesley Woodyard (2008-13) P Brett Kern (2008-09) CB Tramaine Brock Sr. (2018)

DT Lawrence Guy (2013-14)



Asst. ST Coach Craig Aukerman (2013-16)

TE Ben Watson (2013-15)



S Kenny Vaccaro (2013-17)

OC Josh McDaniels (2011)



OL Rodger Saffold (2010-18)

TE Ben Watson (2016-17)

DL Lawrence Guy (2014-16) DE John Simon (2013) OL Jermaine Eluemunor (2017-18) DB Terrence Brooks (2014-15)



DC Dan Pees (2010-17) LB Kamalei Correa (2016-17)

S Patrick Chung (2013)



OT Dennis Kelly (2012-15)

WR Mohamed Sanu (2016-18)



G Jamil Douglas (2017) DL Joey Ivie (2017)

### **FORMER TITANS**

CB Jason McCourty - Cornerback (2009-16).

### **TEAM**

### IF THE PATRIOTS WIN THIS WEEK...

The Patriots will extend their NFL record to nine consecutive seasons with at least one playoff win. They have won at least one game in the postseason from 2011-18, totaling 16 playoff wins over that time

### TEAMS TO WIN AT LEAST ONE PLAYOFF GAME IN CONSECUTIVE SEASONS

IN CONSECUTIVE SEASONS					
Team	Years	Consec. Seasons	Wins		
New England	2011-18	8	16		
Dallas	1991-96	6	12		
Seattle	2012-16	5	8		
New England	2003-07	5	11		
Baltimore	2008-12	5	9		
Philadelphia	2000-04	5	7		
Green Bay	1993-97	5	9		
Oakland	1973-77	5	7		

 The Patriots will earn their 38th postseason victory in franchise history, the most in NFL record books. Pittsburgh is second with 36 playoff wins.

### MOST POSTSEASON WINS ALL-TIME

Team	Wins
New England Patriots	37
Pittsburgh Steelers	36
Dallas Cowboys	35
Green Bay Packers	34
San Francisco 49ers	30
Oakland Raiders	25

 The Patriots will garner their 10th straight home playoff win, third in NFL history to the 13 by Green Bay (1939-2001) and the 11 by New England (1996-08).

### LONGEST CONSECUTIVE HOME PLAYOFF WINNING STREAKS

Team	Wins	Seasons
Green Bay	13	1939-2001
New England	11	1996-2008
New England	9	2013-present
Buffalo	9	1988-95
Washington	8	1942-83

The Patriots will improve to 24-4 (.857) in home playoff games. The
Patriots current .852 winning percentage at home in the postseason is first among teams with at least 15 home playoff games and
their 23 wins are the most. The Patriots are one of four teams with
at least 20 playoff wins at home. Pittsburgh and Dallas have 21
home wins in the postseason, followed by San Francisco (20).

### **BEST HOME PLAYOFF RECORDS**

Team	Record	Win Pct.
New England	23-4	852
Oakland	19-5	792
Green Bay	18-5	
Denver	17-5	773
Washington	13-5	722
Dallas	21-9	700
San Francisco	20-9	690

 The Patriots will also earn their 140th win at home since Gillette Stadium opened in 2002 and 185th home victory since 1994 when Robert Kraft purchased the team, the most in the NFL during that time.

### TEAM

### WHAT TO LOOK FOR...

 The Patriots seek to become the ninth team since realignment in 2002 to reach the Super Bowl as a No. 3 seed or lower in the playoffs.

### NO. 3 OR LOWER SEEDS TO REACH THE SUPER BOWL (SINCE REALIGNMENT IN 2002)

Season	Team	Seed #
2012	Baltimore Ravens	4
2011	New York Giants	4
2010	Green Bay Packers	6
2008	Arizona Cardinals	4
2007	New York Giants	5
2006	Indianapolis Colts	3
2005	Pittsburgh Steelers	6
2003	Carolina Panthers	3

- The Patriots have 37 players on the 53-man roster with playoff experience entering the 2019 postseason. Four Patriots have played in 20 or more postseason contests: Tom Brady (40), Patrick Chung (22), Devin McCourty (22) and Matthew Slater (23).
- ... and hold the advantage at the half, the Patriots will improve to 101-1 all-time at Gillette Stadium when leading at halftime.

### **CHAIRMAN & CEO ROBERT KRAFT**

### IF THE PATRIOTS WIN...

 Kraft will earn his 34th postseason victory as owner, tying the Green Bay Packers for second-most postseason wins by an ownership group in NFL history. Pittsburgh's Rooney family is first with 36 postseason wins. Kraft bought the team in 1994. By comparison, the Rooney Family founded the Steelers in 1933, while the Packers were founded in 1919.

### **HEAD COACH BILL BELICHICK**

### **IF THE PATRIOTS WIN...**

Belichick will earn his 305th all-time win (regular and postseason) as a head coach, which is third in NFL history behind Don Shula (347) and George Halas (324).

### **HEAD COACHES WITH 300 CAREER WINS**

Coach	Team(s)	W	L	<b>T</b>
Don Shula	BAL/MIA	347	173	6
George Halas	Chicago	324	151	31
Bill Belichick	CLE/NE	304	138	0

 Belichick will earn his 32nd win in the playoffs as a head coach, extending his own NFL record.

### MOST PLAYOFF WINS BY AN NFL HEAD COACH

COACH TEAM(s)		WINS
Bill Belichick	CLE/NE	31
Tom Landry	Dallas	20
Don Shula	BLT/MIA	19
Joe Gibbs	Washington	17
Chuck Noll	Pittsburgh	16

### BEST POSTSEASON RECORDS IN NFL HISTORY (MINIMUM 10 GAMES)

<b>HEAD COACH</b>	TEAM	W	L	PCT.
Vince Lombardi	GB/WAS	9	1	.900
Bill Belichick	CLE/NE	31	11	.738
Tom Flores	Oakland	8	3	.727
Bill Walsh	San Francisco	10	4	.714
Joe Gibbs	Washington	17	7	.708
Jimmy Johnson	DAL/MIA	9	4	.692



### **HEAD COACH BILL BELICHICK**

### WHAT TO LOOK FOR...

 Belichick will coach in his 43rd postseason game in the Wild Card round against Tennessee, extending his NFL record.

### MOST POSTSEASON GAMES AS A HEAD COACH

Head Coach	Team(s)	Games
Bill Belichick	Cleveland/New England	42
Tom Landry	Dallas	36
Don Shula	Baltimore/Miami	36
Andy Reid	Philadelphia/Kansas City	26
Chuck Noll	Pittsburgh	24
Mike Holmgren	Green Bay/Seattle	24
Joe Gibbs	Washington	24

### **QB TOM BRADY**

### IF THE PATRIOTS WIN...

 Brady is the winningest quarterback in NFL playoff history among signal callers who have made at least 10 starts, and he will improve his record with his 31st playoff win this week against Tennessee.
 For perspective, Pittsburgh (36), Dallas (35), Green Bay (34) and San Fransisco (31), are the only other NFL teams that have more playoff wins than Brady in their franchises' histories.

### MOST PLAYOFF WINS BY A STARTING QB IN NFL HISTORY

Player	Team(s)	Playoff Wins
Tom Brady	New England	30
Joe Montana	SF/KC	16
Terry Bradshaw	Pittsburgh	14
John Elway	Denver	14
Pevton Manning	IND/DEN	14

Brady will earn his 250th career win (including postseason), extending his NFL record for a quarterback, and will be 50 wins ahead of Peyton Manning, who is second with 200 career wins. It will also mark the 31st postseason win of his career.

### MOST CAREER WINS BY A STARTING NFL QUARTERBACK (INCLUDING PLAYOFFS)

Quarterback	ieam(s)	wins
Tom Brady	New England	249 (219 reg. season/30 postseason)
Peyton Manning	IND/DEN	200 (186 reg. season/14 postseason)
Brett Favre	ATL/GB/NYJ/MIN	199 (186 reg. season/13 postseason)
Drew Brees	SD/NO	171 (163 reg. season/8 postseason)

### **QB TOM BRADY**

### WHAT TO LOOK FOR...

• Brady will compete in his 41st postseason game, most in NFL history.

### MOST POSTSEASON GAMES IN NFL HISTORY

Player	Team(s)	Postseason Games
Tom Brady	. New England	40
Adam Vinatieri	NE/IND	32
Jerry Rice	SF/OAK/SEA.	29
Stephen Gostkowski	. New England	28
D.D. Lewis	Dallas	27
Peyton Manning	IND/DEN	27

With two passing touchdowns, Brady will register his 75th touchdown in the playoffs, extending his own NFL record. Joe Montana is second with 45 touchdown passes in the playoffs. Brady will also look to extend his NFL record for most total touchdown passes in NFL history.

### ALL-TIME TOUCHDOWN PASS LEADERS (INCLUDING PLAYOFFS)

			, ota,	negulai	
Player	Years	Team(s)	TD	Season	Playoffs
Tom Brady	2000-present	New England	614	541	73
Drew Brees	2001-present	SD/NO	580	547	33
Peyton Manning	1998-2015	IND/DEN	579	539	40
Brett Favre	1991-2010	ATL/GB/NYJ/MIN	552	508	44

 With 250 yards passing, Brady will reach 86,000 passing yards in his career, including the playoffs. He is already the all-time NFL leader in total passing yards.

### NFL ALL-TIME LEADERS FOR PASSING YARDS (INCLUDING PLAYOFFS)

Tom Brady	85,750
Drew Brees	82,175
Peyton Manning	79,279
Brett Favre	77,693

### **WR JULIAN EDELMAN**

### WHAT TO LOOK FOR...

 With 100 receiving yards, Edelman will record the seventh postseason 100-yard receiving game of his career. His six are currently tied with Michael Irvin for second all-time, behind the eight 100-yard games by Jerry Rice.

### MOST 100-YARD RECEIVING GAMES IN PLAYOFF HISTORY

8 Jerry Rice – 29 postseason games played

### 6 Julian Edelman – 18 postseason games played

6 Michael Irvin – 16 postseason games played 5 John Stallworth – 18 postseason games played 5 Andre Reed – 21 postseason games played 5 Hines Ward – 18 postseason games played

5 Larry Fitzgerald – 9 postseason games played 5 Antonio Brown – 10 postseason games played

### MOST 100-YARD RECEIVING GAMES IN PATRIOTS PLAYOFF HISTORY

Player	100-Yd. Games
Julian Edelman.	6
Rob Gronkowski	4
Deion Branch	4
Wes Welker	3

### WR JULIAN EDELMAN

### WHAT TO LOOK FOR... (CONT'D)

 Edelman enters the 2019 postseason second in NFL history with 115 postseason receptions, behind only Jerry Rice (151).

### MOST POSTSEASON RECEPTIONS IN NFL HISTORY

Jerry Rice	15′
Julian Edelman	115
Reggie Wayne	93
Hines Ward	88
Wes Welker	88

### MOST POSTSEASON RECEIVING YARDS IN NFL HISTORY

Jerry Rice	2,245
Julian Edelman	1,412
Michael Irvin	1,315
Cliff Branch	1,289
Reggie Wayne	1,254

### MOST POSTSEASON RECEPTIONS & RECEIVING YARDS IN PATRIOTS HISTORY

<b>Player</b> Julian Edelman	<b>Rec.</b> 115
Rob Gronkowski Wes Welker	81
Troy Brown	58
Danny Amendola	5/

Player	Rec. Yds.
Julian Edelman	1,412
Rob Gronkowski	
Deion Branch	852
Danny Amendola	709
Trov Érown	694

### **DB DEVIN MCCOURTY**

### WHAT TO LOOK FOR...

 McCourty will play in his 23rd career playoff game against the Titans, the fourth-most in team history and tied for 15th in NFL history.

### **RB SONY MICHEL**

### WHAT TO LOOK FOR...

 In his rookie year in 2018, Michel had at least one touchdown in each of the team's three playoff games. He will look to extend that streak in 2019

### **WR/ST MATTHEW SLATER**

### WHAT TO LOOK FOR...

 Against the Titans, Slater will play in his 24th career playoff game, the third-most in team history and tied for 10th in NFL history, including with the likes of Brett Favre and Vince Wilfork.

### **LB KYLE VAN NOY**

### WHAT TO LOOK FOR...

 Since 2016 when he joined the Patriots, Van Noy is second in the NFL amongst all defensive players in postseason sacks with 4½.
 He'll look to add to that number against the Titans. Trey Flowers is first with 5½ sacks in the postseason since 2016.



# PATRIOTS PROJECTED CONTRIBUTORS: OFFENSE

**QB 12** 



### TOM BRADY | 6-4 | 225 | MICHIGAN

- Only player in NFL history with six Super Bowl championships.
- 20th season with the Patriots, joining Jason Hanson, Darrell Green and Jackie Slater as only players to spend 20+ seasons with one team.
- Brady's 249 combined regular-season and playoff wins are most all-time.

**RB 28** 

WR 11



### SONY MICHEL | 5-11 | 215 | GEORGIA

- Set a rookie record for playoff rushing touchdowns with six in 2018. His 931 rushing yards in 2018 were the most rushing yards by a Pa-
- triots rookie running back since 1995. His 336 playoff rushing yards were the highest mark in Patriots history.
- Was the only player to reach the end zone in Super Bowl LIII.



- Since entering the NFL in 2014, leads all running backs with 24 touchdown receptions.
- Holds three SB records for receptions (14), points (20) and TDs (three).
- In 2018, set a Patriots record for a running back with 751 receiving yards. His seven touchdown receptions tied the team mark for a season.



### JULIAN EDELMAN | 5-10 | 198 | KENT STATE

- Second wide receiver in Patriots history to win Super Bowl MVP (Super Bowl LIII), becoming seventh receiver to win the award.
- Ranks second all-time in postseason receptions (115) and receiving yards (1,412) behind Jerry Rice.
- 70.8 rec. yds/gm in 2018 was highest in his career (min. 10 games played).



### PHILLIP DORSETT II | 5-10 | 198 | MIAMI

- Former first-round draft pick for Indianapolis in 2015 (29th overall).
- High school teammates with James White at St. Thomas Aquinas (Fla.).
- Ran 60-meter dash at Miami, career-best 6.80 second finish.
- Caught his first two postseason touchdowns in the 2018 playoffs.

TF



### BEN WATSON | 6-3 | 255 | GEORGIA

- Originally drafted by the Patriots in 2004; spent first six seasons with New England before Cleveland (2010-12), New Orleans (2013-15, 18) and Baltimore (2016-17) before returning to New England.
- Hails from Rock Hill, S.C., same hometown as Stephon Gilmore

76

### ISAIAH WYNN | 6-2 | 310 | GEORGIA

- Was named to the 2017 Associated Press All-America Second Team and American Football Coaches Association All-America Second Team.
- Wynn and fellow 2018 first-round draft pick RB Sony Michel were roommates for two years and co-captains at Georgia.

**62** 



- JOE THUNEY | 6-5 | 308 | N.C. STATE First player in NFL history to start in three Super Bowls in first three seasons.
- USA Today First-Team All-American while at N.C. State.
- Earned his degree from N.C. State prior to his junior campaign in 2014.

75

### TED KARRAS | 6-4 | 305 | ILLINOIS

- Fourth-year interior lineman has played in 60 regular-season games with 19 starts.
- Grand-nephew of long time NFL player and actor Alex Karras.
- Pursuing an MBA from Indiana via an NFLPA program

**69** 



### SHAQ MASON | 6-1 | 310 | GEORGIA TECH

- Full name is Shaquille Olajuwon Mason after Shaquille O'Neal and Hakeem Olajuwon.
- Has started 70-of-75 regular-season games since joining the team



### MARCUS CANNON | 6-6 | 335 | TCU

- A three-time Super Bowl Champion and named to the 2016 AP All-Pro Second Team.
- Battled and defeated non-Hodgkin's lymphoma in 2011. Recipient of the Patriots 2011 Ed Block Courage Award as a role model of inspiration, sportsmanship and courage to his teammates.

### **REX BURKHEAD | 5-10 | 215**

RB



- Ran for a touchdown late in the fourth quarter and game-wintouchdown in overtime of the Championship victory at Kansas City (1/20).
- Part of the board of directors for "Team Jack Foundation" to help fight pediatric brain cancer, helping raise more than \$4 million for the cause

### **MATT LACOSSE | 6-6 | 255**





- Has played in 33 NFL games and recorded 40 receptions for 403 yards and two touchdowns.
- In 2018 with Denver, appeared in 15 games with five starts and finished with 24 receptions for 250 yards and one touchdown.



# PATRIOTS PROJECTED CONTRIBUTORS: DEFENSE



### LAWRENCE GUY | 6-4 | 315 | ARIZONA STATE

- In year nine of NFL career. Stints with the Colts, Chargers and Ravens.
- Has overcome challenges with dyslexia and dyscalculia, which went undiagnosed until he arrived on campus at Arizona State.
- Three-time honorable mention All-Pac-10 selection at Arizona State.



### ADAM BUTLER | 6-5 | 300 | VANDERBILT

- Third-year defensive lineman out of Vanderbilt made the team as an undrafted rookie in 2017.
- Started college career as offensive lineman before switching to defense as a redshirt freshman in 2013.
- Collected 6.0 sacks in 2019, a single-season career-high



### DANNY SHELTON | 6-2 | 345 | WASHINGTON

- Joined New England in 2018 after spending the first three seasons of his career with Cleveland, where he was drafted 12th overall in 2015.
- Has started 60-of-75 regular-season games over the course of four-year career.
- Totaled 210 tackles in his career.



### DEATRICH WISE JR. | 6-5 | 275 | ARKANSAS

- Recorded five tackles vs. L.A. Rams in Super Bowl LIII victory.
- First Patriot since Chandler Jones to record a sack in his first two NFL games.
- Father was drafted in the ninth round of the 1988 NFL Draft (Seattle).
- Has two younger brothers Daniel is on the Cowboys practice squad and Solomon plays college football at the University of Texas San Antonio.





- One of two players in NFL history with multiple national titles and Super Bowl titles, along with Russell Maryland.
- Nicknamed "Mr. February" by Bill Belichick for his consistently high level of play in Super Bowls.

58



### JAMIE COLLINS SR. | 6-3 | 255 | SOUTHERN MISS.

- Originally selected by the Patriots in the second round (52nd overall) of the 2013 NFL Draft
- Spent four years in New England before being traded to Cleveland in 2016.
- Has started 86-of-96 career games.

### KYLE VAN NOY | 6-3 | 250 | BYU

- Started all 16 regular-season games and three postseason contests in 2018.
- Spent three seasons in Detroit before being traded to New England in 2016.
- Recorded a team-high 10 tackles and two sacks in the AFC Championship Game at Kansas City (1/20).



### STEPHON GILMORE | 6-1 | 202 | SOUTH CAROLINA

Named AP first-team All-Pro for the first time in 2018.

Super Bowl alongside his twin brother Devin.

- Intercepted a pass with under five minutes remaining in Super Bowl LIII.
- Voted the top corner in the NFL by his peers on the 2019 NFL Top-100.



Recorded two passes defensed and five tackles in Super Bowl LIII. Third-quarter breakup in the end zone forced L.A. Rams to settle for a field goal.



### PATRICK CHUNG | 5-11 | 215 | OREGON

- Played for New England for 10 of 11 NFL seasons. Spent 2013 with Philadelphia.
- Is one of seven players in NFL history to start at least five Super



### DEVIN MCCOURTY | 5-10 | 195 | RUTGERS

- Won the Super Bowl in his first season playing alongside his twin brother Jason since college.
- Returned an interception 84-yards for a touchdown at Buffalo (10/29/18), the first pick-six of his career.

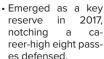
### **JA'WHAUN BENTLEY | 6-2 | 255**

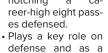
- Three-time team captain at Purdue.
- Started two games as a rookie and recorded 14 tackles, interception, one pass defensed and a tackle for loss prior to being placed on injured reserve on 9/26/18.



### **JONATHAN JONES | 5-10 | 190**

### CB





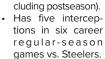
special teams con-

tributor. · Has Played in 62 regular-season games during his three-plus year ca-

### **DURON HARMON | 6-1 | 205**







Recorded a career-high seven passes defensed in 2017.






# PATRIOTS PRO BOWL SELECTIONS

# THREE PATRIOTS SELECTED TO THE NFL PRO BOWL



STEPHON GILMORE 3RD SELECTION



FOXBOROUGH, Mass. – Three members of the New England Patriots have been selected to the 2019 NFL Pro Bowl. Cornerback Stephon Gilmore, linebacker Dont'a Hightower and special teams captain Matthew Slater have been selected to represent the New England Patriots in the 2020 NFL Pro Bowl on Sun. Jan. 26, 2020, at Camping World Stadium in Orlando, Fla.



DONT'A **HIGHTOWER** 2ND SFI FCTION

Gilmore is headed to his third career Pro Bowl and second consecutive with the Patriots. The eight-year veteran has started all 16 games at cornerback this season and tied for the NFL lead with a career-high six interceptions, two of which were returned for touchdowns, and led the NFL with 20 passes defensed. He has also registered 53 tackles and one fumble recovery.

**Hightower** was named to his second career Pro Bowl (2016). The eight-year veteran totaled 71 tackles, 5 1/2 sacks, four passes defensed and one fumble recovery he returned for a touchdown. The three-time team captain has appeared in 102 career regular-season games with 99 starts and posted 505 tackles, 25 1/2 sacks, two forced fumbles, five fumble recoveries, one interception and 17 passes defensed.



MATTHEW **SLATER** 8TH SELECTION

**Slater** earned his eighth career Pro Bowl selection as a special teams player. Slater's eighth Pro Bowl nod as a special teams player surpasses Steve Tasker (1987, 90-95) for most special teams Pro Bowl honors in NFL history. The former fifth-round draft pick out of UCLA earned a roster position with the Patriots as a rookie in 2008 with his contributions on special teams. Entering the 2011 season, teammates elected him as their special teams captain. That year, he was also selected to his first Pro Bowl. Since then, he has earned special teams captain honors to start each season and been voted to the Pro Bowl at season's end every season except 2018. He has led the Patriots in special teams tackles for seven of his 12 seasons and had a team-leading 10 special teams tackles in 2019.



# INDIVIDUAL AND TEAM NOTES



# ROBERT KRAFT CHAIRMAN 8 CEO

Since Robert Kraft purchased the team in 1994, the Patriots have experienced one of the most dramatic turnarounds in the history of sports. In his 26 seasons of ownership, he has transformed one of the league's least successful clubs into what observers view as a model NFL franchise. In the five seasons immediately preceding his purchase (1989-93), the Patriots were a moribund team, winning just 19 of 80 games (.238 pct.), logging the worst record in the NFL over that span. When he bought the franchise on Jan. 21, 1994, Kraft announced his intention to bring a championship to New England, a tall order considering the team's previous success



rate. But under Kraft's leadership, the Patriots have won more division titles (19), conference crowns (10) and Super Bowl championships (6) than any other NFL team. Additionally, the Patriots have achieved the most winning seasons (23) and have the fewest losing seasons (2) since Kraft assumed ownership beginning in 1994. Super Bowl LIII was the 10th Super Bowl appearance since Kraft purchased the team, a period during which no other team has appeared in more than four Super Bowls. In Kraft's 26 seasons, the Patriots have qualified for the playoffs 21 times, more than doubling the franchise's accomplishments during its first 34 seasons. Kraft earned his 23rd winning season in 26 years of owning the franchise in 2019.

	Pre-Kraft 1960-93	Pre-Kraft 1989-93	Kraft Era 1994-19
Overall Record	225-276-9	19-61	324-139
Winning Pct.	.450	.238	.700
Super Bowl Titles	0	0	6
Conference Titles	1	0	10
Division Titles	3	0	19
Playoff Seasons	6	0	21
Playoff Record	4-6		33-14
Home Playoff Games	1	0	26
Home Playoff Record	0-1		23-3

### **WHAT TO WATCH FOR IN 2019**

- Kraft entered 2019 with 33 postseason victories, third-most in NFL history for any ownership group. He sits one playoff win behind the Green Bay Packers (34) and three behind Pittsburgh's Rooney family (36) for most postseason wins by an ownership group. The Rooney Family founded the Steelers in 1933, while the Packers were founded in 1919.
- The Patriots have won six Super Bowls under Kraft's ownership, tied with the Pittsburgh Steelers for most Super Bowl championships in NFL history.

### **DYNASTY VS. DYNASTY**

Of all of the great teams throughout the Super Bowl era, the New England Patriots and the San Francisco 49ers have set a standard of extended excellence above all of the others. The 49ers run of success spanned two decades, while New England's streak is still in progress.

5Super Bowl Appearances	.6 rs
E Super Poul Titles	rs
5Super Bowl Titles	
10 in 18 yearsConference Title Games13 in 19 year	$\cap$
22-11 (.667)Playoff Record30-10 (.75	U)
13 Division Titles	17
16Playoff Seasons	17
207-72-1 (.741) Regular Season Record	3)
108Pro Bowl Selections	<del>)</del> 4
21 in 18 yearsHome Playoff Games23 in 19 yea	rs
13 in 18 years First-Round Byes13 in 19 year	rs
4 in 18 years Playoff One-and-Dones	rs
122 (1990-99)Most Wins in a Decade141 (2010-preser	ıt)

SINCE ROBER				SED
THE	TEAM I	IN 199	4	
TOTAL VICTORIES SINC	E 1994 (R	REGULAR	SEASO	N)
New England Patriots				
Pittsburgh Steelers				
Green Bay PackersIndianapolis Colts				
ilidialiapolis Colts	•••••			242
TOTAL VICTORIES SINC	E 1994 (II	NCL. PO	STSEAS	ON)
New England Patriots				
Pittsburgh Steelers				
Green Bay PackersIndianapolis Colts				
·				
MOST HOME VICTORIES		-		
New England Patriots				
Green Bay Packers Pittsburgh Steelers				
Denver Broncos				
WINNING PERCENTAGE				
TEAM	W	L	<b>T</b>	Pct.
New England Patriots	<b>324</b> 282	<b>139</b> 166	<b>0</b> 2	<b>.700</b> .629
Pittsburgh Steelers Green Bay Packers	282	168	2	.629
Indianapolis Colts	257	190	Ō	.575
PLAYOFF WINNING PER	CENTAGI W	E SINCE L	1994 T	Det
TEAM New England Patriots	<b>W</b> 33	14	0	<b>Pct.</b> .702
Baltimore Ravens	15	9	0	.625
Denver Broncos	14	9	Ö	.609
Pittsburgh Steelers	20	14	0	.588
New York Giants	10	7	0	.588
SUPER BOWL CHAMPIO	NSHIPS	SINCE 19	994	
New England Patriots				6
Denver Broncos				
Baltimore Ravens				2
Green Bay Packers				
Pittsburgh Steelers N.Y. Giants				
CONFERENCE CHAMPIC	ONSHIPS	SINCE 1	994	
New England Patriots				
Pittsburgh Steelers Denver Broncos				
Los Angeles Rams				
Green Bay Packers				
N.Y. Giants				
Seattle Seahawks				3
DIVISION CHAMPIONS	JIDS SING	°E 100/		
New England Patriots				19
Pittsburgh Steelers				
Green Bay Packers				
Indianapolis Colts				10
PLAYOFF VICTORIES SI	NCE 400/	,		
New England Patriots				33
Pittsburgh Steelers			· · · · · · · · · · · · · · · · · · ·	20
Green Bay Packers				20
BAL/IND/PHI				15
PLAYOFF VICTORIES AL	I TIME			
Rooney Family, Pittsburgh		ent)		36
Green Bay Packers (1919-r	resent)			34
Robert Kraft, New Englan	d Patriots	(1994-pre	sent)	33
PLAYOFF GAMES PLAY		1994		
New England Patriots				47
Green Bay Packers				
Pittsburgh Steelers				
Indianapolis Colts				
PLAYOFF SEASONS SIN	CE 400#			
New England Patriots				24
Green Bay Packers				
Indianapolis Colts				17



### **TEN CONFERENCE TITLES**

The 2018 AFC Championship marked the 10th conference championship for Robert Kraft as Patriots owner. His 10 crowns are more than any other owner in NFL history in the Super Bowl Era (since 1966).

### MOST CONFERENCE CHAMPIONSHIPS BY AN OWNER IN SUPER BOWL ERA

<b>Owner</b> Robert Kraft	<i>TEAM</i> New England	<i>#</i> 10	<b>SEASONS</b> 1996, 2001, 2003, 2004, 2007	SUPER BOWL APPEARANCES XXXI, XXXVI, XXXVIII, XXXIX,
			2011, 2014, 2016, 2017, 2018	XLII, XLVI, XLIX, LI, LII, LIII
Pat Bowlen	Denver	7	1986, 1987, 1989, 1997, 1998, 2013, 2015	XXI, XXII, XXIV, XXXII, XXXIII, XLVIII, 50
Jack Kent Cooke	Washington	5	1972, 1982, 1983, 1987, 1991	VII, XVII, XVIII, XXII, XXVI
Al Davis	Oakland/L.A. Raiders	5	1967, 1976, 1980, 1983, 2002	II, XI, XV, XVIII, XXXVII
Eddie DeBartolo	San Francisco	5	1981, 1984, 1988, 1989, 1994	XVI, XIX, XXIII, XXIV, XXIX
Clint Murchison	Dallas	5	1970, 1971, 1975, 1977, 1978	V, VI, X, XII, XIII
Packers Stockholders	Green Bay	5	1966, 1967, 1996, 1997, 2010	I, II, XXXI, XXXII, XLV
Joe Robbie	Miami	5	1971, 1972, 1973, 1982, 1984	VI, VII, VIII, XVII, XIX

### **A WINNING TRADITION**

Robert Kraft won his 300th game overall as owner of the New England Patriots against Miami on Sept. 30, 2018. Kraft reached the milestone in his 25th NFL season and in his 432nd game, the fastest an owner has reached the milestone. Al Davis of Oakland accomplished the feat in 495 games (31 seasons) while Pat Bowlen of Denver reached 300 career wins in 501 games (30 seasons).

### **A WINNING TRADITION**

Kraft's winning percentage with the Patriots (.700) since taking over the team in 1994 is the highest among all owners/ownership groups with at least 200 wins (regular and postseason) with one team. He is one of just four owners with at least 200 wins and a winning percentage over .600.

Owner	Team	Years	Winning Pct.
Robert Kraft	Patriots	1994-present	.700
Eddie DeBartolo, Jr.	49ers	1977-1999	.636
Clint Murchison, Jr.	Cowboys	1960-1983	.634
Joe Robbie	Dolphins	1966-1989	.609
Pat Bowlen	Broncos	1984-2018	.596

### **ALL-TIME POSTSEASON WINS**

Robert Kraft has 33 career postseason wins, which are the third-most in NFL history.

OWNERSHIP	<b>YEARS</b>	WINS
The Rooney Family, Pittsburgh (1933-present)	87	36
Green Bay Packers (1919-present)	101	34
Robert Kraft, New England (1994-present)	26	33
The Mara Family, N.Y. Giants (1925-present)	95	24
Eddie DeBartolo, Jr., San Francisco (1977-1999).	23	22
Al Davis, Oakland/Los Angeles (1972-2011)	40	21
Pat Bowlen, Denver (1984-2018)	35	21

### **KRAFT PASSES OTHER OWNERS**

The Patriots have 324 wins overall under Robert Kraft. He has produced more victories than every other Patriots owner combined. Under Kraft, the Patriots are 324-139 overall since he purchased the team in 1994. Kraft's predecessors in the owner's office went 225-276-9 in the 34 years prior to his purchase of the team.

### **CONTINUITY BREEDS SUCCESS**

New England is the first team in NFL history to win six Super Bowls with the same owner (Robert Kraft), head coach (Bill Belichick) and quarterback (Tom Brady).

### **PATRIOTS IN THE PLAYOFFS**

The Patriots have qualified for the playoffs 27 times in their 60-year history. Twenty-one of those playoff berths have come in the 26 seasons since Robert Kraft purchased the team in 1994, a dramatic contrast to the six total playoff berths the team earned in its first 34 years of existence. The Patriots have won 22 division crowns, including 17 in the last 19 seasons and 19 of which have come since Robert Kraft's purchase in 1994.

### **PATRIOTS PLAYOFF SEASONS (27)**

Year	How Qualified	Seed	Rec.	Result
2019	<b>Division Champions</b>	3	??	??
2018	<b>Division Champions</b>	2	3-0	Super Bowl Champions
2017	<b>Division Champions</b>	1	2-1	AFC Champions
2016	<b>Division Champions</b>	1	3-0	Super Bowl Champions
2015	<b>Division Champions</b>	2	1-1	AFC Championship Game
2014	<b>Division Champions</b>	1	3-0	Super Bowl Champions
2013	<b>Division Champions</b>	2	1-1	AFC Championship Game
2012	<b>Division Champions</b>	2	1-1	AFC Championship Game
2011	<b>Division Champions</b>	1	2-1	AFC Champions
2010	<b>Division Champions</b>	1	0-1	AFC Divisional Round
2009	<b>Division Champions</b>	3	0-1	Wild Card Round
2007	<b>Division Champions</b>	1	2-1	AFC Champions
2006	<b>Division Champions</b>	4	2-1	AFC Championship Game
2005	<b>Division Champions</b>	4	1-1	AFC Divisional Round
2004	<b>Division Champions</b>	2	3-0	Super Bowl Champions
2003	<b>Division Champions</b>	1	3-0	Super Bowl Champions
2001	<b>Division Champions</b>	2	3-0	Super Bowl Champions
1998	Wild Card	6	0-1	Wild Card Round
1997	<b>Division Champions</b>	3	1-1	AFC Divisional Round
1996	<b>Division Champions</b>	2	2-1	AFC Champions
1994	Wild Card	5	0-1	Wild Card Round
1986	Division Champions	3	0-1	AFC Divisional Round
1985	Wild Card	5	3-1	AFC Champions
1982*	16-Team Format	7	0-1	First Round
1978	Division Champions	2	0-1	AFC Divisional Round
1976	Wild Card	4	0-1	AFC Divisional Round
1963	Division Champions		1-1	AFL Championship Game

\*-Strike Year | Bold indicates Kraft era

37-20 Record

### A MODEL OF CONSISTENCY

Since Kraft took ownership of the team in 1994, the Patriots have had just three head coaches - Bill Parcells (1994-96), Pete Carroll (1997-99) and current head coach Bill Belichick (2000-present). The only team with fewer head coaches since 1994 is the Pittsburgh Steelers, who have had two: Bill Cowher (1992-2006) and Mike Tomlin (2007-present).

### **FEWEST HEAD COACHES SINCE 1994**

Pittsburgh	2
New England	3
Baltimore Ravens*	3
NFL average	6.9

### 

\*Since 1996

### **ALL-TIME PLAYOFF RESULTS**

The Patriots have compiled a 37-20 record in their 57 playoff games and their .649 playoff winning percentage is the best in NFL history among teams that have played at least 15 playoff games.

### PATRIOTS PLAYOFF RECORD BY ROUND

Round	Record
First Round*	0-1
Wild Card Round	4-3
Divisional Round	16-6
AFC Championship	11-4
AFL Championship	0-1
Super Bowl	6-5
Total	37-20

\*1982 Strike Season

### ALL-TIME BEST NFL PLAYOFF RECORDS (MINIMUM 15 POSTSEASON GAMES)

Team	Wins	Losses	Win Pct.
New England	37	20	.649
Baltimore	15	9	.625
Green Bay	34	22	.607
San Francisco	30	20	.600
Pittsburgh	36	25	.590
OAK/L.A. Raiders	25	19	.568
Dallas	35	28	.556

### MOST POSTSEASON WINS ALL-TIME

Team	Wins
New England Patriots	37
Pittsburgh Steelers	36
Dallas Cowboys	35
Green Bay Packers	34
San Francisco 49ers	30
Oakland Raiders	25

### **PATRIOTS IN THE PLAYOFFS**

The Patriots have qualified for the playoffs 27 times in their 60-year history. Twenty-one of those playoff berths have come in the 26 seasons since Robert Kraft purchased the team in 1994, a dramatic contrast to the six total playoff berths the team earned in its first 34 years of existence. The Patriots have won 22 division crowns, including 17 in the last 19 seasons, and 19 of which have come since Robert Kraft's purchase in 1994.

### **PATRIOTS PLAYOFF SEASONS (26)**

				,
Year	How Qualified	Seed	Rec.	Result
2019	Division Champions	3	??	??
2018	Division Champions	2	3-0	Super Bowl Champions
2017	Division Champions	1	2-1	AFC Champions
2016	Division Champions	1	3-0	Super Bowl Champions
2015	Division Champions	2	1-1	AFC Championship Game
2014	Division Champions	1	3-0	Super Bowl Champions
2013	Division Champions	2	1-1	AFC Championship Game
2012	Division Champions	2	1-1	AFC Championship Game
2011	Division Champions	1	2-1	AFC Champions
2010	Division Champions	1	0-1	AFC Divisional Round
2009	Division Champions	3	0-1	Wild Card Round
2007	Division Champions	1	2-1	AFC Champions
2006	Division Champions	4	2-1	AFC Championship Game
2005	Division Champions	4	1-1	AFC Divisional Round
2004	Division Champions	2	3-0	Super Bowl Champions
2003	Division Champions	1	3-0	Super Bowl Champions
2001	Division Champions	2	3-0	Super Bowl Champions
1998	Wild Card	6	0-1	Wild Card Round
1997	Division Champions	3	1-1	AFC Divisional Round
1996	Division Champions	2	2-1	AFC Champions
1994	Wild Card	5	0-1	Wild Card Round
1986	Division Champions	3	0-1	AFC Divisional Round
1985	Wild Card	5	3-1	AFC Champions
1982*	16-Team Format	7	0-1	First Round
1978	Division Champions	2	0-1	AFC Divisional Round
1976	Wild Card	4	0-1	AFC Divisional Round
1963	Division Champions		1-1	AFL Championship Game

\*-Strike Year | Bold indicates Kraft era

37-20 Record

### **PLAYOFF BERTHS UNDER KRAFT**

New England has qualified for the playoffs 27 times in its 60-year history. The Patriots have earned 21

of those playoff berths in the 26 seasons since Robert Kraft purchased the team in 1994. New England has won 22 division crowns overall (21 AFC East crowns) and has qualified as a Wild Card team on four occasions (1998, 1994, 1985 and 1976). The Patriots also qualified for the playoffs in 1982 as part of a 16-team tournament following a players' strike.



### **ANNUAL ACHIEVEMENT**

The Patriots won more than half of their games for the 19th straight year in 2019. They are the first team to win more than half of their games in 19 straight seasons since free agency began in 1993.

The Patriots are also the first team to win more than half of their games in 19 straight seasons since the 1970 AFL-NFL merger, more than the 49ers (16 straight from 1983-98) and the Cowboys (16 straight from 1970-85).

The Patriots have now won nine or more games in 23 of the 26 seasons Robert Kraft has owned the team.

### MOST CONSECUTIVE WINNING SEASONS (SINCE 1970 NFL MERGER)

Team	Years	Winning Seasons
New England	2001-19	19
San Francisco	1983-98	16
Dallas	1970-85	16
Oakland	1970-80	11

### MOST CONSECUTIVE WINNING SEASONS ALL-TIME

Team	Years	Winning Seasons
Dallas	1966-85	20
New England	2001-19	19
San Francisco	1983-98	16
Oakland	1965-80	16
Chicago	1930-44	15
Green Bay	1934-47	14
Cleveland	1957-69	13

### **CONTINUED ADVANCEMENT**

### TEAMS TO WIN AT LEAST ONE PLAYOFF GAME IN CONSECUTIVE SEASONS

Team	Years	Consec. Seasons	Wins
New England	2011-18	8	16
Dallas	1991-96	6	12
Seattle	2012-16	5	8
New England	2003-07	5	11
Baltimore	2008-12	5	9
Philadelphia	2000-04	5	7
Green Bay	1993-97	5	9
Oakland	1973-77	5	7

### **2019 AFC EAST CHAMPIONS**

The New England Patriots claimed the AFC East Division title for the 11th consecutive season and for the 19th time under Robert Kraft in 2019. New England joined the Atlanta Braves as the only franchises from the NFL, NBA, MLB or NHL to win at least 10 straight division titles. Atlanta won 14 consecutive division championships from 1991-2005.

### **DIVISION CHAMPIONSHIPS SINCE 1994**

New England	19
Green Bay	13
Pittsburgh	
Indianapolis	10

### **PLAYOFF TRENDS SINCE 1970**

### PATRIOTS PLAYOFF TRENDS (SINCE 1970 NFL MERGER)

All-Time (36-19)	Record
vs. AFC	30-14
vs. NFC	6-5
Home	23-4
Away	7-10
Leading at Halftime	27-4
Trailing at Halftime	6-13
Tied at Halftime	3-2
Leading After 3 Quarters	26-4
Tied After 3 Quarters	4-0
Trailing After 3 Quarters	
Decided by 7 Points or Fewer	15-9
Decided by 3 Points or Fewer	7-4
When Scoring First	27-7
When Not Scoring First	
Positive Turnover Ratio	22-1
Even Turnover Ratio	6-5
Negative Turnover Ratio	
Winning or Even Penalty Ratio	27-4
Losing Penalty Ratio	
With a 100-Yard Rusher	
Without a 100-Yard Rusher	
With a 100-Yard Receiver	19-8
Without a 100-Yard Receiver	17-11
When Allowing a 100-Yard Rusher	4-5
When Not Allowing a 100-Yard Rusher	
When Allowing a 100-Yard Receiver	
When Not Allowing a 100-Yard Receiver	
With a 300-Yard Passer	12-4
Without a 300-Yard Passer	
Allowing a 300-Yard Passer	
Not Allowing a 300-Yard Passer	28-16

### **MOST PLAYOFF WINS IN A DECADE**

The Patriots have won 16 playoff games so far this decade to set a new record for the most playoff victories by any NFL team in a decade.

### **MOST PLAYOFF VICTORIES IN A DECADE**

Team	Decade	Playoff Wins	Championships
New England	2010-present	t 16	2014, 16, 18
New England	2000s	14	2001, 03, 04
Dallas	1970s	14	1971, 77
Pittsburgh	1970s	14	1974-75, 1978-79
San Francisco	1980s	13	1981, 84, 1988-89
Dallas	1990s	12	1992-93, 95
Washington	1980s	11	1982, 87
Buffalo	1990s	10	
Philadelphia	2000s	10	-
Pittsburgh	2000s	10	2005, 08

### SUSTAINED PLAYOFF SUCCESS

The Patriots won 12 playoff games from 2014-present, the NFL's highest playoff victory total over a five-season span.

### MOST PLAYOFF VICTORIES IN A FIVE-YEAR SPAN

Team	5-Year Span	Playoff Wins	SB Wins
New England	2014-present	12	3
New England	2003-07	11	2
Dallas	1991-95	11	3
Dallas	1992-96	11	3
New England	2013-17	10	2
New England	2001-05	10	3
Pittsburgh	1974-78	10	3
Pittsburgh	1975-79	10	3

### **PATS REACH 50 PLAYOFF GAMES**

The Patriots are one of five NFL teams with 50 or more postseason games played in their franchise's history.

### **MOST POSTSEASON GAMES PLAYED**

Team	Games Played
Dallas	63
Pittsburgh	6
New England	57
Green Bay	56
San Francisco	50

### PATRIOTS AT HOME IN THE PLAYOFFS

The Patriots are 23-4 (.852) at home in the playoffs in their history. Twenty-six of the franchise's 27 home playoff games have taken place since Robert Kraft purchased the team 26 years ago. After Kraft bought the team, the Patriots won 11 consecutive home playoff games before experiencing a home loss.

### PATRIOTS AT HOME IN THE PLAYOFFS (23-4)

Date	Round	Opponent	W/L	Score
01/13/19	AFC Divisional	L.A. Chargers	W	41-28
01/21/18	AFC Championship	Jacksonville	W	24-20
01/13/18	AFC Divisional	Tennessee	W	35-14
01/22/17	AFC Championship	Pittsburgh	W	36-17
01/14/17	AFC Divisional	Houston	W	34-16
01/16/16	AFC Divisional	Kansas City	W	27-20
01/18/15	AFC Championship	Indianapolis	W	45-7
01/10/15	AFC Divisional	Baltimore	W	35-31
01/11/14	AFC Divisional	Indianapolis	W	43-22
01/20/13	AFC Championship	Baltimore	L	13-28
01/13/13	AFC Divisional	Houston	W	41-28
01/22/12	AFC Championship	Baltimore	W	23-20
01/14/12	AFC Divisional	Denver	W	45-10
01/16/11	AFC Divisional	N.Y. Jets	L	21-28
01/10/10	AFC Wild Card	Baltimore	L	14-33
01/20/08	AFC Championship	San Diego	W	21-12
01/12/08	AFC Divisional	Jacksonville	W	31-20
01/07/07	AFC Wild Card	N.Y. Jets	W	37-16
01/07/06	AFC Wild Card	Jacksonville	W	28-3
01/16/05	AFC Divisional	Indianapolis	W	20-3
01/18/04	AFC Championship	Indianapolis	W	24-14
01/10/04	AFC Divisional	Tennessee	W	17-14
01/19/02	AFC Divisional	Oakland	W	16-13 (OT)
12/28/97	AFC Wild Card	Miami	W	17-3
01/12/97	AFC Championship	Jacksonville	W	20-6
01/05/97	AFC Divisional	Pittsburgh	W	28-3
12/31/78	AFC Divisional	Houston	L	14-31

### **HOME DOMINANCE**

The Patriots have a 23-4 (.852) all-time record in home playoff games. The Patriots .852 winning percentage at home in the postseason is first among teams with at least 15 home playoff games and their 23 wins are the most. The Patriots are one of four teams with at least 20 playoff wins at home. Pittsburgh and Dallas have 21 home wins in the postseason, followed by San Francisco (20).

### **BEST HOME PLAYOFF RECORDS**

Team	Record	Win Pct.
New England	23-4	852
Oakland	19-5	792
Green Bay	18-5	783
Denver	17-5	773
Washington	13-5	722
Dallas	21-9	700
San Francisco	20-9	690

### AT HOME IN THE PLAYOFFS

### LONGEST CONSECUTIVE HOME PLAYOFF WINNING STREAKS

Team		Seasons
Green Bay	13	1939-2001
New England		
New England	9	2013-present
New England Buffalo		•

### PATRIOTS IN THE WILD CARD ROUND

### **WILD CARD PLAYOFF RESULTS (4-4)**

WILD CARD I LATOIT RESOLIS (4 4)				
Date	Round	Opponent	W/L	Score
01/10/10	AFC Wild Card	Baltimore	L	14-33
01/07/07	AFC Wild Card	N.Y. Jets	W	37-16
01/07/06	AFC Wild Card	Jacksonville	W	28-3
01/03/99	AFC Wild Card	at Jacksonville	L	10-25
12/28/97	AFC Wild Card	Miami	W	17-3
01/01/95	AFC Wild Card	at Cleveland	L	13-20
12/28/85	AFC Wild Card	at N.Y. Jets	W	26-14
01/08/83*	First Round	at Miami	L	13-28

### \*16-Team Format

### PATRIOTS IN THE DIVISIONAL ROUND

### **DIVISIONAL PLAYOFF RESULTS (16-6)**

				,	-,
Date	Round		Opponent	W/L	Score
01/13/19	AFC Divisional		L.A. Chargers	W	41-28
01/13/18	AFC Divisional		Tennessee	W	35-14
01/14/17	AFC Divisional		Houston	W	34-16
01/16/16	AFC Divisional		Kansas City	W	27-20
01/10/15	AFC Divisional		Baltimore	W	35-31
01/11/14	AFC Divisional		Indianapolis	W	43-22
01/13/13	AFC Divisional		Houston	W	41-28
01/14/12	AFC Divisional		Denver	W	45-10
01/16/11	AFC Divisional		N.Y. Jets	L	21-28
01/12/08	AFC Divisional		Jacksonville	W	31-20
01/14/07	AFC Divisional	at	San Diego	W	24-21
01/14/06	AFC Divisional	at	Denver	L	13-27
01/16/05	AFC Divisional		Indianapolis	W	20-3
01/10/04	AFC Divisional		Tennessee	W	17-14
01/19/02	AFC Divisional		Oakland	W	16-13 (OT)
01/03/98	AFC Divisional	at	Pittsburgh	L	6-7
01/05/97	AFC Divisional		Pittsburgh	W	28-3
01/04/87	AFC Divisional	at	Denver	L	17-22
01/05/86	AFC Divisional	at	L.A. Raiders	W	27-20
12/31/78	AFC Divisional		Houston	L	14-31
12/18/76	AFC Divisional	at	Oakland	L	21-24
12/28/63	AFC Divisional	at	Buffalo	W	26-8

### **PATRIOTS IN THE AFC TITLE GAME**

### **AFC CHAMPIONSHIP GAME RESULTS (11-4)**

Date	Round	Opponent	W/L	Score
01/20/19	AFC Championship at	Kansas City	W	37-31 (OT)
01/21/18	AFC Championship	Jacksonville	W	24-20
01/22/17	AFC Championship	Pittsburgh	W	36-17
01/24/16	AFC Championship at	Denver	L	18-20
01/18/15	AFC Championship	Indianapolis	W	45-7
01/19/14	AFC Championship at	Denver	L	16-26
01/20/13	AFC Championship	Baltimore	L	13-28
01/22/12	AFC Championship	Baltimore	W	23-20
01/20/08	AFC Championship	San Diego	W	21-12
01/21/07	AFC Championship at	Indianapolis	L	34-38
01/23/05	AFC Championship at	Pittsburgh	W	41-27
01/18/04	AFC Championship	Indianapolis	W	24-14
01/27/02	AFC Championship at	Pittsburgh	W	24-17
01/12/97	AFC Championship	Jacksonville	W	20-6
01/12/86	AFC Championship at	Miami	W	31-14

### PATRIOTS IN THE SUPER BOWL

### **SUPER BOWL RESULTS (6-5)**

Date	Round	Opponent	W/L	Score
02/03/19	Super Bowl LIII	L.A. Rams	W	13-3
02/04/18	Super Bowl LII	Philadelphia	L	33-41
02/05/17	Super Bowl LI	Atlanta	W	34-28 (OT)
02/01/15	Super Bowl XLIX	Seattle	W	28-24
02/05/12	Super Bowl XLVI	N.Y. Giants	L	17-21
02/03/08	Super Bowl XLII	N.Y. Giants	L	14-17
02/06/05	Super Bowl XXXIX	Philadelphia	W	24-21
02/01/04	Super Bowl XXXVIII	Carolina	W	32-29
02/03/02	Super Bowl XXXVI	St. Louis	W	20-17
01/26/96	Super Bowl XXXI	Green Bay	L	21-35
01/26/86	Super Bowl XX	Chicago	L	10-46

### **WRAPPING IT UP**

The Patriots clinched the division title for the 22nd time in their history after a 24-17 win vs. Buffalo (12/21/19). It is the 11th consecutive year that the Patriots have won the division.

### **DIVISION-CLINCHING GAMES**

Year	<b>Date Clinched</b>	Opponent	Score	Record	2nd Place
2019	12/21/19	BUF	24-17	12-4	BUF (10-6)
2018	12/23/18	BUF	24-12	11-5	MIA (7-9)
2017	12/17/17	at PIT	27-24	13-3	BUF (9-7)
2016	12/18/16	at DEN	16-3	14-2	MIA (10-6)
2015	12/13/15	at HOU	27-6	12-4	NYJ (10-6)
2014	12/14/14	MIA	41-13	12-4	BUF (9-7)
2013	12/15/13	at BAL	41-7	12-4	NYJ (8-8)
2012	12/02/12	at MIA	23-16	12-4	MIA (7-9)
2011	12/18/11	at DEN	41-23	13-3	NYJ (8-8)
2010	12/26/10	at BUF	34-3	14-2	NYJ (11-5)
2009	12/27/09	JAX	35-7	10-6	NYJ (9-7)
2007	11/25/07	PHI	31-28	16-0	BUF (7-9)
2006	12/24/06	at JAX	24-21	12-4	NYJ (10-6)
2005	12/17/05	TB	28-0	10-6	MIA (9-7)
2004	12/12/04	CIN	35-28	14-2	NYJ (10-6)
2003	12/07/03	MIA	12-0	14-2	MIA (10-6)
2001	01/06/02@	at CAR	38-6	11-5	MIA (11-5)
1997	12/22/97@	at MIA	14-12	10-6	MIA (9-7)
1996	12/15/96	at DAL	6-12	11-5	BUF (10-6)
1986	12/22/86@	at MIA	34-27	11-5	NYJ (10-6)
1978	12/10/78	BUF	26-24	11-5	MIA (11-5)
1963	12/28/63*	at BUF	26-8	7-6-1	BUF (7-6-1)
@Soacon	Finalo				

<sup>@</sup>Season Finale

<sup>\*</sup>Division-deciding AFL playoff in Buffalo, N.Y.

### **EIGHT STRAIGHT AFC CHAMP. GAMES**

The Patriots advanced to the AFC Championship for the eighth straight season in 2018, the most consecutive conference title appearances by an NFL team in history.

### MOST CONSECUTIVE CONFERENCE CHAMPIONSHIP GAME APPEARANCES SINCE 1970 MERGER

· · · · · · · ·		
Team	Years	Results
New England	(8) 2011-18	. (5-3) W, L, L, W, L, W, W, W
Oakland	(5) 1973-77	(1-4) L, L, L, W, L
Philadelphia	(4) 2001-04.	(1-3) L, L, L, W
Buffalo Bills	(4) 1990-93 .	(4-0) W, W, W, W
Dallas	(4) 1970-73	(2-2) W, W, L, L
Dallas	(4) 1992-95.	(3-1) W, W, L, W
San Francisco	(3) 2011-13	(1-2) L, W, L
Dallas	(3) 1980-82.	(0-3) L, L, L
Green Bay	(3) 1995-97 .	(2-1) L, W, W
Miami	(3) 1971-73	(3-0) W, W, W
Pittsburgh	(3) 1974-76	(2-1) W, W, L
San Francisco	(3) 1992-94 .	(1-2) L, L, W
San Francisco	(3) 1988-90 .	(2-1) W, W, L
St. Louis	(3) 1974-76	(0-3) L, L, L

### **PATRIOTS MOST BYES SINCE 2001**

The Patriots secured a first round playoff bye in 2018 for the 13th time since 2001- a feat unmatched by any team in the NFL in the last 18 years.

### **MOST PLAYOFF BYES SINCE 2001**

Team	Playoff Byes
New England	13
Denver	5
Pittsburgh	5
Atlanta	4
Chicago	4
Philadelphia	4

### **MOST BYES SINCE 1990**

The Patriots earned a first-round bye in the 2018 NFL playoffs and lead the NFL with 14 first-round byes since the current NFL playoff format was instituted in 1990. The Patriots earned a first-round bye for the ninth consecutive season, becoming the first team in NFL history to do so. Dallas and San Francisco earned four straight byes from 1992-95 and Denver had four straight from 2012-15.

### **MOST BYES SINCE 1990**

111001 0110	311 TOL 1330
Team	Playoff Byes
New England	14
Pittsburgh	9
San Francisco	9
Denver	8

### **TITLE TOWN**

The Patriots extended their mark to 11 straight division titles in 2019. They join the Atlanta Braves (14) as the only franchises from the NFL, NBA, MLB or NHL to win at least 10 straight division titles. The New York Yankees (1998-2006), Colorado Avalanche (1995-2003), LA Lakers (1982-90) and Boston Celtics (1957-65) are the teams from the other major four sports that have streaks of nine straight titles.

### MOST CONSECUTIVE DIVISION TITLES

Team	Division	Titles	Years
New England	AFC East	11	2009-19
L.A. Rams	NFC West	7	1973-79
Pittsburgh	AFC Central	6	1974-79
Minnesota	NFC Central	6	1973-78
Dallas	NFL Capitol/NFC East	6	1966-71
Cleveland	American/Eastern Conf.	6	1950-55
New England	AFC East	5	2003-07
Denver	AFC West	5	2011-15
Indianapolis	AFC South	5	2003-07
Dallas	NFC East	5	1992-96
San Francisco	NFC West	5	1986-90
Chicago	NFC Central	5	1984-88
Oakland	AFC West	5	1972-76

The Patriots have won the AFC East for 11 straight seasons, besting the five straight the team won from 2003-07 for the longest streak in AFC East division history. The Patriots have won 17 of the last 19 division crowns. The Patriots have won 19 division titles in the 26 seasons since Robert Kraft bought the team in 1994.

### MOST CONSECUTIVE AFC EAST TITLES

Team	Streak	Years
New England	11	2009-19
New England	5	2003-07
Buffalo	4	1988-91
Miami	4	1981, 83-85*
Miami	4	1971-74
Baltimore Colts	3	1975-77
Buffalo Bills	3	1964-66@

\*Due to 1982 strike, the NFL played just a nine-game season and the standings were not divided into divisions that season.

@AFL

### **ALL-TIME SUPER BOWL BERTHS**

The Patriots advanced to their 11th Super Bowl last season, a total that is the most in NFL history.

### MOST SUPER BOWL APPEARANCES

Team	Super Bowls
New England	11
Dallas	8
Denver	8
Pittsburgh	8
San Francisco	6
GB. NYG. OAK. WAS.	MIA5

### WINNING TANDEM

Bill Belichick and Tom Brady are the winningest coach and quarterback tandem in the postseason and continued to build on their success in 2018.

### MOST POSTSEASON WINS FOR QB/HC COMBO

WD/ NC	Fluyon Wills
Bill Belichick/Tom Brady	30
Chuck Noll/Terry Bradshaw	
Tom Landry/Roger Staubac	h11

### **PATRIOTS PLAYOFF PARTICIPATION**

### PATRIOTS WHO HAVE PLAYED IN PLAYOFFS (37)

PAIRIOIS WITH	JOAVER	LATED IN PLAT	OFF3 (37)
Player	Pos.	Exp.	GP/GS
Bethel, Justin	DB	8	3/2
Bolden, Brandon	RB	8	15/2
Brady, Tom	QB	20	40/40
Burkhead, Rex	RB	7	7/2
Butler, Adam	DL	3	6/0
Cannon, Marcus	OL	9	18/10
Cardona, Joe	LS	5	11/0
Chung, Patrick	S	11	22/19
Collins Sr,, Jamie	LB	7	7/7
Dorsett II, Phillip	WR	5	5/0
Ebner, Nate	DB	8	15/0
Edelman, Julian	WR	11	18/14
Eluemunor, Jermaine	OL	3	1/0
Ferentz, James	OL	4	1/0
Folk, Nick	K	12	4/0
Gilmore, Stephon	CB	8	6/6
Guy, Lawrence	DL	9	11/7
Harmon, Duron	DB	7	16/6
Hightower, Dont'a	LB	8	15/15
Jackson, J.C.	DB	2	3/1
Jones, Jonathan	DB	4	7/2
Karras, Ted	G	4	9/0
Mason, Shaq	OL	5	11/11
McCourty, Devin	DB	10	22/22
McCourty, Jason	DB	11	3/3
Michel, Sony	RB	2	3/2
Newhouse, Marshall	OL	10	6/3
Roberts, Elandon	LB	4	9/6
Sanu Sr., Mohamed	WR	8	8/7
Shelton, Danny	DL	5	2/1
Simon, John	DE	7	4/1

### **PATRIOTS PLAYOFF PARTICIPATION**

Slater, Matthew Thuney, Joe	WR OI	12 4	23/1 9/9
Van Noy, Kyle	LB	6	10/6
Watson, Ben	TE	16	12/9
White, James	RB	6	11/2
Wise, Jr., Deatrich	DL	3	4/0

### PATRIOTS ON IR OR PUP WITH PLAYOFF EXPERIENCE (6)

Player	Pos.	Exp.	GP/GS
Andrews, David	С	4	11/9
Davis, Keionta	DL	2	0/0
Develin, James	FB	7	14/6
Gostkowski, Stephen	K	14	28/0
King, Brandon	DB	4	11/0
Rivers, Derek	DE	2	1/0

### PATRIOTS WHO HAVE NOT PLAYED IN PLAYOFFS (16)

Player	Pos.	Exp.	GP/GS
Bailey, Jake	Р	Ŕ	0/0
Bentley, JaWhaun	LB	2	0/0
Brooks, Terrence	DB	6	0/0
Calhoun, Shilique	LB	4	0/0
Cowart, Byron	DL	R	0/0
Cunningham, Korey	OL	2	0/0
Harris, Damien	RB	R	0/0
Harry, N'Keal	WR	R	0/0
Izzo, Ryan	TE	2	0/0
Kessler, Cody	QB	4	0/0
LaCosse, Matt	TE	4	0/0
Meyers, Jakobi	WR	R	0/0
Stidham, Jarrett	QB	R	0/0
Williams, Joejuan	CB	R	0/0
Winovich, Chase	DL	R	0/0
Wynn, Isaiah	OL	2	0/0

### **SUPER BOWL EXPERIENCE**

The Patriots have 24 players who have appeared in at least two Super Bowls while with New England. In 2018, Tom Brady extended his NFL record by appearing in his ninth Super Bowl, while Stephen Gostkowski tied Mike Lodish for second-most Super Bowls played with six. Patrick Chung, Devin McCourty and Matthew Slater appeared in their fifth Super Bowl, joining 15 others in NFL playoff annals, including Tedy Bruschi, Matt Light and Adam Vinatieri.

Three Patriots currently on the 53-man roster appeared in their fourth Super Bowl with the Patriots in 2018: Marcus Cannon, Julian Edelman and Duron Harmon.

Brandon Bolden, Joe Cardona, Nate Ebner, Dont'a Hightower, Ted Karras, Shaq Mason, Elandon Roberts, Kyle Van Noy and James White have all played in three Super Bowls for New England. Although he spent one season with Miami in 2018, Brandon Bolden has played in three Super Bowls with New England as well.

Adam Butler, J.C. Jackson, Jonathan Jones, Ted Karras, Sony Michel, Elandon Roberts and Deatrich Wise Jr. have all played in the Super Bowl in every year they've played in the NFL. OL Joe Thuney is the only player in NFL history to start in the Super Bowl in each of his first three seasons. DL Keionta Davis and Derek Rivers have been on the Patriots roster every season since 2017, but were on injured reserve in 2017 and inactive for Super Bowl LIII. Ja'Whaun Bentley and Isaiah Wynn members of the Patriots but did not participate due to placement on injured reserve as a rookie in 2018.

Mohamed Sanu Sr. is the only player on the Patriots roster who has played in a Super Bowl as a member of another team, when he participated in Super Bowl LI against the Patriots with the Falcons. Marshall Newhouse won a Super Bowl with Green Bay in 2010, but was on injured reserve. James Ferentz also won a Super Bowl with Denver in 2015 and was active but did not play in the game.



### **CONFERENCE CHAMPIONSHIP EXPERIENCE**

The Patriots have 33 players who have played in at least one conference championship game as a member of the team. Patrick Chung, Devin McCourty and Matthew Slater have appeared in six conference championship games, Marcus Cannon, Julian Edelman and Duron Harmon have appeared in five conference championship games and Brandon Bolden, Joe Cardona, Nate Ebner, Dont'a Hightower, Shaq Mason, Elandon Roberts and James White have all appeared in four AFC Championship Games with the Patriots. Ted Karras and Kyle Van Noy have appeared in three AFC Championship games with New England. Of the 37 Patriots who have playoff experience on the active roster, Jermaine Eluemunor is the only player who has not appeared in a conference championship game.

22 Patriots have reached the Conference Championship every year they've played in the NFL. David Andrews, Adam Butler, Joe Cardona, Duron Harmon, J.C. Jackson, Jonathan Jones, Ted Karras, Brandon King, Shaq Mason, Sony Michel, Elandon Roberts, Joe Thuney, have all played in the AFC Championship since entering the league. James White has been on the Patriots roster since his rookie year in 2014 and made the AFC Championship Game with the 53-man roster every year since, but was inactive for all three postseason contests in 2014.

Marcus Cannon, Nate Ebner, Dont'a Hightower and Derek Rivers have been on the roster and participated in every AFC Championship game since entering the league aside from 2017, when they spent the postseason on injured reserve. Deatrich Wise Jr. played in the AFC Championship as a rookie in 2017, but missed the game in 2018 due to injury before returning to action in Super Bowl LIII. Keionta Davis has been on the Patriots roster and in the playoffs each year since entering the league, but has yet to participate in a playoff contest. Ja'Whaun Bentley and Isaiah Wynn members of the Patriots but did not participate due to placement on injured reserve as a rookie in 2018.

Justin Bethel, Nick Folk, Mohamed Sanu Sr. have played in conference championship games as members of other teams. Bethel participated in the Arizona's NFC Championship Game loss at Carolina in 2015, Folk kicked in the N.Y. Jets AFC Championship Game loss at Pittsburgh in 2010 and Sanu Sr. played in Atlanta's NFC Championship Game victory vs. Green Bay in 2016.

Marshall Newhouse was on the Green Bay Packers roster in 2010 when they advanced from the NFC Championship Game to the Super Bowl, but was on injured reserve. James Ferentz was active but did not play in the AFC Championship game with Denver in 2015.

### PLAYOFF EXPERIENCE

The Patriots have 37 players on the 53-man roster with playoff experience prior to the 2019 postseason. Four Patriots have played in 20 or more postseason contests: Tom Brady, Patrick Chung, Devin McCourty and Matthew Slater.

Brandon Bolden, Marcus Cannon, Nate Ebner, Julian Edelman, Duron Harmon and Dont'a Hightower have played in at least 15 postseason games with the Patriots.

Six Patriots have played in at least 10 postseason games in their careers: Joe Cardona, Lawrence Guy, Shaq Mason, Kyle Van Noy, Ben Watson and James White.

25 Patriots have played in at least one playoff game every season they've been in the NFL. David Andrews, Adam Butler, Joe Cardona, Duron Harmon, J.C. Jackson, Jonathan Jones, Ted Karras, Brandon King, Shaq Mason, Devin McCourty, Sony Michel, Elandon Roberts, Joe Thuney and Deatrich Wise Jr. have all participated in at least one playoff game since their rookie years. Julian Edelman has participated in the playoffs every year since beginning his career with New England in 2009, but spent the 2017 postseason on injured reserve.

Marcus Cannon, Nate Ebner, Dont'a Hightower and Derek Rivers have reached the playoffs every year since starting their careers with New England, but missed the 2017 playoffs while on injured reserve. James White has been on the Patriots roster since his rookie year in 2014 and made the postseason with the 53-man roster every year since, but was inactive for all three postseason contests in 2014. Patrick Chung has made the playoffs every year he's been in the NFL, including 2013 when he was a member of the Philadelphia Eagles. Keionta Davis has been on the Patriots roster and in the playoffs each year since entering the league, but has yet to participate in a playoff contest. Ja'Whaun Bentley and Isaiah Wynn were members of the Patriots but did not participate due to placement on injured reserve as a rookie in 2018.

There are 17 players on the Patriots roster that have yet to play in a playoff game, eight of which are rookies. Ja'Whaun Bentley, Terrence Brooks, Shilique Calhoun, Korey Cunningham, Ryan Izzo, Cody Kessler, Matt LaCosse and Isaiah Wynn are Patriots who have played more than one season in the NFL and have not participated in a postseason contest.



### TEAM

3

The Patriots had three players finish with 100 receiving yards in Super Bowl LII with Danny Amendola (152), Chris Hogan (128) and Rob Gronkowski (116) all going over 100 yards. It is the first time ever in Super Bowl history that a team had three players have 100-yard days.

The New England Patriots have won  $s\bar{i}\bar{x}$  Super Bowls, tying Pittsburgh for the most Super Bowl wins.

The Patriots set six team records in Super Bowl LI: Most first downs (37), most first downs passing (26), most offensive plays (93), most pass attempts (63), most pass completions (43) and most passing yards (442).

The Patriots defense only allowed three points in Super Bowl LIII and tied the 1971 Denver Broncos for the fewest points allowed in Super Bowl history.

The Patriots have earned a Super Bowl berth 11 times, the most Super Bowl berths in NFL history.

The Patriots earned a first-round bye in the 2018 NFL playoffs, and they lead the NFL with 14 first-round byes since the current playoff format was institut-

the NFL with 14 first-round byes since the current playoff format was instituted in 1990.

14

The Patriots eversame two 14 point deficite in the 35-31 win ever Patrimere

The Patriots overcame two 14-point deficits in the 35-31 win over Baltimore (1/10/15) in the divisional game to become the first team ever to erase a pair of 14-point deficits in a single playoff  $\underline{g}$ ame.

The Patriots reached their 15th conference championship game in 2018, tied with San Francisco, behind Pittsburgh (16).

The Patriots 25-point comeback in Super Bowl LI is the largest ever in a Super Bowl and the third largest comeback in NFL postseason history.

New England has made the playoffs 26 times in its 59-year history, with 20 of those berths coming in the 25 seasons since Robert Kraft purchased the team in 1994

New England's 45-7 victory over Indianapolis in the 2014 AFC title game is the third largest margin of victory in a Conference Championship Game since the merger

The Patriots 500 passing yards in Super Bowl LII were the most ever in a Super Bowl

The Patriots 613 yards of total offense in Super Bowl LII are the most ever in a Super Bowl.

### **BILL BELICHICK**

Belichick won his sixth Super Bowl in 2018, the most Super Bowls among all NEL head coaches

Belichick has nine Super Bowl berths as a head coach, most all time. Don Shula is second with six Super Bowl berths as a head coach.

Belichick participated in his 12th Super Bowl overall in Super Bowl LIII, including nine as a head coach and three as an assistant coach.

Belichick passed Tom Landry (20) for the most postseason wins by a head coach in NFL history with three wins in the 2014 postseason. He now has 31.

### TOM BRADY

Brady was named MVP of the Super  $\overline{\text{Bowl}}$  for the fourth time in his career in Super Bowl LI, the most Super Bowl MVP awards of any player.

Brady won his sixth Super Bowl in 2018, the most Super Bowl wins by any NFL player. Charles Haley is second with five Super Bowl wins.

Brady won his ninth conference title in 2018, the most conference titles by a quarterback. Brady's start in Super Bowl LI moved him out of a tie with DL Mike Lodish for the most Super Bowls played with seven. Lodish played in six (four with Buffalo and two with Denver).

Brady reached his 13th conference title game in 2018. Gene Upshaw and George Blanda are second with 10 appearances.

The number of 300-yard games that Tom Brady has accumulated in the post-season, the most in NFL history.

### **TOM BRADY (CONT'D)**

16

Brady set a Super Bowl record with 16 straight pass completions in Super Bowl XLVI vs. the New York Giants.

<u>30</u>

The number of playoff wins for Tom Brady, the most of any quarterback in NFL history. That is more than the combined total of postseason wins of 15 teams since 2001.

The number of playoff starts for Tom Brady, the most of any quarterback in NFL history and any NFL player overall.

73

Brady is first in NFL history with 73 postseason touchdown passes.

Brady has two of the three 400 yard passing games in Super Bowl history with 466 yards in Super Bowl LI and 505 yards in Super Bowl LII. Kurt Warner passed for 414 yards in Super Bowl XXIV.

Brady set a Super Bowl record with 505 passing yards in Super Bowl LII, breaking the record of 466 yards he had in Super Bowl LI.

### **JULIAN EDELMAN**

Edelman was named Super Bowl MVP for his 10 reception, 141 yard performance in Super Bowl LIII and became the seventh wide receiver to receive the honor. Edelman joined Lynn Swann, Fred Biletnikoff, Jerry Rice, Deion Branch, Hines Ward and Santonio Holmes as the only wide receivers to win Super Bowl MVP.

Edelman has 115 career postseason receptions, good for second all-time in NFL history, trailing only Jerry Rice (151).

443
Edelman ranks first all-time in postseason punt return yards with 443 yards on 39 career punt returns.

### **SONY MICHEL**

<u>6</u>

Michel scored six rushing touchdowns in the 2018 playoffs, breaking Tony Dorsett's (4) rookie record and falling just short of Terrell Davis' (8) 1997 mark.

With his one touchdown, Michel became the only player to find the end zone in Super Bowl LIII.

### **MOHAMED SANU SR.**

<u>53</u>

Sanu Sr. caught a 53-yard pass in the wild card round of the 2017 playoffs at Los Angeles, setting a career-high mark.

The number of touchdowns Sanu Sr. caught during the Falcons 2016 playoff run. Sanu totaled 11 receptions for 121 yards during that postseason.

### JOE THUNEY

3

Thuney became the only player in NFL history to start the Super Bowl in each of his first three seasons with his start in Super Bowl LIII.

### JAMES WHITE

3

White tied a Super Bowl record with  $\overline{\text{th}}$  ree touchdowns (two rushing and one receiving) in Super Bowl LI.

White set a Super Bowl record with 14 receptions in Super Bowl LI.

White had 15 receptions in the Divisional Playoff game vs. LA Chargers (01/13/19) to tie an NFL record with Darren Sproles for the most in a post-season game.

White set a Super Bowl record by scoring 20 points with two rushing touchdowns, one touchdown reception and one two-point conversion in Super Bowl LI.

TE	AM (	OFFENSE	
CATEGORY	STAT	LEAGUE/YEAR	RANK
Points	420	NFL in 2019	7th
Points Per Game	26.3	NFL in 2019	7th
First Downs	338	NFL in 2019	13th
Touchdowns	49	NFL in 2019	T-7th
Touchdowns	49	Team History	T-12th
Touchdowns Per Game	3.1	NFL in 2019	T-7th
Total Yards	5,564	NFL in 2019	15th
Total Yards	5,564	Team History	16th
Yards Per Game	354.0	NFL in 2019	15th
Yards Per Game	354.0	Team History	16th
Rushing First Downs	110	NFL in 2019	T-7th
Rushing First Down Percentage	24.6	NFL in 2019	9th
Rushing First Down Percentage	24.6	Team History	10th
Rushing Yards	1,703	NFL in 2019	18th
Rushing Yards Per Game	106.4	NFL in 2019	18th
10+ Yard Rushes	44	NFL in 2019	18th
Rushing Touchdowns	17	NFL in 2019	T-10th
Passing Yards	4,153	NFL in 2019	9th
Passing Yards	4,153	Team History	14th
Pass Yards Per Completion	n 11.0	NFL in 2019	21st
Completion Percentage	61.0	NFL in 2019	24th
Completion Percentage	61.0	Team History	17th
20+ Yard Completions	62	NFL in 2019	T-4th
Interception Percentage	1.5	Team History	6th
Turnovers	15	NFL in 2019	T-3rd
Turnovers	15	Team History	T-6th
Penalties	94	NFL in 2019	6th

IE	AIVIL	PEFENSE	
CATEGORY	STAT	LEAGUE/YEAR	RANK
Points Allowed	225	NFL in 2019	1st
Points Allowed (16 games)	225	Team History	1st
Points per Game	14.1	NFL in 2019	1st
Total Yards Allowed	4,414	NFL in 2019	1st
Total Yards Allowed	4,414	Team History	14th
Takeaways	38	NFL in 2019	2nd
Turnover Differential	+21	NFL in 2019	1st
Turnover Differential	+21	Team History	4th
Interceptions	25	NFL in 2019	1st
Interceptions	25	Team History	T-3rd
Interception Yards	353	NFL in 2019	1st
Interception Touchdowns	3	NFL in 2019	T-1st
Interception Touchdowns	3	Team History	T-3rd
Sacks	47.0	NFL in 2019	T-7th
Forced Fumbles	15	NFL in 2019	T-11th
Fumble Recoveries	11	NFL in 2019	T-7th
Touchdowns Allowed	20	NFL in 2019	1st
Touchdowns Allowed	20	NFL History	T-13th
Passing Touchdowns	11	NFL in 2019	1st
Rushing Touchdowns	7	NFL in 2019	T-1st
Rushing Touchdowns	7	Team History	T-7th
Passer Rating	62.8	NFL in 2019	1st
Passing Yards Allowed	2,886	NFL in 2019	2nd
Completion Percentage	56.5	NFL in 2019	1st
Passes Defended	88	NFL in 2019	2nd
Yards per Play	4.66	NFL in 2019	1st
3rd Down Conversions	47	NFL History	1st
3rd Down Percentage	24.1	NFL in 2019	1st
3rd Down Percentage	24.1	NFL History	1st
Touchdowns Scored	5	NFL in 2019	T-3rd
Touchdowns Scored	5	Team History	T-2nd

SPECIAL TEAMS						
CATEGORY	STAT	LEAGUE/YEAR	RANK			
Blocked Punts	4	NFL in 2019	1st			
Special Teams Touchd	owns 2	NFL in 2019	T-1st			
Special Teams Total Ta	ckles 48	NFL in 2019	T-12th			

TOM BRADY					
CATEGORY	STAT	LEAGUE/YEAR	RANK		
Completions	373	NFL in 2019	7th		
Completions	373	Team History	T-9th		
Passing Yards	4,057	NFL in 2019	7th		
Passing Yards	4,057	Team History	13th		
Passing Yards Per Game	253.6	NFL in 2019	15th		
Passing Yards Per Game	253.6	Team History	16th		
Touchdowns	24	NFL in 2019	T-13th		
Passer Rating	88.0	NFL in 2019	19th		
TD/Int. Ratio	3.0	NFL in 2019	T-11th		
20+ Yard Completions	60	NFL in 2019	5th		

JOHAN EDELMAN				
CATEGORY	STAT	LEAGUE/YEAR	RANK	
Receptions	100	NFL in 2019	5th	
Receptions	100	Team History	8th	
Receiving Yards	1,117	NFL in 2019	18th	
Receiving Yards	1,117	Team History	16th	
Receptions Per Game	6.3	NFL in 2019	7th	
Receiving Yards Per Game	69.8	NFL in 2019	23th	
Receiving Yards Per Game	69.8	Team History	23rd	
Receiving First Downs	54	NFL in 2019	T-12th	
Non-QB Pass Comp.	2	NFL in 2019	T-2nd	
Non-QB Pass Yards	47	NFL in 2019	1st	
Non-QB Pass TD	1	NFL in 2019	T-1st	
Passer Rating	158.3	NFL in 2019	T-1st	

J.F.	TIME T	9 WHILE	
CATEGORY	STAT	LEAGUE/YEAR	RANK
Receptions	72	Running Backs in 2019	6th
Receptions	72	RB/Team History	3rd
Receptions Per Game	4.8	Running Backs in 2019	6th
Receptions Per Game	4.8	RB/Team History	5th
Receiving Yards	645	Running Backs in 2019	3rd
Receiving Yards	645	RB/Team History	3rd
Receiving Yards Per Game	43.0	Running Backs in 2019	3rd
Receiving Yards Per Game	43.0	RB/Team History	4th
Receiving First Downs	31	Running Backs in 2019	3rd
Receiving First Downs	31	RB/Team History	2nd
Yards After Catch	523	NFL in 2019	12th
Yards After Catch	523	Running Backs in 2019	6th
Yards After Catch	523	RB/Team History	2nd

STEPHON GILMORE					
CATEGORY	STAT	LEAGUE/YEAR	RANK		
Interceptions	6	NFL in 2019	T-1st		
Interceptions	6	Team History	T-14th		
Interception Touchdowns	2	NFL in 2019	T-1st		
Interception Touchdowns	2	Team History	T-2nd		
Passes Defensed	20	NFL in 2019	1st		
Passes Defensed (since 2000)	20	Team History	T-4th		

JAKE BAILEY						
CATEGORY	STAT	LEAGUE/YEAR	RANK			
Gross Punting Average	44.9	Team History	7th			
Net Punt Average (Rookie)	41.3	Team History	1st			
Punts	81	NFL in 2019	2nd			
Punts Inside 20	36	NFL in 2019	2nd			
Punts Inside 20	36	Team History	1st			
Punts Inside 20 %	44.4	NFL in 2019	T-6th			

### **TEAM - WHAT TO WATCH FOR**

- The Patriots set an NFL record by reaching eight consecutive conference title games (2011-18).
- The Patriots entered the 2019 season tied with San Francisco with 15 conference championship game appearances, one behind the 16 by Pittsburgh.
- New England entered the 2019 season with 37 postseason victories, the most in NFL history. Pittsburgh is second with 36 playoff wins alltime.
- The Patriots set an NFL record for most consecutive seasons with at least one playoff win with eight straight (2011-18 – 16 total playoff wins). In 2019, the team will look to extend that streak to nine.
- The Patriots have won 16 postseason games this decade (2010-present), the most postseason wins in a decade in NFL history.
- The Patriots enter the 2019 season with nine straight home playoff wins, third in NFL history to the 13 by Green Bay (1939-2001) and the 11 by New England (1996-08).
- The Patriots have played in 57 postseason games and need to play in three more postseason games in 2019 to become the third NFL team to play in 60 postseason games, joining Dallas (63) and Pittsburgh (61).
- The Patriots have 141 wins in this decade (regular season and playoffs combined), the most wins in a decade in NFL history, and look to add to that number.

### **2019 ACCOMPLISHMENTS**

- The Patriots extended their NFL record with 11 straight division titles (2009-19).
- The Patriots have now qualified for the playoffs for 11 straight seasons (2009-19), the most in NFL history. Dallas and Indianapolis are tied for second with nine consecutive seasons with a playoff berth.
- The Patriots won 12 games in 2019 and with 13 12-win seasons are second to the 14 12-win seasons by San Francisco since the 1970 merger.
- The Patriots extended their NFL record to 10 consecutive seasons with at least 11 wins in 2019 (2010-19). Indianapolis is second with seven (2003-09).
- The Patriots finished the 2019 season with 420 points and have reached 400 or more points in 13 straight seasons (2007-19), extending their NFL record. The San Diego Chargers previously held the record by scoring at least 400 points in eight straight seasons from 2004-11. The New Orleans Saints have the second-longest active streak after scoring 400 points for the ninth straight season in 2019.

### **2019 ACCOMPLISHMENTS**

- The Patriots (125) won their 116th regular-season game this decade (2010-present) vs. N.Y. Jets on Sept. 22, 2019, moving out of a tie with Indianapolis (2000-09) for the most regular-season wins in a decade.
- The Patriots have achieved 19 straight seasons with a record of .500 or better, second all-time behind the 21 seasons by Dallas (1965-85) after improving to 8-0 with the win vs. Cleveland on Oct. 27, 2019.
- With their ninth win of the season, the Patriots secured their 34th winning season in 2019 to move out of a tie with Dallas into second all-time behind the 36 winning seasons by Pittsburgh.
- The Patriots have posted a winning record for 19 straight seasons (2001-19), the most since the 1970 merger and the second-most alltime, behind Dallas with 20 straight winning seasons (1966-85).
- The Patriots have won at least 10 games for 17 consecutive seasons (2003-19), moving past San Francisco (16 - 1983-98) for the most consecutive seasons with at least 10 victories.
- LB Kyle Van Noy was named AFC Defensive Player of the Week following a Week 4 win at Buffalo. Van Noy led the team with eight tackles, two sacks, three quarterback hits and two forced fumbles. Late in the game with the Patriots holding a 16-10 lead and the Buffalo offense at the New England 39-yard line, Van Noy hit Buffalo QB Matt Barkley, forcing a pass that was intercepted by LB Jamie Collins to secure the victory.
- DB Devin McCourty was named AFC Defensive Player of the Month for September after he intercepted a pass in each of the first four games of the season, tying a team record for most consecutive games with an interception. McCourty became the first player in the NFL to record an interception in each of his team's first four games of the season since Minnesota's Brian Russell in 2003 and the first Patriots player ever to achieve the feat.
- CB Stephon Gilmore was named AFC Defensive Player of the Month for October for his performance in helping lead the team to a 4-0 record. Gilmore had 11 tackles, seven passes defensed and two interceptions as part of a defense that held its opponents to just three touchdowns for the entire month. He had a career-high five passes defensed and one interception in the 35-14 win over the New York Giants on Oct. 10.
- P Jake Bailey has earned two AFC Special Teams Player of the Week Awards after a Week 3 win over the Jets and a Week 11 win at Philadelphia. Bailey is the first rookie to be awarded two Special Teams Player of the Week honors in the same season since Kansas City Chiefs K Harrison Butker in 2017. Bailey and San Francisco DE Nick Bosa are the only NFL rookies with multiple Player of the Week honors in 2019.
- WR Matthew Slater was named AFC Special Teams Player of the Week following a Week 12 win over the Cowboys. Slater blocked a Dallas punt in the first quarter that was recovered by DB Nate Ebner at the Cowboys 12-yard line. It was Slater's first career blocked punt and it led to the game's only touchdown two plays later. It was the first Player of the Week Award for Slater in a career spanning 12 seasons and seven Pro Bowl selections as a special teamer.

### **PATRIOTS 2019 CAPTAINS**

The New England Patriots 2019 team captains were elected by their teammates:



### **OFFENSE**

C David Andrews, QB Tom Brady & RB James White

### **DEFENSE**

· LB Dont'a Hightower, DB Devin McCourty & LB Elandon Roberts

### **SPECIAL TEAMS**

WR Matthew Slater

Brady was chosen as a captain for the 18th consecutive season. McCourty and Slater are captains for the ninth time, while Andrews was elected for the third straight year. White is a captain for the second straight season and Roberts is a first-time captain. Hightower is a third-time team captain.

### **DECADES OF DOMINANCE**

The Patriots record of 267-93 (.742) since Bill Belichick became head coach in 2000 is the best in the NFL over that span. Only four NFL teams have posted a winning percentage of .600 or better. The Patriots are the only team over .700.

### BEST RECORDS SINCE 2000 (INCLUDING POSTSEASON)

Team	W	L	<b>T</b>	Pct.
New England	267	93	0	.742
Pittsburgh	220	122	2	.641
Indianapolis	210	136	0	.607
Green Bay	209	133	2	.610
Baltimore	205	139	0	.593
Philadelphia	204	140	1	.593
Seattle	195	148	1	.568
New Orleans	192	144	0	.571
Denver	189	146	0	.564

### **DECADES OF DOMINANCE**

The Patriots now have 125 regular-season wins and 16 postseason wins so far in this decade (2010-present) for 141 total wins, the most ever in a single decade.

### **TEAMS OF THE DECADES**

Team	Years	Reg. Season	Postseasor	n Total
New England	2010-present	125-35 (.781)	16-6 (.727)	141-41 (.775)
New England	2000-09	112-48 (.700)	14-4 (.778)	126-52 (.708)
Indianapolis	2000-09	115-45 (.719)	9-8 (.529)	124-53 (.701)
San Francisco	1990-99	113-47 (.706)	9-7 (.563)	122-54 (.693)

### **REGULAR-SEASON SUCCESS**

The Indianapolis Colts set the NFL mark for most regular-season wins in a decade with 115 from 2000-09. The Patriots earned their 116th regular-season win this decade in the victory over the N.Y. Jets (09/22/19), moving past the Colts and now have 125 regular-season wins this decade.

### AFC EAST SUPREMACY

The New England Patriots own a 91-25 (.784) record in regular-season AFC East games since the beginning of the 2001 season, compiling the best intra-division record of any team in the NFL.

### **NFL'S TOP DIVISIONAL RECORDS SINCE 2001**

Team	W	L	<b>T</b>	Pct.
New England	91	25	0	.784
Pittsburgh	82	35	1	.699
Indianapolis	79	37	0	.681
Green Bay	78	36	2	.681

### **AFC EAST DIVISIONAL RECORDS SINCE 2001**

Team	W	L	T	Pct.	Div. Titles	Years
New England	91	25	0	.784	17	2001, 03-07, 09-19
N.Y. Jets	50	66	0	.431	1	2002
Miami	49	67	0	.422	1	2008
Buffalo	43	73	Ω	371	0	

The New England Patriots have won 16 division titles and have 16 playoff berths since realignment in 2002, most in the NFL.

### MOST DIVISION TITLES SINCE 2002 REALIGNMENT

Team	Division Titles	Playoff Berths
New England	16	16
Green Bay	10	13
Indianapolis	9	13
Seattle		
Pittsburgh		
Philadelphia		

### **MOST DIVISION TITLES IN A DECADE**

The New England Patriots have won 10 division titles this decade, the most ever by a team in a single decade. The Patriots have also won 11 straight division crowns overall, a mark currently leading the league.

### MOST DIVISION TITLES IN A DECADE

Team	Decade	Division Titles
New England	2010-19	10
Minnesota	1970-79	8
New England	2000-09	7
San Francisco	1980-89	7
Dallas	1970-79	7
L.A. Rams	1970-79	7
Pittsburgh	1970-79	7
Cleveland	1950-58	7

### **CURRENT CONSECUTIVE DIVISION TITLES**

Team	Division	Consec. Titles
New England	AFC East	11
Kansas City	AFC West	4
New Orleans	NFC South	3
L.A. Rams	NFC West	2

### **ALL-TIME WINNING SEASONS**

The Patriots have 34 seasons in which the team has finished above .500 since the 1970 merger, second only to the Pittsburgh Steelers (36). New England also leads the NFL with 19 consecutive winning seasons since 2001.

### MOST WINNING SEASONS SINCE THE 1970 MERGER

Team	Seasons
Pittsburgh	36
New England	34
Dallas	33
Minnesota	31
Miami	30
Denver	29

### **MOST SEASONS OF 9+ WINS SINCE 2001**

Team	Seasons
New England	19
Pittsburgh	14
Seattle	14
Indianapolis	13
Green Bay	13
Philadelphia	13

### MOST CONSECUTIVE WINNING SEASONS (ACTIVE)

Team	Seasons
New England	19
Seattle	8
Kansas City	7
Pittsburgh	5

### **BETTER THAN AVERAGE**

The Patriots are the only NFL team to finish with a record of .500 or better in each of the last 19 years (2001-19). Each of the other 31 NFL teams has had at least one losing season since 2001. The Patriots have the second-longest streak at .500 or better, behind the Dallas Cowboys (1965-85) streak of 21 straight years.

### MOST CONSECUTIVE SEASONS WITH A .500 OR BETTER RECORD

Team	Seasons	<b>Consecutive Seasons</b>
Dallas	1965-85	21
New England	2001-2019	19
Cleveland	1957-73	17

### **17 STRAIGHT 10-WIN SEASONS**

New England has reached at least 10 regular season wins for 17 consecutive seasons, moving past San Francisco (16) for the most consecutive seasons with 10 or more wins.

### MOST CONSECUTIVE 10-WIN SEASONS

Team	Years	Consec. Seasons w/10+ Wins
New England	2003-2019	17
San Francisco	1983-1998 .	16
Indianapolis	2002-2010.	9
Dallas	1975-1981	7

### **ANOTHER SEASON WITH A DOZEN W'S**

The Patriots now have 13 12-win seasons since 1970, second-most in the NFL over that span.

### **MOST 12-WIN SEASONS SINCE 1970 MERGER**

Team	12+ Win Seasons
San Francisco	14
New England	13
Dallas	12
Denver	11
Pittsburgh	10

### **FLOATING ABOVE .500**

Since 2001, the New England Patriots have held a record below .500 for only 12 weeks, fewest in the NFL over that span.

### **FEWEST WEEKS UNDER .500 SINCE 2001**

Team	Weeks Under .500
New England	12
Pittsburgh	63
	67
Green Bay	70
Denver	73

### **ROAD WARRIORS I**

The Patriots began a 14-game road win streak that started with a victory in the 2016 season opener at Arizona and ended with a loss at Miami on Dec. 11, 2017. The 14-game road win streak is a team record, breaking the old mark of 12 straight road wins from 2006-08. The 14-game streak is second in NFL history to the 18-game road win streak by the San Francisco 49ers (1988-90).

### **ROAD WARRIORS II**

Since the start of the 1994 season when Robert Kraft purchased the team, the Patriots have the best regular-season road record in the NFL. New England has finished undefeated on the road twice (2007 and 2016).

#### **BEST ROAD RECORDS SINCE 1994**

Team	W	L	<b>T</b>	Pct
New England	130	78	0	.625
Pittsburgh	115	92	1	.555
Green Bay	106	102	0	.510
Philadelphia	105	101	2	.510
Indianapolis	105	103	0	.505

### **WINNING THE CLOSE ONES**

Since 2001, the New England Patriots own the NFL's best record (including postseason) in games decided by three points or fewer. New England is 7-2 in those close games in the playoffs. The only defeats are a 17-14 loss to the N.Y. Giants in Super Bowl XLII and a 20-18 loss in the 2015 AFC Championship Game at Denver.

### BEST RECORD IN GAMES DECIDED BY 3 POINTS OR FEWER (SINCE 2001; INCLUDING PLAYOFFS)

Team	W	L	<b>T</b>	Win Pct
New England	42	19	0	.689
Indianapolis	49	27	0	.645
Seattle	45	33	1	.576
Denver	42	32	0	.568
Oakland	38	32	0	.543
N.Y. Jets	35	28	0	.556

### **GREAT WHEN IT'S LATE**

Since Robert Kraft purchased the franchise in 1994, the New England Patriots own the NFL's best record from December through the end of the regular season. The Patriots are 35-6 in the month of December at Gillette Stadium.

### MOST WINS FROM DECEMBER ON SINCE 1994 (REGULAR SEASON ONLY)

Team	W	L	<b>T</b>	Pct.
New England	88	31	0	.739
Green Bay	87	33	0	.725
Pittsburgh	79	41	0	.658

### **FIRST AFL TEAM TO REACH 500**

The Patriots have the most overall wins among the original eight AFL teams

### OVERALL VICTORY TOTAL OF ORIGINAL AFL TEAMS (INCLUDING PLAYOFFS)

Team	W	L	<b>T</b>
New England	549	415	9
Denver	506	442	10
Oakland	498	451	11
Kansas City	491	442	12
SD/L.A. Chargers	464	471	11
Tennessee	455	490	6
Buffalo	439	499	8
N.Y. Jets	420	513	8

### **TOP 3 IN WINS SINCE 1960**

Since the Patriots entered the NFL in 1960, they have the third-best record in the NFL.

### BEST RECORD IN THE NFL SINCE 1960 (INCLUDING PLAYOFFS)

Team	W	L	T
Pittsburgh Steelers	556	408	10
Dallas Cowboys	555	416	6
New England Patriots	549	415	9
Green Bay Packers	539	411	15

### **500TH REGULAR-SEASON VICTORY**

The 2018 regular-season finale victory over the Jets marked New England's 500th regular-season win since it began play in 1960, the most wins by an AFL franchise. Of the 14 other NFL teams that have 500 or more regular-season wins, New England trails only San Francisco (545 - founded 1950), the Colts (523 - founded 1953) and the Cowboys (520 - founded 1960) for most regular-season wins by clubs that were founded in 1950 or later.

### **NFL'S BEST AT HOME**

Since Gillette Stadium opened in 2002, the Patriots own the NFL's best overall record at home. The Patriots hold an overall record of 121-23 (.840) at home in regular-season games and a 140-26 (.843) record including playoffs. The Patriots are an NFL-best 184-50 at home since 1994, when Robert Kraft purchased the team.

### BEST HOME RECORDS SINCE 2002 (INCLUDING PLAYOFFS)

Team	W	L	<b>T</b>	Pct
New England	140	26	0	.843
Seattle	109	46	0	.703
Pittsburgh	109	45	1	.706
Indianapolis	108	47	0	.697
Baltimore	108	41	0	.725
Green Bay	105	46	2	.693
Denver	99	54	0	.647
Minnesota	96	52	0	.649
Philadelphia	95	60	0	.613

### **UNBLEMISHED RECORD AT HOME**

The Patriots finished with a perfect 8-0 regular-season record at Gillette Stadium for the seventh time in team history in 2018 (2003-04, 07, 09-10, 13 and 18). The Patriots were the only team in 2018 that finished perfect at home and now have the most unbeaten and untied seasons since 1970. Minnesota is second with six.

### **INTER-CONFERENCE RECORD**

The New England Patriots own a 58-14 (.806) record vs. NFC teams since realignment in 2002, the best inter-conference record in the NFL during that time. The 2019 Patriots finished 4-0 against the NFC East.

#### **NFL'S BEST INTER-CONFERENCE RECORD SINCE 2002**

Team	W	L	<b>T</b>	Pct.
New England	58	14	0	.806
Pittsburgh	48	23	1	.674
Indianapolis	45	27	0	.625
Baltimore	43	29	0	.597

### **BOUNCE BACK PATS**

Since 2003, the Patriots are 46-9 (.836) in regular-season games following a loss. They have dropped back-to-back regular-season games in 2006, 2009, 2011, 2012, 2015 (twice), 2018 (twice) and 2019. As a starter in his career, Tom Brady is 48-13 in games following a loss.

### **UNDEFEATED MONTHS**

The Patriots have 27 undefeated months since 2000. It is the most undefeated months in the NFL over that span. Indianapolis is second with 17 undefeated months during that time.

## PATRIOTS UNDEFEATED MONTHS SINCE THE 2000 SEASON (EXCLUDING JANUARY)

2001	December
2003	October, November, December
2004	September, November
2005	December
2006	October
2007	September, October, November, December
2008	December
2010	October, December
2011	December
2012	November
2013	September
2014	October
	September, October
2016	September, December
2017	November
2018	October
2019	September, October

### **MODEL OF CONSISTENCY**

The New England Patriots have had only one head coach since 2000, showing a level of stability unparalleled in the AFC East.

### **HEAD COACHES IN AFC EAST SINCE 2000**

Team	Head Coacl
New England	1
N.Y. Jets	6
Buffalo	10
Miami	10

### **BOOMERANG PATRIOTS**

RB Brandon Bolden, S Patrick Chung, LB Jamie Collins Sr. and TE Ben Watson have all toured several different NFL franchises before linking back up in Foxborough for the 2019 campaign.

<u>Player</u>	First NFL Team	Other NFL Team(s)
Brandon Bolden	New England Patriots	Miami (2018)
	(2012 Rookie Free Agent)	
Patrick Chung	New England Patriots	Philadelphia (2013)
	(2009, Drafted No. 34)	
Jamie Collins Sr.	New England Patriots	Cleveland (2016-18)
	(2013, Drafted No. 52)	
Ben Watson	New England Patriots	Cleveland (2010-12)
	(2004, Drafted No. 32)	New Orleans (2013-15, 2018)
		Baltimore (2016-17)

## **OFFENSE**

### **BALL SECURITY PAYS OFF**

Since 2001, the Patriots are an NFL-best 141-23 when not throwing an interception.

### **ZERO INT GAMES**

Team	Games with No Ints	W-L-T	Win Pct.
New England	164	.141-23-0	860
Kansas City	147	98-49-0	667
Green Bay	146	117-27-2	808
Seattle	143	103-39-1	724
Jacksonville	139	81-58-0	582

### PROTECTING THE BALL

Since 2008, the Patriots lead the NFL with 78 regular-season games without turning the ball over. The Patriots are 69-9 in those games.

### ZERO TURNOVER GAMES (SINCE 2008)

New England	78
Green Bay	71
Kansas City	
Seattle	56
San Francisco	55
Baltimore	55

### **400-POINT SEASONS**

The Patriots extended their NFL record to 13 straight seasons with at least 400 total points (2007-19) after finishing seventh in the NFL in 2019 with 420 total points. The Chargers previously held the record by scoring at least 400 points in eight consecutive seasons from 2004-11. New Orleans has a current streak of nine straight seasons with 400 points.

### **RUSH TO VICTORY**

Since 2000, New England is 51-1 in the regular season when a Patriot eclipses 100 yards rushing. The only loss during the Bill Belichick era came at Miami on Dec. 20, 2004, when Corey Dillon rushed for 121 yards on 26 carries and the Patriots fell 29-28 to the Dolphins. Since then, New England is 38-0 with a 100-yard rusher. In 2018, RB Sony Michel had four 100-yard games and New England went 4-0 in those contests.

## DEFENSE/SPECIAL TEAMS

### STACKING A DOMINANT DEFENSIVE SEASON

- The 2019 Patriots finished with the top-ranked defense in the NFL for the first time in team history. While the Patriots finished in the top-10 in defense 15 other times, they have never finished first in the NFL until 2019. The highest the Patriots had ranked prior to this year was in 1979, when they finished with the third-ranked defense. The highest the Patriots ranked under Bill Belichick prior to this year was the 2007 team that finished fourth in total defense.
- The Patriots finished the 2019 season by allowing an average of 14.1
  points per game. The Patriots finished first in that category two other
  times in team history, allowing an NFL-low of 15.6 points per game in
  2016 and 14.9 points per game in 2003.
- The Patriots allowed an NFL-low of 225 points in 2019, the fewest points allowed in a 16-game schedule by the Patriots. The previous low for the Patriots in a 16-game season was 237 in 2006. The 1977 Patriots allowed 217 points in a 14-game season. Of the Patriots 225 points allowed this season, 35 points were scored on opponent turnovers returned for touchdowns (two interceptions and three fumbles returned for touchdowns). The fewest points by a Bill Belichick coached defense was the 1994 Cleveland Browns, who allowed just 204 points (12.8 points per game). The 225 points allowed by the Patriots are the fewest by an NFL defense this decade. The previous low was by the 2011 Pittsburgh Steelers with 227 points allowed.
- The 2019 Patriots finished first in the NFL with 25 interceptions and tied for sixth with 47 sacks.
- New England led the NFL with a +21 turnover margin.

### **LEAGUE-LEADING DEFENSE**

The 2019 Patriots defense has allowed a league-low of 20 total touchdowns (seven rushing touchdowns, 13 passing touchdowns). Since the NFL went to a 16-game schedule, 20 defenses have let up 20 or fewer touchdowns in a full season.

### FEWEST DEFENSIVE TOUCHDOWNS ALLOWED IN A 16-GAME SEASON (SINCE 1978)

IO OAIIII		) 11 (OII 10 L 15 / O/
Team	Season	TDs Allowed
Baltimore	2000	16
Chicago	1986	16
Tennessee	2000	17
Tampa Bay	2002	18
Chicago	2001	18
New Orleans	1991	18
N.Y. Jets	2009	19
Pittsburgh	2008	19
Chicago	2005	19
Philadelphia	2001	19
Tampa Bay	1999	19
Green Bay	1996	19
Pittsburgh	1994	19
New England	2019	20
Seattle	2013	20
Pittsburgh	2010	20
Dallas	1996	20
N.Y. Giants	1993	20
Philadelphia	1991	20
Denver	1991	20

#### **GETTING DEFENSIVE**

The 2019 Patriots allowed an NFL-low of 14.1 points per game, Since 2001, the Patriots have recorded 13 seasons of 20.0 points allowed or fewer, the most in the NFL during that span.

### SEASONS ALLOWING 20 POINTS PER GAME OR FEWER SINCE 2001

Team	Seasons	Years
New England	13	2001, 03-04, 06-10, 14-17, 19
Baltimore	13	2001, 03-06, 08-11, 14, 17-19
Pittsburgh	12	2001, 04-08, 10-12, 15, 17, 19
		2001-03, 05-06, 08, 11-12
Chicago	8	2001, 2005-06, 10, 12, 17-19
Denver	8	2003-06, 12, 15-16, 19
		2005, 07, 11-16
		2001-02. 04-07. 17-18

### **SEVEN NON-OFFENSIVE TDS**

The Patriots had seven non-offensive touchdowns in 2019. They returned two blocked punts for touchdowns, three interceptions for touchdowns and two fumbles for touchdowns. The Patriots record for most non-offensive touchdowns in a season is nine in 2010 and 1961.

#### Sept. 15 at Miami:

54-yard interception return for a touchdown by CB Stephon Gilmore 69-yard interception return for a touchdown by LB Jamie Collins Sr.

### Sept. 29 at Buffalo:

11-yard return of a blocked punt by WR Matthew Slater

#### Oct. 10 vs. N.Y. Giants:

6-yard return of a blocked punt by DL Chase Winovich 22-yard fumble return for a touchdown by LB Kyle Van Noy

### Oct. 27 vs. Cleveland:

26-yard fumble return for a touchdown by LB Dont'a Hightower

### Dec. 15 at Cincinnati:

64-yard interception return for a touchdown by CB Stephon Gilmore

### **THIRD-DOWN DOMINANCE**

The Patriots defense held teams to just 47-of-195 (24.1 pct.) on third down in 2019, the best ever for a full season in the NFL - the fewest third-down conversions allowed and the lowest conversion percentage.

### FEWEST THIRD-DOWN CONVERSIONS ALLOWED (16-GAME SEASON/NFL HISTORY)

Season	Team	3rd-Downs Allowed
2019	New England	47
1991	New Orleans	49
1992	Dallas	50
2003	Tennessee	51
2017	Minnesota	51
1994	Arizona	52

### LOWEST THIRD-DOWN CONVERSION PERCENTAGE ALLOWED (16-GAME SEASON/NFL HISTORY)

Season	Team	3rd-Down % Allowed
2019	New England	24.1
2017	Minnesota	25.2
1991	New Orleans	26.1
1998	Oakland	26.3
1984	Chicago	26.4
1992	Dallas	27.2

### **DEFENSE TRAVELS**

With road shutouts in Week 2 at Miami (43-0) and Week 7 at the N.Y. Jets (30-0), the Patriots had two road shutout wins of at least 30 points in 2019. New England is the second team in NFL history to blank an opponent on the road by at least 30 points on multiple occasions in a single season. Only the 1942 Chicago Bears can claim that distinction over a full year.

### STIFLING DEFENSE

In a win over the Jets on Sept. 22, 2019, the Patriots defense held the Jets to just six first downs and 105 total yards of offense. It marked the fourth-fewest yards the Patriots have ever allowed in a game.

### FEWEST NET YARDS ALLOWED IN A SINGLE GAME

65	vs. Seattle, Dec. 4, 1988
86	vs. Baltimore, Oct. 23, 1977
88	vs. Miami, Oct. 12, 1980
105	vs. N.Y. Jets, Sept. 22, 2019
112	vs. Houston, Dec. 18, 1965

#### **DEFENSE LOCKS DOWN END ZONE**

The Patriots defense did not allow a touchdown in the first three games of the season, becoming the first team to not allow a passing or rushing touchdown in each of their first three games of a season in the Super Bowl era.

#### ZERO FIRST-HALF POINTS IN FIVE STRAIGHT GAMES

The Patriots did not allow a first-half point in five straight games, between the 2018 AFC Championship Game and Week 3 of the 2019 season, the first team to achieve that feat in the Super Bowl era. New England's previous best was a three-game stretch with no first-half points allowed in 1977.

### **FORCING THE ISSUE**

The Patriots lead the NFL with a plus-225 turnover margin since 1994.

### **NFL TURNOVER MARGIN SINCE 1994**

New England	.+225
Kansas City	+155
Green Bay	+109

### **MOST SAFETIES SINCE 2015**

New England	7
St. Louis/L.A. Rams	6
Indianapolis	5
Arizona	4
Detroit	4
Pittsburgh	4
Chicago	4

### **BLOCKED PUNT RECORD**

Nate Ebner blocked a punt vs. Kansas City (12/8), setting a new team record with a fourth blocked punt on the season for the Patriots. The 1986 Patriots blocked three punts. The Patriots returned their first two blocked punts this season for touchdowns. In the win at Buffalo on Sept. 29, Matthew Slater returned a blocked punt by J.C. Jackson 11 yards for a touchdown. Rookie DL Chase Winovich returned a first-quarter blocked punt by RB Brandon Bolden 6 yards for a touchdown vs. NY Giants on Oct. 10. In the win vs. Dallas on Nov. 24, Slater blocked a first quarter punt that was recovered by Ebner at the Dallas 12-yard line to help set up the Patriots first touchdown. The NFL record for most blocked punts in a season is six by the 1990 Kansas City Chiefs. The last team with four blocked punts in a season was the 2014 Philadelphia Eagles.

### **MOST BLOCKED KICKS SINCE 2014**

New England	18 (8 FGs, 2 XPs & 8 Punts)
Philadelphia	17
Miami	15
Baltimore	15
Denver	14



### **REGULAR-SEASON HOME RECORD SINCE 2002**

Team	W	L	T	Pct.
New England	121	23	0	.840
Baltimore	106	38	0	.736
Pittsburgh	102	41	1	.712
Green Bay	101	41	2	.708
Indianapolis	100	44	0	.694

### **HOME PLAYOFF RECORD SINCE 2002**

Team	W	L	Pct.
Seattle	10	1	.909
New England	19	3	.864
Indianapolis	8	3	.727
Denver	6	3	.667
Pittsburah	7	4	.636

## HOME RECORD SINCE 2002 (INCLUDING PLAYOFFS)

Team	W	L	<b>T</b>	Pct.
New England	139	26	0	.842
Baltimore	108	41	0	.725
Seattle	109	44	0	.712
Pittsburgh	109	45	1	.708
Indianapolis	107	48	0	.690

## HOME RECORD AFTER HALLOWEEN SINCE 2002 (INCLUDING PLAYOFFS)

Team	W	L	<b>T</b>	Pct.
New England	80	19	0	.808
Baltimore	67	23	0	.744
Indianapolis	68	26	0	.723
Pittsburgh	65	26	1	.712
Seattle	67	30	0	.691

### **HOME RECORD VS. NFC SINCE 2002**

Team	W	L	<b>T</b>	Pct.
New England	29	7	0	.806
Pittsburgh	28	7	1	.792
Baltimore	27	8	0	.771
Kansas City	25	11	0	.694
Denver	25	11	0	.694

### **HOME RECORD VS. DIVISIONAL OPPONENTS SINCE 2002**

Team	W	L	<b>T</b>	Pct.
New England	46	8	0	.852
Indianapolis	42	11	0	.793
Pittsburgh	40	14	0	.741
Green Bay	37	14	2	.712
Seattle	37	17	0	.685

## POINT DIFFERENTIAL AT HOME SINCE 2002 (INCLUDING PLAYOFFS)

Team	Point Differential	
New England	1,855	
Baltimore	1,139	
Green Bay	1,107	
Pittsburgh	1,069	
Seattle	1,040	

## POINTS ALLOWED PER GAME AT HOME SINCE 2002 (INCLUDING PLAYOFFS)

Team	Point Average
Baltimore	16.9
New England	17.6
Seattle	18.9
Pittsburgh	19.0
Philadelphia	19.3

## POINTS SCORED PER GAME AT HOME SINCE 2002 (INCLUDING PLAYOFFS)

Team	Point Average
New England	28.6
New Orleans	28.0
Green Bay	26.6
Pittsburgh	25.8
Seattle	25.6



### TEAM

0

The Patriots held the NY Jets to zero third-down conversions on 12 attempts in the win on Sept. 22, 2019.

The Patriots returned two interceptions for touchdowns in the win at Miami (9/15/19), the 10th time they have done that in a game.

The Patriots defense has scored five touchdowns in 2019.

11

New England is the only team that has made the playoffs in each of the last 11 seasons (2009-19).

Since 2001, the Patriots have the fewest weeks with a losing record in the NFL with 12. Pittsburgh is second with 63 weeks.

16

The Patriots have had a rookie free agent make the 53-man opening-day roster for 16 straight seasons, the third-longest streak behind the Chargers (23) and Colts (21).

Tom Brady has thrown at least 10 touchdown passes to 16 different players in his career, second to the 18 different players by Brett Favre.

The Patriots have gone 19 straight seasons without being swept in a series by a division opponent after beating each of the AFC East teams in 2019, extending the longest such streak since the 1970 NFL

20

The 2019 Patriots defense has allowed the fewest touchdowns allowed with 20 (seven rushing, 13 receiving).

P Jake Bailey set a franchise record with 36 punts inside the 20-yard line, the old record was 31 by Lee Johnson (2000) and Ryan Allen (2015). He finished second in the NFL to the 37 by Brett Kern of the Tennessee.

43-2

The Patriots are 43-2 at home against AFC teams when Tom Brady and Julian Edelman are in the lineup together.

99-1

The Patriots are 99-1 all-time at Gillette Stadium when leading at halftime in the regular season.

599

Julian Edelman is second in team history with 599 receptions behind the 672 by Wes Welker.

### ROBERT KRAFT

6

The number of Super Bowl championships the Patriots have won since Robert Kraft purchased the team in 1994. That mark is highest in the NFL over that span.

The number of conference championships the Patriots have won since Robert Kraft purchased the team in 1994, the NFL record for most conference championships as an owner.

19

The number of division championships won by the Patriots since Kraft purchased the team in 1994.

21

The number of playoff seasons earned by the Patriots in the 26 seasons since Robert Kraft purchased the team.

### ROBERT KRAFT

47

The number of playoff games the Patriots have appeared in since 1994, the most in the NFL. Green Bay has the second most with 36.

284

The number of consecutive home games that have been sold out, including all playoff and preseason games, dating back to the 1994 season opener.

324

The number of games the Patriots have won since Robert Kraft purchased the franchise in 1994. Prior to Kraft's ownership, the team had won 225 total games in its entire 34-year history from 1960-93.

### TOM BRADY

6

Brady is the only QB with six Super Bowl wins and surpassed Hall of Fame DL Charles Haley (5) as the only other NFL player with six Super Bowl wins.

Brady joins Herb Adderly (GB/DAL), Fuzzy Thurston (Green Bay) and Forrest Gregg (GB/DAL) as the only NFL players with six titles.

Brady won his ninth conference title in 2018, an NFL record. He passed DL Mike Lodish for the most Super Bowls played with his seventh in Super Bowl LI. Lodish played in six (four with Buffalo and two with Denver).

13

Brady played in his 13th conference championship game in 2018, the most in NFL history. Gene Upshaw and George Blanda with 10 each are tied for second-most conference championship game appearances.

Brady set a Super Bowl record with 16 straight pass completions in Super Bowl XLVI vs. the New York Giants.

19

The longest streak of consecutive pass completions by Brady in a regular-season game (Sept. 10, 2015 vs. Pittsburgh), a team record.

36

Brady has guided New England to 36 wins since his 40th birthday, an NFL record for most wins by a QB after turning 40. **90.2** 

The percent of quarterback keepers converted by Brady (119-of-132) for first downs (91-of-100 on third-and-2 or less and 28-of-32 on fourth-and-2 or less).

249

Brady has the most overall wins of any NFL player with 249.

505

Brady set a Super Bowl record with 505 passing yards in Super Bowl LII, breaking the record of 466 yards he set the previous year in Super Bowl LI.

4,577

Brady led the NFL in 2017 with 4,577 yards passing at age 40 to become the oldest player to lead the NFL. The previous oldest player to lead the league in passing yards was Fran Tarkenton with 3,468 yards in 1978 at age 38 with Minnesota.

### BILL BELICHICK

3

Bill Belichick (304 wins) is in third place on the NFL wins list.

Bill Belichick is the first coach to lead his team to four 500-point seasons (2007, 10-12).

6

The number of 13-win seasons by Bill Belichick, the most among all NFL coaches.

Bill Belichick has won six Super Bowls as a head coach, the most Super Bowl wins by a head coach in NFL history.

12

Super Bowl LIII was Belichick's 12th Super Bowl overall, including nine as a head coach and three as an assistant coach.



# BILL BELICHICK NEWS 8 NOTES

Bill Belichick is the only head coach in NFL history to win six Super Bowl titles. He won more regular-season games (123) and more games overall (136) during a 10-year stretch (2002-11) than any other coach in NFL history. In 2007, Belichick led the Patriots to the fourth undefeated and untied regular season in NFL history and the first since the NFL established a 16-game schedule in 1978. His 45 consecutive years as an NFL coach are tied for first in NFL history with the 45 by Dick LeBeau. The only other NFL coach with at least 40 consecutive NFL coaching seasons is Tom Moore with 41.



### 25TH SEASON AS HEAD COACH 45TH NFL SEASON

Overall Record: 304-138 (.688)
Regular Season: 273-127 (.683)
Postseason: 31-11 (.738)
With Patriots overall (2000-19): 267-93 (.742)
Super Bowl Titles: 8 (86, 90, 01, 03, 04, 14, 16, 18)
Conf. Titles: 12 (86, 90, 96, 01, 03, 04, 07, 11, 14, 16, 17, 18)
Division Titles: 24 (75, 78, 86, 89, 90, 96, 98, 01, 03, 04, 05, 06, 07, 09, 10, 11, 12, 13, 14, 15, 16, 17, 18, 19)

### **WHAT TO WATCH FOR IN 2019**

- Bill Belichick has an NFL-best six Super Bowl championships as a head coach and joined George Halas and Curly Lambeau as the only NFL coaches with six championships since the league began postseason play in 1933.
- Belichick seeks back-to-back championships for a second time in his career (2003-04) – a feat so rare it has been achieved by only two other coaches in history. Chuck Noll did it with the Pittsburgh Steelers in the 1970s (1974-75, 1978-79), and Vince Lombardi did it with the Green Bay Packers in the 1960s (1961-62, 1966-67).
- Belichick is third all-time with 273 career regular-season wins, behind Don Shula (328) and George Halas (318).
- Belichick has led New England to three straight Super Bowl berths, tied with Don Shula (1971-73) for the second most in NFL history. Marv Levy led Buffalo to four straight Super Bowl appearances (1990-93). Since postseason play began in 1933, George Halas led Chicago to four straight championship berths (1940-43) and Paul Brown led Cleveland to six straight championship appearances (1950-55).

### 2019 ACCOMPLISHMENTS

 Belichick became the third coach in NFL history to win 300 games following the win over Cleveland on Oct 27. He is the fastest to reach 300 victories, doing so in his 434th NFL game, faster than Don Shula (445 games) and George Halas (455 games).

Belichick's 17 division titles are the most in NFL history. Don Shula and Tom Landry are second with 13 division crowns.

- Belichick extended his NFL record with an 11th consecutive division title.
   Four other coaches are tied for second with six straight division titles.
- Belichick holds the NFL record with 13 12-win seasons. Don Shula is second with eight.

### 2019 ACCOMPLISHMENTS

- Belichick has led his teams to 18 postseason berths as a head coach, tied with Tom Landry for second all-time behind the 19 by Don Shula.
- Belichick earned his 19th straight winning season in 2019, second most behind Tom Landry with 20 (1966-85).
- Belichick now has 17 consecutive 10-win seasons, an NFL record. George Seifert is second with eight (1989-96).
- Belichick has now led the Patriots to the postseason for 11 straight seasons, setting an NFL record for the most consecutive playoff berths by a head coach. Belichick had been tied with Tony Dungy (1999-2008) with 10 consecutive postseason berths.

### THE HIGHEST WINNING PCT.

Bill Belichick has recorded 304 career wins as a head coach, which is third in NFL history. Belichick owns a career winning percentage of .688, first in NFL history.

## TOP WINNING PERCENTAGE AMONG HEAD COACHES WITH AT LEAST 160 WINS (INCL. POSTSEASON)

*****	LLAS! 100	WIII TO LITTLE I	$\mathbf{c}$			,
Head Coach	Team(s)	Years	W	L	T	Pct.
Bill Belichick	CLE/NE	1991-95, 2000-19	304	138	0	.688
George Halas	Chicago	1920-29, 33-41, 46-55, 58-67	324	151	31	.682
Don Shula	BLT/MIA	1963-95	347	173	6	.666
Curly Lambeau NOTE: Winning p as a half-win, hal	ercentage calcul	1921-53 lated using current N	229 IFL rul		22 untin	.000

### **MOVING ON UP**

Bill Belichick ranks third all-time in NFL history with 304 career wins.

### MOST WINS BY NFL COACHES

Head Coach	Team(s)	Years	W	L	T
Don Shula	BLT/MIA	1963-95	347	173	6
George Halas	Chicago	1920-29, 33-41,	324	151	31
		46-55, 58-67			
Bill Belichick	CLE/NE	1991-95, 2000-19	304	138	0
Tom Landry	Dallas	1960-88	270	178	6
Curly Lambeau	GB/CHI/WAS	1921-53	229	134	22

### **SUPER SUCCESS**

Bill Belichick has won six Super Bowls, the most by a head coach.

### **MOST SUPER BOWL VICTORIES**

Head Coach	Team	Titles	Seasons
Bill Belichick	New England	6	2001, 03-04, 14, 16, 18
Chuck Noll	Pittsburgh	4	1974-75, 78-79
Joe Gibbs	Washington	3	1982, 87, 91
Bill Walsh	San Francisco	3	1981, 84, 88

NOTE: Sorted by most recent championship. Super Bowls have determined the NFL champion since 1966.



### NINE CONFERENCE TITLES ARE THE MOST IN SUPER BOWL ERA

The 2018 AFC Championship was Bill Belichick's ninth conference championship, the most in NFL history during the Super Bowl era (since 1966).

### MOST CONFERENCE CHAMPIONSHIPS BY A HEAD COACH IN SUPER BOWL ERA

HEAD COACH	TEAM	#	SEASONS	SUPER BOWL APPEARANCES
Bill Belichick	New England	9	2001, 2003, 2004, 2007, 2011, 2014, 2016, 2017, 2018	XXXVI, XXXVIII, XXXIX, XLII, XLVI, XLIX, LI, LII, LIII
Don Shula	Baltimore/Miami	6	1968, 1971, 1972, 1973, 1982, 1984	III, VI, VII, VIII, XVII, XIX
Tom Landry	Dallas	5	1970, 1971, 1975, 1977, 1978	V, VI, X, XII, XIII
Joe Gibbs	Washington	4	1982, 1983, 1987, 1991	XVII, XVIII, XXII, XXVI
Bud Grant	Minnesota	4	1969, 1973, 1974, 1976	IV, VII, IX, XI
Marv Levy	Buffalo	4	1990, 1991, 1992, 1993	XXV, XXVI, XXVII, XXVIII
Chuck Noll	Pittsburgh	4	1974, 1975, 1978, 1979	IX, X, XIII, XIV
Dan Reeves	Denver/Atlanta	4	1986, 1987, 1989, 1998	XXI, XXII, XXIV, XXIII

### **12 SUPER BOWL APPEARANCES**

Super Bowl LIII was Bill Belichick's 12th career Super Bowl appearance, the most appearances by a coach in NFL history.

## MOST SUPER BOWL APPEARANCES AS A HEAD COACH OR ASSISTANT

Bill Belichick	12 (nine as a head coach)
Dan Reeves	7 (four as a head coach)
Don Shula	6 (six as head coach)
Tom Landry	5 (five as a head coach)
Chuck Noll	5 (four as a head coach)
Mary Levy	5 (four as a head coach)

### **ELITE COMPANY**

Bill Belichick joined George Halas and Curly Lambeau as the only coaches with six titles.

### **HEAD COACHES WITH FOUR OR MORE NFL TITLES**

TIEAD COACTIES WITH TOOK OK MOKE IN E THEES			
Coach	<b>NFL Titles</b>	Championship Teams	
Bill Belichick	6	New England (SB XXXVI, XXXVIII,	
		XXXIX, XLIX, LI and LIII)	
George Halas	6	Chicago (1921, 33, 40, 41, 46 & 63)	
Curly Lambeau	6	Green Bay (1929, 30, 31, 36, 39 & 44)	
Vince Lombardi	5	Green Bay (1961, 62, 65, SB I & II)	

### **POSTSEASON COACHING MARK**

Belichick coached in his NFL-record 37th postseason game in the 2017 AFC Divisional Playoff against Tennessee, moving past Tom Landry and Don Shula. He has now coached in 42 postseason games.

### MOST POSTSEASON GAMES AS A HEAD COACH

Head Coach	Team(s)	Games
Bill Belichick	Cleveland/New England	42
Tom Landry	Dallas	36
Don Shula	Baltimore/Miami	36
Andy Reid	Philadelphia/Kansas City	26
Chuck Noll	Pittsburgh	24
Mike Holmgren	Green Bay/Seattle	24
•	Washington	

### 13 CONFERENCE CHAMPIONSHIP GAME APPEARANCES

Belichick reached his 13th conference championship game as a head coach in 2018 to extend his record for the most since the 1970 merger.

### MOST CONFERENCE CHAMPIONSHIP GAMES AS A HEAD COACH

Head Coach	
Bill Belichick	13
Tom Landry	10
	7
Chuck Noll	7
John Madden	6
Bill Cowher	6

### **MOST POSTSEASON WINS**

Belichick earned his NFL-record 21st postseason victory after the Patriots defeated the Indianapolis Colts in the AFC Championship Game on Jan. 18, 2015. He now has 31 career postseason victories.

### MOST PLAYOFF WINS BY AN NFL HEAD COACH

COACH	TEAM(s)	WINS
Bill Belichick	CLE/NE	31
Tom Landry	Dallas	20
Don Shula	BLT/MIA	19
Joe Gibbs	Washington	17
Chuck Noll	Pittsburgh	16

## BEST POSTSEASON RECORDS IN NFL HISTORY (MINIMUM 10 GAMES)

HEAD COACH	TEAM	W	L	PCT.
Vince Lombardi	GB/WAS	9	1	.900
Bill Belichick	CLE/NE	31	11	.738
Tom Flores	Oakland	8	3	.727
Bill Walsh	San Francisco	10	4	.714
Joe Gibbs	Washington	17	7	.708
Jimmy Johnson	DAL/MIA	9	4	.692

### **POSTSEASON BERTHS**

Bill Belichick has led his teams to 18 postseason berths, which is tied for second all-time among NFL head coaches.

## NFL HEAD COACHES WITH THE MOST POSTSEASON BERTHS

Head Coach	Postseason Appearances
Don Shula	19
Bill Belichick	18
Tom Landry	18



#### **DIVISION TITLES RECORD**

Belichick again guided the Patriots to the AFC East title in 2019. His 17 division titles are the most by a head coach in NFL history. Don Shula and Tom Landry are second with 13 titles.

### **MOST CONSECUTIVE DIVISION TITLES**

Belichick is the first NFL coach to lead his team to 11 consecutive division titles after claiming another AFC East crown in 2019. Paul Brown (1950-55), Tom Landry (1966-71), Bud Grant (1973-78) and Chuck Noll (1974-79) led their teams to six straight titles.

### NFL COACHES WITH THE MOST CONSECUTIVE DIVISION TITLES

	<i>Team</i> New England	Consec. Div. Titles 11 (2009-19)
	Cleveland	
Tom Landry	Dallas	6 (1966-71)
Bud Grant	Minnesota	6 (1973-78)
	Pittsburgh	

#### **SUPER COMEBACK**

Belichick coached the Patriots back from a 25-point deficit to win Super Bowl LI. A comeback of that magnitude is extremely rare. There had been 2,656 games in which a team led by 25 points or more in NFL history, including the postseason. Teams leading by 25 had recorded 2,647 wins, seven losses and two ties, a winning percentage of .997.

#### PATRIOTS RENAISSANCE

Once head coach Bill Belichick implemented his coaching design on the Patriots, his approach has given him the best record of any NFL head coach who has coached over 40 games since 2001 (including the postseason).

### **NFL COACHES RECORDS SINCE 2001**

Coach	Team(s)	W	L	T	Pct.
Bill Belichick	New England	262	82	0	.762
Tony Dungy	TB/IND	101	41	0	.711
Jim Harbaugh	San Francisco	49	22	1	.688
Sean McVay	L.A. Rams	35	17	0	.673
Bill Cowher	Pittsburgh	70	35	1	.665

### 3X COACH OF THE YEAR

The Associated Press named Bill Belichick the NFL's Coach of the Year in 2010, the third time that Belichick earned the honor. He was also named Coach of the Year following the 2003 and 2007 seasons, joining Don Shula (4-time winner) and Chuck Knox as the only three-time winners.

### **ABOVE THE CENTURY MARK**

Bill Belichick has an overall record of 304-138, 166 games above the .500 mark. He joins Don Shula and George Halas as the only coaches with 100 more wins than losses.

### **COACHES WITH 100 OR MORE WINS THAN LOSSES**

<b>Head Coach</b>	Team(s)	W	L	<b>T</b>	Wins above .500
Don Shula	BLT/MIA	347	173	6	174
George Halas	Chicago	324	151	31	173
Bill Belichick	CLE/NE	304	138	0	166

### **500+ FOR 3 STRAIGHT YEARS**

Belichick became the first head coach in NFL history to lead a team to three straight 500-point seasons (2010-12) and four overall (2007-589, 2010-518, 2011-513 and 2012-557). St. Louis was the only other team to have done it three times (1999-526, 2000-540, 2001-503).

### TWO DECADES WITH THE PATRIOTS

Bill Belichick is now in his 20th year as head coach of the New England Patriots and is one of seven to coach one team for at least 20 years.

### 20 YEAR HEAD COACHES WITH ONE TEAM

Head Coach	Years with Team
George Halas	40 years with Chicago
Curly Lambeau	29 years with Green Bay
Tom Landry	29 years with Dallas
Don Shula	26 years with Miami
Chuck Noll	23 years with Pittsburgh
Steve Owen	23 years with N.Y. Giants
Bill Belichick	20 years with New England

#### **CLIMBING THE WINS LADDER**

Belichick now has 237 career regular-season wins with the Patriots, the fourth-most regular-season wins with one team among head coaches.

### NFL HEAD COACHES WITH THE MOST REGULAR-SEASON WINS WITH ONE TEAM

Coach	Team	W	L	T
George Halas	Chicago	318	148	31
Don Šhula	Miami	257	133	2
Tom Landry	Dallas	250	162	6
Bill Belichick	New England	237	83	0
Curly Lambeau	Green Bay	209	104	21

#### **BETTER THAN AVERAGE**

Belichick has led the Patriots to 19 straight seasons with a winning record (2001-19), second all-time behind Tom Landry, whose Dallas Cowboys accomplished the feat 20 straight years from 1966-85.

### MOST CONSECUTIVE SEASONS WITH A WINNING RECORD

Head Coach	Team	Years
Tom Landry	Dallas	20 - 1966-85
Bill Belichick	New England	19 – 2001-19
Curly Lambeau	Green Bay	14 - 1934-47
Curly Lambeau	Green Bay	12 - 1921-32
George Halas	Chicago	10 – 1933-42
John Madden	Oakland	10 – 1969-78

### **BELICHICK HAS 13TH 12-WIN SEASON**

Belichick added to his NFL record with his 13th 12-win season. Don Shula is second with eight. Belichick owns the record with eight consecutive 12 win seasons (2010-17). Tony Dungy (2003-08) and Tom Landry (1976-81) are second with six straight 12-win seasons.

#### NFL HEAD COACHES WITH THE MOST 12-WIN SEASONS

Head Coach		
Bill Belichick	New England	13
Don Shula	BAL/MIA	8
Tony Dungy	Indianapolis	6
Tom Landry	Dallas	6
Marty Schottenheimer		
Andy Reid		
George Seifert		

### **CAREER MILESTONE**

Belichick is just the fourth NFL head coach to reach 250 career regular-season victories. His 273 regular-season wins are the third-most regular-season wins all-time.

### MOST REGULAR-SEASON WINS, NFL HEAD COACHES

Head Coach	Team(s)	W	L	T
Don Shula	BLT/MIÅ	328	156	6
George Halas	Chicago	318	148	6
Bill Belichick	CLE/NE	273	127	0
Tom Landry	Dallas	250	162	6
Curly Lambeau	GB/CHI/WAS	226	132	22

### **DIVISIONAL SUCCESS**

### HEAD COACHES WITH THE HIGHEST WINNING PERCENTAGE AGAINST DIVISION OPPONENTS (SINCE 1970 - MINIMUM 60 GAMES)


Head Coach	Team(s)	W	L	T	Win Pct.
Mike Tomlin	Pittsburgh	53	22	1	.704
George Allen	LAR/WAS	42	18	2	.700
Bill Belichick	CLE/NE	108	48	0	.692
Bud Grant	Minnesota	69	31	1	.688
Tom Landry	Dallas	101	46	0	.687
Mike McCarthy	Green Bay	51	23	2	.684
Marty Schottenheimer	CLE/KC/SD/WAS	95	51	0	.651
George Allen Bill Belichick Bud Grant Tom Landry Mike McCarthy	LAR/WAS CLE/NE Minnesota Dallas Green Bay	42 <b>108</b> 69 101 51	18 48 31 46 23	<b>0</b> 1 0 2	.700 . <b>692</b> .688 .687

## HEAD COACHES WITH THE MOST WINS AGAINST DIVISION OPPONENTS SINCE 1970

DIVISION OF FOREIGNS SHACE 1370					
Head Coach	Team(s)	Wins vs. Div.	Opponents		
Don Shula	Miami		132		
Bill Belichick	CLE/NE		108		
Tom Landry	Dallas		101		
Dan Reeves	DEN/NYG/	ATL	95		
Marty Schottenheimer	CLE/KC/SD	/WAS	95		

#### **CAREER NOTES**

Tom Brady has quarterbacked the Patriots to victories in 219 of his 283 career regular-season starts, compiling a .774 winning percentage and giving him the best record of any quarterback in the Super Bowl era (since 1966). Brady's 155 career wins in his first 200 starts were the most in NFL history. Peyton Manning is second with 136 wins in his first 200 career starts.



### **2019 ACCOMPLISHMENTS**

- Tom Brady (4,057) reached 4,000 passing yards in 2019 for the 11th time in his career, tied with Philip Rivers for third all-time, behind Peyton Manning (14) and Drew Brees (12).
- Brady has 249 career victories (regular season and playoffs combined), the most wins all-time by an NFL player.
- Brady is tied with eight other NFL players with two games with six or more touchdowns and needs one more game with six or more touchdowns to tie Peyton Manning, who had three games with six or more touchdowns.
- Brady owns the NFL record with 30 Player of the Week awards and 10 Player of the Month honors.
- Brady has the NFL record with 58 career games with three touchdown passes and no interceptions.
- Brady has played in 285 NFL regular-season games, third all-time among NFL quarterbacks, behind George Blanda (340) and Brett Favre (302).
- Brady has started every game in 16 seasons after starting in all 16 games in 2019 and is now tied with Peyton Manning for second-place, behind the 17 seasons by Brett Favre.
- Brady is playing his 20th season with the Patriots in 2019, joining Darrell Green (20 - Washington), Jackie Slater (20 - L.A. Rams) and Jason Hanson (21 - Detroit) as the only players with at least 20 NFL seasons played with one team.
- At age 42, Brady became the oldest quarterback to start on Kickoff Weekend. Warren Moon had held the record after starting opening day for Seattle in 1998 at age 41.
- Brady reached 12 regular-season wins in 2019 for the 13th time, most in NFL history for a quarterback. Peyton Manning is second with 11 12-win seasons.
- Brady (24 in 2019) set the record for most touchdown passes in a single season past his 42nd birthday. George Blanda had six in 1970.
- Brady has 74,571 career passing yards and moved past Brett Favre at Washington (10/6) and Peyton Manning vs. N.Y. Giants (10/10) into second place all-time for passing yards, behind Drew Brees (77,416).
- Brady now has 92 career 300-yard passing games, the third NFL quarterback to throw 90 career 300-yard games, joining Drew Brees (120) and Peyton Manning (93).

#### **TOM'S TITLES**

Brady is one of four players in the 100-year history of the NFL to win six titles.

#### **NFL PLAYERS WITH SIX CHAMPIONSHIPS**

Player	Titles	Championship Teams
Tom Brady	6	New England (SB XXXVI, XXXVIII, XXXIX
		XLIX, LI & LIII)
Herb Adderly	6	Green Bay & Dallas (1961, 62, 65, SB I, II & VI)
Forrest Gregg	6	Green Bay & Dallas (1961, 62, 65, SB I, II & VI)
Fuzzy Thurston	6	Green Bay (1958, 61, 62, 65, SB I & II)

#### **RECORDING SUCCESS**

## TOP WINNING PERCENTAGE IN SUPER BOWL ERA (SINCE 1966, MINIMUM 50 STARTS, REGULAR SEASON ONLY)

Player	Team(s)	Years	W	L	T	Pct.
1. Tom Brady	New England	2000-19	219	64	0	.774
2. Roger Staubach	Dallas	1969-79	85	29	0	.746
3. Joe Montana	SF/KC	1979-94	117	47	0	.713

## ACTIVE QUARTERBACKS WINNING PERCENTAGE (MINIMUM 32 STARTS, REGULAR SEASON ONLY)

Quarterback	Team(s)	W	L	<b>T</b>	Pct.
1. Tom Brady	New England	219	64	0	.774
2. Russell Wilson	Seattle	86	41	1	.676
3. Ben Roethlisberger	Pittsburgh	144	71	1	.669
4. Aaron Rodgers	Green Bay	113	60	1	.652
5. Deshaun Watson	Houston	24	13	0	.649
6. Terry Bridgewater	MIN/NYJ/NO	22	12	0	.647
7. Dak Prescott	Dallas	40	24	0	.625
8. Jared Goff	L.A. Rams	33	21	0	.611
9. Drew Brees	SD/NO	163	111	0	.595

### 13 AFC CHAMPIONSHIP GAME APPEARANCES

The Patriots have reached 13 conference championship games in the Tom Brady/Bill Belichick era (since 2001 with Brady starting at QB; not including 2000, when he played one game as a substitute and 2008, when he only started one game).





### **ALL-TIME WINS LEADER**

### MOST CAREER WINS BY A STARTING NFL QUARTERBACK (INCLUDING PLAYOFFS)

Quarterback	Team(s)	Wins
Tom Brady	New England	249 (219 reg. season/30 postseason)
Peyton Manning	IND/DEN	200 (186 reg. season/14 postseason)
Brett Favre	ATL/GB/NYJ/MIN	199 (186 reg. season/13 postseason)
Drew Brees	SD/NO	171 (163 reg. season/8 postseason)

### **MOST GAMES OVER .500 (INCLUDING PLAYOFFS)**

Quarterback	Games Over .500	W	L	T
Tom Brady	175	249	74	0
Peyton Manning	108	200	92	0

### **MOST OVERALL WINS**

Brady's 249 overall career wins are most all-time.

## MOST WINS BY AN NFL PLAYER INCLUDING PLAYOFFS REGULAR SEASON

Player Tom Brady		<b>Player</b> Adam Vinatieri	
Adam Vinatieri	242	Tom Brady	219
George Blanda	218	George Blanda	209
Jerry Rice	211	Gary Anderson	201
Gary Anderson	210	Jerry Rice	194
Peyton Manning	200	-	

### **PILING UP THE WINS**

## MOST REGULAR-SEASON WINS BY A QB IN NFL HISTORY (REGULAR SEASON ONLY)

Name	W	L	<b>T</b>	Pct.
Tom Brady	219	64	0	.774
Brett Favre	186	112	0	.624
Peyton Manning	186	79	0	.702
Drew Brees	163	111	0	.595
John Elway	148	82	1	.643
Dan Marino	147	93	0	613
Ben Roethlisberger	144	71	1	.669
Fran Tarkenton	124	109	6	.531
Philip Rivers	123	101	0	.549
Johnny Unitas	118	63	4	.649

### **NFL FRANCHISE WINS LEADER**

Brady has 219 career regular-season wins with the Patriots, the most by a starting quarterback with one team. Brady set the record with his 161st win in his 208th game, breaking Brett Favre's record of 160 wins with the Packers (253 starts).

### MOST WINS AS A STARTING QB FOR ONE TEAM

Player	Team	Wins
Tom Brady	New England	219
Brett Favre	Green Bay	160
John Elway	Denver	148
Dan Marino	Miami	147
Ben Roethlisberger	Pittsburgh	144
Peyton Manning	Indianapolis	141

### **MVP AWARDS**

Brady was named the NFL's Most Valuable Player in 2017 for the third time in his career. He is one of five players in NFL history to win the honor at least three times.

### **MOST NFL MVP AWARDS**

Player	MVP Awards	Years
Peyton Manning	5	2003-04, 08-09, 13
Tom Brady	3	2007, 10, 17
Jim Brown	3	1957-58, 65
Brett Favre	3	1995, 96-97
		1959, 64, 67

### **BRADY'S COMEBACKS**

Brady has engineered 59 career game-winning performances to lead his team back from a fourth-quarter deficit or tie.

		TIN	IE REMA	INING	PA:	SSING	STA1	risti	cs	
DATE		OPP.	SCORE				YDS			FINAL
12/21/19		BUF	13-17	15:00	3	3	46	0	0	24-17
02/03/19		LAR**	3-3	15:00	5	4	67	0	0	13-3
01/20/19	at	KC#	17-21	7:45	20	11	147	0	0	(ot) 37-31
11/04/18		GB	17-17	15:00	6	6	104	1	0	31-17
10/14/18		KC	40-40	3:03	2	2	55	0	0	43-40
01/21/18		JAX#	10-20	14:52	14	9	138	2	0	24-20
12/17/17	at	PIT	16-24	15:00	8	4	75	0	0	27-24
09/24/17		HOU	28-33	2:24	7	5	93	1	0	36-33
02/05/17		ATL**	9-28	15:00	27	21	246	1	0	(ot) 34-28
11/27/16	at	NYJ	13-17	10:17	15	10	132	1	0	22-17
11/15/15	at	NYG	17-23	15:00	18	11	193	1	1	27-26
10/25/15		NYJ	16-17	15:00	17	14	150	2	0	30-23
02/01/15		SEA**	14-24	15:00	15	13	124	2	0	28-24
01/10/15		BAL*	28-28	15:00	8	9	72	1	0	35-31
12/21/14	at	NYJ	10-13	15:00	6	3	26	0	1	17-13
12/07/14	at	SD	13-14	15:00	8	7	112	1	0	23-14
12/08/13		CLE	3-19	15:00	20	16	142	2	0	27-26
12/01/13	at	HOU	21-24	15:00	12	8	87	0	0	34-31
11/24/13		DEN	21-24	15:00	19	12	100	1	0	(ot) 34-31
10/13/13		NO	23-27	1:13	5	7	70	1	0	30-27
09/08/13	at	BUF	20-21	4:31	7	7	36	0	0	23-21
10/21/12		NYJ	23-26	1:37	9	13	95	0	0	(ot) 29-26
09/30/12	at	BUF	21-21	15:00	7	4	78	2	0	52-28
01/22/12		BAL#	16-20	15:00	6	3	20	0	1	23-20
12/24/11		MIA	17-17	15:00	11	8	120	0	0	27-24
10/16/11		DAL	13-16	5:13	9	11	87	1	0	20-16
12/19/10		GB	21-27	13:49	6	5	82	1	0	31-27
11/25/10	at	DET	24-24	15:00	5	5	86	2	0	45-24
10/17/10		BAL	10-20	14:53	24	16	156	1	1	(ot) 23-20
09/14/09		BUF	13-24	5:32	13	11	112	2	0	25-24
12/29/07	at	NYG	23-28	15:00	12	8	130	1	0	38-35
12/03/07	at	BAL	17-24	14:25	17	7	113	1	0	27-24
11/25/07		PHI	24-28	15:00	16	11	109	0	0	31-28
11/04/07		IND	10-20	9:42	10	8	144	2	0	24-20
01/14/07	at	SD*	13-21	8:35	14	9	122	1	1	24-21
12/03/06		DET	13-21	13:07	15	14	101	0	0	28-21
11/26/06		CHI	10-10	14:46	7	6	98	1	0	17-13
09/10/06		BUF	14-17	15:00	6	3	58	0	1	19-17
11/13/05	at	MIA	15-16	2:53	2	2	76	1	0	23-16
10/30/05		BUF	7-16	10:07	4	4	69	0	0	21-16
10/09/05		ATL	28-28	3:52	2	2	17	0	0	31-28
09/25/05	at	PIT	10-13	14:19	12	12	167	0	0	23-20
02/06/05		PHI**	14-14	15:00	4	2	33	0	0	24-21
10/03/04	at	BUF	17-17	15:00	4	2	8	1	0	31-17
02/01/04		CAR**	29-29	1:08	5	4	47	0	0	32-29
01/10/04	- 4	TEN*	14-14	15:00	11	6	27	0	0	17-14
11/30/03		IND	31-31	10:21	6	3	31	1	0	38-34
11/23/03		HOU	13-20	3:11	14	10	133	1		(ot) 23-20
11/03/03		DEN	23-26	2:51	4	5	58	1	0	30-26
10/19/03	at	MIA	13-13	15:00	10	7	147	1	0	(ot) 19-13
10/05/03		TEN	24-27	4:40 4:50	1	1	15	0	0	38-30
12/29/02	۰.	MIA	13-24	4:59 5:16	13	8	69	1		(ot) 27-24
11/10/02	аt	CHI	19-30	5:16	14	9	116	2	0	33-30
09/22/02		KC STI**	38-38 17 17	0:00	5	4	46	0	0	(ot) 41-38
02/03/02		STL** OAK*	17-17 3 13	1:21 15:00	8 27	5 20	53 138	0	0	20-17 (at) 16.13
01/19/02 12/16/01	a+	BUF	3-13 6-9	15:00 5:57	13	9	116	0	0	(ot) 16-13 (ot) 12-9
12/16/01		NYJ	6-9 14-16	15:00	7	6	56	0	0	17-16
10/14/01	αι	SD	16-26	8:48	18	13	130	1		(ot) 29-26
^-Statistics	e ar								U	(O) 23-20

 $<sup>\</sup>mbox{\sc ^-Statistics}$  are from the time noted until the end of the game

<sup>\*</sup> Divisional Playoffs \*\* Super Bowl #AFC Championship



### **DIVISION TITLE MARK**

Brady extended his NFL record by leading the Patriots to their 11th straight division title in 2019.

### MOST CONSECUTIVE DIVISION TITLES BY A STARTING QB

Player	Team	Consec. Division	• •
Tom Brady	.New Englan	d	11 (2009-19)
Terry Bradshaw	Pittsburgh		6 (1974-79)
Fran Tarkenton	.Minnesota		6 (1973-78)

### NFL RECORD FOR MOST DIVISION TITLES

Tom Brady	17
Peyton Manning	
Joe Montana	
Brett Favre	8
Terry Bradshaw	7
John Elway	

### **45 GAME-WINNING DRIVES**

Brady has 45 game-winning drives in the fourth quarter or overtime in the regular season.

### MOST GAME WINNING DRIVES IN THE FOURTH QUARTER OR OVERTIME (REGULAR SEASON SINCE 1970)

Player	Team(s)	4th Qtr Game-Winning Drives
Peyton Manning	IND/DEN	54
Drew Brees	SD/NO	50
Dan Marino	Miami	47
Tom Brady	New Engla	nd45
		N43

### **COMEBACK KID**

### MOST WINS BY A QB AFTER TRAILING BY 10+ POINTS SINCE 2000 (INCLUDING PLAYOFFS)

Player	Wins
Tom Brady	32
Peyton Manning	
Drew Brees	23
Eli Manning	20
Ben Roethlisberger	19

### A WINNING COMPARISON

Tom Brady has won 30 postseason games in his career. Only four NFL franchises have won more playoff games in their history than Brady has in his career: New England (37), Pittsburgh (36), Dallas (35) and Green Bay (34).

### **RECORD AS A STARTER**

Overall	Reg. Season 219-64	<i>Playoffs</i> 30-10	<i>Total</i> 249-74
Home:	121-20	20-3	141-23
Road:	98-44	10-7*	108-51
By Total Yardage			
Less than 200:	41-18	4-1	45-19
200-299:	102-30	14-5	116-35
300 or more:	76-16	12-4	88-20
Other Records			
On Artificial Turf:	141-23	18-6	159-29
Temp Below 40:	44-7	16-2	60-9
Thanksgiving or later:	80-23	30-10	110-33
Leading at Halftime:	172-18	21-4	193-22
Leading after 3 Qtrs:	185-10	19-3	204-13
Overtime:	9-4	3-0	12-4
Passer rating >100.0:	123-9	15-1	138-10

\*-Includes nine Super Bowls at neutral sites

#### LATE-GAME WINNER

Brady now has eight career games in which he threw a game-winning touchdown pass in the final minute of the game to turn a Patriots deficit into a Patriots win.

#### at Chicago\*

The Patriots trailed 30-25 when Brady threw a 20-vard touchdown to David Patten with 21 seconds left to give the Patriots a 33-30 win. \*Champaign. III.

**11/3/03** at Denver W **30-26** The Patriots trailed 26-23 when Brady threw an 18-yard touchdown to David Givens with 30 seconds left to give the Patriots a 30-26 win.

**12/3/07 at Baltimore W 27-24** The Patriots trailed 24-20 when Brady threw an 8-yard touchdown to Jabar Gaffney with 44 seconds left to give the Patriots a 27-24 win.

### **09/14/09 vs. Buffalo W 25-24** The Patriots trailed 24-19 when Brady threw a 16-yard touchdown to

Ben Watson with 50 seconds left to give the Patriots a 25-24 win.

### vs. Dallas

The Patriots trailed 16-13 when Brady threw an 8-yard touchdown pass to Aaron Hernandez with 22 seconds left to give the Patriots a 20-16 win.

#### 10/13/13 vs. New Orleans

The Patriots trailed 27-23 when Brady threw a 17-yard touchdown pass to Kenbrell Thompkins with five seconds left to give the Patriots a 30-27 win.

### vs. Cleveland

The Patriots trailed 26-21 when Brady threw a 1-yard touchdown pass to Danny Amendola with 31 seconds left to give the Patriots a 27-26 win.

### vs. Houston

The Patriots trailed 33-28 and started a drive with 2:24 to play when Brady threw a 25-yard touchdown pass to WR Brandin Cooks with 23 seconds to play to give the Patriots the lead and then added a two-point play to Cooks for a 36-33 victory.

### STERLING CAREER RECORD

Tom Brady's career record is impressive no matter which division or conference foe he is facing:

Record vs.	. AFC East	86-21
Record vs.	rest of AFC	77-28
Record vs.	NFC	56-15

### WINNINGEST COACH/QB TANDEM

Bill Belichick and Tom Brady have the best winning percentage and most wins for a head coach/QB tandem since the 1970 merger.

### WINNINGEST COACH/QB TANDEMS SINCE 1970 (REGULAR SEASON ONLY - BY WINNING PERCENTAGE)

Quarterback/Head Coach	Team	W	L	T	Pct.
Tom Brady/Bill Belichick	NE	219	64	0	.774
Peyton Manning/Tony Dungy	IND	85	27	0	.759
Ken Stabler/John Madden	OAK	60	19	1	.756

### WINNINGEST COACH/QB TANDEMS SINCE 1970 (REGULAR SEASON ONLY - BY VICTORIES)

Quarterback/Head Coach	Team	W	L	<i>T</i>	Pct.
Tom Brady/Bill Belichick	NE	219	64	0	.774
Drew Brees/Sean Payton	NO	126	74	0	.630
Dan Marino/Don Shula	MIA	116	68	0	.630
Ben Roethlisberger/Mike Tomlin	PIT	115	60	1	.656
Terry Bradshaw/Chuck Noll	PIT	107	51	0	677

### MOST WINS BY A STARTING QB THROUGH 200 STARTS

Brady had 155 career regular-season wins in his first 200 regular-season starts (.775 win pct.). Peyton Manning is second with 136 victories in his first 200 starts.

Tom Brady	155
Peyton Manning	
Ben Roethlisberger	
Dan Marino	

WWW.PATRIOTS.COM **₩** @PATRIOTS



### NO PLACE LIKE HOME

Brady made his 100th career home start against Chicago on Oct. 26, 2014. The win over the Bears gave Brady an 87-13 home record in his first 100 home starts, the best in NFL history since the merger for a quarterback with at least 50 starts.

### BEST HOME REGULAR-SEASON STARTING RECORDS

(MINIMUM 40 STARTS)							
Player	Team	W	L	<b>T</b>	PCT.		
Tom Brady	New England	121	20	0	.858		
Terry Bradshaw	Pittsburgh	67	12	0	.848		
Roger Staubach	Dallas	49	10	0	.831		
John Elway	Denver	95	23	0	.805		
Aaron Rodgers	Green Bay	68	17	0	.800		
Danny White	Dallas	37	10	0	.787		
Russell Wilson	Seattle	48	16	0	.750		

### BEST HOME STARTING RECORDS (INCLUDING PLAYOFFS)

Player	Team	W	L	PCT.
Tom Brady	New England	141	23	.860
Terry Bradshaw	Pittsburgh	75	14	.843
John Elway	Denver	104	25	.806
Roger Staubach	Dallas	54	13	.806
Danny White	Dallas	41	11	.789
Russell Wilson	Seattle	53	16	.768

### BEST HOME REGULAR-SEASON RECORD

INTINST TOO STAKES								
Player	er Team W			PCT.				
Tom Brady	New England	87	13	.870				
Brett Favre	Green Bay	82	18	.820				
John Elway	Denver	77	23	.770				

### **HOME FIELD ADVANTAGE I**

Brady won his 100th regular-season game at Gillette Stadium on Dec. 24, 2017, when the Patriots beat Buffalo, 37-16. He is the only NFL quarterback with 100 wins in a stadium. He now has 115 wins at Gillette Stadium. John Elway is second with 95 wins at Mile High Stadium.

### HOME FIELD ADVANTAGE II

Brady is 84-10 overall at home in the regular season since 2007. That is equal to or more than the win total that seven teams have (home and away) combined during that span: Washington (83), Detroit (81), Tampa Bay (80), LA Rams (79), Oakland (77), Jacksonville (74) and Cleveland (61).

### HOME COOKIN'

Tom Brady is second behind Drew Brees for most career touchdown passes in a single stadium in NFL history.

Player	Team	Stadium TD Po	isses
Drew Brees	New Orleans	Mercedes-Benz Superdome	269
Tom Brady	New England	Gillette Stadium	258
Brett Favre	GR/MIN	Lambeau Field	214

### **ROAD WINNER**

The win over Denver on Nov. 12, 2017 was Brady's 86th career road victory, passing Peyton Manning for the most in NFL history. Brady now has 98 career road wins.

### TOM TERRIFIC IN DECEMBER

Brady is 63-16 (.797) in December, the second-highest winning percentage in December among quarterbacks in the Super Bowl era with at least 20 starts. Roger Staubach is first (17-3, .850). Brady's 63 December wins are the most in NFL history, followed by the 52 by Brett Favre and the 49 by Peyton Manning. Additionally, Brady is 34-5 all-time in December at Gillette Stadium.

### **UNDEFEATED AGAINST 5**

Brady is undefeated against five teams – Atlanta (5-0), Chicago (5-0), Dallas (5-0), Minnesota (5-0), and Tampa Bay (4-0). Brady is most successful against Buffalo, with a 32-3 career record and the non-divisional team he has beaten the most is Indianapolis (11-3).

### **BRADY BEATS BUFFALO**

Brady's 32 wins against Buffalo are most ever by a quarterback against a single team.

## MOST WINS BY A STARTING QUARTERBACK AGAINST AN OPPONENT (REGULAR SEASON ONLY)

	32 wins against Buffalo
Tom Brady	29 wins against N.Y. Jets
Brett Favre	26 wins against Detroit
Tom Brady	23 wins against Miami
Brett Favre	23 wins against Chicago
Ben Roethlisberger	23 wins against Cincinnati

### **MOST INTER-CONFERENCE WINS**

Tom Brady has the most wins in inter-conference games since 1970.

### **MOST INTER-CONFERENCE WINS SINCE 1970**

Tom Brady	56
Peyton Manning	46
Brett Favre	43
Ben Roethlisberger	38
Dan Marino	37

### **ALL-TIME LEADER IN TOTAL TDS**

Brady set the NFL record for all-time touchdown passes (including playoffs) with his three-touchdown performance at Miami (12/09/18). He is one of four quarterbacks with 500 career regular-season touchdown passes and has the most touchdown passes with one team.

## ALL-TIME TOUCHDOWN PASS LEADERS (INCLUDING PLAYOFFS)

			Total	Regular	
Player	Years	Team(s)	TD	Season	Playoffs
Tom Brady	2000-present	New England	614	541	73
Drew Brees	2001-present	SD/NO	580	547	33
Peyton Manning	1998-2015	IND/DEN	579	539	40
Brett Favre	1991-2010	ATL/GB/NYJ/MIN	552	508	44

## MOST TOUCHDOWN PASSES WITH ONE TEAM (INCLUDING PLAYOFFS)

			Iotai	regular		
Player	Years	Team(s)	TD	Season	Playoffs	
Tom Brady	2000-present	New England	614	541	73	
Drew Brees	2006-present	New Orleans	498	467	31	
Brett Favre	1992-2007	Green Bay	481	442	39	
Dan Marino	1983-99	Miami	452	420	32	
Peyton Manning	1998-2010	Indianapolis	428	399	29	

### MOST CAREER TOUCHDOWN PASSES (REGULAR SEASON ONLY)

547
541
539
508
420

### **70,000 YARDS**

Tom Brady moved past Peyton Manning for second place all-time in the win vs. N.Y. Giants (10/10).



Player		Passing Yards
1. Drew Brees	. SD/NO	77,416
2. Tom Brady	.New England	74,571
3. Peyton Manning	. IND/DEN	71,940
4. Brett Favre	. GB/NYJ/MIN	71,838
5. Dan Marino	. Miami	61,361
6. Philip Rivers	. SD/LAC	59,271
7. Eli Manning	N.Y. Giants	57,023
8 Ben Roethlisberger	Pittsburgh	56,545
9. John Elway	. Denver	51,475
10. Matt Ryan	. Atlanta	51,186

WWW.PATRIOTS.COM 49 @PATRIOTS

### **FIRST IN PASSING YARDS**

Brady became the all-time NFL leader in total passing yards (regular season and playoffs) in the victory at the New York Jets on Nov. 25, 2018.

## NFL ALL-TIME LEADERS FOR PASSING YARDS (INCLUDING PLAYOFFS)

Tom Brady	85.750
Drew Brees	
Peyton Manning	79,279
Brett Favre	

### **FIRST IN TOTAL YARDS**

Brady sits first all-time in NFL history in the category of combined passing, rushing and receiving yards in the regular season and playoffs.

## NFL ALL-TIME LEADERS FOR TOTAL YARDS (INCLUDING PLAYOFFS)

Tom Brady	86,988
Drew Brees	83,043
Peyton Manning	79,978
Brett Favre	79,602
Dan Marino	65.953

### **FIFTH-HIGHEST QB RATING**

Brady owns the fifth-highest QB rating in NFL history.

### **HIGHEST QB RATING IN NFL HISTORY**

Player	Team(s)	Years	Rating
Aaron Rodgers	Green Bay	2005-19	102.4
Russell Wilson	Seattle	2012-19	101.2
Drew Brees	SD/NO	2001-19	98.4
Tony Romo	Dallas	2004-16	97.1
Tom Brady	New England	2000-19	97.0
Steve Young	TB/SF	1985-99	96.8
Kirk Cousins	WAS/MIN	2012-19	96.8
Peyton Manning	IND/DEN	1998-2015	96.5

### **BRADY 300-YARD GAMES**

Brady has 92 NFL games with 300 or more yards passing and the Patriots are 76-16 in those games. He is the third player to reach 90 career 300-yard passing games.

### **NFL QUARTERBACK 300-YARD PASSING GAMES**

Drew Brees	120
Peyton Manning	93
Tom Brady	92
Philip Rivers	70
Dan Marino	63
Matt Rvan	63

Brady had a career-best 11 300-yard games in 2011, tied for third-most in NFL history behind Drew Brees (13 in 2011) and Peyton Manning (12 in 2013).

### **SECOND IN COMPLETIONS**

Brady is second all-time with 6,377 pass completions.

## MOST PASS COMPLETIONS IN NFL HISTORY (REGULAR SEASON)

Drew Brees	6,867
Tom Brady	6,377
Brett Favre	6,300
Peyton Manning	6,125
Dan Marino	4,967

### **MOST 20-TD PASS SEASONS**

Brady passed Peyton Manning (16) in 2019 for the most seasons with at least 20 touchdown passes in NFL history with 17.

### **MOST 20-TD PASS SEASONS**

Player	20-TD Pass Seasons
Tom Brady	17
Peyton Manning	16
Drew Brees	16

### **SEVEN 30-TD SEASONS**

Brady has logged seven 30-touchdown seasons. The only other Patriots quarterback to have a 30-touchdown season is Vito "Babe" Parilli in 1964 when he led the AFL with 31. Brady is one of four quarterbacks in NFL history to have 30 or more touchdown passes in at least seven seasons and one of six quarterbacks in NFL history with three or more straight seasons with 30 or more touchdowns.

### MOST SEASONS WITH 30+ TOUCHDOWN PASSES

Player	30-TD Seasons
Drew Brees	10
Brett Favre	
Peyton Manning	9
Tom Brady	
Aaron Rodgers	6
Philip Rivers	6
Dan Marino	4
Tony Romo	

### CONSECUTIVE 30 TOUCHDOWN SEASONS

Player Consec	:. 30-TD Seasons
Drew Brees	9 (2008-16)
Brett Favre	5 (1994-98)
Peyton Manning.	5 (2009-10, 12-14)
Taran Davida	
iom Brady	3 (2010-12)
Dan Marino	3 <b>(2010-12)</b> 3 (1984-86) 3 (2014-16)

### **ECLIPSING 3K**

Brady reached 3,000 passing yards for the 17th time in 2019.

### **MOST 3,000-YARD SEASONS**

Brett Favre	. 18
Tom Brady	.17
Drew Brees	16
Peyton Manning	16
Eli Manning	14
Philip Rivers	14
Dan Marino	13
Ben Roethlisberger	13

### 4,000-YARD SEASONS

Brady reached 4,000 yards passing for the 11th time in 2019 after finishing with 4,057 yards.

### **ALL-TIME 4,000-YARD PASSING SEASONS**

Peyton Manning	14
Drew Brees	12
Tom Brady	11
Philip Rivers	11
Matt Ryan	9

### PATRIOTS TOP PASSING YARD SEASONS

Player	Year	Yards
Tom Brady	2011	5,235
Tom Brady	2012	4,827
Tom Brady	2007	4,806
Tom Brady	2015	4,770
Tom Brady	2017	4,577
Drew Bledsoe	1994	4,555
Tom Brady	2009	4,398
Tom Brady	2018	4,355
Tom Brady	2013	4,343
Tom Brady	2005	4,110
Tom Brady	2014	4,109
Drew Bledsoe		

### **A GOOD RATIO**

Brady ranks first in touchdown-to-interception ratio among quarter-backs with 400 career touchdown passes. He ranks third in TD-to-INT ratio overall, behind only Aaron Rodgers (4.33) and Russell Wilson (3.34).

### BRADY TOPS 400 CLUB IN TD/INT RATIO (NFL ALL-TIME RANK IN PARENTHESES)

Player	Touchdowns	Interceptions	Ratio
Tom Brady	541 (2)	178 (41T)	3.02 (3)
Peyton Manning	539 (3)	251 (9)	2.15 (11)
Drew Brees	547 (1)	237 (15)	2.31 (6)
Dan Marino	420 (5)	252 (8)	1.67 (28)
Brett Favre	508 (4)	336 (1)	1.51 (36)

### **ELITE COMPANY**

Brady (283 regular-season starts and 40 playoff starts) and Pro Football Hall of Famer Jerry Rice (284 regular-season starts and 29 playoff starts) are the only NFL players with at least 200 regular-season starts and at least 25 playoff starts.

### **MOST STARTS UNDER ONE HC**

Brady made his 185th career regular-season start at Carolina on Nov. 18, 2013, all under Bill Belichick. It is the most starts by a quarterback under one head coach in NFL history. Brady passed Dan Marino, who had 184 career starts under Don Shula. Brady now has 283 career starts under Belichick.

### FRANCHISE ALL-TIME LEADING PASSER

		ATT	COMP	YDS
Tom Brady	2000-19	9,988	6,377	74,571
Drew Bledsoe	1993-01	4,518	2,544	29,657
Steve Grogan	1975-90	3.593	1,879	26,886

### MOST GAMES & STARTS IN PATRIOTS HISTORY

In a win over the New York Jets on Oct. 16, 2014, Brady joined Bruce Armstrong and Julius Adams as the third player in franchise history to play in 200 regular-season games for the Patriots. Brady then passed Bruce Armstrong in a win at Dallas (10/11/15) with his 213th game played in a Patriots uniform. Stephen Gostkowski has also crossed the 200-game threshold, appearing in 204 games as a Patriot.

Player	Games
Tom Brady	285
Bruce Armstrong	212
Julius Adams	206
Stephen Gostkowski	204

### **SECOND-MOST STARTS AT QB**

Brady passed Peyton Manning in 2018 for the second-most starts among all NFL quarterbacks.

### MOST STARTS BY AN NFL QUARTERBACK

Player	Team(s)	Starts
Brett Favre	GB/NYJ/MIN	298
Tom Brady	New England	283
Drew Brees	SD/NO	274
Peyton Manning	IND/DEN	265
Dan Marino	Miami	240
Fran Tarkenton	MIN/NYG	239
Eli Manning	N.Y. Giants	234
John Elway	Denver	231
Philip Rivers	LA Chargers	224
Ben Roethlisberger	Pittsburgh	216
Vinny Testaverde	TB/CLE/BAL/DAL/CAR	214
Warren Moon	HOU/MIN/SEA/KC	203

### **300 CLUB**

Brady played in his 300th game overall vs. Tennessee (11/11/18), joining Brett Favre (326) as the only other quarterback to appear in 300 career games.

## MOST GAMES PLAYED BY AN NFL QUARTERBACK (INCLUDING PLAYOFFS)

Player	Team(s)	Games
-	* *	
Brett Favre	GB/NYJ/MIN	326
Tom Brady	New England	325
•	IND/DEN	
,	SD/NO	

### PLAYER OF THE WEEK HONORS

Brady has earned an NFL-record 30 Player of the Week honors over the course of his career. He has won at least three POW awards in one season five times (2007, 09, 11, 12 and 17). Brady has also been named Offensive Player of the Month 10 times, also the most in NFL history. Peyton Manning is second with eight.

### **CAREER PLAYER OF THE WEEK AWARDS**

Player	Years	Team(s)	<b>POW Awards</b>
Tom Brady	2000-18	New England	30
Peyton Manning	1998-2015	IND/DEN	27
Dan Marino	1983-1999	Miami	18
Brett Favre	1991-2010	GB/NYJ/MIN	16
John Elway	1983-1998	Denver	15

### **6 TD PERFORMANCES**

Brady has thrown six touchdown passes in a game twice, one of nine NFL players to have done so. Brady threw six touchdowns at Miami (10/21/07) and vs. Tennessee (10/18/09).

### **NFL PLAYERS WITH AT LEAST TWO 6+TD GAMES**

Player	Team(s)	6+ TD Games
Peyton Manning	IND/DEN	3 (one 7-TD and two 6-TD games)
George Blanda	Houston	two 7-TD games
Y.A. Tittle	N.Y. Giants	2 (one 7-TD and one 6-TD game)
Drew Brees	New Orleans	2 (one 7-TD and one 6-TD game)
Tom Brady	New England	2
Charley Johnson	St. Louis Cardinals	2
Ben Roethlisberger	Pittsburgh	2
Aaron Rodgers	Green Bay	2
Patrick Mahomes	Kansas City	2

### **MOST 5-TD PERFORMANCES**

Tom Brady is tied for third in NFL history with six games of five or more touchdown passes.

### MOST CAREER GAMES WITH FIVE TOUCHDOWN PASSES

Player	Team(s)	5-TD Games
Drew Brees	SD/NO	11
Peyton Manning	IND/DEN	9
Tom Brady	. New England	ł6
Dan Marino	Miami	6
Ben Roethlisberger	Pittsburgh	6

### FINDING THE OPEN RECEIVER

Tom Brady completed a pass to 10 different receivers in the win at Philadelphia (11/17). It marked the 11th time that he has done so in a game. He has now completed a pass to 17 different receivers in 2019, the most in a single season in his career. He completed a pass to 16 different receivers in 2003 and 2005.

### **29 CAREER 4-TD GAMES**

Brady has thrown four or more touchdowns 29 times - 23 four-touchdown games, four five-touchdown games and two six-touchdown games. The Patriots are 28-1 when Brady throws four or more touchdown passes.

### **MOST GAMES WITH 4+ TOUCHDOWN PASSES**

Player		4+ TD Games
Drew Brees	SD/NO	36
Peyton Manning	IND/DEN	35
Tom Brady	New England	29
Brett Favre		
Aaron Rodgers	Green Bay	23

### **MOST GAMES WITH 4+ TDS AND NO INTERCEPTIONS**

Player	Team(s)	Games
Drew Brees	SD/NO	25
Tom Brady	New England	23
	IND/DEN	
	Green Bay	

### **300 YARDS, 4 TDS & 0 INTS**

Brady had his 15th NFL game with 300 yards, four touchdowns and no interceptions vs. Houston (09/24/17), second in NFL history to the 22 such games by Drew Brees.

### **3 TD & 0 INTS**

Brady has 58 games with at least three touchdowns and no interceptions. The Patriots are 55-3 (.948) in such games.

### MOST GAMES WITH THREE TDS & ZERO INTS IN NFL HISTORY

Player	Team(s)	Games with 3+ TD/0 INT
Tom Brady	New England	58
Drew Brees	SD/NO	53
Peyton Manning	IND/DEN	51

### **AIRING IT OUT**

### BEST NFL RECORDS FOR A QB WITH 50 OR MORE PASS ATTEMPTS (INCLUDING PLAYOFFS)

Player	Team(s)	Record
Tom Brady	New England	<b>Record</b> 19-9 (6-2 in postseason)
Dan Marino	Miami	5-11
Drew Brees	SD/NO	4-15
Peyton Manning	IND/DEN	4-13

### **SECOND FOR ATTEMPTS BETWEEN INTS**

Brady attempted 358 consecutive regular-season passes without an interception, a streak spanning from Oct. 17, 2010-Sept. 11, 2011. Brady eclipsed Bernie Kosar's record, on Dec. 26, 2010, at Buffalo. The record was broken by Aaron Rodgers in 2018.

### MOST CONSECUTIVE PASS ATTEMPTS WITHOUT AN INTERCEPTION

Player	Team	Season(s)	Att
Aaron Rodgers	Green Bay	2018	402
Tom Brady	New England	2010-11	358
Alex Smith	Kansas Čity	2015	312
Bernie Kosar	Cleveland	1990-91	308
Drew Brees	New Orleans	2015-16	305

### **TOWERING TD PASSES**

Brady has thrown 44 touchdown passes of 50-plus yards, tied for fourth-most in NFL history.

### **MOST TD PASSES OF 50-PLUS YARDS**

Player	Team(s)	50+ Yard TD Passes
Johnny Unitas	. Baltimore	51
John Hadl	. SD/LAR/GB/HOU	46
Peyton Manning	. IND/DEN	46
		44
	. MIN/NYĞ	
Drew Brees	. SD/NO	44
Brett Favre	GB/NYJ/MIN	43

### 77 DIFFERENT TARGETS

In a 2018 win over Indianapolis (10/4/18), Brady moved past Vinny Testaverde for the most touchdown targets by a quarterback in NFL history and now has 77 different touchdown targets.

#### MOST TOUCHDOWN TARGETS BY AN NFL QUARTERBACK

<b>Quarterback</b> Tom Brady	<i>Team(s)</i> New England	
	TB/CLE/BAL/DAL/CAR	
	SF/DEN/TB/KC/ATL	
Brett Favre	GB/NYJ/MIN	61

### **40 YEAR-OLD QBS IN REGULAR SEASON**

Brady is one of 14 quarterbacks since the 1970 merger to start an NFL game past the age of 40. The oldest player to attempt a pass in a game was George Blanda at age 48 as a member of the Oakland Raiders in the final game of his career on Dec. 21, 1975. Blanda finished with one completion on three attempts for 11 yards. Brady is the fourth Patriots player to play at 40 or older, joining Doug Flutie (43 in 2005), Vinny Testaverde (43 in 2006) and Junior Seau (40 in 2009).

### **40 YEAR OLDS TO START AT QB SINCE 1970**

Player/Team	Age at Last Start	Date of Last Start
Steve DeBerg/ATL	44 years, 9 mos.	10/25/1998 at NYJ
Warren Moon/KC	44 years, 0 mos.	11/26/2000 at SD
Vinny Testaverde/CAR	44 years, 0 mos.	12/9/2007 at JAX
Tom Brady/NE	42 years, 5 mos.	12/29/2019 vs. MIA
Doug Flutie/SD	42 years, 2 mos.	01/02/2005 vs. KC
Earl Morrall/MIA	41 years, 6 mos.	12/01/1975 vs. NE
Brett Favre/MIN	41 years, 2 mos.	12/20/2010 vs. CHI
Drew Brees/NO	40 years, 11 mos.	12/29/2019 at CAR
Len Dawson/KC	40 years, 5 mos.	12/07/1975 vs. SD
Vince Evans/OAK	40 years, 5 mos.	12/03/1995 vs. KC
Johnny Unitas/SD	40 years, 5 mos.	10/07/1973 at PIT
Matt Hasselbeck/IND	40 years, 3 mos.	12/27/2015 at MIA
Sonny Jurgensen/WAS	40 years, 3 mos.	12/15/1974 vs. CHI
Brad Johnson/DAL	40 years, 1 mos.	11/02/2008 at NYG

### STARTING QUARTERBACKS AT AGE 40-OR-OLDER NFL HISTORY

<i>Player</i> Tom Brady	<i>W-L</i> 36-12	<b>TD-INT</b> 85-27	<b>Rating</b> 96.0
Brett Favre	13-12	36-25	90.2
Warren Moon	11-14	37-25	80.4
Vinny Testaverde	8-17	24-32	72.3
Drew Brees	8-3	27-4	116.3
Matt Hasselbeck	5-3	9-5	84.0
Doug Flutie	3-3	10-4	80.4
Sonny Jurgensen	3-1	11-5	94.5
Charlie Conerly	2-1	7-6	61.8
Earl Morrall	2-0	6-6	74.2
Len Dawson	1-4	5-4	90.0
Vince Evans	1-2	6-8	71.5
Brad Johnson	1-2	2-5	50.5
Johnny Unitas	1-3	3-7	40.0
Steve DeBerg	0-1	3-1	80.4

Brady led the Patriots to their ninth win of the season in the victory over Miami on Nov. 26, 2017, the most ever by a 40-year-old quarterback in the Super Bowl era. He had 11 wins in 2019. Brady has the most TDs in a season by a 40-year-old QB with 32 in 2017 and 29 in 2018. Brady also led the NFL with 4,577 yards passing in 2017 to become the oldest quarterback to lead the NFL in passing.

### **MOST PASSING YARDS BY A PLAYER AT AGE 40**

Player	Year	Yards
Tom Brady	2017	4,577
Tom Brady		
Tom Brady	2019	4,057
Warren Moon	1997	3,678
Vinny Testaverde	2004	3,532

### **STATS BY AGE**

In 20's: 96 GP, 70-24, 61.9 comp %, 21,564 yards, 147 TDs, 78 INT, 1.88 TD/INT ratio In 30's: 141 GP, 113-28, 64.9 comp %, 40,018 yards, 309 TDs, 74 INT, 4.18 TD/INT ratio In 40's: 48 GP, 36-12, 64.2 comp %, 12,989yards, 85 TDs, 27 INT, 3.15 TD/INT ratio

### **MISTAKE-FREE FOOTBALL**

Brady set an NFL record from 2010-11 with 11 consecutive starts without throwing an interception. He went 358 consecutive pass attempts without throwing a pick.

### BRADY'S MOST CONSECUTIVE STARTS WITHOUT AN INT.

Player	Consec. Starts Without an INT	Dates
Tom Brady	11	10/24/10-01/02/11
Tom Brady	6	12/18/16-10/05/17

### BRADY'S CONSECUTIVE PASSES WITHOUT AN INTERCEPTION

Player	Consec. Passes Without an INT	Dates
Tom Brady	358	10/17/10-09/12/11
Tom Brady	264	12/12/16-10/05/17
Tom Brady	201	10/14/12-12/02/12
Tom Brady	196	12/21/14-10/18/15
Tom Brady	190	09/16/12-10/14/12

### ANOTHER MILESTONE FOR BRADY

Brady reached 1,000 yards rushing in his 265th game vs. Minnesota on Dec. 2, 2018, the most games in NFL history that it has taken a player to reach the milestone. Before Brady, Y.A. Tittle held the record with 1,000 yards rushing in his 161st NFL game. Tittle finished his NFL career with 999 yards rushing.

#### PATRIOTS QB LEADING RUSHERS

Steve Grogan	2,176
Tom Brady	1,037
Babe Parilli	949

### THE BRADY SIX

Brady was the seventh quarterback selected in the 2000 NFL Draft.

### **QUARTERBACKS TAKEN IN THE 2000 NFL DRAFT**

Rd	Pick	Player	Taken By
1	18	Chad Pennington	N.Y. Jets
3	65	Giovanni Carmazzi	San Francisco
3	75	Chris Redman	Baltimore
5	163	Tee Martin	Pittsburgh
6	168	Marc Bulger	New Orleans
6	183	Spergon Wynn	Cleveland
6	199	Tom Brady	New England

### **BRADY SINGLE-SEASON NOTES**

### **BRADY HAD LOW INT PCT.**

Brady threw two interceptions in 432 pass attempts in 2016 for an interception rate of 0.46, fifth-best in a single season. QB Brian Hoyer set the NFL record in 2016 with Chicago by attempting 200 passes without an interception.

## NFL INTERCEPTION PERCENTAGE (MINIMUM 150 ATTEMPTS)

Player	Team	Year	ATT-INT	Int. Pct.	
Brian Hoyer	Chicago	2016	200-0	0.00	
Aaron Rodgers	Green Bay	2018	597-2	0.30	
Damon Huard	Kansas City	2006	244-1	0.41	
Josh McCown	Chicago	2013	224-1	0.45	
Tom Brady	New England	2016	432-2	0.46	
David Garrard	Jacksonville	2005	168-1	0.60	
Nick Foles	Philadelphia	2013	317-2	0.63	
Joe Ferguson	Buffalo	1976	151-1	0.66	
Sam Bradford	Minnesota	2016	519-4	0.77	
Tom Brady	New England	2010	492-4	0.81	
Dak Prescott	Dallas	2016	459-4	0.87	
Steve DeBerg	Kansas City	1990	444-4	0.90	
Sam Bradford	Minnesota	2016	552-5	0.90	

#### 50 TD PASSES

Brady threw a then NFL-record 50 touchdown passes in 2007.

### QUARTERBACKS WITH 45 OR MORE TOUCHDOWN PASSES IN A SEASON

Player	Team	Year	<b>TD Passes</b>
Peyton Manning	Denver	2013	55
Patrick Mahomes	Kansas City	2018	50
Tom Brady	New England	2007	50
Peyton Manning	Indianapolis	2004	49
Dan Marino	Miami	1984	48
Drew Brees	New Orleans	2011	46
Aaron Rodgers	Green Bay	2011	45

#### SINGLE SEASON PASSING LEADERS

Brady owns 10 of the 12 4,000-yard passing seasons in Patriots history.

### PATRIOTS TOP PASSING YARDS/SEASON

Player	Year	Yards
Tom Brady	2011	5,235
Tom Brady	2012	4,827
Tom Brady	2007	4,806
Tom Brady	2015	4,770
•	2017	
•	1994	·
Tom Brady	2009	4,398
Tom Brady	2018	4,355
•	2013	
•	2005	
•	2014	
•	1996	

### PASSING-YARD PACE

Brady owns one of the 12 5,000-yard passing seasons in NFL history.

### **MOST PASSING YARDS IN A SEASON**

Player	Team	Year	Yards
Peyton Manning	Denver	2013	5,477
Drew Brees	New Orleans	2011	5,476
Tom Brady	New England	2011	5,235
Drew Brees	New Orleans	2016	5,208
Drew Brees	New Orleans	2012	5,177
Drew Brees	New Orleans	2013	5,162
Ben Roethlisberger	Pittsburgh	2018	5,129
Patrick Mahomes	Kansas City	2018	5,097
Dan Marino	Miami	1984	5,084
Drew Brees	New Orleans	2008	5,069
Matthew Stafford	Detroit	2011	5,038
Jameis Winston	Tampa Bay	2019	5,109

### **CAREER HIGH COMPLETIONS**

Brady threw for a career-high 402 completions in 2015. His previous best was 401 completions in 2011 and 2012. Brady (3) joined Drew Brees (9), Matt Ryan (5) and Peyton Manning (3) for the most seasons with 400 completions.

### BEST TD/INT RATIO IN NFL HISTORY

Brady threw 28 touchdown passes and just two interceptions in 2016 for an NFL-best single-season TD/INT ratio of 14.0.

### BEST SINGLE-SEASON TD/INT RATIO IN NFL HISTORY (MINIMUM OF 20 TD PASSES)

(1411	(MINIMONIOF 20 1D PASSES)						
Player	Team	Year	TD/INT	Ratio			
Tom Brady	New England	2016	28/2	14.00			
Nick Foles	Philadelphia	2013	27/2	13.50			
Aaron Rodgers	Green Bay	2018	25/2	12.50			
Tom Brady	New England	2010	36/4	9.00			
Aaron Rodgers	Green Bay	2014	38/5	7.60			
Aaron Rodgers	Green Bay	2011	45/6	7.50			
Drew Brees	New Orleans	2019	27/4	6.75			
Aaron Rodgers	Green Bay	2019	26/4	6.50			
Tom Brady	New England	2007	50/8	6.25			

### **BRADY SINGLE GAME NOTES**

### 300 IN A HALF

Brady had his fifth 300-yard half and his second 300-yard first half after throwing for 302 yards in the first half at New Orleans (09/17/17).

Yards	Game	Half
367	vs. San Francisco (12-16-12)	2nd half
345	vs. Tennessee (10-18-09)	1st half
323	vs. Cleveland (12-08-13)	2nd half
306	at Miami (9-12-11)	2nd half
302	at New Orleans (9-17-17)	1st half

### **SINGLE-GAME RECORDS**

Tom Brady owns the top-five single-game passing yardage performances in New England Patriots history.

### MOST PASSING YARDS IN A GAME IN PATRIOTS HISTORY

Player	Date	Opp	Att	Cmp	Yds	TD	Int
Tom Brady	09/12/11	MIA	48	32	517	4	1
Tom Brady	09/20/15	BUF	59	38	466	3	0
Tom Brady	09/17/17	NO	39	30	447	3	0
Tom Brady	12/16/12	SF	65	36	443	1	2
Tom Brady	11/03/13	PIT	33	23	432	4	0
Drew Bledsoe	11/13/94	MIN	70	45	426	3	0
Drew Bledsoe	11/23/98	MIA	54	28	423	2	2
Tom Brady	09/18/11	SD	40	31	423	3	0

### SPREADING THE WEALTH

Brady has completed passes to 10 different receivers 11 times in his career, most recently in a win at Philadelphia (11/17/19).

### **BRADY HANGS 50**

Brady and the Patriots knocked off Jacksonville, 51-17, on Sept. 27, 2015, the eighth time New England has scored at least 50 points in a game started by Brady and the most by a quarterback in NFL history. Pro Football Hall of Famer Len Dawson (6) is second. Brady's eight 50-point games are more than 20 current teams have in their entire franchise history.

Date	Opponent	Score
10/28/07	vs. Washington	52-7
11/18/07	at Buffalo	56-10
10/18/09	vs. Tennessee	59-0
09/30/12	at Buffalo	52-28
11/18/12	vs. Indianapolis	59-24
11/03/13	vs. Pittsburgh	55-31
10/26/14	vs. Chicago	51-23
09/27/15	vs. Jacksonville	51-17

### BRADY THE PASS CATCHER

Brady caught a 6-yard pass from WR Julian Edelman vs. Tennessee (11/11/18), joining WR Jerry Rice as the only player 41 years and older in NFL history with a reception.

### **50-YARD DOUBLE DOWN**

Brady has thrown at least two 50-yard passes in the same game 12 times in his career. His career best came in 2009 with three 50-yard strikes in one game.

### **BRADY'S GAMES WITH AT LEAST TWO 50-YARD PASSES**

#### 10/9/05 @ ATLANTA

55t (3Q) Bethel Johnson 51 (1Q) Deion Branch

### 1/14/06 @ DENVER AFC DIVISIONAL PLAYOFF ROUND

73 (4Q) Deion Branch 51 (2Q) Andre' Davis

### 12/9/07 VS. PITTSBURGH

63t (2Q) Randy Moss 56t (3Q) Jabar Gaffney >flea-flicker w/R. Moss

### 11/15/09 @ INDIANAPOLIS

### 12/06/09 @ MIAMI

58t (1Q) Randy Moss 58 (2Q) Wes Welker

### 11/22/12 @ NY JETS

81t (4Q) Aaron Dobson

### 11/15/15 @ NEW YORK GIANTS

54 (4Q) Brandon LaFell

79t (4Q) Chris Hogan

### 11/19/17 @ OAKLAND



### **TOPS IN POSTSEASON STATS LISTS**

Tom Brady owns many NFL postseason records, including touchdowns passes (73), passing yards (11,179), completions (1,005), wins (30) and 300-yard games (16).

### **NFL ALL-TIME LEADERS: POSTSEASON TOUCHDOWN PASSES**

Player	Team(s)	TDs
Tom Brady	New England	73
Joe Montana	SF/KC	45
Brett Favre	GB/MIN	44
Peyton Manning	IND/DEN	40
Aaron Rodgers	Green Bay	36
Drew Brees	SD/NO	33
Dan Marino	Miami	32

#### NFL ALL-TIME LEADERS: POSTSEASON TD PASSES, SINGLE GAME

Player	Team	Game	<b>TD</b> s
Tom Brady	. NE	AFC-D: NE vs. DEN (01/14/12)	6
Daryle Lamonica	OAK	AFC-D: OAK vs. HOU (12/21/69).	6
Steve Young	SF	SB: SF vs. SD (01/30/95)	6

### NFL ALL-TIME LEADERS: POSTSEASON COMP. PCT., SINGLE GAME

Player	Team	Game	Comp PCT.
Tom Brady	NE	AFC-D: NE vs. JAX (01/12/08)	92.9 (26-28)
Phil Simms	NYG	SB: NYG vs. DEN, (01/26/87)	88.0 (22-25)
Kurt Warner	ARZ	NFC-WC: ARI vs. (02/01/09)	87.9 (29-33)

### **NFL ALL-TIME LEADERS: POSTSEASON PASSING YARDS**

Player	Team(s)	YDs
Tom Brady	New England	11,179
Peyton Manning	IND/DEN	7,339
Brett Favre	GB/MIN	5,855
Joe Montana	SF/KC	5,772
Ben Roethlisberger	Pittsburgh	5,256

### **NFL ALL-TIME LEADERS: POSTSEASON COMPLETIONS**

Player Tom Brady	• •	Completions 1,005
Peyton Manning	IND/DEN	649
Brett Favre	GB/MIN	481
Joe Montana	SF/KC	460

### **MOST 300-YARD PASSING GAMES, POSTSEASON HISTORY**

Player	Team(s)	300-Yd Games
Tom Brady	New England	16
Peyton Manning	IND/DEN	9
Drew Brees	SD/NO	8
Aaron Rodgers	Green Bay	6
Joe Montana	SF/KC	6
Kurt Warner	STL/ARZ	6
Dan Fouts	San Diego	5
Ben Roethlisberger	r Pittsburgh	5

## NFL ALL-TIME LEADERS: POSTSEASON TD PASSES, CONSECUTIVE GAMES

Player	Team(s)	Games
Brett Favre	GB/MIN	20 (1995-2009)
Tom Brady	New England	18 (2001-11)
Drew Brees	SD/NO 1	5 (2005-present)

### **QBS WITH MORE THAN THREE SUPER BOWL VICTORIES**

Player	Team	Wins
Tom Brady	New England	6
Terry Bradshaw	Pittsburgh	4
Joe Montana	San Francisco	4

### **PLAYERS WITH MULTIPLE SUPER BOWL MVP AWARDS**

Player	Team	<b>MVP</b> s
Tom Brady	New England	4
Joe Montana	San Francisco	3
Terry Bradshaw	Pittsburgh	2
Bart Starr	Green Bay	2
Eli Manning	N.Y. Giants	2

### **BRADY HAS MOST PLAYOFF WINS**

Tom Brady is the winningest quarterback in NFL playoff history among signal callers who have made at least 10 starts. For perspective, Pittsburgh (36), Dallas (35), Green Bay (34) and San Fransisco (31), are the only other NFL teams that have more playoff wins than Brady in their franchises' histories.

#### MOST PLAYOFF WINS BY STARTING QB IN NFL HISTORY

Player Tom Bradv	<b>Team(s)</b> New England	<b>Playoff Wins</b>
	SF/KC	
Terry Bradshaw	Pittsburgh	14
	Denver	
	IND/DEN	

### HIGHEST PLAYOFF WIN PCT. BY STARTING QB IN NFL HISTORY (MINIMUM 10 STARTS)

Player	Team(s)	W	L	PCT.
Bart Starr	Green Bay	9	1	.900
Jim Plunkett	OAK/L.A. Raiders	8	2	.800
Tom Brady	New England	30	10	.750
Terry Bradshaw	Pittsburgh	14	5	.737
Troy Aikman	Dallas	11	4	.733
Joe Montana	SF/KC	16	7	.696
Kurt Warner	STL/ARZ	9	4	.692

#### MOST PLAYOFF STARTS BY A QUARTERBACK IN NFL HISTORY

Player	Team(s)	Starts
Tom Brady	New England	40
Peyton Manning	IND/DEN	27
Brett Favre	GB/MIN	24
Joe Montana	SF/KC	23
John Elway	Denver	21
Ben Roethlisberger	Pittsburgh	21

### **BRADY IN THE SUPER BOWL**

Brady is the all-time leader in Super Bowl passing yards (2,576), completions (256), pass attempts (392) and touchdowns (18). Brady's start in Super Bowl LIII was his NFL-record ninth Super Bowl start, the most among all NFL players.

### SUPER BOWL PASSING YARDS

Player	ATT	CMP	Yards
Tom Brady	392	256	2,838
Kurt Warner	132	83	1,156
Joe Montana	122	83	1,142
John Elway	152	76	1,128
Peyton Manning	155	103	1,001
Terry Bradshaw	84	49	932

### **SUPER BOWL PASSING TOUCHDOWNS**

Player		TDs
Tom Brady	9	18
Joe Montana	4	11
Terry Bradshaw.	4	9
	4	
	3	
Steve Young	2	6

### SUPER BOWL STARTS BY A QUARTERBACK

<b>Starting QB</b> Tom Brady	Team(s) NE	<b>Starts</b> 9	Appearances XXXVI, XXXVIII, XXXIX, XLII, XLVI, XLIX, LI, LII, LIII
John Elway	DEN	5	XXI, XXII, XXIV, XXXII, XXXIII
Terry Bradshaw	PIT	4	IX, X, XIII, XIV
Jim Kelly	BUF	4	XXV, XXVI, XXVII, XXVIII
Peyton Manning	IND/DEN	4	XLI, XLIV, XLVIII, 50
Joe Montana	SF	4	XVI, XIX, XXIII, XXIV
Roger Staubach	DAL	4	VI, X, XII, XIII

### BRADY SETS MARK FOR MOST SB WINS BY A PLAYER

Brady has won six Super Bowls, breaking a tie with Hall of Fame DL Charles Haley (5) as the only NFL player to play on six Super Bowl winning teams. Haley won two with San Francisco and three with Dallas. Bart Starr is the only other NFL quarterback with five NFL championships (three NFL Championships and two Super Bowls).

### **CONFERENCE KING**

The 2018 AFC Championship was Tom Brady's ninth conference title, the most conference titles for a quarterback in NFL history during the Super Bowl Era (since 1966). In Super Bowl LIII, Brady started in his ninth Super Bowl, while no other team has ever played in more than eight.

### MOST CONFERENCE CHAMPIONSHIPS BY A STARTING QUARTERBACK IN SUPER BOWL ERA

STARTING QB Tom Brady	<b>TEAM(S)</b> New England	# 9	<b>SEASONS</b> 2001, 03-04, 07, 11, 14, 16-18	SUPER BOWL APPEARANCES XXXVI, XXXVIII, XXXIX, XLII, XLVI, XLIX, LI, LII, LIII
John Elway	Denver	5	1986, 87, 89, 97-98	XXI, XXII, XXIV, XXXII, XXXIII
Terry Bradshaw	Pittsburgh	4	1974-75, 78-79	IX, X, XIII, XIV
Jim Kelly	Buffalo	4	1990-93	XXV, XXVI, XXVII, XXVIII
Joe Montana	San Francisco	4	1981, 84, 88-89	XVI, XIX, XXIII, XXIV
Roger Staubach	Dallas	4	1971, 75, 77-78	VI, X, XII, XIII
Peyton Manning	IND/DEN	4	2006, 09, 13, 15	XLI, XLIV, XLVIII, 50
Troy Aikman	Dallas	3	1992-93, 95	XXXVII, XXXVIII, XXX
Bob Griese	Miami	3	1971-73	VI, VII, VIII
Ben Roethlisberger	Pittsburgh	3	2005, 08, 10	XL, XLIII, XLV
Fran Tarkenton	Minnesota	3	1973-74, 76	VII, IX, XI
Kurt Warner	STL/ARZ	3	1999, 2001, 08	XXXIV, XXXVI, XLIII

### **SUPER COMBINATION**

New England head coach Bill Belichick and quarterback Tom Brady won their ninth conference championship together in 2018. Three other coach/quarterback duos have qualified for four Super Bowls - Dallas' Tom Landry and Roger Staubach; Buffalo's Marv Levy and Jim Kelly; and Pittsburgh's Chuck Noll and Terry Bradshaw.

## MOST CONFERENCE CHAMPIONSHIPS BY A HEAD COACH-QUARTERBACK TANDEM

Quarterback	<b>Head Coach</b>	Team	Conf. Titles	SB Wins
Tom Brady	Bill Belichick	New England	i 9	6
Terry Bradshaw	Chuck Noll	Pittsburgh	4	4
Roger Staubach	Tom Landry	Dallas	4	2
Jim Kelly	Mary Levy	Buffalo	4	0

### **DIVISION TITLES**

Tom Brady added to his NFL record with his 17th division championship in 2019. Peyton Manning has the second-most with 12 division titles.

**17** 

Quarterback	Division Titles
Tom Brady	17
Peyton Manning	12
Joe Montana	9
Brett Favre	8
Terry Bradshaw	7
John Elway	7

### **MOST CONSECUTIVE DIVISION TITLES**

Tom Brady extended an NFL record by leading the Patriots to their 10th straight division title in 2018.

### MOST CONSECUTIVE DIVISION TITLES

Player	Team	Consec. Division Titles
Tom Brady	New England	11 (2009-18)
Terry Bradshaw	Pittsburgh	6 (1974-79)
Fran Tarkenton	Minnesota	6 (1973-78)

### **CONSECUTIVE COMPLETIONS IN SB HISTORY**

In Super Bowl XLVI, Brady completed a record 16 straight passes to set a new Super Bowl record. The previous record was held by Joe Montana, who had 13 straight completions in Super Bowl XXIV.

# RECORD 13TH CONFERENCE CHAMPIONSHIP APPEARANCE

Tom Brady extended his NFL-record to 13 conference championship game appearances in 2018. Gene Upshaw and George Blanda are second after playing in 10 conference championship games. Since 1970, there are only four other quarterbacks who have started at least six conference championship games: Joe Montana (7), John Elway (6), Roger Staubach (6) and Terry Bradshaw (6).

### **POSTSEASON GAMES RECORD**

Tom Brady has competed in 40 postseason games, most in NFL history. Brady has won 30 of those playoff games. He has more postseason wins than the next NFL quarterback has postseason appearances

### MOST POSTSEASON GAMES IN NFL HISTORY

Player	Team(s)	Postseason Games
Tom Brady	New England	40
Adam Vinatieri	NE/IND	32
Jerry Rice	SF/OAK/SEA.	29
Stephen Gostkowski.	New England	28
D.D. Lewis	Dallas	27
Peyton Manning	IND/DEN	27

### **GOOD THINGS COME IN THREES**

Tom Brady has 11 career playoff games with three or more touchdowns, the most in the Super Bowl era. New England is 10-1 in those games.

### **MOST 3-TOUCHDOWN PASS PLAYOFF GAMES**


Tom Brady11
Joe Montana9
Aaron Rodgers7
Peyton Manning6
Brett Favre6

### RB BRANDON BOLDEN

### **BOLDEN BLOCKS THIRD CAREER PUNT**

Bolden blocked a punt against the Giants (10/10) that was returned 6 yards for a touchdown by DL Chase Winovich. It marked Bolden's third career blocked punt. He blocked his first punt at San Diego on Dec. 7, 2014. Last season, on Nov. 11, 2018 at Green Bay, he blocked a punt while playing for Miami.

### WR JULIAN EDELMAN



#### **WHAT TO WATCH FOR IN 2019**

- WR Julian Edelman enters 2019 second in NFL history with 115 postseason receptions, behind only Jerry Rice (151).
- Edelman is one of 15 NFL players with at least 1,000 career postseason receiving yards and his 1,412 postseason receiving yards are second all-time, behind the 2,245 postseason receiving yards by Jerry Rice.
- Edelman enters the 2019 season with six postseason 100-yard receiving games,

the most in New England history and tied with Michael Irvin for second all-time, behind the eight 100-yard games by Jerry Rice.

- Edelman enters the 2019 season tied for first with Troy Brown with eight punt returns in Super Bowl history.
- Edelman enters the 2019 season third all-time with 69 punt return yards in Super Bowl history, trailing only the 95 yards by John Taylor and 90 yards by Desmond Howard.

### **2019 ACCOMPLISHMENTS**

 Edelman (599) became the fifth Patriots player to reach 500 career receptions with his 9-yard reception from QB Tom Brady in the season-opening win over Pittsburgh (9/8). He also passed TE Rob Gronkowski, Stanley Morgan and Troy Brown this year and now sits second for most receptions in team history.

## MOST RECEPTIONS IN PATRIOTS HISTORY (REGULAR SEASON)

Player	Receptions
Wes Welker	672
Julian Edelman	599
Troy Brown	557
Stanley Morgan	534
Rob Gronkowski	521

 Edelman (6,507) moved past Ben Coates, Irving Fryar and Troy Brown in 2019 and is now fourth on the Patriots all-time receiving yards list.

## MOST RECEIVING YARDS IN PATRIOTS HISTORY (REGULAR SEASON)

Player	Receiving Yards
Stanley Morgan	10,352
Rob Gronkowski	7,861
Wes Welker	7,459
Julian Edelman	6,507
Trov Brown	6.366

• Edelman finished with a career-high 1,117 receiving yards. His previous best was 1,106 yards in 2016.

- Edelman finished fifth in the NFL and had his second 100-catch season after finishing with 100 receptions in 2019.
- Edelman has moved past Irving Fryar and Wes Welker for fourth alltime on the New England all-purpose yards list.

## MOST ALL-PURPOSE YARDS IN PATRIOTS HISTORY (REGULAR SEASON)

Player	<b>All-Purpose Yards</b>
Kevin Faulk	12,339
Stanley Morgan	11,468
Troy Brown	11,106
Julian Edelman	9,532
Wes Welker	9.070

#### **VERY RECEPTIVE**

Julian Edelman has averaged 6.4 receptions per game since 2013, fourth-highest average in the NFL over that span.

Player	Team(s)	Receptions Per Game
Michael Thomas	New Orleans	7.5
Antonio Brown	Pittsburgh/New Engla	nd7.4
Julio Jones	Atlanta	6.8
Julian Edelman	New England	6.4
Christian McCaffrey	Carolina	6.3

### **EDELMAN ECLIPSES 1,000 YARDS**

Edelman became the 10th Patriots player to register a 1,000-yard receiving season in 2013. He now has three such seasons after tallying 1,117 yards receiving in 2019.

## 1,000-YARD RECEIVING SEASONS IN PATRIOTS HISTORY

FAIRIC	/13   113   OK	J
Player	Season	Yards
Wes Welker	2011	1,569
Randy Moss	2007	1,493
Stanley Morgan	1985	1,491
Wes Welker	2012	1,354
Wes Welker	2009	1,348
Rob Gronkowski	2011	1,327
Randy Moss	2009	1,264
Troy Brown	2001	1,199
Rob Gronkowski	2015	1,176
Wes Welker	2007	1,175
Ben Coates	1994	1,174
Wes Welker	2008	1,165
Terry Glenn	1999	1,147
Terry Glenn	1996	1,132
Rob Gronkowski	2014	1,124
Julian Edelman	2019	1,117
Julian Edelman	2016	1,106
Rob Gronkowski	2017	1,084
Brandin Cooks	2017	1,082
Julian Edelman	2013	1,056
Stanley Morgan	1981	1,029
Irving Fryar	1991	1,014
Harold Jackson	1979	1,013
Randy Moss	2008	1,008
Stanley Morgan	1979	1,002

### **THREE 1,000-YARD RECEIVING SEASONS**

Edelman had his third career 1,000-yard receiving season in 2019. He joined Wes Welker (5), Rob Gronkowski (4), Randy Moss (3) and Stanley Morgan (3) as the only Patriots with at least three 1,000-yard receiving seasons.

#### MOST 1.000-YARD RECEIVING SEASONS/PATRIOTS HISTORY

Player	1,000-Yard Season	15
Wes Welke	r	5
Rob Gronko	owski	4
Julian Edel	man	.3
Stanley Mo	rgan	3
Randy Mos	S	3
Terry Glenn	١	2

#### **TWO 100-RECEPTION SEASONS**

Julian Edelman finished fifth in the NFL in the 2019 season with 100 receptions, his second career 100-reception season.

### MOST 100-RECEPTION SEASONS/PATRIOTS HISTORY

Player	100-Catch Seasons
Wes Welker	5
Julian Edelr	nan2
Troy Brown.	

## 100 RECEPTION SEASONS IN PATRIOTS HISTORY

Player	Season	Receptions
Wes Welker	2009	123
Wes Welker	2011	122
Wes Welker	2012	118
Wes Welker	2007	112
Wes Welker	2008	111
Julian Edelman	2013	105
Troy Brown	2001	101
Julian Edelman	2019	100

### **SPECIAL CONNECTION I**

Edelman and Brady have connected on 36 touchdowns, third-most in team history.

## MOST TOUCHDOWN RECEPTIONS FROM TOM BRADY (REGULAR SEASON)

Player	TD Receptions
Rob Gronkowski	78
Randy Moss	39
Julian Edelman	36
Wes Welker	34
Deion Branch	24

### **SPECIAL CONNECTION II**

Edelman now has 571 receptions from Tom Brady, more than any receiver in their Patriots career.

## MOST RECEPTIONS FROM TOM BRADY (REGULAR SEASON)

Player	Receptions
Julian Edelman	571
Wes Welker	563
Rob Gronkowski	516

#### PERFECT PASSER RATING

Edelman has completed 5-of-6 passing attempts for 141 yards with two touchdowns and a perfect 158.3 passer rating in his career

#### **EDELMAN PASSES - REGULAR SEASON**

- Nov 4, 2018 vs. Green Bay 1-for-1 37 yards to James White in the fourth quarter
- Nov. 11, 2018 at Tennessee 1-for-1 for 6 yards to Tom Brady in the fourth quarter
- Sept. 8, 2019 vs. Pittsburgh 1-for-1 for 32 yards to James White in the first quarter
- Nov. 17, 2019 at Philadelphia 1-for-1 for a 15-yard touchdown to Phillip Dorsett II in the third quarter

#### **EDELMAN PASSES - POSTSEASON**

- Jan. 10, 2015 vs. Baltimore 1-for-1 for 1 51-yard touchdown to Danny Amendola in the third guarter
- Feb. 5, 2017 vs. Atlanta 0-for-1 on an intended pass to Dion Lewis in the third quarter

#### **EDELMAN IN A RUSH**

Edelman has 56 rushing attempts for 391 yards, the most rushing attempts and rushing yards by a Patriots wide receiver in team history.

### MOST RUSHING ATTEMPTS & RUSHING YARDS BY A PATRIOTS WIDE RECEIVER

Player	Rush Attempts	Player Rushii	ng Yards
Julian Edelm	an56	Julian Edelman	391
Cordarrelle F	atterson42	Darryl Stingley	244
Irving Fryar	35	Cordarrelle Patterson	228
Troy Brown	29	Irving Fryar	188
Darryl Stingle	y28	Troy Brown	178

### ANOTHER TEAM RECORD

Edelman had a 47-yard run vs. Indianapolis (11/18/12). It is the longest run by a Patriots receiver, topping Troy Brown's 35-yard run vs. Tampa Bay (09/03/00) and Terry Glenn's 35-yarder vs. Kansas City (12/04/00).

### FROM STANDOUT QB TO WR

Edelman began his college football career with a year at the College of San Mateo (Calif.) before transferring to Kent State, where as a senior, he completed 56 percent of his passes (153-of-275 for 1,820 yards) with 13 touchdowns. He was also the team's leading rusher, gaining 1,551 yards on 215 attempts (an average of 7.5 yards per carry) and scoring 13 touchdowns. His offensive numbers broke Kent State's single-season record for total offense set by Joshua Cribbs in 2003.

Said head coach Bill Belichick on the versatility of Edelman: "He played the quarterback position in college at Kent State and all the positions really that he's played in the NFL – covering kicks, returning kicks, slot receiver, outside receiver, slot defender – he didn't do any of those things in college. I think that really speaks to his versatility and how much he's grown as a player and how many things he's learned how to do that he really didn't have much experience with in college. I'd say that's pretty unusual, especially to be as competent in them as he is."

### FATHERLY ADVICE

If there is one thing Julian Edelman has never lacked, it's athletic ability. A dual-threat quarterback at Kent State and former baseball standout in high school, Edelman once wowed Toronto Blue Jays players with his impressive footwork while fielding ground balls in an appearance at batting practice in 2011.

This natural ability may have been overlooked by NFL scouts, who let him fall to the Patriots in the seventh round of the 2009 NFL Draft. Edelman remains focused on the lessons his father, Frank Edelman, taught him at a young age. "I'm still constantly trying to learn," Edelman told the *Boston Herald*. "My dad always put it in my head, when you're green, you're growing, when you're ripe, you're lost. When you're done learning, you're done."



### **EDELMAN PLAYOFF NOTES**

### SUPER BOWL MVP

Edelman was named Super Bowl MVP after finishing with 10 receptions for 141 yards in Super Bowl LIII vs. L.A. Rams. He became the seventh wide receiver to win Super Bowl MVP honors and the second Patriots wide receiver to win the award. Deion Branch was named MVP for his performance in Super Bowl XXXIX.

### **INCHING CLOSER TO THE TOP**

Edelman ranks second all-time in NFL postseason history with 115 receptions. He also ranks second all-time in postseason receiving yards and is one of 15 players with at least 1,000 career postseason receiving yards. He is the Patriots all-time playoff leader with 115 receptions and 1,412 receiving yards.

#### MOST POSTSEASON RECEPTIONS IN NFL HISTORY

Jerry Rice	151
Julian Edelman	115
Reggie Wayne	93
Hines Ward	88
Wes Welker	88

### MOST POSTSEASON RECEIVING YARDS IN NFL HISTORY

Jerry Rice	2,245
Julian Edelman	1,412
Michael Irvin	1,315
Cliff Branch	1,289
Reggie Wavne	1.254

### MOST POSTSEASON RECEPTIONS & RECEIVING YARDS IN PATRIOTS HISTORY

Player	Rec.
Julian Edelman	115
Rob Gronkowski	81
Wes Welker	69
Troy Brown	58
Danny Amendola	

Player	Rec. Yds.
Julian Edelman	1,412
Rob Gronkowski	
Deion Branch	852
Danny Amendola	709
Trov Brown	

### **CAREER PERFORMANCES**

Edelman now has six 100-yard playoff receiving games, including two in the Super Bowl. He is now tied with Michael Irvin with six 100-yard postseason games, behind only the eight by Jerry Rice.

### MOST 100-YARD RECEIVING GAMES IN PLAYOFF HISTORY

8 Jerry Rice – 29 postseason games played

### 6 Julian Edelman - 18 postseason games played

6 Michael Irvin – 16 postseason games played

5 John Stallworth – 18 postseason games played

5 Andre Reed – 21 postseason games played

5 Hines Ward – 18 postseason games played

5 Larry Fitzgerald – 9 postseason games played

5 Antonio Brown – 10 postseason games played

### **MOST 100-YARD RECEIVING GAMES** IN PATRIOTS PLAYOFF HISTORY

Player	100-Yd. Games
Julian Edelman.	6
Rob Gronkowski	4
Deion Branch	4
Wes Welker	3

#### MANY PLAYOFF RETURNS

Edelman is the NFL's all-time postseason leader with 443 career punt return yards in the playoffs. He is also first with 39 punt returns. Additionally, Edelman is tied with Troy Brown for most punt returns in Super Bowl history with eight and ranks third with 69 punt return yards.

### MOST PLAYOFF PUNT RETURNS & YARDS IN NFL HISTORY

Julian Edelma Dave Meggett	<b>Punt Returns</b> n393434
•	33 <b>Punt Return Yds</b> .
Julian Edelma	n 443

Troy Brown.....315

### MOST SUPER BOWL PUNT RETURNS & YARDS IN NFL HISTORY

Julian Ede	<b>Punt Returns</b> Iman8 18
	<b>Punt Return Yds.</b> r94
Desmond I	Howard90

### **G TED KARRAS**

#### **SCHOOL'S NOT OUT**

Although he already owns a bachelor's degree in communications and a master's degree in recreation, sport and tourism from his time at the University of Illinois, Ted Karras hasn't completely given up his notebook for an NFL playbook. Along with teammate Joe Thuney, Karras is pursuing his MBA from Indiana University thanks to an NFLPA program that provides tuition assistance for players while navigating a busy NFL schedule.

"It just seems to be that everyone keeps wanting to pay for my school, so I'm not going to turn it down," Karras told the Boston

Karras and Thuney began their MBA pursuit two weeks after the Patriots Super Bowl LI victory by taking online classes and Skyping with professors from Indiana University's Kelley School of Business up until training camp. They continued their classes in the 2018 offseason.

### **OL SHAO MASON**

### A FAMOUS NAMESAKE

A noted sports fan and basketball enthusiast, Shaq's mother, Alicia McGuire, named him Shaquille Olajuwon Mason in 1993 after her two favorite NBA stars at the time, Shaquille O'Neal and Hakeem Olajuwon. The Tennessee native had the opportunity to meet one of his namesakes at a Memphis Grizzlies game while O'Neal was a member of the Miami Heat, receiving a special meet-and-greet and having his jersey signed.

### **RB SONY MICHEL**

### **2019 ACCOMPLISHMENTS**

• With 931 yards rushing as a rookie last year and 912 this season, Michel joined Curtis Martin (1995-96) as the only players in team history to post 900-plus yards rushing in each of their first two NFL seasons.

### **ROOKIE RUSHING SURGE**

RB Sony Michel finished his rookie season with 931 yards rushing. It is the most by a rookie running back under Bill Belichick, surpassing the 745 rushing yards by Lawrence Maroney as a rookie in 2006.

#### **ROOKIE IN A RUSH**

Michel had four 100-yard rushing games in 2018, including a season-high of 133 at the N.Y. Jets on Nov. 25, 2018.

### MOST 100-YD RUSH GAMES BY A PATRIOTS ROOKIE

Player	Season	100-Yd. Games
Curtis Martin	1995	9 (Weeks 1, 8, 10-11, 13-17)
John Stephens	1988	5 (Weeks 8-10, 14, 16)
Sony Michel	2018	4 (Weeks 4, 6, 12, 16)
Robert Edwards	1998	4 (Weeks 6-7, 15-16)

#### SONY SETS ROOKIE PLAYOFF TD MARK

Michel set the NFL postseason record for most rushing touchdowns by a rookie in a single postseason with six. He finished second behind Terrell Davis (8) for most rushing touchdowns in a single postseason.

### MOST POSTSEASON RUSH TDS BY A ROOKIE

Player	Team	Season	Rush TDs
Sony Michel	New England	2018	6
Leonard Fournette	Jacksonville	2017	4
Jamal Lewis	Baltimore	2000	4
William Floyd	San Francisco	1994	4
Tony Dorsett	Dallas	1977	4
Norm Standlee	Chicago	1977	4

### MOST RUSH TDS IN A SINGLE POSTSEASON

MOST ROSH IDS IN A SINGLE I OSTSEASON		
Team	Season	Rush TDs
Denver	1997	8
New England	2018	6
Miami	1973	6
Pittsburgh	1974	6
Washington	1983	6
Washington	1991	6
Dallas	1995	6
San Francisco	1993	6
	<b>Team</b> Denver <b>New England</b> Miami Pittsburgh Washington Washington Dallas	Team         Season           Denver         1997           New England         2018           Miami         1973           Pittsburgh         1974           Washington         1983           Washington         1991           Dallas         1995

### **WR MATTHEW SLATER**



### **2019 ACCOMPLISHMENTS**

With a Pro Bowl invitation in 2019, Matthew Slater passed Steve Tasker for most special teams Pro Bowl honors with eight.

### LIKE FATHER LIKE SON

Slater is one of 10 sons of Hall of Fame members to be drafted in NFL history.

## HALL OF FAME FATHERS WITH SONS DRAFTED IN THE NFL

Jackie Slater (class of 2001) – son, Matthew Slater (NE)
Bobby Bell (class of 1983) – son, Bobby Bell (NYJ)
Tony Dorsett (class of 1994) – son, Anthony Dorsett (HOU)
Bob Griese (class of 1990) – son, Brian Griese (DEN)
Russ Grimm (class of 2010) – son, Cody Grimm (TB)
Howie Long (class of 2000) – sons Chris Long (STL) and Kyle Long (CHI)
Bruce Matthews (class of 2007) – son, Jake Matthews (ATL)
Don Shula (class of 1997) – son, Mike Shula (TB)
Kellen Winslow (class of 1995) – son, Kellen Winslow (CLE)

### **PRO BOWL RECORD**



Slater has earned eight Pro Bowl invitations (2011-17, 19) as a special teams player to pass Steve Tasker (1987, 1990-95) for the most special teams Pro Bowl honors in NFL history. Slater is the only special teams player to earn seven consecutive Pro Bowls, which he did from 2011-17.

#### **ALL-STAR COMBINATION**

Slater was voted to the Pro Bowl for seven straight seasons and then again in 2019, one more than the seven that his father was voted to with the L.A. Rams. The Slater family's 15 combined Pro Bowls are the second-most among father-son contingents to have been voted to at least one Pro Bowl each.

### 

#### **ELECTED TEAM LEADER**

Patriots wide receiver Matthew Slater was named to eight Pro Bowls (2011-17, 19) for his special teams work, but perhaps more revealing of his value to New England is the fact that he was elected a captain by his teammates for the ninth straight season in 2019.

The special teams ace shared what it means to be a captain with high school football players in a story published by *The Boston Globe*. "I think first and foremost, you have to be able to put others before yourself. Being a captain and leadership is about serving, and to me, that means a great deal of sacrifice – putting aside personal agendas for the greater common goal. Leadership is equated with sacrifice. I think you have to be willing to do whatever it takes for the unit to succeed. I think you need to lead by example. A lot of times, it's about what you do, not what you say."

### SLATER'S EMERGENCE WAS SPECIAL

Bill Belichick acknowledged Matthew Slater's role as a gunner on special teams: "Matt is one of the best in the league," Belichick said. "Any time the punt return team has to double somebody, that makes it one less guy they can use somewhere else in the return. He almost always draws two guys out there unless they're in an eightman rush. Most of the time, there's two guys out there — fourth-and-short, where they're trying to protect the box — but he draws a lot of double teams, and deservedly so. He does an outstanding job of covering punts."

### **SLATER SCORES FIRST CAREER TOUCHDOWN**

On Nov. 10, 2007, in the third quarter of UCLA's 24-20 loss to Arizona State, Matthew Slater returned a kickoff 89 yards for the final touchdown of his collegiate career. In the Patriots 16-10 win over Buffalo on Sept. 29, 2019, DB J.C. Jackson blocked a punt, which Slater returned 11 yards for his first NFL touchdown, nearly 12 years after his last touchdown.

### **OL JOE THUNEY**

### **SUPER BOWL RECORD SETTER**

OL Joe Thuney became the first player in NFL history to start in the Super Bowl in each of his first three seasons in the NFL.

### **BACK TO SCHOOL**

Along with teammate Ted Karras, Joe Thuney has taken advantage of an NFLPA program that assists its players in earning college degrees. After earning his degree in accounting while also studying international studies at N.C. State, Thuney is now pursuing his MBA through Indiana University's Kelley School of Business.

### **RB JAMES WHITE**

#### **2019 ACCOMPLISHMENTS**

- James White has 24 career touchdown receptions, second in Patriots all-time history among running backs behind the 26 by Larry Garron and the most by a running back in his first six seasons.
- White (2,809) moved past Larry Garron (2,502) into second place among Patriots running backs on the team's all-time receiving yards list in the win vs. Cleveland (10/27).

### **RB RECEIVING YARDS IN PATRIOTS HISTORY**

Player	Seasons	Receiving Yards
Kevin Faulk	1999-2011	3,701
James White	. 2014-present	2,809
Larry Garron	1960-68	2,502
Tony Collins	1981-87	2,356

 White has 320 career receptions, second-most in Patriots history among running backs behind the 431 by Kevin Faulk.

### **RB RECEPTIONS IN PATRIOTS HISTORY**

Player	Seasons	Receptions
Kevin Faulk	1999-2011	431
James White	2014-present	320
Tony Collins	1981-87	261
Sam Cunningham	1973-82	210

 White became the third running back in NFL history to reach 20 touchdown receptions in his first six seasons with a 10-yard TD catch at Miami (9/22/19), and has the most in a player's first six seasons.

### MOST RECEIVING TDS BY A RB IN FIRST SIX SEASONS

Player	Team	Receiving TDs
James White	New England	24
Chuck Foreman	Minnesota	23
Brain Westbrook	Philadelphia	23

 White had the highest single-game offensive yardage total of his career with 177 yards (79 rushing and 98 receiving) at Houston (12/1/19). His previous best was 119 yards vs. Philadelphia on Dec. 6, 2015 (4 rushing and 115 receiving).

### RB RECEPTIONS RECORD

White tallied his 300th career regular-season reception in his 74th game at Houston (12/1). That mark tied Ray Rice for sixth-fewest games to reach 300 career receptions by a running back.

### **FEWEST GAMES TO REACH 300 RECEPTIONS/RB**

Player	Team(s)	Games
Le'Veon Bell	Pittsburgh	60
Reggie Bush	NO/MIA	61
Roger Craig	San Francisco	65
LaDainian Tomlinson	San Diego	67
James Wilder	Tampa Bay	68
James White	New England	74
Ray Rice	Baltimore	74

### **PROLIFIC SCORING PACE**

White caught a touchdown pass in the 2018 regular-season finale vs. NY Jets (12/30/18) for his seventh touchdown reception of the season, tying RB Larry Garron (seven in 1964) for the most touchdown receptions by a Patriots running back in a single season.

### SINGLE-SEASON RB TD RECEPTIONS IN PATRIOTS HISTORY

Player	Year	Receiving TDs
James White	. 2018	7
Larry Garron	1964	7
Billy Lott	1961	6

#### **SWEET FEET SCORING OFTEN**

White has 24 receiving touchdowns in his career, second all-time among Patriots running backs.

### **RB TD RECEPTIONS IN PATRIOTS HISTORY**

Player	Seasons	Receiving TDs
Larry Garron	1960-68	26
James White	2014-present	24
	1999-2011	

#### **COPIOUS CATCHES**

White ranks first in the NFL for receptions and receiving yards by a running back since 2015.

#### **RB RECEPTIONS SINCE 2015**

Player	Team	Receptions
James White	New England	315
Christian McCaffrey	Carolina	303
Duke Johnson Jr	Cleveland/Houston	279
Le'Veon Bell	Pittsburgh/N.Y. Jets	250
Theo Riddick	Detroit/Denver	247

### **OFF AND RUNNING**

White has the most receiving yards by a running back since 2015.

#### **RB RECEIVING YARDS SINCE 2015**

Player	Team	Receiving Yds
James White	New England	2,786
Duke Johnson Jr	. Cleveland/Houston	2,580
Christian McCaffrev	Carolina	2.523

### WHITE ADDS UP TD CATCHES

RB James White has the most touchdown receptions by a running back in the NFL since 2015.

### **RBS WITH THE MOST RECEIVING TDS SINCE 2015**

Player	Team	TDs
James White	New England	24
Christian McCaffrey	Carolina	15
David Johnson	Arizona	15
Austin Ekeler	L.A. Chargers	14

### **RECORD-SETTING SEASON**

White had 87 receptions in 2018, a new team record for a running back in a single season. He finished third in the NFL among running backs for receptions and second in receiving yards last year. White had 72 receptions in 2019, third among all NFL running backs.

### MOST RECEPTIONS IN A SEASON BY A PATRIOTS RB

Player	Year	Receptions
James White	2018	87
Tony Collins	1986	77
James White	2019	72
Leroy Thompson	1994	65
James White	2016	60
Kevin Faulk	2008	58
Iamos White	2017	56

#### **RECEIVING YARDS RECORD**

White had a career-best 751 receiving yards in 2018, the team record for a single season by a running back. He had 645 yards in 2019, third among NFL running backs.

### MOST RECEIVING YARDS IN A SEASON BY A PATRIOTS RB

Player	Year	Receiving Yards
James White	2018	751
Tony Collins	1986	684
James White	2019	645
James White	2016	551

### WHITE JOINS EXCLUSIVE GROUP

White is the fourth running back in the Super Bowl era with 750 receiving yards and seven receiving touchdowns in a season, joining Gary Anderson (1986), Larry Centers (1996) and Marshall Faulk (2000 and 2001). White finished with 751 yards receiving and seven touchdown receptions in 2018.

### WHITE HAS CAREER DAY

White set career regular-season highs with 10 receptions and 115 receiving yards vs. Philadelphia (12/06/15). He is the only Patriots running back with four games with 10 or more receptions.

### MOST RECEIVING YARDS IN A GAME BY A RUNNING BACK IN PATRIOTS HISTORY

	INTAINIOISTIISTONI			
Player	Date	Opponent	Yds	
Shane Vereen	12/08/13	Cleveland	153	
Dick Christy	11/04/60	Oakland	124	
Joe Johnson	11/25/60	Houston	123	
James White	12/06/15	Philadelphia	115	
Larry Garron	12/11/66	Houston	113	

## MOST RECEPTIONS IN A GAME BY A RUNNING BACK IN PATRIOTS HISTORY

Player	Date	Opponent	Rec
Shane Vereen	12/08/13	Cleveland	12
Tony Collins	11/29/87	Philadelphia	11
Kevin Faulk	09/03/20	Tampa Bay	11
Leroy Thompson	11/13/94	Minnesota	11
James White	10/29/18	Buffalo	10
James White	10/04/18	Indianapolis	10
James White	10/01/17	Carolina	10
James White	12/06/15	Philadelphia	10
Tony Collins	11/16/86	L.A. Raiders	10

### WHITE PLAYOFF NOTES

### SUPER BOWL RECORD SETTER

White set a Super Bowl record with 14 receptions for 110 yards in Super Bowl LI.

### MOST RECEPTIONS IN A SUPER BOWL

Player	Team	SB	Opponent	Rec.
James White	New England	LI	Atlanta	14
Demaryius Thomas	Denver	XLVII	Seattle	13
Dan Ross	Cincinnati	XVI	San Fransisco	11
Jerry Rice	San Francisco	XXIX	San Diego	11
Wes Welker	New England	XLII	N.Y. Giants	11
Shane Vereen	New England	XLIX	Seattle	11

White also set a Super Bowl record by scoring 20 points with two rushing touchdowns, one touchdown reception and one two-point conversion.

### MOST POINTS SCORED IN A SUPER BOWL

Player	Team	SB	Opponent	<b>Points</b>
James White	New England	LI	Atlanta	20
Roger Craig	San Francisco	XIX	Miami	18
Jerry Rice	San Francisco	XXIV	Denver	18
Ricky Watters	San Francisco	XXIX	San Diego	18
Terrell Davis	Denver	XXXII	Green Bay	18

### MOST TOUCHDOWNS IN A SUPER BOWL

Player	Team	SB	Opponent	TDs
James White	New England	LI	Atlanta	3 (2 rush, 1 rec.)
Roger Craig	San Francisco	XIX	Miami	3 (2 rec., 1 rush)
Jerry Rice	San Francisco	XXIV	Denver	3 (3 rec.)
Ricky Watters	San Francisco	XXIX	San Diego	3 (2 rec., 1 rush)
Terrell Davis	Denver	XXXII	Green Bay	3 (3 rush)

### WHITE TIES RECEPTIONS RECORD

White's 15 receptions in the 2018 Divisional Playoff win against L.A. Chargers tied Darren Sproles for most catches in a single playoff contest.

### **MOST RECEPTIONS IN A PLAYOFF GAME**

Player	Team	Rd/Yr	Opponent	Receptions
James White	New England	Div/18	L.A. Chargers	15
Darren Sproles	New Orleans	Div/11	San Francisco	15
James White	New England	SB/16	Atlanta	14
T.Y. Hilton	Indianapolis	WC/13	Kansas City	13
Chad Morton	New Orleans	Div/00	Minnesota	13
Shannon Sharpe	Denver	WC/93	L.A. Raiders	13
Thurman Thomas	Buffalo	Div/89	Cleveland	13
Kellen Winslow	San Diego	Div/81	Miami	13

### **DL ADAM BUTLER**

#### **2019 ACCOMPLISHMENTS**

 Adam Butler has set a new single-season career-high in 2019 with 6.0 sacks. The third-year defensive lineman's previous best was three sacks in 2018.

### **CAREER-DEFINING CONTEST**

Adam Butler arrived at Vanderbilt as an accomplished high school offensive lineman and spent his freshman season redshirting as a backup at center and guard. During his first offseason, Butler entered a rib eating contest, which judges ruled his team had lost. Butler disagreed and began arguing with the judges. Then Commodore defensive coordinator Bob Shoop was in attendance and witnessed Butler's demeanor and was impressed with his competitive attitude. Shoop convinced then head coach James Franklin to ask Butler to transition to defense.

"Coach Franklin brought me into his office and he asked me what I wanted, and I wanted whatever was best for the team," Butler told The Tennessean. "Because we were so short on defensive linemen at that time, that's how it happened."

### **LB JAMIE COLLINS SR.**

### 2019 ACCOMPLISHMENTS

- Jamie Collins Sr. has set a new career single-season mark with seven sacks in 2019. Now playing in his seventh season, his previous career high was 5½ sacks in 2015 with New England.
- Collins Sr. had three interceptions in 2019, a single-season career high. He had recorded two interceptions twice in his career (2014 and 2016).

### **COLLINS FEASTING ON OPPOSING OFFENSES**

Collins Sr. is the only player in the NFL with six or more sacks and three or more interceptions this season. No other player in Patriots history has reached those marks in the same season.

### PATRIOTS WITH 3+ SACKS AND 3+ INTS - SAME SEASON

Player	Season	Sacks	Interceptions
Jamie Collins Sr.	2019	7	3
Mike Vrabel	2006	41/2	3
Vincent Brown	1995	4	4
Tedy Bruschi	2004	31/2	3
Junior Seau	2007	31/2	3
Rodney Harrison	2003	3	3

### PATH TO THE NFL

The road to the NFL was anything but easy for linebacker and 2013 second-round draft pick Jamie Collins Sr. The youngest of five siblings growing up in Quentin, Miss., Collins Sr. lost both of his parents when he was six years old and was raised by one of his sisters. Collins Sr. turned to football as an outlet to help him through the tough times.

"It means a lot. It's my living," Collins Sr. told the *Boston Herald*. "It kept me on track." Collins Sr.'s resiliency in dealing with adversity has made a lasting impact on fellow Mississippi native and former Patriots teammate Stevan Ridley, who grew up 30 miles west of Meadville in Natchez, Miss., and got to know Collins through a family friend.

"What I've known about him, he really has been a strong person," Ridley told the Herald. "Anybody that's gone through the things that he's gone through and still finds a way to be successful on the football field, you have to be mentally tough. That's what he's kind of done as a teammate here. He's come in here and accepted his role and done a pretty good job as a rookie."

### **DB NATE EBNER**

#### SPECIAL TEAMS TACKLING MACHINE

DB Nate Ebner led the Patriots in 2018 with 13 special teams tackles. He posted a career-high 19 special teams tackles in 2016.

### **2018 NFL SPECIAL TEAMS TACKLE LEADERS**

Player	Team	Sp. Tms. Tackles
Adrian Phillips	L.A. Chargers	17
Zeke Turner	Arizona	15
Dwayne Harris	Oakland	15
Justin Bethel	Atlanta	14
Jayron Kearse	Minnesota	14
Nate Ebner	New England	13
Clayton Fejedelem	Cincinnati	13

### **CB STEPHON GILMORE**

### **LOCK-DOWN DEFENDER**

CB Stephon Gilmore tied for the NFL lead with six interceptions and led the NFL with 20 passes defensed in 2019. Six interceptions marks a new career-high and 20 passes defensed matches the 20 he had in 2018.

### **2019 NFL INTERCEPTION LEADERS**

Player	Team	Interceptions
Stephon Gilmore	New England	6
Tre'Davious White	Buffalo	6
Anthony Harris	Minnesota	6

### 2019 NFL PASSES DEFENSED LEADERS

Player	Team	Passes Defensed
Stephon Gilmore	New England	20
Carlton Davis	Tampa Bay	18
Logan Ryan	Tennessee	18
Tre'Davious White	Buffalo	17
Jamel Dean	Tampa Bay	17
Joe Haden	Pittsburgh	17
Jaire Alexander	Green Bay	17

### MOST PASSES DEFENSED IN A SINGLE SEASON IN PATRIOTS HISTORY

Player Po	asses Defensed
Ty Law (1998)	27
Asante Samuel(2006)	24
Maurice Hurst (1994)	23
Ty Law (2003)	23
Tyrone Poole (2003)	21
Stephon Gilmore (2019)	)20
Stephen Gilmore (2018)	20

### **GILMORE LEARNS FROM PATRIOTS PREDECESSORS**

Stephon Gilmore may be one of the best cover corners in football, and recognizes the importance of the history of his position. "I'm a big history person. I like to know my history. I've watched the players who have played the game. I wouldn't be in the position I'm in now without those guys," Gilmore told the *Boston Herald*. As a player who appreciates the history of the game, Gilmore has placed emphasis on building relationships with former Patriots defensive backs and Pro Football Hall of Famers Ty Law and Mike Haynes.

### **DB DURON HARMON**

#### **FOURTH-QUARTER PICKS**

Throughout his seven NFL seasons, Duron Harmon has shown a knack for notching late-game interceptions. Of his 20 career picks, 12 have come in the fourth quarter, with six of those occurring during the final two minutes of the game. Harmon leads the NFL in fourth-quarter interceptions since 2013.

### **FOURTH-QUARTER INTERCEPTIONS**

1 OOK III GOAK I EK III I EKOLI II ONO			
Date	Opponent	Result	
10/27/13	vs. Miami	W, 27-17	
11/03/13	vs. Pittsburgh	W, 55-31	
01/10/15*	vs. Baltimore	W, 35-31	
09/10/15	vs. Pittsburgh	W, 28-21	
10/29/15	vs. Miami	W, 36-7	
09/18/16	vs. Miami	W, 31-24	
01/14/17*	vs. Houston	W, 34-16	
09/24/17	vs. Houston	W, 36-33	
11/26/17	vs. Miami	W, 35-17	
12/17/17	at Pittsburgh	W, 27-24	
12/02/18	vs. Minnesota	W, 24-10	
12/16/18	at Pittsburgh	L. 10-17	

### INTERCEPTIONS IN THE FINAL TWO MINUTES OF A GAME

Date	Opponent	Time Remaining
10/27/13	vs. Miami	0:55
01/10/15*	vs. Baltimore	1:46
09/18/16	vs. Miami	0:09
09/24/17	vs. Houston	0:03
11/26/17	vs. Miami	1:54
12/17/17	at Pittsburgh	0:09
* Plavoff Game	_	

## MOST FOURTH-QUARTER INTERCEPTIONS SINCE 2013 (INCLUDING PLAYOFFS)

Player	Interceptions
Duron Harmon.	12
Richard Sherma	n11
Harrison Smith .	10

### **HARMON INTERCEPTION NOTES:**

- Ten of 17 occurred in the fourth quarter. (13-of-20 including postseason)
- Five of 17 occurred in the final two minutes of the game (6-of-20 including postseason).
- Five of 17 occurred in the end zone (6-of-20 including postseason).
- Nine of 17 occurred inside the Patriots red zone (12-of-20 including postseason).
- Thirteen of 17 occurred inside the Patriots 35-yard line (16-of-20 including postseason).
- Five of 17 have occurred against Miami (4-of-5 against Ryan Tannehill).
- Ten of 17 have occurred against either Miami or Pittsburgh.
- Eleven of 17 have occurred at Gillette Stadium (13-of-20 including postseason).

### **HARMON PICKS ON PITTSBURGH**

DB Duron Harmon intercepted two passes against Pittsburgh (12/16/18). Harmon now has five interceptions in six regular-season games against the Steelers, tied for the most interceptions against a single opponent since 2013. He also has five interceptions against Miami since 2013.

### MOST INTERCEPTIONS AGAINST A SINGLE OPPONENT (SINCE 2013)

Player	Opponent	Interceptions
Duron Harmon	Pittsburgh	5
Duron Harmon	Miami	5
Reggie Nelson	Pittsburgh	5
*15 tied at 4	· ·	

### LB DONT'A HIGHTOWER

### **WEARING BRUSCHI'S JERSEY #54**



As a first round draft pick, Dont'a Hightower is used to high expectations. Hightower went to training camp with jersey #45 but was switched to jersey #54 prior to the start of his rookie year in 2012. Former LB Tedy Bruschi wore #54 for 13 seasons

Hightower understands the importance of the number and hopes to live up to its legacy. "I definitely feel honored to be able to wear this number," Hightower said. "I've read that Tedy didn't want it to be retired and

he hoped another linebacker would come in and be able to wear this number and be able to play as well. I feel honored. Tedy was a great player, and he means a lot to this organization. I'm definitely proud to be able to wear this number."

#### HIGHTOWER'S SECOND SCORE

Hightower returned a fumble recovery 26 yards for a touchdown vs. Cleveland (10/27), his 94th regular-season game as a Patriot (109th including playoffs), the second touchdown of his career. His first touchdown was scored in his first NFL game on Sept. 9, 2012 at Tennessee.

### **WINNER ON MULTIPLE LEVELS**

Dont'a Hightower (three Super Bowl championships and two national titles at Alabama) and Russell Maryland (two national championships at Miami and three Super Bowl Championships with Dallas) are the only two players in NFL history with at least two national championships and two Super Bowl wins.

### **DB J.C. JACKSON**

### **2019 ACCOMPLISHMENTS**

Second-year DB J.C. Jackson had five interceptions in 2019, a career-high that was tied for fourth-most in the NFL.

### **2019 NFL INTERCEPTION LEADERS**

2019 NFL INTERCEPTION LEADERS		
Player	Team	Interceptions
Stephon Gilmore	New England	6
Tre'Davious White	Buffalo	6
Anthony Harris	Minnesota	6
J.C. Jackson	New England	5
Devin McCourty	New England	5
Darius Leonard	Indianapolis	5
Marcus Peters	LAR/BAL	5
Minkah Fitzpatrick	MIA/PIT	5
Joe Haden	Pittsburgh	5
Kevin King	Green Bay	5
Kevin Byard	Tennessee	5



### DB DEVIN McCOURTY

### **2019 ACCOMPLISHMENTS**

- The Patriots, with Devin and Jason McCourty and the Seahawks with Shaquem and Shaquil Griffin, are the two NFL teams to feature twins on their roster this season. Trey and Terrell Edmunds (brothers) are also teammates on the Steelers.
- McCourty moved past Asante Samuel for sole possession of 10th alltime on the franchise interception list and now has 26 career interceptions.
- McCourty had one interception in each of the first four games of the 2019 season, tying a team record for most consecutive games with at least one interception. Mike Haynes set the original mark with a pick in four straight games in 1976. McCourty is the first player to record an interception in each of his team's first four games of the season since Minnesota's Brian Russell in 2003. McCourty is the first Patriots player to achieve the feat.

### **PICK LEADER**

Devin McCourty tied for fourth in the NFL with five interceptions this season, his third career season with five-plus interceptions. That mark is tied with Marcus Peters and Earl Thomas for most seasons with 5-plus interception seasons since 2010. Additionally, McCourty's 26 regular-season interceptions since he entered the league in 2010 are tied for fifth-most in the NFL

#### 2019 NFL INTERCEPTION LEADERS

ZOIS IN E INTERCED TION LEADERS		
Team	Interceptions	
.New England	6	
Buffalo	6	
Minnesota	6	
.New England	5	
.New England	5	
Indianapolis	5	
	5	
MIA/PIT	5	
Pittsburgh	5	
Green Bay	5	
	5	
	Team .New England	

### NFL INTERCEPTION LEADERS (SINCE 2010)

Player	Team(s)	Interceptions
Richard Sherman	SEA/ŠĚ	35
Reggie Nelson	CIN/OAK	31
Earl Thomas III	SEA/BAL	30
Marcus Peters	KC/LA Rams/BAL	27
Joe Haden	CLE/PIT	27
Devin McCourty	New England	26
Brent Grimes	ATL/MIA/TB	26
Aqib Talib	.TB/NE/DEN/LAR/MIA	26

### **McCOUR-TD**

DB Devin McCourty's 84-yard interception return for a touchdown in the win at Buffalo on Oct. 29, 2018 was his first career interception returned for a touchdown and the ninth-longest in team history. The pick-six was McCourty's second career score. His first touchdown came on a 104-yard kickoff return vs. the New York Jets on Oct. 21, 2012.

### **DOUBLE TROUBLE**

After being selected by the Patriots in the first round of the 2010 NFL Draft, CB Devin McCourty became part of a select group in league history. McCourty's identical twin brother, Jason, joined the Patriots last year. The two became the 12th set of twins to play in the NFL. In the season opener, Devin and Jason became the first set of twins to play together on the same NFL team since 1926 when Gene and Tom Golsen suited up together for the Louisville Colonels. Shaquill and Shaquem Griffin of the Seattle Seahawks also accomplished this unique occurrence on Kickoff Weekend. New England also had twins on the team in 2017, with TE Jacob Hollister on the roster and WR Cody Hollister on the practice squad.

Devin and Jason were cornerbacks in the Rutgers secondary from 2005-08. Devin redshirted for the 2005 season and was a year behind his brother in eligibility. Devin became the second twin to suit up for the Patriots, after CB Kato Serwanga was a member of the team from 1998-2000. His twin brother, Jason, played for San Francisco and Minnesota from 1999-2001. According to McCourty's mother, the two can only be told apart by tiny scars on their faces left by chickenpox.

### **McCOURTY GOES LONG**

McCourty had a 104-yard kickoff return for a touchdown vs. N.Y. Jets (10/21/12), the second longest kickoff return in team history. Ellis Hobbs has the longest in team history with a 108-yard return for a touchdown at N.Y. Jets on Sept. 9, 2007. McCourty was named AFC Special Teams Player of the Week for his performance.

### LONGEST KICKOFF RETURN IN PATRIOTS HISTORY

	108TD at N.Y. Jets (09/09/07)
Devin McCourty	104TD vs. N. Y. Jets (10/21/12)

#### IN GOOD COMPANY

Devin McCourty earned Associated Press All-Pro Second Team honors at safety in 2013 and 2016. He also earned Second Team All-Pro Honors as a rookie in 2010 when he played cornerback. McCourty joined Pro Football Hall of Famers Rod Woodson and Ronnie Lott as the only NFL players to earn All-Pro honors at both safety and cornerback.

#### **BROTHERS IN ARMS**

Devin and Jason McCourty have seen first-hand the effects of sickle cell disease. Both their aunt and uncle lived with the disease while their father carried the trait. Devin and Jason partnered with Embrace Kids Foundation to form their own "Tackle Sickle Cell" campaign aiming to educate the public, increase blood donations and raise money and awareness for the fight against sickle cell disease. Devin's work with the local Boston Children's Hospital has helped advance research of the disease with doctors now as close as they've ever been to a cure.

### LB ELANDON ROBERTS

#### **FIRST RECEPTION SCORE**

LB Elandon Roberts' first career reception resulted in a 38-yard touchdown pass from Tom Brady. He is the second defensive player to catch a touchdown reception from Brady. LB Mike Vrabel caught 10 touchdown passes from Brady, including two in the postseason. Roberts is the sixth Patriots player to catch a touchdown pass on his first career reception since 2000. Roberts is the first Patriots defensive player to catch a touchdown pass from Brady since Oct. 28, 2007, vs. Washington when Brady completed a 2-yard touchdown pass to Vrabel. The only other Patriots defensive player to catch a touchdown pass was LB/DE John Tanner, who caught a 2-yard touchdown pass from QB Jim Plunkett on Nov. 24, 1974 at Baltimore. His 38-yard touchdown reception is the longest by a defensive player since DB Dane Cruikshank of Tennessee caught a 66-yard touchdown pass on a fake punt play vs. Houston on Sept. 16, 2018. It is the longest pass reception from a linebacker since the 1970 merger and the longest since Detroit LB Ed O'Neil caught a 32-yard touchdown pass vs. Atlanta on Sept. 19, 1976.

## PATRIOTS SCORING A TD ON FIRST CAREER RECEPTION (SINCE 2000)

Date	Player
2/29/19	Elandon Roberts vs. Miami Dolphins (38-yard touchdown)
2/24/2016	
9/12/13	Aaron Dobson vs. New York Jets (39-yard touchdown)
9/12/10	Rob Gronkowski vs. Cincinnati (1-yard touchdown)
2/17/05	Tom Ashworth vs. Tampa Bay (1-yard touchdown)
9/29/02	Mike Vrabel at San Diego (1-yard touchdown)
	<b>2/29/19</b> 2/24/2016 09/12/13 09/12/10 2/17/05

### **LB KYLE VAN NOY**

### 2019 ACCOMPLISHMENTS

· Kyle Van Noy set a single-season high sack total (61/2).

### **VAN NOY SCORES TWICE IN 2018**

Van Noy recovered a fumble and returned it 46 yards for a touchdown in the regular-season finale win over N.Y. Jets (12/30/18). It marked his second touchdown of the season. He returned a blocked punt 29-yards for a touchdown at Chicago (10/21/18), becoming the first Patriots player with two non-offensive touchdowns in a season since DB Kyle Arrington scored two touchdowns in 2014.

### **MOST 12-WIN SEASONS SINCE MERGER**

The Patriots now have 13 12-win seasons since 1970, the second-most in the NFL over that span.

### **MOST 12-WIN SEASONS SINCE 1970 MERGER**

Team	12+ Win Seasons
San Francisco	14
New England	13
Dallas	12
Denver	11
Pittsburgh	10

### **DIVISIONAL DOMINANCE**

The Patriots have the highest winning percentage vs. division opponents from November until the end of the season since 2002.

## TOP LATE-SEASON WINNING PERCENTAGE VS. DIVISION OPPONENTS SINCE 2002

Team	W	L	T	Pct.
New England	46	14	0	.767
Pittsburgh	49	20	0	.710
Indianapolis	46	19	0	.708
Green Bay	44	22	1	.664
Seattle	39	24	0	.619

### **TOP-10 OFFENSE**

Since the 1970 merger, the Patriots offense has finished in the top 10 a total of 23 times, including 13 times under Bill Belichick.

### **TOP-10 OFFENSE UNDER BILL BELICHICK**

Year	Rank	Yards per Game
2018	5	393.4
2017	1	394.2
2016	4	386.3
2015	6	374.4
2013	7	384.5
2012	1	427.9
2011	2	428.0
2010	8	363.8
2009	3	397.3
2008	5	365.4
2007	1	411.3
2005	7	352.0
2004	7	411.3

### **TOP OFFENSE**

The Patriots finished in the top 10 in offense for seven straight seasons (2007-13), third behind the 11 straight by New Orleans (2006-16) and the San Francisco 49ers with 15 (1982-96).

### **FORCING THE ISSUE**

The Patriots lead the NFL with a plus-225 turnover margin since the 1994 season.

### **NFL TURNOVER MARGIN SINCE 1994**

New England	+225
Kansas City	+155
Green Bay	+109

### STRONG IN THE SECOND HALF

Since 2001, the Patriots have done a remarkable job of finishing the season strong, compiling an NFL-best 114-34 (.770) record in games on or after Thanksgiving.

### PATRIOTS BEFORE AND AFTER THANKSGIVING SINCE 2001

	511101		
Season	Pre-Thanksgiving	Post-Thanksgiving	Overali
2001	5-5 (.500)	9-0 (1.000)	14-5*
2002	6-5 (.545)	3-2 (.600)^	9-7
2003	9-2 (.818)	8-0 (1.00Ó)	17-2*
2004	9-1 (.900)	8-1 (.̀889) ´	17-2*
2005	6-4 (.60Ó)	5-3 (.625)	11-7*
2006	7-3 (.700)	7-2 (.777)	14-5*
2007	10-0 (1.000)	8-1 (.889)	18-1*
2008	7-4 (.636)	4-1 (.800)	11-5
2009	7-3 (.700)	3-4 (.429)	10-7*
2010	8-2 (.800)	6-1 (.857)^	14-3*
2011	7-3 (.700)	8-1 (.889)	15-4*
2012	7-3 (.700)	6-2 (.750)^	13-5*
2013	8-3 (.727)	5-2 (.833)	13-5*
2014	9-2 (.818)	6-2 (.750)	15-4*
2015	10-0`(1.0Ó0)	3-5 (.375)	13-5*
2016	8-2 (.800)	9-0 (1.000)	17-2*
2017	8-2 (.800)	7-2 (.777) ´	15-4*
2018	7-3 (ì.700)	7-2 (.778)	14-5*
2019	10-1 (.909)	2-3 (.400)	??
Totals	148-48 (.755)	114-34 (.770)	250-78

<sup>\*-</sup>Includes playoffs ^Includes games played on Thanksgiving

### BEST RECORDS ON OR AFTER THANKSGIVING SINCE 2001 (INCLUDING PLAYOFFS)

Team	W	L	T	Pct.
New England	114	34	0	.770
Pittsburgh	89	45	0	.664
Green Bay	83	50	0	.624
Philadelphia	81	51	0	.614
Indianapolis	79	55	0	.590

# Gillette STADIUM

### **SHARP AT GILLETTE**

The Patriots concluded a 20-game home winning streak with a 20-16 win over Dallas on Oct. 16, 2011. It was the longest home win streak in team history. The Patriots own an overall record of 121-23 (.840) at Gillette Stadium in regular-season games. The NFL record for most consecutive home victories is 27, achieved by Miami from 1971-74.

### HIGHEST HOME WINNING PERCENTAGE SINCE 1970 (MINIMUM 25 GAMES)

Team	Stadium	W-L-T	Win Pct.
New England	Gillette Stadium	121-23-0	.840
Miami	Orange Bowl	101-22-1	.819
Minnesota	Metropolitan Stadium	64-23-1	.733
Pittsburgh	Heinz Field	109-42-1	.720
Pittsburgh	Three Rivers Stadium	169-67-0	.716
Seattle	Century Link	99-44-0	.692

### LONGEST HOME WINNING STREAK/PATRIOTS HISTORY (REGULAR SEASON ONLY)

Streak	First Win	Last Win
20	Dec. 21, 2008	Oct. 16, 2011
18	Oct. 22, 2017	Nov. 24, 2019
18	Dec. 29, 2002	Sept. 8, 2005
16	Dec. 30, 2012	Dec. 28, 2014
12	Nov. 26, 2006	Sept. 7, 2008
10	Sept. 18, 1976	Oct. 30. 1977

## LONGEST HOME WINNING STREAK/NFL HISTORY (REGULAR SEASON ONLY)

Streak	Team
27	Miami (1971-74)
25	Green Bay (1995-98)
24	Denver (1996-98)
20	New England (2008-11)
20	Green Bay (1928-32)

## LONGEST HOME WINNING STREAK/PATRIOTS HISTORY (REGULAR SEASON AND POSTSEASON)

Streak	First Win	Last Win
21	Oct. 22, 2017	Dec. 8, 2019
21	Dec. 29. 2002	Sept. 8, 2005

## LONGEST HOME WINNING STREAK/NFL HISTORY (REGULAR SEASON AND POSTSEASON)

Streak	Team
31	Miami (1971-74)
29	Green Bay (1995-98)
21	New England (2017-19)
21	New England (2002-05)
20	Green Bay (1929-32)



### **BEND DON'T BREAK**

The Patriots finsihed first in total defense for the first time in team history and first in points allowed for the third time in team history.

### **PATRIOTS DEFENSIVE RANKINGS SINCE 2000**

IAIMOISD	LI LIASIAL IVALAIVIIA	03 3114CL 2000
Year	Avg. Points Allowed	Avg. Yds Allowed
2019	14.0 (1)	275.9 (1)
2018	20.3 (7)	359.1 (21)
2017	18.5 (5)	366.0 (29)
2016	15.6 (1)	326.4 (8)
2015	19.7 (10)	339.4 (9)
2014	19.5 (8)	344.1 (13)
2013	21.1 (10)	373.1 (26)
2012	20.7 (9t)	373.3 (25)
2011	21.4 (15)	411.1 (31)
2010	19.6 (8)	365.5 (25)
2009	17.8 (5)	320.2 (11)
2008	19.3 (8)	309.0 (10)
2007	17.1 (4)	288.3 (4)
2006	14.8 (2)	294.4 (6)
2005	21.1 (17)	330.2 (26)
2004	16.3 (2t)	310.6 (9)
2003	14.9 (1)	291.6 (7)
	21.6 (17)	
	17.0 (6)	
	21.1 (17)	

### IN A RUSH FOR THE END ZONE

Since 2003, the Patriots are the only team to average at least one rushing touchdown per game. The Patriots have 295 rushing touchdowns in 272 games.

### RUSHING TOUCHDOWNS SINCE 2003 (REGULAR SEASON ONLY)

Team	Rush TDs since 2003
New England	295
	269
Carolina	263
New Orleans	263

### HISTORIC SCORING CLIP

The Patriots had a historic scoring output over a three-game span in October and November 2014. New England tied a team record by scoring 40 or more points in three consecutive games from Oct. 26 to Nov. 16. The Patriots also scored 40 or more in three straight games in 2007. The Patriots have scored 40 or more points 62 times in team history, including 35 times since Bill Belichick became head coach in 2000, and 19 times since 2010.

# head coach in 2000, and 19 times since 2010. MOST CONSECUTIVE GAMES WITH 40+ POINTS IN PATRIOTS HISTORY

Gm	Year	Game 1	Game 2	Game 3
3	2014	10/26/14 (51-23 v. CHI)	11/02/14 (43-21 v. DEN)	11/16/14 (42-20 @ IND)
3	2007	10/14/07 (48-27 @ DAL)	10/21/07 (49-28 @ MIA)	10/28/07 (52-7 v. WAS)
2	1962	09/21/62 (41-16 v. DEN)	10/06/62 (43-14 @ NYT)	
2	2002	09/15/02 (44-7 @ NYJ)	09/22/02 (41-38 v. KC)	
2	2008	12/14/08 (49-26 @ OAK)	12/21/08 (47-7 v. ARZ)	
2	2010	11/25/10 (45-24 @ DET)	12/06/10 (45-3 v. NYJ)	
2	2012	11/18/12 (59-24 v. IND)	11/22/12 (49-19 @ NYJ)	
2	2015	09/20/15 (40-32 @ BUF)	09/27/15 (51-17 vs. JACK)	

### **SCORING FLURRY**

The Patriots scored three touchdowns in a 57-second span during the final two minutes of the first half against Chicago on Oct. 26, 2014, turning a 17-7 lead into a 38-7 cushion. It was the fastest three-touchdown flurry in the NFL since the Patriots had three touchdowns in 52 seconds against the New York Jets on Nov. 22, 2012. The Patriots are one of three teams to score three touchdowns in under a minute since the 1970 merger, and are the only team to have achieved the feat twice.

### NFL TEAMS TO SCORE THREE TDS IN LESS THAN ONE MINUTE

Team	Opponent	Date
New England	Chicago	10/26/14
New England	N.Y. Jets	11/22/12
Seattle	Minnesota	09/29/02
Atlanta	Carolina	10/04/98

### HOW THE PATRIOTS SCORED THREE TOUCHDOWNS IN 57 SECONDS:

- Rob Gronkowski caught a 2-yard touchdown pass from Tom Brady with 1:57 left in the first half to make the score 24-7 and cap off a 10-play, 80-yard drive.
- After the Patriots defense forced a three-and-out, a 42-yard Julian Edelman punt return gave New England possession at the Chicago 9-yard line, and Brady found Brandon LaFell for a 9-yard touchdown on the next play to give the Patriots a 31-7 lead with 1:07 left in the first half.
- On the Bears first play following the LaFell touchdown, Zach Moore forced a Jay Cutler fumble that was recovered by Rob Ninkovich and returned for a 15-yard touchdown that gave the Patriots a 38-7 Patriots lead with 55 seconds left in the first half.

### A COMEBACK FOR THE AGES

The Patriots came back from a 24-point deficit to defeat the Broncos, 34-31, in overtime in a Sunday Night Football matchup on Nov. 24, 2013, marking the largest regular-season comeback win in team history, after trailing 24-0 at halftime.

New England's previous best comeback win was from a 23-0 deficit to win, 38-23, vs. Seattle (09/16/84). The Patriots also came back from 22 points down to win at the New York Giants, 23-22 (12/21/96). The Patriots have come from 21 points down to win four times, most recently vs. Buffalo (01/01/12).

The Patriots Football Network (PFN) is the full portfolio of media offerings from the six-time Super Bowl Champion New England Patriots. PFN provides Patriots content produced both in-house and with media partners spanning print, television, radio and the Internet.

### PATRIOTS ALL ACCESS

The Emmy Award-winning "Patriots All-Access" airs weekly throughout the season on WBZ-TV Channel 4 in Boston and regional affiliates in Hartford, Providence, Springfield, Burlington, Portland and Bangor. "Patriots All-Access" features exclusive behind-the-scenes access and in-depth weekly features on Patriots players and personnel. Hosted by WBZ's Steve Burton, the show features weekly sit-downs with Bill Belichick including the popular "Belestrator" segment where the coach breaks down upcoming opponents with Scott Zolak.

"Patriots All-Access" airs Fridays from 7-8 p.m. on **WBZ-TV** and Sunday from 9-10 a.m. on **myTV38** in Boston. **Check local listings for airtime.** 

### PATRIOTS THIS WEEK

Insider information. Passionate debate. Timely analysis. That's what "Patriots This Week" delivers. The show, hosted by Bob Socci with former Patriots Scott Zolak and Matt Chatham, is a fast-paced, half-hour of football talk. From breaking down the previous contest to game planning the next opponent, there's no better way to get ready for football than "Patriots This Week" — every Friday night at 10:30 p.m. on NBC Sports Boston.

### **PATRIOTS.COM**

#### **NEWS**

Patriots.com features daily updates and exclusive content from the writers of Patriots Football Weekly, offering everything from breaking news to player features and the popular "Unfiltered Q&A" postings.

#### **VIDEO**

The Patriots offer video ready for any device with a screen. Live video includes every Coach Belichick and Tom Brady press conferences, the Dunkin' pregame and postgame shows and other events such as special episodes of Patriots All-Access and the Patriots Hall of Fame induction ceremony. On demand video ranges from daily news updates, special features, player interviews, game highlights and Patriots Cheerleaders. Video offerings also include exclusive content such as postgame locker room celebrations and "Belichick Breakdowns" where coach gives his unique insight into opponents and plays.

### **AUDIO**

Live, original radio shows and on demand podcasts produced from the studios at Gillette Stadium are available on Patriots.com, the Patriots app, Tuneln Radio, iTunes and other podcast platforms. The line-up includes "Patriots Unfiltered," the team's flagship show featuring the writers from Patriots.com and "Patriots Playbook" with John Rooke. New for 2019 - "Patriots Off Topic" is a weekly podcast hosted by Lifestyle editor Angelique Fiske and Patriots social media editor Mackenzie Knoop, covering all things Patriots off the field, in the community and on social media.

Additional audio content includes every press conference and conference call, player interviews, Training Camp-cast, Patriots Roster Report, Patriots Prospect Reports and special live NFL Draft shows. Wherever there's a speaker, there's Patriots audio, anytime, anywhere. Check Patriots.com for in-season and out-of-season schedules.

### PHOTOS

The Patriots in-house photographers produce the largest selection of Patriots game action and behind-the-scenes photos in the world. Hundreds of player and cheerleader galleries will keep you clicking!

### **PATRIOTS SOCIAL MEDIA**

The Patriots social media channels bring the fans closer to the team with unmatched behind-the-scenes access. From press releases and roster transactions to action photos and exclusive videos, the Patriots social media accounts are a must follow for all Patriots fans. The Patriots are active on multiple platforms, providing on-field statistics and milestones, off-the-field lifestyle content as well as information, news and updates. Follow the team's official accounts: Facebook (NewEnglandPatriots), Twitter (@patriots), Instagram (@patriots), Snapchat ('patriots'), YouTube (patriots), Google+ (+patriots) and Pinterest (patriots).

### **PATRIOTS MONDAY ON WEEK**

WEEI Sports Radio broadcasts Patriots Monday each week, offering fans unique insight and analysis from Coach Belichick and Tom Brady in addition to other Patriots players. WEEI will broadcast Patriots Monday each week, kicking off with "The Greg Hill Show" at 6 a.m.

### **PATRIOTS FRIDAY ON WEEL**

WEEI also broadcasts Patriots Friday each week, offering fans a look ahead at the weekend's game, match ups and rivalries. Various Patriots players will be featured on air. WEEI will broadcast Patriots Fridays each week throughout the season with Greg Hill from "The Greg Hill Show".

# 98.5 THE SPORTS HUB PATRIOTS RADIO NETWORK





#### FLAGSHIP STATION OF THE NEW ENGLAND PATRIOTS

98.5 The Sports Hub is the Patriots flagship station, broadcasting every Patriots game across its radio network and featuring broadcasting duo Bob Socci and Scott Zolak. Three hours prior to kickoff, during halftime and after the game, Marc Bertrand and Chris Gasper will be serving up all the timely news and notes, while Jim Murray will join Bertrand for the postgame news, including live sound from the postgame press conferences.

98.5 FM

### **FLAGSHIP STATION**

**Roston** 

WR7-FM

MASSACHUSETTS			
WBZ-FM	Boston	98.5 FM	
WAQY	Springfield	102.1 FM	
WBEC	Pittsfield	1420 AM	
WPKZ	Fitchburg	1280 AM	
WNAW	North Adams	1230 AM	
WBSM	New Bedford	1420 AM	
WPVQ	Greenfield	95.3 FM	
WSAR	Fall River	1480 AM	
WWFX	Worcester	100.1 FM	
WXTK	Hyannis	95.1 FM	

# WBOQ **MAINE**

WMRC

WBLM	Portland	102.9 FM
WEBB	Augusta	98.5 FM
WEZQ	Bangor	92.9 FM
WOZI	Presque Isle	1390 AM

Gloucester

Milford 103.1 FM/1490 AM

### CONNECTICUT

WTIC	Hartford	1080 AM
WINY	Putnam	1350 AM
WMOS	New London	102.3 FM
WGCH	Greenwich	1490 AM
WINE	Brookfield	940 AM

### **NEW HAMPSHIRE**

WFNQ	Nashua		106.3	FM
WPKQ	North Co	nway	103.7	FM
WSAK	Hampton		102.1	FM
WSHK	Portsmout	h/Dover	105.3	FM
WNNH	Concord		99.1	FM
WLNH	Laconia		98.3	FM
WEMJ	Laconia	107.3 FI	M/1490	AM
WINQ	Keene		98.7	FM
WXXK	Lebanon		100.5	FM

### **VERMONT**

WCPV	Burlington	101.3 FM
WDVT	Rutland	94.5 FM
WIKE	Newport	1490 AM
WKVT	Brattleboro	92.7 FM
WRFK	Barre/Montpelier	107.1 FM
WSTJ	St. Johnsbury	1340 AM

### **RHODE ISLAND**

WPRO	Providence	630 AM
WEAN	Providence	99.7 FM

### **NEW YORK**

WHTK	Rochester	1280 AM



## WINNINGEST PRO SPORTS TEAMS SINCE 1994

### PATRIOTS ARE WINNINGEST PRO SPORTS FRANCHISE SINCE 1994

Since the 1994 season, the Patriots have won 70.0 percent of their regular season games (291-124), which is the highest winning percentage in major American professional sports over that period. Since 1994, there have been 145 franchises that have fielded teams in the five major American sports leagues (NFL, MLB, NBA, NHL and MLS) and completed more than two full seasons of competition.

### HIGHEST WINNING PERCENTAGE IN MAJOR AMERICAN PROFESSIONAL SPORTS, 1994-PRESENT

(Regular Season - Includes National Football League, Major League Baseball, National Basketball Association, National Hockey League and Major League Soccer)

### Records updated through games completed on December 30, 2019

Rk.	Records since 1994	Lg.	w	L	T/OTL	PCT.
1	New England Patriots	NFL	291	125	0	0.700
2	San Antonio Spurs	NBA	1383	651	0	0.680
3	Pittsburgh Steelers	NFL	262	152	2	0.632
4	Green Bay Packers	NFL	262	152	2	0.632
5	Detroit Red Wings	NHL	1067	601	272	0.620
6	New York Yankees	MLB	2435	1706	0	0.588
7	Dallas Stars	NHL	1004	680	256	0.584
8	Seattle Sounders FC	MLS	171	111	84	0.582
9	Indianapolis Colts	NFL	242	174	0	0.582
10	Denver Broncos	NFL	242	174	0	0.582
11	Utah Jazz	NBA	1183	852	0	0.581
12	St. Louis Blues	NHL	993	686	262	0.579
13	Philadelphia Flyers	NHL	968	666	292	0.578
14	New Jersey Devils	NHL	988	687	263	0.578
15	Boston Bruins	NHL	975	676	289	0.577
16	Houston Rockets	NBA	1174	861	0	0.577
17	Pittsburgh Penguins	NHL	1001	705	232	0.576
18	Oklahoma City/Seattle Thunder	NBA	1168	866	0	0.574
19	Washington Capitals	NHL	987	700	248	0.574
20	Los Angeles Lakers	NBA	1168	867	0	0.574
21	San Jose Sharks	NHL	976	712	256	0.568
22	New York City FC	MLS	75	52	43	0.568
23	Colorado Avalanche/Quebec Nordiques	NHL	979	720	240	0.567
24	Miami Heat	NBA	1145	880	0	0.565
25	Nashville Predators	NHL	804	611	219	0.559
26	Baltimore Ravens	NFL	214	169	1	0.559
27	Philadelphia Eagles	NFL	231	183	1	0.558
28	Indiana Pacers	NBA	1132	902	0	0.557
29	Atlanta Braves	MLB	2299	1844	0	0.555
30	Los Angeles Galaxy	MLS	344	261	159	0.554
31	Boston Red Sox	MLB	2281	1865	0	0.550
32	Seattle Seahawks	NFL	228	187	1	0.549
33	Dallas Mavericks	NBA	1116	918	0	0.549
34	Anaheim Ducks	NHL	927	743	269	0.547
35	Minnesota Wild	NHL	708	572	202	0.546
36	Minnesota Vikings	NFL	226	188	14	0.544
37	Los Angeles Dodgers	MLB	2255	1891	0	0.544
38	Portland Trail Blazers	NBA	1107	929	0	0.544
39		NFL	226	190	0	0.544
40	Dallas Cowboys	NFL	226	190	0	0.543
41	Kansas City Chiefs St. Louis Cardinals	MLB	2246	1897	0	0.543
42		NHL		755	262	
42 43	Vancouver Canucks	NHL	916 907	755 748	262 271	0.542 0.541
43 44	Chicago Blackhawks		907			
44 45	Montreal Canadiens	NHL NHL		763 766	261 259	0.539
45 46	Ottawa Senators		915	766	259 240	0.538
	New York Rangers	NHL	923	775		0.538
47	Cleveland Indians	MLB	2208	1933	0	0.533
48	Toronto Maple Leafs	NHL	906	782	252	0.532
49 50	Calgary Flames	NHL	888	797	256	0.523
50	Portland Timbers	MLS	116	103	87	0.521

**NOTES:** This analysis uses NFL rules when calculating winning percentage, counting ties as a half-win and a half-loss. For NHL teams, overtime losses (OTL) and ties from 2001-2004 (the NHL abolished ties in 2005-2006 and instituted a shootout system) are counted as ties when calculating winning percentage.

\*The Miami Fusion were contracted following the 2001 MLS season.

### HIGHEST WINNING PERCENTAGE AMONG BOSTON-AREA MAJOR PROFESSIONAL SPORTS TEAMS, 1994-PRESENT

(Rankings listed below are each team's overall ranking among the 145 major American pro sports teams that have completed more than two full seasons of competition)

### Records updated through games completed on December 30, 2019

Rank	Team	Lg.	W	L	T/OTL	Pct.
1	New England Patriots	NFL	291	125	0	0.700
15	Boston Bruins	NHL	975	676	289	0.577
31	Boston Red Sox	MLB	2281	1865	0	0.550
59	Boston Celtics	NBA	1044	984	0	0.515
103	New England Revolution	MLS	284	320	161	0.476

### A DECADE OF DOMINANCE (2000-09)

When Robert Kraft purchased the New England Patriots in 1994, few would have thought that just 18 years later the franchise would be the undisputed team of the decade in the first decade of the new millennium. Kraft brought a winning vision to the organization and dedicated his resources to building a consistent winner. On Jan. 27, 2000, Kraft hired Bill Belichick to coach the team, and three months later the team drafted then-unheralded quarterback Tom Brady, putting the final pieces in place for the Patriots to become the most successful NFL team of the 2000s. The tallies listed below represent totals during the 2000-09 seasons.

Super Bowl Titles	
New England	3
Pittsburgh	2
Baltimore	1
Indianapolis	1
New Orleans	1
N.Y. Giants	1
Tampa Bay	1

#### Conference Titles

New England4	ļ
Indianapolis	,
N.Y. Giants	,
Pittsburgh	,
10 Teams	l

#### **Division Titles**

New England7
Indianapolis 6
Philadelphia
Pittsburgh 5
San Diego 5
Note: The Patriots also finished tied
for the division lead twice during th
2000s but lost the division title on

tiebreakers in 2002 and 2008.

### **Playoff Wins**

New England	14
Philadelphia	.10
Pittsburgh	.10
Indianapolis	. 9
Baltimore	. 8

#### Playoff Winning Percentage

Team	W	L	Pct.
New England	14	4	.777
New Orleans	5	2	.714
Pittsburgh	10	4	.714
Arizona	4	2	.667
Carolina	5	3	.625
Baltimore	8	5	.615

### Playoff Games Played

(Includes 2009 Wild Card Round)	
New England18	į
Philadelphia18	
Indianapolis	1
Pittsburgh	ŀ
Baltimore	
N.Y. Giants	í

#### **Overall Wins**

(Includes Regular Season and Pl New England1	, ,
Indianapolis	
Pittsburgh	
•	
Philadelphia	
Baltimore	100

#### Overall Winning Percentage

(Includes Regul	ar Sea	son ar	nd Pla	ayoffs)
Team	W	L	Τ	Pct.
New England	126	52	0	.708
Indianapolis	124	53	0	.701
Pittsburgh	113	60	1	.652
Philadelphia	113	64	1	.638
Green Bay	98	71	0	.580

#### Most Victories in a Season

(Inc. Playoffs), 2000-09

(iiic. i layonoj, 20	,00 05	
Team	Year	W
New England	2007 1	
New England	2003	17
New England	2004	17
Baltimore	2000	16
St. Louis	2001	16
Pittsburgh	2004	16
Indianapolis	2006	16
Indianapolis	2009	16
New Orleans	2009	16

### Most Victories in a Single Regular Season, 2000-09

Team	Year	W
New England	2007	16
Pittsburgh	2004	15
New England	2003	14
New England	2004	14
Indianapolis	2005	14
Indianapolis	2009	14
St. Louis	2001	14

### Most points scored in a game in the 2000s

Rk	Team	Date	Орр	PF	PA
1	NE	10/18/09	Ten	59	0
2	CIN	11/28/04	Cle	58	48
3	STL	10/01/00	SD	57	31
4	NE	11/18/07	Buf	56	10
4	KC	10/24/04	Atl	56	10
4	NYJ	09/28/08	Ari	56	35
4	PHI	09/23/07	Det	56	21

#### Total Point Differential, 2000-09

		,	
Team	PF	PA	Diff.
<b>New England</b>	4003	2897	+1106
Indianapolis	4269	3286	+983
Philadelphia	3758	2883	+875
Pittsburgh	3585	2779	+806
Green Bay	3921	3282	+639

### **Playoff Games Hosted**

New England9	
Philadelphia9	
Pittsburgh 8	
Indianapolis 8	

### Major Sports League Titles, 2000-09

Los Angeles Lakers	NBA	4
<b>New England Patriots</b>	NFL	3
San Antonio Spurs	NBA	3
Boston Red Sox	MLB	2
Detroit Red Wings	NHL	2
Houston Dynamo	MLS	2
Los Angeles Galaxy	MLS	2
New Jersey Devils	NHL	2
New York Yankees	MLB	2
Pittsburgh Steelers	NFL	2
San Jose Earthquakes	MLS	2

### Major Sports Conference Titles, 2000-09

Los Angeles Lakers	NBA	6
<b>New England Patriots</b>	NFL	4
New England Revolution	MLS	4
Los Angeles Galaxy	MLS	4
New York Yankees	MLB	4
Detroit Red Wings	NHL	3
New Jersey Devils	NHL	3
San Antonio Spurs	NRA	3

### Seasons of NFL Playoff Advancement

Philadelphia7
New England6
Pittsburgh5
Baltimore 4
Indianapolis 4
Green Bay
Oakland
Seattle
New Orleans3

### A DECADE OF DOMINANCE (2010-19)

The New England Patriots have earned more wins (141) in the past decade (2010-2019) than any other team in the NFL has over any 10-year span with 115 regular-season victories and 16 playoffs wins. They also own the highest winning percentage (.700) of any team in professional sports since 1994. The Patriots also won a league-leading three Super Bowls in the 2010s, increasing their total to six and tying them with the Pittsburgh Steelers for most all-time. The Patriots won more conference championships (5), appeared in more conference championship games (8) and won more division titles (9) than any other NFL team. This landmark decade comes on the heels of another dominant decade, as the Patriots also led the NFL in Super Bowl victories, conference championships, conference championship game appearances and division titles in the 2000s.

Super Bowl Titles			Overall Winning Percentage						Playoff Games Hosted				
New England3				(Includes Regular Season and Playoffs)						New England16			
Seattle			Team W L T Pct.						Denver 9				
Denver			1	Ne	w Engl	and 1	41	41	0	.775	Seattle		.7
Green Bay					een Bay		111	62	2	.640	Green Bay		
N.Y. Giants					attle		09	64	1	.629	,,		-
Baltimore							.629	Major Sports Leagu	e Titles.				
Philadelphia1			New Orleans 104 65 0 .615			2010-19							
Conference Titles				Most Victories in a Season						New England Patriots Golden State Warriors	NFL NBA	<b>3</b>	
New England5				(Inclunding Playoffs), 2010-19						L.A. Galaxy	MLS	3	
	Seattle 2			Team		,				W	San Francisco Giants MLB		3
Denver	Denver 2		2	Ne	New England 2016			17	Chicago Blackhawks	NHL	3		
Nine Teams				Carolina		2015 1		17	Boston Red Sox	MLB	2		
					Seattle			2013 16			Miami Heat	NBA	2
Division Titles				Philadelphia 2017				16		Pittsburgh Penguins	NHL	2	
Now England			40		New England			2011		15	L.A. Kings	NHL	2
New England.				New England			2014 15				, <b>J</b> .		_
Houston				New England			2017 15				Major Sports Conference Titles,		
Kansas City					L.A. Rams					15	2010-19		
Denver 5			Denver			2013			15			_	
Green Bay 5				Green Bay 2011			15	New England Patriots		5			
Diamont Wine				0.1	<b></b>		_				Golden State Warriors	NBA	5
Playoff Wins				М	Most Victories in a Single					Cleveland Cavaliers	NBA	4	
New England.						Seaso					Miami Heat	NBA	4
Green Bay				Λe	guiui	Jeuso	11, 2	010-	19		San Francisco Giants	MLB	3
Seattle 9			Team			Year W		_	Company of NITI				
Baltimore			Carolina			2015 15			Seasons of NFL				
Denver			6		een Bay			011		15	Playoff Advanceme		
Diament Winner	: D.				w Engl		_	016		14	New England		
Playoff Winning Percentage			New England New England			2010 14 2017 13		14 13	Seattle				
Team	W	L	Pct.		w Engl		_	017	13		Pittsburgh6		
N.Y. Giants	4	1	.800		_						Kansas City		
New England	16	6	.727	13	leallis		• • • •			13	Kdilsds City		.0
Denver	6	3	.667	M	net no	inte er	ora	d in d	י ממו	mo in			
Baltimore	7	4	.636		e <b>201</b> 0		s scored in a game in		ne m				
San Francisco	5	3	.625										
Green Bay	9	6	.600		Team			Орр	PF	<u>PA</u>			
Seattle	9	6	.600	1	NO	10/23/		Ind	62	7			
				2	NE	11/18/			59	24			
Playoff Game	es Play	red		2	OAK	10/24/		Den	59	14			
New England22			22	2	PHI	11/15/1		Was	59	28			
Seattle		15	2	BAL	09/08		Mia	59	10				
Green Bay			15	3	NYJ	12/09/	12	Ari	58	0			
Pittsburgh													
Baltimore				_									
Denver				To	tal Poi	int Diffe	erei	ıtial,	201	0-19			
			-	Tea	am		PF		PA	Diff.			

Seattle

Baltimore

Pittsburgh

New Orleans

(Includes Regular Season and Playoffs)

New England..... 141

Pittsburgh ......107 

4200

4144

4746

4057

3400 +800

+779

+721

3365

4025

3409 +648

### ALL-TIME DECADE DOMINANCE

All-Time Regular Season Wins Decade Leaders										
Team Decade		Postseason	Total							
New England2010-2019		16-6 (.727)	141-41 (.775)							
New England2000-09		14-3 (.824)	126-51 (.712)							
Indianapolis 2000-09	115-45 (.719)	8-7 (.533)	123-52 (.703)							
San Francisco 1990-99	113-47 (.706)	9-7 (.563)	122-54 (.693)							
Most Playoff Victories in a Decade										
Team Decade	Playoff Wins		Championships							
New England2010s	16	2	2014, 2016, 2018							
New England2000s	14	2	001, 2003, 2004							
Dallas 1970s	14		1971, 1977							
Pittsburgh 1970s	14	1974	1, 1975, 1978, 1979							
San Francisco 1980s	13	1981	, 1984, 1988, 1989							
Dallas	12		1992, 1993, 1995							
Washington 1980s	11		1982, 1987							
Buffalo 1990s	10									
Pittsburgh 2000s	10		2005, 2008							
Philadelphia 2000s	10									
Green Bay 2010s	9		2010							
Seattle 2010s	9		2013							
Green Bay 1960s	9	1961, 1962	, 1965, 1966, 1967							
Green Bay 1990s	9		1996							
Regular Season Winning Percei	ntage In A Decade									
Team Decade	•	sses Winning	g Percentage							
New England 2010's	125	35	78.13%							
Dallas	105	39	72.92%							
Indianapolis 2000's	115	35	71.88%							
Green Bay 1960's	96	37	71.38%							
San Francisco 1990's	113	47	70.63%							
San Francisco 1980's	104 47 ( &	1 Tie)	68.75%							
Regular Season Winning Percentage In Two Consecutive Decades										
Team Years	Wins Losses		Winning Percentage							
New England2000-2019	237 83	3 0	74.06%							
San Francisco 1980-1999	217 94	1 1	69.71							