

LOS ANGELES RAMS



LOS ANGELES RAMS AT SAN FRANCISCO 49ERS
WEEK 16
SATURDAY, DECEMBER 21, 2019
5:15 P.M. PT
LEVI'S STADIUM
SANTA CLARA, CALIF.











THE LOS ANGELES RAMS SEARCH FOR THIRD NFC WEST WIN **DURING THE 2019 SEASON**



2019 SCHEDULE

REGULAR SEASON (8-6)

	INE GOLAN GEAN	3011 (0 0)	
Sept. 8	at Carolina Panthers	10:00 a.m.	W, 30-27
Sept. 15	New Orleans Saints	1:25 p.m.	W, 27-9
Sept. 22	at Cleveland Browns	5:20 p.m. (SNF)	W, 20-13
Sept. 29	Tampa Bay Buccaneers	1:05 p.m.	L, 55-40
Oct. 3	at Seattle Seahawks	5:20 p.m. (Thur.)	L, 30-29
Oct. 13	San Francisco 49ers	1:05 p.m.	L, 20-7
Oct. 20	at Atlanta Falcons	10:00 a.m.	W, 37-10
Oct. 27	Cincinnati Bengals (London)	10:00 a.m.	W, 24-10
	BYE WEEK		
Nov. 10	at Pittsburgh Steelers	1:25 p.m.	L, 17-12
Nov. 17	Chicago Bears	5:20 p.m. (SNF)	W, 17-7
Nov. 25	Baltimore Ravens	5:15 p.m. (Mon.)	L, 45-6
Dec. 1	at Arizona Cardinals	1:05 p.m.	W, 34-7
Dec. 8	Seattle Seahawks	5:20 p.m. (SNF)	W, 28-12
Dec. 15	at Dallas Cowboys	1:25 p.m.	L, 44-21
Dec. 21	at San Francisco 49ers	5:15 p.m. (Sat.)	NFLN
Dec. 29	Arizona Cardinals	1:25 p.m.	FOX

For information on tickets, please visit: www.therams.com/tickets

RAMS COMMUNICATIONS

Visit the Rams Media Information Portal

for weekly releases, media guide, access to the Rams media credential system and other pertinent media information at

www.therams.com/media

MEET OUR STAFF

ARTIS TWYMAN ATwyman@Rams.NFL.com

TIFFANY WHITE TWhite@Rams.NFL.com

TRAVIS LANGER TLanger@Rams.NFL.com



JOANNA HUNTER JHunter@Rams.NFL.com

CHASE ISAACS Clsaacs@Rams.NFL.com



KONICA MINOLTA

2019 NFC WEST STANDINGS

Team	W	L	Т	Pct.	PF	PA	Conf.	Div.
Seattle	11	3	0	.786	371	345	8-2	3-1
San Francisco	11	3	0	.786	419	258	8-2	3-1
Los Angeles	8	6	0	.571	332	306	6-4	2-2
Arizona	4	9	1	.321	310	398	2-7-1	0-4

RAMS CLOSE OUT 2019 ROAD SCHEDULE





Los Angeles, Calif. - The Rams (8-6) are looking to rebound in their final regular season road game of the 2019 campaign as they travel north up the 101 to face the San Francisco 49ers (11-3) in Santa Clara on Saturday.

With a win Sunday, L.A. could post its thirdstraight winning season under Head Coach Sean McVay and keep its playoff hopes alive. The Rams are currently 2-2 in NFC West action this season and are 12-4 in divisional games under McVay.

TE Tyler Higbee has made his presence known for the Rams offense - he has posted

three-straight 100-plus yard receiving games in the last three games, the first three triple-digit receiving outputs of his career. On the season, Higbee has a career-high 546 receiving yards, the 10th best output amongst tight ends this season.

P Johnny Hekker had his best performance of the season, punting five times for 279 yards with four punts downed inside the Cowboys' 20-yard line. Hekker and the punt team finished with a 51.8 net average. Additionally, the former Oregon State Beaver completed his second pass of the season, a 5-yard pass to WR Michael Thomas resulting in a first down. Hekker has completed 14-of-23 passing attempts for 196 yards with one touchdown and a QB rating of 84.7 in his career (including postseason contests).

The Rams will close out the 2019 regular season with a home game against the Arizona Cardinals, the final game at the Los Angeles Memorial Coliseum.

RAMS BROADCAST INFORMATION





TELEVISION:

FOX Sports

Play-By-Play: Kevin Burkhardt Color Analyst: Charles Davis Sideline Reporter: Pam Oliver

RADIO:

ESPN 710 AM Play-By-Play: J.B. Long
Color Analyst: Maurice Jones-Drew

Sideline Reporter: D'Marco Farr



SPANISH RADIO:

Tu Liga Radio, 1330 AM Play-By-Play: Troy Santiago Color Analyst: Ricardo Lopez



NATIONAL RADIO: Sports USA

Play-By-Play: Ryan Radtke Color Analyst: Terrell Davis Sideline Reporter: Scott Kaplan

RAMdom FACT



Following his third-consecutive 100-plus yard receiving day in L.A.'s Week 15 game at Dallas, TE Tyler Higbee became the first tight end in franchise history to have three-consecutive games with over 100 receiving yards. Higbee is now the third tight end in franchise history to record three 100-plus yard games in his career. The most 100-plus yard receiving games by a Rams tight end comes from Carroll Dale, who did so four times.

Higbee is only the sixth tight end in the NFL to have a streak of three-consecutive 100-plus receiving yard days since 1970. Most recently, Kansas City TE Travis Kelce had a run of four games doing so in the 2016 season.

RAMS AT 49ERS WEEK 16



CONNECTIONS

College Connections:
Rams OLB Samson Ebukam and WR Cooper Kupp played with 49ers WR Kendrick Bourne at Eastern Washington.
Rams OL Austin Blythe played at lowa with 49ers QB C.J. Beathard and TE George Kittle from 2012-2015. Blythe also played with 49ers OL Ross Reynolds from 2014-2015. Rams S Jake Gervase played with Beathard and Kittle from 2014-2016 and with Reynolds from 2014-2018

• Four former Oregon Ducks will be reunited on Sunday. Rams CB Troy Hill and TE Johnny Mundt played with 49ers DL Arik Armstead and DL DeForest Buckner from 2013-2014.

• Rams DT Aaron Donald and 49ers CB K'Waun Williams were teammates at Pitt from 2010-2013.
• Rams LB Cory Littleton, DT Greg Gaines and C Coleman Shelton were all teammates at Washington with 49ers WR Dante Pettis, Gaines played with Pettis in 2014, while **Littleton** was teammates with **Pettis** from 2014-2015.

Rams WR Michael Thomas played alongside 49ers QB Nick Mullens at Southern Mississippi from 2014-2015.
Rams OL Chandler Brewer played with 49ers WR Richie James Jr. at Middle Tennessee State from 2015-2017.

Bay Area Connections
Rams WR Brandin Cooks is a native of Stockton, Calif., which is 70 miles north of Levi's Stadium.
Rams QB Jared Goff is a native of Novato, Calif., and played collegiately at the University of California, Berkeley.
Rams TE Johnny Mundt is from Modesto, Calif., which is located 80 miles west of Levi's Stadium.
Rams WR Nsimba Webster is an Antioch, Calif. native, which is 65 miles north of Levi's Stadium.

• 49ers Assistant Head Coach/Tight Ends Coach **Jon Embree** played tight end for the Rams from 1987-1988.
• 49ers Offensive Line Coach **John Benton** held the same position for the Rams from 2004-2005.

49ers OL **Mike Person** spent two seasons with the Rams from 2013-2014 after being claimed off waivers in the beginning of the 2014 campaign.

Former 49ers:
Rams Assistant Head Coach/Linebackers Coach/Front Coordinator Joe Barry was a defensive quality control coach for the 49ers in 2000.
Rams Wide Receivers Coach Eric Yarber held the same position with the 49ers from 2003-2004.

Rams Assistant to the Head Coach **Billy Nayes** had two stints in the same position for the 49ers, his first from 2009-2012 and then again from 2015-2016.

Rams Safeties Coach Ejiro Evero spent five seasons in three different roles for the 49ers from 2011-2015.

Player-Coach Connections:

• From 2013-2014, Rams QB Jared Goff played at the University of California, Berkeley when 49ers Assistant Offensive Line Coach Zach Yenser was the offensive line coach at Berkeley.

Coaching Connections:

• From 2010-2013, multiple coaches on both teams held positions for the Redskins. Rams Head Coach Sean McVay was an offensive assistant in 2010 and tight ends coach (2011-2013) when 49ers Head Coach Kyle Shanahan was the offensive coordinator from (2010-2013) in Washington. Additionally 49ers coaches also held positions for the Redskins, including Special Teams Coordinator Richard Hightower, who was the assistant special teams coach from (2010-2011) and assistant special teams/assistant defensive backs coach (2012-2013), Embree was the tight ends coach (2010), Run Game Coordinator Mike McDaniel was the offensive assistant (2011-2012) and wide receiver coach (2013). Defensive Quality Control Coach Bobby Slowik was a video assistant (2010), defensive assistant (2011-2013) and Running Backs Coach Robert Turner Jr. was the assistant head coach/running backs coach (2010-2013). Rams Cornerback Coach Aubrey Pleasant served as an offensive assistant coach (2013).

• In 2005, Rams Chief Operating Officer Kevin Demoff was a consultant for the Buccaneers and Barry was Tampa Bay's linebackers coach when

Shanahan was the offensive quality control coach.

• Rams Assistant Coordinator/Offense Jedd Fisch was the Jaguars' offensive coordinator in 2014 when 49ers Defensive Coordinator Robert Saleh was Jacksonville's linebackers coach. Additionally, Rams Assistant Special Teams Coach Matt Daniels played safety for the Jags in 2014-2015 when Benton was the assistant offensive line coach (2015).

• In 2015, Evero was a defensive assistant and Rams Assistant to the Head Coach Billy Nayes held the same title in San Francisco when Hightower was the assistant special teams coach. Additionally, 49ers Assistant Special Teams Coach Michael Clay held the same position for the franchise.

Assistant Special Teams Coach Michael Clay held the same position for the franchise.

In 2009, Fisch was the offensive coordinator/quarterbacks coach at the University of Minnesota when Hightower was the wide receivers coach. Rams Defensive Coordinator Wade Phillips was the Texans' defensive coordinator (2011-2013) and interim head coach (Weeks 15-17 in 2003) when Benton was Houston's offensive line coach and Defensive Line Coach Jeff Zgonina was the assistant defensive line coach (2013). Additionally, 49ers Inside Linebackers Coach Demeco Ryans was playing linebacker for Houston in 2011 under Phillips.

49ers Assistant Special Teams Coach Stan Kwan held multiple roles and 49ers Assistant Defensive Backs Coach Daniel Bullocks played safety for the Lions from 2006-2010 when Barry was Detroit's defensive coordinator (2007-2008) and Rams Director of Strength Training and Performance Ted Rath was the team's assistant strength and conditioning coach (2009-2010).

Yarber held the same position at UCLA in 2013-2014 when 49ers Offensive Quality Control Coach Taylor Embree was a defensive graduate assistant (2014).

Nayes was the coordinator of football operations/team travel for the Seahawks in 2000-2002 when 49ers Run Game Specialist/Outside Linebackers Coach Johnny Holland was Seattle's assistant special teams/assistant strength and conditioning coach (2000) and linebackers coach (2001-2002).

teams/assistant strength and conditioning coach (2000) and linebackers coach (2001-2002).

Nayes was the Packers' administrative assistant of football operations in 1997 when Holland was Green Bay's defensive quality control coach.

Barry was USC's linebackers coach in 2010 when 49ers Pass Rush Specialist Chris Kiffin was the defensive administrative assistant.

Kiffin was a quality control intern (offseason) for the Buccaneers in 2006 when Rams Run Game Coordinator Aaron Kromer, Barry, and Demoff were on the Tampa Bay staff.

In 2009, Rams Special Teams Coordinator John Fassel held the same position with the Raiders when 49ers Quarterbacks Coach Rich Scangarello was Oakland's offensive quality control/assistant quarterbacks coach.

quarterbacks coach.

• Pleasant was a defensive assistant at the University of Michigan from 2011-2012 when 49ers Assistant Offensive Line Coach Adam Stenavich was a strength and conditioning intern (2011) and graduate assistant (2012).

• In 2008, 49ers Running Backs Coach Robert Turner held the same position for the Broncos when Fisch was a wide receivers coach in Denver.

Denver.

• Wade Phillips was the Head Coach for the Cowboys from 2007-2010 when 49ers Offensive Quality Control Coach Miles Austin played in Dallas. During this time, Rams Tight Ends Coach Wes Phillips and Rams Running Backs Coach Skip Peete were both on staff in Dallas.

NFL 100 HISTORY LESSON



The 2007 Rams entered a Week 11 contest with the San Francisco 49ers contest with the San Francisco 49ers one win shy of a major milestone: the franchise's 500th regular season victory. The mission would be eventually be accomplished, with the Rams traveling to San Francisco's Monster Park and securing a win in front of a crowd of over 68,000 fans.

The visitors struck first in the game's first five minutes, as QB Mark Bulger found WR Torry Holt in the redzone for a 3-yard touchdown. The 2007 season was the last of five-consecutive trips to the Pro Bowl for Holt, whose season featured seven touchdowns and nearly 1,200 "WR Torry Holt scores against San Francisco 49ers CB Nate Clements (22) in the first quarter (AP Images) receiving yards.



The game then turned into a field goal frenzy, with neither side finding the endzone for the rest of the day. After the 49ers were able to cut into the Rams' lead with a field goal later in the first quarter, the Rams responded with a pair of kicks from K Jeff Wilkins, who stretched the lead to 10 points early in the fourth quarter. San Francisco's offense was able to threaten throughout the fourth, but the Rams defense forced the 49ers to settle for a pair of field goals that propelled St. Louis to a 13-9 victory.

The defensive unit was stout in run defense throughout the 50-degree afternoon, holding San Francisco to just 32 rushing yards on 16 attempts. It also forced 49ers QB Trent Dilfer to throw a pair of interceptions while sacking him three times.

RAMS-49ERS SERIES HISTORY

 Record vs. 49ers (including postseason)
 .49ers, 70-67-3

 Series points
 .49ers - 3,138, Rams - 2,988

 Last regular season game
 .49ers 20-7, 10/13/2019

 Rams largest winning margin
 .49, 56-7, 11/9/1958

 49ers largest winning margin
 .48, 48-0, 12/27/1987

 Current series streak
 .49ers, one game

 Rams longest win streak
 .10 games, 1970-1975

 49ers longest win streak
 .17 games, 1900-1908

 Vagers longest win streak
 10 games, 1970-1975

 49ers longest win streak
 17 games, 1990-1998

 Most points, Rams
 ...56, 56-7, 11/9/1958

 Most points, 49ers
 ...48, 48-0, 12/27/1987

 Most points, both teams
 80, three times, most recently 12/30/18

 Fewest points, Rams
 ...0, nine times

 Fewest points, Seahawks
 3, three times

 Fewest points, both teams
 16 49ers 16-0 10/11/1976

RAMS AT 49ERS WEEK 16



RAMS REGULAR SEASON PERFORMANCES AGAINST THE 49ERS

DT Aaron Donald 10 GP40 total tackles 34 solo tackles	10.0 sacks
RB Todd Gurley II 5 GP510 scrim. yards 423 rushing yards	87 yards receiving 8 total touchdowns
QB Jared Goff 5 GP861 passing yards10 touchdowns	102.6 QB rating 62.7 completion pct.
WR Robert Woods 5 GP254 receiving yards 14.1 yards/rec	1 touchdown

TALE OF THE TAPE

BY THE NUMBERS

Rams		49ers
(NFL Rank)		(NFL Rank)
23.7 (13)	Points Per Game	29.9 (2)
369.9 (11)	Total Offense	383.2 (6)
93.9 (24)	Rush Offense	147.0 (2)
276.1 (6)	Pass Offense	236.2 (13)
28:13 (29)	Time Of Possession Average	31:51(3)
21.9 (14)	Opponent Points Per Game	18.4 (4t)
336.2 (11)	Total Defense	378.3 (27)
115.6 (23)	Rush Defense	107.3 (15)
221.2 (10)	Pass Defense	216.4 (7)
43.0/267 (4t)	Sacks Made/Yards	47.0/357(3)
9 (23t)	Interceptions	11 (14t)
-6 (22t)	Turnover Differential	+5 (10t)
6.6 (21)	Punt Return Average	8.3 (10)
21.7 (30)	Kickoff Return Average	18.2 (30)
16 (30t)	Punts Inside the 20	19 (21t)
75.9 (23t)	Field Goal Percentage	74.3 (26)

In a Week 6 matchup against San Francisco, Rams LB Cory Littleton tied his career high with 14 tackles. Littleton has reached the 14-tackle mark twice this year, becoming just the seventh defensive player to do

RB Todd Gurley II rushed for his 56th rushing touchdown in L.A.'s Week 15 contest at Dallas. The total tied Gurley II with Steven Jackson and Eric Dickerson for the second-most in franchise history. He now only trails Marshall Faulk (58) on the all-time list.

After his third-consecutive game with over 100 receiving yards, TE Tyler Higbee became the first Rams tight end to have threeconsecutive games with 100-plus receiving yards. Additionally, he's the sixth tight end in the NFL to accomplish the feat since 1970.

S Eric Weddle will play his **200**th career game on Saturday. Weddle's 199 games played through Week 15 is the third-most amongst all active safeties.

RAMS 2019 LEADERS



Passing	Comp/Att.	Yards 3,996	TDs	INTs	Rtg.
Jared Goff	338/535		17	15	84.8
Rushing	Att.	Yards	Avg.	Long	TDs
Todd Gurley II	188	741	3.9	25	10
Receptions	Rec.	Yards 1,031	Avg.	Long	TDs
Cooper Kupp	83		12.4	66	8
Receiving Yard	ls Yards	Rec. 83	Avg.	Long	TDs
Cooper Kupp	1,031		12.4	66	8
Tackles Cory Littleton	Total 124	Solo 69	Asst. 55		
Sacks Aaron Donald	No. 11.0	Yards 61.5			
Interceptions Four players	No. 2	Yards -	Avg.	Long -	TD
Punting	No./Yards r 56/2,706	Avg.	Net Avg.	In20	Long
Johnny Hekke		48.3	42.7	16	71
Kicking Greg Zuerlein	FGM 22	FGA 29	FG Pct. 75.9	Long 58	Points 100
Punt Returns	Ret/FC 19/20	Yards	Avg.	Long	TDs
JoJo Natson		146	7.8	35	0
Kickoff Retur	ns Ret.	Yards	Avg.	Long	TDs
JoJo Natson	13	289	22.2	30	0

Passing Jimmy Garoppo	Comp/Att. olo295/427	Yards 3,445	TDs 26	INTs 11	Rtg. 102.8
Rushing	Att.	Yards	Avg.	Long	TDs 5
Raheem Most	ert 116	662	5.7	41t	
Receptions George Kittle	Rec .	Yards 888	Ayg. 12.2	Long 61t	TD ₃
Receiving Yard	ls Yards	Rec. 73	Avg.	Long	TDs
George Kittle	888		12.2	61t	4
Tackles Fred Warner	Total 104	Solo 79	Asst. 25		
Sacks Arik Armstead	No. 10.0	Yards 73.0			
Interceptions	No.	Yards	Avg.	Long	TD
Richard Shern	nan 3	65	21.7	31t	1
Punting	No./Yards	Ayg.	Net Avg.	In20	Long
Mitch Wishnows	sky45/2,020	44.9	41.5	20	65
Kicking Robbie Gould	FGM 19	FGA 27	FG Pct. 70.4	Long 47	Points 92
Punt Returns		Yards	Avg.	Long	TDs
Richie James		258	8.3	32	0
Kickoff Retur		Yards	Avg.	Long	TDs
Richie James		347	19.3	27	0

WHAT TO WATCH FOR

- QB Jared Goff is four passing yards away from reaching 4,000 in the season. It would be the second-consecutive season Goff accomplished the feat.

QB Jared Goff is four passing yards away from reaching 4,000 in the season. It would be the second-consecutive season Goff accomplished the feat.
Goff is also 27 completions away from setting a single-season career-high.
RB Todd Gurley II is two rushing touchdowns away from tying Marshall Faulk (58) for the most rushing touchdowns in franchise history.
WR Brandin Cooks is two touchdowns away from 35 in his career.
WR Robert Woods is one touchdown away from 25 in his career.
Woods is also 11 receiving yards away from 1,000 for the season. It would be his second-consecutive season with 1,000 receiving yards, making him the sixth player in franchise history to do so and the first since Torry Holt finished a run of eight-straight seasons from 2000-2007.
WR Cooper Kupp needs four receptions to tie Isaac Bruce and Marshall Faulk (87) for the 10th-most in a single season in franchise history.
TE Gerald Everett is 28 receiving yards away from 1,000 in his career. He would become the 13th tight end in franchise history to do so.
TE Tyler Higbee needs one more 100-plus yard receiving game to become the second TE in franchise history to record four in their careers with the Rams.
RB Malcolm Brown is 17 rushing yards away from a single-season career high.
S Eric Weddle is five tackles away from 100 on the season. It would be his first 100-tackle season since 2014 and the fourth of his career. Weddle would be one of only two active safeties to have four seasons with 100-plus tackles, joining Antoine Bethea. Weddle would also be one of only six players in NFL history to have four 100-plus tackles seasons while playing safety. active safeties to have four seasons with 100-plus tackles, joining Antoine Bethea. Weddle would also be one of only six players in NFL history to have four 100-seasons while playing safety.

- Weddle will play his 200th career game on Saturday. Weddle's 199 games played through Week 15 is the third-most amongst all active safeties.

- CB Jalen Ramsey is one interception away from 10 in his career.

- Ramsey is also one interception return yard away from 100 in his career.

- CB Troy Hill is one interception away from a single-season career high (three).

- DT Aaron Donald is 2.0 sacks away from tying Kevin Greene (72.5) for second on L.A.'s all-time sacks leaderboard.

- DL Michael Brockers is 1.5 sacks away from passing Jack Youngblood and Sean Gilbert (24.0) and moving into 14th on L.A.'s all-time sack leaderboard.

- LB Clay Matthews is 8.5 sacks away from 100 in his career. He would become the ninth linebacker to accomplish the feat and the fourth active player to do so.

- LB Cory Littleton is two tackles away from establishing a single-season career-high, passing his 2018 total of 125 tackles.

- K Greg Zuerlein is one field goal away from 200 made field goals in his career.

- P Johnny Hekker is two punts away from 600 in his career.

COACHES' CORNER





On January 12, 2017, Los Angeles Rams Owner/ Chairman E. Stanley Kroenke named Sean McVay the 23rd full-time head coach in franchise history. McVay became the youngest coach in modern NFL history.

In McVay's second season guiding the Rams, the 32-year-old leader turned in one of the best seasons in franchise history. The Rams posted a 13-3 record, which tied for the second-best record in franchise history, won a pair of playoff games and advanced to the Rams fourth Super Bowl appearance days after his 33rd birthday, becoming the youngest NFL head coach to ever help his team to a Super Bowl.

The 2018 Los Angeles Rams built on the successful foundation McVay and company laid in their first season in 2017. With the guidance of McVay, the Rams' passing attack finished among the top-10 in passing vards per attempt (8.33, 4th), passing vards per game (295.6, 5th) and touchdowns (32, tied for 8th). Third-year QB Jared Goff set career-bests across the stat sheet, amassing 4,688 passing yards, the second-best single-season output in Rams history.

In the run game, RB Todd Gurley II followed up an MVP caliber 2017 season with an equally impressive 2018 campaign in which he led the NFL in touchdowns (21) and points socred amongst non-kickers (132) for the second-consecutive year. His 17 rushing touchdowns were a career-high and the second-most single season rushing scores in Rams history.

The Rams are the league's top-scoring team (1,005) since the start of the 2017 season and are the only team in the NFL to have scored over 1,000 points in the two-year span.

L.A. added star power to its defensive unit following the 2017 season. The Rams played stout defensive football down the stretch, securing a first-round bye in the 2018 playoffs. The Rams held the Patriots offensive attack to only 13 points in Super Bowl LIII. The defense was led by DT Aaron Donald, who posted a franchise-best 20.5 sacks, the most ever by a defensive tackle. Donald recorded 183.5 sack yards, the most ever by a defender in a single season. As a unit, the Rams ranked sixth with 1.6 takeaways per game.

The Rams special teams unit continued to flourish during the 2018 season, highlighted by LB Cory Littleton earning his first-career Pro Bowl nod. Littleton blocked a pair of punts during the 2018 season. K Greg Zuerlein converted on a 57-yard game winning field goal in overtime of the NFC Championship game to send the Rams to the Super Bowl. The 57-yarder marked the longest game-winning kick in playoff history.

In his first season guiding the Rams, McVay completed one of the greatest offensive turnarounds in NFL history. He helped the Rams move from the 32nd-ranked scoring offense in 2016 to the league's top-scoring team in 2017, marking the first time in league history a team has gone from last to first in scoring. The first-year head coach led the Rams to an 11-5 record and their first NFC West title since the 2003 season, earning the team's first playoff berth since 2004.

Following his first season in L.A., McVay was named The Associated Press Coach rollowing his list season in L.A., includy was harried the Associated Press Coach of the Year, becoming the youngest head coach to ever win the award. RB Todd Gurley II brought home Offensive Player of the Year honors, while DT Aaron Donald was named the Defensive Player of the Year, marking the first time in the 45 year history of the awards there was a sweep of three of the league's top awards. The Rams placed eight players in the 2018 Pro Bowl, the most in a single season by the franchise since the 1999 campaign.

Under McVay's guidance in 2017, second-year QB Jared Goff flourished, earning his first Pro Bowl appearance. Goff completed 296-of-477 (62.1 percent) of his passes for 3,804 yards with 28 touchdowns and seven interceptions posting a 100.5 QB rating on the season. Gurley led the league in scrimmage yards finishing the year with 2,003 yards, including 1,305 rushing yards and 788 receiving yards. Additionally, Gurley was the league's highest scoring non-kicker posting 19 total touchdowns on the season.

The Rams defense posted the fourth-most sacks (48.0), tied for sixth in interceptions (18) and finished the 2017 campaign fifth in total takeaways with 28 on the season. The 28 takeaways directly resulted in 126 points for L.A., the second-best total in the NFL.

In his first season as head coach, the Rams special teams unit played an integral part in the team's success and was rewarded with a total of four special teamers being named to the Pro Bowl. The L.A. special teams unit was a top-10 finisher in 18 of the 22 statistical categories in the 2017 special-teams rankings.

Before joining the Rams, McVay completed his third season as the Redskins' offensive coordinator in 2016 after initially being promoted to the position on January 15, 2014. Prior to his promotion during the 2014 offseason, McVay spent three seasons as the team's tight ends coach (2011-13) and one as an offensive assistant (2010).

McVay served as an offensive assistant to the Redskins in 2010 in addition to working with the tight ends during the final four weeks of the season following coach Jon Embree's departure. The Redskins offense ranked eighth in the NFL in passing yards per game (244.6) and tight end Chris Cooley ranked second among NFL tight ends in receptions (77) and third in receiving yards (849).

McVay joined the Redskins prior to the 2010 season after an undefeated regular season with the Florida Tuskers of the United Football League (UFL). The Tuskers finished a perfect 6-0 before losing in the UFL's inaugural championship game.

During his time in Tampa Bay, McVay worked closely with wide receiver Antonio Bryant, who recorded career highs in receptions (83), receiving yards (1,248), and touchdowns (seven), en route to winning The Sporting News Comeback Player of

Following his second season as an NFL head coach, McVay ranked 17th on Fortune Magazine's World's Greatest Leaders Top-50 List. McVay is joined on the list by the likes of Bill Gates and Jacinda Ardern, the Prime Minister of New Zeland. The complete rankings are found in the May 2019 issue of Fortune.

McVay graduated from Miami University (Ohio) where he played wide receiver from 2004-07, earning Miami's Scholar- Athlete Award in 2007. His grandfather, John, served in various roles – including vice president/director of football operations from 1983-94 – for the San Francisco 49ers from 1979-95, overseeing five Super Bowl championship squads and earning induction into the 49ers Hall of Fame in 2013.

Kyle Shanahan was named the 20th head coach of the San Francisco 49ers on February 6, 2017, after spending the previous two seasons as the offensive coordinator of the Atlanta Falcons.

During his second season at the helm of the 49ers, the 2018 team overcame adversity early in the season after top free agent acquisition RB Jerick McKinnon tore his ACL prior to Week 1 and starting QB Jimmy Garoppolo in Week 3, putting an end to both of their seasons. Despite the setback, Shanahan, his coaches and the young core of the team stepped up to the challenge and endured the ups and downs of the season. Šecond-year TE George Kittle set an NFL record for most receiving yards by a tight end in a single season (1,377) while recording the most yards after catch by any player in the NFL since 2010 (870). Kittle earned Second-Team AllPro honors, as well as his first Pro Bowl



selection, after his historic season. Following injuries to both Garoppolo and QB C.J. Beathard, undrafted QB Nick Mullens was able to fill the void and excel for San Francisco's offense after being promoted to the active roster from the team's practice squad on September 26. Mullens started the final eight games of the season and accumulated the fourth-most passing yards by a quarterback in his first eight career games since 1970 (Patrick Mahomes, KC; Andrew Luck, Ind.; Cam Newton, Car.).

On the defensive side of the ball, DL DeForest Buckner earned his first Pro Bowl appearance after leading the pass rushing unit with a career-high 12.0 sacks, which was the second-most among NFL DTs and the fourth-most by a member of the 49ers since 2000.

In his first season as head coach, Shanahan led the team to a 6-10 record, which was a four-game improvement from the previous year. After a difficult stretch to start the season, the 49ers won six of their final seven games, including victories in five-straight games to close out the season. With six wins on the season, San Francisco set the NFL record for the most wins by a team in NFL history that started 0-9. The 49ers closed the season as one of the hottest teams in the NFL, posting a perfect 5-0 record in December. San Francisco was the only team in the league to have a perfect record over the last month of the regular season as Shanahan became the fourth rookie NFL head coach in franchise history (Buck Shaw – 1950; Frankie Albert – 1956 & George Seifert – 1989), and the first in the NFL since Tony Sparano in 2008, to go undefeated in the month of December.

San Francisco's offense reached new heights under Shanahan in 2017. The 49ers ranked 12th in the NFL, averaging 349.2 yards per game, the highest output by the team since 2012 (361.8 - 11th). The team also finished the year with 3,925 net passing yards, the most in a single season since 2000 (4,239). QB Jimmy Garoppolo, who went 5-0 as a starter and engineered four, second half comeback wins, set the franchise record for most passing yards in his first five starts. QB C.J. Beathard set the single-season franchise record for attempts (224), completions (123) and passing yards (1,430) by a rookie quarterback. The offense also featured WR Marquise Goodwin who set career highs in both receptions (56) and receiving yards (962), as well as Pro Bowl selections for FB Kyle Juszczyk (second) and T Joe Staley (sixth).

Defensively, San Francisco battled through multiple injuries that left several key 49ers on the Injured Reserve List early in the season, but the 49ers defense improved as the season progressed. Over the final six weeks of the season, San Francisco held opponents to an average of 87.7 rushing yards per game while allowing 100 rushing yards just once in that span. The defense was led by DL DeForest Buckner who tallied 61 tackles and tied for second on the team with 3.0 sacks. The defense also had good productivity from rookies, including DL Solomon Thomas, who led the team with 10 tackles for loss while notching $3.0~{\rm sacks}$, and CB Ahkello Witherspoon, who tied for the team lead with two interceptions.

Special teams lived up to its name for the 49ers in 2017. K Robbie Gould had a career year, leading the NFL with a career-high 39 made field goals and finishing third in the NFL with a career-high 145 points. Gould's 39 made field goals were the second-most in a single-season in franchise history (K David Akers – 44 made field goals in 2011) and tied for the third-most in a single-season in NFL history. P Bradley Pinion set a career high with a 41.3 net punting average and the punt coverage unit ranked second in the NFL, allowing only 4.2 yards per return. Shanahan has 15 seasons of coaching experience at the NFL level, including nine as an offensive coordinator for the Atlanta Falcons (2015-16), Cleveland Browns (2014), Washington Redskins (2010-13) and Houston Texans (2008-09). In six of his nine seasons as an offensive coordinator (2008-09, 2012-13 and 2015-16), Shanahan has directed an offense that ranked in the top 10 in the NFL in yards

Following the 2016 season, Shanahan was named Associated Press Assistant Coach of the Year, Coordinator of the Year by The Sporting News and Assistant Coach of the Year by the Pro Football Writers of America after a record-setting performance by the Falcons offense en route to capturing the NFC South division title and an appearance in Super Bowl LI.

Born December 14, 1979, in Minneapolis, MN, Shanahan played wide receiver at Duke University before transferring to the University of Texas in 2000, where he spent two seasons. He and his wife, Mandy, have three children – Stella, Carter and Lexi. Shanahan's father, Mike, who served as the 49ers offensive coordinator from 1992-94, was the head coach of the Denver Broncos (1995-2008) and the Washington Redskins (2010-13), where he accumulated an overall win total of 178 victories (eight postseason), including victories in Super Bowls XXXII and XXXIII.

COORDINATORS' CORNER



RUN AND PASS GAME COORDINATORS

Aaron Kromer, Run Game Coordinator: Aaron Kromer is in his third season with the Los Angeles Rams, his second season serving as the team's run game coordinator. His philosophy of cross-training offensive linemen to play multiple positions has paid dividends in 2019 after fielding a line that saw continuity in 2017 and 2018. During the 2018 campaign, the offensive front kept the same five starters for all 16 regular season games, stabiliting OR larged Coff to account vision and actuality after. catapulting QB Jared Goff to a career-year and a rushing attack that finished in the top-three in touchdowns (2nd), rushing first downs (tied-2nd) and rush yards per game (3rd).

In 2017, with the help of Kromer and the offensive coaching staff, the Rams improved from the 32nd ranked scoring team in 2016 to the league's top-scoring team in 2017.

A veteran of more than 18 years as an offensive line coach, Kromer came to Los Angeles prior to the 2017 season after serving the previous two seasons in the same capacity with the Buffalo Bills. In his 19 years as an NFL offensive line coach or coordinator, Kromer has helped 16 players earn a total of 23 Pro Bowl appearances.

Shane Waldron, Pass Game Coordinator: Waldron is entering his sixth NFL season, third with the Los Angeles Rams, second season serving as the team's passing game coordinator and first season as quarterbacks coach.

In 2019, Waldron has helped QB Jared Goff throw for 3,996 yards with 17 touchdowns. From Weeks 4-5, Goff threw for a combined total of 912 yards, becoming just the fifth quarterback since 1950 to tally more than 900 combined passing yards in a two-game stretch. Goff's 912-yard total was the fourth-highest since the 1950 season.

Under Waldron's guidance in 2017, the tight end duo of Tyler Higbee and Gerald Everett combined for 539 yards, three touchdowns and averaged 13.1 yards per reception. Everett recorded a 69-yard reception in his second game as a professional which tied for the second-longest reception by a tight end during the 2017 season.

Previously, Waldron served as the Washington Redskins offensive quality control coach for the 2016 season. That season, Washington's offense broke the franchise record for total net yards in a single season (6,454), surpassing the previous team record set in 1989.

FASSEL'S FLYERS

The Rams have developed a reputation for delivering the unexpected in the kicking game, and special teams coordinator John Fassel is at the helm of the trickery that has helped the Rams become one of the NFL's best when it comes to special teams.

Fassel is in his eighth season leading the Rams specialists. In his time, consistent play from the long snapper, kicker and punter positions has helped L.A. post one of the most consistent special teams units in the NFL.

K Greg Zuerlein moved into second



Special Teams Coordinator John Fassel

place in franchise history with 792

career points in a 2019 Week 4 loss to Tampa Bay. Zuerlein has scored 853 points in his NFL career.

Since entering the league in 2012, P Johnny Hekker leads the league in net punting average (43.4). Hekker and the punt team have held opposing returns to a 6.6 yard average punt return, the best of any kicker from 2012 through Week 15 of the 2019 season.

PHILLIPS' PHILOSOPHIES

Wade Phillips, who is in his 50th year of coaching, enters his third season with the Rams as defensive coordinator on Head Coach Sean McVay's staff.

A veteran coach entering his 42nd NFL season, Phillips owns 37 years of experience as a defensive coordinator or head coach. Phillips continued his streak of helping teams to the playoffs in his first season with the organization when the Rams clinched the NFC West in 2017, marking the eighthstraight team that has made the postseason in Phillips' first year with the organization.



Defensive Coordinator Wade Phillips

After adding defensive star power in advance of the 2018 campaign, the Rams' defensive unit gelled in the second half of a season and was a major contributor to the playoff success of the franchise. In 2018, L.A. ranked third in the league in takeaways (30).

DT Aaron Donald was named The Associated Press Defensive Player of the Year for a second-consecutive season in 2018 after posting a franchise-best 20.5 sacks, the most by an interior defensive lineman since sacks became official in 1982. As a team, the Rams recorded 41.0 sacks and 100 quarterback hits in Phillips' second season leading the defense.

Donald was named AP Defensive Player of the Year for his efforts. Donald became the first player in Rams history to ever earn the distinction of AP Defensive Player of the Year. In 2017, Donald racked up 52 tackles, 31 solo (according to coaches' stats), 11.0 sacks for 95 yards, five forced fumbles, one fumble recovery and two passes defensed, despite playing in only 14 games. Donald had team highs in sacks (11.0), quarterback hits (27) and forced fumbles (5).

Phillips has been a part of 21 different top-10 defensive units during his NFL career and has coached a total of 31 Pro Bowlers, including Pro Football Hall of Famers Elvin Bethea, Curley Culp, Rickey Jackson, Bruce Smith and Reggie White.

LOS ANGELES RAMS COACHES



KEY CONTRIBUTORS



(1)

OFFENSE

- WR Cooper Kupp Third-year pro has played in 37 regular season games with 26 starts and appeared in one postseason contest. Recorded a career-best 11 receptions in a 2019 Week 3 win at Cleveland. Posted a career-high 220 yards receiving with one touchdown on seven receptions vs. Cincinnati (10/27/19), the most receiving yards in an International Series game in league history. Recorded his first 1,000-plus yard receiving season in 2019. Has 185 career receptions for 2,466 yards and 19 touchdowns.
- TE Tyler Higbee Played in 61 career regular season games with 52 starts in addition to starting all four postseason contests he's appeared in. Recorded a career-high 52 receptions for a career-best 546 yards and two touchdowns in 13 games in 2019. Posted three-straight 100-plus yard receiving output from Weeks 13-15. Has caught 112 passes for 1,218 yards with six touchdowns in his career.
- LT Andrew Whitworth 14th-year pro has started 209-of-213 career regular season games played and started all 10 postseason games he has played in. Named the team's 2018 and 2019 Walter Payton Man of the Year candidate for his work in the community. Voted a team captain by his peers all three seasons with the Rams. Named to his fourth-career Pro Bowl following the 2017 campaign. Became only the second offensive lineman in league history to start a win against all 32 NFL teams.
- LG Austin Corbett Second year professional out of Nevada. Originally drafted with the first pick in the second round of the 2018 NFL Draft by Cleveland. Traded to the Rams on Oct. 15, 2019. Has played in 20 games with six starts through Week 15 of the 2019 season.
- C Austin Blythe Fourth-year pro has appeared in 53 regular season games with 31 starts, including all 16 games of the 2018 campaign at the right guard position. Started a Week 10 contest against the Steelers at left guard and a Week 12 win over the Bears at center. Earned his first postseason start in his second-career playoff game in 2018 NFC Divisional Round, the first-of-three postseason starts. Joined the team via waivers from the Indianapolis Colts prior to the 2017 campaign. Committed only three penalties and allowed 1.0 sacks through Week 16.
- RG David Edwards Rookie out of Wisconsin, drafted in the fifth round (No. 169 overall) of the 2019 NFL Draft. Played in 14 games with eight starts through Week 16 of his rookie season. Earned his first-career start in a Week 7 win at Atlanta, where he helped provide a pocket for QB Jared Goff to throw for 268 yards, without absorbing a sack. Helped prevent Goff from being sacked in three of his first four starts and then again in Week 14 against Seattle.
- RT Rob Havenstein Fifth-year pro, started all 68 career regular season games played and all four postseason contests. Has committed only 19 penalties in 68 regular season games. A second-round selection (No. 57 overall) by the Rams in the 2015 NFL Draft, signed a contract extension prior to the 2018 campaign.
- WR Brandin Cooks Acquired by the Rams via a trade that sent the Rams 2018 first-round pick to the Patriots. Signed a five-year contract extension prior to reporting to the 2018 training camp. Sixth-year pro has played in 86 regular season games with 74 starts. Posted at least 1,000 yards receiving in each of the last four seasons. Became the first player in NFL history to record three-straight 1,000-yard receiving seasons on three different teams. Recorded 395 career receptions for 5,651 yards and 33 touchdowns. Started all six postseason contests in his career, including back-to-back Super Bowl appearances. Led the Rams in Super Bowl LIII with 120 yards receiving.
- WR Robert Woods The USC product has played in 98 regular season games with 88 starts through Week 16 of the 2019 season. Led the team with 86 receptions for 1,219 yards, which were both new single-season career highs during the 2018 regular season. Led the team in receptions (nine) and receiving yards (142) against the Falcons in the 2017 NFC Wild Card game. Woods' 142 receiving yards was the fourth-highest output in a single postseason game in Rams history and is the fourth receiver in franchise history to post 100-plus receiving yards in their postseason debut with the Rams. Started all four postseason games played.
- QB Jared Goff Started all 52 regular season games he has played in as a professional and all four postseason contests. During the 2019 regular season, completed 338-of-535 passing attempts for 3,996 yards, 17 touchdowns, 15 interceptions and a 84.8 QB rating. Recorded three-straight games with over 350 yards while completing at least 75 percent of his passes, the longest streak in league history (2018 Weeks 2-4). Established second-highest passing output in his career with 465 yards passing vs. Minnesota in 2018 Week 4 win with a career-high 158.3 QB rating, the most passing attempts by a QB with a perfect QB rating in league history. The 14th QB since 1950 to throw for over 10,000 yards in their first 40 starts. Became the fourth-youngest quarterback to start a Super Bowl.
- RB Todd Gurley II Fifth-year pro has started 70-of-71 career regular season games played. Recorded his first-career 200-plus yard rushing game against Denver (10/14/18), totaling 208 yards on 28 attempts with two rushing touchdowns. Has carried the ball 1,230 times for 5,288 yards and 56 touchdowns in his career. Added 216 receptions for 2,069 receiving yards and 12 touchdown receptions. Has 7,357 yards from scrimmage and 68 total touchdowns in his career. Rushed 14 times for 101 yards in his playoff debut against Atlanta, becoming the first Rams running back to notch a 100-plus yard game in his postseason debut since 1945. Posted over 100 yards rushing in back-to-back playoff games in 2017 Wild Card and 2018 Divisional Round.
- **TE Gerald Everett** Third-year pro has played in 43 regular season games with four starts, in addition to one postseason start in four postseason games played in his career. Posted a career-best 408 yards on a career-high 37 receptions with two touchdowns through the first 11 games of the 2019 season. In his career, totaled 972 yards receiving on 86 receptions.
- WR Josh Reynolds Third-year pro has played in 46 regular season games with 11 starts and appeared in four postseason contests with two starts. During the 2018 regular season, posted career highs in receptions (29) and receiving yards (402), while averaging 13.9 yards per reception, with five touchdowns. The Texas A&M product rushed the ball twice for a total of eight yards in 2018. In his career, Reynolds has posted 800 yards on 59 receptions with seven total touchdowns.

DEFENSE

(6)

- **DE Michael Brockers**The eighth-year pro started 119-of-121 career regular season games played and all four postseason contests. The LSU product has 23.0 career sacks, nine passes defensed, two forced fumbles and one fumble recovery. Recorded his first sack of the 2019 season in a Week 2 win over the Saints. Ranks fourth on the team with 60 total tackles through Week 15 of the 2019 season. Started his playoff debut, a 2017 Wild Card contest against the Falcons, recorded 0.5 sack in 2017 Wild Card contest, a sack split with DT Aaron Donald.
- NT Sebastian Joseph-Day First-year pro earned his first-career start in the 2019 season opener in Carolina. Picked up his first-career sack in Week 4 of the 2019 season against Tampa Bay. Was inactive for all 16 regular season games and all three postseason contests as a rookie in 2018. Selected in the sixth-round, No. 195 overall of the 2018 NFL Draft. Has recorded 37 total tackles and 2.0 sacks in 14 games played with 13 starts through Week 15 of the 2019 season.
- **DT**Aaron Donald Five-time Pro Bowler has started 88-of-92 regular season games played in addition to all four postseason games. Recorded his first sack of the 2019 season in a Week 3 win at Cleveland. Posted first 2.0 sacks of 2018, his eighth-career multi-sack game, in a Week 4 win over Minnesota, tallied at least 1.0 sack in 10 of the final 13 games of the 2018 regular season, including a career-best 4.0 sacks in a 2018 Week 7 win at San Francisco. Posted seven multi-sack games in 2018, finishing with 20.5 sacks on the season, a new career-best and the most in a single season by a Rams defender. Won back-to-back NFL Defensive Player of the Year awards in 2017 and 2018. Has 70.5 career sacks.
- LB Clay Matthews 11th-year pro out of USC returns to Southern California for the 2019 campaign. Started 148-of-154 regular season games played, in addition to 15 starts in 15 postseason contests. In his career, recorded 91.5 sacks, 198 quarterback hits, 127 tackles for loss, 17 forced fumbles, recovered five fumbles, snared six interceptions and scored two touchdowns. Posted his first sack as a Ram and the team's first sack of the 2019 campaign in the Week 1 win at Carolina, recorded a sack-fumble in a Week 2 win over the Saints and his first multi-sack game for L.A. in a Week 3 win at Cleveland. Posted 8.0 sacks this season, his highest single-season output since 2014.
- OLB Dante Fowler Jr. Fifth-year pro has played in 61 regular season games with 19 starts through Week 15 of the 2019 season, after starting six games as a Ram in 2018. Joined the Rams via a trade before the 2018 trade deadline. Recorded a career-best 3.0 sacks in a Week 7 win at Atlanta. Has 40 career QB hits, 31 tackles for loss, 25.0 sacks, five forced fumbles and five tumble recoveries. Recorded the Rams first sack of the 2018 postseason in his first postseason start in the NFC Divisional Round. Started the NFC Championship and pressured Drew Brees in OT, forcing an interception.
- LB Troy Reeder Rookie undrafted free agent out of Delaware. Earned a spot on the Rams 53-man roster following his rookie training camp. Made defensive debut in a Week 4 loss to Tampa Bay. Earned first career start in Week 5 game at Seattle. Became the only undrafted rookie to record double-digit tackles in each of his first two career starts since at least 2000. Ranks seventh on the Rams defense with 45 tackles (27 solo) through Week 15.
- LB Cory Littleton Fourth-year pro has played in all 62 regular season games and four postseason games since joining the team as an undrafted free agent following the 2016 NFL Draft Made 35 career regular season starts, including all 14 in 2019. In 2019 Week 1 contest, posted 14 tackles, an interception, a forced fumble and a fumble recovery. Currently leads the Rams with 124 total tackles through Week 15. Tied for a team-best two interceptions. Tallied 25 passes defensed, 11 quarterback hits, 16 tackles for loss, three forced fumbles, six interceptions and 7.5 sacks in his career. Blocked a punt vs. Chargers in 2018 Week 3 and at San Francisco Week 7, deflected a punt in a Week 5 win at Seattle in 2018. His 125 tackles were tied for the 10th-most in the NFL during the 2018 campaign. Earned Pro Bowl honors as a special teamer following the 2018 season.
- CB Troy Hill Fifth-year professional, has played in 57 career games with 23 starts. Has recorded 134 tackles, including 112 solo stops in his career. Snared four career interceptions and posted 19 passes defensed. Played in all 14 games with nine starts in 2019. Totalled 41 tackles (32 solo), eight passes defensed and two interceptions in 2019. Had a career game in a Week 11 win over the Bears, finishing with six solo tackles, 1.0 sack, one interception and three passes defensed. It marked the first time since 2013 a Rams DB has posted a sack and an interception in the same game.
- CB Jalen Ramsey Fourth-year professional, has played in 59 career games with 58 starts. Acquired via a trade with Jacksonville on 10/15/19. Has recorded 239 tackles, including 209 solo stops in his career. Snared nine career interceptions and posted 47 passes defensed. Played in 10 games with nine starts in 2019. Totalled 46 tackles (40 solo), three passes defensed and forced two fumbles this season.
- **S**Eric Weddle A six-time Pro Bowler, has appeared in 199 games with 184 starts through Week 15 of his 13th NFL season. Started 16 games in each of his last three seasons. His 29-career interceptions ranks third among active safeties. In 2017, posted six interceptions, one of which he returned for a touchdown. Earned three Pro Bowl honors the last three-consecutive seasons.
- S Taylor Rapp Rookie out of Washington, selected in the second round (No. 61 overall) by the Rams in the 2019 NFL Draft. Has appeared in 13 games with eight starts in his career. Posted 88 total tackles and seven passes defensed through Week 15. Recorded 25 tackles as a substitute through Week 6, which were the most tackles by a substitute player through the first six games before earning his first start. Snared his first interception in a Week 13 win and returned it 31 yards for a pick-six.
- S Marqui Christian Fourth-year pro has played in 53 games in his NFL career and made his first-career start in a Week 8 win over Cincinnati as a part of the International Series. Recorded 68 career tackles, including 52 solo stops. Added three passes defensed and one QB hit in his career. Appeared in all 13 games in 2019 and posted 29 tackles (22 solo) with one tackle for loss and two passes defensed.
- CB Nickell Robey-Coleman Sixth-year CB earned first start as a Ram in a 2017 Week 2 contest. Played in 109 regular season games with 22 starts in his career. Tallied 32 total tackles (29 solo) with three tackles for loss, five passes defensed and two forced fumbles this season. Posted six career interceptions and two returned for touchdowns.
- OLB Samson Ebukam Third-year pro out of Eastern Washington played in 46 regular season games with 21 starts through Week 15 of the 2019 season, in addition to four postseason games with two postseason starts. Tallied 44 tackles (24 solo) through Week 15 of the 2019 season. Forced a fumble in back-to-back games, at Denver, at San Francisco (2018 Weeks 5-6) and his third of the season at New Orleans in a 2018 Week 9 contest. Posted a career-high 2.0 sacks in 2019 Week 14 game against Seattle. Became the first player to record a sack, an interception and two touchdowns since sacks became an official stat in 1982.



PRIMED FOR PRIMETIME

L.A. is amongst the league leaders in a handful of offensive categories during primetime games in the last two seasons. Since 2018, the Rams rank third in total yards (3,777) and third in total points (254).

2018-2019 Total Yards in Primetime Games

Team	Games	<u>Yards</u>
1. New England Patriots	10	3,972
2. Kansas City Chiefs	10	3,944
3. Los Angeles Rams	10	3,777
4. Green Bay Packers	10	3,594
5. Dallas Cowboys	10	3,544

2018-2019 Total Points in Primetime Games

Team	Games	Points Points
1. Kansas City Chiefs	10	313
2. New England Patriots	10	290
3. Los Angeles Rams	10	254
Pittsburgh Steelers	10	224
5. Dallas Čowboys	10	222

The Rams' defense has also been impressive in primetime games over the last two seasons, finishing tied for fifth in takeaways (17) and first in total tackles (637).

2018-2019 Takeaways in Primetime Games

Team	<u> </u>	<u>Takeaways</u>
1. New England Patriots	10	22
New Orleans Saints	8	19
3t. Chicago Bears	8	18
3t. Pittsburgh Steelers	10	18
5t. Los Angeles Rams	10	17
5t. Dallas Cowboys	10	17

2018-2019 Total Tackles in Primetime Games

Team	Games	Total Tackles
1. Los Angeles Rams	10	637
2. Dallas Čowboys	10	624
3. Kansas City Chiefs	10	614
Pittsburgh Steelers	10	594
5. Green Bay Packers	10	547

LONGEST TENURED RAMS



There are five current Rams who have played at least 75 regular season games for the franchise, led by LS Jake McQuaide with 142 career regular season games played in a Rams uniform. McQuaide has played in every game since joining the franchise as an undrafted free agent following the 2011 NFL Draft.

Johnny Hekker (126), DL Michael Brockers (121), K Greg Zuerlein (117) and DT Aaron Donáld (92) join McQuaide for most games played for the Rams organization.

McQuaide is the longest-tenured Ram and is the only player on the team that was signed or drafted prior to the arrival of General Manager Les Snead in advance of the 2012 NFL Draft.

Pos.	Player	Games Played for the Rams
LS	Jake McQuaide	142
Р	Johnny Hekker	126
P DL	Michael Brockers	121
K	Greg Zuerlein	117
K DT	Aaron Donald	92

T Andrew Whitworth (213) has the most NFL games played of anyone on roster. Whitworth started his 200th game in Week 5 at Seattle and has started 209 games in his career.

FRESH FACES

Despite returning 18 of 22 starters from the team's 2018 Super Bowl run, the Rams have 19 new faces, including 11 rookies, as the team enters the midway point the 2019 regular season.

Of the 19 new faces, 11 are on defense, including a pair of six-time Pro Bowlers in LB Clay Matthews and S Eric Weddle. The Rams used five-of-eight 2019 draft selections on the defensive side of the ball, including L.A.'s top draft selection, S Taylor Rapp, in the second round of the 2019 NFL Draft. L.A. acquired All-Pro CB Jalen Ramsey and LB Kenny Young in a mid-October trade with the Jaguars.

Offensively, the Rams added reserve QB Blake Bortles in free agency before using a third-round selection on RB Darrell Henderson Jr. out of Memphis. L.A. used two additional draft picks on a pair of tackles in Bobby Evans out of Oklahoma and David Edwards out of Wisconsin. There are five college free agents that made the Rams roster - TE Kendall Blanton out of Missouri, OLB Natrez Patrick out of Georgia, LB Troy Reeder out of Delaware and WR Nsimba Webster out of Eastern Washington. Following roster cuts, the Rams signed C Coleman Shelton from the Cardinals. L.A. traded for OL Austin Corbett in Week 6 Week 6.

Pos.	Name	College Heigh	ght '	Weight	Obtained
Free	Agents (4):				
QB LB C S	Blake Bortles Clay Matthews Coleman Shelton Eric Weddle	Central Florida USC Washington Utah	6-3	299	
KOOK	t ies (12): Taylor Rapp	14/ 1: (000	DO 140
RB CB TDT TS TE SOLB WR	Darrell Henderson Jr. David Long Jr. Bobby Evans	Michigan Oklahoma Washington Wisconsin Penn State Missouri Iowa	6-0 5-8 5-11 6-4 6-6 6-1 6-3 6-3 5-10	208 1 196 312 312 308 1 201 262 212 242 245	D4-'19 D5-'19
OL	Austin Corbett	Nevada	6-4		(CLE)-'19
LB	Kenny Young	UCLA	6-1	234 7	Γ(BAL)-'19
CB	Jalen Ramsey	Florida State	6-1	208 -	Γ(JAX)-'19

AGE IS JUST A NUMBER



The Los Angeles Rams are aging gracefully - after being one of the youngest teams in the league for multiple years, the team is no longer amongst the youngest in the league. Entering the 2019 season, the Rams were the 11th-youngest team in the NFL.

The average age of the Rams is 27.13 years old. The Dolphins are the NFL's youngest team with an average age of 26.73, while the Patriots are the league's oldest team with an average age of 28.44. T Andrew Whitworth is the club's oldest player at 38 years old, after celebrating a birthday on Dec. 12, and rookie CB David Long Jr. will be 21 for his entire rookie season.

HOME IS WHERE THE HEART IS





The Los Angeles Rams once again call the Los Angeles Memorial Coliseum home, the original home of the Los Angeles Rams from 1946-1979 and once again from 2016 through the 2019 campaign.

Los Angeles has a regular season record of 156-89-8 in games played at the Coliseum. Los Angeles also

hosted 11 playoff contests at the Coliseum. The Rams have gone 7-0 at home twice in its first 34 seasons in the Coliseum, during the 1973 and 1977 seasons.

Games Played

62

61



5

Player, Team

2t. Eric Weddle, LA 2t. Kevin Byard, Ten

5. Vonn Bell, NO

THE BEST ABILITY IS AVAILABILITY

Through the first 14 games of the 2019 season, the Rams feature two players who rank in the top five active players at their position in consecutive regular season games played: P Johnny Hekker (126) and S Eric Weddle (62).

Consecutive Regular	Season (Games	Played at	Р
Oonooodii to i togalai	OCUCOII .	Oulliou	i idyod dt	

1. Šam Koch, Bal	222
2. Brett Kern, Ten	190
3. Dustin Colquitt, KC	182
4. Britton Colquitt, Cle	158
5. Johnny Hekker, LA	126
Consecutive Regular Season	Games Played at S
Player, Team	<u>Games Played</u>
1. Malcolm Jenkins, Phi	101
2t, Kevin Byard, Ten	62

Weddle and DT Aaron Donald also rank amongst the top five active players at their position in consecutive regular season games started.

Consecutive Regular Season Games Started at S

Player, Team	Games Started
1. Malcolm Jenkins, Phi	101
2. Eric Weddle, LA	62
3. Kevin Byard, Ten	53
4. Harrison Smith, Min	48
5. Tyrann Mathiew, KC	46

Consecutive Regular Season Games Started at DT

Consecutive Regular Season Gaines C	olai leu al D i
Player, Team	Games Started
1. Star Lotulelei, Buf	76
2. Fletcher Cox, Phi	41
3t. Aaron Donald, LA	30
3t. Davon Godchaux, Mia	30
3t. Cameron Heyward, Pit	30

(5)

FAST AND FURIOUS

L.A.'s offense has been one of the best in no-huddle situations since Head Coach Sean McVay took over in 2017. The team has scored 147 offensive points in no-huddle situations. The point total is the highest in the league.

Offensive Points in No-Huddle Situations Since 2017

<u>Team</u>	Total Offensive Points
1. Los Angeles Rams	147
New York Giants	126
3. Tennessee Titans	105
Pittsburgh Steelers	81
5. Detroit Lions	78



READY ROOKIES

Rookies Taylor Rapp and Troy Reeder have made immediate impacts on L.A.'s defense in their first professional seasons. Rapp has tallied 88 total tackles this season while Reeder has added 45. Through the first 15 weeks of the season, L.A. is one of only four teams in the league to have multiple rookies with 45-plus tackles this season.

Teams With Multiple Rookies Recording 45-PlusTackles

<u>i eam</u>	Players (Tackles)
Los Angeles Rams	T. Rapp (88), T. Reeder (45)
Indianapolis Colts	K. Willis (58), R. Ya-Sin (45)
Arizona Cardinals	B. Murphy (69), J Thompson (47)
Miami Dolphins	C. Wilkins (50), N. Needham (45)

FOLLOW OUR LEAD

(1)

The Los Angeles Rams haven't had to worry much about making a comeback since Head Coach Sean McVay arrived in 2017. Since the 2017 season, opposing teams have spent a total of 856 minutes and 15 seconds trailing the Rams in games where L.A. led from start to finish. The time stamp is equivalent over 57 quarters of playing time. McVay and the Rams haven't trailed their divisional opponents during the entirety of the game for eight of 14 games played.

Games Where Rams Never Trailed Their Opponent (McVay Era)

Season, week, Opponent	Opp. Training Time
2017, Week 1, vs. Indianapolis Colts	57:43
2017, Week 3, at San Francisco 49ers	56:03
2017, Week 7, vs. Arizona Cardinals	49:14
2017, Week 9, at New York Giants	52:31
2017, Week 12, vs. New Orleans Saints	55:53
2017, Week 13, at Arizona Cardinals	56:41
2017, Week 15, at Seattle Seahawks	57:06
2018, Week 2, vs. Arizona Cardinals	44:29
2018, Week 3, vs. Los Angeles Chargers	51:14
2018, Week 6, at Denver Broncos	56:23
2018, Week 7, at San Francisco 49ers	51:34
2018, Week 13, at Detroit Lions	38:21
2018, Week 17, vs. San Francisco 49ers	56:57
2019, Week 1, at Carolina Panthers	43:48
2019, Week 2, vs. New Orleans Saints	38:29
2019, Week 8, vs. Cincinnati Bengals	46:06
2019, Week 11, vs. Chicago Bears	48:19
2019, Week 13, at Arizona Cardinals	54:56

HOMEGROWN TALENT



L.A. currently features four career-long players who have appeared in more than 100 games with the organization: LS Jake McQuaide (141), P Johnny Hekker (125), DE Michael Brockers (120) and K Greg Zuerlein (116). The Rams are one of only 12 teams across the NFL to have four or more active players with at least 100 games played with the original organization where they first played. New England leads the league with nine.

Teams With Four-Plus Players Who Played 100-Plus Games With Their Original Organization

viili Theil Original Organization	
Team	# of Players
New England Patriots	9
2t. Cincinnati Bengals	6
2t. Baltimore Ravens	6
2t. Dallas Cowboys	6
2t. Pittsburgh Steelers	6
6. Green Bay Packers	5
7t. Los Angeles Rams	4

Additionally, L.A.'s 2019 squad has three non-specialists who have played more than at least 150 games in their careers with any team: T Andrew Whitworth (212), S Eric Weddle (199), and LB Clay Matthews (153).

TAKING IT TO THE CRIB



The Rams' 45 interceptions are tied for second in the league since the start of the 2017 season. The Rams have taken the team's 45 picks and returned them a league-best 792 yards. L.A. is one of two teams in the league with at least eight interceptions returned for a touchdown since Defensive Coordinator Wade Phillips took over the defense.

Most Interception Return for TDs Since Start of 2017 Season

Team	INTs	TDs
1t. Los Angeles Rams	45	8
1t. Chicago Bears	43	8
3t. Cincinnati Bengals	30	6
3t. New York Giants	39	6
3t. Houston Texans	34	6
3t. New York Jets	32	6
3t. Seattle Seahawks	42	6



A TRADE A DAY KEEPS THE DOCTOR AWAY

On Tuesday, Oct. 15, 2019 the Los Angeles Rams engaged in trades with three separate teams - the Cleveland Browns, Baltimore Ravens and Jacksonville Jaguars, from which they acquired three players.

The trade frenzy marked the first time one team has made a trade with three or more teams on the same day, during the regular season. On 10/17/89, the Cowboys made trades involving three players (Darrin Nelson, Steve Pelleur and Paul Palmer) with three teams (Chargers, Chiefs and Lions).

Rams Acquired Players via Trade 10/15/19

Pos.	Player	School	Ht.	Wt. Acquired
OL	Austin Corbett	Nevada	6-4	306 T(CLE)-'19
LB	Kenny Young	UCLA	6-1	234 T(BAL)-'19
CB	Jalen Ramsey	Florida State	6-1	208 T(JAX)-'19

IN IT FOR THE LONG HAUL

In its Week 14 win over Seattle, L.A.'s offense tallied 26 first downs, including seven on a six-minute, 29 second drive that led to a touchdown reception from WR Robert Woods.

The seven first downs was L.A.'s most in a single drive this season, eclipsing its total of six first downs on seven different offensive drives this season.

Rams Drives With Six-Plus First Downs

Week, Opponent	First Downs	Drive Result
Week 1, Carolina	6	TD
Week 2, New Orleans	6	TD
Week 3, Tampa Bay	6	TD
Week 3, Tampa Bay	6	TD
Week 12, Baltimore	6	FG
Week 13, Arizona	6	TD
Week 14, Seattle	7	TD
Week 15, Dallas	6	TD

BUSY AS A (HIG)BEE

TE Tyler Higbee enters Week 16 on the heels of three-consecutive 100-plus yard receiving games. In Week 13, Higbee posted seven catches for 107 yards. Against Seattle in Week 14, the TE tallied seven catches for 116 yards. Last week against Dallas, Higbee recorded a career-high 12 catches for 111 yards.

Higbee became just the sixth TE since 1970 to have three consecutive 100-plus yard receiving games in a single season.

TE With Three or More Consecutive 100-Plus Yard Receiving Games in a Single Season

Oam	es ili a olligie ocasoli	
Player, Team	Season	<u>Streak</u>
Tyler Higbee, LA	2019	3
Travis Kelce, KC	2016	4
Jimmy Graham, NO	2013	4
Jimmy Graham, NO	2011	4
Tony Gonzalez, KC	2000	4
Ben Coates, NO	1994	3
Kellen Winslow, SD	1982	3
Kellen Winslow, SD	1980	3

Higbee also became the third TE in franchise history to record three 100-plus yard receiving games with the Rams, joining Carroll Dale and Marlin McKeever.

FAB FIVE

(6)

Through the first 14 weeks of the season, L.A. has five players with 400 or more receiving yards: Cooper Kupp (1,031), Robert Woods (950), Tyler Higbee (546), Brandin Cooks (504) and Gerald Everett (408). This is the first time in Rams history they have accomplished this.

2019 Rams With 400 Receiving Yards Through 14 Weeks

<u>Player</u>	Catches	Rec. Yards
1. Cooper Kupp	83	1,031
2. Robert Woods	75	950
3. Tyler Higbee	52	546
4. Brandin Cooks	35	504
Gerald Everett	37	408

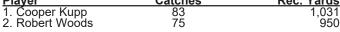
The Rams are one of 25 active franchises to do so at least once since the 1950 seaosn.

DYNAMIC DUO



The Rams are one of two teams with multiple wide receivers amassing over 950 receiving yards through the first 15 weeks of the season. Cooper Kupp (1,031) and Robert Woods (950) join Buccaneers WRs Chris Godwin (1,333) and Mike Evans (1,157) in doing so.

Rams WR With 950-Plus Receiving Yards Player Catches Rec. Yards





AYE, AYE CAPTAIN





Rams 2019 Team Captains

Under Head Coach Sean McVay, the Los Angeles Rams players voted on who would represent them as their team captains - the 2019 Rams Captains included four returning captains in T Andrew Whitworth, QB Jared Goff, DT Aaron Donald, DL Michael Brockers and P Johnny Hekker.

Whitworth and Weddle were all voted as captains in their first season with the Rams organization. Both veterans served as captains on their previous teams.



(1)

FIRST-ROUND FOCUS

The Rams have nine players on their 53-man roster who entered the league as first-round selections in the NFL Draft, four of their nine current first-round selections were drafted by the Rams.

L.A. has a trio of first-round selections made by the Jacksonville Jaguars in 2014, 2015 and 2016 in QB Blake Bortles, OLB Dante Fowler Jr. and CB Jalen Ramsey. The Rams defensive unit features five former first-round selections.

First-Round I	Play	/ers	on	the	Rams
---------------	------	------	----	-----	------

Player (Team)	Position	Draft	Selection
Blake Bortles (Jax)	QB	2014	3rd overall
Michael Brockers	DL	2012	14th overall
Brandin Cooks (NO)	WR	2014	20th overall
Aaron Donald	DT	2014	13th overall
Dante Fowler Jr. (Jax)	DE	2015	3rd overall
Jared Goff	QB	2016	1st overall
Todd Gurley II	RB	2015	10th overall
Clay Matthews (GB)	LB	2009	26th overall
Jalen Ramsey (Jax)	CB	2016	5th overall



Rams QB Jared Goff and NFL Commissioner Roger Goodell during 2016 NFL Draft

(1)

FREQUENTLY FINDING FIRST DOWNS

The Rams have continued their first down dominance in the first 14 games of the 2019 season. Dating back to the 2018 regular season, L.A. has now tallied more first downs than its opponents in 13 of its last 20 games. The team has a margin of +40 over the span.

Rams	First	Down	Total	Margin

Week (Opponent)	LA 1st Down Margin
Week 15, 2019 (Dal)	-2
Week 14, 2019 (Sea)	+10
Week 13. 2019 (Ari)	+14
Week 12, 2019 (Bal)	-17
Week 11, 2019 (Chi)	-4
Week 10, 2019 (Pit)	+1
Week 8, 2019 (Cin)	-5
Week 7, 2019 (Atl)	+9
Week 6. 2019 (SF)	-12
Week 5, 2019 (Seá)	-1
Week 4, 2019 (TB)	+9
Week 3, 2019 (Clé)	+2
Week 2, 2019 (NO)	+5
Week 1, 2019 (Car)	+1
Week 17, 2018 (SF)	+6
Week 16, 2018 (Ari)	+18
Week 15, 2018 (Phi)	+6
Week 14, 2018 (Chi)	-3
Week 13, 2018 (Det)	+1
Week 11, 2018 (KC)	+2
Total	+40

MR. 10,000



Following his 283-yard passing performance in L.A.'s Week 2 win over New Orleans, Rams QB Jared Goff eclipsed the 10,000-yard passing threshold. Goff reached the mark in his first 40 starts, becoming the third Rams quarterback to do so.

Rams QBs With 10,000-Plus Passing Yards in First 40 Starts Since 1950

000 1	
Quarterback	Yards Yards
1. Kurt Warner	11,765
2. Marc Bulger	10,947
3. Jared Goff	10,050

DOMINATING THE DIVISION



Under Head Coach Sean McVay, the Rams are 12-3 against NFC West opponents, including a perfect 5-0 against the Arizona Cardinals and have outscored the Cardinals 164-32. L.A. has outscored NFC West foes, 490-294, through McVay's first 16 divisional games. The Rams finished 6-0 in the NFC West during the 2018 season. The last time an NFC West team accomplished the feat was the Cardinals in 2008. It marked the first time the Rams swept the NFC West since 1999.

The Rams are 7-1 in NFC West road contests since the start of the 2017 season, most recently defeating the Arizona Cardinals 34-7 at State Farm Stadium. L.A. is 2-1 under McVay at CenturyLink Field. The Rams swept the Seahawks in 2018, marking the first time since 2015 L.A. has swept the Seahawks.

The Rams entered Week 17 of the 2017 season with a twogame lead in the NFC West and an 11-4 record when they decided to rest their starters against the 49ers.

The Rams outscored their divisional opponents, 171-112, during the 2017 season, which was a 59-point differential. It was the highest positive point differential in the division for the Rams since 2001, when the Rams outscored their divisional opponents 274-160, for a 114-point differential. The 2001 Rams played in a five team division and therefore had eight divisional games that season.

The Rams also posted 30-plus points against all three of their divisional opponents last season. The 2002 Rams were the last team to accomplish that feat.

Rams NFC West Contests Under Head Coach Sean McVay

Date	Opponent	Score	Differential
09/21/17	at San Francisco	41-39	+2
10/08/17	vs. Seattle	10-16	-6
10/22/17	vs. Arizona	33-0	+33
12/03/17	at Arizona	32-16	+16
12/17/17	at Seattle	42-7	+35
12/31/17	vs. San Francisco	13-34	-21
9/16/18	vs. Arizona	34-0	+34
10/7/18	at Seattle	33-31	+2
10/21/18	at San Francisco	39-10	+29
11/11/18	vs. Seattle	36-31	+5
12/23/18	at Arizona	31-9	+22
12/30/18	vs. San Francisco	48-32	+16
10/3/19	at Seattle	29-30	-1
10/13/19	vs. San Francisco	20-17	-13
12/1/19	at Arizona	34-7	+27
12/8/19	vs. Seattle	28-12	+16
Total		463-282	+196



(5)

HONOR ROLL

DT Aaron Donald brought home the first award of the 2019 season. The reigning two-time Defensive Player of the Year was named the Defensive Player of the Week following a solid outing against the Bears in the Rams win. QB Jared Goff earned the first Offensive Player of the Week honors following the Week 13 win over the Cardinals.

During L.A.'s 2018 season, six Rams combined for 12 conference honors during the regular season, including nine NFC Player of the Week accolades and three NFC Player of the Month accolades.

In his first game of the 2018 season, K Greg Zuerlein connected on four-of-live field goal attempts, including a 55-yarder from the dirt to earn the first Player of the Week honors for the Rams during the 2018 season.

Jared Goff earned his second-career NFC Player of the Week accolades after posting career numbers against the Vikings in a Week 4 game. Two days later, Goff was named the NFC's Offensive Player of the Month for September.

RB Todd Gurley II received his first 2018 Player of the Week accolades following a Week 6 performance at Denver which featured him rushing a career-high 208 yards and two touchdowns. Gurley went on to win Offensive Player of the Month for October. Gurley was named NFC POW for a Week 13 effort.

DT Aaron Donald received his first Player of the Week accolades since the 2016 season after establishing a career-high 4.0 sacks against the 49ers in a Week 7 win. Donald earned his first-career Player of the Month accolades for October 2018 and again for December 2018. OLB Samson Ebukam earned NFC Defensive Player of the Week accolades following his 1.0 sack, one interception and two touchdown game against the Chiefs in Week 11. Donald was named Week 16 POW for a 3.0-sack performance against the Cardinals performance against the Cardinals.

There were five Rams honored 10 times during the 2017 campaign with two NFC Special Teams Players of the Week, four NFC Offensive Players of the Week, one NFC Defensive Player of the Week, two NFC Offensive Players of the Month and two Special Teams Players of the Month.

Zuerlein booted his way into the Rams history books in the 2017 Week 4 win over Dallas with a 7-of-7 showing on field goal attempts, establishing a new franchise record for single-game made field goals and posting 23 points. Zuerlein was named the NFC Special Teams Player of the Month for October 2017, his first-career player of the month accolades. Zuerlein continued his hot streak becoming the first player in NFL history to be named the NFC Special Teams Player of the month in back-to-back months. months.

Player	Award	(Season)
Player Aaron Donald Samson Ebukam Jared Goff Jared Goff Jared Goff Jared Goff Todd Gurley II Johnny Hekker Johnny Hekker Johnny Hekker	NFC Def POW NFC Def POW NFC Def POW NFC Def POM NFC Def POM NFC Def POW NFC Def POW NFC Off POW NFC ST POW NFC ST POM	Week 1 (2015) Week 14 (2015) Week 4 (2016) Week 7 (2018) October (2018) Week 16 (2018) December (2018) Week 11 (2019) Week 11 (2018) Week 9 (2017) Week 4 (2018) September (2018) Week 13 (2019) September (2017) Week 16 (2018) October (2018) Week 13 (2018) Week 13 (2018) Week 5 (2012) Week 10 (2016) December (2016)
Todd Gurley II Todd Gurley II Todd Gurley II Todd Gurley II Johnny Hekker Johnny Hekker	NFC Off POW NFC Off POM NFC Off POW NFC ST POW NFC ST POW	Week 6 (2018) October (2018) Week 13 (2018) Week 5 (2012) Week 10 (2016)

COACH 'EM UP

Rams Head Coach Sean McVay took over a team that was coming off of a 4-12 season and ranked 32nd in scoring and helped transform it into the No. 1 scoring team in the league and helped secure the franchise's first NFC West title since 2003.

Due to his excellent first season and his instrumental part in revamping the Rams offense, McVay was chosen as the Associated Press Coach of the Year for 2017. He is the fourth head coach in franchise history to achieve this honor.

The last Rams head coach to win the award was Dick Vermeil in HC Sean McVay 1999. Vermeil helped guide the



Rams to a 13-3 record, winning the NFC West and culminating with the franchise's lone Super Bowl victory over the Titans, 23-16 in Super Bowl XXXIV. Chuck Knox was the only other rookie head coach in franchise history to win the award.

McVay became the youngest coach in NFL history to win the Associated Press Coach of the Year award. McVay was 31 years old during the team's final game of the season. Previously, Don Shula (34 years old) was the youngest coach to win the

Youngest Coaches to Win AP Coach of the Year Coach, Year, Team 1. Sean McVay, 2017, LA 2. Don Shula, 1964, Baltimore Colts <u>Age</u> 31

McVay became the seventh active head coach to win the Associated Press Coach of the Year Award. McVay is 4-1 against the coaches on this list. The Rams defeated Jason Garrett and the Cowboys, 35-30 in Week 4 and they defeated Sean Payton and the Saints, 26-20 in Week 12.

Active AP Coach of the	e Year Winners
Coach, Team Won With	Year(s) won AP Award
Sean McVay, LA	2017
Jason Garrett, Dal	2016
Ron Rivera, Car	2015 & 2013
Bill Belichick, NE	2010, 2007 & 2003
Marvin Lewis, Cin	2009
Sean Payton, NO	2006
Andy Reid, Phi	2002

Following his second season with L.A., McVay led the Rams to Super Bowl LIII, becoming the youngest head coach in Super Bowl history (33 years old) to guide his team to a World Championship appearance.

THAT'S MY COACH



Head Coach Sean McVay's record through the first 46 games of his coaching tenure is amongst the best start of all coaches hired since 2000.

McVay is 32-14 through his first 46 games a head coach. McVay is tied for the third-most wins of any head coach hired since 2000. Former 49ers Head Coach Jim Harbaugh had 34 wins through his first 46 games leading the franchise.

Most Wins as Head Coach Through First 46 Games since 2000				
Coach, Team	W-L	Win %		
1. Jim Harbaugh,SF	34-11-1	73.9%		
2. Bruce Arians, Ari	33-13	71.7%		
3t. Sean McVay, LA	32-14	69.6%		
3t. Chuck Pagano, Ind	32-14	69.6%		
3t. Mike Sherman, GB	32-14	69.6%		
3t. Mike Smith, Atl	32-14	69.6%		



RUNNING THROUGH THE WOODS

WR Robert Woods isn't only good at catching, but also rushing. Amongst all wide receivers since 2017, Woods (269) ranks fourth in rushing yards. Since 2017, Woods has carried the ball 35 times and amassed 269 yards on the ground and averages 7.7 yards per rushing attempt and is one of only five wide receivers with multiple rushing touchdowns in that time frame.

In the 2019 Week 1 win over the Carolina Panthers, Woods recorded 16 rushing yards on two carries (8.0 yards/rush) with a 20-yard scamper as a longest rush. This season he has recorded 100 rushing yards on 14 carries through Week 15.

Woods had 19 rushing attempts for 157 yards and averaged 8.3 yards per rushing attempt during the 2018 season. The former Trojan recorded a 56-yard rushing attempt in a Week 5 win over the Seahawks and a 4-yard rushing touchdown in a Week 16 win over the Cardinals.

Most Rushing Yards by Receiver 2017-Present

most rushing rulus by receiver 2017-1 resent	
Player, Team	Rushing Yards
1. Cordarrelle Patterson, Oak/NE/Chi	422
2. Tavon Austin, LA/Dal	369
3. Curtis Samuel, Car	274
4. Robert Woods, LA	269
5. Tyreek Hill, KC	233
J. Tyleck Till, NO	233



WINNING BIG

Since Head Coach Sean McVay took over prior to the start of the 2017 season, the Rams have won six games by at least 29 points. L.A. is one of three franchises to record at least five wins of more than 29 points in that time frame. The Rams' big wins have come twice against the Cardinals, once against the 49ers, Seahawks, Giants and the Colts.

The Ravens are tied for a league-best six big wins, while the Patriots have five big wins and New Orleans and Kansas City each have three. The Jaguars, Bears, Chargers, Chiefs and Cowboys are the only five teams with two big wins since the start of 2017.

Big Wins, Defined as Outscoring a Team by at Least 29 points 2017-2019

29-Plus Point Wins
6
6
5
3
3
3
2
2
2

I'll TAKE PASSING YARDS FOR 900

In L.A.'s Week 4 and Week 5 contests, QB Jared Goff threw for a combined total of 912 yards, becoming just the fifth quarterback since 1950 to tally more than 900 combined passing yards in consecutive games. Goff's 912-yard total is the fourth-highest since the 1950 season.

Quarterbacks With 900-Plus Combined Passing Yards In **Consecutive Weeks Since 1950**

Quarterback, Team	Season, Weeks	Yards
1. Phil Simms, NYG	1975, Weeks 5-6	945
2. Tom Brady, NE	2011, Weeks 1-2	940
3. Billy Volek, Ten	2004, Weeks 14-15	918
4. Jared Goff, LA	2019, Weeks 4-5	912
5. Drew Brees, NO	2006, Weeks 10-11	908

TOP OF THE PACK TODD

Since Rams Head Coach Sean McVay took over prior to the 2017 season, RB Todd Gurley II has been one of the most productive offensive players in the NFL.

Gurley II leads the NFL in rushing touchdowns (40), scrimmage touchdowns (52) and tied for the most rushes of over 10 yards (93) since the start of the 2017 season. The former Georgia Bulldog ranks second in the NFL in rushing yards (3,297), scrimmage yards per game (115.5) and scrimmage yards (4,851) in that same timespan timespan.

Gurley II finished amongst the best in the NFL in essentially every major rushing category including rushing yards (1,251, 3rd), rush yards per game (89.4. 2nd) and 10-plus yard rushes (35, 2nd) during the 2018 regular



season.

2017-Present Rushing Yards Lead	ers	Leaders	Le	Yards	Rushina	Present	2017-P
---------------------------------	-----	---------	----	-------	---------	---------	--------

Player, Team	Rushing Yards
Ezekiel Elliott, Dal	3,605
2. Todd Gurley II, LA	3,297
3. Derrick Henry, Ten	3,132
4. Christian McCaffrey, Car	2,840
5. Mark Ingram, NO/Bal	2,732
4. Christian McCaffrey, Car	2,840

2017-Present Rushing Yards Per Game Leaders (Min. 20 Games)

Player, ream	Rushing Tarus Per Game
Ezekiel Elliott, Dal	92.4
2. Nick Chubb, Cle	80.1
3. Chris Carson, Sea	79.7
4. Todd Gurley II, LA	78.5
5. Saquon Barkleý, NYG	75.1

2017-Present 10-Plus Yard Rush Leaders

	0.0
Player, Team 1t. Todd Gurley II, LA 1t. Ezekiel Elliott, Dal 3. Derrick Henry, Ten	10+ Rushes
1t. Todd Gurley II, LA	93
1t. Ezekiel Ellioft, Ďal	93
3. Derrick Henry, Ten	88
4. Joe Mixon, Cin	76
4. Joe Mixon, Cin 5. Melvin Gordon III, LAC	73

2017-Present Rushing Touchdown Leaders

Player, Team	Rushing TDs
1. Todd Gurley II, LA	40
2. Derrick Henry, Ten	30
3. Mark Ingram II, NO/Bal	28
4. Aaron Jones, GB	26
5t. Two players	24

2017-Present Scrimmage Yards Leaders

Player, Team	 Scrimmage Yards
Christian McCaffrey, Car	5,172
2. Todd Gurley II, LA	4,851
3. Ezekiel Elliott, Ďal	4,822
4. Julio Jones, Atl	4,295
5. Alvin Kamara, NO	4,220

2017-Present Scrimmage Yards Per Game Leaders Fram Scrimmage Yards Per Game

ı	i layer, ream	Ocininiage raids i ei Gaine
	Ezekiel Elliott, Dal	123.6
	2. Todd Gurlev II. LA	115.5
	3. Sagoun Barkley, NYG	113.8
	4. Christian McCaffrey, Car	112.4
	5. Le'Veon Bell, Pit/NÝJ	108.1

2017-Present Scrimmage Touchdown Leaders Player, Team Scrimmage TDs

1. Todd Gurley II, LA	52
1. Todd Gurley II, LA 2. Christian McCaffrey, Car	38
I 3t Alvin Kamara NO	33
3t. Derrick Henry, Ten	33
3t. Derrick Henry, Ten 3t. Mark Ingram, NO/Bal	33
ou man ingrain, reorda	



SLOT(TA) SUCCESS

WR Cooper Kupp has been amongst the league's best slot receivers through the first 15 weeks of the season, leading in receiving yards while sitting second in receptions and targets.

2019 Slot Receiver Total Receiving Yards

Player, Team	Total Yards
1. Cooper Kupp, LA	700
2. Tyler Lockett, Sea	690
3. Chris Godwin, TB	677
4. Julian Edelman, NE	641
5. Jarvis Landry, Ćle	612
•	

2019 Slot Receiver Total Targets

Player, Team	Targets
1. Julian Edelman, NE	93
2. Cooper Kupp, LA	84
3. Larry Fitzgerald, Ari	78
4t. Jamison Crowder, Was	72
4t. Jarvis Landry, Cle	72
4t. Danny Amendola, Det	72

2019 Slot Receiver Receptions

Player, Team	Receptions
1. Julian Edelman, NE	61
2. Cooper Kupp, LA	55
3. Larry Fitzgerald, Ari	51
4. Tyler Lockett, Sea	46
5. Two Tied With	45

2019 Slot Receiver Touchdowns

Player, Team	<u> I oucnaowns</u>
1. Mecole Hardman, KC	6
1t. Tyler Lockett, Sea	6
3t. Willie Snead, Bal	5
3t. Marquise Brown, Bal	5
5t. Cooper Kupp, LA	4



THOU SHALL NOT SACK

In five separate games this year, L.A.'s offensive line has not allowed QB Jared Goff to be sacked, including both contests against its NFC West foe, the Seattle Seahawks.

2019 Games Without Allowing A Sack

Week, Opponent	Result
Week 5, Seattle	L, 30-29
Week 7, Atlanta	W, 37-10
Week 8, Cincinnati	W, 24-10
Week 11, Chicago	W, 17-7
Week 14, Seattle	W, 28-12

The last time the Rams went five games in a season without allowing a sack came in the 1972 season. Since 1970, the only other time the team has done so was 1973.

2010-2019: Games Without Allowing A Sack

Season	Games Without A Sack
2019	5
2018	2
2017	2
2016	0
2015	4
2014	2
2013	4
2012	2
2011	0
2010	1

WE'RE GOING STREAKING!





Rams RB Todd Gurley II had a touchdown streak of 13-straight regular season games from 2017 Week 14 game against the Philadelphia Eagles to Week 10 of the 2018 regular season.

Gurley II had a two-game twotouchdown streak from Weeks 4-5 this season.

Gurley II's streak is a franchise record for the longest consecutive regular season game stretch with a touchdown. In the team's 2018 Week 9 loss at New Orleans, Gurley II passed Elroy 'Crazylegs' Hirsch, who previously held the Rams franchise record for consecutive regular season games with a touchdown when games with a touchdown, when

he went 11-straight games played with a touchdown spanning the 1950-1951 seasons.

Hall of Fame RB LaDainian Tomlinson has the longest regular-season touchdown streak since 1970, going 18-straight regular season games with a touchdown from 10/3/04 to 10/16/05.

Additionally, former Bill O.J. Simpson had a 14-game touchdown streak and former Redskin John Riggins, Redskin George Rogers and 49er Jerry Rice all have had 13-game touchdown streaks since 1970.

AT THE TOP OF HIS CLASS



Rams WR Cooper Kupp has been one of the best receivers drafted in the 2017 NFL Draft, recording the second-highest receptions per game total (5.0) and second-most receiving yards per game total (66.6). Kupp trails JuJu Smith-Schuster in both categories.

Kupp is also amongst the league's best receivers in draft classes since 2017, ranking second in receptions per game (5.0) and receiving yards per game (66.6), first in touchdowns (19) and fourth in receiving yards (2,466).

Receptions Per Game by Players Drafted Since 2017

Player, Team	Rec./Game
1. JuJu Smith-Schuster, Pit	5.2
2. Cooper Kupp, LA	5.0
3. D.J. Moore, Car	4.7

Receiving TDs by Players Drafted Since 2017

Receiving 105 by Players Draited Since 2017		
Player, Team	Receiving TDs	
1t. Cooper Kupp, LA	19	
1t. Kenny Golladay, Det	18	
3t. JuJu Smith-Schuster, Pit	17	
3t. Chris Godwin, TB	17	
3t. Calvin Ridley, Atl	17	

LUCKY NO. 13



WR Robert Woods has been hauling in receptions this season, currently residing as the only wide receiver in the NFL to have multiple games with 13-plus catches.

WR With 13-Plus Receptions in 2019

Player, Team	Week	Receptions
1. Jamison Crowder, Was	1	14
2. Will Fuller, Hou	5	14
3t. Tyler Lockett, Sea	9	13
3t. Keenan Allen, LAC	3	13
3t. Robert Woods, L.A.	13	13
3t. Robert Woods, L.A.	4	13
3t. Michael Thomas, NO	10	13
3t. Julio Jones, Atl	15	13



(5)

TOP GUN QUARTERBACK



Rams QB Jared Goff has been amongst the best passers in the league since McVay took over in 2017. The Cal product is one of six QBs to throw for over 11,000 yards since the start of the 2017 season. Goff's 12,488 yards are the fouth-most in the NFL during that time frame.

Goff threw for 517 yards in a Week 4 loss to Tampa Bay. It marked only the third time in franchise history a passer has thrown for over 500 yards in a single game. The fourth-year pro currently ranks fourth in passing yards through Week 15 of 2019 with 3,996 yards through the air.

Since 2017, Goff has completed 998-of-1,573 passing attempts for 12,488 passing yards, 77 touchdowns and a 95.3 QB rating.

In a Week 13 win over Arizona, Goff finished with a passer rating of 120.7 and 424 passing yards. It was the second time in his career Goff had a passer rating of 120 and over 400 passing yards, previously doing so in a 2018 Week 4 victory over the Minnesota Vikings where the gunslinger tossed for 465 yards and a quarterback rating of 158.3. Goff became just the fourth quarterback in NFL history to reach both marks twice in their first four seasons, joining Ken O'Brien, Hall of Famer Dan Marino and Peyton Manning.

2017-Present NFL Passing Leaders Sorted by Passing Yards

Player, Team	Comp/Att. Yards	TDs	QB Rating
1. Philip Rivers, LAC	1,039/1,589 12,878	81	96.8
2. Matt Ryan, Atl	1,110/1,657 12,788	79	98.2
3. Tom Brady, NE	1,091/1,702 12,497	82	95.8
4. Jared Goff, LA	998/1,573 12,488	77	95.3
5. Kirk Cousins, Min	1,063/1,559 11,872	82	100.7



MULTI-SCORE THREAT

Since entering the league in 2015, RB Todd Gurley II leads all running backs with 15 games of scoring multiple rushing touchdowns. Of those 15 games, Gurley has recorded three, three rushing touchdown performances. Three of the 15 multipages have come against score games have come against the Seahawks at CenturyLink Field. Gurley most recently scored two rushing touchdowns in the Rams 2019 Weeks 4 and 5 games.

In those 15 games, Gurley has run 279 times for 1,410 yards.

Under McVay, Gurley has been the highest scoring skill position player in the NFL with 39 rushing touchdowns, 11 receiving touchdowns and ranks
10th with 306 total points since the RB Todd Gurley II
start of the 2017 campaign. He is the



only non-kicker in the top-25 in scoring since 2017.

Multiple Rushing TD Performances Since 2015 Player, Team **Multi-TD Games** 1. Todd Gurley II, LA 15

2t. Mark Ingram II, NO/Bal 9 2t. Ezekiel Elliott, Dal 9 4. David Johnson, Ari 8 7 7 5t. Carlos Hyde, Jax/Hou 5t. LeGarrette Blount, Det

COOKS WITH CONSISTENCY





WR Brandin Cooks

Rams WR Brandin Cooks has been a consistent pass catcher since he entered the league in 2014 as a first-round draft pick by the New Orleans Saints.

Cooks posted his first 1,000-plus yard receiving season in 2015 (1,138 yards receiving) and is the only player in NFL history to post three consecutive 1,000-plus yards receiving on three different teams in a three-year span. Cooks has 5,651 career receiving yards on 395 receptions.

Since entering the league in 2014, Cooks ranks seventh in the NFL in 25-yard receptions, hauling in 58 catches of over 25

yards, including eight in 2018 and two in 2019.

Most 25-Plus Yard Receptions Since 2014

Player, Team	25-Plus Yard Receptions
1. Julio Jones, Atl	79
2. T.Y. Hilton, Ind	77
Antonio Brown	75
4. DeAndre Hopkins, Hou	71
5. Mike Evans, TB	68
Odell Beckham Jr., NYG/Cle	60
7. Brandin Cooks, NO/NE/LA	58

WARNING! HIGH SPEEDS AHEAD



The Rams roster is deep with speedsters capable of reaching top gears of 20-plus miles per hour. Since the beginning of the 2018 season, Los Angeles has had 10 players currently on the roster that have surpassed the 20 mph mark with the ball in their hands or while making a play a total of 26 times.

WR Brandin Cooks reached 21.23 miles per hour in a 2018 Week 4 contest, which is the fastest a Ram has ran in the last two seasons.

Rams Players to Reach 20 mph. 2018-2019

Tams hayers to Reach 20 mph, 2010-2013		
Pos. Player	Week	Speed (mph)
WR Brandin Cooks	Week 4	21.23
2. WR JoJo Natson	Week 2	20.93
3. WR Brandin Cooks	Week 10	20.80
4. WR Robert Woods	Week 16	20.74
5. RB Todd Gurley II	Week 6	20.72
6. WR Cooper Kupp	Week 4	20.70
7. WR Cooper Kupp	Week 4	20.58
8. CB Troy Hill	Week 6	20.55
9. WR JoJo Natson	Week 7	20.50
10. WR Josh Reynolds	Week 13	20.49
11. WR Brandin Cooks	Week 2	20.48
12. WR JoJo Natson	Week 16	20.41
13. WR JoJo Natson	Week 2	20.40
14. WR Brandin Cooks	Week 6	20.35
15. WR Brandin Cooks	Week 2	20.35
16. WR Cooper Kupp	Week 11	20.31
17. WR Brandin Cooks	Week 6	20.25
19. S Nick Scott	Week 7	20.25
19. S Marqui Christian	Week 9	20.19
20. WR Brandin Cooks	Week 11	20.15
21. WR Brandin Cooks	Week 16	20.15
22. WR Josh Reynolds	NFC Conf.	. 20.07
23. CB Troy Hill	Week 10	20.07
24. WR Brandin Cooks	Week 3	20.03
25. RB Todd Gurley II	Week 9	20.00
Bold indicates 2019 Season		



(S)

LINING THEM UP

An emphasis of Run Game Coordinator Aaron Kromer is cross training offensive linemen to play multiple positions across the line, an emphasis that is currently benefiting the Rams as rookie OL David Edwards, a tackle in college, made his first NFL start at left guard in a Week 7 win at Atlanta and at right guard in Week 10. OL Austin Blythe started at his third different position of the season in Week 11 when he anchored the center position for the Rams. After re-shuffling the line, L.A. didn't allow a sack in three-offour games spanning Weeks 7-11 this season. The front then did so again in a Week 14 victory over Seattle. An emphasis of Run Game Coordinator



L.A.'s streak of consistent line play ended in a Week 3 win at Cleveland when OL Jamil Demby was thrust into a starter role for an injured OL Austin Blythe. Blythe returned the following week at home against Tampa Bay. Demby then filled in for the injured OL Joe Noteboom in a Week 6 game he exited with an injure. with an injúry.

Last season, the Rams were the only team in the league to use the same five offensive linemen for every game that season. During the 2018 season, L.A. allowed 33 sacks, tied for the eighth-fewest sacks allowed during the regular season. Of L.A.'s 1,100 offensive snaps during the 2018 regular season, all five starters played at least 90 percent of the time while two - Austin Blythe and Rob Havenstein - played every regular season snap.

In 2017, four Rams offensive linemen cracked the top-10 for the most total snaps played by a lineman in a single season in franchise history.

One of Head Coach Sean McVay's first tasks was shoring up the Rams' offensive line - a unit that saw six different starting combinations during the 2016 campaign. The Rams were the only team in the NFL to use the same five starting offensive linemen in 15 of their contests last season before resting starters during Week 17.

THE LONGEST YARD



Since McVay took over before the 2017 season, the Rams offense has been amongst the most productive in the league. L.A. averages 397.3 scrimmage yards per game under the guidance of McVay. The Rams are one of only six teams to average at least 390 scrimmage yards over the last 46 regular season games.

This season, the Rams had a 549yard outing in Week 13, a 518-yard outing in Week 4 and a 477-yard outing in Week 5.

During the 2018 regular season, the Los Angeles Rams finished second

in the league in scrimmage yards (6,961). The Rams also finished second in the league in scrimmage yards per game (435.1).

The Rams offense amassed over 500 yards of offense in consecutive weeks (Weeks 3-4, 2018), including 556 yards in the team's Week 4 win over the Vikings, in which they averaged over 10 yards per play.

2017-Present Scrimmage Yard Per Game Leaders

	Team So	crim. Yards	Yards/Touch Y	<u>/ards/Game</u>
	1. Kansas City Chiefs	18,808	8.3	408.9
	2. Tampa Bay Bucs	18,776	8.5	408.2
	3. Los Angeles Rams	18,278	8.0	397.3
	4. New England Patriot	s 18,036	7.5	392.1
	5. Atlanta Falcons	18,006	8.0	391.4
1				

GOING GOFF IN THE SCORING COLUMN (



QB Jared Goff

QB Jared Goff has found his favorite redzone target in WR Cooper Kupp. The duo has combined for 19 touchdown strikes in only 37 games played together.

Goff's first touchdown pass of the 2019 campaign was caught by TE Tyler Higbee, the fifth touchdown from Goff to Higbee. In a Week 2 contest, Goff connected with WR Brandin Cooks for their sixth touchdown connection. In a Week 3 win at Cleveland, Kupp emeraged as Goff's most frequented touchdown recipient, connecting on their 12th and 13th touchdowns of their young careers.

Goff became the first player in league history to pass for at least 350 yards while completing at least 75 percent of his passes in three consecutive games, capped off with one of the best performances by a quarterback in league history in the team's 2018 Week 4 win over the Minnesota Vikings.

Against the Vikings last season, Goff established career highs in passing yards (465), passing touchdowns (5) and quarterback rating (158.3). Goff attempted 33 passes, which is the most pass attempts by a QB with a perfect rating in NFL history.

During the 2018 regular season, Goff was amongst the best in the league in passing yards (4,688, 4th), yards per attempt (8.4, 4th) and QB rating (101.1, 8th). His 32 passing touchdowns were tied for the sixth-most with Drew Brees and Philip Rivers.

In his first road start of his sophomore campaign, a Thursday Night game at San Francisco, the Cal product had what was then his most efficient day in the NFL, completing 22-of-28 passing attempts (79 percent) for 292 yards, three touchdowns and no interceptions with a 145.8 QB rating, earning his first road victory.

Goff threw three touchdowns in the first half of his first-career road start as a rookie in a Week 12 matchup with the New Orleans Saints in 2016, becoming the third rookie to throw three touchdowns in their first-career road start over the past 20 years.

Jared Goff Career TD Passes by Receiver		
Receiver	TD Passes	
WR Cooper Kupp	19	
WR Robert Woods	12	
RB Todd Gurley II	12	
RB Todd Gurley II WR Sammy Watkins	8	
TE Gerald Everett	7	
WR Josh Reynolds	7	
WR Brandin Cooks	6	
WR Tyler Highee	6	
WR Kenny Britt	2	
RB Malcolm Brown	1	
WR Tavon Austin	1	
TE Lance Kendricks	1	
Total	82	

THE ROARING 20S



L.A.'s Week 13 victory over Arizona was filled with explosive plays in the passing game, culminating with 427 passing yards on the day. Six offensive players had a longest reception of 20-plus yards in the game, the first time L.A. accomplished the feat since a 2016 contest against the Buffalo Bills.

2019 Week 13 Longest Receptions of 20-Plus Yards

<u>riayer, rosition</u>	Longest Reception
1. Robert Woods, WR	48
Brandin Cooks, WR	28
3. Tyler Higbee, TE	26
4. Cooper Kupp, WR	27
5. Josh Reynolds, WR	20
6. Todd Gurley II, RB	20



(1)

THEY'RE A SCREEN MACHINE

Wide receiver screens have been an integral part of L.A.'s offense since Head Coach Sean McVay took over in 2017. Since the beginning of the 2017 campaign, L.A. has two wide receivers who are amongst the league's best when catching screen passes. WR Robert Woods has tallied 327 yards on screens, while WR Brandin Cooks has totaled 211. Those numbers are good for second and fifth in the NFL, respectively.

Receiving Yards on WR Screens: 2017-2019		
Player, Team	Receiving Yards	
1. Golden Tate, Det/NYG	331	
2. Robert Woods, LA	327	
3. Davante Adams, GB	244	
4. Adam Humphries, TB/Ten	225	
5. Brandin Cooks, NE/LA	211	

Woods has also scored a pair of touchdowns on screen plays since the beginning of the 2017 season, tying him for the second-most in the league.

	Receiving TD on WR Screens: 2017-2019		
	Player, Team	Receiving TD	
	1. Antonio Brown, Pit/NE	4	
	2t. Robert Woods, LA	2	
	2t. Six Others	2	
ı			

Woods and Cooks are both ranked top-11 in the league in receptions on wide receiver screens. Woods ranks fifth with 33 receptions while Cooks is 11th with 27.

THIRD'S THE WORD

L.A. has been one of the league's best offenses when starting drives to open the second half. The Rams have posted 485 total yards on drives starting the third quarter, with Baltimore coming in second with 451 yards.

Total Yards on Drives Starting the Third Quarter		
Team	Total Yards	
1. Los Angeles Rams	485	
2. Baltimore Ravens	451	
3. San Francisco 49ers	397	

L.A. also leads the league in net passing yards while tied for second in total points.

second in total points.	
Net Passing Yards on Drives Starting	
Team	Net Passing Yards
1. Los Angeles Rams	396
2. San Francisco 49ers	317
3. New York Giants	268
Total Points on Drives Starting the	Third Quarter
Team	Total Points
1. San Francisco 49ers	35
2t. Los Angeles Rams	34
2t. Philadelphia Eagles	34
Zt. Filliauelpilia Eagles	34



STAIRWAY TO SEVEN

In L.A.'s Week 13 victory over Arizona, WR Robert Woods set the tone for the Rams offense with seven receptions in the first quarter. The total is the most by any receiver in the first quarter of a game this season.

2019 Total	Reception	ons ii	n Fir	st (Quarter

Plaver. Team	Week	1st Quarter Receptions
	week	ist Quarter Receptions
1. Robert Woods, LA	13	7
2t. Davante Adams, GB	4	6
2t. Michael Thomas, NO	12	6
4t. Jamison Crowder, NYJ	9	5
4t. Tyler Boyd, Cin	1	5
4t. Julian Edelman, NE	7	5

STREAKING RECEIVERS



TE Tyler Higbee has made his presence known for the Rams offense - he has posted three-straight 100-plus yard receiving games in the last three games, the first three triple digit receiving outputs of his career.

WR Cooper Kupp recorded at least 100 yards receiving in four of the Rams' first five games of the 2019 season. Kupp's fourgame streak is tied for the fourth-longest streak in franchise history. Kupp's 990 receiving yards currently ranks 12th in the NFL through Week 14 of the 2019 season.

A season ago, WR Brandin Cooks posted at least 100 yards receiving in three straight games, from Weeks 9-11 in 2018, which is tied for the sixth-longest 100-yard game streak in franchise history. Isaac Bruce had 100-yard game streaks of four and six in his Rams tenure.

Cooks posted five 100-yard games in his first season as a member of the Los Angeles Rams.

Most Consecutive 100-Yard Games in Franchise History

Player	Streak	<u>Year</u>
1. Isaac Bruce	6 games	1995
2t. Elroy Hirsch	5 ğames	1951
2t. Bob Boyd	5 games	1954
4t Cooper Kupp	4 games	2019
4t. Isaac Bruce	4 games	2004
6t. Tyler Higbee	3 games	2019
6t. Brandin Cooks	3 games	2018
6t. Torry Holt	3 games	2003
6t. Torry Holt	3 games	2000
6t. Torrý Holt	3 games	2000 (spanned two seasons)

OFFENSIVE EXPLOSION



Evnlocivo Plave

Under Head Coach Sean McVay, the Rams have shown a knack for creating explosive plays in all phases of the game.

During the 2018 regular season, L.A. recorded 115 explosive plays, an average of over seven per game. During the 2017 regular season, the Rams tallied 105 total explosive plays, 30 of which came during the second quarter of play - the most in any single quarter two seasons ago.

*Explosive plays are defined as 20-plus yard passes, rushes, receptions or returns.

Rams 2018-2019 Explosive Plays (by Player)

Doe Dlavor

Pos. Player	Explosive Plays
QB Jared Goff	132
WR Robert Woods	33
WR Brandin Cooks	31
WR Cooper Kupp	27
RB Todd Gurley II	24
WR Josh Reynolds	13
TE Tyler Higbee	12
TE Gerald Everett	10
WR JoJo Natson	9
LB Cory Littleton	2
OLB Sámson Ebukam	1
S John Johnson III	1
RB Darrell Henderon Jr.	1
P Johnny Hekker	1
S Nick Scott	1
OLB Dante Fowler Jr.	1
S Taylor Rapp	1

Rams 2018-2019 Explosive Plays (by Quarter)

Railis 2010-2013 Explosive Flays (by Quarter)	
Quarter	Explosive Plays
First Quarter	40
Second Quarter	50
Third Quarter	58
Fourth Quarter	44
Total	192



IN THE (RED) ZONE

L.A.'s defensive backfield has proven tough under pressure this season, performing well on plays inside L.A.'s red zone. When backed up inside its own 20-yard line, L.A. is amongst the league's best in interceptions and passes defensed, ranking fourth in both interceptions and passes defensed.

Defensive Interceptions Inside Red Zone	
	sive INT
1. Green Bay Packers	4
2t. New England Patriots	3
2t. Kansas Čity Chiefs	3
4t. Los Angeles Rams	2
Passes Defensed Inside Red Zone	
Team Passes De	efensed
1. Green Bay Packers	15
Tampa Bay Buccaneers Tampa Bay Buccaneers	13
2t. Philadelphia Eagles	13

A trio of Rams defenders are tied for the lead with two passes defensed in their own red zone: LB Clay Matthews, CB Nickell Robey-Coleman and CB Troy Hill.

ANOTHER QUARTERBACK IN THE SACK

After recording 1.0 sack against Arizona's QB Kyler Murray in L.A.'s Week 13 contest, LB Clay Matthews has now sacked 44 different quarterbacks in his career. The total ranks sixth among active players and fourth among active linebackers since 2000.

Total Quarterbacks Sacked Since 2000 (Among Active Players)

arterbacks Sacked
76
50
46
46
45
44

Of all defensive players since 2000, Matthews' total is 24th in the league.

TALLYING TACKLES



Cory Littleton has been one of the most active defenders across the NFL this season. The fourth-year linebacker is one of seven defenders in the league to tally at least 14 tackles in multiple games this season.

14 tackles is a career high for Littleton, who currently sits eighth in the league with 124 tackles on the season. That mark is good for the most on L.A.'s roster and is two away from a career-best total.

CAN'T CATCH THIS

Since Defensive Coordinator Wade Phillips took over the Rams defense in 2017, the team ranks seventh in passes defensed in the NFL with 223. The Rams 59 passes defensed in the first 14 games of the 2019 season is tied for the 20th-most.

MOSE I doses Defended Office 2017	
Team	Passes Defensed
Baltimore Ravens	237
2. Buffalo Bills	234
New Orleans Saints	233
4. Chicago Bears	231
5. Philadelphia Eagles	230
6. Pittsburgh Steelers	226
7 Los Angeles Rams	223

FOWLER FOLLOWS THE QB



Rams OLB Dante Fowler Jr. has been living in the opposing backfields this season. Along with his 9.0 sacks, Fowler Jr. has the seventh-most defensive sack yards of any linebacker in the league this season, costing opponents 74.5 yards lost through

Most Defensive Sack Yards: Linebackers	
Player, Team	Defensive Sack Yards
1. Shaquil Barrett, TB	123.5
2. Chandler Jones, Ari	110.5
3. T.J. Watt, Pit	92.0

4. Preston Smith, GB 86.0 5. Za'Darius Smith. GB 80.5 6. Matt Judon, Bal 74.5 7. Dante Fowler Jr., LA 74.0

STOPPING ON A DIME



L.A.'s dime defensive personnel (six defensive backs) has been a productive unit for the team. When in dime personnel, L.A.'s defense leads the league in sacks (30.0), passes defensed (41), tackles for loss (35) and is second in total tackles (330).

Sacks in Dime Personnel

Team	Sacks
1. Los Angeles Rams	30.0
Green Bay Packers	27.0
New England Patriots	20.0

Passes Defensed in Dime Personnel

Team	Passes Defensed
1. Los Angeles Rams	41
Green Bay Packers	35
New England Patriots	34

Total Tackles in Dime Personnel

Total Tackles III Dillie I ersonile	
Team	Total Tackles
1. Green Bay Packers	369
2. Los Angeles Rams	330
3. Baltimore Ravens	241

Tackles For Loss in Dime Personnel

<u>Team</u>	Tackles For Loss
1. Los Angeles Rams	35
Green Bay Packers	33
3. Kansas City Chiefs	21

LITTLE TO WORRY ABOUT



LB Cory Littleton has been active in pass defense dating back to the 2017 season and is tied for the league lead amonst all linebackers with 25 passes defensed over 46 games played.

Passes Defensed by Linebackers Since 2017 Since 2017 Passes Defensed 25 25 24 23 23 Player, Team 1t. Cory Littleton, LA 1t. Eric Kendricks, Min 3. Alec Ogletree, LA/NYG 4t. Luke Keuchly, Car

4t. Bobby Wagner, Sea



TAKE IT AWAY AND MAKE 'EM PAY

L.A. has recorded 17 takeaways during the 2019 season and scored 57 points off of the takeaways through the Week 15 of the regular season, adding to the league-leading points off takeaways under Head Coach Sean McVay.

The Rams have taken the ball from their opponents 75 times since the start of the 2017 season and scored 296 points off takeaways since McVay became the head coach, the most in the league since the start of the 2017 season. Last season, L.A. took the ball away from their opponents 30 times, the third-most in the NFL. L.A. scored a league-best 113 points off takeaways LB Cory Littleton during the 2018 regular season.



Not only did the Rams take the ball away, they made their opponents pay for turning the ball over. L.A. finished the 2017 regular season ranked fifth in the league in total takeaways with 28. The Rams scored 126 points off of turnovers, the secondbest total created by the defensive unit in 2017 and 26.4 percent of the team's points last season came following a takeaway, which was the fourth-highest percentage in the NFL.

Most Points Off Takeaways in 2017-Present

Most Points Off Takeaways in 2017-Present	
Team	Points Off Takeaways
1. Los Angeles Rams	296
Baltimore Ravens	291
3. Tampa Bay Buccaneers	258
4. Houston Texans	236
5 Two teams	233

FIRST THINGS FIRST



CB Nickell Robey-Coleman forcing a fumble in Week 5

L.A.'s defense has gotten into the habit of setting the tone early in games, holding opponents to three points or fewer in the first quarter of seven-consecutive regular seasons contests during a stretch of games between 2018 and 2019. The Rams had not accomplished the feat since a stretch of 10 games between the 2014 and 2015 seasons. In those seven games, the defense has forced four turnovers on their opponents' opening drive of the game, including in three straight outings.

L.A. forced turnovers on the opening defensive drives against Carolina (Week 1) and New Orleans (Week 2), becoming the first team to do so in their first two games of the season since the Jets in 2015. L.A. also did so against Pittsburgh

in Week 10, as OLB Dante Fowler Jr. recovered a mishandled snap and took it 26 yards for a touchdown.

L.A. Forced Turnovers on Opening Drive of Game in 2019 Opponent, Week Caused Turnover, Player

Pittsburgh, Week 10 Seattle, Week 5 New Orleans, Week 2 Carolina, Week 1

Fumble, D. Fowler Jr. Fumble, N. Robey-Coleman INT, J. Johnson Fumble, C. Littleton

BROCKERS BRINGING IT

DL Michael Brockers recorded his first sack of the 2019 season, the 21st of his career in a Week 2 win over the New Orleans Saints.

The LSU product ranks fourth on the team through Week 13 of the 2019 campaign with 60 total tackles, the most amongst all Rams defensive linemen.

Brockers recorded the Rams' first sack of the 2018 campaign, bringing down Raiders QB Derek Carr for a three-yard loss. Brockers has the third-most tackles of all Rams defensive linemen and finished seventh on the team during the 2018 regular season with 54 total tackles (33 solo).



DL Michael Brockers

Brockers led the Rams defensive line with 65 total tackles during the 2017 season, the fifth-most on the team. The LSU product also added eight TFL, 4.5 sacks, eight QB hits and four PDs in

In 2016, he recorded the second-most tackles on the team by an interior defensive lineman (58). His 58 total tackles ranked eighth on the team two seasons ago. In 2016, the LSU product tallied seven quarterback pressures and four quarterback hits despite missing two games in the middle of the season.

Brockers finished the 2015 season with career highs in tackles (74) and tackles for loss (12). His tackle for loss total was tied for third among all Rams.

Brockers has posted 43 TFL, 52 QB hits, 23.0 sacks, nine PDs, forced two fumbles and recovered one fumble appearing in 121 games with 119 starts through Week 15 of his eighth regular season in the National Football League.

ANYTHING BUT LITTLE(TON)



LB Cory Littleton posted a careerhigh 14 tackles in the Rams Week 1 win over the Carolina Panthers and matched that total in a Week 6 loss to San Francisco. Littleton added two passes defensed, one forced fumble, one fumble recovery and an interception in the Week 1 win.

In the team's Week 7 win at Atlanta, Littleton filled up the stat sheet. He finished the game with three solo tackles, two tackles for loss, 1.0 sack, one interception and one pass defensed.

LB Cory Littleton

Littleton leads the Rams defense with 124 total tackles through Week 15 of

the 2019 season. It marks the fourth-year pro's second-straight season with over 100 tackles. Littleton is tied with a team-best two interceptions in the first 14 games of the season.

During the 2018 campaign, Littleton led the team in total tackles (125). The third-year linebacker finished tied for the 10th-most tackles among all NFL defenders. Littleton posted 13 passes defensed last season, which was the most by a linebacker and tied for the 13th-most by any defender in 2018. During the season finale against the 49ers, Littleton notched two interceptions against 49ers QB Nick Mullens, returning the latter 19 yards to the end zone for his first career pick-six.

In his 62 career regular season games played, Littleton has 25 passes defensed, 16 tackles for loss, 11 QB hits, 7.5 sacks, six interceptions, three forced fumbles and three fumble recoveries.



FORCING FUMBLES



Rams defenders forcing a fumble

The Los Angeles Rams forced two fumbles against the Carolina Panthers in the 2019 season opener and are tied for eighth in the NFL in forced fumbles through Week 14 (13), continuing a trend by Rams defenses.

In his Rams debut, CB Jalen Ramsey added to the team's forced fumble total. Ramsey finished the game with four solo tackles and one force fumble.

The Rams forced 12 fumbles during the 2018 season, which was tied for the 14th-most last season. As a team, the Rams have forced 113 fumbles since 2012. The 113 forced fumbles is the sixth-best total in the NFL during that span.

Defensive Coordinator Wade Phillips continues to build defenses predicated on forcing turnovers. The Rams defense forced 17 fumbles during Phillips' first season as defensive coordinator in 2017. The 17 forced fumbles were tied for the most in the league with the Jacksonville Jaguars in 2017. Phillips' Broncos defensive unit forced 34 fumbles in his two seasons as coordinator, tied for the fourth-best total in those two seasons.

Team Forced Fumble Totals 2012-Present

really ofced rullible rotals 2012-	rieseiil
<u>Team</u>	Forced Fumbles
New England Patriots	121
2t. Seattle Seahawks	117
2t. Washington Redskins	117
4. Carolina Panthers	116
5. Tampa Bay Buccaneers	114
6. Los Angeles Rams	113

WEDDLE WAITS FOR PICKS

S Eric Weddle has earned Pro Bowl honors in three-consecutive years all while playing for the Ravens (six career Pro Bowl honors).

Fourteen games into his tenure with the Rams, Weddle ranks second in tackles with 95 total. The SoCal native had added four passes defensed this season.

In 2018, Weddle helped lead the Ravens' No. 1 defense, which allowed the NFL's fewest yards (292.9) per game.

Weddle has recorded 29 career interceptions since entering the league as a second-round draft



S Eric Weddle

choice (No. 37 overall) by the San Diego Chargers in the 2007 NFL Draft. Weddle's 29 interceptions is tied for the fifth-most by active players in the NFL since 2007 and ranks third amongst active safeties on a roster heading into Week 15 of the 2019 regular season. The SoCal native has returned four of his 29 interceptions for touchdowns.

Active NFL Safety Leaders - Interceptions

ı	Player, Team	Interceptions
ı	1t. Earl Thomas, Sea/Bal	30
ı	1t. Mike Adams, SF/Cle/Den/Ind/Car/Hou	30
ı	3. Eric Weddle, SD/Bal/LA	29
ı	4. Devin McCourty, NE	26
	5. Antoine Bethea, Ind/SF/Ari/NYG	25
	1t. Mike Adams, SF/Cle/Den/Ind/Car/Hou 3. Eric Weddle, SD/Bal/LA 4. Devin McCourty, NE	3 2 2

Additionally, Weddle has recorded 9.5 sacks in his career, that is tied for the third-most by any active safety in the NFL. Weddle recorded 1.0 sack in each of the last three seasons.

TALKING TACKLES FOR LOSS

Rams DT Aaron Donald has used an explosive first step to make a living in opponents' backfields since entering the league in 2014. Since the start of the 2014 season, Donald leads the league in tackles for loss, tallying 116 in 92 games played.

Donald has recorded a league-best 19 tackles for loss through Week 15 of the 2019 season. The Pitt product finished first in the NFL with 25 tackles for loss during the 2018 regular season. Donald posted 15 TFL in 14 games during the 2017 season. The 15 TFL was tied for the ninth-most last season and the most by an interior DT Aaron Donald defensive lineman. Donald recorded a



then career-high 22 tackles for loss in his second season in the NFL in 2015.

2014-Present NEL Leaders - Most Tackles for Loss

ZO 14-1 1030111 WILL ECUACIS - WOST TUCKIOS FOI EO	
Player, Team	TFL
1. Aaron Donald, LA	116
2t. Cameron Jordan, NO	88
2t. Calais Campbell, Jax	88
4t. Michael Bennett, Sea/Phi/Dal	85
4t. Khalil Mack, Oak/Chi	85
6. J.J. Watt, Hou	84

SERIOUS SACK NUMBERS





LB Clay Matthews returned to Southern California for his 11th NFL season - the region he was raised and played his college ball after spending his first 10 NFL seasons in Green Bay, Matthews posted the first sack of the Rams' 2019 campaign and has recorded at least 1.0 sack in every game he has played with the Rams, including 2.0 sacks in a Week 3 win at Cleveland. In his first 12 games as a Ram, he posted 8.5 sacks.

After being drafted by the Packers in the first round of the 2009 NFL Draft, Matthews went on to become the franchises leading sack artist, amassing 83.5 sacks in his time in

Green and Gold.

The former Trojan recorded at least 6.0 sacks in nine of his last 11 NFL season's, which is tied for the most seasons with six-plus sacks among active players in the NFL since 2009. Additionally, Matthews has had four seasons with at least 10.0 sacks.

Among all active players, Matthews' 91.5 sacks is the secondmost since 2009.

2009-Present Active NFL Leaders - Sacks

Player, Team	<u>Sacks</u>
1. Von Miller, Den	105.0
2. Chandler Jones, Ari	92.0
3. Clay Matthews, GB/LA	91.5
4. Calais Campbell, Ari/Jax	88.0
2009-Present Active NFL Leaders 6.0-Plus Sack Seasons	

Player, Team 1t. Clay Matthews, GB/LA 6.0-Plus Sack Seasons

1t. Calais Campbell, Ari/Jax	9
3t. Cameron Wake, Mia	8
3t. Čarlos Dunlap, Ćin	8
3t. Ryan Kerrigan, Was	8



(1)

INTERCEPTING THE RANKS

Since 2017, the Los Angeles Rams defense is tied for fourth in the league in interceptions (45) and has returned those interceptions for the most yards of anyone in the NFL (792) since Defensive Coordinator Wade Phillips implemented his system.

This season, the Rams have posted nine interceptons through Week 15 and returned them 101 yards with two pick-sixes.

Most Interceptions	2017-Present
•	Intercentions

<u>ream</u>	<u>interceptions</u>
New England Patriots	<u>Interceptions</u> 55
2. Buffalo Bills	47
Baltimore Ravens	46
4t. Los Angeles Rams	45
4t. Kansas City Chiefs	45
Most Interception Yards 20 ^o	17-Present Interception Yards
1. Los Angeles Rams	792
Baltimore Ravens	743
3. Chicago Bears	
3. Chicago Bears 4. Cincinnati Bengals	743
	743 724



REED IT AND WEEP

Rams rookie LB Troy Reeder tallied 13 tackles in L.A.'s Week 5 game against Seattle. The total is the second-most of any rookie in a single game this season. Teammate Taylor Rapp's 12-tackle output in Week 8 is the fourth-most by a rookie this season.

_ Total Tackles i	in Single C	Same by A Rookie
<u>Player, Team</u>	Week	Total Tackles
1. Drue Tranquill, LAC	10	14
2t. Troy Reeder, LA	5	13
2t. Colé Holcomb, Was	12	13
4t. Devin White, TB	9	12
4t. Taylor Rapp. LA	8	12
4t. Taylor Rapp, LA 6t. Devin Bush, Pit	1	11
6t. Marquise Blair, Sea	1	11

Week 5 was Reeder's first start of his career. His 13 tackles were the third most by an undrafted rookie in their first start since 2000 and the most since Bront Bird (SD) in 2013.

Total Tackles: Undrafted Rookie in First Start

Player, Team	Year, Week	Total Tackles
David Hawthorne, Sea	2009, W3	16
2. Bront Bird, SD	2013, W1	14
3. Troy Reeder, LA	2019, W5	13
3t. Josh Byrnes, Bal	2012, W15	13
3t. Tracy White, Sea	2004, W7	13

Reeder has posted 28 tackles over the last four weeks L.A. has played, which is the second-highest total of any defensive rookie in the league.

Total Tackles: Weeks 5-8

Player, Team	Total Tackles
Roderic Teamer, LAC	29
2. Troy Reeder, LA	28
3. Byron Murphy, Ari	26
4. Cole Holcomb, Was	25
5t. Taylor Rapp, LA	24
5t. Blake Cashman, NYJ	24



IT'S A RAPP ON DEFENSE

Rookie S Taylor Rapp has been a force in the secondary in the first 14 games of his NFL career, tallying the third-most tackles by any rookie in the NFL.

2019 Total Tackles By A Rookie

Player, Team	Total Tackles
1. Devin Bush, Pit	92
2. Cole Holcomb, Was	91
3. Taylor Rapp, LA	88
4. Devin White, TB	78
5. Bryon Murphy, Ari	69

PUSH 'EM BACK, ALL (THE) TIME

(1)

In 2018, DT Aaron Donald broke former Giants DE Michael Strahan's NFL record for total defensive sack yards in a single season. With Donald's 20.5 sacks, the All-Pro defensive tackle was able to move offenses back a total of 183.5 yards and led the league in defensive sack yards by a player by 61.5 yards.

Donald (183.5) ended the 2018 regular season with more defensive sack yards than two teams - the Bengals (173.0) and Raiders (80.0).

Most Defensive Sack Yards in a Single Season (All-Time)

ı	Player, Year	 Def. Sack Yards
ı	1. Aaron Donald, 2018	183.5
ı	2. Michael Strahan, 2001	177.5
ı	3. Jason Taylor, 2002	162.5
ı	4. DeMarcus Lawrence, 2017	160.0
ı	Player, Year 1. Aaron Donald, 2018 2. Michael Strahan, 2001 3. Jason Taylor, 2002 4. DeMarcus Lawrence, 2017 5. Jared Allen, 2011	150.5

FIRST QUARTER FOCUS



The Rams had an eight-game regular season streak where the team had not allowed more than three points in the first quarter of the game. The streak was L.A.'s longest since a 10-game run that spanned from Week 6 to Week 15 of the 2014 season.

Opponent First Quarter Point Total

Week, Team	1st Quarter Points
2019 Week 3, Cleveland	0
2019 Week 2, New Orleans	0
2019 Week 1, Carolina	0
2018 Week 17, San Francisco	3
2018 Week 16, Arizona	3
2018 Week 15, Philadelphia	3
2018 Week 14, Chicago	3
2018 Week 13, Detroit	0

KEEP YOUR ENEMIES CLOSE



In L.A.'s Week 11 win over Chicago, the Rams' defense did not allow Chicago to gain more than 20 yards on a single play. It was the fifth time in the last decade a Rams team had accomplished the feat, most recently taking place in a Week 2 outing against the Arizona Cardinals, where Arizona's longest play was a 15-yard completion to WR Larry Fitzgerald from QB Sam Bradford. L.A. went on to win the game, 34-0.

Opposing Offenses Longest Play Less Than 20 Yards Since

	2009	
Opponent	Week, Year	Longest Play
Chicago Bears	Week 11, 2019	19 yards
Arizona Cardinals	Week 2, 2018	15 yards
Detroit Lions	Week 14, 2015	18 yards
Oakland Raiders	Week 13, 2014	18 yards
Seattle Seahawks	Week 4, 2012	18 yards

FIVE FOR 500



After recording 1.5 sacks for a loss of eight yards in a Week 13 win over Arizona, DT Aaron Donald eclipsed the 500.0 defensive sack yard milestone. In doing so, Donald became the fifth defensive lineman since 2000 to accomplish the feat.

Defensive Linemen With 500.0-Plus Defensive Sack Yards Since 2000

Player	Defensive Sack Yards
Elvis Dumervil	683.5
Justin Smith	609.5
Calais Campbell	614.5
Aaron Donald	521.5
Geno Atkins	507.5

RAMS SPECIAL TEAMS NOTES



A LEG UP IN THE SCORING COLUMN

Against Buffalo in the Rams 2016 Week 5 contest, K Greg Zuerlein made his 100th career field goal. He now has connected on 199 field goals and 256 PATs in his eight-year NFL career.

Against the Cowboys in the 2017 Week 4 contest, Zuerlein booted the Rams to their third win of the season, accounting for 23 of the team's 35 points, connecting on 7-of-7 field goal attempts and 2-of-2 PATs. The seven made field goals established a franchise record for single-game field goals and his 23 points is the secondhighest total for a Ram in a single game. Zuerlein tied Billy Cundiff for



the third-most points by a kicker in a single game in NFL history, falling three points short of Rob Bironas' 26-point effort on 10/21/07. On the season, Zuerlein was 36-of-38 on field goal attempts and 35-of-36 on PATs.

Zuerlein's 97.7 percent PAT success rate is the fourth-highest percentage in franchise history. Zuerlein is the only kicker in franchise history that has kicked PATs from the 2-yard line and the 15-yard line.

In his career, Zuerlein has scored 853 points and connected on 199-of-241 FG attempts and 256-of-262 PATs.

Zuerlein moved into second place in franchise history with 792 career points poinst in a 2019 Week 4 loss to Tampa Bay. He posted a personal-best 158 points, which was the most points by anyone during the 2017 regular season.

GREG THE LEG

Rams K Greg "The Leg" Zuerlein is one of the most prolific long-distance kickers in NFL history and against the Bears in a 2018 Week 14 contest, set the franchise record for 50-plus yard field goals, connecting on his 27th from at least 50 yards. In his career, Zuerlein has hit 32-of-53 field goals from long distance. Zuerlein has hit four of his five field goal attempts from over 50 yards this season, including a season-long 58 yards.

At Minnesota (11/8/15), he broke his own team record with a 61-yard field goal. In the process, he became just the second kicker in NFL history to make two 60-yard field goals in a career, joining Sebastian Janikowski. Coincidentally, Rams Special Teams Coordinator John Fassel held the same position with the Raiders when Janikowski accomplished his feat.

Zuerlein owns five of the six longest field goals made in Rams history, and his 61-yard kick in Minnesota was the longest in the NFL during the 2015 season.

Zuerlein has been one of the best deep ball kickers in the league since he arrived in 2012. With 32 career kicks from 50 yards or more, Zuerlein has the most field goals of 50 yards or more in team history.

He passed Jeff Wilkins for the most 50-plus vard field goals during the 2018 season and Josh Brown during the 2017 season to move into second on the Rams all-time scoring list. He has the fifth-most 50-yard field goals in the NFL since 2012. Justin Tucker has connected on a league-best 36 field goals from 50-plus since 2012.

Most FG made from 50 vards or more. Rams History

Player	Years	FG Made
1. Greg Zuerlein	2012-present	32
2. Jeff Wilkins	1997-07	26
3. Josh Brown	2008-11	15
4. Tony Zendejas	1991-94	8

SPECIAL. SPECIAL TEAMS





I.B. Corv. Littleton

Rams LB Cory Littleton blocked a punt in the 2018 Week 3 contest against the Los Angeles Chargers and against the 49ers in Week 7. His four blocked punts since the start of the 2017 season are the most in the NFL and is one of four players with four blocked punts since 2000.

The Rams special teams unit scored its first touchdown of the 2019 season when LB Troy Reeder forced a fumble on a punt return and CB Darious Williams recovered the fumble in the Falcons endzone for the final score in a 37-10 Week 7 road win in Atlanta.

During the 2017 season, Littleton was

the first player to block multiple punts in a single season since 2014 when Tennessee's Jurrell Casey and Buffalo's Anthony Dixon each had two blocks.

Former DB Blake Countess returned a blocked punt for a touchdown vs. Philadelphia (12/10/17) and against the Los Angeles Chargers (9/23/18), becoming the first player to score on a blocked punt in consecutive seasons since Ed Reed returned three blocked punts for touchdowns during the 2002 and 2003 seasons.

The Rams were one-of-five teams in the NFL to block a punt during the 2017 season and they are the only team with multiple blocked punts, marking the 12th season in which a Rams team has blocked multiple punts in a single season. They are the first team to do so in franchise history since the 2003 Rams.

The 2017 Rams were the first team to block multiple punts and return them for touchdowns since 2014 when the Philadelphia Eagles (three) and Minnesota Vikings (two) achieved the feat. On the season, L.A. blocked three punts, one PAT and one field

JOHNNY BE GOOD!



In the Rams' 2018 Week 2 win over the Arizona Cardinals, P Johnny Hekker had to step in as the place kicker for the injured K Greg Zuerlein in addition to his punting duties.

Hekker made his first career field goal, a 20-yard attempt, connected on a point after try, recorded five kickoffs, two of which went for touchbacks and punted twice with a 41.0 net average.

Hekker joins Cardinals K Phil Dawson as the only active players with at least one made field goal and a touchdown pass. P Johnny Hekker



In his career, Hekker has 598 punts with a 43.4 net average and 233 punts downed inside the 20-yard line, is one-of-one on field goal attempts and PATs and has completed 14-of-23 passing attempts for 196 yards, one touchdown and an 84.7 QB rating (including playoffs). Hekker recorded his first NFL rushing attempt on a fake field goal in a 2018 Week 9 game at New Orleans. Hekker gained three yards on the play and was marked just short of the line-to-gain.

RAMS SPECIAL TEAMS NOTES



(1)

FLIPPING FIELDS

P Johnny Hekker continues to be not only one of the most accurate punters in the NFL, but has developed into a complete special teams weapon at flipping the field.

Hekker became the first punter in the NFL to record a 75-plus yard punt in back-to-back games since Patriots' P Luke Prestridge in 1984.

The Oregon State product established a career-long 75-yard punt in the team's 2016 Week 9 contest against the Carolina Panthers, a record that stuck for a week before he booted a 78-yarder against the New York Jets in the Rams' Week 10 contest. On the



Johnny Hekker

season, Hekker had three punts over 75 yards.

There were only nine 70-plus yard punts during the 2016 NFL campaign, Hekker and Jaguars' Brad Norton each had a 78-yarder to their name. There had not been one 70-yard punt through the first three weeks of the 2017 season.

Hekker's 46.0-yard net average led the league in 2016, and ranks first in NFL history for a single season. Previously, the 16-game record was 44.2, a record Hekker himself set in 2013.

Since the NFL went to a 16-game season in 1978, the lowest opponent punt return average, with a minimum of 25 returns, is 2.6 yards, set by the Rams in 2013. The 2016 version of the Rams saw its opponents return 35 punts for just a 4.3 yards per return average.

Longest Punts Since 2012

Player, Team	Distance
1. Robert Malone, NYJ	84
2t. Jordan Berry, Pit	79
2t. Drew Butler, Pit	79
2t. Brett Kern, Ten	79
2t. Britton Colquitt, Cle	79
2t. Tress Way, Was	79
7t. Johnny Hekker, LA	78
7t. Brad Nortman, Jax	78



JOHNNY ON THE SPOT

in NFI

P Johnny Hekker posted the third-best net average in NFL history with a 44.3 net average during the 2017 regular season, the second-best average of Hekker's career. Tennessee punter Brett Kern led the league in 2017 with a 44.6-yard net average.

Hekker enjoyed a record-breaking 2016 season, recording the most punts downed inside opponents' 20-yard line in NFL history. Additionally, Hekker broke his own NFL single-season net punting average record (46.0).Hekker booted a then careerlong 75-yard punt against the Carolina Panthers in the Rams' 2016 Week 9 contest, and bested himself a week later with a 78-yarder against the New York Jets.

The Oregon State product finished the 2016 season with 98 punts, a 47.8-yard gross punting average, 51 punts inside opponents 20-yard line with only one touchback. As a unit, the Rams punt coverage team limited opponents to 152 return yards on 35 attempts and limited opponents to a league-best 4.3-yard average. With the outstanding coverage unit and directional punting, Hekker posted a 46.0-yard net average on the season, the best in NFL history.

Hekker led the NFL in 2015 in net average (43.7), gross average (47.9) and punts downed inside the opponents' 20 yard-line (41). Since the NFL began tracking punts inside 20 yard-line in 1976, Hekker is the first player to lead the league in gross, net and punts placed inside the 20-yard line in the same season.

Highest Net Punting Average in a Season (Since 1976)

riighest Net i diffilig Average in a season (onice 1370)								
Player, Team - Year	Punts	Net Avq						
1. Johnny Hekker, LA - 2016	98	46.0						
2. Brett Kern, Ten - 2017	75	44.6						
3. Johnny Hekker, LA - 2017	65	44.3						
4t. Johnny Hekker, LA- 2013	78	44.2						
4t. Sam Martin, Det - 2016	62	44.2						
5. Andy Lee, SF - 2011	78	44.0						

HE'S WORTH AN ARM AND A LEG



Since entering the league in 2012, Rams P Johnny Hekker has been utilized as a weapon on special teams in a variety of ways, including with his arm. To date, including playoffs, Hekker has attempted 23 passes, completing 14 of them for 196 yards and an 84.7 passer rating. He has completed at least one pass in seven-of-eight seasons, including the last six in a row. Hekker set a single-season high for completions (3) in his rookie year in 2012.

P Johnny Hekker Regular and Postseason Career Passing Player Comp/Att. Yards TDs QB Rating Johnny Hekker 14/23 196 1 84.7

Hekker's 14 completions have gone to 13 different players and 13-of-14 have been successful first down conversions, most recently to WR Michael Thomas in a Week 15 contest at Dallas. The Rams punter also completed a pass for a successful two-point conversion in 2014.

P Johnny Hekker Career Completions

i Joillily Herkel Jaicel J	OHIDIC	แบบอ
Play (Year)	Qtr.	Down/Distance
5 yards to Michael Thomas (2019)	3	4th-and-4
23 yards to Nick Scott (2019)	2	4th-and-3
12 yards to Sam Shields (2018)	2	4th-and-5
7 yards to Gerald Everett (2018)	2 2	4th-and-7
12 yards to Sam Shields (2018)	2	4th-and-3
6 yárds to Pharoh Cooper (2017)	2	4th-and-7
28 yards to Josh Reynolds (2017)	4	4th-and-6
4 yards to Chase Reynolds (2016)	3	4th-and-1
20 yards to Cody Davis (2015)	3	4th-and-2
19 yards to Stedman Bailey (2014)	4	4th-and-4
18 yards to Benny Cunningham (2014)	4 2	4th-and-3
21 yards to Rodney McLeod (2012)	2	4th-and-4
19 yards to Lance Kendricks (2012)	4	4th-and-8
2-yard TD to Danny Amendolà (2012)	2	4th-and-2
2-yard 1D to Danny Amendola (2012)	_	4th-and-2

RAMS SPECIAL TEAMS NOTES



(5)

GAME-WINNING GREG

Since joining the Rams in 2012 as a sixth-round selection, Greg Zuerlein has been clutch when it counts. The 2018 Pro Bowler has completed eight game-winning field goals for the Rams in his career and holds an average of 43.75 yards per game-deciding field goal.

Greg Zuerlein's Career Game-Winning Field Goals

Year, Week, Opponent	<u>Distance</u>
2012, Week 13, vs. San Francisco 49ers	54 yards
2013, Week 1, vs. Arizona Cardinals	48 yards
2014, Week 2, at Tampa Bay Buccaneers	38 yards
2014, Week 9, at San Francisco 49ers	39 yards
2015, Week 1, vs. Seattle Seahawks	37 yards
2016, Week 10, at New York Jets	34 yards
2018, Week 8, vs. Green Bay Packers	43 yards
2018, NFC Champ. at New Orleans Saints	57 yards



GREG'S GOOD FROM DISTANCE

Following his 55-yard field goal in a Week 7 win at Atlanta, Rams K Greg Zuerlein has now converted on 32 kicks from 50-plus yards in regular season action. Since Zuerlein entered the league in 2012, Zuerlein ranks fifth in the NFL in field goals made from long distance.

Made Field Goals from 50-Plus Vards Since 2012

ı	Wade Field Goals Holli 50-Flus	Tarus Sirice 2012
	Player, Team	FGM, 50+ yds.
	1. Matt Prater, Den/Det	40
	Justin Tucker, Bal	39
	3. Matt Bryant, Atl	34
	4. Adam Vinatieri, Ind	33
	5. Greg Zuerlein, LA	32
ı		



FAKE IT 'TIL YOU MAKE IT

Rams Special Teams Coordinator John Fassel has been finding ways to scheme against opponents since joining the team in 2012. Fassel has attempted 23 fake plays (21 punts, one field goal, one PAT) and has successfully converted on 14 of them - 12 fake punts, one field goal and one PAT. Since then, the Rams have a fake play success rate of 61 percent. Additionally, the special teams unit scored a touchdown in 2012 and a two-point conversion in 2014 off of fake play calls.

The Rams special teams have averaged over 15 yards per play on their 12 successful fake punts since 2012.

Fassel's	Fake Pla	ay Success	By Season

Season	Fake Success/Attempts
2012	3/3
2013	0/2
2014	3/3
2015	1/2
2016	1/2
2017	1/3
2018	3/5
2019	2/3
_0.0	210

ONE 'HEK' OF A RECORD





P Johnny Hekker went on a 13-game streak without a touchback, the longest of his career. He had previously posted two separate nine-game streaks without a touchback.

In the team's 2016 Week 16 game against the San Francisco 49ers, Hekker recorded four punts inside the 20-yard line, moving him in to sole possession of the single-season record with 51 punts downed inside opponents' 20-yard line. The punts downed inside the 20 aided his 46.0 net yard average, the best in league history.

The record was previously held by Arizona punter Dave Zasťudil, whó

amassed 46 punts inside opponents territory during the 2012 season. Zastudil needed 112 punting attempts to reach the record and also recorded eight touchbacks. Hekker reached 51 punts inside the 20 with 98 punting attempts and only committed one touchback during the 2016 season. Hekker punted a careerhigh 98 times in 2016.

Single-Season Punts Inside the 20 Record

Player, Team - Year	Punts	Inside 20
1. Johnny Hekker, LA - 2016	98	51
2. Dave Zastudil, Ari - 2012	112	46
3. Dustin Colquitt, KC - 2012	83	45

SHORT CHANGED RETURN





The Rams punt team scored a touchdown in a Week 7 win over the Falcons. LB Troy Reeder forced a fumble and CB Darious

Wiliams recovered the fumble for

the score in Atlanta's endzone.

Through the first 14 games of the 2019 season, the Rams special

teams unit is allowing opponents an average of 8.3 yards per punt

Hekker and the Rams coverage units have backed opponents up deep in their own territory and limited opponents to average just 6.6 yards per punt return, which is the lowest average in the NFL since the start of the 2012 season.

LS Jake McQuaide

The Rams special teams units have flourished since Special Teams Coordinator John Fassel took over prior to the 2012 season. During the 2017 regular season, the Rams opponents averaged 6.1 yards per return, the ninth-best mark in the league, while P Johnny Hekker's 44.3 net yard average was the secondbest total last season.

2012-Present Team Punting Leaders

ZOIZ-I ICSCIIL I CUIII I UIILIII I	Loudois
Team	Avg. Opp. Return
1. Los Angeles Rams	6.7
2. Kansas City Chiefs	7.0
3t. San Francisco 49ers	7.3
4t. Minnesota Vikings	7.4
4t. New England Patriots	7.4

LOS ANGELES RAMS STATISTICS



RAMS 2019 STATS



%%\L\\\\\\\\\\\\\\\\\\\\\\\\\\\\\\\\\\	27-9 20-13 55-40 30-29 7-20 37-10 24-10 17-7 45-6 34-7 28-12	vs. C	vs. Ne at . Tampa at vs. Sar incinnati at F vs. E at vs. S	w Orlea Clevela Bay Bo Seattle Franc at Atlar Bengal Pittsburg s. Chic Baltimo Arizona Beattle	ans Saints and Browns uccaneers Seahawks isco 49ers ata Falcons s (London) gh Steelers ago Bears are Ravens a Cardinals Seahawks	Rushing T.Gurley II M.Brown D.Henderson R.Woods B.Cooks J.Goff J.Reynolds J.Kelly C.Kupp G.Everett B.Bortles Rams Opponents		No. 188 59 37 14 6 27 5 3 2 1 2 344 404	
e/Att e/Att g .	29 82 18 25 67/1 3/1 25.0 28: 5,1 369 900 5.	3 2 8 8 3 77 9% 2 2 0)% 13 79 0.9 6 7		C	283 90 169 24 77/198 38.9% 14/24 58.3% 31:48 4,707 336.2 939 5.0 1,619	C.Kupp R.Woods T.Higbee G.Everett B.Cooks T.Gurley II J.Reynolds		No. 83 75 52 37 35 29 19 4 3 2 1 1 341 305	
ost	34 3,8 276 21/1 4,0 541/ 63.0 16 57/4	4 65 3.1 162 27 341 0% 6 7.5			115.6 404 3,088 220.6 43/267 3,355 492/305 62.0% 9 65/43.9 40.9	M.Peters C.Littleton T.Hill J.Johnson T.Rapp Rams Opponents Punting	No		
	15/ 38 17	/ 7 8 7			94/740 18/8 35 12 20 3	Rams Opponents Punt Returns J.Natson N.Webster	57 65	2,70 2,85 Ret 19 3)6 52 F 2' 3
4	2 11	8 85	Q4 87 96	OT 0 0	Pts 332 306	Rams Opponents		23 23	0 2 1
Ru 0 10 0 4 2 0 0 0 0 0 0 0 0 0 0 0 0 0 0 0 0		Rt PAT 0 34/34 0 0/0 0 0/0 0 0/0 0 0/0 0 0/0 0 0/0 0 0/0 1 0/0 1 0/0 1 0/0 1 0/0 4 33/33	FG 22/29 0/0 0/0 0/0 0/0 0/0 0/0 0/0 0/0 0/0 0/	2Pt 0 1 0 0 0 0 0 0 0 0 0 0 0 0 0 0 0 0 0	Pts 100 74 48 24 12 12 12 12 12 12 12 12 12 12 12 12 12	J.Natson D.Henderson Rams Opponents Field Goals G.Zuerlein Rams Opponents Fumbles Lost Opponent Fur	:: J. (Recove	ries
	WWLLLWWLLWWLLWWLLWWLLWWLLWWLLWWLLWWLLW	W 27-9 W 20-13 L 55-40 L 30-29 L 7-20 W 37-10 W 24-10 W 17-7 L 45-6 W 28-12 L 44-21 L 44-21 L 44-21 Kars 29 Sang 3,8 3,6 Sang 3,8 3	W 27-9 W 20-13 L 55-40 vs L 30-29 L 7-20 W 37-10 W 24-10 vs. C L 17-12 W 17-7 L 45-6 W 34-7 W 28-12 L 44-21 Rams 293 82 188 23 188 23 188 23 6/Att 67/177 37.9% 6/Att 3/12 25.0% 6/Att 3/12 25.0% 6/Att 3/12 6/Att 3/12 75.0% 76.1 76.1 76.1 76.1 76.1 76.1 76.1 76.1	W 27-9	W 27-9 Vs. New Orles W 20-13 at Clevela L 55-40 Vs. Tampa Bay Bi L 30-29 at Seattle L 7-20 Vs. San Franc W 37-10 W 24-10 Vs. Cincinnati Bengal L 17-12 W 17-7 Vs. Chic L 45-6 Vs. Baltimo W 34-7 Vs. Seattle L 44-21 at Dalla: Vs. Seattle Vs. Sea	W 27-9 Vs. New Orleans Saints at Cleveland Browns Vs. Tampa Bay Buccaneers at Seattle Seahawks vs. San Francisco 49es vs. Santimore Ravens vs. Seattle Seahawks at Dallas Cowboys 283 980 244 241 242 244 24	W 30-27	W 30-27 at Carolina Panthers Vs. New Orleans Saints at Cleveland Browns D. Henderson D. Henders	W 30-27 at Carolina Panthers W. New Orleans Saints at Cleveland Browns Section S

Rushing T.Gurley II M.Brown D.Henderson R.Woods B.Cooks J.Goff J.Reynolds J.Kelly C.Kupp G.Everett B.Bortles Rams Opponents		No. 188 59 37 14 6 27 5 3 2 1 2 344 404		Yds 741 230 140 100 52 24 23 9 4 0 -9 1,3 ′	14		Avg 3.9 3.9 3.8 7.1 8.7 0.9 4.6 3.0 2.0 0.0 -4.5 3.8 4.0		Long 25 17 22 20 27 8 12 6 6 0 1 27 44t		10 4 0 1 0 2 0 0 0 0 0 17 12
Receiving C.Kupp R.Woods T.Higbee G.Everett B.Cooks T.Gurley II J.Reynolds D.Henderson J.Mundt M.Thomas N.Scott M.Brown Rams Opponents		No. 83 75 52 37 35 29 19 4 3 2 1 1 341 305		Yds 103 950 546 408 504 186 294 37 24 14 23 10 4,02 3,38	27		Avg 12.4 12.7 10.5 11.0 14.4 6.4 15.5 9.3 8.0 7.0 23.0 10.0 11.8 11.0		Long 66 48 33 57 23 31t 14 9 23 10 66 67t		TD 8 1 2 2 1 2 1 0 0 0 0 0 17 20
Interceptions M.Peters C.Littleton T.Hill J.Johnson T.Rapp Rams Opponents		No. 2 2 2 2 1 9 16		Yds 32 32 6 0 31 101 181	•		Avg 16.0 16.0 3.0 0.0 31.0 11.2 11.3		Long 32t 26 6 0 31t 32t 55t		TD 1 0 0 1 1 2 1
J.Hekker 5	No 56 57 55	Yds 2,706 2,706 2,852	4	Avg 18.3 1 7.5 1 3.9		Net 42.7 42.7 40.9	4	į.	In 16 16 28	Lg 71 71 59	1 1 0
Punt Returns J.Natson N.Webster M.Thomas Rams Opponents		Ret 19 3 1 23 23	FC 20 3 0 23 10		Yd: 149 -1 3 151) I	Avg 7.8 -0.3 3.0 6.6 8.3		Long 35 0 3 35 20		TD 0 0 0 0 0 0 0
Kickoff Return J.Natson D.Henderson Rams Opponents	ıs	No. 13 3 16 13		Yds 289 58 347 318	,		Avg 22.2 19.3 21.7 24.5		Long 30 23 30 36		TD 0 0 0 0 0
Field Goals G.Zuerlein Rams Opponents		1-19 0/ 0 0/ 0 0/ 0		20- 7/ 7 7/ 7 4/ 4	,		30-3 9 7/ 8 7/ 8 7/ 7	9	40-49 4/ 9 4/ 9 5/ 8)	50+ 4/ 5 4/ 5 5/ 8

Fumbles Lost: J. Goff 5, T. Gurley II 2, **Total: 7** Opponent Fumble Recoveries: .Littleton 3, S.Ebukam 1, D.Williams 1, A.Donald 1, D.Fowler 1, M.Peters 1 **Total: 8**

2-Pt. Conversions: Rams 1/4, Opponents: 0/1 Sacks: A.Donald 11.0, D.Fowler 9.0, C.Matthews 8.0, S.Ebukam 3.5, M.Brockers 3.0, C.Littleton 2.5, S.Joseph 2.0, O.Okoronkwo 1.5, T.Hill 1.0, M.Fox 1.0, G.Gaines 0.5 Rams: 43.0, Opponents: 21.0

Passing	Att	Cmp	Yds	Cmp%	Yds/Att	TD	TD%	Int	Int%	Long	Sack /Lost	Rating
J.Goff	535	338	3,996	63.2%	7.5	17	3.2%	15	2.8%	66	21/162	84.8
J.Hekker	3	2	28	66.7%	9.3	0	0.0%	1	33.3%	23	0/0	56.9
B.Bortles	2	1	3	50.0%	1.5	0	0.0%	0	0.0%	3	0/0	56.3
C.Kupp	1	0	0	0.0%	0.0	0	0.0%	0	0.0%	0	0/0	39.6
Rams	541	341	4,027	63.0%	7.4	17	3.1%	16	3.0%	66	21/162	83.8
Opponents	492	305	3,355	62.0%	6.8	20	4.1%	9	1.8%	67t	43/267	88.1

RAMS 2019 DEFENSIVE STATS



<u>Player</u>	Total	Solo	Assisted	Sacks	Sack Yds	FF	PD	Int.	Safeties	QBH	TFL
Cory Littleton	124	69	55	2.5	22.0	2	8	2	0	4	5
Eric Weddle	95	60	35	0.0	0.0	0	4	0	0	1	0
Taylor Rapp	88	53	35	0.0	0.0	0	7	1	0	1	3
Michael Brockers	60	32	28	3.0	20.5	0	1	0	0	9	3
John Johnson III	51	24	27	0.0	0.0	0	2	2	0	0	2
Dante Fowler Jr.	50	33	17	9.0	74.0	1	4	0	0	13	13
Troy Reeder	45	27	18	0.0	0.0	1	0	0	0	0	0
Samson Ebukam	44	24	20	3.5	25.0	1	3	0	0	9	4
Aaron Donald	43	27	16	11.0	61.5	2	2	0	1	22	19
Troy Hill	41	32	9	1.0	2.0	0	8	2	0	2	1
Sebastian Joseph-Day	37	22	15	2.0	10.0	0	0	0	0	5	4
Clay Matthews	36	26	10	8.0	41.0	2	2	0	0	9	9
Nickell Robey-Coleman		29	3	0.0	0.0	2	5	0	0	0	3
Marqui Christian	29	22	7	0.0	0.0	0	2	0	0	0	1
Jalen Ramsey	29	27	2	0.0	0.0	1	2	0	0	0	0
Morgan Fox	16	10	6	1.0	1.0	0	0	0	0	2	1
Marcus Peters	14	9	5	0.0	0.0	0	4	2	0	0	1
Aqib Talib	14	7	7	0.0	0.0	0	2	0	0	0	0
Greg Gaines	13	6	7	0.5	2.0	0	0	0	0	2	0
Travin Howard	11	10	1	0.0	0.0	0	2	0	0	0	0
Bryce Hager	10	4	6	0.0	0.0	0	0	0	0	0	0
Darious Williams	7	6	1	0.0	0.0	0	0	0	0	0	1
Ogbonnia Okoronkwo	6	3	3	1.5	8.0	0	0	0	0	4	1
Tanzel Smart	6	1	5	0.0	0.0	0	0	0	0	0	0
David Long Jr.	5	5	0	0.0	0.0	0	1	0	0	0	0
Natrez Patrick	2	2	0	0.0	0.0	0	0	0	0	0	0
Nick Scott	2	1	1	0.0	0.0	0	0	0	0	0	0
Dont'e Deayon	1	1	0	0.0	0.0	0	0	0	0	0	0
Johnny Mundt	0	0	0	0.0	0.0	1	0	0	0	0	0
Rams Opponent	911 797	572 562	339 235	43 21	267 162	13 12	59 66	9 16	1 0	83 71	71 54

2019 SPECIAL TEAMS TACKLES



Player	Total	Solo	Assisted	FF	FR
Travin Howard	6	6	0	0	0
Troy Reeder	4	3	1	1	0
Nick Scott	5	4	1	0	0
Marqui Christian	4	2	2	0	0
Darious Williams	3	3	0	0	1
Malcolm Brown	3	2	1	0	0
Kenny Young	3	3	0	0	0
Troy Hill	2	0	2	0	0
Johnny Mundt	2	2	0	1	0
Michael Thomas	2	2	0	0	0
Taylor Rapp	1	1	0	0	0
Johnny Hekker	1	1	0	0	0
Bryce Hager	1	0	1	0	0
Johnny Mundy	1	1	0	0	0
Nickel Robey-Coleman	1	1	0	0	0
David Lond Jr.	1	1	0	0	0
Dont'e Deayon	1	1	0	0	0
Ogbonnia Ókoronkwo	1	0	1	0	0
Samson Ebukam	1	0	1	0	0

LOS ANGELES RAMS ROSTER



LOS ANGELES RAMS PRONUNCIATION



66	Austin BLYTHE	BLY-th
41	MARQUI Christian	MAR-key
27	DONT'E DEAYON	DAWN-tae/dee-ON
64	JAMIL DEMBY	JAH-meal/Dem-BEE
50	Samson EBUKAM	ay-BOO-kahm
39	Jake GERVASE	JIR-voss
30	Todd GURLEY II	GUR-lee
79	Rob HAVENSTEIN	HAY-vin-stine
48	TRAVIN Howard	TRAY-vin
44	Jake McQUAIDE	Mc-KWAYD
45	OGBONNIA OKORONKWO	o-BO-ny-uh/o-kor-RON-kwo
57	NATREZ Patrick	NUH-trez
23	NICKELL ROBEY-Coleman	Nick-ELL/Robe-EE
14	NSIMBA Webster	Simba (Silent N)
4	Greg ZUERLEIN	ZURR-line

LOS ANGELES RAMS UNOFFICIAL DEPTH CHART



Unofficial Depth Chart as of 12/3/19

OFFENSE

Underlined denotes rookies

WR	18 Cooper Kupp	14 Nsimba Webster		
TE	89 Tyler Higbee	81 Gerald Everett	82 Johnny Mundt	86 <u>Kendall Blanton</u>
LT	77 Andrew Whitworth	67 Chandler Brewer		
LG	63 Austin Corbett			
С	66 Austin Blythe	65 Coleman Shelton		
RG	73 <u>David Edwards</u>	64 Jamil Demby		
RT	79 Rob Havenstein	71 Bobby Evans		
WR	12 Brandin Cooks	88 Michael Thomas		
WR	17 Robert Woods	83 Josh Reynolds		
QB	16 Jared Goff	5 Blake Bortles		
НВ	30 Todd Gurley II	34 Malcolm Brown	27 <u>Darrell Henderson Jr.</u>	
DEI	ENSE			
DE	90 Michael Brockers	97 Morgan Fox		
DE NT	90 Michael Brockers 69 Sebastian Joseph-Day	97 Morgan Fox91 Greg Gaines		
		· ·		
NT DT	69 Sebastian Joseph-Day	91 <u>Greg Gaines</u>	45 Ogbonnia Okoronkwo	
NT DT WILI	69 Sebastian Joseph-Day 99 Aaron Donald	91 <u>Greg Gaines</u> 92 Tanzel Smart	45 Ogbonnia Okoronkwo	
NT DT WILI	69 Sebastian Joseph-Day99 Aaron Donald56 Dante Fowler Jr.52 Clay Matthews	91 <u>Greg Gaines</u> 92 Tanzel Smart 50 Samson Ebukam	45 Ogbonnia Okoronkwo	
NT DT WILI OLB	69 Sebastian Joseph-Day99 Aaron Donald56 Dante Fowler Jr.52 Clay Matthews	91 <u>Greq Gaines</u> 92 Tanzel Smart 50 Samson Ebukam 57 <u>Natrez Patrick</u>	45 Ogbonnia Okoronkwo	
NT DT WILL OLB ILB ILB	69 Sebastian Joseph-Day99 Aaron Donald56 Dante Fowler Jr.52 Clay Matthews58 Cory Littleton	91 Greg Gaines 92 Tanzel Smart 50 Samson Ebukam 57 Natrez Patrick 48 Travin Howard	45 Ogbonnia Okoronkwo 31 Darious Williams	
NT DT WILL OLB ILB ILB	 69 Sebastian Joseph-Day 99 Aaron Donald 56 Dante Fowler Jr. 52 Clay Matthews 58 Cory Littleton 51 Troy Reeder 	91 Greq Gaines 92 Tanzel Smart 50 Samson Ebukam 57 Natrez Patrick 48 Travin Howard 41 Kenny Young	v	
NT DT WILL OLB ILB ILB	69 Sebastian Joseph-Day 99 Aaron Donald . 56 Dante Fowler Jr. 52 Clay Matthews 58 Cory Littleton 51 Troy Reeder 22 Troy Hill	91 Greq Gaines 92 Tanzel Smart 50 Samson Ebukam 57 Natrez Patrick 48 Travin Howard 41 Kenny Young 23 Nickell Robey-Coleman	31 Darious Williams	
NT DT WILL OLB ILB ILB RCB	69 Sebastian Joseph-Day 99 Aaron Donald . 56 Dante Fowler Jr. 52 Clay Matthews 58 Cory Littleton 51 Troy Reeder 22 Troy Hill 20 Jalen Ramsey	91 Greg Gaines 92 Tanzel Smart 50 Samson Ebukam 57 Natrez Patrick 48 Travin Howard 41 Kenny Young 23 Nickell Robey-Coleman 25 David Long Jr.	31 Darious Williams 21 Dont'e Deayon	

- Ρ 6 Johnny Hekker
- Κ 4 Greg Zuerlein
- 6 Johnny Hekker Н
- LS 44 Jake McQuaide
- PR 14 Nsimba Webster
- KR 27 <u>Darrell Henderson Jr.</u>

LOS ANGELES RAMS ALPHABETICAL ROSTER



NO.	PLAYER	POS	HT	WT	DOB	AGE	EXP	COLLEGE	H.S. HOMETOWN	ACQUIRED
86	Blanton, Kendall	TE	6-6	262	11/10/1995	24	R	Missouri	Blue Springs, Mo.	FA-'19
66	Blythe, Austin	OL	6-3	298	6/16/1992	27	4	Iowa	Williamsburg, Iowa	W(IND)-'17
5	Bortles, Blake	QB	6-5	236	4/28/1992	27	6	Central Florida	Oviedo, Fla.	FA-'19
67	Brewer, Chandler	OL	6-6	320	6/12/1997	22	R	Middle Tennessee State	Florence, Ala.	FA-'19
90	Brockers, Michael	DL	6-5	305	12/21/1990	28	8	LSU	Houston, Texas	D1-'12
34	Brown, Malcolm	RB	5-11	222	5/15/1993	26	4	Texas	Cibolo, Texas	FA-'15
26	Christian, Marqui	S	5-11	207	10/27/1994	25	4	Midwestern State	Spring, Texas	W(AZ) -'16
12	Cooks, Brandin	WR	5-10	183	9/25/1993	26	6	Oregon State	Stockton, Calif.	T(NE) -'18
63	Corbett, Austin	OL	6-4	306	9/5/1995	24	2	Nevada	Sparks, Nev.	T(Cle)-'19
21	Deayon, Dont'e	DB	5-9	159	1/28/1994	25	3	Boise State	Rialto, Calif.	FA-'18
64	Demby, Jamil	OL	6-5	321	6/20/1996	23	1	Maine	Vineland, N.J.	D6B-'18
99	Donald, Aaron	DT	6-1	280	5/23/1991	28	6	Pittsburgh	Pittsburgh, Pa.	D1B-'14
50	Ebukam, Samson	OLB	6-3	245	5/9/1995	24	3	Eastern Washington	Portland, Ore.	D4B-'17
73	Edwards, David	T	6-6	308	3/20/1997	22	R	Wisconsin	Downers Grove, III.	D5-'19
73 71	Evans, Bobby	T T	6-4	312	3/24/1997	22	R	Oklahoma	Allen, Texas	D3C-'19
81	Evans, Bobby Everett, Gerald	TE	6-3	240	6/25/1994	25	3	South Alabama	Decatur, Ga.	D2-'17
56	Fowler Jr., Dante	OLB	6-3	255	8/3/1994	25	5	Florida	St. Petersburg, Fla.	T(JAX)-'18
97	Fox, Morgan	DE	6-3	275	9/12/1994	25	3	Colorado State Pueblo	Colorado Springs, Colo	FA-'16
91	Gaines, Greg	DT	6-1	312	5/6/1996	23	R	Washington	La Habra, Calif.	D4-'19
39	Gervase, Jake	S	6-1	212	9/18/1995	24	R	lowa	Davenport, Iowa	FA-'19
16	Goff, Jared	QB	6-4	222	10/14/1994	25	4	California	Novato, Calif.	D1-'16
30	Gurley II, Todd	RB	6-1	224	8/3/1994	25	5	Georgia	Tarboro, N.C.	D1-'15
79	Havenstein, Rob	T	6-8	330	5/13/1992	27	5	Wisconsin	Mount Airy, Md.	D2-'15
6	Hekker, Johnny	P	6-5	241	2/8/1990	29	8	Oregon State	Bothell, Wash.	FA-'12
27	Henderson Jr., Darrell	RB	5-8	208	8/19/1997	22	R	Memphis	Batesville, Miss.	D3A-'19
89	Higbee, Tyler	TE	6-6	255	1/1/1993	26	4	Western Kentucky	Clearwater, Fla.	D4A-'16
22	Hill, Troy	CB	5-11	183	8/29/1991	28	5	Oregon	Youngstown, Ohio	W(NE) -'15
48	Howard, Travin	LB	6-1	219	5/10/1996	23	1	Texas Christian	Longview, Texas	D7A-'18
69	Joseph-Day, Sebastian	DT	6-4	310	3/21/1995	24	1	Rutgers	Stroudsburg, Pa.	D6C-'18
18	Kupp, Cooper	WR	6-2	208	6/12/1993	26	3	Eastern Washington	Yakima, Wash.	D3A-'17
58	Littleton, Cory	LB	6-3	228	11/18/1993	26	4	Washington	Spring Valley, Calif.	FA-'16
25	Long Jr., David	CB	5-11	196	2/6/1998	21	R	Michigan	Los Angeles, Calif.	D3B-'19
52	Matthews, Clay	LB	6-3	255	5/14/1986	33	11	Southern California	Agoura Hills, Calif.	FA-'19
44	McQuaide, Jake	LS	6-2	235	12/7/1987	32	9	Ohio State	Cincinnati, Ohio	FA-'11
82	Mundt, Johnny	TE	6-4	233	11/23/1994	25	2	Oregon	Modesto, Calif.	FA-'17
45	Okoronkwo, Ogbonnia	OLB	6-2	253	4/24/1995	24	1	Oklahoma	Houston, Texas	D5B-'18
57	Patrick, Natrez	LB	6-3	242	7/9/1997	22	R	Georgia	Atlanta, Ga.	FA-'19
20	Ramsey, Jalen	CB	6-1	208	10/24/1994	25	4	Florida State	Smyrna, Tenn.	T(JAX)-'19
24	Rapp, Taylor	S	6-0	208	12/22/1997	21	R	Washington	Bellingham, Wash.	D2-'19
51	Reeder, Troy	LB	6-3	245	9/13/1994	25	R	Delaware	Hockessin, Del.	FA-'19
83	Reynolds, Josh	WR	6-3	196	2/16/1995	24	3	Texas A&M	San Antonio, Texas	D4A-'17
23	Robey-Coleman, Nickell	CB	5-8	180	1/17/1992	27	7	Southern California	Frostproof, Fla.	FA-'17
33	Scott, Nick	S	5-11	201	5/17/1995	24	R	Penn State	Fairfax, Va.	D7A-'19
65	Shelton, Coleman	С	6-4	299	7/28/1995	24	1	Washington	Pasadena, Calif.	FA-'19
92	Smart, Tanzel	DT	6-1	295	11/6/1994	25	2	Tulane	Baton Rouge, La.	D6A-'17
88	Thomas, Michael	WR	6-1	189	8/16/1994	25	3	Southern Mississippi	Chicago, III.	D6C-'16
14	Webster, Nsimba	WR	5-10	180	1/27/1996	23	R	Eastern Washington	Antioch, Calif	FA-'19
	Weddle, Eric	S	5-11	195	1/4/1985	34	13		Rancho Cucamonga, Calif.	FA-'19
77	Whitworth, Andrew	Т	6-7	330	12/12/1981	38	14	LSU	Monroe, La.	FA-'17
31	Williams, Darious	DB	5-9	187	3/15/1993	26	2	Alabama-Birmingham	Jacksonville, Fla.	W(BAL)-'18
17	Woods, Robert	WR	6-0	195	4/10/1992	27	7	Southern California	Gardena, Calif.	FA-'17
41	Young, Kenny	LB	6-1	234	11/15/1994	25	2	UCLA	Boutte, La.	T(BAL)-'19
4	Zuerlein, Greg	K	6-0	191	12/27/1987	31	8	Missouri Western	Lincoln, Neb.	D6-'12
	er. O									Active Roster: 53
	tice Squad	55	0.0	00-	441714000	00	_	Minimin T	011-4- 110	EA 140
	Alexander, Adonis	DB	6-3	205	11/7/1996	23	2	Virginia Tech	Charlotte, NC	FA-'19
93	Copeland, Marquise	DT	6-2	287	5/9/1997	22	R	Cincinnati Wake Ferent	Cleveland, Ohio	FA-'19
87 46	Dortch, Greg	WR	5-7	175	5/29/1998	21	R	Wake Forest	Richmond, VA	FA-'19
46	Holland, Jeff	OLB	6-2 5-10	249	9/27/1997	22	2	Auburn	Baldwin , Fla	FA-'19
42	Kelly, John	RB	5-10	205	10/4/1996	23	2	Tennessee	Detroit, Mich.	D6A-'18
61 05	Kolone, Jeremiah Polite, Jachai	OL LB	6-3	316	10/23/1994	25 21	1	San Jose State	Fallbrook, Calif.	FA-'19
95 60	Polite, Jachai Trewyn, Nate	LB C	6-3 6-4	258 315	3/30/1998 5/16/1996	21 23	R R	Florida Wisconsin-Whitewater	Daytona Beach, Fla. Janesville, Wis.	FA-'19 FA-'19
84	Wolf, Ethan	TE	6-6	252		24	1	Tennessee	Minster, Ohio	FA-19 FA-'19
9		QB	6-1		11/7/1995	24	1			FA-19 FA-'19
	Wolford, John	QD	0-1	200	10/16/1995	24		Wake Forest	Jacksonville, Fla.	Practice Squad: 10
Roso	rve/Injured									i raonos oquau. 10
	Allen, Brian	С	6-2	303	10/11/1995	24	2	Michigan State	Hinsdale, III.	D4A-'18
55 42		LB	6-2 6-3			24 25	1	_		FA-'19
42	Carraway, Josh		6-3	242	4/13/1994			Texas Christian	Flower Mound, Texas	
96 54	Durham, Landis	OLB	6-3	255	8/31/1997	22	R	Texas A&M	Plano, Texas	FA-'19
54	Hager, Bryce	LB	6-1	237	5/4/1992	27	5	Baylor Baston Callaga	Austin, Texas	D7A-'15
43	Johnson III, John	S	6-0	209	12/19/1995	23	3	Boston College	West Hyattsville, Md.	D3B-'17
59	Kiser, Micah	LB	6-0	244	1/25/1995	24	2	Virginia	Baltimore, Md.	D5A-'18
53	Lawler, Justin	DL	6-4 5.7	265 153	12/23/1994	24	2	SMU	Pottsboro, Texas	D7B-'18
19 70	Natson, JoJo	WR	5-7	153	2/1/1994	25 24	3	Akron Toyas Christian	Fort Lauderdale, Fla.	FA-'18
70	Noteboom, Joe	OL	6-5	321	6/19/1995	24	2	Texas Christian	Plano, Texas	D3-'18

LOS ANGELES RAMS NUMERICAL ROSTER



4	Greg Zuerlein	K	6-0	191	12/27/1987	31	8	Missouri Western	Lincoln, Neb.	D6-'12
5	Blake Bortles	QB	6-5	236	4/28/1992	27	6	Central Florida	Oviedo, Fla.	FA-'19
6	Johnny Hekker	P	6-5	241	2/8/1990	29	8	Oregon State	Bothell, Wash.	FA-'12
12	Brandin Cooks	WR	5-10	183	9/25/1993	26	6	Oregon State	Stockton, Calif.	T(NE) - '18
								•		` '
14	Nsimba Webster	WR	5-10	180	1/27/1996	23	R	Eastern Washington	Antioch, Calif	FA-'19
16	Jared Goff	QB	6-4	222	10/14/1994	25	4	California	Novato, Calif.	D1-'16
17	Robert Woods	WR	6-0	195	4/10/1992	27	7	Southern California	Gardena, Calif	FA-'17
18	Cooper Kupp	WR	6-2	208	6/12/1993	26	3	Eastern Washington	Yakima, Wash.	D3A-'17
20	Jalen Ramsey	CB	6-1	208	10/24/1994	25	4	Florida State	Smyrna, Tenn.	T(JAX)-'19
21	Dont'e Deayon	DB	5-9	159	1/28/1994	25	3	Boise State	Rialto, Calif.	FA-'18
22	Troy Hill	CB	5-11	183	8/29/1991	28	5	Oregon	Youngstown, Ohio	W(NE) - '15
23	Nickell Robey-Coleman	CB	5-8	180	1/17/1992	27	7	Southern California	Frostproof, Fla.	FA-'17
24	Taylor Rapp	S	6-0	208	12/22/1997	21	R	Washington	Bellingham, Wash.	D2-'19
								•	S .	
25	David Long Jr.	CB	5-11	196	2/6/1998	21	R	Michigan	Los Angeles, Calif.	D3B-'19
26	Marqui Christian	S	5-11	207	10/27/1994	25	4	Midwestern State	Spring, Texas	W(AZ) - '16
27	Darrell Henderson Jr.	RB	5-8	208	8/19/1997	22	R	Memphis	Batesville, Miss.	D3A-'19
30	Todd Gurley II	RB	6-1	224	8/3/1994	25	5	Georgia	Tarboro, N.C.	D1-'15
31	Darious Williams	DB	5-9	187	3/15/1993	26	2	Alabama-Birmingham	Jacksonville, Fla.	W(BAL)-'18
32	Eric Weddle	S	5-11	195	1/4/1985	34	13	Utah	Rancho Cucamonga, Calif.	FA-'18
33	Nick Scott	S	5-11	201	5/17/1995	24	R	Penn State	Fairfax, Va.	D7A-'19
34	Malcolm Brown	RB	5-11	222	5/15/1993	26	4	Texas	Cibolo, Texas	FA-'15
39	Jake Gervase	S	6-1	212	9/18/1995	24	R	lowa	Davenport, Iowa	FA-'19
41	Kenny Young	LB	6-1	234	11/14/1994	25	2	UCLA	Boutte, La.	T(BAL)-'19
44	Jake McQuaide	LS	6-2	235	12/7/1987	32	9	Ohio State	Cincinnati, Ohio	FA-'11
45	Ogbonnia Okoronkwo	OLB	6-2	253	4/24/1995	24	1	Oklahoma	Houston, Texas	D5B-'18
	· ·		6-1							
48	Travin Howard	LB		219	5/10/1996	23	1	Texas Christian	Longview, Texas	D7A-'18
50	Samson Ebukam	OLB	6-3	245	5/9/1995	24	3	Eastern Washington	Portland, Ore.	D4B-'17
51	Troy Reeder	LB	6-3	245	9/13/1994	25	R	Delaware	Hockessin, Del.	FA-'19
52	Clay Matthews	LB	6-3	255	5/14/1986	33	11	Southern California	Agoura Hills, Calif.	FA-'19
56	Dante Fowler Jr.	OLB	6-3	255	8/3/1994	25	5	Florida	St. Petersburg, Fla.	T(JAX)-'18
57	Natrez Patrick	LB	6-3	242	7/9/1997	22	R	Georgia	Atlanta, Ga.	FA-'19
58	Cory Littleton	LB	6-3	228	11/18/1993	26	4	Washington	Spring Valley, Calif.	FA-'16
63	Austin Corbett	OL	6-4	306	9/5/1995	24	2	Nevada	Sparks, Nev.	T(Cle)-'19
64	Jamil Demby	OL	6-5	321	6/20/1996	23	1	Maine	Vineland, N.J.	D6B-'18
65	Coleman Shelton	С	6-4	299	7/28/1995	24	1	Washington	Pasadena, Calif.	FA-'19
66	Austin Blythe	OL	6-3	298	6/16/1992	27	4	lowa	Williamsburg, Iowa	W(IND)-'17
67	Chandler Brewer	OL	6-6	320	6/12/1997	22	R	Middle Tennessee State	Florence, Ala.	FA-'19
69	Sebastian Joseph-Day	DT	6-4	310	3/21/1995	24	1	Rutgers	Stroudsburg, Pa.	D6C-'18
71	Bobby Evans	T	6-4	312	3/24/1997	22	R	Oklahoma	Allen, Texas	D3C-'19
	-								,	
73	David Edwards	<u>T</u>	6-6	308	3/20/1997	22	R	Wisconsin	Downers Grove, III.	D5-'19
77	Andrew Whitworth	T	6-7	330	12/12/1981	38	14	LSU	Monroe, La.	FA-'17
79	Rob Havenstein	Т	6-8	330	5/13/1992	27	5	Wisconsin	Mount Airy, Md.	D2-'15
81	Gerald Everett	TE	6-3	240	6/25/1994	25	3	South Alabama	Decatur, Ga.	D2-'17
82	Johnny Mundt	TE	6-4	233	11/23/1994	25	2	Oregon	Modesto, Calif.	FA-'17
83	Josh Reynolds	WR	6-3	196	2/16/1995	24	3	Texas A&M	San Antonio, Texas	D4A-'17
86	Kendall Blanton	TE	6-6	262	11/10/1995	24	R	Missouri	Blue Springs, Mo.	FA-'19
88	Michael Thomas	WR	6-1	189	8/16/1994	25	3	Southern Mississippi	Chicago, III.	D6C-'16
89	Tyler Higbee	TE	6-6	255	1/1/1993	26	4	Western Kentucky	Clearwater, Fla.	D4A-'16
90	Michael Brockers	DL	6-5	305	12/21/1990	28	8	LSU	Houston, Texas	D1-'12
	Greg Gaines			312	5/6/1996	23	R	Washington	La Habra, Calif.	D4-'19
91		DT	6-1 6-1	295	11/6/1994	25		Tulane		
92	Tanzel Smart	DT					2		Baton Rouge, La.	D6A-'17
97	Morgan Fox	DE	6-3	275	9/12/1994	25	3	Colorado State Pueblo	Colorado Springs, Colo.	FA-'16
99	Aaron Donald	DT	6-1	280	5/23/1991	28	6	Pittsburgh	Pittsburgh, Pa.	D1B-'14
										Active Roster: 53
	tice Squad									
9	John Wolford	QB	6-1	200	10/16/1995	24	1	Wake Forest	Jacksonville, Fla.	FA-'19
36	Adonis Alexander	DB	6-3	205	11/7/1996	23	2	Virginia Tech	Charlotte , NC	FA-'19
42	John Kelly	RB	5-10	205	10/4/1996	23	2	Tennessee	Detroit, Mich.	D6A-'18
46	Jeff Holland	OLB	6-2	249	9/27/1997	22	2	Auburn	Baldwin , Fla	FA-'19
60	Nate Trewyn	C	6-4	315	5/16/1996	23	R	Wisconsin-Whitewater	Janesville, Wis.	FA-'19
61	Jeremiah Kolone	OL	6-3	316	10/23/1994	25	1	San Jose State	Fallbrook, Calif.	FA-'19
84	Ethan Wolf	TE	6-6	252	11/7/1995	24	1	Tennessee	Minster, Ohio	FA-'19
87	Greg Dortch	WR	5-7			21	R		Richmond, VA	FA-19 FA-'19
	Marquise Copeland			175	5/29/1998					
93		DT	6-2	287	5/9/1997	22	R	Cincinnati	Cleveland, Ohio	FA-'19
95	Jachai Polite	LB	6-3	258	3/30/1998	21	R	Florida	Daytona Beach, Fla.	FA-'19
										Practice Squad: 10
	rve/Injured									
19	JoJo Natson	WR	5-7	153	2/1/1994	25	3	Akron	Fort Lauderdale, Fla.	FA-'18
42	Josh Carraway	LB	6-3	242	4/13/1994	25	1	Texas Christian	Flower Mound, Texas	FA-'19
43	John Johnson III	S	6-0	209	12/19/1995	23	3	Boston College	West Hyattsville, Md.	D3B-'17
53	Justin Lawler	DL	6-4	265	12/23/1994	24	2	SMU	Pottsboro, Texas	D7B-'18
54	Bryce Hager	LB	6-1	237	5/4/1992	26	5	Baylor	Austin, Texas	D7A-'15
55	Brian Allen	C	6-2	303	10/11/1995	24	2	Michigan State	Hinsdale, III.	D4A-'18
59	Micah Kiser	LB	6-0	244	1/25/1995	24	2	Virginia	Baltimore, Md.	D5A-'18
70	Joe Noteboom	OL	6-5	321	6/19/1995	24	2	Texas Christian	Plano, Texas	D3-'18
96	Landis Durham	OLB	6-3	255		22	R	Texas Christian Texas A&M		
90	Lanus Dullain	OLD	0-3	200	8/31/1997	22	L/	I CYAS LIKI	Plano, Texas	FA-'19

LOS ANGELES RAMS EXPERIENCE ROSTER



	NO.	PLAYER	POS	НТ	WT	DOB	AGE	EXP	COLLEGE	H.S. HOMETOWN	ACQUIRED
14th Year (1)	77	Whitworth, Andrew	Т	6-7	330	12/12/1981	38	14	LSU	Monroe, La.	FA-'17
13th Year (1)	32	Weddle, Eric	S	5-11	195	1/4/1985	34	13	Utah	Rancho Cucamonga, Calif.	FA-'19
11th Year (1)	52	Matthews, Clay	LB	6-3	255	5/14/1986	33	11	Southern California	Agoura Hills, Calif.	FA-'19
9th Year (1)	44	McQuaide, Jake	LS	6-2	235	12/7/1987	32	9	Ohio State	Cincinnati, Ohio	FA-'11
8th Year (3)	4	Zuerlein, Greg	K	6-0	191	12/27/1987	31	8	Missouri Western	Lincoln, Neb.	D6-'12
	6 90	Hekker, Johnny Brockers, Michael	P DL	6-5 6-5	241 305	2/8/1990 12/21/1990	29 29	8 8	Oregon State LSU	Bothell, Wash. Houston, Texas	FA-'12 D1-'12
7th Year (2)	17	Woods, Robert	WR	6-0	195	4/10/1992	27	7	Southern California	Gardena, Calif.	FA-'17
rui reai (2)	23	Robey-Coleman, Nickell	CB	5-8	180	1/17/1992	27	7	Southern California	Frostproof, Fla.	FA-'17
6th Year (3)	5	Bortles, Blake	QB	6-5	236	4/28/1992	27	6	Central Florida	Oviedo, Fla.	FA-'19
	12 99	Cooks, Brandin Donald, Aaron	WR DT	5-10 6-1	183 280	9/25/1993 5/23/1991	26 28	6 6	Oregon State Pittsburgh	Stockton, Calif. Pittsburgh, Pa.	T(NE) - '18 D1B-'14
5th Year (4)	20 30	Hill, Troy Gurley II, Todd	CB RB	5-11 6-1	183 224	8/29/1991 8/3/1994	28 25	5 5	Oregon Georgia	Youngstown, Ohio Tarboro, N.C.	W(NE) - '15 D1-'15
	56	Fowler Jr., Dante	OLB	6-3	255	8/3/1994	25	5	Florida	St. Petersburg, Fla.	T(JAX)-'18
	79	Havenstein, Rob	Т	6-8	330	5/13/1992	27	5	Wisconsin	Mount Airy, Md.	D2-'15
4th Year (7)	16	Goff, Jared	QB	6-4	222	10/14/1994	25	4	California	Novato, Calif.	D1-'16
	20	Ramsey, Jalen	СВ	6-1	208	10/24/1994	25	4	Florida State	Smyrna, Tenn.	T(JAX)-'19
	26 34	Christian, Marqui Brown, Malcolm	S RB	5-11 5-11	207 222	10/27/1994 5/15/1993	25 26	4 4	Midwestern State Texas	Spring, Texas Cibolo, Texas	W(AZ) - '16 FA-'15
	58	Littleton, Cory	LB	6-3	228	11/18/1993	26	4	Washington	Spring Valley, Calif.	FA-'16
	66	Blythe, Austin	OL	6-3	298	6/16/1992	27	4	lowa	Williamsburg, Iowa	W(IND)-'17
	89	Higbee, Tyler	TE	6-6	255	1/1/1993	26	4	Western Kentucky	Clearwater, Fla.	D4A-'16
3rd Year (7)	18	Kupp, Cooper	WR	6-2	208	6/12/1993	26	3	Eastern Washington	Yakima, Wash.	D3A-'17
	21	Deayon, Dont'e Ebukam, Samson	DB	5-9	159	1/28/1994	25	3	Boise State	Rialto, Calif.	FA-'18
	50 81	Everett, Gerald	OLB TE	6-3 6-3	245 240	5/9/1995 6/25/1994	24 25	3 3	Eastern Washington South Alabama	Portland, Ore. Decatur, Ga.	D4B-'17 D2-'17
	83	Reynolds, Josh	WR	6-3	196	2/16/1995	24	3	Texas A&M	San Antonio, Texas	D4A-'17
	88	Thomas, Michael	WR	6-1	189	8/16/1994	25	3	Southern Mississippi	Chicago, III.	D6C-'16
	97	Fox, Morgan	DE	6-3	275	9/12/1994	25	3	Colorado State Pueblo	Colorado Springs, Colo	FA-'16
2nd Year (5)	31	Williams, Darious	DB	5-9	187	3/15/1993	26	2	Alabama-Birmingham	Jacksonville, Fla.	W(BAL)-'18
	41	Young, Kenny	LB	6-1	234	11/15/1994	25	2	UCLA	Boutte, La.	T(BAL)-'19
	63 82	Corbett, Austin Mundt, Johnny	OL TE	6-4 6-4	306 233	9/5/1995 11/23/1994	24 25	2	Nevada Oregon	Sparks, Nev. Modesto, Calif.	T(Cle)-'19 FA-'17
	92	Smart, Tanzel	DT	6-1	295	11/6/1994	25	2	Tulane	Baton Rouge, La.	D6A-'17
1st Year (5)	45	Okoronkwo, Ogbonnia	OLB	6-2	253	4/24/1995	24	1	Oklahoma	Houston, Texas	D5B-'18
	48	Howard, Travin	LB	6-1	219	5/10/1996	23	1	Texas Christian	Longview, Texas	D7A-'18
	64	Demby, Jamil	OL	6-5		6/20/1996	23	1	Maine	Vineland, N.J.	D6B-'18
	65 69	Shelton, Coleman Joseph-Day, Sebastian	C DT	6-4 6-4	299 310	7/28/1995 3/21/1995	24 24	1 1	Washington	Pasadena, Calif. Stroudsburg, Pa.	FA-'19 D6C-'18
	09	Joseph-Day, Sebastian	וט	0-4	310	3/21/1993	24	'	Rutgers	Stroudsburg, Fa.	D0C- 10
Rookie (13)	14	,	WR		180	1/27/1996	23	R	Eastern Washington	Antioch, Calif	FA-'19
	24	Rapp, Taylor	S	6-0	208	12/22/1997	21	R	Washington	Bellingham, Wash.	D2-'19
	25 27	Long Jr., David Henderson Jr., Darrell	CB RB	5-11 5-8	196 208	2/6/1998 8/19/1997	21 22	R R	Michigan Memphis	Los Angeles, Calif. Batesville, Miss.	D3B-'19 D3A-'19
	33	Scott, Nick	S	5-11	201	5/17/1995	24	R	Penn State	Fairfax, Va.	D7A-'19
	39	Gervase, Jake	S	6-1	212	9/18/1995	24	R	lowa	Davenport, Iowa	FA-'19
	51	Reeder, Troy	LB	6-3	245	9/13/1994	25	R	Delaware	Hockessin, Del.	FA-'19
	57	Patrick, Natrez	LB	6-3	242	7/9/1997	22	R	Georgia	Atlanta, Ga.	FA-'19
	67	Brewer, Chandler	OL T	6-6	320	6/12/1997	22	R	Middle Tennessee State	Florence, Ala.	FA-'19
	71 73	Evans, Bobby Edwards, David	T T	6-4 6-6	312 308	3/24/1997 3/20/1997	22 22	R R	Oklahoma Wisconsin	Allen, Texas Downers Grove, III.	D3C-'19 D5-'19
	86	Blanton, Kendall	ΤΈ	6-6	262	11/10/1995	24	R	Missouri	Blue Springs, Mo.	FA-'19
	91	Gaines, Greg	DT	6-1	312	5/6/1996	23	R	Washington	La Habra, Calif.	D4-'19
									-	•	

LOS ANGELES RAMS POSITIONAL ROSTER



	BACKS (2)	POS	HT	WT	DOB	AGE		COLLEGE	H.S. HOMETOWN	ACQUIRED
5	Bortles, Blake	QB	6-5	236	4/28/1992	27	6	Central Florida	Oviedo, Fla.	FA-'19
16 DUMMING	Goff, Jared BACKS (4)	QB	6-4	222	10/14/1994	25	4	California	Novato, Calif.	D1-'16
27	Henderson Jr., Darrell	RB	5-8	208	8/19/1997	22	R	Memphis	Batesville, Miss.	D3A-'19
30	Gurley II, Todd	RB	6-1	224	8/3/1994	25	5	Georgia	Tarboro, N.C.	D1-'15
34	Brown, Malcolm	RB	5-11	222	5/15/1993	26	4	Texas	Cibolo, Texas	FA-'15
WIDE REC	EIVERS (6)									
12	Cooks, Brandin	WR	5-10	183	9/25/1993	26	6	Oregon State	Stockton, Calif.	T(NE) - '18
14	Webster, Nsimba	WR	5-10	180	1/27/1996	23	R	Eastern Washington	Antioch, Calif	FA-'19
17	Woods, Robert	WR WR	6-0 6-2	195	4/10/1992	27 26	7	Southern California	Gardena, Calif.	FA-'17
18 83	Kupp, Cooper Reynolds, Josh	WR	6-3	208 196	6/12/1993 2/16/1995	24	3	Eastern Washington Texas A&M	Yakima, Wash. San Antonio, Texas	D3A-'17 D4A-'17
88	Thomas. Michael	WR	6-1	189	8/16/1994	25	3	Southern Mississippi	Chicago, III.	D6C-'16
TIGHT ENI	DS (4)		_						3 ,	
81	Everett, Gerald	TE	6-3	240	6/25/1994	25	3	South Alabama	Decatur, Ga.	D2-'17
82	Mundt, Johnny	TE	6-4	233	11/23/1994	25	2	Oregon	Modesto, Calif.	FA-'17
86 89	Blanton, Kendall Higbee, Tyler	TE TE	6-6 6-6	262 255	11/10/1995 1/1/1993	24 26	R 4	Missouri Western Kentucky	Blue Springs, Mo.	FA-'19 D4A-'16
	E LINE (9)	16	0-0	200	1/1/1993	20	4	Western Kentucky	Clearwater, Fla.	D4A- 10
63	Corbett, Austin	OL	6-4	306	9/5/1995	24	2	Nevada	Sparks, Nev.	T(Cle)-'19
64	Demby, Jamil	OL	6-5	321	6/20/1996	23	1	Maine	Vineland, N.J.	D6B-'18
65	Shelton, Coleman	С	6-4	299	7/28/1995	24	1	Washington	Pasadena, Calif.	FA-'19
66	Blythe, Austin	OL	6-3	298	6/16/1992	27	4	lowa	Williamsburg, Iowa	W(IND)-'17
67 71	Brewer, Chandler Evans, Bobby	OL T	6-6 6-4	320 312	6/12/1997 3/24/1997	22 22	R R	Middle Tennessee State Oklahoma	Florence, Ala. Allen, Texas	FA-'19 D3C-'19
73	Edwards, David	Ť	6-6	308	3/20/1997	22	R	Wisconsin	Downers Grove, III.	D5-'19
77	Whitworth, Andrew	T	6-7	330	12/12/1981	38	14	LSU	Monroe, La.	FA-'17
79	Havenstein, Rob	Т	6-8	330	5/13/1992	27	5	Wisconsin	Mount Airy, Md.	D2-'15
DEFENSIV	'E LINE (6)									
69	Joseph-Day, Sebastian	DT	6-4	310	3/21/1995	24	1	Rutgers	Stroudsburg, Pa.	D6C-'18
90	Brockers, Michael	DL	6-5	305	12/21/1990	28	8	LSU	Houston, Texas	D1-'12
91	Gaines, Greg	DT	6-1	312	5/6/1996	23	R	Washington	La Habra, Calif.	D4-'19
92	Smart, Tanzel	DT	6-1	295	11/6/1994	25	2	Tulane	Baton Rouge, La.	D6A-'17
97	Fox, Morgan	DE	6-3	275	9/12/1994	25	3	Colorado State Pueblo	Colorado Springs, Colo	FA-'16
99	Donald, Aaron	DT	6-1	280	5/23/1991	28	6	Pittsburgh	Pittsburgh, Pa.	D1B-'14
LINEBACK										
41	Young, Kenny	LB	6-1	234	11/15/1994	25	2	UCLA	Boutte, La.	T(BAL)-'19
45	Okoronkwo, Ogbonnia	OLB	6-2	253	4/24/1995	24	1	Oklahoma	Houston, Texas	D5B-'18
48	Howard, Travin	LB	6-1	219	5/10/1996	23	1	Texas Christian	Longview, Texas	D7A-'18
50	Ebukam, Samson	OLB	6-3	245	5/9/1995	24	3	Eastern Washington	Portland, Ore.	D4B-'17
51	Reeder, Troy	LB	6-3	245	9/13/1994	25	R	Delaware	Hockessin, Del.	FA-'19
52	Matthews, Clay	LB	6-3	255	5/14/1986	33	11	Southern California	Agoura Hills, Calif.	FA-'19
56	Fowler Jr., Dante	OLB	6-3	255	8/3/1994	25	5	Florida	St. Petersburg, Fla.	T(JAX)-'18
57	Patrick, Natrez	LB	6-3	242	7/9/1997	22	R	Georgia	Atlanta, Ga.	FA-'19
58 Seconda	Littleton, Cory	LB	6-3	228	11/18/1993	26	4	Washington	Spring Valley, Calif.	FA-'16
20	Ramsey, Jalen	СВ	6-1	208	10/24/1994	25	4	Florida State	Smyrna, Tenn.	T(JAX)-'19
21	Deayon, Dont'e	DB	5-9	159	1/28/1994	25	3	Boise State	Rialto, Calif.	FA-'18
22	Hill, Troy	CB	5-11	183	8/29/1991	28	5	Oregon	Youngstown, Ohio	W(NE) - '15
23	Robey-Coleman, Nickell	CB	5-8	180	1/17/1992	27	7	Southern California	Frostproof, Fla.	FA-'17
24	Rapp, Taylor	S	6-0	208	12/22/1997	21	R	Washington	Bellingham, Wash.	D2-'19
25	Long Jr., David	СВ	5-11	196	2/6/1998	21	R	Michigan	Los Angeles, Calif.	D3B-'19
26	Christian, Marqui	S	5-11	207	10/27/1994	25	4	Midwestern State	Spring, Texas	W(AZ) - '16
31	Williams, Darious	DB	5-9	187	3/15/1993	26	2	Alabama-Birmingham	Jacksonville, Fla.	W(BAL)-'18
32	Weddle, Eric	S	5-11	195	1/4/1985	34	13	Utah	Rancho Cucamonga, Calif.	FA-'19
33	Scott, Nick	S	5-11	201	5/17/1995	24	R	Penn State	Fairfax, Va.	D7A-'19
39	Gervase, Jake	S	6-1	212	9/18/1995	24	R	Iowa	Davenport, Iowa	FA-'19
SPECIALIS	. ,			4	10/05/:	<i>-</i> .				B011-
4	Zuerlein, Greg Hekker, Johnny	K P	6-0	191	12/27/1987	31	8	Missouri Western	Lincoln, Neb.	D6-'12
6			6-5	241	2/8/1990	29	8	Oregon State	Bothell, Wash.	FA-'12

LOS ANGELES RAMS 2019 TRANSACTIONS



DATE	NAME	MOVE	DATE	NAME	MOVE
Feb. 6	DB Dont'e Deayon	Free Agent Signing	Sept. 2	LB Justin Lawler	Placed on Injured Reserve
Feb. 6	LB Travin Howard	Free Agent Signing	Sept. 2	C Coleman Shelton	Signed
1			1 '		ū
Feb. 6	T Kyle Murphy	Free Agent Signing	Sept. 5	WR Alex Bachman	Waived/Injury Settlement
Feb. 6	WR Austin Proehl	Free Agent Signing	Sept. 10	CB Dominque Hatfield	Waived/Injury Settlement
Feb. 7	QB Brandon Allen	Free Agent Signing	Sept. 10	C Aaron Neary	Waived/Injury Settlement
Feb. 7	T Darrell Williams	Free Agent Signing	Sept. 10	LB Trevon Young	Waived/Injury Settlement
Feb. 8	C/G Aaron Neary	Free Agent Signing	Sept. 24	LB Dakota Allen	Signed to Oaklands Active Roster from PS
Feb. 8	DB Steven Parker	Free Agent Signing	Sept. 24	LB Jachai Polite	Signed to Practice Squad
Feb. 8	DB Ramon Richards	Free Agent Signing	Oct. 12	WR Nsimba Webster	Waived
March 7	LB Mark Barron	Waived	Oct. 12	RB John Kelly	Signed to Actice Roster from Practice Squad
March 8	S Eric Weddle	Signed	Oct. 14	WR Nsimba Webster	Signed to Practice Squad
March 19	QB Blake Bortles	Signed	Oct. 15	OL Joe Noteboom	Placed on Injured Reserve
March 21	LB Clay Matthews	Signed	Oct. 15	OL Austin Cobertt	Acquired via trade from Cleveland
March 22	RB Malcolm Brown	First Refusal Rights Exercised	Oct. 15	CB Marcus Peters	Traded to Baltimore
April 10 April 15	QB John Wolford DE Morgan Fox	Signed Exclusive Rights Signing	Oct. 15 Oct. 16	LB Kenny Young CB Agib Talib	Acquired via trade from Baltimore Placed on Injured Reserve
April 15	DB Dominique Hatfield	Exclusive Rights Signing Exclusive Rights Signing	Oct. 16	S John Johnson III	Placed on Injured Reserve
April 15	WR KhaDarel Hodge	Exclusive Rights Signing	Oct. 16	CB Jalen Ramsev	Acquired via trade from Jacksonville
April 15	WR JoJo Natson	Exclusive Rights Signing	Oct. 19	S Jake Gervase	Signed to Actice Roster from Practice Squad
April 15	DB Kevin Peterson	Exclusive Rights Signing	Nov. 4	LB Dakota Allen	Signed to Practice Squad
April 15	DB Blake Countess	Signed RFA Tender	Nov. 12	C Brian Allen	Placed on Injured Reserve
April 16	T Kyle Murphy	Waived, Non-Football Injury	Nov. 12	LB Bryce Hager	Placed on Injured Reserve
April 29	G Jeremiah Kolone	Signed	Nov. 13	T Chandler Brewer	Signed to Actice Roster from Practice Squad
May 1	T Darrell Williams	Waived	Nov. 13	DB Dont'e Deayon	Signed to Actice Roster from Practice Squad
May 2	DB Blake Countess	Waived Signed	Nov. 13 Nov. 14	C Nate Trewyn DB Adonis Alexander	Signed to Practice Squad Signed to Practice Squad
May 2 May 6	LB Josh Carraway LB Bryce Hager	Signed	Nov. 14 Nov. 16	RB John Kelly	Waived Valued
May 14	WR Alex Bachman	Signed	Nov. 16	WR Nsimba Webster	Signed to Actice Roster from Practice Squad
May 14	TE Kendall Blanton	Signed	Nov. 18	RB John Kelly	Signed to Practice Squad
May 14	T Chandler Brewer	Signed	Dec. 3	WR JoJo Natson	Placed on Injured Reserve
May 14	TE Romello Brooker	Signed	Dec. 3	TE Kendall Blanton	Signed to Actice Roster from Practice Squad
May 14	TE Keenen Brown	Signed	Dec. 3	TE Ethan Wolf	Signed to Practice Squad
May 14	RB Matt Colburn	Signed	Dec. 10	LB Dakota Allen	Signed To Jacksonville Active Roster
May 14	DT Marquise Copeland	Signed	Dec. 10	LB Jeff Holland	Signed to Practice Squad
May 14	OLB Landis Durham DB Jake Gervase	Signed Signed	Dec. 13 Dec. 13	WR Greg Dortch	Signed to Practice Squad Placed on Injured Reserve
May 14 May 14	WR Jalen Greene	Signed Signed	Dec. 13	LB Landis Durham	r idood on injuied reserve
May 14	T Brandon Hitner	Signed			
May 14	C Vitas Hyrnkiewicz	Signed			
May 14	DT Brant Jones	Signed			
May 14	T Matt Kaskey	Signed			
May 14	WR Johnathan Lloyd	Signed			
May 14	LB Natrez Patrick	Signed			
May 14	T Justice Powers	Signed			
May 14	LB Troy Reeder	Signed			
May 14 May 14	DT Boogie Roberts WR Justin Sumpter	Signed Signed			
May 14	T Tyrell Thompson	Signed			
May 14	WR Nsimba Webster	Signed			
May 15	WR Justin Sumpter	Waived, Non-Football Injury			
May 15	LB Ketner Kupp	Signed			
May 21	T Justice Powers	Waived			
June 13	DT Tyrell Thompson	Waived/Injured			
August 6	P Brock Miller	Signed			
August 28	G Abdul Beecham	Signed			
August 30	QB Brandon Allen G Abdul Beecham	Waived			
August 30 August 30	TE Kendall Blanton	Waived Waived			
August 30	TE Romello Brooker	Waived			
August 30	TE Keenen Brown	Waived			
August 30	RB Matt Colburn	Waived			
August 30	DB Jake Gervase	Waived			
August 30	WR Jalen Greene	Waived			
August 30	T Brandon Hitner	Waived	I		I
August 30	C Vitas Hyrnkiewicz	Waived	I		I
August 30 August 30	DT Bryant Jones T Matt Kaskey	Waived Waived	I		I
August 30 August 30	LB Ketner Kupp	Waived Waived	I		l
August 30	WR Johnathan Lloyd	Waived	1		l
August 30	P Brock Miller	Waived	1		l
August 30	WR Austin Proehl	Waived	1		l
August 30	DB Ramon Richards	Waived	1		l
August 30	DT Boogie Roberts	Waived	1		l
August 31	LB Dakota Allen	Waived	1		l
August 31 August 31	T Chandler Brewer DT Marquise Copeland	Waived Waived	1		l
August 31 August 31	RB Justin Davis	Waived	1		l
August 31	DB Dont'e Deayon	Waived	1		l
August 31	DE Landis Durham	Waived	I		I
August 31	DL John Franklin-Myers	Waived	I		I
August 31	WR KhaDarel Hodge	Waived	I		I
August 31	RB John Kelly	Waived	I		I
August 31	G Jeremiah Kolone	Waived	I		I
August 31	DB Steven Parker	Waived	I		I
August 31 August 31	DB Kevin Peterson QB John Wolford	Waived Waived	I		I
August 31 August 31	WR Alex Bachman	waived Waived/Injured	I		I
August 31	LB Josh Carraway	Waived/Injured	I		I
August 31	DB Dominique Hatfield	Waived/Injured	I		I
August 31	OLB Trevon Young	Waived/Injured	I		I
August 31	LB Micah Kiser	Reserve/Injured	I		I
August 31	C Aaron Neary	Suspended	I		l
	LB Dakota Allen	Signed to Practice Squad	I		I
	TE Kendall Blanton T Chandler Brewer	Signed to Practice Squad Signed to Practice Squad	I		I
	DT Marquise Copeland	Signed to Practice Squad Signed to Practice Squad	I		l
	DB Dont'e Deayon	Signed to Practice Squad	1		l
	DE Landis Durham	Signed to Practice Squad	1		l
September 1	DB Jake Gervase	Signed to Practice Squad	1		l
	RB John Kelly	Signed to Practice Squad	I		I
September 1	G Jeremiah Kolone	Signed to Practice Squad	I		I
September 1	QB John Wolford	Signed to Practice Squad	I		I
1			1		

HOW THE 2019 LOS ANGELES RAMS WERE BUILT



	DRAFTEES (24)	FREE AGENTS (20)	TRADES/WAIVERS (9)
2019	S Taylor Rapp (2) RB Darrell Henderson Jr. (3a) CB David Long Jr. (3b) T Bobby Evans (3c) DT Greg Gaines (4) T David Edwards (5) S Nick Scott (7a)	TE Kendall Blanton (UDFA) QB Blake Bortles (FA) LB Clay Matthews (FA) LB Troy Reeder (UDFA) S Coleman Shelton (FA) S Eric Weddle (FA) S Jake Gervase (UDFA) OL Chandler Brewer (UDFA) WR Nsimba Webster (UDFA)	OL Austin Corbett (T-CLE) LB Kenny Young (T-BAL) CB Jalen Ramsey (T-JAX)
2018	OLB Ogbonnia Okoronkwo (5b) OL Jamil Demby (6b) DL Sebastian Joseph (6c) LB Travin Howard (7a)	DB Dont'e Deayon (FA)	WR Brandin Cooks (T-NE) DB Darious Williams (W-BAL) OLB Dante Fowler Jr. (T-JAX)
2017	TE Gerald Everett (2) WR Cooper Kupp (3a) WR Josh Reynolds (4a) OLB Samson Ebukam (4b) DT Tanzel Smart (6)	TE Johnny Mundt (UDFA) CB Nickell Robey-Coleman (FA) T Andrew Whitworth (FA) WR Robert Woods (FA)	C Austin Blythe (W-IND)
2016	QB Jared Goff (1) TE Tyler Higbee (4a) WR Michael Thomas (6c)	DE Morgan Fox (UDFA) LB Cory Littleton (UDFA)	S Marqui Christian (W-AZ)
2015	RB Todd Gurley II (1) T Rob Havenstein (2)	RB Malcolm Brown (UDFA)	CB Troy Hill (W-NE)
2014	DT Aaron Donald (1)		
2012	DL Michael Brockers (1) K Greg Zuerlein (6)	P Johnny Hekker (UDFA)	
2011		LS Jake McQuaide (UDFA)	

FA - Free Agent; UFA - Unrestricted Free Agent; UDFA - Undrafted Free Agent; RFA - Restricted Free Agent; W - Waivers; T- Trade

LOS ANGELES RAMS 2019 STARTERS/INACTIVES



OFFEINOR	5										
	WR/TE	LT	LG	С	RG	RT	WR	WR/TE	TE	QB	RB
at Car 9/8	C. Kupp	 A. Whitworth 	J. Noteboom	B. Allen	A. Blythe	R. Havenstein	B. Cooks	R. Woods	T. Higbee	J. Goff	T. Gurley II
NO 9/15	C. Kupp	 A. Whitworth 	J. Noteboom	B. Allen	 A. Blythe 	R. Havenstein	B. Cooks	R. Woods	T. Higbee	J. Goff	T. Gurley II
at CLE 9/22	C. Kupp	 A. Whitworth 	J. Noteboom	B. Allen	J. Demby	R. Havenstein	B. Cooks	R. Woods	G. Everett	J. Goff	T. Gurley II
TB 9/29	C. Kupp	A. Whitworth	J. Noteboom	B. Allen	A. Blythe	R. Havenstein	B. Cooks	R. Woods	T. Higbee	J. Goff	T. Gurley II
at Sea 10/3	G. Everett	A. Whitworth	J. Noteboom	B. Allen	A. Blythe	R. Havenstein	B. Cooks	R. Woods	T. Higbee	J. Goff	T. Gurley II
SF 10/13	C. Kupp	A. Whitworth	J. Noteboom	B. Allen	A. Blythe	R. Havenstein	B. Cooks	R. Woods	T. Higbee	J. Goff	M. Brown
at Atl 10/20	C. Kupp	A. Whitworth	D. Edwards	B. Allen	A. Blythe	R. Havenstein	B. Cooks	R. Woods	T. Higbee	J. Goff	T. Gurley II
Cin 10/27	C. Kupp	A. Whitworth	D. Edwards	B. Allen	A. Blythe	R. Havenstein	B. Cooks	R. Woods	T. Higbee	J. Goff	T. Gurley II
at Pit 11/10	C. Kupp	A. Whitworth	A. Blythe	B. Allen	D. Edwards	R. Havenstein	J. Reynolds	R. Woods	T. Higbee	J. Goff	T. Gurley II
Chi 11/17	C. Kupp	A. Whitworth	A. Corbett	A. Blythe	D. Edwards	B. Evans	J. Reynolds	J. Mundt	T. Higbee	J. Goff	T. Gurley II
Bal 11/25	C. Kupp	A. Whitworth	A. Corbett	A. Blythe	D. Edwards	B. Evans	B. Cooks	R. Woods	T. Higbee	J. Goff	T. Gurley II
at Ari 12/1			A. Corbett	,		B. Evans	B. Cooks	R. Woods		J. Goff	
	C. Kupp	A. Whitworth		A. Blythe	D. Edwards				T. Higbee		T. Gurley II
Sea 12/8	J. Mundt	A. Whitworth	A. Corbett	A. Blythe	D. Edwards	B. Evans	B. Cooks	R. Woods	T. Higbee	J. Goff	T. Gurley II
at Dal 12/15	C. Kupp	A. Whitworth	A. Corbett	A. Blythe	D. Edwards	B. Evans	B. Cooks	R. Woods	T. Higbee	J. Goff	T. Gurley II
at SF TBD											
Ari 12/29											
DEFENSE	<u> </u>										
	DE	NT/NCB	DT	WILL/DE	OLB	LB	LB/S/NCB/OLB	LCB	RCB	SS/DE	FS
at Car 9/8	M. Brockers	S. Joseph-Day	 A. Donald 	D. Fowler Jr.	C. Matthews	C. Littleton	B. Hager	M. Peters	A. Talib	J. Johnson III	E. Weddle
NO 9/15	M. Brockers	S. Joseph-Day	 A. Donald 	D. Fowler Jr.	C. Matthews	C. Littleton	B. Hager	M. Peters	A. Talib	J. Johnson III	E. Weddle
at CLE 9/22	M. Brockers	S. Joseph-Day	 A. Donald 	D. Fowler Jr.	C. Matthews	C. Littleton	B. Hager	M. Peters	A. Talib	J. Johnson III	E. Weddle
TB 9/29	M. Brockers	S. Joseph-Day	A. Donald	D. Fowler Jr.	C. Matthews	C. Littleton	B. Hager	M. Peters	A. Talib	J. Johnson III	E. Weddle
at Sea 10/3	M. Brockers	S. Joseph-Day	A. Donald	D. Fowler Jr.	C. Matthews	C. Littleton	T. Reeder	M. Peters	A. Talib	M. Fox	E. Weddle
SF 10/13	M. Brockers	S. Joseph-Day	A. Donald	D. Fowler Jr.	S. Ebukam	C. Littleton	T. Reeder	M. Peters	T. Hill	J. Johnson III	E. Weddle
at Atl 10/20	M. Brockers	S. Joseph-Day	A. Donald	D. Fowler Jr.	S. Ebukam	C. Littleton	T. Reeder	T. Hill	D. Williams	T. Rapp	E. Weddle
Cin 10/27	M. Brockers	N. Robey-Coleman	A. Donald	D. Fowler Jr.	S. Ebukam	C. Littleton	M. Christian	T. Hill	J. Ramsey	T. Rapp	E. Weddle
at Pit 11/10	M. Brockers	S. Joseph-Day	A. Donald	D. Fowler Jr.	C. Matthews	C. Littleton	T. Reeder	T. Hill	J. Ramsey	T. Rapp	E. Weddle
Chi 11/17	M. Brockers	S. Joseph-Day	A. Donald	D. Fowler Jr.	C. Matthews	C. Littleton	N. Robey-Coleman	T. Hill	J. Ramsey	T. Rapp	E. Weddle
Bal 11/25	M. Brockers	S. Joseph-Day	A. Donald	M. Fox	C. Matthews	C. Littleton	S. Ebukam	T. Hill	J. Ramsey	T. Rapp	E. Weddle
at Ari 12/1	M. Brockers	S. Joseph-Day	A. Donald	D. Fowler Jr.	C. Matthews	C. Littleton	T. Reeder	T. Hill	J. Ramsey	T. Rapp	E. Weddle
Sea 12/8	M. Brockers	S. Joseph-Day	A. Donald	M. Fox	C. Matthews	C. Littleton	S. Ebukam	T. Hill	J. Ramsey	T. Rapp	E. Weddle
at Dal 12/15	M. Brockers	S. Joseph-Day	A. Donald	D. Fowler Jr.		C. Littleton	T. Reeder	T. Hill	J. Ramsey	T. Rapp	E. Weddle
at SF 12/21	IVI. DIOCKEIS	3. Juseph-Day	A. Dorialu	D. FOWIEI JI.	C. Matthews	C. Littleton	I. Neeuei	1. 🗆	J. Namsey	т. Карр	E. Wedule
Ari 12/29											
7 12/20	SP	ECIALISTS					INAC	TIVES			
	K	P	LS					0			
at Car 9/8	G. Zuerlein	J. Hekker	J. McQuaide	at Car 9/8	N. Webster	D. Long Jr.	O. Okoronkwo	C. Shelton	B. Evans	J. Mundt	G. Gaines
NO 9/15	G. Zuerlein	J. Hekker	J. McQuaide		N. Webster	D. Long Jr.	O. Okoronkwo	D. Williams	C. Shelton	B. Evans	J. Mundt
at CLE 9/22	G. Zuerlein	J. Hekker	J. McQuaide		N. Webster	D. Long Jr.	O. Okoronkwo	A. Blythe	B. Evans	T. Higbee	G. Gaines
TB 9/29	G. Zuerlein	J. Hekker	J. McQuaide		N. Webster	D. Long Jr.	O. Okoronkwo	C. Shelton	B. Evans	J. Mundt	G. Gaines
at Sea 10/3	G. Zuerlein G. Zuerlein	J. Hekker	J. McQuaide		N. Webster			O. Okoronkwo		C. Shelton	B. Evans
						T. Rapp	D. Long Jr.		B. Hager		
SF 10/13	G. Zuerlein	J. Hekker	J. McQuaide		A. Talib	D. Long Jr.	T. Gurley II	C. Matthews	C. Shelton	B. Evans	T. Smart
at Atl 10/20	G. Zuerlein	J. Hekker	J. McQuaide		M. Brown	K. Young	C. Matthews	B. Hager	A. Corbett	J. Demby	G. Gaines
Cin 10/27	G. Zuerlein	J. Hekker	J. McQuaide		M. Brown	J. Gervase	C. Matthews	B. Hager	A. Corbett	J. Demby	G. Gaines
at Pit 11/10	G. Zuerlein	J. Hekker	J. McQuaide		B. Cooks	J. Gervase	J. Kelly	B. Hager	J. Demby	B. Evans	T. Smart
Chi 11/17	G. Zuerlein	J. Hekker	J. McQuaide		B. Cooks	R. Woods	D. Williams	J. Gervase	J. Demby	R. Havenstein	G. Gaines
Bal 11/25	G. Zuerlein	J. Hekker	J. McQuaide		N. Webster	D. Deayon	D. Williams	J. Gervase	N. Patrick	J. Demby	R. Havenstein
at Ari 12/1	G. Zuerlein	J. Hekker	J. McQuaide		N. Webster	D. Williams	N. Patrick	J. Demby	R. Havenstein	G. Everett	T. Smart
Sea 12/8	G. Zuerlein	J. Hekker	J. McQuaide	Sea 12/8	D. Deayon	D. Long Jr.	J. Gervase	N. Patrick	J. Demby	R. Havenstein	G. Everett
at Dal 12/15	G. Zuerlein	J. Hekker	J. McQuaide	at Dal 12/15	D. Deayon	D. Long Jr.	J. Gervase	J. Demby	R. Havenstein	G. Everett	K. Blanton
at SF 12/21				at SF 12/21	•	-		,			
Ari 12/29				Ari 12/29							

LOS ANGELES RAMS 2019 PARTICIPATION



						1	2	3	4	5	6	7	8	9	10	11	12	13	14	15	16
			20	19		1 at Car	NO	at Cle	TB	at Sea	SF	at Atl	Cin	at Pit	Chi	Bal	at Ari	Sea	at Dal	15 at SF	Ari
NO.	PLAYER	GP	GS	DNP	Τ			u. 0.0			<u> </u>	44714	• • • • • • • • • • • • • • • • • • • •	40110	· · · ·		447111			4.0.	7
4	Greg Zuerlein	14	0	0	0	Р	Р	Р	Р	Р	Р	Р	Р	Р	Р	Р	Р	Р	Р		
5	Blake Bortles	3	0	11	0	DNP	DNP	DNP	DNP	DNP	DNP	Р	DNP	Р	DNP	DNP	Р	DNP	DNP		
6	Johnny Hekker	14	0	0	0	Р	Р	Р	Р	Р	Р	Р	Р	Р	Р	Р	Р	Р	Р		
12	Brandin Cooks	12	12	0	2	WR	WR	WR	WR	WR	WR	WR	WR	ı	I	WR	WR	WR	WR		
14	Nsimba Webster	3	0	0	7	1	1	1	ı	ı	0	PS	PS	PS	Р	ı	1	Р	Р		
16	Jared Goff	14	14	0	0	QB	QB	QB	QB	QB	QB	QB	QB	QB	QB	QB	QB	QB	QB		
17	Robert Woods	13	13	0	1	WR	WR	WR	WR	WR	WR	WR	WR	WR	Ī	WR	WR	WR	WR		
18	Cooper Kupp	14	12	0	0	WR	WR	WR	WR	Р	WR	WR	WR	WR	WR	WR	WR	Р	WR		
19	JoJo Natson	12	0	0	0	Р	Р	Р	Р	Р	Р	Р	Р	Р	Р	Р	Р	IR	IR		
20/22	Troy Hill	14	9	0	0	Р	Р	Р	Р	Р	СВ	СВ	СВ	СВ	СВ	СВ	СВ	СВ	СВ		
20	Jalen Ramsey	8	7	0	0	0	0	0	0	0	0	Р	СВ	СВ	СВ	СВ	СВ	СВ	СВ		
21	Dont'e Deayon	2	0	0	3	PS	PS	PS	PS	PS	PS	PS	PS	PS	Р	I	Р	ı	I		
21	Aqib Talib	5	5	0	0	СВ	СВ	СВ	СВ	СВ	- 1	IR	IR	0	0	0	0	0	0		
22	Marcus Peters	6	6	0	0	СВ	СВ	СВ	СВ	СВ	СВ	0	0	0	0	0	0	0	0		
23	Nickell Robey-Coleman	14	2	0	0	Р	Р	Р	Р	Р	Р	Р	СВ	Р	СВ	Р	Р	Р	Р		
24	Taylor Rapp	13	8	0	1	Р	Р	Р	Р	I	Р	S	S	S	S	S	S	S	S		
25	David Long Jr.	6	0	0	8	I	I	I	I	I	I	Р	Р	Р	Р	Р	Р	I	ı		
26	Marqui Christian	14	1	0	0	Р	Р	Р	Р	Р	Р	Р	S	Р	Р	Р	Р	Р	Р		
27	Darrell Henderson Jr.	12	0	2	0	Р	DNP	DNP	Р	Р	Р	Р	Р	Р	Р	Р	Р	Р	Р		
30	Todd Gurley II	13	13	0	1	RB	RB	RB	RB	RB	- 1	RB	RB	RB	RB	RB	RB	RB	RB		
31	Darious Williams	10	2	0	4	Р	- 1	Р	Р	Р	Р	СВ	Р	Р	I	I	- 1	Р	Р		
32	Eric Weddle	14	14	0	0	S	S	S	S	S	S	S	S	S	S	S	S	S	S		
33	Nick Scott	14	0	0	0	Р	Р	Р	Р	Р	Р	Р	Р	Р	Р	Р	Р	Р	Р		
34	Malcolm Brown	12	1	0	2	Р	Р	Р	Р	Р	RB		ı	Р	Р	Р	Р	Р	Р		
41	Kenny Young	7	0	0	1	0	0	0	0	0	0	- 1	Р	Р	Р	Р	Р	Р	Р		
42	John Kelly	3	0	0	1	PS	PS	PS	PS	PS	Р	Р	Р	ı	0	PS	PS	PS	PS		
43	John Johnson III	6	5	0	0	S	S	S	S	Р	S	IR	IR	IR	IR	IR	IR	IR	IR		
44	Jake McQuaide	14	0	0	0	Р	Р	Р	Р	Р	Р	Р	Р	Р	Р	Р	Р	Р	Р		
45	Ogbonnia Okoronkwo	9	0	0	5	-	-			-	Р	Р	Р	Р	Р	Р	Р	Р	Р		
48	Travin Howard	14	0	0	0	Р	Р	Р	Р	Р	Р	Р	Р	Р	Р	Р	Р	Р	Р		
50	Samson Ebukam	14	5	0	0	Р	Р	Р	Р	Р	OLB	OLB	OLB	Р	Р	OLB	Р	OLB	Р		
51	Troy Reeder	14	6	0	0	Р	Р	Р	Р	LB	LB	LB	P	LB	Р	Р	LB	Р	LB		
52	Clay Matthews	11	11	0	3	LB	LB	LB	LB	LB	_	-		LB	LB	LB	LB	LB	LB		
54 55	Bryce Hager Brian Allen	5	9	0	3	LB C	LB C	LB C	LB C	C	P C	C	C	С	IR IR	IR IR	IR	IR IR	IR		
56	Dante Fowler Jr.	9	12	0	0	OLB	OLB	OLB	OLB	OLB	OLB	OLB	OLB	OLB	OLB	P	IR OLB	P	IR OLB		
57	Natrez Patrick	11	0	0	3	Р	Р	Р	Р	Р	Р	Р	Р	Р	Р	I	I	ı	Р		
58	Cory Littleton	14	14		0	LB	LB	LB	LB	LB	LB	LB	LB	LB	LB	LB	LB	LB	LB		
63	Austin Corbett	6	5	0	2	0	0	0	0	0	0	I	I	Р	LG	LG	LG	LG	LG		
64	Jamil Demby	6	1	0	8	Р	Р	RG	P	Р	P	i	i	i	1	ı	ı	1	ı		
65	Coleman Shelton	9	0	0	5	ı	ı	Р	i	ı	ı	Р	Р	Р	Р	Р	Р	Р	Р		
66	Austin Blythe	13	13	0	1	RG	RG	1	RG	RG	RG	RG	RG	LG	С	С	С	С	С		
67	Chandler Brewer	5	0	0	0	PS	PS	PS	PS	PS	PS	PS	PS	PS	Р	Р	Р	Р	Р		
69	Sebastian Joseph-Day	14	13	0	0	NT	NT	NT	NT	NT	NT	NT	Р	NT	NT	NT	NT	NT	NT		
70	Joe Noteboom	6	6	0	0	LG	LG	LG	LG	LG	LG	IR	IR	IR	IR	IR	IR	IR	IR		
71	Bobby Evans	7	5	0	7	ı	I	- 1	I	I	- 1	Р	Р	- 1	RT	RT	RT	RT	RT		
73	David Edwards	14	8	0	0	Р	Р	Р	Р	Р	Р	LG	LG	RG	RG	RG	RG	RG	RG		
77	Andrew Whitworth	14	14	0	0	LT	LT	LT	LT	LT	LT	LT	LT	LT	LT	LT	LT	LT	LT		
79	Rob Havenstein	9	9	0	5	RT	RT	RT	RT	RT	RT	RT	RT	RT	1	I	ı	I	I		
81	Gerald Everett	11	2	0	3	Р	Р	TE	Р	TE	Р	Р	Р	Р	Р	Р		ı	ı		
82	Johnny Mundt	11	2	0	3	ı		Р	I	Р	Р	Р	Р	Р	TE	Р	Р	TE	Р		
83	Josh Reynolds	14	2	0	0	Р	Р	Р	Р	Р	Р	Р	Р	WR	WR	Р	Р	Р	Р		
88	Michael Thomas	14	0	0	0	Р	Р	Р	Р	Р	Р	Р	Р	Р	Р	Р	Р	Р	Р		
89	Tyler Higbee	13	13	0	1	TE	TE	I	TE	TE	TE	TE	TE	TE	TE	TE	TE	TE	TE		
90	Michael Brockers	15	15		0	DE	DE	DE	DE	DE	DE	DE	DE	DE	DE	DE	DE	DE	DE		
91	Greg Gaines	8	0	0	6	1	P	<u> </u>		P	P			P	<u> </u>	P	P	P	P		
92	Tanzel Smart	11	0	0	3	Р	Р	Р	Р	Р	I	Р	Р		Р	Р	I	Р	Р		

LOS ANGELES RAMS MISCELLANEOUS STATS





TEAM TOTALS

SHUTOUT

RAMS: 34-0, vs. Arizona (9/16/18) OPP: 27-0, at Pittsburgh (12/24/11)

40 POINTS

RAMS: **40**, vs. Tampa Bay (9/29/19) OPP: **44**, at Dallas (12/15/19)

50 POINTS

RAMS: 54, vs. Kansas City (11/19/18) OPP: **55, vs. Tampa Bay (9/29/19)**

OVERTIME WIN

RAMS: 34-31, vs. Seattle (9/13/15) OPP: 19-16, at San Francisco (1/3/16)

TWO-POINT ATTEMPT MADE

RAMS: Todd Gurley II rush, at Dallas (12/15/19)

OPP: Trent Taylor pass from Nick Mullens, vs. San Francisco (12/30/18)

TWO-POINT ATTEMPT FAILED

RAMS: Jared Goff rush failed, vs. Seattle (10/3/19)

OPP: Russell Wilson pass incomplete, vs. Seattle (10/3/19)

SAFETY RECORDED

RAMS: Aaron Donald and Clay Matthews sacked Mason Rudolph in the end zone, at Pittsburgh (11/10/19)

OFFENSIVE TOTALS

OPP: Eddie Goldman sacked Jared Goff in the end zone, at Chicago (12/9/18)

200 YARDS IN RUSHING OFFENSE

RAMS: 269, at Arizona (12/23/18) OPP: **263, at Dallas (12/15/19)**

300 YARDS IN RUSHING OFFENSE

RAMS: 337, vs. Carolina (11/11/01) OPP: 352, at Philadelphia (10/5/14)

400 YARDS IN TOTAL OFFENSE

RAMS: 455, vs. Seattle (12/8/19) OPP: 475, at Dallas (12/15/19)

500 YARDS IN TOTAL OFFENSE

RAMS: **549, at Arizona (12/1/19)** OPP: 546, vs. Kansas City (11/19/18)

600 YARDS IN TOTAL OFFENSE

RAMS: 614, vs. San Diego (10/1/00)

OPP: Never Happened

100 YARDS RUSHING

RAMS: 132, C.J. Anderson, vs. San Francisco (12/30/18)

OPP: 131, Tony Pollard at Dallas (12/15/19) 117, Ezekiel Elliott at Dallas (12/15/19)

200 YARDS RUSHING

RAMS: 208, Todd Gurley II, at Denver (10/14/18) OPP: 212, Adrian Peterson, vs. Minnesota (12/16/12)

300 YARDS PASSING

RAMS: **424, Jared Goff at Arizona (12/1/19)**OPP: **329, Andy Dalton vs. Cincinnati (10/27/19)**

400 YARDS PASSING

RAMS: 424, Jared Goff at Arizona (12/1/19)

OPP: 478, Patrick Mahomes, vs. Kansas City (11/19/18)



(1)

OFFENSIVE TOTALS CONTINUED

(5)

100 YARDS RECEIVING

RAMS: 111, Tyler Higbee at Dallas (12/15/19)

OPP: 103, George Kittle, vs. San Francisco (10/13/19)

200 YARDS RECEIVING

RAMS: **220, Cooper Kupp vs. Cincinnati (10/27/19)**OPP: 215, Tyreek Hill, vs. Kansas City (11/19/18)

300 YARDS RECEIVING

RAMS: 336 (NFL RECORD), Willie "Flipper" Anderson, vs. New Orleans (11/26/89)

OPP: Never Happened

THREE TOUCHDOWNS IN A GAME

RAMS: Jared Goff (2 passing, 1 rushing), at Atlanta (10/20/19)
OPP: Lamar Jackson (5 passing), vs. Baltimore (11/25/19)

THREE RUSHING TOUCHDOWNS IN A GAME

RAMS: Todd Gurley II, at Seattle (10/7/18)

OPP: Maurice Jones-Drew, at Jacksonville (10/18/09)

THREE RECEIVING TOUCHDOWNS IN A GAME

RAMS: Torry Holt, vs. Seattle (10/15/06)
OPP: Torrey Smith, vs. Baltimore (9/25/11)

THREE PASSING TOUCHDOWNS IN A GAME

RAMS: Jared Goff, vs. San Francisco (12/30/18)
OPP: Lamar Jackson, vs. Baltimore (11/25/19)

FOUR TOUCHDOWNS IN A GAME

RAMS: Todd Gurley II (3 rushing, 1 receiving), at Seattle (12/17/17)
OPP: Lamar Jackson (5 passing), vs. Baltimore (11/25/19)

FOUR RUSHING TOUCHDOWNS IN A GAME

RAMS: Marshall Faulk, vs. Minnesota (12/10/00)
OPP: Ron Moore, at Phoenix (12/4/93)

FOUR RECEIVING TOUCHDOWNS IN A GAME

RAMS: Isaac Bruce, vs. San Francisco (10/10/99) OPP: Mike Ditka, vs. Chicago (10/13/63)

FOUR PASSING TOUCHDOWNS IN A GAME

RAMS: Jared Goff, vs. San Francisco (12/30/18)
OPP: Lamar Jackson, vs. Baltimore (11/25/19)

FIVE PASSING TOUCHDOWNS IN A GAME

RAMS: Jared Goff, vs. Minnesota (9/27/18)
OPP: Lamar Jackson, vs. Baltimore (11/25/19)

TWO 100-YARD RECEIVERS, SAME GAME

RAMS: 172, Robert Woods at Arizona (12/1/19)

107, Tyler Higbee

OPP: 215, Tyreek Hill, vs. Kansas City (11/19/18)

127, Travis Kelce

THREE 100-YARD RECEIVERS, SAME GAME

RAMS: 162, Cooper Kupp vs. Minnesota (9/27/18)

116, Brandin Cooks 101, Robert Woods

OPP: 106, DeSean Jackson at Philadelphia (9/7/08)

104, Greg Lewis 102, Hank Baskett



(1)

OFFENSIVE TOTALS CONTINUED

(1)

100-YARD RUSHER, 100-YARD RECEIVER, SAME GAME

RAMS: Todd Gurley II 120 rushing vs. Seattle Seahawks (11/11/18)

Brandin Cooks 100 receiving

OPP: Alfred Morris 111 rushing vs. San Francisco (12/30/18)

George Kittle 149 receiving

TWO 100-YARD RUSHERS, SAME GAME

RAMS: 183, Marshall Faulk, vs. Carolina (11/11/01)

145, Trung Candidate

OPP: 131, Tony Pollard at Dallas (12/15/19)

117, Ezekiel Elliott at Dallas

300-YARD PASSER, 100-YARD RECEIVER, SAME GAME

RAMS: Jared Goff 424 passing at Arizona Cardinals (12/1/19)

Robert Woods 172 receiving Tyler Higbee 107 receiving

OPP: Jameis Winston 385 passing vs. Tampa Bay Buccaneers (9/29/19)

Chris Godwin 172 receiving

300-YARD PASSER, 100-YARD RECEIVER, 100-YARD RUSHER, SAME GAME

RAMS: Jared Goff 318 passing vs. Seattle Seahawks (11/11/18)

Brandin Cooks 100 receiving Todd Gurley II 120 rushing

OPP: Drew Brees 310 passing at New Orleans (11/27/16)

Michael Thomas 108 receiving Mark Ingram 146 rushing

300-YARD PASSER, TWO 100-YARD RECEIVERS, SAME GAME

RAMS: Jared Goff 424 passing at Arizona (12/1/19)

Robert Woods 172 receiving Tyler Higbee 107 receiving

OPP: Patrick Mahomes 422 passing vs. Kansas City Chiefs (11/19/18)

Tyreek Hill 215 receiving
Travis Kelce 127 receiving

300-YARD PASSER, THREE 100-YARD RECEIVERS, SAME GAME

RAMS: Jared Goff 465 passing vs. Minnesota Vikings (9/27/18)

Cooper Kupp 162 receiving Brandin Cooks 116 receiving Robert Woods 101 receiving

OPP: Donovan McNabb 361 passing at Philadelphia (9/7/08)

DeSean Jackson
Greg Lewis
Hank Baskett

106 receiving
104 receiving
102 receiving

300-YARD PASSER, 100-YARD RUSHER, TWO 100-YARD RECEIVERS, SAME GAME

RAMS: Marc Bulger 388 passing vs. Washington (12/24/06)

Steven Jackson 150 rushing Isaac Bruce 148 receiving Steven Jackson 102 receiving

OPP: Eli Manning 390 passing vs. NY Giants (12/21/14)

Odell Beckham Jr. 148 receiving Rueben Randle 132 receiving Andre Williams 110 rushing

300-YARD PASSER, 100-YARD RUSHER, THREE 100-YARD RECEIVERS, SAME GAME

RAMS: Kurt Warner 390 passing at San Diego (10/1/00)

Justin Watson
Isaac Bruce
Marshall Faulk
Az-Zahir Hakim

102 rushing
167 receiving
116 receiving
104 receiving

OPP: Never Happened



(1)

DEFENSIVE TOTALS

(1)

SIX OR MORE TEAM SACKS IN A GAME

RAMS: **6, at Arizona (12/1/19)** OPP: 7, vs. Arizona (1/1/17)

THREE OR MORE INDIVIDUAL SACKS IN A GAME

RAMS: **3, Dante Fowler Jr., vs. Atlanta (10/20/19)**OPP: 3, Vic Beasley, vs. Atlanta (12/11/16)

TWO INTERCEPTIONS IN A GAME

RAMS: 2, Cory Littleton, vs. San Francisco (12/30/18)
OPP: 2, Quandre Diggs vs. Seattle (12/8/19)

THREE INTERCEPTIONS IN A GAME

RAMS: 3, Keith Lyle, at Atlanta (12/15/96)
OPP: 3, Ron Bolton, at Cleveland (11/27/77)

INTERCEPTION RETURNED FOR A TOUCHDOWN

RAMS: 31, Taylor Rapp at Arizona (12/1/19)
OPP: 55, Quandre Diggs vs. Seattle (12/8/19)

FUMBLE RETURNED FOR A TOUCHDOWN

RAMS: 26, Dante Fowler Jr., at Pittsburgh (11/10/19)
OPP: 37, Ndamukong Suh, vs. Tampa Bay (9/29/19)



SPECIAL TEAMS TOTALS



KICKOFF RETURNED FOR A TOUCHDOWN

RAMS: 103, Pharoh Cooper, at Jacksonville (10/16/17) OPP: 99, Knile Davis, at Kansas City (10/26/14)

PUNT RETURNED FOR A TOUCHDOWN

RAMS: 75, Tavon Austin, vs. Seattle (9/13/15) OPP: 57, Tyler Lockett, vs. Seattle (9/13/15)

PUNT BLOCKED

RAMS: Cory Littleton (B.Pinion), at San Francisco 49ers (10/21/18)
OPP: Jermaine Carter Jr. (Hekker), at Carolina (9/8/19)

BLOCKED PUNT RETURNED FOR A TOUCHDOWN

RAMS: Blake Countess, vs. Los Angeles Chargers (9/23/18)

0-yard return of Drew Kaser punt; Blocked by Cory Littleton

OPP: Chris Maragos, at Philadelphia (10/5/14)

10-yard return of Johnny Hekker punt; Blocked by James Casey

FIELD GOAL ATTEMPT BLOCKED

RAMS: Michael Brockers (P. Dawson), at Arizona (12/3/17)
OPP: Rasheem Green (G. Zuerlein) vs. Seattle (12/8/19)

BLOCKED FIELD GOAL ATTEMPT RETURNED FOR A TOUCHDOWN

RAMS: LeRoy Irvin, vs. San Francisco (9/14/86)

65-yard return of Ray Wersching 44-yard attempt; Blocked by Jery Gray; Mike Wilcher recovered and lateraled to Irvin

OPP: Kevin Ross, vs. Atlanta (10/12/95)

83-yard return of Steve McLaughlin 28-yard attempt; Blocked by Roger Harper

FOUR OR MORE FIELD GOALS

RAMS: 4, Greg Zuerlein, at Oakland (9/10/18)

OPP: 4, Stephen Gostkowski, at New England (12/4/16)

PAT BLOCKED

RAMS: Tyrunn Walker (P. Dawson), at Arizona (12/3/17)
OPP: Lawrence Guy (G. Zuerlein), at Baltimore (11/22/15)

PAT ATTEMPT FAILED

RAMS: Greg Zuerlein, vs. Tampa Bay (9/29/19)
OPP: Jason Myers vs. Seattle (12/8/19)

2019 LOS ANGELES RAMS TEAM STATISTICS

SCORING SUM			at CLE	ТВ	at Sea	SF	at ATL	Cin*	at Pit	Chi	Bal	at Ari	Sea	at Dal	at SF Ari
1st Qtr. 2nd Qtr. 3rd Qtr. 4th Qtr. OT	0 13 10 7	3 3 14 7	3 0 7 10	0 17 3 20	6 7 13 4	7 0 0 0	3 10 14 10	3 14 7 0	7 0 3 2	0 10 0 7	0 6 0 0	3 17 14 0	7 14 0 7	0 7 0 14	
FIRST DOWNS Total Rushing Passing Penalty	22 9 12 1	20 7 11 2	20 3 16 1	36 3 27 6	24 5 18 1	10 9 1 0	23 9 13 1	19 6 13 0	16 3 10 3	13 7 6 0	14 2 8 4	27 6 20 1	26 10 16 0	23 3 17 3	
TOTAL OFFEN Yards Rushing Passing Sacks (Yds.)	349 166 183 1 (3)	380 115 265 3 (18)	345 90 255) 2 (14)	545 28 517 2 (27)	477 82 395 0 (0)	187 109 78 4 (30)	381 90 291 0 (0)	470 98 372 0 (0)	331 88 243 4 (25)	283 110 173 0 (0)	234 22 212 2 (13)	549 132 417 1 (10)	455 162 293 0 (0)	306 22 284 2 (22)	
PASSING Attempts Completions Interceptions	39 23 1	28 19 0	38 24 2	68 45 2	49 29 1	24 13 0	37 22 0	31 17 0	42 22 3	18 11 1	37 26 2	45 33 0	32 22 2	52 34 1	
INTERCEPTIO Number Yards Long Touchdowns	1 26 26 0	7 RAM: 1 0 0 0	1 0 0 0	1 32 32 1	0 0 0 0	1 0 0 0	1 6 6 0	0 0 0 0	0 0 0 0	1 6 6 0	0 0 0 0	1 31 31 1	1 0 0 1	0 0 0 0	
PUNTS Number Yards Average	3 138 46.0	4 199 49.8	2 79 39.5	1 41 41.0	3 153 51.0	5 269 53.8	3 95 31.7	5 222 44.4	8 379 47.4	6 329 54.8	4 200 50.0	4 165 41.3	3 152 50.7	5 279 55.8	
PUNT RETURI Number Yards Fair Catches Long Touchdowns	2 19 1 16 0	2 42 3 32 0	2 0 1 0	1 0 1 0	2 16 0 15	1 8 0 8 0	4 36 0 35 0	0 0 3 0	3 21 4 18 0	2 0 3 0 0	1 4 0 4 0	1 6 1 6 0	2 -1 3 0 0	1 0 0 0	
KICKOFF RET Number Yards Long Touchdowns	0 0 0 0 0	0 0 0 0	0 0 0 0	1 22 22 0	0 0 0 0	3 74 27 0	0 0 0 0	1 14 14 0	4 94 30 0	1 27 27 0	2 44 23 0	1 14 14 0	2 35 17.5 0	1 23 23.0 0	
PENALTIES Number Yards	5 43	8 65	7 50	13 106	6 45	8 59	5 24	9 59	10 95	6 34	8 56	8 81	3 20	5 29	
FUMBLES Number Lost	1 0	1	1 1	1 1	1 1	2	0	0 0	4	3	1 0	0	0	0	
SCORING Total TDs Rush TDs Pass TDs Ret. TDs PAT (Made/Att) 2 PT (Made/Att) FG (Made/Att)	3 2 1 0 3/3 0/0 3/4	3 2 1 0 3/3 0/0 2/2	2 0 2 0 2/2 0/0 2/3	5 2 2 1 4/5 0/1 2/2	3 2 1 0 2/2 0/1 3/4	1 1 0 0 1/1 0/0 0/0	4 1 2 1 4/4 0/0 3/4	3 1 2 0 3/3 0/0 1/1	1 0 0 1 1/1 0/0 1/2	2 0 0 2/2 0/0 1/1	0 0 0 0 0/0 0/0 2/2	4 1 2 1 4/4 0/0 2/3	4 2 2 0 4/4 0/0 0/1	3 1 2 0 1/1 0/1 1/1	

2019 RAMS OPPONENT STATISTICS



SCORING SUM		_	at CLE	ТВ	at Sea	SF	at ATL	Cin*	at Pit	Chi	Bal	at Ari	Sea	at Dal	at SF Ari
1st Qtr. 2nd Qtr. 3rd Qtr. 4th Qtr. OT	0 3 10 14	0 3 3 3	0 6 7 0	7 21 3 24	7 7 7 9	7 0 10 3	3 0 0 7	0 10 0 0	7 7 0 3	0 0 7 0	14 14 7 10	0 0 0 7	3 0 6 3	7 21 3 13	
FIRST DOWNS			- 10									- 10			
Total Rushing Passing Penalty	21 8 13 0	15 2 11 2	18 4 11 3	27 3 22 2	25 10 12 3	22 8 14 0	14 1 12 1	24 5 15 4	15 2 10 3	17 5 10 2	31 17 13 1	13 2 9 2	16 7 9 0	25 16 8 1	
TOTAL OFFEN															
Yards Rushing Passing Sacks (Yds.)	343 127 216 3 (23)	244 57 187)2 (16)	270 95 175 3 (20)	473 88 385 2 (9)	435 167 268 1 (6)	342 99 243 2 (11)	224 38 186 5 (38)	401 104 297 5 (32)	284 42 242 3 (11)	273 74 199 3 (6)	493 285 208 3 (13)	198 74 124 6 (39)	308 106 202 5 (43)	475 263 212 0 (0)	
PASSING Attempts Completions Interceptions	38 25 1	20 35 1	36 18 1	41 28 1	17 23 0	33 24 1	33 22 1	52 32 0	38 22 0	47 25 1	23 16 0	34 19 1	36 22 1	23 15 0	
INTERCEPTIO	NS BY	OPPC	NENTS	6											
Number Yards Long Touchdowns	1 0 0 0	1 0 0 0	2 15 15 0	3 41 26 0	1 0 0 0	0 0 0	0 0 0 0	0 0 0 0	3 21 22 0	1 0 0 0	0 0 0	0 0 0	2 55 55 1	1 25 25 0	
PUNTS Number Yards Average	4 193 48.3	5 244 48.8	6 240 40.0	2 88 44.0	4 190 47.5	4 159 39.8	5 205 41.0	5 208 41.6	9 383 42.6	6 258 43.0	1 48 48.0	7 311 44.4	5 230 46.0	2 95 47.5	
PUNT RETURN															
Number Yards Fair Catches Long Touchdowns	2 24 0 0 0	3 34 0 19 0	0 0 1 0	0 0 0 0	1 0 1 0 0	3 38 0 18 0	1 -6 0 -6 0	0 0 1 0	4 21 2 14 0	0 0 0 0	3 14 1 20 0	1 5 0 5 0	2 3 1 3 0	2 20 1 12 0	
KICKOFF RET															
Number Yards Long Touchdowns	2 51 26 0	0 0 0 0	1 12 12 0	2 34 21 0	1 33 33 0	1 18 18 0	2 65 33 0	0 0 0 0	1 20 20 0	3 85 36 0	0 0 0 0	0 0 0 0	0 0 0	0 0 0 0	
PENALTIES Number Yards	6 46	11 87	8 60	12 99	5 45	4 30	5 48	6 40	13 107	2 25	8 66	2 7	8 64	4 16	
FUMBLES Number Lost	2 2	1 0	1 0	0	1 1	1 1	4 2	0	4 2	0	1 0	0	2 0	1 0	
SCORING Total TDs Rush TDs Pass TDs Ret. TDs PAT (Made/Att) 2 PT (Made/Att) FG (Made/Att)	3 3 0 0 3/3 0/0 2/3	0 0 0 0 0/0 0/0 3/3	1 0 1 0 1/1 0/0 2/2	7 2 4 1 7/7 0/0 2/2	4 0 4 0 3/3 0/1 1/2	2 2 0 0 2/2 0/0 2/3	1 0 1 0 1/1 0/0 1/2	1 0 1 0 1/1 0/0 1/1	2 0 1 1 2/2 0/0 1/1	1 0 1 0 1/1 0/0 0/2	6 1 5 0 6/6 0/0 1/1	1 1 0 0 1/1 0/0 0/0	0 0 0 0 0/1 0/0 0/0	5 3 2 0 5/5 0/0 0/0	

2019 LOS ANGELES RAMS KICKOFF ANALYSIS



Opponent	No.	No. in EZ	TB	Opp. Ret.	Ret. Yds.	Ret. Avg.	Squib	Out of Bounds	Onside Rec/Att
at Carolina	7	4	4	2	0	0.0	0	1	0
New Orleans	6	6	6	0	0	0.0	0	0	0
at Cleveland	5	4	4	1	0	0.0	0	2	0
Tampa Bay	8	5	5	2	22	22.0	0	1	0
at Seattle	7	6	6	1	0	0.0	0	0	0
San Francisco	2	1	1	1	74	24.7	0	0	0
at Atlanta	8	6	6	2	0	0.0	0	0	0
Cincinnati*	5	5	5	0	14	14.0	0	0	0
at Pittsburgh	3	2	2	1	94	23.5	0	0	0
Chicago	4	1	1	2	27	27.0	0	0	0
Baltimore	3	3	3	0	44	22.0	0	0	0
at Arizona	6	6	6	0	14	14.0	0	0	0
Seattle	5	5	5	0	35	17.5	0	0	0
at Dallas	4	3	3	0	23	23.0	0	0	0
at San Francisco									
Arizona									
Totals	73	57	57	12	347	21.7	0	4	0

^{*} Denotes International Series in London

2019 RAMS WEEKLY TEAM RANKINGS



	NFL RANKINGS									NFC RANKINGS						
	0	FFENSE		DEF	ENSE				OFFEN:	SE	DEF	ENSE				
	Overall	Rush	Pass	Overall	Rush	Pass		Overall	Rush	Pass	Overall	Rush	Pass			
Week 1	18th	5th	24th	11th	24th	11t	Week 1	8th	2nd	11th	6th	12th	7th			
Week 2	13th	7th	21st	5th	9th	7th	Week 2	7th	4th	11th	3rd	6th	3rd			
Week 3	16th	7th	22nd	3rd	11th	4th	Week 3	11th	4th	13th	2nd	7th	2nd			
Week 4	7th	22nd	5th	10th	9th	16th	Week 4	4th	11th	2nd	8th	6th	8th			
Week 5	5th	12th	2nd	13th	15th	16th	Week 5	3rd	12th	1st	7th	8th	7th			
Week 6	12th	22nd	6th	12th	16th	14th	Week 6	7th	12th	3rd	7th	9th	8th			
Week 7	12th	23rd	7th	9th	14th	11th	Week 7	7th	13th	4th	5th	7th	4th			
Week 8	8th	21st	4th	11th	14th	18th	Week 8	11th	14th	18th	6th	8th	6th			
Week 9	10th	20th	5th	12th	10th	19th	Week 9	7th	11th	4th	7th	6th	9th			
Week 10	12th	20th	6th	11th	5th	17th	Week 10	8th	11th	5th	6th	3rd	8th			
Week 11	13th	20th	7th	10th	5th	15th	Week 11	8th	11th	5th	6th	4th	6th			
Week 12	16th	24th	7th	16th	16th	13th	Week 12	9th	13th	5th	7th	8th	6th			
Week 13	10th	25th	5th	12th	13th	10th	Week 13	7th	14th	4th	5th	6th	4th			
Week 14	8th	21st	6th	8th	12th	10th	Week 14	6th	12th	4th	2nd	3rd	2nd			
Week 15	11th	24th	6th	11th	23rd	9th	Week 15	7th	13th	4th	5th	12th	3rd			
Week 16							Week 16									
Week 17							Week 17									

2019 RAMS TURNOVER BREAKDOWN



	TAH	(EAWA)	'S	GIV	/EAWA	YS		
OPPONENT	FUMBLES	INT	TOTAL	FUMBLES	INT	TOTAL	MARGIN	RESULT
at Carolina	2	1	3	0	1	1	+2	W, 30-27
New Orleans	0	1	1	1	0	1	0	W, 27-9
at Cleveland	1	2	3	0	1	1	-2	W, 20-13
Tampa Bay	0	1	1	1	3	4	-3	L, 55-40
at Seattle	1	0	1	1	0	1	0	L, 30-29
San Francisco	1	1	2	1	0	1	+1	L, 20-7
at Atlanta	2	1	3	0	0	0	+3	W, 37-10
Cincinnati*	0	0	0	0	0	0	0	W, 24-10
at Pittsburgh	4	0	4	4	3	7	-3	L, 17-12
Chicago	0	1	1	1	1	2	-1	W, 17-7
Baltimore	0	0	0	0	2	2	-2	L, 45-6
at Arizona	0	1	1	0	0	0	+1	W, 34-7
Seattle	0	1	1	0	0	0	+1	W, 28-12
at Dallas	0	0	0	0	1	0	-1	L, 44-21
at San Francisco								
Arizona								
Totals	11	10	22	9	12	21	-1	

NOTE: All team rankings do not include the Indianapolis-New Orleans Week 15 contest, which is featured on Monday Night Football.

2019 LOS ANGELES RAMS HIGHS AND LOWS



LOS ANGELES RAMS	HIGH	GAME	LOWS	GAME
Points	40	Tampa Bay Buccaneers	6	Baltimore Ravens
Points in a Half	23	Tampa Bay Buccaneers	3	at Cleveland Browns
First Downs	27	at Arizona Cardinals	10	San Francisco 49ers
Rushing Attempts	36	Atlanta Falcons	9	Baltimore Ravens
Rushing Yards	166	at Carolina Panthers	22	Dallas Cowboys
Passing Attempts	45	at Arizona Cardinals	24 (twice)	recently, 49ers
Pass Completions	34	at Dallas Cowboys	13	San Francisco 49ers
Passing Yards	517	Tampa Bay Buccaneers	78	San Francisco 49ers
Total Offensive Plays	81	Tampa Bay Buccaneers	48	Baltimore Ravens
Total Net Yards	549	at Arizona Cardinals	157	San Francisco 49ers
Time of Possession	34:37	at Arizona Cardinals	20:04	Baltimore Ravens
Interceptions Thrown	3	Tampa Bay Buccaneers	0 (twice)	recently, 49ers
Sacks Given Up	4	San Francisco 49ers	0	at Seattle Seahawks
Penalties	13	Tampa Bay Buccaneers	5	at Carolina Panthers
Yards Penalized	106	Tampa Bay Buccaneers	34	Chicago Bears
OPPONENTS	HIGH	GAME	LOWS	GAME
Points	55	Tampa Bay Buccaneers	7	(twice) last, Cardinals
Points in a Half	28	(three times) last, Cowboys	0	Chicago Bears
First Downs	27	Tampa Bay Buccaneers	13	at Arizona Cardinals
Rushing Attempts	48	Baltimore Ravens	15	at Atlanta Falcons
Rushing Yards	285	Baltimore Ravens	57	Saints
Passing Attempts	41	Tampa Bay Buccaneers	23	at Seattle Seahawks
Pass Completions	28	Tampa Bay Buccaneers	17	at Seattle Seahawks
Passing Yards	385	Tampa Bay Buccaneers	163	at Arizona Cardinals
Total Offensive Plays	74	Baltimore Ravens	61	at Arizona Cardinals
Total Net Yards	480	Baltimore Ravens	198	at Arizona Cardinals
Time of Possession	39:56	Baltimore Ravens	22:51	at Atlanta Falcons
Interceptions Thrown	1	recently, Cardinals	0	at Seattle Seahawks
Sacks Given Up	5	at Atlanta Falcons	1	at Seattle Seahawks
Penalties	13	at Pittsburgh Steelers	2	at Arizona Cardinals
Yards Penalized	107	at Pittsburgh Steelers	7	at Arizona Cardinals

2019 LOS ANGELES RAMS BESTS



RUSHING ATTEMPTS	NO.	OPPONENT	RECEIVING YARDS	YDS.	OPPONENT
	35	Seattle		517	Buccaneers
RUSHING YARDS	YDS.	OPPONENT	LONGEST RECEPTION	YDS.	OPPONENT
	166	Panthers		66	Saints
YARDS PER CARRY (MIN. 10 A	TT.) YDS.	OPPONENT	FIELD GOALS	NO.	OPPONENT
,	5.2	Panthers		3	Panthers
LONGEST RUSH	YDS.	OPPONENT	LONGEST FIELD GOAL	YDS.	OPPONENT
	25	Panthers		58	Buccaneers
PASS ATTEMPTS	NO.	OPPONENT	MOST KICKOFF RETURNS	NO.	OPPONENT
	68	Buccaneers		4	Panthers
PASS COMPLETIONS	NO.	OPPONENT	LONGEST KICKOFF RETURN	YDS.	OPPONENT
	45	Buccaneers		34	Buccaneers
PASSING YARDS	YDS.	OPPONENT	MOST PUNT RETURNS	NO.	OPPONENT
	517	Buccaneers		2	Panthers
RECEPTIONS	NO.	OPPONENT	LONGEST PUNT RETURN	YDS.	OPPONENT
	45	Buccaneers		32	Saints

2019 OPPONENT BESTS



RUSHING ATTEMPTS	NO . 48	TEAM Ravens	RECEIVING YARDS	YDS. 385	TEAM Buccaneers
RUSHING YARDS	YDS. 285	TEAM Ravens	LONGEST RECEPTION	YDS. 67	TEAM Buccaneers
YARDS PER CARRY (MIN. 10		TEAM Ravens	FIELD GOALS	NO . 3	TEAM Saints
LONGEST RUSH	YDS. 44	TEAM Cowboys	LONGEST FIELD GOAL	YDS. 58	TEAM Buccaneers
PASS ATTEMPTS	NO . 41	TEAM Buccaneers	MOST KICKOFF RETURNS	NO .	TEAM Panthers
PASS COMPLETIONS	NO . 28	TEAM Buccneers	LONGEST KICKOFF RETURN	YDS. 33	TEAM Seahawks
PASSING YARDS	YDS. 385	TEAM Buccaneers	MOST PUNT RETURNS	NO . 3	TEAM Saints
RECEPTIONS	NO . 28	TEAM Buccaneers	LONGEST PUNT RETURN	YDS . 38	TEAM 49ers



(0)

PASSING EXPLOSIVES (20+ YARDS)

,			"
r			n
۱	(V	"

	1.0	OS ANGELES	RΔI	MS	
YDS	RECEIVER		TR	DATE	OPP
22	Robert Woods	Jared Goff	1	9/8/19	Panthers
24	Brandin Cooks	Jared Goff	3	9/8/19	Panthers
27	Cooper Kupp	Jared Goff	3	9/15/19	Saints
57	Brandin Cooks	Jared Goff	1	9/15/19	Saints
22	Cooper Kupp	Jared Goff	2	9/22/19	Browns
21	Cooper Kupp	Jared Goff	3	9/22/19	Browns
23 23	Brandin Cooks Brandin Cooks	Jared Goff Jared Goff	3 2	9/22/19	Browns Bucs
37	Robert Woods	Jared Goff	2	9/29/19 9/29/19	Bucs
24	Cooper Kupp	Jared Goff	3	9/29/19	Bucs
27	Cooper Kupp	Jared Goff	3	9/29/19	Bucs
22	Josh Reynolds	Jared Goff	4	9/29/19	Bucs
29	Cooper Kupp	Jared Goff	4	9/29/19	Bucs
22	Gerald Everett	Jared Goff	2	10/3/19	Seahawks
25	Cooper Kupp	Jared Goff	2	10/3/19	Seahawks
30	Gerald Everett	Jared Goff	3	10/3/19	Seahawks
20	Tyler Higbee	Jared Goff	3	10/3/19	Seahawks
32	Gerald Everett	Jared Goff	3	10/3/19	Seahawks
29	Brandin Cooks	Jared Goff	4	10/3/19	Seahawks
26	Cooper Kupp	Jared Goff	4	10/3/19	Seahawks
28	Gerald Everett	Jared Goff	4	10/3/19	Seahawks
25	Robert Woods	Jared Goff	2	10/20/19	Falcons
21 23	Brandin Cooks Nick Scott	Jared Goff		10/20/19	Falcons Falcons
33	Gerald Everett	Johnny Hecker Jared Goff	3	10/20/19 10/20/19	Falcons
21	Cooper Kupp	Jared Goff	1	10/20/19	Bengals
25	Cooper Kupp	Jared Goff	1	10/27/19	Bengals
31	Robert Woods	Jared Goff	1	10/27/19	Bengals
31	Cooper Kupp	Jared Goff	2	10/27/19	Bengals
23	Cooper Kupp	Jared Goff	2	10/27/19	Bengals
65	Cooper Kupp	Jared Goff	2	10/27/19	Bengals
31	Josh Reynolds	Jared Goff	2	10/27/19	Bengals
40	Cooper Kupp	Jared Goff	3	10/27/19	Bengals
21	Josh Reynolds	Jared Goff	2	11/10/19	Steelers
24	Robert Woods	Jared Goff	3	11/10/19	Steelers
23	Todd Gurley II	Jared Goff	1	11/17/19	Bears
51 26	Cooper Kupp	Jared Goff	2 4	11/17/19	Bears
20	Josh Reynolds Gerald Everett	Jared Goff Jared Goff	4	11/17/19 11/17/19	Bears Bears
22	Brandin Cooks	Jared Goff	2	11/25/19	Ravens
24	Robert Woods	Jared Goff	4	11/25/19	Ravens
25	Robert Woods	Jared Goff	i	12/1/19	Cardinals
21	Tyler Higbee	Jared Goff	1	12/1/19	Cardinals
20	Todd Gurley	Jared Goff	1	12/1/19	Cardinals
26	Tyler Higbee	Jared Goff	2	12/1/19	Cardinals
20	Josh Reynolds	Jared Goff	2	12/1/19	Cardinals
27	Cooper Kupp	Jared Goff	2	12/1/19	Cardinals
48	Josh Reynolds	Jared Goff	3	12/1/19	Cardinals
28	Brandin Cooks	Jared Goff	3	12/1/19	Cardinals
33	Tyler Higbee	Jared Goff	1	12/8/19	Seahawks
22	Tyler Higbee	Jared Goff	2	12/8/19	Seahawks
21	Cooper Kupp	Jared Goff	2	12/8/19	Seahawks
20	Todd Gurley III	Jared Goff	3	12/8/19	Seahawks
32 20	Tyler Higbee	Jared Goff Jared Goff	4 4	12/8/19	Seahawks
28	Robert Woods Josh Reynolds	Jared Golf	1	12/8/19 12/15/19	Seahawks Cowboys
26	Tyler Higbee	Jared Golf	2	12/15/19	Cowboys

		OPPONENTS	3		
YDS	RECEIVER	PASSER Q1		DATE	TEAM
25	Jarvis Landry	Baker Mayfield	2	9/22/19	Browns
30	Nick Chubb	Baker Mayfield	2	9/22/19	Browns
27	Jarvis Landry	Baker Mayfield	3	9/22/19	Browns
30	Chirs Godwin	Jameis Winston	2	9/29/19	Bucs
67	Mike Evans	Jameis Winston	4	9/29/19	Bucs
38	Will Dissly	Russell Wilson	1	10/3/19	Seahawks
21	Jaron Brown	Russell Wilson	2	10/3/19	Seahawks
40	DK Metcalf	Russell Wilson	2	10/3/19	Seahawks
30	Rashaad Penny	/ Russell Wilson	3	10/3/19	Seahawks
45	Goerge Kittle	Jimmy Garoppolo	2	10/13/19	49ers
21	Dante Pettis	Jimmy Garappolo	3	10/13/19	49ers
39	Julio Jones	Matt Ryan	2	10/20/19	Falcons
27	Tyler Eifert	Andy Dalton	1	10/27/19	Bengals
22	Tyler Boyd	Andy Dalton	1	10/27/19	Bengals
27	Auden Tate	Andy Dalton	4	10/27/19	Bengals
52	Alex Erickson	Andy Dalton	4	10/27/19	Bengals
20	JuJu Smith-Schuste	er Mason Rudolph	1	11/10/19	Steelers
30	Dionte Johnson	Mason Rudolph	1	11/10/19	Steelers
38	Mark Andrews	Lamar Jackson	3	11/25/19	Ravens
39	Miles Boykin	Robert Griffin III	4	11/25/19	Ravens
23	Charles Clay	Kyler Murray	1	12/1/19	Cardinals
35	DK Metcalf	Russell Wilson	4	12/8/19	Seahawks
59	Tavon Auston	Dak Prescott	2	12/5/19	Cowboys
20	Blake Jarwin	Dak Prescott	3	12/15/19	Cowboys
26	Ezekiel Elliott	Dak Prescott	3	12/15/19	Cowboys



(0)

RUSHING EXPLOSIVES (20+ YARDS)

(5)

	LOS ANGELES RAMS							
YDS	RUSHER	QTR	DATE	OPP				
25	Todd Gurley II	3	9/8/19	Panthers				
20	Robert Woods	4	9/8/19	Panthers				
20	Todd Gurley II	2	9/15/19	Saints				
27	Brandin Cooks	3	10/3/19	Seahawks				
22	Darrell Henderson Jr	. 2	10/13/19	49ers				
20	Todd Gurley II	2	10/27/19	Bengals				
22	Todd Gurley II	3	11/10/19	Steelers				
23	Todd Gurley II	3	12/8/19	Seahawks				

I		O	PPONENTS		
I	YDS	RUSHER	QTR	DATE	TEAM
	23	Christian McCaffrey	3	9/8/19	Panthers
I	28	Tre'Quan Smith	4	9/15/19	Saints
I	25	Giovani Bernard	2	10/27/19	Bengals
I	29	Lamar Jackson	2	11/25/19	Ravens
I	25	Mark Ingram	3	11/25/19	Ravens
I	25	Tony Pollard	2	12/15/19	Cowboys
I	33	Tony Pollard	3	12/15/19	Cowboys
I	44	Tony Pollard	4	12/15/19	Cowboys



(5)

PUNT RETURN EXPLOSIVES (20+ YARDS)

9)

	LOS ANGELES RAMS									
YDS	RETURNER	QTR	DATE	OPP						
32	JoJo Natson	3	9/15/19	Saints						
35	JoJo Natson	2	10/20/19	Falcons						
23	JoJo Natson	2	11/25/19	Ravens						

YDS	RETURNER	QTR	DATE	TEAM
20	De'Anthony Thomas	1	11/25/19	Ravens



KICKOFF RETURN EXPLOSIVES (20+ YARDS)



	LUS /	ANGE	LES KAMS	
YDS	RETURNER	QTR	DATE	OPP
27	Jojo Natson	3	11/10/19	Steelers
30	Jojo Natson	4	11/10/19	Steelers
20	Darrell Henderson Jr.	3	12/8/19	Seahawks
23	Darrell Henderson Jr.	2	12/15/19	Cowboys

	OPPONENTS									
YDS	RETURNER	QTR	DATE	TEAM						
25	Ray-Ray McCloud	2	9/8/19	Panthers						
33	Tyler Lockett	3	10/3/19	Seahawks						
32	Kenjon Barner	1	10/20/19	Falcons						
33	Kenjon Barner	3	10/20/19	Falcons						
20	Ryan Switzer	1	11/10/19	Steelers						



(5)

FUMBLE RETURN EXPLOSIVES (20+ YARDS)



	LOS ANGELES RAMS									
YDS	RETURNER	QTR	DATE	OPP						
26	Dante Fowler Jr.	1	11/10/19	Steelers						

OPPONENTS								
YDS	RETURNER	QTR	DATE	TEAM				
21	J. Schobert	2	9/22/19	Browns				
37	N. Suh	4	9/29/19	Buccaneers				



INTERCEPTION RETURN EXPLOSIVES (20+ YARDS)



LOS ANGELES RAMS						OPPON	ENTS		
YDS	RETURNER	QTR	DATE	OPP	YDS	RETURNER	QTR	DATE	TEAM
26	Cory Littleton	4	9/8/19	Panthers	26	Lavonte David	2	9/29/19	Buccaneers
32	Marcus Peters	4	9/29/19	Buccaneers	22	Marcus Peters	4	11/25/19	Ravens
31	Taylor Rapp	3	12/1/19	Cardinals	25	Sean Lee	2	12/15/19	Cowboys

2019 LOS ANGELES RAMS WEEKLY LEADERS



GAME	SCORING	CARRIES	RUSHING YARDS	RECEIVING YARDS	TACKLES	SACKS	INTs	SP. TEAMS TACKLES
at Carolina	Two players (12)	T. Gurley II (14)	T. Gurley II (97)	R. Woods (70)	C. Littleton (14)	D. Fowler Jr. (2.0)	C. Littleton (1)	T. Hill (2)
New Orleans	G. Zuerlein (9)	T. Gurley II (16)	T. Gurley II (63)	C. Kupp (120)	C. Littleton (8)	C. Matthews, M. Brockers (1.0)	J. Johnson III (1)	N. Scott (2)
at Cleveland	C. Kupp (12)	T. Gurley II (14)	T. Gurley II (43)	B. Cooks (112)	J. Johnson III (9)	C. Matthews (2.0)	J. Johnson III (1)	D. Williams (1)
Tampa Bay	T. Gurley II (12)	T. Gurley II, M. Brown (5)	T. Gurley (16)	R. Woods (164)	E. Weddle (15)	C. Matthews, S. Joseph-Day (1.0)	M. Peters (1)	T. Howard (2)
at Seattle	T. Gurley II (12)	T. Gurley II (15)	T. Gurley II (51)	G. Everett (136)	T. Reeder (13)	C. Matthews (1.0)		T. Howard, M. Brown (1)
San Francisco	R. Woods (6)	M. Brown (11)	M. Brown (40)	T. Higbee (25)	C. Littleton (14)	A. Donald (2.0)	M. Peters (1)	Four players (1)
at Atlanta	G. Zurlein (13)	T. Gurley II (18)	T. Gurley II (41)	R. Woods (80)	D. Fowler Jr. (7)	D. Fowler Jr. (3.0)	C. Littleton (1)	D. Williams (2)
Cincinnati*	Three players (18)	D. Henderson (11)	D. Henderson (49)	C. Kupp (220)	T. Rapp (12)	D. Fowler, O.Okoronkwo (1.5)		K. Young (1)
at Pittsburgh	D. Fowler (6)	T. Gurley (12)	T. Gurley (73)	G. Everett (68)	C. Littleton (14)	C. Matthews (1.5)		J. Mundt (2)
Chicago	Two Players (12)	T. Gurley (25)	T. Gurley (97)	J. Reynolds (55)	Т. Rapp (8)	A. Donald (2)	T. Hill (1)	Three Players (1)
Baltimore	G. Zuerlein (6)	T. Gurley (6)	T. Gurley (22)	R. Woods (97)	C. Littleton (12)	S. Ebukam (1.5)		K.Young, M. Brown (1)
at Arizona	G. Zuerlein (10)	T. Gurley (19)	T. Gurley (95)	R. Woods (172)	C. Littleton (8)	A. Donald (1.5)	Т. Rapp (1)	D. Deayon (1)
Seattle	Four Players (24)	T. Gurley (23)	T. Gurley (79)	T. Higbee (116)	C. Littleton (10)	S.Ebukam (2)	T. Hill (1)	T. Howard (1)
at Dallas	T. Gurley (14)	T. Gurley (11)	T. Gurley (20)	T. Higbee (111)	C. Littleton (12)			K. Young, M. Thomas (1)
at San Francisco					<u> </u>			
Arizona								

RAMS-PANTHERS BALL POSSESSION AND DRIVE CHART



Lo	s Angel	es Rams										
#	Time Recd	Time Lost	_	How Ball Obtained	Drive Began	# Play	Yds Gain	Yds Pen	Net Yds	1st Down	Last Scrm	How Given Up
1	11:34	7:42	3:52	Fumble	LA 33	8	25	0	25	2	CAR 42	Punt
2	5:31	4:37	0:54	Punt	LA 20	3	0	0	0	0	LA 20	Punt
3	0:41	13:43	1:58	Missed FG	LA 43	7	26	0	26	1	CAR 31	Field Goal
4	13:07	12:44	0:23	Fumble	CAR 10	2	10	0	10	1	* CAR 5	Touchdown
5	9:32	6:14	3:18	Punt	LA 3	6	18	0	18	1	LA 21	Punt
6	4:56	1:02	3:54	Punt	LA 29	9	33	0	33	2	CAR 38	Field Goal
7	15:00	11:53	3:07	Kickoff	LA 25	7	76	-10	66	3	* CAR 9	Field Goal
8	8:28	2:51	5:37	Kickoff	LA 25	13	54	21	75	6	* CAR 1	Touchdown
9	0:11	13:38	1:33	Kickoff	LA 25	3	3	-5	-2	0	LA 23	Blocked Punt
10	13:10	12:02	1:08	Kickoff	LA 25	3	26	0	26	1	CAR 49	Interception
11	10:31	6:37	3:54	Punt	LA 43	7	57	0	57	4	* CAR 5	Touchdown
12	5:46	4:06	1:40	Interception	CAR 32	4	9	0	9	0	CAR 23	Missed FG
13	1:58	0:00	1:58	Kickoff	50	4	9	0	9	1	CAR 40	End of Game

(479) Average LA 37

Ca	arolina P	anthers										
#	Time Recd	Time Lost		How Ball Obtained	Drive Began	# Play	Yds Gain	Yds Pen	Net Yds	1st Down	Last Scrm	How Given Up
1	15:00	11:34	3:26	Kickoff	CAR 25	6	45	0	45	2	LA 41	Fumble
2	7:42	5:31	2:11	Punt	CAR 35	3	8	0	8	0	CAR 43	Punt
3	4:37	0:41	3:56	Punt	CAR 25	9	45	-5	40	3	LA 35	Missed FG
4	13:43	13:07	0:36	Kickoff	CAR 25	1	-5	-10	-15	0	CAR 15	Fumble
5	12:44	9:32	3:12	Kickoff	CAR 32	4	12	-5	7	1	CAR 39	Punt
6	6:14	4:56	1:18	Punt	CAR 27	3	6	0	6	0	CAR 33	Punt
7	1:02	0:00	1:02	Kickoff	CAR 25	8	47	0	47	3	LA 28	Field Goal
8	11:53	8:28	3:25	Kickoff	CAR 40	8	60	0	60	4	* LA 8	Touchdown
9	2:51	0:11	2:40	Kickoff	CAR 30	8	36	0	36	2	LA 34	Field Goal
10	13:38	13:10	0:28	Blocked Punt	LA 5	2	5	0	 5	1	* LA 2	Touchdown
11	12:02	10:31	1:31	Interception	CAR 29	3	4	0	4	0	CAR 33	Punt
12	6:37	5:46	0:51	Kickoff	CAR 25	3	11	0	11	1	CAR 36	Interception
13	4:06	1:58	2:08	Missed FG	CAR 31	9	69	0	69	4	* LA 1	Touchdown

(444) Average CAR 34

* inside opponent's 20

Time of	Possession by Quarter	1st	2nd	3rd	4th	ОТ	Total
Visitor	Los Angeles Rams	5:27	8:52	8:55	10:02		33:16
Home	Carolina Panthers	9:33	6:08	6:05	4:58		26:44

Kickoff Drive No.-Start Average Rams: 4 - LA 25 Panthers: 7 - CAR 29

RAMS-SAINTS BALL POSSESSION AND DRIVE CHART



New Orleans Saints

#	Time Recd	Time Lost		How Ball Obtained	Drive Began	# Play	Yds Gain	Yds Pen	Net Yds	1st Down	Last Scrm	How Given Up
1	15:00	12:25	2:35	Kickoff	NO 25	5	22	0	22	1	NO 47	Interception
2	8:42	6:37	2:05	Kickoff	NO 25	4	21	0	21	1	NO 46	Punt
3	3:29	0:00	3:29	Punt	50	6	13	-15	-2	2	NO 48	Punt
4	14:21	11:06	3:15	Punt	LA 41	7	30	-5	25	1	* LA 16	Field Goal
5	6:02	2:39	3:23	Fumble	NO 13	6	20	15	35	2	NO 48	Downs
6	0:03	0:00	0:03	Kickoff		0	0	0	0	0		End of Half
7	14:05	9:49	4:16	Punt	NO 29	10	42	-5	37	3	LA 34	Field Goal
8	5:39	3:37	2:02	Kickoff	NO 25	3	-12	0	-12	0	NO 13	Punt
9	1:00	10:58	5:02	Kickoff	NO 25	9	71	-20	51	3	LA 24	Field Goal
10	8:37	5:43	2:54	Kickoff	NO 25	7	34	-20	14	2	NO 39	Punt
11	2:22	1:47	0:35	Punt	NO 22	3	3	0	3	0	NO 25	Punt

(298) Average NO 30

Los	Ang	eles	Rams

#	Time Recd	Time Lost		How Ball Obtained	Drive Began	# Play	Yds Gain	Yds Pen	Net Yds	1st Down	Last Scrm	How Given Up
1	12:25	8:42	3:43	Interception	LA 38	7	57	-1	56	1	* NO 6	Field Goal
2	6:37	3:29		Punt	LA 8	6	7	-10	-3	1	LA 5	Punt
3	15:00	14:21	0:39		LA 14	3	1	0	1	0	LA 15	Punt
4	11:06	6:02	5:04	Kickoff	LA 25	10	64	-2	62	4	* NO 11	Fumble
5	2:39	0:03	2:36	Downs	NO 48	7	44	0	44	2	* NO 4	Field Goal
6	15:00	14:05	0:55	Kickoff	LA 25	3	9	0	9	0	LA 34	Punt
7	9:49	5:39	4:10	Kickoff	LA 25	9	80	-5	75	6	* NO 4	Touchdown
8	3:37	1:00		Punt	NO 26	5	26	0	26	3	* NO 2	Touchdown
9	10:58	8:37		Kickoff	LA 25	4	85	-10	75	2	* NO 1	Touchdown
10	5:43	2:22	3:21	Punt	LA 11	6	10	0	10	1	LA 21	Punt
11	1:47	0:00	1:47	Punt	LA 20	3	-3	0	-3	0	LA 18	End of Game

(317) Average LA 29

^{*} inside opponent's 20

Time of	Possession by Quarter	1st	2nd	3rd	4th	ОТ	Total
Visitor	New Orleans Saints	8:09	6:41	7:18	7:31		29:39
Home	Los Angeles Rams	6:51	8:19	7:42	7:29		30:21

Kickoff Drive No.-Start Average Saints: 5 - NO 25 Rams: 4 - LA 25

RAMS-BROWNS BALL POSSESSION AND DRIVE CHART



Los	Δn	an	عما	Rэ	me
LUS	AII	ue	25	Ra	шь

	_											
#	Time Recd	Time Lost		How Ball Obtained	Drive Began	# Play	Yds Gain	Yds Pen	Net Yds	1st Down	Last Scrm	How Given Up
1	11:56	10:22	1:34	Punt	LA 18	3	6	0	6	0	LA 24	Punt
2	9:04	4:06		Punt	LA 14	11	51	0	51	3	CLV 35	Field Goal
3	11:41	9:27		Kickoff	LA 25	6	31	0	31	1	CLV 44	Punt
4	7:42	4:08	3:34	Punt	LA 38	7	32	0	32	2	CLV 30	Missed FG
5	2:02	0:18	1:44	Punt	LA 12	6	24	-5	19	2	LA 36	Fumble
6	15:00	10:40	4:20	Kickoff	LA 25	10	75	0	75	5	* CLV 11	Touchdown
7	4:37	3:31		Kickoff	LA 25	3	15	0	15	1	LA 40	Interception
8	2:00	12:48		Punt	LA 28	8	77	-5	72	4	* CLV 6	Touchdown
9	9:14	6:37	2:37	Downs	LA 38	9	28	15	43	2	* CLV 19	Field Goal
10	4:23	2:46	1:37	Punt	LA 47	3	7	0	7	0	CLV 46	Interception
11	0:27	0:00	0:27	Interception	LA 20	1	-1	0	-1	0	LA 20	End of Game

(290) Average LA 26

Cleve	land	Bro	wns
-------	------	-----	-----

#	Time Recd	Time Lost		How Ball Obtained	Drive Began	# Play	Yds Gain	Yds Pen	Net Yds	1st Down	Last Scrm	How Given Up
1	15:00	11:56	3:04	Kickoff	CLV 25	4	12	-10	2	1	CLV 27	Punt
2	10:22	9:04	1:18	Punt	CLV 35	3	7	0	7	0	CLV 42	Punt
3	4:06	11:41	7:25	Kickoff	CLV 25	13	75	-5	70	5	* LA 5	Field Goal
4	9:27	7:42	1:45	Punt	CLV 6	3	6	0	6	0	CLV 12	Punt
5	4:08	2:02	2:06	Missed FG	CLV 38	4	26	-5	21	1	LA 41	Punt
6	0:18	0:00	0:18	Fumble	LA 17	4	0	0	0	0	* LA 17	Field Goal
7	10:40	4:37	6:03	Kickoff	CLV 25	11	65	10	75	5	* LA 2	Touchdown
8	3:31	2:00	1:31	Interception	CLV 49	3	2	0	2	0	LA 49	Punt
9	12:48	9:14	3:34	Kickoff	CLV 25	7	37	0	37	2	LA 40	Downs
10	6:37	4:23	2:14	Kickoff	CLV 10	3	-8	0	-8	0	CLV 2	Punt
11	2:46	0:27	2:19	Interception	CLV 43	10	48	5	53	4	* LA 4	Interception

(364) Average CLV 33

^{*} inside opponent's 20

Time of	Possession by Quarter	1st	2nd	3rd	4th	ОТ	Total
Visitor	Los Angeles Rams	6:32	7:32	7:26	6:53		28:23
Home	Cleveland Browns	8:28	7:28	7:34	8:07		31:37

Kickoff Drive No.-Start Average Rams: 3 - LA 25 Browns: 5 - CLV 22

RAMS-BUCS BALL POSSESSION AND DRIVE CHART



Tampa	Bay	Buccaneers
-------	-----	-------------------

#	Time Recd	Time Lost		How Ball Obtained	Drive Began	# Play	Yds Gain	Yds Pen	Net Yds	1st Down	Last Scrm	How Given Up
1	15:00	10:53	4:07	Kickoff	TB 40	8	60	0	60	4	* LA 3	Touchdown
2	8:16	1:55	6:21	Punt	TB 9	12	45	0	45	4	LA 46	Punt
3	13:24	9:57	3:27	Interception	50	7	50	0	50	3	* LA 3	Touchdown
4	8:35	8:28	0:07	Interception	LA 9	1	9	0	9	1	* LA 9	Touchdown
5	5:34	4:02	1:32	Kickoff	TB 25	3	3	-5	-2	0	TB 23	Punt
6	2:50	0:47	2:03	Kickoff	TB 25	11	60	15	75	5	* LA 5	Touchdown
7	0:02	0:00	0:02	Kickoff	TB 25	1	-1	0	-1	0	TB 25	End of Half
8	9:03	4:33		Kickoff	TB 25	10	45	-10	35	2	LA 40	Field Goal
9	2:49	14:55		Interception	TB 47	6	53	0	53	3	* LA 13	Touchdown
10	12:31	11:35	0:56	Kickoff	TB 28	2	72	0	72	1	TB 33	Touchdown
11	9:12	8:11	1:01	Kickoff	TB 11	3	1	0	1	0	TB 12	Interception
12	8:11	2:35	5:36	Kickoff	TB 25	11	67	5	72	4	* LA 3	Field Goal

(401) Average TB 33

Los A	ngeles	Rams
-------	--------	------

#	Time Recd	Time Lost		How Ball Obtained	Drive Began	# Play	Yds Gain	Yds Pen	Net Yds	1st Down	Last Scrm	How Given Up
1	10:53	8:16	2:37	Kickoff	LA 25	7	35	-10	25	2	50	Punt
2	1:55	13:24	3:31	Punt	LA 20	7	55	-5	50	2	TB 30	Interception
3	9:57	8:35	1:22	Kickoff	LA 25	3	6	0	6	0	LA 31	Interception
4	8:28	5:34	2:54	Kickoff	LA 25	8	65	10	75	6	* TB 13	Touchdown
5	4:02	2:50	1:12	Punt	50	4	45	5	50	3	* TB 5	Touchdown
6	0:47	0:02	0:45	Kickoff	LA 25	6	35	0	35	2	TB 40	Field Goal
7	15:00	9:03	5:57	Kickoff	LA 25	14	40	9	49	4	* TB 26	Field Goal
8	4:33	2:49	1:44	Kickoff	LA 25	5	35	0	35	1	TB 40	Interception
9	14:55	12:31	2:24	Kickoff	LA 25	8	65	10	75	6	* TB 5	Touchdown
10	11:35	9:12	2:23	Kickoff	LA 25	8	85	-10	75	4	TB 29	Touchdown
11	2:35	1:06	1:29	Kickoff	LA 25	7	17	-5	12	3	TB 46	Fumble
12	1:06	0:00	1:06	Kickoff	LA 9	6	35	10	45	3	LA 48	End of Game

(304) Average LA 25

Time of Possession by Quarter 1st 2nd 3rd 4th OT Total Visitor Tampa Bay Buccaneers 10:28 7:11 7:19 7:38 32:36 7:49 7:22 27:24 Home Los Angeles Rams 4:32 7:41

Kickoff Drive No.-Start Average Buccaneers: 8 - TB 26 Rams: 10 - LA 23

^{*} inside opponent's 20

RAMS-SEAHAWKS BALL POSSESSION AND DRIVE CHART



	Los	Ang	jeles	Rams
--	-----	-----	-------	------

#	Time Recd	Time Lost		How Ball Obtained	Drive Began	# Play	Yds Gain	Yds Pen	Net Yds	1st Down	Last Scrm	How Given Up
1	13:47	12:24	1:23	Fumble	SEA 33	4	4	0	4	0	SEA 29	Field Goal
2	9:27	4:55	4:32	Punt	LA 31	10	55	0	55	3	* SEA 14	Field Goal
3	0:49	0:19		Kickoff	LA 25	3	0	0	0	0	LA 25	Punt
4	12:26	10:54		Punt	LA 20	3	4	0	4	0	LA 24	Punt
5	8:08	5:25	2:43	Kickoff	LA 25	5	58	0	58	3	SEA 20	Fumble
6	1:34	0:06	1:28	Missed FG	LA 38	8	50	12	62	4	* SEA 9	Touchdown
7	15:00	12:07	2:53	Kickoff	LA 25	6	75	0	75	4	* SEA 8	Touchdown
8	9:42	8:44	0:58	Punt	LA 1	3	1	0	1	0	LA 2	Punt
9	5:45	3:07	2:38	Kickoff	LA 25	5	75	0	75	4	* SEA 1	Touchdown
10	13:37	9:19	4:18	Kickoff	LA 25	10	67	-10	57	2	* SEA 18	Field Goal
11	2:28	2:08	0:20	Kickoff	LA 25	4	11	0	11	1	LA 36	Interception
12	1:38	0:11	1:27	Punt	LA 7	10	77	-10	67	3	SEA 26	Missed FG

(314) Average LA 26

Seattle Seahawks

#	Time Recd	Time Lost		How Ball Obtained	Drive Began	# Play	Yds Gain	Yds Pen	Net Yds	1st Down	Last Scrm	How Given Up
1	15:00	13:47	1:13	Kickoff	SEA 25	2	17	-10	7	0	SEA 17	Fumble
2	12:24	9:27	2:57	Kickoff	SEA 25	6	16	0	16	1	SEA 41	Punt
3	4:55	0:49	4:06	Kickoff	SEA 25	7	75	0	75	4	* LA 13	Touchdown
4	0:19	12:26	2:53	Punt	SEA 8	5	31	-5	26	1	SEA 34	Punt
5	10:54	8:08	2:46	Punt	SEA 27	5	68	5	73	3	LA 40	Touchdown
6	5:25	1:34	3:51	Fumble	SEA 17	8	53	0	53	2	LA 30	Missed FG
7	0:06	0:00	0:06	Kickoff	SEA 25	1	-1	0	-1	0	SEA 25	End of Half
8	12:07	9:42	2:25	Kickoff	SEA 35	4	8	0	8	1	SEA 43	Punt
9	8:44	5:45	2:59	Punt	LA 47	6	47	0	47	4	* LA 10	Touchdown
10	3:07	13:37	4:30	Kickoff	SEA 25	9	56	-5	51	3	* LA 24	Field Goal
11	9:19	2:28	6:51	Kickoff	SEA 25	12	60	15	75	6	* LA 5	Touchdown
12	2:08	1:38	0:30	Interception	SEA 49	3	0	0	0	0	SEA 49	Punt
13	0:11	0:00	0:11	Missed FG	SEA 34	1	-1	0	-1	0	SEA 34	End of Game

(373) Average SEA 29

^{*} inside opponent's 20

Time of	Possession by Quarter	1st	2nd	3rd	4th	ОТ	Total
Visitor	Los Angeles Rams	6:25	5:43	6:29	6:05		24:42
Home	Seattle Seahawks	8:35	9:17	8:31	8:55		35:18

Kickoff Drive No.-Start Average Rams: 6 - LA 25 Seahawks: 7 - SEA 26

RAMS-49ERS BALL POSSESSION AND DRIVE CHART

San Francisco 49ers

#	Time Recd	Time Lost		How Ball Obtained	Drive Began	# Play	Yds Gain	Yds Pen	Net Yds	1st Down	Last Scrm	How Given Up
1	15:00	12:53	2:07	Kickoff	SF 17	3	-4	0	-4	0	SF 13	Punt
2	9:17	3:39	5:38	Kickoff	SF 25	10	65	10	75	5	* LA 2	Touchdown
3	1:35	12:35	4:00	Punt	SF 24	9	75	0	75	3	* LA 1	Interception
4	8:44	6:37	2:07	Punt	SF 11	3	-1	0	-1	0	SF 10	Punt
5	3:14	0:00	3:14	Downs	SF 1	13	62	0	62	5	LA 37	Missed FG
6	14:51	12:50	2:01	Fumble	LA 17	4	17	0	17	2	* LA 1	Touchdown
7	11:16	4:58	6:18	Punt	SF 43	12	55	-5	50	3	* LA 7	Field Goal
8	3:41	12:03	6:38	Punt	SF 42	11	43	0	43	3	* LA 15	Field Goal
9	10:20	8:40	1:40	Downs	LA 45	3	3	0	3	0	LA 40	Fumble
10	7:34	5:50	1:44	Downs	SF 28	3	2	0	2	0	SF 30	Punt
11	4:31	3:25	1:06	Punt	SF 42	3	4	-10	-6	0	SF 36	Punt
12	2:19	0:00	2:19	Downs	LA 46	5	10	0	10	1	LA 35	End of Game

(425) Average SF 35

Los	Ange	les	Rams
-----	------	-----	------

#	Time Recd	Time Lost		How Ball Obtained	Drive Began	# Play	Yds Gain	Yds Pen	Net Yds	1st Down	Last Scrm	How Given Up
1	12:53	9:17	3:36	Punt	LA 44	7	56	0	56	4	* SF 8	Touchdown
2	3:39	1:35		Kickoff	LA 26	3	-1	0	-1	0	LA 25	Punt
3	12:35	8:44		Interception	LA 35	8	24	-10	14	2	LA 49	Punt
4	6:37	3:14	3:23	Punt	SF 46	6	45	0	45	2	* SF 1	Downs
5	15:00	14:51	0:09	Kickoff	LA 24	1	-7	0	-7	0	LA 24	Fumble
6	12:50	11:16	1:34	Kickoff	LA 25	3	-5	-10	-15	0	LA 10	Punt
7	4:58	3:41		Kickoff	LA 15	3	-7	0	-7	0	LA 8	Punt
8	12:03	10:20		Kickoff	LA 25	6	19	0	19	1	LA 44	Downs
9	8:40	7:34	1:06	Fumble	SF 36	4	17	-9	8	0	SF 28	Downs
10	5:50	4:31	1:19	Punt	LA 32	3	-17	0	-17	0	LA 15	Punt
11	3:25	2:19	1:06	Punt	LA 30	6	26	-10	16	1	LA 46	Downs

(374) Average LA 34

^{*} inside opponent's 20

Time of	Possession by Quarter	1st	2nd	3rd	4th	ОТ	Total
Visitor	San Francisco 49ers	9:20	7:46	12:00	9:46		38:52
Home	Los Angeles Rams	5:40	7:14	3:00	5:14		21:08

Kickoff Drive No.-Start Average 49ers: 2 - SF 21 Rams: 5 - LA 23

RAMS-FALCONS BALL POSSESSION AND DRIVE CHART

l os	Δna	eles	Rams

#	Time Recd	Time Lost		How Ball Obtained	Drive Began	# Play	Yds Gain	Yds Pen	Net Yds	1st Down	Last Scrm	How Given Up
1	11:23	5:06	6:17	Kickoff	LA 25	13	53	0	53	3	ATL 22	Missed FG
2	3:06	1:42		Punt	LA 43	5	20	0	20	1	ATL 37	Field Goal
3	15:00	11:16		Punt	LA 15	9	70	15	85	5	* ATL 13	Touchdown
4	6:47	1:56	4:51	Punt	LA 23	11	75	-5	70	3	* ATL 7	Field Goal
5	1:11	0:52	0:19	Missed FG	LA 40	3	0	-5	-5	0	LA 35	Punt
6	0:17	0:00	0:17	Punt	LA 49	2	4	0	4	0	LA 49	End of Half
7	15:00	10:35	4:25	Kickoff	LA 25	9	75	0	75	4	* ATL 8	Touchdown
8	9:43	6:34	3:09	Interception	ATL 16	5	16	0	16	2	* ATL 1	Touchdown
9	4:31	2:17	2:14		LA 28	3	0	0	0	0	LA 28	Punt
10	13:46	5:42		Fumble	LA 36	15	59	3	62	5	* ATL 2	Field Goal
11	2:36	0:11	2:25	Kickoff	ATL 48	3	9	-4	5	0	ATL 43	Punt

(420) Average LA 38

At	lanta	Fa	lcons
----	-------	----	-------

#	Time Recd	Time Lost		How Ball Obtained	Drive Began	# Play	Yds Gain	Yds Pen	Net Yds	1st Down	Last Scrm	How Given Up
1	15:00	11:23	3:37	Kickoff	ATL 33	9	38	-5	33	2	LA 34	Field Goal
2	5:06	3:06	2:00	Missed FG	ATL 30	3	-15	0	-15	0	ATL 15	Punt
3	1:42	0:00	1:42	Kickoff	ATL 25	5	26	0	26	2	LA 49	Punt
4	11:16	6:47	4:29	Kickoff	ATL 25	8	25	0	25	2	50	Punt
5	1:56	1:11	0:45	Kickoff	ATL 25	5	43	0	43	1	LA 32	Missed FG
6	0:52	0:17	0:35	Punt	ATL 45	3	-9	0	-9	0	ATL 36	Punt
7	10:35	9:43	0:52	Kickoff	ATL 25	2	8	-10	-2	0	ATL 23	Interception
8	6:34	4:31		Kickoff	ATL 32	3	-1	0	-1	0	ATL 31	Punt
9	2:17	13:46		Punt	ATL 29	8	35	0	35	2	LA 28	Fumble
10	5:42	2:36	3:06	Kickoff	ATL 25	8	75	0	75	5	* LA 10	Touchdown
11	0:11	0:00	0:11	Kickoff	ATL 25	1	-1	0	-1	0	ATL 25	End of Game

(319) Average ATL 29

^{*} inside opponent's 20

Time of	Possession by Quarter	1st	2nd	3rd	4th	ОТ	Total
Visitor	Los Angeles Rams	7:41	9:11	9:48	10:29		37:09
Home	Atlanta Falcons	7:19	5:49	5:12	4:31		22:51

Kickoff Drive No.-Start AverageRams: 2 - LA 25
Falcons: 8 - ATL 27

RAMS-BENGALS BALL POSSESSION AND DRIVE CHART



Cin	cinr	ati	Ben	gal	c
~…	C1111	ıuı	DCI	ya.	-

#	Time Recd	Time Lost	Time How Ball Poss Obtained	Drive Began	# Play	Yds Gain	Yds Pen	Net Yds	1st Down	Last Scrm	How Given Up
1	15:00	12:46	2:14 Kickoff	CIN 25	5	20	5	25	2	50	Punt
2	6:41	14:57	6:44 Kickoff	CIN 25	11	70	-5	65	2	* LA 10	Field Goal
3	10:43	5:18	5:25 Kickoff	CIN 25	11	71	4	75	6	* LA 1	Touchdown
4	3:57	1:06	2:51 Kickoff	CIN 25	8	46	-10	36	3	LA 39	Punt
5	10:14	4:31	5:43 Kickoff	CIN 25	10	30	5	35	3	LA 40	Punt
6	0:53	14:04	1:49 Punt	CIN 13	4	1	5	6	1	CIN 19	Punt
7	12:14	10:45	1:29 Punt	CIN 17	3	6	0	6	0	CIN 23	Punt
8	9:45	5:10	4:35 Punt	CIN 25	16	77	-5	72	4	* LA 6	Downs
9	1:53	0:00	1:53 Punt	CIN 16	12	80	-5	75	3	* LA 9	Downs

(196) Average CIN 22

Los Angeles Rams

	_											
#	Time Recd	Time Lost		How Ball Obtained	Drive Began	# Play	Yds Gain	Yds Pen	Net Yds	1st Down	Last Scrm	How Given Up
1	12:46	6:41		Punt	LA 10	12	95	-10	85	4	* CIN 5	Field Goal
2	14:57	10:43		Kickoff	LA 8	7	102	-10	92	3	CIN 31	Touchdown
3	5:18	3:57	1:21	Kickoff	LA 25	3	75	0	75	2	LA 35	Touchdown
4	1:06	0:00	1:06	Punt	LA 2	8	36	0	36	2	LA 38	Punt
5	15:00	10:14	4:46	Kickoff	LA 25	10	75	0	75	4	* CIN 3	Touchdown
6	4:31	0:53		Punt	LA 9	6	49	-8	41	2	50	Punt
7	14:04	12:14		Punt	LA 30	4	20	0	20	1	50	Punt
8	10:45	9:45	1:00	Punt	LA 28	3	3	0	3	0	LA 31	Punt
9	5:10	1:53	3:17	Downs	LA 3	5	15	0	15	1	LA 18	Punt

(140) Average LA 16

^{*} inside opponent's 20

Time of	Possession by Quarter	1st	2nd	3rd	4th	ОТ	Total
Visitor	Cincinnati Bengals	8:55	8:19	6:36	8:53		32:43
Home	Los Angeles Rams	6:05	6:41	8:24	6:07		27:17

Bengals: 5 - CIN 25 Rams: 3 - LA 19 **Kickoff Drive No.-Start Average**

RAMS-STEELERS BALL POSSESSION AND DRIVE CHART



Los Angeles Rams	Los	An	gele	s R	ams
------------------	-----	----	------	-----	-----

#	Time Recd	Time Lost		How Ball Obtained	Drive Began	# Play	Yds Gain	Yds Pen	Net Yds	1st Down	Last Scrm	How Given Up
1	13:08	10:44	2:24	Punt	LA 16	5	10	0	10	1	LA 26	Punt
2	7:26	4:48	2:38	Punt	LA 16	5	26	0	26	1	LA 42	Punt
3	0:34	14:16	1:18	Kickoff	LA 23	3	-8	0	-8	0	LA 15	Punt
4	9:26	7:02	2:24	Punt	LA 15	5	23	15	38	2	PIT 47	Punt
5	5:32	2:31	3:01	Punt	LA 29	4	26	-10	16	1	LA 45	Punt
6	2:15	1:44	0:31	Fumble	LA 38	3	8	-5	3	0	LA 41	Fumble
7	1:44	1:24	0:20	Kickoff	LA 25	3	0	0	0	0	LA 25	Punt
8	0:57	0:00	0:57	Punt	LA 34	6	38	-10	28	1	PIT 38	Missed FG
9	15:00	13:29	1:31	Kickoff	LA 26	5	24	0	24	2	50	Interception
10	9:38	7:46	1:52	Punt	LA 20	4	9	0	9	0	LA 29	Interception
11	5:43	0:11	5:32	Punt	LA 12	11	78	-2	76	4	* PIT 12	Field Goal
12	14:42	12:46	1:56	Punt	LA 30	3	18	-10	8	0	LA 38	Punt
13	12:40	10:46	1:54	Kickoff	LA 32	3	6	0	6	0	LA 38	Punt
14	2:46	1:25	1:21	Kickoff	LA 34	8	36	0	36	3	PIT 30	Downs
15	1:01	0:20	0:41	Punt	LA 40	3	3	-1	2	1	LA 42	Interception

(390) Average LA 26

Pittsb	urah	Stoo	larc
PILLSD	urun	Siee	iei 5

	ttobai gi	· occici										
#	Time Recd	Time Lost		How Ball Obtained	Drive Began	# Play	Yds Gain	Yds Pen	Net Yds	1st Down	Last Scrm	How Given Up
1	15:00	14:46	0:14	Kickoff	PIT 25	2	-14	15	1	1	PIT 40	Fumble
2	14:46	13:08	1:38	Kickoff	PIT 23	3	1	0	1	0	PIT 24	Punt
3	10:44	7:26	3:18	Punt	PIT 32	6	24	0	24	1	LA 44	Punt
4	4:48	0:34	4:14	Punt	PIT 18	9	73	9	82	5	* LA 3	Touchdown
5	14:16	9:26	4:50	Punt	PIT 14	8	36	-5	31	2	PIT 45	Punt
6	7:02	5:32	1:30	Punt	PIT 10	4	18	0	18	1	PIT 28	Punt
7	2:31	2:15	0:16	Punt	PIT 31	2	34	0	34	0	PIT 31	Fumble
8	1:24	0:57	0:27	Punt	PIT 20	3	5	0	5	0	PIT 25	Punt
9	13:29	9:38	3:51	Interception	PIT 25	6	18	-4	14	2	PIT 39	Punt
10	7:46	5:43	2:03	Interception	LA 31	4	0	-10	-10	0	LA 41	Punt
11	0:11	14:42	0:29	Kickoff	PIT 25	3	3	0	3	0	PIT 28	Punt
12	12:46	12:40	0:06	Punt	PIT 5	1	-5	0	-5	0	PIT 5	Safety
13	10:46	2:46	8:00	Punt	PIT 25	14	65	-5	60	3	* LA 15	Field Goal
14	1:25	1:01	0:24	Downs	PIT 30	3	2	-5	-3	0	PIT 27	Punt
15	0:20	0:00	0:20	Interception	LA 41	1	-1	0	-1	0	LA 41	End of Game

(411) Average PIT 27

^{*} inside opponent's 20

Time of	Possession by Quarter	1st	2nd	3rd	4th	ОТ	Total
Visitor	Los Angeles Rams	5:36	7:57	8:55	5:52		28:20
Home	Pittsburgh Steelers	9:24	7:03	6:05	9:08		31:40

Steelers: 3 - PIT 24

Rams: 5 - LA 28 **Kickoff Drive No.-Start Average**

RAMS-BEARS BALL POSSESSION AND DRIVE CHART



I os Angeles Ramo				

#	Time Recd	Time Lost		How Ball Obtained	Drive Began	# Play	Yds Gain	Yds Pen	Net Yds	1st Down	Last Scrm	How Given Up
1	13:08	10:44	2:24	Punt	LA 16	5	10	0	10	1	LA 26	Punt
2	7:26	4:48	2:38	Punt	LA 16	5	26	0	26	1	LA 42	Punt
3	0:34	14:16	1:18	Kickoff	LA 23	3	-8	0	-8	0	LA 15	Punt
4	9:26	7:02	2:24	Punt	LA 15	5	23	15	38	2	PIT 47	Punt
5	5:32	2:31	3:01	Punt	LA 29	4	26	-10	16	1	LA 45	Punt
6	2:15	1:44	0:31	Fumble	LA 38	3	8	-5	3	0	LA 41	Fumble
7	1:44	1:24	0:20	Kickoff	LA 25	3	0	0	0	0	LA 25	Punt
8	0:57	0:00	0:57	Punt	LA 34	6	38	-10	28	1	PIT 38	Missed FG
9	15:00	13:29	1:31	Kickoff	LA 26	5	24	0	24	2	50	Interception
10	9:38	7:46	1:52	Punt	LA 20	4	9	0	9	0	LA 29	Interception
11	5:43	0:11	5:32	Punt	LA 12	11	78	-2	76	4	* PIT 12	Field Goal
12	14:42	12:46	1:56	Punt	LA 30	3	18	-10	8	0	LA 38	Punt
13	12:40	10:46	1:54	Kickoff	LA 32	3	6	0	6	0	LA 38	Punt
14	2:46	1:25	1:21	Kickoff	LA 34	8	36	0	36	3	PIT 30	Downs
15	1:01	0:20	0:41	Punt	LA 40	3	3	-1	2	1	LA 42	Interception

(390) Average LA 26

P	it	ts	b	u	rq	h	S	te	el	er	s

#	Time Recd	Time Lost		How Ball Obtained	Drive Began	# Play	Yds Gain	Yds Pen	Net Yds	1st Down	Last Scrm	How Given Up
1	15:00	14:46	0:14	Kickoff	PIT 25	2	-14	15	1	1	PIT 40	Fumble
2	14:46	13:08	1:38	Kickoff	PIT 23	3	1	0	1	0	PIT 24	Punt
3	10:44	7:26	3:18	Punt	PIT 32	6	24	0	24	1	LA 44	Punt
4	4:48	0:34	4:14	Punt	PIT 18	9	73	9	82	5	* LA 3	Touchdown
5	14:16	9:26	4:50	Punt	PIT 14	8	36	-5	31	2	PIT 45	Punt
6	7:02	5:32	1:30	Punt	PIT 10	4	18	0	18	1	PIT 28	Punt
7	2:31	2:15	0:16	Punt	PIT 31	2	34	0	34	0	PIT 31	Fumble
8	1:24	0:57	0:27	Punt	PIT 20	3	5	0	5	0	PIT 25	Punt
9	13:29	9:38	3:51	Interception	PIT 25	6	18	-4	14	2	PIT 39	Punt
10	7:46	5:43	2:03	Interception	LA 31	4	0	-10	-10	0	LA 41	Punt
11	0:11	14:42	0:29	Kickoff	PIT 25	3	3	0	3	0	PIT 28	Punt
12	12:46	12:40	0:06	Punt	PIT 5	1	-5	0	-5	0	PIT 5	Safety
13	10:46	2:46	8:00	Punt	PIT 25	14	65	-5	60	3	* LA 15	Field Goal
14	1:25	1:01	0:24	Downs	PIT 30	3	2	-5	-3	0	PIT 27	Punt
15	0:20	0:00	0:20	Interception	LA 41	1	-1	0	-1	0	LA 41	End of Game

(411) Average PIT 27

^{*} inside opponent's 20

Time of	Possession by Quarter	1st	2nd	3rd	4th	ОТ	Total
Visitor	Los Angeles Rams	5:36	7:57	8:55	5:52		28:20
Home	Pittsburgh Steelers	9:24	7:03	6:05	9:08		31:40

Rams: 5 - LA 28

Steelers: 3 - PIT 24

Kickoff Drive No.-Start Average

RAMS-RAVENS BALL POSSESSION AND DRIVE CHART



Ba	ı.			D			•
ĸа	ITIR	ทก	re	к	av	æ	าร

#	Time Recd	Time Lost	Time How Ball Poss Obtained	Drive Began	# Play	Yds Gain	Yds Pen	Net Yds	1st Down	Last Scrm	How Given Up
1	13:35	7:47	5:48 Punt	BLT 45	9	60	-5	55	4	* LA 6	Touchdown
2	5:20	1:31	3:49 Punt	BLT 39	7	61	0	61	4	* LA 18	Touchdown
3	9:45	4:42	5:03 Kickoff	BLT 25	8	70	5	75	5	* LA 1	Touchdown
4	1:55	0:12	1:43 Kickoff	BLT 25	7	60	15	75	6	* LA 7	Touchdown
5	15:00	9:46	5:14 Kickoff	BLT 25	10	75	0	75	4	* LA 7	Touchdown
6	8:47	14:43	9:04 Punt	BLT 22	17	104	-26	78	6	* LA 7	Touchdown
7	12:36	6:35	6:01 Interception	BLT 36	11	48	0	48	2	* LA 16	Field Goal
8	4:55	3:09	1:46 Punt	BLT 37	3	5	0	5	0	BLT 42	Punt
9	1:28	0:00	1:28 Interception	BLT 21	3	-3	0	-3	0	BLT 19	End of Game

(275) Average BLT 31

Los Angeles Rams

#	Time Recd	Time Lost		How Ball Obtained	Drive Began	# Play	Yds Gain	Yds Pen	Net Yds	1st Down	Last Scrm	How Given Up
1	15:00	13:35	1:25	Kickoff	LA 25	3	2	0	2	0	LA 27	Punt
2	7:47	5:20	2:27	Kickoff	LA 25	3	3	-5	-2	0	LA 23	Punt
3	1:31	9:45	6:46	Kickoff	LA 25	15	56	5	61	6	* BLT 14	Field Goal
4	4:42	1:55	2:47	Kickoff	LA 24	6	38	10	48	3	* BLT 28	Field Goal
5	0:12	0:00	0:12	Kickoff	LA 29	1	-1	0	-1	0	LA 29	End of Half
6	9:46	8:47	0:59	Kickoff	LA 25	3	8	-5	3	0	LA 28	Punt
7	14:43	12:36	2:07	Kickoff	LA 25	8	40	5	45	3	BLT 30	Interception
8	6:35	4:55	1:40	Kickoff	LA 25	3	10	-11	-1	0	LA 24	Punt
9	3:09	1:28	1:41	Punt	LA 14	8	64	0	64	2	BLT 22	Interception

(217) Average LA 24

^{*} inside opponent's 20

Time of	Possession by Quarter	1st	2nd	3rd	4th	ОТ	Total
Visitor	Baltimore Ravens	9:37	6:46	14:01	9:32		39:56
Home	Los Angeles Rams	5:23	8:14	0:59	5:28		20:04

Kickoff Drive No.-Start Average Ravens: 3 - BLT 25 Rams: 8 - LA 25

RAMS-CARDINALS BALL POSSESSION AND DRIVE CHART



Cardinals: 6 - ARZ 25

Los Angeles Rams

#	Time Recd	Time Lost		How Ball Obtained	Drive Began	# Play	Yds Gain	Yds Pen	Net Yds	1st Down	Last Scrm	How Given Up
1	15:00	9:56	5:04	Kickoff	LA 25	10	66	0	66	3	* ARZ 9	Field Goal
2	8:51	5:55		Punt	LA 34	6	48	-5	43	2	* ARZ 23	Missed FG
3	3:19	14:17		Punt	LA 19	10	89	-8	81	6	* ARZ 2	Touchdown
4	10:53	7:19	3:34	Punt	LA 4	6	32	0	32	1	LA 36	Punt
5	5:55	2:41	3:14	Punt	LA 18	7	82	0	82	6	* ARZ 1	Touchdown
6	1:53	0:00	1:53	Punt	LA 22	11	73	-10	63	3	* ARZ 15	Field Goal
7	12:01	8:44	3:17	Punt	LA 8	9	102	-10	92	3	* ARZ 10	Touchdown
8	6:35	4:22	2:13	Downs	ARZ 49	3	-3	0	-3	0	LA 48	Punt
9	3:24	13:50	4:34	Punt	LA 40	10	50	-10	40	2	* ARZ 19	Downs
10	8:35	6:32	2:03	Kickoff	LA 7	4	18	0	18	1	LA 25	Punt
11	2:07	0:20	1:47	Downs	LA 28	3	-8	0	-8	0	LA 20	Punt

(256) Average LA 23

Arizona	

#	Time Recd	Time Lost		How Ball Obtained	Drive Began	# Play	Yds Gain	Yds Pen	Net Yds	1st Down	Last Scrm	How Given Up
1	9:56	8:51	1:05	Kickoff	ARZ 25	3	5	0	5	0	ARZ 30	Punt
2	5:55	3:19	2:36	Missed FG	ARZ 31	4	16	0	16	1	ARZ 47	Punt
3	14:17	10:53	3:24	Kickoff	ARZ 25	7	37	-5	32	2	LA 43	Punt
4	7:19	5:55	1:24	Punt	ARZ 25	3	8	0	8	0	ARZ 33	Punt
5	2:41	1:53	0:48	Kickoff	ARZ 25	3	-3	0	-3	0	ARZ 22	Punt
6	15:00	12:01	2:59	Kickoff	ARZ 25	5	8	16	24	2	ARZ 49	Punt
7	8:44	8:28	0:16	Kickoff	ARZ 25	2	0	0	0	0	ARZ 25	Interception
8	8:28	6:35	1:53	Kickoff	ARZ 25	6	9	15	24	1	LA 49	Downs
9	4:22	3:24	0:58	Punt	ARZ 11	3	1	0	1	0	ARZ 12	Punt
10	13:50	8:35	5:15	Downs	ARZ 20	13	80	0	80	5	* LA 15	Touchdown
11	6:32	2:07	4:25	Punt	ARZ 36	11	36	0	36	2	LA 28	Downs
12	0:20	0:00	0:20	Punt	ARZ 44	1	1	0	1	0	ARZ 44	End of Game

(317) Average ARZ 26

^{*} inside opponent's 20

Time of	Possession by Quarter	1st	2nd	3rd	4th	ОТ	Total
Visitor	Los Angeles Rams	11:19	9:24	8:54	5:00		34:37
Home	Arizona Cardinals	3:41	5:36	6:06	10:00		25:23

Kickoff Drive No.-Start Average Rams: 2 - LA 16

RAMS-SEAHAWKS BALL POSSESSION AND DRIVE CHART

T	
_	
_	300

#	Time Recd	Time Lost		How Ball Obtained	Drive Began	# Play	Yds Gain	Yds Pen	Net Yds	1st Down	Last Scrm	How Given Up
1	15:00	8:34	6:26	Kickoff	SEA 25	11	59	-5	54	4	* LA 21	Field Goal
2	5:08	2:57		Kickoff	SEA 25	3	9	0	9	0	SEA 34	Punt
3	11:28	7:30		Kickoff	SEA 25	8	51	0	51	3	LA 24	Downs
4	5:55	4:04	1:51	Punt	SEA 20	3	3	0	3	0	SEA 23	Punt
5	0:51	0:00	0:51	Kickoff	SEA 25	5	17	0	17	1	SEA 47	End of Half
6	9:48	8:15	1:33	Interception	SEA 3	3	4	0	4	0	SEA 7	Punt
7	5:39	1:57		Missed FG	SEA 27	6	21	0	21	2	SEA 48	Punt
8	1:00	14:47	1:13	Punt	SEA 36	3	17	-15	2	0	SEA 38	Punt
9	11:07	7:03	4:04	Kickoff	SEA 25	13	74	-15	59	4	* LA 16	Field Goal
10	4:32	1:25	3:07	Punt	SEA 18	9	46	-15	31	2	SEA 49	Interception

(229) Average SEA 23

Lo	S P	۱ng	ele	s Ra	ams

	_											
#	Time Recd	Time Lost		How Ball Obtained	Drive Began	# Play	Yds Gain	Yds Pen	Net Yds	1st Down	Last Scrm	How Given Up
1	8:34	5:08	3:26	Kickoff	LA 25	8	75	0	75	4	* SEA 1	Touchdown
2	2:57	11:28	6:29	Punt	LA 15	12	76	9	85	7	* SEA 2	Touchdown
3	7:30	5:55	1:35	Downs	LA 24	3	7	0	7	0	LA 31	Punt
4	4:04	0:51	3:13	Punt	LA 28	10	82	-10	72	4	* SEA 10	Touchdown
5	15:00	12:54	2:06	Kickoff	LA 25	6	27	0	27	2	SEA 48	Interception
6	12:54	9:48	3:06	Kickoff	LA 26	6	37	0	37	1	SEA 37	Interception
7	8:15	5:39	2:36	Punt	LA 48	6	33	0	33	2	* SEA 19	Missed FG
8	1:57	1:00	0:57	Punt	LA 18	3	1	0	1	0	LA 19	Punt
9	14:47	11:07	3:40	Punt	LA 5	7	95	0	95	5	* SEA 7	Touchdown
10	7:03	4:32	2:31	Kickoff	LA 17	3	3	0	3	0	LA 20	Punt
11	1:25	0:00	1:25	Interception	LA 20	4	19	0	19	1	LA 40	End of Game

(251) Average LA 23

* inside opponent's 20

Time of	Possession by Quarter	1st	2nd	3rd	4th	ОТ	Total
Visitor	Seattle Seahawks	8:37	6:40	6:15	7:24		28:56
Home	Los Angeles Rams	6:23	8:20	8:45	7:36		31:04

Kickoff Drive No.-Start Average Seahawks: 5 - SEA 25 Rams: 4 - LA 23

RAMS-COWBOYS BALL POSSESSION AND DRIVE CHART



	_			_	
Los	Λи	and	OC.	Dэ	mc

#	Time Recd	Time Lost		How Ball Obtained	Drive Began	# Play	Yds Gain	Yds Pen	Net Yds	1st Down	Last Scrm	How Given Up
1	15:00	12:48	2:12	Kickoff	LA 40	6	14	0	14	2	DAL 46	Punt
2	10:54	8:08	2:46	Punt	LA 22	6	23	0	23	2	LA 45	Punt
3	1:47	12:58	3:49	Kickoff	LA 25	9	75	0	75	4	* DAL 2	Touchdown
4	11:37	9:54	1:43	Kickoff	LA 25	3	5	0	5	0	LA 30	Punt
5	1:57	1:16	0:41	Kickoff	LA 25	2	5	-10	-5	0	LA 20	Interception
6	0:16	0:00	0:16	Kickoff	LA 23	1	-1	0	-1	0	LA 23	End of Half
7	11:09	9:41	1:28	Kickoff	LA 25	3	-10	0	-10	0	LA 15	Punt
8	7:44	3:45	3:59	Punt	LA 15	12	49	0	49	4	DAL 36	Downs
9	14:56	13:39	1:17	Kickoff	LA 25	3	-5	0	-5	0	LA 20	Punt
10	6:40	3:17	3:23	Kickoff	LA 25	12	75	0	75	6	* DAL 7	Touchdown
11	3:00	0:40	2:20	Kickoff	LA 40	11	60	0	60	5	* DAL 7	Touchdown

(290) Average LA 26

Dallas Cowboys

		-										
#	Time Recd	Time Lost		How Ball Obtained	Drive Began	# Play	Yds Gain	Yds Pen	Net Yds	1st Down	Last Scrm	How Given Up
1	12:48	10:54	1:54	Punt	DAL 13	5	18	0	18	1	DAL 31	Punt
2	8:08	1:47	6:21	Punt	DAL 10	15	90	0	90	6	* LA 19	Touchdown
3	12:58	11:37	1:21	Kickoff	DAL 25	3	 75	0	75	2	DAL 41	Touchdown
4	9:54	1:57	7:57	Punt	DAL 3	14	97	0	97	6	* LA 1	Touchdown
5	1:16	0:16	1:00	Interception	LA 9	3	5	4	9	2	* LA 3	Touchdown
6	15:00	11:09	3:51	Kickoff	DAL 25	8	43	0	43	3	LA 32	Field Goal
7	9:41	7:44	1:57	Punt	DAL 32	3	5	0	5	0	DAL 37	Punt
8	3:45	14:56	3:49	Downs	DAL 36	7	40	0	40	2	LA 24	Field Goal
9	13:39	6:40	6:59	Punt	DAL 19	10	57	0	57	2	LA 24	Field Goal
10	3:17	3:00	0:17	Kickoff	LA 46	2	46	0	46	1	LA 44	Touchdown
11	0:40	0:00	0:40	Kickoff	DAL 25	1	-1	0	-1	0	DAL 25	End of Game

(333) Average DAL 30

^{*} inside opponent's 20

Time of	Possession by Quarter	1st	2nd	3rd	4th	ОТ	Total
Visitor	Los Angeles Rams	6:45	4:42	5:27	7:00		23:54
Home	Dallas Cowboys	8:15	10:18	9:33	8:00		36:06

Kickoff Drive No.-Start Average Rams: 9 - LA 28 Cowboys: 3 - DAL 25

LOS ANGELES RAMS ALL-TIME RECORDS



ALL-TIME RECORDS



Bold denotes player active with Rams

Italics denotes rookie

italies denotes rookie		AREER RUSI	HING							
		Years	Att.	Yards	Avg.	Long	TD			
1. Jackson, Steven			2,395	10,135	4.2	59t	56			
2. Dickerson, Eric		1983-87	1,525	7,245	4.8	85t	56			
3. Faulk, Marshall			1,447	6,959	4.8	71t	58			
4. McCutcheon, Lawrence			1,435 1,218	6,186 5.417	4.3 4.5	48 73t	23 34			
5. Bass, Dick 6. Gurley II, Todd			1,210 1,230	5,417 5,288	4.5 4.3	73t 71t	56			
7. Towler, Dan		•	672	3,493	5.2	79t	44			
8. Josephson, Les			797	3,407	4.3	75	17			
9. Younger, Paul (Tank)			682	3,296	4.8	75t	17			
10. Tyler, Wendell		1977-82	720	3,266	4.5	69t	33			
	S	EASON RUS	HING							
	Year Att. Yards Avg. Long									
1. Dickerson, Eric			379	2,105	5.6	66	TD 14			
2. Dickerson, Eric			404	1,821	4.5	42t	11			
3. Dickerson, Eric		1983	390	1,808	4.6	85t	18			
4. Jackson, Steven			346	1,528	4.4	59t	13			
5. Bettis, Jerome			294	1,429	4.9	71t	7			
6. Jackson, Steven 7. Faulk, Marshall			324 260	1,416 1,382	4.4 5.3	58 71t	4 12			
8. Faulk, Marshall			253	1,381	5.5	58	7			
9. White, Charles			324	1,374	4.2	58	11			
10. Faulk, Marshall		2000	253	1,359	5.4	36	18			
(A)	CAREER F	PASSING (bas	sed on yard	ls)			(3)			
. –	Years	Att.	Comp.	Yards	Pct.	TD	Int.			
1. Everett, Jim		3,277	1,847	23,758	.564	142	123			
Bulger, Marc Gabriel, Roman		3,171 3,313	1,969 1,705	22,814 22,223	.621 .515	122 154	93 112			
4. Van Brocklin, Norm		1,897	1,011	16,114	.533	118	127			
5. Warner, Kurt		1,688	1,121	14,447	.664	102	65			
6. Goff, Jared	2016-present	1,778	1,110	13,577	.624	82	41			
7. Waterfield, Bob		1,618	814	11,893	.503	99	128			
8. Bradford, Sam		1,760	1,032	11,065	.586	59 70	38			
9. Ferragamo, Vince 10. Haden, Pat		1,288 1,363	730 731	9,376 9,296	.567 .536	70 52	71 60			
	CAREER PASSING (b Years Att.	ased on ratil Comp.	ng, min. 1,50 Yards	ou attempt Pct.	(S) TD	Int.	Rating			
1. Warner, Kurt		1,121	14,447	.664	102	65	97.2			
2. Goff, Jared 20		1,110	13,577	.624	82	41	91.7			
3. Bulger, Marc		1,969	22,814	.621	122	93	84.4			
4. Everett, Jim		1,847	23,758	.564	142	123	78.1			
5. Bradford, Sam	2010-13 1,760	1,032	11,065	.586	59	38	79.3			
6)		PASSING (ba					\odot			
1 Marnar Kurt	Year	Att.	Comp.	Yards	Pct.	TD 36	Int.			
1. Warner, Kurt		546 561	375 364	4,830 4,688	68.7 64.9	36 32	22 12			
3. Warner, Kurt		499	325	4,353	65.1	41	13			
4. Everett, Jim		518	304	4,310	58.7	29	17			
5. Bulger, Marc		588	370	4,301	63.0	24	8			
6. Goff, Jared		535	338	3,996	63.2	17	15			
7. Everett, Jim		554 517	307	3,989	55.4 50.6	23	17			
8t. Everett, Jim		517 485	308 321	3,964 3,964	59.6 66.2	31 21	18 14			
8t. Bulger, Marc 10. Bulger, Marc		532	321	3,964 3,845	63.2	21	14 22			
. c. baigor, maio	2000	002	200	5,515	00. <u>L</u>					

6)	CAR	REER RECEPT	TIONS				()		
		Years	No.	Yards	Avg.	Long	TD		
1. Bruce, Isaac			942	14,109	15.0	80t	84		
2. Holt, Torry			869	12,660	14.6	85t	74		
3. Ellard, Henry			593 470	9,761	16.5 8.7	81t 72t	48 27		
4. Faulk, Marshall (RB)			407	4,071 3,324	8.2	64t	8		
6. Fears, Tom			400	5,397	13.4	80t	38		
7. Hirsch, Elroy			343	6,299	18.4	91t	53		
8. Snow, Jack			340	6,012	17.7	84t	45		
9. Phillips, Jim			333	4,953	14.9	93t	27		
10. Benton, Jim	1938-40, 4	2, 44-47	275	4,566	16.6	84t	42		
SEASON RECEPTIONS Year No. Yards Avg. Long TD									
1. Bruce, Isaac			119	1,781	15.0	72	13		
2. Holt, Torry			117	1,696	14.5	48	12		
3. Holt, Torry			102	1,331	13.0	44	9		
4. Holt, Torry			94	1,372	14.6	75t	10		
5t. Holt, Torry			93	1,189	12.8	40	7		
5t. Holt, Torry			93	1,188	12.8	67t	10		
7. Holt, Torry 8. Jackson, Steven			91 90	1,302 806	14.3 9.0	58 64t	4		
9. Bruce, Isaac			89	1,292	14.5	56	6		
10t. Bruce, Isaac			87	1,471	16.9	78t	9		
10t. Faulk, Marshall (RB)		1999	87	1,048	12.0	57t	5		
(a)	CAREE	R RECEIVING	YARDS						
1.5	4.0	Years	No.	Yards	Avg.	Long	TD		
1.Bruce, Isaac			942	14,109 12,660	15.0 14.6	80t 85t	84 74		
2.Holt, Torry 3.Ellard, Henry			869 593	9,761	16.6	81t	48		
4.Hirsch, Elroy			343	6,299	18.4	91t	53		
5.Snow, Jack			340	6,012	17.7	84t	45		
6.Fears, Tom		1948-56	400	5,397	13.4	80t	38		
7.Anderson, Willie			259	5,246	20.3	78t	26		
8.Phillips, Jim			333	4,953	14.9	93t	27		
9.Benton, Jim 10.Faulk, Marshall	•	,	275 470	4,566 4,071	16.6 8.7	84t 72t	42 27		
		N RECEIVING	G YARDS	,					
		Years	No.	Yards	Avg.	Long	TD		
1.Bruce, Isaac			119	1,781	15.0	72	13		
2.Holt, Torry			117	1,696	14.5	48	12		
3.Holt, Torry4.Hirsch, Elroy			82 66	1,635 1,495	19.9 22.7	85t 91	6 17		
5.Bruce, Isaac			87	1,471	16.9	78t	9		
6.Ellard, Henry			86	1,414	16.4	68	10		
7.Ellard, Henry			70	1,382	19.7	53	8		
8.Holt, Torry		2004	94	1,372	14.6	75t	10		
9.Holt, Torry			81	1,363	16.8	51	7		
10.Bruce, Isaac			84	1,338	15.9	70	7		
(S)	CAREER YA	ARDS FROM :			UNC	DECE			
	Years	Touches	I AL Yards	RUSI Rush	าเทษ Yards	RECEI Rec.	Yards		
1. Bruce, Isaac		965	14,259	23	150	942	14,109		
2. Jackson, Steven		2,802	13,459	2,395	10,135	407	3,324		
3. Holt, Torry		880	12,717	11	57	869	12,660		
4. Faulk, Marshall		1,917	11,030	1,447	6,959	470	4,071		
5. Ellard, Henry		611	9,816	18	55	593	9,761		
6. Dickerson, Eric		1,648	8,157	1,525	7,245	123	912		
7. McCutcheon, Lawrence		1,619	7,869	1,435	6,186	184	1,683		
8. Gurley II, Todd 9. Bass, Dick		1,446 1,432	7,357 7,262	1,230 1,218	5,288 5,417	216 214	2,069 1,845		
10. Hirsch, Elroy		1,432 417	6,616	1,210 74	317	343	6,299		
			2,010		J.,	0.0	5,250		

()	CAREER KICK	OFF RET	URN A	/ERAG	E (minin	num 75	return	s)			(3)
1. Cunningham, Benny					No. 95 143 104 108 118 169	Yards 2,575 3,577 2,590 2,575 2,776 3,918		Avg. 27.1 25.0 24.9 23.8 23.5 23.2	102 103t 71t 88t		TD 0 4 2 1 0 4
SEASON KICKOFF RETURN AVERAGE (minimum one per game) Year No. Yards Avg. Long TD											
1. Smith, Verda (Vitamin T.) 2. Brown, Ron 3. Wilson, Tom 4. Bass, Dick 5t. Williams, Travis 5t. Horne, Tony			1985 1956 1961 1971 1999		No. 22 28 15 23 25 30	74 9 4 69 74 89	42 18 77 98 43 92	Avg. 33.7 32.8 31.8 30.3 29.7 29.7	10 6 10	7 3t 3t	3 3 1 0 1 2
(5)	CAREER PUI	NT RETU		RAGE	-			A			
1. Hakim, Az-Zahir 2. Ellard, Henry 3. Smith, Verda (Vitamin T.) 4. Kennison, Eddie 5. Irvin, LeRoy		1983-93 1949-53 1996-98		No. 112 135 75 103 146	Yards 1,278 1,527 814 1,085 1,451		Avg. 11.4 11.3 10.9 10.5 9.9	86t 83t 85t 78t 84t		2 4 1 3 4	
(A)	SEASON PUN	T RETUR	N AVER	AGE (n	ninimun	ı one p	er gam	e)			
1. Lewis, Woodley				No. 19 27 13 32 19	Yards 351 427 203 489 286		Avg. 18.5 <i>15.8</i> 15.6 15.3 15.1	Long 83t 85t 27 86t 85t		2 1 0 1	
(A)		CAREER				S					
1. Bruce, Isaac		70uches 965 2,806 883 765 1,919 1,510 1,648 1,042 1,620 1,446	14,311 13,538 12,732 11,707 11,048 8,936 8,157 8,036 7,875 7,357	23 2,395 11 18 1,447 1,218 1,525 688 1,435 1,230	Yards 150 10,135 57 55 6,959 5,417 7,245 2,852 6,186 5,288	Rec. 942 407 869 593 470 214 123 175 184 216	Yards 14,109 3,324 12,660 9,761 4,071 1,845 912 1,911 1,683 2,069	PR 0 0 3 135 0 24 0 75 0	Yards 52 0 15 1,527 0 263 0 683 0	6 KR 0 4 0 19 2 54 0 104 1 0	Yards 0 79 0 364 18 1,415 0 2,590 6 0
(S)		C	AREER		NG						
Wilkins, Jeff Zuerlein, Greg Lansford, Mike Waterfield, Bob Gossett, Bruce		Years 1997-2007 2012-present 1982-90 1945-52		TD 0 0 0 13 0	PAT 428 256 315 315 211		FG 265 199 158 60 120	2-Pt. To 0 0 0 0 0		789 573 571	
<u>െ</u>		S	EASON	SCORII	NG						
1. Wilkins, Jeff			2000 2017 2018		TD 0 26 0 21	4 (4	AT 6 0 4 0 85	FG 39 0 38 0 32	2-I (2 (3) <u>?</u>)	fot. Pts. 163 160 158 132 131

(<u>a)</u>	CAREE	R INTERCE	PTIONS				
1. Meador, Ed	111111	977-87 980-89 991-00 994-00 975-82 965-72 954-60 971-79	No. 46 37 34 31 28 28 28 28 27	Yards 547 671 654 359 336 386 428 515 421 292	Avg. 11.9 18.1 19.2 11.6 12.0 13.8 15.3 18.4 15.6 11.2	28t 94 81t 57t 68 83t 65t 95t 57t 64	TD 5 4 5 4 0 4 2 3 2 1
()	SEASO	N INTERCE	PTIONS				
1. Lane, Dick (Night Train) 2. Lewis, Woodley 3. Sherman, Will 4. Jackson, Monte 5t. McNeil, Ryan 5t. Lyle, Keith 5t. Burroughs, Don 5t. Sims, George *NFL Record		1950 1955 1976 1997 1996 1955	No. *14 12 11 10 9 9	Yards 298 275 101 173 127 152 103 78	Avg. 21.3 22.9 9.2 17.3 14.1 16.9 11.4 8.7	80t 36 36 46t 75t 68 34 27	7D 2 0 0 3 1 0 0
(Ω)	MOS'	T CAREER I	PUNTS				(3)
Years 1. Hekker, Johnny2012-present 2. Jones, Donnie	No. 598 449 432 380 343 298 296	Yards 28,178 20,924 17,302 16,747 14,783 11,980 13,099	Avg. 47.1 46.6 40.1 44.2 43.1 40.2 44.3	TB 30 39 28 42 - 25 13	In 20 233 133 121 90 - -	Long 78 80 67 70 71 60 68	2 1 2 0 1 0 1 0 1 1 0 1 1
\odot	SEASON	PUNTING A	AVERAGE				(3)
1. Jones, Donnie	No. 82 96 65 98 78 90 80 78 43	Yards 4,100 4,601 3,113 4,680 3,684 4,212 3,721 3,609 1,992 3,756	Avg. 50.0 47.9 47.8 47.2 46.8 46.5 46.3 45.8	TB 7 6 4 1 9 10 5 4 2 4	In 20 20 41 30 51 18 34 33 19 21 22	68 68 70 78 80 63 61 64 68	0 0 0 0 0 0 1 0 0

RAMS YEAR-BY-YEAR LEADERS



PASSING (A)

Year	Player		Comp.	Yards	Pct.	TD	Int.	Long	Sack/Yds	
1937 1938	Snyder, Bob Snyder, Bob		25 36	378 631	37.9 41.4	1 0	14 9	-	-	23.0 27.2
1939	Hall, Parker		106	1,227	51.0	9	13	_	_	57.5
1940	Hall, Parker		77	1,108	42.1	1	16	-	-	27.8
1941	Hall, Parker		84	863	44.2	7	19	39	-	30.5
1942	Hall, Parker		62	815	44.3	7	19	59	-	40.3
1943 1944	Suspended Play/W.W. II		- 49	- 777	43.4	8	10	- 70	-	53.6
1944	Reisz, Albie Waterfield, Bob		49 88	1.609	43.4 51.4	0 14	16	70 84	_	72.5
1946	Waterfield, Bob		128	1,772	50.0	17	18	57	_	65.9
1947	Waterfield, Bob		96	1,210	43.4	8	18	45	-	39.2
1948	Hardy, Jim	211	112	1,390	50.7	14	7	69t	-	82.1
1949	Waterfield, Bob		154	2,168	52.0	17	24	71t	-	61.3
1950	Van Brocklin, Norm	. — -	127	2,061	54.5	18	14	58	-	85.1
1951 1952	Waterfield, Bob		88 113	1,566 1,736	50.0 55.1	13 14	10 17	91t 84t	-	81.8 71.5
1952	Van Brocklin, NormVan Brocklin, Norm		156	2,393	54.5	19	14	70t	_	84.1
1954	Van Brocklin, Norm		139	2,637	53.5	13	21	80t	_	71.9
1955	Van Brocklin, Norm		144	1,890	52.9	8	15	74t	-	62.0
1956	Wade, Bill		91	1,461	51.1	10	13	76t	-	67.2
1957	Van Brocklin, Norm	265	132	2,105	49.8	20	21	81t	-	68.8
1958	Wade, Bill	341	181	2,875	53.1	18	22	93t	-	72.2
1959 1960	Wade, BillWade, Bill	∠0 I 182	153 106	2,001 1,294	58.6 58.2	12 12	17 11	72t 63	-	71.1 77.0
1961	Bratkowski, Zeke	230	124	1,547	53.9	8	13	84t	-	63.1
1962	Bratkowski, Zeke		110	1,541	50.2	9	16	80t	_	56.5
1963	Gabriel, Roman	281	130	1,947	46.3	8	11	77t	44/337	62.7
1964	Munson, Bill		108	1,533	48.4	9	1 <u>5</u>	95t	23/183	56.5
1965	Gabriel, Roman		83	1,321	48.0	11	5	60t	14/97	83.0
1966 1967	Gabriel, Roman		217 196	2,540 2,779	54.7 52.8	10 25	16 13	84t 80t	48/319 24/201	65.9 85.7
1968	Gabriel, RomanGabriel, Roman		184	2,779	50.3	19	16	60t	27/296	70.0
1969	Gabriel, Roman		217	2,549	54.4	24	7	93t	14/182	86.8
1970	Gabriel, Roman		211	2,552	52.0	16	12	71	20/134	72.2
1971	Gabriel, Roman	352	180	2,238	51.1	17	10	68	25/200	75.5
1972	Gabriel, Roman		165	2,027	51.1	12	15	57	12/102	63.8
1973 1974	Hadl, John		135 106	2,008 1,544	52.3 53.5	22 11	11 6	69 50	17/126 12/101	88.8 85.3
1975	Harris, James Harris, James		157	2,148	55.1	14	15	54	21/180	73.8
1976	Harris, James		91	1,460	57.6	8	6	80	14/151	89.8
1977	Haden, Pat		122	1,551	56.5	11	6	58	17/151	84.4
1978	Haden, Pat		229	2,995	51.6	13	19	68t	32/216	65.0
1979	Haden, Pat	290	163	1,854	56.2	11	14	50	21/178	68.2
1980	Ferragamo, Vince		240	3,199	59.4	30	19 12	74t	23/191 28/227	89.7
1981 1982	Haden, Pat Ferragamo, Vince		138 118	1,815 1,609	51.7 56.5	9 9	13 9	64 85t	7/65	64.4 77.7
1983	Ferragamo, Vince	.464	274	3,276	59.1	22	23	61t	21/178	75.5
1984	Kemp, Jeff	284	143	2,021	50.4	13	7	63t	24/190	78.7
1985	Brock, Dieter	365	218	2,658	59.7	16	13	64t	51/351	81.8
1986	Everett, Jim	147	73	1,018	49.7	8	8	60t	8/50	67.8
1987	Everett, Jim	302	162 308	2,064	53.6	10 31	13 18	81t	17/139	68.4 89.2
1988 1989	Everett, Jim Everett, Jim		304	3,964 4,310	59.6 58.7	29	17	69t 78t	28/197 29/214	90.6
1990	Everett, Jim		307	3,989	55.4	23	17	55t	30/198	79.3
1991	Everett, Jim		277	3,438	56.5	11	20	78	30/200	68.9
1992	Everett, Jim	475	281	3,323	59.2	22	18	67t	26/204	80.1
1993	Everett, Jim		135	1,652	49.3	8	12	60t	18/125	59.7
1994	Miller, Chris		173	2,104	54.6	16	14	54	28/193	73.6
1995 1996	Miller, ChrisBanks, Tony	4U5 269	232 192	2,623 2,544	57.3 52.2	18 <i>15</i>	15 <i>15</i>	72 77t	31/244 <i>48/</i> 306	76.2 71.0
1990	Banks, Tony	.487	252	3,254	52.2 51.7	14	13	77t 76	43/317	71.5
1998	Banks, Tony	408	241	2,535	59.1	7	14	80t	41/237	68.6
1999	Warner, Kurt	499	325	4,353	65.1	41	13	75t	29/201	109.2
2000	Green, Trent	240	145	2,063	60.4	16	5	64	24/145	101.8
2001	Warner, Kurt		375	4,830	68.7	36	22	65t	38/233	101.4
2002	Bulger, Marc	214	138 336	1,826	64.5	14	6 22	58 48	12/102	101.5 81.4
2003 2004	Bulger, Marc Bulger, Marc	552 485	336 321	3,845 3,964	63.2 66.2	22 21	22 14	48 56	37/288 41/302	93.7
2005	Bulger, Marc	287	192	2,297	66.9	14	9	57t	26/192	94.4
2006	Bulger, Marc	588	370	4,301	63.0	24	8	67t	49/366	92.9
2007	Bulger, Marc		221	2,392	58.5	11	15	40	37/269	70.3

Year 2008 2009 2010 2011 2012 2013 2014 2015 2016	Player	440 247 590 357 328 159 180 190	Comp. 251 140 354 191 551 262 284 337 196	Yards 2,720 1,469 3,512 2,614 3,702 1,678 2,001 2,052 2,201	Pct. 57.0 56.7 60.0 53.5 59.5 60.7 63.4 56.4 60.9	TD 11 5 18 6 21 14 12 7 9	Int. 13 6 15 6 13 4 9 10	80t 50 49 68 80t 73 59t 68 65t	Sack/Yds 38/263 14/85 34/244 36/248 35/233 15/97 29/179 14/98 23/140	Rating 71.4 70.7 76.5 70.5 82.5 90.9 85.1 69.0 76.4
2017 2018	Goff, Jared	477	296 364	3,804 4,688	62.1 64.9	28 32	7 12	94t 70t	25/172 33/223	100.5 101.1
(5)				SHING		<u> </u>			00/120	(3)
Year	Player		١	/ards	Av			Long		TD
1937 1938	Drake, Johnny (Zero) Davis, Corbett			333 202	3. 2.			-		3 3
1939 1940	Hall, Parker Drake, Johnny (Zero)	120		458 480	3. 3.			-		3 2 9 2 2
1941	Drake, Johnny (Zero)	101		246	2.	4		15		2
1942 1943	Magnani, Dante Suspended Play/W.W. II			344	5. -	8		71 -		2
1944	West, Pat	66		220	3.			31		0
1945 1946	Gehrke, Fred Gehrke, Fred			467 371	6. 5.			72 53		7 3
1947 1948	Washington, Kenny	60		444 354	7. 4.	4		92t 23		3 5 4
1946	Hoerner, Dick Hoerner, Dick			582	4. 3.			23 37		6
<i>1950</i> 1951	Davis, Glenn			<i>416</i> 854	<i>4.</i> 6.			<i>55</i> 79t		3 6
1952	Towler, Dan Towler, Dan			894	5.	7		44t		10
1953 1954	Towler, Dan Younger, Paul (Tank)	152		879 610	5. 6.			73t 75t		7 8
1955	Waller, Ron	151		716	4.	7		55t		8 7
1956 1957	Waller, Ron Wilson, Tom			543 616	6. 4.			46 46		1 3
1958	Arnett, Jon	133		683	5.			57		6
1959 1960	Matson, Ollie Arnett, Jon			863 436	5. 4.	2		50 31		6 2
1961 1962	Arnett, JonBass, Dick			609 1,033	3. 5.			26 57		4
1963	Bass, Dick	143		577	3.	6		51		6 5 5 2 8
1964 1965	Wilson, Ben Bass, Dick			553 549	3. 4.			27 44t		5 2
1966	Bass, Dick	248	•	1,090	4.	4		50		8
1967 1968	Josephson, Les Ellison, Willie			800 616	4. 4.			27 52t		4 5
1969 1970	Smith, Larry	166		599 640	3. 4.			46 23		1 5
1971	Josephson, Les	211		1,000	4.	7		80t		4
1972 1973	Ellison, Willie			764 1,097	4. 5.			37 37		5 2
1974	McCutcheon, Lawrence	236		1,109	4.	7		23		3
1975 1976	McCutcheon, Lawrence McCutcheon, Lawrence			911 1,168	4. 4.			43 40		5 2 3 2 9 7 7
1977	McCutcheon, Lawrence	294	•	1,238	4.	2		48		7
1978 1979	Bryant, Cullen Tyler, Wendell	218		658 1,109	3. 5.			26 63t		91
1980 1981	Bryant, Cullen Tyler, Wendell			807 1,074	4. 4.			20 69t		3 12
1982	Tyler, Wendell	137		564	4.	1		54		9
<i>1983</i> 1984	Dickerson, Eric Dickerson, Eric	390 379		<i>1,808</i> 2,105	<i>4.</i> 5.			<i>85t</i> 66		<i>18</i> 14
1985	Dickerson, Eric	292	•	1,234	4.	2		43		12
1986 1987	Dickerson, Eric White, Charles	324		1,821 1,374	4. 4.	5 2		42t 58		11 11
1988	Bell, Greg	288	•	1,212	4. 4.	2		44 47		16
1989 1990	Bell, Greg Gary, Cleveland	204		1,137 808	4.	0		48		15 14
1991 1992	Delpino, Robert Gary, Cleveland	214		688 1,125	3. 4.			36 63		9 7
1993	Bettis, Jerome	294		1,429	4.	9		71t		7
1994 1995	Bettis, Jerome Bettis, Jerome	319 183	•	1,025 637	3. 3.			19 41		3 3 4 8 3 7
1996	Phillips, Lawrence	193		632	3.	3		38		4
1997 1998	Phillips, Lawrence Henley, June	88		633 313	3. 3.	6		28 22		8 3
1999 2000	Faulk, Marshall	253		1,381 1,359	5. 5.	5		58 36		7 18
2001	Faulk, Marshall Faulk, Marshall	260		1,382	5.	3		71t		12
2002	Faulk, Marshall			953	4.	5		44		8

Year 2003 2004 2005 2006 2007 2008 2009 2010 2011 2012 2013 2014 2015 2016 2017 2018	Player		Yards 818 774 1,046 1,528 1,002 1,042 1,416 1,241 1,145 1,042 973 765 1,106 885 1,305 1,251	Avg. 3.9 4.0 4.1 4.4 4.2 4.1 4.4 3.8 4.4 4.1 3.9 4.3 4.8 3.2 4.7 4.9	Long 52 40 51 59t 54 56t 58 42t 47t 46 40t 89t 71t 24t 57t	TD 10 3 8 13 5 7 4 6 5 4 7 4 10 6 13
(5)			RECEIVING			6)
Year 1937 1938 1939 1940 1941 1942 1943 1944 1945 1946 1947 1949 1951 1953 1954 1955 1956 1957 1958 1959 1960 1961 1963 1964 1971 1973 1974 1975 1977 1977 1977 1977 1977 1977 1977	Player Busich, Sam Benton, Jim Spadacinni, Vic Benton, Jim Hickey, Howard (Red) Magnani, Dante Suspended Play/W.W. II. Benton, Jim Benton, Jim Benton, Jim Benton, Jim Benton, Jim Fears, Tom Fears, Tom Fears, Tom Hirsch, Elroy Fears, Tom Hirsch, Elroy Boyd, Bob Fears, Tom Clarke, Leon Hirsch, Elroy Shofner, Del Shofner, Del Shofner, Del Phillips, Jim Phillips, Jim Phillips, Jim Phillips, Jim Phillips, Jim Phillips, Jim McKeever, Marlin (TE) McDonald, Tom Moore, Tom (RB) Casey, Bernie Truax, Billy (TE) Snow, Jack Snow, Jack Snow, Jack Snow, Jack Rentzel, Lance Snow, Jack Snow, Jack	13 21 32 22 22 21 24 39 45 63 35 51 77 84 66 48 61 53 44 36 32 51 47 52 78 60 54 41 67 60 53 35 30 40 RB) 39 48 51 38 30 40 RB) 39 48 51 38 39 48 51 51 38 39 49 51 38 39 49 51 38 39 49 51 38 39 49 51 38 39 49 51 38 39 49 51 38 39 49 51 38 39 49 51 38 39 49 51 38 39 49 51 38 39 49 51 38 39 48 51 51 38 39 48 51 51 38 39 48 51 51 51 51 51 51 51 51 51 51 51 51 51	Yards 136 418 292 351 294 276 - 505 1,067 993 511 698 1,013 1,116 1,495 600 941 1,212 569 650 477 1,097 936 883 1,092 875 793 582 1,036 433 871 417 734 859 534 590 874 408 786 751 666 767 766 386 821 375 622 811 447 799 1,414 1,382 1,294 1,052 293 945 516 1,781 1,338 825	Avg. 10.5 19.9 9.1 16.0 14.0 11.5 12.9 23.7 15.8 14.6 13.7 13.3 22.7 12.5 15.4 22.9 18.1 14.9 17.0 14.6 14.7 15.5 16.8 19.9 17.0 16.8 19.7 16.8 19.9 18.3 19.9 19.9 19.9 19.9 19.9 19.9 19.9 19	Long	TD 051344 - 6866497164624687855511938367543275654344365430843327373

k, Marshall (RB)	878391117941029393	1,471 765 1,302 1,696 1,372 1,331 1,188 1,189 796 589 683 698 671 634 473 1,002 869 1,219 PUNTING Yards 1,743 2,500 1,833 2,177	Avg. 41.0 43.0 40.1 42.3 - 40.1 40.7 44.6 42.4	16.9 9.2 14.3 14.5 14.6 13.0 12.8 12.8 12.4 12.5 8.1 13.4 16.6 13.2 12.2 9.1 14.7 14.0 14.2	78t 65t 58 48 75t 44 67t 40 45t 50 36 37 65 47 59t 66t 66 64 39t		9 9 4 12 10 9 10 7 3 5 5 5 5 5 6 6 Blocks
, Torry , Donnie endola, Danny d, Brandon ens, Chris k, Jared (TE) k, Jared (TE) kin, Tavon , Kenny p, Cooper Dods, Robert Parker		1,302 1,696 1,372 1,331 1,188 1,189 796 589 689 683 698 671 634 473 1,002 869 1,219 PUNTING Yards - - - - - - - 1,743 2,500 1,833	41.0 43.0 40.1 42.3 - 40.1 40.7 44.6 42.4	14.3 14.5 14.6 13.0 12.8 12.8 12.4 12.5 8.1 13.4 16.6 13.2 12.2 9.1 14.7 14.0 14.2	58 48 75t 44 67t 40 45t 50 36 37 65 47 59t 66t 66 64 39t	Long 80 75 67 66 -	4 12 10 9 10 7 3 5 3 5 5 5 6 Blocks
, Torry, P. Chris, K. Jared (TE), K. Jared (TE), K. Jared (TE), Kenny, Kenny, Cooper, Kenny, Cooper, Tayon, Kenny, Todds, Robert, Parker, Park	94	1,372 1,331 1,188 1,189 796 589 689 683 698 671 634 473 1,002 869 1,219 PUNTING Yards 1,743 2,500 1,833	41.0 43.0 40.1 42.3 - 40.1 40.7 44.6 42.4	14.6 13.0 12.8 12.8 12.4 12.5 8.1 13.4 16.6 13.2 12.2 9.1 14.7 14.0 14.2	75t 44 67t 40 45t 50 36 47 59t 66t 66 64 39t	Long 80 75 67 66 -	10 9 10 7 3 5 3 5 5 5 5 6 Blocks
, Torry, P. Connie, Chris, Lared (TE), Lared (TE), K. Jared (TE), Kenny, Kenny, Kenny, Cooper, Kenny, Parker, P		1,331 1,188 1,189 796 589 689 683 698 671 634 473 1,002 869 1,219 PUNTING Yards 1,743 2,500 1,833	41.0 43.0 40.1 42.3 - 40.1 40.7 44.6 42.4	13.0 12.8 12.8 12.4 12.5 8.1 13.4 16.6 13.2 12.2 9.1 14.7 14.0 14.2	44 67t 40 45t 50 36 37 65 47 59t 66t 66 64 39t	Long 80 75 67 66 -	9 10 7 3 5 3 5 5 5 6 Blocks
, Torry, Yonnie, Chris, K, Jared (TE), K, Jared (TE), Kenny, Kenny, Kenny, Kenny, Robert		1,189 796 589 689 683 698 671 634 473 1,002 869 1,219 PUNTING Yards 1,743 2,500 1,833	41.0 43.0 40.1 42.3 - 40.1 40.7 44.6 42.4	12.8 12.4 12.5 8.1 13.4 16.6 13.2 12.2 9.1 14.7 14.0 14.2	40 45t 50 36 37 65 47 59t 66t 66 64 39t	Long 80 75 67 66 -	7 3 5 3 5 5 5 5 5 6 6 6 6 6 6 6 6 6 6 6 6
, Torry , y, Donnie , y, Donnie , ndola, Danny d, Brandon , Brandon , K, Jared (TE) , Jared (TE) , Kenny , Cooper , Cooper , Parker , Dos, Jack , Jack	64478551	796 589 689 683 698 671 634 473 1,002 869 1,219 PUNTING Yards - - - - - - 1,743 2,500 1,833	41.0 43.0 40.1 42.3 - 40.1 40.7 44.6 42.4	12.5 8.1 13.4 16.6 13.2 12.2 9.1 14.7 14.0 14.2	50 36 37 65 47 59t 66t 66 64 39t	Long 80 75 67 66	3 5 3 5 5 5 6 6 Blocks
rindola, Danny d, Brandon rins, Chris k, Jared (TE) k, Jared (TE) rin, Tavon k, Kenny rin, Cooper ring Parker	85 51 52 52 68 62 86 58 57 49 33 57 	689 683 698 671 634 473 1,002 869 1,219 PUNTING Yards - - - - - - - 1,743 2,500 1,833	41.0 43.0 40.1 42.3 - 40.1 40.7 44.6 42.4	8.1 13.4 16.6 13.2 12.2 9.1 14.7 14.0 14.2	36 37 65 47 59t 66t 66 64 39t	Long 80 75 67 66	3 5 3 5 5 6 6 Blocks
d, Brandon ens, Chris k, Jared (TE) k, Jared (TE) in, Tavon k, Kenny p, Cooper Dds, Robert Parker	515151525268628686	698 671 634 473 1,002 869 1,219 PUNTING Yards - - - - - - - 1,743 2,500 1,833	41.0 43.0 40.1 42.3 - 40.1 40.7 44.6 42.4	16.6 13.2 12.2 9.1 14.7 14.0 14.2	65 47 59t 66t 66 64 39t	Long 80 75 67 66	3 5 3 5 5 6 Blocks
k, Jared (TE)k, Jared (TE)k, Jared (TE)p, Tavon, Kennyp, Cooperpg. Cooper	51526862868689	671 634 473 1,002 869 1,219 PUNTING Yards - - - - - - - 1,743 2,500 1,833	41.0 43.0 40.1 42.3 - 40.1 40.7 44.6 42.4	13.2 12.2 9.1 14.7 14.0 14.2	47 59t 66t 66 64 39t	Long 80 75 67 66	53 55 56 Blocks
rer		473 1,002 869 1,219 PUNTING Yards 1,743 2,500 1,833	41.0 43.0 40.1 42.3 - 40.1 40.7 44.6 42.4	9.1 14.7 14.0 14.2	66t 66 64 39t	Long 80 75 67 66	Blocks
Renny Proposition Parker Pa		1,002 869 1,219 PUNTING Yards	41.0 43.0 40.1 42.3 - 40.1 40.7 44.6 42.4	14.7 14.0 14.2	66 64 39t	Long 80 75 67 66	Blocks
ver	86 86	1,219 PUNTING Yards 1,743 2,500 1,833	41.0 43.0 40.1 42.3 - 40.1 40.7 44.6 42.4	14.2 TB	39t	Long 80 75 67 66 -	Blocks
Parker		Yards 1,743 2,500 1,833	41.0 43.0 40.1 42.3 - 40.1 40.7 44.6 42.4		In 20 - - - - - - -	80 75 67 66 - 66	- - - -
Parker		- - - - - - 1,743 2,500 1,833	41.0 43.0 40.1 42.3 - 40.1 40.7 44.6 42.4		In 20 - - - - - - -	80 75 67 66 - 66	- - - -
Parker		2,500 1,833	40.1 42.3 40.1 40.7 44.6 42.4	- - - - - -	- - - - - -	75 67 66 - 66	- - - 0
obs, Jack pended Play/W.W. II z, Albie erfield, Bob erfield, Bob erfield, Bob		2,500 1,833	42.3 40.1 40.7 44.6 42.4	- - - -	- - - -	66 - 66	- - 0
z, Albie erfield, Bob erfield, Bob erfield, Bob erfield, Bob		2,500 1,833	40.1 40.7 44.6 42.4	- - -	- - -		0
erfield, Boberfield, Boberfield, Boberfield, Boberfield, Bob	39 59 43 49	2,500 1,833	40.7 44.6 42.4	- - -	- - -		
erfield, Bob erfield, Bob	59 43 49	2,500 1,833	42.4	-	-		Ō
erfield, Bob	43 49	1,833		_	_	65 86	0
erfield Bob		2.177	42.6	-	-	88	0
erfield, Boberfield, Bob	:)/	2,087	44.4 40.1	-	-	61 61	1 2
Brocklin, Norm	48	1,992	41.5	-	-	62	1
Brocklin, NormBrocklin, Norm		1,250 2,529	43.1 42.2	-	-	66 57	0
Brocklin, Norm	44	1,874	42.6	-	-	61	0
Brocklin, NormBrocklin, Norm		2,676 2,070	44.6 43.1	-	-	61 72	0
Brocklin, Norm	54	2,392	44.3	-	-	71	0
fner, Delfner, Del	48	2,018 2,004	41.2 41.8	-	-	62 66	1
fner, Del nueva, Danny	54	2,301 1,845	42.6 40.1	- 1	<u>-</u>	63 53	1
nueva, Danny	87	3,960	45.5	7	-	65	1
nueva, Danny nueva, Danny	81	3,678 3,616	45.4 44.1	0 5	-	68 58	0
ridge, Billy	42	1,619	38.5	3	-	55	1
ore, Jon ore, Jon		3,037 2,872	42.8 42.2	4 6	-	58 68	0 2
lstill, Pat	81	3,207	39.6	4	-	58	0
lstill, Pat Istill, Pat		3,259 2,618	40.7 39.1	9 6	-	60 53	0
Istill, Pat pple, Dave	70	2,896 2.344	41.4 44.2	6	-	60 70	0
pple, Dave	51	2,079	40.8	6	-	65	1
e, Mikeell, Duane		1,701 2,874	37.0 39.4	4 9	-	51 57	0
son, Rusty	77	3,006	39.0	6	16	61	0
ker, Glen ker, Glen	73 83	2,568 3,069	<i>35.2</i> 37.0	8 5	11 26	<i>56</i> 61	0 2
k, Ken	93	3,731	40.1	7	17	60	2
al, Frankal, Frank		3,004 3,735	39.5 42.0	5 3	15 19	65 67	1
ui, i i ui i	45	1,961	43.6	2	10	59	1
co, John		3,301 2,866	40.3 38.7	12 9	18 21	67 58	0
o, John o, John	87	3,761	43.2	6	32	67	1
ko, John ko, John ko, John kher, Dale	97	3,740 3,140	38.6 41.3	5 4	19	57 62	0
to, John to, John to, John ther, Dale ther, Dale		1,424	39.6	1	13	54	0
to, John	76 36	0.004		2	8	54 58	1
to, John	76 36 73	2,834 2,663	39.2			52	0
	o, John o, John ner, Dale	0, John 45 10, John 82 10, John 74 10, John 87 10, John 97 10, John 76 10, John 36 10, John 36 11, John 36 12, John 36	n, John 82 3,301 n, John 74 2,866 ner, Dale 87 3,761 ner, Dale 97 3,740 ner, Dale 76 3,140 ner, Dale 36 1,424 ner, Dale 73 2,834	n, John 82 3,301 40.3 n, John 74 2,866 38.7 ner, Dale 87 3,761 43.2 ner, Dale 97 3,740 38.6 ner, Dale 76 3,140 41.3 ner, Dale 36 1,424 39.6 ner, Dale 73 2,834 38.8	a), John 82 3,301 40.3 12 b), John 74 2,866 38.7 9 b), er, Dale 87 3,761 43.2 6 b), er, Dale 97 3,740 38.6 5 b), er, Dale 76 3,140 41.3 4 b), er, Dale 36 1,424 39.6 1 b), er, Dale 73 2,834 38.8 7 b), Keith 68 2,663 39.2 2	b, John 82 3,301 40.3 12 18 c, John 74 2,866 38.7 9 21 c, John 87 3,761 43.2 6 32 c, Dale 97 3,740 38.6 5 26 c, Dale 76 3,140 41.3 4 19 c, Dale 36 1,424 39.6 1 13 c, Dale 73 2,834 38.8 7 15	a), John 82 3,301 40.3 12 18 67 b), John 74 2,866 38.7 9 21 58 b), John 74 2,866 38.7 9 21 58 b), John 87 3,761 43.2 6 32 67 b), Her, Dale 97 3,740 38.6 5 26 57 b), Her, Dale 76 3,140 41.3 4 19 62 b), Her, Dale 36 1,424 39.6 1 13 54 b), Her, Dale 73 2,834 38.8 7 15 54 b), Keith 68 2,663 39.2 2 8 58

Year	Player	No.	Yards	Avg.	ТВ	In 20	Long	Blocks
1993	Landeta, Sean		1,825	43.5	7	7	66	0
1994	Landeta, Sean	78	3,494	44.8	9	23	62	0
1995	Landeta, Sean	83	3,679	44.3	12	23	63	0
1996	Landeta, Sean	78	3,491	44.8	9	23	70	0
1997	Horan, Mike		2,272	42.9	4	10	60	0
1998	Tuten, Rick		4,202	44.2	10	16	64	0
1999	Tuten, Rick		1,359	42.5	7	9	70	0
2000	Baker, John		1,736	40.4	5	13	59	1
2001	Baker, John		1,809	42.1	7	9	58	0
2002	Berger, Mitch		3,020	41.9	10	26	64	0
2003	Landeta, Sean		2,525	42.8	5	14	57	0
2004	Landeta, Sean		1,733	43.3	3	9	63	0
2005	Barker, Bryan		2,137	42.7	4	13	63	0
2006	Turk, Matt		3,132	45.4	7	26	74	1
2007	Jones, Donnie		3,684	47.2	9	18	80	0
2008	Jones, Donnie		4,100	50.0	7	20	68	0
2009	Jones, Donnie		4,212	46.8	10	34	63	0
2010	Jones, Donnie		4,276	45.5	4	20	63	0
2011	Jones, Donnie		4,652	44.3	9	29	65	1
2012	Hekker, Johnny		3,756	45.8 46.3	4	22	68 64	0
2013	Hekker, Johnny		3,609 3,734	46.3	4 5	19	64	0
2014	Hekker, Johnny		3,721	46.5	5 5	33	61 69	1
2015 2016	Hekker, Johnny		4,601 4,680	47.8 47.6	5 4	41 51	68 70	0
2010	Hekker, Johnny		4,660 3,113	47.6 47.9	1	30	78 70	0
2017	Hekker, Johnny Hekker, Johnny		1,992	46.3	2	21	68	0
2010	Hekker, Johnny	43	1,992	40.5		21	00	
(5)			FIELD GOAL	S				
Year	Player		Δtt		Made	Pct.		Long
1937	Snyder, Bob			'	1	1.000		30
1938	Peterson, Nelson				2	1.000		18
1939	Davis, Corby				1	.500		27
1940	Adams, Chet		_		1	.200		29
1941	Adams, Chet		_		1	.500		40
1942	Adams, Chet				3	.500		46
1943	Suspended Play/W.W. II				-	-		-
1944	Zontini, Louis		6		3	.500		39
1945	Waterfield, Bob		3		1	.333		28
1946	Waterfield, Bob				6	.545		37
1947	Waterfield, Bob		16		7	.437		45
1948	Waterfield, Bob		11		6	.545		47
1949	Waterfield, Bob		17		9	.529		42
1950	Waterfield, Bob		14		7	.500		46
1951	Waterfield, Bob				13	.565		47
1952	Waterfield, Bob				11	.579		45
1953	Agajanian, Ben				10	.434		47
1954	Agajanian, Ben				13	.520		41
1955	Richter, Les				10	.667		41
1956	Richter, Les				8	.533		32
1957	Cothren, Paige				11	.579		44
1958	Cothren, Paige				14	.560		43
1959 <i>1960</i>	Michaels, LouVillanueva, Danny				8 12	.470 .631		40 36
1961	Villanueva, Danny				13	.481		38
1962	Villanueva, Danny				10	.500		51
1963	Villanueva, Danny				9	.529		47
1964	Gossett, Bruce				18	.750		44
1965	Gossett, Bruce				15	.577		49
1966	Gossett, Bruce				28	.571		48
1967	Gossett, Bruce				20	.465		47
1968	Gossett, Bruce				17	.548		37
1969	Gossett, Bruce				22	.647		44
1970	Ray, David		29		45	.644		46
1971	Ray, David				18	.620		49
1972	Ray, David				24	.585		45
1973	Ray, David		47		30	.638		49
1974	Ray, David				25	.806		48
1975	Dempsey, Tom		26		21	.808		51
1976	Dempsey, Tom		26		17	.654		49
1977	Septien, Rafael				18	.600		45
1978	Corral, Frank				29	.674		48
1979	Corral Frank				13	.520		49 47
1980	Corral, Frank				16	.533		47
1981	Corral, Frank				17	.654		44
1982	Lansford, Mike				9	.600		39 41
1983 1984	Nelson, Chuck				5 25	.455 758		<i>41</i> 50
1984 1985	Lansford, MikeLansford, Mike				25 22	.758 .759		50 52
1900	Lansiora, wire		∠ฮ		44	.138		52

1986	Lansford, Mike		iviac 17		.708	Long 50
1987	Lansford, Mike		17		.810	48
1988	Lansford, Mike		24		.750	49
1989	Lansford, Mike		23		.767	48
1990	Lansford, Mike		15)	.625	46
1991	Zendejas, Tony		17	,	1.000	50
1992	Zendejas, Tony		15	,	.750	49
1993	Zendejas, Tony	23	16		.696	54
1994	Zendejas, Tony		18		.783	47
1995	Biasucci, Dean	12	9		.750	51
1996	Lohmiller, Chip		21		.840	50
1997	Wilkins, Jeff		25		.675	52
1998	Wilkins, Jeff		20		.769	57
1999	Wilkins, Jeff		20		.714	51
2000	Wilkins, Jeff		17		1.000	51
2001	Wilkins, Jeff		23		.793	54
2002	Wilkins, Jeff		19		.760	47 52
2003	Wilkins, Jeff		39 19		.929 .792	53 53
2004 2005	Wilkins, Jeff		27		.792 .871	53 53
2005	Wilkins, JeffWilkins, Jeff		32		.864	53 53
2007	Wilkins, Jeff		24		.750	53 53
2007	Brown, Josh		31		.861	54
2009	Brown, Josh		19		.792	54
2010	Brown, Josh		33		.846	53
2010	Brown, Josh		21		.750	49
2012	Zuerlein, Greg	31	23		.741	60
2013	Zuerlein, Greg		26		.929	50
2014	Zuerlein, Greg		24		.800	56
2015	Zuerlein, Greg		20		.667	61
2016	Zuerlein, Greg		19		.864	54
2017	Zuerlein, Greg		38		.950	56
2018	Zuerlein, Greg		27		.871	51
		SCORING	G			
Year	Player Rushing TDs	Receiving TDs	Return TDs	PAT	FG	Points
1937	Drake, Johnny (Zero)3	2	0	0-0	0-0	30
1938	Benton, Jim1	5	Ŏ	0-0	0-0	36
		0	U	0-0	7.7	
		0	0	0-0	0-0	54
1939	Drake, Johnny (Zero)9	0	0	0-0 2-2	0-0 0-0	54 56
1939 1940	Drake, Johnny (Zero)9 Drake, Johnny (Zero)9	0 0 4	0 0 0	2-2	0-0	56
1939 1940 1941	Drake, Johnny (Zero)9 Drake, Johnny (Zero)9 Hickey, Howard (Red)0	•	Ö	7.7	0-0 0-0	56 24
1939 1940	Drake, Johnny (Zero)	0 4	0	2-2 0-0	0-0	56
1939 1940 1941 1942	Drake, Johnny (Zero)	0 4	0	2-2 0-0	0-0 0-0	56 24
1939 1940 1941 1942 1943	Drake, Johnny (Zero)	0 4	0	2-2 0-0 0-0 -	0-0 0-0 0-0 -	56 24 30
1939 1940 1941 1942 1943 1944	Drake, Johnny (Zero)	0 4 3 - 1	0	2-2 0-0 0-0 - 14-16	0-0 0-0 0-0 0-0 - 3-6	56 24 30 - 47
1939 1940 1941 1942 1943 1944 1945	Drake, Johnny (Zero)	0 4 3 - 1	0	2-2 0-0 0-0 - 14-16 31-34	0-0 0-0 0-0 0-0 - 3-6 1-3	56 24 30 - 47 64
1939 1940 1941 1942 1943 1944 1945 1946 1947 1948	Drake, Johnny (Zero) 9 Drake, Johnny (Zero) 9 Hickey, Howard (Red) 0 Magnani, Dante 2 Suspended Play/W.W. II - Zontini, Lou 3 Waterfield, Bob 5 Waterfield, Bob 1 Waterfield, Bob 1 Waterfield, Bob 0	0 4 3 - 1 0 0 0	0 0 0 - 0 0 0	2-2 0-0 0-0 14-16 31-34 37-37 27-30 38-44	0-0 0-0 0-0 - 3-6 1-3 6-11 7-16 6-11	56 24 30 47 64 61 54 56
1939 1940 1941 1942 1943 1944 1945 1946 1947 1948 1949	Drake, Johnny (Zero) 9 Drake, Johnny (Zero) 9 Hickey, Howard (Red) 0 Magnani, Dante 2 Suspended Play/W.W. II - Zontini, Lou 3 Waterfield, Bob 5 Waterfield, Bob 1 Waterfield, Bob 1 Waterfield, Bob 0 Waterfield, Bob 1 Waterfield, Bob 1	0 4 3 - 1 0 0 0 0	0 0 0 0 0 0 0	2-2 0-0 0-0 14-16 31-34 37-37 27-30 38-44 43-46	0-0 0-0 0-0 - 3-6 1-3 6-11 7-16 6-11 9-17	56 24 30 - 47 64 61 54 56 77
1939 1940 1941 1942 1943 1944 1945 1946 1947 1948 1949 1950	Drake, Johnny (Zero) 9 Drake, Johnny (Zero) 9 Hickey, Howard (Red) 0 Magnani, Dante 2 Suspended Play/W.W. II - Zontini, Lou 3 Waterfield, Bob 5 Waterfield, Bob 1 Waterfield, Bob 1 Waterfield, Bob 0 Waterfield, Bob 1	0 4 3 - 1 0 0 0 0	0 0 0 0 0 0 0 0	2-2 0-0 0-0 14-16 31-34 37-37 27-30 38-44 43-46 54-58	0-0 0-0 0-0 - 3-6 1-3 6-11 7-16 6-11 9-17 7-14	56 24 30 47 64 61 54 56 77 91
1939 1940 1941 1942 1943 1944 1945 1946 1947 1948 1949 1950 1951	Drake, Johnny (Zero) 9 Drake, Johnny (Zero) 9 Hickey, Howard (Red) 0 Magnani, Dante 2 Suspended Play/W.W. II - Zontini, Lou 3 Waterfield, Bob 5 Waterfield, Bob 1 Waterfield, Bob 1 Waterfield, Bob 0 Waterfield, Bob 1 Waterfield, Bob 1 Waterfield, Bob 1 Hirsch, Elroy (WR-RB) 0	0 4 3 1 0 0 0 0 0 0	0 0 0 0 0 0 0 0	2-2 0-0 0-0 14-16 31-34 37-37 27-30 38-44 43-46 54-58 0-0	0-0 0-0 0-0 - 3-6 1-3 6-11 7-16 6-11 9-17 7-14 0-0	56 24 30 47 64 61 54 56 77 91
1939 1940 1941 1942 1943 1944 1945 1946 1947 1948 1949 1950 1951 1952	Drake, Johnny (Zero) 9 Drake, Johnny (Zero) 9 Hickey, Howard (Red) 0 Magnani, Dante 2 Suspended Play/W.W. II - Zontini, Lou 3 Waterfield, Bob 5 Waterfield, Bob 1 Waterfield, Bob 1 Waterfield, Bob 1 Waterfield, Bob 1 Hirsch, Elroy (WR-RB) 0 Waterfield, Bob 1 Hirsch, Elroy (WR-RB) 0 Waterfield, Bob 1	0 4 3 - 1 0 0 0 0 0 0 0	0 0 0 0 0 0 0 0	2-2 0-0 0-0 14-16 31-34 37-37 27-30 38-44 43-46 54-58 0-0 44-45	0-0 0-0 0-0 - 3-6 1-3 6-11 7-16 6-11 9-17 7-14 0-0 11-19	56 24 30 47 64 61 54 56 77 91 102 83
1939 1940 1941 1942 1943 1944 1945 1946 1947 1948 1949 1950 1951 1952 1953	Drake, Johnny (Zero) 9 Drake, Johnny (Zero) 9 Hickey, Howard (Red) 0 Magnani, Dante 2 Suspended Play/W.W. II - Zontini, Lou 3 Waterfield, Bob 5 Waterfield, Bob 1 Waterfield, Bob 1 Waterfield, Bob 1 Waterfield, Bob 1 Hirsch, Elroy (WR-RB) 0 Waterfield, Bob 1 Agajanian, Ben 0	0 4 3 - 1 0 0 0 0 0 0 17 0	0 0 0 0 0 0 0 0	2-2 0-0 0-0 14-16 31-34 37-37 27-30 38-44 43-46 54-58 0-0 44-45 36-37	0-0 0-0 0-0 - 3-6 1-3 6-11 7-16 6-11 9-17 7-14 0-0 11-19 10-23	56 24 30 47 64 61 54 56 77 91 102 83 66
1939 1940 1941 1942 1943 1944 1945 1946 1947 1948 1949 1950 1951 1952 1953 1954	Drake, Johnny (Zero) 9 Drake, Johnny (Zero) 9 Hickey, Howard (Red) 0 Magnani, Dante 2 Suspended Play/W.W. II - Zontini, Lou 3 Waterfield, Bob 5 Waterfield, Bob 1 Waterfield, Bob 1 Waterfield, Bob 1 Waterfield, Bob 1 Hirsch, Elroy (WR-RB) 0 Waterfield, Bob 1 Agajanian, Ben 0 Towler, Dan (RB) 11	0 4 3 - 1 0 0 0 0 0 0 0 0 0	0 0 0 0 0 0 0 0 0	2-2 0-0 0-0 14-16 31-34 37-37 27-30 38-44 43-46 54-58 0-0 44-45 36-37 0-0	0-0 0-0 0-0 0-0 - 3-6 1-3 6-11 7-16 6-11 9-17 7-14 0-0 11-19 10-23 0-0	56 24 30 47 64 61 54 56 77 91 102 83 66 66
1939 1940 1941 1942 1943 1944 1945 1946 1947 1948 1949 1950 1951 1952 1953 1954 1955	Drake, Johnny (Zero) 9 Drake, Johnny (Zero) 9 Hickey, Howard (Red) 0 Magnani, Dante 2 Suspended Play/W.W. II - Zontini, Lou 3 Waterfield, Bob 5 Waterfield, Bob 1 Waterfield, Bob 1 Waterfield, Bob 1 Waterfield, Bob 1 Hirsch, Elroy (WR-RB) 0 Waterfield, Bob 1 Agajanian, Ben 0 Towler, Dan (RB) 11 Richter, Les 0	0 4 3 - 1 0 0 0 0 0 0 0 17 0 0 0	0 0 0 0 0 0 0 0 0	2-2 0-0 0-0 14-16 31-34 37-37 27-30 38-44 43-46 54-58 0-0 44-45 36-37 0-0 30-31	0-0 0-0 0-0 0-0 - 3-6 1-3 6-11 7-16 6-11 9-17 7-14 0-0 11-19 10-23 0-0 13-22	56 24 30 47 64 61 54 56 77 91 102 83 66 66 69
1939 1940 1941 1942 1943 1944 1945 1946 1947 1948 1950 1951 1952 1953 1954 1955 1956	Drake, Johnny (Zero) 9 Drake, Johnny (Zero) 9 Hickey, Howard (Red) 0 Magnani, Dante 2 Suspended Play/W.W. II - Zontini, Lou 3 Waterfield, Bob 5 Waterfield, Bob 1 Waterfield, Bob 1 Waterfield, Bob 1 Waterfield, Bob 1 Hirsch, Elroy (WR-RB) 0 Waterfield, Bob 1 Agajanian, Ben 0 Towler, Dan (RB) 11 Richter, Les 0 Richter, Les 0	0 4 3 - 1 0 0 0 0 0 0 0 0 0 0 0 0 0 0	0 0 0 0 0 0 0 0 0 0	2-2 0-0 0-0 14-16 31-34 37-37 27-30 38-44 43-46 54-58 0-0 44-45 36-37 0-0 30-31 36-38	0-0 0-0 0-0 0-0 - 3-6 1-3 6-11 7-16 6-11 9-17 7-14 0-0 11-19 10-23 0-0 13-22 8-15	56 24 30 47 64 61 54 56 77 91 102 83 66 66 69 60
1939 1940 1941 1942 1943 1944 1945 1946 1947 1948 1949 1950 1951 1952 1953 1954 1955 1956 1957	Drake, Johnny (Zero) 9 Drake, Johnny (Zero) 9 Hickey, Howard (Red) 0 Magnani, Dante 2 Suspended Play/W.W. II - Zontini, Lou 3 Waterfield, Bob 5 Waterfield, Bob 1 Waterfield, Bob 1 Waterfield, Bob 1 Waterfield, Bob 1 Hirsch, Elroy (WR-RB) 0 Waterfield, Bob 1 Agajanian, Ben 0 Towler, Dan (RB) 11 Richter, Les 0 Richter, Les 0 Cothren, Paige 0	0 4 3 1 0 0 0 0 0 0 0 17 0 0 0 0	0 0 0 0 0 0 0 0 0 0	2-2 0-0 0-0 14-16 31-34 37-37 27-30 38-44 43-46 54-58 0-0 44-45 36-37 0-0 30-31 36-38 38-39	0-0 0-0 0-0 0-0 - 3-6 1-3 6-11 7-16 6-11 9-17 7-14 0-0 11-19 10-23 0-0 13-22 8-15 11-19	56 24 30 47 64 61 54 56 77 91 102 83 66 66 69 60 71
1939 1940 1941 1942 1943 1944 1945 1946 1947 1948 1950 1951 1952 1953 1954 1955 1956 1957 1958	Drake, Johnny (Zero) .9 Drake, Johnny (Zero) .9 Hickey, Howard (Red) .0 Magnani, Dante .2 Suspended Play/W.W. II - Zontini, Lou .3 Waterfield, Bob .5 Waterfield, Bob .1 Waterfield, Bob .0 Waterfield, Bob .1 Waterfield, Bob .1 Hirsch, Elroy (WR-RB) .0 Waterfield, Bob .1 Agajanian, Ben .0 Towler, Dan (RB) .1 Richter, Les .0 Richter, Les .0 Cothren, Paige .0 Cothren, Paige .0	0 4 3 1 0 0 0 0 0 0 0 0 0 0 0 0 0 0	0 0 0 0 0 0 0 0 0 0 0	2-2 0-0 0-0 14-16 31-34 37-37 27-30 38-44 43-46 54-58 0-0 44-45 36-37 0-0 30-31 36-38 38-39 42-43	0-0 0-0 0-0 0-0 - 3-6 1-3 6-11 7-16 6-11 9-17 7-14 0-0 11-19 10-23 0-0 13-22 8-15 11-19 14-25	56 24 30 47 64 61 54 56 77 91 102 83 66 66 69 60 71 84
1939 1940 1941 1942 1943 1944 1945 1946 1947 1948 1950 1951 1952 1953 1954 1955 1956 1956 1958 1959	Drake, Johnny (Zero) 9 Drake, Johnny (Zero) 9 Hickey, Howard (Red) 0 Magnani, Dante 2 Suspended Play/W.W. II - Zontini, Lou 3 Waterfield, Bob 5 Waterfield, Bob 1 Waterfield, Bob 1 Waterfield, Bob 1 Waterfield, Bob 1 Hirsch, Elroy (WR-RB) 0 Waterfield, Bob 1 Agajanian, Ben 0 Towler, Dan (RB) 11 Richter, Les 0 Richter, Les 0 Cothren, Paige 0 Cothren, Paige 0 Shofner, Del (WR) 0	0 4 3 - 1 0 0 0 0 0 0 0 0 0 0 0 0 0 0 0 0 0 0	0 0 0 0 0 0 0 0 0 0 0 0 0 0 0 0 0	2-2 0-0 0-0 14-16 31-34 37-37 27-30 38-44 43-46 54-58 0-0 44-45 36-37 0-0 30-31 36-38 38-39 42-43 0-0	0-0 0-0 0-0 0-0 - 3-6 1-3 6-11 7-16 6-11 9-17 7-14 0-0 11-19 10-23 0-0 13-22 8-15 11-19 14-25 0-0	56 24 30 47 64 61 54 56 77 91 102 83 66 69 60 71 84 42
1939 1940 1941 1942 1943 1944 1945 1946 1947 1948 1950 1951 1952 1953 1954 1955 1956 1957 1958 1959 1960	Drake, Johnny (Zero) 9 Drake, Johnny (Zero) 9 Hickey, Howard (Red) 0 Magnani, Dante 2 Suspended Play/W.W. II - Zontini, Lou 3 Waterfield, Bob 5 Waterfield, Bob 1 Waterfield, Bob 1 Waterfield, Bob 1 Waterfield, Bob 1 Hirsch, Elroy (WR-RB) 0 Waterfield, Bob 1 Agajanian, Ben 0 Towler, Dan (RB) 11 Richter, Les 0 Richter, Les 0 Cothren, Paige 0 Cothren, Paige 0 Shofner, Del (WR) 0 Villanueva, Danny 0	0 4 3 1 0 0 0 0 0 0 0 0 0 0 0 0 0 0 0 0 0 0	0 0 0 0 0 0 0 0 0 0 0 0 0 0 0 0 0 0 0	2-2 0-0 0-0 14-16 31-34 37-37 27-30 38-44 43-46 54-58 0-0 44-45 36-37 0-0 30-31 36-38 38-39 42-43 0-0 28-28	0-0 0-0 0-0 0-0 - 3-6 1-3 6-11 7-16 6-11 9-17 7-14 0-0 11-19 10-23 0-0 13-22 8-15 11-19 14-25 0-0 12-19	56 24 30 47 64 61 54 56 77 91 102 83 66 66 69 60 71 84 42 64
1939 1940 1941 1942 1943 1944 1945 1946 1947 1948 1950 1951 1952 1953 1954 1955 1956 1957 1958 1959 1960 1961	Drake, Johnny (Zero) 9 Drake, Johnny (Zero) 9 Hickey, Howard (Red) 0 Magnani, Dante 2 Suspended Play/W.W. II - Zontini, Lou 3 Waterfield, Bob 5 Waterfield, Bob 1 Waterfield, Bob 1 Waterfield, Bob 1 Hirsch, Elroy (WR-RB) 0 Waterfield, Bob 1 Hirsch, Elroy (WR-RB) 0 Owaterfield, Bob 1 Agajanian, Ben 0 Towler, Dan (RB) 11 Richter, Les 0 Richter, Les 0 Cothren, Paige 0 Cothren, Paige 0 Shofner, Del (WR) 0 Villanueva, Danny 0 Villanueva, Danny 0	0 4 3 1 0 0 0 0 0 0 0 0 0 0 0 0 0 0 0 0 0 0	000000000000000000000000000000000000000	2-2 0-0 0-0 14-16 31-34 37-37 27-30 38-44 43-46 54-58 0-0 44-45 36-37 0-0 30-31 36-38 38-39 42-43 0-0 28-28 32-32	0-0 0-0 0-0 0-0 - 3-6 1-3 6-11 7-16 6-11 9-17 7-14 0-0 11-19 10-23 0-0 13-22 8-15 11-19 14-25 0-0 12-19 13-27	56 24 30 47 64 61 54 56 77 91 102 83 66 66 69 60 71 84 42 64 71
1939 1940 1941 1942 1943 1944 1945 1946 1947 1948 1950 1951 1952 1953 1954 1955 1956 1957 1958 1959 1960 1961 1962	Drake, Johnny (Zero) 9 Drake, Johnny (Zero) 9 Hickey, Howard (Red) 0 Magnani, Dante 2 Suspended Play/W.W. II - Zontini, Lou 3 Waterfield, Bob 5 Waterfield, Bob 1 Waterfield, Bob 1 Waterfield, Bob 1 Hirsch, Elroy (WR-RB) 0 Waterfield, Bob 1 Hirsch, Elroy (WR-RB) 0 Owaterfield, Bob 1 Agajanian, Ben 0 Towler, Dan (RB) 11 Richter, Les 0 Richter, Les 0 Cothren, Paige 0 Cothren, Paige 0 Shofner, Del (WR) 0 Villanueva, Danny 0 Villanueva, Danny 0 Villanueva, Danny 0	0 4 3 1 0 0 0 0 0 17 0 0 0 0 0 0 0 0		2-2 0-0 0-0 14-16 31-34 37-37 27-30 38-44 43-46 54-58 0-0 44-45 36-37 0-0 30-31 36-38 38-39 42-43 0-0 28-28 32-32 26-27	0-0 0-0 0-0 0-0 - 3-6 1-3 6-11 7-16 6-11 9-17 7-14 0-0 11-19 10-23 0-0 13-22 8-15 11-19 14-25 0-0 12-19 13-27 10-20	56 24 30 47 64 61 54 56 77 91 102 83 66 66 69 60 71 84 42 64 71 56
1939 1940 1941 1942 1943 1944 1945 1946 1947 1948 1949 1950 1951 1952 1953 1954 1955 1956 1957 1958 1959 1960 1961 1962 1963	Drake, Johnny (Zero) 9 Drake, Johnny (Zero) 9 Hickey, Howard (Red) 0 Magnani, Dante 2 Suspended Play/W.W. II - Zontini, Lou 3 Waterfield, Bob 5 Waterfield, Bob 1 Waterfield, Bob 1 Waterfield, Bob 1 Waterfield, Bob 1 Hirsch, Elroy (WR-RB) 0 Waterfield, Bob 1 Agajanian, Ben 0 Towler, Dan (RB) 11 Richter, Les 0 Cothren, Paige 0 Cothren, Paige 0 Cothren, Del (WR) 0 Villanueva, Danny 0 Villanueva, Danny 0 Villanueva, Danny 0 Villanueva, Danny 0	0 4 3 1 0 0 0 0 0 17 0 0 0 0 0 0 0 0 0 0 0 0		2-2 0-0 0-0 14-16 31-34 37-37 27-30 38-44 43-46 54-58 0-0 44-45 36-37 0-0 30-31 36-38 38-39 42-43 0-0 28-28 32-32 26-27 25-26	0-0 0-0 0-0 0-0 - 3-6 1-3 6-11 7-16 6-11 9-17 7-14 0-0 11-19 10-23 0-0 13-22 8-15 11-19 14-25 0-0 12-19 13-27 10-20 9-17	56 24 30 47 64 61 54 56 77 91 102 83 66 66 69 60 71 84 42 64 71 56 52
1939 1940 1941 1942 1943 1944 1945 1946 1947 1948 1949 1950 1951 1952 1953 1954 1955 1956 1957 1958 1959 1960 1961 1962 1963 1964	Drake, Johnny (Zero) 9 Drake, Johnny (Zero) 9 Hickey, Howard (Red) 0 Magnani, Dante 2 Suspended Play/W.W. II - Zontini, Lou 3 Waterfield, Bob 5 Waterfield, Bob 1 Waterfield, Bob 1 Waterfield, Bob 1 Waterfield, Bob 1 Hirsch, Elroy (WR-RB) 0 Waterfield, Bob 1 Agajanian, Ben 0 Towler, Dan (RB) 11 Richter, Les 0 Cothren, Paige 0 Cothren, Paige 0 Cothren, Del (WR) 0 Villanueva, Danny 0 Ossett, Bruce 0	0 4 3 1 0 0 0 0 0 0 17 0 0 0 0 0 0 0 0 0 0 0		2-2 0-0 0-0 14-16 31-34 37-37 27-30 38-44 43-46 54-58 0-0 44-45 36-37 0-0 30-31 36-38 38-39 42-43 0-0 28-28 32-32 26-27 25-26 31-32	0-0 0-0 0-0 0-0 0-0 - 3-6 1-3 6-11 7-16 6-11 9-17 7-14 0-0 11-19 10-23 0-0 13-22 8-15 11-19 14-25 0-0 12-19 13-27 10-20 9-17 18-24	56 24 30 47 64 61 54 56 77 91 102 83 66 66 69 60 71 84 42 64 71 56 52 85
1939 1940 1941 1942 1943 1944 1945 1946 1947 1948 1949 1950 1951 1952 1953 1954 1955 1956 1957 1958 1959 1960 1961 1962 1963 1964 1965	Drake, Johnny (Zero) 9 Drake, Johnny (Zero) 9 Hickey, Howard (Red) 0 Magnani, Dante 2 Suspended Play/W.W. II - Zontini, Lou 3 Waterfield, Bob 5 Waterfield, Bob 1 Waterfield, Bob 1 Waterfield, Bob 1 Waterfield, Bob 1 Hirsch, Elroy (WR-RB) 0 Waterfield, Bob 1 Agajanian, Ben 0 Towler, Dan (RB) 11 Richter, Les 0 Cothren, Paige 0 Cothren, Paige 0 Cothren, Paige 0 Cothren, Paige 0 Villanueva, Danny 0 Ogossett, Bruce 0 Gossett, Bruce 0	0 4 3 1 0 0 0 0 0 0 17 0 0 0 0 0 0 0 0 0 0 0		2-2 0-0 0-0 14-16 31-34 37-37 27-30 38-44 43-46 54-58 0-0 44-45 36-37 0-0 30-31 36-38 38-39 42-43 0-0 28-28 32-32 26-27 25-26 31-32 30-32	0-0 0-0 0-0 0-0 - 3-6 1-3 6-11 7-16 6-11 9-17 7-14 0-0 11-19 10-23 0-0 13-22 8-15 11-19 14-25 0-0 12-19 13-27 10-20 9-17 18-24 15-26	56 24 30 47 64 61 54 56 77 91 102 83 66 66 69 60 71 84 42 64 71 56 75 85 75
1939 1940 1941 1942 1943 1944 1945 1946 1947 1948 1950 1951 1952 1953 1954 1955 1956 1957 1958 1959 1960 1961 1962 1963 1964 1965 1966	Drake, Johnny (Zero) 9 Drake, Johnny (Zero) 9 Hickey, Howard (Red) 0 Magnani, Dante 2 Suspended Play/W.W. II - Zontini, Lou 3 Waterfield, Bob 5 Waterfield, Bob 1 Waterfield, Bob 1 Waterfield, Bob 1 Hirsch, Elroy (WR-RB) 0 Waterfield, Bob 1 Hirsch, Elroy (WR-RB) 0 Waterfield, Bob 1 Agajanian, Ben 0 Towler, Dan (RB) 11 Richter, Les 0 Richter, Les 0 Cothren, Paige 0 Cothren, Paige 0 Shofner, Del (WR) 0 Villanueva, Danny 0 Villanueva, Danny 0 Villanueva, Danny 0 Ossett, Bruce 0 Gossett, Bruce 0 Gossett, Bruce 0	0 4 3 1 0 0 0 0 0 0 17 0 0 0 0 0 0 0 0 0 0 0		2-2 0-0 0-0 14-16 31-34 37-37 27-30 38-44 43-46 54-58 0-0 44-45 36-37 0-0 30-31 36-38 38-39 42-43 0-0 28-28 32-32 26-27 25-26 31-32 30-32 29-29	0-0 0-0 0-0 0-0 - 3-6 1-3 6-11 7-16 6-11 9-17 7-14 0-0 11-19 10-23 0-0 13-22 8-15 11-19 14-25 0-0 12-19 13-27 10-20 9-17 18-24 15-26 28-49	56 24 30 47 64 61 54 56 77 91 102 83 66 66 69 60 71 84 42 64 71 56 75 113
1939 1940 1941 1942 1943 1944 1945 1946 1947 1948 1949 1950 1951 1952 1953 1954 1955 1956 1957 1958 1959 1960 1961 1962 1963 1964 1965 1966 1967	Drake, Johnny (Zero) 9 Drake, Johnny (Zero) 9 Hickey, Howard (Red) 0 Magnani, Dante 2 Suspended Play/W.W. II - Zontini, Lou 3 Waterfield, Bob 5 Waterfield, Bob 1 Waterfield, Bob 1 Waterfield, Bob 1 Waterfield, Bob 1 Hirsch, Elroy (WR-RB) 0 Waterfield, Bob 1 Agajanian, Ben 0 Towler, Dan (RB) 11 Richter, Les 0 Cothren, Paige 0 Cothren, Paige 0 Cothren, Paige 0 Shofner, Del (WR) 0 Villanueva, Danny 0 Villanueva, Danny 0 Villanueva, Danny 0 Ossett, Bruce 0 Gossett, Bruce 0 Gossett, Bruce 0 Gossett, Bruce 0	0 4 3 1 0 0 0 0 0 0 0 0 0 0 0 0 0 0 0 0 0 0		2-2 0-0 0-0 14-16 31-34 37-37 27-30 38-44 43-46 54-58 0-0 44-45 36-37 0-0 30-31 36-38 38-39 42-43 0-0 28-28 32-32 26-27 25-26 31-32 30-32 29-29 48-48	0-0 0-0 0-0 0-0 - 3-6 1-3 6-11 7-16 6-11 9-17 7-14 0-0 11-19 10-23 0-0 13-22 8-15 11-19 14-25 0-0 12-19 13-27 10-20 9-17 18-24 15-26 28-49 20-43	56 24 30 47 64 61 54 56 77 91 102 83 66 66 69 60 71 84 42 64 71 56 75 113 108
1939 1940 1941 1942 1943 1944 1945 1946 1947 1948 1950 1951 1952 1953 1954 1955 1956 1957 1958 1960 1961 1962 1963 1964 1965 1966 1967 1968	Drake, Johnny (Zero) 9 Drake, Johnny (Zero) 9 Hickey, Howard (Red) 0 Magnani, Dante 2 Suspended Play/W.W. II - Zontini, Lou 3 Waterfield, Bob 5 Waterfield, Bob 1 Waterfield, Bob 1 Waterfield, Bob 1 Hirsch, Elroy (WR-RB) 0 Waterfield, Bob 1 Hirsch, Elroy (WR-RB) 0 Owaterfield, Bob 1 Agajanian, Ben 0 Towler, Dan (RB) 11 Richter, Les 0 Cothren, Paige 0 Cothren, Paige 0 Cothren, Paige 0 Cothren, Del (WR) 0 Villanueva, Danny 0 Villanueva, Danny 0 Villanueva, Danny 0 Ossett, Bruce 0 Gossett, Bruce 0 Gossett, Bruce 0 Gossett, Bruce 0 Gosset	0 4 3 1 0 0 0 0 0 0 0 0 0 0 0 0 0 0 0 0 0 0		2-2 0-0 0-0 14-16 31-34 37-37 27-30 38-44 43-46 54-58 0-0 44-45 36-37 0-0 30-31 36-38 38-39 42-43 0-0 28-28 32-32 26-27 25-26 31-32 30-32 29-29 48-48 37-37	0-0 0-0 0-0 0-0 - 3-6 1-3 6-11 7-16 6-11 9-17 7-14 0-0 11-19 10-23 0-0 13-22 8-15 11-19 14-25 0-0 12-19 13-27 10-20 9-17 18-24 15-26 28-49 20-43 17-31	56 24 30 47 64 61 54 56 77 91 102 83 66 69 60 71 84 42 64 71 56 52 85 75 113 108 88
1939 1940 1941 1942 1943 1944 1945 1946 1947 1948 1950 1951 1952 1953 1954 1955 1956 1957 1960 1961 1962 1963 1964 1965 1966 1967 1968 1969	Drake, Johnny (Zero) 9 Drake, Johnny (Zero) 9 Hickey, Howard (Red) 0 Magnani, Dante 2 Suspended Play/W.W. II - Zontini, Lou 3 Waterfield, Bob 5 Waterfield, Bob 1 Waterfield, Bob 1 Waterfield, Bob 1 Hirsch, Elroy (WR-RB) 0 Waterfield, Bob 1 Hirsch, Elroy (WR-RB) 0 Owaterfield, Bob 1 Agajanian, Ben 0 Towler, Dan (RB) 11 Richter, Les 0 Richter, Les 0 Cothren, Paige 0 Cothren, Paige 0 Cothren, Paige 0 Cothren, Del (WR) 0 Villanueva, Danny 0 Villanueva, Danny 0 Villanueva, Danny 0 Villanueva, Bruce 0 Gossett, Bruce 0 Gossett, Bruce 0 Goss	0 4 3 1 0 0 0 0 0 0 0 0 0 0 0 0 0 0 0 0 0 0	000000000000000000000000000000000000000	2-2 0-0 0-0 14-16 31-34 37-37 27-30 38-44 43-46 54-58 0-0 44-45 36-37 0-0 30-31 36-38 38-39 42-43 0-0 28-28 32-32 26-27 25-26 31-32 30-32 29-29 48-48 37-37 36-36	0-0 0-0 0-0 0-0 0-0 1-3 6-11 7-16 6-11 9-17 7-14 0-0 11-19 10-23 0-0 13-22 8-15 11-19 14-25 0-0 12-19 13-27 10-20 9-17 18-24 15-26 28-49 20-43 17-31 22-34	56 24 30 47 64 61 54 56 77 91 102 83 66 66 69 60 71 84 42 64 71 56 52 85 75 113 108 88 102
1939 1940 1941 1942 1943 1944 1945 1946 1947 1948 1950 1951 1952 1953 1954 1955 1956 1957 1960 1961 1962 1963 1964 1965 1966 1967 1968 1969 1970	Drake, Johnny (Zero) 9 Drake, Johnny (Zero) 9 Hickey, Howard (Red) 0 Magnani, Dante 2 Suspended Play/W.W. II - Zontini, Lou 3 Waterfield, Bob 5 Waterfield, Bob 1 Waterfield, Bob 1 Waterfield, Bob 1 Hirsch, Elroy (WR-RB) 0 Waterfield, Bob 1 Hirsch, Elroy (WR-RB) 0 Owaterfield, Bob 1 Agajanian, Ben 0 Towler, Dan (RB) 11 Richter, Les 0 Richter, Les 0 Cothren, Paige 0 Cothren, Paige 0 Cothren, Paige 0 Cothren, Del (WR) 0 Villanueva, Danny 0 Villanueva, Danny 0 Villanueva, Danny 0 Villanueva, Danny 0 Ordisant, Bruce 0 Gossett, Bruce 0 Gos	0 4 3 1 0 0 0 0 0 0 17 0 0 0 0 0 0 0 0 0 0 0	000000000000000000000000000000000000000	2-2 0-0 0-0 14-16 31-34 37-37 27-30 38-44 43-46 54-58 0-0 44-45 36-37 0-0 30-31 36-38 38-39 42-43 0-0 28-28 32-32 26-27 25-26 31-32 30-32 29-29 48-48 37-37	0-0 0-0 0-0 0-0 0-0 1-3 6-11 7-16 6-11 9-17 7-14 0-0 11-19 10-23 0-0 13-22 8-15 11-19 14-25 0-0 12-19 13-27 10-20 9-17 18-24 15-26 28-49 20-43 17-31 22-34 29-45	56 24 30 47 64 61 54 56 77 91 102 83 66 66 69 60 71 84 42 64 71 56 52 85 75 113 108 88 102 121
1939 1940 1941 1942 1943 1944 1945 1946 1947 1948 1949 1950 1951 1952 1953 1954 1955 1956 1957 1958 1960 1961 1962 1963 1964 1965 1966 1967 1968 1969 1970 1971	Drake, Johnny (Zero) 9 Drake, Johnny (Zero) 9 Hickey, Howard (Red) 0 Magnani, Dante 2 Suspended Play/W.W. II - Zontini, Lou 3 Waterfield, Bob 5 Waterfield, Bob 1 Waterfield, Bob 1 Waterfield, Bob 1 Waterfield, Bob 1 Hirsch, Elroy (WR-RB) 0 Waterfield, Bob 1 Agajanian, Ben 0 Towler, Dan (RB) 1 Richter, Les 0 Cothren, Paige 0 Cothren, Paige 0 Cothren, Paige 0 Cothren, Del (WR) 0 Villanueva, Danny 0 Villanueva, Danny 0 Villanueva, Danny 0 Villanueva, Danny 0 Osssett, Bruce 0 Gossett, Bruce 0 Gossett, Bruce 0 Gossett, Bruce 0 Gossett, Br	0 4 3 1 0 0 0 0 0 17 0 0 0 0 0 0 0 0 0 0 0 0		2-2 0-0 0-0 14-16 31-34 37-37 27-30 38-44 43-46 54-58 0-0 44-45 36-37 0-0 30-31 36-38 38-39 42-43 0-0 28-28 32-32 26-27 25-26 31-32 30-32 29-29 48-48 37-37 36-36 34-34	0-0 0-0 0-0 0-0 0-0 1-3 6-11 7-16 6-11 9-17 7-14 0-0 11-19 10-23 0-0 13-22 8-15 11-19 14-25 0-0 12-19 13-27 10-20 9-17 18-24 15-26 28-49 20-43 17-31 22-34	56 24 30 47 64 61 54 56 77 91 102 83 66 69 60 71 84 42 64 71 56 52 85 75 113 108 88 102 121 91
1939 1940 1941 1942 1943 1944 1945 1946 1947 1948 1949 1950 1951 1952 1953 1954 1955 1956 1957 1958 1959 1960 1961 1962 1963 1964 1965 1966 1967 1969 1970 1971 1972	Drake, Johnny (Zero) 9 Drake, Johnny (Zero) 9 Hickey, Howard (Red) 0 Magnani, Dante 2 Suspended Play/W.W. II - Zontini, Lou 3 Waterfield, Bob 5 Waterfield, Bob 1 Waterfield, Bob 1 Waterfield, Bob 1 Waterfield, Bob 1 Hirsch, Elroy (WR-RB) 0 Waterfield, Bob 1 Agajanian, Ben 0 Towler, Dan (RB) 11 Richter, Les 0 Octhren, Paige 0 Cothren, Paige 0 Cothren, Paige 0 Cothren, Paige 0 Ochren, Del (WR) 0 Villanueva, Danny 0 Villanueva, Danny 0 Villanueva, Danny 0 Orssett, Bruce 0 Gossett, Bruce 0 Gossett, Bruce 0 Gossett, Bruce 0 Gossett, Bruce	0 4 3 1 0 0 0 0 0 0 0 0 0 0 0 0 0 0 0 0 0 0		2-2 0-0 0-0 14-16 31-34 37-37 27-30 38-44 43-46 54-58 0-0 44-45 36-37 0-0 30-31 36-38 38-39 42-43 0-0 28-28 32-32 26-27 25-26 31-32 30-32 29-29 48-48 37-37 36-36 34-34 37-37 31-31	0-0 0-0 0-0 0-0 0-0 1-3 6-11 7-16 6-11 9-17 7-14 0-0 11-19 10-23 0-0 13-22 8-15 11-19 14-25 0-0 12-19 13-27 10-20 9-17 18-24 15-26 28-49 20-43 17-31 22-34 29-45 18-29 24-41	56 24 30 47 64 61 54 56 77 91 102 83 66 66 69 60 71 84 42 64 71 56 52 85 75 113 108 88 102 121 91 103
1939 1940 1941 1942 1943 1944 1945 1946 1947 1948 1949 1950 1951 1952 1953 1954 1955 1956 1957 1958 1959 1960 1961 1962 1963 1964 1965 1966 1967 1968 1969 1970 1971 1972 1973	Drake, Johnny (Zero) 9 Drake, Johnny (Zero) 9 Hickey, Howard (Red) 0 Magnani, Dante 2 Suspended Play/W.W. II - Zontini, Lou 3 Waterfield, Bob 5 Waterfield, Bob 1 Waterfield, Bob 1 Waterfield, Bob 1 Waterfield, Bob 1 Hirsch, Elroy (WR-RB) 0 Waterfield, Bob 1 Agajanian, Ben 0 Towler, Dan (RB) 11 Richter, Les 0 Cothren, Paige 0 Cothren, Paige 0 Cothren, Paige 0 Oshofner, Del (WR) 0 Villanueva, Danny 0 Villanueva, Danny 0 Villanueva, Danny 0 Ogossett, Bruce 0 Gossett, Br	0 4 3 1 0 0 0 0 0 0 0 0 0 0 0 0 0 0 0 0 0 0		2-2 0-0 0-0 14-16 31-34 37-37 27-30 38-44 43-46 54-58 0-0 44-45 36-37 0-0 30-31 36-38 38-39 42-43 0-0 28-28 32-32 26-27 25-26 31-32 30-32 29-29 48-48 37-37 36-36 34-34 37-37 31-31 40-42	0-0 0-0 0-0 0-0 0-0 1-3 6-11 7-16 6-11 9-17 7-14 0-0 11-19 10-23 0-0 13-22 8-15 11-19 14-25 0-0 12-19 13-27 10-20 9-17 18-24 15-26 28-49 20-43 17-31 22-34 29-45 18-29 24-41 30-47	56 24 30 47 64 61 54 56 77 91 102 83 66 69 60 71 84 42 64 71 56 52 85 75 113 108 88 102 121 91 103 130
1939 1940 1941 1942 1943 1944 1945 1946 1947 1948 1949 1950 1951 1952 1953 1954 1955 1956 1957 1958 1959 1960 1961 1962 1963 1964 1965 1966 1967 1969 1970 1971 1972	Drake, Johnny (Zero) 9 Drake, Johnny (Zero) 9 Hickey, Howard (Red) 0 Magnani, Dante 2 Suspended Play/W.W. II - Zontini, Lou 3 Waterfield, Bob 5 Waterfield, Bob 1 Waterfield, Bob 1 Waterfield, Bob 1 Waterfield, Bob 1 Hirsch, Elroy (WR-RB) 0 Waterfield, Bob 1 Agajanian, Ben 0 Towler, Dan (RB) 11 Richter, Les 0 Cothren, Paige 0 Cothren, Paige 0 Cothren, Paige 0 O Shofner, Del (WR) 0 Villanueva, Danny 0 Villanueva, Danny 0 Villanueva, Danny 0 Ogossett, Bruce 0 Gossett, B	0 4 3 1 0 0 0 0 0 0 0 0 0 0 0 0 0 0 0 0 0 0		2-2 0-0 0-0 14-16 31-34 37-37 27-30 38-44 43-46 54-58 0-0 44-45 36-37 0-0 30-31 36-38 38-39 42-43 0-0 28-28 32-32 26-27 25-26 31-32 30-32 29-29 48-48 37-37 36-36 34-34 37-37 31-31	0-0 0-0 0-0 0-0 0-0 1-3 6-11 7-16 6-11 9-17 7-14 0-0 11-19 10-23 0-0 13-22 8-15 11-19 14-25 0-0 12-19 13-27 10-20 9-17 18-24 15-26 28-49 20-43 17-31 22-34 29-45 18-29 24-41	56 24 30 47 64 61 54 56 77 91 102 83 66 66 69 60 71 84 42 64 71 56 52 85 75 113 108 88 102 121 91 103
1939 1940 1941 1942 1943 1944 1945 1946 1947 1948 1949 1950 1951 1952 1953 1954 1955 1956 1957 1958 1960 1961 1962 1963 1964 1965 1966 1967 1968 1969 1970 1971 1972 1973 1974	Drake, Johnny (Zero) 9 Drake, Johnny (Zero) 9 Hickey, Howard (Red) 0 Magnani, Dante 2 Suspended Play/W.W. II - Zontini, Lou 3 Waterfield, Bob 5 Waterfield, Bob 1 Waterfield, Bob 1 Waterfield, Bob 1 Hirsch, Elroy (WR-RB) 0 Waterfield, Bob 1 Hirsch, Elroy (WR-RB) 0 Owaterfield, Bob 1 Agajanian, Ben 0 Towler, Dan (RB) 11 Richter, Les 0 Cothren, Paige 0 Cothren, Paige 0 Cothren, Paige 0 Cothren, Paige 0 Othren, Del (WR) 0 Villanueva, Danny 0 Villanueva, Danny 0 Villanueva, Danny 0 Villanueva, Danny 0 Ogossett, Bruce 0 Gossett, Bruce 0 Go	0 4 3 1 0 0 0 0 0 0 0 0 0 0 0 0 0 0 0 0 0 0		2-2 0-0 0-0 14-16 31-34 37-37 27-30 38-44 43-46 54-58 0-0 44-45 36-37 0-0 30-31 36-38 38-39 42-43 0-0 28-28 32-32 26-27 25-26 31-32 30-32 29-29 48-48 37-37 36-36 34-34 37-37 31-31 40-42 25-31 31-36	0-0 0-0 0-0 0-0 1-3 6-11 7-16 6-11 9-17 7-14 0-0 11-19 10-23 0-0 13-22 8-15 11-19 14-25 0-0 12-19 13-27 10-20 9-17 18-24 15-26 28-49 20-43 17-31 22-34 29-45 18-29 24-41 30-47 9-16	56 24 30 47 64 61 54 56 77 91 102 83 66 69 60 71 84 42 64 71 56 52 85 75 113 108 88 102 121 91 103 130 52 94
1939 1940 1941 1942 1943 1944 1945 1946 1947 1948 1950 1951 1952 1953 1954 1955 1956 1957 1958 1959 1960 1961 1962 1963 1964 1965 1966 1967 1968 1969 1970 1971 1972 1973 1974 1975	Drake, Johnny (Zero) 9 Drake, Johnny (Zero) 9 Hickey, Howard (Red) 0 Magnani, Dante 2 Suspended Play/W.W. II - Zontini, Lou 3 Waterfield, Bob 5 Waterfield, Bob 1 Waterfield, Bob 1 Waterfield, Bob 1 Hirsch, Elroy (WR-RB) 0 Waterfield, Bob 1 Hirsch, Elroy (WR-RB) 0 Owaterfield, Bob 1 Agajanian, Ben 0 Towler, Dan (RB) 11 Richter, Les 0 Cothren, Paige 0 Cothren, Paige 0 Cothren, Paige 0 Cothren, Paige 0 Ocothren, Del (WR) 0 Villanueva, Danny 0 Villanueva, Danny 0 Villanueva, Danny 0 Villanueva, Danny 0 Ocossett, Bruce 0 Gossett, Bruce 0	0 4 3 1 0 0 0 0 0 0 0 0 0 0 0 0 0 0 0 0 0 0	000 - 000 000 000 000 000 000 000 000 0	2-2 0-0 0-0 14-16 31-34 37-37 27-30 38-44 43-46 54-58 0-0 44-45 36-37 0-0 30-31 36-38 38-39 42-43 0-0 28-28 32-32 26-27 25-26 31-32 30-32 29-29 48-48 37-37 36-36 34-34 37-37 31-31 40-42 25-31	0-0 0-0 0-0 0-0 1-3 6-11 7-16 6-11 9-17 7-14 0-0 11-19 10-23 0-0 13-22 8-15 11-19 14-25 0-0 12-19 13-27 10-20 9-17 18-24 15-26 28-43 17-31 22-34 29-45 18-29 24-41 30-47 9-16 21-26	56 24 30 47 64 61 54 56 77 91 102 83 66 66 69 60 71 84 42 64 71 56 52 85 75 113 108 88 102 121 91 103 130 52
1939 1940 1941 1942 1943 1944 1945 1946 1947 1948 1950 1951 1952 1953 1954 1955 1956 1957 1958 1959 1960 1961 1962 1963 1964 1965 1966 1967 1968 1969 1970 1971 1972 1973 1974 1975 1976	Drake, Johnny (Zero) 9 Drake, Johnny (Zero) 9 Hickey, Howard (Red) 0 Magnani, Dante 2 Suspended Play/W.W. II - Zontini, Lou 3 Waterfield, Bob 5 Waterfield, Bob 1 Waterfield, Bob 1 Waterfield, Bob 1 Hirsch, Elroy (WR-RB) 0 Waterfield, Bob 1 Hirsch, Elroy (WR-RB) 0 Owaterfield, Bob 1 Agajanian, Ben 0 Towler, Dan (RB) 11 Richter, Les 0 Cothren, Paige 0 Cothren, Paige 0 Cothren, Paige 0 Cothren, Paige 0 Othren, Del (WR) 0 Villanueva, Danny 0 Villanueva, Danny 0 Villanueva, Danny 0 Villanueva, Danny 0 Ogossett, Bruce 0 Gossett, Bruce 0 Go	0 4 3 1 0 0 0 0 0 0 0 0 0 0 0 0 0 0 0 0 0 0	000 - 000 000 000 000 000 000 000 000 0	2-2 0-0 0-0 14-16 31-34 37-37 27-30 38-44 43-46 54-58 0-0 44-45 36-37 0-0 30-31 36-38 38-39 42-43 0-0 28-28 32-32 26-27 25-26 31-32 30-32 29-29 48-48 37-37 36-36 34-34 37-37 31-31 40-42 25-31 31-36 36-44	0-0 0-0 0-0 0-0 1-3 6-11 7-16 6-11 9-17 7-14 0-0 11-19 10-23 0-0 13-22 8-15 11-19 14-25 0-0 12-19 13-27 10-20 9-17 18-24 15-26 28-43 17-31 22-34 29-45 18-29 24-41 30-47 9-16 21-26 17-26	56 24 30 47 64 61 54 56 77 91 102 83 66 69 60 71 84 42 64 71 56 52 85 75 113 108 88 102 121 91 103 130 52 94 87
1939 1940 1941 1942 1943 1944 1945 1946 1947 1948 1949 1950 1951 1952 1953 1954 1955 1956 1957 1958 1960 1961 1962 1963 1964 1965 1966 1967 1968 1969 1970 1971 1972 1973 1974 1975 1976	Drake, Johnny (Zero) 9 Drake, Johnny (Zero) 9 Hickey, Howard (Red) 0 Magnani, Dante 2 Suspended Play/W.W. II - Zontini, Lou 3 Waterfield, Bob 5 Waterfield, Bob 1 Waterfield, Bob 1 Waterfield, Bob 1 Hirsch, Elroy (WR-RB) 0 Waterfield, Bob 1 Hirsch, Elroy (WR-RB) 0 Owaterfield, Bob 1 Nagajanian, Ben 0 Owaterfield, Bob 1 Nagajanian, Ben 0 Owaterfield, Bob 1 Nagajanian, Ben 0 Owaterfield, Bob 1	0 4 3 1 0 0 0 0 0 0 0 0 0 0 0 0 0 0 0 0 0 0		2-2 0-0 0-0 14-16 31-34 37-37 27-30 38-44 43-46 54-58 0-0 44-45 36-37 0-0 30-31 36-38 38-39 42-43 0-0 28-28 32-32 26-27 25-26 31-32 30-32 29-29 48-48 37-37 36-36 34-34 37-37 31-31 40-42 25-31 31-36 36-44 32-35	0-0 0-0 0-0 0-0 0-0 1-3 6-11 7-16 6-11 9-17 7-14 0-0 11-19 10-23 0-0 13-22 8-15 11-19 14-25 0-0 12-19 13-27 10-20 9-17 18-24 15-26 28-49 20-43 17-31 22-34 29-45 18-29 24-41 30-47 9-16 21-26 17-26 18-30	56 24 30 47 64 61 54 56 77 91 102 83 66 66 69 60 71 84 42 64 71 56 52 85 75 113 108 88 102 121 103 130 52 94 87 86

Made

Pct.

Long

Year

PlayerAtt.

Year	Player Rushing TD		Return TDs	PAT	FG	Points
1980	Corral, Frank		0	51-52	16-30	99
1981	Tyler, Wendell (RB)1	2 5	0	0-0	0-0	102
1982	Tyler, Wendell (RB)	9 4	0	0-0	0-0	78
1983	Dickerson, Eric`(RB)1	8 2	0	0-0	0-0	120
1984	Lansford, Mike	0 0	0	37-38	25-33	112
1985	Lansford, Mike	0 0	0	38-39	22-29	104
1986	Lansford, Mike		0	34-35	17-24	85
1987	Lansford, Mike	0 0	0	36-38	17-21	87
1988	Lansford, Mike	0 0	0	45-48	24-32	117
1989	Lansford, Mike	0 0	0	51-51	23-30	120
1990	Gary, Cleveland (RB)1	4 1	0	0-0	0-0	90
1991	Zendejas, Tony	0 0	0	25-26	17-17	76
1992	Zendejas, Tony	0 0	0	38-38	15-20	83
1993	Zendejas, Tony	0 0	0	23-25	16-23	71
1994	Zendejas, Tony		0	28-28	18-23	82
1995	Bruce, Isaac (WR)	0 13	0	1*	0-0	80
1996	Lohmiller, Chip	0 0	0	28-29	21-25	91
1997	Wilkins, Jeff	0 0	0	32-32	25-37	107
1998	Wilkins. Jeff	0 0	0	25-26	20-26	85
1999	Wilkins Jeff	0	0	64-64	20-28	124
2000	Faulk, Marshall (RB)2	6 0	0	2*	0-0	160
2001	Faulk, Marshall (RB)2	1 0	0	1*	0-0	128
2002	Wilkins, Jeff		0	37-37	19-25	94
2003	Wilkins, Jeff	0 0	0	46-46	39-42	163
2004	Wilkins, Jeff	0 0	0	32-32	19-24	89
2005	Wilkins, Jeff	0 0	0	36-36	27-31	117
2006	Wilkins, Jeff		0	36-36	32-37	131
2007	Wilkins, Jeff		0	25-25	24-32	97
2008	Brown, Josh	0 0	0	19-19	31-36	112
2009	Brown, Josh		0	16-16	19-24	73
2010	Brown, Josh	0 0	0	26-27	33-39	125
2011	Brown, Josh	0 0	0	18-18	21-28	81
2012	Zuerlein, Greg	0 0	0	26-26	23-31	95
2013	Zuerlein, Greg	0 0	0	34-34	26-28	112
2014	Zuerlein, Greg	0 0	0	34-35	24-30	106
2015	Zuerlein, Greg		0	26-28	20-30	86
2016	Zuerlein, Greg		0	23-23	19-22	80
2017	Zuerlein, Greg		0	44-46	38-40	158
2018	Gurley II, Todd1		0	0-0	0-0	132
*2-point	t Conversión					
•						

		KICKOFF RETURNS	5		(5)
Year	Player No.	Yards	Avg.	Long	TD
1942	Magnani, Dante11	250	22.7	37	0
1943	Suspended Play/W.W. II	-	-	-	-
1944	Reisz, Al12	285	23.7	44	0
1945	Gehrke, Fred9	173	19.2	30	0
1946	Gehrke, Fred8	186	23.2	28	0
1947	Harmon, Tom9	208	23.1	34	0
1948	Gehrke, Fred17	464	27.3	92t	1
1949	Kalmanir, Tom18	403	22.4	57	0
1950	Smith, Verda (Vitamin T.)22	742	33.7	97t	3
1951	Davis, Glenn9	179	19.9	33	0
1952	Quinlan, Skeet17	440	25.9	56	0
1953	Lewis, Woodley32	830	25.9	69	0
1954	Lewis, Woodley34	836	24.6	88t	1
1955	Waller, Ron17	461	27.1	39	0
1956	Wilson, Tom15	477	31.8	103t	1
1957	Arnett, Jon18	504	28.0	98t	1
1958	Arnett, Jon16	331	20.7	32	0
1959	Matson, Ollie16	367	22.9	48	0
1960	Arnett, Jon17	416	24.5	43	0
1961	Bass, Dick23	698	30.3	64	0
1962	Atkins, Pervis28	676	24.1	41	0
1963	Shannon, Carver28	823	29.4	99t	1
1964	Shannon, Carver18	442	24.6	40	0
1965	Smith, Bob17	451	26.9	56	0
1966	Williams, Clarence15	420	28.0	81	0
1967	Ellison, Willie13	340	26.2	58	0
1968	Smith, Ron26	718	27.6	94t	1
1969	Smith, Ron27	585	21.6	37	0
1970	Haymond, Alvin35	1,022	29.2	98t	1
1971	Williams, Travis25	743	29.7	105t	1
1972	Ellison, Willie14	345	24.6	32	0
1973	Bryant, Cullen13	369	28.4	93	1
1974	Bryant, Cullen23	617	26.8	84	1
1975	McGee, Willie17	404	23.8	46	0

Year	Player	No.	Yards	Avg.		Long	TD
1976	Bryant, Cullen	16	459	28.7		90	1
	Tylor Mondall	24					,
1977	Tyler, Wendell		523	21.8		27	0
1978	Latin, Jerry		467	21.2		41	0
1979	Hill, Drew	40	803	20.1		39	0
1980	Hill, Drew		880	20.5		98t	1
1981	Hill, Drew		1,170	19.5		50	0
							•
1982	Redden, Barry		502	22.8		85	0
1983	Redden, Barry	18	358	18.8		43	0
1984	Redden, Barry	23	530	23.0		40	0
1985	Brown, Ron		918	32.8		98t	3
1986	Brown, Ron		794	22.1		55	Õ
							0
1987	Brown, Ron		581	21.5		95t	I
1988	Brown, Ron		401	21.1		73	0
1989	Brown, Ron	47	968	20.6		74	0
1990	Green, Gaston	25	560	22.4		99t	1
1991	Turner, Vernon		457	19.0		36	0
							-
1992	Turner, Vernon		569	19.6		35	0
1993	Boykin, Deral	13	216	16.6		35	0
1994	Lang, David		626	23.2		57	0
1995	Thomas, J.T.	32	752	23.5		46	Ô
							•
1996	Thomas, J.T.		643	21.4		43	0
1997	Thompson, David	49	1,110	22.7		56	0
1998	Horne, Tony	56	1,306	23.3		102t	1
1999	Horne, Tony		892	29.7		101t	2
2000	Horne, Tony		1,379	24.2		103t	1
2001	Canidate, Trung	36	748	20.8		40	0
2002	Wilkins, Terrence	47	1,074	22.9		42	0
2003	Harris, Arlen		1,175	23.0		42	Ō
							•
2004	Harris, Arlen		951	20.2		29	0
2005	Johnson, Chris	38	857	22.6		99t	1
2006	Ponder, Willie	26	605	23.3		40	0
2007	Hall, Dante		729	25.1		84	Ô
							•
2008	Hall, Dante		763	20.6		41	0
2009	Amendola, Danny	66	1,618	24.5		58	0
2010	Amendola, Danny		1,142	22.8		84	0
2011	Porter, Quinn		554	22.2		32	Õ
				23.4			•
		23		ラマ Δ		48	
2012	Givens, Chris	20	539	20.7			0
2012 2013			398	22.1		32	0
2013	Austin, Tavon	18	398	22.1		32	Ō
2013 2014	Austin, TavonCunningham, Benny	18 35	398 963	22.1 27.5		32 75	0
2013 2014 2015	Austin, Tavon Cunningham, Benny Cunningham, Benny	18 35 25	398 963 714	22.1 27.5 28.6		32 75 102	0 0
2013 2014	Austin, TavonCunningham, Benny	18 35 25	398 963	22.1 27.5		32 75	0
2013 2014 2015	Austin, TavonCunningham, BennyCunningham, BennyCunningham, Benny	18 35 25 22	398 963 714	22.1 27.5 28.6		32 75 102	0 0
2013 2014 2015 2016 2017	Austin, Tavon	18 35 25 22 34	398 963 714 599 932	22.1 27.5 28.6 27.2 27.4		32 75 102 61 103t	0 0
2013 2014 2015 2016	Austin, TavonCunningham, BennyCunningham, BennyCunningham, Benny	18 35 25 22 34	398 963 714 599	22.1 27.5 28.6 27.2		32 75 102 61	0 0
2013 2014 2015 2016 2017	Austin, Tavon	18 35 25 22 34	398 963 714 599 932 419	22.1 27.5 28.6 27.2 27.4 24.6		32 75 102 61 103t	0 0
2013 2014 2015 2016 2017	Austin, Tavon	18 35 25 22 34	398 963 714 599 932	22.1 27.5 28.6 27.2 27.4 24.6		32 75 102 61 103t	0 0
2013 2014 2015 2016 2017 2018	Austin, Tavon	18 35 25 22 34 17	398 963 714 599 932 419	22.1 27.5 28.6 27.2 27.4 24.6	Ava.	32 75 102 61 103t 40	0 0 0 0 1 0
2013 2014 2015 2016 2017 2018	Austin, Tavon	18 35 25 22 34 17	398 963 714 599 932 419	22.1 27.5 28.6 27.2 27.4 24.6 S	Avg.	32 75 102 61 103t 40	0 0 0 0 1 0 TD
2013 2014 2015 2016 2017 2018 Year 1941	Austin, Tavon	18 35 25 34 17	398 963 714 599 932 419	22.1 27.5 28.6 27.2 27.4 24.6 S Yards 125	9.6	32 75 102 61 103t 40 Long 25	0 0 0 0 1 0 TD 0
2013 2014 2015 2016 2017 2018 Year 1941 1942	Austin, Tavon	18 25 22 34 17 No 13 12	398 963 714 599 932 419	22.1 27.5 28.6 27.2 27.4 24.6 S		32 75 102 61 103t 40	0 0 0 0 1 0 TD
2013 2014 2015 2016 2017 2018 Year 1941	Austin, Tavon	18 25 22 34 17 No 13 12	398 963 714 599 932 419	22.1 27.5 28.6 27.2 27.4 24.6 S Yards 125	9.6	32 75 102 61 103t 40 Long 25	0 0 0 0 1 0 TD 0
2013 2014 2015 2016 2017 2018 Year 1941 1942 1943	Austin, Tavon	18253417No1312	398 963 714 599 932 419	22.1 27.5 28.6 27.2 27.4 24.6 S Yards 125 148	9.6 12.3 -	32 75 102 61 103t 40 Long 25 32	0 0 0 0 1 0 TD 0
2013 2014 2015 2016 2017 2018 Year 1941 1942 1943 1944	Austin, Tavon	18253417No13127	398 963 714 599 932 419	22.1 27.5 28.6 27.2 27.4 24.6 S Yards 125 148 - 64	9.6 12.3 - 9.1	32 75 102 61 103t 40 Long 25 32 - 16	0 0 0 0 1 0 TD 0 0
2013 2014 2015 2016 2017 2018 Year 1941 1942 1943 1944 1945	Austin, Tavon	1835253417No13127	398 963 714 599 932 419	22.1 27.5 28.6 27.2 27.4 24.6 S Yards 125 148 - 64 120	9.6 12.3 - 9.1 15.0	32 75 102 61 103t 40 Long 25 32 - 16 49	0 0 0 0 1 0 TD 0 0
2013 2014 2015 2016 2017 2018 Year 1941 1942 1943 1944 1945 1946	Austin, Tavon	1825223417 No1312788	398 963 714 599 932 419	22.1 27.5 28.6 27.2 27.4 24.6 S Yards 125 148 - 64 120 59	9.6 12.3 - 9.1 15.0 7.3	32 75 102 61 103t 40 Long 25 32 - 16 49 20	0 0 0 0 1 0 TD 0 0
2013 2014 2015 2016 2017 2018 Year 1941 1942 1943 1944 1945 1946 1947	Austin, Tavon	1825223417 No1312787	398 963 714 599 932 419	22.1 27.5 28.6 27.2 27.4 24.6 S Yards 125 148 - 64 120 59 392	9.6 12.3 - 9.1 15.0	32 75 102 61 103t 40 Long 25 32 - 16 49 20 88t	0 0 0 0 1 0 TD 0 0 0
2013 2014 2015 2016 2017 2018 Year 1941 1942 1943 1944 1945 1946	Austin, Tavon	1825223417 No1312787	398 963 714 599 932 419	22.1 27.5 28.6 27.2 27.4 24.6 S Yards 125 148 - 64 120 59	9.6 12.3 - 9.1 15.0 7.3	32 75 102 61 103t 40 Long 25 32 - 16 49 20	0 0 0 0 1 0 TD 0 0
2013 2014 2015 2016 2017 2018 Year 1941 1942 1943 1944 1945 1946 1947 1948	Austin, Tavon	1825223417 No13127882713	398 963 714 599 932 419	22.1 27.5 28.6 27.2 27.4 24.6 S Yards 125 148 - 64 120 59 392 203	9.6 12.3 - 9.1 15.0 7.3 14.5 15.6	32 75 102 61 103t 40 Long 25 32 - 16 49 20 88t 27	0 0 0 0 1 0 TD 0 0 0
2013 2014 2015 2016 2017 2018 Year 1941 1942 1943 1944 1945 1946 1947 1948 1949	Austin, Tavon	1825223417 No131278827	398 963 714 599 932 419	22.1 27.5 28.6 27.2 27.4 24.6 S Yards 125 148 - 64 120 59 392 203 427	9.6 12.3 - 9.1 15.0 7.3 14.5 15.6 15.8	32 75 102 61 103t 40 Long 25 32 - 16 49 20 88t 27 85t	0 0 0 0 1 0 TD 0 0 0 0 1
2013 2014 2015 2016 2017 2018 Year 1941 1942 1943 1944 1945 1946 1947 1948 1949 1950	Austin, Tavon	1825223417 No1312787827132727	398 963 714 599 932 419	22.1 27.5 28.6 27.2 27.4 24.6 S Yards 125 148 - 64 120 59 392 203 427 218	9.6 12.3 - 9.1 15.0 7.3 14.5 15.6 15.8 9.9	32 75 102 61 103t 40 Long 25 32 - 16 49 20 88t 27 85t 30	0 0 0 0 1 0 1 0 0 0 0 0 0 1 0
2013 2014 2015 2016 2017 2018 Year 1941 1942 1943 1944 1945 1946 1947 1948 1949 1950 1951	Austin, Tavon	1825223417 No1312787827132713	398 963 714 599 932 419	22.1 27.5 28.6 27.2 27.4 24.6 S Yards 125 148 - 64 120 59 392 203 427 218 139	9.6 12.3 - 9.1 15.0 7.3 14.5 15.6 15.8 9.9 11.6	32 75 102 61 103t 40 Long 25 32 - 16 49 20 88t 27 85t 30 37	0 0 0 0 1 0 1 0 0 0 0 0 0 1 0 0
2013 2014 2015 2016 2017 2018 Year 1941 1942 1943 1944 1945 1946 1947 1948 1949 1950	Austin, Tavon	1825223417 No1312787827132713	398 963 714 599 932 419	22.1 27.5 28.6 27.2 27.4 24.6 S Yards 125 148 - 64 120 59 392 203 427 218	9.6 12.3 - 9.1 15.0 7.3 14.5 15.6 15.8 9.9	32 75 102 61 103t 40 Long 25 32 - 16 49 20 88t 27 85t 30 37	0 0 0 0 1 0 1 0 0 0 0 0 0 1 0
2013 2014 2015 2016 2017 2018 Year 1941 1942 1943 1944 1945 1946 1947 1948 1949 1950 1951 1952	Austin, Tavon	1825223417 No131278782713	398 963 714 599 932 419	22.1 27.5 28.6 27.2 27.4 24.6 S Yards 125 148 - 64 120 59 392 203 427 218 139 351	9.6 12.3 - 9.1 15.0 7.3 14.5 15.6 15.8 9.9 11.6 18.5	32 75 102 61 103t 40 Long 25 32 - 16 49 20 88t 27 85t 30 37 83t	0 0 0 0 1 0 1 0 0 0 0 0 0 1 0 0
2013 2014 2015 2016 2017 2018 Year 1941 1942 1943 1944 1945 1946 1947 1948 1949 1950 1951 1952 1953	Austin, Tavon	1835253417 No131278782713	398 963 714 599 932 419	22.1 27.5 28.6 27.2 27.4 24.6 S Yards 125 148 - 64 120 59 392 203 427 218 139 351 267	9.6 12.3 - 9.1 15.0 7.3 14.5 15.6 15.8 9.9 11.6 18.5 7.6	32 75 102 61 103t 40 Long 25 32 - 16 49 20 88t 27 85t 30 37 83t 78	TD 0 0 0 0 0 0 0 0 0 0 0 0 0 0 0 0 0 0 0
2013 2014 2015 2016 2017 2018 Year 1941 1942 1943 1944 1945 1946 1947 1948 1949 1950 1951 1952 1953 1954	Austin, Tavon	1825252117 No131278782727211312	398 963 714 599 932 419	22.1 27.5 28.6 27.2 27.4 24.6 S Yards 125 148 - 64 120 59 392 203 427 218 139 351 267 82	9.6 12.3 - 9.1 15.0 7.3 14.5 15.6 15.8 9.9 11.6 18.5 7.6 3.7	32 75 102 61 103t 40 Long 25 32 - 16 49 20 88t 27 85t 30 37 83t 78 16	TD 0 0 0 0 0 0 0 0 0 0 0 0 0 0 0 0 0 0 0
2013 2014 2015 2016 2017 2018 Year 1941 1942 1943 1944 1945 1946 1947 1948 1949 1950 1951 1952 1953 1954 1955	Austin, Tavon	183525223417 No13127878271327132713	398 963 714 599 932 419	22.1 27.5 28.6 27.2 27.4 24.6 S Yards 125 148 - 64 120 59 392 203 427 218 139 351 267 82 60	9.6 12.3 - 9.1 15.0 7.3 14.5 15.6 15.8 9.9 11.6 18.5 7.6 3.7 4.3	32 75 102 61 103t 40 Long 25 32 - 16 49 20 88t 27 85t 30 37 83t 78 16 21	TD 0 0 0 0 0 0 0 0 0 0 0 0 0 0 0 0 0 0 0
2013 2014 2015 2016 2017 2018 Year 1941 1942 1943 1944 1945 1946 1947 1948 1949 1950 1951 1952 1953 1954	Austin, Tavon	183525223417 No13127878271327132713	398 963 714 599 932 419	22.1 27.5 28.6 27.2 27.4 24.6 S Yards 125 148 - 64 120 59 392 203 427 218 139 351 267 82	9.6 12.3 - 9.1 15.0 7.3 14.5 15.6 15.8 9.9 11.6 18.5 7.6 3.7	32 75 102 61 103t 40 Long 25 32 - 16 49 20 88t 27 85t 30 37 83t 78 16	TD 0 0 0 0 0 0 0 0 0 0 0 0 0 0 0 0 0 0 0
2013 2014 2015 2016 2017 2018 Year 1941 1942 1943 1944 1945 1946 1947 1948 1949 1950 1951 1952 1953 1954 1955 1956	Austin, Tavon	183525223417 No131278782713271327132713	398 963 714 599 932 419	22.1 27.5 28.6 27.2 27.4 24.6 S Yards 125 148 - 64 120 59 392 203 427 218 139 351 267 82 60 100	9.6 12.3 - 9.1 15.0 7.3 14.5 15.6 15.8 9.9 11.6 18.5 7.6 3.7 4.3 8.3	32 75 102 61 103t 40 Long 25 32 - 16 49 20 88t 27 85t 30 37 83t 78 16 21 76	TD 0 0 0 0 0 0 0 0 0 0 0 0 0 0 0 0 0 0 0
2013 2014 2015 2016 2017 2018 Year 1941 1942 1943 1944 1945 1946 1947 1948 1949 1950 1951 1952 1953 1954 1955 1956 1957	Austin, Tavon	183525223417 No131278782713271327132713271327132713	398 963 714 599 932 419	22.1 27.5 28.6 27.2 27.4 24.6 S Yards 125 148 - 64 120 59 392 203 427 218 139 351 267 82 60 100 85	9.6 12.3 - 9.1 15.0 7.3 14.5 15.6 15.8 9.9 11.6 18.5 7.6 3.7 4.3 8.3 6.1	32 75 102 61 103t 40 Long 25 32 - 16 49 20 88t 27 85t 30 37 83t 78 16 21 76 22	TD 0 0 0 1 0 0 0 0 1 0 0 0 0 1 0 0 0 1 0 0 0 0 1 0 0 0 0 0 1 0
2013 2014 2015 2016 2017 2018 Year 1941 1942 1943 1944 1945 1946 1947 1948 1949 1950 1951 1952 1953 1954 1955 1956 1957 1958	Austin, Tavon	183525223417 No1312787827132713271327121212121418	398 963 714 599 932 419	22.1 27.5 28.6 27.2 27.4 24.6 S Yards 125 148 - 64 120 59 392 203 427 218 139 351 267 82 60 100 85 223	9.6 12.3 - 9.1 15.0 7.3 14.5 15.6 15.8 9.9 11.6 18.5 7.6 3.7 4.3 8.3 6.1 12.4	32 75 102 61 103t 40 Long 25 32 - 16 49 20 88t 27 85t 30 37 83t 78 16 21 76 22 58	0 0 0 0 1 0 0 0 0 0 0 1 0 0 0 0 1 0 0 0 0 1 0
2013 2014 2015 2016 2017 2018 Year 1941 1942 1943 1944 1945 1946 1947 1948 1949 1950 1951 1952 1953 1954 1955 1956 1957 1958 1959	Austin, Tavon	1825252117No13127878271327121912191219191919	398 963 714 599 932 419	22.1 27.5 28.6 27.2 27.4 24.6 S Yards 125 148 - 64 120 59 392 203 427 218 139 351 267 82 60 100 85 223 184	9.6 12.3 9.1 15.0 7.3 14.5 15.6 15.8 9.9 11.6 18.5 7.6 3.7 4.3 8.3 6.1 12.4 10.8	32 75 102 61 103t 40 Long 25 32 - 16 49 20 88t 27 85t 30 37 83t 78 16 21 76 22 58 71t	0 0 0 0 1 0 0 0 0 0 0 0 1 0 0 0 0 1 0 0 0 0 1 0 0 0 1 0 0 0 0 1 0 0 0 0 0 1 0
2013 2014 2015 2016 2017 2018 Year 1941 1942 1943 1944 1945 1946 1947 1948 1950 1951 1952 1953 1954 1955 1956 1957 1958 1959 1960	Austin, Tavon	1825252117No13127878271327121912191219191919	398 963 714 599 932 419	22.1 27.5 28.6 27.2 27.4 24.6 S Yards 125 148 - 64 120 59 392 203 427 218 139 351 267 82 60 100 85 223 184 62	9.6 12.3 - 9.1 15.0 7.3 14.5 15.6 15.8 9.9 11.6 18.5 7.6 3.7 4.3 8.3 6.1 12.4	32 75 102 61 103t 40 Long 25 32 - 16 49 20 88t 27 85t 30 37 83t 78 16 21 76 22 58 71t 22	TD 0 0 0 1 0 0 0 0 1 0 0 0 0 1 0 0 0 1 0 0 0 0 1 0 0 0 0 0 1 0
2013 2014 2015 2016 2017 2018 Year 1941 1942 1943 1944 1945 1946 1947 1948 1950 1951 1952 1953 1954 1955 1956 1957 1958 1959 1960	Austin, Tavon	183525223417 No1312788271327221219352212191219121911	398 963 714 599 932 419	22.1 27.5 28.6 27.2 27.4 24.6 S Yards 125 148 - 64 120 59 392 203 427 218 139 351 267 82 60 100 85 223 184	9.6 12.3 9.1 15.0 7.3 14.5 15.6 15.8 9.9 11.6 18.5 7.6 3.7 4.3 8.3 6.1 12.4 10.8 5.6	32 75 102 61 103t 40 Long 25 32 - 16 49 20 88t 27 85t 30 37 83t 78 16 21 76 22 58 71t	0 0 0 0 1 0 0 0 0 0 0 0 1 0 0 0 0 1 0 0 0 0 1 0 0 0 1 0 0 0 0 1 0 0 0 0 0 1 0
2013 2014 2015 2016 2017 2018 Year 1941 1942 1943 1944 1945 1948 1949 1950 1951 1952 1953 1954 1955 1956 1957 1958 1959 1960 1961	Austin, Tavon	1825223417 No13127878271327121912111111	398 963 714 599 932 419 PUNT RETURNS FC	22.1 27.5 28.6 27.2 27.4 24.6 S Yards 125 148 - 64 120 59 392 203 427 218 139 351 267 82 60 100 85 223 184 62 75	9.6 12.3 9.1 15.0 7.3 14.5 15.6 15.8 9.9 11.6 18.5 7.6 3.7 4.3 8.3 6.1 12.4 10.8 5.6 7.5	32 75 102 61 103t 40 Long 25 32 - 16 49 20 88t 27 85t 30 37 83t 78 16 21 76 22 58 71t 22 17	TD 0 0 0 1 0 0 0 1 0 0 0 0 1 0 0 0 0 0 0
2013 2014 2015 2016 2017 2018 Year 1941 1942 1943 1944 1945 1946 1947 1950 1951 1952 1953 1954 1955 1956 1957 1958 1959 1960 1961 1962	Austin, Tavon	183525223417 No131278	398 963 714 599 932 419 PUNT RETURNS FC	22.1 27.5 28.6 27.2 27.4 24.6 S Yards 125 148 - 64 120 59 392 203 427 218 139 351 267 82 60 100 85 223 184 62 75 94	9.6 12.3 9.1 15.0 7.3 14.5 15.6 15.8 9.9 11.6 18.5 7.6 3.7 4.3 8.3 6.1 12.4 10.8 5.6 7.5 8.5	32 75 102 61 103t 40 Long 25 32 - 16 49 20 88t 27 85t 30 37 83t 78 16 21 76 22 58 71t 22 17 45	TD 0 0 0 1 0 0 0 0 1 0 0 0 0 0 0 0 0 0 0
2013 2014 2015 2016 2017 2018 Year 1941 1942 1943 1944 1945 1946 1947 1948 1950 1951 1952 1953 1954 1955 1956 1957 1958 1959 1960 1961 1962 1963	Austin, Tavon	18 35 25 22 34 17 18 12 7 8 27 13 27 19 12 19 19 11 11 11 11 11 11 11 11	398 963 714 599 932 419 PUNT RETURNS FC	22.1 27.5 28.6 27.2 27.4 24.6 S Yards 125 148 - 64 120 59 392 203 427 218 139 351 267 82 60 100 85 223 184 62 75 94 132	9.6 12.3 9.1 15.0 7.3 14.5 15.6 15.8 9.9 11.6 18.5 7.6 3.7 4.3 8.3 6.1 12.4 10.8 5.6 7.5 8.5 8.8	32 75 102 61 103t 40 Long 25 32 - 16 49 20 88t 27 85t 30 37 83t 78 16 21 76 22 58 71t 22 17 45 29	TD 0 0 0 1 0 0 0 0 1 0 0 0 0 0 0 0 0 0 0
2013 2014 2015 2016 2017 2018 Year 1941 1942 1943 1944 1945 1946 1947 1948 1950 1951 1952 1953 1954 1955 1956 1957 1958 1959 1960 1961 1962 1963 1964	Austin, Tavon		398 963 714 599 932 419 PUNT RETURNS FC	22.1 27.5 28.6 27.2 27.4 24.6 S Yards 125 148 - 64 120 59 392 203 427 218 139 351 267 82 60 100 85 223 184 62 75 94 132 81	9.6 12.3 9.1 15.0 7.3 14.5 15.6 15.8 9.9 11.6 18.5 7.6 3.7 4.3 8.3 6.1 12.4 10.8 5.6 7.5 8.8 5.4	32 75 102 61 103t 40 Long 25 32 - 16 49 20 88t 27 85t 30 37 83t 78 16 21 76 22 58 71t 22 17 45 29 22	TD 0 0 0 1 0 0 0 0 0 0 0 0 0 0 0 0 0 0 0
2013 2014 2015 2016 2017 2018 Year 1941 1942 1943 1944 1945 1946 1947 1948 1950 1951 1952 1953 1954 1955 1956 1957 1958 1959 1960 1961 1962 1963	Austin, Tavon		398 963 714 599 932 419 PUNT RETURNS FC	22.1 27.5 28.6 27.2 27.4 24.6 S Yards 125 148 - 64 120 59 392 203 427 218 139 351 267 82 60 100 85 223 184 62 75 94 132	9.6 12.3 9.1 15.0 7.3 14.5 15.6 15.8 9.9 11.6 18.5 7.6 3.7 4.3 8.3 6.1 12.4 10.8 5.6 7.5 8.5 8.8	32 75 102 61 103t 40 Long 25 32 - 16 49 20 88t 27 85t 30 37 83t 78 16 21 76 22 58 71t 22 17 45 29	TD 0 0 0 1 0 0 0 0 1 0 0 0 0 0 0 0 0 0 0
2013 2014 2015 2016 2017 2018 Year 1941 1942 1943 1944 1945 1946 1947 1948 1949 1950 1951 1952 1953 1954 1955 1956 1957 1958 1959 1960 1961 1962 1963 1964 1965	Austin, Tavon		398 963 714 599 932 419 PUNT RETURNS FC	22.1 27.5 28.6 27.2 27.4 24.6 S Yards 125 148 - 64 120 59 392 203 427 218 139 351 267 82 60 100 85 223 184 62 75 94 132 81 106	9.6 12.3 9.1 15.0 7.3 14.5 15.6 15.8 9.9 11.6 18.5 7.6 3.7 4.3 8.3 6.1 12.4 10.8 5.6 7.5 8.8 5.4 8.2	32 75 102 61 103t 40 Long 25 32 - 16 49 20 88t 27 85t 30 37 83t 78 16 21 76 22 58 71t 22 17 45 29 22 22 22	TD 0 0 0 1 0 0 0 0 0 0 0 0 0 0 0 0 0 0 0
2013 2014 2015 2016 2017 2018 Year 1941 1942 1943 1944 1945 1946 1947 1948 1949 1950 1951 1952 1953 1954 1955 1956 1957 1958 1959 1960 1961 1962 1963 1964 1965 1966	Austin, Tavon	18 35 25 22 34 17 No 13 12 7 8 27 13 27 13 27 12 19 12 19 11 11 11 11 15 15 13 33	398 963 714 599 932 419 PUNT RETURNS FC	22.1 27.5 28.6 27.2 27.4 24.6 S Yards 125 148 - 64 120 59 392 203 427 218 139 351 267 82 60 100 85 223 184 62 75 94 132 81 106 259	9.6 12.3 9.1 15.0 7.3 14.5 15.6 15.8 9.9 11.6 18.5 7.6 3.7 4.3 8.3 6.1 12.4 10.8 5.6 7.5 8.8 5.4 8.2 7.8	32 75 102 61 103t 40 Long 25 32 - 16 49 20 88t 27 85t 30 37 83t 78 16 21 76 22 58 71t 22 17 45 29 22 24 49	TD 0 0 0 1 0 0 0 0 0 0 0 0 0 0 0 0 0 0 0
2013 2014 2015 2016 2017 2018 Year 1941 1942 1943 1944 1945 1946 1947 1948 1949 1950 1951 1952 1953 1954 1955 1956 1957 1958 1959 1960 1961 1962 1963 1964 1965 1966 1967	Austin, Tavon	18 35 25 22 34 17 No 13 12 7 8 27 13 27 13 27 12 19 35 22 14 12 14 18 17 11 10 11 11 11 11 11 11 15 15 13 33 17	398 963 714 599 932 419 PUNT RETURNS FC	22.1 27.5 28.6 27.2 27.4 24.6 S Yards 125 148 - 64 120 59 392 203 427 218 139 351 267 82 60 100 85 223 184 62 75 94 132 81 106 259 136	9.6 12.3 9.1 15.0 7.3 14.5 15.6 15.8 9.9 11.6 18.5 7.6 3.7 4.3 8.3 6.1 12.4 10.8 5.6 7.5 8.5 8.8 5.4 8.0	32 75 102 61 103t 40 Long 25 32 - 16 49 20 88t 27 85t 30 37 83t 78 16 21 76 22 58 71t 22 17 45 29 29 29 20 20 20 20 20 20 20 20 20 20	TD 0 0 0 1 0 0 0 0 0 0 0 0 0 0 0 0 0 0 0
2013 2014 2015 2016 2017 2018 Year 1941 1942 1943 1944 1945 1946 1947 1948 1949 1950 1951 1952 1953 1954 1955 1956 1957 1958 1959 1960 1961 1962 1963 1964 1965 1966	Austin, Tavon		398 963 714 599 932 419 PUNT RETURNS FC	22.1 27.5 28.6 27.2 27.4 24.6 S Yards 125 148 - 64 120 59 392 203 427 218 139 351 267 82 60 100 85 223 184 62 75 94 132 81 106 259	9.6 12.3 9.1 15.0 7.3 14.5 15.6 15.8 9.9 11.6 18.5 7.6 3.7 4.3 8.3 6.1 12.4 10.8 5.6 7.5 8.8 5.4 8.2 7.8	32 75 102 61 103t 40 Long 25 32 - 16 49 20 88t 27 85t 30 37 83t 78 16 21 76 22 58 71t 22 17 45 29 22 24 49	TD 0 0 0 1 0 0 0 0 0 0 0 0 0 0 0 0 0 0 0

					_		
Year	Player		FC	Yards	Avg.	Long	TD
1970	Haymond, Alvin		15	376	7.1	30	0
1971	Haymond, Alvin		11	123	5.1	28	0
1972	Bertelsen, Jim		3	232	14.5	60	0
1973	Bertelsen, Jim		10	259	10.0	34	0
1974 1975	Bertelsen, Jim		4 1	132 143	12.0	19 38	0
1975	Bertelsen, Jim		2		13.0	30 25	0
1976	Bryant, Cullen Bryant, Cullen	20	1	321 141	11.1 7.1	26	0
1977	Wallace, Jackie		5	618	11.9	58	0
1979	Brown, Eddie		19	332	5.9	30	0
1980	Irvin, LeRoy		7	296	7.0	26	o o
1981	Irvin, LeRoy		6	615	13.4	84t	3
1982	Irvin, LeRoy		1	243	11.0	63t	1
1983	Ellard, Henry		4	217	13.6	72t	1
1984	Ellard, Henry		3	403	13.4	83t	2
1985	Ellard, Henry		9	501	13.5	80t	1
1986	Ellard, Henry	14	11	127	9.1	20	0
1987	Ellard, Henry		6	107	7.1	29	0
1988	Hicks, Clifford	25	0	144	5.8	13	0
1989	Henley, Darryl		19	273	9.4	25	0
1990	Henley, Darryl	19	4	195	10.3	26	0
1991	Turner, Vernon	23	4	201	8.7	29	0
1992	Turner, Vernon		6	207	7.4	23	0
1992	Turner, Vernon		6	207	7.4	23	0
1993	Buchanan, Richard		1	41	5.1	12	0
1994	Bailey, Johnny		4	153	8.1	24 27	0
1995 <i>1</i> 996	Kinchen, Todd		7 16	416 <i>643</i>	7.8 14.6	21 78t	0 2
1990	Kennison, Eddie		20	247	7.3	43	0
1998	Kennison, Eddie Kennison, Eddie		25 25	415	7.3 10.4	71t	1
1999	Hakim, Az-Zahir		22	461	10.5	84t	1
2000	Hakim, Az-Zahir		17	489	15.3	86t	1
2001	Hakim, Az-Zahir		12	330	9.2	32	Ò
2002	Wilkins, Terrence		13	242	9.7	55	Ö
2003	Groce, DeJuan		3	135	7.1	19	Ö
2004	McDonald, Shaun		18	143	4.8	39	Ö
2005	Looker, Dane		2	69	8.6	17	0
2006	McDonald, Shaun		14	172	7.5	33	0
2007	Hall, Dante		6	286	15.1	85t	1
2008	Stanley, Derek	11	4	101	9.2	33	0
2009	Amendola, Danny		11	360	11.6	56	0
2010	Amendola, Danny		18	452	11.3	42	0
2011	Pettis, Austin		10	139	9.3	39	0
2012	Amendola, Danny		10	122	7.2	22	0
2013	Austin, Tavon		11	280 201	8.5	98t	7
2014	Austin, Tayon	~ .	23	391	11.2	78t	1
2015 2016	Austin, Tavon Austin, Tavon		15 16	268 364	7.9 8.3	75t 47	1
2010	Cooper, Pharoh		8	399	6.5 12.5	53	0
2017	Natson, JoJo		10	280	10.8	60	0
2010	Natson, 3030	20	10	200	10.0	00	
			INTERCEPTI	IONS			(\mathfrak{S})
Year	Player		No.	Yards	Avg.	Long	TD
1941	Drake, Johnny (Zero)		2	66	33.0	54	0
1942	Jacobs, Jack		4	22	5.5	22	0
1943	Suspended Play/W.W. II		-	-	40.0	-	-
1944 1945	Colella, Tom		4 6	53 92	13.3 <i>15</i> .3	19 <i>2</i> 9	0 <i>0</i>
1946	Waterfield, Bob			72	14.4	28	ő
1947	Harmon, Tom		8	136	17.0	36	Ĭ
1948	Naumetz, Fred		4	75	18.8	<u>68</u>	0
1949	Sims, George			78 075	8.7	27	1
1950 1951	Lewis, Woodley Hecker, Norb		12	275 74	22.9 24.7	36 36	0
1951	Lane, Dick (Night Train)		3 14	298	24.7 21.3	80t	2
1953	Hecker, Norb		7	91	13.0	24	Ō
1954	Sherman, Will		6	70	11.7	28	Ō
1955	Sherman, Will		11	101	9.2	36	0
1956	Sherman, Will		4 1	122 60	30.5 15.0	95t	1
1957 1958	Richter, Les Burroughs, Don		4 7	60 72	15.0 10.3	25 46	0
1959	Meador, Ed		3	3	10.3	3	ñ
1960	Britt, Charley			117	23.4	73t	1
1961	Crow, Lindon		<u>6</u>	117	19.5	31	0
1962	Crow, Lindon			100	20.0	65t	1
1963 <i>1964</i>	Meador, Ed Richardson, Jerry		0 5	38 146	6.3 29.2	20 <i>41</i>	0
1965	Martin, Aaron			60	30.0	37t	1
1966	Williams, Clarence			97	12.1	32t	i
						- - -	•

Year 1967 1968 1969	Player No. Meador, Ed 8 Williams, Clarence 7 Meador, Ed 5	103 51	Avg. 12.9 7.3 19.4	Long 30t 36 38t	TD 2 0 2
1970 1971	Williams, Clarence5 Howard, Gene6		21.6 16.5	65t 35	1 0
1972 1973	Nettles, Jim	168	28.0 20.8	43 42	0
1974	Elmendorf, Dave7	186	26.6	57t	2
1975 1976	Simpson, Bill		15.0 17.3	29 46	3
1977 1978	Simpson, Bill		26.2 14.6	42 44t	0
1979	Cromwell, Nolan5	109	21.8	34	Ŏ
1980 1981	Cromwell, Nolan		17.5 18.8	34 94t	1
1982 1983	Perry, Rod		19.0 22.6	33 58	0
1984 1985	Irvin, LeRoy5	166	33.2 14.0	81t 41t	2
1986	Green, Gary	101	12.6	28	ģ
1987 1988	Irvin, LeRoy2 Johnson, Johnnie4		23.5 4.5	47t 11	1 0
1989 1990	Gray, Jerry 6 Humphery, Bobby 4	48	8.0 13.0	27t 44t	1
1991	Gray, Jerry3	83	27.7	59t	1
1992 1993	Henley, Darryl4 Bailey, Robert2	. 41 ! 41	10.3 20.5	25 41	0
1994 1995	Pope, Marquez3 Wright, Toby6	66	22.0 13.2	51 27	0
1996	Lyle, Keith9	152	16.9	68	Ŏ
1997 1998	McNeil, Ryan9 Lyght, Todd3	30	14.1 10.0	75t 17	Ö
1999	Lýľe, Keith		6.7 18.7	20 57t	0 1
2000 2001	McCleon, Dexter8	28	3.5 25.0	23 93t	0
2002	Bly, Dre'6 Herring, Kim3	38	12.7	36	0
2003	Fisher, Travis		51.3 20.5	74t 46t	2 1
	Butler, Jerametrius	. 72	18.0 8.0	45 22	0
2004	Butler, Jerametrius5	15	3.0	10	Ŏ
2005 2006	Furrey, Mike	63	35.8 21.0	67t 38t	1
	Hill, Tye		6.7 5.7	<i>14</i> 20	<i>0</i> 0
2007	Atogwe, Oshiomogho	8	2.7 15.6	7 52t	0
2008	Atogwe, Oshiomogho5	91	18.2	43	Ó
2009 2010	Butler, James3 Feltcher, Bradley4	17 - 41	5.6 10.3	17 28	0
2011 2012	Gordy, Josh	37 1 150	12.3 <i>37.5</i>	30 <i>41t</i>	0
2013 2014	Johnson, Trumaine	36	12.0 23.0	29 43t	0
2015	Johnson, Trumaine7	136	19.4	58t	1
2016	Alexander, Maurice		9.5 4.0	19 7	0
	McDonald, T.J	2 0	0.0 7.5	0 8	0
2017	Joyner, Lamarcus3	104	34.7	46	1
2018	Barron, Mark	29 4 6	9.7 11.5	15 35	0
	1	TACKLES			
Year	Player	Solo	Assists		Total
1962 1963	McKeever, Marlin (LB) Pardee, Jack (LB)		31 25		89 71
1964	Jones, David (DE)	75	22		97
1965 1966	Jones, David (DE) Jones, David (DE)		27 14		95 112
1967 1968	Jones, David (DE) Jones, David (DE)	100	39 23		139 110
1969	Jones, David (DE)	59	55		114
1970 1971	Pottios, Myton (LB)	62 76	26 32		88 108
1972	Robinson, Isiah (LB)	59	23		82
1973 1974	Reynolds, Jack (LB)Reynolds, Jack (LB)		28 29		86 101
1975	Reynolds, Jack (LB)	74	38		112
1976 1977	Reynolds, Jack (LB) Elmendorf, Dave (S)	89 59	31 35		120 94
1978	Youngblood, Jim (LB)	80	43		120
1979	Reynolds, Jack (LB)	გვ	61		144

ı cai	i layer	Assists	iota
1980	Reynolds, Jack (LB)81	38	119
1981	Ekern, Carl (LB) 85	46	131
1982	Andrews, George (LB)47	20	67
1983	Ekern, Carl (LB) 94	36	130
1984	Collins, Jim (LB)	43	185
1985	Collins, Jim (LB)	37	140
1986	Newsome, Vince (S)	22	113
1987	Collins, Jim (LB)	12	90
1988	Ekern, Carl (LB) 64	29	93
1989	Newsome, Vince (S)64	25	89
1990	Newsome, Vince (S)74	18	92
1991	Kelm, Larry (LB)88	17	105
1992	Greene, Kevin (LB)	12	87
1993	Phifer, Roman (LB)96	21	117
1994	Conlan, Shane (LB)	24	106
1995	Phifer, Roman (LB) 106	43	149
1996	Phifer, Roman (LB)	47	170
1997	Jones, Robert (LB)	43	115
1998	Jenkins, Billy (S) 90	31	121
1999	Fletcher, London (LB) 80	58	138
2000	Fletcher, London (LB)	76	193
2001	Fletcher, London (LB)	76	189
2002	Archuleta, Adam (S)	48	149
2002	Tinoisamoa, Pisa (LB)	51	121
2003	Tinoisamoa, Pisa (LB)	45	145
2005	Tinoisamoa, Pisa (LB)	43	134
2006	Witherspoon, Will (LB) 104	32	136
2007	Witherspoon, Will (LB) 103	29	132
2007	Tinoisamoa, Pisa (LB)	47	135
2009	Laurinaitis, James (LB)	47	146
2010	Laurinaitis, James (LB) 98	16	114
2010	Laurinaitis, James (LB)	41	142
2011	Laurinaitis, James (LB) 101 Laurinaitis, James (LB) 132	42	174
2012		31	155
2073 2014	Ogletree, Alec (LB)	57 59	169
2014		28	135
2015	Barron, Mark (LB/S)	39	171
2010	Ogletree, Alec (LB)	59 51	128
2017 2018	Littleton Con (LD)	35	125 125
2010	Littleton, Cory (LB)90	35	125
		. 11 4000)	

Sala

Acciete

Total

SACKS (not an official stat until 1982)

Player.....No. Year 1950 1951 1952 Andy Robustelli (DE)......7.5 1953 1954 Andy Robustelli (DE).......4.0 1955 1956 Paul Miller (DE) 6.0 Dick Daugherty (LB)......8.0 1957 1958 1959 George Struger (DT) 5.0 1960 1961 Lamar Lundy (DE)......11.0 1962 1963 1964 Deacon Jones (DE)......22.0 1965 Deacon Jones (DE)......19.0 1966 1967 Deacon Jones (DE)......21.0 Deacon Jones (DE)......22.0 1968 1969 1970 Deacon Jones (DE)......12.0 1971 1972 Coy Bacon (DE) 11.5 Jack Youngblood (DE) 16.5 1973 1974 Jack Youngblood (DE) 15.0 1975 Jack Youngblood (DE) 15.0 1976 Jack Youngblood (DE)14.5 1977 Jack Youngblood (DE) 8.5 1978 Larry Brooks (DE)...... 8.0 1979 Jack Youngblood (DE) 18.0 1980 Jack Youngblood (DE) 11.5

Dlavor

Year	PlayerNo.
1981	Jack Youngblood (DE)12.5
1982	Mike Fanning (DT)5.0
1983	Jack Youngblood (DE)
1984	Jack Youngblood (DE)
1985	Mike Wilcher (LB)
1986	Gary Jeter (DE)
1987	Gary Jeter (DE)
1988	Kevin Greene (LB)
1989	Kevin Greene (LB)
1990	Kevin Greene (LB)
1991	Kevin Greene (LB)
	Gerald Robinson (DE)
1992	Kevin Greene (LB)
1993	Sean Gilbert (DT) 10.5
1994	Robert Young (DE)
1995	D'Marco Farr (DT)11.0
1996	Kevin Carter (DE)
1997	Leslie O'Neal (DE)
1998	Kevin Carter (DE)
1999	Kevin Carter (DE)17.0
2000	Grant Wistrom (DE)
2001	Leonard Little (DE)
2002	Leonard Little (DE)
2003	Leonard Little (DE)
2004	Bryce Fisher (DE)
2005	Leonard Little (DE)
2006	Leonard Little (DE)
2007	Will Witherspoon (LB)7.0
2008	James Hall (DE)
2009	Leonard Little (DE)
2010	James Hall (DE)10.5
2011	Chris Long (DE)
2012	Chris Long (DE)
2013	Robert Quinn (DE)
2013	Robert Quinn (DE)
2015	Aaron Donald (DT)11.0
2016	Aaron Donald (DT) 8.0
2017	Aaron Donald (DT)11.0
2018	Aaron Donald (DT)20.5

INDIVIDUAL RECORDS



(1)	SERVICE	*	TOUCHDOWNS
Most Se	asons	Career	
20 15	Jackie Slater, 1976-95 Charlie Cowan, 1961-75 Joe Scibelli, 1961-75	85 84 74	Marshall Faulk, 1999-2006 (58 r, 27 p) Isaac Bruce, 1994-2007 (84 p) Torry Holt, 1999-2008 (74 p)
14	Merlin Olsen, 1962-76 Jack Youngblood, 1971-84 Doug Smith, 1978-91	Season 26 21	Marshall Faulk, 2000 (18 r, 8 p) Todd Gurley II, 2018 (17 r, 4 p)
Most Gr	Isaac Bruce, 1994-2007	Como	Marshall Faulk, 2001 (12 r, 9 p)
259	ames Played Jackie Slater, 1976-95	Game 4	Bob Shaw, vs. Washington, 12/11/49 (4 p)
208	Merlin Olsen, 1962-76		Elroy Hirsch, vs. New York Yanks, 9/28/51 (4 p)
206	Charlie Cowan, 1961-75		Harold Jackson, vs. Dallas, 10/14/73 (4 p)
	onsecutive Games Played		Az-Zahir Hakim, at Cincinnati, 10/3/99 (3p, 1 pr)
201	Jack Youngblood, 1971-84		Isaac Bruce, vs. San Francisco, 10/10/99 (4 p)
198 184	Merlin Olsen, 1962-76		Marshall Faulk, at San Francisco, 10/29/00 (2 r, 2 p)
104	Tom Mack, 1966-1978		Marshall Faulk, vs. Minnesota, 12/10/00 (4 r) Marshall Faulk, at Tampa Bay, 12/18/00 (3 r, 1 p)
	SCORING		Marshall Faulk, vs. Indianapolis, 12/30/01 (3 r, 1 p)
Most Se	asons Leading Team		Marshall Faulk, vs. Seattle, 10/20/02 (3 r, 1 p)
9	Jeff Wilkins, 1997-99, 2002-07		Steven Jackson, at Minnesota, 12/31/06 (3 r, 1 p)
7	Bob Waterfield, 1946-52		Todd Gurley II, at Seattle, 12/17/17 (3 r, 1 p)
6	Bruce Gossett, 1964-69 Mike Lansford, 1982-90	3	Many times, last by Todd Gurley II, at San Francisco, 9/16/18
	Greg Zuerlein, 2012-2017	2	Many times, last by Cooper Kupp, at
Most Co	onsecutive Seasons Leading Team	_	Cleveland, 9/22/19
6	Bruce Gossett, 1964-69	Game, O	
	Mike Lansford, 1984-89	4	Lenny Moore, at Baltimore, 10/16/60 (4 r)
	Bob Waterfield, 1945-50	2	Ron Moore, at Phoenix, 12/4/93 (4 r)
	Jeff Wilkins, 2002-07 Greg Zuerlein, 2012-2017	3	Many times, last by Torrey Smith, Baltimore, 9/25/11
5	David Ray, 1970-74	2	Many times, Last by Christian McCaffrey, at Carolina,
4	Danny Villaneuva, 1960-63	_	9/8/19
	Tony Zendejas, 1991-94		nsecutive Games Scoring Touchdown
5	POINTS	13	Todd Gurley II, 2017-18
Career		11 10	Elroy Hirsch, 1950-51 Eric Dickerson, 1983
1,223	Jeff Wilkins, 1997-2007 (428 pat, 265 fg)	10	Greg Bell, 1988-89
853	Greg Zuerlein, 2012-present (256 pat, 199 fg)	9	Marshall Faulk, 2001-02
789	Mike Lansford, 1982-90 (315 pat, 158 fg)	AL.	
Season	Jeff Wilkins, 2003 (39 fg, 46 pat)	7	POINT AFTER ATTEMPTS
163 160	Marshall Faulk, 2000 (26 td, 2 two-point conv.)	Most Att	empted, Career
158	Greg Zuerlein, 2017 (36 fg, 35 pat)	429	Jeff Wilkins, 1997-2007
	Rookie	336	Bob Waterfield, 1945-52
120	Eric Dickerson, 1983 (20 td)	325	Mike Lansford, 1982-90
118	Frank Corral, 1978 (31 pat, 29 fg)		empted, Season
95 Game	Greg Zuerlein, 2012 (26 pat, 23 fg)	64 58	Jeff Wilkins, 1999 Bob Waterfield, 1950
24	Bob Shaw, vs. Washington, 12/11/49 (4 td)	52	Frank Corral, 1980
	Elroy Hirsch, vs. New York Yanks, 9/28/51 (4 td)		empted, Game
	Harold Jackson, vs. Dallas, 10/14/73 (4 td)	9	Bob Waterfield vs. Baltimore, 10/22/50
	Az-Zahir Hakim, at Cincinnati, 10/3/99 (4 td)	8	Paige Cothren, vs. San Francisco, 11/9/58
	Isaac Bruce, vs. San Francisco, 10/10/99 (4 td) Marshall Faulk, at San Francisco, 10/29/00 (4 td)		Tom Dempsey, vs. Atlanta, 12/4/76 Chip Lohmiller, vs. Atlanta, 11/10/96
	Marshall Faulk, vs. Minnesota, 12/10/00 (4 td)	7	Many times, last by Greg Zuerlein, vs. Oak., 11/30/14
	Marshall Faulk, at Tampa Bay, 12/18/00 (4 td)		de, Career
	Marshall Faulk, vs. Indianapolis, 12/30/01 (4 td)	428	Jeff Wilkins, 1997-2007
	Marshall Faulk, vs. Seattle, 10/20/02 (4 td)	315	Bob Waterfield, 1945-52
	Steven Jackson, at Minnesota, 12/31/06 (4 td) Todd Gurley II, at Seattle, 12/17/17 (4 td)	255	Mike Lansford, 1982-90 Greg Zuerlein, 2012-present
23	Greg Zuerlein, at Dallas, 10/1/17 (7 fg, 2 pat)		de, Season
22	Todd Gurley II, vs. Arizona 9/16/18 (3 td, 2-2pt.)	64	Jeff Wilkins, 1999
21	Jeff Wilkins, vs. San Diego, 10/1/00 (5 fg, 6 pat)	58	Jeff Wilkins, 2001
Come (Innonont	54 Most Ma	Bob Waterfield, 1950
ame, 0 26	Opponent Gordy Soltau, at San Francisco, 10/28/51 (3 td, 1 fg,	Most Ma	de, Game Bob Waterfield, vs. Balimore, 10/22/50
20	5 pat)	8	Paige Cothren, vs. San Francisco, 11/9/58
24	Many times, last by Ron Moore, at Phoenix, 12/4/93	7	Bob Waterfield, at New York Giants, 11/14/48
	(4 td)		Bruce Gossett, vs. New York Giants, 11/13/66
21	Two times, last by Rich Karlis, at Minnesota, 11/15/89		Jeff Wilkins, vs. Carolina 11/11/01
	(7 fg)		Greg Zuerlein, vs. Oakland, 11/30/14

Most Made, Game, Opponent	Most Made, Game
8 Tom Feamster, at Baltimore, 11/25/56	7 Greg Zuerlein, at Dallas, 10/1/17
Cliff Patton, at Philadelphia, 10/7/50	6 Jeff Wilkins, vs. Denver, 9/10/06
7 Bob Jencks, vs. Chicago, 10/13/63 6 Many times, last by S. Gostkowski, vs. NE, 10/28/12	5 Four times, last by Greg Zuerlein, vs. Denver, 11/16/14 Most Made, Opponent, Game
Most Consecutive Made	7 Rich Karlis, at Minnesota 11/5/89
371 Jeff Wilkins, 1999-2007	5 Many times, last by C. Catanzaro, at ARI, 10/4/15
165 Bruce Gossett, 1965-69 102 David Ray, 1970-72	4 Many times, last by Phil Dawson, at SF,1/3/16 Most Consecutive Field Goals Made
Highest Percentage Made, Career (80 attempts minimum)	30 Jeff Wilkins, 1999-2001
99.8 Jeff Wilkins, 1997-2007 (403-404)	19 Jeff Wilkins, 2003
98.7 Josh Brown, 2008-11 (79-80) 98.2 Danny Villanueva, 1960-63 (111-113)	18 Greg Zuerlein, 2016-2017 Most Consecutive Games, Made Field Goal
Most Made, No Misses, Season	27 Jeff Wilkins, 2002-04
64 Jeff Wilkins, 1999	20 David Ray, 1970-71
58 Jeff Wilkins, 2001 51 Mike Lansford, 1989	19 Bruce Gossett, 1967-68 Longest Field Goal
TWO POINT CONVERSIONS	61 Greg Zuerlein, at Minnesota 11/8/15
	60 Greg Zuerlein, vs. Seattle, 9/30/12
Most Two Point Conversions, Career 7 Marshall Faulk, 1999-2006	58 Twice, most recently, Greg Zuerlein, vs. Tampa Bay, 9/29/19
4 Todd Gurley II, 2015- Present	57 Jeff Wilkins, vs. Arizona, 9/27/98
3 Isaac Bruce, 1994-2007	Longest Field Goal, Opponent
2 Jerome Bettis, 1993-95 Tony Banks, 1996-98	56 Joe Nedney, vs. San Francisco, 12/24/05 55 Adam Vinatieri, vs. New England, 12/13/98
Ricky Proehl, 1998-2002	Jay Feely, at New York Jets, 11/9/08
Most Two Point Conversions, Season	54 Four times, last by Robbie Gould, at Chicago, 9/24/12
2 Jerome Bettis, 1994 Marshall Faulk, 2000	Most Made, 50 or More Yards, Career
Marshall Faulk, 2004	32 Greg Zuerlein, 2012-Present
Todd Gurley II, 2018	26 Jeff Wilkins, 1997-2007
1 Many times, last by Sam Bradford, Benny	15 Josh Brown, 2008-2011 8 Tony Zendeias. 1991-94
Cunningham & Isaiah Pead, 2013 Most Two Point Conversions, Game	8 Tony Zendejas, 1991-94 Most Made, 50 or More Yards, Season
2 Marshall Faulk, vs. Atlanta, 10/15/00 (2 runs)	7 Greg Zuerlein, 2012
Todd Gurley II, vs. Arizona, 9/16/18 (2 runs)	6 Greg Zuerlein, 2017
1 Many times, last by Jared Cook, vs. San Francisco, 11/01/15 Most Two Point Conversions, Opponent, Season	Tony Zendejas, 1993 Josh Brown, 2008
2 Terance Mathis, Atlanta, 1994	Josh Brown, 2009
2 Reggie Bush, New Orleans, 2007	4 Jeff Wilkins, 2003, 2004, 2005
Most Two Point Conversions, Opponent, Game 2 Reggie Bush, at New Orleans, 11/11/07 (2 runs)	Greg Zuerlein, 2014, 2018 Most Made, 50 or More Yards, Game
1 Many times, last by Marshawn Lynch, vs. Sea.,	2 Seven times, last by Greg Zuerlein, at Min, 11/8/15
9/13/15 (rush)	1 Many times, last by Greg Zuerlein, vs. TB, 9/29/19 Most Made, 50 or More Yards, Game, Opponent
FIELD GOALS	3 Blair Walsh, vs. Minnesota, 12/16/12
Most Attempted, Career	2 Tom Dempsey, vs. New Orleans, 12/6/70
328 Jeff Wilkins, 1997-2007 241 Greg Zuerlein, 2012-present	Mick Luckhurst, vs. Atlanta, 10/7/84 John Carney, vs. New Orleans, 9/26/04
217 Mike Lansford, 1982-90	Nick Folk, vs. New York Jets, 11/19/12
Most Attempted, Season	Highest Field Goal Percentage, Career (50 attempts)
49 Bruce Gossett, 1966 47 David Ray, 1973	82.57 Greg Zuerlein, 2012-present (199-241) 81.88 Josh Brown, 2008-11 (104-127)
45 David Ray, 1970	80.79 Jeff Wilkins, 1997-2007 (265-328)
Most Attempted, Game	79.52 Tony Zendejas, 1991-94 (66-83)
7 Bob Waterfield, vs. Detroit, 12/9/51 Jeff Wilkins, vs. Denver, 9/10/06	Highest Field Goal Percentage, Season 100.0 Tony Zendejas, 1991 (17-17)
Greg Zuerlein, at Dallas, 10/1/17	Jeff Wilkins, 2000 (17-17)
6 Five times, last by David Ray, at New Orleans,	95.00 Greg Zuerlein, 2017 (38-40)
11/26/72 5 Many times, Last by Greg Zuerlein, vs. Denver, 11/17/14	92.86 Jeff Wilkins, 2003 (39-42) 92.59 Greg Zuerlein, 2013 (25-27)
Most Attempted, Opponent, Game	510g 240110111, 2010 (20 21)
7 Rich Karlis, at Minnesota, 11/5/89	SAFETIES
6 Five times, last by John Carney, vs. New Orleans, 9/26/04	Most, Career
5 Many times, last by Blair Walsh, vs MIN, 12/16/12	3 Kevin Greene, 1985-92
Most Made, Career	2 Fred Dryer, 1972-81
OCE 1-ff \\/\;\\\;\\\;\\\\;\\\\\\\\\\\\\\\\\\\	
265 Jeff Wilkins, 1997-2007 199 Greg Zuerlein, 2012-Present	Jack Youngblood, 1971-84 Kevin Carter, 1995-2000
265 Jeff Wilkins, 1997-2007 199 Greg Zuerlein, 2012-Present 158 Mike Lansford, 1982-90	Jack Youngblood, 1971-84 Kevin Carter, 1995-2000 Most, Season
199 Greg Zuerlein, 2012-Present 158 Mike Lansford, 1982-90	Kevin Carter, 1995-2000 Most, Season †2 Fred Dryer, 1973
199 Greg Zuerlein, 2012-Present 158 Mike Lansford, 1982-90 Most Made, Season	Kevin Carter, 1995-2000 Most, Season †2 Fred Dryer, 1973 Most, Game
199 Greg Zuerlein, 2012-Present 158 Mike Lansford, 1982-90 Most Made, Season 39 Jeff Wilkins, 2003 38 Greg Zuerlein, 2017	Kevin Carter, 1995-2000 Most, Season †2 Fred Dryer, 1973 Most, Game *2 Fred Dryer, vs. Green Bay, 10/21/73 1 Many players, last by Aaron Donald, at Pittsburgh,
199 Greg Zuerlein, 2012-Present 158 Mike Lansford, 1982-90 Most Made, Season 39 Jeff Wilkins, 2003	Kevin Carter, 1995-2000 Most, Season †2 Fred Dryer, 1973 Most, Game *2 Fred Dryer, vs. Green Bay, 10/21/73 1 Many players, last by Aaron Donald, at Pittsburgh, 11/10/19
199 Greg Zuerlein, 2012-Present 158 Mike Lansford, 1982-90 Most Made, Season 39 Jeff Wilkins, 2003 38 Greg Zuerlein, 2017 33 Josh Brown, 2010	Kevin Carter, 1995-2000 Most, Season †2 Fred Dryer, 1973 Most, Game *2 Fred Dryer, vs. Green Bay, 10/21/73 1 Many players, last by Aaron Donald, at Pittsburgh, 11/10/19 Most, Game, Opponent
199 Greg Zuerlein, 2012-Present 158 Mike Lansford, 1982-90 Most Made, Season 39 Jeff Wilkins, 2003 38 Greg Zuerlein, 2017 33 Josh Brown, 2010 Most Made, Season, Rookie 29 Frank Corral, 1978	Kevin Carter, 1995-2000 Most, Season †2 Fred Dryer, 1973 Most, Game *2 Fred Dryer, vs. Green Bay, 10/21/73 1 Many players, last by Aaron Donald, at Pittsburgh, 11/10/19
199 Greg Zuerlein, 2012-Present 158 Mike Lansford, 1982-90 Most Made, Season 39 Jeff Wilkins, 2003 38 Greg Zuerlein, 2017 33 Josh Brown, 2010 Most Made, Season, Rookie 29 Frank Corral, 1978 23 Greg Zuerlein, 2012	Kevin Carter, 1995-2000 Most, Season †2 Fred Dryer, 1973 Most, Game *2 Fred Dryer, vs. Green Bay, 10/21/73 1 Many players, last by Aaron Donald, at Pittsburgh, 11/10/19 Most, Game, Opponent 1 Many times, last by John Abraham, at Arizona, 12/8/13 *NFL Record
199 Greg Zuerlein, 2012-Present 158 Mike Lansford, 1982-90 Most Made, Season 39 Jeff Wilkins, 2003 38 Greg Zuerlein, 2017 33 Josh Brown, 2010 Most Made, Season, Rookie 29 Frank Corral, 1978	Kevin Carter, 1995-2000 Most, Season †2 Fred Dryer, 1973 Most, Game *2 Fred Dryer, vs. Green Bay, 10/21/73 1 Many players, last by Aaron Donald, at Pittsburgh, 11/10/19 Most, Game, Opponent 1 Many times, last by John Abraham, at Arizona, 12/8/13

(6)	RUSHING	3	Eric Dickerson, 1983-86 Marshall Faulk, 1999-01
Most S	Seasons Leading Team		Todd Gurley II, 2015, 2017, 2018
8	Steven Jackson, 2005-12	2	Dick Bass, 1962, 1966
6	Marshall Faulk, 1999-2006		Wendell Tyler, 1979, 1981
5 4	Lawrence McCutcheon, 1973-77 Dick Bass, 1962-66		Greg Bell, 1988-89 Jerome Bettis, 1993-94
	Eric Dickerson, 1983-86	Most Co	nsecutive Seasons, 1,000 or More Yards
M = =4 C	Todd Gurley II, 2015-Present	8	Steven Jackson, 2005-12
WOST C	Consecutive Seasons Leading Team Steven Jackson, 2005-12	4 3	Eric Dickerson, 1983-86 Marshall Faulk, 1999-01
6	Marshall Faulk, 1999-2006	-	mes, 100 or More Yards, Career
5	Lawrence McCutcheon, 1973-77	38	Eric Dickerson, 1983-87
4	Eric Dickerson, 1983-86	33 27	Steven Jackson, 2004-12
	Todd Gurley II, 2015-Present		Marshall Faulk, 1999-2006 mes, 100 or More Yards, Season
(3)	RUSHING ATTEMPTS	11	Eric Dickerson, 1984
Career		9 7	Eric Dickerson, 1983
2,395 1,525	Steven Jackson, 2004-12 Eric Dickerson, 1983-87	·	Jerome Bettis, 1993 Marshall Faulk, 1999
1,447	Marshall Faulk, 1999-2006		Steven Jackson, 2009
Seaso			nsecutive Games, 100 or More Yards
404 390	Eric Dickerson, 1986 Eric Dickerson, 1983	6 5	Eric Dickerson, 1984 Eric Dickerson, 1986
379	Eric Dickerson, 1984	4	Eric Dickerson, 1983, 1984
Seaso	n, Rookie		Jerome Bettis, 1994
†390	Eric Dickerson, 1983		Marshall Fault, 1999
294 250	Jerome Bettis, 1993 Zac Stacy, 2013		Marshall Faulk, 2003 Steven Jackson, 2009
Game	240 Oldoy, 2010	*	AVERAGE RUSHING GAIN
39	Jerome Bettis, vs. Chicago, 1/2/94	0 4	
38 36	Eric Dickerson, at St. Louis, 9/7/86 Charles White, at Philadelphia, 9/15/85	Career (8 5.182	Dan Towler, 1950-55 (674-3,493)
	Opponent	4.833	Paul (Tank) Younger, 1949-57 (682-3,296)
41	Rodney Hampton, at New York Giants, 9/19/93	4.809	Marshall Faulk, 1999-2006 (1,447-6,959)
25	Gerald Riggs, at Atlanta, 11/17/85		(Qualifiers)
35	Lynn Cain, Atlanta, 10/7/84 Gerald Riggs, Atlanta, 10/12/86	7.40 7.26	Kenny Washington, 1947 (60-444) Skeet Quinlan, 1953 (97-705)
33	Shaun Alexander, at Seattle, 11/13/05	6.77	Dan Towler, 1951 (126-854)
	Maurice Jones-Drew, at Jacksonville, 10/18/09	Game (1	
(5)	RUSHING YARDS	14.6 13.2	Dan Towler, at Baltimore, 11/22/53 (14-205) Kenny Washington, at Chicago Cardinals, 11/2/47
Career		10.2	(11-145)
10,135		13.1	Dan Towler, at Green Bay, 10/21/51 (11-144)
7,245 6,959	Eric Dickerson, 1983-87 Marshall Faulk, 1999-2006	13.8	0 att.), Opponent George Taliaferro, vs. New York Yanks, 11/18/51
Seaso		10.0	(12-166)
*2,105		13.3	Frank Reagan, vs. New York Giants, 12/1/46 (10-133
1,821	Eric Dickerson, 1986 Eric Dickerson, 1983	12.6	Delvin Williams, vs. Miami, 11/9/80 (12-151)
1,808 Seaso i	n, Rookie	*	RUSHING TOUCHDOWNS
1,808	Eric Dickerson, 1983	Career	
1,429	Jerome Bettis, 1993	58 56	Marshall Faulk, 1999-2006
1,106 973	Todd Gurley II, 2015 Zac Stacy, 2013	56 56	Todd Gurley II, 2015-present Eric Dickerson, 1983-87
Game	240 0440y, 2010	56	Steven Jackson, 2004-12
247	Willie Ellison, vs. New Orleans, 12/5/71	Season	F : B: 1
223 221	Tom Wilson, vs. Green Bay, 12/16/56 Greg Bell, vs. Green Bay, 9/24/89	18	Eric Dickerson, 1983 Marshall Faulk, 2000
	Rookie	17	Todd Gurley II, 2018
223	Tom Wilson, vs. Green Bay, 12/16/56	16	Greg Bell, 1988
212	Jerome Bettis, at New Orleans, 12/12/93	15	Greg Bell, 1989
199 159	Eric Dickerson, vs. Detroit, 10/2/83 Todd Gurley II, at Green Bay, 10/11/15	Season, †18	Eric Dickerson, 1983
_	Opponent Supply 10 1 1 1 1 1 1 1 1 1 1 1 1 1 1 1 1 1 1	10	Todd Gurley II, 2015
253	DeMarco Murray, at Dallas, 10/23/11	7	Jerome Bettis, 1993
237 228	Jim Brown, at Čleveland, 11/24/57 Beanie Wells, vs. Arizona, 11/27/11	7 6	Zac Stacy, 2013 Dan Towler, 1952
212	Adrian Peterson, vs. Minnesota, 12/16/12	Game	Ban Towici, 1902
Longe	est Run	4	Marshall Faulk, vs. Minnesota, 12/10/00
92t		Game O	Many times, last by Todd Gurley II, vs. Arizona, 9/16/18
89t 85t		Game, O	Jim Brown, at Cleveland, 11/24/57
84t	Tom Harmon, at Chicago Bears, 10/13/46	'	Ron Moore, at Phoenix, 12/4/93
	st Run, Opponents	3	Many times, last by Maurice Jones-Drew,
91t 82t		2	at Jacksonville, 10/18/09 Many times, last by Beanie Wells, at ARI, 11/25/12
80	Jamaal Charles, vs. Kansas City, 12/19/10		many unico, last by bealife Wells, at AIN, 11/20/12
76t	Najeh Davenport, vs. Green Bay, 10/19/03		
	Seasons, 1,000 or More Yards		
8 4	Steven Jackson, 2005-12 Lawrence McCutcheon, 1973-74, 1976-77		

		1.0	No
(5)	PASSING **	Game , C	Opponent Drew Brees, vs. New Orleans, 12/15/2013
Most Sea	sons Leading Team	37	Richard Todd, at New York Jets, 9/25/83
9	Roman Gabriel, 1963-72		Kent Graham, at Arizona, 9/29/96
8	Jim Everett, 1986-92	26	Mark Brunell, vs. Jacksonville, 10/20/96
6	Marc Bulger, 2002-09 Norm Van Brocklin, 1950, 1952-1955, 1957	36	Tony Eason, vs. New England, 11/16/86 Josh McCown, vs. Chicago, 11/24/13
	nsecutive Seasons Leading Team	Consecu	utive Passes Completed
9	Roman Gabriel, 1963-72	20	Case Keenum vs. Detroit Lions, 10/16/16
8	Jim Everett, 1986-92 Marc Bulger, 2002-09	18 16	Jim Everett, vs. New York Giants, 11/12/89 Jim Everett, vs. Kansas City, 11/10/91
4	Norm Van Brocklin, 1952-1955	*	COMPLETION PERCENTAGE
	PASSER RATING **	Career (
Highest,	Career (1,500 att.)	66.4%	Kurt Warner, 1998-2003 (1,688-1,121)
97.2	Kurt Warner, 1998-2003	62.2%	Jared Goff, 2016-present (1,055-1,696)
91.7 84.4	Jared Goff, 2016-present Marc Bulger, 2001-09	62.1% Season	Marc Bulger, 2001-09 (2,924-1,829) (min. 200 att.)
	Season (Qualifiers)	68.7%	Kurt Warner, 2001 (546-375)
109.2	Kurt Warner, 1999	67.7%	Kurt Warner, 2000 (347-235)
101.8	Trent Green, 2000 Kurt Warner, 2001	66.2%	Marc Bulger, 2004 (495-321) Rookie (min. 100 att.)
101.4 Season, I	Rookie (Qualifiers)	60.0%	Sam Bradford, 2010 (590-354)
81.8	Dieter Brock, 1985	59.7%	Dieter Brock, 1985 (365-218)
76.5	Sam Bradford, 2010	56.3%	Ryan Fitzpatrick, 2005 (135-76)
72.4	Bob Waterfield, 1945	Game (2 86.9%	Kurt Warner, vs. San Francisco, 10/10/99 (23-20)
(5)	PASSING ATTEMPTS	85.7%	Jim Everett, vs. New York Giants, 10/18/92 (21-18)
Career		85.5%	Austin Davis, vs. Seattle, 10/20/14 (20-17)
3,313 3,277	Roman Gabriel, 1962-72 Jim Everett, 1986-93	84.4%	Kurt Warner, vs. Minnesota 12/10/00 (32-27) o att.), Opponent
3,171	Marc Bulger, 2001-09	91.3%	Vinny Testaverde, vs. Cleveland, 12/26/93 (21-23)
0,111	Maro Balgor, 2001 00	84.6%	Kerry Collins, vs. New York Giants, 9/15/02 (22-26)
Season	0 P K 1 0040	85.7%	Alex Smith, vs. Kansas City, 10/27/14 (24-28)
590 588	Sam Bradford, 2010 Marc Bulger, 2006	84.4%	Carson Palmer, at Arizona, 12/8/13 (27-32)
561	Jared Goff, 2018	7	PASSING YARDS
		Career	F = " 4000 00
Season, 1 590	Rookie Sam Bradford, 2010	23,758	Jim Everett, 1986-93 Marc Bulger, 2001-09
368	Tony Banks, 1996	22,223	Roman Gabriel, 1962-72
365	Dieter Brock, 1985	Season	
Como		4,830	Kurt Warner, 2001 Jared Goff, 2018
Game 68	Jared Goff, vs. Tampa Bay, 9/29/19	4,688 4,353	Kurt Warner, 1999
62	Marc Bulger, at New York Giants, 10/2/05	Season,	Rookie
56	Marc Bulger, at San Francisco, 9/11/05	3,512	Sam Bradford, 2010
Game, O	nnonent	2,658 2,544	Dieter Brock, 1985 Tony Banks, 1996
58	Kent Graham, at Arizona, 9/29/96	Game	Tony Banke, 1000
56	Drew Brees, vs. New Orleans, 12/15/2013	*554	Norm Van Brocklin, vs New York Yanks, 9/28/51
54 52	Peyton Manning, vs. Denver, 11/16/14 Tony Eason, vs. New England, 11/16/86	517 509	Jared Goff, vs. Tampa Bay, 9/29/19 Vince Ferragamo, vs. Chicago, 12/26/82
02	Neil Lomax, at St. Louis, 11/4/84		Opponent
	Mark Brunell vs. Jacksonville, 10/20/96	483	Boomer Esiason, vs. Cincinnati, 10/7/90
	Ryan Lindley, at Arizona, 11/25/12	478 462	Patrick Mahomes, vs. Kansas City, 11/19/18 Steve Young, vs. San Francisco, 11/28/93
(5)	PASSING COMPLETIONS		asons, 3,000 or More Passing Yards
Career		5	Jim Everett, 1988-92
1,969 1,847	Marc Bulger, 2001-09	3	Kurt Warner, 1999-01 Marc Bulger, 2003-04, 2006
1,705	Jim Everett, 1986-93 Roman Gabriel, 1962-72	2	Marc Bulger, 2003-04, 2006 Vince Ferragamo, 1980, 1983
Season		_	Sam Bradford, 2010, 2012
375	Kurt Warner, 2001	Most Go	Jared Goff, 2017, 2018
370 364	Marc Bulger, 2006 Jared Goff, 2018	30	mes, 300 or More Passing Yards, Career Kurt Warner, 1998-2003
• • • • • • • • • • • • • • • • • • • •		27	Marc Bulger, 2001-09
Season, I		20 Maat Ca	Jim Everett, 1986-93
354 218	Sam Bradford, 2010 Dieter Brock, 1985	Wost Ga	mes, 300 or More Passing Yards, Season Kurt Warner, 1999
192	Tony Banks, 1996		Kurt Warner, 2001
Game		8	Marc Bulger, 2006
45 40	Jared Goff, vs. Tamp Bay, 9/29/19 Marc Bulger, at New York Giants, 10/2/05	7	Kurt Warner, 2000 Jared Goff, 2018
36	Marc Bulger, vs. San Diego, 11/10/02	Most Co	Insecutive Games, 300 or More Passing Yards
35	Dieter Brock, vs. San Francisco, 10/27/85	6	Kurt Warner, 2000
	Kurt Warner, at Seattle, 9/10/00	4	Kurt Warner, 1999
	Marc Bulger, at Green Bay, 11/29/04 Sam Bradford, vs. Minnesota, 12/16/12	3	Jared Goff, 2018 Jim Everett, 1989, 1991
	Jared Goff, vs. Philadelphia, 12/16/18		Mark Rypien, 1995
			Marc Bulger, 2006

Longes	t Pass Completion	Season	
96t	Frank Ryan (to Matson), vs. Pittsburgh, 10/1/61	24	Bob Waterfield, 1949
95t	Bill Munson (to Pope), vs. Green Bay, 12/3/64	23	Vince Ferragamo, 1983
94t	Jared Goff (to Woods), vs Houston, 11/12/17	22	Bill Wade, 1958
	ent, Longest Pass Completion		Kurt Warner, 2001
98t	Jim Hart (to Rashad), at St. Louis, 12/10/72	Como	Marc Bulger, 2003
95t 91t	Joe Montana (to Taylor), vs. San Francisco, 12/11/89	Game 7	Parker Hall vs. Groop Boy 11/18/42
	Bart Starr (to Dowler), vs. Green Bay, 12/17/60	·	Parker Hall, vs. Green Bay, 11/18/42 Bob Waterfield, at Green Bay, 10/17/58
(5)	AVERAGE GAIN PASSING	6	Norm Van Brocklin, vs. Baltimore, 12/4/54
	(500 att.)	ľ	Bill Wade, vs. Detroit, 10/26/56
8.56	Kurt Warner, 1998-2003 (1,688-14,447)		Norm Van Brocklin, vs. Detroit, 10/13/57
8.49	Norm Van Brocklin, 1959-57 (1,897-16,114)		Chris Chandler, at Carolina, 12/12/04
8.01	James Harris, 1972-76 (652-5,220)	5	Norm Van Brocklin, at San Francisco, 10/28/51
	(Qualifiers)		Ryan Fitzpatrick, at Minnesota, 12/11/05
10.14	Norm Van Brocklin, 1954 (260-2,637)		Gus Frerotte, at Baltimore, 10/14/07
9.88	Kurt Warner, 2000 (347-3,429)		nsecutive Passes Attempted, None Intercepted
9.61	Bob Waterfield, 1945 (172-1,653)	249	Marc Bulger, 2005-06
	(20 att.) Norm Van Brocklin, at Chicago Bears, 11/16/52	206 169	Roman Gabriel, 1968-69
15.40 15.19	Roman Gabriel, vs. San Francisco, 11/9/69		*Sam Bradford, 2010
15.03	James Harris, at Miami, 10/3/76	LO	WEST PERCENTAGE PASSES INTERCEPTED
	20 att.), Opponent	Career (5	500 att.)
15.86	Ed Brown, vs. Chicago, 10/9/60	2.15	Sam Bradford, 2010- (1,760-38)
14.46	Milt Plum, vs. Detroit, 11/1/64	2.31	Jared Goff, 2016-Present (1,778-41)
14.44	Steve Young, vs. San Francisco, 11/28/93	2.93	Marc Bulger, 2001-09 (3,171-93)
	PASSING TOUCHDOWNS	3.38	Roman Gabriel, 1962-72 (3,313-112)
(5)		`	Qualifiers)
Career		1.40	Marc Bulger, 2006 (588-8)
154	Roman Gabriel, 1962-72	1.46	Jared Goff, 2017 (477-7)
142	Jim Everett, 1986-92	1.75	Roman Gabriel, 1969 (399-7)
122 Seaso n	Marc Bulger, 2001-09	2.54	Rookie (Qualifiers) Sam Bradford, 2010 (590-15)
41	Kurt Warner, 1999	3.56	Dieter Brock, 1985 (365-13)
36	Kurt Warner, 2001	4.07	Tony Banks, 1996 (368-15)
32	Jared Goff, 2018	*	
	, Rookie	7	TIMES SACKED (5)
18	Sam Bradford, 2010	Career	
16	Dieter Brock, 1985	279	Roman Gabriel, 1962-72
15	Tony Banks, 1996	254	Marc Bulger, 2001-09
Game	Dala Waterfield on New York Dulldon 44/07/40	186	Jim Everett, 1986-93
5	Bob Waterfield, vs. New York Bulldogs, 11/27/49	Season	Distar Proof 1005
	Norm Van Brocklin, vs. Detroit, 10/29/50	51 49	Dieter Brock, 1985
	Norm Van Brocklin, at New York Yanks, 9/28/51 Bob Waterfield, vs. Green Bay, 12/16/51	48	Marc Bulger, 2006 Roman Gabriel, 1966
	Roman Gabriel, vs. Cleveland, 12/12/65	40	Tony Banks, 1996
	Vince Ferragamo, vs. New Orleans, 11/2/80	Game	Tony Banko, 1000
	Vince Ferragamo, vs. San Francisco, 10/23/83	10	Bill Munson, at San Francisco, 12/6/64
	Jim Everett, at New York Giants, 9/25/88		James Harris, vs. San Francisco, 10/11/76
	Kurt Warner, vs. San Francisco, 10/10/99	8	Roman Gabriel, at Green Bay, 9/25/66
	Jared Goff, vs. Minnesota, 9/27/18	_	Tony Banks, vs. San Francisco, 10/25/98
4	Many times, last by Jared Goff, vs. San Francisco,	7	Many times, Last by Jared Goff vs.
Como	12/30/18	Come	Arizona, 1/1/17
Game, 6	Opponent Patrick Mahomes, vs. Kansas City, 11/19/18	Game, O 10	Bob Barry, vs. Atlanta 9/28/65
5	Dan Marino, vs. Miami, 12/14/86	9	Mike Ray, vs. Tampa Bay, 11/5/78
4	Many times, last by Jameis Winston,	ľ	Dave Wilson, vs. New Orleans, 11/3/85
•	vs. Tampa Bay, 9/29/19		Steve Beuerlein, at Los Angeles Raiders, 9/18/88
Most G	ames, Four or More Touchdowns Passes, Career		Rob Johnson, at Buffalo, 9/20/98
6	Norm Van Brocklin, 1949-57		Kevin Kolb, vs. Arizona, 10/4/12
	Jim Everett, 1986-93	8	Joe Montana, at San Francisco, 12/18/88
5	Vince Ferragamo, 1977-80, 1982-84		Daunte Culpepper, vs. Minnesota, 11/30/03
M = = 4 O	Jared Goff, 2016-18	8	Colin Kaepernick, at San Francisco, 11/3/15
	ames, Four or More Touchdowns Passes, Season	*	PASS RECEIVING - RECEPTIONS
4	Vince Ferragamo, 1980 Kurt Warner, 2001	Most Sos	asons Leading Team
3	Jared Goff, 2018	9	Henry Ellard, 1984-93
2	Norm Van Brocklin, 1957	7	Torry Holt, 1999-2008
_	Jim Everett, 1988	5	Tom Fears, 1948-55
	Jim Everett, 1990		nsecutive Seasons Leading Team
	Kurt Warner, 2000	8	Henry Ellard, 1984-91
	Jared Goff, 2017	7	Torry Holt, 2002-08
		4	Jim Phillips, 1960-63
		Career	Janes Bruss, 1004 2007
	LIAD INTERCEDED	942 869	Isaac Bruce, 1994-2007
	HAD INTERCEPTED	593	Torry Holt, 1999-2008 Henry Ellard, 1983-1993
Career		Season	116111 y Eliaiu, 1300-1330
128	Bob Waterfield, 1945-52	119	Isaac Bruce, 1995
127	Norm Van Brocklin, 1949-57	117	Torry Holt, 2003
123	Jim Everett, 1986-93	102	Torry Holt, 2005

Season, Rookie 62 Cooper Kupp, 2017 54 Eddie Kennison, 1996 53 Donnie Avery, 2008 Season, Running Back	Most Games, 100 or More Yards Pass Receiving, Season 10 Torry Holt, 2003 9 Isaac Bruce, 1995 8 Elroy Hirsch, 1951 Torry Holt, 2000
90 Steven Jackson, 2006 87 Marshall Faulk, 1999 83 Marshall Faulk, 2001 Game 18 Tom Fears, vs. Green Bay, 12/3/50	Most Consecutive Games, 100 or More Yards, Pass Receiving 6 Isaac Bruce, 1995 5 Elroy Hirsch, 1951 Bob Boyd, 1954 4 Isaac Bruce, 2004
 Willie Anderson, at New Órleans, 11/26/89 Isaac Bruce, vs. Miami, 12/24/95 Danny Amendola, vs. Washington, 9/16/12 Dick Hoerner, vs. New York Yanks, 11/19/50 	 3 Brandin Cooks, 2018 Most Consecutive Games, 150 or More Yards, Pass Receiving 3 Isaac Bruce, 1995
Game, Opponent 16	2 Tom Fears, 1950-51 Torry Holt, 2000, 2003, 2004 AVERAGE GAIN - RECEIVING Career (150 receptions)
Most Consecutive Games, Pass Reception 153 Torry Holt, 1999-2008 81 Henry Ellard, 1986-92 Marshall Faulk, 1999-2004 70 Jim Phillips, 1958-63	20.5 Bob Boyd, 1950-57 (176-3,611) 20.3 Willie Anderson, 1988-94 (259-5,246) 18.3 Elroy Hirsch, 1949-57 (343-6,289) Game (3 receptions) *63.0 Torry Holt, at Atlanta, 9/24/00 (3-189)
Most Seasons 50 or More Pass Receptions 11 Isaac Bruce, 1995-97, 1999-2004, 2006-07 10 Torry Holt, 1999-2008 7 Henry Ellard, 1985, 1987-1991, 1993	50.3 Jack Snow, at Baltimore, 10/15/67 (3-151) 49.7 Bob Boyd, at Green Bay, 10/17/54 (3-149) Game (3 receptions), Opponent 55.3 Koren Robinson, vs. Seattle, 10/20/02 (3-166)
RECEIVING YARDS	49.3 Charley Taylor, vs. Washington, 10/22/67 (3-148) 44.0 Charles Wilson, vs. Tampa Bay, 12/11/94 (4-176)
Most Seasons Leading Team 9 Henry Ellard, 1984-91, 1993 Torry Holt, 2000-08	RECEIVING TOUCHDOWNS Career
5 Tom Fears, 1948-55 Most Consecutive Seasons Leading Team 9 Torry Holt, 2000-08 8 Henry Ellard, 1984-91	84 Isaac Bruce, 1994-2007 74 Torry Holt, 1999-2008 53 Elroy Hirsch, 1949-57 Season
4 Jim Phillips, 1960-63 Career 14,109 Isaac Bruce, 1994-2007 12,660 Torry Holt, 1999-2008	17 Elroy Hirsch,1951 13 Harold Jackson, 1973 Isaac Bruce, 1995 12 Isaac Bruce, 1999
9,761 Henry Ellard, 1983-93 Season 1,781 Isaac Bruce, 1995	Torry Holt, 2003 Season, Rookie 10 Bucky Pope, 1964
1,696 Torry Holt, 2003 1,635 Torry Holt, 2000 Season, Rookie 924 Eddie Kennison, 1996	8 Eddie Kennison, 1996 6 Leon Clarke, 1956 Torry Holt, 1999 Game
869 Cooper Kupp, 2017 788 Torry Holt, 1999 Season, Running Back 1,049 Marshall Faulk, 1999	4 Bob Shaw, vs. Washington, 12/11/49 Elroy Hirsch, at New York Yanks, 9/28/51 Harold Jackson, vs. Dallas, 10/14/73 Isaac Bruce, vs. San Francisco, 10/10/99
830 Marshall Faulk, 2000 825 Amp Lee, 1997 Game *336 Willie Anderson, at New Orleans, 11/26/89	3 Many times, Last by Torry Holt, vs. Seattle, 10/15/06 2 Many times, Last by Brandin Cooks and Josh Reynolds vs. Kansas City 12/30/18 Game, Opponent
303 Jim Benton, at Detroit, 11/22/45 238 Harold Jackson, vs. Dallas, 10/14/73 Game, Rookie 226 Eddie Kennison, at Atlanta, 12/15/96	 4 Mike Ditka, vs. Chicago, 10/13/63 3 Many times, last by Torrey Smith, vs. Baltimore, 9/25/11 2 Many times, last by Tyreek Hill and Chris Conley, vs.
208 Jim Phillips, at Green Bay, 11/16/58 163 Donnie Avery, at New England, 10/26/08 Game, Opponent 286 John Taylor, vs. San Francisco, 12/11/89	Kansas City, 11/19/18 Most Consecutive Games, Touchdown 11 Elroy Hirsch, 1950-51 6 Henry Ellard, 1988-89
257 Billy Wilson, vs. San Francisco, 10/3/54 241 Jerry Rice, at San Francisco, 12/9/85 Longest Pass Reception 96t Ollie Matson (from Frank Ryan), vs. Pittsburgh,10/1/61	5 Jim Benton, 1938-39 Jack Snow, 1967-68 Harold Jackson, 1973 Torry Holt, 2003, 2006
95t Bucky Pope (from Bill Munson), vs. Green Bay, 12/13/64	PUNTING
94t Robert Woods (from Jared Goff), vs. Houston, 11/12/17 Most Seasons, 1,000 or More Yards Pass Receiving	Career 598 Johnny Hekker, 2012-present 449 Donnie Jones, 2007-11
8 Isaac Bruce, 1995-96, 1999-2002, 2004 2006 8 Torry Holt, 2000-07 4 Henry Ellard, 1988-91	432 Dale Hatcher, 1985-89, 1991 Season 105 Donnie Jones, 2011
Most Games, 100 or More Yards Pass Receiving, Career 46 Torry Holt, 1999-2008 43 Isaac Bruce, 1994-2007 26 Henry Ellard, 1983-93	98 Johnny Hekker, 2016 97 Dale Hatcher, 1986 96 Johnny Hekker, 2015

Season,			LeRoy Irvin, 1980-89
93 87	Ken Clark, 1979		Eddie Kennison, 1996-98
82	Dale Hatcher, 1985 Johnny Hekker, 2012	Most Co	Az-Zahir Hakim, 1998-2001 onsecutive Seasons Leading Team
77	Rusty Jackson, 1976	5	Henry Ellard, 1983-87
Game	Deden Hell v. O. o. Dev 44/00/00	4	Jim Bertelsen, 1972-76
12	Parker Hall, vs. Green Bay, 11/26/39 Rusty Jackson, at San Francisco, 11/21/76	3	Verda (V.T.) Smith, 1949-51 Woodley Lewis, 1952-54
11	Danny Villanueva, vs. Dallas, 9/30/62		Alvin Haymond, 1969-71
	Danny Villanueva, at Pittsburgh, 9/13/64		LeRoy Irvin, 1980-82
	Donnie Jones, vs. San Francisco, 1/3/2010		Eddie Kennison, 1996-98
Game, O	Johnny Hekker, vs. San Francisco, 9/26/13	*	Az-Zahir Hakim, 1999-2001
14	George Taliafesero, vs. New York Yanks, 9/28/51		PUNT RETURNS
11	Tom Girard, vs. Green Bay, 12/3/50	Career	T
	Gerry Collins, vs. Cleveland, 12/12/65	158	Tavon Austin, 2013-2017
	Bobby Joe Green, at Chicago, 12/2/73 Tom Wittum, at San Francisco, 11/21/76	146 135	LeRoy Irvin, 1980-89 Henry Ellard, 1983-93
	Hermon Weaver, at Seattle, 11/4/79	Season	
10	Many times, Last by Tommy Barnhardt,	56	Eddie Brown, 1979
Longest	at New Orleans, 11/26/89	53	Alvin Haymond, 1970 Todd Kinchen, 1995
88	Bob Waterfield, at Green Bay, 10/17/48	52	Jackie Wallace, 1978
86	Bob Waterfield, at Green Bay, 10/5/47	Season,	
80	Donnie Jones, at Seattle, 10/21/07	42	LeRoy Irvin, 1980
Longest	Parker Hall, vs. Philadelphia 12/3/39 Punt, Opponent	30 29	Tavon Austin, 2013 Darryl Henley, 1989
76	Sammy Baugh, at Washington, 11/5/44		Eddie Kennison, 1996
75	Sam Baker, vs. Dallas, 9/30/62	27	Verda (V.T.) Smith, 1949
74	Jack Jacobs, at Green Bay, 10/5/47	Game 7	Many times, last by Tavon Austin, vs. Atlanta,
(5)	AVERAGE GROSS YARDS PUNTING		12/11/16
	250 punts)	6	Many times, last by Vernon Turner, vs. New England,
47.1 46.6	Johnny Hekker, 2012-present (598 - 28,179) Donnie Jones, 2007-11 (449 - 20,924)	5	9/13/92 Many times, last by Danny Amendola, vs. San
44.3	Danny Villanueva, 1961-64 (296 -13,009)		Francisco, 1/3/2010
	(Qualifiers)		pponent Land Action 10/0/70
50.0 47.9	Donnie Jones, 2008 (82-4,100) Johnny Hekker, 2015 (96-4,601)	8	Kevin Miller vs. Minnesota, 12/2/79 DeSean Jackson, at Philadelphia, 9/7/08
47.9	Johnny Hekker, 2017 (65-3,113)	7	Many times, last by Leon Washington, vs. Seattle,
47.8	Johnny Hekker, 2016 (98-4,680)		11/20/11
Season,	Johnny Hekker, 2016 (98-4,680) Rookie (Qualifiers)	*	
Season, 45.8	Johnny Hekker, 2016 (98-4,680) Rookie (Qualifiers) Johnny Hekker, 2012 (82-3,756)	Career	11/20/11
Season, 45.8 43.6 43.2	Johnny Hekker, 2016 (98-4,680) Rookie (Qualifiers) Johnny Hekker, 2012 (82-3,756) John Misko, 1982 (45-1,961) Dale Hatcher, 1985 (87-3,735)	Career 1,527	11/20/11
Season, 45.8 43.6 43.2 Game (4	Johnny Hekker, 2016 (98-4,680) Rookie (Qualifiers) Johnny Hekker, 2012 (82-3,756) John Misko, 1982 (45-1,961) Dale Hatcher, 1985 (87-3,735) punts)	1,527 1,451	11/20/11 PUNT RETURN YARDS GAINED Henry Ellard, 1983-93 LeRoy Irvin, 1980-89
Season, 45.8 43.6 43.2 Game (4 56.9	Johnny Hekker, 2016 (98-4,680) Rookie (Qualifiers) Johnny Hekker, 2012 (82-3,756) John Misko, 1982 (45-1,961) Dale Hatcher, 1985 (87-3,735) punts) Johnny Hekker, vs. Arizona, 10/4/12 (7-398)	1,527 1,451 1,356	11/20/11 PUNT RETURN YARDS GAINED Henry Ellard, 1983-93
Season, 45.8 43.6 43.2 Game (4 56.9 56.4	Johnny Hekker, 2016 (98-4,680) Rookie (Qualifiers) Johnny Hekker, 2012 (82-3,756) John Misko, 1982 (45-1,961) Dale Hatcher, 1985 (87-3,735) punts) Johnny Hekker, vs. Arizona, 10/4/12 (7-398) Johnny Hekker vs. Philadelphia, 12/10/17 (5-282)	1,527 1,451	Henry Ellard, 1983-93 LeRoy Irvin, 1980-89 Tavon Austin, 2013-2017
Season, 45.8 43.6 43.2 Game (4 56.9 56.4 56.3 56.2	Johnny Hekker, 2016 (98-4,680) Rookie (Qualifiers) Johnny Hekker, 2012 (82-3,756) John Misko, 1982 (45-1,961) Dale Hatcher, 1985 (87-3,735) punts) Johnny Hekker, vs. Arizona, 10/4/12 (7-398) Johnny Hekker vs. Philadelphia, 12/10/17 (5-282) Donnie Jones, vs. Arizona, 11/22/09 (4-225) Donnie Jones, vs. Buffalo, 9/28/08 (5-281)	1,527 1,451 1,356 Season 618 615	Henry Ellard, 1983-93 LeRoy Irvin, 1980-89 Tavon Austin, 2013-2017 Jackie Wallace, 1978 LeRoy Irvin, 1981
Season, 45.8 43.6 43.2 Game (4 56.9 56.4 56.3 56.2 Game, O	Johnny Hekker, 2016 (98-4,680) Rookie (Qualifiers) Johnny Hekker, 2012 (82-3,756) John Misko, 1982 (45-1,961) Dale Hatcher, 1985 (87-3,735) punts) Johnny Hekker, vs. Arizona, 10/4/12 (7-398) Johnny Hekker vs. Philadelphia, 12/10/17 (5-282) Donnie Jones, vs. Arizona, 11/22/09 (4-225) Donnie Jones, vs. Buffalo, 9/28/08 (5-281)	1,527 1,451 1,356 Season 618 615 501	Henry Ellard, 1983-93 LeRoy Irvin, 1980-89 Tavon Austin, 2013-2017 Jackie Wallace, 1978 LeRoy Irvin, 1981 Henry Ellard, 1985
Season, 45.8 43.6 43.2 Game (4 56.9 56.4 56.3 56.2 Game, O 59.5	Johnny Hekker, 2016 (98-4,680) Rookie (Qualifiers) Johnny Hekker, 2012 (82-3,756) John Misko, 1982 (45-1,961) Dale Hatcher, 1985 (87-3,735) punts) Johnny Hekker, vs. Arizona, 10/4/12 (7-398) Johnny Hekker vs. Philadelphia, 12/10/17 (5-282) Donnie Jones, vs. Arizona, 11/22/09 (4-225) Donnie Jones, vs. Buffalo, 9/28/08 (5-281) pponent (4 Punts) Mike Scifres, vs. Chargers, 10/17/10 (6-357)	1,527 1,451 1,356 Season 618 615 501 Season,	PUNT RETURN YARDS GAINED Henry Ellard, 1983-93 LeRoy Irvin, 1980-89 Tavon Austin, 2013-2017 Jackie Wallace, 1978 LeRoy Irvin, 1981 Henry Ellard, 1985 Rookie
Season, 45.8 43.6 43.2 Game (4 56.9 56.4 56.3 56.2 Game, O	Johnny Hekker, 2016 (98-4,680) Rookie (Qualifiers) Johnny Hekker, 2012 (82-3,756) John Misko, 1982 (45-1,961) Dale Hatcher, 1985 (87-3,735) punts) Johnny Hekker, vs. Arizona, 10/4/12 (7-398) Johnny Hekker vs. Philadelphia, 12/10/17 (5-282) Donnie Jones, vs. Arizona, 11/22/09 (4-225) Donnie Jones, vs. Buffalo, 9/28/08 (5-281)	1,527 1,451 1,356 Season 618 615 501	Henry Ellard, 1983-93 LeRoy Irvin, 1980-89 Tavon Austin, 2013-2017 Jackie Wallace, 1978 LeRoy Irvin, 1981 Henry Ellard, 1985
Season, 45.8 43.6 43.2 Game (4 56.9 56.3 56.2 Game, O 59.5 57.3 56.8	Johnny Hekker, 2016 (98-4,680) Rookie (Qualifiers) Johnny Hekker, 2012 (82-3,756) John Misko, 1982 (45-1,961) Dale Hatcher, 1985 (87-3,735) punts) Johnny Hekker, vs. Arizona, 10/4/12 (7-398) Johnny Hekker vs. Philadelphia, 12/10/17 (5-282) Donnie Jones, vs. Arizona, 11/22/09 (4-225) Donnie Jones, vs. Buffalo, 9/28/08 (5-281) pponent (4 Punts) Mike Scifres, vs. Chargers, 10/17/10 (6-357) Fred Morrison, at Chicago Bears, 11/16/52 (4-229) Sammy Baugh, at Washington, 10/26/41 (6-341)	1,527 1,451 1,356 Season 618 615 501 Season, 427 423 296	PUNT RETURN YARDS GAINED Henry Ellard, 1983-93 LeRoy Irvin, 1980-89 Tavon Austin, 2013-2017 Jackie Wallace, 1978 LeRoy Irvin, 1981 Henry Ellard, 1985 Rookie Verda (V.T.) Smith, 1949
Season, 45.8 43.6 43.2 Game (4 56.9 56.4 56.3 56.2 Game, O 59.5 57.3 56.8	Johnny Hekker, 2016 (98-4,680) Rookie (Qualifiers) Johnny Hekker, 2012 (82-3,756) John Misko, 1982 (45-1,961) Dale Hatcher, 1985 (87-3,735) punts) Johnny Hekker, vs. Arizona, 10/4/12 (7-398) Johnny Hekker vs. Philadelphia, 12/10/17 (5-282) Donnie Jones, vs. Arizona, 11/22/09 (4-225) Donnie Jones, vs. Buffalo, 9/28/08 (5-281) pponent (4 Punts) Mike Scifres, vs. Chargers, 10/17/10 (6-357) Fred Morrison, at Chicago Bears, 11/16/52 (4-229)	1,527 1,451 1,356 Season 618 615 501 Season, 427 423 296 Game	PUNT RETURN YARDS GAINED Henry Ellard, 1983-93 LeRoy Irvin, 1980-89 Tavon Austin, 2013-2017 Jackie Wallace, 1978 LeRoy Irvin, 1981 Henry Ellard, 1985 Rookie Verda (V.T.) Smith, 1949 Eddie Kennison, 1996 Henry Ellard, 1983
Season, 45.8 43.6 43.2 Game (4 56.9 56.3 56.2 Game, O 59.5 57.3 56.8	Johnny Hekker, 2016 (98-4,680) Rookie (Qualifiers) Johnny Hekker, 2012 (82-3,756) John Misko, 1982 (45-1,961) Dale Hatcher, 1985 (87-3,735) punts) Johnny Hekker, vs. Arizona, 10/4/12 (7-398) Johnny Hekker vs. Philadelphia, 12/10/17 (5-282) Donnie Jones, vs. Arizona, 11/22/09 (4-225) Donnie Jones, vs. Buffalo, 9/28/08 (5-281) pponent (4 Punts) Mike Scifres, vs. Chargers, 10/17/10 (6-357) Fred Morrison, at Chicago Bears, 11/16/52 (4-229) Sammy Baugh, at Washington, 10/26/41 (6-341)	1,527 1,451 1,356 Season 618 615 501 Season, 427 423 296 Game *207	PUNT RETURN YARDS GAINED Henry Ellard, 1983-93 LeRoy Irvin, 1980-89 Tavon Austin, 2013-2017 Jackie Wallace, 1978 LeRoy Irvin, 1981 Henry Ellard, 1985 Rookie Verda (V.T.) Smith, 1949 Eddie Kennison, 1996 Henry Ellard, 1983 LeRoy Irvin, at Atlanta, 11/14/81
Season, 45.8 43.6 43.2 Game (4 56.9 56.3 56.2 Game, O 59.5 57.3 56.8 Career	Johnny Hekker, 2016 (98-4,680) Rookie (Qualifiers) Johnny Hekker, 2012 (82-3,756) John Misko, 1982 (45-1,961) Dale Hatcher, 1985 (87-3,735) punts) Johnny Hekker, vs. Arizona, 10/4/12 (7-398) Johnny Hekker vs. Philadelphia, 12/10/17 (5-282) Donnie Jones, vs. Arizona, 11/22/09 (4-225) Donnie Jones, vs. Buffalo, 9/28/08 (5-281) Pponent (4 Punts) Mike Scifres, vs. Chargers, 10/17/10 (6-357) Fred Morrison, at Chicago Bears, 11/16/52 (4-229) Sammy Baugh, at Washington, 10/26/41 (6-341) PUNTS HAD BLOCKED	1,527 1,451 1,356 Season 618 615 501 Season, 427 423 296 Game *207 145 143	PUNT RETURN YARDS GAINED Henry Ellard, 1983-93 LeRoy Irvin, 1980-89 Tavon Austin, 2013-2017 Jackie Wallace, 1978 LeRoy Irvin, 1981 Henry Ellard, 1985 Rookie Verda (V.T.) Smith, 1949 Eddie Kennison, 1996 Henry Ellard, 1983 LeRoy Irvin, at Atlanta, 11/14/81 Tavon Austin, at Indianapolis, 11/10/13 Tavon Austin, at Washington, 12/7/14
Season, 45.8 43.6 43.2 Game (4 56.9 56.4 56.3 56.2 Game, O 59.5 57.3 56.8 Career 5	Johnny Hekker, 2016 (98-4,680) Rookie (Qualifiers) Johnny Hekker, 2012 (82-3,756) John Misko, 1982 (45-1,961) Dale Hatcher, 1985 (87-3,735) punts) Johnny Hekker, vs. Arizona, 10/4/12 (7-398) Johnny Hekker vs. Philadelphia, 12/10/17 (5-282) Donnie Jones, vs. Arizona, 11/22/09 (4-225) Donnie Jones, vs. Buffalo, 9/28/08 (5-281) pponent (4 Punts) Mike Scifres, vs. Chargers, 10/17/10 (6-357) Fred Morrison, at Chicago Bears, 11/16/52 (4-229) Sammy Baugh, at Washington, 10/26/41 (6-341) PUNTS HAD BLOCKED	1,527 1,451 1,356 Season 618 615 501 Season, 427 423 296 Game *207 145 143 Game, O	Henry Ellard, 1983-93 LeRoy Irvin, 1980-89 Tavon Austin, 2013-2017 Jackie Wallace, 1978 LeRoy Irvin, 1981 Henry Ellard, 1985 Rookie Verda (V.T.) Smith, 1949 Eddie Kennison, 1996 Henry Ellard, 1983 LeRoy Irvin, at Atlanta, 11/14/81 Tavon Austin, at Indianapolis, 11/10/13 Tavon Austin, at Washington, 12/7/14
Season, 45.8 43.6 43.2 Game (4 56.9 56.4 56.3 56.2 Game, O 59.5 57.3 56.8 Career 5 4 2 Season	Johnny Hekker, 2016 (98-4,680) Rookie (Qualifiers) Johnny Hekker, 2012 (82-3,756) John Misko, 1982 (45-1,961) Dale Hatcher, 1985 (87-3,735) punts) Johnny Hekker, vs. Arizona, 10/4/12 (7-398) Johnny Hekker vs. Philadelphia, 12/10/17 (5-282) Donnie Jones, vs. Arizona, 11/22/09 (4-225) Donnie Jones, vs. Buffalo, 9/28/08 (5-281) pponent (4 Punts) Mike Scifres, vs. Chargers, 10/17/10 (6-357) Fred Morrison, at Chicago Bears, 11/16/52 (4-229) Sammy Baugh, at Washington, 10/26/41 (6-341) PUNTS HAD BLOCKED Bob Waterfield, 1945-52 Dale Hatcher, 1985-89, 1991 Many players, last by Johnny Hekker, 2012-Present	1,527 1,451 1,356 Season 618 615 501 Season, 427 423 296 Game *207 145 143	Henry Ellard, 1983-93 LeRoy Irvin, 1980-89 Tavon Austin, 2013-2017 Jackie Wallace, 1978 LeRoy Irvin, 1981 Henry Ellard, 1985 Rookie Verda (V.T.) Smith, 1949 Eddie Kennison, 1996 Henry Ellard, 1983 LeRoy Irvin, at Atlanta, 11/14/81 Tavon Austin, at Indianapolis, 11/10/13 Tavon Austin, at Washington, 12/7/14 Deponent Tyrone Hughes, vs. New Orleans, 10/3/93
Season, 45.8 43.6 43.2 Game (4 56.9 56.4 56.3 56.2 Game, O 59.5 57.3 56.8 Career 5	Johnny Hekker, 2016 (98-4,680) Rookie (Qualifiers) Johnny Hekker, 2012 (82-3,756) John Misko, 1982 (45-1,961) Dale Hatcher, 1985 (87-3,735) punts) Johnny Hekker, vs. Arizona, 10/4/12 (7-398) Johnny Hekker vs. Philadelphia, 12/10/17 (5-282) Donnie Jones, vs. Arizona, 11/22/09 (4-225) Donnie Jones, vs. Buffalo, 9/28/08 (5-281) ponent (4 Punts) Mike Scifres, vs. Chargers, 10/17/10 (6-357) Fred Morrison, at Chicago Bears, 11/16/52 (4-229) Sammy Baugh, at Washington, 10/26/41 (6-341) PUNTS HAD BLOCKED Bob Waterfield, 1945-52 Dale Hatcher, 1985-89, 1991 Many players, last by Johnny Hekker, 2012-Present Bob Waterfield, 1950	1,527 1,451 1,356 Season 618 615 501 Season, 427 423 296 Game *207 145 143 Game, O	PUNT RETURN YARDS GAINED Henry Ellard, 1983-93 LeRoy Irvin, 1980-89 Tavon Austin, 2013-2017 Jackie Wallace, 1978 LeRoy Irvin, 1981 Henry Ellard, 1985 Rookie Verda (V.T.) Smith, 1949 Eddie Kennison, 1996 Henry Ellard, 1983 LeRoy Irvin, at Atlanta, 11/14/81 Tavon Austin, at Indianapolis, 11/10/13 Tavon Austin, at Washington, 12/7/14 Poponent Tyrone Hughes, vs. New Orleans, 10/3/93 Darrien Gordon, at San Diego, 11/27/94
Season, 45.8 43.6 43.2 Game (4 56.9 56.4 56.3 56.2 Game, O 59.5 57.3 56.8 Career 5 4 2 Season	Johnny Hekker, 2016 (98-4,680) Rookie (Qualifiers) Johnny Hekker, 2012 (82-3,756) John Misko, 1982 (45-1,961) Dale Hatcher, 1985 (87-3,735) punts) Johnny Hekker, vs. Arizona, 10/4/12 (7-398) Johnny Hekker vs. Philadelphia, 12/10/17 (5-282) Donnie Jones, vs. Arizona, 11/22/09 (4-225) Donnie Jones, vs. Buffalo, 9/28/08 (5-281) ponnet (4 Punts) Mike Scifres, vs. Chargers, 10/17/10 (6-357) Fred Morrison, at Chicago Bears, 11/16/52 (4-229) Sammy Baugh, at Washington, 10/26/41 (6-341) PUNTS HAD BLOCKED Bob Waterfield, 1945-52 Dale Hatcher, 1985-89, 1991 Many players, last by Johnny Hekker, 2012-Present Bob Waterfield, 1950 Jon Kilgore, 1967 Rusty Jackson, 1976	1,527 1,451 1,356 Season 618 615 501 Season, 427 423 296 Game *207 145 143 Game, O 128	PUNT RETURN YARDS GAINED Henry Ellard, 1983-93 LeRoy Irvin, 1980-89 Tavon Austin, 2013-2017 Jackie Wallace, 1978 LeRoy Irvin, 1981 Henry Ellard, 1985 Rookie Verda (V.T.) Smith, 1949 Eddie Kennison, 1996 Henry Ellard, 1983 LeRoy Irvin, at Atlanta, 11/14/81 Tavon Austin, at Indianapolis, 11/10/13 Tavon Austin, at Washington, 12/7/14 Poponent Tyrone Hughes, vs. New Orleans, 10/3/93 Darrien Gordon, at San Diego, 11/27/94 Patrick Peterson, at Arizona, 11/6/11 Dana McLemore, at San Francisco, 11/16/80
Season, 45.8 43.6 43.2 Game (4 56.9 56.4 56.3 56.2 Game, O 59.5 57.3 56.8 Career 5 4 2 Season	Johnny Hekker, 2016 (98-4,680) Rookie (Qualifiers) Johnny Hekker, 2012 (82-3,756) John Misko, 1982 (45-1,961) Dale Hatcher, 1985 (87-3,735) punts) Johnny Hekker, vs. Arizona, 10/4/12 (7-398) Johnny Hekker vs. Philadelphia, 12/10/17 (5-282) Donnie Jones, vs. Arizona, 11/22/09 (4-225) Donnie Jones, vs. Buffalo, 9/28/08 (5-281) pponent (4 Punts) Mike Scifres, vs. Chargers, 10/17/10 (6-357) Fred Morrison, at Chicago Bears, 11/16/52 (4-229) Sammy Baugh, at Washington, 10/26/41 (6-341) PUNTS HAD BLOCKED Bob Waterfield, 1945-52 Dale Hatcher, 1985-89, 1991 Many players, last by Johnny Hekker, 2012-Present Bob Waterfield, 1950 Jon Kilgore, 1967 Rusty Jackson, 1976 Glen Walker, 1978	1,527 1,451 1,356 Season 618 615 501 Season, 427 423 296 Game *207 145 143 Game, O 128	PUNT RETURN YARDS GAINED Henry Ellard, 1983-93 LeRoy Irvin, 1980-89 Tavon Austin, 2013-2017 Jackie Wallace, 1978 LeRoy Irvin, 1981 Henry Ellard, 1985 Rookie Verda (V.T.) Smith, 1949 Eddie Kennison, 1996 Henry Ellard, 1983 LeRoy Irvin, at Atlanta, 11/14/81 Tavon Austin, at Indianapolis, 11/10/13 Tavon Austin, at Washington, 12/7/14 Poponent Tyrone Hughes, vs. New Orleans, 10/3/93 Darrien Gordon, at San Diego, 11/27/94 Patrick Peterson, at Arizona, 11/6/11 Dana McLemore, at San Francisco, 11/16/80 Robert Brooks, at Green Bay, 10/9/94
Season, 45.8 43.6 43.2 Game (4 56.9 56.4 56.3 56.2 Game, O 59.5 57.3 56.8 Career 5 4 2 Season 2	Johnny Hekker, 2016 (98-4,680) Rookie (Qualifiers) Johnny Hekker, 2012 (82-3,756) John Misko, 1982 (45-1,961) Dale Hatcher, 1985 (87-3,735) punts) Johnny Hekker, vs. Arizona, 10/4/12 (7-398) Johnny Hekker vs. Philadelphia, 12/10/17 (5-282) Donnie Jones, vs. Arizona, 11/22/09 (4-225) Donnie Jones, vs. Buffalo, 9/28/08 (5-281) pponent (4 Punts) Mike Scifres, vs. Chargers, 10/17/10 (6-357) Fred Morrison, at Chicago Bears, 11/16/52 (4-229) Sammy Baugh, at Washington, 10/26/41 (6-341) PUNTS HAD BLOCKED Bob Waterfield, 1945-52 Dale Hatcher, 1985-89, 1991 Many players, last by Johnny Hekker, 2012-Present Bob Waterfield, 1950 Jon Kilgore, 1967 Rusty Jackson, 1976 Glen Walker, 1978 Ken Clark, 1979	1,527 1,451 1,356 Season 618 615 501 Season, 427 423 296 Game *207 145 143 Game, O 128 127 125 122 Longest	PUNT RETURN YARDS GAINED Henry Ellard, 1983-93 LeRoy Irvin, 1980-89 Tavon Austin, 2013-2017 Jackie Wallace, 1978 LeRoy Irvin, 1981 Henry Ellard, 1985 Rookie Verda (V.T.) Smith, 1949 Eddie Kennison, 1996 Henry Ellard, 1983 LeRoy Irvin, at Atlanta, 11/14/81 Tavon Austin, at Indianapolis, 11/10/13 Tavon Austin, at Washington, 12/7/14 Poponent Tyrone Hughes, vs. New Orleans, 10/3/93 Darrien Gordon, at San Diego, 11/27/94 Patrick Peterson, at Arizona, 11/6/11 Dana McLemore, at San Francisco, 11/16/80 Robert Brooks, at Green Bay, 10/9/94 Punt Return
Season, 45.8 43.6 43.2 Game (4 56.9 56.3 56.2 Game, O 59.5 57.3 56.8 Career 5 4 2 Season 2	Johnny Hekker, 2016 (98-4,680) Rookie (Qualifiers) Johnny Hekker, 2012 (82-3,756) John Misko, 1982 (45-1,961) Dale Hatcher, 1985 (87-3,735) punts) Johnny Hekker, vs. Arizona, 10/4/12 (7-398) Johnny Hekker vs. Philadelphia, 12/10/17 (5-282) Donnie Jones, vs. Arizona, 11/22/09 (4-225) Donnie Jones, vs. Buffalo, 9/28/08 (5-281) Pponent (4 Punts) Mike Scifres, vs. Chargers, 10/17/10 (6-357) Fred Morrison, at Chicago Bears, 11/16/52 (4-229) Sammy Baugh, at Washington, 10/26/41 (6-341) PUNTS HAD BLOCKED Bob Waterfield, 1945-52 Dale Hatcher, 1985-89, 1991 Many players, last by Johnny Hekker, 2012-Present Bob Waterfield, 1950 Jon Kilgore, 1967 Rusty Jackson, 1976 Glen Walker, 1978 Ken Clark, 1979 Many times, last by Johnny Hekker, 2019	1,527 1,451 1,356 Season 618 615 501 Season, 427 423 296 Game *207 145 143 Game, O 128	PUNT RETURN YARDS GAINED Henry Ellard, 1983-93 LeRoy Irvin, 1980-89 Tavon Austin, 2013-2017 Jackie Wallace, 1978 LeRoy Irvin, 1981 Henry Ellard, 1985 Rookie Verda (V.T.) Smith, 1949 Eddie Kennison, 1996 Henry Ellard, 1983 LeRoy Irvin, at Atlanta, 11/14/81 Tavon Austin, at Indianapolis, 11/10/13 Tavon Austin, at Washington, 12/7/14 Poponent Tyrone Hughes, vs. New Orleans, 10/3/93 Darrien Gordon, at San Diego, 11/27/94 Patrick Peterson, at Arizona, 11/6/11 Dana McLemore, at San Francisco, 11/16/80 Robert Brooks, at Green Bay, 10/9/94
Season, 45.8 43.6 43.2 Game (4 56.9 56.4 56.3 56.2 Game, O 59.5 57.3 56.8 Career 5 4 2 Season 2	Johnny Hekker, 2016 (98-4,680) Rookie (Qualifiers) Johnny Hekker, 2012 (82-3,756) John Misko, 1982 (45-1,961) Dale Hatcher, 1985 (87-3,735) punts) Johnny Hekker, vs. Arizona, 10/4/12 (7-398) Johnny Hekker vs. Philadelphia, 12/10/17 (5-282) Donnie Jones, vs. Arizona, 11/22/09 (4-225) Donnie Jones, vs. Buffalo, 9/28/08 (5-281) ponent (4 Punts) Mike Scifres, vs. Chargers, 10/17/10 (6-357) Fred Morrison, at Chicago Bears, 11/16/52 (4-229) Sammy Baugh, at Washington, 10/26/41 (6-341) PUNTS HAD BLOCKED Bob Waterfield, 1945-52 Dale Hatcher, 1985-89, 1991 Many players, last by Johnny Hekker, 2012-Present Bob Waterfield, 1950 Jon Kilgore, 1967 Rusty Jackson, 1976 Glen Walker, 1978 Ken Clark, 1979 Many times, last by Johnny Hekker, 2019 nsecutive Punts, None Blocked Donnie Jones, 2007-2011	1,527 1,451 1,356 Season 618 615 501 Season, 427 423 296 Game *207 145 143 Game, O 128 127 125 122 Longest *103t 98t 90t	PUNT RETURN YARDS GAINED Henry Ellard, 1983-93 LeRoy Irvin, 1980-89 Tavon Austin, 2013-2017 Jackie Wallace, 1978 LeRoy Irvin, 1981 Henry Ellard, 1985 Rookie Verda (V.T.) Smith, 1949 Eddie Kennison, 1996 Henry Ellard, 1983 LeRoy Irvin, at Atlanta, 11/14/81 Tavon Austin, at Indianapolis, 11/10/13 Tavon Austin, at Washington, 12/7/14 Poponent Tyrone Hughes, vs. New Orleans, 10/3/93 Darrien Gordon, at San Diego, 11/27/94 Patrick Peterson, at Arizona, 11/6/11 Dana McLemore, at San Francisco, 11/16/80 Robert Brooks, at Green Bay, 10/9/94 Punt Return Robert Bailey, at New Orleans, 10/23/94 Tavon Austin, at Indianapolis, 11/10/13 Dick Bass, vs. Green Bay, 12/17/61
Season, 45.8 43.6 43.2 Game (4 56.9 56.4 56.3 56.2 Game, O 59.5 57.3 56.8 Career 5 4 2 Season 2	Johnny Hekker, 2016 (98-4,680) Rookie (Qualifiers) Johnny Hekker, 2012 (82-3,756) John Misko, 1982 (45-1,961) Dale Hatcher, 1985 (87-3,735) punts) Johnny Hekker, vs. Arizona, 10/4/12 (7-398) Johnny Hekker vs. Philadelphia, 12/10/17 (5-282) Donnie Jones, vs. Arizona, 11/22/09 (4-225) Donnie Jones, vs. Buffalo, 9/28/08 (5-281) ponent (4 Punts) Mike Scifres, vs. Chargers, 10/17/10 (6-357) Fred Morrison, at Chicago Bears, 11/16/52 (4-229) Sammy Baugh, at Washington, 10/26/41 (6-341) PUNTS HAD BLOCKED Bob Waterfield, 1945-52 Dale Hatcher, 1985-89, 1991 Many players, last by Johnny Hekker, 2012-Present Bob Waterfield, 1950 Jon Kilgore, 1967 Rusty Jackson, 1976 Glen Walker, 1978 Ken Clark, 1979 Many times, last by Johnny Hekker, 2019 nsecutive Punts, None Blocked Donnie Jones, 2007-2011 Sean Landeta, 1993-96, 2003-04	1,527 1,451 1,356 Season 618 615 501 Season, 427 423 296 Game *207 145 143 Game, O 128 127 125 122 Longest *103t 98t 90t 90t	PUNT RETURN YARDS GAINED Henry Ellard, 1983-93 LeRoy Irvin, 1980-89 Tavon Austin, 2013-2017 Jackie Wallace, 1978 LeRoy Irvin, 1981 Henry Ellard, 1985 Rookie Verda (V.T.) Smith, 1949 Eddie Kennison, 1996 Henry Ellard, 1983 LeRoy Irvin, at Atlanta, 11/14/81 Tavon Austin, at Indianapolis, 11/10/13 Tavon Austin, at Washington, 12/7/14 Poponent Tyrone Hughes, vs. New Orleans, 10/3/93 Darrien Gordon, at San Diego, 11/27/94 Patrick Peterson, at Arizona, 11/6/11 Dana McLemore, at San Francisco, 11/16/80 Robert Brooks, at Green Bay, 10/9/94 Punt Return Robert Bailey, at New Orleans, 10/23/94 Tavon Austin, at Indianapolis, 11/10/13 Dick Bass, vs. Green Bay, 12/17/61 Stedman Bailey vs. Seattle, 10/19/14
Season, 45.8 43.6 43.2 Game (4 56.9 56.3 56.2 Game, O 59.5 57.3 56.8 Career 5 4 2 Season 2 Most Col 425 380 370	Johnny Hekker, 2016 (98-4,680) Rookie (Qualifiers) Johnny Hekker, 2012 (82-3,756) John Misko, 1982 (45-1,961) Dale Hatcher, 1985 (87-3,735) punts) Johnny Hekker, vs. Arizona, 10/4/12 (7-398) Johnny Hekker vs. Philadelphia, 12/10/17 (5-282) Donnie Jones, vs. Arizona, 11/22/09 (4-225) Donnie Jones, vs. Buffalo, 9/28/08 (5-281) pponent (4 Punts) Mike Scifres, vs. Chargers, 10/17/10 (6-357) Fred Morrison, at Chicago Bears, 11/16/52 (4-229) Sammy Baugh, at Washington, 10/26/41 (6-341) PUNTS HAD BLOCKED Bob Waterfield, 1945-52 Dale Hatcher, 1985-89, 1991 Many players, last by Johnny Hekker, 2012-Present Bob Waterfield, 1950 Jon Kilgore, 1967 Rusty Jackson, 1976 Glen Walker, 1978 Ken Clark, 1979 Many times, last by Johnny Hekker, 2019 nsecutive Punts, None Blocked Donnie Jones, 2007-2011 Sean Landeta, 1993-96, 2003-04 Johnny Hekker, 2014-2019	1,527 1,451 1,356 Season 618 615 501 Season, 427 423 296 Game *207 145 143 Game, O 128 127 125 122 Longest *103t 98t 90t 90t 88t	PUNT RETURN YARDS GAINED Henry Ellard, 1983-93 LeRoy Irvin, 1980-89 Tavon Austin, 2013-2017 Jackie Wallace, 1978 LeRoy Irvin, 1981 Henry Ellard, 1985 Rookie Verda (V.T.) Smith, 1949 Eddie Kennison, 1996 Henry Ellard, 1983 LeRoy Irvin, at Atlanta, 11/14/81 Tavon Austin, at Indianapolis, 11/10/13 Tavon Austin, at Washington, 12/7/14 Poponent Tyrone Hughes, vs. New Orleans, 10/3/93 Darrien Gordon, at San Diego, 11/27/94 Patrick Peterson, at Arizona, 11/6/11 Dana McLemore, at San Francisco, 11/16/80 Robert Brooks, at Green Bay, 10/9/94 Punt Return Robert Bailey, at New Orleans, 10/23/94 Tavon Austin, at Indianapolis, 11/10/13 Dick Bass, vs. Green Bay, 12/17/61 Stedman Bailey vs. Seattle, 10/19/14 Tom Harmon, vs. Detroit, 11/23/47
Season, 45.8 43.6 43.2 Game (4 56.9 56.4 56.3 56.2 Game, O 59.5 57.3 56.8 Career 5 4 2 Season 2 Most Col 425 380 370	Johnny Hekker, 2016 (98-4,680) Rookie (Qualifiers) Johnny Hekker, 2012 (82-3,756) John Misko, 1982 (45-1,961) Dale Hatcher, 1985 (87-3,735) punts) Johnny Hekker, vs. Arizona, 10/4/12 (7-398) Johnny Hekker vs. Philadelphia, 12/10/17 (5-282) Donnie Jones, vs. Arizona, 11/22/09 (4-225) Donnie Jones, vs. Buffalo, 9/28/08 (5-281) pponent (4 Punts) Mike Scifres, vs. Chargers, 10/17/10 (6-357) Fred Morrison, at Chicago Bears, 11/16/52 (4-229) Sammy Baugh, at Washington, 10/26/41 (6-341) PUNTS HAD BLOCKED Bob Waterfield, 1945-52 Dale Hatcher, 1985-89, 1991 Many players, last by Johnny Hekker, 2012-Present Bob Waterfield, 1950 Jon Kilgore, 1967 Rusty Jackson, 1976 Glen Walker, 1978 Ken Clark, 1979 Many times, last by Johnny Hekker, 2019 nsecutive Punts, None Blocked Donnie Jones, 2007-2011 Sean Landeta, 1993-96, 2003-04 Johnny Hekker, 2014-2019 PUNT RETURNS	1,527 1,451 1,356 Season 618 615 501 Season, 427 423 296 Game *207 145 143 Game, O 128 127 125 122 Longest *103t 98t 90t 90t 88t 88t Longest	Henry Ellard, 1983-93 LeRoy Irvin, 1980-89 Tavon Austin, 2013-2017 Jackie Wallace, 1978 LeRoy Irvin, 1981 Henry Ellard, 1985 Rookie Verda (V.T.) Smith, 1949 Eddie Kennison, 1996 Henry Ellard, 1983 LeRoy Irvin, at Atlanta, 11/14/81 Tavon Austin, at Indianapolis, 11/10/13 Tavon Austin, at Washington, 12/7/14 Poponent Tyrone Hughes, vs. New Orleans, 10/3/93 Darrien Gordon, at San Diego, 11/27/94 Patrick Peterson, at Arizona, 11/6/11 Dana McLemore, at San Francisco, 11/16/80 Robert Brooks, at Green Bay, 10/9/94 Punt Return Robert Bailey, at New Orleans, 10/23/94 Tavon Austin, at Indianapolis, 11/10/13 Dick Bass, vs. Green Bay, 12/17/61 Stedman Bailey vs. Seattle, 10/19/14 Tom Harmon, vs. Detroit, 11/23/47 Nick Miller, vs. Arizona, 11/27/11 Punt Return, Opponent
Season, 45.8 43.6 43.2 Game (4 56.9 56.4 56.3 56.2 Game, O 59.5 57.3 56.8 Career 5 4 2 Season 2 Season 2 Most Coi 425 380 370 Most Sea	Johnny Hekker, 2016 (98-4,680) Rookie (Qualifiers) Johnny Hekker, 2012 (82-3,756) John Misko, 1982 (45-1,961) Dale Hatcher, 1985 (87-3,735) punts) Johnny Hekker, vs. Arizona, 10/4/12 (7-398) Johnny Hekker vs. Philadelphia, 12/10/17 (5-282) Donnie Jones, vs. Arizona, 11/22/09 (4-225) Donnie Jones, vs. Buffalo, 9/28/08 (5-281) pponent (4 Punts) Mike Scifres, vs. Chargers, 10/17/10 (6-357) Fred Morrison, at Chicago Bears, 11/16/52 (4-229) Sammy Baugh, at Washington, 10/26/41 (6-341) PUNTS HAD BLOCKED Bob Waterfield, 1945-52 Dale Hatcher, 1985-89, 1991 Many players, last by Johnny Hekker, 2012-Present Bob Waterfield, 1950 Jon Kilgore, 1967 Rusty Jackson, 1976 Glen Walker, 1978 Ken Clark, 1979 Many times, last by Johnny Hekker, 2019 nsecutive Punts, None Blocked Donnie Jones, 2007-2011 Sean Landeta, 1993-96, 2003-04 Johnny Hekker, 2014-2019 PUNT RETURNS asons Leading Team	1,527 1,451 1,356 Season 618 615 501 Season, 427 423 296 Game *207 145 143 Game, O 128 127 125 122 Longest *103t 98t 90t 90t 88t 88t Longest 99t	PUNT RETURN YARDS GAINED Henry Ellard, 1983-93 LeRoy Irvin, 1980-89 Tavon Austin, 2013-2017 Jackie Wallace, 1978 LeRoy Irvin, 1981 Henry Ellard, 1985 Rookie Verda (V.T.) Smith, 1949 Eddie Kennison, 1996 Henry Ellard, 1983 LeRoy Irvin, at Atlanta, 11/14/81 Tavon Austin, at Indianapolis, 11/10/13 Tavon Austin, at Washington, 12/7/14 Poponent Tyrone Hughes, vs. New Orleans, 10/3/93 Darrien Gordon, at San Diego, 11/27/94 Patrick Peterson, at Arizona, 11/6/11 Dana McLemore, at San Francisco, 11/16/80 Robert Brooks, at Green Bay, 10/9/94 Punt Return Robert Bailey, at New Orleans, 10/23/94 Tavon Austin, at Indianapolis, 11/10/13 Dick Bass, vs. Green Bay, 12/17/61 Stedman Bailey vs. Seattle, 10/19/14 Tom Harmon, vs. Detroit, 11/23/47 Nick Miller, vs. Arizona, 11/6/11 Punt Return, Opponent Patrick Peterson, at Arizona, 11/6/11
Season, 45.8 43.6 43.2 Game (4 56.9 56.3 56.2 Game, O 59.5 57.3 56.8 Career 5 4 2 Season 2 Most Col 425 380 370 Most Sea 5	Johnny Hekker, 2016 (98-4,680) Rookie (Qualifiers) Johnny Hekker, 2012 (82-3,756) John Misko, 1982 (45-1,961) Dale Hatcher, 1985 (87-3,735) punts) Johnny Hekker, vs. Arizona, 10/4/12 (7-398) Johnny Hekker vs. Philadelphia, 12/10/17 (5-282) Donnie Jones, vs. Arizona, 11/22/09 (4-225) Donnie Jones, vs. Buffalo, 9/28/08 (5-281) pponent (4 Punts) Mike Scifres, vs. Chargers, 10/17/10 (6-357) Fred Morrison, at Chicago Bears, 11/16/52 (4-229) Sammy Baugh, at Washington, 10/26/41 (6-341) PUNTS HAD BLOCKED Bob Waterfield, 1945-52 Dale Hatcher, 1985-89, 1991 Many players, last by Johnny Hekker, 2012-Present Bob Waterfield, 1950 Jon Kilgore, 1967 Rusty Jackson, 1976 Glen Walker, 1978 Ken Clark, 1979 Many times, last by Johnny Hekker, 2019 nsecutive Punts, None Blocked Donnie Jones, 2007-2011 Sean Landeta, 1993-96, 2003-04 Johnny Hekker, 2014-2019 PUNT RETURNS asons Leading Team Henry Ellard, 1983-93	1,527 1,451 1,356 Season 618 615 501 Season, 427 423 296 Game *207 145 143 Game, O 128 127 125 122 Longest *103t 98t 90t 90t 88t 88t Longest 99t 94t	Henry Ellard, 1983-93 LeRoy Irvin, 1980-89 Tavon Austin, 2013-2017 Jackie Wallace, 1978 LeRoy Irvin, 1981 Henry Ellard, 1985 Rookie Verda (V.T.) Smith, 1949 Eddie Kennison, 1996 Henry Ellard, 1983 LeRoy Irvin, at Atlanta, 11/14/81 Tavon Austin, at Indianapolis, 11/10/13 Tavon Austin, at Washington, 12/7/14 Poponent Tyrone Hughes, vs. New Orleans, 10/3/93 Darrien Gordon, at San Diego, 11/27/94 Patrick Peterson, at Arizona, 11/6/11 Dana McLemore, at San Francisco, 11/16/80 Robert Brooks, at Green Bay, 10/9/94 Punt Return Robert Bailey, at New Orleans, 10/23/94 Tavon Austin, at Indianapolis, 11/10/13 Dick Bass, vs. Green Bay, 12/17/61 Stedman Bailey vs. Seattle, 10/19/14 Tom Harmon, vs. Detroit, 11/23/47 Nick Miller, vs. Arizona, 11/6/11 Punt Return, Opponent Patrick Peterson, at Arizona, 11/6/11 Darrien Gordon, at Denver, 9/14/97
Season, 45.8 43.6 43.2 Game (4 56.9 56.4 56.3 56.2 Game, O 59.5 57.3 56.8 Career 5 4 2 Season 2 Season 2 Most Coi 425 380 370 Most Sea	Johnny Hekker, 2016 (98-4,680) Rookie (Qualifiers) Johnny Hekker, 2012 (82-3,756) John Misko, 1982 (45-1,961) Dale Hatcher, 1985 (87-3,735) punts) Johnny Hekker, vs. Arizona, 10/4/12 (7-398) Johnny Hekker vs. Philadelphia, 12/10/17 (5-282) Donnie Jones, vs. Arizona, 11/22/09 (4-225) Donnie Jones, vs. Buffalo, 9/28/08 (5-281) pponent (4 Punts) Mike Scifres, vs. Chargers, 10/17/10 (6-357) Fred Morrison, at Chicago Bears, 11/16/52 (4-229) Sammy Baugh, at Washington, 10/26/41 (6-341) PUNTS HAD BLOCKED Bob Waterfield, 1945-52 Dale Hatcher, 1985-89, 1991 Many players, last by Johnny Hekker, 2012-Present Bob Waterfield, 1950 Jon Kilgore, 1967 Rusty Jackson, 1976 Glen Walker, 1978 Ken Clark, 1979 Many times, last by Johnny Hekker, 2019 nsecutive Punts, None Blocked Donnie Jones, 2007-2011 Sean Landeta, 1993-96, 2003-04 Johnny Hekker, 2014-2019 PUNT RETURNS asons Leading Team	1,527 1,451 1,356 Season 618 615 501 Season, 427 423 296 Game *207 145 143 Game, O 128 127 125 122 Longest *103t 98t 90t 90t 88t 88t Longest 99t	PUNT RETURN YARDS GAINED Henry Ellard, 1983-93 LeRoy Irvin, 1980-89 Tavon Austin, 2013-2017 Jackie Wallace, 1978 LeRoy Irvin, 1981 Henry Ellard, 1985 Rookie Verda (V.T.) Smith, 1949 Eddie Kennison, 1996 Henry Ellard, 1983 LeRoy Irvin, at Atlanta, 11/14/81 Tavon Austin, at Indianapolis, 11/10/13 Tavon Austin, at Washington, 12/7/14 Poponent Tyrone Hughes, vs. New Orleans, 10/3/93 Darrien Gordon, at San Diego, 11/27/94 Patrick Peterson, at Arizona, 11/6/11 Dana McLemore, at San Francisco, 11/16/80 Robert Brooks, at Green Bay, 10/9/94 Punt Return Robert Bailey, at New Orleans, 10/23/94 Tavon Austin, at Indianapolis, 11/10/13 Dick Bass, vs. Green Bay, 12/17/61 Stedman Bailey vs. Seattle, 10/19/14 Tom Harmon, vs. Detroit, 11/23/47 Nick Miller, vs. Arizona, 11/6/11 Punt Return, Opponent Patrick Peterson, at Arizona, 11/6/11
Season, 45.8 43.6 43.2 Game (4 56.9 56.3 56.2 Game, O 59.5 57.3 56.8 Career 5 4 2 Season 2 Most Col 425 380 370 Most Sea 5	Johnny Hekker, 2016 (98-4,680) Rookie (Qualifiers) Johnny Hekker, 2012 (82-3,756) John Misko, 1982 (45-1,961) Dale Hatcher, 1985 (87-3,735) punts) Johnny Hekker, vs. Arizona, 10/4/12 (7-398) Johnny Hekker vs. Philadelphia, 12/10/17 (5-282) Donnie Jones, vs. Arizona, 11/22/09 (4-225) Donnie Jones, vs. Buffalo, 9/28/08 (5-281) Poponent (4 Punts) Mike Scifres, vs. Chargers, 10/17/10 (6-357) Fred Morrison, at Chicago Bears, 11/16/52 (4-229) Sammy Baugh, at Washington, 10/26/41 (6-341) PUNTS HAD BLOCKED Bob Waterfield, 1945-52 Dale Hatcher, 1985-89, 1991 Many players, last by Johnny Hekker, 2012-Present Bob Waterfield, 1950 Jon Kilgore, 1967 Rusty Jackson, 1976 Glen Walker, 1978 Ken Clark, 1979 Many times, last by Johnny Hekker, 2019 nsecutive Punts, None Blocked Donnie Jones, 2007-2011 Sean Landeta, 1993-96, 2003-04 Johnny Hekker, 2014-2019 PUNT RETURNS asons Leading Team Henry Ellard, 1983-93 Jon Arnett, 1957-63 Jim Bertelsen, 1972-76 Verda (V.T.) Smith, 1949-53	1,527 1,451 1,356 Season 618 615 501 Season, 427 423 296 Game *207 145 143 Game, O 128 127 125 122 Longest *103t 98t 90t 90t 88t 88t Longest 99t 94t 93t	PUNT RETURN YARDS GAINED Henry Ellard, 1983-93 LeRoy Irvin, 1980-89 Tavon Austin, 2013-2017 Jackie Wallace, 1978 LeRoy Irvin, 1981 Henry Ellard, 1985 Rookie Verda (V.T.) Smith, 1949 Eddie Kennison, 1996 Henry Ellard, 1983 LeRoy Irvin, at Atlanta, 11/14/81 Tavon Austin, at Indianapolis, 11/10/13 Tavon Austin, at Washington, 12/7/14 Poponent Tyrone Hughes, vs. New Orleans, 10/3/93 Darrien Gordon, at San Diego, 11/27/94 Patrick Peterson, at Arizona, 11/6/11 Dana McLemore, at San Francisco, 11/16/80 Robert Brooks, at Green Bay, 10/9/94 Punt Return Robert Bailey, at New Orleans, 10/23/94 Tavon Austin, at Indianapolis, 11/10/13 Dick Bass, vs. Green Bay, 12/17/61 Stedman Bailey vs. Seattle, 10/19/14 Tom Harmon, vs. Detroit, 11/23/47 Nick Miller, vs. Arizona, 11/6/11 Punt Return, Opponent Patrick Peterson, at Arizona, 11/6/11 Darrien Gordon, at Denver, 9/14/97 Dana McLemore, at San Francisco, 1/2/82
Season, 45.8 43.6 43.2 Game (4 56.9 56.3 56.2 Game, O 59.5 57.3 56.8 Career 5 4 2 Season 2 Most Cor 425 380 370 Most Sea 5 4	Johnny Hekker, 2016 (98-4,680) Rookie (Qualifiers) Johnny Hekker, 2012 (82-3,756) John Misko, 1982 (45-1,961) Dale Hatcher, 1985 (87-3,735) punts) Johnny Hekker, vs. Arizona, 10/4/12 (7-398) Johnny Hekker vs. Philadelphia, 12/10/17 (5-282) Donnie Jones, vs. Arizona, 11/22/09 (4-225) Donnie Jones, vs. Buffalo, 9/28/08 (5-281) ponent (4 Punts) Mike Scifres, vs. Chargers, 10/17/10 (6-357) Fred Morrison, at Chicago Bears, 11/16/52 (4-229) Sammy Baugh, at Washington, 10/26/41 (6-341) PUNTS HAD BLOCKED Bob Waterfield, 1945-52 Dale Hatcher, 1985-89, 1991 Many players, last by Johnny Hekker, 2012-Present Bob Waterfield, 1950 Jon Kilgore, 1967 Rusty Jackson, 1976 Glen Walker, 1978 Ken Clark, 1979 Many times, last by Johnny Hekker, 2019 nsecutive Punts, None Blocked Donnie Jones, 2007-2011 Sean Landeta, 1993-96, 2003-04 Johnny Hekker, 2014-2019 PUNT RETURNS asons Leading Team Henry Ellard, 1983-93 Jon Arnett, 1957-63 Jim Bertelsen, 1972-76	1,527 1,451 1,356 Season 618 615 501 Season, 427 423 296 Game *207 145 143 Game, O 128 127 125 122 Longest *103t 98t 90t 90t 88t 88t Longest 99t 94t 93t	PUNT RETURN YARDS GAINED Henry Ellard, 1983-93 LeRoy Irvin, 1980-89 Tavon Austin, 2013-2017 Jackie Wallace, 1978 LeRoy Irvin, 1981 Henry Ellard, 1985 Rookie Verda (V.T.) Smith, 1949 Eddie Kennison, 1996 Henry Ellard, 1983 LeRoy Irvin, at Atlanta, 11/14/81 Tavon Austin, at Indianapolis, 11/10/13 Tavon Austin, at Washington, 12/7/14 Poponent Tyrone Hughes, vs. New Orleans, 10/3/93 Darrien Gordon, at San Diego, 11/27/94 Patrick Peterson, at Arizona, 11/6/11 Dana McLemore, at San Francisco, 11/16/80 Robert Brooks, at Green Bay, 10/9/94 Punt Return Robert Bailey, at New Orleans, 10/23/94 Tavon Austin, at Indianapolis, 11/10/13 Dick Bass, vs. Green Bay, 12/17/61 Stedman Bailey vs. Seattle, 10/19/14 Tom Harmon, vs. Detroit, 11/23/47 Nick Miller, vs. Arizona, 11/6/11 Punt Return, Opponent Patrick Peterson, at Arizona, 11/6/11 Darrien Gordon, at Denver, 9/14/97 Dana McLemore, at San Francisco, 1/2/82

PUNT RETURN AVERAGE YARDAGE Tony Horne, 1998-00 2 Woodley Lewis, 1953-54 Career (Min. 75 ret.) Carver Shannon, 1963-64 Az-Zahir Hakim, 1998-2001 (112-1,278) 11.4 Henry Ellard, 1983-93 (135-1,527) Ron Smith, 1968-69 11.3 Danny Amendola, 2009-12 (81-899) Vernon Turner, 1991-92 11.1 Arlen Harris, 2003-04 Season (Qualifiers) 18.5 Woodley Lewis, 1952 (19-351) Dante Hall, 2007-08 Verda (V.T.) Smith, 1949 (27-427) Les Horvath, 1948 (13-203) 15.8 Danny Amendola, 2009-10 15.6 **KICKOFF RETURN TOTALS** Season, Rookie (Qualifiers) Verda (V.T.) Smith, 1949 (27-427) Career 15.8 14.6 Eddie Kennison, 1996 (29-423) 171 Drew Hill, 1979-84 Jim Bertelsen, 1972 (16-232) 14.5 169 Ron Brown, 1984-89, 1991 Tony Horne, 1998-2000 Game (3 returns) 143 40.0 Woodley Lewis at Detroit, 10/18/53 (3-120) Season 39.3 Jon Arnett vs. Chicago, 11/2/58 (3-118) Danny Amendola, 2009 66 36.3 Tavon Austin at Indianapolis, 11/10/13 (4-145) 60 Drew Hill, 1981 35.8 Tavon Austin, at Washington, 12/7/14 (4-143) 57 Tony Horne, 2000 34.7 Henry Ellard at Atlanta, 10/22/84 (3-104) Season, Rookie Game, Opponent (3 returns) 56 Tony Horne, 1998 51 36.0 Art Jones, vs. Pittsburgh, 9/7/41 (3-108) Arlen Harris, 2003 George McAfee, at Chicago Bears, 10/10/48 (3-108) Tyrone Hughes, vs. New Orleans, 13/3/93 (4-128) 49 David Thompson, 1997 32.0 Game 31.8 Patrick Peterson, at Arizona, 11/6/11 (4-127) Danny Amendola, at Tennessee, 12/13/09 Tony Horne, at Kansas City, 10/22/00 8 PUNT RETURN TOUCHDOWNS 5) Chris Johnson, at Indianapolis, 10/17/05 Derek Stanley, vs. Pittsburgh, 12/20/07 Career Danny Amendola, vs. Green Bay, 9/27/09 4 LeRoy Irvin, 1980-89 Henry Ellard, 1983-91 7 Many times, last by Danny Amendola, vs. Atlanta, Woodley Lewis, 1950-55 11/21/10 3 Game, Opponent Eddie Kennison, 1996-98 DeRon Jenkins, vs. San Diego, 10/1/00 Tavon Austin, 2013-2017 Bethel Johnson, at Minnesota, 12/31/06 2 Todd Kinchen, 1992-95 Az-Zahir Hakim, 1998-2001 Pierre Thomas, at New Orleans, 11/11/07 Tim Dwight, at Atlanta, 10/17/99 Dino Philyaw, vs. New Orleans, 11/28/99 Season 7 LeRoy Irvin, 1981 Woodley Lewis, 1952 2 Dino Philyaw, at New Orleans, 12/12/99 Steve Smith, vs. Carolina, 11/11/01 Henry Ellard, 1984 Todd Kinchen, 1992 Maurice Morris, vs. Seattle, 10/20/02 Kevin Kasper, vs. Arizona, 12/15/02 Eddie Kennison, 1996 Many times, last by LaRod Stephens-Howling, vs. Many times, last by Tavon Austin, 2015 6 Season, Rookié Arizona, 12/5/10 2 Todd Kinchen, 1992 **KICKOFF RETURN YARDS** Eddie Kennison, 1996 Career 1 Verda (V.T.) Smith, 1949 Henry Ellard, 1983 3,918 Ron Brown, 1984-89, 1991 3,577 Tavon Austin, 2013 Tony Horne, 1998-2000 Game 3,438 Drew Hill, 1979-84 Season †2 Leroy Irvin, at Atlanta, 10/11/81 Danny Amendola, 2009 Todd Kinchen, vs. Atlanta, 12/27/92 1,618 Many times, last by Tavon Austin, at GB., 1,379 Tony Horne, 2000 1,306 Tony Horne, 1998 10/11/15 Game, Opponent Season, Rookie Jack Christiansen, vs. Detroit, 10/14/51 Tony Horne, 1998 1,306 Many times, last by Patrick Peterson, vs. Ari. 11/25/11 1,175 Arlen Harris, 2003 1,110 David Thompson, 1997 **KICKOFF RETURNS** Game 267 229 Most Seasons Leading Team Tony Horne, at Kansas City, 10/22/00 Ron Brown, 1984-89, 1991 Derek Stanley, vs. Pittsburgh, 12/20/07 Benny Cunningham, 2014-16 217 Danny Amendola, at Tennessee, 12/13/09 Fred Gehrke, 1940, 1945-49 Game, Opponent Jon Arnett, 1957-63 304 Tyrone Hughes, at New Orleans, 10/23/94 Cullen Bryant, 1973-82, 1987 294 Wally Triplett, vs. Detroit, 10/29/50 Drew Hill, 1979-84 Steve Smith, vs. Carolina, 11/11/01 252 Barry Redden, 1982-86 Longest Kickoff Return Tony Horne, 1998-00 Jon Arnett, vs. Detroit, 10/29/61 105t Woodley Lewis, 1950-55 Travis Williams, vs. New Orleans, 12/5/71 Carver Shannon, 1962-64 103t Tom Wilson, at Baltimore, 11/25/56 Willie Ellison, 1967-72 Tony Horne, vs. Atlanta 10/15/00 Ron Smith, 1968-69 Pharoh Cooper, at Jacksonville, 10/15/17 Tony Horne, vs. Atlanta, 11/29/98 Vernon Turner, 1991-92 102t J.T. Thomas, 1995-98 Arlen Harris, 2003-04 Dante Hall, 2007-08 Benny Cunningham, vs. TB 12/17/15 102 Longest Kickoff Return, Opponent Abe Woodson, vs. San Francisco, 11/8/53 105t Danny Amendola, 2009-10 Stefan Logan, at Detroit, 10/10/10 Travis Williams, vs. Green Bay, 12/9/67 Russ Craft, vs. Philadelphia, 10/7/50 104t Most Consecutive Seasons Leading Team Ron Brown, 1985-89 103t 3 Benny Cunningham, 2014-16 Drew Hill, 1979-81

Barry Redden, 1982-84

Jon Arnett, 1957-63 KICKOFF RETURN AVERAGE YARDAGE Cullen Bryant, 1973-82, 1987 Career (Min. 75 returns) Eddie Kennison, 1996-1998 27.1 Benny Cunningham, 2013-present (95-2,575) 2 Fred Gehrke, 1940, 1945-49 Ron Brown, 1984-89, 91 (149-3,918) Tony Horne, 1998-2000 (143-3,575) Woodley Lewis, 1950-55 (109-2,575) 26.3 Tom Kalmanir, 1949-51 Todd Kinchen, 1992-95 24.7 23.8 Az-Zahir Hakim, 1998-2001 Season (Qualifiers) **COMBINED NET YARDAGE - ATTEMPTS** Verda (V.T.) Smith, 1950 (22-742) Ron Brown, 1985 (28-918) 33.7 32.8 Includes rushing, receiving, interception returns, kickoff returns, Tom Wilson, 1956 (15-477) punt returns, and fumble returns. 31.8 Season, Rookie (Qualifiers) Career 31.8 Tom Wilson, 1956 (15-477) 2,806 Steven Jackson, 2004-12 Jon Arnett, 1957 (18-504) 1.919 Marshall Faulk, 1999-2006 28.0 27.1 Ron Waller, 1955 (17-461) 1,648 Eric Dickerson, 1983-87 Season Game (3 returns) Tommy Wilson, vs. Green Bay, 12/6/59 51.7 442 Eric Dickerson, 1983 51.5 Tony Horne, vs. Atlanta, 11/29/98 436 Steven Jackson, 2006 Verda (V.T.) Smith, vs. Detroit 10/29/50 432 50.3 Eric Dickerson, 1986 Game, Opponent (3 returns) Season, Rookie Wally Triplett, vs. Detroit, 10/29/50 442 Eric Dickerson, 1983 73.5 52.7 Abe Woodson, vs. San Francisco, 11/8/53 320 Jerome Bettis, 1993 51.8 Joe Scott, at New York Giants, 11/14/78 250 Todd Gurley II, 2015 Game **KICKOFF RETURN TOUCHDOWNS** 44 Jerome Bettis, vs. Chicago, 1/2/94 (ru 39, re 5) 39 Five times, last by Steven Jackson, vs. Washington, Career 4 Ron Brown, 1984-89, 1991 12/24/06 (ru 33, re 6) 38 Tony Horne, 1998-2000 Jerome Bettis, at Kansas City, 9/25/94 (ru 35, re 2) 3 Verda (V.T.) Smith, 1949-53 **COMBINED NET YARDAGE - YARDS** Cullen Bryant, 1973-82, 1987 2 Jon Arnett, 1957-63 Career Season 14,311 Isaac Bruce, 1994-2007 13,538 Verda (V.T.) Smith, 1950 Steven Jackson, 2004-12 Ron Brown, 1985 12,732 Torry Holt, 1999-2008 2 Season Tony Horne, 1999 Many times, last by Pharoh Cooper, 2017 Marshall Faulk, 1999 1 2.429 2,401 Game Steven Jackson, 2006 †2 Ron Brown, vs. Green Bay, 11/24/85 2.259 Eric Dickerson, 1984 Many times, last by Pharoh Cooper, at Jax, 10/15/17 Season, Rookie 2,212 Game, Opponent Eric Dickerson, 1983 Tyrone Hughes, at New Orleans, 10/23/94 1.801 Eddie Kennison, 1996 Devin Hester, vs. Chicago, 12/11/06 1.673 Jerome Bettis, 1993 Many times, last by Knile Davis, at Kansas City, 1 10/16/14 Game 336 Willie Anderson, at New Orleans, 11/26/89 **FIELD GOAL RETURNS** 314 Tavon Austin, at Indianapolis, 11/10/13 **Longest Field Goal Return** 303 Jim Benton, vs. Detroit, 11/22/45 Jerry Williams, vs. Green Bay, 12/16/51 286 Marshall Faulk, vs. Atlanta, 10/15/00 99t Longest Field Goal Return, Opponent INTERCEPTIONS 83t Kevin Ross, vs. Atlanta, 10/12/95 Career COMBINED KICK RETURNS - MOST RETURNS 46 Ed Meador, 1959-70 37 Career Nolan Cromwell, 1977-87 215 Woodley Lewis, 1950-55 34 LeRoy Irvin, 1980-89 207 Danny Amendola, 2009-12 Season 183 Tavon Austin, 2013-present *14 Dick (Night Train) Lane, 1952 12 Woodley Lewis, 1950 Season Will Sherman, 1955 97 Danny Amendola, 2009 11 90 Danny Amendola, 2010 Season, Rookie Dick (Night Train) Lane, 1952 Woodley Lewis, 1950 88 Alvin Haymond, 1970 *14 Todd Kinchen, 1995 12 COMBINED KICK RETURNS - YARDS GAINED George Sims, 1949 Don Burroughs, 1955 Game Game 294 Many times, last by Keith Lyle, at Atlanta, 12/15/96 Woodley Lewis, at Detroit, 10/18/53 267 Tony Horne, at Kansas City, 10/22/00 Many times, last by Cory Littleton, vs. SF, 12/30/18 Dante Hall, at Dallas, 9/30/07 262 Game, Opponent Dave Baker, vs. San Francisco, 12/4/60 Game, Opponent 347 Tyrone Hughes, at New Orleans, 10/23/94 3 Many times, last by Adrian Wilson and Kerry Rhodes, Wally Triplett, vs. Detroit, 10/29/50 vs. Arizona, 9/12/10 294 267 Steve Smith, vs. Carolina, 11/11/01 Many times, last by Patrick Peterson, at Arizona, COMBINED KICK RETURNS - TOUCHDOWNS 11/9/14 Consecutive Games Intercepted By Career Will Sherman, 1954-55 5 Dick (Night Train) Lane, 1952 Verda (V.T.) Smith, 1949-53 Woodley Lewis, 1950-55 Nolan Cromwell, 1980 LeRoy Irvin, 1980-89 Kirk Collins, 1983 Henry Ellard, 1983-91 Oshiomogho Atogwe, 2007 Ron Brown, 1984-89, 1991 Trumaine Johnson, 2015 Tony Horne, 1998-2000

	INTERCEPTION YARDS GAINED
Career	
671	Nolan Cromwell, 1977-87
654	LeRoy Irvin, 1980-89
547	Ed Meador, 1959-70
Season	,
298	Dick (Night Train) Lane, 1952
275	Woodley Lewis, 1950
205	Travis Fisher, 2003
Season, F	
298	Dick (Night Train) Lane, 1952
275	Woodley Lewis, 1950
152	Jack Morris, 1958
Game	· · · · · · · · · · · · · · · · · · ·
107	Aaron Martin, vs. San Francisco, 10/18/64
106	Anthony Parker, vs. Jacksonville, 10/20/96
99	Johnnie Johnson, vs. Green Bay, 9/21/80
	Janoris Jenkins at San Diego, 11/23/14
Game, Or	
111	Ace Parker, vs. Brooklyn, 11/17/40
108	Felix Wright, vs. Cleveland, 10/26/87
105	Malcolm Jenkins, at New Orleans, 12/12/10
Longest I	
99t	Johnnie Johnson, vs. Green Bay, 9/21/80
99t	Janoris Jenkins, at San Diego, 11/23/14
99t 98t	Alec Ogletree, at Houston, 10/13/13
901 97t	
971	Herb Rich, vs. Dallas Texans, 11/2/52
OE+	Bobby Smith, vs. San Francisco, 10/18/64
95t	Will Sherman, vs. Green Bay, 12/16/56
	D-4
	Return, Opponent
101t	Richie Pettibon, at Chicago, 12/9/62
001	Henry Carr, vs. New York Giants, 11/13/66
99t	Tim Lewis, at Green Bay, 11/18/84
	Dominique Rodgers-Cromartie, at Arizona, 12/7/08
97t	Reggie Rutland, at Minnesota, 12/15/91
	INTERCEPTION TOUCHDOWNS
	INTERCEI TION TOOCHOOTHIS
Career	
Career 5	Ed Meador, 1959-70
	LeRoy Irvin, 1980-89
5	LeRoy Irvin, 1980-89 Janoris Jenkins, 2012-2015
	LeRoy Irvin, 1980-89 Janoris Jenkins, 2012-2015 Jack Pardee, 1957-70
5	LeRoy Irvin, 1980-89 Janoris Jenkins, 2012-2015 Jack Pardee, 1957-70 Jim Youngblood, 1973-84
5	LeRoy Irvin, 1980-89 Janoris Jenkins, 2012-2015 Jack Pardee, 1957-70 Jim Youngblood, 1973-84 Rod Perry, 1975-82
5	LeRoy Irvin, 1980-89 Janoris Jenkins, 2012-2015 Jack Pardee, 1957-70 Jim Youngblood, 1973-84 Rod Perry, 1975-82 Nolan Cromwell, 1977-87
5	LeRoy Irvin, 1980-89 Janoris Jenkins, 2012-2015 Jack Pardee, 1957-70 Jim Youngblood, 1973-84 Rod Perry, 1975-82
5	LeRoy Irvin, 1980-89 Janoris Jenkins, 2012-2015 Jack Pardee, 1957-70 Jim Youngblood, 1973-84 Rod Perry, 1975-82 Nolan Cromwell, 1977-87 Johnnie Johnson, 1980-89
4	LeRoy Irvin, 1980-89 Janoris Jenkins, 2012-2015 Jack Pardee, 1957-70 Jim Youngblood, 1973-84 Rod Perry, 1975-82 Nolan Cromwell, 1977-87
5 4 Season	LeRoy Irvin, 1980-89 Janoris Jenkins, 2012-2015 Jack Pardee, 1957-70 Jim Youngblood, 1973-84 Rod Perry, 1975-82 Nolan Cromwell, 1977-87 Johnnie Johnson, 1980-89
5 4 Season	LeRoy Irvin, 1980-89 Janoris Jenkins, 2012-2015 Jack Pardee, 1957-70 Jim Youngblood, 1973-84 Rod Perry, 1975-82 Nolan Cromwell, 1977-87 Johnnie Johnson, 1980-89 Monte Jackson, 1976
5 4 Season 3	LeRoy Irvin, 1980-89 Janoris Jenkins, 2012-2015 Jack Pardee, 1957-70 Jim Youngblood, 1973-84 Rod Perry, 1975-82 Nolan Cromwell, 1977-87 Johnnie Johnson, 1980-89 Monte Jackson, 1976 Rod Perry, 1978
5 4 Season 3	LeRoy Irvin, 1980-89 Janoris Jenkins, 2012-2015 Jack Pardee, 1957-70 Jim Youngblood, 1973-84 Rod Perry, 1975-82 Nolan Cromwell, 1977-87 Johnnie Johnson, 1980-89 Monte Jackson, 1976 Rod Perry, 1978 Janoris Jenkins, 2012
5 4 Season 3 FUI	LeRoy Irvin, 1980-89 Janoris Jenkins, 2012-2015 Jack Pardee, 1957-70 Jim Youngblood, 1973-84 Rod Perry, 1975-82 Nolan Cromwell, 1977-87 Johnnie Johnson, 1980-89 Monte Jackson, 1976 Rod Perry, 1978 Janoris Jenkins, 2012 MBLES - OPPONENTS' FUMBLES RECOVERED
Season 3 Career 19	LeRoy Irvin, 1980-89 Janoris Jenkins, 2012-2015 Jack Pardee, 1957-70 Jim Youngblood, 1973-84 Rod Perry, 1975-82 Nolan Cromwell, 1977-87 Johnnie Johnson, 1980-89 Monte Jackson, 1976 Rod Perry, 1978 Janoris Jenkins, 2012 MBLES - OPPONENTS' FUMBLES RECOVERED Johnnie Johnson, 1980-89
5 4 Season 3 FUI Career 19 18	LeRoy Irvin, 1980-89 Janoris Jenkins, 2012-2015 Jack Pardee, 1957-70 Jim Youngblood, 1973-84 Rod Perry, 1975-82 Nolan Cromwell, 1977-87 Johnnie Johnson, 1980-89 Monte Jackson, 1976 Rod Perry, 1978 Janoris Jenkins, 2012 MBLES - OPPONENTS' FUMBLES RECOVERED Johnnie Johnson, 1980-89 Ed Meador, 1959-70
Season 3 Career 19	LeRoy Irvin, 1980-89 Janoris Jenkins, 2012-2015 Jack Pardee, 1957-70 Jim Youngblood, 1973-84 Rod Perry, 1975-82 Nolan Cromwell, 1977-87 Johnnie Johnson, 1980-89 Monte Jackson, 1976 Rod Perry, 1978 Janoris Jenkins, 2012 MBLES - OPPONENTS' FUMBLES RECOVERED Johnnie Johnson, 1980-89
Season 3 Career 19 18 17 Season	LeRoy Irvin, 1980-89 Janoris Jenkins, 2012-2015 Jack Pardee, 1957-70 Jim Youngblood, 1973-84 Rod Perry, 1975-82 Nolan Cromwell, 1977-87 Johnnie Johnson, 1980-89 Monte Jackson, 1976 Rod Perry, 1978 Janoris Jenkins, 2012 MBLES - OPPONENTS' FUMBLES RECOVERED Johnnie Johnson, 1980-89 Ed Meador, 1959-70
5 4 Season 3 FUI Career 19 18 17	LeRoy Irvin, 1980-89 Janoris Jenkins, 2012-2015 Jack Pardee, 1957-70 Jim Youngblood, 1973-84 Rod Perry, 1975-82 Nolan Cromwell, 1977-87 Johnnie Johnson, 1980-89 Monte Jackson, 1976 Rod Perry, 1978 Janoris Jenkins, 2012 MBLES - OPPONENTS' FUMBLES RECOVERED Johnnie Johnson, 1980-89 Ed Meador, 1959-70
Season 3 Career 19 18 17 Season	LeRoy Irvin, 1980-89 Janoris Jenkins, 2012-2015 Jack Pardee, 1957-70 Jim Youngblood, 1973-84 Rod Perry, 1975-82 Nolan Cromwell, 1977-87 Johnnie Johnson, 1980-89 Monte Jackson, 1976 Rod Perry, 1978 Janoris Jenkins, 2012 MBLES - OPPONENTS' FUMBLES RECOVERED Johnnie Johnson, 1980-89 Ed Meador, 1959-70 Nolan Cromwell, 1977-87
Season 3 Career 19 18 17 Season	LeRoy Irvin, 1980-89 Janoris Jenkins, 2012-2015 Jack Pardee, 1957-70 Jim Youngblood, 1973-84 Rod Perry, 1975-82 Nolan Cromwell, 1977-87 Johnnie Johnson, 1980-89 Monte Jackson, 1976 Rod Perry, 1978 Janoris Jenkins, 2012 WBLES - OPPONENTS' FUMBLES RECOVERED Johnnie Johnson, 1980-89 Ed Meador, 1959-70 Nolan Cromwell, 1977-87 Andy Robustelli, 1955
Season 3 Career 19 18 17 Season	LeRoy Irvin, 1980-89 Janoris Jenkins, 2012-2015 Jack Pardee, 1957-70 Jim Youngblood, 1973-84 Rod Perry, 1975-82 Nolan Cromwell, 1977-87 Johnnie Johnson, 1980-89 Monte Jackson, 1976 Rod Perry, 1978 Janoris Jenkins, 2012 MBLES - OPPONENTS' FUMBLES RECOVERED Johnnie Johnson, 1980-89 Ed Meador, 1959-70 Nolan Cromwell, 1977-87 Andy Robustelli, 1955 Bill Jabko, 1959 Ed Meador, 1961 Johnnie Johnson, 1981
Season 3 Career 19 18 17 Season	LeRoy Irvin, 1980-89 Janoris Jenkins, 2012-2015 Jack Pardee, 1957-70 Jim Youngblood, 1973-84 Rod Perry, 1975-82 Nolan Cromwell, 1977-87 Johnnie Johnson, 1980-89 Monte Jackson, 1976 Rod Perry, 1978 Janoris Jenkins, 2012 MBLES - OPPONENTS' FUMBLES RECOVERED Johnnie Johnson, 1980-89 Ed Meador, 1959-70 Nolan Cromwell, 1977-87 Andy Robustelli, 1955 Bill Jabko, 1959 Ed Meador, 1961 Johnnie Johnson, 1981
Season 3 Career 19 18 17 Season	LeRoy Irvin, 1980-89 Janoris Jenkins, 2012-2015 Jack Pardee, 1957-70 Jim Youngblood, 1973-84 Rod Perry, 1975-82 Nolan Cromwell, 1977-87 Johnnie Johnson, 1980-89 Monte Jackson, 1976 Rod Perry, 1978 Janoris Jenkins, 2012 MBLES - OPPONENTS' FUMBLES RECOVERED Johnnie Johnson, 1980-89 Ed Meador, 1959-70 Nolan Cromwell, 1977-87 Andy Robustelli, 1955 Bill Jabko, 1959 Ed Meador, 1961 Johnnie Johnson, 1981 Brian Young, 2003 Many times, last by Anthony Parker, 1995
5 4 Season 3 FUI Career 19 18 17 Season 5	LeRoy Irvin, 1980-89 Janoris Jenkins, 2012-2015 Jack Pardee, 1957-70 Jim Youngblood, 1973-84 Rod Perry, 1975-82 Nolan Cromwell, 1977-87 Johnnie Johnson, 1980-89 Monte Jackson, 1976 Rod Perry, 1978 Janoris Jenkins, 2012 MBLES - OPPONENTS' FUMBLES RECOVERED Johnnie Johnson, 1980-89 Ed Meador, 1959-70 Nolan Cromwell, 1977-87 Andy Robustelli, 1955 Bill Jabko, 1959 Ed Meador, 1961 Johnnie Johnson, 1981 Brian Young, 2003 Many times, last by Anthony Parker, 1995
5 4 Season 3 FUI Career 19 18 17 Season 5	LeRoy Irvin, 1980-89 Janoris Jenkins, 2012-2015 Jack Pardee, 1957-70 Jim Youngblood, 1973-84 Rod Perry, 1975-82 Nolan Cromwell, 1977-87 Johnnie Johnson, 1980-89 Monte Jackson, 1976 Rod Perry, 1978 Janoris Jenkins, 2012 MBLES - OPPONENTS' FUMBLES RECOVERED Johnnie Johnson, 1980-89 Ed Meador, 1959-70 Nolan Cromwell, 1977-87 Andy Robustelli, 1955 Bill Jabko, 1959 Ed Meador, 1961 Johnnie Johnson, 1981 Brian Young, 2003 Many times, last by Anthony Parker, 1995 Many times, last by William Hayes, 2013
5 4 Season 3 FUI Career 19 18 17 Season 5	LeRoy Irvin, 1980-89 Janoris Jenkins, 2012-2015 Jack Pardee, 1957-70 Jim Youngblood, 1973-84 Rod Perry, 1975-82 Nolan Cromwell, 1977-87 Johnnie Johnson, 1980-89 Monte Jackson, 1976 Rod Perry, 1978 Janoris Jenkins, 2012 WBLES - OPPONENTS' FUMBLES RECOVERED Johnnie Johnson, 1980-89 Ed Meador, 1959-70 Nolan Cromwell, 1977-87 Andy Robustelli, 1955 Bill Jabko, 1959 Ed Meador, 1961 Johnnie Johnson, 1981 Brian Young, 2003 Many times, last by Anthony Parker, 1995 Many times, last by William Hayes, 2013 Fumble Return
5 4 Season 3 Career 19 18 17 Season 5	LeRoy Irvin, 1980-89 Janoris Jenkins, 2012-2015 Jack Pardee, 1957-70 Jim Youngblood, 1973-84 Rod Perry, 1975-82 Nolan Cromwell, 1977-87 Johnnie Johnson, 1980-89 Monte Jackson, 1976 Rod Perry, 1978 Janoris Jenkins, 2012 WBLES - OPPONENTS' FUMBLES RECOVERED Johnnie Johnson, 1980-89 Ed Meador, 1959-70 Nolan Cromwell, 1977-87 Andy Robustelli, 1955 Bill Jabko, 1959 Ed Meador, 1961 Johnnie Johnson, 1981 Brian Young, 2003 Many times, last by Anthony Parker, 1995 Many times, last by William Hayes, 2013 Fumble Return Toby Wright, at New Orleans, 10/23/94
5 4 Season 3 FUI Career 19 18 17 Season 5 4 Longest I 98t 94t	LeRoy Irvin, 1980-89 Janoris Jenkins, 2012-2015 Jack Pardee, 1957-70 Jim Youngblood, 1973-84 Rod Perry, 1975-82 Nolan Cromwell, 1977-87 Johnnie Johnson, 1980-89 Monte Jackson, 1976 Rod Perry, 1978 Janoris Jenkins, 2012 WBLES - OPPONENTS' FUMBLES RECOVERED Johnnie Johnson, 1980-89 Ed Meador, 1959-70 Nolan Cromwell, 1977-87 Andy Robustelli, 1955 Bill Jabko, 1959 Ed Meador, 1961 Johnnie Johnson, 1981 Brian Young, 2003 Many times, last by Anthony Parker, 1995 Many times, last by William Hayes, 2013 Fumble Return Toby Wright, at New Orleans, 10/23/94 Keith Lyle, at Atlanta, 9/24/00
5 4 Season 3 FUI Career 19 18 17 Season 5 4 3 Longest I 98t 94t 93t	LeRoy Irvin, 1980-89 Janoris Jenkins, 2012-2015 Jack Pardee, 1957-70 Jim Youngblood, 1973-84 Rod Perry, 1975-82 Nolan Cromwell, 1977-87 Johnnie Johnson, 1980-89 Monte Jackson, 1976 Rod Perry, 1978 Janoris Jenkins, 2012 WBLES - OPPONENTS' FUMBLES RECOVERED Johnnie Johnson, 1980-89 Ed Meador, 1959-70 Nolan Cromwell, 1977-87 Andy Robustelli, 1955 Bill Jabko, 1959 Ed Meador, 1961 Johnnie Johnson, 1981 Brian Young, 2003 Many times, last by Anthony Parker, 1995 Many times, last by William Hayes, 2013 Fumble Return Toby Wright, at New Orleans, 10/23/94 Keith Lyle, at Atlanta, 9/24/00 Adam Archuleta, vs. Tampa Bay, 10/18/04
5 4 Season 3 Career 19 18 17 Season 5 4 3 Longest I 98t 94t 93t Longest I	LeRoy Irvin, 1980-89 Janoris Jenkins, 2012-2015 Jack Pardee, 1957-70 Jim Youngblood, 1973-84 Rod Perry, 1975-82 Nolan Cromwell, 1977-87 Johnnie Johnson, 1980-89 Monte Jackson, 1976 Rod Perry, 1978 Janoris Jenkins, 2012 MBLES - OPPONENTS' FUMBLES RECOVERED Johnnie Johnson, 1980-89 Ed Meador, 1959-70 Nolan Cromwell, 1977-87 Andy Robustelli, 1955 Bill Jabko, 1959 Ed Meador, 1961 Johnnie Johnson, 1981 Brian Young, 2003 Many times, last by Anthony Parker, 1995 Many times, last by William Hayes, 2013 Fumble Return Toby Wright, at New Orleans, 10/23/94 Keith Lyle, at Atlanta, 9/24/00 Adam Archuleta, vs. Tampa Bay, 10/18/04 Fumble Return, Opponent
5 4 Season 3 Career 19 18 17 Season 5 4 3 Longest I 98t 94t 93t Longest I 85t	LeRoy Irvin, 1980-89 Janoris Jenkins, 2012-2015 Jack Pardee, 1957-70 Jim Youngblood, 1973-84 Rod Perry, 1975-82 Nolan Cromwell, 1977-87 Johnnie Johnson, 1980-89 Monte Jackson, 1976 Rod Perry, 1978 Janoris Jenkins, 2012 MBLES - OPPONENTS' FUMBLES RECOVERED Johnnie Johnson, 1980-89 Ed Meador, 1959-70 Nolan Cromwell, 1977-87 Andy Robustelli, 1955 Bill Jabko, 1959 Ed Meador, 1961 Johnnie Johnson, 1981 Brian Young, 2003 Many times, last by Anthony Parker, 1995 Many times, last by William Hayes, 2013 Fumble Return Toby Wright, at New Orleans, 10/23/94 Keith Lyle, at Atlanta, 9/24/00 Adam Archuleta, vs. Tampa Bay, 10/18/04 Fumble Return, Opponent Eric Hill, vs. Phoenix, 9/1/91
Season 3 Career 19 18 17 Season 5 4 Longest I 98t 94t 94t 93t Longest I 85t 84t	LeRoy Irvin, 1980-89 Janoris Jenkins, 2012-2015 Jack Pardee, 1957-70 Jim Youngblood, 1973-84 Rod Perry, 1975-82 Nolan Cromwell, 1977-87 Johnnie Johnson, 1980-89 Monte Jackson, 1976 Rod Perry, 1978 Janoris Jenkins, 2012 MBLES - OPPONENTS' FUMBLES RECOVERED Johnnie Johnson, 1980-89 Ed Meador, 1959-70 Nolan Cromwell, 1977-87 Andy Robustelli, 1955 Bill Jabko, 1959 Ed Meador, 1961 Johnnie Johnson, 1981 Brian Young, 2003 Many times, last by Anthony Parker, 1995 Many times, last by William Hayes, 2013 Fumble Return Toby Wright, at New Orleans, 10/23/94 Keith Lyle, at Atlanta, 9/24/00 Adam Archuleta, vs. Tampa Bay, 10/18/04 Fumble Return, Opponent Eric Hill, vs. Phoenix, 9/1/91 Larry Brink, vs. Chicago Bears, 11/28/54
5 4 Season 3 Career 19 18 17 Season 5 4 3 Longest I 98t 94t 93t Longest I 85t 84t 82t	LeRoy Irvin, 1980-89 Janoris Jenkins, 2012-2015 Jack Pardee, 1957-70 Jim Youngblood, 1973-84 Rod Perry, 1975-82 Nolan Cromwell, 1977-87 Johnnie Johnson, 1980-89 Monte Jackson, 1976 Rod Perry, 1978 Janoris Jenkins, 2012 MBLES - OPPONENTS' FUMBLES RECOVERED Johnnie Johnson, 1980-89 Ed Meador, 1959-70 Nolan Cromwell, 1977-87 Andy Robustelli, 1955 Bill Jabko, 1959 Ed Meador, 1961 Johnnie Johnson, 1981 Brian Young, 2003 Many times, last by Anthony Parker, 1995 Many times, last by William Hayes, 2013 Fumble Return Toby Wright, at New Orleans, 10/23/94 Keith Lyle, at Atlanta, 9/24/00 Adam Archuleta, vs. Tampa Bay, 10/18/04 Fumble Return, Opponent Eric Hill, vs. Phoenix, 9/1/91 Larry Brink, vs. Chicago Bears, 11/28/54 Donnie Edwards, vs. San Diego, 11/10/02
5 4 Season 3 Career 19 18 17 Season 5 4 3 Longest I 98t 94t 93t Longest I 85t 84t 82t	LeRoy Irvin, 1980-89 Janoris Jenkins, 2012-2015 Jack Pardee, 1957-70 Jim Youngblood, 1973-84 Rod Perry, 1975-82 Nolan Cromwell, 1977-87 Johnnie Johnson, 1980-89 Monte Jackson, 1976 Rod Perry, 1978 Janoris Jenkins, 2012 MBLES - OPPONENTS' FUMBLES RECOVERED Johnnie Johnson, 1980-89 Ed Meador, 1959-70 Nolan Cromwell, 1977-87 Andy Robustelli, 1955 Bill Jabko, 1959 Ed Meador, 1961 Johnnie Johnson, 1981 Brian Young, 2003 Many times, last by Anthony Parker, 1995 Many times, last by William Hayes, 2013 Fumble Return Toby Wright, at New Orleans, 10/23/94 Keith Lyle, at Atlanta, 9/24/00 Adam Archuleta, vs. Tampa Bay, 10/18/04 Fumble Return, Opponent Eric Hill, vs. Phoenix, 9/1/91 Larry Brink, vs. Chicago Bears, 11/28/54
5 4 Season 3 Career 19 18 17 Season 5 4 3 Longest I 98t 94t 93t Longest I 85t 84t 82t	LeRoy Irvin, 1980-89 Janoris Jenkins, 2012-2015 Jack Pardee, 1957-70 Jim Youngblood, 1973-84 Rod Perry, 1975-82 Nolan Cromwell, 1977-87 Johnnie Johnson, 1980-89 Monte Jackson, 1976 Rod Perry, 1978 Janoris Jenkins, 2012 MBLES - OPPONENTS' FUMBLES RECOVERED Johnnie Johnson, 1980-89 Ed Meador, 1959-70 Nolan Cromwell, 1977-87 Andy Robustelli, 1955 Bill Jabko, 1959 Ed Meador, 1961 Johnnie Johnson, 1981 Brian Young, 2003 Many times, last by Anthony Parker, 1995 Many times, last by William Hayes, 2013 Fumble Return Toby Wright, at New Orleans, 10/23/94 Keith Lyle, at Atlanta, 9/24/00 Adam Archuleta, vs. Tampa Bay, 10/18/04 Fumble Return, Opponent Eric Hill, vs. Phoenix, 9/1/91 Larry Brink, vs. Chicago Bears, 11/28/54 Donnie Edwards, vs. San Diego, 11/10/02
5 4 Season 3 Career 19 18 17 Season 5 4 3 Longest I 98t 94t 93t Longest I 85t 84t 82t	LeRoy Irvin, 1980-89 Janoris Jenkins, 2012-2015 Jack Pardee, 1957-70 Jim Youngblood, 1973-84 Rod Perry, 1975-82 Nolan Cromwell, 1977-87 Johnnie Johnson, 1980-89 Monte Jackson, 1976 Rod Perry, 1978 Janoris Jenkins, 2012 MBLES - OPPONENTS' FUMBLES RECOVERED Johnnie Johnson, 1980-89 Ed Meador, 1959-70 Nolan Cromwell, 1977-87 Andy Robustelli, 1955 Bill Jabko, 1959 Ed Meador, 1961 Johnnie Johnson, 1981 Brian Young, 2003 Many times, last by Anthony Parker, 1995 Many times, last by William Hayes, 2013 Fumble Return Toby Wright, at New Orleans, 10/23/94 Keith Lyle, at Atlanta, 9/24/00 Adam Archuleta, vs. Tampa Bay, 10/18/04 Fumble Return, Opponent Eric Hill, vs. Phoenix, 9/1/91 Larry Brink, vs. Chicago Bears, 11/28/54 Donnie Edwards, vs. San Diego, 11/10/02

Leonard Little, 1998

Mike Jones, 1997-2000 Devin Bush, 1999-2001 Dre' Bly, 1999-2002 Aeneas Williams, 2001-04 Adam Archuleta, 2001-05 Victor Adeyanju, 2006 Oshiomogho Atogwe, 2008 Janoris Jenkins, 2012 Daren Bates, 2013 Chris Long, 2013 Robert Quinn, 2013 Rodney McLeod, 2015 Akeem Ayers, 2015 Ethan Westbrooks, 2016 Samson Ebukam, 2018



7	SALKS
Career (l	Jnofficial)
159.5 `	David (Ďeacon) Jones, 1961-71
151.5	Jack Youngblood, 1971-84
94.0	Merlin Olsen, 1962-76
Season	
22.0	David (Deacon) Jones, 1964 - unofficia
	David (Deacon) Jones, 1968 - unofficia
20.5	Aaron Donald, 2018
19.0	Robert Quinn, 2013
18.0	Jack Youngblood, 1979
Season,	Rookie
9.0	Aaron Donald, 2014
8.0	David (Deacon) Jones, 1961
6.0	Kevin Carter, 1995
5.0	Sean Gilbert, 1992
	Robert Quinn, 2011
Game	

Gary Jeter, at Los Angeles Raiders, 9/18/88 5.0 Kevin Greene, at San Francisco, 12/18/88 4.5

Aaron Donald, at San Francisco, 10/21/18 4.0 Sean Gilbert, vs. Pittsburgh, 9/12/93 Leonard Little, vs. Minnesota, 11/30/03

Many Times, last Aaron Donald, at Arizona, 12/23/18 3.0

Game, Opponent

Edmund Nelson, vs. Pittsburgh, 9/16/84 Roy Barker, vs. San Francisco 10/25/98 4.0 Darryl Tapp, at Seattle 10/21/07

3.0 Many times, last by Chris Clemons, vs. Seattle, 11/20/11

TACKLES - COMBINED TACKLES



Career 1,015 915 897 896 Season 193 189 185	James Laurinaitis, 2009-2015 Merlin Olsen, 1962-76 Jack Reynolds, 1970-80 David (Deacon) Jones, 1961-71 London Fletcher, 2000 London Fletcher, 2001 Jim Collins, 1984
*	BLOCKED PUNTS
Career 10 8	Ed Meador, 1959-70 Jack Youngblood, 1971-84

David (Deacon) Jones, 1961-71 6 Ivory Sully, 1979-84

Nolan Cromwell, 1977-87

Season

Ed Meador, 1964 Ed Meador, 1962 3 Irv Cross, 1966 Tony Guillory 1967 Nolan Cromwell, 1987 Cory Littleton, 2018

2

TEAM RECORDS



GAMES WON	L 0 10 B 0 B 0 44/44/05
Most Consecutive Games Won (Including postseason)	9 at Green Bay 6, Rams 3, 11/14/65 Rams 9, at Cleveland 0, 11/27/77
11 1969	Most Points Overcome to Win Game
8 1952, 1967, 2001, 2018	24 at Tampa Bay, 12/6/92, (trailed 3-27, won 31-27)
7 1978, 1985, 1999, 2003 Most Games Won, Season (Regular Season)	22 at Green Bay, 10/12/52, (trailed 6-28, won 30-28) 21 at Green Bay, 11/17/57, (trailed 3-24, won 31-27)
14 2001	at Houston, 11/27/05, (trailed 3-24, won 33-27)
13 1999, 2018	Most Points, Opponent, Overcome to Win Game
12 1973, 1975, 1978, 2003, 2018 Most Consequtive Games Wen, Season (Including postsocon)	23 at Green Bay, 9/12/82, (trailed 23-0, won 35-23) 21 vs. Denver. 12/12/82, (trailed 21-0, won 27-24)
Most Consecutive Games Won, Season (Including postseason) 11 1969	21 vs. Denver, 12/12/82, (trailed 21-0, won 27-24) vs. Dallas, 9/21/14, (trailed 21-0, won 34-31)
8 1952, 1967, 2001, 2018	18 vs. New Orleans, 10/28/01, (trailed 24-6, won 34-31)
7 1978, 1985, 1999, 2003	Most Points Overcome to Tie Game
Most Consecutive Home Games Won (Regular Season) 15 2002-04	28 vs. Philadelphia, 10/3/48, (trailed 0-28, tied 28-28) 17 at Chicago Cardinals, 11/15/53, (trailed 17-0,
13 1998-2000	tied 24-24)
11 1973-74, 1976-78	14 at Chicago Bears, 10/13/46, (trailed 24-10, tied 24-24)
Most Consecutive Road Games Won (Regular Season) 9 2000-02	at Chicago Cardinals, 11/20/49, (trailed 28-14, tied 28-28)
7 1967-68	at Minnesota, 11/25/62 ,(trailed 24-10, tied 24-24)
1968-69	Most Points, First Half
1975-76 2017-18	44 vs. Green Bay, 9/21/80 38 vs. Green Bay, 9/24/89
	38 vs. Green Bay, 9/24/89 vs. Oakland, 11/30/14
GAMES LOST	36 vs. St. Louis, 12/15/85
Most Consecutive Games Lost (Regular Season)	Most Points, Opponent, First Half
17 2008-09 12 1937-38, 1959-60	42 at Baltimore, 11/25/56 40 at New York Jets, 11/9/08
11 1991-92	38 at San Francisco, 10/28/51
Most Consecutive Home Games Lost (Regular Season)	Most Points, Both Teams, First Half
14 2008-10 11 1961-63	55 vs. New York Yanks, 11/18/51 (Rams 34, Yanks 21) vs. Detroit, 10/30/60 (Rams 34, Lions 21)
8 1997-98	51 vs. Green Bay, 9/21/80 (Rams 44, Packers 7)
Most Consecutive Away Games Lost (Regular Season)	50 vs. Atlanta, 10/15/00 (Rams 29, Falcons 21)
12 1991-92 10 1961-62	Most Points, Second Half 41 vs. Detroit, 10/29/50
9 1956-57, 1964-65, 2008-09	38 vs. Chicago, 11/4/51
and the same of th	35 vs. Baltimore, 10/22/50
SCORING	
SCORING Most Points, Season	vs. Green Bay, 12/3/50
Most Points, Season 540 2000	vs. Green Bay, 12/3/50 vs. Atlanta, 12/4/76 Most Points, Opponent, Second Half
Most Points, Season 540 2000 527 2018	vs. Green Bay, 12/3/50 vs. Atlanta, 12/4/76 Most Points, Opponent, Second Half 35 vs. Minnesota, 11/17/72
Most Points, Season 540 2000 527 2018 526 1999	vs. Green Bay, 12/3/50 vs. Atlanta, 12/4/76 Most Points, Opponent, Second Half 35 vs. Minnesota, 11/17/72 at Green Bay, 9/12/82
Most Points, Season 540 2000 527 2018	vs. Green Bay, 12/3/50 vs. Atlanta, 12/4/76 Most Points, Opponent, Second Half 35 vs. Minnesota, 11/17/72 at Green Bay, 9/12/82 33 vs. St. Louis, 9/23/60 31 vs. Cleveland, 10/7/51
Most Points, Season 540 2000 527 2018 526 1999 Most Points, Opponent, Season 471 2000 465 2008	vs. Green Bay, 12/3/50 vs. Atlanta, 12/4/76 Most Points, Opponent, Second Half 35 vs. Minnesota, 11/17/72 at Green Bay, 9/12/82 33 vs. St. Louis, 9/23/60 31 vs. Cleveland, 10/7/51 vs. San Francisco, 10/23/83
Most Points, Season 540 2000 527 2018 526 1999 Most Points, Opponent, Season 471 2000 465 2008 438 2007	vs. Green Bay, 12/3/50 vs. Atlanta, 12/4/76 Most Points, Opponent, Second Half 35 vs. Minnesota, 11/17/72 at Green Bay, 9/12/82 33 vs. St. Louis, 9/23/60 31 vs. Cleveland, 10/7/51 vs. San Francisco, 10/23/83 vs. Green Bay, 9/24/89
Most Points, Season 540 2000 527 2018 526 1999 Most Points, Opponent, Season 471 2000 465 2008	vs. Green Bay, 12/3/50 vs. Atlanta, 12/4/76 Most Points, Opponent, Second Half 35 vs. Minnesota, 11/17/72 at Green Bay, 9/12/82 33 vs. St. Louis, 9/23/60 31 vs. Cleveland, 10/7/51 vs. San Francisco, 10/23/83 vs. Green Bay, 9/24/89 Most Points, Both Teams, Second Half 59 vs. Kansas City, 11/19/18 (Rams 31, Chiefs 28)
Most Points, Season 540 2000 527 2018 526 1999 Most Points, Opponent, Season 471 2000 465 2008 438 2007 Fewest Points, Season 75 1937 116 1941	vs. Green Bay, 12/3/50 vs. Atlanta, 12/4/76 Most Points, Opponent, Second Half 35 vs. Minnesota, 11/17/72 at Green Bay, 9/12/82 33 vs. St. Louis, 9/23/60 31 vs. Cleveland, 10/7/51 vs. San Francisco, 10/23/83 vs. Green Bay, 9/24/89 Most Points, Both Teams, Second Half 59 vs. Kansas City, 11/19/18 (Rams 31, Chiefs 28) 56 vs. Minnesota, 11/17/72 (Vikings 35, Rams 21)
Most Points, Season 540 2000 527 2018 526 1999 Most Points, Opponent, Season 471 2000 465 2008 438 2007 Fewest Points, Season 75 1937 116 1941 131 1938	vs. Green Bay, 12/3/50 vs. Atlanta, 12/4/76 Most Points, Opponent, Second Half 35 vs. Minnesota, 11/17/72 at Green Bay, 9/12/82 33 vs. St. Louis, 9/23/60 31 vs. Cleveland, 10/7/51 vs. San Francisco, 10/23/83 vs. Green Bay, 9/24/89 Most Points, Both Teams, Second Half 59 vs. Kansas City, 11/19/18 (Rams 31, Chiefs 28) vs. Minnesota, 11/17/72 (Vikings 35, Rams 21) 55 vs. Detroit, 10/29/50 (Rams 41, Lions 14)
Most Points, Season 540 2000 527 2018 526 1999 Most Points, Opponent, Season 471 2000 465 2008 438 2007 Fewest Points, Season 75 1937 116 1941	vs. Green Bay, 12/3/50 vs. Atlanta, 12/4/76 Most Points, Opponent, Second Half 35 vs. Minnesota, 11/17/72 at Green Bay, 9/12/82 33 vs. St. Louis, 9/23/60 31 vs. Cleveland, 10/7/51 vs. San Francisco, 10/23/83 vs. Green Bay, 9/24/89 Most Points, Both Teams, Second Half 59 vs. Kansas City, 11/19/18 (Rams 31, Chiefs 28) 56 vs. Minnesota, 11/17/72 (Vikings 35, Rams 21)
Most Points, Season 540 2000 527 2018 526 1999 Most Points, Opponent, Season 471 2000 465 2008 438 2007 Fewest Points, Season 75 1937 116 1941 131 1938 Fewest Points, Opponent, Season 135 1975 136 1945	vs. Green Bay, 12/3/50 vs. Atlanta, 12/4/76 Most Points, Opponent, Second Half 35 vs. Minnesota, 11/17/72 at Green Bay, 9/12/82 33 vs. St. Louis, 9/23/60 31 vs. Cleveland, 10/7/51 vs. San Francisco, 10/23/83 vs. Green Bay, 9/24/89 Most Points, Both Teams, Second Half 59 vs. Kansas City, 11/19/18 (Rams 31, Chiefs 28) 56 vs. Minnesota, 11/17/72 (Vikings 35, Rams 21) 55 vs. Detroit, 10/29/50 (Rams 41, Lions 14) at New York Giants, 11/19/50 (Giants 28, Rams 27) Most Points, First Quarter 26 vs. Green Bay, 12/12/53
Most Points, Season 540 2000 527 2018 526 1999 Most Points, Opponent, Season 471 2000 465 2008 438 2007 Fewest Points, Season 75 1937 116 1941 131 1938 Fewest Points, Opponent, Season 135 1975 136 1945 146 1977	vs. Green Bay, 12/3/50 vs. Atlanta, 12/4/76 Most Points, Opponent, Second Half 35 vs. Minnesota, 11/17/72 at Green Bay, 9/12/82 33 vs. St. Louis, 9/23/60 31 vs. Cleveland, 10/7/51 vs. San Francisco, 10/23/83 vs. Green Bay, 9/24/89 Most Points, Both Teams, Second Half 59 vs. Kansas City, 11/19/18 (Rams 31, Chiefs 28) 56 vs. Minnesota, 11/17/72 (Vikings 35, Rams 21) 55 vs. Detroit, 10/29/50 (Rams 41, Lions 14) at New York Giants, 11/19/50 (Giants 28, Rams 27) Most Points, First Quarter 26 vs. Green Bay, 12/12/53 24 vs. Seattle, 10/31/76
Most Points, Season 540 2000 527 2018 526 1999 Most Points, Opponent, Season 471 2000 465 2008 438 2007 Fewest Points, Season 75 1937 116 1941 131 1938 Fewest Points, Opponent, Season 135 1975 136 1945	vs. Green Bay, 12/3/50 vs. Atlanta, 12/4/76 Most Points, Opponent, Second Half 35 vs. Minnesota, 11/17/72 at Green Bay, 9/12/82 33 vs. St. Louis, 9/23/60 31 vs. Cleveland, 10/7/51 vs. San Francisco, 10/23/83 vs. Green Bay, 9/24/89 Most Points, Both Teams, Second Half 59 vs. Kansas City, 11/19/18 (Rams 31, Chiefs 28) 56 vs. Minnesota, 11/17/72 (Vikings 35, Rams 21) 55 vs. Detroit, 10/29/50 (Rams 41, Lions 14) at New York Giants, 11/19/50 (Giants 28, Rams 27) Most Points, First Quarter 26 vs. Green Bay, 12/12/53
Most Points, Season 540 2000 527 2018 526 1999 Most Points, Opponent, Season 471 2000 465 2008 438 2007 Fewest Points, Season 75 1937 116 1941 131 1938 Fewest Points, Opponent, Season 135 1975 136 1945 146 1977 Most Points, Game 70 vs. Baltimore, 10/22/50 65 vs. Detroit, 10/29/50	vs. Green Bay, 12/3/50 vs. Atlanta, 12/4/76 Most Points, Opponent, Second Half 35 vs. Minnesota, 11/17/72 at Green Bay, 9/12/82 33 vs. St. Louis, 9/23/60 31 vs. Cleveland, 10/7/51 vs. San Francisco, 10/23/83 vs. Green Bay, 9/24/89 Most Points, Both Teams, Second Half 59 vs. Kansas City, 11/19/18 (Rams 31, Chiefs 28) 56 vs. Minnesota, 11/17/72 (Vikings 35, Rams 21) 55 vs. Detroit, 10/29/50 (Rams 41, Lions 14) at New York Giants, 11/19/50 (Giants 28, Rams 27) Most Points, First Quarter 26 vs. Green Bay, 12/12/53 24 vs. Seattle, 10/31/76 vs. New England, 11/2/80 21 Many times, last vs. Oakland, 11/30/14 Most Points, Opponent, First Quarter
Most Points, Season 540 2000 527 2018 526 1999 Most Points, Opponent, Season 471 2000 465 2008 438 2007 Fewest Points, Season 75 1937 116 1941 131 1938 Fewest Points, Opponent, Season 135 1975 136 1945 146 1977 Most Points, Game 70 vs. Baltimore, 10/22/50 65 vs. Detroit, 10/29/50 59 vs. Atlanta, 12/4/76	vs. Green Bay, 12/3/50 vs. Atlanta, 12/4/76 Most Points, Opponent, Second Half 35 vs. Minnesota, 11/17/72 at Green Bay, 9/12/82 33 vs. St. Louis, 9/23/60 31 vs. Cleveland, 10/7/51 vs. San Francisco, 10/23/83 vs. Green Bay, 9/24/89 Most Points, Both Teams, Second Half 59 vs. Kansas City, 11/19/18 (Rams 31, Chiefs 28) 56 vs. Minnesota, 11/17/72 (Vikings 35, Rams 21) 55 vs. Detroit, 10/29/50 (Rams 41, Lions 14) at New York Giants, 11/19/50 (Giants 28, Rams 27) Most Points, First Quarter 26 vs. Green Bay, 12/12/53 24 vs. Seattle, 10/31/76 vs. New England, 11/2/80 21 Many times, last vs. Oakland, 11/30/14 Most Points, Opponent, First Quarter 28 at Oakland, 10/29/72
Most Points, Season 540 2000 527 2018 526 1999 Most Points, Opponent, Season 471 2000 465 2008 438 2007 Fewest Points, Season 75 1937 116 1941 131 1938 Fewest Points, Opponent, Season 135 1975 136 1945 146 1977 Most Points, Game 70 vs. Baltimore, 10/22/50 65 vs. Detroit, 10/29/50	vs. Green Bay, 12/3/50 vs. Atlanta, 12/4/76 Most Points, Opponent, Second Half 35 vs. Minnesota, 11/17/72 at Green Bay, 9/12/82 33 vs. St. Louis, 9/23/60 31 vs. Cleveland, 10/7/51 vs. San Francisco, 10/23/83 vs. Green Bay, 9/24/89 Most Points, Both Teams, Second Half 59 vs. Kansas City, 11/19/18 (Rams 31, Chiefs 28) 56 vs. Minnesota, 11/17/72 (Vikings 35, Rams 21) 55 vs. Detroit, 10/29/50 (Rams 41, Lions 14) at New York Giants, 11/19/50 (Giants 28, Rams 27) Most Points, First Quarter 26 vs. Green Bay, 12/12/53 24 vs. Seattle, 10/31/76 vs. New England, 11/2/80 21 Many times, last vs. Oakland, 11/30/14 Most Points, Opponent, First Quarter 28 at Oakland, 10/29/72 21 Twice, last vs. Baltimore, 9/25/11
Most Points, Season 540 2000 527 2018 526 1999 Most Points, Opponent, Season 471 2000 465 2008 438 2007 Fewest Points, Season 75 1937 116 1941 131 1938 Fewest Points, Opponent, Season 135 1975 136 1945 146 1977 Most Points, Game 70 vs. Baltimore, 10/22/50 65 vs. Detroit, 10/29/50 59 vs. Atlanta, 12/4/76 vs. Atlanta, 11/10/96 Most Points, Opponent, Game 56 at Philadelphia, 10/8/50	vs. Green Bay, 12/3/50 vs. Atlanta, 12/4/76 Most Points, Opponent, Second Half 35 vs. Minnesota, 11/17/72 at Green Bay, 9/12/82 33 vs. St. Louis, 9/23/60 31 vs. Cleveland, 10/7/51 vs. San Francisco, 10/23/83 vs. Green Bay, 9/24/89 Most Points, Both Teams, Second Half 59 vs. Kansas City, 11/19/18 (Rams 31, Chiefs 28) 56 vs. Minnesota, 11/17/72 (Vikings 35, Rams 21) 55 vs. Detroit, 10/29/50 (Rams 41, Lions 14) at New York Giants, 11/19/50 (Giants 28, Rams 27) Most Points, First Quarter 26 vs. Green Bay, 12/12/53 24 vs. Seattle, 10/31/76 vs. New England, 11/2/80 21 Many times, last vs. Oakland, 11/30/14 Most Points, Opponent, First Quarter 28 at Oakland, 10/29/72 21 Twice, last vs. Baltimore, 9/25/11 20 at Kansas City, 10/22/00 Most Points, Both Teams, First Quarter
Most Points, Season 540 2000 527 2018 526 1999 Most Points, Opponent, Season 471 2000 465 2008 438 2007 Fewest Points, Season 75 1937 116 1941 131 1938 Fewest Points, Opponent, Season 135 1975 136 1945 146 1977 Most Points, Game 70 vs. Baltimore, 10/22/50 65 vs. Detroit, 10/29/50 59 vs. Atlanta, 12/4/76 vs. Atlanta, 11/10/96 Most Points, Opponent, Game 56 at Philadelphia, 10/8/50 at Baltimore, 11/25/56	vs. Green Bay, 12/3/50 vs. Atlanta, 12/4/76 Most Points, Opponent, Second Half 35 vs. Minnesota, 11/17/72 at Green Bay, 9/12/82 33 vs. St. Louis, 9/23/60 31 vs. Cleveland, 10/7/51 vs. San Francisco, 10/23/83 vs. Green Bay, 9/24/89 Most Points, Both Teams, Second Half 59 vs. Kansas City, 11/19/18 (Rams 31, Chiefs 28) 56 vs. Minnesota, 11/17/72 (Vikings 35, Rams 21) 55 vs. Detroit, 10/29/50 (Rams 41, Lions 14) at New York Giants, 11/19/50 (Giants 28, Rams 27) Most Points, First Quarter 26 vs. Green Bay, 12/12/53 24 vs. Seattle, 10/31/76 vs. New England, 11/2/80 21 Many times, last vs. Oakland, 11/30/14 Most Points, Opponent, First Quarter 28 at Oakland, 10/29/72 21 Twice, last vs. Baltimore, 9/25/11 20 at Kansas City, 10/22/00 Most Points, Both Teams, First Quarter 34 vs. Baltimore, 10/22/50 (Rams 21, Colts 13)
Most Points, Season 540 2000 527 2018 526 1999 Most Points, Opponent, Season 471 2000 465 2008 438 2007 Fewest Points, Season 75 1937 116 1941 131 1938 Fewest Points, Opponent, Season 135 1975 136 1945 146 1977 Most Points, Game 70 vs. Baltimore, 10/22/50 65 vs. Detroit, 10/29/50 59 vs. Atlanta, 12/4/76 vs. Atlanta, 11/10/96 Most Points, Opponent, Game 56 at Philadelphia, 10/8/50 at Baltimore, 11/25/56 55 vs. Tampa Bay, 9/19/19	vs. Green Bay, 12/3/50 vs. Atlanta, 12/4/76 Most Points, Opponent, Second Half 35 vs. Minnesota, 11/17/72 at Green Bay, 9/12/82 33 vs. St. Louis, 9/23/60 31 vs. Cleveland, 10/7/51 vs. San Francisco, 10/23/83 vs. Green Bay, 9/24/89 Most Points, Both Teams, Second Half 59 vs. Kansas City, 11/19/18 (Rams 31, Chiefs 28) 56 vs. Minnesota, 11/17/72 (Vikings 35, Rams 21) 55 vs. Detroit, 10/29/50 (Rams 41, Lions 14) at New York Giants, 11/19/50 (Giants 28, Rams 27) Most Points, First Quarter 26 vs. Green Bay, 12/12/53 24 vs. Seattle, 10/31/76 vs. New England, 11/2/80 21 Many times, last vs. Oakland, 11/30/14 Most Points, Opponent, First Quarter 28 at Oakland, 10/29/72 21 Twice, last vs. Baltimore, 9/25/11 20 at Kansas City, 10/22/00 Most Points, Both Teams, First Quarter 34 vs. Baltimore, 10/22/50 (Rams 21, Colts 13) 33 vs. Green Bay, 12/12/53 (Rams 26, Packers 7)
Most Points, Season 540 2000 527 2018 526 1999 Most Points, Opponent, Season 471 2000 465 2008 438 2007 Fewest Points, Season 75 1937 116 1941 131 1938 Fewest Points, Opponent, Season 135 1975 136 1945 146 1977 Most Points, Game 70 vs. Baltimore, 10/22/50 65 vs. Detroit, 10/29/50 59 vs. Atlanta, 12/4/76 vs. Atlanta, 11/10/96 Most Points, Opponent, Game 56 at Philadelphia, 10/8/50 at Baltimore, 11/25/56 55 vs. Tampa Bay, 9/19/19 54 at Kansas City, 10/22/00 Most Points, Both Teams, Game	vs. Green Bay, 12/3/50 vs. Atlanta, 12/4/76 Most Points, Opponent, Second Half 35 vs. Minnesota, 11/17/72 at Green Bay, 9/12/82 33 vs. St. Louis, 9/23/60 31 vs. Cleveland, 10/7/51 vs. San Francisco, 10/23/83 vs. Green Bay, 9/24/89 Most Points, Both Teams, Second Half 59 vs. Kansas City, 11/19/18 (Rams 31, Chiefs 28) 56 vs. Minnesota, 11/17/72 (Vikings 35, Rams 21) 55 vs. Detroit, 10/29/50 (Rams 41, Lions 14) at New York Giants, 11/19/50 (Giants 28, Rams 27) Most Points, First Quarter 26 vs. Green Bay, 12/12/53 24 vs. Seattle, 10/31/76 vs. New England, 11/2/80 21 Many times, last vs. Oakland, 11/30/14 Most Points, Opponent, First Quarter 28 at Oakland, 10/29/72 21 Twice, last vs. Baltimore, 9/25/11 20 at Kansas City, 10/22/00 Most Points, Both Teams, First Quarter 34 vs. Baltimore, 10/22/50 (Rams 21, Colts 13) 33 vs. Green Bay, 12/12/53 (Rams 26, Packers 7) 28 vs. New Orleans, 12/5/71 (Rams 21, Saints 7) at Oakland, 10/29/72 (Raiders 28, Rams 0)
Most Points, Season 540 2000 527 2018 526 1999 Most Points, Opponent, Season 471 2000 465 2008 438 2007 Fewest Points, Season 75 1937 116 1941 131 1938 Fewest Points, Opponent, Season 135 1975 136 1945 146 1977 Most Points, Game 70 vs. Baltimore, 10/22/50 65 vs. Detroit, 10/29/50 59 vs. Atlanta, 12/4/76 vs. Atlanta, 11/10/96 Most Points, Opponent, Game 56 at Philadelphia, 10/8/50 at Baltimore, 11/25/56 55 vs. Tampa Bay, 9/19/19 54 at Kansas City, 10/22/00 Most Points, Both Teams, Game 105 Rams 54, Kansas City 51, 11/19/18	vs. Green Bay, 12/3/50 vs. Atlanta, 12/4/76 Most Points, Opponent, Second Half 35 vs. Minnesota, 11/17/72 at Green Bay, 9/12/82 33 vs. St. Louis, 9/23/60 31 vs. Cleveland, 10/7/51 vs. San Francisco, 10/23/83 vs. Green Bay, 9/24/89 Most Points, Both Teams, Second Half 59 vs. Kansas City, 11/19/18 (Rams 31, Chiefs 28) 56 vs. Minnesota, 11/17/72 (Vikings 35, Rams 21) 55 vs. Detroit, 10/29/50 (Rams 41, Lions 14) at New York Giants, 11/19/50 (Giants 28, Rams 27) Most Points, First Quarter 26 vs. Green Bay, 12/12/53 24 vs. Seattle, 10/31/76 vs. New England, 11/2/80 21 Many times, last vs. Oakland, 11/30/14 Most Points, Opponent, First Quarter 28 at Oakland, 10/29/72 21 Twice, last vs. Baltimore, 9/25/11 20 at Kansas City, 10/22/00 Most Points, Both Teams, First Quarter 34 vs. Baltimore, 10/22/50 (Rams 21, Colts 13) 33 vs. Green Bay, 12/12/53 (Rams 26, Packers 7) 28 vs. New Orleans, 12/5/71 (Rams 21, Saints 7) at Oakland, 10/29/72 (Raiders 28, Rams 0) vs. Dallas, 10/19/08 (Rams 21, Cowboys 7)
Most Points, Season 540 2000 527 2018 526 1999 Most Points, Opponent, Season 471 2000 465 2008 438 2007 Fewest Points, Season 75 1937 116 1941 131 1938 Fewest Points, Opponent, Season 135 1975 136 1945 146 1977 Most Points, Game 70 vs. Baltimore, 10/22/50 65 vs. Detroit, 10/29/50 59 vs. Atlanta, 12/4/76 vs. Atlanta, 11/10/96 Most Points, Opponent, Game 56 at Philadelphia, 10/8/50 at Baltimore, 11/25/56 55 vs. Tampa Bay, 9/19/19 54 at Kansas City, 10/22/00 Most Points, Both Teams, Game 105 Rams 54, Kansas City 51, 11/19/18 97 Rams 70, Baltimore 27, 10/22/50	vs. Green Bay, 12/3/50 vs. Atlanta, 12/4/76 Most Points, Opponent, Second Half 35 vs. Minnesota, 11/17/72 at Green Bay, 9/12/82 33 vs. St. Louis, 9/23/60 31 vs. Cleveland, 10/7/51 vs. San Francisco, 10/23/83 vs. Green Bay, 9/24/89 Most Points, Both Teams, Second Half 59 vs. Kansas City, 11/19/18 (Rams 31, Chiefs 28) 56 vs. Minnesota, 11/17/72 (Vikings 35, Rams 21) 55 vs. Detroit, 10/29/50 (Rams 41, Lions 14) at New York Giants, 11/19/50 (Giants 28, Rams 27) Most Points, First Quarter 26 vs. Green Bay, 12/12/53 24 vs. Seattle, 10/31/76 vs. New England, 11/2/80 21 Many times, last vs. Oakland, 11/30/14 Most Points, Opponent, First Quarter 28 at Oakland, 10/29/72 21 Twice, last vs. Baltimore, 9/25/11 20 at Kansas City, 10/22/00 Most Points, Both Teams, First Quarter 34 vs. Baltimore, 10/22/50 (Rams 21, Colts 13) 33 vs. Green Bay, 12/12/53 (Rams 26, Packers 7) 28 vs. New Orleans, 12/5/71 (Rams 21, Saints 7) at Oakland, 10/29/72 (Raiders 28, Rams 0) vs. Dallas, 10/19/08 (Rams 21, Cowboys 7) vs. Chicago, 11/24/13 (Rams 21, Bears 7)
Most Points, Season 540 2000 527 2018 526 1999 Most Points, Opponent, Season 471 2000 465 2008 438 2007 Fewest Points, Season 75 1937 116 1941 131 1938 Fewest Points, Opponent, Season 135 1975 136 1945 146 1977 Most Points, Game 70 vs. Baltimore, 10/22/50 65 vs. Detroit, 10/29/50 59 vs. Atlanta, 12/4/76 vs. Atlanta, 12/4/76 vs. Atlanta, 11/10/96 Most Points, Opponent, Game 56 at Philadelphia, 10/8/50 at Baltimore, 11/25/56 55 vs. Tampa Bay, 9/19/19 54 at Kansas City, 10/22/00 Most Points, Both Teams, Game 105 Rams 54, Kansas City 51, 11/19/18 97 Rams 70, Baltimore 27, 10/22/50 95 Rams 40, Tampa Bay 55, 9/29/19 89 Rams 52, New York Giants 37, 11/14/48	vs. Green Bay, 12/3/50 vs. Atlanta, 12/4/76 Most Points, Opponent, Second Half 35 vs. Minnesota, 11/17/72 at Green Bay, 9/12/82 33 vs. St. Louis, 9/23/60 31 vs. Cleveland, 10/7/51 vs. San Francisco, 10/23/83 vs. Green Bay, 9/24/89 Most Points, Both Teams, Second Half 59 vs. Kansas City, 11/19/18 (Rams 31, Chiefs 28) 56 vs. Minnesota, 11/17/72 (Vikings 35, Rams 21) 55 vs. Detroit, 10/29/50 (Rams 41, Lions 14) at New York Giants, 11/19/50 (Giants 28, Rams 27) Most Points, First Quarter 26 vs. Green Bay, 12/12/53 24 vs. Seattle, 10/31/76 vs. New England, 11/2/80 21 Many times, last vs. Oakland, 11/30/14 Most Points, Opponent, First Quarter 28 at Oakland, 10/29/72 21 Twice, last vs. Baltimore, 9/25/11 20 at Kansas City, 10/22/00 Most Points, Both Teams, First Quarter 34 vs. Baltimore, 10/22/50 (Rams 21, Colts 13) 33 vs. Green Bay, 12/12/53 (Rams 26, Packers 7) 28 vs. New Orleans, 12/5/71 (Rams 21, Saints 7) at Oakland, 10/29/72 (Raiders 28, Rams 0) vs. Dallas, 10/19/08 (Rams 21, Cowboys 7) vs. Chicago, 11/24/13 (Rams 21, Bears 7) Most Points, Second Quarter 37 vs. Green Bay, 9/21/80
Most Points, Season 540 2000 527 2018 526 1999 Most Points, Opponent, Season 471 2000 465 2008 438 2007 Fewest Points, Season 75 1937 116 1941 131 1938 Fewest Points, Opponent, Season 135 1975 136 1945 146 1977 Most Points, Game 70 vs. Baltimore, 10/22/50 65 vs. Detroit, 10/29/50 59 vs. Atlanta, 12/4/76 vs. Atlanta, 11/10/96 Most Points, Opponent, Game 56 at Philadelphia, 10/8/50 at Baltimore, 11/25/56 55 vs. Tampa Bay, 9/19/19 54 at Kansas City, 10/22/00 Most Points, Both Teams, Game 105 Rams 54, Kansas City 51, 11/19/18 97 Rams 70, Baltimore 27, 10/22/50 95 Rams 40, Tampa Bay 55, 9/29/19 89 Rams 52, New York Giants 37, 11/14/48 Rams 65, Detroit 24, 10/29/50	vs. Green Bay, 12/3/50 vs. Atlanta, 12/4/76 Most Points, Opponent, Second Half 35 vs. Minnesota, 11/17/72 at Green Bay, 9/12/82 33 vs. St. Louis, 9/23/60 31 vs. Cleveland, 10/7/51 vs. San Francisco, 10/23/83 vs. Green Bay, 9/24/89 Most Points, Both Teams, Second Half 59 vs. Kansas City, 11/19/18 (Rams 31, Chiefs 28) 56 vs. Minnesota, 11/17/72 (Vikings 35, Rams 21) 55 vs. Detroit, 10/29/50 (Rams 41, Lions 14) at New York Giants, 11/19/50 (Giants 28, Rams 27) Most Points, First Quarter 26 vs. Green Bay, 12/12/53 24 vs. Seattle, 10/31/76 vs. New England, 11/2/80 21 Many times, last vs. Oakland, 11/30/14 Most Points, Opponent, First Quarter 28 at Oakland, 10/29/72 21 Twice, last vs. Baltimore, 9/25/11 20 at Kansas City, 10/22/00 Most Points, Both Teams, First Quarter 34 vs. Baltimore, 10/22/50 (Rams 21, Colts 13) 33 vs. Green Bay, 12/12/53 (Rams 26, Packers 7) 28 vs. New Orleans, 12/5/71 (Rams 21, Saints 7) at Oakland, 10/29/72 (Raiders 28, Rams 0) vs. Dallas, 10/19/08 (Rams 21, Cowboys 7) vs. Chicago, 11/24/13 (Rams 21, Bears 7) Most Points, Second Quarter 37 vs. Green Bay, 9/21/80 at New Orleans, 10/7/79
Most Points, Season 540 2000 527 2018 526 1999 Most Points, Opponent, Season 471 2000 465 2008 438 2007 Fewest Points, Season 75 1937 116 1941 131 1938 Fewest Points, Opponent, Season 135 1975 136 1945 146 1977 Most Points, Game 70 vs. Baltimore, 10/22/50 65 vs. Detroit, 10/29/50 59 vs. Atlanta, 12/4/76 vs. Atlanta, 11/10/96 Most Points, Opponent, Game 56 at Philadelphia, 10/8/50 at Baltimore, 11/25/56 55 vs. Tampa Bay, 9/19/19 54 at Kansas City, 10/22/00 Most Points, Both Teams, Game 105 Rams 54, Kansas City 51, 11/19/18 97 Rams 70, Baltimore 27, 10/22/50 95 Rams 40, Tampa Bay 55, 9/29/19 89 Rams 52, New York Giants 37, 11/14/48 Rams 65, Detroit 24, 10/29/50 Fewest Points, Both Teams, Game	vs. Green Bay, 12/3/50 vs. Atlanta, 12/4/76 Most Points, Opponent, Second Half 35 vs. Minnesota, 11/17/72 at Green Bay, 9/12/82 33 vs. St. Louis, 9/23/60 31 vs. Cleveland, 10/7/51 vs. San Francisco, 10/23/83 vs. Green Bay, 9/24/89 Most Points, Both Teams, Second Half 59 vs. Kansas City, 11/19/18 (Rams 31, Chiefs 28) 56 vs. Minnesota, 11/17/72 (Vikings 35, Rams 21) 55 vs. Detroit, 10/29/50 (Rams 41, Lions 14) at New York Giants, 11/19/50 (Giants 28, Rams 27) Most Points, First Quarter 26 vs. Green Bay, 12/12/53 24 vs. Seattle, 10/31/76 vs. New England, 11/2/80 21 Many times, last vs. Oakland, 11/30/14 Most Points, Opponent, First Quarter 28 at Oakland, 10/29/72 21 Twice, last vs. Baltimore, 9/25/11 20 at Kansas City, 10/22/00 Most Points, Both Teams, First Quarter 34 vs. Baltimore, 10/22/50 (Rams 21, Colts 13) 33 vs. Green Bay, 12/12/53 (Rams 26, Packers 7) 28 vs. New Orleans, 12/5/71 (Rams 21, Saints 7) at Oakland, 10/29/72 (Raiders 28, Rams 0) vs. Dallas, 10/19/08 (Rams 21, Cowboys 7) vs. Chicago, 11/24/13 (Rams 21, Bears 7) Most Points, Second Quarter 37 vs. Green Bay, 9/21/80 28 at New Orleans, 10/7/79 at Atlanta, 12/9/79
Most Points, Season 540 2000 527 2018 526 1999 Most Points, Opponent, Season 471 2000 465 2008 438 2007 Fewest Points, Season 75 1937 116 1941 131 1938 Fewest Points, Opponent, Season 135 1975 136 1945 146 1977 Most Points, Game 70 vs. Baltimore, 10/22/50 65 vs. Detroit, 10/29/50 59 vs. Atlanta, 12/4/76 vs. Atlanta, 11/10/96 Most Points, Opponent, Game 56 at Philadelphia, 10/8/50 at Baltimore, 11/25/56 55 vs. Tampa Bay, 9/19/19 54 at Kansas City, 10/22/00 Most Points, Both Teams, Game 105 Rams 54, Kansas City 51, 11/19/18 97 Rams 70, Baltimore 27, 10/22/50 95 Rams 40, Tampa Bay 55, 9/29/19 89 Rams 52, New York Giants 37, 11/14/48 Rams 65, Detroit 24, 10/29/50	vs. Green Bay, 12/3/50 vs. Atlanta, 12/4/76 Most Points, Opponent, Second Half 35 vs. Minnesota, 11/17/72 at Green Bay, 9/12/82 33 vs. St. Louis, 9/23/60 31 vs. Cleveland, 10/7/51 vs. San Francisco, 10/23/83 vs. Green Bay, 9/24/89 Most Points, Both Teams, Second Half 59 vs. Kansas City, 11/19/18 (Rams 31, Chiefs 28) 56 vs. Minnesota, 11/17/72 (Vikings 35, Rams 21) 55 vs. Detroit, 10/29/50 (Rams 41, Lions 14) at New York Giants, 11/19/50 (Giants 28, Rams 27) Most Points, First Quarter 26 vs. Green Bay, 12/12/53 24 vs. Seattle, 10/31/76 vs. New England, 11/2/80 21 Many times, last vs. Oakland, 11/30/14 Most Points, Opponent, First Quarter 28 at Oakland, 10/29/72 21 Twice, last vs. Baltimore, 9/25/11 20 at Kansas City, 10/22/00 Most Points, Both Teams, First Quarter 34 vs. Baltimore, 10/22/50 (Rams 21, Colts 13) 33 vs. Green Bay, 12/12/53 (Rams 26, Packers 7) 28 vs. New Orleans, 12/5/71 (Rams 21, Saints 7) at Oakland, 10/29/72 (Raiders 28, Rams 0) vs. Dallas, 10/19/08 (Rams 21, Cowboys 7) vs. Chicago, 11/24/13 (Rams 21, Bears 7) Most Points, Second Quarter 37 vs. Green Bay, 9/21/80 at New Orleans, 10/7/79

vs. Detroit, 10/30/60 Most Points After Touchdowns, Game vs. Pittsburgh, 9/22/68 vs. Baltimore, 10/22/50 vs. Detroit, 10/29/50 Most Points, Opponent, Second Quarter vs. San Francisco, 11/9/58 vs. Atlanta, 11/10/96 Many times, last at San Francisco, 11/16/08 24 vs. Arizona, 11/2/08 Many times, last vs. Oakland, 11/30/14 23 vs. Minnesota, 12/16/12 Most Points After Touchdowns, Opponent, Game Most Points, Both Teams, Second Quarter at Philadelphia, 10/8/50 vs. Detroit, 10/30/60 (Rams 24, Lions 21) vs. Green Bay, 9/21/80 (Rams 37, Packers 7) 45 at Baltimore, 11/25/56 San Francisco, 12/27/87 44 at Detroit, 10/12/58 (Rams 21, Lions 21) at Kansas City, 12/8/02 Most Points, Third Quarter at New Orleans, 11/27/16 Many times, last vs. Kansas City, 11/19/18 vs. Detroit, 10/29/50 6 *41 vs. Chicago Cards, 11/11/51 28 **TWO-POINT CONVERSIONS** Many times, last vs. Houston, 11/12/17 Most Points, Opponent, Third Quarter Most Two-Point Conversions, Season vs. New Orleans, 10/28/01 2012, 2018 1998, 2000, 2004 21 Many times, last at Dallas, 9/30/07 20 Three times, last vs. San Francisco, 10/22/95 Most Points, Both Teams, Third Quarter 2013, 2018 1994, 1995, 1996, 1999, 2001, 2005 3 vs. Detroit, 10/29/50 (Rams 41, Lions 7) Most Two-Point Conversions, Opponents, Season at New York Giants, 11/14/48 (Giants 21, Rams 10) at Chicago, 11/3/86 (Rams 17, Bears 14) 31 1997 1994, 2000 1988, 2007, 2015 Many times, last at Cleveland, 12/12/90 28 (Rams 14, Browns 14) Most Two-Point Conversions, Game Most Points, Fourth Quarter vs. Atlanta, 10/15/00 vs. Chicago, 10/26/52 vs. Arizona 9/16/18 28 vs. San Francisco, 12/30/02 Most Two-Point Conversions, Opponent, Game at Green Bay, 10/12/52 at Green Bay, 10/18/59 at Atlanta, 11/19/67 24 at New Orleans, 11/11/07 Many times, last vs. San Francisco, 12/30/18 Most Two-Point Conversion Attempts, Season Many times, last vs. New Orleans, 10/23/05 2000 9 1995, 2012 1994, 2018 Most Points, Opponent, Fourth Quarter vs. San Francisco, 10/23/83 28 23 at Oakland, 12/18/82 **Most Two** Point Conversion Attempts, Opponent, Season vs. Arizona, 11/20/05 1997 at New Orleans, 11/11/07 2000 6 Most Points, Both Teams, Fourth Quarter 1994, 2007 at New York Yanks, 11/19/50 (Yanks 21, Rams 17) vs. Minnesota, 11/17/72 (Vikings 21, Rams 14) **FIELD GOALS** 35 vs. San Francisco, 10/23/83 (49ers 28, Rams 7) vs. Kansas City, 11/19/18 (Chiefs 21, Rams 14) Most Field Goals Attempted, Season 1966 1973 47 **TOUCHDOWNS** 45 1970 Most Touchdowns, Season Most Field Goals Attempted, Opponent, Season 2000 2007 67 39 1999 66 38 2010 64 1950 1993, 2011, 2012 Fewest Touchdowns, Season Most Field Goals Attempted, Game vs. Detroit, 12/9/51 10 1937 vs. Denver, 9/10/06 1941 16 17 2009 at Dallas, 10/1/17 Most Touchdowns, Game Many times, last at New Orleans, 11/26/72 6 vs. Baltimore, 10/22/50 †10 Many times, last vs. New Orleans, 11/26/17 vs. Detroit, 10/29/50 Five times, last vs. Atlanta 11/10/96 Most Field Goals Attempted, Opponent, Game 8 vs. Baltimore, 12/4/54 Most Touchdowns, Opponents, Game vs. Minnesota, 11/5/89 at Philadelphia, 10/8/50 Many times, last vs. New Orleans, 9/26/04 8 at Baltimore, 11/25/56 Many times, last at Baltimore, 11/22/15 Most Field Goals Made, Game at San Francisco, 12/27/87 at Kansas City, 10/22/00 at Dallas, 10/1/17 vs. Denver, 9/10/06 vs. Detroit, 12/9/51 at Kansas City, 12/8/02 6 at New Orleans, 11/27/16 5 vs. Kansas City, 11/19/18 Many times, last vs. Tampa Bay, 9/29/19 vs. San Diego, 10/1/00 vs. Denver, 11/16/14 Most Touchdowns, Both Teams, Game

14 vs. Baltimore, 10/22/50 (Rams 10, Colts 4)
vs. Kansas City, 11/19/18 (Rams 7, Chiefs 7) Many times, last vs. New Orleans, 11/26/17 Most Field Goals Made, Opponent, Game vs. Minnesotá, 11/5/89 12 at New York Giants, 11/14/48 (Rams 7, Giants 5) vs. Dallas, 12/21/87 vs. Washington, 12/11/49 (Rams 8, Redskins 4) vs. Detroit, 10/29/50 (Rams 9, Lions 3) vs. New Orleans, 9/26/04 at Baltimore, 10/14/07 at Kansas City, 10/22/00 (Chiefs 7, Rams 5) vs. Minnesota, 12/16/12 Six times, last vs. San Francisco, 10/23/83 (49ers 6, Rams 5) 11 4 Many times, last at Tampa Bay, 10/24/10 **POINT AFTER TOUCHDOWNS SAFETIES** Most Points After Touchdowns, Season Most Safeties, Game 1999 vs. New York Giants, 9/30/84 64 vs. Green Bay, 10/21/73 59 1950 at Arizona, 11/6/11 58 2000, 2001 Many times, last at Pittsburgh, 11/10/19 NFL Record

† Ties NFL Record

Most Safeties, Game, Opponent Fewest First Downs, Rushing, Opponent, Game Many Times, last at Indianapolis, 11/10/13 Many Times, last vs. Arizona, 9/16/18 at San Francisco, 9/8/96 Many times, last at Chicago, 12/9/18 Many times, last vs. Oakland, 11/30/14 **FIRST DOWNS** Most First Downs, Passing, Season Most First Downs, Season 247 2000 401 2018 236 2001 380 2000 2018 357 2001 Most First Downs, Passing, Opponent, Season Most First Downs, Opponent, Season 203 2013 337 2013 198 1944 333 1994 197 2012 Fewest First Downs, Passing, Season 2009 329 1996 23 1937 43 Fewest First Downs, Season 1944 88 1937 44 1941 101 1938 Fewest First Downs, Passing, Opponent, Season 28 103 1942 1937 41 Fewest First Downs, Opponent, Season 1938, 1944 1944 116 43 1939 Most First Downs, Passing, Game 1939 124 vs. Tampa Bay, 9/29/19 vs. Minnesota, 12/16/12 129 1945 27 23 Most First Downs, Game 38 vs. New York Giants, 11/13/1966 22 at New York Giants, 10/2/05 21 Many times, last vs. Kansas City, 11/19/18 36 vs. Tampa Bay, 9/29/2019 34 vs. New York Yanks, 9/28/1951 Most First Downs, Opponent, Passing, Game vs. Arizona, 9/28/2003 24 vs. Jacksonville, 10/20/96, vs. New Orleans 12/15/13 23 at Detroit Lions, 9/9/12 22 vs. Minnesota, 9/27/18 Most First Downs, Opponent, Game Fewest First Downs, Passing, Game 36 vs. Jacksonville, 10/20/1996 32 at San Francisco, 11/20/94 at San Francisco, 10/10/71 0 31 at New Orleans, 11/4/2018 Many times, last vs. SF, 10/13/18 1 2 Many times, last at New Orleans, 9/15/91 Fewest First Downs, Passing, Opponent, Game 31 vs. Baltimore, 11/25/2019 at Pittsburgh, 11/13/49 Most First Downs, Both Teams, Game vs. Chicago Bears, 10/24/54 (Rams 30, Bears 28) vs. Atlanta, 9/23/73 58 57 at New York Yanks, 11/19/50 (Rams 32, Yanks 25) Many times, last at Seattle, 11/4/79 vs. Buffalo, 12/10/95 (Bills 28, Rams 27) 55 Many times, last vs. Atlanta, 10/26/86 vs. Minnesota, 12/10/00 (Rams 32, Vikings 23) Most First Downs, Penalty, Season Fewest First Downs, Game 36 1998 35 vs. Washington, 11/21/37 2013 2 3 Four times, last at Detroit, 9/24/40 31 1990, 2018 Four times, last at Detroit, 12/14/69 29 1981, 2010, 2011, 2017, 2018 4 Fewest First Downs, Opponent, Game Most First Downs, Penalty, Opponent, Season at Seattle, 11/4/79 47 2013 2 vs. Atlanta, 9/23/73 40 2016 4 vs. Chicago Cardinals, 9/17/38 36 2018 vs. Chicago Cardinals, 10/22/39 Fewest First Downs, Penalty, Season Fewest First Downs, Both Teams, Game 5 1953 vs. Chicago Cards, 10/3/37 (Rams 3, Cardinals 9) at Detroit, 10/15/44 (Rams 7, Lions 7) 6 1938 13 1940, 1942 Many times, last at San Francisco, 11/21/76 15 Fewest First Downs, Penalty, Opponent, Season (Rams 8, 49ers 7) 4 1938, 1940 Most First Downs, Rushing, Season 5 1937 177 1973 6 148 1983 **NET YARDS GAINED - RUSHING/PASSING** 144 1980 Fewest First Downs, Rushing, Season Most Yards Gained, Season †36 1942 7,075 2000 51 1944 6,738 2018 61 2001 1982 6,690 Fewest First Downs, Rushing, Opponent, Season Most Yards Gained, Opponent, Season 53 1999 5.965 2009 5,950 63 1966 2008 5,885 2015 1966, 1970 Most First Downs, Rushing, Game Fewest Yards Gained, Season 21 at New Orleans, 11/25/73 1,794 1937 vs. Atlanta, 12/4/76 2.253 1938 Three times, last at Seattle, 11/4/79 18 2.286 1941 Most First Downs, Rushing, Game, Opponent 20 at Washington, 11/25/51 Fewest Yards Gained, Opponent, Season 2,519 1945 18 vs. New Orleans, 12/16/79 2,717 1937 2.785 1939 vs. Detroit, 9/7/80 17 Twice, last vs. Baltimore, 11/25/2019 Most Yards Gained, Game Fewest First Downs, Rushing, Game 735 vs. New York Yanks, 9/28/51 614 at San Francisco, 12/6/64 vs. San Diego, 10/1/00 vs. New York Jets, 11/15/70 613 at New York Yanks, 11/19/50 at Detroit, 11/17/91 Most Yards Gained, Opponent, Game 582 at Kansas City, 12/8/02 vs. Cincinnati, 10/7/90 574 at Baltimore, 11/25/56

546 vs. Kansas City, 11/19/18	Most Touchdowns, Rushing, Game
Most Yards Gained, Both Teams, Game *1,113 at New York Yanks, 11/19/50 (Rams 636, Yanks 497)	7 vs. Atlanta, 12/4/76 6 vs. New York Yanks, 11/18/51
1,001 vs. Kansas City, 11/19/18 (Rams 455, Chiefs 546)	5 vs. Chicago, 10/24/54
995 vs. San Diego, 10/1/00 (Rams 614, Chargers 381) Fewest Yards Gained, Game	at Detroit, 10/12/58 vs. Minnesota, 12/10/00
58 at Chicago Bears, 11/29/42	Most Touchdowns, Rushing, Opponent, Game
81 vs. Chicago Cards 10/3/37	6 vs. Cleveland, 11/24/57
86 vs. Washington, 11/21/37 Fewest Yards Gained, Opponent, Game	5 vs. Detroit, 10/30/60 vs. Detroit, 9/7/80
*-7 at Seattle, 11/4/79	at Pittsburgh, 11/3/96
63 vs. Green Bay, 10/21/73 68 at Chicago Cards, 10/22/39	4 Many times, last at Indianapolis, 10/17/05 Most Touchdowns Rushing, Both Teams, Game
Most Consecutive Games, 300 or More Yards	8 vs. New York Yanks, 11/18/51 (Rams 6, Yanks 2)
30 2000-02 29 1949-51	7 at Cleveland, 11/24/57 (Rams 1, Browns 6) at Detroit, 10/12/58 (Rams 5, Lions 2)
22 1999-2000	vs. Atlanta, 12/4/76 (Rams 7, Falcons 0)
RUSHING ATTEMPTS	vs. Detroit, 9/7/80 (Rams 2, Lions 5)
Most Rushing Attempts, Season	6 Many times, last at Tampa Bay, 12/18/00 (Rams 3, Buccaneers 3)
659 1973	PASSING ATTEMPTS
621 1977 615 1980	Most Passes Attempted, Season
Most Rushing Attempts, Game	635 2002
65 at Minnesota, 9/19/76	632 1995
63 at Seattle, 11/4/79 61 vs. New Orleans, 10/16/77	600 2003 Fewest Passes Attempted, Season
RUSHING YARDS	168 1937
Most Yards Gained Rushing, Season	199 1945 208 1944
2,925 1973	Most Passes Attempted, Game
2,864 1984 2,799 1980	62 at New York Giants, 10/2/05 61 vs. Buffalo, 12/10/95
Most Yards Gained Rushing, Opponent, Season	56 at San Francisco, 9/11/05
2,475 2008	Most Passes Attempted, Opponent, Game
2,440 1961 2,427 2011	64 vs. Philadelphia, 11/6/49 58 at Arizona, 9/29/96
Fewest Yards Gained Rushing, Season	vs. Atlanta, 12/2/07
798 1938	at Tampa Bay, 9/25/16
875 1942 929 1941	Most Passes Attempted, Both Teams, Game 97 vs. Chicago, 12/26/99 (Bears 55, Rams 42)
Fewest Yards Gained Rushing, Opponent, Season	at New York Giants, 10/2/05 (Rams 62, Giants 35)
1,119 1967 1,189 1999	96 vs. Cardinals, 9/12/10 (Cardinals 41, Rams 55) 95 vs. Kansas City, 11/19/18 (Rams 49, Chiefs 46)
1,202 1982	Fewest Passes Attempted, Game
Most Varda Cained Bushing Come	
Most Yards Gained Rushing, Game	4 vs. Detroit, 9/10/37
371 at New York Yanks, 11/18/51	6 vs. Chicago Cards, 11/5/39
371 at New York Yanks, 11/18/51 340 at New Orleans, 11/25/73 337 vs. Carolina, 11/11/01	6 vs. Chicago Cards, 11/5/39 at New York Giants, 11/10/40 8 vs. Chicago Bears, 10/9/38
371 at New York Yanks, 11/18/51 340 at New Orleans, 11/25/73 337 vs. Carolina, 11/11/01 Most Yards Gained Rushing, Opponent, Game	6 vs. Chicago Cards, 11/5/39 at New York Giants, 11/10/40 8 vs. Chicago Bears, 10/9/38 at San Francisco, 11/21/76
371 at New York Yanks, 11/18/51 340 at New Orleans, 11/25/73 337 vs. Carolina, 11/11/01 Most Yards Gained Rushing, Opponent, Game 352 at Washington, 11/25/51	6 vs. Chicago Cards, 11/5/39 at New York Giants, 11/10/40 8 vs. Chicago Bears, 10/9/38 at San Francisco, 11/21/76 Fewest Passes Attempted, Opponent, Game
371 at New York Yanks, 11/18/51 340 at New Orleans, 11/25/73 337 vs. Carolina, 11/11/01 Most Yards Gained Rushing, Opponent, Game 352 at Washington, 11/25/51 330 at Cleveland, 11/24/57 vs. Detroit, 9/7/80	6 vs. Chicago Cards, 11/5/39 at New York Giants, 11/10/40 8 vs. Chicago Bears, 10/9/38 at San Francisco, 11/21/76 Fewest Passes Attempted, Opponent, Game †0 vs. Detroit, 9/10/37 at Pittsburgh, 11/13/49
371 at New York Yanks, 11/18/51 340 at New Orleans, 11/25/73 337 vs. Carolina, 11/11/01 Most Yards Gained Rushing, Opponent, Game 352 at Washington, 11/25/51 330 at Cleveland, 11/24/57 vs. Detroit, 9/7/80 307 vs. New Orleans, 11/18/81	6 vs. Chicago Cards, 11/5/39 at New York Giants, 11/10/40 8 vs. Chicago Bears, 10/9/38 at San Francisco, 11/21/76 Fewest Passes Attempted, Opponent, Game †0 vs. Detroit, 9/10/37 at Pittsburgh, 11/13/49 6 at Brooklyn, 9/20/39
371 at New York Yanks, 11/18/51 340 at New Orleans, 11/25/73 337 vs. Carolina, 11/11/01 Most Yards Gained Rushing, Opponent, Game 352 at Washington, 11/25/51 330 at Cleveland, 11/24/57 vs. Detroit, 9/7/80 307 vs. New Orleans, 11/18/81 Most Yards Gained Rushing, Both Teams, Game *595 vs. New York Yanks, 11/18/50 (Rams 371, Yanks 224)	6 vs. Chicago Cards, 11/5/39 at New York Giants, 11/10/40 8 vs. Chicago Bears, 10/9/38 at San Francisco, 11/21/76 Fewest Passes Attempted, Opponent, Game †0 vs. Detroit, 9/10/37 at Pittsburgh, 11/13/49
371 at New York Yanks, 11/18/51 340 at New Orleans, 11/25/73 337 vs. Carolina, 11/11/01 Most Yards Gained Rushing, Opponent, Game 352 at Washington, 11/25/51 330 at Cleveland, 11/24/57 vs. Detroit, 9/7/80 307 vs. New Orleans, 11/18/81 Most Yards Gained Rushing, Both Teams, Game *595 vs. New York Yanks, 11/18/50 (Rams 371, Yanks 224) 548 vs. Minnesota 11/5/61 (Rams 295, Vikings 253)	6 vs. Chicago Cards, 11/5/39 at New York Giants, 11/10/40 8 vs. Chicago Bears, 10/9/38 at San Francisco, 11/21/76 Fewest Passes Attempted, Opponent, Game †0 vs. Detroit, 9/10/37 at Pittsburgh, 11/13/49 6 at Brooklyn, 9/20/39 7 vs. Chicago Cards, 11/5/39 vs. Baltimore, 12/18/65 Fewest Passes Attempted, Both Teams, Game
371 at New York Yanks, 11/18/51 340 at New Orleans, 11/25/73 337 vs. Carolina, 11/11/01 Most Yards Gained Rushing, Opponent, Game 352 at Washington, 11/25/51 330 at Cleveland, 11/24/57 vs. Detroit, 9/7/80 307 vs. New Orleans, 11/18/81 Most Yards Gained Rushing, Both Teams, Game *595 vs. New York Yanks, 11/18/50 (Rams 371, Yanks 224) 548 vs. Minnesota 11/5/61 (Rams 295, Vikings 253) 506 at Green Bay, 10/22/44 (Packers 294, Rams 212)	6 vs. Chicago Cards, 11/5/39 at New York Giants, 11/10/40 8 vs. Chicago Bears, 10/9/38 at San Francisco, 11/21/76 Fewest Passes Attempted, Opponent, Game †0 vs. Detroit, 9/10/37 at Pittsburgh, 11/13/49 6 at Brooklyn, 9/20/39 7 vs. Chicago Cards, 11/5/39 vs. Baltimore, 12/18/65 Fewest Passes Attempted, Both Teams, Game 4 vs. Detroit, 9/10/37 (Rams 4, Lions 0)
371 at New York Yanks, 11/18/51 340 at New Orleans, 11/25/73 337 vs. Carolina, 11/11/01 Most Yards Gained Rushing, Opponent, Game 352 at Washington, 11/25/51 330 at Cleveland, 11/24/57 vs. Detroit, 9/7/80 307 vs. New Orleans, 11/18/81 Most Yards Gained Rushing, Both Teams, Game *595 vs. New York Yanks, 11/18/50 (Rams 371, Yanks 224) 548 vs. Minnesota 11/5/61 (Rams 295, Vikings 253) 506 at Green Bay, 10/22/44 (Packers 294, Rams 212) Fewest Yards Gained Rushing, Game -29 at Washington, 10/11/42	6 vs. Chicago Cards, 11/5/39 at New York Giants, 11/10/40 8 vs. Chicago Bears, 10/9/38 at San Francisco, 11/21/76 Fewest Passes Attempted, Opponent, Game †0 vs. Detroit, 9/10/37 at Pittsburgh, 11/13/49 6 at Brooklyn, 9/20/39 7 vs. Chicago Cards, 11/5/39 vs. Baltimore, 12/18/65 Fewest Passes Attempted, Both Teams, Game 4 vs. Detroit, 9/10/37 (Rams 4, Lions 0) 24 vs. Atlanta, 9/23/73 (Rams 15, Falcons 9) 25 Many times, last at Pittsburgh, 11/13/49 (Rams 25,
371 at New York Yanks, 11/18/51 340 at New Orleans, 11/25/73 337 vs. Carolina, 11/11/01 Most Yards Gained Rushing, Opponent, Game 352 at Washington, 11/25/51 330 at Cleveland, 11/24/57 vs. Detroit, 9/7/80 307 vs. New Orleans, 11/18/81 Most Yards Gained Rushing, Both Teams, Game *595 vs. New York Yanks, 11/18/50 (Rams 371, Yanks 224) 548 vs. Minnesota 11/5/61 (Rams 295, Vikings 253) 506 at Green Bay, 10/22/44 (Packers 294, Rams 212) Fewest Yards Gained Rushing, Game -29 at Washington, 10/11/42 6 vs. Arizona, 11/20/05	6 vs. Chicago Cards, 11/5/39 at New York Giants, 11/10/40 8 vs. Chicago Bears, 10/9/38 at San Francisco, 11/21/76 Fewest Passes Attempted, Opponent, Game †0 vs. Detroit, 9/10/37 at Pittsburgh, 11/13/49 6 at Brooklyn, 9/20/39 7 vs. Chicago Cards, 11/5/39 vs. Baltimore, 12/18/65 Fewest Passes Attempted, Both Teams, Game 4 vs. Detroit, 9/10/37 (Rams 4, Lions 0) 24 vs. Atlanta, 9/23/73 (Rams 15, Falcons 9) Many times, last at Pittsburgh, 11/13/49 (Rams 25, Steelers 0)
371 at New York Yanks, 11/18/51 340 at New Orleans, 11/25/73 337 vs. Carolina, 11/11/01 Most Yards Gained Rushing, Opponent, Game 352 at Washington, 11/25/51 330 at Cleveland, 11/24/57 vs. Detroit, 9/7/80 307 vs. New Orleans, 11/18/81 Most Yards Gained Rushing, Both Teams, Game *595 vs. New York Yanks, 11/18/50 (Rams 371, Yanks 224) 548 vs. Minnesota 11/5/61 (Rams 295, Vikings 253) 506 at Green Bay, 10/22/44 (Packers 294, Rams 212) Fewest Yards Gained Rushing, Game -29 at Washington, 10/11/42	6 vs. Chicago Cards, 11/5/39 at New York Giants, 11/10/40 8 vs. Chicago Bears, 10/9/38 at San Francisco, 11/21/76 Fewest Passes Attempted, Opponent, Game †0 vs. Detroit, 9/10/37 at Pittsburgh, 11/13/49 6 at Brooklyn, 9/20/39 7 vs. Chicago Cards, 11/5/39 vs. Baltimore, 12/18/65 Fewest Passes Attempted, Both Teams, Game 4 vs. Detroit, 9/10/37 (Rams 4, Lions 0) 24 vs. Atlanta, 9/23/73 (Rams 15, Falcons 9) 25 Many times, last at Pittsburgh, 11/13/49 (Rams 25,
371 at New York Yanks, 11/18/51 340 at New Orleans, 11/25/73 337 vs. Carolina, 11/11/01 Most Yards Gained Rushing, Opponent, Game 352 at Washington, 11/25/51 330 at Cleveland, 11/24/57 vs. Detroit, 9/7/80 307 vs. New Orleans, 11/18/81 Most Yards Gained Rushing, Both Teams, Game *595 vs. New York Yanks, 11/18/50 (Rams 371, Yanks 224) 548 vs. Minnesota 11/5/61 (Rams 295, Vikings 253) 506 at Green Bay, 10/22/44 (Packers 294, Rams 212) Fewest Yards Gained Rushing, Game -29 at Washington, 10/11/42 6 vs. Arizona, 11/20/05 10 at Chicago Bears, 11/29/42 Fewest Yards Gained Rushing, Opponent, Game 1 vs. Chicago Bears, 10/26/52	6 vs. Chicago Cards, 11/5/39 at New York Giants, 11/10/40 8 vs. Chicago Bears, 10/9/38 at San Francisco, 11/21/76 Fewest Passes Attempted, Opponent, Game †0 vs. Detroit, 9/10/37 at Pittsburgh, 11/13/49 6 at Brooklyn, 9/20/39 7 vs. Chicago Cards, 11/5/39 vs. Baltimore, 12/18/65 Fewest Passes Attempted, Both Teams, Game 4 vs. Detroit, 9/10/37 (Rams 4, Lions 0) 24 vs. Atlanta, 9/23/73 (Rams 15, Falcons 9) 25 Many times, last at Pittsburgh, 11/13/49 (Rams 25, Steelers 0) PASSING COMPLETIONS Most Passes Completed, Season
371 at New York Yanks, 11/18/51 340 at New Orleans, 11/25/73 337 vs. Carolina, 11/11/01 Most Yards Gained Rushing, Opponent, Game 352 at Washington, 11/25/51 330 at Cleveland, 11/24/57 vs. Detroit, 9/7/80 307 vs. New Orleans, 11/18/81 Most Yards Gained Rushing, Both Teams, Game *595 vs. New York Yanks, 11/18/50 (Rams 371, Yanks 224) 548 vs. Minnesota 11/5/61 (Rams 295, Vikings 253) 506 at Green Bay, 10/22/44 (Packers 294, Rams 212) Fewest Yards Gained Rushing, Game -29 at Washington, 10/11/42 6 vs. Arizona, 11/20/05 10 at Chicago Bears, 11/29/42 Fewest Yards Gained Rushing, Opponent, Game 1 vs. Chicago Bears, 10/26/52 6 vs. New York Giants, 11/12/89	6 vs. Chicago Cards, 11/5/39 at New York Giants, 11/10/40 8 vs. Chicago Bears, 10/9/38 at San Francisco, 11/21/76 Fewest Passes Attempted, Opponent, Game †0 vs. Detroit, 9/10/37 at Pittsburgh, 11/13/49 6 at Brooklyn, 9/20/39 7 vs. Chicago Cards, 11/5/39 vs. Baltimore, 12/18/65 Fewest Passes Attempted, Both Teams, Game 4 vs. Detroit, 9/10/37 (Rams 4, Lions 0) 24 vs. Atlanta, 9/23/73 (Rams 15, Falcons 9) 25 Many times, last at Pittsburgh, 11/13/49 (Rams 25, Steelers 0)
371 at New York Yanks, 11/18/51 340 at New Orleans, 11/25/73 337 vs. Carolina, 11/11/01 Most Yards Gained Rushing, Opponent, Game 352 at Washington, 11/25/51 330 at Cleveland, 11/24/57 vs. Detroit, 9/7/80 307 vs. New Orleans, 11/18/81 Most Yards Gained Rushing, Both Teams, Game *595 vs. New York Yanks, 11/18/50 (Rams 371, Yanks 224) 548 vs. Minnesota 11/5/61 (Rams 295, Vikings 253) 506 at Green Bay, 10/22/44 (Packers 294, Rams 212) Fewest Yards Gained Rushing, Game -29 at Washington, 10/11/42 6 vs. Arizona, 11/20/05 10 at Chicago Bears, 11/29/42 Fewest Yards Gained Rushing, Opponent, Game 1 vs. Chicago Bears, 10/26/52 6 vs. New York Giants, 11/12/89 8 vs. New York Giants, 9/30/84 Fewest Yards Gained Rushing, Both Teams, Game	6 vs. Chicago Cards, 11/5/39 at New York Giants, 11/10/40 8 vs. Chicago Bears, 10/9/38 at San Francisco, 11/21/76 Fewest Passes Attempted, Opponent, Game 10 vs. Detroit, 9/10/37 at Pittsburgh, 11/13/49 6 at Brooklyn, 9/20/39 7 vs. Chicago Cards, 11/5/39 vs. Baltimore, 12/18/65 Fewest Passes Attempted, Both Teams, Game 4 vs. Detroit, 9/10/37 (Rams 4, Lions 0) 24 vs. Atlanta, 9/23/73 (Rams 15, Falcons 9) 25 Many times, last at Pittsburgh, 11/13/49 (Rams 25, Steelers 0) PASSING COMPLETIONS Most Passes Completed, Season 408 2002 392 2005 380 2000
371 at New York Yanks, 11/18/51 340 at New Orleans, 11/25/73 337 vs. Carolina, 11/11/01 Most Yards Gained Rushing, Opponent, Game 352 at Washington, 11/25/51 330 at Cleveland, 11/24/57 vs. Detroit, 9/7/80 307 vs. New Orleans, 11/18/81 Most Yards Gained Rushing, Both Teams, Game *595 vs. New York Yanks, 11/18/50 (Rams 371, Yanks 224) vs. Minnesota 11/5/61 (Rams 295, Vikings 253) 506 at Green Bay, 10/22/44 (Packers 294, Rams 212) Fewest Yards Gained Rushing, Game -29 at Washington, 10/11/42 6 vs. Arizona, 11/20/05 10 at Chicago Bears, 11/29/42 Fewest Yards Gained Rushing, Opponent, Game 1 vs. Chicago Bears, 10/26/52 6 vs. New York Giants, 11/12/89 8 vs. New York Giants, 9/30/84 Fewest Yards Gained Rushing, Both Teams, Game 62 at San Francisco, 12/6/64 (Rams 15, 49ers 47)	6 vs. Chicago Cards, 11/5/39 at New York Giants, 11/10/40 8 vs. Chicago Bears, 10/9/38 at San Francisco, 11/21/76 Fewest Passes Attempted, Opponent, Game †0 vs. Detroit, 9/10/37 at Pittsburgh, 11/13/49 6 at Brooklyn, 9/20/39 7 vs. Chicago Cards, 11/5/39 vs. Baltimore, 12/18/65 Fewest Passes Attempted, Both Teams, Game 4 vs. Detroit, 9/10/37 (Rams 4, Lions 0) 24 vs. Atlanta, 9/23/73 (Rams 15, Falcons 9) 25 Many times, last at Pittsburgh, 11/13/49 (Rams 25, Steelers 0) PASSING COMPLETIONS Most Passes Completed, Season 408 2002 392 2005 380 2000 Most Passes Completed, Game
371 at New York Yanks, 11/18/51 340 at New Orleans, 11/25/73 337 vs. Carolina, 11/11/01 Most Yards Gained Rushing, Opponent, Game 352 at Washington, 11/25/51 330 at Cleveland, 11/24/57 vs. Detroit, 9/7/80 307 vs. New Orleans, 11/18/81 Most Yards Gained Rushing, Both Teams, Game *595 vs. New York Yanks, 11/18/50 (Rams 371, Yanks 224) 548 vs. Minnesota 11/5/61 (Rams 295, Vikings 253) 506 at Green Bay, 10/22/44 (Packers 294, Rams 212) Fewest Yards Gained Rushing, Game -29 at Washington, 10/11/42 6 vs. Arizona, 11/20/05 10 at Chicago Bears, 11/29/42 Fewest Yards Gained Rushing, Opponent, Game 1 vs. Chicago Bears, 10/26/52 6 vs. New York Giants, 11/12/89 8 vs. New York Giants, 9/30/84 Fewest Yards Gained Rushing, Both Teams, Game	6 vs. Chicago Cards, 11/5/39 at New York Giants, 11/10/40 8 vs. Chicago Bears, 10/9/38 at San Francisco, 11/21/76 Fewest Passes Attempted, Opponent, Game †0 vs. Detroit, 9/10/37 at Pittsburgh, 11/13/49 6 at Brooklyn, 9/20/39 7 vs. Chicago Cards, 11/5/39 vs. Baltimore, 12/18/65 Fewest Passes Attempted, Both Teams, Game 4 vs. Detroit, 9/10/37 (Rams 4, Lions 0) 24 vs. Atlanta, 9/23/73 (Rams 15, Falcons 9) 25 Many times, last at Pittsburgh, 11/13/49 (Rams 25, Steelers 0) PASSING COMPLETIONS Most Passes Completed, Season 408 2002 392 2005 380 2000 Most Passes Completed, Game 56 vs. Tampa Bay, 9/29/19 40 at New York Giants, 10/2/05
371 at New York Yanks, 11/18/51 340 at New Orleans, 11/25/73 337 vs. Carolina, 11/11/01 Most Yards Gained Rushing, Opponent, Game 352 at Washington, 11/25/51 330 at Cleveland, 11/24/57 vs. Detroit, 9/7/80 307 vs. New Orleans, 11/18/81 Most Yards Gained Rushing, Both Teams, Game *595 vs. New York Yanks, 11/18/50 (Rams 371, Yanks 224) 548 vs. Minnesota 11/5/61 (Rams 295, Vikings 253) 506 at Green Bay, 10/22/44 (Packers 294, Rams 212) Fewest Yards Gained Rushing, Game -29 at Washington, 10/11/42 6 vs. Arizona, 11/20/05 10 at Chicago Bears, 11/29/42 Fewest Yards Gained Rushing, Opponent, Game 1 vs. Chicago Bears, 10/26/52 6 vs. New York Giants, 11/12/89 8 vs. New York Giants, 9/30/84 Fewest Yards Gained Rushing, Both Teams, Game 62 at San Francisco, 12/6/64 (Rams 15, 49ers 47) 78 at Detroit, 11/7/99 (Rams 57, Detroit 21) 82 vs. New Orleans, 9/6/98 (Rams 47, New Orleans 35)	6 vs. Chicago Cards, 11/5/39 at New York Giants, 11/10/40 8 vs. Chicago Bears, 10/9/38 at San Francisco, 11/21/76 Fewest Passes Attempted, Opponent, Game †0 vs. Detroit, 9/10/37 at Pittsburgh, 11/13/49 6 at Brooklyn, 9/20/39 7 vs. Chicago Cards, 11/5/39 vs. Baltimore, 12/18/65 Fewest Passes Attempted, Both Teams, Game 4 vs. Detroit, 9/10/37 (Rams 4, Lions 0) 24 vs. Atlanta, 9/23/73 (Rams 15, Falcons 9) 25 Many times, last at Pittsburgh, 11/13/49 (Rams 25, Steelers 0) PASSING COMPLETIONS Most Passes Completed, Season 408 2002 392 2005 380 2000 Most Passes Completed, Game 56 vs. Tampa Bay, 9/29/19 40 at New York Giants, 10/2/05 36 vs. San Diego, 11/10/02
371 at New York Yanks, 11/18/51 340 at New Orleans, 11/25/73 337 vs. Carolina, 11/11/01 Most Yards Gained Rushing, Opponent, Game 352 at Washington, 11/25/51 330 at Cleveland, 11/24/57 vs. Detroit, 9/7/80 307 vs. New Orleans, 11/18/81 Most Yards Gained Rushing, Both Teams, Game *595 vs. New York Yanks, 11/18/50 (Rams 371, Yanks 224) 548 vs. Minnesota 11/5/61 (Rams 295, Vikings 253) 506 at Green Bay, 10/22/44 (Packers 294, Rams 212) Fewest Yards Gained Rushing, Game -29 at Washington, 10/11/42 6 vs. Arizona, 11/20/05 10 at Chicago Bears, 11/29/42 Fewest Yards Gained Rushing, Opponent, Game 1 vs. Chicago Bears, 10/26/52 6 vs. New York Giants, 11/12/89 8 vs. New York Giants, 11/12/89 8 vs. New York Giants, 9/30/84 Fewest Yards Gained Rushing, Both Teams, Game 62 at San Francisco, 12/6/64 (Rams 15, 49ers 47) 78 at Detroit, 11/7/99 (Rams 57, Detroit 21) 82 vs. New Orleans, 9/6/98 (Rams 47, New Orleans 35)	6 vs. Chicago Cards, 11/5/39 at New York Giants, 11/10/40 8 vs. Chicago Bears, 10/9/38 at San Francisco, 11/21/76 Fewest Passes Attempted, Opponent, Game †0 vs. Detroit, 9/10/37 at Pittsburgh, 11/13/49 6 at Brooklyn, 9/20/39 7 vs. Chicago Cards, 11/5/39 vs. Baltimore, 12/18/65 Fewest Passes Attempted, Both Teams, Game 4 vs. Detroit, 9/10/37 (Rams 4, Lions 0) 24 vs. Atlanta, 9/23/73 (Rams 15, Falcons 9) 25 Many times, last at Pittsburgh, 11/13/49 (Rams 25, Steelers 0) PASSING COMPLETIONS Most Passes Completed, Season 408 2002 392 2005 380 2000 Most Passes Completed, Game 56 vs. Tampa Bay, 9/29/19 40 at New York Giants, 10/2/05 36 vs. San Diego, 11/10/02 35 vs. San Francisco, 10/27/85 at Seattle, 9/10/00
371 at New York Yanks, 11/18/51 340 at New Orleans, 11/25/73 337 vs. Carolina, 11/11/01 Most Yards Gained Rushing, Opponent, Game 352 at Washington, 11/25/51 330 at Cleveland, 11/24/57 vs. Detroit, 9/7/80 307 vs. New Orleans, 11/18/81 Most Yards Gained Rushing, Both Teams, Game *595 vs. New York Yanks, 11/18/50 (Rams 371, Yanks 224) 548 vs. Minnesota 11/5/61 (Rams 295, Vikings 253) 506 at Green Bay, 10/22/44 (Packers 294, Rams 212) Fewest Yards Gained Rushing, Game -29 at Washington, 10/11/42 6 vs. Arizona, 11/20/05 10 at Chicago Bears, 11/29/42 Fewest Yards Gained Rushing, Opponent, Game 1 vs. Chicago Bears, 11/29/42 Fewest Yards Gained Rushing, Opponent, Game 1 vs. Chicago Bears, 11/29/42 Fewest Yards Gained Rushing, Opponent, Game 62 vs. New York Giants, 11/12/89 8 vs. New York Giants, 9/30/84 Fewest Yards Gained Rushing, Both Teams, Game 62 at San Francisco, 12/6/64 (Rams 15, 49ers 47) 78 at Detroit, 11/7/99 (Rams 57, Detroit 21) 82 vs. New Orleans, 9/6/98 (Rams 47, New Orleans 35) RUSHING TOUCHDOWNS Most Touchdowns Rushing, Season 28 1950	6 vs. Chicago Cards, 11/5/39 at New York Giants, 11/10/40 8 vs. Chicago Bears, 10/9/38 at San Francisco, 11/21/76 Fewest Passes Attempted, Opponent, Game †0 vs. Detroit, 9/10/37 at Pittsburgh, 11/13/49 6 at Brooklyn, 9/20/39 7 vs. Chicago Cards, 11/5/39 vs. Baltimore, 12/18/65 Fewest Passes Attempted, Both Teams, Game 4 vs. Detroit, 9/10/37 (Rams 4, Lions 0) 24 vs. Atlanta, 9/23/73 (Rams 15, Falcons 9) 25 Many times, last at Pittsburgh, 11/13/49 (Rams 25, Steelers 0) PASSING COMPLETIONS Most Passes Completed, Season 408 2002 392 2005 380 2000 Most Passes Completed, Game 56 vs. Tampa Bay, 9/29/19 40 at New York Giants, 10/2/05 36 vs. San Diego, 11/10/02 35 vs. San Francisco, 10/27/85 at Seattle, 9/10/00 at Green Bay, 11/29/04
371 at New York Yanks, 11/18/51 340 at New Orleans, 11/25/73 337 vs. Carolina, 11/11/01 Most Yards Gained Rushing, Opponent, Game 352 at Washington, 11/25/51 330 at Cleveland, 11/24/57 vs. Detroit, 9/7/80 307 vs. New Orleans, 11/18/81 Most Yards Gained Rushing, Both Teams, Game *595 vs. New York Yanks, 11/18/50 (Rams 371, Yanks 224) vs. Minnesota 11/5/61 (Rams 295, Vikings 253) 506 at Green Bay, 10/22/44 (Packers 294, Rams 212) Fewest Yards Gained Rushing, Game -29 at Washington, 10/11/42 6 vs. Arizona, 11/20/05 10 at Chicago Bears, 11/29/42 Fewest Yards Gained Rushing, Opponent, Game 1 vs. Chicago Bears, 10/26/52 6 vs. New York Giants, 11/12/89 8 vs. New York Giants, 9/30/84 Fewest Yards Gained Rushing, Both Teams, Game 62 at San Francisco, 12/6/64 (Rams 15, 49ers 47) 78 at Detroit, 11/7/99 (Rams 57, Detroit 21) 82 vs. New Orleans, 9/6/98 (Rams 47, New Orleans 35) RUSHING TOUCHDOWNS Most Touchdowns Rushing, Season 28 1950 26 2000	6 vs. Chicago Cards, 11/5/39 at New York Giants, 11/10/40 8 vs. Chicago Bears, 10/9/38 at San Francisco, 11/21/76 Fewest Passes Attempted, Opponent, Game †0 vs. Detroit, 9/10/37 at Pittsburgh, 11/13/49 6 at Brooklyn, 9/20/39 7 vs. Chicago Cards, 11/5/39 vs. Baltimore, 12/18/65 Fewest Passes Attempted, Both Teams, Game 4 vs. Detroit, 9/10/37 (Rams 4, Lions 0) 24 vs. Atlanta, 9/23/73 (Rams 15, Falcons 9) 25 Many times, last at Pittsburgh, 11/13/49 (Rams 25, Steelers 0) PASSING COMPLETIONS Most Passes Completed, Season 408 2002 392 2005 380 2000 Most Passes Completed, Game 56 vs. Tampa Bay, 9/29/19 40 at New York Giants, 10/2/05 36 vs. San Diego, 11/10/02 35 vs. San Francisco, 10/27/85 at Seattle, 9/10/00 at Green Bay, 11/29/04 vs. Minnesota, 12/16/12 vs. Philadelphia, 12/16/18
371 at New York Yanks, 11/18/51 340 at New Orleans, 11/25/73 337 vs. Carolina, 11/11/01 Most Yards Gained Rushing, Opponent, Game 352 at Washington, 11/25/51 330 at Cleveland, 11/24/57 vs. Detroit, 9/7/80 307 vs. New Orleans, 11/18/81 Most Yards Gained Rushing, Both Teams, Game *595 vs. New York Yanks, 11/18/50 (Rams 371, Yanks 224) vs. Minnesota 11/5/61 (Rams 295, Vikings 253) 506 at Green Bay, 10/22/44 (Packers 294, Rams 212) Fewest Yards Gained Rushing, Game -29 at Washington, 10/11/42 6 vs. Arizona, 11/20/05 10 at Chicago Bears, 11/29/42 Fewest Yards Gained Rushing, Opponent, Game 1 vs. Chicago Bears, 10/26/52 6 vs. New York Giants, 11/12/89 8 vs. New York Giants, 9/30/84 Fewest Yards Gained Rushing, Both Teams, Game 62 at San Francisco, 12/6/64 (Rams 15, 49ers 47) 78 at Detroit, 11/7/99 (Rams 57, Detroit 21) 82 vs. New Orleans, 9/6/98 (Rams 47, New Orleans 35) RUSHING TOUCHDOWNS Most Touchdowns Rushing, Season 28 1950 26 2000 24 1954	at New York Giants, 11/5/39 at New York Giants, 11/10/40 8 vs. Chicago Bears, 10/9/38 at San Francisco, 11/21/76 Fewest Passes Attempted, Opponent, Game †0 vs. Detroit, 9/10/37 at Pittsburgh, 11/13/49 6 at Brooklyn, 9/20/39 7 vs. Chicago Cards, 11/5/39 vs. Baltimore, 12/18/65 Fewest Passes Attempted, Both Teams, Game 4 vs. Detroit, 9/10/37 (Rams 4, Lions 0) 24 vs. Atlanta, 9/23/73 (Rams 15, Falcons 9) 25 Many times, last at Pittsburgh, 11/13/49 (Rams 25, Steelers 0) PASSING COMPLETIONS Most Passes Completed, Season 408 2002 392 2005 380 2000 Most Passes Completed, Game 56 vs. Tampa Bay, 9/29/19 40 at New York Giants, 10/2/05 36 vs. San Diego, 11/10/02 35 vs. San Francisco, 10/27/85 at Seattle, 9/10/00 at Green Bay, 11/29/04 vs. Minnesota, 12/16/18 Most Passes Completed, Opponent, Game
371 at New York Yanks, 11/18/51 340 at New Orleans, 11/25/73 337 vs. Carolina, 11/11/01 Most Yards Gained Rushing, Opponent, Game 352 at Washington, 11/25/51 330 at Cleveland, 11/24/57 vs. Detroit, 9/7/80 307 vs. New Orleans, 11/18/81 Most Yards Gained Rushing, Both Teams, Game *595 vs. New York Yanks, 11/18/50 (Rams 371, Yanks 224) 548 vs. Minnesota 11/5/61 (Rams 295, Vikings 253) 506 at Green Bay, 10/22/44 (Packers 294, Rams 212) Fewest Yards Gained Rushing, Game -29 at Washington, 10/11/42 6 vs. Arizona, 11/20/05 10 at Chicago Bears, 11/29/42 Fewest Yards Gained Rushing, Opponent, Game 1 vs. Chicago Bears, 10/26/52 6 vs. New York Giants, 11/12/89 8 vs. New York Giants, 11/12/89 8 vs. New York Giants, 9/30/84 Fewest Yards Gained Rushing, Both Teams, Game 62 at San Francisco, 12/6/64 (Rams 15, 49ers 47) 78 at Detroit, 11/7/99 (Rams 57, Detroit 21) 82 vs. New Orleans, 9/6/98 (Rams 47, New Orleans 35) RUSHING TOUCHDOWNS Most Touchdowns Rushing, Season 28 1950 26 2000 24 1954 Most Touchdowns Rushing, Opponent, Season 26 1961, 2008	at New York Giants, 11/5/39 at New York Giants, 11/10/40 8 vs. Chicago Bears, 10/9/38 at San Francisco, 11/21/76 Fewest Passes Attempted, Opponent, Game †0 vs. Detroit, 9/10/37 at Pittsburgh, 11/13/49 6 at Brooklyn, 9/20/39 7 vs. Chicago Cards, 11/5/39 vs. Baltimore, 12/18/65 Fewest Passes Attempted, Both Teams, Game 4 vs. Detroit, 9/10/37 (Rams 4, Lions 0) 24 vs. Atlanta, 9/23/73 (Rams 15, Falcons 9) 25 Many times, last at Pittsburgh, 11/13/49 (Rams 25, Steelers 0) PASSING COMPLETIONS Most Passes Completed, Season 408 2002 392 2005 380 2000 Most Passes Completed, Game 56 vs. Tampa Bay, 9/29/19 40 at New York Giants, 10/2/05 36 vs. San Diego, 11/10/02 35 vs. San Francisco, 10/27/85 at Seattle, 9/10/00 at Green Bay, 11/29/04 vs. Minnesota, 12/16/18 Most Passes Completed, Opponent, Game 37 at New York Jets, 9/25/83
371 at New York Yanks, 11/18/51 340 at New Orleans, 11/25/73 337 vs. Carolina, 11/11/01 Most Yards Gained Rushing, Opponent, Game 352 at Washington, 11/25/51 330 at Cleveland, 11/24/57 vs. Detroit, 9/7/80 307 vs. New Orleans, 11/18/81 Most Yards Gained Rushing, Both Teams, Game *595 vs. New York Yanks, 11/18/50 (Rams 371, Yanks 224) vs. Minnesota 11/5/61 (Rams 295, Vikings 253) 506 at Green Bay, 10/22/44 (Packers 294, Rams 212) Fewest Yards Gained Rushing, Game -29 at Washington, 10/11/42 6 vs. Arizona, 11/20/05 10 at Chicago Bears, 11/29/42 Fewest Yards Gained Rushing, Opponent, Game 1 vs. Chicago Bears, 10/26/52 6 vs. New York Giants, 9/30/84 Fewest Yards Gained Rushing, Both Teams, Game 62 at San Francisco, 12/6/64 (Rams 15, 49ers 47) 78 at Detroit, 11/7/99 (Rams 57, Detroit 21) 82 vs. New Orleans, 9/6/98 (Rams 47, New Orleans 35) RUSHING TOUCHDOWNS Most Touchdowns Rushing, Season 28 1950 26 2000 24 1954 Most Touchdowns Rushing, Opponent, Season	at New York Giants, 11/5/39 at New York Giants, 11/10/40 8 vs. Chicago Bears, 10/9/38 at San Francisco, 11/21/76 Fewest Passes Attempted, Opponent, Game †0 vs. Detroit, 9/10/37 at Pittsburgh, 11/13/49 6 at Brooklyn, 9/20/39 7 vs. Chicago Cards, 11/5/39 vs. Baltimore, 12/18/65 Fewest Passes Attempted, Both Teams, Game 4 vs. Detroit, 9/10/37 (Rams 4, Lions 0) 24 vs. Atlanta, 9/23/73 (Rams 15, Falcons 9) 25 Many times, last at Pittsburgh, 11/13/49 (Rams 25, Steelers 0) PASSING COMPLETIONS Most Passes Completed, Season 408 2002 392 2005 380 2000 Most Passes Completed, Game 56 vs. Tampa Bay, 9/29/19 40 at New York Giants, 10/2/05 36 vs. San Diego, 11/10/02 35 vs. San Francisco, 10/27/85 at Seattle, 9/10/00 at Green Bay, 11/29/04 vs. Minnesota, 12/16/18 Most Passes Completed, Opponent, Game

vs. Chicago, 11/24/13	85.7 at Kansas City, 10/27/14 84.3 at Arizona, 12/9/13
at Tampa Bay, 9/25/16 vs. Minnesota 9/27/18	84.3 at Arizona, 12/9/13 PASSES HAD INTERCEPTED
Most Passes Completed, Both Teams, Game	
73 vs. Tampa Bay, 9/29/19 (Rams 45, Bucs 28) 65 at Atlanta, 9/15/13 (Falcons 31, Rams 24)	Fewest Passes Had Intercepted, Season 7 1969, 2017
64 vs. Kansas City, 11/19/18 (Rams 31, Chiefs 33)	8 2006
Fewest Passes Completed, Game	10 2011 Most Passes Had Intercented Second
1 Many times, last at New York Giants, 11/10/40 2 at San Francisco, 10/10/71	Most Passes Had Intercepted, Season 35 1941
3 Many times, last at San Francisco, 11/21/76	34 1938
Fewest Passes Completed, Opponent, Game	32 1981 Most Passes Had Intercepted, Game
†0 vs. Pittsburgh, 11/13/49 2 Many times, last at Seattle, 11/4/79	7 Many times, last vs. Detroit, 10/26/58
3 Many times, last at Chicago, 9/24/72	6 Many times, last at Carolina, 12/12/04
Fewest Passes Completed, Both Teams, Game	5 Many times, last at Tennessee, 12/13/09
1 vs. Detroit, 9/10/37 (Rams 1, Lions 0) 4 vs. Chicago Bears, 10/9/38 (Rams 1, Bears 3)	PASSING TOUCHDOWNS
6 vs. Chicago Cards, 10/3/37 (Rams 3, Cardinals 3)	Most Touchdowns, Passing, Season
vs. Pittsburgh, 10/29/39 (Rams 1, Steelers 5)	42 1999 37 2000, 2001
PASSING YARDS	32 2018
Most Yards Gained, Passing, Season	Most Touchdowns, Passing, Game
5,492 2000 4,903 2001	6 vs. New York Bulldogs, 11/27/49 vs. Washington, 12/11/49
4,730 2018	vs. Detroit, 10/29/50
Most Yards Gained, Passing, Opponent, Season	5 Many times, last vs. Minnesota, 9/27/18
4,106 2018	4 Many times, last vs. San Francisco, 12/30/18
4,085 2000 4,024 1989	Most Touchdowns, Passing, Opponent, Game 6 vs. Kansas City, 11/19/18
Fewest Yards Gained, Passing, Season	5 vs. St. Louis, 9/23/60
839 1937	vs. Chicago, 10/13/63
1,261 1944	vs. Miami, 12/14/86
1,352 1941 Fewest Yards Gained, Passing, Opponent, Season	at San Francisco, 12/27/87 at New Orleans, 11/27/16
883 1937	4 Many times, last at New Orleans, 11/4/18
1,248 1938	SACKS
1,249 1939 Most Yards Gained, Passing, Game	Most Sacks, Season
541 vs. New York Yanks, 9/28/51	57 1999
517 vs. Tampa Bay, 9/29/19	56 1980, 1985, 1988
506 vs. Chicago, 12/26/82 Most Yards Gained, Passing, Opponent, Game	53 1970, 2013 Fewest Sacks, Season
483 vs. Cincinnati, 10/7/90	17 1991
478 vs. Kansas City, 11/19/18	18 1982
475 vs. San Francisco, 11/28/93 Most Yards Gained, Passing, Both Teams, Game	25 2009 26 1994
902 vs. Tampa Bay, 9/29/19 (Rams 517, Bucs 385)	Most Sacks, Game
891 vs. Kansas City, 11/19/18 (Rams 413, Chiefs 478)	10 vs. Atlanta, 9/28/69
887 vs. Minnesota, 9/27/18 (Rams 465, Vikings 422)	vs. San Diego, 10/4/70
Fewest Yards Gained, Passing, Game -18 at San Francisco, 10/10/71	9 Many times, last vs. Arizona, 10/4/12 8 Three times, last vs. Minnesota, 11/30/03
-5 at Dallas Texans, 11/9/52	Most Sacks, Opponent, Game
18 vs. Pittsburgh, 10/29/39	11 at Baltimore, 11/22/64
Fewest Yards Gained, Passing, Opponent, Game -30 at Seattle, 11/4/79	10 at San Francisco, 12/6/74 vs. San Francisco, 10/11/76
-1 at Green Bay, 10/13/74	9 at New Orleans, 12/1/85
0 vs. Detroit, 9/10/37	Most Sacks, Both Teams, Game
	10 10 11 11 11 10 10 10 10 10 10
at Pittsburgh, 11/13/49	16 at Baltimore, 11/22/64 (Rams 5, Colts 11)
at Pittsburgh, 11/13/49 Fewest Yards Gained, Passing, Both Teams, Game	16 at Baltimore, 11/22/64 (Rams 5, Colts 11) 14 at New Orleans, 10/24/76 (Rams 9, Saints 5)
at Pittsburgh, 11/13/49 Fewest Yards Gained, Passing, Both Teams, Game 20 vs. Detroit, 9/10/37 (Rams 20, Lions 0) 28 at Dallas Texans, 11/9/52 (Rams -5, Texans 33)	16 at Baltimore, 11/22/64 (Rams 5, Colts 11) 14 at New Orleans, 10/24/76 (Rams 9, Saints 5) 13 vs. Tampa Bay, 11/5/78 (Rams 9, Buccaneers 4)
at Pittsburgh, 11/13/49 Fewest Yards Gained, Passing, Both Teams, Game 20 vs. Detroit, 9/10/37 (Rams 20, Lions 0) 28 at Dallas Texans, 11/9/52 (Rams -5, Texans 33) 44 at San Francisco, 11/21/76 (Rams 26, 49ers 18)	16 at Baltimore, 11/22/64 (Rams 5, Colts 11) 14 at New Orleans, 10/24/76 (Rams 9, Saints 5) 13 vs. Tampa Bay, 11/5/78 (Rams 9, Buccaneers 4) INTERCEPTIONS
at Pittsburgh, 11/13/49 Fewest Yards Gained, Passing, Both Teams, Game 20 vs. Detroit, 9/10/37 (Rams 20, Lions 0) 28 at Dallas Texans, 11/9/52 (Rams -5, Texans 33)	16 at Baltimore, 11/22/64 (Rams 5, Colts 11) 14 at New Orleans, 10/24/76 (Rams 9, Saints 5) 13 vs. Tampa Bay, 11/5/78 (Rams 9, Buccaneers 4) INTERCEPTIONS Most Interceptions, Season
at Pittsburgh, 11/13/49 Fewest Yards Gained, Passing, Both Teams, Game 20 vs. Detroit, 9/10/37 (Rams 20, Lions 0) 28 at Dallas Texans, 11/9/52 (Rams -5, Texans 33) 44 at San Francisco, 11/21/76 (Rams 26, 49ers 18)	16 at Baltimore, 11/22/64 (Rams 5, Colts 11) 14 at New Orleans, 10/24/76 (Rams 9, Saints 5) 13 vs. Tampa Bay, 11/5/78 (Rams 9, Buccaneers 4) INTERCEPTIONS
at Pittsburgh, 11/13/49 Fewest Yards Gained, Passing, Both Teams, Game 20 vs. Detroit, 9/10/37 (Rams 20, Lions 0) 28 at Dallas Texans, 11/9/52 (Rams -5, Texans 33) 44 at San Francisco, 11/21/76 (Rams 26, 49ers 18) PASSING COMPLETION PERCENTAGE Highest Completion Percentage, Season 68.8 2001	16 at Baltimore, 11/22/64 (Rams 5, Colts 11) 14 at New Orleans, 10/24/76 (Rams 9, Saints 5) 13 vs. Tampa Bay, 11/5/78 (Rams 9, Buccaneers 4) INTERCEPTIONS Most Interceptions, Season 38 1952 32 1967, 1976 31 1950, 1955
at Pittsburgh, 11/13/49 Fewest Yards Gained, Passing, Both Teams, Game 20 vs. Detroit, 9/10/37 (Rams 20, Lions 0) 28 at Dallas Texans, 11/9/52 (Rams -5, Texans 33) 44 at San Francisco, 11/21/76 (Rams 26, 49ers 18) PASSING COMPLETION PERCENTAGE Highest Completion Percentage, Season 68.8 2001 66.2 2012	16 at Baltimore, 11/22/64 (Rams 5, Colts 11) 14 at New Orleans, 10/24/76 (Rams 9, Saints 5) 13 vs. Tampa Bay, 11/5/78 (Rams 9, Buccaneers 4) INTERCEPTIONS Most Interceptions, Season 38 1952 32 1967, 1976 31 1950, 1955 Most Interceptions, Game
at Pittsburgh, 11/13/49 Fewest Yards Gained, Passing, Both Teams, Game 20 vs. Detroit, 9/10/37 (Rams 20, Lions 0) 28 at Dallas Texans, 11/9/52 (Rams -5, Texans 33) 44 at San Francisco, 11/21/76 (Rams 26, 49ers 18) PASSING COMPLETION PERCENTAGE Highest Completion Percentage, Season 68.8 2001 66.2 2012 65.4 2005	16 at Baltimore, 11/22/64 (Rams 5, Colts 11) 14 at New Orleans, 10/24/76 (Rams 9, Saints 5) 13 vs. Tampa Bay, 11/5/78 (Rams 9, Buccaneers 4) INTERCEPTIONS Most Interceptions, Season 38 1952 32 1967, 1976 31 1950, 1955 Most Interceptions, Game 7 vs. Detroit, 11/26/44
at Pittsburgh, 11/13/49 Fewest Yards Gained, Passing, Both Teams, Game 20 vs. Detroit, 9/10/37 (Rams 20, Lions 0) 28 at Dallas Texans, 11/9/52 (Rams -5, Texans 33) 44 at San Francisco, 11/21/76 (Rams 26, 49ers 18) PASSING COMPLETION PERCENTAGE Highest Completion Percentage, Season 68.8 2001 66.2 2012 65.4 2005 Highest Completion Percentage, Opponent, Season 68.1 2013	16 at Baltimore, 11/22/64 (Rams 5, Colts 11) 14 at New Orleans, 10/24/76 (Rams 9, Saints 5) 13 vs. Tampa Bay, 11/5/78 (Rams 9, Buccaneers 4) INTERCEPTIONS Most Interceptions, Season 38 1952 32 1967, 1976 31 1950, 1955 Most Interceptions, Game 7 vs. Detroit, 11/26/44 vs. Green Bay, 11/11/45 at Chicago Bears, 10/9/49
at Pittsburgh, 11/13/49 Fewest Yards Gained, Passing, Both Teams, Game 20 vs. Detroit, 9/10/37 (Rams 20, Lions 0) 28 at Dallas Texans, 11/9/52 (Rams -5, Texans 33) 44 at San Francisco, 11/21/76 (Rams 26, 49ers 18) PASSING COMPLETION PERCENTAGE Highest Completion Percentage, Season 68.8 2001 66.2 2012 65.4 2005 Highest Completion Percentage, Opponent, Season 68.1 2013 66.8 2015	16 at Baltimore, 11/22/64 (Rams 5, Colts 11) 14 at New Orleans, 10/24/76 (Rams 9, Saints 5) 13 vs. Tampa Bay, 11/5/78 (Rams 9, Buccaneers 4) INTERCEPTIONS Most Interceptions, Season 38 1952 32 1967, 1976 31 1950, 1955 Most Interceptions, Game 7 vs. Detroit, 11/26/44 vs. Green Bay, 11/11/45 at Chicago Bears, 10/9/49 vs. San Francisco, 10/18/64
at Pittsburgh, 11/13/49 Fewest Yards Gained, Passing, Both Teams, Game 20 vs. Detroit, 9/10/37 (Rams 20, Lions 0) 28 at Dallas Texans, 11/9/52 (Rams -5, Texans 33) 44 at San Francisco, 11/21/76 (Rams 26, 49ers 18) PASSING COMPLETION PERCENTAGE Highest Completion Percentage, Season 68.8 2001 66.2 2012 65.4 2005 Highest Completion Percentage, Opponent, Season 68.1 2013 66.8 2015 65.7 2012	16 at Baltimore, 11/22/64 (Rams 5, Colts 11) 14 at New Orleans, 10/24/76 (Rams 9, Saints 5) 13 vs. Tampa Bay, 11/5/78 (Rams 9, Buccaneers 4) INTERCEPTIONS Most Interceptions, Season 38 1952 32 1967, 1976 31 1950, 1955 Most Interceptions, Game 7 vs. Detroit, 11/26/44 vs. Green Bay, 11/11/45 at Chicago Bears, 10/9/49 vs. San Francisco, 10/18/64 6 at Pittsburgh, 12/4/38
at Pittsburgh, 11/13/49 Fewest Yards Gained, Passing, Both Teams, Game 20 vs. Detroit, 9/10/37 (Rams 20, Lions 0) 28 at Dallas Texans, 11/9/52 (Rams -5, Texans 33) 44 at San Francisco, 11/21/76 (Rams 26, 49ers 18) PASSING COMPLETION PERCENTAGE Highest Completion Percentage, Season 68.8 2001 66.2 2012 65.4 2005 Highest Completion Percentage, Opponent, Season 68.1 2013 66.8 2015	16 at Baltimore, 11/22/64 (Rams 5, Colts 11) 14 at New Orleans, 10/24/76 (Rams 9, Saints 5) 13 vs. Tampa Bay, 11/5/78 (Rams 9, Buccaneers 4) INTERCEPTIONS Most Interceptions, Season 38 1952 32 1967, 1976 31 1950, 1955 Most Interceptions, Game 7 vs. Detroit, 11/26/44 vs. Green Bay, 11/11/45 at Chicago Bears, 10/9/49 vs. San Francisco, 10/18/64 6 at Pittsburgh, 12/4/38 at New York Yanks, 11/19/50 at Dallas, 11/9/52
at Pittsburgh, 11/13/49 Fewest Yards Gained, Passing, Both Teams, Game 20 vs. Detroit, 9/10/37 (Rams 20, Lions 0) 28 at Dallas Texans, 11/9/52 (Rams -5, Texans 33) 44 at San Francisco, 11/21/76 (Rams 26, 49ers 18) PASSING COMPLETION PERCENTAGE Highest Completion Percentage, Season 68.8 2001 66.2 2012 65.4 2005 Highest Completion Percentage, Opponent, Season 68.1 2013 66.8 2015 65.7 2012 65.1 2018 Highest Completion Percentage, Game (10 att.) 88.9 at San Francisco, 11/7/54	16 at Baltimore, 11/22/64 (Rams 5, Colts 11) 14 at New Orleans, 10/24/76 (Rams 9, Saints 5) 13 vs. Tampa Bay, 11/5/78 (Rams 9, Buccaneers 4) INTERCEPTIONS Most Interceptions, Season 38 1952 32 1967, 1976 31 1950, 1955 Most Interceptions, Game 7 vs. Detroit, 11/26/44 vs. Green Bay, 11/11/45 at Chicago Bears, 10/9/49 vs. San Francisco, 10/18/64 6 at Pittsburgh, 12/4/38 at New York Yanks, 11/19/50 at Dallas, 11/9/52 at Kansas City, 10/20/85
at Pittsburgh, 11/13/49 Fewest Yards Gained, Passing, Both Teams, Game 20 vs. Detroit, 9/10/37 (Rams 20, Lions 0) 28 at Dallas Texans, 11/9/52 (Rams -5, Texans 33) 44 at San Francisco, 11/21/76 (Rams 26, 49ers 18) PASSING COMPLETION PERCENTAGE Highest Completion Percentage, Season 68.8 2001 66.2 2012 65.4 2005 Highest Completion Percentage, Opponent, Season 68.1 2013 66.8 2015 65.7 2012 65.1 2018 Highest Completion Percentage, Game (10 att.) 88.9 at San Francisco, 11/7/54 87.0 vs. San Francisco, 10/10/99	16 at Baltimore, 11/22/64 (Rams 5, Colts 11) 14 at New Orleans, 10/24/76 (Rams 9, Saints 5) 13 vs. Tampa Bay, 11/5/78 (Rams 9, Buccaneers 4) INTERCEPTIONS Most Interceptions, Season 38 1952 32 1967, 1976 31 1950, 1955 Most Interceptions, Game 7 vs. Detroit, 11/26/44 vs. Green Bay, 11/11/45 at Chicago Bears, 10/9/49 vs. San Francisco, 10/18/64 6 at Pittsburgh, 12/4/38 at New York Yanks, 11/19/50 at Dallas, 11/9/52 at Kansas City, 10/20/85 at Atlanta, 12/15/96
at Pittsburgh, 11/13/49 Fewest Yards Gained, Passing, Both Teams, Game 20 vs. Detroit, 9/10/37 (Rams 20, Lions 0) 28 at Dallas Texans, 11/9/52 (Rams -5, Texans 33) 44 at San Francisco, 11/21/76 (Rams 26, 49ers 18) PASSING COMPLETION PERCENTAGE Highest Completion Percentage, Season 68.8 2001 66.2 2012 65.4 2005 Highest Completion Percentage, Opponent, Season 68.1 2013 66.8 2015 65.7 2012 65.1 2018 Highest Completion Percentage, Game (10 att.) 88.9 at San Francisco, 11/7/54	16 at Baltimore, 11/22/64 (Rams 5, Colts 11) 14 at New Orleans, 10/24/76 (Rams 9, Saints 5) 13 vs. Tampa Bay, 11/5/78 (Rams 9, Buccaneers 4) INTERCEPTIONS Most Interceptions, Season 38 1952 32 1967, 1976 31 1950, 1955 Most Interceptions, Game 7 vs. Detroit, 11/26/44 vs. Green Bay, 11/11/45 at Chicago Bears, 10/9/49 vs. San Francisco, 10/18/64 6 at Pittsburgh, 12/4/38 at New York Yanks, 11/19/50 at Dallas, 11/9/52 at Kansas City, 10/20/85

INTERCEPTION RETURN YARDS GAINED Most Yards, Season Fewest Punt Returns, Season 712 1952 567 1999 19 546 1980 22 1982 Most Yards, Opponent, Season Fewest Punt Returns, Opponent, Season 1952 518 2018 12 497 1995 17 2001 492 2002 22 1972 Most Punt Returns, Game Fewest Yards, Season 1959 Many times, last at San Francisco, 10/25/81 15 1938 Many times, last vs. Atlanta, 12/11/16 24 1939 6 Many times, last vs. San Francisco, 9/7/97 Fewest Yards, Opponent, Season Most Punt Returns, Opponent, Game 27 vs. Baltimore, 11/22/64 1938 9 40 vs. Minnesota, 12/2/79 1969 at Philadelphia, 9/7/08 1939 61 Most Yards, Game 8 at Detroit, 9/27/42 314 vs. San Francisco, 10/18/64 at Chicago Bears, 11/29/42 225 vs. Green Bay, 9/21/80 Many times, last vs. Seattle, 11/20/11 vs. Jacksonville, 10/20/96 Most Punt Returns, Both Teams, Game 177 at Detroit, 9/27/42 (Rams 7, Lions 8) at Baltimore, 11/27/66 (Rams 8, Colts 7) at Atlanta, 9/12/76 (Rams 7, Falcons 7) vs. Chicago, 11/23/75 (Rams 7, Bears 6) Most Yards, Opponent, Game vs. Dallas Texans, 11/2/52 at San Francisco, 11/26/95 182 171 14 149 at Chicago, 10/11/64 Most Yards, Both Teams, Game 13 at Atlanta, 9/18/77 (Rams 8, Falcons 5) at Tampa Bay, 9/23/79 (Rams 7, Buccaneers 6) vs. San Francisco, 10/18/64 (Rams 314, 49ers 24) 338 vs. Minnesota, 12/2/79 (Rams 4, Vikings 9) 308 vs. Dallas Texans, 11/2/52 (Rams 126, Texans Most Touchdowns, Punt Returns, Season 244 vs. Detroit, 11/1/53 (Rams 129, Lions 115) 2 1947, 1949, 1952, 1984, 1992, 1996 1 1998, 1999, 2000, 2007, 2011, 2013, 2014, 2015 Most Touchdowns, Punt Returns, Opponent, Season Most Touchdowns By Interceptions, Both Teams, Game vs. Detroit, 11/1/53 (Rams 2, Lions 1) at Arizona, 12/30/07 (Rams 1, Cardinals 2) Many times, last vs. Indianapolis, 9/10/17 (Rams 2) 1951, 1994 1993, 2002, 2003, 2011 **PUNTING** Most Touchdowns, Punt Returns, Game Most Punts, Season Twice, at Atlanta, 10/11/81, vs. Atlanta, 12/27/1992 2011 vs. Atlanta, 12/27/92 106 Most Touchdowns, Punt Returns, Game, Opponent 1986 98 2016 at Detroit, 10/14/51 Many times, last vs. San Francisco, 12/26/10 96 2015 Most Punts, Opponents, Season **FAIR CATCHES** 108 1979 1978 Most Fair Catches, Season 104 1998, 1999, 2011 1989, 2011 1997, 2005, 2019 96 1986 25 24 2016 Most Punts, Game vs. Chicago Bears, 10/9/38 Most Fair Catches, Opponent, Season 12 vs. Green Bay, 11/26/39 at New York, 11/10/40 at San Francisco, 10/21/76 40 2016 30 1968, 1986 28 2011 Many times, last at San Francisco, 1/3/10 2015 Many times, last at San Francisco, 9/12/16 Most Fair Catches, Game 10 Most Punts, Opponent, Game Many times, last vs. Seattle, 11/20/11 vs. New York Yanks, 9/28/51 Three times, last vs. Chicago Cardinals, 11/23/41 Many times, last at New York Jets 11/13/16 Many times, last vs. Miami 11/20/16 12 Many times, last at Seattle, 11/4/79 Most Fair Catches, Opponent, Game 11 at San Francisco, 9/12/16 **AVERAGE PUNT YARDAGE** Four times, last at San Francisco, 11/14/10 Highest Average Distance, Punting, Season Many times, last at Pittsburgh, 12/2/11 Most Fair Catches, Both Teams, Game 49.6 2008 47.9 2015, 2017 at San Francisco, 9/12/16 (Rams 3, 49ers 7) at Baltimore, 11/8/71 (Rams 3, Colts 5) Many times, last at SF, 11/14/10 (Rams 2, 49ers 5) 47.8 2016 Highest Average Distance, Punting, Game (4 punts) 56.9 vs. Arizona, 10/4/12 **PUNT RETURN YARDS GAINED** vs. Philadelphia, 12/10/17 56.4 Most Yards, Punt Returns, Season 56.2 vs. Buffalo, 9/28/08 Highest Avg. Distance, Punting, Opponent, Game (4 punts) 1978 711 57.3 at Chicago Bears, 11/16/52 676 1981 at Detroit 10/10/54 55.8 640 55.3 at Washington, 10/26/41 Most Yards, Punt Returns, Opponent, Season 681 **PUNT RETURNS** 652 1998 Most Punt Returns, Season 637 1994 Fewest Yards, Punt Returns, Season 67 1978 62 1970 79 2013 58 1969, 1979 102 1993 129 Most Punt Returns, Opponents, Season 1960 1963, 1997 143 2004 60 59 1979 Fewest Yards, Punt Returns, Opponent, Season 58 1998 55

67 1971 104 2018 Most Yards, Punt Returns, Game 219 at Atlanta, 10/11/81 166 at San Francisco, 10/25/81	Most Touchdowns, Kickoff Returns, Season 3 1950, 1985 2 1999 1 1998, 2000, 2005, 2017 Most Touchdowns, Kickoff Returns, Opponent, Season
147 at Cincinnati 10/3/99 Most Yards, Punt Returns, Opponents, Game 155 vs. Washington, 9/21/63 148 at Buffalo, 11/21/04 141 at Green Bay, 10/9/94	2 1950, 1964, 1967, 1981, 1994, 2001, 2002, 2003, 2006, 2007 1 Many times, last in 2009 Most Touchdowns, Kickoff Returns, Game 2 vs. Green Bay, 11/24/85
Most Yards, Punt Returns, Both Teams, Game *282 at Atlanta, 10/11/81 (Rams 219, Falcons 63) 198 at Chicago Bears, 10/10/48 (Rams 69, Bears 129) 189 at Kansas City, 12/8/02 (Rams 94, Chiefs 95)	1 Many times, last vs. Jacksonville, 10/15/17 Most Touchdowns, Kickoff Returns, Game, Opponent 2 at New Orleans, 10/23/94 vs. Chicago, 12/11/06 1 Many times, last at Detroit, 10/10/10
	FUMBLES
Most Kickoff Returns, Season 84 2004	Most Fumbles, Season
82 2007	42 1996
80 2008	40 1964, 1965
Most Kickoff Returns, Opponent, Season	39 1978, 1986
86 2001 85 1999	Most Fumbles, Opponent, Season 42 1996
84 1989	40 1964, 1965
Fewest Kickoff Returns, Season	39 1978, 1986
26 1945 33 1977	Fewest Fumbles, Season 14 2010
34 1975, 2015	17 1960, 2018
Fewest Kickoff Returns, Opponent, Season	18 2008
19 1941	Fewest Fumbles, Opponent, Season
22 2016 23 2017	13 1956 15 1974, 1982, 1994
Most Kickoff Returns, Game	16 1998
9 vs. New Orleans, 10/28/01	Most Fumbles, Game
at Tennessee, 12/13/09	8 vs. Detroit, 10/31/65
at Detroit, 10/10/10 8 Many times, last vs. Pittsburgh, 12/20/07	7 Many times, last vs. New Orleans, 12/16/79 6 Many times, last at New York Giants, 9/7/03
7 Many times, last vs. Atlanta, 11/21/10	Most Fumbles, Opponent, Game
Most Kickoff Returns, Opponent, Game	8 at Chicago Cards, 11/27/38
9 vs. San Diego, 10/1/00 8 Many times, last vs. Green Bay, 9/27/09	7 Many times, last vs. Arizona, 12/9/10 6 Many times, last at Green Bay, 9/4/88
8 Many times, last vs. Green Bay, 9/27/09 7 Many times, last vs. Indianapolis, 10/25/09	6 Many times, last at Green Bay, 9/4/88 Most Fumbles, Both Teams, Game
Most Kickoff Returns, Both Teams, Game	14 at Chicago Bears, 11/24/40 (Rams 7, Bears 7)
15 vs. New Orleans, 10/28/01 (Rams 9, Saints 6)	12 at Chicago Bears, 9/15/39 (Rams 6, Bears 6)
14 vs. Chicago Bears, 10/24/54 (Rams 7, Bears 7) at San Francisco, 11/7/54 (Rams 7, 49ers 7)	at Chicago Bears, 11/16/52 (Rams 7, Bears 5) 11 at New York Giants, 9/7/03 (Rams 6, Giants 5)
at New Orleans, 10/23/94 (Rams 7, Saints 7)	at New Orleans, 10/24/76 (Rams 4, Saints 7)
vs. San Diego, 10/1/00 (Rams 5, Chargers 9)	at New York Giants, 12/1/46 (Rams 6, Giants 5)
at Kansas City, 10/22/00 (Rams 8, Chiefs 6)	at Chicago Cardinals, 11/27/38 (Rams 3, Cardinals 8)
KICKOFF RETURN YARDS GAINED	FUMBLES LOST
Most Yards, Kickoff Returns, Season	Most Fumbles Lost, Season
1,938 2007 1,764 2009	24 1983 23 1958
1,764 2009 1,761 2008	22 1953, 1965, 1978, 1986, 2001
Most Yards, Kickoff Returns, Opponent, Season	Most Fumbles Lost, Opponent, Season
2,194 2001	24 1947, 1948
2,115 1999 1,888 2000	22 1984, 2003 20 1966, 1983
Fewest Yards, Kickoff Returns, Season	Most Fumbles Lost, Game
448 1945	6 vs. New Éngland, 12/11/83
690 1949	vs. Detroit, 10/31/65
705 1977 Fewest Yards, Kickoff Returns, Opponent, Season	at Detroit, 9/29/40 5 Many times, last vs. Phoenix, 9/1/91
430 2016	4 Many times, last vs. Tampa Bay, 11/26/01
463 1941	Most Fumbles Lost, Opponent, Game
520 2017	5 at New Orleans, 10/24/76
Most Yards, Kickoff Returns, Game 267 at Kansas City, 10/22/00	a tGreen Bay, 9/25/66 at Detroit, 10/15/44
254 vs. Chicago, 10/13/63	at Chicago Cardinals, 11/27/38
239 vs. St. Louis, 11/14/76	4 Many times, last vs. Cardinals, 12/9/10
Most Yards, Kickoff Returns, Opponent, Game	3 Many times, last at Washington, 10/12/08
362 vs. Detroit, 10/29/50 304 at New Orleans, 10/23/94	Most Fumbles Lost, Both Teams, Game 9 at Chicago Bears, 9/15/39 (Rams 5, Bears 4)
263 at New York Giants, 11/11/48	8 Many times, Last vs. New England, 12/11/83 (Rams 6,
Most Yards, Kickoff Returns, Both Teams, Game	Patriots 2)
560 vs. Detroit, 10/29/50 (Rams 198, Lions 362) 501 at New Orleans, 10/23/94 (Rams 197, Saints 304)	7 at Philadelphia, 12/1/02 (Rams 3, Eagles 4)
501 at New Orleans, 10/23/94 (Rams 197, Saints 304) 384 at New York Giants 11/14/48 (Rams 121, Giants 263)	at Chicago Bears, 11/16/52 (Rams 4, Bears 3) at Detroit, 9/29/40 (Rams 6, Lions 1)
, , , , , , , , , , , , , , , , , , , ,	at Chicago Cardinals, 11/27/38 (Rams 2, Cardinals 5)

(5)	PENALTIES
Most Pen	alties, Season
142	1997
133	1978, 1996
131	2011
Most Pen	alties, Opponent, Season
142	1997
133	1978, 1996
126	2010
	enalties, Season
29	1941
45 51	1942
	1959 enalties, Opponent, Season
43	1945
46	1942
47	1941, 1958
Most Pen	alties, Game
15	Five times, last vs. Philadelphia, 12/18/05
14	Many times, last vs. New Orleans, 11/26/00
13	Many times, last vs. San Francisco, 11/11/12
Most Pen	alties, Opponent, Game
18	vs. Chicago Bears, 11/10/46
4-	vs. Cleveland, 10/7/51
17	vs. New Orleans, 11/26/00
16	at Chicago Bears, 10/10/48
31	alties, Both Teams, Game vs. New Orleans, 11/26/00 (Rams 14, Saints 17)
27	vs. Chicago Bears, 11/10/46 (Rams 9, Bears 18)
26	vs. New Orleans, 11/8/81 (Rams 13, Saints 13)
_0	vs. Cincinnati, 9/1/96 (Rams 11, Bengals 15)
	at Buffalo, 11/21/04 (Rams 11, Bills 15)
	at San Francisco, 11/14/10 (Rams 12, 49ers 14)
Fewest Po	enalties, Game
0	vs. New Orleans, 12/9/90
	vs. Baltimore, 12/18/65
	at Chicago, 11/29/42
4	at New York, 11/16/41
1 2	Many times, last at San Francisco, 10/21/18 Many times, last vs. Green Bay, 10/28/18
_	enalties, Opponent, Game
0	at New England 10/26/08
ŭ	vs. Chicago, 9/24/95
	vs. Minnesota, 11/19/72
	vs. New York, 9/27/41
1	Many times, last at Seattle, 9/10/00
_ 2	Many times, last at San Francisco, 10/21/18
	enalties, Both Teams, Game
1	vs. New York Yanks, 9/27/53 (Rams 1, Yanks 0)
2	vs. Green Bay, 12/16/62 (Rams 1, Packers 1)

vs. Baltimore, 12/18/65 (Rams 0, Colts 2)

(Rams 1, 49ers 2)

Many times, last at San Francisco, 10/21/18

3

PENALTY YARDS Most Yards Penalized, Season 1,169 1978 1,091 2016 1,065 Most Yards Penalized, Opponent, Season 1,066 2005 1,064 1997 1,028 1951 Fewest Yards Penalized, Season 195 1938 220 1939 218 1937 Fewest Yards Penalized, Opponent, Season 220 1939 249 1938 318 1939 Most Yards Penalized, Game 162 vs. Baltimore, 10/22/50 at Dallas, 11/6/60 145 at Chicago Bears, 10/19/58 Most Yards Penalized, Opponent, Game vs. San Francisco, 9/18/94 vs. Minnesota, 9/22/67 177 173 at Oakland, 9/10/18 vs. Detroit, 10/3/52 155 150 Most Yards Penalized, Both Teams, Game vs. Green Bay, 12/3/50 (Rams 123, Packers 146) vs. Minnesota, 9/22/67 (Rams 94, Vikings 173) at Atlanta, 11/19/67 (Rams 135, Falcons 118) 269 267 253 Fewest Yards Penalized, Game Many times, last vs. New Orleans, 12/9/90 Many times, Last at Arizona, 12/7/08 5 7 at New Orleans, 10/30/88 at Detroit, 10/12/58 Fewest Yards Penalized, Opponent, Game Three times, last at New England, 10/26/08 Many times, last at Atlanta, 10/14/93 †0 5 7 at New Orleans, 10/30/88 at Green Bay 12/20/92 Fewest Yards Penalized, Both Teams, Game

vs. Green Bay, 12/16/62 (Rams 5, Packers 5) vs. Chicago Cards, 11/23/41 (Rams 5, Cardinals 10)

vs. New York Yanks, 9/27/53 (Rams 15, Yanks 0)

Many times, last at San Francisco, 10/21/18

(Rams 10, 49ers 10)

15

20

RAMS BIG DAYS



Bold denotes player active with Rams Italics denotes rookie

(D)	BIG DAYS RUSHING (19	50-plus yards)	S
Yards	Player/Opponent	Date	Carries/TDs
247	Willie Ellison vs. New Orleans Saints	Dec. 5, 1971	(26 carries, 1 TD)
223	Tom Wilson vs. Green Bay Packers	Dec. 16, 1956	(23 carries, 0 TD)
221	Greg Bell vs. Green Bay Packers	Sept. 24, 1989	(28 carries, 2 TD)
220	Marshall Faulk at New Orleans Saints	Dec. 24, 2000	(32 carries, 2 TD)
215	Eric Dickerson vs. Houston oilers	Dec. 9, 1984	(27 carries, 2 TD)
213	Charles White at St. Louis Cardinals	Nov. 15, 1987	(34 carries, 1 TD)
212	Jerome Bettis at New Orleans Saints	Dec. 12, 1993	(28 carries, 1 TD)
210	Greg Bell at New England Patriots	Dec. 24, 1989	(26 carries, 1 TD)
208	Todd Gurley II at Denver Broncos	Oct. 14, 2018	(28 carries, 2 TD)
208	Eric Dickerson at St. Louis Cardinals	Nov. 4, 1984	(21 carries 0 TD)
208	Marshall Faulk vs. Atlanta Falcons	Oct. 15, 2000	(25 carries, 1 TD)
207	Eric Dickerson vs. Tampa Bay Buccameers	Oct. 5, 1986	(30 carries, 2 TD)
205	Dan Towler at Baltimore Ravens	Nov. 22, 1953	(14 carries, 1 TD)
202	Marshall Faulk at Carolina Panthers	Dec. 23, 2001	(30 carries, 2 TD)
199	Ollie Matson at Chicago Bears	Oct. 11, 1959	(31 carries, 3 TD)
199	Eric Dickerson vs. Detroit Lions	Oct. 2, 1983	(30 carries, 2 TD)
195	Trung Canidate at New York Jets	Oct. 21, 2001	(23 carries, 2 TD)
193	Eric Dickerson at St. Louis Cardinald	Sept. 7, 1986	(38 carries, 2 TD)
192	Eric Dickerson at New York Jets	Sept. 25, 1983	(28 carries, 2 TD)
191	Eric Dickerson at Tampa Bay Buccaneers	Nov. 25, 1984	(28 carries, 3 TD)
183	Marshall Faulk vs. Carolina Panthers	Nov. 11, 2001	(15 carries, 2 TD)
183	Marshall Faulk vs. Seattle Seahawks	Oct. 20, 2002	(32 carries, 3 TD)
181	Marshall Faulk at Atlanta Falcons	Oct. 17, 1999	(18 carries, 1 TD)
179	Steven Jackson vs. Jacksonville Jaguars	Oct. 30, 2005	(25 carries, 0 TD)
178	Marshall Faulk at Arizona Cardinals	Nov. 3, 2002	(27 carries, 1 TD)
170	Eric Dickerson vs. Atlanta Falcons	Oct. 26, 1986	(30 carries, 0 TD)
169	Dick Bass at Chicago Bears	Dec. 9, 1962	(20 carries, 1 TD)
168	Marshall Faulk vs. Atlanta Falcons	Jan. 6, 2002	(20 carries, 1 TD)
167	C.J. Anderson at Arizona Cardinals	Dec. 23, 2018	(20 carries, 1 TD)
166	Ron Waller vs. Philadelphia Eagles	Sept. 30, 1956	(20 carries, 1 TD)
166	Charles White vs. Pittsburgh Steelers	Oct. 11, 1987	(33 carries, 1 TD)
164	Eric Dickerson at New Orleans Saints	Oct. 14, 1984	(20 carries, 0 TD)
161	Steven Jackson at Atlanta Falcons	Dec. 28, 2008	(30 carries, 2 TD)
160	Steven Jackson vs. Dallas Cowboys	Oct. 10, 2008	(25 carries, 3 TD)
159	Charles White vs. Atlanta Falcons	Dec. 13, 1987	(29 carries, 2 TD)
159	Steven Jackson vs. New Orleans Saints	Oct. 30, 2011	(25 carries, 2 TD)
159	Todd Gurley II at Green Bay Packers	Oct. 11, 2015	(30 carries, 0 TD)
158	Greg Hill, at Buffalo Bills	Sept. 20, 1998	(19 carries, 2 TD)
158	Marshall Faulk vs. Oakland Raiders	Oct. 13, 2002	(26 carries, 0 TD)
155	Charles White at Atlanta Falcons	Oct. 18, 1987	(31 carries, 0 TD)
155	Dan Towler vs. New York Yanks	Nov. 18, 1951	(13 carries, 1 TD)
154	Marshall Faulk at New Orleans Saints	Dec. 12, 1999	(29 carries, 1 TD)
154	Dan Towler vs. Chicago Bears	Oct. 25, 1953	(24 carries, 1 TD)
152	Todd Gurley II at Seattle Seahawks	Dec. 17, 2017	(21 carriers, 3 TD)
152	Lawrence McCutcheon at New Orleans Saints	Nov. 25, 1973	(20 carries, 0 TD)
152	Lawrence McCutcheon at Chicago Bears	Dec. 2, 1973	(24 carries, 0 TD)
152	Lawrence McCutcheon vs. Atlanta Falcons	Dec. 11, 1977	(17 carries, 0 TD)
150	Eric Dickerson at Seattle Seahawks	Sept. 23, 1985	(31 carries, 3 TD)
150	Eric Dickerson vs. Green Bay Packers	Nov. 24, 1985	(31 carries, 1 TD)
150	Steven Jackson vs. Washington Redskins	Dec. 24, 2006	(33 carries, 1 TD)

	CAREER 100-PLUS YARD RUSHING GAMES				\odot
Games	Player	Record	Games	Player	Record
38	Eric Dickerson	27-11	3	John Cappelletti	2-0-1
33	Steven Jackson	17-15-1	3	Ollie Matson	2-1
27	Marshall Faulk	27-0	3	Lawrence Phillips	3-0
22	Lawrence McCutcheon	19-2-1	2	Trung Canidate	2-0
17	Todd Gurley II	16-1	2	Dick Hoerner	1-0-1
11	Jerome Bettis	3-8	2	Les Josephson	2-0
10	Dick Bass	6-4	2	Joe Marconi	2-0
10	Dan Towler	10-0	2	Elvis Peacock	2-0
8	Wendell Tyler	6-2	2	Bob Thomas	2-0
8	Charles White	7-1	2	Tre Mason	2-0
7	Greg Bell	6-1	2	C.J. Anderson	2-0
7	Paul (Tank) Younger	3-3-1	1	Benny Cunningham	1-0
6	Cleveland Gary	4-2	1	Jim Bertelsen	1-0
5	Jon Arnett	2-3	1	Robert Delpino	1-0
5	Willie Ellison	2-2-1	1	Harold Green	1-0
5	Ron Waller	4-1	1	Greg Hill	1-0
5	Tim Wilson	2-3	1	Brian Leonard	0-1
4	Skeet Quinlan	1-3	1	Jerald Moore	1-0
4	Zac Stacy	2-2	1	Kenny Washington	1-0
3	Cullen Bryant	3-0 l	1	Justin Watson	1-0

REGULAR SEASON GAMES WITH MORE THAN ONE 100-YARD RUSHER Nov. 8, 1953 vs. San Francisco Oct. 24, 1954 vs. Chicago Bears Oct. 31, 1954 vs. Detroit Dec. 4, 1955 vs. Baltimore Sept. 16, 1973 at Kansas City Skeet Quinlan (11-119) and Paul Younger (12-101) Dan Towler (15-123) and Paul Younger (27-106) Paul Younger (18-140) and Skeet Quinlan (13-119) Ron Waller (24-138) and Paul Younger (25-132) Jim Bertelsen (28-143) and Lawrence McCutcheon (21-120)

Sept. 12, 1976 at Atlanta Sept. 19, 1976 at Minnesota Nov. 11, 1996 vs. Atlanta Lawrence McCutcheon (26-115) and John Cappelletti (22-102) John Cappelletti (28-128) and Lawrence McCutcheon (29-110) Lawrence Phillips (14-106) and Harold Green (13-106) Marshall Faulk (15-183) and Trung Canidate (16-145) Nov. 11, 2001 vs. Carolina

(S)	BIG DAYS PASSING	(350-plus yards)	၈
Yards	Player/Opponent	Date	Att./Comp., TDs, Ints.
554	Norm Van Brocklin vs. New York Yanks	Sept. 28, 1951	(30/46, 0 TD, 0 Int) (45/68, 2 TD, 3 Int) (30/46, 3 TD, 2 Int) (26/33, 5 TD, 0 Int) (29/51, 1 TD, 2 Int)
517	Jared Goff vs. Tampa Bay Vince Ferragamo vs. Chicago	Sept. 29, 2019	(45/68, 2 ID, 3 Int)
509 465 454 453	Jared Goff vs. Minnesota	Dec. 26, 1982 Sept. 27, 2018 Nov. 26, 1989	(26/33 5 TD 0 Int)
454	Jared Goff vs. Minnesota Jim Everett at New Orleans	Nov. 26, 1989	(29/51, 1 TD, 2 Int)
453	Marc Bulger vs. San Diego	Nov. 10, 2002 Jan. 2, 2005 Nov. 29, 2004	(36/48, 4 TD, 0 Int) (29/39, 3 TD, 2 Int) (35/53, 2 TD, 1 Int) (40/62, 2 TD, 3 Int) (25/35, 3 TD, 3 Int) (29/42, 2 TD, 0 Int) (32/43, 2 TD, 0 Int) (32/43, 3 TD, 2 Int) (28/53, 3 TD, 2 Int) (28/53, 3 TD, 2 Int) (28/53, 3 TD, 1 Int) (23/34, 3 TD, 1 Int) (23/34, 3 TD, 1 Int) (24/30, 4 TD, 0 Int) (24/30, 4 TD, 0 Int) (25/38, 4 TD, 0 Int) (26/42, 1 TD, 2 Int) (26/42, 1 TD, 2 Int) (26/42, 1 TD, 2 Int) (26/42, 1 TD, 0 Int) (29/49, 3 TD, 0 Int) (29/49, 3 TD, 1 Int) (21/36, 2 TD, 1 Int) (24/31, 1 TD, 2 Int) (24/41, 1 TD, 1 Int) (24/43, 2 TD, 1 Int) (24/43, 3 TD, 1 Int) (24/41, 1 TD, 1 Int) (24/43, 3 TD, 1 Int) (24/41, 1 TD, 1 Int) (24/43, 3 TD, 1 Int) (24/43, 1 TD, 2 Int) (24/43, 1 TD, 1 Int) (24/43, 1 TD, 2 Int)
450	Marc Bulger vs. New York Jets	Jan. 2, 2005	(29/39, 3 TD, 2 Int)
448 442	Marc Bulger at Green Bay Marc Bulger at New York Giants	NOV. 29, 2004	(35/53, Z TD, 1 Int)
442 441	Kurt Warner vs. Denver	Oct. 2, 2005 Sept. 4, 2000 Oct. 3, 1976	(25/35, 3 TD, 3 Int)
44 <u>1</u> 436	James Harris at Miami	Oct. 3, 1976	(17/29, 2 TD, 1 lint)
431	Trent Green vs. Carolina	Nov. 5, 2000 Dec. 1, 2019	(29/42, 2 TD, 0 Int)
424	Jared Goff at Arizona	Dec. 1, 2019	(32/43, 2 TD, 0 Int)
413	Jared Goff vs. Kansas City	Nov. 19, 2019	(31/49, 4 ID, 0 Int)
406 401	Jim Hardy vs. Chicago Cardinals Tony Banks at Atlanta	Oct. 31, 1948 Nov. 2, 1997 Nov. 18, 2001	(20/33, 3 TD, 2 IIII) (30/42 2 TD 1 Int)
401	Kurt Warner at New England	Nov. 18, 2001	(23/34, 3 TD, 2 Int)
395	Jared Goff at Seattle	Oct. 3, 2001 Oct. 3, 2019 Sept. 17, 2000 Nov. 4, 2018 Oct. 1, 2000 Dec. 24, 2006 Oct. 28, 2001	(29/49, 1 TD, 1 Int)
394	Kurt Warner vs. San Francisco	Sept. 17, 2000	(23/34, 2 <u>TD</u> , 2 Int)
391	Jared Goff vs. New Orleans	Nov. 4, 2018	(28/40, 3 TD, 1 Int)
390 388	Kurt Warner vs. San Diego	OCI. 1, 2000 Dec. 24, 2006	(24/30, 4 TD, 0 Int) (25/38 4 TD, 0 Int)
385	Marc Bulger vs. Washington Kurt Warner vs. New Orleans	Oct 28 2001	(29/47 1 TD 4 Int)
378	Marc Bulger at San Francisco	Nov. 2. 2003	(26/42, 1 TD, 2 Int)
377	Jim Everett at Philadelphia	Nov. 2, 2003 Nov. 6, 1988 Dec. 16, 2012	(24/45, 2 TD, 4 Int)
377	Sam Bradford vs. Minnesota	Dec. 16, 2012	(35/55, 3 TD, 1 Int)
3/5	Marc Bulger at Pittsburgh	Oct. 26, 2003 Oct. 5, 2014 Nov. 16, 1958	(22/37, 1 ID, 0 Int)
373 372	Austin Davis at Philadeľphia Billy Wade at Green Bay	Nov 16 1958	(29/49, 3 TD, 0 IIII) (19/42 1 TD 2 Int)
372	Jim Everett vs. Cincinnati	Oct. 7, 1990	(25/46, 2 TD, 0 Int)
372	Mark Rypien vs. Buffalo	Oct. 7, 1990 Dec. 10, 1995 Sept. 17, 1989	(31/55, 1 TD, 2 Int)
368	Jim Everett vs. Indianapolis	Sept. 17, 1989	(28/35, 3 TD, 1 Int)
368	Marc Bulger vs. San Francisco	Sept. 19, 2007 Nov. 20, 2000 Nov. 27, 1988	(24/41, 1 ID, 0 Int)
300 365	Trent Green vs. Washington Jim Everett at Denver	NOV. 20, 2000 Nov. 27, 1088	(23/38, 2 TD, 1 Int) (25/47, 2 TD, 1 Int)
365	Jim Everett vs. New Orleans	Dec 9 1990	(31/50 1 TD 2 Int)
362	Marc Bulger at San Francisco	Sept. 11, 2005	(34/56, 2 TD, 1 Int)
360	Marc Bulger vs. Seattle	Dec. 9, 1990 Sept. 11, 2005 Oct. 15, 2006	(26/39, 3 TD, 1 Int)
359	Kurt Warner vs. Indianapolis	Dec. 30, 2001 Sept. 26, 2004 Nov. 23, 1958 Dec. 11, 2006	(23/30, 3 ID, 1 Int)
358 356	Marc Bulger vs. New Orleans Billy Wade at Baltimore	Sept. 26, 2004	(32/49, 1 TD, 0 Int)
356	Marc Bulger vs. Chicago	Dec. 11, 2006	(34/55, 3 TD, 6 lnt)
355	Jared Goff vs. Houston	Nov. 12, 2017	(25/37, 3 TD, 0 Int)
354	Jared Goff vs. New Orleans	Nov. 12, 2017 Nov. 26, 2017	(28/43, 2 TD, 1 Int)
354	Jared Goff vs. Arizona	Sept. 16, 2018 Sept. 23, 2018 Dec. 24, 2005	(24/34, 1 TD, 1 Int)
3 54	Jared Goff vs. Los Angeles Chargers Jamie Martin vs. San Francisco	Sept. 23, 2018	(29/36, 3 ID, 1 Int)
394 391 398 388 385 377 375 3772 372 368 366 365 365 365 356 3554 3554 3554 3554	Marc Bulger vs. Kansas City	Nov 5, 2006	(33/41, 1 1D, 2 INI) (31/42 1 TD 0 Int)
353	Tony Banks at Baltimore	Nov. 5, 2006 Oct. 27, 1996 Oct. 13, 2003	(26/40, 1 TD, 1 Int)
352	Marc Bulger vs. Atlanta	Oct. 13, 2003	(23/34, 2 TD, 2 Int)
352	Sam Bradford at Atlanta	Sept. 15, 2013	(31/42, 1 TD, 2 Int) (31/42, 1 TD, 2 Int) (26/40, 1 TD, 1 Int) (23/34, 2 TD, 2 Int) (32/55, 3 TD, 1 Int) (22/31, 3 TD, 2 Int)
351	Kurt Warner at Carolina	Dec. 5, 1999	(22/31, 3 ID, 2 Int)

(S)	CAREER 300-PLUS YARD PASSING GAMES			റ	
Games	Player	Record	Games	Player	Record
30	Kurt Warner	22-8	3	Bill Wade	1-2
27	Marc Bulger	12-15	2	Dieter Brock	0-2
20	Jim Everett	10-10	2	Bob Waterfield	2-0
17	Jared Goff	13-4	2	Austin Davis	0-2
7	Sam Bradford	2-5	1	Zeke Bratkowski	1-0
5	Norm Van Brocklin	4-1	1	Ryan Fitzpatrick	1-0
3	Tony Banks	1-2	1	Gus Frerotte	1-0
3	Vince Ferragamo	1-2	1	Pat Haden	0-1
3	Roman Gabriel	2-1	1	Jim Hardy	0-1
3	Trent Green	2-1	1	James Harris	1-0
3	Chris Miller	1-2	1	Case Keenum	0-1
3	Mark Rypien	0-3	1	Jamie Martin	1-0

(3)	BIG DAYS RECEIVIN	G (150-plus yards)	(A)
Yards	Player/Opponent	Date	Receptions, TDs
336*	Willie Anderson at New Orleans	Nov. 26, 1989	(15 receptions, 1 TD)
303 238	Jim Benton at Detroit	Nov. 22, 1945	(10 receptions, 1 TD)
233	Harold Jackson vs. Dallas Isaac Bruce at Atlanta	Oct. 14, 1973 Nov. 2, 1997	(7 receptions, 4 TD) (10 receptions, 3 TD)
230	Henry Ellard vs. Indianapolis	Sept. 17, 1989	(12 receptions, 1 TD)
229	Isaac Bruce at Baltimore	Oct. 27, 1996	(11 receptions, 1 TD)
226	Eddie Kennison at Atlanta	Dec. 15, 1996	(5 receptions, 3 TD)
220	Cooper Kupp vs. Cincinnati (London)	Oct. 27, 2019	(7 receptions, 1 TD)
220 210	Ron Jessie at Miami Isaac Bruce vs. Miami	Oct. 3, 1976 Dec. 24, 1995	(7 receptions, 2 TD)
208	Jim Phillips at Green Bay	Nov. 16, 1958	(15 receptions, 1 TD) (8 receptions, 1 TD)
207	Carroll Dale at Detroit	Nov. 17, 1963	(7 receptions, 3 TD)
204	Marshall Faulk (RB) vs. Chicago	Dec. 26, 1999	(12 receptions, 1 TD)
203	Torry Holt vs. Indianapolis	Dec. 30, 2001	(7 receptions, 2 TD)
202	Jim Benton at New York Yanks	Dec. 5, 1946	(12 receptions, 2 TD)
200 200	Tommy McDonald vs. Cleveland	Dec. 12, 1965	(6 receptions, 2 TD)
196	Torry Holt at San Francisco Elroy Hirsch vs. Green Bay	Nov. 2, 2003 Dec. 12, 1953	(11 receptions, 1 TD) (9 receptions, 0 TD)
195	Elroy Hirsch vs. Chicago Cardinals	Nov. 11, 1951	(6 receptions, 2 TD)
192	Isaac Bruce, vs. Minnesota	Sept. 13, 1998	(11 receptions, 1 TD)
191	Isaac Bruce, vs. Atlanta	Oct. 12, 1995	(10 receptions, 2 TD)
189	Tom Fears vs. Green Bay	Dec. 3, 1950	(3 receptions, 2 TD)
189	Torry Holt at Atlanta	Sept. 24, 2000	(3 receptions, 2 TD)
188 183	Isaac Bruce vs. San Francisco George Farmer vs. Chicago	Sept. 17, 2000 Dec. 26, 1982	(8 receptions, 1 TD) (9 receptions, 1 TD)
181	Isaac Bruce at Indianapolis	Oct. 1, 1995	(8 receptions, 2 TD)
179	Isaac Bruce vs. New Orleans	Oct. 28, 2001	(7 receptions, 1 TD)
175	Del Shofner vs. Baltimore	Dec. 6, 1958	(5 receptions, 1 TD)
174	Torry Holt at Pittsburgh	Oct. 26, 2003	(7 receptions, 1 TD)
173 173	Elroy Hirsch at New York Yanks	Sept. 28, 1951	(9 receptions, 4 TD)
173	Isaac Bruce vs. San Francisco Torry Holt vs. Minnesota	Oct. 22, 1995 Dec. 10, 2000	(9 receptions, 0 TD) (9 receptions, 0 TD)
172	Robert Woods at Arizona	Dec. 1, 2019	(13 receptions, 0 TD)
171	Robert Woods vs. Houston	Nov. 12, 2017	(8 receptions, 2 TD)
171	Henry Ellard at Detroit_	Dec. 6, 1987	(7 receptions, 1 TD)
170	Isaac Bruce at Green Bay	Nov, 29, 2004	(9 receptions, 1 TD)
169 168	Del Shofner at Detroit	Nov. 15, 1959 Oct. 11 1953	(5 receptions, 1 TD)
167	Elroy Hirsch at Green Bay Henry Ellard at Denver	Nov. 27, 1988	(8 receptions, 0 TD) (11 receptions, 2 TD)
167	Isaac Bruce vs. San Diego	Oct. 1, 2000	(9 receptions, 2 TD)
166	Henry Ellard at Philadelphia	Nov. 6, 1988	(7 receptions, 1 TD)
165	Henry Ellard vs. Atlanta	Oct. 8, 1989	(8 receptions, 0 TD)
165	Torry Holt at Tampa Bay	Dec. 18, 2000	(9 receptions, 1 TD)
164 163	Robert Woods vs. Tampa bay	Sept. 29, 2019	(13 receptions, 0 TD)
163	Elroy Hirsch at San Francisco Jim Phillips vs. Chicago	Oct. 28, 1951 Sept. 23, 1961	(4 receptions, 1 TD) (9 receptions, 0 TD)
163	Henry Ellard vs. Phoenix	Nov. 19, 1989	(7 receptions, 2 TD)
163	Isaac Bruce vs. San Diego	Nov. 10, 2002	(10 receptions, 3 TD)
163	Torry Holt, vs. Tennessee	Sept. 25, 2005	(9 receptions, 1 TD)
163	Torry Holt, vs. San Francisco	Dec. 24, 2005	(10 receptions, 1 TD)
163 162	Donnie Avery at New England Cooper Kupp vs. Minnesota	Oct. 26, 2008 Sept. 27, 2018	(6 receptions, 1 TD)
162	Tom Fears at New York Yanks	Sept. 27, 2016 Sept. 28, 1951	(9 receptions, 2 TD) (7 receptions, 0 TD)
161	Torry Holt vs. Atlanta	Oct. 13, 2003	(11 receptions, 2 TD)
160	Danny Amendola	Sept. 16, 2012	(15 receptions, 1 TD)
160	Henry Ellard vs. Kansas City	Nov. 10. 1991	`(8 receptions, 1 TD)
160	Torry Holt vs. San Francisco	Dec. 5, 2004	(10 receptions, 1 TD)
159	Tom Fears vs. Washington	Dec. 11, 1949	(10 receptions, 2 TD)
159 158	Brandin Cooks vs. Arizona Todd Gurley II at Tennessee	Sept. 16, 2018 Dec. 24, 2017	(7 receptions, 0 TD) (10 receptions, 2 TD)
157	Elroy Hirsch at New York Yanks	Nov. 19, 1954	(5 receptions, 0 TD)
107	Lifty Thison at New TOIR Talins	140v. 13, 130 4	(o receptions, o rd)

157 Bob Boyd vs. San Francisco 155 Tommy McDonald at Chicago 154 Jim Phillips at New York Giants 154 Willie Anderson at Atlanta 154 Torry Holt vs. Seattle 152 Isaac Bruce at Cincinnati 152 Drew Hill at Pittsburgh 151 Jim Benton, at Chicago 151 Jim Phillips, at Dallas 151 Jack Snow, at Baltimore 151 Ron Jessie, at Atlanta 151 Torry Holt at Carolina 150 Elroy Hirsch, at San Francisco 150 Jack Snow, vs. Detroit	Oct. 3, 1954 Oct. 10, 1965 Oct 22, 1961 Sept. 11, 1994 Oct. 15, 2006 Oct. 3, 1999 Sept. 16, 1984 Oct. 21, 1945 Nov. 6, 1960 Oct. 15, 1967 Nov. 16, 1975 Dec. 12, 2004 Oct. 7, 1956 Dec. 14, 1970	(5 receptions, 1 TD) (9 receptions, 0 TD) (8 receptions, 1 TD) (5 receptions, 1 TD) (6 receptions, 3 TD) (6 receptions, 0 TD) (4 receptions, 1 TD) (7 receptions, 1 TD) (7 receptions, 2 TD) (3 receptions, 2 TD) (10 receptions, 1 TD) (6 receptions, 1 TD) (8 receptions, 2 TD) (7 receptions, 1 TD) (8 receptions, 1 TD) (8 receptions, 0 TD) *NFL Record
---	--	--

GAMES WITH MORE THAN ONE 100-YARD RECEIVER

(6)

(C)	AMES WITH MORE THAN ONE 100-YARD RECEIVER	(5)
Dec. 11, 1949 vs. Washington	Tom Fears (10-159) and Bob Shaw	(5-137)
Sept. 22, 1950 vs. New York Yanks	Glen Davis (5-103) and Dick Hoerner	(4-105)
Nov. 19, 1950 at New York Yanks	Dick Hoerner (14-125) and Elroy Hirsch	(8-157)
Sept. 28, 1951 at New York Yanks	Tom Fears (7-162), Elroy Hirsch (9-173), and Verda (V.T.) Smith	(2-103)
Dec. 14, 1952 vs. Pittsburgh Oct. 4, 1953 at San Francisco	Tom Fears (10-122) and Elroy Hirsch Bob Boyd (4-107) and Elroy Hirsch	(4-100) (0.107)
Sept. 26, 1954 at Baltimore	Skeet Quinlan (4-135) and Bob Boyd	\d_121
Oct. 10, 1954 at Detroit	Bob Boyd (8-128) and Elroy Hirsch	\6-105\
Nov. 21, 1954 at New York Giants	Bob Boyd (5-103) and Tom Fears	(9-136)
Dec. 12, 1954 vs. Green Bay	Bob Boyd (4-106) and Elroy Hirsch	
Oct. 7, 1956 at San Francisco	Elroy Hirsch (8-150) and Bob Boyd	
Nov. 23, 1958 at Baltimore Oct. 11, 1964 at Chicago	Lamar Lundy (6-103) and Del Shofner Jim Phillips (7-110) and Bucky Pope	
Nov.1, 1964 at Detroit	Carroll Dale (7-109) and Marlin McKeever	6-100
Dec. 4, 1976 vs. Atlanta	Ron Jessie (4-112) and Dwight Scales	(2-102)
Dec. 26, 1982 vs. Chicago	George Farmer (9-183) and Preston Dennard	(5-122)
Sept. 9, 1990 at Green Bay	Henry Ellard (6-106) and Willie Anderson	(5-128)
Oct. 7, 1990 vs. Cincinnati	Henry Ellard (7-100) and Willie Anderson	(7-144)
Dec. 9, 1990 vs. New Orleans Sept. 1, 1991 vs. Phoenix	Henrý Ellard (5-107) and Willie Anderson Robert Delpino (10-113) and Henry Ellard	(3-123) 7-116
Dec. 5, 1999 at Carolina	Isaac Bruce (6-111) and Az-Zahir Hakim	4-122
Dec. 12, 1999 at New Orleans	Isaac Bruce (4-102) and Torry Holt	(6-1 <u>13</u>)
Sept. 4, 2000 vs. Denver	Az-Zahir Hakim (5-118), Torry Holt (6-103), and Marshall Faulk	(4-100)
Oct. 1, 2000 vs. San Diego	lsaac Bruce (9-167), Marshall Faulk (6-116), and Az-Zaḥir Hakim	(5-104)
Nov. 5, 2000 vs. Carolina	Az-Zahir Hakim (8-147) and Torry Holt	(4-130) 7 110
Nov. 10, 2002 vs. San Diego Sept. 7, 2003 at New York Giants	Isaac Bruce (10-163) and Torrý Holt Isaac Bruce (8-120), and Torry Holt	(/- 0) /7_111
Sept. 19, 2004 at Atlanta	Torry Holt (9-121) and Isaac Bruce	\5-102\
Oct. 1, 2006 vs. Detroit	Isaac Bruce (7-100) and Torry Holt	
Dec. 24, 2006 vs. Washington	_ Isaac Bruce (9-148) and Steven Jackson	(6-102)
Sept. 21, 2017 at San Francisco	Robert Woods (6-108) and Sammy Watkins	(6-106)
Sept. 27, 2018 vs. Minnesota Sept. 22, 2019 at Cleveland	Cooper Kupp (9-162), Brandin Cooks (7-116) and Robert Woods Cooper Kupp (11-102) and Brandin Cooks	(5-101) (8-112)
Sept. 29, 2019 vs. Tampa Bay	Robert Woods (13-164) and Cooper Kupp	\ <u>9-121</u>
Oct. 3, 2019 at Seattle	Gerald Everett (7-137) and Cooper Kupp	(9-117)
Dec. 1, 2019 at Arizona	Robert Woods (13-172) and Tyler Higbee	(7-107)
	CAREER 100 DI LIC VARR RECEIVING CAMES	

()	GAMES WITH 300-YARD PASSER, 100	-YARD RECEIVER(S), 100-YA	RD RUSHER
Game/Date	300-Yard Passer	100-Yard Receiver(s)	100-Yard Rusher
vs. SF, 10/23/83	QB V. Ferragamo (26-35, 327 yds, 5 TD, 2 Int.		RB E. Dickerson (25-144)
at Det, 12/6/87	QB J. Everett (20-26, 324 yds, 2 TD, 2 Int.)	WR H. Ellard (7-171, 1 TD)	RB C. White (29-102, 1 TD)
at Den, 11/27/88	QB J. Everett (25-47, 365 yds, 2 TD, 1 Int.)	WR H. Ellard (11-167, 2 TD)	RB G. Bell (22-112, 1 TD)
vs. Atl, 10/21/90	QB J. Everett (24-38, 302 yds, 3 TD)	WR H. Ellard (6-109, 1 TD)	RB C. Gary (19-102, 2 TD)
at Atl, 12/1596	QB T. Banks (11-16, 304 yds, 3 TD, 1 Int.)	WR E. Kennison (5-226, 3 TD)	RB L. Phillips (22-122, 1 TD)
at Car, 12/5/99	QB K. Warner (22-31, 351 yds, 3 TD, 2 Int.)	WR A. Hakim (4-122, 2 TD) WR I. Bruce (6-111)	RB M. Faulk (22-118)
at NO, 12/12/99	QB K. Warner (21-31, 346 yds, 2 TD, 1 Int.)	WR T. Holt (6-112)	RB M. Faulk (29-154, 1 TD)
•	, , , , , , , , , , , , , , , , , , ,	WR I. Bruce (4-102)	, ,
vs. SF, 9/17/00	QB K. Warner (23-34, 394 yds, 2 TD, 2 Int.)	WR I. Bruce (8-188, 1 TD)	RB M. Faulk (25-134, 3 TD);
vs. SD, 10/1/00	QB K. Warner (30-24, 390, 4 TD)	WR I. Bruce (9-167, 2 TD)	RB J. Watson (14-102, 1 TD)
		RB M. Faulk (6-116, 2 TD)	
vs. Min, 12/10/00	QB K. Warner (27-32, 346 yds)	WR A. Hakim (5-104) WR T. Holt (9-172)	RB M. Faulk (25-135, 4 TD)
at SF, 9/23/01	QB K. Warner (24-35, 321 yds, 3 TD, 1 Int.)	WR I. Bruce (8-144, 1 TD)	RB M. Faulk (18-105)
vs. Ind, 12/30/01	QB K. Warner (23-20, 359 yds, 3 TD, 1 Int.)	WR T. Holt (7-203, 2 TD)	RB M. Faulk (25-118, 3 TD)
at Ari, 11/23/03	QB M. Bulger (28-44, 329 yds, 1 TD, 4 Int.)	WR T. Holt (9-145)	RB M. Faulk (24-100, 1 TD)
at Hou, 11/27/05	QB R. Fitzpatrick (19-30, 310 yards, 1 TD, 3 Int.)		RB M. Faulk (24-100, 1 TD)
vs. Was, 12/24/06	G QB M. Bulger (28-38), 388 yards, 4 TD, 0 Int.)	WR I. Bruce (9-148, 1 TD)	RB S. Jackson (33-150, 1 TD)
-4 T 40/04/47	OD 1 0-ff (00 00 004 4 TD)	RB S. Jackson (6-102, 1 TD)	DD T (0
	QB J. Goff (22-38, 301 yards, 4 TD)	RB T. Gurley II (10-158, 2 TD)	RB T. Gurley II (22-118)
	QB J. Goff (29-36, 354 yards, 3 TD) QB J. Goff (28-39, 318 yards, 2 TD)	WR R. Woods (10-104, 2 TD) WR B. Cooks (10-100)	RB T. Gurley II (23-105) RB T. Gurley II (16-120)

(S)	LARGEST I	MARGIN OF VICTORY
<u>Points</u>	Score	Opponent/Date
59 points	(59-0)	vs. Atlanta, Dec. 4, 1976
52 points	(52-0)	vs. Oakland, Nov. 30, 2014
49 points	(56-7)	vs. San Francisco, Nov. 9, 1958
48 points	(48-0)	at Baltimore, Sept. 26, 1954
43 points	(70-27)	vs. Baltimore, Oct. 22, 1950
	(45-21)	vs. Baltimore, Dec. 5, 1953
	(59-16)	vs. Atlanta, Nov. 10, 1996
41 points	(65-24)	vs. Detroit, Oct. 29, 1950
	(55-14)	vs. New York Giants, Nov. 13, 1966
40 points	(54-14)	at New York Yanks, Sept. 28, 1951
39 points	(42-3)	at Philadelphia, Nov. 3, 1975
	(45-6)	vs. Seattle, Oct. 31, 1976
37 points	(46-9)	vs. Indianapolis, Sept. 10, 2017

*	LARGEST	MARGIN OF DEFEAT
<u>Points</u>	Score	Opponent/Date
48 points	(48-0)	at San Francisco, Dec. 27, 1987
44 points	(47-3)	at New York Jets, Nov. 9, 2008
47 points	(47-0)	at Chicago Bears, Nov. 29, 1942
40 points	(47-7)	at Tennessee, Dec. 13, 2009
39 points	(49-10)	at Kansas City, Dec. 8, 2002
	(45-6)	vs. Baltimore, Nov. 25, 2019
38 points	(52-14)	vs. Chicago Bears, Oct. 13, 1963
	(44-6)	at Detroit, Oct. 10, 2010
	(45-7)	vs. New England, Oct. 28, 2012
	(44-6)	vs. Arizona Cardinals, Jan. 1, 2017
36 points	(56-20)	at Philadelphia, Oct. 8, 1950
	(42-6)	at Pittsburgh, Nov. 3, 1996
	(42-6)	vs. Indianapolis, Oct. 25, 2009
35 points	(35-0)	at San Francisco, Oct. 4, 2009
	(38-3)	at Philadelphia, Sept. 7, 2008
	(35-0)	at San Francisco, Oct. 8, 1961
	(56-21)	at Baltimore, Nov. 25, 1956
	(42-7)	vs. Green Bay, Nov. 12, 1944
ı	(49-14)	at New York, Nov. 16, 1941

LOS ANGELES RAMS 2019 GAME SUMMARIES



LOS ANGELES 30, CAROLINA 27

September 8, 2019 - Bank of America Stadium - Charlotte, N.C.





Weather: 87 degrees, sunny - Attendance 72,005 - Time 3:12

5)

The Rams came away with the victory on the road in Week 1, defeating the Carolina Panthers, 30-27. In the first guarter, Rams LB Cory Littleton forced his second career fumble and recovered the ball, ending Carolina's opening series. The play marked the four-year pro's first career fumble recovery. With 43 seconds left in the first quarter, Panthers K Joey Slye missed a 49-yard field goal attempt, leaving the score at 0-0 going into the second quarter. The Rams started the second quarter with a 49-yard field goal by K Greg Zuerlein. Looking to get points on the board, Panthers QB Cam Newton threw a backwards pass that was dropped and then recovered by Rams LB Samson Ebukam at the Panthers' 15 yard-line. Quick to capitalize, Rams RB Malcolm Brown ran for his first touchdown of the season, making the score 10-0. Zeurlein converted a 56-yard attempt with a little over a minute left in the second quarter bringing the score to 13-0. The Panthers had the ball at the end of the second quarter and Slye responded with a 46-yard field goal to put the Panthers on the board, making the score of 13-3. On the first drive of the second half, Zuerlein kicked a 27-yard field goal to increase the LA's lead to 16-3. On the ensuing drive, Panthers RB Christian McCaffrey took a shotgun snap in wildcat formation, faked to Newton and ran in his first touchdown of the season. In response, Brown carried the Rams down the field, eventually finding the endzone on a 1-yard rush for his second touchdown of the day and the first multi-touchdown game of his career. Toward the end the third quarter, Slye made a 52-yard field goal, making the score 23-13. At the beginning of the fourth quarter, Panthers LB Jermaine Carter Jr. blocked a Rams punt that was recovered by Carolina RB Reggie Bonnafon. The blocked punt set up McCaffrey's second touchdown of the day, making the score 23-20. On LA's following drive, Panthers CB James Bradberry picked off Rams QB Jared Goff. It was Goff's first interception in a season opener. The following possession, Goff responded with a 5-yard touchdown pass to TE Tyler Higbee, extending the Rams' lead to 30-20. With less than six minutes left in the game, Littleton picked off Newton's pass, the linebacker's fifth interception of his career. With time winding down, Panthers FB Alex Armah rushed for a 1-yard touchdown to make the score 30-27. The Rams would hold on, picking up their third Week 1 victory under Head Coach Sean McVay. The Rams' defense tallied 3.0 sacks on the day, with OLB Dante Fowler Jr. leading the way with 2.0. It was Fowler's first multi-sack game since 2017. LB Clay Matthews also added his first sack as a member of the Rams.

(1)					STARTIN	TING LINEUPS							
		LOS AN	GELES RA	MS		CAROLINA PANTHERS							
WR	18	C. Kupp	DE	90	M. Brockers	WR	12	D. Moore	DE	93	G. McCoy		
TE	89	T. Higbee	DT	69	S. Joseph	LT	60	D. Williams	DE	56	J. Carter		
LT	77	A. Whitworth	DT	99	A. Donald	LG	73	G. Van Roten	DE	99	K. Short		
LG	70	J. Noteboom	WILL	56	D. Fowler	С	61	M. Paradis	OLB	97	M. Addison		
С	55	Br. Allen	OLB	52	C. Matthews	RG	70	T. Turner	ILB	54	S. Thompson		
RG	66	A. Blythe	ILB	58	C. Littleton	RT	72	T. Moton	ILB	59	L. Kuechly		
RT	79	R. Havenstein	ILB	54	B. Hager	TE	88	G. Olsen	OLB	53	B. Burns		
WR	12	B. Cooks	LCB	22	M. Peters	WR	10	C. Samuel	CB	26	D. Jackson		
WR	17	R. Woods	RCB	21	A. Talib	QB	1	C. Newton	CB	24	J. Bradberry		
QB	16	J. Goff	SS	43	J. Johnson III	TE	82	C. Manhertz	SS	25	E. Reid		
RB	30	T. Gurley II	FS	32	E. Weddle	RB	22	C. McCaffrey	FS	33	T. Boston		

LOS ANGELES SUBSTITUTIONS: K 4 G.Zuerlein, P 6 J.Hekker, WR 19 J.Natson, CB 20 T.Hill, CB 23 N.Robey, S 24 T.Rapp, S 26 M.Christian, RB 27 D.Henderson, DB 31 D.Williams, S 33 N.Scott, RB 34 M.Brown, LS 44 J.McQuaide, LB 48 T.Howard, OLB 50 S.Ebukam, LB 51 T.Reeder, LB 57 N.Patrick, OL 64 J.Demby, T 73 D.Edwards, TE 81 G.Everett, WR 83 J.Reynolds, WR 88 M.Thomas, DT 92 T.Smart, DE 97 M.Fox

LOS ANGELES INACTIVES: WR 14 N.Webster, CB 25 D.Long, OLB 45 O.Okoronkwo, C 65 C.Shelton, T 71 B.Evans, TE 82 J.Mundt, DT 91 G.Gaines LOS ANGELES DID NOT PLAY: QB 5 B.Bortles

(1)						SCO	RING S	UMMARY		(1)
			1	2	3	4	OT	TOTAL		FIELD GOALS
VISITOR	Los Ang	geles Ram	s 0	13	10	7	-	30		(49), (56), (27), 41WL
HOME	Carolina	Panthers	0	3	10	14	-	27		53 WR, (46), (52)
		Clock								
TEAM	Qtr	Time	Play (Extra	a Point)	(Drive In	fo)			Visitor	Home
Rams	2	13:43	G.Zuerlein						3	0
Rams	2	12:44	M.Brown 5	yd. run	G.Zuerle	in kick) (2-10, 0:2	3)	10	0
Rams	2	1:02	G.Zuerlein	56 yd. F	ield Goal	(9-33, 3)	:54)	,	13	0
Panthers	2	0:00	J.Slye 46 y	∕d. Éield	Goal (8-4	7, 1:02)	,		13	3
Rams	3	11:53	G.Zuerlein	27 yd. F	ield Goal	(7-66, 3)	:07)		16	3
Panthers	3	8:28	C.McCaffre					5)	16	10
Rams	3	2:51	M.Brown 1	yd. run	G.Żuerle	in kick) (13-75, 5:	37)	23	10
Panthers	3	0:11	J.Slye 52 y	∕d. Field	Goal (8-3	6, 2:4Ó)`	,	,	23	13
Panthers	4	13:10	C.McCaffre				2-5. 0:28)		23	20
Rams	4	6:37	T.Hiabee 5	vd. pas	s from J.(Goff (G.Ż	uerlein k	ick) (7-57, 3:54)	30	20
Panthers	4	1:58	A.Armah 1	yd. run	J.Slye ki	ck) (9-69	, 2:08)	- / (, /	30	27

()					FINA	AL TEAN	M STATISTICS						
TOTAL FIRST DO By Rushing By Passing By Penalty THIRD DOWN EF FOURTH DOWN IT TOTAL NET YARI TOTAL Offensive F Average gain per NET YARDS RUS Total Rushing Pla Average gain per Tackles for a loss NET YARDS PAS: Times trong - y Gross yards pass PASS ATTEMPTS Avg gain per pas KICKOFFS Numb PUNTS Number a Had Blocked	FICIENC EFFICIEDS DIS Plays r offensiv HING ays r rushing s-numbe SING rards lost sing 5-COMP- ss play ber-In En	re play play r and yards attempting to HAD INT d Zone-TBs	o pass	RAMS 22 9 12 1 9-17-53% 0-0-0% 349 72 4.8 166 32 5.2 2-6 183 1-3 186 39-23-1 4.6 7-5-4 4-34.5 1		ANTHERS 21 8 13 0 5-11-45% 0-0-0% 343 64 5.4 127 23 5.5 2-6 216 3-23 239 38-25-1 5.3 5-4-4 4-48.3 0	FGs - PATs Had Blo Net Punting Average TOTAL RETURN YA No. and Yards Pun No. and Yards Inte PENALTIES Number FUMBLES Number TOUCHDOWNS Rushing Passing EXTRA POINTS Ma Kicking Made-Atter FIELD GOALS Mad RED ZONE EFFICIE GOAL TO GO EFFIC SAFETIES FINAL SCORE TIME OF POSSESS	RDAGE t Returns off Retur reception I r and Ya and Los de-Atten npts e-Attem NCY	ns Returns rds t)	RAMS 0-0 28.5 45 2-19 0-0 1-26 5-43 1-0 3 2 1 3-3 3-3 3-4 3-3 3-4 3-3-100% 0 30 33:16	3	NTHERS
(N)					FINAL I	NDIVID	UAL STATISTI	CS					(3)
LOS ANGELES R RUSHING T. Gurley II M. Brown R. Woods J. Goff D. Henderson Total	RAMS ATT 14 11 2 4 1 32	YDS 97 53 16 0 0	AVG 6.9 4.8 8.0 0.0 0.0 5.2	LG 25 17 20 3 0	TD 0 2 0 0 0 2 7		CAROLINA PANTI RUSHING C.McCaffrey A.Armah C.Newton Total	HERS ATT 19 1 3 23	YDS 128 1 -2 127	AVG 6.7 1.0 -0.7 5.5	LG 23 1 3 23	TD 2 1 0 3	
PASSING ATT J. Goff 39 Total 39	CM 23 23	P YDS	SK/YD 1/3 1/3	TD 1	LG IN 24 1 24 1	69.0	PASSING ATT C.Newton 38 Total 38	25 25	YDS 239 239	3/23 3/23	TD 0 0	LG IN 17 1 17 1	RT. 72.1 72.1
RECEIVING R. Woods C. Kupp T. Higbee B. Cooks G. Everett T. Gurley II J. Reynolds Total	NO 8 7 4 2 1 1 0 23	YDS 70 46 20 39 7 4 0	AVG 8.8 6.6 5.0 19.5 7.0 4.0 0.0 8.1	LG 22 10 6 24 7 4 0 24	TD 0 0 1 0 0 0 0	0010	RECEIVING C.McCaffrey D.Moore G.Olsen C.Samuel J.Wright I.Thomas C.Hogan Total	NO 10 7 4 3 1 0 0 25	YDS 81 76 36 32 14 0 0	AVG 8.1 10.9 9.0 10.7 14.0 0.0 9.6	LG 17 15 14 16 14 0 0	TD 0 0 0 0 0 0	
INTERCEPTIONS C. Littleton Total	5 NO 1 1	YDS 26 26	AVG 26.0 26.0	LG 26 26	TD 0 0		INTERCEPTIONS J.Bradberry Total	NO 1 1	YDS 0 0	AVG 0.0 0.0	LG 0 0	TD 0 0	
PUNTING J. Hekker [BLOCKED] Total	NC 3 1 4	138 0	AVG 46.0 34.5	NET 28.5 0.0 28.5	TB/I20 0/0 0/0	LG 68 68	PUNTING M.Palardy Total	NO 4 4	YDS 193 193	AVG 48.3 48.3	NET 38.5 38.5	TB/I20 1/1 1/1	LG 58 58
PUNT RETURNS J. Natson [TOUCHBACK] Total	NC 2 1 2	19 0	AVG 9.5 0.0 9.5	FC 1 0 1	LG 16 0 16	TD 0 0 0	PUNT RETURNS R.McCloud [OUT OF BOUNDS Total	NO 2 1 2 2	YDS 24 0 24	AVG 12.0 0.0 12.0	FC 0 0 0	LG 13 0 13	TD 0 0 0
KICKOFF RETUR [TOUCHBACK] Total	RNS NC 4 0	0	AVG 0.0 0.0	FC 0 0	LG 0 0	TD 0 0	KICKOFF RETURI R. McCloud [OUT OF BOUNDS [TOUCHBACK] Total	2	YDS 51 0 0 51	AVG 25.5 0.0 0.0 25.5	FC 0 0 0 0	LG 26 0 26 26	TD 0 0 0 0 0
(D)			D	EFENSI	VE STA	TISTICS	(BASED ON C	AME	BOOK				(1)
PLAYER C. Littleton J. Johnson T. Rapp E. Weddle M. Christian M. Peters C. Matthews B. Hager D. Fowler N. Robey M. Brockers	T 14 11 7 6 4 4 3 3 2 2 2 2	S A 6 6 5 3 4 2 2 2 2 2 1 1 2 2 0 2 0 2 0	S-YDS 0-0 0-0 0-0 1-3 0-0 1-6 0-0 2-17 0-0 0-0	I-YDS 1-26 0-0 0-0 0-0 0-0 0-0 0-0 0-0 0-0 0-0	2 0 0 0 0 0 0 0 0	FF FR 1 1 0 0 0 0 0 0 0 0 0 0 0 0 0 0 0 0 0 0	PLAYER A. Donald S. Ebukam M. Fox A. Talib J. Hekker T. Hill M. Brown T. Reeder R. Woods A. Blythe Totals G.	1 1 1 0 0 0 0 0 0 0 0 0 0	A 0 0 0 1 0 0 0 0 0 0 0 0 2 7	S-YDS 0-0 0-0 0-0 0-0 0-0 0-0 0-0 0-0 0-0 0-	0-0 0-0 0-0 0-0 0-0 0-0 0-0 0-0 0-0 0-0	PD FF 0 0 0 1 0 0 1 0 0 0 0 0 0 0 0 0 0 0 0 0	FR 0 1 0 0 0 0 0 0 0 0 0 0 0 0 0 2

LOS ANGELES 27, NEW ORLEANS 9







Weather: 85 degrees, cloudy - Attendance 71,460 - Time 3:09

(1)

A strong second half performance by the Los Angeles Rams propelled the team to a 27-9 win over the New Orleans' Saints in the 2019 home opener. On New Orleans first drive, Saints QB Drew Brees threw a pass intended for Saints TE Jared Cook where Rams S Eric Weddle made the stop near the Rams 35-yard line. The ball popped into the air following Weddle's tackle, and Rams S John Johnson III hauled in the loose ball for the early interception. The play led to a 24-yard field goal by Rams K Greg Zuerlein that was set up by a 57-yard pass from Rams QB Jared Goff to WR Brandin Cooks. The completion was Goff's longest since Week 4 of 2018 and helped push LA to a 3-0 lead. On the Saints' second drive, Brees suffered a hand injury and was replaced by backup QB Teddy Bridgewater. Brees would not return. Bridgewater and the Saints offense finished the drive, which resulted in K Wil Lutz to tie the game at three. With 6:08 left in the second quarter, Saints DE Cameron Jordan recovered a fumble following a DE Trey Hendrickson sack and returned it for a touchdown that was called back after it was initially ruled an incomplete pass. Gaining possession at New Orleans' 13 after the overturned call, the Saints reached midfield, but failed to convert on fourth-and-1 at their own 48 as RB Alvin Kamara was tackled at the line of scrimmage. On the next drive, Rams RB Todd Gurley II ran the ball up the field and hurdled over the defender for a 20-yard gain. With seven seconds left in the opening half, Zuerlein kicked a 22-yard field goal, bringing the score to 6-3. Starting off the second half, Lutz converted on a 52-yard field goal to tie the game at 6-6. Later in the third quarter, the Rams converted in the red zone as Gurley dove for the pylon from four yards out and scored his first touchdown of the season. The touchdown gave Gurley 348 points for his career, tying him with Hall of Fame RB Eric Dickerson for 13th on the Rams All-Time Scoring List. Back-to-back sacks by Rams LB Clay Matthews and DL Michael Brockers forced the Saints to punt from deep in their own territory on the ensuing drive. A 26-yard punt return by JoJo Natson helped set up a short field for Los Angeles to work with, and L.A. capitalized with a 2-yard touchdown pass from Goff to WR Brandin Cooks and Zuerlein PAT for a 20-6 lead with 1:03 left in the third quarter. Starting off the fourth quarter, Lutz made a 42-yard field goal to try and lessen the 11-point deficit, but the Rams responded quickly. Goff connected with WR Cooper Kupp as he stiff-armed Saints CB on a 67-yard that brought LA down to the Saints 1-yard line. Jared Goff dialed up a quarterback sneak for a Rams TD to give LA a 27-9 lead. Goff eclipsed the 10,000-yard threshold and now has 10,050 yards in his career with the completion to Kupp, becoming the 14th QB since 1950 to do it in his first 40 games. Since returning to LA, The Rams have won all of their home season openers. The Rams are now 43-34 against the New Orleans Saints.

1	6	w.		١	
	V.		•	1	
		,	۲.	"	

STARTING LINEUPS



		NEW ORL	EANS SAII	NTS		LOS ANGELES RAMS							
WR	13	M. Thomas	RDE	92	M. Davenport	WR	18	C. Kupp	DE	90	M. Brockers		
LT	72	T. Armstead	NT	90	M. Brown	TE	89	T. Higbee	NT	69	S. Joseph		
LG	75	A. Peat	DT	93	D. Onyemata	LT	77	A. Whitworth	DT	99	A. Donald		
С	78	E. McCoy	LDE	94	C. Jordan	LG	70	J. Noteboom	WILL	56	D. Fowler		
RG	67	L. Warford	WILL	56	D. Davis	С	55	Br. Allen	OLB	52	C. Matthews		
RT	71	R. Ramczyk	SAM	53	A. Klein	RG	66	A. Blythe	ILB	58	C. Littleton		
TE	89	J. Hill	LCB	25	E. Apple	RT	79	R. Havenstein	ILB	54	B. Hager		
WR	19	T. Ginn	CB	26	P. Williams	WR	12	B. Cooks	LCB	22	M. Peters		
QB	9	D. Brees	SS	24	V. Bell	WR	17	R. Woods	RCB	21	A. Talib		
RB	41	A. Kamara	FS	43	M. Williams	QB	16	J. Goff	SS	43	J. Johnson		
FB	42	Z. Line	RCB	23	M. Lattimore	HB	30	T. Gurley	FS	32	E. Weddle		

LOS ANGELES SUBSTITUTIONS: K 4 G.Zuerlein, P 6 J.Hekker, WR 19 J.Natson, CB 20 T.Hill, CB 23 N.Robey, S 24 T.Rapp, S 26 M.Christian, S 33 N.Scott, RB 34 M.Brown, LS 44 J.McQuaide, LB 48 T.Howard, OLB 50 S.Ebukam, LB 51 T.Reeder, LB 57 N.Patrick, OL 64 J.Demby, T 73 D.Edwards, TE 81 G.Everett, WR 83 J.Reynolds, WR 88, M.Thomas, DT 91 G.Gaines, DT 92 T.Smart, DE 97 M.Fox

LOS ANGELES INACTIVES: WR 14 N.Webster, CB 25 D.Long, DB 31 D.Williams, OLB 45 O.Okoronkwo, C 65 C.Shelton, T 71 B.Evans, TE 82 J.Mundt LOS ANGELES DID NOT PLAY: QB 5 B.Bortles, RB 27 D.Henderson

(3)						SCO	RING S	UMMARY			()
			1	2	3	4	OT	TOTAL			FIELD GOALS
VISITOR	New O	rleans Sain	ts 0	3	3	3	-	9			(34) (52) (42)
HOME	Los Ang	geles Rams	3	3	14	7	-	27			` (24) (22)
	`	Clock									, , , ,
TEAM	Qtr	Time	Play (Extr						1	/isitor	Home
Rams	1		G.Zuerlein							0	3
Saints	2		W.Lutz 34							3	3
Rams	2	0:03	G.Zuerlein	²² yd. F	ield Goal	(7-44, 2	2:36)			3	6
Saints	3	9:49	W.Lutz 52	yd. Field	d Goal (10)-37, 4:1	6)			6	6
Rams	3	5:39	T.Gurley 4	yd. run	(G.Zuerle	in kick) ((9-75, 4:1	0)		6	13
Rams	3	1:00	B.Cooks 2	yd. pas	from J.G	Goff (G.Z	uerlein ki	ck) (5-26, 2:37)		6	20
Saints	4	10:58	W.Lutz 42	yd. Field	d Goal (9-	51, 5:02)	, ,		9	20
Rams	4	8:37	J.Goff 1 yo	ď. run (G	.Zuerlein l	kick) (4-	75, 2:21)			9	27

()		FINAL TEAM	M STATISTICS		()
TOTAL FIRST DOWNS By Rushing By Passing By Penalty THIRD DOWN EFFICIENCY FOURTH DOWN EFFICIENCY TOTAL NET YARDS Total Offensive Plays Average gain per offensive play NET YARDS RUSHING Total Rushing Plays Average gain per rushing play Tackles for a loss-number and yards NET YARDS PASSING Times thrown - yards lost attempting to part of the	SAINTS 15 2 11 2 4-13-31% 0-1-0% 244 57 4.3 57 20 2.9 2-9 187 2-16 203 35-20-1 5.1 4-4-4 5-48.8 0	RAMS 20 7 11 2 5-13-38% 0-0-0% 380 61 6.2 115 30 3.8 1-1 265 3-18 283 28-19-0 8.5 6-6-6 4-49.8 0	FGs - PATs Had Blocked Net Punting Average TOTAL RETURN YARDAGE (W/O KOR) No. and Yards Punt Returns No. and Yards Interception Returns PENALTIES Number and Yards FUMBLES Number and Lost TOUCHDOWNS Rushing Passing EXTRA POINTS Made-Attempts Kicking Made-Attempts FIELD GOALS Made-Attempts RED ZONE EFFICIENCY GOAL TO GO EFFICIENCY SAFETIES FINAL SCORE TIME OF POSSESSION	SAINTS 0-0 40.4 34 3-34 0-0 0-0 11-87 1-0 0 0 0-0 0-0 3-3 0-1-0% 0-0-0% 0 29:39	RAMS 0-0 41.3 42 2-42 0-0 1-0 8-65 1-1 3 2 1 3-3 3-3 2-2 3-6-50% 3-3-100% 0 27 30:21
6)		FINAL INDIVID	UAL STATISTICS		6)
NEW ORLEANS SAINTS	AVG	TD 0 0 0 0 0 0 0 0 0 0 0 0 0 0 0 0 0 0 0	LOS ANGELES RAMS RUSHING	AVG	TD
KICKOFF RETURNS NO YDS [TOUCHBACK] 6 0	0.0	LG TD 0 0	KICKOFF RETURNS NO YDS	AVG FC	LG TD
Total 0 0 PLAYER T S A C. Littleton 8 5 3 E. Weddle 7 5 2 N. Robey 6 4 2 J. Johnson 6 4 2 T. Rapp 6 2 4 D. Fowler 5 4 1	S-YDS I-YDS 0-0 0-0 0-0 0-0 0-0 0-0 0-0 1-0 0-0 0-0 0-0 0-0	PD FF FR 2 0 0 1 0 0 1 0 0 1 0 0 1 0 0 1 0 0 0 0 0	A. Talib 2 0 2 A. Donald 1 1 0 S. Joseph 1 1 0 S. Ebukam 1 1 0 T. Smart 1 0 1 M. Peters 0 0 0	S-YDS I-YDS 0-0 0-0 0-0 0-0 0-0 0-0 0-0 0-0 0-0 0-0 0-0 0-0	PD FF FR 0 0 0 0 0 0 0 0 0 0 0 0 0 0 0 0 0 0 1 0 0 0
B. Hager 4 3 1 C. Matthews 3 3 0 M. Brockers 3 1 2	0-0 0-0 1-5 0-0 1-11 0-0	0 0 0 0 1 0 0 0 0	N. Scott 0 0 0 T. Howard 0 0 0 Totals 54 34 20	0-0 0-0 0-0 0-0 2-16 1-0	0 0 0 0 0 0 7 1 0
Diodolo 0 1 Z		0 0 0	.5.2.5	_ 10 1-0	

LOS ANGELES 20, CLEVELAND 13 September 22, 2019 - First Energy Stadium - Cleveland, Ohio



Weather: 83 degrees, mostly clear - Attendance 67,895 - Time 3:04



The Los Angeles Rams continued their unbeaten streak when they defeated the Cleveland Browns, 20-13. After a slow start, the Rams got on the board with a 51-yard, 11-play scoring drive finished off by a 53-yard field goal by Rams K Greg Zuerlein for an early 3-0 lead with 4:06 left in the first quarter. The Browns responded with a drive that ended with a 23-yard field goal by Browns K Austin Seibert to tie it 3-3 with 11:41 left in the second quarter. On LA's ensuing possession, a 38-yard punt from Rams P Johnny Hekker pinned Cleveland on its own 6-yard line, and the Browns went three-and-out unable to escape from deep into their own territory. It was an early win for the Rams defense as they stopped the Browns at the L.A. 5-yard line as they were forced to punt. A 48-yard missed field goal attempt by Zuerlein set up the Browns at midfield late in the second quarter, but they were unable to capitalize because of a false start penalty and a timely pass breakup by Rams CB Nickell Robey-Coleman. With 18 seconds left in the first half, Browns DE Myles Garrett managed to strip the ball loose from Rams QB Jared Goff. The fumble was picked up on the run by Browns LB Joe Schobert, who returned it to the L.A. 17-yard line. While Cleveland couldn't find the endzone, the takeaway was enough to set up a 35-yard field goal by Seibert with four seconds left and a 6-3 halftime lead. It was the first time since Week 16 of 2018 that Los Angeles trailed in a game. Los Angeles opened the second half with a statement drive, finished off by an 11-yard touchdown pass from to Rams WR Cooper Kupp. It was Kupp's first touchdown since coming back from injury. Browns RB Nick Chubb showed up for the Browns, accounting for 65 of the Browns' 75 yards on the next drive. This ended with a 2-yard touchdown pass from Browns QB Baker Mayfield to TE Demetrius Harris for a 13-10 Cleveland lead with 4:40 left in the third quarter. Looking to regain the lead, Goff was intercepted by Browns DB T.J. Carrie at the Cleveland 49-yard line. The Rams defense forced Cleveland to punt with 2:05 left in the third quarter. Starting off the fourth quarter, Rams WR Robert Woods recorded a 17-yard carry on a double reverse that set up the Rams' second touchdown of the night in which Kupp darted across the goal line for a wide-open touchdown to give the Rams a lead of 17-13. This was Kupp's second career multi-touchdown game and he finished the night with career high 11 receptions, besting his previous single-game high of nine catches. With 9:19 left in the game, the Browns faced a fourth-and-9 from the Rams 40-yard line. Rams S Eric Weddle stopped Chubb on a 2-yard carry, giving the Rams possession. Assisted by a 15-yard unnecessary roughness penalty against Cleveland S Jermaine Whitehead, LA capitalized on the field position with a 37-yard field goal by Zuerlein to extend their lead to 20-13 with 6:40 left in regulation. A 13-yard penalty on the ensuing kickoff return by the Browns took them to the 20, but an illegal block in the back call forced them to start that drive from their own 10. Rams DT Aaron Donald got his first sack of the season on the series' first snap, resulting in a 7-yard loss. Rams LB Clay Matthews came in strong as he forced a fourth down with his third sack of the night, this was his first multi-sack game of his career since 2017. Looking deep left for Woods on the ensuing drive, Goff was intercepted by Burris. Cleveland got all the way down to the Los Angeles 4-yard line with 33 seconds left when Rams S John Johnson III stepped in front of a Mayfield's pass intended for Browns WR Damion Ratley to clinch the victory for L.A. The interception in the endzone secured a 20-13 Rams win over the Browns. The Rams have now defeated Cleveland in three consecutive meetings, giving the Rams a 13-11 edge in their all-time series. Los Angeles remains a perfect 9-0 in regular season games against AFC opponents under Head Coach Sean McVay. Since McVay took over as head coach, the Rams have generated a 15-3 record in regular season games on the road.

STARTING LINEUPS



		LOS AN	GELES RAI	MS		CLEVELAND BROWNS							
WR	18	C. Kupp	DE	90	M. Brockers	WR	80	J. Landry	DE	95	M. Garrett		
TE	81	G. Everett	NT	69	S. Joseph	LT	78	G. Robinson	DT	65	L. Ogunjobi		
LT	77	A. Whitworth	DT	99	A. Donald	LG	75	J. Bitonio	DT	98	S. Richardson		
LG	70	J. Noteboom	WILL	56	D. Fowler	С	64	J. Tretter	DE	54	O. Vernon		
С	55	Br. Allen	OLB	52	C. Matthews	RG	72	E. Kush	MIKE	53	J. Schobert		
RG	64	J. Demby	ILB	58	C. Littleton	RT	67	J. McCray	WILL	51	M. Wilson		
RT	79	R. Havenstein	ILB	54	B. Hager	TE	86	P. Brown	CB	38	T. Carrie		
WR	12	B. Cooks	LCB	22	M. Peters	WR	13	O. Beckham	CB	39	T. Mitchell		
WR	17	R. Woods	RCB	21	A. Talib	QB	6	B. Mayfield	S	35	J. Whitehead		
QB	16	J. Goff	SS	43	J. Johnson	RB	24	N. Chubb	S	22	E. Murray		
HB	30	T. Gurley II	FS	32	E. Weddle	TE	88	D. Harris	DB	31	J. Burris		

LOS ANGELES SUBSTITUTIONS: K 4 G.Zuerlein, P 6 J.Hekker, WR 19 J.Natson, CB 20 T.Hill, CB 23 N.Robey, S 24 T.Rapp, S 26 M.Christian, DB 31 D.Williams, S 33 N.Scott, RB 34 M.Brown, LS 44 J.McQuaide, LB 48 T.Howard, OLB 50 S.Ebukam, LB 51 T.Reeder, LB 57 N.Patrick, C 65 C.Shelton, T 73 D.Edwards, TE 82 J.Mundt, WR 83 J.Reynolds, WR 88 M.Thomas, DT 92 T.Smart, DE 97 M.Fox

LOS ANGELES INACTIVES: WR 14 N.Webster, CB 25 D.Long, OLB 45 O.Okoronkwo, OL 66 A.Blythe, T 71 B.Evans, TE 89 T.Higbee, DT 91 G.Gaines LOS ANGELES DID NOT PLAY: QB 5 B.Bortles, RB 27 D.Henderson

(5)						SCOF	RING S	UMMARY			()
VISITOR HOME		geles Ram nd Browns Clock		2 0 6	3 7 7	4 10 0	OT - -	TOTAL 20 13			FIELD GOALS (53) 48WR (37) (23) (35)
TEAM	Qtr	Time	Play (Extr	a Point	(Drive li	nfo)				Visitor	Home
Rams	1	4:06	G.Zuerlein				4:58)			3	0
Browns	2	11:41	A.Seibert 2							3	3
Browns	2	0:00	A.Seibert 3	35 ýd. Fi	ield Goal	(4-0, 0.18)	s) ´			3	6
Rams	3	10:40	C.Kupp 11	yď. pas	s from J.	Ġoff (G.Zı	úerlein k	ick) (10-75, 4:20))	10	6
Browns	3	4:37						t kíck) (11-75, 6:í		10	13
Rams	4	12:48	C.Kupp 6	ýd. pass	from J.G	off (G.Zue	erlein kid	k) (8-72, 4:12)	,	17	13
Rams	4	6:37	G.Zuerlein	[°] 37 yd. I	Field Goa	ıl (9-43, 2:	37)	, , , ,		20	13

()					FIN	AL TEA	M STATISTIC	CS						(1)
By Rushing By Passing By Penalty THIRD DOWN EFF FOURTH DOWN EIT TOTAL NET YARDS Total Offensive Pla Average gain per of NET YARDS RUSH Total Rushing Play Average gain per of Tackles for a loss- NET YARDS PASSI Times thrown - yar Gross yards passi PASS ATTEMPTS-6 Avg gain per pass KICKOFFS Numbe	By Passing 16 By Penalty 1 ITHIRD DOWN EFFICIENCY 6-14-43 FOURTH DOWN EFFICIENCY 0-0-0% FOTAL NET YARDS 345 Total Offensive Plays 64 Average gain per offensive play 5.4 NET YARDS RUSHING 90 Total Rushing Plays 24 Average gain per rushing play 3.8 Tackles for a loss-number and yards 2-6 NET YARDS PASSING 255 Times thrown - yards lost attempting to pass Gross yards passing 269 PASS ATTEMPTS-COMP-HAD INT 38-24-2 Avg gain per pass play 6.4 KICKOFFS Number In End Zone-TBs 5-4-4 PUNTS Number and Average 2-39.5 Had Blocked 0					BROWNS 18 4 11 3 6-16-38% 0-2-0% 270 63 4.3 95 24 4.0 1-2 175 3-20 195 36-18-1 4.5 3-3-3 6-40.0 0	FGs - PATs Had Net Punting Aver TOTAL RETURN No. and Yards No. and Yards No. and Yards PENALTIES Nur TOUCHDOWNS Rushing Passing EXTRA POINTS Kicking Made-A FIELD GOALS I RED ZONE EFF GOAL TO GO E SAFETIES FINAL SCORE TIME OF POSSI	Made-Attem ICIENCY FFICIENCY	s rns Returns ards st mpts		RAMS 0-0 39.5 0 2-0 0-0 1-0 7-50 1-1 2 0 2 2-2 2-2 2-3 2-3-67% 2-2-100% 0 28:23		1	ROWNS 0-0 40.0 15 0-0 1-12 2-15 8-60 1-0 1 1-1 1-1 2-2 2-4-25% 0 13 31:37
()					FINAL	INDIVID	UAL STATIS	TICS						(J)
T. Gurley II R. Woods J. Goff B. Cooks M. Brown Total PASSING ATT J. Goff 38 Total 38 RECEIVING C. Kupp B. Cooks R. Woods G. Everett	AMS ATT 14 2 4 1 3 24 24 24 24 NO 12 12 12 8 2 2	269 269 YDS 102 112 40 15	AVG 3.1 9.0 3.5 8.0 2.3 3.8 SK/YD 2/14 2/14 AVG 9.3 14.0 13.3 7.5	LG 9 17 8 8 4 17 TD 2 2 LG 22 23 18 11	TD 2 0 0 0 0	N RT. 2 79.8 2 79.8	CLEVELAND I RUSHING N. Chubb B. Mayfield Total PASSING AT B. Mayfield 36 Total 36 RECEIVING O. Beckham N. Chubb J. Landry D. Ratley R. Seals-Jones D. Harris Total	ATT 23 1 24	YDS 96 -1 95 P YDS 195 195 YDS 56 35 62 26 14 2 195	AVG 4.2 -1.0 4.0 SK/YD 3/20 3/20 AVG 9.3 8.8 20.7 8.7 14.0 2.0 10.8	LG 13 -1 13 TD 1 1 LG 19 30 27 16 14 2 30	TD 0 0 0 0 C C C C C C C C C C C C C C C	IN 1 1	RT. 64.0 64.0
J. Reynolds M. Brown T. Gurley II Total	1 1 38	0 0 0 269	0.0 0.0 0.0 11.2	0 0 0 23	0 0 0 2		INTERCEPTIO J. Burris T. Carrie Total	NS NO 1 1 2	YDS 15 0 15	AVG 15.0 0.0 7.5	LG 15 0 15	TD 0 0		
INTERCEPTIONS J. Johnson Total	NO 1 1	YDS 0 0	AVG 0.0 0.0	LG 0 0	TD 0 0		PUNTING J. Gillan	NO 6 6		AVG 40.0 40.0	NET 40.0 40.0	TB/I2 0/3 0/3	0	LG 55 55
PUNTING J. Hekker Total	NO 2 2	YDS 79 79	AVG 39.5 39.5	NET 39.5 39.5	TB/I20 0/1 0/1	LG 41 41	Total PUNT RETURI J. Landry [DOWNED]			AVG 0.0 0.0	FC 1 0	LG 0 0		TD 0
PUNT RETURNS J. Natson [DOWNED] [OUT OF BOUNDS Total	NO 2 1 2 2 2	YDS 0 0 0 0	AVG 0.0 0.0 0.0 0.0	FC 1 0 0 1	LG 0 0 0 0	TD 0 0 0 0 0	Total KICKOFF RET D. Ratley [TOUCHBACK]	0 URNS NO	Ö	0.0 AVG 12.0 0.0 12.0	1 FC 0 0	0 LG 12 0 12		0 TD 0 0
KICKOFF RETURN [TOUCHBACK] Total	NS NO 3 0	YDS 0 0	AVG 0.0 0.0	FC 0 0	LG 0 0	TD 0 0	Total	,	12	12.0	v	12		v
()			D	EFENSI	VE ST	ATISTIC:	S (BASED OI	N GAMI	EBOOK)					()
PLAYER J. Johnson M. Brockers E. Weddle A. Talib A. Donald C. Littleton C. Matthews M. Peters D. Fowler S. Ebukam T. Rapp	9 6 5 4 4 3 3 3 3	\$ A 2 7 4 2 3 3 4 1 3 1 3 1 3 0 3 0 2 1 2 1 1 2	S-YDS 0-0 0-0 0-0 1-7 0-0 2-13 0-0 0-0 0-0	1-YDS 1-0 0-0 0-0 0-0 0-0 0-0 0-0 0-0 0-0 0-0	PD 1 0 0 0 0 2 1 0 1 1 1 1	FF FR 0 0 0 0 0 0 0 0 0 0 0 0 0 0 0 0 0	PLAYER T. Smart N. Robey S. Joseph B. Hager M. Fox D. Williams T. Gurley II B. Cooks C. Kupp Totals	T S 3 1 1 1 1 1 1 1 1 1 1 1 1 1 1 1 1 1 1	2 0 1 1 1 0 0 0	S-YDS 0-0 0-0 0-0 0-0 0-0 0-0 0-0 0-0 0-0 0-	I-YDS 0-0 0-0 0-0 0-0 0-0 0-0 0-0 0-0 1-0	PD 0 1 0 0 0 0 0 0 0 0 8	FF 0 0 0 0 0 0 0 1	FR 0 0 0 0 0 0 0 0 0 0 0 0 0 0 0 0 0 0 0



TAMPA BAY 55, LOS ANGELES 40





(5) Weather: 74 degrees, mostly sunny - Attendance 68,117 - Time 3:39

The Tampa Bay Buccaneers came away with the victory on Sunday, giving the Los Angeles Rams their first loss of the season with a score of 55-40. The Rams won the toss and deferred to the second half, but the opening kickoff went out of bounds. The ensuing penalty set up Tampa Bay at their own John and the were able to capitalize on the condensed field position with a 3-yard touchdown run by Buccaneers RB Peyton Barber for an early 7-0 lead. On the Rams next defensive drive and 3:33 left in the first quarter, Rams BD. Sebastian Joseph-Day made a diving sack on Buccaneers OB Jameis Winston, picking up its first sack of his career. Less than one minute after, Rams LB Clay Matthews sacked Winston at LA.'s 46-yard line for -6 yards. Matthews reached the 600-tackle plateau, becoming the 25th active player in the NFL to accomplish the feat. Matthews joined S Eric Weddle as the only active Rams to record 600 tackles in their career. On the first drive of the second quarter, Goff got hit by Buccaneers S Jordan Whitehead. Whitehead S return, plus a 15-yard touchdown on the ensuing drive — set up in part by Buccaneers S Jordan Whitehead. Whitehead S return, plus a 15-yard touchdown on the ensuing drive — set up in part by a 30-yard catch-and-run by Godwin. The Bucs collected their second quarter, as OB Jameis Winston found WR Chris Godwin for a 3-yard touchdown on the ensuing drive — set up in part by a 30-yard catch-and-run by Godwin. The Bucs collected their second data account account account of the second quarter, cutting its deficite drive in the first half. Los Angeles responded with an 8-play, 75-yard drive that ended with Rams RB Todd Gurley II buildozing through Buccaneers of Endeds for a 13-yard touchdown un with 5:34 left in the second quarter, cutting its deficite to 21-7. A fair catch interference penalty on Tamppa ay's ensuing punt, but Rams at midfield. Goff was quick to respond by with a 37-yard completion to Woods on the first play of the drive. With the eatch, Woods passed former WR Del Shofner (No. 20,

CTARTING LINEURG	
STARTING LINEUPS	

		TAMPA E	BAY BUCCAN	EERS		LOS ANGELES RAMS							
WR	13	M. Evans	DL	93	N. Suh	WR	18	C. Kupp	DE	90	M. Brockers		
TE	82	A. Auclair	NT	50	V. Vea	TE	89	T. Higbee	NT	69	S. Joseph		
LT	76	D. Smith	DL	92	W. Gholston	LT	77	A. Whitworth	DT	99	A. Donald		
LG	74	A. Marpet	OLB	94	C. Nassib	LG	70	J. Noteboom	WILL	56	D. Fowler		
С	66	R. Jensen	ILB	98	A. Nelson	C	55	Br. Allen	OLB	52	C. Matthews		
RG	65	А. Сарра	ILB	54	L. David	RG	66	A. Blythe	ILB	58	C. Littleton		
RT	69	D. Dotson	OLB	58	S. Barrett	RT	79	R. Havenstein	ILB	54	B. Hager		
TE	80	O. Howard	CB	33	C. Davis	WR	12	B. Cooks	LCB	22	M. Peters		
WR	12	C. Godwin	CB	28	V. Hargeaves	WR	17	R. Woods	RCB	21	A. Talib		
QB	3	J. Winston	S	34	M. Edwards	QB	16	J. Goff	SS	43	J. Johnson		
RB	25	P. Barber	S	31	J. Whitehead	HB	30	T. Gurley	FS	32	E. Weddle		

LOS ANGELES SUBSTITUTIONS: K 4 G.Zuerlein, P 6 J.Hekker, WR 19 J.Natson, CB 20 T.Hill, CB 23 N.Robey, S 24 T.Rapp, S 26 M.Christian, RB 27 D.Henderson, DB 31 D.Williams, S 33 N.Scott, RB 34 M.Brown, LS 44 J.McQuaide, LB 48 T.Howard, OLB 50 S.Ebukam, LB 51 T.Reeder, LB 57 N.Patrick, OL 64 J.Demby, T 73 D.Edwards, TE 81 G.Everett, WR 83 J.Reynolds, WR 88 M.Thomas, DT 92 T.Smart, DE 97

LOS ANGELES INACTIVES: WR 14 N.Webster, CB 25 D.Long, OLB 45 O.Okoronkwo, C 65 C.Shelton, T 71 B.Evans, TE 82 J.Mundt, DT 91 G.Gaines LOS ANGELES DID NOT PLAY: QB 5 B.Bortles

(5)						SCOF	RING S	SUMMARY			(5)
		Bay Buco geles Ran Clock	caneers 7 ns 0	2 21 17	3 3 3	4 24 20	OT - -	TOTAL 55 40			FIELD GOALS (34) (52) (42) (24) (22)
TEAM	Qtr	Time	Play (Extra	a Point)	(Drive I	nfo)				Visitor	Home
Buccanee	ers 1	10:53	P.Barber 3	yd. run (M.Gay I	kick) (8-60), 4:07)			7	0
Buccanee	ers 2	9:57						kick) (7-50, 3:2		14	0
Buccanee	ers 2	8:28						kick) (1-9, 0:07	7)	21	0
Rams	2	5:34	T.Gurley 1	3 yd. run	(G.Zuei	rlein kick)	(8-75, 2)	54)		21	7
Rams	2	2:50						kick) (4-50, 1:1	12)	21	14
Buccanee	ers 2	0:47	R.Jones 5							28	14
Rams	2	0:02	G.Zuerlein	58 yd. F	ield Goa	al (6-35, 0:	45)			28	17
Rams	3	9:03	G.Zuerlein							28	20
Buccanee	ers 3	4:33	M.Gay 58							31	20
Buccanee	ers 4	14:55						ick) (6-53, 2:5	4)	38	20 27
Rams	4	12:31	T.Gurley 5						•	38	27
Buccanee	ers 4	11:35	M.Evans 6	7 yd. pas	s from .	J.Winston	(M.Gay	kíck) (2-72, 0:	56)	45	27 34
Rams	4	9:12	C.Kupp 29	yd. pass	from J.	Goff (G.Zı	uerlein k	ick) (8-75, 2:23	3)	45	34
Rams	4	8:11	M.Peters 3	32 yď. inte	erception	n return (p	ass faile	d) Ô	•	45	40
Buccanee	ers 4	2:35	M.Gay 21					-		48	40
Buccanee	ers 4	1:06	N.Suh 37 y	d. fumbl	e return	(M.Gay ki	íck)			55	40

()	FINAL TEAM	I STATISTICS		(3)
TOTAL FIRST DOWNS By Rushing By Passing By Penalty THIRD DOWN EFFICIENCY FOURTH DOWN EFFICIENCY TOTAL NET YARDS Total Offensive Plays Average gain per offensive play NET YARDS RUSHING Total Rushing Plays Average gain per rushing play Tackles for a loss-number and yards NET YARDS PASSING Times thrown - yards lost attempting to pass Gross yards passing PASS ATTEMPTS-COMP-HAD INT Avg gain per pass play KICKOFFS Number-In End Zone-TBs PUNTS Number and Average Had Blocked	BUCCANEERS 27 36 3 3 22 27 2 6 8-13-62% 4-11-36% 0-0-0% 0-1-0% 464 518 73 81 6.4 6.4 88 28 30 11 2.9 2.5 5-8 4-7 376 490 2-9 2-27 385 517 41-28-1 68-45-3 8.7 7.0 10-10-9 8-6-5 2-44.0 0	FGs - PATs Had Blocked Net Punting Average TOTAL RETURN YARDAGE (W/O KOR) No. and Yards Punt Returns No. and Yards Kickoff Returns No. and Yards Interception Returns PENALTIES Number and Yards FUMBLES Number and Lost TOUCHDOWNS Rushing Passing Interceptions Fumbles EXTRA POINTS Made-Attempts Kicking Made-Attempts FIELD GOALS Made-Attempts RED ZONE EFFICIENCY GOAL TO GO EFFICIENCY SAFETIES FINAL SCORE TIME OF POSSESSION	BUCCANEERS 0-0 34.0 41 0-0 2-34 3-41 12-99 0-0 7 2 4 0 1 7-7 7-7 2-2 5-6-83% 3-4-75% 0 55 32:36	RAMS 0-0 41.0 32 0-0 1-22 1-32 13-106 1-1 5 2 2 1 0 4-5 4-4 2-2 3-4-75% 2-2-100% 0 40 27:24
TAMPA DAY BUGGANIFEDS	FINAL INDIVIDU	JAL STATISTICS		(3)
TAMPA BAY BUCCANEERS RUSHING ATT YDS AVG R. Jones 19 70 3.7 P. Barber 9 19 2.1 D. Ogunbowale 1 0 0.0 J. Winston 1 -1 -1.0 Total 30 88 2.9	LG TD 12 1 7 1 0 0 0 -1 0 24 2	LOS ANGELES RAMS RUSHING ATT YDS T. Gurley 5 16 M. Brown 5 14 C. Kupp 1 -2 Total 11 28	AVG LG TD 3.2 13 2 2.8 6 0 0 -2.0 -2 0 2.5 13 2	
PASSING ATT CMP YDS SK/Y J. Winston 41 28 385 2/9 Total 41 28 385 2/9	D TD LG IN RT.	PASSING ATT CMP YDS J. Goff 68 45 517 Total 68 45 517	SK/YD TD LG I 2/27 2 37 2/27 2 37	IN RT. 3 80.3 3 80.3
RECEIVING NO YDS AVG C. Godwin 12 172 14.3 M. Evans 4 89 22.3 C. Brate 3 36 12.0 O. Howard 3 33 11.0 D. Ogunbowale 3 16 5.3 B. Wilson 1 14 14.0 J. Watson 1 13 13.0 R. Jones 1 12 12.0 B. Perriman 0 0 0.0 P. Barber 0 0 0.0 S. Miller 0 0 0.0	LG TD 30 2 67 1 13 1 14 0 7 0 14 0 13 0 12 0 0 0 0 0	RECEIVING NO YDS R. Woods 13 164 C. Kupp 9 121 T. Gurley 7 54 B. Cooks 6 71 G. Everett 5 44 T. Higbee 4 41 J. Reynolds 1 22 M. Brown 0 0 Total 45 517 INTERCEPTIONS NO YDS M. Peters 1 32	AVG LG TD 12.6 37 0 13.4 29 1 7.7 12 0 11.8 23 0 8.8 15 1 10.3 13 0 22.0 22 0 0.0 0 0 11.5 37 2 AVG LG TD 32.0 32 1	
Total 40 385 13.8 INTERCEPTIONS NO YDS AVG	28 4 LG TD	M. Peters 1 32 Total 1 32 PUNTING NO YDS	32.0 32 1 32.0 32 1 AVG NET TB/I20	LG
L. David 1 26 26.0 J. Whitehead 1 11 11.0 S. Barrett 1 4 4.0 Total 3 41 13.7	26 0 11 0 4 0 26 0	J. Hekker 1 41 Total 1 41 PUNT RETURNS NO YDS	41.0 41.0 0/1 41.0 41.0 0/1 AVG FC LG	41 41 TD
PUNTING NO YDS AVG B. Pinion 2 88 44.0 Total 2 88 44.0	NET TB/l20 LG 40.4 0/3 55 40.4 0/3 55	J. Natson 0 0 [TOUCHBACK] 1 0 Total 0 0	0.0 1 0 0.0 0 0 0.0 1 0	0 0 0
PUNT RETURNS NO YDS AVG [DOWNED] 1 0 0.0 Total 0 0 0.0	FC LG TD 0 0 0 0	KICKOFF RETURNS NO YDS J. Natson 1 22 [TOUCHBACK] 9 0 Total 1 22	AVG FC LG 22.0 0 22 0.0 0 0 22.0 0 22	TD 0 0 0
KICKOFF RETURNS NO YDS AVG T. Logan 2 34 17.0 [OUT OF BOUNDS] 1 0 0.0 [TOUCHBACK] 5 0 0.0 Total 2 34 17.0	FC LG TD 0 21 0 0 0 0 0 0 0 0 0 0 21 0			
	EFENSIVE STATISTICS	(BASED ON GAMEBOOK)		(1)
PLAYER T S A S-YDS E. Weddle 15 10 5 0-0 J. Johnson 11 6 5 0-0 C. Littleton 8 3 5 1-6 C. Matthews 5 4 1 0-0 M. Brockers 4 1 3 0-0 A. Donald 4 1 3 0-0 D. Fowler 4 1 3 0-0 S. Joseph 3 3 0 1-3 N. Robey 3 3 0 0-0 A. Talib 3 2 1 0-0 T. Reeder 3 2 1 0-0	I-YDS PD FF FR 0-0 2 0 0 0-0 0 0 0 0-0 0 0 0 0-0 0 0 0 0-0 1 0 0 0-0 0 0 0 0-0 0 0 0 0-0 0 0 0 0-0 0 0 0 0-0 0 0 0 0-0 0 0 0 0-0 0 0 0 0-0 0 0 0 0-0 0 0 0	PLAYER T S A S. Ebukam 3 1 2 T. Rapp 3 1 2 B. Hager 2 0 2 M. Christian 1 1 1 M. Peters 1 0 1 T. Hill 1 0 1 T. Howard 2 0 0 A. Whitworth 1 0 1 R. Havenstein 1 0 0 R. Woods 0 0 1 Totals 78 39 38	0-0 0-0 0 0 0 0 0 0 0 0 0 0 0 0 0 0 0 0	FF FR 0 0 0 0 0 0 0 0 0 0 0 0 0 0 0 0 0

SEATTLE 30, LOS ANGELES 29October 3, 2019 - CenturyLink Field - Seattle, Washington



(0)

Weather: 57 degrees, cloudy - Attendance 68,988 - Time 3:27

5

spite a valiant late rally, the Rams fell to the Seattle Seahawks, 30-29 making their record 3-2. Rams RB Todd Gurley II recorded his second-consecutive multi-touchdown game of the season and 15th of his career, finishing with 15 ca 51 yards and two touchdowns. Rams TE Gerald Everett recorded a career-best in receiving yards with 136 yards on seven receptions. Starting in place of the LB Bryce Hager, rookie LB Troy Reeder paced the Rams' defense with a team-high of 13 total tackles. The Rams defense opened with a huge takeaway early in the start of the game, as Rams CB Nickell Robey-Coleman ripped the ball loose from Seattle WR Jaron Brown and Rams CB Marcus Peters recovered the early fumble to start them at the Seahawks 33-yard line. This was Robey-Coleman's fourth forced fumble in his career. Los Angeles was able to get on the scoreboard first with a 47-yard field goal by K Greg Zuerlein making it 3-0 with 12:29 left in the first quarter. In the McVay era, the Rams have scored the most points off takeaways with 255 points. Zuerlein added a 32-yarder with 4:59 left to extend the Rams' lead to six. The Seahawks responded with a seven-play, 75-yard drive that resulted in a 13-yard touchdown pass from QB Russell Wilson to WR Tyler Lockett for a 7-6 lead with 49 seconds left in the first quarter. With 8.08 left in the second quarter, the Seahawks were set up for another scoring drive as Wilson connected with WR D.K. Metcalf for a 40-yard touchdown pass to extend Seattle's lead. Los Angeles reached the Seahawks' 20-yard line, when the ball was fumbled and recovered by Seahawks DE Jadeveon Clowney at their own 17. With 1:38 left in the first half, Seattle K Jason Myer's 48-yard attempt went wide right, allowing Los Angeles to take over at their own 38. The Rams capitalized on an eight-play, 62-yard drive that ended with Rams QB Jared Goff firing a nine-yard touchdown pass to WR Cooper Kupp between two defenders making the score 14-13 going into halftime. Keyed by big catches from its tight ends, L.A. opened the second half retaking the lead 20-14 as Gurley found an open lane and ran the ball in for an 8-yard touchdown, marking his 50th career rushing touchdown. The Rams' defense was able to stop Seattle's offense on the following possession, which forced a punt by Michael Dickson that pinned Los Angeles at their own 1-yard line. Unable to get out of the difficult spot, the Rams were forced to punt with Johnny Hekker doing so out of his own endzone which eclipsed his 26,000 career gross punt vards. Given prime field position to work with, the Seahawks responded with Wilson finding WR David Moore from 10 yards out giving Seattle a 21-20 lead with 5:45 left in the third quarter. The Rams would counter with a 27-yard run by Rams WR Brandin Cooks and a 32-yard catch by Everett to set up a one-yard touchdown run by Gurley, giving L.A. a 26-21 lead with 3:07 left in the third quarter. After trading touchdowns, the fourth quarter began with the Rams defense holding the Seahawks to a 42-yard field goal by Myers to maintain the Rams' lead of 26-24 with 13:37 left in the game. On the ensuing drive, Goff connected with Cooks for a 29-yard gain hauled in with one hand. This a was his 100th catch as an L.A. Ram. The Rams extended their lead to 29-24 with Zuerlein's successful 36-yard attempt with 9:19 left in the game. Seattle chewed nearly six minutes off the clock on the ensuing drive, with Wilson finding RB Chris Carson from five yards out for his fourth passing touchdown of the night, allowing Seattle to regain the lead. Following the score as Wilson's pass to Metcalf fell incomplete on their 2-point conversion attempt, leaving Seattle with the 30-29 lead with 2:28 left. Facing a third-and-10 from the Rams 36-yard line, Goff's pass intended for Everett was intercepted by Seahawks S Tedric Thompson. The Rams' defense forced Seattle to punt the ball with 1:50 left in the game. The Rams set up Zuerlein with a 44-yard field goal attempt for the win on the following drive with six seconds left, but the kick was wide right giving the Rams a 3-2 record for the season. Despite the loss, the Rams' had a notable game on both offense and defense. With 395 passing yards, Goff bested former Rams QB Same Bradford for the seventh-most passing yards in team history. Goff's 300-yard performance is the 13th of his career. Goff also threw his seventh touchdown of the season to Kupp and the nine-yard touchdown was Kupp's fourth of the season. Kupp finished the night with nine catches, which passed Jared Cook and Cullen Bryant and moved him into the top-35 of L.A.'s all-time receptions leaderboard. He also tallied 117 yards on the night which was his fourth-consecutive 100-yard receiving game and the longest streak of 100-yard receiving games in his career. Defensively, LB Clay Matthews sacked Wilson to record his sixth sack of the season. Matthews has recorded at least 1.0 sacks in five consecutive games since Week 1, good for the longest streak of his career. The Rams have totaled 17.0 sacks, five forced fumbles and two interceptions against the Seahawks since Sean McVay became head coach of the Rams

(3)

STARTING LINEUPS



		LOS AN	GELES RAI	ИS		SEATTLE SEAHAWKS						
TE	81	G. Everett	DE	90	M. Brockers	TE	82	L. Wilson	DE	90	J. Clowney	
TE	89	T. Higbee	NT	69	S. Joseph	LT	76	D. Brown	DT	72	A. Woods	
LT	77	A. Whitworth	DT	99	A. Donald	LG	70	M. lupati	NT	97	P. Ford	
LG	70	J. Noteboom	DE	97	M. Fox	C	68	J. Britt	LEO	94	E. Ansah	
С	55	Br. Allen	OLB	52	C. Matthews	RG	78	D. Fluker	SLB	56	M. Kendricks	
RG	66	A. Blythe	ILB	58	C. Littleton	RT	65	G. Ifedi	MLB	54	B. Wagner	
RT	79	R. Havenstein	ILB	51	T. Reeder	TE	88	W. Dissly	WLB	50	K. Wright	
WR	12	B. Cooks	LCB	22	M. Peters	WR	16	T. Lockett	LCB	26	Sq. Griffin	
WR	17	R. Woods	RCB	21	A. Talib	QB	3	R. Wilson	RCB	21	T. Flowers	
QB	16	J. Goff	OLB	56	D. Fowler	T	74	G. Fant	SS	30	B. McDougald	
HB	30	T. Gurley	FS	32	E. Weddle	RB	32	C. Carson	FS	33	T. Thompson	

LOS ANGELES SUBSTITUTIONS: K 4 G.Zuerlein, P 6 J.Hekker, WR 18 C.Kupp, WR 19 J.Natson, CB 20 T.Hill, CB 23 N.Robey, S 26 M.Christian, RB 27 D.Henderson, DB 31 D.Williams, S 33 N.Scott, RB 34 M.Brown, S 43 J.Johnson, LS 44 J.McQuaide, LB 48 T.Howard, OLB 50 S.Ebukam, LB 57 N.Patrick, OL 64 J.Demby, T 73 D.Edwards, TE 82 J.Mundt, WR 83 J.Reynolds, WR 88 M.Thomas, DT 91 G.Gaines, DT 92 T.Smart

LOS ANGELES INACTIVES: WR 14 N.Webster, S 24 T.Rapp, CB 25 D.Long, OLB 45 O.Okoronkwo, LB 54 B.Hager, C 65 C.Shelton, T 71 B.Evans

LOS ANGELES DID NOT PLAY: QB 5 B.Bortles

(3)						SCO	RING S	UMMARY			(C)
		geles Rams Seahawks Clock		2 7 7	3 13 7	4 3 9	OT - -	TOTAL 29 30		(47	FIELD GOALS) (32) (36) 44WR 48WR (42)
TEAM	Qtr	Time	Play (Extr	a Point)	(Drive In	fo)				Visitor	Home
Rams	1	12:24	G.Zuerlein	47 yd. F	ield Goal	(4-4, 1:2	23)			3	0
Rams	1	4:55	G.Zuerlein							6	0
Seahawks	1	0:49	T.Lockett 1	13 yď. pa	ss from F	R.Wilson	(J.Myers	kick) (7-75, 4:	06)	6	7
Seahawks	2	8:08	DK.Metcal	f 40 yd. r	oass from	R.Wilso	n (J.Mye	rs kićk) (5-73, 2	2:46)	6	14
Rams	2	0:06						k) (8-62) 1:28)		13	14
Rams	3	12:07	T.Gurley 8							20	14
Seahawks	3	5:45	D.Mooré 1	0 vd. pas	s from R	.Wilson	J.Myers	kíck) (6-47, 2:5	59)	20	21
Rams	3	3:07	T.Gurley 1	vd. run	run failed	d) (5-75.	2:38)	, ,	,	26	21
Seahawks	4	13:37	J.Myers 42							26	24
Rams	4	9:19	G.Zuerlein							29	24
Seahawks	4	2:28						ed) (12-75, 6:5	1)	29	30

()	FINAL TEAM	STATISTICS		()
TOTAL FIRST DOWNS By Rushing By Passing By Penalty THIRD DOWN EFFICIENCY FOURTH DOWN EFFICIENCY TOTAL NET YARDS Total Offensive Plays Average gain per offensive play NET YARDS RUSHING Total Rushing Plays Average gain per rushing play Tackles for a loss-number and yards NET YARDS PASSING Times thrown - yards lost attempting to pass Gross yards passing PASS ATTEMPTS-COMP-HAD INT Avg gain per pass play KICKOFFS Number-In End Zone-TBs PUNTS Number and Average Had Blocked	RAMS SEAHAWKS 24 25 5 10 18 12 1 3 3-11-27% 3-10-30% 0-0-0% 1-1-100% 477 429 67 67 7.1 6.4 82 167 18 43 4.6 3.9 2-6 4-13 395 262 0-0 1-6 395 268 49-29-1 23-17-0 8.1 10.9 7-6-6 6-6-6 3-51.0 4-47.5 0 0	FGs - PATs Had Blocked Net Punting Average TOTAL RETURN YARDAGE (W/O KOR) No. and Yards Punt Returns No. and Yards Kickoff Returns No. and Yards Interception Returns PENALTIES Number and Yards FUMBLES Number and Lost TOUCHDOWNS Rushing Passing EXTRA POINTS Made-Attempts Kicking Made-Attempts FIELD GOALS Made-Attempts RED ZONE EFFICIENCY GOAL TO GO EFFICIENCY SAFETIES FINAL SCORE TIME OF POSSESSION	RAMS 0-0 51.0 16 2-16 0-0 0-0 6-45 1-1 3 2 1 2-3 2-2 3-4 3-5-60% 2-2-100% 0 29 24:42	SEAHAWKS 0-0 43.5 0 1-0 1-33 1-0 5-45 1-1 4 0 4 3-4 3-3 0-1 3-4-75% 2-2-100% 0 30 35:18
()	FINAL INDIVIDU	JAL STATISTICS		<u>എ</u>
LOS ANGELES RAMS	LG TD 12 2 27 0 3 0 1 00 27 2 TD LG IN RT. 1 32 1 83.3 1 32 1 83.3 LG TD 26 1 32 0 17 0 20 0 3 0 27 0 3 1 LG TD 20 0 3 0 29 0 12 0 32 1 LG TD 0 0 NET TB///20 LG 51.0 0/1 59 51.0 0/1 59 51.0 0/1 59 FC LG TD 0 15 0 0 0 0 FC LG TD 0 0 0 FC LG TD 0 0 0 0 0 0 0 0 0 0 0 0 0 0 0 0 0 0	SEATTLE SEAHAWKS RUSHING	AVG LG TD 4.4 14 0 4.0 12 0 3.0 8 0 7.0 7 0 -8.0 -8 0 3.9 14 0 SK/YD TD LG 1/6 4 40 1/6 4 40 AVG LG TD 20.3 38 0 12.8 17 1 22.0 40 1 18.0 21 0 15.5 30 0 10.0 10 10 5.0 5 1 15.8 40 4 AVG LG TD 0.0 0 0 0.0 0 0 AVG NET TB/I 47.5 43.5 0/2 47.5 43.5 0/2 AVG FC LG 0.0 1 0 0.0 0 0 0.0 1 0 AVG FC 0.0 1 0 0.0 0 0 0.0 1 0 AVG FC 0.0 1 0 0.0 0 0 0.0 0 0 33.0 0 33	20 LG 2 56 2 56 3 TD 0 0
(S)	DEFENSIVE STATISTICS	(BASED ON GAMEBOOK)		(3)
PLAYER T S A S-YDS T. Reeder 13 8 5 0-0 E. Weddle 7 4 3 0-0 C. Littleton 7 3 4 0-0 S. Joseph 6 3 3 0-0 M. Brockers 6 3 3 0-0 C. Matthews 5 4 1 1-6 J. Johnson 5 2 3 0-0 D. Fowler 4 2 2 0-0 M. Fox 3 3 0 0-0 A. Donald 3 2 1 0-0 M. Christian 3 2 1 0-0	I-YDS PD FF FR 0-0 0 0 0 0 0-0 0 0 0 0-0 0 0 0 0-0 0 0 0 0-0 0 0 0 0-0 0 0 0 0-0 0 0 0 0-0 0 0 0 0-0 0 0 0 0-0 0 0 0 0-0 0 0 0 0-0 0 0 0 0-0 0 0 0 0-0 0 0 0	PLAYER T S A S A. Talib 3 1 2 N. Robey 2 2 0 M. Peters 2 2 0 G. Gaines 2 2 0 S. Ebukam 1 0 1 T. Hill 1 0 1 T. Smart 1 0 1 T. Howard 0 1 0 M. Brown 0 1 0 T. Higbee 0 1 0 Totals 74 46 31	S-YDS I-YDS PD 0-0 0-0 1 0-0 0-0 0 0-0 0-0 0 0-0 0-0 0 0-0 0-0	FF FR 0 0 1 0 0 1 0 0 0 0 0 0 0 0 0 0 0 0 1 1



SAN FRANCISCO 20, LOS ANGELES 7

October 13, 2019 - Los Angeles Memorial Coliseum - Los Angeles, Calif.



Weather: 77 degrees, sunny - Attendance 75,695 - Time 3:11



Weather: 77 degrees, sunny - Attendance 75,695 - Time 3:1

On the third play of the game, Rams DT Aaron Donald flew off the edge for a third-down sack on 49ers QB Jimmy Garoppolo to force a punt that resulted in a Rams scoring drive. Upon regaining possession, Rams QB Jared Goff didn't attempt a single pass on Los Angeles' opening series, as L.A. instead ran the ball on a seven consecutive run plays. Rams RB Malcolm Brown contributed 40 yards on the ground, and his efforts ended with Rams WR Robert Woods taking a pitch on a wide receiver reverse eight yards for a touchdown to put the Rams up 7-0 with 9:17 left in the first quarter. This was Woods' second rushing touchdown of his career, first touchdown of the season and the first rushing touchdown San Francisco allowed this season. The 49ers responded from their previous 3-and-out in their first drive with a rushing touchdown of their own to even the score at seven points apiece. Three minutes into the season and the first rushing touchdown San Francisco allowed this season. The 49ers responded from their previous 3-and-out in their first drive with a rushing touchdown of their own to even the score at seven points apiece. Three minutes into the season and the 24th of his career. With the ball back in L.A.'s possession, the Rams went for it on 4th and goal from the 1-yard line to take the ensuing drive, as Brown was stopped short of the goal line with 3:14 left in the second quarter. San Francisco chewed the remaining clock to set up a 55-yard field goal by 49ers K Robbie Gould, but it fell short and Rams WR Jojo Natson nearly returned the field goal from the back of the end zone, leaving a 7-7 tie at halftime. Natson finished the day with 79 yards on kick returns making it his second-highest total of his career. Starting off the second half, the Rams lost the ball on a mishandled pitch that resulted in the 49ers recovering the fumble at the Rams 17. San Francisco capitalized with a one-yard touchdown run by Garoppolo to extend their lead to 14-7. Another long

STARTING LINEUPS



		SAN FRANC	ISCO 49I	ERS		LOS ANGELES RAMS							
WR	18	D. Pettis	LDE	97	N. Suh	WR	18	C. Kupp	DE	90	M. Brockers		
LT	67	J. Skule	LDT	93	V. Vea	TE	89	T. Higbee	NT	69	S. Joseph		
LG	75	L. Tomlinson	RDT	99	W. Gholston	LT	77	A. Whitworth	DT	99	A. Donald		
С	58	W. Richburg	RDE	91	C. Nassib	LG	70	J. Noteboom	WILL	56	D. Fowler		
RG	68	M. Person	MIKE	54	A. Nelson	С	55	Br. Allen	OLB	50	S. Ebukam		
RT	60	D. Brunskill	WILL	56	L. David	RG	66	A. Blythe	ILB	58	C. Littleton		
TE	85	G. Kittle	LCB	25	S. Barrett	RT	79	R. Havenstein	ILB	51	T. Reeder		
WR	11	M. Goodwin	RCB	41	C. Davis	WR	12	B. Cooks	LCB	22	M. Peters		
WR	82	R. Dwelley	NB	24	V. Hargeaves	WR	17	R. Woods	RCB	20	T. Hill		
RB	26	T. Coleman	FS	20	M. Edwards	QB	16	J. Goff	SS	43	J. Johnson		
QB	10	J. Garoppolo	SS	29	J. Whitehead	НВ	34	M. Brown	FS	32	E. Weddle		

LOS ANGELES SUBSTITUTIONS: K 4 G.Zuerlein, P 6 J.Hekker, WR 19 J.Natson, CB 23 N.Robey, S 24 T.Rapp, S 26 M.Christian, RB 27 D.Henderson, DB 31 D.Williams, S 33 N.Scott, RB 42 J.Kelly, LS 44 J.McQuaide, OLB 45 O.Okoronkwo, LB 48 T.Howard, LB 54 B.Hager, LB 57 N.Patrick, OL 64 J.Demby, T 73 D.Edwards, TE 81 G.Everett, TE 82 J.Mundt, WR 83 J.Reynolds, WR 88 M.Thomas, DT 91 G.Gaines, DE 97 M.Fox

LOS ANGELES INACTIVES: CB 21 A.Talib, CB 25 D.Long, RB 30 T.Gurley, LB 52 C.Matthews, C 65 C.Shelton, T 71 B.Evans, DT 92 T.Smart

LOS ANGELES DID NOT PLAY: QB 5 B.Bortles

(3)						SCO	RING S	UMMARY		()
VISITOR HOME		ancisco 49e geles Rams Clock		2 0 0	3 10 0	4 3 0	OT - -	TOTAL 20 7		FIELD GOALS 55SH (25) (34)
TEAM	Qtr		Play (Extr	a Point)	(Drive In	ıfo)			Visitor	Home
Rams	1	9:17	R.Woods 8	3 yd. run	(G.Zuerle	ein kick)	(7-56, 3:3)	36)	0	7
49ers	1	3:39	T.Colemar	n Ź yd. ru	n (R.Gou	ıld kick)	(10-75, 5:	38)	7	7
49ers	3	12:50	J.Garoppo	lo 1 yd. r	un (R.Go	ould kick)	(4-17, 2:	01)	14	7
49ers	3	4:58	R.Gould 2	5 yd. Fiel	ld Goal (′	12-50, 6:	18)	,	17	7
49ers	4	12:03	R.Gould 3	4 ýd. Fie	ld Goal (ʾ	11-43, 6:	38)		20	7

(Ω)						FIN	AL T	EAN	1 STATISTIC	S_							
TOTAL FIRST DO By Rushing By Passing By Penalty THIRD DOWN EFI FOURTH DOWN EFI FOURTH DOWN EFI TOTAL NET YARD Total Offensive P Average gain per NET YARDS RUSI Total Rushing Pla Average gain per Tackles for a loss NET YARDS PASS Times thrown - ya Gross yards pass PASS ATTEMPTS Avg gain per pas KICKOFFS Numb PUNTS Number a Had Blocked	FICIEN EFFICII DS Plays offens HING ays or rushind SING ards lossing ards lossing ards lossing ards lossing	ENCY sive playing playing and er and statted P-HAD End Zo	y yards mpting to	pass	49ERS 22 8 14 0 8-17-47% 1-1-100% 331 76 4.4 99 41 2.4 3.4 22-11 243 33-24-1 6.6 5-3-2 4-39.8 0		0-9- 0-4- 1 1 4 24-1	MS 10 9 1 0 0 0 0 0 0 0 0 0 0 0 0 0 0 0 0	FGs - PATs Had Net Punting Avera TOTAL RETURN No. and Yards F No. and Yards In PENALTIES Num FUMBLES Num TOUCHDOWNS Rushing Passing Interceptions Fumbles EXTRA POINTS Kicking Made-A FIELD GOALS M RED ZONE EFFI GOAL TO GO EF SAFETIES FINAL SCORE TIME OF POSSE	Block age YARD Yant Re Clickoff Intercej Inber a Der and Made- Made- Acle-Acle-Acle-Acle-Acle-Acle-Acle-Acle-	AGE (eturns) Returns otion R nd Yar d Lost Attempt s tttempt Y NCY	s eturns ds		49ERS 0-0 37.8 38 3-38 1-18 0-0 4-30 1-1 2 2 0 0 1 2-2 2-2 2-2 2-3 2-5-40% 0 20 38:52			RAMS 0-0 46.2 8 1-8 3-74 1-0 8-59 2-1 1 0 1 2 1-1 0-0 -2-50% -2-50% 7 21:08
(5)						FINAL	INDI	VIDU	JAL STATIS	TIC:	S						
SAN FRANCISCO RUSHING T. Coleman M. Breida R. Mostert J. Garoppolo D. Samuel Total	49ER ATT 18 13 4 5 1	Y	DS 45 36 13 4	AVG 2.5 2.8 3.3 0.8 1.0 2.4	LG 9 9 8 4 1	TD 1 0 1 1 0 2			LOS ANGELES RUSHING M. Brown D. Henderson R. Woods B. Cooks J. Goff Total		S T	YDS 40 39 16 14 0	AVG 3.6 6.5 8.0 7.0 0.0 5.0	LG 10 22 8 9 0	TD 0 0 1 0 1 1		
PASSING AT J. Garoppolo 33 Total 33	T (CMP 24 24	YDS 243 243	SK/YD 2/11 2/11	TD 0 0	45	N RT 1 80.7 1 80 .7	7	PASSING ATT J. Goff 24 Total 24		CMP 13 13	YDS 78 78	SK/YD 4/30 4/30	TD 0 0	LG 12 12	0	RT. 60.8 60.8
RECEIVING G. Kittle M. Breida D. Pettis D. Samuel T. Coleman M. Goodwin K. Bourne L. Toilolo Total INTERCEPTIONS	NO 8 4 3 3 2 2 1 1 1 24 S NO	2	DS 03 27 45 18 16 15 11 18 8 43	AVG 12.9 6.8 15.0 6.0 8.0 7.5 11.0 8.0 10.1 AVG	LG 45 17 21 14 14 11 11 8 45 LG	TD 0 0 0 0 0 0 0 0 0 0 TD			RECEIVING C. Kupp T. Higbee B. Cooks G. Everett D. Henderson R. Woods J. Reynolds Total INTERCEPTION M. Peters	1)	YDS 17 25 18 9 9 0 0 78 YDS	AVG 4.3 8.3 6.0 4.5 9.0 0.0 6.0 AVG	LG 6 9 8 12 9 0 12 LG	TD 0 0 0 0 0 0 0 0 0 0 0 0 0 0 0 0 0 0 0		
Total PUNTING		10	0 YDS	0 AVG	0 NET	0 TB/I20		LG	Total PUNTING J. Hekker	1	NO 5	0 YDS 269	0.0 AVG 53.8	0 NET 46.2	0 TB/I: 0/1		LG 61
M. Wishnowsky Total PUNT RETURNS R. James Jr. Total	N	4 4 10 3 3	159 159 YDS 38 38	39.8 39.8 AVG 12.7 12.7	37.8 37.8 FC 2 2	0/0 0/0 LG 18 18		51 51 TD 0 0	PUNT RETURN J. Natson [DOWNED] [OUT OF BOUN		5 NO 1 2 1	269 YDS 8 0 0	53.8 AVG 8.0 0.0 0.0	46.2 FC 0 0	0/1 LG 8 0 0		61 TD 0 0
KICKOFF RETUR R. James Jr. [TOUCHBACK] Total	RNS N	10 1 1 1	YDS 18 0 18	AVG 18.0 0.0 18.0	FC 0 0 0	LG 18 0 18		TD 0 0 0	Total KICKOFF RETI J. Natson [TOUCHBACK] Total	JRNS	NO 3 2 3	YDS 74 0 74	8.0 AVG 24.7 0.0 24.7	0 FC 0 0 0	LG 27 0 27		0 TD 0 0
()				DE	EFENSI	VE ST	ATIST	TICS	(BASED ON	I GA	ME	300K)					()
PLAYER C. Littleton T. Reeder E. Weddle J. Johnson A. Donald S. Joseph T. Rapp T. Hill S. Ebukam N. Robey M. Peters	T 14 10 10 9 7 6 6 5 5 4 4	\$ 9 7 4 4 5 4 4 2 4 2	A 5 3 6 5 3 1 2 1 3 0 2	S-YDS 0-0 0-0 0-0 0-0 2-11 0-0 0-0 0-0 0-0 0-0	I-YDS 0-0 0-0 0-0 0-0 0-0 0-0 0-0 0-0 0-0 1-0	PD 1 0 0 0 0 0 0 1 0 0 1	FF 0 0 0 0 0 1 0 0 0 0 0 0 0 0 0 0 0 0 0	FR 1 0 0 0 0 0 0 0 0 0 0 0 0 0 0 0 0 0 0	PLAYER M. Brockers G. Gaines N. Patrick M. Fox D. Fowler M. Christian N. Scott J. Mundt D. Henderson R. Havenstein Totals	T 4 4 1 1 1 0 0 0 0 0 0 91	\$ 1 0 1 0 0 0 1 1 0 53	A 3 4 0 1 1 0 0 0 0 0 40	S-YDS 0-0 0-0 0-0 0-0 0-0 0-0 0-0 0-0 0-0 0-	0-0 0-0 0-0 0-0 0-0 0-0 0-0 0-0 0-0 0-0	PD 0 0 0 0 0 0 0 0 0 0 0 0 0 0 0 0 0 0 0	FF 0 0 0 0 0 0 0 0 0 0 1	FR 0 0 0 0 0 0 0 0 0 1 2

LOS ANGELES 37, ATLANTA 10

October 20, 2019 - Mercedes-Benz Stadium - Atlanta, GA



Weather: 66 degrees, cloudy - Attendance 71,856 - Time 3:03

With a complete performance in all three phases, the Los Angeles Rams got back to their winning ways with a 37-10 victory over the Atlanta Falcons on Sunday at Mercedes-Benz Stadium. After trailing 3-0 early, the Rams proceeded to score 30 straight points before the Falcons would answer with a late touchdown, helping them snap out of their first-ever three-game losing streak under Head Coach Sean McVay. On the first drive of the game, the Rams' defense forced Atlanta to a field goal as Falcons K Matt Bryant made a 52-yarder to give Atlanta the first points of the contest and an early 3-0 lead. Rams responded by mounting a drive that ended in field goal distance, but Rams K Greg Zuerlein missed a 42-yard attempt wide left. Zuerlein would later make up for it with a successful 55-yard field goal to the the contest 3-3 with 1-42 left in the first quarter. This was Zuerlein's 31st career field goal of 50+ yards. With 11:22 left in the second quarter, the Rams' offense dominated up the field, which resulted in Rams RB Todd Gurter (Los Indiana) and the second quarter, the Rams' defense did not left, which resulted in Rams RB Todd Gurter (Los Indiana) and the second quarter, the Rams' defense did not left up as they forced a punt back to L.A. Zuerlein's second field goal of the day, a 25-yarder, extended the Rams' lead to 13-3 with two minutes left in the first quarter have a second parter and the second parter an

STARTING LINEUPS



		LOS ANGE	LES RAI	MS		ATLANTA FALCONS						
WR	18	C. Kupp	DE	90	M. Brockers	WR	11	J. Jones	DE	98	T. McKinley	
TE	89	T. Higbee	NT	69	S. Joseph	WR	12	M. Sanu	DT	97	G. Jarrett	
LT	77	A. Whitworth	DT	99	A. Donald	LT	70	J. Matthews	DT	96	T. Davison	
LG	73	D. Edwards	WILL	56	D. Fowler	LG	77	J. Carpenter	DE	93	A. Bailey	
С	55	Br. Allen	OLB	50	S. Ebukam	С	51	A. Mack	LB	59	D. Campbell	
RG	66	A. Blythe	ILB	58	C. Littleton	RG	68	J. Brown	LB	45	D. Jones	
RT	79	R. Havenstein	ILB	51	T. Reeder	RT	76	K. McGary	CB	26	 Oliver 	
WR	12	B. Cooks	LCB	22	T. Hill	TE	81	A. Hooper	CB	20	K. Sheffield	
WR	17	R. Woods	RCB	31	D. Williams	QB	2	M. Ryan	S	37	R. Allen	
QB	16	J. Goff	SS	24	T. Rapp	RB	24	D. Freeman	S	36	K. Ishmael	
RB	30	T. Gurley	FS	32	E. Weddle	FB	40	K. Smith	S	27	D. Kazee	

LOS ANGELES SUBSTITUTIONS: K 4 G.Zuerlein, QB 5 B.Bortles, P 6 J.Hekker, WR 19 J.Natson, DB 20 J.Ramsey, CB 23 N.Robey, CB 25 D.Long, S 26 M.Christian, RB 27 D.Henderson, S 33 N.Scott, DB 39 J.Gervase, RB 42 J.Kelly, LS 44 J.McQuaide, OLB 45 O.Okoronkwo, LB 48 T.Howard, LB 57 N.Patrick, C 65 C.Shelton, T 71 B.Evans, TE 81 G.Everett, TE 82 J.Mundt, WR 83 J.Reynolds, WR 88 M.Thomas, DT 92 T.Smart, DE 97 M.Fox LOS ANGELES INACTIVES: RB 34 M.Brown, LB 41 K.Young, LB 52 C.Matthews, LB 54 B.Hager, T 63 A.Corbett, OL 64 J.Demby, DT 91 G.Gaines LOS ANGELES DID NOT PLAY:

(3)						SCO	RING S	SUMMARY			()
		geles Ram Falcons	s 3 3	2 10 0	3 14 0	4 10 7	OT - -	TOTAL 37 10			FIELD GOALS 40LU (55) (25) (20) (52) 50WL
TEAM	Qtr	Time	Play (Extra	Clo (a Point	-	fo)				Visitor	Home
Falcons	1	11:23	M.Bryant 5				7)			0	3
Rams	1	1:42	G.Zuerlein							3	3
Rams	2	11:16						kick) (9-85, 3:44	.)	10	3
Rams	2	1:56	G.Zuerléin					, , ,	,	13	3
Rams	3	10:35						kick) (9-75, 4:25)	20	3
Rams	3	6:34	J.Goff 1 yd						,	27	3
Rams	4	5:42	G.Zuerlein							30	3
Falcons	4	2:36						ant kick) (8-75, 3	3:06)	30	10
Rams	4	0:11						uerlein kick)	,	37	10

()	F	INAL TEAM	STATISTICS		(റ
TOTAL FIRST DOWNS By Rushing By Passing By Penalty THIRD DOWN EFFICIENCY FOURTH DOWN EFFICIENCY TOTAL NET YARDS Total Offensive Plays Average gain per offensive play NET YARDS RUSHING Total Rushing Plays Average gain per rushing play Tackles for a loss-number and yards NET YARDS PASSING Times thrown - yards lost attempting to pass Gross yards passing PASS ATTEMPTS-COMP-HAD INT Avg gain per pass play KICKOFFS Number-In End Zone-TBs PUNTS Number and Average Had Blocked	RAMS 23 9 13 1 8-16-50% 1-1-100% 381 74 5.1 90 36 2.5 7-15 291 0-0 291 38-23-0 7.7 8-7-6 3-31.7 0	FALCONS 14 1 12 1 3-12-25% 0-0-0% 224 53 4.2 38 15 2.5 2-13 186 5-38 224 33-22-1 4.9 3-2-2 5-41.0 0	FGs - PATs Had Blocked Net Punting Average TOTAL RETURN YARDAGE (W/O KOR) No. and Yards Punt Returns No. and Yards Kickoff Returns No. and Yards Interception Returns PENALTIES Number and Yards FUMBLES Number and Lost TOUCHDOWNS Rushing Passing Fumbles EXTRA POINTS Made-Attempts Kicking Made-Attempts FIELD GOALS Made-Attempts RED ZONE EFFICIENCY GOAL TO GO EFFICIENCY SAFETIES FINAL SCORE TIME OF POSSESSION	RAMS 0-0 33.7 42 4-36 0-0 1-6 5-24 0-0 4 1 2 1 4-4 4-4 3-4 3-5-60% 1-3-33% 0 37 37:09	FALCONS 0-0 33.8 -6 1-6 2-65 0-0 5-48 4-2 1 0 1-1 1-1 1-1 1-2 1-1-100% 0-0-0% 0 10 22:51
	FINA	L INDIVIDU	JAL STATISTICS		()
LOS ANGELES RAMS RUSHING ATT YDS AVC T. Gurley 18 41 2.3 D. Henderson 11 31 2.8 J. Kelly 3 9 3.0 R. Woods 1 6 6.0 J. Goff 3 3 1.0 Total 36 90 2.5	3 10 0 3 9 0 0 6 0 0 2 1		ATLANTA FALCONS RUSHING ATT YDS D. Freeman 7 19 B. Hill 5 11 I. Smith 1 7 M. Ryan 1 2 M. Shaub 1 -1 Total 15 38	AVG LG 2.7 9 2.2 5 7.0 7 2.0 2 -1.0 -1 2.5 9	TD 0 0 0 0 0
J. Goff 37 22 268 0 J. Hekker 1 1 23 0	X/YD TD LG 0/0 2 33 0/0 0 23 0/0 2 33	0 99.8 0 118.8	PASSING ATT CMP YDS M. Ryan 27 16 159 M. Schaub 6 6 65 Total 33 22 224	SK/YD TD 5/38 0 0/0 1 5/38 1	LG IN RT. 39 1 60.6 19 0 151.4 19 1 83.4
RECEIVING NO YDS AV C. Kupp 6 50 8.3 R. Woods 5 80 16. B. Cooks 4 59 14. G. Everett 4 50 12. N. Scott 1 23 23. T. Gurley 1 13 13. T. Higbee 1 8 8.0 D. Henderson 1 8 8.0 J. Mundt 0 0 0.0 J. Reynolds 0 0 0 Total 23 291 12.	3 17 0 0 25 0 8 21 0 5 33 1 0 23 0 0 13 1 0 8 0 0 8 0		RECEIVING NO YDS J.Jones 6 93 A.Hooper 4 46 C.Ridley 4 30 J.Hardy 2 19 B.Hill 2 14 D.Freeman 2 6 R.Gage 1 13 M.Sanu 1 3 K.Smith 0 0 K.Barner 0 0 Total 22 224	AVG LG 15.5 39 11.5 19 7.5 14 9.5 15 7.0 4 13.0 13 3.0 3 0.0 0 10.2 39	TD 0 1 0 0 0 0 0 0 0
INTERCEPTIONS NO YDS AV C. Littleton	0 6 0		INTERCEPTIONS NO YDS Total 0 0	AVG LG 0.0 0	TD 0
J. Hekker 3 95 3	NG NET TB/l2 11.7 33.7 0/1 11.7 33.7 0/1	43	PUNTING NO YDS K.Redfern 5 205 Total 5 205	AVG NET 41.0 33.8 41.0 33.8	TB/I20 LG 0/2 50 0/2 50
J. Natson 3 33 1 M. Thomas 1 3 3 [OUT OF BOUNDS] 1 0	NG FC LG 1.0 0 35 3.0 0 3 0.0 0 0 9.0 0 35	0 0 0	PUNT RETURNS NO YDS R.Gage 1 -6 [DOWNED] 1 0 [OUT OF BOUNDS] 1 0 Total 1 -6	AVG FC -6.0 0 0.0 0 0.0 0 -6.0 0	LG TD 33 0 0 0 0 0 33 0
[OUT OF BOUNDS] 1 0 0 [TOUCHBACK] 2 0 0	NG FC LG 0.0 0 0 0.0 0 0 0.0 0 0	TD 0 0 0 0	KICKOFF RETURNS NO YDS K. Barner 2 65 [TOUCHBACK] 6 0 Total 2 65	AVG FC 32.5 0 0.0 32.5 0	LG TD 33 0 0 0 33 0
<u>(1)</u>	DEFENSIVE S	TATISTICS	(BASED ON GAMEBOOK)		()
PLAYER T S A S-Y D.Fowler 7 6 1 3-2 T.Rapp 6 5 1 0- M.Christian 5 3 2 0- T.Reeder 5 2 4 0 T.Hill 4 4 0 0- J.Ramsey 4 4 0 0- C.Littleton 3 3 0 1- M.Brockers 3 3 0 0- T.Howard 3 1 2 0- A.Donald 2 2 0 1-	22	FF FR 1 0 0 0 0 0 1 0 0 0 1 0 0 0 1 0 0 0 1 1 1	PLAYER T S A O.Okoronkwo 2 2 0 E.Weddle 2 1 1 S.Ebukam 2 0 2 S.Joseph 1 1 0 N.Robey 1 1 0 N.Patrick 1 1 0 D.Long 1 1 0 M.Fox 0 0 0 D.Williams 0 2 0 Totals 52 42 13	S-YDS I-YDS 0-0 0-0 0-0 0-0 0-0 0-0 0-0 0-0 0-0 0-0 0-0 0-0 0-0 0-0 0-0 0-0 0-0 0-0 5-38 1-6	PD FF FR 0 12 4 2

LOS ANGELES 24, CINCINNATI 10 October 29, 2019 - Wembley Stadium - London, England



Weather: 48 degrees, fair - Attendance 83,720 - Time 3:05

Weather: 48 degrees, fair - Attendance 83,720 - Time 3:05

The Los Angeles Rams defeated the Cincinnati Bengals 24-10 before an announced crowd of 83,720 at Wembley Stadium in London on Sunday. The victory extended Los Angeles win streak to two games heading into the bye week and earned Rams LT Andrew Whitworth the distinction of becoming the 12th starter and second offensive lineman in NFL history to defeat all 32 teams. On the first drive of the game, the Rams' defense forced the Bengals to punt the ball back into their possession. The Rams' ensuing drive – which started from their own 10 and ended at the Cincinnati five – was capped with a 23-yard field goal by Rams K Greg Zuerlein for an early 3-0 lead. Cincinnati responded with a pair of catches by Bengals TE Tyler Effert and a fourth-down conversion, and tied the game at three with a 28-yard field goal by Bengals K Randy Bullock. Rams WR Cooper Kupp had receptions of 32 and 23 yards that paved the way for a 31-yard touchdown pass down the seam from Rams QB Jared Goff to Rams WR Josh Reynolds and a 10-3 Rams lead with 10-43 left in the second quarter. Kupp had four catches for 101 yards 19 minutes into the game. The Bengals responded with a five-and-a-half-minute scoring drive anchored by the running game, with Bengals QB Andy Dalton throwing a one-yard touchdown pass to Bengals RB Joe Mixon for a 10-10 tie with 5:18 left in the second quarter. A double-reverse flea flicker put the Rams back on top, as Goff found Kupp for a 65-yard touchdown pass. The reception gave Kupp a new career high of 165 yards receiving and the Rams a 17-10 lead which they would take into halftime. Rams RB Todd Gurley II gave LA. Its third touchdown of the day on a three-yard run early in the third quarter, which extended the Rams' lead to 24-10. It was the only points scored by either leam during that period. The Rams notiched their second straight London win and began getting ready for their bye week. With a notable game on both the offense and defense, Los Angeles was able to fi

STARTING LINEUPS

		CINCINNAT	I BENGA	LS		LOS ANGELES RAMS						
WR	19	A. Tate	LDE	96	C. Dunlap	WR	18	C. Kupp	DE	90	M. Brockers	
LOT	64	J. Jerry	NT	99	A. Billings	TE	89	T. Higbee	DT	99	A. Donald	
LG	53	B. Price	DT	97	G. Atkins	LT	77	A. Whitworth	WILL	56	D. Fowler	
С	66	T. Hopkins	RDE	94	S. Hubbard	LG	73	D. Edwards	OLB	50	S. Ebukam	
RG	62	A. Redmond	LB	59	N. Vigil	С	55	Br. Allen	ILB	58	C. Littleton	
ROT	68	B. Hart	LB	52	P. Brown	RG	66	A. Blythe	LCB	22	T. Hill	
TE	87	C. Uzomah	NCB	29	T. McRae	RT	79	R. Havenstein	RCB	20	J. Ramsey	
WR	83	T. Boyd	CB	23	B. Webb	WR	12	B. Cooks	NCB	23	N. Robey	
WR	85	T. Eifert	CB	22	W. Jackson III	WR	17	R. Woods	S	24	T. Rapp	
QB	14	A. Dalton	S	36	S. Williams	QB	16	J. Goff	SS	26	M. Christian	
HB	28	J. Mixon	S	30	J. Bates III	НВ	30	T. Gurley	FS	32	E. Weddle	
						l						

LOS ANGELES SUBSTITUTIONS: K 4 G.Zuerlein, P 6 J.Hekker, WR 19 J.Natson, CB 25 D.Long, RB 27 D.Henderson, DB 31 D.Williams, S 33 N.Scott, LB 41 K. Young, RB 42 J. Kelly, LS 44 J.McQuaide, OLB 45 O.Okoronkwo, LB 48 T. Howard, LB 51 T. Reeder, LB 57 N. Patrick, C 65 C. Shelton, DT 69 S. Joseph, T 71 B.Evans, TE 81 G.Everett, TE 82 J.Mundt, WR 83 J.Reynolds, WR 88 M.Thomas, DT 92 T.Smart, DE 97 M.Fox

LOS ANGELES INACTIVES: RB 34 M.Brown, DB 39 J.Gervase, LB 52 C.Matthews, LB 54 B.Hager, T 63 A.Corbett, OL 64 J.Demby, DT 91 G.Gaines LOS ANGELES DID NOT PLAY: QB 5 B.Bortles

(3)						SCO	RING S	UMMARY		(1)
VISITOR HOME		nati Bengals geles Rams Clock		2 10 14	3 0 7	4 0 0	OT - -	TOTAL 10 24		FIELD GOALS (28) (23)
TEAM	Qtr	Time	Play (Extr	a Point)	(Drive I	nfo)			Vi	isitor Home
Rams	1	6:41	G.Zuerlein	23 yd. F	ield Goa	ıl (12-85,	6:05)			0 3
Bengals	2	14:57	R.Bullock	28 yd. Fi	eld Goal	(11-65, 6)	5:44)			3
Rams	2	10:43	J.Reynolds	s 31 yd. p	oass fror	n J.Goff (G.Zuerle	in kick) (7-92, 4:1	14)	3 10
Bengals	2	5:18	J.Mixon 1	yd. pass	from A.I	Dalton (R.	Bullock I	(ick) (11-75, 5:25	5) ^	10 10
Rams	2	3:57	C.Kupp 65	yd. pass	from J.	Goff (G.Z	uerlein k	ick) (3-75, 1:21)	•	10 17
Rams	3	10:14	T.Gurley 3	3 ýd. run (G.Zuerl	ein kičk) (10-75, 4	46)		10 24

()		FINAL TEAM	STATISTICS		(3)
TOTAL FIRST DOWNS By Rushing By Passing By Penalty THIRD DOWN EFFICIENCY FOURTH DOWN EFFICIENCY TOTAL NET YARDS Total Offensive Plays Average gain per offensive play NET YARDS RUSHING Total Rushing Plays Average gain per rushing play Tackles for a loss-number and yards NET YARDS PASSING Times thrown - yards lost attempting to pass Gross yards passing PASS ATTEMPTS-COMP-HAD INT Avg gain per pass play KICKOFFS Number-In End Zone-TBs PUNTS Number and Average Had Blocked	BENGALS 24 5 15 4 6-18-33% 4-6-67% 401 79 5.1 104 22 4.7 2-4 297	RAMS 19 6 13 0 7-13-54% 0-0-0% 470 57 8.2 98 26 3.8 1-1 372 0-0 372 31-17-0 12.0 5-5-5 5-44.4 0	FGs - PATs Had Blocked Net Punting Average TOTAL RETURN YARDAGE (W/O KOR) No. and Yards Punt Returns No. and Yards Kickoff Returns No. and Yards Interception Returns PENALTIES Number and Yards FUMBLES Number and Lost TOUCHDOWNS Rushing Passing Interceptions EXTRA POINTS Made-Attempts Kicking Made-Attempts FIELD GOALS Made-Attempts RED ZONE EFFICIENCY GOAL TO GO EFFICIENCY SAFETIES FINAL SCORE TIME OF POSSESSION	BENGALS 0-0 41.6 0 1-0 0-0 0-0 6-40 0-0 1 0 1-1 1-1 1-1 1-4-25% 1-3-33% 0 10 32:43	RAMS 0-0 44.4 0 0-0 1-14 0-0 9-59 0-0 3 1 2 0 3-3 3-3 1-1 1-2-50% 1-2-50% 0 24 27:17
()	FIN	IAL INDIVIDU	JAL STATISTICS		(3)
J. Mixon 17 66 3 G. Bernard 3 31 10 A. Dalton 1 4 4)3 25 .0 4 .0 3	D 0 0 0 0 0	LOS ANGELES RAMS RUSHING ATT YDS D. Henderson 11 49 T. Gurley 10 44 R. Woods 4 6 J. Reynolds 1 -1 Total 26 98	AVG LG TD 4.5 15 0 4.4 20 1 1.5 6 0 -1.0 -1 0 3.8 20 1	
PASSING ATT CMP YDS A. Dalton 52 32 329 Total 52 32 329		LG IN RT. 52 0 86.1 52 0 86.1	PASSING ATT CMP YDS J. Goff 31 17 372 Total 31 17 372	SK/YD TD LG 0/0 2 65 0/0 2 65	IN RT. 0 119.3 0 119.3
RECEIVING NO YDS A A. Erickson 6 97 11 T. Eifert 6 74 12 T. Boyd 6 65 11 A. Tate 5 65 13 J. Mixon 4 11 2 G. Bernard 2 14 7 C. Uzomah 1 4 4 S. Morgan 1 3 3 A. Dalton 1 -4 -4	VG LG TI 6.2 52 2.3 27 0.8 22 3.0 27 .8 4 7.0 11 1.0 4 8.0 3 4.0 -4		RECEIVING NO YDS C. Kupp 7 220 J. Reynolds 3 73 R. Woods 2 36 D. Henderson 2 20 G. Everett 2 15 T. Higbee 1 8 B. Cooks 0 0 T. Gurley 0 0 M. Thomas 0 0 Total 17 372	AVG LG TD 31.4 65 1 24.3 31 1 18.0 31 0 10.0 14 0 7.5 11 0 8.0 8 0 0.0 0 0 0.0 0 0 21.9 65 2	- 1.00
	VG LG TI	D 0	INTERCEPTIONS NO YDS Total 0 0	AVG LG TD 0.0 0	
K. Huber 5 208	41.6 41.6 C	3/120 LG 0/3 51 0/3 51	PUNTING NO YDS J. Hekker 5 222 Total 5 222	AVG NET TB/l2 44.4 44.4 0/3 44.4 44.4 0/3	0 LG 56 56
PUNT RETURNS NO YDS A. Erickson 1 0 [DOWNED] 2 0 [OUT OF BOUNDS] 1 0 Total 1 0	0.0 1 0.0 0 0.0 0	LG TD 0 0 0 0 0 0 0 0 0 0 0 0 0 0 0 0 0 0	PUNT RETURNS NO YDS J. Natson 0 0 [DOWNED] 2 0 Total 0 0	AVG FC LG 0.0 3 0 0.0 0 0 0.0 3 0	TD 0 0 0
	0.0	LG TD 0 0 0 0	KICKOFF RETURNS NO YDS J. Natson 1 14 [TOUCHBACK] 2 0 Total 1 14	AVG FC LG 14.0 0 14 0.0 0 0 14.0 0 14	TD 0 0 0
()	DEFENSIVE	STATISTICS	(BASED ON GAMEBOOK)		(3)
PLAYER T S A S- T. Rapp 12 9 3 0 C. Littleton 8 5 3 0 E. Weddle 6 6 0 0 J. Ramsey 6 6 0 0 M. Christian 5 5 0 0 M. Brockers 5 4 1 0.3 D. Fowler 4 3 1 1.5	-YDS I-YDS PE 0-0 0-0 1 1.5-3 0-0 0 0-0 0-0 0 0-0 0-0 0 0-0 0-0 1 5-4.5 0-0 0 1-3 0-0 0	0 0 0 0 0 0 0 0 0 0 0 0	T. Hill 3 3 0 S. Ebukam 3 2 1 D. Williams 2 2 0	S-YDS I-YDS PD 0-0 0-0 1 0-0 0-0 1 0-0 0-0 0 1.5-8 0-0 0 0-0 0-0 2 0-0 0-0 0 0-0 0-0 0 0-0 0-0 0 5-32 0-0 6	FF FR 0 0 0 0 0 0 0 0 0 0 0 0 0 0 0 0 0 0 0

PITTSBURGH 17, LOS ANGELES 12

November 10, 2019 - Heinz Stadium - Pittsburgh, PA



Weather: 55 degrees, clear - Attendance 63,627 - Time 3:32

Despite a valiant effort by the Los Angeles Rams' defense, the Rams were unable to complete a late comback, falling to the Pittsburgh Steelers 17-12 at Heinz Field on Sunday. The Rams got on the scoreboard on the first drive of the game due in part to a mishandled snap from Pittsburgh C Maurkice Pouncey that salled over the head of Steeleres OB Mason Rudolph. Rams LB Dante Fowler Ir. scooped up the furmble and return it 25 yards for the touchdown and a 7-0 LA. lead 47 seconds into the game. This was Fowler's second touchdown of his career and first since 2017. This play marked the fourth time that the Rams forced a turnover on an opening drive this season. Both teams traded possessions that head in punts before the Steelers answerred with a 3-yard touchdown pass from Rudolph to Steelers WIR James Washington for a 7-7 tie with 34 seconds left in the first quarter. The Rams' defense shut down the Steelers' offense and forced them to two punts in the second quarter before Rams CB Nickell Robey-Coleman punched the hall out of Washington's hands. This resulted in Rams LB Cory Littleton recovering it and coming up with LA.'s second takeaway of the game. This was Robey-Coleman's second forced timble of the season and fourth in his career. Littleton's recovery was his third of the season. Los Angeles has now forced 13 total fumbles this season and is tied for the most in the league. With 1:56 left in the first half. Steelers NT Javon Hargrave's sack fumble on Rams OB Jared Goff was scooped up by Selers S Minkha Fitzpatrick, who returned it 43 yards for the bouchdown to give Pittsburgh a 1-47 lead over Los Angeles. On the ensuing drive, the Rams' offense positioned Rams K Greg Zuerlein for a 56-yard field goal try with three seconds left in the half, but his attempt went wide left. Starting off the second half of the game. Goff spass intended for TE Tyler Higbee was intercepted by Steelers CB. Due Haden not the first offensive drive the Rams' defense came in strong and forced the Steelers to 1 under the part of the seco

STARTING LINEUPS



		LOS A	NGELES RAI	/IS		1		PITTSBUR	GH STEEL	ERS	
WR	18	C. Kupp	DE	90	M. Brockers	TE	88	N. Vannett	DT	97	C. Heyward
TE	89	T. Higbee	NT	69	S. Joseph	LT	78	A. Villanueva	NT	79	J. Hargrave
LT	77	A. Whitworth	DT	99	A. Donald	LG	71	M. Feiler	RILB	55	D. Bush
LG	73	D. Edwards	WILL	56	D. Fowler	С	53	M. Pouncey	LOLB	90	T. Watt
С	55	Br. Allen	OLB	52	C. Matthews	RG	66	D. DeCastro	LILB	26	M. Barron
RG	66	A. Blythe	ILB	58	C. Littleton	RT	76	C. Okorafor	DB	28	M. Hilton
RT	79	R. Havenstein	ILB	51	T. Reeder	TE	89	V. McDonald	ROLB	48	B. Dupree
WR	83	J. Reynolds	LCB	22	T. Hill	RB	38	J. Samuels	LCB	23	J. Haden
WR	17	R. Woods	RCB	20	J. Ramsey	WR	18	D. Johnson	FS	39	M. Fitzpatrick
QB	16	J. Goff	SS	24	T. Rapp	QB	2	M. Rudolph	SS	34	Te. Edmunds
RB	30	T. Gurley	FS	32	E. Weddle	WR	19	J. Smith-Schuster	RCB	22	S. Nelson

LOS ANGELES SUBSTITUTIONS: K 4 G.Zuerlein, QB 5 B.Bortles, P 6 J.Hekker, WR 19 J.Natson, CB 23 N.Robey, CB 25 D.Long, S 26 M.Christian, RB 27 D.Henderson, DB 31 D.Williams, S 33 N.Scott, RB 34 M.Brown, LB 41 K.Young, LS 44 J.McQuaide, OLB 45 O.Okoronkwo, LB 48 T.Howard, OLB 50 S.Ebukam, LB 57 N.Patrick, T 63 A.Corbett, C 65 C.Shelton, TE 81 G.Everett, TE 82 J.Mundt, WR 88 M.Thomas, DT 91 G.Gaines, DE 97 M.Fox LOS ANGELES INACTIVES: WR 12 B.Cooks, DB 39 J.Gervase, RB 42 J.Kelly, LB 54 B.Hager, OL 64 J.Demby, T 71 B.Evans, DT 92 T.Smart LOS ANGELES DID NOT PLAY:

(3)						SCO	RING S	UMMARY		(1)
VISITOR HOME		geles Rams gh Steelers Clock		2 0 7	3 3 0	4 2 3	OT - -	TOTAL 12 17		FIELD GOALS 56WL (30) (33)
TEAM	Qtr	Time	Play (Extra	a Point)	(Drive In	nfo)			Visitor	Home
Rams	1	14:46	D.Fowler 2	6 yd. fur	nble retu	rn (G.Zue	erlein kick	()	7	0
Steelers	1	0:34	J.Washingt	ton 3 yd.	pass fro	m M.Rud	lolph (C.E	Soswell kick) (9-82	2, 4:14) 7	7
Steelers	2	1:44	M.Fitzpatrio	ck 43 yd	. fumble	return (C	.Boswell	kick)	7	14
Rams	3	0:11	G.Zuerlein	30 yd. F	ield Goa	I (11-76,	5:32)	,	10	14
Rams	4	12:40	M.Rudolph	sacked	in end zo	one by A.	Donáld, (C.Matthews for a S	Safety 12	14
Steelers	4	2:46	C.Boswell	33 yd. F	ield Goal	(14-60, 8	3:00)		12	17

(C)					FIN	AL TE	EAM	STATISTIC	:S_							(3)
TOTAL FIRST DOWN By Rushing By Passing By Penalty THIRD DOWN EFFICE FOURTH DOWN EFFICE TOTAL NET YARDS Total Offensive Plays Average gain per of NET YARDS RUSHIN Total Rushing Plays Average gain per ru Tackles for a loss-ni NET YARDS PASSIN Times thrown - yard Gross yards passing PASS ATTEMPTS-C Avg gain per pass p KICKOFFS Number- PUNTS Number and Had Blocked	CIENCY FICIENC I'S Ifensive NG Is Ishing plumber a IG Is lost at IG OMP-HA Iolay	play ay nd yards ttempting to AD INT Zone-TBs	pass	RAMS 16 3 10 3 1-14-7% 0-2-0% 306 69 4.4 88 23 3.8 2-5 218 4-25 243 42-22-3 4.7 3-2-2 8-47.4 0		5-16-31' 1-1-100' 44' 22' 1 6-' 23' 32' 38-22'	15 2 10 3 % % % 73 68 .0 14 227 .6 14 31 11 42 -0 .6 -1	FGs - PATs Had Net Punting Aven TOTAL RETURN No. and Yards F No. and Yards F No. and Yards I PENALTIES Num TOUCHDOWNS Rushing Passing Fumbles EXTRA POINTS Kicking Made-A FIELD GOALS N RED ZONE EFFI GOAL TO GO EF SAFETIES FINAL SCORE TIME OF POSSE	Made- Made- Made- Made- Made- Made- Made- Made- Made- Made- Made- Made- Made- Made- Made- Made- Made- Made-	AGE (eturns) Return otion R nd Yar d Lost Attemps sttemps Y NCY	s eturns ds		RAMS 0-0 42.3 21 4-94 0-0 10-95 4-1 1 1-1 1-1 1-2 0-1-0% 1 12 28:20		1.	ELERS 0-0 40.2 36 4-21 1-20 3-15 13-107 4-2 2 0 1 1 2-2 2-2 1-1 2-50% 0 17 31:40
()					FINAL	INDIV	/IDU	IAL STATIS								(1)
D. Henderson B. Bortles J. Goff		YDS 73 10 4 1 0 88	AVG 6.1 2.0 1.0 1.0 0.0 3.8	LG 22 5 3 1 0 22	TD 00 00 00 00 0			PITTSBURGH : RUSHING J. Samuels T. Brooks-Jame V. McDonald T. Edmunds M. Rudolph Total	AT 14	Γ	YDS 29 11 2 1 -1 42	AVG 2.1 1.8 2.0 0.3 -0.5 1.6	LG 8 8 2 3 0 8	TD 0 0 0 0 0 0 0 0		
PASSING ATT J. Goff 41 J. Hekker 1 Total 42	CMP 22 0 22	YDS 243 0 243	SK/YD 4/25 0/0 4/25	TD 0 0 0	24 0	N RT. 2 51.2 1 0.0 2 40.1		PASSING ATT M.Rudolph 38 Total 38		22 22 22	YDS 242 242	3/11 3/11	TD 1 1	LG 34 34	IN 0 0	RT. 85.6 85.6
G. Everett R. Woods J. Reynolds T. Higbee J. Mundt	22	YDS 68 95 49 22 9 243 YDS	AVG 8.5 13.6 16.3 7.3 9.0 11.0	LG 17 24 21 12 9 24 LG	TD 0 0 0 0 0 0			RECEIVING J.Washington D.Johnson J.Smith-Schuste V.McDonald J.Samuels T.Edmunds N.Vannett Total	Pr 3 3 2 1 22		90 64 44 11 11 14 8 242	AVG 15.0 16.0 14.7 3.7 3.7 7.0 8.0 11.0	LG 34 30 20 9 5 8 8 34	TD 1 0 0 0 0 0 1		
	0 NO 8	0 YDS 379	0.0 AVG 47.4	0 NET 42.3	0 TB/I20	Li 5	6	INTERCEPTION M.Fitzpatrick T.Edmunds J.Haden Total	NS NC 1 1 1 3		YDS 14 2 -1 15	AVG 14.0 2.0 -1.0 5.0	LG 14 2 -1 14	TD 0 0 0 0		
Total PUNT RETURNS J. Natson [DOWNED]	8 NO 3 2	379 YDS 21 0	AVG 7.0 0.0	42.3 FC 4 0	1/2 1/2 LG 18 0	5 T	D 0	PUNTING J.Berry Total		NO 9 9	YDS 383 383	AVG 42.6 42.6	NET 40.2 40.2	TB/I2 0/4 0/4	0	LG 59 59
Total KICKOFF RETURNS J. Natson [TOUCHBACK] Total	3 5 NO 4 1 4	21 YDS 94 0 94	7.0 AVG 23.5 0.0 23.5	4 FC 0 0	18 LG 30 0 30	Т	0 D 0 0	PUNT RETURN D.Johnson R.Switzer [OUT OF BOUN [TOUCHBACK] Total	NDS1	NO 3 1 1 1	YDS 22 -1 0 0	AVG 7.3 -1.0 0.0 0.0 5.3	FC 0 2 0 0 2	LG 14 -1 0 0 14		TD 0 0 0 0
								KICKOFF RETUR. Switzer [TOUCHBACK]	URNS	NO 1 2 1	YDS 20 0 20	AVG 20.0 0.0 20.0	FC 0 0 0	LG 20 0 20		TD 0 0 0 0
()			D	<u>EFENS</u> I	VE ST	TIST	ICS	(BASED ON	I GA	ME	BOOK)					(5)
PLAYER C.Littleton T.Rapp T.Hill E.Weddle A.Donald N.Robey J.Ramsey C.Matthews M.Brockers M.Christian D.Fowler	7 S 4 9 6 7 7 7 4 5 3 3 3 3 2 2 1 1 2 1 1	5 5 3 7 0 4 3 8 2 5 0 0 8 0 0 1 1 1 1 1	S-YDS 0-0 0-0 0-0 0.5-2.5 0-0 0-0 1.5-7.5 0-0 0-0 0-0	I-YDS 0-0 0-0 0-0 0-0 0-0 0-0 0-0 0-0 0-0 0-			FR 1 0 0 0 0 0 0 0 0 1 0 0	PLAYER M.Fox T.Reeder S.Joseph O.Okoronkwo G.Gaines J.Mundt M.Thomas T.Howard T.Higbee D.Long R.Woods C.Shelton Totals	T 1 1 1 0 0 0 0 0 0 0 0 0 0 64	\$ 1 2 0 0 0 2 1 1 0 0 0 51	A 0 0 0 1 1 1 0 0 0 0 0 0 0 0 0 0 0 0 0	S-YDS 1-1 0-0 0-0 0-0 0-0 0-0 0-0 0-0 0-0 0-0	0-0 0-0 0-0 0-0 0-0 0-0 0-0 0-0 0-0 0-0	PD 0 0 0 0 0 0 0 0 0 0 0 0 0 0 0 0 0 0 0	FF 0 0 0 0 0 1 0 0 0 0 0 0 3	FR 0 0 0 0 0 0 0 0 0 1 3

LOS ANGELES 17, CHICAGO 7

November 17, 2019 - Los Angeles Memorial Coliseum - Los Angeles, Calif.



Weather: 79 degrees, clear - Attendance 70,758 - Time 2:52

Weather: 79 degrees, clear - Attendance 70,758 - Time 2:52

Strong contributions from the run game coupled with a strong defensive performance helped the Los Angeles Rams bounce back with a 17-7 win over the Chicago Bears Sunday night at Los Angeles Memorial Coliseum. Bears K Eddy Piñeiro missed a 48-yard field goal attempt wide left on the opening drive. However, the Bears got the ball back on a fumble by Rams RB Todd Gurley II, recovered by the Bears at the Rams 46-yard line. With 9:15 left in the first quarter, the Bears chose to go for it on fourth-and-9 from the Rams 31-yard line. However, the conversion was unsuccessful after Los Angeles into Bears territory. However, Rams GB Jared Goff was picked off by Bears LB Roquan Smith. The Bears were unable to capitalize with the Rams' defense shutting them down to kick a field goal. With 11:31 left in the first half, Piñeiro's 47-yard field goal attempt went wide right at the end of the drive for his second miss of the contest. Rams K Greg Zuerlein tacked on a 38-yard field goal early in the second quarter for a 3-0 lead. Rams CB Troy Hill intercepted a pass deflected from Trubisky's pass a little over six minutes later that helped set up a 51-yard deep pass from Goff to Rams WR Cooper Kupp to put the ball at the 1-yard line. Gurley pushed through the Bears defense and scored a one-yard touchdown to give the Rams a 10-0 lead with 3:28 left. This was Gurley's seventh rushing touchdown of the season, which helped him pass RB Steven Jackson and moved into the 11th spot on L.A.'s all-time scoring list with 390 points. Gurley has now scored the second-most points of any RB in Rams franchise history. The Rams took that 10-point lead into halfitime. After forcing a three-and-out by the Rams, the Bears took advantage with a 12-play, 80-yard scoring play of the period. Midway through the fourth quarter, the Bears took advantage with a 12-play scoring play of the period. Midway through the fourth quarter, the Bears took advantage with a 19-yard touchdown pass from Goff to

7			V	
L)	
	$\overline{}$	ĸ.	,	

STARTING LINEUPS



		CHIC	AGO BEARS	i	1	LOS ANGELES RAMS					
WR	18	T.Gabriel	DT	95	R.Robertson-Harris	WR	18	C.Kupp	DE	90	M.Brockers
TE	82	B.Braunecker	NT	91	E.Goldman	TE	89	T.Higbee	NT	69	S.Joseph
RT	70	B.Massie	DE	98	B.Nichols	LT	77	A.Whitworth	DT	99	A.Donald
RG	69	R.Coward	OLB	52	K.Mack	LG	63	A.Corbett	WILL	56	D.Fowler
С	65	C.Whitehair	ILB	44	N.Kwiatkoski	С	66	A.Blythe	OLB	52	C.Matthews
LG	68	J.Daniels	ILB	58	R.Smith	RG	73	D.Edwards	ILB	58	C.Littleton
LT	72	C.Leno	OLB	94	L.Floyd	RT	71	B.Evans	LCB	22	T.Hill
QB	10	M.Trubisky	СВ	23	K.Fuller	WR	83	J.Reynolds	RCB	20	J.Ramsey
RB	29	T.Cohen	S	21	H.Clinton-Dix	TE	82	J.Mundt	SS	24	T.Rapp
WR	12	A.Robinson	S	39	E.Jackson	QB	16	J.Goff	FS	32	E.Weddle
WR	17	A.Miller	СВ	20	P.Amukamara	HB	30	T.Gurley	CB	23	N.Robey

LOS ANGELES SUBSTITUTIONS: K 4 G.Zuerlein, P 6 J.Hekker, WR 14 N.Webster, WR 19 J.Natson, CB 21 D.Deayon, CB 25 D.Long, S 26 M.Christian, RB 27 D.Henderson, S 33 N.Scott, RB 34 M.Brown, LB 41 K.Young, LS 44 J.McQuaide, OLB 45 O.Okoronkwo, LB 48 T.Howard, OLB 50 S.Ebukam, LB 51 T.Reeder, LB 57 N.Patrick, C 65 C.Shelton, T 67 C.Brewer, TE 81 G.Everett, WR 88 M.Thomas, DT 92 T.Smart, DE 97 M.Fox

LOS ANGELES INACTIVES: WR 12 B.Cooks, WR 17 R.Woods, DB 31 D.Williams, S 39 J.Gervase, OL 64 J.Demby, T 79 R.Havenstein, DT 91 G.Gaines LOS ANGELES DID NOT PLAY: QB 5 B.Bortles

(1)						SCO	RING S	UMMARY	,		(S)
VISITOR HOME	Chicago Los Ang	o Bears geles Rams Clock	1 0 s	2 0 10	3 7 0	4 0 7	OT - -	TOTAL 7 17			FIELD GOALS 48WL 47WR (38)
TEAM	Qtr	Time	Play (Extra	a Point)	(Drive Ir	nfo)				Visitor	Home
Rams	2	11:31	G.Zuerlein	38 yd. F	ield Goa	I (8-43, 4	1:26)			0	3
Rams	2	3:28	T.Gurley 1	yd. run (G.Zuerle	ein kick)	(4-56, 1:5	5)		0	10
Bears	3	7:10	T.Cohen 1	4 yd. pas	s from N	∕I.Trubiśk	λy (E.Pine	iro kick) (12-8	30, 5:51)	7	10
Rams	4	3:31	M.Brown 5						,	7	17

(5)	FIN	NAL TEAM	STATISTICS		(3)
TOTAL FIRST DOWNS By Rushing By Passing By Penalty THIRD DOWN EFFICIENCY FOURTH DOWN EFFICIENCY TOTAL NET YARDS Total Offensive Plays Average gain per offensive play NET YARDS RUSHING Total Rushing Plays Average gain per rushing play Tackles for a loss-number and yards NET YARDS PASSING Times thrown - yards lost attempting to pass Gross yards passing PASS ATTEMPTS-COMP-HAD INT Avg gain per pass play KICKOFFS Number-In End Zone-TBs PUNTS Number and Average Had Blocked	BEARS 17 5 10 2 6-17-35% 0-2-0% 267 74 3.6 74 24 3.1 3-5 193 3-6 199 47-25-1 3.9 2-1-1 6-43.0 0	RAMS 13 7 6 0 3-10-30% 0-0-0% 283 52 5.4 110 34 3.2 3-9 173 0-0 173 18-11-1 9.6 4-3-1 6-54.8 0	FGs - PATs Had Blocked Net Punting Average TOTAL RETURN YARDAGE (W/O KOR) No. and Yards Punt Returns No. and Yards linterception Returns PENALTIES Number and Yards FUMBLES Number and Lost TOUCHDOWNS Rushing Passing Interceptions EXTRA POINTS Made-Attempts Kicking Made-Attempts FIELD GOALS Made-Attempts RED ZONE EFFICIENCY GOAL TO GO EFFICIENCY SAFETIES FINAL SCORE TIME OF POSSESSION	BEARS 0-0 43.0 0 0-0 3-85 1-0 2-25 0-0 1 0 1 1-1 1-1 0-2 1-1-100% 0-0-0% 0 7 32:44	RAMS 0-0 44.8 6 2-0 1-27 1-6 6-34 3-1 2 0 1 2-2 2-2 1-1 2-3-67% 2-3-67% 0 17 27:16
CHICAGO BEARS		. INDIVIDU	JAL STATISTICS LOS ANGELES RAMS		()
RUSHING ATT YDS AVG T.Cohen 9 39 4.3 D.Montgomery 14 31 2.2 M.Trubisky 1 4 4.0 Total 24 74 3.1 PASSING ATT CMP YDS SM M.Trubisky 43 24 190 1 C.Daniel 4 1 9 2	43.0 0/1 43.0 0/1 G FC LG 0 0 0 0 0 0 0 0 0 0 0 0 0 0 0 0 0 0 0	IN RT. 1 65.1 0 39.6 1 62.3 LG 48 48 TD 0 0 0 TD 0 0	RUSHING ATT	AVG	1 69.9 1 69.9 20 LG 67 67 6 TD 0 0
(5)	DEFENSIVE ST	ATISTICS	(BASED ON GAMEBOOK)		(3)
PLAYER T S A S-YD T.Rapp 8 7 1 0-0 T.Hill 6 6 0 1-2 E.Weddle 6 4 2 0-0 S.Joseph 5 2 3 0-0 M.Brockers 5 2 3 0-0 A.Donald 4 3 1 2-4 N.Robey 4 3 1 0-0 S.Ebukam 4 3 1 0-0 J.Ramsey 4 3 1 0-0 M.Christian 33 3 1 0-0	S I-YDS PD	FF FR 0 0 0 0 0 0 0 0 0 0 0 0 0 0 0 0 0	-	S-YDS I-YDS PD 0-0 0-0 0-0 0 0-0 0-0 0-0 0 0-0 0-0	FF FR 0 0 0 0 0 0 0 0 0 0 0 0 0 0 0 0 0

BALTIMORE 45, LOS ANGELES 6

November 25, 2019 - Los Angeles Memorial Coliseum - Los Angeles, Calif.



(1)

Weather: 62 degrees, clear - Attendance 72,409 - Time 2:54

An early deficit set the Rams back in a 45-6 Monday Night Football loss to the Ravens before a crowd of 72,409 at Los Angeles Memorial Coliseum. The Rams received the opening kickoff and went 3-and-out on their first offensive series. A 20-yard punt return by Ravens WR De'Anthony Thomas set up the Ravens near midfield. Nine plays and 55 yards later, Ravens QB Lamar Jackson found Ravens WR Marquise Brown from eight yards out for the passing touchdown and an 7-0 Baltimore lead with 7:47 left in the first quarter. Upon regaining possession following a Rams punt, Jackson found Brown again on an 18-yard touchdown pass to extend Baltimore's lead to 14. A 32-yard field goal by Rams K Greg Zuerlein cut Los Angeles' deficit to 11 with 9:45 left in the first half. The Ravens answered with a 1-yard touchdown run by Ravens RB Mark Ingram II for a 21-3 lead with 4:42 left in the first half. The scoring play was set up by a 29-yard Jackson run, which began with him initially dropping the snap, then picking the ball back up and escaping Rams DT Greg Gaines' grasp to reach the Los Angeles' yard-line. Rams QB Jared Goff worked the ball downfield with a 17-yard completion to Rams WR Robert Woods and a 22-yard completion to Rams WR Brandin Cooks on the ensuing Rams offensive drive. Cooks has had at least one reception of 20-plus yards in seven games this season. A false start penalty and a blindside sack-fumble of Goff – recovered by Rams LG David Edwards – forced LA. to settle for another three points to Ravens WR Willie Snead IV, extending Baltimore's lead to 28-6 by halfitime. Getting the ball at the start of the second half, the Ravens scored their fifth touchdown with a 7-yard completion to Ravens WR Willie Snead IV, extending Baltimore's lead to 28-6 by halfitime. Getting the ball at the start of the second half, the Ravens scored their fifth touchdown with a 7-yard rospective with scale and the score of the second half, the Ravens scored their fifth touchdown with a 15-6 Baltimore with 6:36 left, in what would end up being



STARTING LINEUPS



		BALTI	MORE RAVE	NS				LOS A	NGELES RAI	MS	
WR	15	M.Brown	DT	98	B.Williams	WR	18	C.Kupp	DE	90	M.Brockers
WR	80	M.Boykin	NT	96	D.Peko	TE	89	T.Higbee	NT	69	S.Joseph
LT	79	R.Stanley	RUSH	45	J.Ferguson	LT	77	A.Whitworth	DT	99	A.Donald
LG	77	B.Bozeman	MLB	57	J.Bynes	LG	63	A.Corbett	DE	97	M.Fox
С	68	M.Skura	WLB	48	P.Onwuasor	C	66	A.Blythe	OLB	52	C.Matthews
RG	73	M.Yanda	SAM	99	M.Judon	RG	73	D.Edwards	ILB	58	C.Littleton
RT	78	O.Brown Jr.	DB	44	M.Humphrey	RT	71	B.Evans	LB	50	S.Ebukam
TE	86	N.Boyle	SS	36	C.Clark	WR	12	B.Cooks	LCB	22	T.Hill
QB	8	L.Jackson	FS	29	E.Thomas III	WR	17	R.Woods	RCB	20	J.Ramsey
FB	42	P.Ricard	RCB	39	B.Carr	QB	16	J.Goff	SS	24	T.Rapp
RB	21	M.Ingram II	LCB	24	M.Peters	HB	30	T.Gurley	FS	32	E.Weddle

LOS ANGELES SUBSTITUTIONS: K 4 G.Zuerlein, P 6 J.Hekker, WR 19 J.Natson, CB 23 N.Robey, CB 25 D.Long, S 26 M.Christian, RB 27 D.Henderson, S 33 N.Scott, RB 34 M.Brown, LB 41 K.Young, LS 44 J.McQuaide, OLB 45 O.Okoronkwo, LB 48 T.Howard, LB 51 T.Reeder, OLB 56 D.Fowler, C 65 C.Shelton, OL 67 C.Brewer, TE 81 G.Everett, TE 82 J.Mundt, WR 83 J.Reynolds, WR 88 M.Thomas, DT 91 G.Gaines, DT 92 T.Smart

LOS ANGELES INACTIVES: WR 14 N.Webster, DB 21 D.Deayon, DB 31 D.Williams, S 39 J.Gervase, LB 57 N.Patrick, OL 64 J.Demby, T 79 R.Havenstein LOS ANGELES DID NOT PLAY: QB 5 B.Bortles

(3)						SCO	RING S	UMMARY			(1)
			1	2	3	4	OT	TOTAL			FIELD GOALS
VISITOR	R Baltimo	re Ravens	14	14	7	10	-	45			(34)
HOME	Los Ang	geles Rams	s 0	6	0	0	-	6			(32) (46)
	Clock										, , , ,
TEAM	Qtr	Time	Play (Extr	a Point)	(Drive Ir	nfo)				Visitor	Home
Ravens	1	7:47	M.Brown 6	yd. pas	s from L.	Jackson (J.Tuckei	kick) (9-55, 5:48)		7	0
Ravens	1	1:31	M.Brown 1	8 yd. pa	ss from L	Jackson	(J.Tucke	er kick) (7-61, 3:49)		14	0
Rams	2	9:45	G.Zuerlein					, , , ,		14	3
Ravens	2	4:42	M.Ingram	II 1 ýd. ru	ın (J.Tuc	kèr kick)	(8-75, 5:	03)		21	3
Rams	2	1:55	G.Zuerlein					,		21	6
Ravens	2	0:12						ker kick) (7-75, 1:4	3)	28	6
Ravens	3	9:46	M.Ingram	ll 7 vd. p	ass from	L.Jackso	n (J.Tuc	ker kick) (10-75, 5:1	(4)	35	6
Ravens	4	14:43	W.Snead I	V 7 vd. r	ass from	LJackso	n (J.Tuc	ker kick) (17-78, 9:	04)	42	6
Ravens	4	6:35	J.Tucker 3					, (6, 0.	/	45	6

()		FINAL TEAM	M STATISTICS		(3)
TOTAL FIRST DOWNS By Rushing By Passing By Penalty THIRD DOWN EFFICIENCY FOURTH DOWN EFFICIENCY TOTAL NET YARDS Total Offensive Plays Average gain per offensive play NET YARDS RUSHING Total Rushing Plays Average gain per rushing play Tackles for a loss-number and yards NET YARDS PASSING Times thrown - yards lost attempting to pass Gross yards passing PASS ATTEMPTS-COMP-HAD INT Avg gain per pass play KICKOFFS Number-In End Zone-TBs PUNTS Number and Average Had Blocked	RAVENS 31 17 13 1 9-15-60% 3-3-100% 480 74 6.5 285 48 5.9 0-0 195 3-13 208 23-16-0 7.5 8-6-6 1-48.0 0	RAMS 14 2 8 4 2-9-22% 1-1-100% 221 48 4.6 22 9 2.4 1-1 199 2-13 212 37-26-2 5.1 3-3-3 4-50.0 0	FGs - PATs Had Blocked Net Punting Average TOTAL RETURN YARDAGE (W/O KOR) No. and Yards Punt Returns No. and Yards Kickoff Returns No. and Yards Interception Returns PENALTIES Number and Yards FUMBLES Number and Lost TOUCHDOWNS Rushing Passing Interceptions EXTRA POINTS Made-Attempts Kicking Made-Attempts RICKING MAde-Attempts RED ZONE EFFICIENCY GOAL TO GO EFFICIENCY SAFETIES FINAL SCORE TIME OF POSSESSION	RAVENS 0-0 44.0 74 3-45 0-0 2-29 8-66 1-0 6 1 5 2 6-6 6-6 1-1 6-7-86% 3-3-100% 0 45 39:56	RAMS 0-0 38.8 4 1-4 2-44 0-0 8-56 1-0 0 0 0 0-0 0-0 0-2-2 0-2-0% 0-0-0% 6 20:04
(n)		FINAL INDIVID	UAL STATISTICS		(3)
BALTIMORE RAVENS RUSHING ATT YDS AV M.Ingram II 15 111 7.4 L.Jackson 8 95 14 G.Edwards 14 55 3.9 J.Hill 8 27 3.4 R.Griffin III 3 -3 -1 Total 48 285 5.5	4 25 .9 29 9 11 4 11 0 -1	TD 1 0 0 0 0 1	LOS ANGELES RAMS RUSHING ATT YDS	AVG LG TD 3.7 15 0 1.0 1 0 0.0 0 0 -1.0 -1 0 2.4 15 0 SK/YD TD Le)))
PASSING ATT CMP YDS L.Jackson 20 15 169 R.Griffin III 3 1 39 Total 23 16 208	SK/YD TD 2/9 5 1/4 0 3/13 5	LG IN RT. 38 0 139.4 39 0 81.9 39 0 137.3	J.Goff 37 26 212 Total 37 26 212 RECEIVING NO YDS	2/13 0 3 2/13 0 3 AVG LG TD	8 2 62.0 8 2 62.0
RECEIVING NO YDS AV M.Brown 5 42 8. S.Roberts 3 39 13 M.Boykin 2 54 27 M.Andrews 2 45 22 W.Snead IV 2 14 7. N.Boyle 1 7 7. M.Ingram II 1 7 7. H.Hurst 0 0 1.	LG 4 18 .0 16 .0 39 .5 38 0 7 0 7 0 7	TD 2 0 0 0 0 2 0 0 1 1 0 0 0 0 0 0 0 0 0 0	R.Woods 6 97 C.Kupp 6 35 T.Higbee 5 20 T.Gurley 3 -3 B.Cooks 2 32 G.Everett 2 23 J.Reynolds 2 8 Total 26 212	16.2 38 0 5.8 9 0 4.0 7 0 -1.0 4 0 16.0 22 0 11.5 15 0 4.0 6 0 8.2 38 0	
Total 16 208 13	.0 39	5	Total 0 0	0.0 0 0	
M.Peters 1 22 22 J.Smith 1 7 7.	/G LG 2.0 22 .0 7 l.5 22	TD 0 0 0	PUNTING NO YDS J.Hekker 4 200 Total 4 200	AVG NET TB/ 50.0 38.8 0/ 50.0 38.8 0/	0 55
S.Koch 1 48 4	AVG NET 48.0 44.0 48.0 44.0	TB/I20 LG 0/1 48 0/1 48	PUNT RETURNS NO YDS J.Natson 1 4 Total 1 4	AVG FC LG 4.0 0 4 4.0 0 4	
D.Thomas 3 45	AVG FC 15.0 1 15.0 1	LG TD 0 0 0	KICKOFF RETURNS NO YDS J.Natson 2 44 [TOUCHBACK] 6 0 Total 2 44	AVG FC L0 22.0 0 2 0.0 0 0 22.0 0 2	3 0
[TOUCHBACK] 3 0	AVG FC 0.0 0 0.0 0	LG TD 0 0 0			
	DECENSI	VE STATISTICS	(PASED ON CAMEROOK)		(S)
PLAYER T S A S-Y	(DS I-YDS	PD FF FR	(BASED ON GAMEBOOK)	S-YDS I-YDS PD	FF FR
C.Littleton 12 5 7 0 T.Rapp 10 6 4 0 E.Weddle 9 8 1 0 M.Brockers 8 4 4 0 T.Hill 7 4 3 0 S.Ebukam 7 3 5 1.5 J.Ramsey 6 6 0 0	-0 0-0 -0 0-0 -0 0-0 -0 0-0 -0 0-0 5-7 0-0 -0 0-0	0 0 0 1 0 0 1 0 0 0 0 0 0 0 0 0 0 0 1 0 0 0 0 0	D.Long 1 1 0 M.Christian 1 1 0 M.Fox 1 0 1 T.Smart 1 0 1 A.Donald 1 0 1 K.Young 0 1 0 M.Brown 0 1 0 N.Scott 0 0 1	0-0 0-0 0 0-0 0-0 0 0-0 0-0 0 0-0 0-0 0 0-0 0-0 0 0-0 0-0 0 0-0 0-0 0	0 0 0 0 0 0 0 0 0 0 0 0 0 0
G.Gaines 4 1 3 0.5 S.Joseph 3 2 1 0	5-2 0-0 -0 0-0 -0 0-0	0 0 0 0 0 0 0 0 0	J.Reynolds 0 1 0 C.Kupp 0 1 0 D.Edwards 0 0 0	0-0 0-0 0 0-0 0-0 0 0-0 0-0 0 0-0 0-0 0 3-13 0-0 3	0 0 0 0 0 1 0 1

LOS ANGELES 34, ARIZONA 7 December 1, 2019 - State Farm Stadium - Glendale, AZ



Weather: 64 degrees, partly cloudy - Attendance 60,944 - Time 3:01



With career days from WR Robert Woods, TE Tyler Higbee and rookie S Taylor Rapp, the Rams defeated the Arizona Cardinals, 34-7, on Sunday evening at State Farm Stadium. Los Angeles' opening series had a good rhythm offensively, with Rams QB Jared Goff connecting with Rams WR Robert Woods four times for 41 yards. Woods reached 400 career receptions with the final catch of that drive. Though the drive stalled at the Cardinals 10-yard line, it yielded to a 27-yard field goal by Rams K Greg Zuerlein for an early 3-0 lead. L.A.'s defense also started off the game strong, forcing a 3-and-out by Arizona's offense on their first drive. L.A.'s second offensive possession resulted with another field goal attempt, but Zuerlein missed a 41-yard try wide left. However, the Rams' defense would make sure its offense would get another opportunity, forcing the Cardinals to punt near midfield. Capitalizing on the prime field position, Goff threw a 2-yard touchdown pass to Rams Higbee. This extended the Rams' lead to 10-0 with 14:22 left in the second quarter. It marked Higbee's first touchdown since the season opener against the Panthers. The Rams' defense was able to shut down the Cardinals' offense with another 3-and-out drive and forced another punt. Gurley boosted Los Angeles' lead to 17-0 with a 1-yard touchdown run late with 2:48 seconds left in the first half. This was Gurley's eighth touchdown of the season, which also moved him inside the top 10 of L.A.'s all-time scoring list. On that same drive, Higbee moved his stat line to six receptions for 98 yards, tying career highs in both categories. Zuerlein added a 33-yard field goal as time expired to make the Rams lead 20-0 by halftime. In the opening drive of the second half, Cardinals OB Kyler Murray was sacked twice by Rams NT Sebastian Joseph-Day and OLB Clay Matthews, which forced the Cardinals to another punt. Goff threw his second touchdown pass of the day to Rams WR Cooper Kupp, connecting from 10 yards out to extend L.A.'s lead to 27-0 with 8:44 left in the third

			١.	n	
ı		١.	•	ш	
	_		•	"	

STARTING LINEUPS



		LOS ANGI	ELES RAI	MS				ARIZON	A CARDINA	LS	
WR	18	C.Kupp	DE	90	M.Brockers	WR	11	L.Fitzgerald	NT	97	C.Peters
TE	89	T.Higbee	NT	69	S.Joseph	LT	74	D.Humphries	DE	79	R.Gunter
LT	77	A.Whitworth	DT	99	A.Donald	LG	67	J.Pugh	SAM	55	Cha.Jones
LG	63	A.Corbett	WILL	56	D.Fowler	C	53	A.Shipley	ILB	90	J.Walker
С	66	A.Blythe	OLB	52	C.Matthews	RG	64	J.Sweezy	ILB	26	J.Hicks
RG	73	D.Edwards	ILB	58	C.Littleton	RT	71	J.Murray	WILL	28	T.Suggs
RT	71	B.Evans	LB	51	T.Reeder	TE	85	C.Clay	CB	48	B.Murphy Jr.
WR	12	B.Cooks	LCB	22	T.Hill	WR	13	C.Kirk	CB	23	P.Peterson
WR	17	R.Woods	RCB	20	J.Ramsey	TE	87	M.Williams	SS	39	J.Thompson
QB	16	J.Goff	SS	24	T.Rapp	QB	1	K.Murray	FS	34	B.Baker
НВ	30	T.Gurley	FS	32	E.Weddle	RB	41	K.Drake	DB	22	T.Brock Sr
						1					

LOS ANGELES SUBSTITUTIONS: K 4 G.Zuerlein, QB 5 B.Bortles, P 6 J.Hekker, WR 19 J.Natson, DB 21 D.Deayon, CB 23 N.Robey, CB 25 D.Long, S 26 M.Christian, RB 27 D.Henderson, S 33 N.Scott, RB 34 M.Brown, S 39 J.Gervase, LB 41 K.Young, LS 44 J.McQuaide, OLB 45 O.Okoronkwo, LB 48 T.Howard, OLB 50 S.Ebukam, C 65 C.Shelton, OL 67 C.Brewer, TE 82 J.Mundt, WR 83 J.Reynolds, WR 88 M.Thomas, DT 91 G.Gaines, DE 97 M.Fox LOS ANGELES INACTIVES: WR 14 N.Webster, DB 31 D.Williams, LB 57 N.Patrick, OL 64 J.Demby, T 79 R.Havenstein, TE 81 G.Everett, DT 92 T.Smart LOS ANGELES DID NOT PLAY:

(3)						SCO	RING S	SUMMA	RY		()
VISITOR HOME		eles Rams Cardinals Clock	1 3 0	2 17 0	3 14 0	4 0 7	OT - -	TOTAL 34 7			FIELD GOALS (27) 41WL (33)
TEAM	Qtr	Time	Play (Extra	a Point)	(Drive In	ıfo)				Visitor	Home
Rams	1	9:56	G.Zuerlein	27 yd. F	ield Goal	(10-66,	5:04)			3	0
Rams	2	14:17	T.Higbee 2	yd. pas	s from J.	Goff (G.Z	Zuerléin k	ick) (10-8	1, 4:02)	10	0
Rams	2	2:41	T.Gurley 1	ýd. run (G.Zuerle	in kick) (7-82, 3:1		, ,	17	0
Rams	2	0:00	G.Zuerlein	33 yd. F	ield Goal	(11-63,	1:53)	,		20	0
Rams	3		C.Kupp 10					ick) (9-92,	3:17)	27	0
Rams	3	8:28	T.Rapp 31	yd. inter	ception re	eturn (G.	.Zuerlein	kick)	,	34	0
Cardinals	s 4	8:35	K.Murray 1							34	7

6)	FINAL TEAM	STATISTICS		(3)
TOTAL FIRST DOWNS By Rushing By Passing By Penalty THIRD DOWN EFFICIENCY FOURTH DOWN EFFICIENCY TOTAL NET YARDS Total Offensive Plays Average gain per offensive play NET YARDS RUSHING Total Rushing Plays Average gain per rushing play Tackles for a loss-number and yards NET YARDS PASSING Times thrown - yards lost attempting to pass Gross yards passing PASS ATTEMPTS-COMP-HAD INT Avg gain per pass play KICKOFFS Number-In End Zone-TBs PUNTS Number and Average Had Blocked	RAMS CARDINALS 27 13 6 2 20 9 1 2 8-15-53% 2-13-15% 0-1-0% 2-4-50% 549 198 76 61 7.2 3.2 132 74 30 21 4.4 3.5 3-14 1-1 417 124 1-10 6-39 427 163 45-33-0 34-19-1 9.1 3.1 6-6-6 2-2-1 4-41.3 7-44.4 0 0	FGs - PATs Had Blocked Net Punting Average TOTAL RETURN YARDAGE (W/O KOR) No. and Yards Punt Returns No. and Yards Kickoff Returns No. and Yards Interception Returns PENALTIES Number and Yards FUMBLES Number and Lost TOUCHDOWNS Rushing Passing Interceptions EXTRA POINTS Made-Attempts Kicking Made-Attempts FIELD GOALS Made-Attempts RED ZONE EFFICIENCY GOAL TO GO EFFICIENCY SAFETIES FINAL SCORE TIME OF POSSESSION	RAMS 0-0 40.0 37 1-6 1-14 1-31 8-81 0-0 4 1 2 1 4-4 4-4 2-3 3-7-43% 2-2-100% 0 34 34:37	CARDINALS 0-0 43.6 5 1-5 0-0 0-0 2-7 0-0 1 1 0 0 1-1 1-1 0-0 1-1-100% 0-0-0% 0 7 25:23
<u>(1)</u>	FINAL INDIVIDU	JAL STATISTICS		(S)
LOS ANGELES RAMS RUSHING ATT YDS AVG T.Gurley 19 95 5.0 M.Brown 6 30 5.0 D.Henderson 4 17 4.3 B.Bortles 1 -10 -10.0 Total 30 132 4.4	LG TD 11 1 12 0 13 0 -10 0 13 1	ARIZONA CARDINALS RUSHING	AVG LG 2.4 9 7.0 15 3.8 9 3.5 15	TD 0 1 0 1
PASSING ATT CMP YDS SK/YE J.Goff 43 32 424 1/10 B.Bortles 1 1 3 0/0 Total 45 33 427 1/10		PASSING ATT	SK/YD TD 6/39 0 6/39 0 AVG LG	LG IN RT. 23 1 56.4 23 1 56.4 TD
RECEIVING NO YDS AVG R. Woods 13 172 13.2 T. Higbee 7 107 15.3 C. Kupp 6 65 10.8 J. Reynolds 4 39 9.8 B. Cooks 2 24 12.0 T. Gurley 1 20 20.0 J. Mundt 0 0 0.0 M. Brown 0 0 0.0 Total 33 427 12.9	LG TD 48 0 26 1 27 1 20 0 28 0 20 0 0 0 0 0 0 0 48 2	L.Fitzgerald 6 56 P.Cooper 4 26 C.Kirk 3 23 C.Clay 2 29 K.Drake 2 20 D.Johnson 2 9 D.Byrd 0 0 A.Isabella 0 0 Total 19 163 INTERCEPTIONS NO YDS	9.3 18 6.5 9 7.7 10 14.5 23 10.0 15 4.5 5 0.0 0 8.6 23 AVG LG	0 0 0 0 0 0 0 0
INTERCEPTIONS NO	LG TD 31 1 31 1	Total 0 0 PUNTING NO YDS A.Lee 7 311	0.0 0 AVG NET 44.4 43.6	0 TB/I20 LG 0/4 56
PUNTING NO YDS AVG J. Hekker 4 165 31.0 Total 4 165 31.0	NET TB/l20 LG 40.0 0/1 44 40.0 0/1 44	Total	AVG FC 5.0 0	0/4 56 LG TD 5 0 0 0
PUNT RETURNS NO YDS AVG J. Natson 1 6 6.0 [DOWNED] 2 0 0.0 Total 1 6 6.0	FC LG TD 4 6 0 0 0 0 4 6 0	[DOWNED] 2 0 [OUT OF BOUNDS] 1 0 Total 1 5	0.0 0 0.0 0 5.0 0	0 0 5 0
KICKOFF RETURNS NO YDS AVG J. Natson 1 14 14.0 [TOUCHBACK] 1 0 0.0 Total 1 14 14.0	FC LG TD 0 14 0 0 0 0 14 0	KICKOFF RETURNS NO YDS [TOUCHBACK] 6 0 Total 0 0	AVG FC 0.0 0 0.0 0	LG TD 0 0 0
(5)	DEFENSIVE STATISTICS	(BASED ON GAMEBOOK)		()
PLAYER T S A S-YDS C.Littleton 8 6 2 1-11 T.Reeder 6 5 1 0-0 T.Howard 4 4 0 0-0 S.Joseph 3 3 1 1-7 S.Ebukam 2 2 2 0-0 G.Gaines 2 2 1 0-0 T.Hill 1 1 2 0-0 D.Fowler 2 2 0 1-12 T.Rapp 2 2 0 0-0 D.Long 2 2 0 0-0		PLAYER T S A S M.Christian 2 2 0 A.Donald 2 1 1 C.Matthews 2 1 1	S-YDS	PD FF FR 0

LOS ANGELES 28, SEATTLE 12

December 8, 2019 - Los Angeles Memorial Coliseum - Los Angeles, Calif.



Weather: 60 degrees, cloudy - Attendance 71,501 - Time 3:01

Keyed by a fast offensive start and vital defensive stops, the Los Angeles Rams defeated the Seattle Seahawks, 28-12, Sunday night before a crowd of over 71,000 at the Colseum. On the first drive of the game, Seattle was faced with a third-and-3 from the Los Angeles R3 six-yard loss by Rams LB Samson Ebukam forced a 39-yard feled goal by K Jason Meyers. Ebukam finished with two sacks and five tackles which let him reach a single-season career-high with 3.5 sacks on the season and his single-season high with 42 tackles on the year. Los Angeles took a 7-3 lead with 5:12 left in the first quarter on an eight-play. 75-yard drive that was highlighted by 19-yard actaches by Rams WR Robert Woods and a 33-yard catch by Rams FI Fiver Higbee, the 8-play, 75-yard drive was finished off by a one-yard touchdown ruby Rams RB Malcolm Brown. With Higbee's reception, he became the 12th tight end in franchise history to record over 1,000 receiving yards and he now has 1,107 on his career. The Rams defense forced a 3-and-out on the ensuing drive, making Seahawks P Michael Dickinson punt the ball back into the Rams possesion. This set up another scoring drive, which would extend LA's lead to 14-3 after Rams CB Jarded Goff connected with Woods from two yards out for Woods' first receiving touchdown of the season with 11:33 left in the second self in the first half, Goff threw a 10-yard touchdown pass to Rams WR Cooper Kupp, extending the Rams' lead to 21-3. This was Kupp's sixth touchdown of the season and his six touchdowns are a single-season career high. To close out the first half, Goff threw an interception to Seahawks CB Quandre Diggs who returned the ball 55-yards for a touchdown. Seahawks Cl Ason Myers' ensuing point after try was no good, though, making it 21-9 Rams with 12:54 left in the third quarter. Diggs intercepted Goff again on the ensuing drive, allowing Seatile to take over at its own 3-yard field goal attempt by Rams k Greg Zuerlein that was blocked. On the Rams' first offensive drive of the fourth quarter, Rams

10 11011 1 2 against ooattio andor the ama yo		
	STARTING LINEUPS	
	3.7 a. 1 2 2	

SEATTLE SEAHAWKS WR 14 DK.Metcalf DE 90 J.Clowney TE 74 G.Fant DT 91 J.Reed LT 76 D.Brown NT 97 P.Ford LG 70 M.Iupati LEO 99 Q.Jefferson C 53 J.Hunt SLB 57 C.Barton RG 78 D.Fluker MLB 54 B.Wagner RT 65 G.Ifedi WLB 50 K.Wright TE 48 J.Hollister LCB 26 SI.Griffin WR 16 T.Lockett RCB 21 T.Flowers OR 3 P.Wilson SS 30 P.McDougeld							LOS AN	IGELES RAI	MS		
WR	14	DK.Metcalf	DE	90	J.Clowney	TE	82	J.Mundt	DE	90	M.Brockers
TE	74	G.Fant	DT	91	J.Reed	TE	89	T.Higbee	NT	69	S.Joseph
LT	76	D.Brown	NT	97	P.Ford	LT	77	A.Whitworth	DT	99	A.Donald
LG	70	M.lupati	LEO	99	Q.Jefferson	LG	63	A.Corbett	DE	97	M.Fox
С	53	J.Hunt	SLB	57	C.Barton	С	66	A.Blythe	OLB	52	C.Matthews
RG	78	D.Fluker	MLB	54	B.Wagner	RG	73	D.Edwards	ILB	58	C.Littleton
RT	65	G.lfedi	WLB	50	K.Wright	RT	71	B.Evans	LB	50	S.Ebukam
TE	48	J.Hollister	LCB	26	SI.Griffin	WR	12	B.Cooks	LCB	22	T.Hill
WR	16	T.Lockett	RCB	21	T.Flowers	WR	17	R.Woods	RCB	20	J.Ramsey
QB	3	R.Wilson	SS	30	B.McDougald	QB	16	J.Goff	SS	24	T.Rapp
RB	32	C.Carson	FS	37	Q.Diggs	HB	30	T.Gurley	FS	32	E.Weddle

LOS ANGELES SUBSTITUTIONS: K 4 G.Zuerlein, P 6 J.Hekker, WR 14 N.Webster, WR 18 C.Kupp, CB 23 N.Robey, S 26 M.Christian, RB 27 D.Henderson, DB 31 D.Williams, S 33 N.Scott, RB 34 M.Brown, LB 41 K.Young, LS 44 J.McQuaide, OLB 45 O.Okoronkwo, LB 48 T.Howard, LB 51 T.Reeder, OLB 56 D.Fowler, C 65 C.Shelton, OL 67 C.Brewer, WR 83 J.Reynolds, TE 86 K.Blanton, WR 88 M.Thomas, DT 91 G.Gaines, DT 92 T.Smart

LOS ANGELES INACTIVES: DB 21 D.Deayon, CB 25 D.Long, S 39 J.Gervase, LB 57 N.Patrick, OL 64 J.Demby, T 79 R.Havenstein, TE 81 G.Everett LOS ANGELES DID NOT PLAY: QB 5 B.Bortles

(3)						SCO	RING S	SUMMARY			(3)
VISITOR S		Seahawks geles Rams Clock		2 0 14	3 6 0	4 3 7	OT - -	TOTAL 12 28			FIELD GOALS (39) (34) 37B
TEAM	Qtr	Time	Play (Extra	a Point)	(Drive Ir	nfo)			1	/isitor	Home
Seahawks	1	8:34	J.Myers 39	yd. Fie	ld Goal (1	11-54, 6:2	26)			3	0
Rams	1	5:08	M.Brown 1	ýd. run	(G.Zuerle	ein kick) ((8 ⁻ 75, 3:2	26)		3	7
Rams	2	11:28	R.Woods 2	yd. pas	ss from J.	Goff (G.Z	Žuerlein k	tick) (12-85, 6:29)		3	14
Rams	2	0:51						ick) (10-72, 3:13)		3	21
Seahawks	3	12:54	Q.Diggs 55							9	21
Rams	4	11:07	T.Gurley 7	vd. run	(G.Żuerle	ein kickÌ (7-95. 3:4	(0)		9	28
Seahawks	4	7:03	J.Myers 34	yd. Fie	ld Goal (13-59, 4:0	(4)	- /		12	28

TOTAL FIRST DOWNS										
By Rushing By Passing By Penalty THIRD DOWN EFFICIENCY FOURTH DOWN EFFICIENCY TOTAL NET YARDS Total Offensive Plays Average gain per offensive play NET YARDS RUSHING Total Rushing Plays Average gain per rushing play Tackles for a loss-number and yards NET YARDS PASSING Times thrown - yards lost attempting to pass Gross yards passing PASS ATTEMPTS-COMP-HAD INT Avg gain per pass play KICKOFFS Number-In End Zone-TBs PUNTS Number and Average	16 26 7 10 9 16 0 0 5-14-36% 7-13-54% 1-2-50% 0-0-0% 308 455 62 67 5.0 6.8 106 162 21 35 5.0 4.6 0-0 1-5 202 293 5-43 0-0 245 293 36-22-1 32-22-2 4.9 9.2 4-2-2 5-5-5 5-46.0 3-50.7	Net Punting Average TOTAL RETURN YARDAGE (W/O KOR) No. and Yards Punt Returns No. and Yards Kickoff Returns No. and Yards Interception Returns PENALTIES Number and Yards FUMBLES Number and Lost TOUCHDOWNS Rushing Passing Interceptions EXTRA POINTS Made-Attempts Kicking Made-Attempts FIELD GOALS Made-Attempts RED ZONE EFFICIENCY GOAL TO GO EFFICIENCY SAFETIES FINAL SCORE	0-0 46.2 58 2-3 0-0 2-55 8-64 2-0 1 0 0 1 0-1 0-1 2-2 0-2-0% 0-0-0% 0 12	RAMS 1-0 49.7 -1 21 235 1-0 3-20 0-0 4 2 2 0 4-4 4-4 0-1 4-5-80% 3-3-100% 0 28 31:04						
	FINAL INDIVIDU			()						
RUSHING ATT YDS AVG C.Carson 15 76 5.1 R.Wilson 5 28 5.6 C.Prosise 1 2 2.0 Total 21 106 5.0	13 0 17 0 2 0 17 0	RUSHING ATT YDS T.Gurley 23 79 J.Reynolds 3 29 R.Woods 2 29 M.Brown 5 21 J.Goff 2 4	3.4 23 9.7 12 14.5 16 4.2 17 2.0 5	1 0 0 1 0						
R.Wilson 36 22 245 5/ Total 36 22 245 5/ RECEIVING NO YDS AVG	/43 0 35 1 69.8 /43 0 35 1 69.8 LG TD	PASSING ATT CMP YDS J.Goff 31 22 293 C.Kupp 1 0 0	SK/YD TD I 0/0 2 0/0 0	L G IN RT. 33 2 95.2 0 0 39.6						
J.Hollister 4 34 8.5 C.Carson 3 15 5.0 J.Gordon 2 34 17.0 R.Penny 1 16 16.0 D.Moore 1 15 15.0 M.Turner 1 10 10.0	19 0 5 0 23 0 16 0 15 0	T.Higbee 7 116 R.Woods 7 98 C.Kupp 4 45 T.Gurley 4 34	14.0 20 11.3 21 8.5 20	0 1 1 0						
INTERCEPTIONS NO YDS AVG Q.Diggs 2 55 27.5	LG TD		0.0 0	0						
PUNTING NO YDS AVG M.Dickson 5 230 46.0	G NET TB/I20 LG 0 46.2 0/3 52	<u>J</u> .Hekker 3 1 <u>5</u> 2	50.7 49.7	0/0 55						
D.Moore 2 3 1.5	5 1 3 0	N.Webster 2 -1	-0.5 3	0 0						
IOTAI 2 3 1.5 Kickoff Returns no yds avg		KICKOFF RETURNS NO YDS D.Henderson 2 35 [TOUCHBACK] 2 0 Total 2 35		L G TD 20 0						

(3)				DI	EFENSI	VE S	TATIS	STICS	(BASED O	N GA	MEE	300k	()				
PLAYER	Т	s	Α	S-YDS	I-YDS	PD	FF	FR	PLAYER	Т	s	Α	S-YDS	I-YDS	PD	FF	FR
C.Littleton	10	8	2	0-0	0-0	0	0	0	M.Brockers	2	2	0	0-0	0-0	0	0	0
E.Weddle	8	6	2	0-0	0-0	0	0	0	M.Christian	2	2	0	0-0	0-0	0	0	0
T.Rapp	6	4	2	0-0	0-0	0	0	0	M.Fox	2	2	0	0-0	0-0	0	0	0
S.Ebukam	5	4	1	2-18	0-0	0	0	0	A.Donald	2	1	1	1.5-15.5	0-0	1	0	0
T.Howard	4	5	0	0-0	0-0	1	0	0	C.Matthews	2	1	1	0-0	0-0	0	0	0
J.Ramsey	4	4	0	0-0	0-0	0	0	0	G.Gaines	1	1	0	0-0	0-0	0	0	0
D.Fowler o	4	2	2	1.5-9.5	0-0	0	0	0	S.Joseph	1	0	1	0-0	0-0	0	0	0
T.Hill	3	2	1	0-0	1-0	2	0	0	T.Reeder	1	0	1	0-0	0-0	0	0	0
									Totals	57	44	14	5-43	1-0	4	0	0

DALLAS 44, LOS ANGELES 21 December 15, 2019 - AT&T Stadium - Arlington, TX



(0)

Weather: 76 degrees, clear skies - Attendance 90,436 - Time 3:14

(5)

The Los Angeles Rams fell to the Dallas Cowboys, 44-21 on Sunday night at AT&T Stadium. The Cowboys struck first late in the first quarter with a 19-yard touchdown pass from Cowboys QB Dak Prescott to Cowboys TE Jason Witten, who hauled the pass in with one hand and made his way into the endzone for the score and an early 7-0 lead. A 28-yard catch and run on a screen by Rams WR Josh Reynolds on the final play of the first quarter gave the Rams' offense some momentum heading into the second quarter. Rams QB Jared Goff continued the drive with a 26-yard completion to Rams TE Tyler Higbee for a 26-yard gain, then three plays later tossed a two-yard touchdown pass to Rams RB Todd Gurley II for a 7-7 tie with 12:58 left in the first half. With the score, Gurley II tied for second-most receiving touchdowns by a Rams running back. Dallas answered on the ensuing drive with a 59-yard touchdown pass from Prescott to Cowboys WR Tavon Austin to take a 14-7 lead with 11:37 left in the second quarter. Although the Rams went three-and-out on the next series, Rams P Johnny Hekker's 67-yard punt pinned the Cowboys at their own 3 yard-line. The Cowboys Be Ezekiel Elliott. The series took nearly eight minutes off the clock and gave Dallas a 21-7 lead with 1:57 left in the first half. Cowboys LB Sean Lee intercepted and returned the ball to the Rams 9 yard-line, which helped set up a three-yard touchdown run by Elliott to give the Cowboys a 28-7 halfitime lead. Cowboys K Kai Forbath's 50-yard field goal on the opening possession of the second half pushed Dallas' lead to 31-7. Facing a fourth-and-4 from their own 34, Los Angeles elected to fake the punt, with Hekker completing the pass to Rams WR Mike Thomas for the conversion. This was Hekker's 13th career completion and is now 13-22 for 184 passing yards through eight seasons in the NFL. The drive required a another fourth-down attempt, which was unsuccessful after Goff's pass intended for Rams WR Brandin Cooks fell incomplete. Dallas took over on downs from their own 36 and ende

(S)

STARTING LINEUPS



		LOS ANGE	LES RAI	/IS		ı		DALLAS (COMBOY	S	
WR	18	C.Kupp	DE	90	M.Brockers	WR	19	A.Cooper	DE	90	D.Lawrence
TE	89	T.Higbee	NT	69	S.Joseph	LT	77	T.Smith	DT	96	M.Collins
LT	77	A.Whitworth	DT	99	A.Donald	LG	76	X.Su'a-Filo	DT	99	A.Woods
LG	63	A.Corbett	WILL	56	D.Fowler	С	72	T.Frederick	DE	58	R.Quinn
С	66	A.Blythe	OLB	52	C.Matthews	RG	70	Z.Martin	SLB	50	S.Lee
RG	73	D.Edwards	ILB	58	C.Littleton	RT	71	L.Collins	MLB	54	J.Smith
RT	71	B.Evans	LB	51	T.Reeder	TE	82	J.Witten	WLB	48	J.Thomas
WR	12	B.Cooks	LCB	22	T.Hill	TE	89	B.Jarwin	CB	24	C.Awuzie
WR	17	R.Woods	RCB	20	J.Ramsey	WR	13	M.Gallup	CB	31	B.Jones
QB	16	J.Goff	SS	24	T.Rapp	QB	4	D.Prescott	FS	38	J.Heath
HB	30	T.Gurley	FS	32	E.Weddle	RB	21	E.Elliott	SS	25	X.Woods

LOS ANGELES SUBSTITUTIONS: K 4 G.Zuerlein, P 6 J.Hekker, WR 14 N.Webster, CB 23 N.Robey, S 26 M.Christian, RB 27 D.Henderson, DB 31 D.Williams, S 33 N.Scott, RB 34 M.Brown, LB 41 K.Young, LS 44 J.McQuaide, OLB 45 O.Okoronkwo, LB 48 T.Howard, OLB 50 S.Ebukam, LB 57 N.Patrick, C 65 C.Shelton, OL 67 C.Brewer, TE 82 J.Mundt, WR 83 J.Reynolds, WR 88 M.Thomas, DT 91 G.Gaines, DT 92 T.Smart, DE 97 M.Fox

LOS ANGELES INACTIVES: DB 21 D.Deayon, CB 25 D.Long, S 39 J.Gervase, OL 64 J.Demby, T 79 R.Havenstein, TE 81 G.Everett, TE 86 K.BlantonLOS ANGELES DID NOT PLAY: QB 5 B.Bortles

(3)						SCOF	RING S	SUMMARY			(C)
			1	2	3	4	OT	TOTAL			FIELD GOALS
		geles Ram	s 0	7	0	14	-	21			
HOME	Dallas (Cowboys	7	21	3	13	-	44			(50) (42) (42)
		Clock									
TEAM	Qtr	Time	Play (Extr	a Point)	(Drive lı	nfo)				Visitor	Home
Cowboys	1	1:47	J.Witten 1	9 yd. pas	s from D).Prescott	(K.Forba	ath kick) (15-90, 6:2°	1)	0	7
Rams	2	12:58	T.Gurley 2	yd. pass	from J.	Goff (G.Zı	ierlein ki	ck) (9-75, 3:49)		7	7
Cowboys	2	11:37	T.Austin 5	9 yd. pas	s from D).Prescott	(K.Forba	ath kick) (3-75, 1:21))	7	14
Cowboys	2	1:57	E.Elliott 1	yd. run (k	(.Forbatl	h kick) (14	-97, 7:5	7)	,	7	21
Cowboys	2	0:16	E.Elliott 3	yd. run (k	(.Forbatl	h kick) (3-9	9, 1:00)	,		7	28
Cowboys	3	11:09	K.Forbath							7	28 31
Cowboys	4	14:56	K.Forbath	42 yd. Fi	eld Goal	(7-40, 3:4	l9)			7	34 37
Cowboys	4	6:40	K.Forbath	42 vd. Fi	eld Goal	(10-57, 6	:59)			7	37
Rams	4	3:17	T.Gurley 7	' yd. run (T.Gurlev	v run) (12-	75, 3:23	5)		15	37
Cowboys	4	3:00	T.Pollard 4	14 vd. rur	(K.Forb	ath kick) (2-46, 0:	17)		15	44
Rams	4	0:40	C.Kupp 7	yd. pass	fròm J.G	off (pass	failed) (1	11-60, 2:20)		21	44

(A)						FIN	IAL	. TEAN	I STATIST	TICS							
FOTAL FIRST DO By Rushing By Passing By Penalty FIRD DOWN EF FOURTH DOWN IF FOURTH DOWN IF FOTAL NET YARD TOTAL NET YARD TOTAL NET YARD TOTAL NET YARD TOTAL RUSHING PI Average gain per Tackles for a loss NET YARDS PASS ATTEMPTS Avg gain per pas CICKOFFS Numb PUNTS Number a Had Blocked	FICIEN EFFICII DS Plays r offens HING ays r rushin s-numb SING ards lossing i-COMF is play ber-In E	ENCY sive pl ng play per and st atte	ay y d yards empting to D INT one-TBs	pass	RAMS 23 3 17 3 4-12-33% 1-2-50% 289 68 4.3 22 14 1.6 2-5 267 2-22 289 52-34-1 4.9 4-3-3 5-55.8 0		7-1 1-1	VBOYS 25 16 8 1 13-54% 1-100% 475 68 7.0 263 45 5.8 3.4 212 0-0 212 23-15-0 9.2 9-7-6 2-47.5 0	FGs - PATs H Net Punting A TOTAL RETU No. and Yard No. and Yard No. and Yard PENALTIES N TOUCHDOWN Rushing Passing Interceptions EXTRA POIN Kicking Mad FIELD GOAL RED ZONE GOAL TO GO SAFETIES FINAL SCOR TIME OF POS	verage RN YARI ds Punt R ds Kickoff ds Interce Number a NS TS Made e-Attemp S Made-A FFICIENO D EFFICIE	DAGE Returns Return Potion F R	ns Returns rds)	RAMS 0-0 51.8 0 1-0 1-23 0-0 5-29 0-0 3 1 2 0 2-3 1-1 0-0 3-3-100% 0 21 23:54		47 2-2-0 0 11 4- 1 5 5 5 3 3-3-100 2-2-100	7.5 45 20 20 25 16 1-0 3 2 1 5-5 5-5 3-3 9% 0 44
9)						FINAL	. IN	DIVID	JAL STAT	ISTIC	S						
LOS ANGELES R RUSHING T.Gurley J.Goff Total PASSING ATT J.Goff 51 J.Hekker 1 Total 52 RECEIVING T.Higbee C. Kupp B. Cooks R. Woods T.Gurley J.Reynolds J.Mundt M.Thomas Total INTERCEPTIONS Total PUNTING J. Hekker	ATT 11 3 14 CI 3 3 3 NO 12 6 4 4 4 3 2 2 1 3 4 5 NO 0 NO N	MP 33 1 1 84 Y	7DS 20 2 22 22 YDS 284 5 289 7DS 111 441 446 15 5 289 7DS 0 YDS 279	AVG 1.8 0.7 1.6 SK/YD 2/22 0/0 2/22 AVG 9.3 6.8 11.5 4.3 6.0 18.0 7.5 5.0 8.5 AVG 0.0 AVG 55.8	LG 8 3 8 TD 2 0 2 LG 26611 1769 2895 28 LG 0 NET 51.8	28 5 28 TD 0 1 0 0 0 2 TD 0 TB/I20 0/4	0	RT. 84.1 87.5 84.5 LG 69	RECEIVING J. Witten E. Elliott B. Jarwin T. Pollard T. Austin A. Cooper M. Gallup R. Cobb Total INTERCEPT S. Lee Total PUNTING	ATT 23 23 NM 4 32 22 21 1 1 1 1 1 1 1 1 1 1 1 1 1 1 1	T 2 4 5 5 CMP 15 15 15 0 0 0 0 0 0 0 0 0 0 0 0 0 0 0	YDS 131 117 12 3 263 YDS 212 212 YDS 36 43 40 12 59 19 6 -3 212 YDS 25 25 YDS	AVG 10.9 4.9 1.7 1.5 5.8 SK/YD 0/0 0/0 AVG 9.0 14.3 20.0 6.0 -3.0 19.0 14.1 AVG 25.0 25.0	LG 44 15 7 2 44 TD 2 2 LG 19 26 20 8 59 19 6 -3 59 LG 25 55 NET	TD 1 2 0 0 0 3 3 LG 59 59 TD 1 0 0 0 0 1 1 0 0 0 0 2 TD 0 0 TB/12	IN R1 0 123. 0 123.	.8 .8
Total PUNT RETURNS N. Webster [DOWNED] Total KICKOFF RETUR D. Henderson [OUT OF BOUND [TOUCHBACK] Total	N RNS N	5 IO 1 1 1 IO 1 2 6 1	279 YDS 0 0 VDS 23 0 23	55.8 AVG 0.0 0.0 0.0 AVG 23.0 0.0 23.0	51.8 FC 0 0 0 FC 0 0	0/4 LG 0 0 LG 23 0 0		69 TD 0 0 TD 0 0	C.Jones Total PUNT RETU T.Austin R.Cobb [DOWNED] [OUT OF BC Total KICKOFF R [OUT OF BC [TOUCHBAC Total	DUNDS] ETURNS DUNDS]	2 NO 2 0 1 1 2	95 95 95 YDS 20 0 0 20 YDS 0	47.5 47.5 47.5 AVG 10.0 0.0 0.0 10.0 AVG 0.0 0.0 0.0	47.5 47.5 FC 0 1 0 0 1 FC 0 0	0/1 0/1 0/1 LG 12 0 0 12 LG 0		48 48 TD 0 0 0 0 0 0 0 0
()				D	EFENSI	VE ST	ΔT	ISTICS	(BASED (ON GA	AME	BOOK)				(
PLAYER C.Littleton T.Rapp C.Matthews D.Fowler M.Brockers D.Williams T.Reeder E.Weddle S.Joseph N.Robey	T 12 10 6 5 5 4 3	\$ 4 3 4 4 4 3 3 2 3	A 8 7 2 2 1 1 2 2 0	S-YDS 0-0 0-0 0-0 0-0 0-0 0-0 0-0 0-0 0-0	I-YDS 0-0 0-0 0-0 0-0 0-0 0-0 0-0 0-0 0-0	PD 0 0 0 0 0 0 0 0 0 0 0 0 0 0 0 0 0 0 0	FF 0 0 0 0 0 0 0 0 0 0		PLAYER A.Donald S.Ebukam T.Hill J.Ramsey M.Fox T.Howard K.Young M.Thomas M.Brown Totals	T 3 2 1 1 1 0 1 1 72	\$ 1 2 1 1 0 0 1 1 1 42	A 2 0 0 0 1 0 0 0 0 0 3 0	S-YDS 0-0 0-0 0-0 0-0 0-0 0-0 0-0 0-0 0-0 0-	I-YDS 0-0 0-0 0-0 0-0 0-0 0-0 0-0 0-0 0-0	PD 0 0 0 0 0 0 1 0 0 0 1	FF	FR 0 0 0 0 0 0 0 0 0 0 0 0 0 0 0 0 0 0 0

UPDATED PLAYER BIOGRAPHIES





TRANSACTIONS: Signed to active roster from practice squad (12/3/19)...signed to Rams practice squad (9/1/19)...waived by the Rams (8/30/19)...signed by the Rams as an undrafted rookie free agent (5/14/19).

PRO: Undrafted rookie out of Missouri...made NFL debut in Week 14 win over Seattle...spent Weeks 1-13 on the team's practice squad.

2019 SEASON: Earned first NFL game action in Week 14 win over the Seahawks...at Dallas (12/15): Declared inactive...vs. Seattle (12/8): Made NFL debut and played four special teams snaps.

COLLEGE: Played in 43 games at Missouri...totaled 476 yards on 44 career receptions...scored six total touchdowns in his collegiate playing career...as a senior in 2018, caught 22 passes for 177 yards and two touchdowns...closed his Mizzou career with a season-high four catches for 35 yards and a score in the AutoZone Liberty Bowl vs. Oklahoma State...as a junior in 2017,

was part of a trio of tight ends who played a key role in Mizzou's SEC-leading offense...played in all 13 games with two starts...a big contributor in MU's improved run game, which averaged just under 200 yards per contest...caught six passes on the season for 138 yards and one touchdown...as a sophomore in 2016, caught 16 passes for 161 yards in his first season as a primary tight end...caught three touchdowns...hauled in a season-high four passes for 31 yards and one touchdown, the first of his career, in Mizzou's home opener against Eastern Michigan... as a redshirt freshman in 2015, played in eight games on the season...primarily contributed on special teams...did not register any statistics...redshirted as a true freshman in 2014.

PERSONAL: Earned Second-Team All-Big Six Conference honors in his final high school season...the son of Jerry Blanton and Deanna Thompson...majored in Parks, Recreation and Tourism at Mizzou...father, Jerry, was a standout linebacker at Kentucky and played seven seasons in the NFL with the Kansas City Chiefs.



TRANSACTIONS: Claimed by the Rams off waivers (5/16/17)... waived by the Colts (5/15/17)...drafted by the Indianapolis Colts in the seventh round (No. 248 overall) in the 2016 NFL Draft.

PRO: Fourth-year pro, joined the Rams via waivers in 2017... appeared in 53 career regular season games with 31 starts and started three-of-four postseason contests...recorded starts at all three interior offensive line positions with the Rams.

2019 SEASON: Versatile offensive lineman, has started at all three interior offensive line positions for the Rams...at Dallas (12/15): Started at center...played all 73 offensive snaps and one special teams play...vs. Seattle (12/8): Started at center...helped provide time for QB Jared Goff to throw for 293 yards and two touchdowns without absorbing a sack...marked the fifth game this season Goff was not sacked...at Arizona (12/1): Started at center...provided time for QB Jared Goff to throw for 424 yards, while plowing the way for the Rams to rush for 132 yards on the day...vs. Baltimore (11/25): Started at center...played all 54 offensive snaps...vs. Chicago (11/17): Started at center... helped prevent QB Jared Goff from being sacked, the third time in the last four games Goff hasn't been sacked...at Pittsburgh (11/10): Started at left guard and took over at center for an injured Brian Allen...helped pave the way for RB Todd Gurley II to average over 6.0 yards per carry...vs. Cincinnati (10/27): Started at guard...helped provide a pocket for QB Jared Goff and WR Cooper Kupp to connect for 220 yards...at Atlanta (10/20): Started at guard...helped provide a pocket for QB Jared Goff to throw for 268 yards and two touchdowns, without giving up a sack...vs. San Francisco (10/13): Started at right guard...helped pave the way for the Rams to march 56 yards down the field for an opening drive touchdown...at Seattle (10/3): Started at right guard...helped provide a pocket for QB Jared Goff to throw for 395 yards and no sacks allowed...vs. Tampa Bay (9/29): Started at right guard...helped QB Jared Goff throw for a careerhigh 517 yards, only the third 500-plus yard passing output in franchise history...at Cleveland (9/22): Declared inactive...vs. New Orleans (9/15): Started at right guard...played 28 offensive snaps before leaving the game with an injury...at Carolina (9/8): Started and played all 77 offensive snaps...helped pave the way for the Rams to amass 166 yards rushing and average 5.2 yards per rushing attempt.

2018 SEASON: Started all 16 games and was part of the offensive line that was named Ford Built Tough Offensive Line of the Year...helped pave the way for RB Todd Gurley II to lead the league in scoring with 21 total touchdowns...vs. Chargers (9/23): Started at right guard...provided time for QB Jared Goff to throw for 350-plus yards in consecutive games...vs. Minnesota (9/27): Started at right guard...provided time for QB Jared Goff to post a perfect QB rating and third-straight game with 350-plus yards while completing over 75 percent of his passes, the longest streak in league history...at Seattle (10/7): Started at right guard...led the way for QB Jared Goff to rush for two yards

on a game-clinching fourth-and-one attempt...at Denver (10/14): Started at right guard...helped pave the way for RB Todd Gurley II to post a career-best 208 yards rushing (7.4 yards/rush) and two touchdowns...at San Francisco (10/21): Started at right guard...opened holes for RB Todd Gurley II to score three total touchdowns...vs. Green Bay (10/28): Started at right guard... paved the way for RB Todd Gurley II to amass 195 yards from scrimmage....played all 78 offensive snaps...vs. Seattle (11/11): Started at guard...paved the way for RB Todd Gurley II to amass 160 scrimmage yards...vs. Kansas City (11/19): Played all 80 offensive snaps...provided a pocket for QB Jared Goff to complete 31-of-49 passing attempts for 413 yards...at Detroit (12/2): Started at guard...paved the way for RB Todd Gurley II to rush for 132 yards and two touchdowns...played all 69 offensive snaps... vs. Arizona (12/23): Start at guard...played all 68 offensive snaps...paved the way for newly signed RB C.J. Anderson to rush for 167 yards and a touchdown...vs. San Francisco (12/30): Started at right guard...played all 73 offensive snaps...blocked for RB C.J. Anderson to record his second-consecutive 130-plus yard rushing game...Divisional Round vs. Dallas (1/12/19): Started at right guard...paved the way for two running backs to record 100-plus yards rushing...blocked for the Rams to amass 273 total rushing yards... Championship Round at New Orleans (1/20/19): Started at right guard...provided time for QB Jared Goff to throw for 297 yards...Super Bowl LIII (2/3/19): Started at right guard in Super Bowl debut...played all 65 offensive snaps.

2017 SEASON: Saw action in all 16 regular season games and made one start...at San Francisco (9/21): Entered the game at center after John Sullivan sustained an injury...played 36 snaps at center and aided a line that helped produce 126 yards rushing on 32 carries (3.9 avg.)...vs. Arizona (10/22): Saw action at center and on special teams...entered game at center after John Sullivan sustained an injury...vs. San Francisco (12/31): Started at left guard...Wild Card vs. Atlanta (1/6/18): Saw action on special teams.

2016 SEASON: Competed in eight games and made one start at right guard...saw action in his first career NFL game as an eligible lineman and on special teams in a Week 3 win against San Diego (9/25)...first career start at right guard in a Week 4 contest against Jacksonville...participated on special teams Weeks 5-9 and Week 15.

COLLEGE: Saw action in 52 games with 51 starts as a four-year starter for lowa...helped bolster a Hawkeye offensive line that allowed the team to start the 2015 campaign 12-0 and earn a spot in the Big Ten Championship and Rose Bowl games...started all 14 games in 2015 and named a team captain...an All-American third-team selection by Associated Press...in 2014, started all 13 games including six games at C, one at RG, and the final six at LG...started all 13 games at C in 2013 and helped the Hawkeyes to an 8-4 record and an Outback Bowl appearance as a redshirt sophomore...played in 10 games earning nine starts at right guard

as a redshirt freshman in 2012...redshirted as a true freshman in 2011.

PERSONAL: Name pronounced "BLY-th"...attended Williamsburg (Iowa) High School where he was a senior captain, two-time first team all-state selection, three-time first team all-district and All-America honorable mention...a member of the high school wrestling team where he earned three consecutive state heavyweight wrestling titles and placed second as a freshman...holds the state record with 143 career pins...studied communications at lowa.

Blythe's Career Games/Starts:

Year	Teams	GP/GS
2019	Los Angeles Rams	13/13
2018	Los Angeles Rams	16/16
	Postseason	3/3
2017	Los Angeles Rams	16/1
	Postseason	1/0
<u>2016</u>	Indianapolis Colts	8/1
Totals		53/31
	Postseason	4/3



TRANSACTIONS: Signed by Los Angeles (3/19/19)...released by the Jaguars (3/13/19)...originally drafted by Jacksonville in the first round (3rd overall) of the 2014 draft.

PRO: Ranks second in Jaguars history in career passing yards (17,646), pass attempts (2,632), pass completions (1,561) and passing touchdowns (103)...the first player in Jacksonville history to have multiple games with four-plus passing touchdowns (five games)...joins Russell Wilson, Cam Newton and Jeff Garcia as the only players in NFL history to throw for at least 15,000 yards and rush for at least 1,500 yards in their first five NFL seasons.

2019 SEASON: Sixth-year professional, joined the Rams in the 2019 offseason to back up QB Jared Goff...made his debut with L.A. in Week 7 win over Atlanta...at Dallas (12/15): Did not play...vs. Seattle (12/8): Did not play...at Arizona (12/1): Played seven offensive snaps...completed one pass for three yards... vs. Baltimore (11/25): Did not play...vs. Chicago (11/17): Did not play...at Pittsburgh (11/10): Played one snap...recorded a one-yard rush on a third-down attempt...vs. Cincinnati (10/27): Did not play...at Atlanta (10/20): Saw time at quarterback in the fourth quarter of a 37-10 win...vs. San Francisco (10/13): Did not play...at Seattle (10/3): Did not play...vs. Tampa Bay (9/29): Did not play...at Cleveland (9/22): Did not play...vs. New Orleans (9/15): Did not play...at Carolina (9/8): Did not play.

2018 SEASON: Selected as an offensive captain by his teammates for the 2018 season...played in 13 games with 12 starts... completed 243-of-403 passes (60.8 percent) for 2,718 yards, 13 touchdowns and 11 interceptions for a 79.8 QB rating...rushed for 365 yards on 58 carries (6.3 yards/rush)...at New York Giants (9/9): Completed 18-of-31 passes for 176 yards, one touchdown, one interception and rushed four times for 42 yards, including a career-long rush of 41 yards...vs. New England Patriots (9/16): Completed 29-of-45 passes (64.4 percent) for 376 yards, four touchdowns and one interception...his 376 passing yards were the third-most in a game in his career and the most ever in a Jaguars victory...vs. Tennessee (9/23): Completed 21-of-34 passes (61.8 percent) for 155 yards...rushed for 27 yards on five carries...vs. New York Jets (9/30): Passed David Garrard (16,003) and moved into second on the team's all-time passing yardage list, and also passed Garrard (1,406) and moved into second on the team's all-time pass completions list...completed 29-of-38 passes (76.3 percent) for a then career-high 388 yards, two touchdowns and one interception for a passer rating of 114.8...rushed three times for 28 yards...at Kansas City (10/7): Completed 33-of-61 passes for a career-high 430 yards, one touchdown and four interceptions...rushed four times for 34 yards, including a 21-yard touchdown run...his 430 yards passing are the second-most passing yards in Jaguars history...at Dallas (10/14): Completed 15-of-26 passes for 149 yards, one touchdown and one interception...rushed four times for 22 yards...**at Indianapolis** (11/11): Completed 26-of-38 passes (68.4 percent) for 320 yards and two touchdowns...his 20th career 300-yard passing game, which ties Peyton Manning for sixth-most in NFL history through a player's first five seasons.

2017 SEASON: Started all 15 games...completed 315-of-523 passes (60.2 percent) for 3,687 yards, 21 touchdowns and 13 interceptions for a 84.7 QB rating...marked his third-consecutive

season with more than 3,500 passing yards and 20 touchdowns.. finished the postseason completing 49-of-85 passes for 549 yards, 3 touchdowns and no interceptions for a franchise-best 91.0 passer rating in the postseason...vs. Tennessee (9/17): Completed 20-of-34 passes (58.8 percent) for 223 yards, one touchdown and two interceptions...added four rushes for 29 yards...vs. Baltimore (9/24): Completed 20-of-31 passes for 244 yards, four touchdowns...rushed for 18 yards on three carries... vs. Los Angeles (10/15): Completed 23-of-35 passes for 241 yards, one touchdown and one interception...at Indianapolis (10/22): Completed 18-of-26 passes (69.2 percent) for 330 yards and one touchdown...threw for a career-high 282 yards in the first half...finished game with 124.7 QB rating...vs. Los Angeles Chargers (11/12): Completed 29-of-51 passes for 273 yards, one touchdown, two interceptions...rushed for 34 yards on five carries...led an 11-play, 84 yard drive (all passes) that concluded with a WR Marqise Lee TD to tie the game in the third quarter...vs. Houston (12/17): Completed 21-of-29 passes (72.4 percent) for 326 yards, three touchdowns and a career-high 143.8 QB rating... at San Francisco (12/24): Completed 30-of-52 passes (64.0 percent) for a then career-high 382 yards, two touchdowns and three interceptions...rushed for 31 yards on five attempts...**AFC** Championship at New England (1/21/18): Completed 23-of-36 passes (63.9 percent) for a single-game postseason Jaguars record 293 yards...added one touchdown for a QB rating of 98.5.

2016 SEASON: Started all 16 games...completed 368-of-625 passes, both being single-season Jaguars records, for 3,905 yards, 23 touchdowns and 16 interceptions with a 78.8 passer rating...marked his second-consecutive season with more than 3,500 passing yards and 20 touchdowns, the first player in Jacksonville history to achieve this feat...threw his 1,000th career completion against Indianapolis in Week 17 to become the sixthfastest player in NFL history...was one-of-two players (Atlanta's Matt Ryan) in the league responsible for a touchdown (passing/ rushing/ receiving) in every game of 2016...vs. Green Bay (9/11): Completed 24-of-39 passes (61.5 percent) for 320 yards, one touchdown and one interception for an 85.4 passer rating...his 187 first-half passing yards were most for his career...the 320 yards are the most by a Jaguars quarterback on kickoff weekend in franchise history...vs. Baltimore (9/25): Completed 24-of-38 passes (63.2 percent) for 194 yards, two touchdowns and three interceptions for a 60.6 passer rating...eclipsed 50-career passing touchdowns in his 33rd career game, becoming the fastest Jaguars quarterback to 50 career passing touchdowns, surpassing the previous mark set by Mark Brunell (41 games)...at Chicago (10/16): Completed 20-of-33 passes (60.6 percent) for 271 yards, one touchdown and one interception for an 84.3 passer rating...trailing 16-10 with 3:18 remaining in the fourth quarter, Bortles engineered a four-play, 78-yard drive that culminated in a 51-yard touchdown pass to WR Arrelious Benn with 2:58 remaining...the victory marked Bortles' fifth come-from-behind fourth-quarter victory...vs. Tennessee (12/24): Completed 26-of-38 passes for 325 yards and one touchdown...his 103.5 passer rating was a season-high and his best mark since he posted a 124.5 passer rating at New Orleans on Dec. 27, 2015...also had a receiving touchdown on a throw-back pass from WR Marqise Lee, becoming the first player in NFL history to record 300plus passing yards and at least one receiving touchdown...at Indianapolis (1/1/17): Completed 25-of-39 passes for 301 yards, one touchdown and posted a 96.2 passer rating...threw for 300-plus yards in back-to-back games for the second time during the 2016 season and the fourth time in his career.

2015 SEASON: Completed 355-of-606 passes (58.6 percent) for 4,428, 35 touchdowns and 18 interceptions for an 88.2 passer rating...set single-season franchise records for yards, completions, attempts and touchdowns...threw a touchdown in 15-straight games from 9/13/15 to 12/27/15, the longest streak in Jaguars history...threw for the NFL's second-most passing touchdowns (35) in 2015, behind only New England's Tom Brady...joins Dan Marino (1984) as the only first or second-year quarterbacks in NFL history to throw for 4,400-plus yards and 35-plus touchdowns in a single season...became the youngest QB in NFL history to throw for 4,000-plus yards and 35-plus touchdowns and rush for 300-plus yards in a season...the only other players in NFL history to achieve the feat are Daunte Culpepper (2004) and Steve Young (1998)...finished the season with 72 completions of 20-plus yards, the most in the NFL and the most in a season in Jaguars history (the previous record for completions of 20-plus yards by a Jaguars quarterback was 44, set by Mark Brunell in 1997 and 2001 and David Garrard in 2004)...threw for 300-plus yards on six occasions in 2015, tied for the most 300-yard passing games by a Jaguars QB in a single season...youngest quarterback in NFL history to throw for at least 25 touchdowns and rush for at least one touchdown in a single season...vs. Carolina (9/13): Became the second quarterback in franchise history to start on opening day before turning 24 years old...completed 22-of-40 for 183 yards and one touchdown, while also rushing four times for 26 yards (6.5 yards/rush)...surpassed 3,000 career passing yards on a six-yard touchdown completion to Rashad Greene in the second quarter... his 22 completions are tied for the seventh-most in a season opener in Jacksonville history...at Indianapolis (10/4): Completed 28-of-50 passes (56.0 percent) for 298 yards and one touchdown for an 80.2 passer rating...the 50 pass attempts by Bortles were the most of his career and the fifth-most in Jaguars history...joins Byron Leftwich (54), Mark Brunell (52, 50) and Chad Henne (51, 51) as the only players in Jaguars history to register 50-plus pass attempts in a single game...at New York Jets (11/8): Completed 24-of-40 passes for a career-high 381 yards, two touchdowns and two interceptions...381 passing yards were fourth-most in Jaguars history...joins Mark Brunell as the only quarterbacks in franchise history to throw for 375-plus yards in a single game...has thrown for two-plus touchdowns in four consecutive games, tying the franchise record for most consecutive games with two-plus passing TDs (Chad Henne in 2013 and David Garrard in 2007)... at Tennessee (12/6): Completed 24-of-36 passes for 322 yards and a career-high five touchdowns...became the youngest player in NFL history to throw for 320-plus yards, five-plus touchdowns and no interceptions in a single game...his five touchdowns is the most by a Jaguars quarterback in a single game...joins Dan Marino (22, 1984) and Matthew Stafford (23, 2011) as the only QBs age 23-or-younger in NFL history to throw for 27 or more touchdowns through the first 12 games of the season...tallied a career-high 134.5 passer rating...at New Orleans (12/27): Completed 27-of-35 passes (77.1 percent) for 368 yards, four touchdowns and two interceptions for a passer rating of 124.5, his third highest of the season...Bortles' 77.1 completion percentage

was the second-highest in his NFL career...in the second half, completed 18-of-21 passes (85.7 percent) for 288 yards, three touchdowns and no interceptions for a perfect 158.3 passer rating.

2014 SEASON: Set franchise single-season records for a rookie with 2,908 passing yards and 280 completions while throwing for 11 touchdowns...led all NFL quarterbacks with a 7.48 average per rush, rushing 56 times for 419 yards...marked the highest singleseason rushing average by a quarterback in team history and his 419 rushing yards were second-most in team history (480, Mark Brunell, 1995)...finished with 37 completions of 20-plus yards... became 16th quarterback in Jaguars history to start a game and was one of seven rookie quarterbacks to make their NFL debut in 2014...took over as the team's starting QB in Week 4 and started the final 13 games...was 280-of-475 passing for 2,908 yards with 11 touchdowns and 17 interceptions for a 69.5 rating...had 21 completions of 25-plus yards...rushed for 419 yards on 56 carries (7.48 yards/rush), the highest average by a NFL QB and secondmost rushing yards by a Jaguars quarterback in a season...vs. Indianapolis (9/21): Made his NFL debut after he was inserted into the lineup to start the second half and finished 14-of-24 passing for 223 yards with two touchdowns and two interceptions for an 82.5 passer rating...had four completions of 20-plus yards including a 63-yard touchdown pass to Allen Hurns...also had 30 rushing yards including a 20-yard rush...engineered the offense to 289 yards in the second half after the club managed only 55 yards in the first half...at San Diego (9/28): Made first career start and totaled 29 of 37 passing for 254 yards with one touchdown and two interceptions for an 81.7 passer rating...completed 78.4 percent of his passes, the highest in NFL history for a rookie quarterback in his first career start with a minimum 30 attempts... posted five carries for 24 yards...his 29 completions set singlegame Jacksonville record by a rookie and his completions, attempts and yards were most by a Jaguars rookie quarterback in first career start...at Tennessee (10/12): Threw for 336 yards and one touchdown on 32-of-46 passing (69.6 percent), tying Byron Leftwich (10/5/03 vs. San Diego) for most passing yards by a rookie in team history...the 46 attempts and 32 completions were the most in Jaguar's history by a rookie...had a 59-yard completion to TE Clay Harbor and hooked up with Harbor for a 20-yard touchdown pass in the fourth quarter...led team in rushing with five carries for 38 yards.

COLLEGE: Played in 37 games with 30 starts...declared for the NFL Draft following his junior season...compiled a 22-5 record as a starter...career totals included 585-of-891 passing for 7,598 yards with 56 touchdowns and 19 interceptions...ranked fourth in school history for passing yards and touchdowns...as a junior, finished 259-of-382 passing (67.8 percent) for 3,581 yards with 25 touchdowns and nine interceptions...led UCF to a 12-1 mark and a Fiesta Bowl win...named MVP of the Fiesta Bowl with a win over Baylor, throwing for 301 yards and three touchdowns...majored in interpersonal/organizational communication and minored in sports and fitness.

PERSONAL: Attended Oviedo High School where he finished his career by setting Seminole County records with 5,576 yards and 53 touchdowns...earned MVP award at the Central Florida All-Star game following senior year...also lettered in baseball...his brother, Colby, was drafted by the Detroit Tigers in the 22nd round of the 2017 MLB Draft...the son of Suzy and Rob Bortles.

BLAKE BORTLES NFL STATISTICS



REGULAR SEASON												
	Passing											
Year	Team (G/S	Att.	Comp.	Pct.	Yards	Yds/Att.	TD	Int.	Long	Sack-Yards	Rating
2014	Jacksonville Jaguars 14	4/13	475	280	58.9	2,908	6.1	11	17	63t	55-345	69.5
2015	Jacksonville Jaguars 16	6/16	606	355	58.6	4,428	7.3	35	18	90t	51-320	88.2
2016	Jacksonville Jaguars 16	6/16	625	368	58.9	3,905	6.2	23	16	51t	34-197	78.8
2017	Jacksonville Jaguars 16	6/16	523	315	60.2	3,687	7.0	21	13	75t	24-123	84.7
2018	Jacksonville Jaguars 13		403	243	60.3	2,718	6.7	13	11	80t	31-173	79.8
2019	Los Angeles Rams	3/0	2	1	50.0	3	1.5	0	0	0	0-0	56.3
Totals	78	8/73	2,634	1,562	59.3	17,649	6.7	103	75	90t	195-1,158	80.6

			Rushing			
Year	Team	Att.	Yards	Avg.	Long	TD
2014	Jacksonville Jaguars	56	419	7.5	34	0
2015	Jacksonville Jaguars	52	310	6.0	28	2
2016	Jacksonville Jaguars	58	359	6.2	27	3
2017	Jacksonville Jaguars	57	322	5.6	28	2
2018	Jacksonville Jaguars	58	365	6.3	41	1
2019	Los Angeles Rams	2	-9	-4.5	1	0
Totals	Ŭ	283	1,766	6.2	41	8

POSTSEASON

Passing												
Year	Team	G/S	Att.	Comp.	Pct.	Yards	Yds/Att.	TD	Int.	Long	Sack-Yards	Rating
2017	Jacksonville Jaguars	3/3	85	49	57.6	594	7.0	3	0	45	5-32	91.0
Totals	· ·	3/3	85	49	57.6	594	7.0	3	0	45	5-32	91.0

Year	Team	Att.	Rushing Yards	Avg.	Long	TD
2017	Jacksonville Jaguars	17	121	7.1	20	0
Totals	Ŭ	17	121	7.1	20	0

BLAKE BORTLES GAME-BY-GAME



2019 Los Angeles Rams												
					Yards/						Sack-	
Game	W/L	P/S	Att.	Comp.	Pct.	Yards	Att.	TD	Int.	Long	Yards	Rtg.
at Car 9/8	W	0/0			D	id Not P	lay					
NO 9/15	W	0/0			D	id Not P	lav					
At Cle 9/22	W	0/0			D	id Not P	lav					
TB 9/29	L	0/0				id Not P						
at Sea 10/3	Ē	0/0				id Not P						
SF 10/13	ī	0/0				id Not P						
at Atl 10/20	w	1/0	0	0	0.0	0	0.0	0	0	0	0-0	0
Cin 10/27	W	0/0	Ü	·		id Not P		•	•	•	00	·
at Pit 11/10	Ľ	1/0	0	0	0.0	0	0.0	0	0	0	0-0	0
Chi 11/17	W	0/0	Ü	·		id Not P		•	•	•	00	·
Bal 11/25	Ľ	0/0				id Not P						
at Ari 12/1	w	1/0	2	1	50.0	3	1.5	0	0	0	0-0	0
Sea 12/8	W	0/0	_	'		id Not P		U	U	U	0-0	U
at Dal 12/15	L	0/0			D	id Not P	ay					
at SF 12/21												
Ari 12/29												
Totals	8-6	3/0	2	1	50.0	3	1.5	0	0	0	0-0	0

2018 Jacksonville Jaguars												
	Yards/Sack											
Game	W/L	P/S	Att.	Comp.	Pct.	Yards	Att.	TD	Int.	Long	Yards Rtg.	
at NYG 9/9	W	1/1	33	18	54.5	176	5.3	1	1	31	1-8 67.2	
NE 9/16	W	1/1	45	29	64.4	376	8.4	4	1	61t	0-0 111.0	
Ten 9/23	L	1/1	34	21	61.8	155	4.6	0	0	19	3-10 72.5	
NYJ 9/30	W	1/1	38	29	76.3	388	10.2	2	1	67t	2-11 114.8	
at KC 10/7	L	1/1	61	33	54.1	430	7.0	1	4	38	5-29 54.7	
at Dal 10/14	L	1/1	26	15	57.7	149	5.7	1	1	34t	3-10 70.8	
Hou 10/21	L	1/1	12	6	50.0	61	5.1	0	0	24	0-0 64.9	
Phi 10/28	L	1/1	41	24	58.5	286	7.0	1	0	37	4-21 88.1	
at Ind 11/11	L	1/1	38	26	68.4	320	8.9	2	0	80t	0-0 111.7	
Pit 11/18	L	1/1	18	10	55.6	104	5.8	0	0	26	6-40 72.5	
at Buf 11/25	L	1/1	23	12	52.1	127	5.5	1	2	29	3-20 46.8	
Ind 12/2	W	0/0			D	id Not P	lay					
at Ten 12/6	L	0/0			D	id Not P	lay					
Was 12/16	L	0/0			D	id Not P	lav					
at Mia 12/23	W	1/0	6	5	83.3	39	6.5	0	0	19	1-6 93.8	
at Hou 12/30	L	1/1	28	15	53.6	107	3.8	0	1	22	3-18 47.8	
Totals	5-11	13/12	403	243	60.3	2,718	6.7	13	11	80t	31-173 79.8	

BLAKE BORTLES GAME-BY-GAME



2017 Jacksonville Jaguars

2017 Jack	SOIIV	ille .	Jagu	ars							
						,	Yards.	1			Sack-
Game	W/L	P/S	Att.	Comp.	Pct.	Yards	Att.	TD	Int.	Long	Yards Rtg.
at Hou 9/10	W	1/1	21	11	52.4	125	6.0	1	0	20	0-0 86.4
Ten 9/17	L	1/1	34	20	58.8	223	6.6	1	2	29	2-12 63.7
Bal 9/24	W	1/1	31	20	64.5	244	7.9	4	0	35	0-0 128.2
at NYJ 10/1	L	1/1	35	15	42.9	140	4.0	1	1	28	1-4 52.1
at Pit 10/8	W	1/1	14	8	57.1	95	6.8	0	1	31	2-13 48.0
LA 10/15	L	1/1	35	23	65.7	241	6.9	1	1	22t	5-21 83.2
at Ind 10/22	W	1/1	26	18	69.2	330	12.7	1	0	52	1-0 124.7
Cin 11/5	W	1/1	38	24	63.1	259	6.6	1	0	37	0-0 91.9
LAC 11/12	W	1/1	51	28	54.9	278	5.4	1	2	36	3-10 60.3
at Cle 11/19	W	1/1	30	17	56.7	154	5.1	1	0	28	2-9 81.8
at Ari 11/26	L	1/1	33	19	57.6	160	4.8	0	1	24	3-32 57.6
Ind 12/3	W	1/1	35	26	74.3	309	9.4	2	0	32	1-8 119.8
Sea 12/10	W	1/1	27	18	66.7	268	9.9	2	0	75t	0-0 123.7
vs. Hou 12/17	W	1/1	29	21	72.4	326	11.2	3	0	73	1-0 143.8
at SF 12/24	L	1/1	50	32	64.0	382	7.6	2	3	32	1-2 75.6
at Ten 12/31	L	1/1	34	15	44.1	158	4.6	0	2	23	2-12 33.7
Totals	10-6	16/16	523	315	60.2	3.687	7.0	21	13	75t	24-123 84.7

2017 Postseason

							Yards	5/			Sack-	
Game	W/L	P/S	Att.	Comp.	Pct.	Yards	Att.	TD	Int.	Long	Yards	Rtg.
Buf 1/7/18 *	W	1/1	23	12	52.2	87	3.8	1	0	20	2-12	75.8
at Pit 1/14/18		1/1	26	14	53.8	214	8.2	1	0	45	0-0	94.1
at NE 1/21/18	3! L	1/1	36	23	63.9	293	8.1	1	0	29	3-20	98.5
Totals	2-1	3/3	85	49	57.6	594	7.0	3	0	45	5-32	91.0
* D 4 A F		10	0	- A D	4 A F	O D: :-:-	ID	l	O	- ID	-4 A F	_

* Denotes AFC Wild Card Game, ^ Denotes AFC Divisional Round Game, ! Denotes AFC Championship

2015 Jacksonville Jaguars

						,	Yards/	1			Sack-
Game	W/L	P/S	Att.	Comp.	Pct.	Yards	Att.	TD	Int.	Long	Yards Rtg.
Car 9/13	L	1/1	40	22	55.0	183	4.6	1	2	27	5-14 54.5
Mia 9/20	W	1/1	33	18	54.5	273	8.3	2	0	52	0-0 102.2
at NE 9/27	L	1/1	33	17	51.5	242	7.3	2	1	59t	2-6 83.1
at Ind 10/4	L	1/1	50	28	56.0	298	6.0	1	0	48	1-9 80.2
at TB 10/11	L	1/1	33	23	69.7	303	9.2	4	1	59	6-33 125.4
Hou 10/18	L	1/1	53	30	56.6	331	6.2	3	3	29t	3-20 70.6
Buf 10/25	W	1/1	29	13	44.8	182	6.3	2	1	31t	2-7 74.2
at NYJ 11/8	L	1/1	40	24	60.0	381	9.5	2	2	44	6-43 87.6
at Bal 11/15	W	1/1	45	22	48.9	188	4.2	2	1	21	3-20 65.8
Ten 11/19	W	1/1	30	21	70.0	242	8.1	1	1	38	4-24 91.2
S.D. 11/29	L	1/1	49	30	61.2	329	6.7	2	1	34	2-11 86.2
at Ten 12/6	L	1/1	36	24	66.7	322	8.9	5	0	67	2-20 134.5
Ind 12/13	W	1/1	30	16	53.3	250	8.3	3	0	80t	3-24 114.6
Atl 12/20	L	1/1	38	23	60.5	297	7.8	1	1	30	2-12 82.9
at NO 12/27	L	1/1	35	27	77.1	368	10.5	4	2	90t	2-21 124.5
at Hou 1/3/16	L	1/1	32	17	53.1	239	7.5	0	2	45	8-56 51.4
Totals	5-11	16/16	606	355	58.6	4,428	7.3	35	18	90	51-320 88.2

2016 Jacksonville Jaguars

2010 0ack	30114	1110	Jagu	ais		,	/I-	,			01-	
_				_			Yards				Sack-	
Game	W/L	P/S	Att.	Comp.	Pct.	Yards	Att.	TD	Int.	Long	Yards	Rtg.
GB 9/11	L	1/1	39	24	61.5	320	8.2	1	1	38	3-20	85.4
at S.D. 9/18	L	1/1	50	31	62.0	329	6.6	2	2	35	2-10	77.8
Bal 9/25	L	1/1	38	24	63.2	194	5.1	2	3	20	4-26	60.6
Ind 10/2	W	1/1	33	19	57.6	207	6.3	2	0	42t	3-12	96.4
at Chi 10/16	W	1/1	33	20	60.6	271	8.2	1	1	51t	2-8	84.3
Oak 10/23	L	1/1	43	23	53.5	246	5.7	1	2	39	1-7	58.9
at Ten 10/27	L	1/1	54	33	61.1	337	6.2	3	0	31	2-15	97.5
at K.C. 11/6	L	1/1	41	22	53.7	252	6.1	2	1	51	2-8	78.5
Hou 11/13	L	1/1	49	32	65.3	265	5.4	2	1	19	2-18	84.1
at Det 11/20	L	1/1	35	22	62.9	202	5.8	2	2	29	0-0	73.8
at Buf 11/27	L	1/1	26	13	50.0	126	4.9	2	0	24	2-8	89.6
Den 12/4	L	1/1	42	19	45.2	181	4.3	0	2	21	1-2	37.9
Min 12/11	L	1/1	37	23	62.2	257	6.9	1	0	39	4-27	91.8
at Hou 12/18	L	1/1	28	12	42.9	92	3.3	0	1	15	2-9	36.6
Ten 12/24	W	1/1	38	26	68.4	325	8.6	1	0	37	2-14	103.5
at Ind 1/1/17	L	1/1	39	25	64.1	301	7.7	1	0	42	2-13	96.2
Totals	3-13	16/16	625	368	58.9	3,905	6.2	23	16	51t	34-197	78.8

2014 Jacksonville Jaguars

2014 Jack	2014 Jacksonville Jaguars Yards/ Sack-													
Game	W/L	P/S	Att.	Comp.	Pct.	Yards	Att.	TD	Int.	Long	Yards	Rtg.		
at Phi 9/7	L	0/0				id Not Pl								
at Was 9/14	L	0/0			D	id Not Pl	av							
Ind 9/21	L	1/0	24	14	58.3	223	9.3	2	2	63t	1-6	82.5		
at S.D. 9/28	L	1/1	37	29	78.4	254	6.9	1	2	44	3-19	81.8		
Pit 10/5	L	1/1	36	22	61.1	191	5.3	0	2	20	1-4	52.0		
at Ten 10/12	L	1/1	46	32	69.6	336	7.3	1	1	59	6-39	88.6		
Cle 10/19	W	1/1	31	17	54.8	159	5.1	1	3	31t	2-8	40.3		
Mia 10/26	L	1/1	34	18	52.9	221	6.5	1	2	48t	4-20	58.6		
at Cin 11/2	L	1/1	33	22	66.8	247	7.5	2	1	40t	2-14	96.4		
Dal 11/9	L	1/1	37	22	59.5	290	7.8	0	1	53	4-28	73.0		
at Ind 11/23	L	1/1	27	15	55.6	146	5.4	0	1	37	4-32	55.5		
NYG 11/30	W	1/1	35	21	60.0	194	5.5	1	0	30t	7-54	84.7		
Hou 12/7	L	1/1	39	20	51.3	205	5.3	1	1	35	4-17	64.6		
at Bal 12/14	L	1/1	37	21	56.8	210	5.7	0	1	30	8-63	61.8		
Ten 12/18	W	1/1	26	13	50.0	115	4.4	1	0	34	4-13	75.0		
at Hou 12/28	L	1/1	33	14	42.4	117	3.5	0	0	24	5-28	52.2		
Totals	3-13	14/13	475	280	58.9	2,908	6.1	11	17	63t	55-345			



TRANSACTIONS: Signed to the active roster from the practice squad (11/13/19)...signed by the Rams as an undrafted rookie free agent (5/14/19).

2019 SEASON: Signed to the active roster in Week 11 after spending the first nine games as a member of L.A.'s practice squad...made NFL debut in Week 11 win over Chicago...at Dallas (12/15): Played one special teams play...vs. Seattle (12/8): Played five special teams snaps...at Arizona (12/1): Made offensive debut...played seven offensive snaps and eight special teams plays...vs. Baltimore (11/25): Played two special teams snaps...vs. Chicago (11/17): Made NFL debut...played three special teams snaps.

COLLEGE: Played in 52 games in his four years at Middle Tennessee State...as a senior in 2018, earned First-Team All-C-USA honors...allowed just 2.0 sacks during the 2018 season in over 450 pass attempts by the Blue Raider offense...as a junior in 2017, received honorable mention All-C-USA...named a team captain...started 12 games at right guard...in 2016, as a sophomore, received honorable mention All-C-USA...named Third-Team All-C-USA by Phil Steele...started all 13 games and was a member of an offensive line that had the most pass attempts

in C-USA and the fewest sacks allowed...an integral part of an offense that produced a 1,000-yard rusher, a 1,000-yard receiver and set single-season records in points, touchdowns and total yards...as a freshman in 2015, named to the All-C-USA Freshman Team...played in 13 games with 11 starts (seven at guard, four at tackle)...contributed to the Blue Raider offense setting single-season records in total offense, scoring and passing yards while helping produce the first 4,000-yard passer and two 1,000-yard receivers in the same season for first time in school history.

PERSONAL: Helped lead Florence High School to an 11-3 record and a spot in the semifinals of the state championship his senior year while earning Second-Team All-State honors by the ASWA... the son of Darrell and Sue Anne Brewer...majored in agriculture business at Middle Tennessee State.

Brewer's Career Games/Starts:

Year	Teams	GP/GS
2019	Los Angeles Rams	5/0
Totals	-	5/0



TRANSACTIONS: Selected by the Rams in the first round (14th overall) of the 2012 NFL Draft (4/26/12).

PRO: Eighth-year pro has played in 121 career regular season games with 119 starts...started all four playoff games in his career, including Super Bowl LIII...recorded 522 career tackles (285 solo), with 23.0 sacks...named to the Pro Football Writers of America/Pro Football Weekly All-Rookie team in 2012...voted a captain for the 2018 and 2019 seasons by his teammates.

2019 SEASON: Versatile defensive lineman in his eighth season as a starter for the Rams...leads all Rams defensive linemen and ranks fourth on the team with 60 tackles through Week 15... at Dallas (12/15): Started at defensive end...posted five tackles (four solo)...added one tackle for loss...vs. Seattle (12/8): Started at defensive end...recorded two solo tackles...at Arizona (12/1): Started at defensive end...recorded two tackles (one solo)... added 0.5 sack, bringing his season total to 3.0...vs. Baltimore (11/25): Started at defensive end...led all defensive linemen with eight tackles (four solo)...added 1.0 sack, bringing his season total to 2.5...vs. Chicago (11/17): Started at defensive end... recorded his 500th career tackle...posted five tackles (two solo)... at Pittsburgh (11/10): Started at defensive end...recorded three tackles (two solo)...vs. Cincinnati (10/27): Started at defensive end...recorded five tackles (four solo)...added 0.5 sack...at Atlanta (10/20): Started at defensive end...recorded three solo tackles...added one QB hit...vs. San Francisco (10/13): Started at defensive end...registered four tackles (one solo)... added one QB hit...at Seattle (10/3): Started at defensive end ... posted six tackles (three solo)...vs. Tampa Bay (9/29): Started at defensive end...registered four tackles (one solo)...added his first pass defensed of the season...at Cleveland (9/22): Started at defensive end...tied for the second-most tackles on the team with six stops (four solo)...vs. New Orleans (9/15): Started at defensive end and played 52 defensive snaps (80 percent)... recorded three tackles (one solo)...posted his first sack of the 2019 season, the 21st of his career...at Carolina (9/8): Started at defensive end and played 49 defensive snaps (73 percent)... collected two solo tackles on the day.

2018 SEASON: Started all 16 games at defensive line...played in his 100th-career game in Week 9 and started his 100th-career game in Week 11...finished third among Rams defensive linemen with 54 tackles...recorded 1.0 sack and four quarterback hits... at Oakland (9/10): Started and recorded five tackles (four solo), tallied the Rams first sack of the 2018 season...vs. Chargers (9/23): Started and recorded two tackles (one solo)... vs. Minnesota (9/27): Started and recorded three tackles (one solo)...at Seattle (10/7): Started and recorded four tackles (one solo)...at Denver (10/14): Started at defensive end... led all defensive linemen with five tackles (four solo)...at San Francisco (10/21): Started at defensive end...finished with five tackles (four solo)...added two tackles for loss and one QB hit... vs. Green Bay (10/28): Started at defensive end...tallied two solo tackles, including one tackle for loss...at New Orleans (11/4): Started at defensive end, his 100th-career game played...led all defensive linemen with five tackles (four solo)...vs. Seattle (11/11): Started at defensive end...recorded three solo tackles... vs. Kánsas City (11/19): Started his 100th game...posted two tackles (one solo)...at Detroit (12/2): Started at defensive end... posted one solo tackle...added one QB hit...at Chicago (12/9): Started at defensive end...recorded six tackles (four solo)...vs. Philadelphia (12/16): Started at defensive end and played 48 defensive snaps...recorded five tackles (two solo)... vs. Arizona (12/23): Started at defensive end...recorded one solo tackle...vs. San Francisco (12/30): Started at defensive end...recorded four assisted tackles and one quarterback hit...Divisional Round vs. Dallas (1/12/19): Started at defensive end...posted two assisted tackles...Championship Round at New Orleans (1/20/19): Started at defensive end...recorded four tackles (two solo)...added one pass defensed, a tipped ball on the first play from scrimmage in the overtime period...Super Bowl LIII (2/3/19): Started at defensive end...recorded seven tackles, including five solo stops.

2017 SEASON: Started 15-of-16 regular season games, finished fifth on the team with 65 tackles...recorded 4.5 sacks, the secondmost in a season in his career...vs. Indianapolis (9/10): Led the team in tackles with six (three solo), including one tackle for loss...also notched one hit on the quarterback...at Dallas (10/1): Recorded five tackles (three solo), including one for loss...tallied 1.0 sack, two quarterback hits and two passes defensed...at Jacksonville (10/16): Collected five tackles (four solo), including one for loss...added 1.0 sack and one hit of the quarterback...vs. Houston (11/12): Registered four tackles (two solo), including one for loss...tallied 1.0 sack, a pass defensed and a hit on the quarterback...at Arizona (12/3): Made five tackles (three solo)... also blocked a field goal attempt...vs. Philadelphia (12/10): Started at defensive tackle...tallied three tackles (two solo), including one for a loss...notched 1.0 sack and one quarterback hit...Wild Card vs. Atlanta (1/6/18): Made first career postseason started at defensive tackle...registered one tackle and 0.5 sack.

2016 SEASON: Started all 14 games he played, finished third among Rams defensive linemen with 58 tackles...**at San Francisco (9/12):** Recorded seven total tackles (two solo)...**at New Orleans (11/27):** Led the defensive line with six tackles (four solo)...also added two quarterback hits.

2015 SEASON: Started 16 games at defensive tackle...tallied 74 tackles (44 solo), 3.0 sacks, 18 quarterback pressures and six quarterback hits on the season... vs. Seattle (9/13): Established a new career-high in tackles with 13, good for the team lead in tackles...vs. Cleveland (10/25): Recorded four tackles (three solo)...vs. San Francisco (11/1): Sacked 49ers QB Colin Kaepernick for a 3-yard loss, his second sack of the season... registered six tackles (four solo)...vs. Detroit (12/13): Sacked QB Matt Stafford for an eight-yard loss...marked his third sack of the season and 14.5 career...also credited with two assisted tackles, two quarterback pressures and one hit on the quarterback.

2014 SEASON: Started 16 games...finished the season with 73 tackles (31 solo), two sacks and 14 quarterback pressures... **at San Francisco (11/2):** Tallied five tackles (four solo) and 1.0 sack, his first of the season...**at San Diego (11/23):** Tallied five tackles (two solo) and 1.0 sack...**at Seattle (12/28):** Posted a season-high 10 tackles (three solo).

2013 SEASON: Started 16 games at defensive tackle...led all Rams defensive linemen with 75 tackles...finished with a careerhigh 5.5 sacks on the year...vs. **Jacksonville (10/6):** Sacked Jaguars QB Blaine Gabbert for a 4-yard loss...marked his first

sack of the season...tallied four tackles (two solo)...also caused one fumble...at Houston (10/13): Recorded 2.0 sacks on Texans QB Matt Schaub...marked second-consecutive game with a sack, pushes his season total to 3.5 and career to 7.5...added seven solo tackles, including three for loss...vs. Seattle (10/28): Tallied six tackles (one solo)...part of a defensive line that helped limit the Seahawks to just 44 rushing yards...vs. Chicago (11/24): Recorded two tackles (one solo)...also forced one fumble and had two quarterback pressures...at San Francisco (12/1): Sacked 49ers QB Colin Kaepernick...added a second sack on Kaepernick to give him four career multiple sack games...added seven tackles (two solo)...vs. New Orleans (12/15): Batted down a Saints K Garrett Hartley 36-yard field goal attempt...recorded six tackles (four solo) and one hit on the quarterback...at Seattle (12/29): Posted a season-high 10 tackles (eight solo), including two for loss.

2012 SEASON: Named to Pro Football Weekly's All-Rookie Team...led all Rams defensive linemen in tackles (63) despite missing three games...also had 4.0 sacks and 13 quarterback pressures during rookie season...vs. Seattle (9/30): Saw his first NFL action, starting at defensive tackle...recorded two assisted tackles...vs. Green Bay (10/21): Started at defensive tackle... sacked Packers' QB Aaron Rodgers for a loss of four yards, his first career sack...notched a season-high seven tackles (four solo)...at San Francisco (11/11): Started at defensive tackle...split a sack on 49ers QB Alex Smith with DE Robert Quinn for a twoyard loss...notched a solo sack on Smith to give him 1.5 on the day and 2.5 on the season...also made five tackles (three solo), one quarterback pressure and one hit on the quarterback...vs. San Francisco (12/2): Started at defensive tackle...notched a seasonhigh among Rams defensive linemen in tackles with 11 (five solo), including one for loss...at Buffalo (12/9): Started at right defensive tackle...split a sack on Buffalo QB Ryan Fitzpatrick on the first drive of the game...tallied a solo sack for a loss of six yards to push his season total to 4.0...forced a RB Fred Jackson fumble,

which was recovered by LB James Laurinaitis and returned four yards...marks the first forced fumble of his career...also made six tackles (five solo), including one for loss...added two quarterback pressures and two quarterback hits...at Tampa Bay (12/23): Started at defensive tackle...tallied five tackles (one solo)...tipped one pass that was intercepted by DE Eugene Sims.

COLLEGE: Earned *Associated Press* second-team All-Southeastern Conference honors...in two seasons at Louisiana State, Brockers appeared in 27 games, starting 15 contests at defensive tackle...credited with 79 tackles (34 solo), two sacks (16 yards), 11 tackles for loss (33 yards) and five quarterback pressures...caused two fumbles, blocked one kick, intercepted one pass and deflected three others.

PERSONAL: Attended Chavez High School in Houston, Texas, playing football for Lobos head coach Mike Jackson...a dominating defensive end that was considered among the top prospects in the state of Texas for the Class of 2009...was rated the 10th defensive end in the country and 23rd prospect in the state of Texas by Rivals.com...Scout.com regarded him as the nation's 16th defensive end, with both recruiting services giving him a four-star rating...added Super Prep All-American honors while leading the Lobos to the first round of the Texas Class 5A state playoffs in 2008, as he also earned First-Team All-Region and All-State honors as a senior...had previously established himself as one of the state's up-and-coming defenders after finishing his junior season with 59 tackles and 10.0 sacks in 2007...blocked one punt and one field goal...general studies major...one-of-five children of Tiffany Brockers...born Michael Seth Brockers in Houston, Texas...participated in numerous community events, including the Make-A-Wish Celebrity Server dinner, Motion for Kids Holiday Party Chair, Defensive Line Paintball Tournament to benefit St. Patrick Center and the All-Community Team Ticket program - Brockers' Show Stoppers...married to Faith, they have three children.

MICHAEL BROCKERS NFL STATISTICS



	REGULAR SEASON														
		Tackl	es				Inte	ercepti	ions				Fur	mbles	
Year	Team	G/S	Total	Solo	Asst.	Sacks Y	/ards	Int.	Yards	Long	TD	PD	FF	FR	Yards
2012	St. Louis Rams	13/12	63	31	32	4.0	18.5	0	0	0	0	2	1	0	0
2013	St. Louis Rams	16/16	75	40	35	5.5 2	24.0	0	0	0	0	0	2	0	0
2014	St. Louis Rams	16/16	73	31	42	2.0	8.0	0	0	0	0	0	0	1	0
2015	St. Louis Rams	16/16	74	44	30	3.0	14.0	0	0	0	0	0	0	0	0
2016	Los Angeles Rams	14/14	58	33	25	0.0	0.0	0	0	0	0	3	1	0	0
2017	Los Angeles Rams	16/15	65	41	24	4.5	18.0	0	0	0	0	4	0	0	0
2018	Los Angeles Rams	16/16	54	33	21	1.0	3.0	0	0	0	0	0	0	0	0
2019	Los Angeles Rams	14/14	60	32	28	3.0 2	20.5	0	0	0	0	1	0	0	0
Totals	-	121/119	522	285	237	23.0 1	06.0	0	0	0	0	10	4	1	0

POSTSEASON

		Tack	les				Inte	ercepti	ions				Fur	nbles	
Year	Team	G/S	Total	Solo	Asst.	Sacks Y	ards	Int.	Yards	Long	TD	PD	FF	FR	Yards
2017	Los Angeles Rams	1/1	1	0	1	0.5	3.5	0	0	0	0	0	0	0	0
2018	Los Angeles Rams	3/3	13	7	6	0.0	0.0	0	0	0	0	1	0	0	0
Totals	•	4/4	14	7	7	0.5	3.5	0	0	0	0	1	0	0	0

Additional Career Statistics: Blocked a field goal attempt at AZ (12/3/17), blocked a field goal attempt vs. NO (12/15/13).

Regular Season Single Game Career Highs:

Total Tackles – 13, vs. Seattle (9/13/15) Solo Tackles – 9, at Washington (9/20/15)

Sacks – 2.0, two times, last at San Francisco (12/1/13)

Postseason Single Game Career Highs:

Tackles – 7, vs. New England (2/3/19, Super Bowl LIII) Sacks – 0.5, vs. Atlanta (1/6/18, NFC Wild Card)

MICHAEL BROCKERS GAME-BY-GAME



2019 Los	Ange	eles l	Ran	าร											
Game	W/L	P/S	Т	S	Α	Sk	Yds	Int	Yds	Lg	TD	PD	FF	FR	Yds
at Car 9/8	W	1/1	2	2	0	0.0	0.0	0	0	0	0	0	0	0	0
NO 9/15	W	1/1	3	1	2	1.0	11.0	0	0	0	0	0	0	0	0
at Cle 9/22	W	1/1	6	3	3	0.0	0.0	0	0	0	0	0	0	0	0
TB 9/29	L	1/1	4	1	3	0.0	0.0	0	0	0	0	1	0	0	0
at Sea 10/3	L	1/1	6	3	3	0.0	0.0	0	0	0	0	0	0	0	0
SF 10/13	L	1/1	5	1	4	0.0	0.0	0	0	0	0	0	0	0	0
at Atl 10/20	W	1/1	3	3	0	0.0	0.0	0	0	0	0	0	0	0	0
Cin 10/27	W	1/1	5	4	1	0.5	4.5	0	0	0	0	0	0	0	0
at Pit 11/10	L	1/1	3	1	2	0.0	0.0	0	0	0	0	0	0	0	0
Chi 11/17	W	1/1	5	2	3	0.0	0.0	0	0	0	0	0	0	0	0
Bal 11/25	L	1/1	8	4	4	1.0	4.0	0	0	0	0	0	0	0	0
at Ari 12/1	W	1/1	2	1	1	0.5	1.0	0	0	0	0	0	0	0	0
Sea 12/8	W	1/1	2	2	0	0.0	0.0	0	0	0	0	0	0	0	0
at Dal 12/15	L	1/1	5	4	1	0.0	0.0	0	0	0	0	0	0	0	0
at SF 12/21															
Ari 12/29															
Totals	8-6	14/14	60	32	28	3.0	20.5	0	0	0	0	1	0	0	0

2017 Los <i>A</i> Game Ind 9/10	Ange W/L W	les F P/S 1/1	Ran T	1 S S	A 3	Sk 0.0	Yds 0.0	Int 0	Yds 0	Lg	TD 0	PD 0	FF 0	FR 0	Yds	
Was 9/17	Ĭ	1/1	4	4	0	0.0	0.0	0	0	0	0	ő	0	0	0	
at SF 9/21	w	1/1	6	6	Ŏ	0.0	0.0	Ŏ	Õ	Õ	Õ	Õ	Ŏ	Ŏ	Ŏ	
at Dal 10/1	W	1/1	5	3	2	1.0	1.0	0	0	0	0	2	0	0	0	
Sea 10/8	L	1/1	4	2	2	0.0	0.0	0	0	0	0	0	0	0	0	
at Jax 10/15 Ari 10/22	W	1/1 1/1	5 5	4	1	1.0	5.0 0.0	0	0	0	0	0	0	0	0	
at NYG 11/5	W	1/1	5	4	1	0.0	0.0	0	0	0	0	ő	0	0	0	
Hou 11/12	W	1/1	4	2	2	1.0	3.0	ŏ	Õ	Ö	ő	1	Ŏ	ŏ	ŏ	
at Min 11/19	L	1/1	4	2	2	0.0	0.0	0	0	0	0	0	0	0	0	
NO 11/26	W	1/1	4	2	2	0.0	0.0	0	0	0	0	0	0	0	0	
at Ari 12/3 Phi 12/10	W	1/1 1/1	5	3	2	0.0	0.0 7.0	0	0	0	0	0	0	0	0	
at Sea 12/17	L W	1/1	ა 1	0	1	1.0 0.5	2.0	0	0	0	0	0	0	0	0	
at Ten 12/24	W	1/1	4	1	3	0.0	0.0	ő	0	0	Õ	1	ő	Õ	ő	
SF 12/31	Ĺ	1/0	Ó	Ó	Õ	0.0	0.0	Õ	Ö	Ö	Õ	Ó	Õ	Õ	0	
Totals	11-5	16/15	65	41	24	4.5	18.0	0	0	0	0	4	0	0	0	
2017 Posts Atl 1/6/18*	easo	n 1/1	1	0	1	0.5	3.5	0	0	0	0	0	0	0	0	
Totals * Denotes NF	0-1	1/1	1	0	1	0.5	3.5	Ö	Ö	Ŏ	Ō	Ō	Ö	Ō	ŏ	
Delibles INF	C VVIIC	Card	ria	JUII G	aine											

2015 St. L	ouis	Ran	าร												
Game	W/L	P/S	Т	S	Α	Sk	Yds	Int	Yds	Lg	TD	PD	FF	FR	Yds
Sea 9/13	W	1/1	13	6	7	0.0	0.0	0	0	Õ	0	0	0	0	0
at Was 9/20	L	1/1	9	6	3	0.0	0.0	0	0	0	0	0	0	0	0
Pit 9/27	L	1/1	5	4	1	0.0	0.0	0	0	0	0	0	0	0	0
at Ari 10/4	W	1/1	2	0	2	0.0	0.0	0	0	0	0	0	0	0	0
at GB 10/11	L	1/1	5	3	2	1.0	3.0	0	0	0	0	0	0	0	0
Cle 10/25	W	1/1	4	3	1	0.0	0.0	0	0	0	0	0	0	0	0
SF 11/1	W	1/1	6	4	2	1.0	3.0	0	0	0	0	0	0	0	0
at Min 11/8	L	1/1	4	4	0	0.0	0.0	0	0	0	0	0	0	0	0
Chi 11/15	L	1/1	4	3	1	0.0	0.0	0	0	0	0	0	0	0	0
at Bal 11/22	L	1/1	7	4	3	0.0	0.0	0	0	0	0	0	0	0	0
at Cin 11/29	L	1/1	3	3	0	0.0	0.0	0	0	0	0	0	0	0	0
Ari 12/6	L	1/1	3	0	3	0.0	0.0	0	0	0	0	0	0	0	0
Det 12/13	W	1/1	2	0	2	1.0	8.0	0	0	0	0	0	0	0	0
TB 12/17	W	1/1	3	2	1	0.0	0.0	0	0	0	0	0	0	0	0
at Sea 12/27	W	1/1	3	1	2	0.0	0.0	0	0	0	0	0	0	0	0
at SF 1/3/16	L	1/1	1	1	0	0.0	0.0	0	0	0	0	0	0	0	0
Totals	7-9	16/16	74	44	30	3.0	14.0	0	0	0	0	0	0	0	0

2013 St. Lo	uis	Ram	S												
Game	W/L	P/S	Т	S	Α	Sk	Yds	Int	Yds	Lg	TD	PD	FF	FR	Yds
Ari 9/8	W	1/1	4	3	1	0.0	0.0	0	0	0	0	0	0	0	0
at Atl 9/15	L	1/1	1	1	0	0.0	0.0	0	0	0	0	0	0	0	0
at Dal 9/22	L	1/1	5	2	3	0.0	0.0	0	0	0	0	0	0	0	0
SF 9/26	L	1/1	3	2	1	0.5	4.0	0	0	0	0	0	0	0	0
Jax 10/6	W	1/1	4	2	2	1.0	3.0	0	0	0	0	0	1	0	0
at Hou 10/13	W	1/1	7	7	0	2.0	4.0	0	0	0	0	0	0	0	0
at Car 10/20	L	1/1	2	0	2	0.0	0.0	0	0	0	0	0	0	0	0
Sea 10/28	L	1/1	6	1	5	0.0	0.0	0	0	0	0	0	0	0	0
Ten 11/3	L	1/1	5	4	1	0.0	0.0	0	0	0	0	0	0	0	0
at Ind 11/10	W	1/1	4	1	3	0.0	0.0	0	0	0	0	0	0	0	0
Chi 11/24	W	1/1	2	1	1	0.0	0.0	0	0	0	0	0	1	0	0
at SF 12/1	L	1/1	7	2	5	2.0	13.0	0	0	0	0	0	0	0	0
at Ari 12/8	L	1/1	6	2	4	0.0	0.0	0	0	0	0	0	0	0	0
NO 12/15	W	1/1	6	4	2	0.0	0.0	0	0	0	0	0	0	0	0
TB 12/22	W	1/1	3	0	3	0.0	0.0	0	0	0	0	0	0	0	0
at Sea 12/29	L	1/0	10	8	2	0.0	0.0	0	0	0	0	0	0	0	0
Totals	7-9	16/16	75	40	35	5.5	24.0	0	0	0	0	0	2	0	0

2018 Los A Game	Ange W/L	les I P/S	Ran T	ns S	Α	Sk	Yds	Int	Yds	Lg	TD	PD	FF	FR	Yds
at Oak 9/10	W	1/1	5	4	î	1.0	3.0	0	0	0	0	0	0	0	0
Ari 9/16	Ŵ	1/1	2	ó	2	0.0	0.0	ŏ	ŏ	ŏ	ŏ	ŏ	ŏ	ŏ	ŏ
LAC 9/23	W	1/1	1	1	0	0.0	0.0	0	0	0	0	0	0	0	0
Min 9/27	W	1/1	3	1	2	0.0	0.0	0	0	0	0	0	0	0	0
at Sea 10/7	W	1/1	4	1	3	0.0	0.0	0	0	0	0	0	0	0	0
at Den10/14	W	1/1	5	4	1	0.0	0.0	0	0	0	0	0	0	0	0
at SF 10/21	W	1/1	5	4	1	0.0	0.0	0	0	0	0	0	0	0	0
GB 10/28	W	1/1	2	2	0	0.0	0.0	0	0	0	0	0	0	0	0
at NO 11/4	L	1/1	5	4	1	0.0	0.0	0	0	0	0	0	0	0	0
Sea 11/11	W	1/1	3	3	0	0.0	0.0	0	0	0	0	0	0	0	0
KC 11/19	W	1/1	2	1	1	0.0	0.0	0	0	0	0	0	0	0	0
at Det 12/2	W	1/1	1	1	0	0.0	0.0	0	0	0	0	0	0	0	0
at Chi 12/9	Ŀ	1/1	6	4	2	0.0	0.0	0	0	0	0	0	0	0	0
Phi 12/16	L	1/1	5	2	3	0.0	0.0	0	0	0	0	0	0	0	0
at Ari 12/23	W	1/1	1	1	0	0.0	0.0	0	0	0	0	0	0	0	0
SF 12/30	W 13-3	1/1 16/16	<u>4</u>	<u>0</u> 33	<u>4</u> 21	0.0	0.0	0	0	0	0	0	0	0	0
Totals	13-3	16/16	54	33	21	1.0	3.0	U	U	U	U	U	U	U	U
2018 Posts	easo	n													
Dal 1/12/19 *	W	1/1	2	0	2	0.0	0.0	0	0	0	0	0	0	0	0
at NO 1/20/19	^W	1/1	4	2	2	0.0	0.0	0	0	0	0	1	0	0	0
NE 2/3/19!	L	1/1	7	5	2	0.0	0.0	0	0	0	0	0	0	0	0
Totals	2-1	3/3	13	7	6	0.0	0.0	0	0	0	0	_ 1	0	0	0
* Denotes NF	C Divi	sional	Play	off G	ame,	^ De	notes	NFC	Chan	npions	ship, !	Dend	otes	Supe	er
Bowl LIII															

2016 Los /	Ange	les R	Ram	ıs											
Game	W/L	P/S	Т	S	Α	Sk	Yds	Int	Yds	Lg	TD	PD	FF	FR	Yds
at SF 9/12	L	1/1	7	2	5	0.0	0.0	0	0	Õ	0	0	0	0	0
Sea 9/18	W	1/1	2	1	1	0.0	0.0	0	0	0	0	0	0	0	0
at TB 9/25	W	1/1	5	3	2	0.0	0.0	0	0	0	0	0	0	0	0
at Ari 10/2	W	1/1	5	3	2	0.0	0.0	0	0	0	0	0	0	0	0
Buf 10/9	L						li	nactiv	/e						
at Det 10/16	L	1/1	3	2	1	0.0	0.0	0	0	0	0	1	0	0	0
NYG 10/23	L						lı lı	nactiv	/e						
Car 11/6	L	1/1	1	0	1	0.0	0.0	0	0	0	0	0	0	0	0
at NYJ 11/13	W	1/1	3	1	2	0.0	0.0	0	0	0	0	0	0	0	0
Mia 11/20	L	1/1	5	3	2	0.0	0.0	0	0	0	0	0	0	0	0
at NO 11/27	L	1/1	6	4	2	0.0	0.0	0	0	0	0	0	0	0	0
at NE 12/4	L	1/1	6	5	1	0.0	0.0	0	0	0	0	1	0	0	0
Atl 12/11	L	1/1	4	3	1	0.0	0.0	0	0	0	0	1	0	0	0
at Sea 12/15	L	1/1	3	1	2	0.0	0.0	0	0	0	0	0	0	0	0
SF 12/24	L	1/1	5	3	2	0.0	0.0	0	0	0	0	0	1	0	0
<u>Ari 1/1/17</u>	L	1/1	3	2	1_	0.0	0.0	0	0	-	0	0	0	0	0
Totals	4-12	14/14	58	33	25	0.0	0.0	0	0	0	0	3	1	0	0

2014 St. L			s												
Game	W/L	P/S	Т	S	Α	Sk	Yds	Int	Yds	Lg	TD	PD	FF	FR	Yds
Min 9/7	L	1/1	3	2	1	0.0	0.0	0	0	Õ	0	0	0	0	0
at TB 9/14	W	1/1	1	0	1	0.0	0.0	0	0	0	0	0	0	0	0
Dal 9/21	L	1/1	6	4	2	0.0	0.0	0	0	0	0	0	0	0	0
Phi 10/5	L	1/1	1	0	1	0.0	0.0	0	0	0	0	0	0	1	0
SF 10/13	L	1/1	4	3	1	0.0	0.0	0	0	0	0	0	0	0	0
Sea 10/19	W	1/1	4	0	4	0.0	0.0	0	0	0	0	0	0	0	0
at KC 10/26	L	1/1	3	2	1	0.0	0.0	0	0	0	0	0	0	0	0
at SF 11/2	W	1/1	5	4	1	1.0	4.0	0	0	0	0	0	0	0	0
at Ari 11/9	L	1/1	2	0	2	0.0	0.0	0	0	0	0	0	0	0	0
Den 11/16	W	1/1	2	1	1	0.0	0.0	0	0	0	0	0	0	0	0
at SD 11/23	L	1/1	5	2	3	1.0	4.0	0	0	0	0	0	0	0	0
Oak 11/30	W	1/1	8	6	2	0.0	0.0	0	0	0	0	0	0	0	0
at Was 12/7	W	1/1	2	0	2	0.0	0.0	0	0	0	0	0	0	0	0
Ari 12/11	L	1/1	8	2	6	0.0	0.0	0	0	0	0	0	0	0	0
NYG 12/21	L	1/1	9	2	7	0.0	0.0	0	0	0	0	0	0	0	0
at Sea 12/28	L	1/1	10	3	7_	0.0	0.0	0	0	0	0	0	0	0	0
Totals	6-10	16/16	73	31	42	2.0	8.0	0	0	0	0	0	0	1	0

2012 St. L Game at Det 9/9 Was 9/16	ouis W/L L W	Ram P/S	S T	s	Α	Sk	İr	nactiv nactiv	re re	Lg	TD	PD	FF	FR	Yds
at Chi 9/23 Sea 9/30	L	1/1	2	0	2	0.0		nactiv		0	0	0	٥	0	0
Ari 10/4	W	1/1 1/1	2	0	2	0.0	0	0	0	0	0	0	0	0	0
at Mia 10/14	ĭ	1/1	1	0	1	0.0	0	0	ő	0	0	0	0	ő	0
GB 10/21	ī	1/1	7	4	3	1.0	4	Õ	Õ	Õ	Õ	Õ	Õ	Õ	ŏ
NE 10/28	Ē	1/0	2	Ó	2	0.0	0	Õ	Õ	Õ	Ō	Ĭ.	Õ	Õ	Ö
at SF 11/11	Т	1/1	5	3	2	1.5	8	0	0	0	0	0	0	0	0
NYJ 11/18	L	1/1	6	4	2	0.0	0	0	0	0	0	0	0	0	0
at Ari 11/25	W	1/1	6	3	3	0.0	0	0	0	0	0	0	0	0	0
SF 12/2	W	1/1	11	5	6	0.0	0	0	0	0	0	0	0	0	0
at Buf 12/9	W	1/1	6	5	1	1.5	6.5	0	0	0	0	0	1	0	0
Min 12/16	L	1/1	7	2	5	0.0	0	0	0	0	0	0	0	0	0
at TB 12/23	W	1/1	5	1	4	0.0	0	0	0	0	0	1	0	0	0
at Sea 12/30	L_	1/1	3	2	_1_	0.0	0	0	0	0	0	0	0	0	0
Totals	7-8-1	13/12	63	31	32	4.0	18.5	0	0	0	0	2	1	0	0



TRANSACTIONS: Signed to the Rams active roster (12/31/15)... added to the practice squad (9/6/15), after being released (9/5/15)...originally joined the team as an undrafted free agent (5/8/15)

PRO: Fourth-year pro has played in 52 regular season games and one playoff game...earned his first career start and set career-highs in every offensive category in 2017 while also playing a prominent role on special teams.

2019 SEASON: Re-signed with the Rams in the 2019 offseason as a primary backup for RB Todd Gurley II...at Dallas (12/15): Played three offensive snaps and 17 special teams snaps...did not record any stats...vs. Seattle (12/8): Carried the ball five times for 21 yards...posted his fourth rushing touchdown of the season, the fifth of his career...at Arizona (12/1): Rushed six times for 30 yards...played 18 offensive snaps and nine special teams plays...vs. Baltimore (11/25): Rushed the ball one time for no gain...played two offensive snaps and 18 special teams plays...vs. Chicago (11/17): Carried the ball five times for 15 yards...recorded a 5-yard touchdown run, his third score of the season...at Pittsburgh (11/10): Played 12 offensive snaps and 12 special teams plays...rushed the ball five times for 10 total yards...vs. Cincinnati (10/27): Declared inactive...at Atlanta (10/20): Declared inactive...vs. San Francisco (10/13): Started at running back...rushed 11 times for 40 yards...at Seattle (10/3): Rushed one time three yards...played three offensive played (four percent) and 17 (55 percent) of the special teams plays... added one tackle on special teams...vs. Tampa Bay (9/29): Carried the ball five times for 14 yards...at Cleveland (9/22): Played 17 offensive snaps...recorded three rushing attempts for seven yards...vs. New Orleans (9/15): Played 25 offensive snaps (36 percent)...recorded 37 rushing yards on six attempts (6.2 yards/rush)...added one reception for 10 yards...at Carolina (9/8): Posted 53-yards rushing on 11 carries, the fourth-best single-game rushing total of his career...recorded his first multtouchdown game of his career...played 21 offensive snaps (27 percent) and nine special teams plays (26 percent).

2018 SEASON: at Oakland (9/10): Saw action at running back and on special teams...rushed once for five yards...caught two passes for nine yards...vs. Arizona (9/16): Saw action at running back and on special teams...led the team with 46 rushing yards on 12 carries...caught one pass on a successful two-point conversion...vs. Chargers (9/23): Saw action at running back and special teams...carried the ball five times for 42 yards (8.4 yards/rush)...vs. Minnesota (9/27): Played on offense and special teams, did not record any stats...at Seattle (10/7): Played 14 special teams snaps...at Denver (10/14): Posted five rushing attempts for 24 yards...averaged 4.8 yards per rush...played 15 special teams plays...at San Francisco (10/21): Played on offense and special teams...led the team with a career-high 65 yards rushing...averaged 5.0 yards per carry...vs. Green Bay (10/28): Played on offense and special teams...recorded one rush

for seven yards...at New Orleans (11/4): Played six offensive snaps and 10 special teams snaps...caught one pass for 18 yards and a touchdown, marked his first-career receiving touchdown... vs. Seattle (11/11): Appeared on offense and special teams... recorded one reception for 10 yards...vs. Kansas City (11/19): Played 14 offensive snaps and 15 special teams snaps...rushed four times for 15 yards...at Detroit (12/2): Rushed twice for a total of eight yards...at Chicago (12/9): Declared inactive.

2017 SEASON: Played in 11 regular season games and made one start...finished the season setting career-highs in carries (63), rushing yards (246), receptions (nine) and receiving yards (53)... vs. Indianapolis (9/10): Saw action on offense and special teams...recorded his first career touchdown on a three-yard rush... at Jacksonville (10/16): Saw action at running back and on special teams...registered 17 yards on three carries...scooped up a Jaguars' blocked punt at their eight-yard line and ran it in for a touchdown...vs. Arizona (10/22): Saw action at running back... rushed for 48 yards on 11 carries...made a seven-yard reception... at New York Giants (11/5): Saw action at running back...rushed for a career-high 57 yards on a career-high 15 carries...at Seattle (12/17): Saw action at running back...rushed for 45 yards on 10 carries (4.5 avg.)...vs. San Francisco (12/31): Made first-career start at running back...had 14 carries for 54 yards...recorded a career-long 20-yard rush...Wild Card vs. Atlanta (1/6/18): Saw action at running back and on special teams...recorded 14 rushing yards on two carries.

2016 SEASON: Played in all 16 games, rushed 18 times for 39 yards...finished with three special teams tackles...at San Francisco (9/12): Recorded one rush for five yards and one reception for eight yards..vs. Buffalo (10/9): Saw action on offense and special teams...helped the Rams get into opponent territory with a career-long 26-yard reception in the fourth quarter...vs. Atlanta (12/11): Rushed four times for 14 yards, with a 10 yard long...at Seattle (12/15): Hauled in one pass for 12 yards while also rushing one time.

2015 SEASON: Played in one game for the Rams.

COLLEGE: Played at Texas for four seasons, appearing in 44 games (25 starts). In his four-year career with the Longhorns, Brown tallied 2,678 rushing yards on 630 carries (4.3 yards/rush) with 24 touchdowns. Also recorded 51 receptions resulting in 382 yards (7.5 yards/reception) and three touchdowns. As a true freshman in 2011, rushed for 742 yards and five touchdowns, earning the Big 12's Newcomer of the Year award. As a junior in 2013, Brown's 904 rushing yards and 1,099 all-purpose yards led the Longhorns. Started all 13 games at running back as a senior in 2014, was a second-team All-Big 12 selection.

PERSONAL: Born in Biloxi, Miss., on May 15, 1993...Brown's father, Tommy, played collegiately at Northwest Mississippi JUCO from 1982-84...graduated from Texas with a degree in physical culture and sports in December 2014.

MALCOLM BROWN NFL STATISTICS



					REGUL	AR SEAS	ON					
				F	Receiving	g			Rushi	ing		
Year	Team	G/S	No.	Yards	Avg.	Long	TD	Att.	Yards	Avg.	Long	TD
2015	St. Louis Rams	1/0	1	-2	-2.0	-2	0	4	17	4.3	13	0
2016	Los Angeles Rams	16/0	3	46	15.3	26	0	18	39	2.2	10	0
2017	Los Angeles Rams	11/1	9	53	5.9	16	0	63	246	3.9	20	1
2018	Los Angeles Rams	12/0	5	52	10.4	18t	1	43	212	4.9	19	0
2019	Los Angeles Rams	12/1	1	10	10.0	10	0	59	230	3.9	17	4
Totals	•	52/2	19	159	8.4	26	1	187	744	4.0	20	5

					POST	ISEASON	l					
				I	Receivin	g			Rush	ing		
Year	Team	G/S	No.	Yards	Avg.	Long	TD	Att.	Yards	Avg.	Long	TD
2017	Los Angeles Rams	1/0	0	0	0.0	0	0	2	14	7.0	11	0
Totals		1/0	0	n	0.0	0	n	2	14	7.0	11	0

Additional Career Statistics: Returned a blocked punt 8 yards for a touchdown at Jacksonville (10/15/17). Special teams tackles: 2019 (1), 2016 (3).

Regular Season Single Game Career Highs: Rushes – 15, at New York Giants (11/5/17) Rush yards – 65, at San Francisco (10/21/18)

Postseason Single Game Career Highs:

Rushes – 2, vs. Atlanta (1/6/18, NFC Wild Card) Rush yards – 14, vs. Atlanta (1/6/18, NFC Wild Card)

MALCOLM BROWN GAME-BY-GAME



2019 Los A	Ingele	s Ra	ms											
	•			eiving	ı				Rushi	ng				
Game	W/L	P/S	No.	Yards	Avg.	Long	TD	Att.	Yards	Ävg.	Long	TD		
at Car 9/8	NO 9/15 W 1/0 1 10 10.0 10 0 6 37 6.2 13 0													
NO 9/15	W	1/0	1	10	10.0	10	0			6.2	13	0		
at Cle 9/22 W 1/0 0 0 0.0 0 0 3 7 2.3 4 0 TB 9/29 L 1/0 0 0 0.0 0 0 5 14 2.8 6 0														
at Cle 9/22 W 1/0 0 0 0.0 0 0 3 7 2.3 4 0 TB 9/29 L 1/0 0 0 0.0 0 0 5 14 2.8 6 0 at Sea 10/3 L 1/0 0 0 0.0 0 0 1 3 3.0 3 0 SF 10/13 L 1/1 0 0 0.0 0 0 11 40 3.6 10 0														
at Sea 10/3	L	1/0	0	0	0.0	0	0	1	3	3.0	3	0		
SF 10/13	L	1/1	0	0	0.0	0	0	11	40	3.6	10	0		
at Atl 10/20	W					Inactive	Э							
Cin 10/27	W					Inactive	Э							
at Pit 11/10	L	1/0	0	0	0.0	0	0	5	10	2.0	5	0		
Chi 11/17	W	1/0	0	0	0.0	0	0	5	15	3.0	6	1		
Bal 11/25	L	1/0	0	0	0.0	0	0	1	0	0.0	0	0		
at Ari 12/1	W	1/0	0	0	0.0	0	0	6 5	30	5.0	12	0		
Sea 12/8	W	1/0	0	0	0.0	0	0	5	21	4.2	17	1		
at Dal 12/15	L	1/0	0	0	0.0	0	0	0	0	0	0	0		
at SF 12/21														
Ari 12/29														
Totals	8-6	12/1	1	10	10.0	10	0	59	230	3.9	17	4		

2017 Los A	ngele	s Ra	ms									
_				eiving					Rushi			
Game	W/L	P/S		Yards		Long	TD	Att.	Yards			TD
Ind 9/10	W	1/0	0	0	0.0	0	0	7	16	2.3	5	1
Was 9/17	L	1/0	1	-4	-4.0	-4	0	0	0	0.0	0	0
at SF 9/21	W					Inactive	•					
at Dal 10/1	W	1/0	1	14	14.0	14	0	1	0	0.0	0	0
Sea 10/8	L	1/0	2	29	14.5	16	0	0	0	0.0	0	0
at Jax 10/15	W	1/0	0	0	0.0	0	0	3	17	5.7	8	0
Ari 10/22	W	1/0	1	7	7.0	7	0	11	48	4.4	11	0
at NYG 11/5	W	1/0	0	0	0.0	0	Ó	15	57	3.8	16	0
Hou 11/12	W				- 1	nactive						
at Min 11/19	i					nactive						
NO 11/26	W					nactive						
at Ari 12/3	W				Ì	nactive						
Phi 12/10	Ë	1/0	0	0	0.0	0	0	1	5	5.0	5	0
at Sea 12/17	w	1/0	Ŏ	Õ	0.0	Ŏ	ŏ	10	45	4.5	14	ŏ
at Ten 12/24	W	1/0	Ŏ	Õ	0.0	Õ	Ŏ	1	4	4.0	4	ŏ
SF 12/3	ï	1/1	4	7	1.8	5	Õ	14	54	3.9	20	Õ
Totals	11-5	11/1	9	53	5.9	16	ŏ	63	246	3.9	20	
			•	30	0		•	30		0		•
2017 Postseas	on											
ATI 4/0/40		410	^	^	0.0	^	^	0	4.4	7.0	44	^

2018 Los A	ngele	s Ra	ms									
	5			eiving					Rushi	na		
Game	W/L	P/S			Avg.	Long	TD	Att.	Yards		Long	TD
at Oak 9/10	W	1/0	2	18	9.0	9	0	1	5	5.0	5	0
Ari 9/16	W	1/0	0	0	0.0	0	0	12	46	3.8	19	0
LAC 9/23	W	1/0	Õ	Ŏ	0.0	Ö	Õ	5	42	8.4	14	Õ
Min 9/27	W	1/0	Ö	Ö	0.0	Ö	Õ	Ö	0	0.0	0	Õ
at Sea 10/7	W	1/0	Ö	Ö	0.0	Ö	Õ	Ö	Õ	0.0	Õ	Õ
at Den 10/14	W	1/0	Õ	Ŏ	0.0	Õ	Õ	5	24	4.8	9	Õ
at SF 10/21	W	1/0	Ĭ	6	6.0	Õ	Õ	13	65	5.0	10	Ō
GB 10/28	W	1/0	Ó	Õ	0.0	Õ	Õ	1	7	7.0	7	Õ
at NO 11/4	Ĺ	1/0	Ĩ	18	18.0	18t	Ĭ.	Ó	Ö	0.0	Ö	Õ
Sea 11/11	W	1/0	1	10	10.0	10	Ó	Ö	Õ	0.0	Õ	Ō
KC 11/19	W	1/0	Ó	0	0.0	0	Õ	4	15	3.8		Ō
at Det 12/2	W	1/0	Õ	Ŏ	0.0	Ö	Õ	2	8	4.0	8 7	Õ
at Chi 12/9	L				1	nactive						
Phi 12/16												
at Ari 12/23												
SF 12/30												
Totals	11-2	12/0	5	52	10.4	18t	1	43	212	4.9	19	0
2016 Los A	naolo	c Da	me									
2016 Los A	iigele	s na		eiving	ı			F	Rushin	n		
Game	W/L	P/S				Long	TD				Long	TD
at SF 9/12	1	1/0	1	8	8.0	8	0	1	5	5.0	5	0
Sea 9/18	w	1/0	Ó	ŏ	0.0	ŏ	ŏ	ò	ŏ	0.0	ŏ	ő
0.000		., 0	9	•	0.0	-	-	•	-	0.0	-	

			Rec	eiving				F	Rushin	g		
Game	W/L	P/S	No.	Yards	Avg.	Long	TD	Att.	Yards	Avg.	Long	TD
at SF 9/12	L	1/0	1	8	8.0	8 -	0	1	5	5.0	5	0
Sea 9/18	W	1/0	0	0	0.0	0	0	0	0	0.0	0	0
at TB 9/25	W	1/0	0	0	0.0	0	0	0	0	0.0	0	0
at Ari 10/2	W	1/0	0	0	0.0	0	0	0	0	0.0	0	0
Buf 10/9	L	1/0	1	26	26.0	26	0	2	2	1.0	2	0
at Det 10/16	L	1/0	0	0	0.0	0	0	0	0	0.0	0	0
NYG 10/23	L	1/0	0	0	0.0	0	0	0	0	0.0	0	0
Car 11/6	L	1/0	0	0	0.0	0	0	1	0	0.0	0	0
at NYJ 11/13	W	1/0	0	0	0.0	0	0	0	0	0.0	0	0
Mia 11/20	L	1/0	0	0	0.0	0	0	0	0	0.0	0	0
at NO 11/27	L	1/0	0	0	0.0	0	0	3	9	3.0	4	0
at NE 12/4	L	1/0	0	0	0.0	0	0	0	0	0.0	0	0
Atl 12/11	L	1/0	0	0	0.0	0	0	4	14	3.5	10	0
at Sea 12/15	L	1/0	1	12	12.0	12	0	1	-4	-4.0	-4	0
SF 12/24	L	1/0	0	0	0.0	0	0	1	2	2.0	2	0
Ari 1/1/17	L	1/0	0	0	0.0	0	0	5	11	2.2	4	0
Totals	4-12	16/0	3	46	15.3	26	0	18	39	2.2	10	0



41 CHRISTIAN

Safety // Midwestern St. // Spring, Texas

Ht./Wt.: 5-11/207 NFL Exp.: 4th (4th Rams) GP/GS, (Playoffs): 53/1, (3/0) Birth Date: 10/27/1994 Acquired: W(AZ)-2016

TRANSACTIONS: Acquired via waivers by the Rams (9/28/16)... released by the Cardinals (9/27/16)... originally entered the NFL as Arizona's fifth-round draft choice (167th overall) in the 2016 NFL Draft (5/6/16).

PRO: Fourth-year pro, acquired by the Rams via waivers from Arizona...appeared in 53 regular season games with one start and played three postseason contests for the Rams...tallied 68 career tackles on defense and 14 career special teams tackles.

2019 SEASON: Enters his fourth season with the Rams serving as a reserve safety and major special teams contributor...earned his first start in a Week 8 win against the Bengals in London...at Dallas (12/15): Played six defeniese snaps and 29 special teams plays (97 percent)...vs. Seattle (12/8): Played 16 defensive snaps and 20 special teams plays...recorded two solo tackles...at Arizona (12/1): Played 23 defensive snaps and and 15 special teams plays...recorded two solo tackles on defense...vs. Baltimore (11/25): Played 47 defensive snaps and 22 special teams plays... recorded one assisted tackle on defense...vs. Chicago (11/17): Played 42 defensive snaps (55 percent)....recorded three tackles (two solo)...added one pass defensed...recorded one special teams tackle...at Pittsburgh (11/10): Played 36 defensive snaps and 33 special teams plays...added two tackles on defense (one solo)...vs. Cincinnati (10/27): Started at safety as the Rams opened with a three-safety set ... recorded five solo takles ... at Atlanta (10/20): Played 44 defensive snaps (80 percent) and 24 special teams plays (71 percent)...recorded tackles in defensive action (three solo), including one tackle for loss...vs. San Francisco (10/13): Played three defensive snaps (four percent) and 13 special teams snaps (50 percent)...posted one special teams tackle...at Seattle (10/3): Finished with three tackles (two solo) on defense...played 18 defensive snaps (24 percent) and 25 special teams plays (81 percent)...vs. Tampa Bay (9/29): Saw action on defense and special teams...recorded one assisted tackle in defensive action...added one assisted tackle in special teams play...at Cleveland (9/22): Played 19 special teams plays (79 percent)...did not record any stats...vs. New Orleans (9/15): Played 22 special teams snaps (81 percent)...did not record any statistics...at Carolina (9/8): Finished fifth on the team with four tackles (two solo) on defense...recorded one special teams assisted tackle...played 41 defensive snaps (61 percent) and 18 special teams plays (51 percent).

2018 SEASON: Played in all 16 games...finished with 33 total tackles (26 solo), one pass defensed and one quarterback hit... vs. Arizona (9/16): Saw action on defense and special teams... recorded five tackles (four solo) on defense...vs. Chargers (9/23): Saw action on defense and special teams...recorded three solo tackles on defense...vs. Minnesota (9/27): Played on defense and special teams...recorded six tackles (five solo) on defense...added first-career pass defensed...at Seattle (10/7):

Played on defense and special teams, recorded one assisted tackle...scooped up a deflected punt and returned it 11 yards...at Denver (10/14): Played 21 special teams snaps and posted one special teams tackle...played 26 defensive snaps and recorded two tackles (one solo)...vs. Kansas City (11/19): Played 34 special teams snaps and 18 defensive snaps...recorded one solo tackle on defense and one solo special teams stop...at Detroit (12/2): Contributed on defense and special teams...totaled three tacklés (two solo) on defense...vs. Philadelphia (12/16): Played 10 snaps on defense in addition to 26 special teams plays... recorded one solo tackle on defense...vs. San Francisco (12/30): Played 38 defensive snaps and 15 special teams plays...recorded four defensive tackles (two solo)...Divisional Round vs. Dallas (1/12/19): Made his playoff debut...played two defensive snaps and 19 special teams snaps... Championship Round at New Orleans (1/20/19): Played 28 special teams snaps, tied for the most on the team...Super Bowl LIII (2/3/19): Played one defensive snap and 22 special teams plays.

2017 SEASON: Appeared in 12 games before being placed on injured/reserve (12/27/17)...finished the regular season with six tackles on defense and four tackles on special teams...vs. Arizona (10/22): Saw action on defense and on special teams... collected one tackle...at Seattle (12/17): Saw action on defense and on special teams...had one solo tackle...added two tackles on special teams...at Tennessee (12/24): Saw action on defense and on special teams...registered one tackle on defense.

2016 SEASON: Played in 11 games in his rookie season before being placed on injured/reserve on December 19...finished the season with three special teams tackles...at Arizona (10/2): Made his NFL debut playing on defense and special teams...vs. Buffalo (10/9): Appeared on defense and special teams...recorded two special teams tackles...at New York Jets (11/13): Served as a key contributor on special teams, registered one special teams

COLLEGE: Finished his career at Midwestern State as the Mustangs' all-time leading tackler...a three-time First-Team All-Lone Star Conference selection...played in 41 games (30 starts)... recorded 295 tackles, three interceptions, four fumble recoveries, with one returned for touchdown, and three forced fumbles... as a special teams performer, returned a botched punt for a touchdown...in addition to being named a First-Team All-American, was the recipient of the Cliff Harris Award, an honor given to the nation's top small college defensive player as a senior.

PERSONAL: Name pronounced "MAR-key"...attended Spring High School in Spring, Texas...registered 90 tackles, two touchdowns and two fumble recoveries, making him a first-team All-District 13-5A selection as a senior in 2011.

MARQUI CHRISTIAN NFL STATISTICS



					RE	EGULAF	R SEAS	ON							
		Tack	les				Inte	rcept	ions				Fur	nbles	
Year	Team	G/S	Total	Solo	Asst.	Sacks	Yards	Int.	Yards	Long	TD	PD	FF	FR	Yards
2016	Los Angeles Rams	11/0	0	0	0	0.0	0.0	0	0	0	0	0	0	0	0
2017	Los Angeles Rams	12/0	6	4	2	0.0	0.0	0	0	0	0	0	0	0	0
2018	Los Angeles Rams	16/0	33	26	7	0.0	0.0	0	0	0	0	1	0	0	0
2019	Los Angeles Rams	14/1	29	22	7	0.0	0.0	0	0	0	0	2	0	0	0
Totals	•	53/1	68	52	16	0.0	0.0	0	0	0	0	3	0	0	0

DC	ารา	P	\Box	9	0	N
Р(1.5		$-\mu$		w	IV

		Tack	les				Inte	ercept	ions				Fur	nbles	
Year	Team	G/S	Total	Solo	Asst.	Sacks	Yards	Int.	Yards	Long	TD	PD	FF	FR	Yards
2018	Los Angeles Rams	3/0	0	0	0	0.0	0.0	0	0	0	0	0	0	0	0
Totals	<u> </u>	3/0	0	0	0	0.0	0.0	0	0	0	0	0	0	0	0

Additional Career Statistics: Special Teams Tackles: 2019 (4), 2018 (3), 2017 (4), 2016 (3).

MARQUI CHRISTIAN GAME-BY-GAME



2019 Los	2019 Los Angeles Rams Game Wil P/S T S A Sk Yds Int Yds Lg TD PD FF FR Yds														
Game	W/L	P/S	T	S	Α	Sk	Yds	Int	Yds	Lg	TD	PD	FF	FR	Yds
at Car 9/8	W	1/0	4	2	2	0.0	0.0	0	0	Õ	0	0	0	0	0
NO 9/15	W	1/0	0	0	0	0.0	0.0	0	0	0	0	0	0	0	0
at Cle 9/22	W	1/0	0	0	0	0.0	0.0	0	0	0	0	0	0	0	0
TB 9/29	L	1/0	1	1	0	0.0	0.0	0	0	0	0	0	0	0	0
at Sea 10/3	L	1/0	3	2	1	0.0	0.0	0	0	0	0	0	0	0	0
SF 10/13	L	1/0	0	0	0	0.0	0.0	0	0	0	0	0	0	0	0
at Atl 10/20	W	1/0	5	3	2	0.0	0.0	0	0	0	0	0	0	0	0
Cin 10/27	W	1/1	6	6	0	0.0	0.0	0	0	0	0	1	0	0	0
at Pit 11/10	L	1/0	2	1	1	0.0	0.0	0	0	0	0	0	0	0	0
Chi 11/17	W	1/0	3	2	1	0.0	0.0	0	0	0	0	1	0	0	0
Bal 11/25	L	1/0	1	1	0	0.0	0.0	0	0	0	0	0	0	0	0
at Ari 12/1	W	1/0	2	2	0	0.0	0.0	0	0	0	0	0	0	0	0
Sea 12/8	W	1/0	2	2	0	0.0	0.0	0	0	0	0	0	0	0	0
at Dal 12/15	L	1/0	0	0	0	0.0	0.0	0	0	0	0	0	0	0	0
at SF 12/21															
<u>Ari 12/29</u>															
Totals	8-6	14/1	27	20	7	0.0	0.0	0	0	0	0	2	0	0	0

Game W/L P/S T S A Sk Yds Int Yds Lo TD PD FF FR Yds																
Game	W/L	P/S	Т	S	Α	Sk	Yds	Int	Yds	Lg	TD	PD	FF	FR	Yds	
at Oak 9/10	W	1/0	3	3	0	0.0	0.0	0	0	Õ	0	0	0	0	0	
Ari 9/16	W	1/0	5	4	1	0.0	0.0	0	0	0	0	0	0	0	0	
LAC 9/23	W	1/0	3	3	0	0.0	0.0	0	0	0	0	0	0	0	0	
Min 9/27	W	1/0	6	5	1	0.0	0.0	0	0	0	0	1	0	0	0	
at Sea 10/7	W	1/0	1	0	1	0.0	0.0	0	0	0	0	0	0	0	0	
at Den10/14	W	1/0	2	1	1	0.0	0.0	0	0	0	0	0	0	0	0	
at SF 10/21	W	1/0	1	1	0	0.0	0.0	0	0	0	0	0	0	0	0	
GB 10/28	W	1/0	0	0	0	0.0	0.0	0	0	0	0	0	0	0	0	
at NO 11/4	L	1/0	1	1	0	0.0	0.0	0	0	0	0	0	0	0	0	
Sea 11/11	W	1/0	1	1	0	0.0	0.0	0	0	0	0	0	0	0	0	
KC 11/19	W	1/0	1	1	0	0.0	0.0	0	0	0	0	0	0	0	0	
at Det 12/2	W	1/0	3	2	1	0.0	0.0	0	0	0	0	0	0	0	0	
at Chi 12/9	L	1/0	1	1	0	0.0	0.0	0	0	0	0	0	0	0	0	
Phi 12/16	L	1/0	1	1	0	0.0	0.0	0	0	0	0	0	0	0	0	
at Ari 12/23	W	1/0	0	0	0	0.0	0.0	0	0	0	0	0	0	0	0	
SF 12/30	W	1/0	2	2	2	0.0	0.0	0	0	0	0	0	0	0	0	
Totals	13-3	16/0	33	26	7	0.0	0.0	0	0	0	0	1	0	0	0	

2018 Postseason

2017 Los Angeles Rams Game W/L P/S T S A Sk Yds Int Yds Lg TD PD FF FR Yds															
Game	WL		Ť	S	Α	Sk	Yds	Int	Yds	La	TD	PD	FF	FR	Yds
Ind 9/10	W						nactiv			•					
Was 9/17	L					lı lı	nactiv	е							
at SF 9/21	W					lı lı	nactiv	е							
at Dal 10/1	W	1/0	0	0	0	0.0	0.0	0	0	0	0	0	0	0	0
Sea 10/8	L	1/0	1	1	0	0.0	0.0	0	0	0	0	0	0	0	0
at Jax 10/15	W	1/0	0	0	0	0.0	0.0	0	0	0	0	0	0	0	0
Ari 10/22	W	1/0	1	0	1	0.0	0.0	0	0	0	0	0	0	0	0
at NYG 11/5	W	1/0	2	1	1	0.0	0.0	0	0	0	0	0	0	0	0
Hou 11/12	W	1/0	0	0	0	0.0	0.0	0	0	0	0	0	0	0	0
at Min 11/19	L	1/0	0	0	0	0.0	0.0	0	0	0	0	0	0	0	0
NO 11/26	W	1/0	0	0	0	0.0	0.0	0	0	0	0	0	0	0	0
at Ari 12/3	W	1/0	0	0	0	0.0	0.0	0	0	0	0	0	0	0	0
Phi 12/10	W	1/0	0	0	0	0.0	0.0	0	0	0	0	0	0	0	0
at Sea 12/17	W	1/0	1	1	0	0.0	0.0	0	0	0	0	0	0	0	0
at Ten 12/24	W	1/0	1	0	1	0.0	0.0	0	0	0	0	0	0	0	0
SF 12/31	L						ured F	Reser	ve						
Totals	11-5	12/0	6	3	3	0.0	0.0	0	0	0	0	0	0	0	0

2016 Los	Ange	les F	Ram	ıs											
Game	W/L	P/S	Т	S	Α	Sk	Yds	Int	Yds	Lg	TD	PD	FF	FR	Yds
at SF 9/12	L					No	ot on T	Team		•					
Sea 9/18	W					No	ot on T	Team							
at TB 9/25	W					No	ot on T	Team							
at Ari 10/2	W	1/0	0	0	0	0.0	0.0	0	0	0	0	0	0	0	0
Buf 10/9	L	1/0	0	0	0	0.0	0.0	0	0	0	0	0	0	0	0
at Det 10/16	L	1/0	0	0	0	0.0	0.0	0	0	0	0	0	0	0	0
NYG 10/23	L	1/0	0	0	0	0.0	0.0	0	0	0	0	0	0	0	0
Car 11/6	L	1/0	0	0	0	0.0	0.0	0	0	0	0	0	0	0	0
at NYJ 11/13	W	1/0	0	0	0	0.0	0.0	0	0	0	0	0	0	0	0
Mia 11/20	L	1/0	0	0	0	0.0	0.0	0	0	0	0	0	0	0	0
at NO 11/27	L	0/0	0	0	0	0.0	0.0	0	0	0	0	0	0	0	0
at NE 12/4	L	1/0	0	0	0	0.0	0.0	0	0	0	0	0	0	0	0
Atl 12/11	L	1/0	0	0	0	0.0	0.0	0	0	0	0	0	0	0	0
at Sea 12/15	L	1/0	0	0	0	0.0	0.0	0	0	0	0	0	0	0	0
SF 12/24	L	0/0					ured F								
Ari 1/1/17	L	0/0				Inj	ured F	Rese	rve						
Totals	4-12	11/0	0	0	0	0.0	0	0	0	0	0	0	0	0	0



TRANSACTIONS: Traded to the Rams (4/5/18)...Patriots exercised fifth-year option (4/29/17)...traded to New England (3/10/17)...selected by New Orleans as a first-round draft choice (20th overall) (5/18/14).

PRO: Sixth-year pro has played in 86 regular season games with 74 starts...totaled 395 receptions for 5,651 yards and 33 receiving touchdowns...one of only four players to record at least three seasons of 1,000-plus receiving yards and seven touchdowns before his 25th birthday, (Randy Moss, John Jefferson and Odell Beckham Jr.)...joins only WR Antonio Brown as only wide receivers with at least 1,000 receiving yards and seven touchdowns in each season from 2015-17...became the first player in NFL history to record three consecutive 1,000-plus yard seasons on three different teams...started back-to-back Super Bowls.

2019 SEASON: Returns for his second season as a starting wide receiver with the Rams...at Dallas (12/15): Started at wide receiver...caught four passes for 46 yards...vs. Seattle (12/8): Played 27 offensive snaps...did not record any stats...at Arizona (12/1): Started at wide receiver...caught two passes for 24 yards with a 28-yard long...vs. Baltimore (11/25): Started at wide receiver...caught two passes for 32 yards with a 22-yard long...vs. Chicago (11/17): Declared inactive...at Pittsburgh (11/10): Declared inactive...vs. Cincinnati (10/27): Started at wide receiver...did not record any stats...at Atlanta (10/20): Started at wide receiver...caught four passes for 59 yards (14.8 yards/reception)...vs. San Francisco (10/13): Started at wide receiver...caught three passes for 18 yards...at Seattle (10/3): Started at wide receiver...caught one pass for 29 yards...rushed the ball once for a 27-yard gain...left the game early due to injury...vs. Tampa Bay (9/29): Started at wide receiver...caught six passes for 71 yards...at Cleveland (9/22): Started at wide receiver...posted eight receptions for a team-high 112 yards... marked his 15th-career 100-plus yard receiving game...vs. New Orleans (9/15): Started at wide receiver...caught a season-long 57-yard reception on L.A.'s opening drive...finished with 74 yards receiving on three receptions (24.7 yards/reception)...scored his first touchdown on the season, a two-yard reception...at Carolina (9/8): Started at wide receiver and caught two passes for 39 yards...averaged 19.5 yards per reception with a 24-yard long.

2018 SEASON: Started all 16 games in his first season with the Rams...finished with a career-best 1,204 receiving yards and had his fourth-consecutive season with 1,000-plus receiving yards... tallied five receiving touchdowns...rushed the ball 10 times for 68 yards and one touchdown...at Oakland (9/10): Caught five passes for 87 yards...rushed the ball once for a six-yard gain... drew two pass interference calls resulting in 87 penalty yards... vs. Arizona (9/16): Led the team in receptions (seven) and yards (159)...the 159 yards receiving was the third-highest output of his career...vs. Chargers (9/23): Started and recorded seven receptions for 90 yards...averaged 12.9 yards per reception... vs. Minnesota (9/27): Started and recorded 116 yards on seven receptions, his 11th-career 100-plus yard receiving outing... posted first touchdown as a Ram...was one-of-three Rams wide receivers to record over 100 yards receiving, marking the first time three wide receivers have gone over 100 yards receiving, fourth time in franchise history three different pass catchers have posted over 100 yards receiving in a game...at Seattle (10/7): Started but

did not record any stats before exiting the game with an injury in the second quarter...at Denver (10/14): Started at wide receiver... tallied two receptions for 53 yards (26.5 yards/reception)...at San Francisco (10/21): Started at wide receiver...caught four passes for 64 yards (16.0 yards/reception)...scored his second touchdown as a Ram, his 29th-career touchdown...rushed the ball once for a seven-yard gain...vs. Green Bay (10/28): Started at wide receiver...recorded three receptions for 74 yards...added two rushes resulting in nine yards...at New Orleans (11/4): Started at wide receiver...recorded a team-best 114 yards receiving on six receptions...marked his third 100-plus receiving yard game as a Ram...vs. Seattle (11/11): Started at wide receiver...recorded 10 receptions for 100 yards...added one rushing attempt, a nineyard touchdown scamper...vs. Kansas City (11/19): Started at wide receiver...recorded eight receptions for 107 yards...his third-straight 100 yard-plus outing...at Detroit (12/2): Started and recorded four receptions for 62 yards...averaged 15.5 yards per reception...eclipsed the 1,000-yard receiving mark for the fourthstraight season...played one snap on special teams...at Chicago (12/9): Started at wide receiver...caught three passes for 22 yards...vs. Philadelphia (12/16): Started at wide receiver...caught six passes for 59 yards...surpassed the 5,000 yard receiving mark in his career...vs. Arizona (12/23): Started at wide receiver... caught three passes for 35 yards...rushed the ball three times for 27 yards with a 17-yard long...vs. San Francisco (12/30): Started at wide receiver and led the team with 62 yards receiving on five receptions...tallied two receiving touchdowns, his first multitouchdown game with L.A., the sixth of his career...Divisional Round vs. Dallas (1/12/19): Started at wide receiver...caught four passes for 65 yards (16.3 yards/reception)...tallied one rushing attempt for a five-yard gain...Championship Round at New Orleans (1/20/19): Started at wide receiver...led the team with 107 yards receiving on seven receptions...averaged 15.3 yards per reception...Super Bowl LIII (2/3/19): Started his secondconsecutive Super Bowl at wide receiver...led the Rams with 120 yards receiving on eight catches (15.0 yards/reception).

2017 SEASON: Played in all 16 regular season games with 15 starts and totaled 65 receptions for 1,082 yards and seven touchdowns...tallied 40-yards rushing on nine attempts...started all three postseason contests and registered 10 receptions for 155 yards and one rush for one yard...vs. Kansas City (9/17): Caught three passes for 88 yards, including a team-long 54-yard reception in his Patriots debut...vs. Houston (9/24): Led the team in receiving with 131 yards on five catches, including two for touchdowns...vs. Atlanta (10/22): Caught four passes for 65 yards including the game's opening score...vs. Oakland (11/19): Posted six catches for a game-high 149 yards receiving and a touchdown in a game played in Mexico City...vs. Miami (11/26): Led the team in receiving yards with 83 yards on six receptions, including a five-yard touchdown...added one rushing attempt resulting in 11 yards...vs. Buffalo (12/24): Recorded two receptions for 19 yards...tallied one rushing attempt resulting in 19 yards....vs. New York Jets (12/31): Caught five passes for a game-high 79 yards and one touchdown...rushed three times for eight yards...vs. Jacksonville (1/21/18): Tallied six catches for 100 yards in the AFC Championship Game...vs. Philadelphia (2/4/18): Caught one pass for 23 yards before exiting Super Bowl

LII with an injury.

2016 SEASON: Appeared in all 16 games with 12 starts... recorded 78 catches for a then career-high 1,173 yards...tallied eight touchdown receptions, his second-consecutive season of at least 1,000 yards...recorded six rushing attempts for 30 yards... fielded one punt return for two yards...posted touchdown catches of 98 and 87 yards, giving him the club's longest and fourth-longest receiving touchdowns...became the first player in NFL history to have two touchdown receptions of 85-plus yards in his team's first five games....vs. Oakland (9/11): Caught six passes for 143 yards and two touchdowns...recorded a career-long 98-yard reception... added one rushing attempt for 11 yards...vs. Carolina (10/16): Caught seven passes for a then career-high 173 yards and a touchdown...at Kansas City (10/23): Recorded seven receptions for 58 yards and a nine-yard touchdown...at Carolina (11/17): Caught seven passes for 42 yards...became the third player to start his career with the Saints to record at least 50 receptions in his first three seasons, joining WR Danny Abramowicz and RB Reggie Bush...at Arizona (12/18): Posted seven receptions for a career-best 186 yards and two touchdowns...marked the thirdhighest receiving total in Saints record books.

2015 SEASON: Appeared in all 16 games with 12 starts... recorded 84 receptions for 1,138 yards and nine touchdowns... led the Saints in receptions, receiving yardage and touchdowns... his 84 receptions were the most by a Saints receiver since 2010... also rushed eight times for 18 yards and returned two punts for 12 yards...at Carolina (9/27): Totaled seven receptions for 79 yards...at Philadelphia (10/11): Hauled in five passes for 107 yards with one touchdown...marked his first career 100-yard receiving game...at Indianapolis (10/25): Finished with a teamhigh 81 yards on six receptions...vs. New York Giants (11/1): Caught six passes for 88 yards and tied a single-game high two touchdowns...at Washington (11/15): Posted five receptions for 98 yards, including two scoring grabs to tie a career-high...vs. Carolina (12/6): Caught six passes for 104 yards, including a 54-yard touchdown...vs. Detroit (12/21): Caught 10 passes for 124 yards with a touchdown, setting a single-game career-high in receptions...returned two punts for 12 yards...**vs.** Jacksonville (12/27): Registered five receptions for 123 yards with a 71-yard touchdown...rushed a career-high four times for 10 yards...totaled 133 yards from scrimmage.

2014 SEASON: Played in 10 games with six starts...totaled 53 receptions for 550 yards and three touchdowns...rushed seven

times for 73 yards and one touchdown...recorded 10 punt returns for 35 yards...added one kickoff return for 12 yards...at Atlanta (9/7): Played in first career game...caught seven passes (tied for the most by a Saints rookie in their debut) for 77 yards and a touchdown...rushed once for 18 yards...vs. Minnesota (9/21): Started and led the team with eight receptions for 74 yards...vs. Tampa Bay (10/5): Caught a team-high nine passes for 56 yards...rushed twice for 15 yards...returned one kickoff for 12 yards...vs. Green Bay (10/26): Caught a team-high six passes for 94 yards, including a 50-yard reception for a touchdown...scored first-career rushing touchdown on a four-yard sweep...became the youngest player in NFL history to record both a touchdown catch and run in the same game...vs. San Francisco (11/9): Played on offense and special teams...posted five catches for a team-leading 90 yards and a touchdown...placed on injured reserve on Nov. 18.

COLLEGE: Started 29 of the 38 career games played in at Oregon State as a two-year starter for the Beavers...posted 226 receptions for 3,272 yards with 24 touchdowns...added 61 carries for 340 yards...returned 12 punts for 72 yards...fielded eight kickoffs for 179 yards for a career total of 3,863 all-purpose yards...as a junior in 2013, captured the Biletnikoff Award...named a consensus first-team All-American and All-Pac 12 choice...started all 13 games during the 2013 season...set school and conference single-season receiving records with 128 receptions for 1,730 yards... scored a school-record 16 touchdowns...gained 217 yards rushing with two touchdowns on 32 carries...added 72 yards on 12 punt returns...his 2,019 all-purpose yards ranked second on the school annual record charts...as a sophomore in 2012, was a Biletnikoff Award semi-finalist...received All-Pac 12 first-team honors from the NFL Draft report and received honorable mention from league coaches...started 13 games in 2012...recorded 67 receptions for 1,151 yards with five touchdowns...rushed 19 times for 82 yards to amass 1,233 total yards from scrimmage as a sophomore.

PERSONAL: Attended Lincoln High School (Stockton, Calif.)... was a two-time Section Offensive Player of the Year, All-Area selection and team Most Valuable Player.... as a senior, registered 66 receptions for 1,125 yards and 11 touchdowns...finished senior campaign with 1,525 all-purpose yards...as a junior, posted 46 catches for 783 yards and 10 touchdowns...added 29 receptions for 600 yards and seven scores as a sophomore...closed out prep career earning six total letters – three in football, two in track and one in basketball...majored in human development and family sciences at Oregon State.

BRANDIN COOKS NFL STATISTICS



	REGULAR SEASON													
				I	Receiving	g			Rushi	ing				
Year	Team	G/S	No.	Yards	Avg.	Long	TD	Att.	Yards	Avg.	Long	TD		
2014	New Orleans Saints	10/7	53	550	10.4	50t	3	7	73	10.4	28	1		
2015	New Orleans Saints	16/12	84	1,138	13.5	71t	9	8	18	2.3	11	0		
2016	New Orleans Saints	16/12	78	1,173	15.0	98t	8	6	30	5.0	11	0		
2017	New England Patriots	16/15	65	1,082	16.6	64t	7	9	40	4.4	13	0		
2018	Los Angeles Rams	16/16	80	1,204	15.1	57	5	10	68	6.8	17	1		
2019	Los Angeles Rams	12/12	35	504	14.4	57	1	6	52	8.7	27	0		
Totals	Totals		395	5,651	14.3	98t	33	46	281	6.1	28	2		

					POS	TSEASO	V							
	Receiving Rushing													
Year	Team	G/S	No.	Yards	Avg.	Long	TD	Att.	Yards	Avg.	Long	TD		
2017	New England Patriots	3/3	10	155	15.5	31	0	1	1	1.0	1	0		
2018	Los Angeles Rams	3/3	19	292	15.4	36	0	1	5	5.0	5	0		
Totals		6/6	29	447	15.4	36	0	2	6	3.0	5	0		

Regular Season Single Game Career Highs:

Receptions – 10, vs. Detroit (12/21/15)

Receiving Yards – 186, at Arizona (12/18/16)

Touchdowns – 2 (four times), last at Arizona (12/18/16)

Longest Reception – 98t, vs. Oakland (9/11/16)

Postseason Single Game Career Highs:

Receptions – 8, vs. New England (2/3/19, Super Bowl LIII) Receiving Yards – 120, vs. New England (2/3/19, Super Bowl LIII) Longest Reception – 36, at New Orleans (1/20/19, NFC Championship)

BRANDIN COOKS GAME-BY-GAME



Rushing

2019 Los A	2019 Los Angeles Rams Receiving Rushing														
Game	W/L	P/S		Yards		Lona	TD	Att.		ilig s Avg.	Long	TD			
at Car 9/8	W	1/1	2	39	19.5	24	0	0	0	0.0	0	0			
NO 9/15	W	1/1	3	74	24.7	57	1	1	2	2.0	2	0			
at Cle 9/22	W	1/1	8	112	14.0	23	0	1	8	8.0	8	0			
TB 9/29	L	1/1	6	71	11.8	23	0	0	0	0.0	0	0			
at Sea 10/3	L	1/1	1	29	29.0	29	0	1	27	27.0	27	0			
SF 10/13	L	1/1	3	18	6.0	8	0	2	14	7.0	9	0			
at Atl 10/20	W	1/1	4	59	14.8	21	0	0	0	0.0	0	0			
Cin 10/27	W	1/1	0	0	0.0	0	0	0	0	0.0	0	0			
at Pit 11/10	L					Inactive	Э								
Chi 11/17	W					Inactive	9								
Bal 11/25	L	1/1	2	32	16.0	22	0	1	1	1.0	0	0			
at Ari 12/1	W	1/1	2	24	12.0	28	0	0	0	0.0	0	0			
Sea 12/8	W	1/1	0	0	0.0	0	0	0	0	0.0	0	0			
at Dal 12/15	L	1/1	4	46	11.5	17	0	0	0	0.0	0	0			
at SF 12/21															
Ari 12/29															
Totals	8-6	12/12	35	504	14.4	57	1	6	52	8.7	27	0			

			Rec	eiving					Rushi	ng			
Game	W/L	P/S	No.	Yds	Avg.	Lg	TD	Att.	Yds	Ăvg.	Lg	TD	
KC 9/7	L	1/1	3	88	29.3	54	0	0	0	0.0	Õ	0	
at NO 9/17	W	1/0	2	37	18.5	22	0	2	6	3.0	13	0	
Hou 9/24	W	1/1	5	131	26.2	44	2	0	0	0.0	0	0	
Car 10/1	L	1/1	3	38	12.7	17	0	1	4	4.0	4	0	
at TB 10/5	W	1/1	5	85	17.0	34	0	0	0	0.0	0	0	
at NYJ 10/15	W	1/1	6	93	15.5	42	0	0	0	0.0	0	0	
Atl 10/22	W	1/1	4	65	16.3	27	1	0	0	0.0	0	0	
LAC	W	1/1	5	26	5.2	9	0	0	0	0.0	0	0	
at Den 11/12	W	1/1	6	74	12.3	27	0	0	0	0.0	0	0	
at Oak 11/19	W	1/1	6	149	24.8	64t	1	0	0	0.0	0	0	
Mia 11/26	W	1/1	6	83	13.8	37	1	1	11	11.0	11	0	
at Buf 12/3	W	1/1	2	17	8.5	13	0	1	5	5.0	5	0	
at Mia 12/11	L	1/1	1	38	38.0	38	0	0	0	0.0	0	0	
at Pit 12/17	W	1/1	4	60	15.0	43	1	0	0	0.0	0	0	
Buf 12/24	W	1/1	2	19	9.5	14	0	1	6	6.0	6	0	
NYJ 12/31	W	1/1	5	79	15.8	37	1	3	8	2.7	12	<u>0</u>	
Totals	13-3	16/15	65	1,082	16.6	64t	7	9	40	4.4	13	0	
2017 Postseas	on												
Ten 1/13/18 †	W	1/1	3	32	10.7	13	0	0	0	0	0	0	
Jax 1/21/18#	W	1/1	6	100	16.7	31	0	0	0	0	0	0	
Phi 2/4/18 \$	L	1/1	1	23	23.0	23	0	1	1	1.0	1	0	
Totals	2-1	3/3	10	155	15.5	31	0	1	1	1.0	1		

 $^{^\}dagger$ Denotes AFC Divisional Playoff Game; #AFC Championship Game; \$ Super Bowl LII

2015 New Orleans Saints

			Rec	eiving					Rushi	ng		
Game	W/L	P/S	No.	Yds	Avg.	Lg	TD	Att.	Yds	Ăvg.	Lg	TD
at Ari 9/13	L	1/1	4	49	12.3	30	0	1	4	4.0	4	0
TB 9/20	L	1/1	5	62	12.4	21	0	1	4	4.0	4	0
at Car 9/27	L	1/1	7	79	11.3	16	0	0	0	0.0	0	0
Dal 10/4	W	1/1	4	25	6.3	13	0	0	0	0.0	0	0
at Phi 10/11	L	1/1	5	107	21.4	46	1	0	0	0.0	0	0
Atl 10/15	W	1/0	4	41	10.3	26	0	0	0	0.0	0	0
at Ind 10/25	W	1/1	6	81	13.5	47	0	0	0	0.0	0	0
NYG 11/1	W	1/0	6	88	14.7	26t	2	1	3	3.0	3	0
Ten 11/8	L	1/1	4	71	17.8	38t	1	0	0	0.0	0	0
at Was 11/15	L	1/1	5	98	19.6	60t	2	1	11	11.0	11	0
at Hou 11/29	L	1/1	5	35	7.0	11	0	0	0	0.0	0	0
Car 12/6	L	1/1	6	104	17.3	54t	1	0	0	0.0	0	0
at TB 12/13	W	1/0	3	29	9.7	14	0	0	0	0.0	0	0
Det 12/21	L	1/0	10	124	12.4	28	1	0	0	0.0	0	0
Jax 12/27	W	1/1	5	123	24.6	71t	1	4	10	2.5	5	0
at Atl 1/3/16	W	1/1	5	22	4.4	12	0	0	0	0.0	0	0
Totals	7-9	16/12	84	1,138	13.5	71t	9	8	18	2.3	11	0

2018 Los Angeles Rams Receiving

Game	W/L	P/S	No.	Yards	Avg.	Long	TD	Att.	Yards	Āvg.	Long	TD
at Oak 9/10	W	1/1	5	87	17.4	30	0	1	6	6.0	6	0
Ari 9/16	W	1/1	7	159	22.7	57	0	0	0	0.0	0	0
LAC 9/23	W	1/1	7	90	12.9	21	0	0	0	0.0	0	0
Min 9/27	W	1/1	7	116	16.6	47t	1	1	10	10.0	10	0
at Sea 10/7	W	1/1	0	0	0.0	0	0	0	0	0.0	0	0
at Den 10/14	W	1/1	2	53	26.5	44	0	0	0	0.0	0	0
at SF 10/21	W	1/1	4	64	16.0	23	1	1	7	7.0	7	0
GB 10/28	W	1/1	3	74	24.7	32	0	2	9	4.5	5	0
at NO 11/4	L	1/1	6	114	19.0	48	1	0	0	0.0	0	0
Sea 11/11	W	1/1	10	100	10.0	17	0	1	9	9.0	9t	1
KC 11/19	W	1/1	8	107	13.4	30	0	1	0	0.0	0	0
at Det 12/2	W	1/1	4	62	15.5	26	0	0	0	0.0	0	0
at Chi 12/9	L	1/1	3	22	7.3	12	0	0	0	0.0	0	0
Phi 12/16	L	1/1	6	59	9.8	20	0	0	0	0.0	0	0
at Ari 12/23	W	1/1	3	35	11.7	18	0	3	27	9.0	17	0
SF 12/30	W	1/1	5	62	12.4	21	2	0	0	0.0	0	0
Totals	13-3	16/16	80	1,204	15.1	57	5	10	68	6.8	17	1

2018 Postseason

Totals	2-1	3/3	19	292	15.4	36	_	1	5	5.0	5	
NE 2/3/19!	L	1/1	8	120	15.0	24	0	0	0	0.0	0	0
at NO 1/20/19 ^	W	1/1	7	107	15.3	36	0	0	0	0.0	0	0
Dal 1/12/19 *	W	1/1	4	65	16.3	21	0	1	5	5.0	5	0

totals 2-1 3/3 19 292 15.4 36 0 1 5 5.0 5 0 Denotes NFC Divisional Playoff Game, ^ Denotes NFC Championship, ! Denotes Super Bowl LIII

2016 New Orleans Saints Receiving

2016 New Orieans Saints												
			Rec	eiving				R	ushin	g		
Game	W/L	P/S	No.	Yds	Avg.	Lg	TD	Att.	Yds	Avg.	Lg	TD
Oak 9/11	L	1/1	6	143	23.8	98t	2	1	11	11.0	11	0
at NYG 9/18	L	1/0	7	68	9.7	18	0	0	0	0.0	0	0
Atl 9/26	L	1/0	2	13	6.5	9	0	1	6	6.0	6	0
at SD 10/2	W	1/1	3	31	10.3	15	0	0	0	0.0	0	0
Car 10/16	W	1/1	7	173	24.7	87t	1	1	2	20	2	0
at KC 10/23	L	1/1	7	58	8.3	14	1	0	0	0.0	0	0
Sea 10/30	W	1/1	4	44	11	20	1	0	0	0.0	0	0
at SF 11/6	W	1/0	5	66	13.2	28	0	0	0	0.0	0	0
Den11/13	L	1/1	3	98	32.7	37	1	0	0	0.0	0	0
at Car 11/17	L	1/1	7	42	6.0	12	0	2	7	3.5	4	0
LA 11/27	W	1/1	0	0	0.0	0	0	0	0	0.0	0	0
Det 12/4	L	1/1	7	73	10.4	39	0	1	4	4.0	4	0
at TB 12/11	L	1/1	5	61	12.2	38	0	0	0	0.0	0	0
at Ari 12/18	W	1/0	7	186	26.6	65t	2	0	0	0.0	0	0
TB 12/24	W	1/1	5	98	19.6	42	0	0	0	0.0	0	0
at Atl 1/1/17	L	1/1	3	19	6.3	12	0	0	0	0.0	0	0
Totals	7-9	16/12	78	1,173	15.0	98t	8	6	30	5.0	11	0

2014 New Orleans Saints

			Rec	eiving		Rushing						
Game	W/L	P/S	No.	Yds	Avg.	Lg	TD	Att.	Yds	Avg.	Lg	TD
at Atl 9/7	L	1/0	7	77	11.0	32	1	1	18	18.0	18	0
at Cle 9/14	L	1/1	3	17	5.7	13	0	2	31	15.5	28	0
Min 9/21	W	1/1	8	74	9.3	19	0	0	0	0.0	0	0
at Dal 9/28	L	1/1	5	31	6.2	12	0	0	0	0.0	0	0
TB 10/5	W	1/1	9	56	6.2	16	0	2	15	7.5	12	0
at Det 10/19	L	1/1	2	23	11.5	14	0	0	0	0.0	0	0
GB 10/26	W	1/1	6	94	15.7	50t	1	1	4	4.0	4t	1
at Car 10/30	W	1/1	3	38	12.7	18	0	0	0	0.0	0	0
SF 11/9	L	1/0	5	90	18.0	40	1	0	0	0.0	0	0
Cin 11/16	L	1/0	5	50	10.0	14	0	1	5	5.0	0	0
Bal 11/24	L	Placed in Injured Reserve (11/18/14)										
Totals	7-9	10/7	53	550	10.4	50t	3	7	73	10.4	28	1



TRANSACTIONS: Traded to the Rams (10/15/19)...selected by the Cleveland Browns in the second round (No. 33 overall) of the 2018 NFL Draft.

PRO: Originally drafted by the Cleveland Browns in the 2018 NFL Draft...appeared in 20 games in his NFL career with six starts... played 11 games with one start for the Browns in 2018 as a rookie...made Rams debut at Pittsburgh (11/10)...made first start for L.A. in a win over Chicago (11/17)

2019 SEASON: Has played in eight games with four starts in his second season...appeared in the Browns' Week 3-6 games as a reserve offensive lineman...at Dallas (12/15): Started at left guard...played all 73 offensive snaps and one special teams play...vs. Seattle (12/8): Started at left guard...helped provide time for QB Jared Goff to throw for 293 yards and two touchdowns without absorbing a sack....marked the fifth game this season Goff was not sacked...at Arizona (12/1): Started at left guard...provided time for QB Jared Goff to throw for 424 yards, while plowing the way for the Rams to rush for 132 yards on the day...vs. Baltimore (11/25): Earned his second start for the Rams at left guard...played all 54 offensive snaps...vs. Chicago (11/17): Started at left guard...helped prevent QB Jared Goff from being sacked, the third time in the last four games Goff hasn't been sacked...at Pittsburgh (11/10): Made Rams debut... played 64 offensive snaps at left guard...vs. Cincinnati (10/27): Declared inactive...at Atlanta (10/20): Declared inactive in his first game with the Rams organization.

2018 SEASON: Played in 11 games with one start...at New Orleans (9/16): In NFL debut, contributed as extra OL and on FG protect...vs. Baltimore (10/7): During 12-9 OT division win, started first NFL game as extra OL in jumbo set...contributed on FG protect...at Cincinnati (11/25): During 35-20 division victory on road, contributed as extra OL in jumbo sets and on FG protect...helped Browns go back-to-back weeks with zero sacks allowed for first time since 2007.

COLLEGE: Started 49-of-50 career games at Nevada...finished his career with 48 consecutive starts...started all 12 games in 2017 as a senior...didn't allow a sack in conference play... named to the All-Mountain West first team by the conference coaches...earned a spot in the Reese's Senior Bowl...named to the All-Mountain West first team by Phil Steele Magazine...was a semifinalist for the Burlsworth Trophy...earned All-Mountain West academic honors...started all 12 games as a junior in 2016... earned second team All-Mountain West honors for the first time in his career and was named second team All-MW by Phil Steele... as a sophomore in 2015, started in all 12 contests and earned All-Mountain West honorable mention honors...started 11 games as a redshirt freshman in 2014...redshirted in 2013...earned his degree in public health in May 2017.

PERSONAL: Given name is Austin Christopher Walton Corbett... native of Sparks, Nev...son of Theron and Melissa Corbett... married to former Nevada volleyball player, Madison Morell... brother, Garrett, played football at San Diego State...has a younger sister, Krystina...attended Reed High School (Sparks, Nev.)...was a member of two regional championship teams in 2012 and 2013...named first team All-Region and All-State in 2012...lettered in wrestling, basketball and track and field...earned first team All-State in shot put in 2013...was a member of the National Honor Society and freshman mentor council.

Corbett's Career Games/Starts:

Year	Teams	GP/GS
2019	Los Angeles Rams	6/5
2019	Cleveland Browns	3/0
<u>2018</u>	Cleveland Browns	11/1
Totals		20/6



TRANSACTIONS: Signed to the active roster from the practice squad (11/13/19)...signed with the Rams (2/6/19)...added to the Los Angeles Rams practice squad (12/13/18)...waived by the New York Giants (10/17/18)...placed on the reserve/injured list (11/27/17)...activated from the practice squad (10/12/17)...added to the Giants practice squad (9/4/16)...signed as a free agent with the Giants (5/6/16).

PRO: Played in 10 career games, including eight games with the Giants (four in 2017, four in 2018)...totaled 14 tackles (11 solo) and one TFL...made Rams debut in Week 11 win over Chicago.

2019 SEASON: Signed to the active roster in Week 11 after spending the first nine games as a member of L.A.'s practice squad...at Dallas (12/15): Declared inactive...vs. Seattle (12/8): Declared inactive...at Arizona (12/1): Played 25 defensive snaps (39 percent) and 18 special teams plays...recorded one solo tackle on defense and one special teams tackle...vs. Baltimore (11/25): Declared inactive...vs. Chicago (11/17): Made Rams debut...played 13 special teams snaps...did not record any stats.

2018 SEASON: Played in four games for the New York Giants... recorded six tackles (four solo).

2017 SEASON: Played in four games for the Giants...recorded

seven tackles (six solo), including one tackle for loss.

COLLEGE: Earned All-Mountain West Second Team three times (2013-15)...was a two-time preseason Jim Thorpe Award candidate (2014-15)...with 17 career interceptions, finished fifth on Boise State's all-time list and third on Mountain West's...started 10 games as a senior...intercepted four passes and added seven passes defensed...made three tackles for loss and 38 tackles (27 solo)...as a junior in 2014, scored three times - two pick-sixes and one punt return for 75 yards...finished the season seventh on the team with 46 tackles (33 solo) and led the team with nine passes defensed...as a sophomore, started all 13 games and recorded the sixth-most tackles on the team (54 total, 40 solo)...in 2012, as a freshman, played in final five games with the Broncos...totaled 17 tackles (11 solo)...made first-career interception against the Hawaii Warriors.

PERSONAL: Attended Summit High School...as a senior, earned Sunkist League Most Valuable Player and All-CIF MVP honors... named First-Team All-State and All-County...registered 236 total tackles, 23 interceptions, four blocked field goals and two blocked punts from sophomore year to senior year...lettered four times in track and field.

DONT'E DEAYON NFL STATISTICS



REGULAR	SEASON
---------	--------

		Tackles							Interceptions						
Year	Team	G/S	Total	Solo	Asst.	Sacks	Yards	Int.	Yards	Long	TD	PD	FF	FR	Yards
2017	New York Giants	4/0	7	6	1	0.0	0.0	0	0	0	0	1	0	0	0
2018	Giants/Rams	4/0	6	4	2	0.0	0.0	0	0	0	0	2	0	0	0
2019	Los Angeles Rams	2/0	1	1	0	0.0	0.0	0	0	0	0	0	0	0	0
Totals	;	10/0	14	11	3	0.0	0.0	0	0	0	0	3	0	0	0

POSTSEASON

			Tackle	es				Inte	erceptio	ns			Fur	nbles	
Year	Team	G/S	Total	Solo	Asst.	Sacks	Yards	Int.	Yards	Long	TD	PD	FF	FR	Yards
2018	Los Angeles Rams	0/0	0	0	0	0.0	0.0	0	0	0	0	0	0	0	0
Totals	1	0/0	0	0	0	0.0	0.0	0	0	0	0	0	0	0	0

Additional Career Statistics: Special Teams Tackles: 2019 (1).

DONT'E DEAYON GAME-BY-GAME



2019 Los	Ange	les F	Ran	ns											
Game	W/L	P/S	Т	S	Α		Yds			Lg	TD	PD	FF	FR	Yds
at Car 9/8	W						actice (
NO 9/15	W						actice (
at Cle 9/22	W						actice (
TB 9/29	L						actice (
at Sea 10/3	L					Pra	actice (Squa	ad						
SF 10/13	L						actice (
at Atl 10/20	W						actice (
Cin 10/27	W	Practice Squad													
at Pit 11/10	L					Pra	actice (Squa	ad						
Chi 11/17	W	1/0	0	0	0	0.0	0.0	Ó	0	0	0	0	0	0	0
Bal 11/25	L					li li	nactive)							
at Ari 12/1	W	1/0	1	1	0	0.0	0.0	0	0	0	0	0	0	0	0
Sea 12/8	W					li li	nactive)							
at Dal 12/15	L					li li	nactive)							
at SF 12/21															
Ari 12/29															
Totals	8-6	2/0	1	1	0	0.0	0.0	0	0	0	0	0	0	0	0

2018 Los 6 Game Phi 12/16 at Ari 12/23 SF 12/30		les I P/S		ns S	Α	Pr Pr	Yds actice actice actice	Squa Squa	ad ad	Lg	TD	PD	FF	FR	Yds
Totals	2-1	0/0	0	0	0	0.0	0.0	Ó	0	0	0	0	0	0	0
2018 Post Game Dal 1/12/19* at NO 1/20/1 NE 2/3/19!	W/L W 9^W L	P/S 0/0 0/0 0/0				Pi Pi Pi	Yds ractice ractice	Sq Sq Sq Sq	uad uad				FF		
* Denotes NF ! Denotes Su			0 Play	0 roff G	0 ame,		0.0 notes	0 NFC	0 Cham	0 npions	0 ship P	0 layoff	0 Gar	o ne,	0

2018 New York Giants Game W/L P/S T S A Sk Yds Int Yds Lg TD PD FF FR Yds

Janie	AA/F	1 /0		•	$\overline{}$	Or.	ı uə	1111	ı uə	<u>-y</u>	ייו			111	ı uə
at Dal 9/16	L	1/0	0	0	0	0.0	0.0	0	0	o	0	1	0	0	0
at Hou 9/23	W	1/0	4	3	1	0.0	0.0	0	0	0	0	0	0	0	0
NO 9/30	L	1/0	2	1	1	0.0	0.0	0	0	0	0	1	0	0	0
at Car 10/7	L	1/0	0	0	0	0.0	0.0	0	0	0	0	0	0	0	0
Totals	1-3	4/0	6	4	2	0.0	0.0	0	0	0	0	2	0	0	0

2017	Nous	Vork	Giants

Game	W/L	P/S	Т	S	Α	Sk	Yds	Int	Yds	Lg	TD	PD	FF	FR	Yds
at Den10/15	W	1/0	1	1	0	0.0	0.0	0	0	0	0	0	0	0	0
Sea 10/22	L	1/0	3	3	0	0.0	0.0	0	0	0	0	0	0	0	0
KC 11/19	W	1/0	1	0	1	0.0	0.0	0	0	0	0	0	0	0	0
at Was 11/23	L	1/0	2	2	0	0.0	0.0	0	0	0	0	1	0	0	0
Totals	2-2	4/0	7	6	1	0.0	0.0	0	0	0	0	1	0	0	0



TRANSACTIONS: Signed to the Rams active roster from the Lions practice squad (12/12/18)...added to Detroit's practice squad (9/20/18)...waived by the Lions (9/18/18)...acquired by the Detroit Lions off waivers (9/11/18)...waived by the Rams (9/8/18)... selected by the Los Angeles Rams in the sixth round (192nd overall) of the 2018 NFL Draft (4/28/18).

PRO: Originally drafted by the Los Angeles Rams in the 2018 NFL Draft...spent time with the Lions on the practice squad and active roster before signing from Detroit's practice squad to the Rams active roster for the final weeks of the 2018 season and Super Bowl run.

2019 SEASON: Made his NFL Debut Week 1 at Carolina... played his first significant NFL offensive snaps Week 2 vs. New Orleans...earned his first-career start at right guard in Week 3 at Cleveland...at Dallas (12/15): Declared inactive...vs. Seattle (12/8): Declared inactive...at Arizona (12/1): Declared inactive...vs. Baltimore (11/25): Declared inactive...vs. Chicago (11/17): Declared inactive...at Pittsburgh (11/10): Declared inactive...vs. Cincinnati (10/27): Declared inactive...at Atlanta (10/20): Declared inactive...vs. San Francisco (10/13): Played 43 offensive snaps (81 percent) at right guard and one special teams snaps...at Seattle (10/3): Played six special teams snaps (19 percent)...vs. Tampa Bay (9/29): Played seven special teams snaps (18 percent)...at Cleveland (9/22): Started at right guard... helped provide a pocket for QB Jared Goff to throw for 269 yards... played all 66 offensive snaps...vs. New Orleans (9/15): Filled in for injured OL Austin Blythe at right guard...played 42 offensive snaps (60 percent)...helped the Rams rush for over 100 yards... at Carolina (9/8): Made NFL debut, played seven special teams snaps.

2018 SEASON: Spent Weeks 1-12 with the Detroit Lions...rejoined the Rams (12/12/18) and was declared inactive Weeks 14-17 and all three postseason games.

COLLEGE: A member of the Black Bear offensive line that helped the offense average 24.6 points per game as a senior in 2017... Maine ball carriers averaged 4.5 yards per attempt with Demby providing blocks...in 2016, as a junior, received All-CAA Third Team honors...named a team captain...voted Maine Offensive Lineman of the Year...started all 10 games he appeared in... helped lead an offensive line which tied for fourth-fewest sacks allowed (14) in the CAA...as a sophomore in 2015, started 10 games...led an offensive line which tied for fourth in sacks allowed (18), down 23 from the prior season...named to CAA All-Academic team...in 2014, as a freshman, started 10 games at left tackle... played a large part in building Maine's run game which produced 100-plus yard rushers in two of its final three games...named a Maine Scholar-Athlete Rising Star...received CAA All-Academic Team honors.

PERSONAL: As a prep, named First-Team All-South Jersey... voted First-Team All-Conference...named First-Team Atlantic City Press All-Star...won "King Scholar of the Year" award...graduated Summa Cum Laude...son of Jasmine and Shane Demby...majored in kinesiology/physical education at Maine.

Demby's Career Games/Starts:

Year	Teams	GP/GS
<u>2019</u>	Los Angeles Rams	6/1
Totals	•	6/1



9 DONALD

Defensive Tackle // Pittsburgh // Pittsburgh, Pa.

Ht./Wt.: 6-1/280 **NFL Exp.: 6th (6th Rams)** GP/GS, (Playoffs): 92/88, (4/4) Birth Date: 5/23/1991 Acquired: D1B-2014 (No. 13)

TRANSACTIONS: Selected by the Rams in the first round (13th overall) of the 2014 NFL Draft (5/8/14).



PRO: Earned All-Pro and PFWA All-NFL Team honors in 2015, '16, '17 and '18... started 88-of-92 career games on the defensive line...became the first Rams defender to be named Associated Press Defensive Player of the Year following the 2017 season...was the fastest Ram to reach 60.0 sacks, achieving the feat in only 81 games played...became only the third player in NFL history to be named back-to-back defensive player of the year after earning the award following the 2018 season...collected 373 career Donald was named the 2017 and tackles (251 solo), with 70.5 sacks and

15 forced fumbles...recipient of the club's Daniel F. Reeves Memorial Award as the Rams' Most Valuable Player in 2016...named to five-consecutive Pro Bowls in his first five seasons (2015-18)...became the third Rams defensive tackle to be selected to three or more consecutive Pro Bowls...turned in one of the best defensive seasons in NFL history in 2018, finishing with 20.5 sacks, the most ever by a defensive tackle... in 2017, led the Rams with 11.0 sacks, 27 quarterbacks hits and five forced fumbles...in 2016, led the Rams with 8.0 sacks and finished second among Rams defensive linemen with 62 tackles... in 2015, notched 11.0 sacks which led the NFL at the defensive tackle position...also had a team-high 49 quarterback pressures and 29 hits on the quarterback...in 2014, posted 9.0 sacks, which led all rookies and are the most ever by a Rams' rookie...was first Rams rookie selected to the Pro Bowl since RB Jerome Bettis in 1993...also named PFWA Defensive Rookie of the Year... established a single-season franchise-record 20.5 sacks during

the 2018 season....Donald joins Reggie White, Derrick Thomas, and DeMarcus Ware as the only four NFL players to record at least 8.0 sacks in each of their first six seasons in the league.

2019 SEASON: Started his 75th career game in a Week 1 contest at Carolina... played his 80th career game Week 2 vs. New Orleans...recorded his 60th career sack in week 3 at Cleveland, his first of the season...at Dallas (12/15): Started at defensive tackle...posted three tackles (one solo) including one tackle for loss... vs. Seattle (12/8): Started at defensive

tackle...registered two tackles (one



Donald earned NFL All-Pro Honors in '15, '16, '17 & '18

solo)...added one pass defensed...recorded 1.5 sacks, bringing his season total to 11.0...at Arizona (12/1): Started at defensive tackle...posted two tackles (one solo)...added 1.5 sacks...vs. Baltimore (11/25): Started at defensive tackle...recorded one assisted tackle...vs. Chicago (11/17): Started at defense tackle...recorded four tackles (three solo)...added 2.0 sacks, the fifth-straight game with a sack...tallied one pass defensed... at Pittsburgh (11/10): Started at defensive end...recorded six tackles (four solo)...posted 1.0 sack, a safety...marked his fourth-





straight game with at least 1.0 sack...vs. Cincinnati (10/27): Started at defensive tackle...recorded three solo tackles...posted 1.0 sack, bringing his season total to 5.0...at Atlanta (10/20): Started at defensive tackle...recorded two solo tackles...posted 1.0 sack, bringing his season total to 4.0...forced and recovered one fumble...vs. San Francisco (10/13): Started at defensive tackle...registered 2.0 sacks, his first multi-sack game of the season, the 15th of his career...finished with seven tackles (four solo)....added three tackles for loss...forced one fumble...at Seattle (10/3): Started at defensive tackle...posted three tackles (two solo)...added one tackle for loss and one QB hit...vs. Tampa Bay (9/29): Started at defensive tackle...posted four total tackles (one solo), including one tackle for loss...at Cleveland (9/22): Started at defensive tackle...finished fifth on the team with four tackles (three solo)...posted his first sack of the 2019 season... added two tackles for loss and one quarterback hit...vs. New Orleans (9/15): Started at defensive tackle...recorded 1 solo tackle, a tackle for loss...added one QB hit, knocking Saints QB Drew Brees out of the game in the first quarter...at Carolina (9/8): Started at defensive tackle...played 56 defensive snaps (84 percent)...recorded one solo tackle and one quarterback hit.

2018 SEASON: Earned fifth-consecutive Pro Bowl berth...named AP DPOY for the second-consecutive season...was the only player unanimously voted as an AP First Team All-Pro...started all 16 games at defensive tackle...finished with a league-leading, franchise-best and career-best 20.5 sacks...broke the league record for most defensive sack yards in a season with 183.5 yards...led the team with 41 quarterback hits...tallied 59 tackles (41 solo) and 25 tackles for loss...earned team MVP voted on by his teammates...was named DPOW in Week 7 and Week 16 and DPOM in October...vs. Arizona (9/16): Recorded four tackles (one solo)...vs. Chargers (9/23): Started and recorded two tackles (one solo)...vs. Minnesota (9/27): Started and posted his first sacks of the 2018 season, his eighth-career multi-sack game...added five tackles (three solo) and four QB hits...at Seattle (10/7): Started and recorded two total tackles (one solo)...posted his third sack of the season, the 42nd of his career, Donald passed Grant Wistrom (41.5) for seventh place on the Rams all-time sacks list....the sack resulted in a seven-yard loss...at Denver (10/14): Started at defensive tackle...recorded

sack number 4.0 on the season...added three tackles (two solo)... recorded two quarterback hits...at San Francisco (10/21): Started at defensive tackle...recorded a career-high 4.0 sacks resulting in 29 yards lost....finished with nine tackles (eight solo)...added six tackles for loss...five QB hits...forced and recovered one fumble...vs. Green Bay (10/28): Started at defensive tackle... recorded three total tackles (two solo)...tallied 2.0 sacks resulting in 12 yards lost...hit Packers QB Aaron Rodgers four times...fifthstraight game with at least 1.0 sack...matched a career-best fivegame sack streak...at New Orleans (11/4): Started at defensive tackle...recorded one solo tackle, a tackle for loss...posted four hits on Saints QB Drew Brees...added one pass defensed... recovered one fumble...vs. Seattle (11/11): Finished with four tackles (three solo)...posted his fourth multi-sack game, finishing with 2.5 sacks...established a new career-best 12.5 sacks in only 10 games...passed former DT D'Marco Farr (11.5 in 1995) for the most sacks by a Rams DT in a single season...vs. Kansas City (11/19): Recorded four total tackles (two solo) and 2.0 sacks increasing his season total to 14.5...both sacks were strip-sacks of Chiefs QB Patrick Mahomes...at Detroit (12/2): Started at defensive tackle...added 2.0 sacks, his third-straight game with at least 2.0 sacks...forced one fumble...added five solo tackles and four QB hits...passed Chris Long for fifth place on the Rams all-time sack leaders list...at Chicago (12/9): Started at defensive tackle...recoded two tackles (one solo)...added one quarterback hit...vs. Philadelphia (12/16): Started at defensive tackle and played all 64 defensive snaps...recorded two tackles (one solo)... vs. Arizona (12/23): Started at defensive tackle...recorded seven tackles (five solo)...added 3.0 sacks, establishing a new franchise single-season sack record (19.5)...finished with four tackles for loss...vs. San Francisco (12/30): Started at defensive tackle... recorded a franchise-best 20.5th sack of the season...finished with 183.5 sack yards on the season, the most by any defensive player in NFL history...finished with four solo tackles, including 1.0 sack and one tackle for loss...added three quarterback hits... Divisional Round vs. Dallas (1/12/19): Started at defensive tackle and played all 58 defensive snaps...recorded two solo tackles, including one tackle for loss...Championship Round at New Orleans (1/20/19): Started at defensive tackle...recorded two solo stops, both were tackles for loss...added three QB hits.. Super Bowl LIII (2/3/19): Started at defensive tackle...recorded five tackles (one solo)...added one quarterback hit.

2017 SEASON: Earned fourth-consecutive Pro Bowl berth... named AP DPOY...started in all 14 regular season game and one postseason contest he played in...finished the regular season with team-highs in sacks (11.0), quarterback hits (27) and forced fumbles (five)...recorded 52 tackles (31 solo)...led the NFL in sacks (11.0) among interior linemen...his five forced fumbles is a career-high and his 11.0 sacks tied his career-high for a single season, despite only playing in 14 games...at San Francisco (9/21): Recorded three tackles (two solo), including one for loss, two quarterback hits and a game-clinching sack...vs. Seattle (10/8): Registered six tackles (three solo), including two for a loss...also recorded three quarterback hits...vs. Arizona (10/22): Recorded three tackles (two solo), including two for a loss...picked up a sack and two quarterback hits...at New York Giants (11/5): Collected five tackles (three solo)...notched one sack, forced a fumble and recovered a fumble ... added one quarter back hit and one pass defensed...vs. Houston (11/12): Registered four tackles (two solo), including one for loss...added one strip sack, making him the first Ram to force a fumble during the first drive of the game in back-to-back games...also had one quarterback hit and one pass defensed...vs. New Orleans (11/26): Notched five tackles (three solo), including two for loss...added one sack and one quarterback hit...at Arizona (12/3): Registered 2.0 sacks, marked his sixth multi-sack game of his career...also recorded four tackles (three solo), including two for loss...added two quarterback hits...at Seattle (12/17): Tallied five tackles (four solo), including two for loss...recorded a team-high three sacks, tying his career high in a single game...added four quarterback hits and one forced fumble...at Tennessee (12/24): Registered two tackles and forced a fumble...Wild Card vs. Atlanta (1/6/18): Made first career postseason start at defensive tackle...recorded five tackles (four solo), including one for a loss...registered one quarterback hit and split a sack.

2016 SEASON: Named to his third-consecutive Pro Bowl after starting all 16 games...was the recipient of the club's Daniel F. Reeves Memorial Award as the Rams' Most Valuable Player...one of two defensive captains, as voted on by his teammates...finished

the season with 62 tackles and 8.0 sacks...had career-highs in passes defensed (six) and forced fumbles (two)...vs. Seattle (9/18): Recorded five total tackles (four solo)...compiled three quarterback pressures and four quarterback hits...at Arizona (10/2): Registered five tackles (three solo)...registered his first sack of the season and added a forced fumble on the play...also split a sack with DE Eugene Sims...named NFC Defensive Player of the Week...at Detroit (10/16): Registered two tackles (three solo)...notched one sack for five yards, moved into the top-15 in Rams history with his 23rd career sack...added four quarterback pressures and two quarterback hits on the day...vs. Carolina (11/6): Registered two total tackles...added a season-high two sacks for a loss of 19 yards...pressured Panthers QB Cam Newton six times...led all defensive tackles in sacks through nine weeks... at New Orleans (11/27): Notched three solo tackles (three solo)... added one sack for a loss of eight yards, while forcing a QB Drew Brees fumble...also recorded three quarterback pressures and one quarterback hit...vs. Atlanta (12/11): Registered three tackles (two solo)...sacked QB Matt Ryan for a loss of six yards... added one quarterback hit and one quarterback pressure...vs. San Francisco (12/24): Notched a season-high seven tackles (six solo)...sacked QB Colin Kaepernick for a loss of three yards...added a season-high six quarterback pressures and three quarterback hits.

2015 SEASON: Started 16 games at defensive tackle...earned second consecutive Pro Bowl berth...notched 11.0 sacks to set a new single season-high and earn the team lead in the category... the mark also led the NFL at the defensive tackle position... also had a team-high 49 quarterback pressures and 29 hits on the quarterback...recorded a personal-best 85 tackles on the season (60 solo)...voted Rams' MVP by teammates... vs. Seattle (9/13): Sacked QB Russell Wilson two times to bump his career sack total to 11...marked his first multi-sack game of his career... added 11 tackles to establish a new career-high...earned NFC Defensive Player of the Week honors...at Washington (9/20): Split a sack on QB Kirk Cousins with DE Chris Long...tallied five tackles (four tackles)...vs. Pittsburgh (9/27): Sacked Steelers QB Ben Roethlisberger for an 8-yard loss...registered six tackles (four solo)...vs. Cleveland (10/25): Compiled 1.0 sack, two solo tackles, three quarterback hits and two forced fumbles... vs. Chicago (11/15): Split a sack with DE Williams Hayes on Bears QB Jay Cutler for a nine yard loss...added a solo sack on Cutler marked his second career multi-sack game...also notched five tackles (four solo) and one quarterback hit and pressure...at Baltimore (11/22): Sacked Ravens QB Joe Flacco for a seven yard loss...registered 10 tackles (eight solo), five quarterback pressures and one hit on the quarterback...vs. Arizona (12/6): Sacked Arizona QB Carson Palmer...also had seven tacklés (six solo), two quarterback pressures and five quarterback hits... vs. Detroit (12/13): Notched a career-high 3.0 sacks on QB Matt Stafford...marked his third career multi-sack game, and first 3.0 sack game...also registered two solo tackles and three quarterback hits...vs. Tampa Bay (12/17): Started at defensive tackle...recorded six tackles (four solo)...also had two quarterback pressures and three hits...at Seattle (12/27): Recorded seven tackles (four solo)...also registered nine quarterback pressures and three hits on the quarterback.

2014 SEASON: Finished the season with 72 tackles (49 solo), 9.0 sacks and 38 quarterback pressures...from weeks 10-15, he had a sack in five straight games...also posted a team-high 17 tackles for loss on the season and coaches credited him with 32 quarterback pressures and 12 quarterback hits...his 9.0 sacks are the most ever by a Rams rookie regardless of position...vs. Minnesota (9/7): Made his NFL debut...recorded six tackles (five solo)...at Tampa Bay (9/14): Saw action on defense and special teams...recorded six tackles (five solo)...recorded his first career sack...vs. San Francisco (10/13): Made his first career start at defensive tackle...tallied seven tackles (five solo)...vs. Seattle (10/16): Started at defensive tackle...notched six solo tackles and 1.0 sack...at Kansas City (10/26): Started at defensive tackle...tallied three solo tackles and one forced fumble...at San Francisco (11/2): Started at defensive tackle...registered one solo tackle and 1.0 sack...vs. Denver (11/16): Started at defensive tackle...registered two solo tackles and 1.0 sack...at San Diego (11/23): Started at defensive tackle...notched seven tackles (four solo) and 1.0 sack...vs. Oakland (11/30): Started at defensive tackle...tallied five tackles (three solo) and 1.0 sack... at Washington (12/7): Started at defensive tackle...notched five tackles (two solo) and 1.0 sack...vs. Arizona (12/11): Recorded

his 10th career start at defensive tackle...registered six tackles (two solo) and 1.0 sack...at Seattle (12/28): Štarted at defensive tackle...posted seven tackles (four solo) and 1.0 sack...led all rookies with 9.0 sacks.

COLLEGE: Recipient of the Bronko Nagurski Trophy (nation's most outstanding defensive player), Chuck Bednarik (defensive player of the year), Outland Trophy (nation's best offensive or defensive interior lineman) and Rotary Lombardi Award (nation's most outstanding lineman or linebacker)...also named Athlon Sports National Defensive Player of the Year, CBSSports.com National Defensive Player of the Year and Lindy's Sports National Defensive Player of the Year...named All-American first-team by The NFL Draft Report, American Football Coaches Association, Associated Press, Athlon Sports, ESPN.com, Football Writers Association of America, Lindy's Sports, Sl.com, Sporting News, USA Today and Walter Camp Football Foundation...was also the recipient of the Atlantic Coast Conference Defensive Player of the Year Award by the league's coaches, media and Athlon Sports... added All-ACC First-Team honors...earned unanimous first-team All-American status, he became the first Pitt defensive player to accomplish that feat since legendary defensive end Hugh Green in 1980...started 30-of-51 games at Pittsburgh - 25 at strong-side defensive tackle and five at strong-side defensive end...recorded 181 tackles (115 solos) with 29.5 sacks for minus 200 yards, 66.0 stops for losses totaling 315 yards, 43 quarterback pressures, 11 pass deflections and six forced fumbles...ranks fourth in NCAA FBS history with his 66.0 tackles-for-loss...his 29.5 sacks and 28 solo sacks both ranked third among active players, as his lost yardage via sacks (200) placed fourth...his 66 tackles-for-loss are the most by a Panther since the NCAA began recognizing that category in 1999... in 2013, earned Player of the Week honors for his performance vs. Virginia from the Bednarik Award and Athlon

Sports...received National Player of the Week from the Bednarik Award vs. Georgia Tech and was also named ACC Player of the Week for that effort...closed out the regular schedule with Lott IMPACT Player of the Week and Walter Čamp National Defensive Player of the Week recognition for the Syracuse clash...in 2012, earned third-team All-American honors from The NFL Draft Report after he led the team with 5.5 sacks for minus 36 yards, 18.5 stops for losses of 78 yards and eleven quarterback pressures...in 2011, received All-Big East Conference second-team honors from the league's coaches...played in all thirteen games as a reserve defensive tackle in 2010.

PERSONAL: Attended Penn Hills (Pa.) High School, playing football for head coach Ron Graham...selected first team All-State Class AAAA by the Pennsylvania Sports Writers Association each of his final two seasons...The Pennsylvania Football News All-Class AAAA, Pittsburgh Post-Gazette WPIAL Class AAAA Player of the Year, Pittsburgh Post-Gazette "Fabulous 22" and Pittsburgh Tribune-Review "Terrific 25" choice compiled 63 tackles, including fifteen for loss and eleven sacks as a senior...also started at offensive guard and was a three-year starter on both sides of the ball...the Indians advanced to the WPIAL Class AAAA playoffs in each of Donald's three years as a starter...selected to play in the Big 33 Football Classic and was rated one of the country's top 25 defensive tackles by Scout.com...majored in Communications... son of Anita Goggins and Archie Donald...his brother, Archie, played linebacker at Toledo...his sister, Akita, is a dentist and graduated from Carlou College Masters program...resides in Penn Hills, Pennsylvania...participated in numerous community events, including the 6th Annual Playground Build at Marygrove, United Way Kickoff to Charity Luncheon, St. Louis Rams Training Academy Youth Camp and the All-Community Team Ticket Program - Donald's Drop Squad.

AARON DONALD NFL STATISTICS



					RE	GULA	R SEAS	ON							
			Tackle	es				Inter	ception	S			Fur	nbles	
Year	Team	G/S	Total	Solo	Asst.	Sacks	Yards	Int.	Yards	Long	TD	PD	FF	FR	Yards
2014	St. Louis Rams	16/12	72	49	23	9.0	68.0	0	0	0	0	0	2	0	0
2015	St. Louis Rams	16/16	85	60	25	11.0	59.5	0	0	0	0	0	0	1	0
2016	Los Angeles Rams	16/16	62	43	19	8.0	54.0	0	0	0	0	6	2	0	0
2017	Los Angeles Rams	14/14	52	31	21	11.0	95.0	0	0	0	0	2	5	1	0
2018	Los Angeles Rams	16/16	59	41	18	20.5	183.5	0	0	0	0	1	4	2	0
2019	Los Angeles Rams	14/14	44	27	16	11.0	61.5	0	0	0	0	1	2	1	0
Totals	<u> </u>	92/88	373	251	122	70.5	521.5	0	0	0	0	10	15	5	0

POSTSEASON

			I acki	es				Inter	ception	S			Fur	nbles	
Year	Team	G/S	Total	Solo	Asst.	Sacks	Yards	Int.	Yards	Long	TD	PD	FF	FR	Yards
2017	Los Angeles Rams	1/1	5	4	1	0.5	3.5	0	0	0	0	0	0	0	0
2018	Los Angeles Rams	3/3	9	5	4	0.0	0.0	0	0	0	0	0	0	0	0
Totals	9	4/4	14	9	5	0.5	3.5	0	0	0	0	0	0	0	0

Regular Season Single Game Career Highs:

Total Tackles – 11, vs. Seattle (9/13/15) Solo Tackles – 8, twice - last, at San Francisco (10/21/18)

Sacks – 4.0, at San Francisco (10/21/18)

Postseason Single Game Career Highs:

Total Tackles - 5, twice- last, vs. New England (2/3/19 Super Bowl LIII)

Solo Tackles – 4, vs. Atlanta (1/6/18 NFC Wild Card)

Sacks - 0.5, vs. Atlanta (1/6/18 NFC Wild Card)

AARON DONALD GAME-BY-GAME



2019 Los	Ange	les l	Ran	ns											
Game	W/L	P/S	Т	S	Α	Sk	Yds	Int	Yds	Lg	TD	PD	FF	FR	Yds
at Car 9/8	W	1/1	1	1	0	0.0	0.0	0	0	Õ	0	0	0	0	0
NO 9/15	W	1/1	1	1	0	0.0	0.0	0	0	0	0	0	0	0	0
at Cle 9/22	W	1/1	4	3	1	1.0	7.0	0	0	0	0	0	0	0	0
TB 9/29	L	1/1	4	1	3	0.0	0.0	0	0	0	0	0	0	0	0
at Sea 10/3	L	1/1	3	2	1	0.0	0.0	0	0	0	0	0	0	0	0
SF 10/13	L	1/1	7	4	3	2.0	11.0	0	0	0	0	0	1	0	0
at Atl 10/20	W	1/1	2	2	0	1.0	8.0	0	0	0	0	0	1	1	0
Cin 10/27	W	1/1	3	3	0	1.0	3.0	0	0	0	0	0	0	0	0
at Pit 11/10	L	1/1	6	4	2	1.0	5.0	0	0	0	0	0	0	0	0
Chi 11/17	W	1/1	4	3	1	2.0	4.0	0	0	0	0	1	0	0	0
Bal 11/25	L	1/1	1	0	1	0.0	0.0	0	0	0	0	0	0	0	0
at Ari 12/1	W	1/1	2	1	1	1.5	8.0	0	0	0	0	0	0	0	0
Sea 12/8	W	1/1	2	1	1	1.5	15.5	0	0	0	0	1	0	0	0
at Dal 12/15	L	1/1	3	1	2	0.0	0.0	0	0	0	0	0	0	0	0
at SF 12/21															
Ari 12/29															
Totals	8-6	14/14	43	27	16	11.0	61.5	0	0	0	0	2	2	1	0

2017 Los	2017 Los Angeles Rams Game WL P/S T S A Sk Yds Int Yds Lg TD PD FF FR Yds														
Game	W/L	P/S	Т	S	Α	Sk				Lg	TD	PD	FF	FR	Yds
Ind 9/10	W		_					xem			_	_	_	_	•
Was 9/17	L	1/1	2	1	1	0.0	0.0	0	0	0	0	0	0	0	0
at SF 9/21	W	1/1	3	2	1	1.0	8.0	0	0	0	0	0	0	0	0
at Dal 10/1	W	1/1	5	2	3	0.0	0.0	0	0	0	0	0	0	0	0
Sea 10/8	L	1/1	6	3	3	0.0	0.0	0	0	0	0	0	0	0	0
	at Jax 10/15 W 1/1 3 2 1 1.0 4.0 0 0 0 0 0 1 0 0 An 10/22 W 1/1 3 2 1 1.0 11.0 0 0 0 0 0 0 0 0														
	Ari 10/22 W 1/1 3 2 1 1.0 11.0 0 0 0 0 0 0 0 0 0 at NYG 11/5 W 1/1 5 3 2 1.0 3.0 0 0 0 0 1 1 1 0														
Hou 11/12	Ari 10/22 W 1/1 3 2 1 1.0 11.0 0 0 0 0 0 0 0 0 0 at NYG 11/5 W 1/1 5 3 2 1.0 3.0 0 0 0 0 1 1 1 0														
at Min 11/19	L	1/1	3		1	0.0	0.0	0	0	0	0	0	0	0	0
NO 11/26	W	1/1	5	2	2	1.0	6.0	0	0	0	0	Ö	0	ő	0
at Ari 12/3	W	1/1	4	2 3 3	1	2.0	0.0	0	0	Ö	Ö	0	0	ő	0
Phi 12/10	Ľ	1/1	2	2	Ó	0.0	0.0	n	Ö	Ő	ŏ	ő	ő	ŏ	Ő
at Sea 12/17	w	1/1	5	4	1	3.0	37.0	Ô	Õ	ŏ	Õ	Õ	ĭ	ŏ	Õ
at Ten 12/24	W	1/1	2	Ó	2	0.0	0.0	Õ	ŏ	Õ	ŏ	Õ	1	Ŏ	ŏ
SF 12/31	L						lr	activ	e						
Totals	11-5	14/14	52	31	21	11.0	95.0	0.0	0	0	0	0	5	1	0
2017 Postse	ason		_						_	_	_	_	_	_	_
Atl 1/6/18*	L	1/1	<u>5</u>	4_	_1_	0.5		0.0	0	0_	0_	0	0	0_	0
Totals	0-1	1/1	5	4	. 1	0.5	3.5	0.0	0	0	0	0	0	0	0
* Denotes NF	C VVIIC	ı Card	r Pla	yoıt G	ame										

2015 St. L	ouis	Ran	าร												
Game	W/L	P/S	Т	S	Α	Sk	Yds	Int	Yds	Lg	TD	PD	FF	FR	Yds
Sea 9/13	W	1/1	11	6	5	2.0	10.0	0	0	Õ	0	0	0	0	0

Totals	7-9	16/16	85	60	25	11 0	59 5	0	0	0	0	0	0	1	0
at SF 1/3/16	L	1/1	3	2	1	0.0	0.0	0	0	0	0	0	0	0	0
at Sea 12/27	W	1/1	7	4	3	0.0	0.0	0	0	0	0	0	0	0	0
TB 12/17	W	1/1	6	4	2	0.0	0.0	0	0	0	0	0	0	0	0
Det 12/13	W	1/1	2	2	0	3.0	17.0	0	0	0	0	0	0	0	0
Ari 12/6	L	1/1	7	6	1	1.0	4.0	0	0	0	0	0	0	0	0
at Cin 11/29	L	1/1	6	3	3	0.0	0.0	0	0	0	0	0	0	0	0
at Bal 11/22	L	1/1	10	8	2	1.0	7.0	0	0	0	0	0	0	0	0
Chi 11/15	L	1/1	5	4	1	1.5	9.5	0	0	0	0	0	0	1	0
at Min 11/8	L	1/1	4	3	1	0.0	0.0	0	0	0	0	0	0	0	0
SF 11/1	W	1/1	4	4	0	0.0	0.0	0	0	0	0	0	0	0	0
Cle 10/25	W	1/1	2	2	0	1.0	0.0	0	0	0	0	0	0	0	0
at GB 10/11	L	1/1	3	2	1	0.0	0.0	0	0	0	0	0	0	0	0
at Ari 10/4	W	1/1	4	2	2	0.0	0.0	0	0	0	0	0	0	0	0
Pit 9/27	L	1/1	6	4	2	1.0	8.0	0	0	0	0	0	0	0	0
at Was 9/20	L	1/1	5	4	1	0.5	4.0	0	0	0	0	0	0	0	0
Sea 9/13	W	1/1	11	6	5	2.0	10.0	0	0	Ō	0	0	0	0	0

2018 Los	2018 Los Angeles Rams Game WIL P/S T S A Sk Yds Int Yds Lo TD PD FF FR Yds														
Game	W/L	P/S	Т	S	Α	Sk	Yds	Int	Yds	Lg	TD	PD	FF	FR	Yds
at Oak 9/10	W	1/1	1	1	0	0.0	0	0	0	ο̈	0	0	0	0	0
Ari 9/16	W	1/1	4	1	3	0.0	0	0	0	0	0	0	0	0	0
LAC 9/23	W	1/1	2	1	1	0.0	0	0	0	0	0	0	0	0	0
Min 9/27	W	1/1	5	3	2	2.0	18.0	0	0	0	0	0	0	0	0
at Sea 10/7	W	1/1	2	1	1	1.0	7.0	0	0	0	0	0	0	0	0
at Den10/14	W	1/1	3	2	1	1.0	14.0	0	0	0	0	0	0	0	0
at SF 10/21	W	1/1	9	8	1	4.0	29.0	0	0	0	0	0	1	1	0
GB 10/28	W	1/1	3	2	1	2.0	19.0	0	0	0	0	0	0	0	0
at NO 11/4 L 1/1 1 1 0 0.0 0.0 0 0 0 0 1 0 1 0 Sea 11/11 W 1/1 4 3 1 2.5 16.5 0 0 0 0 0 0 0 0 0 0 0 0 0 0 0 0 0 0 0															
Sea 11/11 W 1/1 4 3 1 2.5 16.5 0 0 0 0 0 0 0 0 0 KC 11/19 W 1/1 4 2 2 2.0 27.0 0 0 0 0 0 2 0 0															
KC 11/19 W 1/1 4 2 2 2.0 27.0 0 0 0 0 0 2 0 0 at Det 12/2 W 1/1 6 5 1 2.0 24.0 0 0 0 0 0 1 0 0															
KC 11/19 W 1/1 4 2 2 2.0 27.0 0 0 0 0 2 0 0															
	Ŀ			1											
Phi 12/16	L	1/1	2	1	1	0.0	0.0	0	0	0	0	0	0	0	0
at Ari 12/23	W	1/1	7	5	2	3.0	21.0	0	0	0	0	0	0	0	0
SF 12/30	W_	1/1	4_	4	0	1.0	8.0	0	0	0	0	0	0_	<u>0</u>	<u>0</u>
Totals	13-3	16/16	59	41	18	20.5	183.5	0	0	0	U	1	4	2	U
2018 Postse															
Dal 1/12/19 *		1/1	2	2	0	0.0	0.0	0	0	0	0	0	0	0	0
at NO 1/20/19		1/1	2	2	0	0.0	0.0	0	0	0	0	0	0	0	0
NE 2/3/19!	W	1/1	5	1_	4	0.0	0.0	0	0	0	0	0	0	0	0
Totals	2-1	3/3	9	5	4	0.0	0.0	0.0	0	0	0	0	0	0	0
* Denotes NF	C Divi	isional	Play	off G	ame	, ^ De	notes	NFC	Chan	pions	ship, !	Deno	otes	Supe	er
Bowl LIII															
2016 Los	Ange	عماد	Rar	ne											
2010 E03	~ iigi	2103	ı vai	113	_			_							

2016 Los /	Ange	eles F	Ram	IS											
Game	W/L	P/S	Т	S	Α	Sk	Yds	Int	Yds	Lg	TD	PD	FF	FR	Yds
at SF 9/12	L	1/1	4	3	1	0.0	0.0	0	0	0	0	0	0	0	0
Sea 9/18	W	1/1	5	4	1	0.0	0.0	0	0	0	0	0	0	0	0
at TB 9/25	W	1/1	3	1	2	0.0	0.0	0	0	0	0	2	0	0	0
at Ari 10/2	W	1/1	5	3	2	1.5	9.5	0	0	0	0	1	1	0	0
Buf 10/9	L	1/1	2	2	0	0.5	3.5	0	0	0	0	0	0	0	0
at Det 10/16	L	1/1	4	3	1	1.0	5.0	0	0	0	0	0	0	0	0
NYG 10/23	L	1/1	6	4	2	0.0	0.0	0	0	0	0	0	0	0	0
Car 11/6	L	1/1	2	2	0	2.0	19.0	0	0	0	0	0	0	0	0
at NYJ 11/13	W	1/1	4	2	2	0.0	0.0	0	0	0	0	0	0	0	0
Mia 11/20	L	1/1	5	2	3	0.0	0.0	0	0	0	0	1	0	0	0
at NO 11/27	L	1/1	3	3	0	1.0	8.0	0	0	0	0	0	1	0	0
at NE 12/4	L	1/1	4	3	1	0.0	0.0	0	0	0	0	0	0	0	0
Atl 12/11	L	1/1	3	2	1	1.0	6.0	0	0	0	0	0	0	0	0
at Sea 12/15	L	1/1	5	3	2	0.0	0.0	0	0	0	0	1	0	0	0
SF 12/24	L	1/1	7	6	1	1.0	3.0	0	0	0	0	0	0	0	0
Ari 1/1/17	L	1/1	0	0	0	0.0	0.0	0	0	0	0	1_	0	0	0
Totals	4-12	16/16	62	43	19	8.0	54.0	0	0	0	0	6	2	0	0

2014 St. L	ouis	Ram	S												
Game	W/L	P/S	Т	S	Α	Sk	Yds	Int	Yds	Lg	TD	PD	FF	FR	Yds
Min 9/7	L	1/0	6	5	1	0.0	0.0	0	0	0	0	0	0	0	0
at TB 9/14	W	1/0	6	5	1	1.0	4.0	0	0	0	0	0	0	0	0
Dal 9/21	L	1/0	4	3	1	0.0	0.0	0	0	0	0	0	0	0	0
Phi10/5	L	1/0	4	2	2	0.0	0.0	0	0	0	0	0	0	0	0
SF 10/13	L	1/1	7	5	2	0.0	0.0	0	0	0	0	0	0	0	0
Sea 10/19	W	1/1	6	6	0	1.0	5.0	0	0	0	0	0	0	0	0
at KC 10/26	L	1/1	3	3	0	0.0	0.0	0	0	0	0	0	1	0	0
at SF 11/2	W	1/1	1	1	0	1.0	9.0	0	0	0	0	0	0	0	0
at Ari 11/9	L	1/1	3	2	1	0.0	0.0	0	0	0	0	0	0	0	0
Den 11/16	W	1/1	2	2	0	1.0	12.0	0	0	0	0	0	0	0	0
at SD 11/23	L	1/1	7	4	3	1.0	5.0	0	0	0	0	0	0	0	0
Oak 11/30	W	1/1	5	3	2	1.0	8.0	0	0	0	0	0	0	0	0
at Was 12/7	W	1/1	5	2	3	1.0	8.0	0	0	0	0	0	0	0	0
Ari 12/11	L	1/1	6	2	4	1.0	8.0	0	0	0	0	0	0	0	0
NYG 12/21	L	1/1	0	0	0	0.0	0.0	0	0	0	0	0	0	0	0
at Sea 12/28	L_	1/1	7_	4	3	1.0	1.0	0	0	0	0	0	_1_	0	0
Totale	6-10	16/12	72	40	23	٩n	68 N	Λ	Λ.	Λ	Λ.	Λ.	2	Λ	Λ.



TRANSACTIONS: Selected by the Rams in the fourth round (125th overall) of the 2017 NFL Draft (4/30/17).

PRO: Third-year pro, played in all 46 regular season and four postseason contests...started 21 regular season games and two playoff contests...tallied 8.5 sacks, forced five fumbles and one interception in regular season action...became the first player with a sack, interception, and multiple touchdowns in a single game since sacks became an official stat in 1982 in 2018 Week 11 win over Kansas City.

2019 SEASON: Third-year player, a major contributor on the Rams defensive front-seven rotation...started his first game of the season in a Week 6 contest against San Francisco...posted his first 2.0 sack game against Seattle (12/8)...has a career-high 3.5 sacks through 14 games this season...at Dallas (12/15): Posted two solo tackles and one QB hit...vs. Seattle (12/8): Started at outside lineabcker...recorded five tackles (four solo)...posted his first 2.0 sack game of his career...at Arizona (12/1): Posted four tackles (two solo)...played 29 defensive snaps (45 percent) and 18 special teams plays...vs. Baltimore (11/25): Started at outside linebacker...recorded seven tackles (three solo)...posted his first multi-sack game of his career, finishing with 1.5 sacks... vs. Chicago (11/17): Played 19 defensive snaps (25 percent)... recorded four tackles (three solo)...added one tackle for loss ... tallied one pass defensed...at Pittsburgh (11/10): Played 32 defensive snaps...recorded two tackles (one solo)...added one tackle for loss...vs. Cincinnati (10/27): Started at outside linebacker...recorded three tackles (two solo)...added one pass defensed...at Atlanta (10/20): Started at outside linebacker... played 35 defensive snaps (64 percent)...recorded two assisted tackles and one QB hit...vs. San Francisco (10/13): Started at outside linebacker...recorded five tackles (two solo)...at Seattle (10/3): finished with one assisted tackle and one quarterback hit in 41 defenseive snaps (55 percent) played...vs. Tampa Bay (9/29): Played 37 defensive snaps (50 percent)...posted three total tackles (one solo)...recorded one quarterback hit... at Cleveland (9/22): Added three tackles (two solo) and one pass defensed...played 36 defensive snaps (50 percent) and nine special teams plays (38 percent)...vs. New Orleans (9/15): Contributed one solo tackle on defense...played 34 defensive snaps (52 percent) and 11 special teams plays (41 percent)... at Carolina (9/8): Played 33 defensive snaps (49 percent)... recorded one solo tackle...added one forced fumble and one fumble recovery...marked his fifth-career forced fumble and thirdcareer fumble recovery.

2018 SEASON: Played in 16 games with 14 starts...finished with a career-high 39 tackles (24 solo) and 3.0 sacks...had one interception returned for a touchdown and one fumble recovered for a touchdown in the same game...recovered a total of two fumbles, while forcing three...at Oakland (9/10): Started at outside linebacker...recorded four tackles (three solo)...posted three tackles for loss...vs. Arizona (9/16): Started at outside linebacker...recorded one solo tackle and 1.0 sack, his first of the season and third of his career...vs. Chargers (9/23): Started and recorded one assisted tackle...added one quarterback hit...vs. Minnesota (9/27): Started and recorded two tackles (one solo)... at Seattle (10/7): Started and recorded four total tackles (two solo) on defense...added one special teams tackle...at Denver (10/14):

Started at outside linebacker...recorded two tackles (one solo)... forced one fumble, his second-career forced fumble...at San Francisco (10/21): Started at outside linebacker...recorded three solo tackles...added his second sack of the season, bringing his career total to 4.0...forced one fumble, his second of the season... vs. Green Bay (10/28): Started at outside linebacker...recorded four tackles (two solo)...at New Orleans (11/4): Started at outside linebacker...recorded two solo tackles...forced one fumble...vs. Seattle (11/11): Started at outside linebacker...finished with three tackles (two solo)...vs. Kansas City (11/19): Recorded three total tackles (two solo), recorded 1.0 sack, one fumble recovery and one pick-six...the first player since 1982 to record all of those stats in a single game...added a touchdown on a fumble recovery...at Detroit (12/2): Started at outside linebacker...recorded two solo tackles...recovered one fumble...at Chicago (12/9): Started at outside linebacker...recorded two solo tackles... vs. Philadelphia (12/16): Played 41 defensive and 14 special teams snaps... recorded three assisted tackles on defense...vs. Arizona (12/23): Started at outside linebacker...played 20 defensive snaps and seven special teams snaps...did not record any stats...vs. San Francisco (12/30): Started at outside linebacker...recorded three tackles (one solo)...Divisional Round vs. Dallas (1/12/19): Earned first-career playoff start in his second-career postseason appearance...recorded two solo tackles, including one tackle for loss...posted one pass defensed...Championship Round at New Orleans (1/20/19): Played on defense and special teams... recorded three total tackles (two solo)...forced one fumble...Super Bowl LIII (2/3/19): Started at outside linebacker...recorded three solo tackles...added one special teams tackle.

2017 SEASON: Played in all 16 games and made two starts... finished the regular season with 38 tackles (18 solo), 2.0 sacks and one forced fumble...finished the regular season tied for the team lead in special teams tackles with eight...vs. Indianapolis (9/10): Played on defense and special teams...notched four tackles (three solo) on defense...added one special teams tackle...at New York Giants (11/5): Saw action on defense and special teams...collected three tackles (two solo)...vs. Houston (11/12): Saw action on defense and special teams...earned his first-career sack on Texans QB Tom Savage and caused him to fumble...also had one solo tackle and one hit on the quarterback... vs. New Orleans (11/26): Saw action at outside linebacker... recorded two tackles (one solo), including one for loss...added 1.0 sack...at Arizona (12/3): Made his first-career start at outside linebacker...notched a season-high seven tackles (three solo)... vs. Philadelphia (12/10): Saw action on defense and on special teams...tallied seven tackles (three solo)...vs. San Francisco (12/31): Started at outside linebacker...notched three tackles (two solo)...Wild Card vs. Atlanta (1/6/18): Saw action on defense and on special teams...registered one tackle.

COLLEGE: Played in 53 games, started 38..had 24.0 sacks in his career to rank sixth in school history...finished with 188 career tackles..one-of-six Eagle co-captains for the 2016 season... received Second-Team All-Big Sky honors in both 2014 and 2015, and first team accolades in 2016...was a Second Team Freshman All-America selection in 2013, in addition, to earning Big Sky All-Academic honors...his 38 career starts were the second-most among defensive players behind linebacker Miquiyah Zamora

(45)...played in eight career playoff games and had 23 tackles with 4.5 sacks, an interception, a forced fumble and a fumble recovery...in his four seasons playing for Eastern, the Eagles won 41 games overall and were 28-4 in the Big Sky Conference.

PERSONAL: Name pronounced "eh-BOO-kahm"...graduated from David Douglas High School in 2013...was selected to the All-Mount Hood Conference First Team as a defensive lineman

and honorable mention as a tight end...was a two-way starter for the Scots and also played fullback, as a senior in 2012...also competed in basketball and track and field...placed second as a senior in both the javelin (school-record 205-6) and the shot put (personal-best 55-2 1/2) at the State 6A Track Championships... was third at state in the javelin as a sophomore.

SAMSON EBUKAM NFL STATISTICS



					RI	EGULA	R SEAS	SON							
		Tack	les					Inter	ception	S			Fur	nbles	
Year	Team	G/S	Total	Solo	Asst.	Sacks	Yards	Int.	Yards	Long	TD	PD	FF	FR	Yards
2017	Los Angeles Rams	16/2	38	18	20	2.0	21.0	0	0	0	0	0	1	0	0
2018	Los Angeles Rams	16/14	39	24	15	3.0	11.0	1	25	25t	1	1	3	2	11t
2019	Los Angeles Rams	14/5	44	24	20	3.5	25.0	0	0	0	0	3	1	1_	0
Totals	<u> </u>	46/21	121	66	55	8.5	57.0	1	25	25t	1	4	5	3	11t

					F	POSTSE	EASON								
		Tack	des					Inter	ception	S			Fur	nbles	
Year	Team	G/S	Total	Solo	Asst.	Sacks	Yards	Int.	Yards	Long	TD	PD	FF	FR	Yards
2017	Los Angeles Rams	1/0	1	1	0	0.0	0.0	0	0	0	0	0	0	0	0
2018	Los Angeles Rams	3/2	8	7	1	0.0	0.0	0	0	0	0	1	1	0	0
Totals	<u> </u>	4/2	9	8	1	0.0	0.0	0	0	0	0	1	1	0	0

Additional Career Statistics: Special Teams Tackles: 2018 regular season (1) 2018 postseason (1), 2017 (8).

SAMSON EBUKAM GAME-BY-GAME

Dal 1/12/19 * W at No 1/20/19 ^ W



2019 Los	2019 Los Angeles Rams														
Game	W/L	P/S	Т	S	Α	Sk	Yds	Int	Yds	Lg	TD	PD	FF	FR	Yds
at Car 9/8	W	1/0	1	1	0	0.0	0.0	0	0	0	0	0	1	1	0
NO 9/15	W	1/0	1	1	0	0.0	0.0	0	0	0	0	0	0	0	0
at Cle 9/22	W	1/0	3	2	1	0.0	0.0	0	0	0	0	1	0	0	0
TB 9/29	L	1/0	3	1	2	0.0	0.0	0	0	0	0	0	0	0	0
at Sea 10/3	L	1/0	1	0	1	0.0	0.0	0	0	0	0	0	0	0	0
SF 10/13	L	1/1	6	2	4	0.0	0.0	0	0	0	0	0	0	0	0
at Atl 10/20	W	1/1	2	0	2	0.0	0.0	0	0	0	0	0	0	0	0
Cin 10/27	W	1/1	3	2	1	0.0	0.0	0	0	0	0	1	0	0	0
at Pit 11/10	L	1/0	2	1	1	0.0	0.0	0	0	0	0	0	0	0	0
Chi 11/17	W	1/0	4	3	1	0.0	0.0	0	0	0	0	1	0	0	0
Bal 11/25	L	1/1	7	3	4	1.5	7.0	0	0	0	0	0	0	0	0
at Ari 12/1	W	1/0	4	2	2	0.0	0.0	0	0	0	0	0	0	0	0
Sea 12/8	W	1/1	5	4	1	2.0	18.0	0	0	0	0	0	0	0	0
at Dal 12/15	L	1/0	2	2	0	0.0	0.0	0	0	0	0	0	0	0	0
at SF 12/21															
Ari 12/29															
Totals	8-6	14/5	44	24	20	3.5	25.0	0	0	0	0	3	1	1	0

2017 Los Angeles Rams															
Game	W/L	P/S	Т	S	Α	Sk	Yds	Int	Yds	Lg	TD	PD	FF	FR	Yds
Ind 9/10	W	1/0	4	1	3	0.0	0.0	0	0	0	0	0	0	0	0
Was 9/17	L	1/0	1	1	0	0.0	0.0	0	0	0	0	0	0	0	0
at SF 9/21	W	1/0	3	0	3	0.0	0.0	0	0	0	0	0	0	0	0
at Dal 10/1	W	1/0	1	0	1	0.0	0.0	0	0	0	0	0	0	0	0
Sea 10/8	L	1/0	0	0	0	0.0	0.0	0	0	0	0	0	0	0	0
at Jax 10/15	W	1/0	2	2	0	0.0	0.0	0	0	0	0	0	0	0	0
Ari 10/22	W	1/0	1	0	1	0.0	0.0	0	0	0	0	0	0	0	0
at NYG 11/5	W	1/0	3	2	1	0.0	0.0	0	0	0	0	0	0	0	0
Hou 11/12	W	1/0	1	1	0	1.0	10.0	0	0	0	0	0	1	0	0
at Min 11/19	L	1/0	2	2	0	0.0	0.0	0	0	0	0	0	0	0	0
NO 11/26	W	1/0	2	1	1	1.0	11.0	0	0	0	0	0	0	0	0
at Ari 12/3	W	1/0	7	3	4	0.0	0.0	0	0	0	0	0	0	0	0
Phi 12/10	L	1/0	7	3	4	0.0	0.0	0	0	0	0	0	0	0	0
at Sea 12/17	W	1/0	1	0	1	0.0	0.0	0	0	0	0	0	0	0	0
at Ten 12/24	W	1/0	0	0	0	0.0	0.0	0	0	0	0	0	0	0	0
SF 12/31	L	1/1	3	2	1	0.0	0.0	0	0	0	0	0	0	0	0
Totals	11-5	16/2	38	18	20	2.0	21.0	0	0	0	0	0	1	0	0
2017 Postsea	ison				_			_	_	_	_	_	_	_	
Atl 1/6/18*	L_	1/0	1_	_1_	0_	0.0	0.0	0	0	0_	0	0	0_	0	<u> </u>
Totals	0-1	1/0	1	1	0	0.0	0.0	0	0	0	0	0	0	0	0
* Denotes NF	C Wild	l Card	Play	off G	ame										

2018 Los Angeles Rams															
Game	W/Ľ	P/S	Т	S	Α	Sk	Yds	Int	Yds	Lg	TD	PD	FF	FR	Yds
at Oak 9/10	W	1/1	4	3	1	0.0	0.0	0	0	0	0	0	0	0	0
Ari 9/16	W	1/1	1	1	0	1.0	7.0	0	0	0	0	0	0	0	0
LAC 9/23	W	1/1	1	0	1	0.0	0.0	0	0	0	0	0	0	0	0
Min 9/27	W	1/1	2	1	1	0.0	0.0	0	0	0	0	0	0	0	0
at Sea 10/7	W	1/1	4	2	2	0.0	0.0	0	0	0	0	0	0	0	0
at Den10/14	W	1/1	2	1	1	0.0	0.0	0	0	0	0	0	1	0	0
at SF 10/21	W	1/1	3	3	0	1.0	1.0	0	0	0	0	0	1	0	0
GB 10/28	W	1/1	4	2	2	0.0	0.0	0	0	0	0	0	0	0	0
at NO 11/4	L	1/1	2	2	0	0.0	0.0	0	0	0	0	0	1	0	0
Sea 11/11	W	1/1	3	2	1	0.0	0.0	0	0	0	0	0	0	0	0
KC 11/19	W	1/0	3	2	1	1.0	3.0	1	25	25t	1	1	0	1	11t
at Det 12/2	W	1/1	2	2	0	0.0	0.0	0	0	0	0	0	0	1	0
at Chi 12/9	L	1/1	2	2	0	0.0	0.0	0	0	0	0	0	0	0	0
Phi 12/16	L	1/0	3	0	3	0.0	0.0	0	0	0	0	0	0	0	0
at Ari 12/23	W	1/1	0	0	0	0.0	0.0	0	0	0	0	0	0	0	0
SF 12/30	W	1/1	3	1	2	0.0	0.0	0	0	0	0	0	0	0	0
Totals	13-3	16/14	39	24	15	3.0	11.0	1	25	25t	1	1	3	2	11t
0040 Daataa															
2018 Postse		1/1	2	2	0	0.0	0.0	0	0	0	0	4	0	0	0



TRANSACTIONS: Selected by the Rams in the fifth round (169th overall) of the 2019 NFL Draft (4/27/18).

2019 SEASON: Made his NFL debut on special teams in a Week 1 win at Carolina...made first career start in Week 7 win at Atlanta...at Dallas (12/15): Started at right guard...played all 73 offensive snaps and one special teams play...vs. Seattle (12/8): Started at right guard...helped provide time for QB Jared Goff to throw for 293 yards and two touchdowns without absorbing a sack....marked the fifth game this season Goff was not sacked... at Arizona (12/1): Started at right guard...provided time for QB Jared Goff to throw for 424 yards, while plowing the way for the Rams to rush for 132 yards on the day...vs. Baltimore (11/25): Started at right guard...played all 54 offensive snaps... vs. Chicago (11/17): Started at right guard...helped prevent QB Jared Goff from being sacked, the third time in the last four games Goff hasn't been sacked...at Pittsburgh (11/10): Started at right guard...also played right tackle...helped pave the way for RB Todd Gurley II to average over 6.0 yards per rush...vs. Cincinnati (10/27): Started at guard...helped provide a pocket for QB Jared Goff and WR Cooper Kupp to connect for 220 yards...at Atlanta (10/20): Started at right guard...helped provide a pocket for QB Jared Goff to throw for 268 yards and two touchdowns, without giving up a sack...vs. San Francisco (10/13): Played one special teams snap...at Seattle (10/3): Played six special teams snaps (19 percent)...vs. Tampa Bay (9/29): Played seven special teams snaps (18 percent)...at Cleveland (9/22): Played five special teams plays...vs. New Orleans (9/15): Played five special teams snaps...at Carolina (9/8): Played seven special teams snaps.

COLLEGE: Played in 37 games, with 31 starts at right tackle

at Wisconsin...former high school quarterback began career at UW as a tight end before moving to offensive line prior to start of training camp in 2016...elected to forgo senior season and declare for 2019 NFL Draft...earned third letter after starting 10 games at right tackle as a junior in 2018...missed final three games of season due to injury...key cog in Badger rushing attack that led the Big Ten and ranked No. 6 nationally, averaging 273.4 yards per game...helped Badgers average 6.2 yards per rushing attempt, the fourth-best mark nationally...as a sophomore in 2017, started all 14 games at right tackle...earned second letter... heltped pave the way for RB Jonathan Taylor as he set FBS freshman rushing record with 1,977 yards...as an offensive line unit, allowed just 1.5 sacks per game, which led the Big Ten... Badgers finished the 2017 season ranked second in Big Ten in rushing offense (222.9 yards per game) and third in total offense (415.0 ypg)...earned first letter after playing in 13 games with seven starts at right tackle as a redshirt freshman in 2016...part of an offensive line that helped Badgers rush for 203.1 yards per game...redshirted as a true freshman in 2015.

PERSONAL: Served as a volunteer coach and food pantry helper...majored in finance, investment and banking...parents are David and Pamela Edwards...father played football at Indiana... cousin, Garrett Edwards, played football at Illinois...great uncle, Ron Leoni, played football at Illinois.

Edwards' Career Games/Starts:

Year	Teams	GP/GS
2019	Los Angeles Rams	14/8
Totals	-	14/8



TRANSACTIONS: Selected by the Rams in the third round (97th overall) of the 2019 NFL Draft (4/26/19).

2019 SEASON: Made the Rams 53-man roster following training camp...made NFL debut in Week 7 win at Atlanta...earned first career start in Week 11 win over the Bears...at Dallas (12/15): Started at right tackle...played all 73 offensive snaps and one special teams play...vs. Seattle (12/8): Started at right tackle.. helped provide time for QB Jared Goff to throw for 293 yards and two touchdowns without absorbing a sack...marked the fifth game this season Goff was not sacked...at Arizona (12/1): Started at right tackle...provided time for QB Jared Goff to throw for 424 yards, while plowing the way for the Rams to rush for 132 yards on the day...vs. Baltimore (11/25): Started at right tackle...played all 54 offensive snaps...vs. Chicago (11/17): Made first-career start at right tackle...helped prevent QB Jared Goff from being sacked, the third time in the last four games Goff hasn't been sacked...at Pittsburgh (11/10): Declared inactive... vs. Cincinnati (10/27): Played four special teams snaps... at Atlanta (10/20): Played four offensive plays (five percent) and 10 special teams snaps (29 percent)...vs. San Francisco (10/13): Declared inactive... at Seattle (10/3): Declared inactive... vs. Tampa Bay (9/29): Declared inactive... at Cleveland (9/22): Declared inactive...vs. New Orleans (9/15): Declared inactive...

at Carolina (9/8): Declared inactive.

COLLEGE: In his fourth year on campus in 2018, started all 14 games at left tackle after moving over from right tackle in the offseason...named a second-team All-Big 12 selection by league's coaches and media...part of an offensive line unit that won the Joe Moore Award...honorable mention All-Big 12 selection by league's coaches...in 2017, started all 14 games at right tackle...an Academic All-Big 12 Second Team honoree...as a redshirt freshman in 2016, named an honorable mention All-Big 12 pick by league's coaches...an academic All-Big 12 First-Team honoree...did not play in opener against ULM and then started final 12 games at right tackle...played 594 snaps and allowed two sacks...redshirted as a true freshman in 2016.

PERSONAL: His father, Bobby Joe Evans was the 1994-95 Texas Gatorade High School Player of the Year in basketball and played at OU...brother, Tay played linebacker at OU during 2015 and 2016 seasons...majored in human relations.

Evan's Career Games/Starts:

Year	Teams	GP/GS
2019	Los Angeles Rams	7/5
Totals	-	7/5



TRANSACTIONS: Selected by the Rams in the second round (44th overall) of the 2017 NFL Draft (4/29/17).

PRO: Third-year pro, has played in 43 regular season games and four postseason contests for the Rams since being drafted in 2017...tallied 972 yards receiving on 86 receptions with seven touchdowns, including his first multi-touchdown game in a 2018 Week 11 win vs. the Chiefs...posted three career rushing attempts for 29 yards.

2019 SEASON: Third-year professional has played in 11 2019 contests with two starts through Week 13...has 37 receptions for a career-best 408 yards on the season...recorded his first 100-plus receiving yard game in a Week 5 contest at Seattle...at Dallas (12/15): Declared inactive...vs. Seattle (12/8): Declared inactive...at Arizona (12/1): Declared inactive...vs. Baltimore (11/25): Caught two passes for 23 yards, including a 15-yard long...played 17 offensive snaps...vs. Chicago (11/17): Played 14 offensive snaps (25 percent)...caught one pass for 20 yards... at Pittsburgh (11/10): Caught career-high eight passes for 68 yards...vs. Cincinnati (10/27): Caught two passes for 15 yards... at Atlanta (10/20): Caught four passes for 50 yards...scored one touchdown in his return to his hometown of Atlanta...vs. San Francisco (10/13): Caught two passes for nine yards...at Seattle (10/3): Started at tight end...caught seven passes for a careerbest 136 yards receiving, his first 100-yard receiving output of his career...vs. Tampa Bay (9/29): Reeled in his 60th career catch...finished the the game with 44 yards and one touchdown on five receptions...at Cleveland (9/22): Earned his first start of the season at tight end...caught two passes for 15 yards...vs. New Orleans (9/15): Caught three passes for 21 yards...played 50 offensive snaps (71 percent)...at Carolina (9/8): Caught one pass for seven yards...played 30 offesnive snaps (39 percent).

2018 SEASON: Played in all 16 games...finished with a season of career-bests in receptions (33), receiving yards (320), touchdowns (three), rushing attempts (two) and rushing yards (16)...vs. Arizona (9/16): Saw action at tight end and on special teams...recorded his first catch of the season for 17 yards...vs. Minnesota (9/27): Saw action at tight end and on special teams... caught one pass for 13 yards...at Seattle (10/7): recorded three receptions...totaled 24 yards receiving...at Denver (10/14): Posted two receptions for 24 yards (12.0 yards per reception)... vs. Green Bay (10/28): Caught one pass for a 22-yard gain...at New Orleans (11/4): Caught three passes for 48 yards...added one additional reception on a successful two-point conversion... vs. Seattle (11/11): Caught two passes for 15 yards...hauled in a 10-yard touchdown reception, his first score of the 2018 season... vs. Kansas City (11/19): Caught three passes for 49 yards and two touchdowns...his first career multi-touchdown game...scored the game-winning touchdown, a 40-yard touchdown strike from QB Jared Goff...at Detroit (12/2): Caught one pass for seven yards...played two special teams snaps...at Chicago (12/9): Played 36 offensive snaps and one special teams play...caught four passes for 29 yards (7.3 yards/reception)...vs. Philadelphia (12/16): Played 34 offensive snaps...caught a career-high five passes for 46 yards...vs. Arizona (12/23): Matched a career-high five receptions for 28 yards (5.6 yards/reception)...added two rushing attempts for 16 yards, including a 12-yard long...

Divisional Round vs. Dallas (1/12/19): Played 34 offensive snaps...did not record any statistics...**Championship Round at New Orleans (1/20/19):** Earned his first-career postseason start in third-career playoff contest...caught two passes for 50 yards, including a 39-yarder...**Super Bowl LIII (2/3/19):** Played 44 offensive snaps...did not record any statistics.

2017 SEASON: Appeared in all 16 games and made two starts... finished the regular season with 16 receptions for 244 yards and two touchdowns...his 69-yard reception in Week 2 was the longest by a rookie tight end since 1992...vs. Indianapolis (9/10): Started at tight end in his first NFL game...notched one reception for 39 yards...vs. Washington (9/17): Played on offense...hauled in a 69-yard reception from QB Jared Goff...marked the second longest reception by a tight end in the NFL in 2017 (Atlanta's TE Austin Hooper registered an 88-yard reception in Week 1)...the reception is the longest by a rookie tight end in the NFL since Tampa Bay's Tyji Armstrong had an 81-yard reception vs. the L.A. Rams (12/6/92)...he added a 24-yard reception and finished the day leading the team in receiving yards with three catches for 95 yards...at Jacksonville (10/16): Saw action at tight end... scored his first career touchdown on a 4-yard reception fro QB Jared Goff...at New York Giants (11/5): Saw action at tight end... reeled in a 44-yard reception...only rookie with two 40-plus yard receptions this season...Week 17 vs. San Francisco (12/31): Saw action at tight end...recorded three receptions for 16 yards... Wild Card vs. Atlanta (1/6/18): Saw action at tight end and reeled in a four-yard reception.

COLLEGE: A semifinalist for the John Mackey Award presented to the top tight end in the nation following his senior season in 2016...named first-team all-Sun Belt Conference...also earned first-team all-Sun Belt honors from Phil Steele Publications... tied for the team lead with 49 receptions, and was second on the squad with 717 yards receiving and four touchdown catches... finished the year tied for third among tight ends in the country in receiving yards per game and was tied for seventh in catches per contest...ended up sixth in the league in both categories as well... had a game-high 103 yards on five catches - including a 79-yard touchdown reception on the Jaguars' second play of the second half - to help the program to its first ever victory over a nationally-ranked opponent in a 42-24 defeat of No. 19 San Diego State... followed up with a single game-best 125 yards on five receptions against SBC co-champion Arkansas State to become first player in school history to have 100-plus yards receiving in consecutive outings...tied his career-best single game receptions total with eight catches for 95 yards, including the game-winning reception to help lead the Jaguars to a 21-20 win...marked the program's first-ever victory over a Southeastern Conference opponent... as a junior in 2015, earned first-team all-Sun Belt Conference and named to the league's All-Newcomer Team after leading the Jaguars in receptions (41), receiving yards (575), touchdown catches (eight) and total touchdowns scored (12)...ended the campaign ranked sixth nationally among tight ends in receiving yards per game and tied for 11th at the position in the country in catches per contest...tied the school record for touchdown catches in a season...scored a touchdown in seven straight games, the second-longest streak in program history and the longest since moving to the NCAA Football Bowl Subdivision...

attended University of Alabama-Birmingham in 2014...in his only season at UAB, caught 17 passes for 292 yards and a score while playing in all 12 games with one start...posted career high eight receptions for 93 yards against Conference USA West Division champion Louisiana Tech...from 2012-13, attended Hutchinson (Kan.) Community College.

PERSONAL: Only played football his senior season at Columbia High...earned all-conference honors...was a three-year letterwinner in basketball and was also a member of the Eagle track and field team...full name is Gerald Rashard Everett...an interdisciplinary studies major.

GERALD EVERETT NFL STATISTICS



REGULAR SEASON														
	_	0.10		Receivi					Rushi	•				
Year	Team	G/S	No.	Yards	Avg.	Long	TD	Att.	Yards	Avg.	Long	TD		
2017	Los Angeles Rams	16/2	16	244	15.3	69	2	1	13	13.0	13	0		
2018	Los Angeles Rams	16/0	33	320	9.7	40t	3	2	16	8.0	12	0		
2019	Los Angeles Rams	11/2	37	408	11.0	33	2	1	0	0.0	0	0		
Totals	· ·	43/4	86	972	11.3	69	7	4	29	7.3	13	0		
	POSTSEASON													
				Receivi	ng				Rushi	ing				
Year	Team	G/S	No.	Yards	Avg.	Long	TD	Att.	Yards	Avg.	Long	TD		
2017	Los Angeles Rams	1/0	1	4	4.0	4	0	0	0	0.0	0	0		
2018	Los Angeles Rams	3/1	2	50	25.0	39	0	0	0	0.0	0	0		
Totals	<u> </u>	4/1	3	54	18.0	39	0	0	0	0.0	0	0		

GERALD EVERETT GAME-BY-GAME

2018 Los Angeles Rams



2019 Los Angeles Rams														
	·			eiving					Rushi	ing				
Game	W/L	P/S	No.	Yards	Avg.	Long	TD	Att.	Yards	Ävg.	Long	TD		
at Car 9/8	W	1/0	1	7	7.0	7	0	0	0	0.0	0	0		
NO 9/15	W	1/0	3	21	7.0	11	0	0	0	0.0	0	0		
at Cle 9/22	W	1/1	2	15	7.5	11	0	1	0	0.0	0	0		
TB 9/29	L	1/0	5	44	8.8	15	1	0	0	0.0	0	0		
at Sea 10/3	L	1/1	7	136	19.4	32	0	0	0	0.0	0	0		
SF 10/13	L	1/0	2	9	4.5	12	0	0	0	0.0	0	0		
at Atl 10/20	W	1/0	4	50	12.5	33	1	0	0	0.0	0	0		
Cin 10/27	W	1/0	2	15	7.5	11	0	0	0	0.0	0	0		
at Pit 11/10	L	1/0	8	68	8.5	17	0	0	0	0.0	0	0		
Chi 11/17	W	1/0	1	20	20.0	20	0	0	0	0.0	0	0		
Bal 11/25	L	1/0	2	23	11.5	15	0	0	0	0.0	0	0		
at Ari 12/1	W					Inactive)							
Sea 12/8	W					Inactive)							
at Dal 12/15	L					Inactive)							
at SF 12/21														
Ari 12/29														
Totals	8-6	11/2	37	408	11.0	33	2	1	0	0.0	0	0		

	. 5		Rec				Rushi	ng				
Game	W/L	P/S	No.	Yards	Avg.	Long	TD	Att.	Yards	Ăvg.	Long	TD
at Oak 9/10	W	1/0	0	0	0.0	0	0	0	0	0.0	0	0
Ari 9/16	W	1/0	1	17	17.0	17	0	0	0	0.0	0	0
LAC 9/23	W	1/0	1	3	3.0	3	0	0	0	0.0	0	0
Min 9/27	W	1/0	1	13	13.0	13	0	0	0	0.0	0	0
at Sea 10/7	W	1/0	3	24	8.0	10	0	0	0	0.0	0	0
at Den 10/14	W	1/0	2	24	12.0	12	0	0	0	0.0	0	0
at SF 10/21	W	1/0	1	-5	-5.0	-5	0	0	0	0.0	0	0
GB 10/28	W	1/0	1	22	22.0	22	0	0	0	0.0	0	0
at NO 11/4	L	1/0	3	48	16.0	20	0	0	0	0.0	0	0
Sea 11/11	W	1/0	2	15	7.5	10t	1	0	0	0.0	0	0
KC 11/19	W	1/0	3	49	16.3	40t	2	0	0	0.0	0	0
at Det 12/2	W	1/0	1	7	7.0	7	0	0	0	0.0	0	0
at Chi 12/9	L	1/0	4	29	7.3	9	0	0	0	0.0	0	0
Phi 12/16	L	1/0	5	46	9.2	20	0	0	0	0.0	0	0
at Ari 12/23	W	1/0	5	28	5.6	9	0	2	16	8.0	12	0
SF 12/30	W	1/0	0	0	0.0	0	0	0	0	0.0	0	0
Totals	13-3	16/0	33	320	9.7	40t	3	2	16	8.0	12	0
2018 Postsease		4.10	•	•		•	•		•		•	
Dal 1/12/19 *	W	1/0	0	0	0.0	0	0	0	0	0.0	0	0

iolais	4	2-I	3/ I		50	25.0	33	U	U	U	0.0	U	
* Denotes N	IFC Div	vision	al Pla	yoff G	ame, /	Denot	es NFC	: Cha	mpions	ship, !	Denote	s Super	
Bowl I III				,									

2017 Los Angeles Rams Receiving Rushing														
Como	W/L	P/S			A.,	Long	TD	Att.			Long	TD		
Game Ind 9/10	W	1/1	1	Yards 39	39.0	39	0	0	0	0.0	Long 0	0		
Was 9/17	- 11	1/0	3	95	31.7	69	0	0	0	0.0	0	0		
	L													
at SF 9/21	W	1/0	0	0	0.0	0	0	0	0	0.0	0	0		
at Dal 10/1	W	1/0	1	8	8.0	8	0	0	0	0.0	0	0		
Sea 10/8	L	1/0	1	8	8.0	8	0	0	0	0.0	0	0		
at Jax 10/15	W	1/0	1	4	4.0	0	1	0	0	0.0	0	0		
Ari 10/22	W	1/0	0	0	0.0	0	0	0	0	0.0	0	0		
at NYG 11/5	W	1/0	1	44	44.0	44	0	1	13	13.0	13	0		
Hou 11/12	W	1/1	0	0	0.0	0	0	0	0	0.0	0	0		
at Min 11/19	L	1/0	1	8	8.0	8	0	0	0	0.0	0	0		
NO 11/26	W	1/0	1	9	9.0	9	0	0	0	0.0	0	0		
at Ari 12/3	W	1/0	2	7	3.5	6	1	0	0	0.0	0	0		
Phi 12/10	L	1/0	1	6	6.0	6	0	0	0	0.0	0	0		
at Sea 12/17	W	1/0	0	0	0.0	0	0	0	0	0.0	0	0		
at Ten 12/24	W	1/0	0	0	0.0	0	0	0	0	0.0	0	0		
SF 12/3	L	1/0	3	16	5.3	6	0	0	0	0.0	0	0		
Totals	11-5	16/2	16	244	15.3	69	2	1	13	13.0	13	0		
2017 Postseas	on													
Atl 1/6/18 *	L	1/0	1	4	4.0	4	0	0	0	0.0	0	0		
Totals	0-1	1/0	1	4	4.0	4	0	0	0	0.0	0	0		
* Denotes NFC	Wild C	ard Pla	ayoff (Game										



56 FOWLER JR.

Outside Linebacker // Florida // St. Petersburg, Fla.

Ht./Wt.: 6-3/255 NFL Exp.: 5th (2nd Rams) GP/GS, (Playoffs): 61/19, (6/3) Birth Date: 8/3/1994 Acquired: T(JAX)-2018

TRANSACTIONS: Traded to the Rams (10/30/18)...originally drafted by the Jacksonville Jaguars in the first round (No. 3 overall) of the 2015 NFL Draft (4/30/2015).

PRO: Fifth-year pro...has appeared in 61 regular season games with 19 starts in addition to six postseason games (three starts)... registered 133 career tackles (97 solo), 25.0 sacks, five forced fumbles and five fumble recoveries...scored two touchdowns on fumble recoveries in his career...set a career-high in sacks in 2019 with 9.0 following a 1.5-sack performance in Week 14 win over Seattle.

2019 SEASON: In his first full season with Rams in 2019 after joining via trade from Jacksonville in 2018...recorded a careerhigh 3.0 sacks and a career-best seven tackles in Week 7 win over Atlanta...recovered a fumble and returned it for a touchdown in Week 10 at Pittsburgh...secured a single-season career-high sack total following a 1.5 sack output against Seattle in Week 14...at Dallas (12/15): Started at outside linebacker...recorded six tackles (four solo) while playing 55 defensive snaps (79 percent)... vs. Seattle (12/8): Recorded four tackles (two solo)...added 1.5 sacks for 9.5 yards...reached a single-season career-high in sacks, bringing season total to 9.0...added one tackle for loss and three QB hits...at Arizona (12/1): Started at outside linebacker...posted two solo tackles...recorded 1.0 sack while adding two tackles for loss and one quarterback hit...tallied two passes defensed...vs. Baltimore (11/25): Recorded four solo tackles while playing 50 defensive snaps (64 percent)...vs. Chicago (11/17): Started at outside linebacker...played 66 defensive snaps (87 percent)...at Pittsburgh (11/10): Started at outside linebacker...recorded two tackles (one solo)...added one tackle for loss...recovered a fumble and returned it for a touchdown on the Steelers opening drive... his second career touchdown...vs. Cincinnati (10/27): Started at outside linebacker...tallied 1.5 sacks for 13.5 yards...added four tackles (three solo), one tackle for loss and a QB hit...at Atlanta (10/20): Started at outside linebacker...finished with a team-best seven tackles (six solo)...recorded a career-high 3.0 sacks.. tallied three tackles for loss and three quarterback hits...forced one fumble and defensed one pass...vs. San Francisco (10/13): Started at outside linebacker...assisted on one tackle while playing 62 snaps (79 percent) defensively...at Seattle (10/3): Started at outside linebacker...recorded four tackles (two solo) including one tackle for loss...played 60 defensive snaps (81 percent)... vs. Tampa Bay (9/29): Started at outside linebacker...tallied four tackles (one solo) including one tackle for loss...played 63 snaps defensively (85 percent)...at Cleveland (9/22): Started at outside linebacker...finished with three tackles (two solo)...added one pass defensed...played 60 snaps (83 percent) defensively...vs. New Orleans (9/15): Started at outside linebacker...finished with five total tackle's (four solo)...one tackle for loss...played 58 snaps defensively (89 percent)...at Carolina (9/8): Started at outside linebacker...collected 2.0 sacks for a total of 17 yards lost...had three quarterback hits...played 55 snaps on defense (82 percent).

2018 SEASON: Played all 16 games including the final eight contests as a member of the Rams...started the final six games of the regular season...finished the regular season with 27 total tackles, 4.0 sacks, a pair of forced fumbles and fumble recoveries...vs. New England (9/16): Notched one solo tackle, 1.0 sack, one forced fumble and one fumble recovery...vs. Houston (10/21): Notched two solo tackles including one for loss

and 1.0 sack...at New Orleans (11/4): Made his Rams debut... saw action at outside linebacker...recorded one solo tackle, one tackle for loss and one pass deflection...vs. Seattle (11/11): Saw action at outside linebacker and one snap on special teams... notched three tackles (two solo), 1.0 sack, one forced fumble and one fumble recovery...his fourth quarter strip sack of Russell Wilson helped maintain the Rams' lead...at Detroit (12/2): Started at outside linebacker and saw action on special teams... registered five solo tackles including three for loss, 1.0 sack and one quarterback hit...vs. San Francisco (12/30): Started at outside linebacker and saw action on special teams...collected four solo tackles and one quarterback hit... Divisional Round vs. Dallas (1/12/19): Started at outside linebacker and saw action on special teams...recorded three tackles (two solo) including one for loss, 1.0 sack and one quarterback hit... Championship Round at New Orleans (1/20/19): Started at outside linebacker and saw action on special teams...tallied five tackles (two solo) including one tackle for loss...added 0.5 sack and two quarterback hits, including a hit on QB Drew Brees forcing an interception by S John Johnson III...Super Bowl LIII (2/3/19): Started at outside linebacker and saw action on special teams...notched four solo tackles, including two tackles for loss...

2017 SEASON: Collected 21 tackles (18 solo) including seven for loss, a career-high 8.0 sacks, two forced fumbles and two fumble recoveries...at Houston (9/10): Registered three solo tackles, 1.0 sack, one forced fumble and one fumble recovery in his season debut...vs. Baltimore (9/24): Totaled two solo tackles and 1.0 sack...vs. New York Jets (10/1): Tallied three solo tackles, 1.0 sack and one forced fumble...at Indianapolis (10/22): Notched four tackles (three solo) including one for loss and 1.5 sacks...at Cleveland (11/19): Collected one solo tackle, 1.0 sack and one fumble recovery...vs. Houston (12/17): Tallied two solo tackles including one for loss and 1.0 sack...at Tennessee (12/31): Registered two tackles and 0.5 sack...vs. Buffalo (1/7): Played in his first career playoff game...notched one solo tackle...at New England (1/21): Recorded three solo tackle and 2.0 sacks.

2016 SEASON: Played in all 16 games with one start, recorded 32 tackles and 4.0 sacks...vs. Green Bay (9/11): Made his NFL debut and first career start in the Jaguars season opener... recorded three tackles (two solo) and a tackle for loss...at San Diego (9/18): Totaled a career-high six tackles (five solo) including two for loss and 2.0 sacks...at Kansas City (11/6): Tallied four tackles (one solo) and 0.5 sack...vs. Denver (12/4): Notched four solo tackles including one for loss...vs. Tennessee (12/24): Registered two solo tackles, 1.0 sack and two pass deflections...at Indianapolis (1/1): Totaled one tackle, 0.5 sacks and one pass deflection.

2015 SEASON: Suffered torn ACL in Jaguars rookie mini-camp and was placed on injured reserve on 8/29/15.

COLLEGE: Declared for the NFL Draft following his junior season...played in 37 games with 25 starts...career totals included 140 tackles (73 solo), 34 tackles for loss, 14.5 sacks, five forced fumbles, two fumble recoveries and two passes defensed... started the final 24 games of his career...served as a team captain his junior season and two games as a sophomore.

PERSONAL: Attended Lakewood Senior (St. Petersburg, Fla.) High School, where he played for Head Coach Cory Moore...

five-star prospect ranked as the No. 3 weakside defensive side and No. 28 recruit overall by Rivals.com...ranked in the Rivals100 national list (No. 28), as well as the ESPN 150 national list (No. 71)...named an Honorable Mention All-American by Sports

Illustrated...also competed as a shot putter, recording a top-throw of 14.32 meters...son of Lanora and Dante Fowler Sr....has two younger brothers, Donterio and Cam'Ron.

DANTE FOWLER JR. NFL STATISTICS



REGULAR SEASON														
			Fur	mbles										
Year	Team	G/S	Total	Solo	Asst.	Sacks Yard	s Int.	Yards	Long	TD	PD	FF	FR	Yards
2015	Jacksonville Jaguars					Injured F	Reserve		_					
2016	Jacksonville Jaguars	16/1	32	23	9	4.0 26.5	0	0	0	0	5	0	0	0
2017	Jacksonville Jaguars	16/0	21	18	3	8.0 49.0	0	0	0	0	0	2	3	0
2018	Jaguars/Rams	15/6	30	23	7	4.0 34.0	0	0	0	0	1	2	2	0
<u>2019</u>	Los Āngeles Rams	14/12	50	33	17	9.0 74.0	0	0	0	0	4	1	1_	<u> 26t</u>
Total	_	61/19	133	97	36	25.0 183.	5 0	0	0	0	10	5	6	26t

POSTSEASON

			Tackle	es			Inter	ception	S		Fur	nbles			
Year	Team	G/S	Total	Solo	Asst.	Sacks '	Yards	Int.	Yards	Long	TD	PD	FF	FR	Yards
2017	Jacksonville Jaguars	3/0	5	5	0	2.0	4.0	0	0	0	0	1	0	0	0
2018	Los Angeles Rams	3/3	12	8	4	1.5	8.5	0	0	0	0	0	0	0	0
Totals	3	6/3	17	13	4	3.5	12.5	0	0	0	0	1	0	0	0

Regular Season Single Game Highs:

Total Tackles – 7, at Atlanta (10/20/19) Solo Tackles – 6, at Atlanta (10/20/19) Sacks – 3.0, at Atlanta (10/20/19)

Postseason Single Game Highs:

Total Tackles – 5, at New Orleans (1/20/19, NFC Championship) Solo Tackles – 4, vs. New England (2/3/19, Super Bowl LIII) Sacks – 2.0, at New England (1/21/18, AFC Championship)

DANTE FOWLER JR. GAME-BY-GAME

2018 Jacksonville Jaguars



2019 Los A	Ange	les F	Ran	าร											
Game	W/L	P/S	Т	s	Α	Sk	Yds	Int	Yds	Lg	TD	PD	FF	FR	Yds
at CAR 9/8	W	1/1	2	2	0	2.0	17.0	0	0	0	0	0	0	0	0
NO 9/15	W	1/1	6	4	2	0.0	0.0	0	0	0	0	0	0	0	0
at Cle 9/22 TB 9/29	W	1/1 1/1	4 4	2	2	0.0	0.0	0	0	0	0	1	0	0	0
at Sea 10/3	L	1/1	4	2	3	0.0	0.0	0	0	0	0	0	0	0	0
SF 10/13	Ĺ	1/1	1	0	1	0.0	0.0	0	0	0	0	0	0	0	0
at Atl 10/20	w	1/1	ż	6	i	3.0	22.0	Õ	0	ő	0	1	1	Õ	0
Cin 10/27	W	1/1	4	3	1	1.5	13.5	Ŏ	Ŏ	Ŏ	Ŏ	Ó	Ó	Ŏ	Ŏ
t Pit 11/10	L	1/1	2	1	1	0.0	0.0	0	0	0	0	0	0	1	26t
Chi 11/17	W	1/1	0	0	0	0.0	0.0	0	0	0	0	0	0	0	0
al 11/25	L	1/0	4	4	0	0.0	0.0	0	0	0	0	0	0	0	0
t Ari 12/1	W	1/1	2	2	0	1.0	12.0	0	0	0	0	2	0	0	0
Sea 12/8	W	1/0	4	2	2	1.5	9.5	0	0	0	0	0	0	0	0
t Dal 12/15 t SF 12/21	L	1/1	6	4	2	0.0	0.0	0	0	0	0	0	0	0	0
Ari 12/21															
otals	8-6	14/12	50	33	17	9.0	74.0	0	0	0	0	4	1	1	26t
0047 -		.:11			_										
2017 Jack _{Game}	W/L	P/S	Jag T	uar: S	A	Sk	Yds	Int	Yds	Lg	TD	PD	FF	FR	Yds
at Hou 9/10	W	1/0	3	3	0	1.0	6.0	0	0	0	0	0	1	1	0
en 9/17	Ľ	1/0	ő	Ő	Õ	0.0	0.0	ő	0	Ö	ő	Õ	ò	Ó	Ő
3al 9/24															
	W	1/0	2	2	0	1.0	5.0	0	0	0	0	0	0	0	0
	L	1/0	3	3	0	1.0	5.0 9.0	0	0	0	0	0	1	0	0
nt NYJ 10/1 nt Pit 10/8	• • •	1/0			0			0	0	0		0	1	0	0
at NYJ 10/1 at Pit 10/8 AR 10/15	L W L	1/0 1/0 1/0	3 1 0	3 1 0	0 0	1.0 1.0 0.0	9.0 4.0 0.0	0 0	0 0 0	0 0 0	0	0	1 0 0	0 0 0	0 0 0
at NYJ 10/1 at Pit 10/8 AR 10/15 at Ind 10/22	W L W	1/0 1/0 1/0 1/0	3 1 0 4	3 1 0 3	0 0 0 1	1.0 1.0 0.0 1.5	9.0 4.0 0.0 8.0	0 0 0 0	0 0 0 0	0 0 0 0	0 0 0	0 0 0	1 0 0 0	0 0 0	0 0 0 0
at NYJ 10/1 at Pit 10/8 .AR 10/15 at Ind 10/22 Din 11/5	W L W	1/0 1/0 1/0 1/0 1/0	3 1 0 4 0	3 1 0 3 0	0 0 0 1 0	1.0 1.0 0.0 1.5 0.0	9.0 4.0 0.0 8.0 0.0	0 0 0 0	0 0 0 0	0 0 0 0	0 0 0 0	0 0 0 0	1 0 0 0	0 0 0 0	0 0 0 0
at NYJ 10/1 at Pit 10/8 .AR 10/15 at Ind 10/22 Cin 11/5 .AC 11/12	W L W W	1/0 1/0 1/0 1/0 1/0 1/0 1/1	3 1 0 4 0	3 1 0 3 0 0	0 0 0 1 0	1.0 1.0 0.0 1.5 0.0 0.0	9.0 4.0 0.0 8.0 0.0 0.0	0 0 0 0 0	0 0 0 0 0 0	0 0 0 0 0	0 0 0 0 0	0 0 0 0 0	1 0 0 0 0 0 0	0 0 0 0 0	0 0 0 0 0
at NYJ 10/1 at Pit 10/8 .AR 10/15 at Ind 10/22 Cin 11/5 .AC 11/12 at Cle 11/19	W L W W W	1/0 1/0 1/0 1/0 1/0 1/0 1/1 1/0	3 1 0 4 0 0	3 1 0 3 0 0	0 0 0 1 0 0	1.0 1.0 0.0 1.5 0.0 0.0 1.0	9.0 4.0 0.0 8.0 0.0 0.0 8.0	0 0 0 0 0 0	0 0 0 0 0 0 0	0 0 0 0 0 0	0 0 0 0 0	0 0 0 0 0 0	1 0 0 0 0 0 0 0	0 0 0 0 0 0	0 0 0 0 0 0
at NYJ 10/1 at Pit 10/8 LAR 10/15 at Ind 10/22 Cin 11/5 LAC 11/12 at Cle 11/19 at Ari 11/26	W L W W	1/0 1/0 1/0 1/0 1/0 1/0 1/1	3 1 0 4 0	3 1 0 3 0 0	0 0 0 1 0	1.0 1.0 0.0 1.5 0.0 0.0	9.0 4.0 0.0 8.0 0.0 0.0	0 0 0 0 0	0 0 0 0 0 0	0 0 0 0 0	0 0 0 0 0	0 0 0 0 0	1 0 0 0 0 0 0	0 0 0 0 0	0 0 0 0 0 0 0
at NYJ 10/1 at Pit 10/8 LAR 10/15 at Ind 10/22 Cin 11/5 LAC 11/12 at Cle 11/19 at Ari 11/26 nd 12/3	W W W W W L	1/0 1/0 1/0 1/0 1/0 1/0 1/1 1/0 1/0	3 1 0 4 0 0 1 2	3 1 0 3 0 0 1 2	0 0 0 1 0 0 0	1.0 1.0 0.0 1.5 0.0 0.0 1.0	9.0 4.0 0.0 8.0 0.0 0.0 8.0 0.0	0 0 0 0 0 0 0	0 0 0 0 0 0 0 0	0 0 0 0 0 0	0 0 0 0 0 0 0	0 0 0 0 0 0 0	1 0 0 0 0 0 0	0 0 0 0 0 0 1	0 0 0 0 0 0
at NYJ 10/1 at Pit 10/8 LAR 10/15 at Ind 10/22 Cin 11/5 LAC 11/12 at Cle 11/19 at Ari 11/26 Ind 12/3 Sea 12/10 Hou 12/17	W L W W W W L W	1/0 1/0 1/0 1/0 1/0 1/1 1/0 1/0 1/0 1/0	3 1 0 4 0 0 1 2 0 0 2	3 1 0 3 0 0 1 2 0 2	0 0 0 1 0 0 0	1.0 0.0 1.5 0.0 0.0 1.0 0.0	9.0 4.0 0.0 8.0 0.0 0.0 8.0 0.0 0.0	0 0 0 0 0 0 0 0	0 0 0 0 0 0 0 0	0 0 0 0 0 0 0	0 0 0 0 0 0 0 0 0	0 0 0 0 0 0 0 0 0	1 0 0 0 0 0 0 0 0 0	0 0 0 0 0 0 1 0	0 0 0 0 0 0 0 0
at NYJ 10/1 at Pit 10/8 LAR 10/15 at Ind 10/22 Cin 11/5 LAC 11/12 at Cle 11/19 at Ari 11/26 Ind 12/3 Sea 12/10 Hou 12/17 at SF 12/24	W W W W W W W W L	1/0 1/0 1/0 1/0 1/0 1/1 1/0 1/0 1/0 1/0	3 1 0 4 0 0 1 2 0 0 2 1	3 1 0 3 0 0 1 2 0 0 2 1	0 0 0 0 0 0 0 0 0 0 0 0 0 0 0 0 0 0 0 0	1.0 1.0 0.0 1.5 0.0 0.0 1.0 0.0 0.0 1.0 0.0	9.0 4.0 0.0 8.0 0.0 0.0 8.0 0.0 0.0 6.0 0.0	0 0 0 0 0 0 0 0 0 0 0 0		0 0 0 0 0 0 0 0	0 0 0 0 0 0 0 0 0 0 0	000000000000000000000000000000000000000	1 0 0 0 0 0 0 0 0 0 0 0 0	0 0 0 0 0 0 1 0 0 0	0 0 0 0 0 0 0 0
at NYJ 10/1 at Pit 10/8 AR 10/15 at Ind 10/22 Cin 11/5 AC 11/12 at Cle 11/19 at Ari 11/26 nd 12/3 Sea 12/10 12/17 at SF 12/24 at Ten 12/31	W L W W L L L	1/0 1/0 1/0 1/0 1/0 1/1 1/0 1/0 1/0 1/0	3 1 0 4 0 0 1 2 0 0 2 1 2	3 1 0 3 0 0 1 2 0 0 2 1 0	0 0 0 1 0 0 0 0 0 0 0	1.0 1.0 0.0 1.5 0.0 0.0 1.0 0.0 0.0 1.0 0.0 0.0	9.0 4.0 0.0 8.0 0.0 0.0 8.0 0.0 0.0 6.0 0.0 3.0	0 0 0 0 0 0 0 0 0 0 0 0	000000000000000000000000000000000000000	0 0 0 0 0 0 0 0	0 0 0 0 0 0 0 0 0 0 0 0	0 0 0 0 0 0 0 0 0 0 0 0	1 0 0 0 0 0 0 0 0 0 0 0 0	0 0 0 0 0 0 1 0 0 0 0	0 0 0 0 0 0 0 0 0
at NYJ 10/1 at Pit 10/8 LAR 10/15 at Ind 10/22 Cin 11/5 LAC 11/12 at Cle 11/19 at Ari 11/26 Ind 12/3 Sea 12/10 Ari 12/17 at SF 12/24 at Ten 12/31	W W W W W W W W L	1/0 1/0 1/0 1/0 1/0 1/1 1/0 1/0 1/0 1/0	3 1 0 4 0 0 1 2 0 0 2 1	3 1 0 3 0 0 1 2 0 0 2 1	0 0 0 0 0 0 0 0 0 0 0 0 0 0 0 0 0 0 0 0	1.0 1.0 0.0 1.5 0.0 0.0 1.0 0.0 0.0 1.0 0.0	9.0 4.0 0.0 8.0 0.0 0.0 8.0 0.0 0.0 6.0 0.0	0 0 0 0 0 0 0 0 0 0 0 0		0 0 0 0 0 0 0 0	0 0 0 0 0 0 0 0 0 0 0	000000000000000000000000000000000000000	1 0 0 0 0 0 0 0 0 0 0 0 0	0 0 0 0 0 0 1 0 0 0	0 0 0 0 0 0 0 0
at NYJ 10/1 at Pit 10/8 AR 10/15 at Ind 10/22 Cin 11/5 AC 11/12 at Cle 11/19 at Ari 11/26 nd 12/3 Sea 12/10 Hou 12/17 at SF 12/24 at Ten 12/31 Totals	W L W W L L L 10-6	1/0 1/0 1/0 1/0 1/0 1/1 1/0 1/0 1/0 1/0	3 1 0 4 0 0 1 2 0 0 2 1 2	3 1 0 3 0 0 1 2 0 0 2 1 0	0 0 0 1 0 0 0 0 0 0 0	1.0 1.0 0.0 1.5 0.0 0.0 1.0 0.0 0.0 1.0 0.0 0.0	9.0 4.0 0.0 8.0 0.0 0.0 8.0 0.0 0.0 6.0 0.0 3.0	0 0 0 0 0 0 0 0 0 0 0 0	000000000000000000000000000000000000000	0 0 0 0 0 0 0 0	0 0 0 0 0 0 0 0 0 0 0 0	0 0 0 0 0 0 0 0 0 0 0 0	1 0 0 0 0 0 0 0 0 0 0 0 0	0 0 0 0 0 0 1 0 0 0 0	0 0 0 0 0 0 0 0 0
at NYJ 10/1 at Pit 10/8 _AR 10/15 at Ind 10/22 Cin 11/5 _AC 11/12 at Cle 11/19 at Ari 11/26 nd 12/3 Sea 12/10 Hou 12/17 at SF 12/24 at Ten 12/31 Totals	W L W W L L L 10-6 ason W/L	1/0 1/0 1/0 1/0 1/0 1/0 1/0 1/0 1/0 1/0	3 1 0 4 0 0 1 2 0 0 2 1 2 2 1 2	3 1 0 3 0 0 1 2 0 0 2 1 0	0 0 0 1 0 0 0 0 0 0 0 0 2 3	1.0 1.0 0.0 1.5 0.0 0.0 1.0 0.0 0.0 1.0 0.0 5 8.0	9.0 4.0 0.0 8.0 0.0 0.0 0.0 0.0 6.0 0.0 3.0 49.0	0 0 0 0 0 0 0 0 0 0 0 0 0	0 0 0 0 0 0 0 0 0 0 0 0 0	0 0 0 0 0 0 0 0 0 0 0	0 0 0 0 0 0 0 0 0 0 0	0 0 0 0 0 0 0 0 0 0 0	1 0 0 0 0 0 0 0 0 0 0 0 0 0 0 0 0 0 0 0	0 0 0 0 0 0 1 0 0 0 0 0 0 0	0 0 0 0 0 0 0 0 0 0 0 0 0 0 0
at NYJ 10/1 at Pit 10/8 LAR 10/15 at Ind 10/22 Cin 11/5 LAC 11/12 at Cle 11/19 at Ari 11/26 Ind 12/3 Sea 12/10 Hou 12/17 at SF 12/24 at Ten 12/31 Totals 2017 Postse Game Buf 1/7/18 *	W L W W L L 10-6 ason W/L W	1/0 1/0 1/0 1/0 1/0 1/0 1/0 1/0 1/0 1/0	3 1 0 4 0 0 1 2 0 0 2 1 2 2 1 2	3 1 0 3 0 0 1 2 0 0 2 1 0 1 8 1 8 1 8 1 1 8 1 1 8 1 1 8 1 1 1 1 1	0 0 0 0 1 1 0 0 0 0 0 0 0 0 0 0 0 0 0 0	1.0 1.0 0.0 1.5 0.0 0.0 1.0 0.0 0.0 0.0 0.5 8.0	9.0 4.0 0.0 8.0 0.0 0.0 0.0 0.0 6.0 0.0 3.0 49.0 Yds	0 0 0 0 0 0 0 0 0 0 0 0 0	0 0 0 0 0 0 0 0 0 0 0 0 0 0 0 0 0 0 0	0 0 0 0 0 0 0 0 0 0 0 0	0 0 0 0 0 0 0 0 0 0 0	0 0 0 0 0 0 0 0 0 0	1 0 0 0 0 0 0 0 0 0 0 0 0 0 0 0 0 0 0 0	0 0 0 0 0 0 0 0 0 0 0 0 0 0 2 7	0 0 0 0 0 0 0 0 0 0 0 0 0 0 0 0 0 0 0
at NVJ 10/1 at Pit 10/8 LAR 10/15 at Ind 10/22 Cin 11/5 LAC 11/12 at Cle 11/19 at Ari 11/26 Ind 12/3 Sea 12/10 Hou 12/17 at SF 12/24 at Ten 12/31 Totals 2017 Postse Game Buf 1/7/18 * at Pit 1/14/18	W L W W W L L L 10-6 ason W/L W W	1/0 1/0 1/0 1/0 1/0 1/0 1/0 1/0 1/0 1/0	3 1 0 4 0 0 1 2 0 0 2 1 2 2 2 1	3 1 0 3 0 0 1 1 2 0 0 2 1 0 1 8 1 1 1 1 1 1 1 1 1 1 1 1 1 1 1 1	0 0 0 1 1 0 0 0 0 0 0 0 0 0 0 2 3 3 3 4 0 0 0 0 0 0 0 0 0 0 0 0 0 0 0 0	1.0 1.0 0.0 1.5 0.0 0.0 0.0 0.0 0.0 0.5 8.0 Sk 0.0 0.0	9.0 4.0 0.0 8.0 0.0 0.0 0.0 6.0 0.0 3.0 49.0 Yds 0.0	0 0 0 0 0 0 0 0 0 0 0 0 0	0 0 0 0 0 0 0 0 0 0 0 0 0 0 0 0 0 0 0	0 0 0 0 0 0 0 0 0 0 0 0 0 0	0 0 0 0 0 0 0 0 0 0 0 0	0 0 0 0 0 0 0 0 0 0 0 0 0 0 0 0 0 0 0	1 0 0 0 0 0 0 0 0 0 0 0 0 0 0 0 0 0 0 0	0 0 0 0 0 0 0 0 0 0 0 0 0 0 0 0 0 0 0	0 0 0 0 0 0 0 0 0 0 0 0 0 0 0 0 0 0 0
at NYJ 10/1 at Pit 10/8 LAR 10/15 at Ind 10/22 Cin 11/5 LAC 11/12 at Cle 11/19 at Ari 11/26 Ind 12/3 Sea 12/10 Hou 12/17 at Ten 12/31 Totals 2017 Postse Game Buf 11/7/18 * at Pit 1/14/18 at NE 1/21/18	W L W W L L L C L C C C C C C C C C C C	1/0 1/0 1/0 1/0 1/0 1/0 1/0 1/0 1/0 1/0	3 1 0 4 0 0 1 2 0 0 2 1 2 2 1 1 2 2 1	3 1 0 3 0 0 1 2 0 0 2 1 0 1 1 1 1 1 1 1 1 1 1 1	0 0 0 1 1 0 0 0 0 0 0 0 0 0 0 2 3 3 3 4 0 0 0 0 0 0 0	1.0 1.0 0.0 1.5 0.0 0.0 0.0 0.0 0.0 0.5 8.0 Sk 0.0 0.0 0.0	9.0 4.0 0.0 8.0 0.0 0.0 0.0 0.0 6.0 0.0 3.0 Yds 0.0 0.0 4.0	0 0 0 0 0 0 0 0 0 0 0 0	0 0 0 0 0 0 0 0 0 0 0 0 0 0 0 0 0 0 0	0 0 0 0 0 0 0 0 0 0 0 0 0 0 0 0	0 0 0 0 0 0 0 0 0 0 0	0 0 0 0 0 0 0 0 0 0 0 0 0 0 0 0 0 0	1 0 0 0 0 0 0 0 0 0 0 0 0 0 0 0 0 0 0 0	0 0 0 0 0 0 0 1 0 0 0 0 0 0 0 0 0 0 0 0	0 0 0 0 0 0 0 0 0 0 0 0 0 0 0 0 0 0 0
at NYJ 10/1 at Pit 10/8 LAR 10/15 at Ind 10/22 Cin 11/5 LAC 11/12 at Cle 11/19 at Ari 11/26 Ind 12/3 Sea 12/10 Hou 12/17 at SF 12/24 at Ten 12/31 Totals 2017 Postse Game Buf 1/7/18 * at Pit 1/14/18 at NE 1/21/18 Totals	W L W W L L W W W L L W W L L W W L L L 2-10-6	1/0 1/0 1/0 1/0 1/0 1/0 1/0 1/0 1/0 1/0	3 1 0 4 0 0 1 2 0 0 2 1 2 2 1 1 1 3 5 5 5 5 5 5 5 5 5 5 5 5 5 5 5 5	3 1 0 3 0 0 1 2 0 0 2 1 0 1 1 1 1 1 1 1 1 1 1 1	0 0 0 1 1 0 0 0 0 0 0 0 0 0 0 0 0 0 0 0	1.0 1.0 0.0 1.5 0.0 0.0 0.0 0.0 0.0 0.5 8.0 Sk 0.0 0.0 0.0 0.0 0.0 0.0 0.0 0.	9.0 4.0 0.0 8.0 0.0 0.0 0.0 0.0 6.0 0.0 49.0 Yds 0.0 0.0 4.0	0 0 0 0 0 0 0 0 0 0 0 0 0 0 0 0 0 0 0	0 0 0 0 0 0 0 0 0 0 0 0 0 0 0 0 0 0 0	0 0 0 0 0 0 0 0 0 0 0 0 0 0	0 0 0 0 0 0 0 0 0 0 0 0 0 0 0 0	0 0 0 0 0 0 0 0 0 0 0 0 0 0 0 0 0 0 0	1 0 0 0 0 0 0 0 0 0 0 0 0 0 0 0 0 0 0 0	0 0 0 0 0 0 0 0 0 0 0 0 0 0 0 0 0 0 0	0 0 0 0 0 0 0 0 0 0 0 0 0 0 0 0 0 0 0
at NYJ 10/1 at Pit 10/8 LAR 10/15 at Ind 10/22 Cin 11/5 LAC 11/12 at Cle 11/19 at Ari 11/26 Ind 12/3 Sea 12/10 Hou 12/17 at SF 12/24 at Ten 12/31 Totals 2017 Postse Game Buf 1/7/18 * at Pit 1/14/18 at NE 1/21/16 Totals *Denotes AFC Championshi	W L W W W L L T0-6 ason WL W M A B # L C Wild	1/0 1/0 1/0 1/0 1/0 1/0 1/0 1/0 1/0 1/0	3 1 0 4 0 0 1 2 0 0 2 1 2 2 1 1 1 3 5 5 5 5 5 5 5 5 5 5 5 5 5 5 5 5	3 1 0 3 0 0 1 2 0 0 2 1 0 1 1 1 1 1 1 1 1 1 1 1	0 0 0 1 1 0 0 0 0 0 0 0 0 0 0 0 0 0 0 0	1.0 1.0 0.0 1.5 0.0 0.0 0.0 0.0 0.0 0.5 8.0 Sk 0.0 0.0 0.0 0.0 0.0 0.0 0.0 0.	9.0 4.0 0.0 8.0 0.0 0.0 0.0 0.0 6.0 0.0 49.0 Yds 0.0 0.0 4.0	0 0 0 0 0 0 0 0 0 0 0 0 0 0 0 0 0 0 0	0 0 0 0 0 0 0 0 0 0 0 0 0 0 0 0 0 0 0	0 0 0 0 0 0 0 0 0 0 0 0 0 0	0 0 0 0 0 0 0 0 0 0 0 0 0 0 0 0	0 0 0 0 0 0 0 0 0 0 0 0 0 0 0 0 0 0 0	1 0 0 0 0 0 0 0 0 0 0 0 0 0 0 0 0 0 0 0	0 0 0 0 0 0 0 1 0 0 0 0 0 0 0 0 0 0 0 0	0 0 0 0 0 0 0 0 0 0 0 0 0 0 0 0 0 0 0

Game	W/L	P/S	ı	S	Α	Sk	Yds	Int	Yds	Lg	טו	PD	FF	FR	Yds
at NYG 9/9 NE 9/16	W	1/0	1	1	0	1.0	Su	spen		0	0	0	1	1	0
Ten 9/23	L	1/0	1	1	0	0.0	8.0 0.0	0	0	0	0	0	0	0	0
NYJ 9/30	W	1/0	0	0	0	0.0		0	0	0	0	0	0	0	
		1/0	1	1	0	0.0	0.0	0	0	0	0	0	0	0	0
at KC 10/7	Ļ		-				0.0	-	-	-		-	-	-	0
at Dal 10/14	Ļ	1/0	1	1	0	0.0	0.0	0	0	0	0	0	0	0	0
Hou 10/21	Ļ	1/0	2	2	0	1.0	8.0	0	0	0	0	0	0	0	0
Phi 10/28	<u></u> _	1/0	3	2	1_	0.0	0.0	0	0_	0_	0_	0	0	0	0
Totals	3-5	7/0	9	8	1	2.0	16.0	0	0	0	0	0	1	1	0
2018 Los A	\ naa	loo E	200												
	W/L	P/S	T	S	Α	Sk	Yds	Int	Yds	Lg	TD	PD	FF	FR	Yds
at NO 11/4	L	1/0	i	1	Ô	0.0	0.0	0	0	0	0	1	0	0	0
Sea 11/11	w	1/0	4	2	2	1.0	15.0	0	0	0	0	Ó	1	1	0
KC 11/19	W	1/1	3	0	3	0.0	0.0	0	0	0	Ö	0	Ó	ó	0
at Det 12/2	W	1/1	5	5	0	1.0	3.0	0	0	0	0	0	0	0	0
at Chi 12/9	Ľ	1/1	2	2	0	0.0	0.0	0	0	0	0	0	0	0	0
Phi 12/16	Ė	1/1	2	1	1	0.0	0.0	0	0	0	0	0	0	0	0
at Ari 12/23	w	1/1	0	Ó	ó	0.0	0.0	0	0	0	0	0	0	0	0
SF 12/30	W	1/1	4	4	0	0.0	0.0	0	0	0	0	0	0	0	0
Totals	5-3	8/6	21	15	6	2.0	18.0	0	0	0	0	1	1	1	<u> </u>
					-			-	-	-	-	-	-	-	
2018 Postsea			_	_											
Game	W/L	P/S	Т	S	Α	Sk	Yds	Int	Yds	Lg	TD	PD			Yds
Dal 1/12/19 *	W	1/1	3	2	1	1.0	8.0	0	0	0	0	0	0	0	0
	• • •							-		-	-				
at NO 1/20/19	• • •	1/1	5	2	3	0.5	0.5	Ö	0	Ö	Ō	0	Ō	0	Ō
at NO 1/20/19 NE 2/3/19 !	^W L	1/1 1/1	5 4	2 4	3	0.5 0.0	0.5 0.0	0	0	0	0	0	0	0	0
at NO 1/20/19 NE 2/3/19 ! Totals	^W L 2-1	1/1 1/1 3/3	5 4 12	2 4 8	3 0	0.5 0.0 1.5	0.5 0.0 8.5	0	0 0	0	0	0	0	0	0 0 0
at NO 1/20/19 NE 2/3/19! Totals * Denotes NF0	^W L 2-1	1/1 1/1 3/3	5 4 12	2 4 8	3 0	0.5 0.0 1.5	0.5 0.0 8.5	0	0 0	0	0	0	0	0	0 0 0
at NO 1/20/19 NE 2/3/19! Totals * Denotes NFO Bowl LIII	^W L 2-1 C Divis	1/1 1/1 3/3 sional	5 4 12 Gam	2 4 8 ne, ^ [3 0	0.5 0.0 1.5	0.5 0.0 8.5	0	0 0	0	0	0	0	0	0 0 0
at NO 1/20/19 NE 2/3/19! Totals * Denotes NFC Bowl LIII 2016 Jacks	^W L 2-1 C Divis	1/1 1/1 3/3 sional	5 4 12 Gam	2 4 8 ne, ^ [3 0 4 Deno	0.5 0.0 1.5 tes N	0.5 <u>0.0</u> 8.5 FC Ch	0 0 0 namp	0 0 0 vionshi	0 0 0 p Gar	0 0 0 me, ! I	0 0 0 Denot	0 0 0 tes S	0 0 0 Super	0 0 0
at NO 1/20/19 NE 2/3/19! Totals * Denotes NFC Bowl LIII 2016 Jacks Game	^W L 2-1 C Divis	1/1 1/1 3/3 sional ille J P/S	5 4 12 Gam	2 8 ne, ^ [3 0 4 Deno	0.5 0.0 1.5 ites N	0.5 0.0 8.5 FC Ch	0 0 0 namp	0 0 0 oionshi	0 0 0 p Gar	0 0 0 me, ! I	0 0 0 Denot	0 0 0 tes S	0 0 0 Super	0 0 0
at NO 1/20/19 NE 2/3/19! Totals * Denotes NF(Bowl LIII 2016 Jacks Game GB 9/11	^W L 2-1 C Divis SONV W/L L	1/1 1/1 3/3 sional ille J P/S 1/1	5 4 12 Gam	2 4 8 ne, ^ [uars S 2	3 0 4 Deno	0.5 0.0 1.5 tes N	0.5 0.0 8.5 FC Ch Yds 0.0	0 0 0 namp	0 0 0 nionshi	0 0 0 p Gar	0 0 0 me,!I	0 0 0 Denot	0 0 0 tes S	0 0 0 Super	0 0 0 7 Yds
at NO 1/20/19 NE 2/3/19! Totals * Denotes NFC Bowl LIII 2016 Jacks Game GB 9/11 at SD 9/18	^W L 2-1 C Divis	1/1 1/1 3/3 sional ille J P/S 1/1 1/0	5 4 12 Gam	2 4 8 ne, ^ [uars 5 2 5	3 0 4 Deno A 1	0.5 0.0 1.5 tes N	0.5 0.0 8.5 FC Ch Yds 0.0 12.5	0 0 0 namp	0 0 0 oionshi Yds 0 0	0 0 0 p Gar	0 0 0 me,!I	0 0 0 Denot	0 0 tes 5	0 0 0 Super	0 0 0 0 Yds 0
at NO 1/20/19 NE 2/3/19! Totals * Denotes NFC Bowl LIII 2016 Jacks Game GB 9/11 at SD 9/18 Bal 9/25	^W L 2-1 C Divis SONV W/L L L	1/1 1/1 3/3 sional ille J P/S 1/1 1/0 1/0	5 4 12 Gam Iagu 7 3 6 1	2 4 8 ne, ^ [uars 2 5 1	3 0 4 Deno A 1 1 0	0.5 0.0 1.5 ttes N Sk 0.0 2.0 0.0	0.5 0.0 8.5 FC Ch Yds 0.0 12.5 0.0	0 0 0 namp	0 0 0 oionshi Yds 0 0	0 0 0 p Gar 0 0 0	0 0 0 me,!I	0 0 0 Denot	0 0 0 tes 5	0 0 0 Super	0 0 0 0 Yds 0 0
at NO 1/20/19 NE 2/3/19! Totals * Denotes NF0 Bowl LIII 2016 Jacks Game GB 9/11 at SD 9/18 Ball 9/25 Ind 10/2	^W L 2-1 C Divis SONV W/L L L W	1/1 1/1 3/3 sional ille J P/S 1/1 1/0 1/0 1/0	5 4 12 Gam 1 3 6 1 2	2 4 8 ne, ^ [uars 5 2 5 1 2	3 0 4 Deno A 1 1 0 0	0.5 0.0 1.5 tes N Sk 0.0 2.0 0.0 0.0	0.5 0.0 8.5 FC Ch Yds 0.0 12.5 0.0 0.0	0 0 0 namp	O O Obionshi	0 0 0 p Gar 0 0 0	0 0 0 me,!I	0 0 0 Denot	0 0 0 tes 5	0 0 Super	7ds 0 0 0
at NO 1/20/19 NE 2/3/19! Totals * Denotes NFC Bowl LIII 2016 Jacks Game GB 9/11 at SD 9/18 Bal 9/25 Ind 10/2 at Chi 10/16	^W L 2-1 C Divis	1/1 1/1 3/3 sional ille J P/S 1/1 1/0 1/0 1/0	5 4 12 Gam 1 3 6 1 2 1	2 4 8 ne, ^ [uars 5 2 5 1 2 1	3 0 4 Deno A 1 1 0 0	0.5 0.0 1.5 tes N Sk 0.0 2.0 0.0 0.0	0.5 0.0 8.5 FC Ch Yds 0.0 12.5 0.0 0.0	0 0 0 namp	0 0 0 vionshi Yds 0 0 0 0	0 0 0 p Gar 0 0 0 0	0 0 0 me,!I	0 0 0 Denote	0 0 0 tes 5	0 0 0 Super	7ds 0 0 0 0
at NO 1/20/19 NE 2/3/19! Totals * Denotes NFC Bowl LIII 2016 Jacks Game GB 9/11 at SD 9/18 Bal 9/25 Ind 10/2 at Chi 10/16 Oak 10/23	^W L 2-1 C Divis	1/1 1/1 3/3 sisional ille J P/S 1/1 1/0 1/0 1/0 1/0	5 4 12 Gam 1 3 6 1 2 1 2	2 4 8 ne, ^ [3 1 2 1 2	3 0 4 Deno A 1 1 0 0 0	0.5 0.0 1.5 tes N Sk 0.0 2.0 0.0 0.0 0.0	0.5 0.0 8.5 FC Ch Yds 0.0 12.5 0.0 0.0 0.0	0 0 0 namp	0 0 0 vionshi Yds 0 0 0 0 0	0 0 0 p Gar 0 0 0 0	0 0 0 me,!I	0 0 0 Denote	0 0 0 tes S	0 0 0 Super	7ds 0 0 0 0 0 0
at NO 1/20/19 NE 2/3/19! Totals * Denotes NFC Bowl LIII 2016 Jacks Game GB 9/11 at SD 9/18 Bal 9/25 Ind 10/2 at Chi 10/16 Oak 10/23 at Ten 10/27	PAND CONVENTION OF THE	1/1 1/1 3/3 sisonal ille J P/S 1/1 1/0 1/0 1/0 1/0 1/0	5 4 12 Gam 3 6 1 2 1 2	2 4 8 ne, ^ [1 2 1 2 0	3 0 4 Deno A 1 1 0 0 0 0 2	0.5 0.0 1.5 tes N Sk 0.0 2.0 0.0 0.0 0.0	0.5 0.0 8.5 FC Ch Yds 0.0 12.5 0.0 0.0 0.0 0.0	0 0 0 namp	0 0 0 0 0 0ionshi 7 ds 0 0 0 0 0	0 0 0 p Gar 0 0 0 0	0 0 0 me, ! I	0 0 0 Denot	0 0 0 tes s	0 0 0 Super	7ds 0 0 0 0 0 0 0
at NO 1/20/19 NE 2/3/19! Totals * Denotes NFC Bowl LIII 2016 Jacks Game GB 9/11 at SD 9/18 Bal 9/25 Ind 10/2 at Chi 10/16 Oak 10/23 at KC 11/6	AW L 2-1 C Divis SONV W/L L L W W L L L L	1/1 1/1 3/3 sional ille J P/S 1/1 1/0 1/0 1/0 1/0 1/0 1/0	5 4 12 Gam 3 6 1 2 1 2 4	2 4 8 ne, ^ [3 2 5 1 2 1 2 0 1	3 0 4 Deno A 1 1 0 0 0 2 3	0.5 0.0 1.5 tes N Sk 0.0 2.0 0.0 0.0 0.0 0.0 0.0	0.5 0.0 8.5 FC Ch Yds 0.0 12.5 0.0 0.0 0.0 0.0 3.0	0 0 0 namp	0 0 0 0 0 0ionshi 7 ds 0 0 0 0 0 0	0 0 0 p Gar	0 0 0 me, ! I	0 0 0 Denot	0 0 0 0 tes \$	FR 0 0 0 0 0 0 0 0 0 0 0 0 0 0 0 0 0 0 0	Yds 0 0 0 0 0 0 0 0
at NO 1/20/19 NE 2/3/19! Totals * Denotes NFC Bowl LIII 2016 Jacks Game GB 9/11 at SD 9/18 Bal 9/25 Ind 10/2 at Chi 10/16 Oak 10/23 at Ten 10/27 at KC 11/6 Hou 11/13	AW L 2-1 C Divis SONV W/L L L W W L L L L L L L L L L L L L L	1/1 1/1 3/3 sional ille J P/S 1/1 1/0 1/0 1/0 1/0 1/0 1/0	5 4 12 Garr 3 6 1 2 2 4 1	2 4 8 ne, ^ [3 2 5 1 2 0 1 1	3 0 4 Deno A 1 1 0 0 0 0 2 3 0	0.5 0.0 1.5 tes N Sk 0.0 2.0 0.0 0.0 0.0 0.0 0.5 0.0	0.5 0.0 8.5 FC Ch Yds 0.0 12.5 0.0 0.0 0.0 0.0 0.0 0.0	0 0 0 namp	7ds 0 0 0 0 0 0 0 0 0 0 0 0	0 0 0 0 p Gar	0 0 0 me, ! I	0 0 0 Denot PD 0 0 1 1 0 0 0 0	0 0 0 0 tes \$	FR 0 0 0 0 0 0 0 0 0 0 0 0 0 0 0 0 0 0 0	Yds 0 0 0 0 0 0 0 0 0 0 0 0 0 0 0 0 0 0 0
at NO 1/20/19 NE 2/3/19! Totals * Denotes NFC Bowl LIII 2016 Jacks Game GB 9/11 at SD 9/18 Bal 9/25 Ind 10/2 at Chi 10/16 Oak 10/23 at Ten 10/27 at KC 11/6 Hou 11/13 at Det 11/20	AW L 2-1 C Divis SONV W/L L L W W L L L L L L L L L	1/1 1/1 3/3 sional ille J P/S 1/1 1/0 1/0 1/0 1/0 1/0 1/0 1/0 1/0	12 Gam 3 6 1 2 1 2 2 4 1 1	2 4 8 ne, ^ [2 5 1 2 0 1 1	3 0 4 Deno A 1 1 0 0 0 0 2 3 0 0 0	0.5 0.0 1.5 tes N Sk 0.0 2.0 0.0 0.0 0.0 0.0 0.0 0.0	0.5 0.0 8.5 FC Ch Yds 0.0 12.5 0.0 0.0 0.0 0.0 0.0 0.0 0.0 0	0 0 0 0 0 namp	7ds 0 0 0 0 0 0 0 0 0 0 0 0 0	0 0 0 0 p Gar	0 0 0 me, ! I	0 0 0 Denot PD 0 0 1 1 0 0 0 0 0	0 0 0 0 tes \$	FR 0 0 0 0 0 0 0 0 0 0 0 0 0 0 0 0 0 0 0	Yds 0 0 0 0 0 0 0 0 0 0 0 0 0 0 0 0 0 0 0
at NO 1/20/19 NE 2/3/19! Totals * Denotes NFC Bowl LIII 2016 Jacks Game GB 9/11 at SD 9/18 Bal 9/25 Ind 10/2 at Chi 10/16 Oak 10/23 at Ten 10/27 at KC 11/6 Hou 11/13 at Det 11/20 at Buf 11/27	AW L 2-1 C Divis SONV W/L L L W W L L L L L L L L L L L L L L	1/1 1/1 3/3 sional ille J P/S 1/1 1/0 1/0 1/0 1/0 1/0 1/0 1/0	12 Gam 3 6 1 2 2 4 1 1 1 1	2 4 8 ne, ^ [Jars \$ 2 5 1 2 0 1 1 1 0	3 0 4 Deno A 1 1 0 0 0 0 2 3 0 0 0 1	0.5 0.0 1.5 tes N Sk 0.0 2.0 0.0 0.0 0.0 0.0 0.0 0.0	0.5 0.0 8.5 FC Ch Yds 0.0 12.5 0.0 0.0 0.0 0.0 0.0 0.0 0.0 0	0 0 0 0 0 0 0 0 0 0 0 0 0 0 0 0 0	0 0 0 0 0 0ionshi 0 0 0 0 0 0 0 0 0	0 0 0 0 p Gar	TD 0 0 0 0 0 0 0 0 0 0 0 0 0 0 0 0 0 0 0	0 0 0 Denote PD 0 0 1 1 0 0 0 0 0 0	0 0 0 0 0 0 0 0 0 0 0 0 0 0 0 0 0 0 0	0 0 0 0 Super	Yds 0 0 0 0 0 0 0 0 0 0 0 0 0 0 0 0 0 0 0
at NO 1/20/19 NE 2/3/19! Totals * Denotes NFC Bowl LIII 2016 Jacks Game GB 9/11 at SD 9/18 Bal 9/25 Ind 10/2 at Chi 10/16 Oak 10/23 at Ten 10/27 at KC 11/6 Hou 11/13 at Det 11/20 at Buf 11/27 Den 12/4	AW L 2-1 C Divis SONV W/L L L W W L L L L L L L L L L L L L L	1/1 1/1 3/3 sional ille J P/S 1/1 1/0 1/0 1/0 1/0 1/0 1/0 1/0 1/0 1/0	12 Gam 3 6 1 2 2 4 1 1 1 4	2 4 8 ne, ^ [Jars S 2 5 1 2 1 2 0 0 1 1 1 0 4	A 1 1 0 0 2 3 0 1 1 1 0 0 0 1 1 0	0.5 0.0 1.5 otes N Sk 0.0 2.0 0.0 0.0 0.0 0.0 0.0 0.0	0.5 0.0 8.5 FC Cr Yds 0.0 12.5 0.0 0.0 0.0 0.0 0.0 0.0 0.0 0	0 0 0 0 0 0 0 0 0 0 0 0 0 0 0 0 0 0 0	0 0 0 0 0 0ionshi 0 0 0 0 0 0 0 0 0 0 0 0	0 0 0 0 0 p Gar 0 0 0 0 0 0 0 0 0 0 0	0 0 0 me, ! I	0 0 0 0 0 0 0 0 0 0 1 1 1 0 0 0 0 0 0 0	0 0 0 tes \$	FR 0 0 0 0 0 0 0 0 0 0 0 0 0 0 0 0 0 0 0	Yds 0 0 0 0 0 0 0 0 0 0 0 0 0 0 0 0 0 0 0
at NO 1/20/19 NE 2/3/19! Totals * Denotes NFC Bowl LIII 2016 Jacks Game GB 9/11 at SD 9/18 Bal 9/25 Ind 10/2 at Chi 10/16 Oak 10/23 at Ten 10/27 at KC 11/6 Hou 11/13 at Det 11/20 at Buf 11/27 Den 12/4 Min 12/11	AW L 2-1 C Divis SONV W/L L L L L L L L L L L L L L L L L L L	1/1 1/1 3/3 3/3 sisional iille J P/S 1/0 1/0 1/0 1/0 1/0 1/0 1/0 1/0 1/0 1/0	12 Gam 3 6 1 2 2 4 1 1 1 4 1	248e,^[ale,^[14378] 2512 12001 11004 1	A 1 1 0 0 2 3 0 1 1 0 0 0 1 0 0 0 0 0 0 0 0 0 0 0 0	0.5 0.0 1.5 tes N Sk 0.0 2.0 0.0 0.0 0.0 0.0 0.0 0.0 0.0 0.0	0.5 0.0 8.5 FC Ch Yds 0.0 12.5 0.0 0.0 0.0 0.0 0.0 0.0 0.0 0.0 0.0	0 0 0 0 0 0 0 0 0 0 0 0 0 0 0 0 0 0 0	0 0 0 0 0 0 0 0 0 0 0 0 0 0 0 0 0 0 0	0 0 0 0 0 0 0 0 0 0 0 0 0 0 0 0 0 0 0	0 0 0 0 0 0 0 0 0 0 0 0 0 0 0 0 0 0 0	0 0 0 0 0 0 0 0 1 1 1 0 0 0 0 0 0 0 0 0	0 0 0 tes \$ FF 0 0 0 0 0 0 0 0 0 0 0 0 0 0 0 0 0	FR 0 0 0 0 0 0 0 0 0 0 0 0 0 0 0 0 0 0 0	Yds 0 0 0 0 0 0 0 0 0 0 0 0 0 0 0 0 0 0 0
at NO 1/20/19 NE 2/3/19! Totals * Denotes NFC Bowl LIII 2016 Jacks Game GB 9/11 at SD 9/18 Bal 9/25 Ind 10/2 at Chi 10/16 Oak 10/23 at Ho 10/23 at KC 11/6 Hou 11/13 at Det 11/27 Den 12/4 Min 12/11 at Hou 12/18	AW L 2-1 C Divis SONV W/L L L W W L L L L L L L L L L L L L L	1/1 1/1 3/3 sisional P/S 1/1 1/0 1/0 1/0 1/0 1/0 1/0 1/0 1/0 1/0	5 4 12 Gam 1 3 6 1 2 1 2 2 4 1 1 1 1 1 1	2 4 8 ne, ^ [Jars S 2 5 1 2 0 1 1 1 1 0 0 4 1 0	A 1 1 0 0 0 0 2 3 0 0 0 1 0 0 0 0 0 0 0 0 0 0 0 0 0 0 0	Sk 0.0 0.5 0.0 1.5 sk 0.0 0.0 0.0 0.0 0.0 0.0 0.0 0.0 0.0 0.0	0.5 0.0 8.5 FC Ch Yds 0.0 12.5 0.0 0.0 0.0 0.0 0.0 0.0 0.0 0.0 0.0 0	0 0 0 0 0 0 0 0 0 0 0 0 0 0 0 0 0 0 0	0 0 0 0 0 0 0 0 0 0 0 0 0 0 0 0 0 0 0	0 0 0 0 0 0 0 0 0 0 0 0 0 0 0 0 0 0 0	TD 0 0 0 0 0 0 0 0 0 0 0 0 0 0 0 0 0 0 0	0 0 0 0 0 0 0 0 0 1 1 1 0 0 0 0 0 0 0 0	0 0 0 0 0 0 0 0 0 0 0 0 0 0 0 0 0 0 0	FR 0 0 0 0 0 0 0 0 0 0 0 0 0 0 0 0 0 0 0	Yds 0 0 0 0 0 0 0 0 0 0 0 0 0 0 0 0 0 0 0
at NO 1/20/19 NE 2/3/19! Totals * Denotes NFC Bowl LIII 2016 Jacks Game GB 9/11 at SD 9/18 Bal 9/25 Ind 10/2 at Chi 10/16 Oak 10/23 at Ten 10/27 at KC 11/6 Hou 11/13 at Det 11/20 Den 12/4 Min 12/11 at Hou 12/18 Ten 10/28	^W L 2-1 C Divis SOUNT W/L L L W W L L L L L L L L W	1/1 1/1 3/3 sisional iille J P/S 1/1 1/0 1/0 1/0 1/0 1/0 1/0 1/0 1/0 1/0	5 4 12 Gam 3 6 1 2 2 4 1 1 1 4 1 0 2	2 4 8 nie, ^ [Jars S 2 5 1 2 1 2 0 1 1 1 1 0 4 1 0 2	A 1 1 0 0 0 0 1 0 0 0 0 0 0 0 0 0 0 0 0	Sk 0.0 0.0 1.5 0.0 1.5 0.0 0.0 0.0 0.0 0.0 0.0 0.0 0.0 0.0 0	0.5 0.0 8.5 FC Ch Yds 0.0 0.0 0.0 0.0 0.0 0.0 0.0 0.0 0.0 0.	Int	0 0 0 ionshi Yds 0 0 0 0 0 0 0 0 0 0 0 0 0 0 0 0 0 0 0	0 0 0 0 0 0 0 0 0 0 0 0 0 0 0 0 0 0 0	TD 0 0 0 0 0 0 0 0 0 0 0 0 0 0 0 0 0 0 0	0 0 0 0 0 0 0 0 1 1 1 0 0 0 0 0 0 0 0 0	0 0 0 0 tes \$ FF 0 0 0 0 0 0 0 0 0 0 0 0 0 0 0 0 0 0	FR 0 0 0 0 0 0 0 0 0 0 0 0 0 0 0 0 0 0 0	Yds 0 0 0 0 0 0 0 0 0 0 0 0 0 0 0 0 0 0 0
at NO 1/20/19 NE 2/3/19! Totals * Denotes NFC Bowl LIII 2016 Jacks Game GB 9/11 at SD 9/18 Bal 9/25 Ind 10/2 at Chi 10/16 Oak 10/23 at Ho 10/23 at KC 11/6 Hou 11/13 at Det 11/27 Den 12/4 Min 12/11 at Hou 12/18	AW L 2-1 C Divis SONV W/L L L W W L L L L L L L L L L L L L L	1/1 1/1 3/3 sisional P/S 1/1 1/0 1/0 1/0 1/0 1/0 1/0 1/0 1/0 1/0	5 4 12 Gam 1 3 6 1 2 1 2 2 4 1 1 1 1 1 1	2 4 8 ne, ^ [Jars S 2 5 1 2 0 1 1 1 1 0 0 4 1 0	A 1 1 0 0 0 0 2 3 0 0 0 1 0 0 0 0 0 0 0 0 0 0 0 0 0 0 0	Sk 0.0 0.5 0.0 1.5 sk 0.0 0.0 0.0 0.0 0.0 0.0 0.0 0.0 0.0 0.0	0.5 0.0 8.5 FC Ch Yds 0.0 0.2 12.5 0.0 0.0 0.0 0.0 0.0 0.0 0.0 0.0 0.0 0	0 0 0 0 0 0 0 0 0 0 0 0 0 0 0 0 0 0 0	0 0 0 0 0 0 0 0 0 0 0 0 0 0 0 0 0 0 0	0 0 0 0 0 0 0 0 0 0 0 0 0 0 0 0 0 0 0	TD 0 0 0 0 0 0 0 0 0 0 0 0 0 0 0 0 0 0 0	0 0 0 0 0 0 0 0 0 1 1 1 0 0 0 0 0 0 0 0	0 0 0 0 0 0 0 0 0 0 0 0 0 0 0 0 0 0 0	FR 0 0 0 0 0 0 0 0 0 0 0 0 0 0 0 0 0 0 0	Yds 0 0 0 0 0 0 0 0 0 0 0 0 0 0 0 0 0 0 0

W/L P/S T S A Sk Yds Int Yds Lg TD PD FF FR Yds

2015 Jack	sonv	ille .	Jag	uars	;									
Game		P/S		S	Α	Sk Yo	ls Int	Yds	Lg	TD	PD	FF	FR	Yds
Car 9/13	L					Place	d on IR	(8/29)	(15)					
Mia 9/20	W						d Rese							
at NE 9/27	L						d Rese							
at Ind 10/4	L					Injure	d Rese	rve						
at TB 10/11	L						d Rese							
Hou 10/18	L						d Rese							
Buf 10/25	W						d Rese							
at NYJ 11/8	L					Injure	d Rese	rve						
at Bal 11/15	W						d Rese							
Ten 11/19	W						d Rese							
SD 11/29	L						d Rese							
at Ten 12/6	L						d Rese							
Ind 12/13	W						d Rese							
Atl 12/20	L						d Rese							
at NO 12/27	L						d Rese							
<u>at Hou 1/3</u>	L_						d Rese	rve						
Totals	5-11	0/0	0	0	0	0.0 0.	0 0	0	0	0	0	0	0	0



TRANSACTIONS: Signed to the club's active roster from the practice squad (12/15/16)...added to the Rams practice squad (10/13/16)...released (10/11/16)...added to the team's active roster from the practice squad (10/8/16)...signed to the practice squad (9/5/16)...released (9/3/16)...signed with the Los Angeles Rams as an undrafted free agent (5/6/16).

PRO: Third-year pro joined the team as an undrafted free agent following the 2016 NFL Draft...spent the entire 2018 season on injured reserve...played in 34 career regular season games with four starts...amassed 3.5 career sacks.

2019 SEASON: Returns after spending entire 2018 campaign on injured reserve...recorded first sack since 2017 season in Week 10 contest at Pittsburgh...at Dallas (12/15): Assisted on one tackle while playing 25 defensive snaps (36 percent)...vs. Seattle (12/8): Started at defensive end...tallied two solo tackles while playing 29 defensive snaps (43 percent)...at Arizona (12/1): Recorded two tackles (one solo)...while playing 37 defensive snaps (58 percent)...vs. Baltimore (11/25): Earned third-career start at defensive end...assisted on one tackle while playing 15 defensive snaps (19 percent)...vs. Chicago (11/17): Recorded two tackles (one solo) while playing 24 defensive snaps (32 percent)...at Pittsburgh (11/10): Recorded one tackle while adding 1.0 sack, his first of the season...played 15 snaps defensively (20 percent)... vs. Cincinnati (10/27): Recorded one solo tackle while playing 22 snaps (27 percent) defensively...at Atlanta (10/20): Tallied one quarterback hit while playing 22 plays (40 percent) defensively... vs. San Francisco (10/13): Assisted on one tackle while playing 24 snaps (31 percent) on defense...at Seattle (10/3): Earned second-career start at defensive end...tallied three solo tackles... played 20 defensive snaps (27 percent)...**vs. Tampa Bay (9/29):** Played 19 defensive snaps (26 percent) and seven plays on special teams (18 percent)...at Cleveland (9/22): Picked up one tackle while playing 13 snaps (18 percent) at defensive end... played five special teams snaps...vs. New Orleans (9/15): Played 16 snaps (25 percent) at defensive end...also contributed on six special teams snaps...at Carolina (9/8): Combined for one tackle defensively...played 15 snaps (22 percent) on defense.

2018 SEASON: Placed on injured reserve prior to the start of the 2018 season.

2017 SEASON: Played in all 16 regular season games with one start and saw action in one playoff game...finished the regular season with 24 tackles (15 solo), 2.5 sacks, two tackles for loss and one forced fumble...vs. Indianapolis (9/10): Played on defense and special teams...made two solo tackles, including one for loss...tackled Colts QB Jacoby Brissett in the end zone for a safety...vs. Washington (9/17): Saw action on defense and special teams...split his first career sack with OLB Robert Quinn on Redskins QB Kirk Cousins...recorded one assisted

tackle...at San Francisco (9/21): Saw action on defense and special teams...notched one solo tackle for a loss, 1.0 sack and one quarterback hit...at Jacksonville (10/16): Saw action on defense and special teams...recorded three tackles (two solo)... added 1.0 sack, one quarterback hit and one forced fumble...vs. San Francisco (12/31): Saw action on defense and on special teams...recorded four tackles (three solo)...Wild Card vs. Atlanta (1/6/18): Saw action at defensive end...tallied four tackles (three solo) and two quarterback hits.

2016 SEASON: Played in four games as a rookie after spending 13 of the first 14 weeks of the season on the club's practice squad...compiled six tackles (four solo) in addition to one forced fumble and one fumble recovery...vs. San Francisco (12/24): Notched three tackles (two solo)...tallied one forced fumble and one fumble recovery...vs. Arizona (1/1): Tallied two tackles (one solo).

COLLEGE: Owns the Colorado State-Pueblo record for sacks in a season (17.0) and career (36.0)...totaled 164 career tackles (82 solo), 49.5 tackles for loss, four fumble recoveries, two forced fumbles and 11 break-ups...as a senior in 2015, named a finalist for the Cliff Harris Small College Defensive Player of the Year...honored as the runner-up for the Gene Upshaw Division II Lineman of the Year Award...First Team All-American (Coaches Association)...finished first in the nation in sacks per game with 1.42, while the 128 sack yards was first nationally...finished the season with 52 tackles (32 solo), forced and recovered a fumble and added one pass break-up...member of a Pack defense that finished third nationally in interceptions (24), third in scoring defense (15.8), 11th in rushing defense (94.6), 17th in total defense (308.8), 18th in tackles for loss (8.2) and 19th in sacks per game (3.0)...as a junior in 2013, appeared in 15 games at defensive end for the Pack...recorded 57 total tackles, 27 solo... second on the team with 12.5 sacks...his 18.5 tackles for loss was also second on the squad...as a sophomore in 2013, started in all 12 games...had 45 tackles for an average of 8.5 yards a loss, and 6.0 sacks for 41 yards...as a freshman in 2012, finished the season with 10 tackles.

PERSONAL: Attended Fountain-Fort Carson High School... named a first-team All-Conference selection during his senior year...also an honorable mention All-Conference selection, a first-team All-City selection and an All-State Game selection ...during his senior year, made 112 tackles, 8.0 sacks, five fumble recoveries and two forced fumbles...named the team's defensive MVP and top defensive lineman...also competed in wrestling and lacrosse...son of Joe and Helen Fox and Cathy Antoniou...has four younger siblings, Madi, Marlee, Jack Fox and Theodore Antoniou...Uncles, Oscar and Isaac Wood, competed in wrestling...majored in exercise science.

MORGAN FOX NFL STATISTICS



					REG	JULAR	SEASC	N							
			Tackle	es					Interd	eptions	3		Fur	nbles	
Year	Team	G/S	Total	Solo	Asst.	Sacks	Yards	Int.	Yards	Long	TD	PD	FF	FR	Yards
2016	Los Angeles Rams	4/0	6	4	2	0.0	0.0	0	0	0	0	0	1	1	0
2017	Los Angeles Rams	16/1	24	15	9	2.5	13.5	0	0	0	0	0	1	1	0
2019	Los Angeles Rams	6	1.0	1.0	0	0	0	0	0	0	0	0			
Totals	<u> </u>	34/4	44	28	14.5	0	0	0	0	0	2	2	0		

POSTSEASON

			Tackie	es				inter	ception	S			Fur	nbies	
Year	Team	G/S	Total	Solo	Asst.	Sacks	Yards	Int.	Yards	Long	TD	PD	FF	FR	Yards
2017	Los Angeles Rams	1/0	4	3	1	0.5	1.5	0	0	0	0	0	0	0	0
Totals	•	1/0	4	3	1	0.5	1.5	0	0	0	0	0	0	0	0

Additional Career Statistics: Recorded his first NFL score when he tackled Colts QB J. Brissett in the end zone (9/10/17).

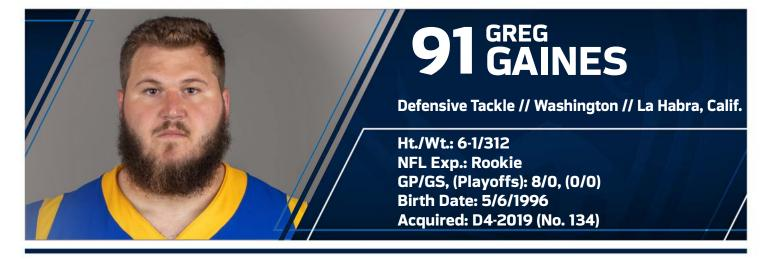
MORGAN FOX GAME-BY-GAME



Game	W/L	P/S	Т	S	Α	Sk	Yds	Int	Yds	Lg	TD	PD	FF	FR	Yds
t CAR 9/8	W	1/0	1	1	0	0.0	0.0	0	0	0	0	0	0	0	0.0
IO 9/15	W	1/0	0	0	0	0.0	0.0	0	0	0	0	0	0	0	0.0
t Cle 9/22	W	1/0	1	0	1	0.0	0.0	0	0	0	0	0	0	0	0.
B 9/29	L	1/0	0	0	0	0.0	0.0	0	0	0	0	0	0	0	0.
t Sea 10/3	L	1/1	3	3	0	0.0	0.0	0	0	0	0	0	0	0	0.
SF 10/13	L	1/0	1	0	1	0.0	0.0	0	0	0	0	0	0	0	0.
t Atl 10/20	W	1/0	0	0	0	0.0	0.0	0	0	0	0	0	0	0	0.
Cin 10/27	W	1/0	1	1	0	0.0	0.0	0	0	0	0	0	0	0	0.
t Pit 11/10	L	1/0	1	1	0	1.0	1.0	0	0	0	0	0	0	0	0.
Chi 11/17	W	1/0	2	1	1	0.0	0.0	0	0	0	0	0	0	0	0.
3al 11/25	L	1/1	1	0	1	0.0	0.0	0	0	0	0	0	0	0	0.
t Ari 12/1	W	1/0	2	1	1	0.0	0.0	0	0	0	0	0	0	0	0.
Sea 12/8	W	1/1	2	2	0	0.0	0.0	0	0	0	0	0	0	0	0.
t Dal 12/15	L	1/0	1	0	1	0.0	0.0	0	0	0	0	0	0	0	0.
t SF 12/21															
Ari 12/29															
Totals	8-6	14/3	16	10	6	1.0	1.0	0	0.0	0	0	0	0	0	0.

iotais	8-6	14/3	16	10	ь	1.0	1.0	U	0.0	U	U	U	U	U	0.0
2016 Los /	Ange			าร											
Game	W/L	P/S	Т	S	Α				Yds	Lg	TD	PD	FF	FR	Yds
at SF 9/12	L						ractic								
Sea 9/18	W						ractic								
at TB 9/25	W						ractio								
at Ari 10/2	W						ractic	e Squ							
Buf 10/9	L	1/0	0	0	0	0.0		_0	0	0	0	0	0	0	0
at Det 10/16	Ļ						ractic								
NYG 10/23	Ļ						ractic								
Car 11/6	L						ractic								
at NYJ 11/13	W						ractic								
Mia 11/20	Ļ						ractio								
at NO 11/27	L						ractic								
at NE 12/4	Ļ						ractic								
Atl 12/11	L						ractic	e Squ	Jad						
at Sea 12/15	L	1/0		1	0	0.0		0	0	0	0	0	0	0	0
SF 12/24	Ļ	1/0	3	2	1	0.0		0	0	0	0	0	1	1	0
<u>Ari 1/1/17</u>	L_	1/0	2	1_	_1_	0.0		0	0	0	0	0	0	0	0
Totals	4-12	4/0	6	4	2	0.0	0	0	0	0	0	0	1	1	0

2017 Los /			Ran												
Game	W/L	P/S	Т	s	Α	Sk	Yds	Int	Yds	Lg	TD	PD	FF	FR	Yds
Ind 9/10	W	1/0	2	2	0	0.0	0.0	0	0	O_	0	0	0	0	0
Was 9/17	L	1/0	1	0	1	0.5	5.5	0	0	0	0	0	0	0	0
at SF 9/21	W	1/0	1	1	0	1.0	5.0	0	Ô	0	0	0	0	0	0
at Dal 10/1	W	1/0	2	1	ĭ	0.0	0.0	Õ	Õ	Õ	Ŏ	Õ	Õ	Õ	Ŏ
Sea 10/8	Ľ	1/0	2	ż	ò	0.0	0.0	ñ	ŏ	Õ	ŏ	ŏ	ŏ	Õ	ŏ
at Jax 10/15	w	1/0	3	2	3	1.0	3.0	Õ	õ	Õ	Õ	ő	1	Õ	ŏ
Ari 10/22	W	1/0	Õ	0	Õ	0.0	0.0	ñ	0	0	ő	ő	ó	ő	ŏ
at NYG 11/5	W	1/0	2	Ö	2	0.0	0.0	ñ	Ô	0	ő	Õ	0	ő	ő
Hou 11/12	W	1/0	1	1	0	0.0	0.0	0	0	0	0	0	0	0	0
					_			•	•	-			•	•	-
at Min 11/19	Ļ	1/0	1	1	0	0.0	0.0	0	0	0	0	0	0	0	0
NO 11/26	W	1/0	0	0	0	0.0	0.0	0	0	0	0	0	0	0	0
at Ari 12/2	W	1/0	3	2	1	0.0	0.0	0	0	0	0	0	0	0	0
Phi 12/10	L	1/0	0	0	0	0.0	0.0	0	0	0	0	0	0	0	0
at Sea 12/17	W	1/0	2	0	2	0.0	0.0	0	0	0	0	0	0	1	0
at Ten 12/24	W	1/0	0	0	0	0.0	0.0	0	Ô	0	0	0	0	0	0
SF 12/31	ï	1/1	4	3	ĭ	0.0	0.0	Õ	Õ	Õ	Õ	Ŏ	Õ	Õ	
Totals	11-5	16/1	24	15	9	2.5	13.5	ŏ	ŏ	Õ	Ŏ	Ŏ	1	1	<u>0</u>
100010					•		.0.0	•	•	٠	•	٠	•	•	•
2017 Postsea	ason														
Atl 1/6/18	Ĺ	1/0	5	4	1	0.5	1.5	0	0	0	0	0	0	0	0
Totals	0-1	1/0	5	4	1	0.5	1.5	0	0	0	0	0	0	0	0



TRANSACTIONS: Selected by the Rams in the fourth round (134th overall) of the 2019 NFL Draft (4/27/18).

PRO: Rookie out of Washington...made NFL debut in 2019 Week 2 game against New Orleans...has appeared in eight games and recorded 13 tackles (six solo) in his career.

2019 SEASON: Made NFL debut in Week 2 win over New Orleans...recorded first tackle in Week 5 at Seattle...recorded first sack in Week 12 against Baltimore...at Dallas (12/15): Played 21 defensive snaps (30 percent)...did not record any stats... vs. Seattle (12/8): Recorded one solo tackle while playing 15 defensive snaps (22 percent)...at Arizona (12/1): Recorded three tackles (two solo) while playing 25 defensive snaps (39 percent)...vs. Baltimore (11/25): Tallied 0.5 sack, the first of his career...totaled four tackles (one solo)...added one quarterback hit...vs. Chicago (11/17): Declared inactive...at Pittsburgh (11/10): Recorded one quarterback hit while playing 25 snaps (34 percent) defensively...vs. Cincinnati (10/27): Declared inactive... at Atlanta (10/20): Declared inactive...vs. San Francisco (10/13): Assisted on three tackles while playing 28 snaps (36 percent) on defense...at Seattle (10/3): Recorded two tackles while playing 13 snaps defensively...vs. Tampa Bay (9/29): Declared inactive... at Cleveland (9/8): Declared inactive...vs. New Orleans (9/15): Made NFL debut and played three snaps defensively...at Carolina (9/8): Declared inactive...COLLEGE: Played in 54 games at Washington...totaled 148 tackles (74 solo) in his four seasons of action as a Husky...added 9.5 career sacks, 20.5 tackles for loss, four passes defensed, one fumble recovery and one interception as a collegiate athlete...winner of the 2018 Morris Trophy as the top defensive lineman (as voted by opposing team players) in the Pac-12...played in and started all 14 games as a senior in 2018...finished with a career-high 55 tackles and 25 solo stops...

matched a single-season best 3.5 sacks for a career-best 31 yards lost...recorded first career interception vs. Stanford...tied his career high with 10 tackles, including two tackles for loss and 1.0 sack at California...for the third straight season, won the L. Wait Rising Defensive Lineman of the Year award at the UW postseason awards banquet...named to the academic All-Pac-12 Second-Team as a junior in 2017...played in and started all 13 games as a junior...earned Second-Team All-Pac-12 honors... posted 30 tackles (16 solo)...posted 2.5 sacks for 11 yards lost... posted a career-high three passes defensed and recovered the lone fumble of his career...finished the win over Rutgers with four tackles and a career-high two pass break-ups...for the second year in a row, won the L. Wait Rising Lineman of the Year Award at the UW postseason awards banquet...started all 14 games at defensive tackle as a sophomore in 2016...posted a then careerbest 35 tackles (21 solo) and established a single-season best 3.5 sacks for 19 yards lost...led UW with seven total tackles, including two for loss, in the win over Portland State...added four tackles, including half of a tackle for loss in the Pac-12 Championship Game win over Colorado...won the first-of-three L. Wait Rising Lineman of the Year Award at the team's postseason banquet... played in all 13 games, with six starts as a redshirt freshman in 2015...earned honorable mention All-Pac-12...made Husky debut in the opener at Boise State...posted 28 tackles (12 solo)... earned first collegiate start at Stanford and recorded two tackles... redshirted as a true freshman in 2014.

PERSONAL: Earned MVP of the Freeway League and first-team All-CIF Southern Section Southwest Division on the defensive line in as a prep in 2013...also earned First-Team All-County from the *Orange County Register* and All-Area honors from the *Whittier Daily News*...earned Third-Team All-State from CalHiSports.com...

GREG GAINES NFL STATISTICS



	REGULAR SEASON														
		Т	ackles				lr Ir	nterce	ptions				Fumb	les	
Year	Team	G/GS	Total	Solo	Asst.	Sacks	Yards	Int.	Yards	Long	TD	PD	FF	FR	Yards
2019	Los Angeles Rams	8/0	13	6	7	0.5	2.0	0	0	0	0	0	0	0	0
Totals		8/0	13	6	7	0.5	2.0	0	0	0	0	0	0	0	0

GREG GAINES GAME-BY-GAME



2019 Los	2019 Los Angeles Rams Game W/L P/S T S A Sk Yds Int Yds Lg TD PD FF FR Yds														
Game	W/L	P/S	Т	S	Α	Sk				Lg	TD	PD	FF	FR	Yds
at CAR 9/8	W						Ir	nactiv	/e						
NO 9/15	W	1/0	0	0	0	0.0	0.0	0	0.0	0	0	0	0	0	0.0
at Cle 9/22	W						Ir	nactiv	/e						
TB 9/29	L						Ir	nactiv	/e						
at Sea 10/3	L	1/0	2	2	0	0.0	0.0	0	0.0	0	0	0	0	0	0.0
SF 10/13	L	1/0	3	0	3	0.0	0.0	0	0.0	0	0	0	0	0	0.0
at Atl 10/20	W						Ir	nactiv	/e						
Cin 10/27	W						Ir	nactiv	/e						
at Pit 11/10	L	1/0	0	0	0	0.0	0.0	0	0.0	0	0	0	0	0	0.0
Chi 11/17	W						Ir	nactiv	/e						
Bal 11/25	L	1/0	4	1	3	0.5	2.0	0	0	0	0	0	0	0	0.0
at Ari 12/1	W	1/0	3	2	1	0.0	0.0	0	0	0	0	0	0	0	0.0
Sea 12/8	W	1/0	1	1	0	0.0	0.0	0	0	0	0	0	0	0	0.0
at Dal 12/15	L	1/0	0	0	0	0.0	0.0	0	0	0	0	0	0	0	0.0
at SF 12/21															
Ari 12/29															
Totals	8-6	8/0	13	6	7	0.5	2.0	0	0	0	0	0	0	0	0



TRANSACTIONS: Signed to the active roster from the practice squad (10/19/19)...signed to the Rams practice squad (9/1/19)... waived by the Rams (8/30/19)...signed by the Rams as an undrafted rookie free agent (5/14/19).

2019 SEASON: Made NFL debut in Week 7 win over Atlanta after spending Weeks 1-6 on the team's practice squad...at Dallas (12/15): Declared inactive...vs. Seattle (12/8): Declared inactive... at Arizona (12/1): Played 12 defensive snaps (19 percent) and 12 special teams plays (43 percent)...did not record any stats... vs. Baltimore (11/25): Declared inactive...vs. Chicago (11/17): Declared inactive...us. Cincinnati (10/27): Declared inactive...us. Cincinnati (10/27): Declared inactive...at Atlanta (10/20): Played one snap on defense and 13 special teams plays (38 percent).

COLLEGE: Played 44 games in his Hawkeye career...posted 153 tackles (85 solo), 20 passes defensed, seven interceptions returned for 79 yards, four tackles for loss and one forced

fumble...in 2018, as a senior, led the team in tackles with 89 (49 solo)...tied for second in the Big Ten and ranked 16th nationally with four interceptions...tied for the team lead with seven passes defensed and four interceptions...an Academic All-Big Ten honoree...honorable mention All-Big Ten by league coaches and media...named team captain for the defense...as a junior in 2017, collected 58 tackles (31 solo)...added three interceptions and six pass break-ups...an Academic All-Big Ten honoree and Big Ten Distinguished Scholar Award recipient...in 2016, as a sophomore, saw action in all 13 games, primarily on special teams...recorded four solo tackles...an Academic All-Big Ten honoree...given the team hustle award for his special teams efforts...as a redshirt freshman in 2015, played in five games and recorded two tackles (one solo)...redshirted as a true freshman in 2014 after joining the program as a walk-on.

JAKE GERVASE NFL STATISTICS



	REGULAR SEASON Tackles Interceptions Fumbles														
			lı lı	nterce	ptions				Fumbl	es					
Year	Team	G/GS	Total	Solo	Asst.	Sacks	Yards	Int.	Yards	Long	TD	PD	FF	FR '	Yards
2019	Los Angeles Rams	2/0	0	0	0	0.0	0.0	0	0	0	0	0	0	0	0
Totals		2/0	0	0	0	0.0	0.0	0	0	0	0	0	0	0	0

JAKE GERVASE GAME-BY-GAME



2019 Los	Ange	les l	Ran	าร											
Game	W/L	P/S	Т	S	Α	Sk	Yds	Int	Yds	Lg	TD	PD	FF	FR	Yds
at CAR 9/8	W								Squa						
NO 9/15	W								Squa						
at Cle 9/22	W								Squa						
TB 9/29	L								Squa						
at Sea 10/3	L								Squa						
SF 10/13	L							actice	Squa	ad					
at Atl 10/20	W	1/0	0	0	0	0.0	0.0	0	0	0	0	0	0	0	0
Cin 10/27	W							nactiv	-						
at Pit 11/10	L							nactiv							
Chi 11/17	W							nactiv							
Bal 11/25	L							nactiv							
at Ari 12/1	W	1/0	0	0	0	0.0	0.0	0	0	0	0	0	0	0	0
Sea 12/8	W							nactiv							
at Dal 12/15	L						lr	nactiv	е						
at SF 12/21															
<u>Ari 12/29</u>		0.10	_										_		
Totals	8-6	2/0	0	0	0	0.0	0.0	0	0	0	0	0	0	0	0



TRANSACTIONS: Selected by Los Angeles in the first round (1st overall) of the 2016 NFL Draft (4/28/16).

PRO: Fourth-year professional, originally drafted No. 1 overall in 2016...started all 52 regular season games and four postseason contests played in first three-plus NFL seasons... amassed 13,577 career yards passing with 82 touchdowns... named to the Pro Bowl following the 2017 and 2018 seasons.

2019 SEASON: Starting quarterback for season opener for thirdconsecutive season...reached 10,000 career passing yards in Week 2 win over New Orleans...threw for a career-high 517 yards in Week 4 against Tampa Bay...became the seventh QB in franchise history to throw for 1,000 completions in Week 12 vs. Baltimore... named NFC Offensive Player of the Week following Week 13 performance at Arizona...became the seventh QB in franchise history to record 80 passing touchdowns after tossing two TDs against Seattle in Week 14...at Dallas (12/15): Completed 33-of-51 passes for 284 yards and two TDs...connected with RB Todd Gurley II and WR Cooper Kupp on his two touchdown passes... vs. Seattle (12/8): Completed 22-of-31 passes for 293 yards and two TDs...connected with WR Robert Woods' first receiving TD of the season...threw his sixth TD of the season to WR Čooper Kupp...was a perfect seven-of-seven on passes outside the pocket...became the seventh QB in franchise history to tally 80 passing touchdowns...at Arizona (12/1): Completed 32-of-43 passes for 424 yards...fourth time in his career he threw for 400-plus yards...threw for two touchdowns, including his 17th to WR Cooper Kupp...tossed for 323 yards in the first half, the first time he's thrown for 300-plus yards in a half...vs. Baltimore (11/25): Completed 26-of-37 passes for 212 yards...connected with WR Robert Woods on a 38-yard reception...became the seventh QB in franchise history to total 1,000 career completions with the organization...vs. Chicago (11/17): Completed 11-of-18 passes for 173 yards...connected with WR Cooper Kupp on a 50-yard completion, the duo's third connection of 50-plus yards this season...completed all three pass attempts on L.A.'s final drive to give L.A. a 10-point lead...at Pittsburgh (11/10): Completed 22-of-41 passes for 243 yards...became the second active QB age 25 or younger to reach the 12,000 career passing yard threshold...vs. Cincinnati (10/27): Completed 17-of-31 passes for 372 yards...threw two touchdowns, including a 65-yard completion to WR Cooper Kupp...threw for over 300 yards for the third time in 2019 season...passer rating of 119.3 was eighthhighest in his career...at Atlanta (10/20): Completed 22-of-37 passes for 268 yards...threw two touchdowns while also rushing for one...led L.A.'s passing attack that saw seven different players catch a pass on offense...vs. San Francisco (10/13): Completed 13-of-24 passes for 78 yards...at Seattle (10/3): Completed 29-of-49 passes for 395 yards...connected with WR Cooper Kupp for a touchdown...passed Sam Bradford for seventh place on L.A.'s All-Time Passing Yards leaderboard...vs. Tampa Bay (9/29): Completed 45-of-68 passes for a career-high 517 yards...tossed two touchdowns, including his 14th to WR Cooper Kupp...at Cleveland (9/8): Completed 24-of-38 passes for 269 yards and two touchdowns...connected with WR Cooper Kupp for a pair of touchdowns, giving Kupp 13 TDs, Goff's most with any receiver... moved to 6-1 all-time against fellow No. 1 drafted QBs after

defeating Browns QB Baker Mayfield...vs. New Orleans (9/15): Completed 19-of-28 passes for 283 yards and a touchdown...112.6 quarterback rating...reached 10,000 career passing yard mark, becoming the 14th quarterback since 1950 to reach the milestone



1950 to reach the milestone in first 40 starts...connected with WR Cooper Kupp for a 66-yard completion in the fourth quarter that was his longest completion since linking up with Kupp for a 70-yard reception in Week 4 of 2018...increased career passing yardage against New Orleans to 1,242, his most against a single opponent...at Carolina (9/8): Completed 23-of-39 passes for 186 yards, one touchdown and one interception...interception was the first of his career in a season opener...moved to 5-1 all-time against fellow No. 1 picked QBs after defeating Cam Newton in the contest.

2018 SEASON: Started all 16 regular season games and three postseason contests, including Super Bowl LIII...set career-bests across the board including passing yards (4,688), touchdowns (32), completion percentage (64.9) and passer rating (101.1)... named NFC Offensive Player of the Week for his Week 4 performance against the Vikings in which he threw for a careerhigh 465 yards and five touchdowns...later named NFC Offensive Player of the Month for September...selected to his second consecutive Pro Bowl...led offense that ranked in the top three in the NFL in points per game (2nd), total net yardage (2nd), net passing yards per play (t-3rd) and pass yards per attempt (4th)... his 4,688 passing yards were the second-most in a single season in franchise history...his 32 passing touchdowns were the thirdmost in a single season in Rams history...at Oakland (9/10): Completed 18-of-33 passes for 233 yards, two touchdowns and no interceptions for a 97.2 passer rating...his fifth career road start with zero interceptions and at least two passing touchdowns...vs. Arizona (9/16): Completed 24-of-32 passes for 354 yards, one touchdown and one interception...his 108.1 passer rating was the seventh-highest mark of his career...vs. Chargers (9/23): Completed 29-of-36 passes for 354 yards, three touchdowns and one interception...his 123.8 passer rating was the fourth highest of his career...became the third player in league history to throw for at least 350 yards and complete 75 percent of his passes in consecutive weeks...also added three rushes for 14 yards...vs. Minnesota (9/27): Completed 26-of-33 passing attempts for a career-high 465 yards and five touchdowns with zero interceptions...posted a season-long 70-yard completion... his 158.3 passer rating was a new personal best...became the third quarterback in league history to post a perfect passer rating with at least 30 passing attempts in a single game...logged his first career 400-plus passing yard game and eighth career 300plus passing yard game (fourth-most in franchise history)...his 465 passing yards were the third highest single-game passing total in franchise history...his four first half touchdown passes and five total touchdown passes tied Kurt Warner (10/10/99) for the most in franchise history...tied a league record with three consecutive games of at least 350 passing yards while completing at least 75 percent of his passes...also tallied two rushing attempts

passes for 295 yards and three touchdowns for a 111.0 passer rating...recorded his 50th career passing touchdown...his second game of the season with at least three touchdowns and zero interceptions and the sixth of his career...helped lead the team back from a 10-point deficit late in the first half...added five rushes for seven yards...at New Orleans (11/4): Completed 28-of-40 passes for 391 yards, three touchdowns and one interception for a 115.7 passer rating...his fifth game of the season (10th career) with at least 300 passing yards and fourth game (eighth career) with at least three passing touchdowns...completed at least 70 percent of his pass attempts for the sixth time this season...added three rushes for 17 yards...vs. Seattle (11/11): Completed 28-of-39 passes for 318 yards and two touchdowns for a 113.0 passer rating... his sixth game of the season and 11th career game with at least 300 passing yards...added three rushes for three yards... vs. Kansas City (11/19): Completed 31-of-49 passes for 413 yards, four touchdowns and a 117.1 passer rating...compiled 400plus passing yards for the second time in his career...marked his fourth career game with at least four touchdown passes...passed Billy Wade (56) for ninth place on the Rams all-time passing touchdown leaders list...added four rushes for six yards and one rushing touchdown...his first rushing touchdown of the season and third of his career ... vs. Philadelphia (12/16): Completed a career-high 35-of-53 passes for 339 yards and a 75.9 passer rating....tallied his eighth game with 300-plus passing yards on the season (13th career)...moved into fifth place on the Rams' all-time single-season passing yards list (4,273 yards)...added two rushes for 11 yards...at Arizona (12/23): Completed 19-of-24 passes for 216 yards, one touchdown and a 118.1 passer rating... passed Pat Haden (9,296) for ninth place and Vince Ferragamo (9,376) for eighth place on the Rams all-time passing leaders list...ranks second in franchise history in passing yards in a single season (4,489)...added two rushes for six yards and one rushing touchdown (second of season, fourth of career)...vs. San Francisco (12/30): Completed 15-of-26 passes for 199 yards, four touchdowns and a 121.6 passer rating...his third game of the season with at least four touchdown passes (fifth career)...became the fourth quarterback in franchise history to throw for at least 30 touchdowns in a season, joining Vince Ferragamo (30, 1980), Jim Everett (31, 1988), Kurt Warner (36, 2001 and 41, 1999)... his 32 touchdowns lifted him past Jim Everett (31, 1988) for the third-most in franchise history...his 364 completions passed Sam Bradford (354, 2010) for the third-most single-season completions in franchise history...Divisional Round vs. Dallas (1/12/19): Completed 15-of-28 passes for 186 yards and a 74.4 passer rating...added six rushes for 12 yards with a long of 11 yards on a third-and-seven to seal the win... Championship Round at New Orleans (1/20/19): Completed 25-of-40 passes for 297 yards, one touchdown and an 83.0 passer rating...set new career postseason highs in completions, completion percentage, passing yards and passer rating...added three carries for 10 yards...Super Bowl LIII (2/3/19): Completed 19-of-38 passes for 229 yards and a 57.9 passer rating...passed Marc Bulger (944) and Bob Waterfield (965) for fourth place on the Rams postseason passing leaders list. 2017 SEASON: Started all 15 games played...finished the regular season 296-for-477, 3,804 passing yards, 28 touchdowns, seven interceptions and a passer rating of 100.5...earned NFC Offensive Player of the Week honors for his Week 9 performance...named a Pro Bowl first alternate... led team that ranked in the top five in the NFL in points per game (1st), passing percent had intercepted (2nd), passing net yards per play (4th) and yards per play (5th)... his 3,804 passing yards are the ninth-most by a Rams quarterback in a single season in franchise history...on the road, Goff completed 148 passes for 1,848 yards, 18 touchdowns, and two interceptions for 109.8 passer rating...his 28 passing touchdowns passed Roman Gabriel (25) for the sixth-most passing touchdowns in a season in franchise history...vs. Indianapolis (9/10): Completed 21-of-29 passes for 306 yards and a touchdown, for a 117.9 passer rating, while picking up his first career win as a starter. at San Francisco (9/21): Completed 22-of-28 passes for 292 yards, three touchdowns and no interceptions for a 145.8 passer rating...established a personal best in completion percentage (78.6)...vs. Arizona (10/22): Completed 22-of-37 passes for 235 yards, two touchdowns (one rushing)...at New York Giants (11/5): Completed 14-of-22 passes for 311 yards and four touchdowns

for seven yards...vs. Green Bay (10/28): Completed 19-of-35

for a career-high passer rating of 146.8...the ninth highest passer rating in franchise history...vs. Houston (11/12): Completed 25of-37 passes for a personal best 355 yards...no interceptions and a 125.4 passer rating...recorded a career-long 94-yard touchdown pass to WR Robert Woods...vs. New Orleans (11/26): Completed 28-of-43 passes for his second highest career record of 354 yards, two touchdowns, and a 96.5 passer rating...at Arizona (12/3): Completed 21-of-31 passes for 220 yards and two touchdowns for a 96.2 passer rating...eclipsed 3,000 passing yards and 20 touchdowns this season, the last Rams quarterback to post those numbers was Sam Bradford (3,702 yards and 21 touchdowns in 2012)...his 12 passing touchdowns on the road this season is the sixth most by a Rams quarterback in a single season...at Tennessee (12/24): Completed 22-of-28 passes for 301 yards and four touchdowns for a 118.4 passer rating...passed former QB Sam Bradford (3,512) for the 10th-highest and ninth-highest (3,702) single-season passing yard output in franchise history...Wild Card vs. Atlanta (1/6/18): Completed 24-of-45 passes for 259 yards, no interceptions and one touchdown for a 77.9 passer rating.

2016 SEASON: Started the last seven games of the season... completed 112-of-205 passes for 1,089 yards and six touchdowns (one rushing)...vs. Miami (11/20): Made his NFL debut...completed 17-of-31 passes for 134 yards without an interception...carried the ball four times for 11 yards...at New Orleans (11/27): Completed 20-of-32- passes for 214 yards and three touchdowns...first career NFL touchdown came on a 24-yard completion to wide receiver Tavon Austin...finished with a passer rating of 100.3...vs. Atlanta (12/11): Tallied 235 passing yards on 24-of-41 completions...scored his first rushing touchdown of his career on a two-yard scamper.

COLLEGE: Started all 37 games possible during his three seasons at Cal and is the only quarterback in school history to have ever started his first game as a true freshman...holds 26 Cal records including career marks for passing yards (12,220), passing yards per game (329.7), touchdown passes (96), completions (977), passing attempts (1,569), total offense (12,086) and total plays 1,739)...second on the school's all-time list for passing efficiency (143.95) behind only Aaron Rodgers...broke Pac-12 career records with an average of 326.6 yards of total offense per game as well as three seasons of gaining 3,000 or more total yards... ranks third all-time in Pac-12 history and 26th nationally in passing yards as well as fourth in the Pac-12 and 27th nationally in passing touchdowns..set a pair of Pac-12 single-season records in his final campaign as a 2015 junior when he passed for 4,719 yards and 43 touchdowns and he was also the first Cal quarterback to earn first-team All-Pac-12 honors since Rodgers in 2004...two-time team captain as voted by his teammates in his final two campaigns as a junior and 2014 sophomore...one of six players in Pac-12 history to throw for 3,000 or more yards in three seasons and one of two to throw for 3,000 or more yards in each of his first three campaigns... had at least 268 yards passing or two touchdown passes in each of his final 14 collegiate contests...twice earned Pac-12 Offensive Player of the Week honors with both coming over the final three games of his 2015 junior season against Oregon State (11/14/2015) and Arizona State (11/28/2015)... the team's seven-win turnaround over his last two seasons from a 1-11 record in 2013 to an 8-5 mark in 2015 is tied for the second best in school history behind only the eight-win improvement from a 2-10 mark in 1946 to a 10-1 record in 1948...Cal's Most Outstanding Player in a Lockheed Martin Armed Forces Bowl victory over Air Force as a junior in the final game of his collegiate career when he set the bowl's single-game records by passing for 467 yards and six touchdowns to lead Cal to its first bowl victory since 2008.

PERSONAL: Attended Marin Catholic High School in Calif... passed for a combined 7,687 yards and 93 touchdowns with 18 interceptions in three varsity seasons from 2010-12, completing 477-of-767 passes (62.2 percent)...led three varsity teams to one appearance in the state title game, one North Coast Section crown, three NCS playoff appearances and three MCL championships... earned All-American honors from SuperPrep as a 2012 senior... parents are Jerry and Nancy Goff...has one sibling, Lauren...father was a catcher who played Major League Baseball with Montreal (1990, 1992), Pittsburgh (1993-94) and Detroit (1995-96) following his collegiate baseball career at Cal that included All-America, All-District 8 and All-Pac-10 honors in 1986...majored in sociology.

JARED GOFF NFL STATISTICS



REGULAR SEASON Passing												
Year	Team	G/S	Att.	Comp.	Pct.	Yards	Yds/Att.	TD	Int.	Long	Sack-Yards	Rating
2016	Los Angeles Rams		205	112	54.6	1,089	5.3	5	7	66	26-222	63.6
2017	Los Angeles Rams	15/15	477	296	62.1	3,804	8.0	28	7	94t	25-172	100.5
2018	Los Angeles Rams		561	364	64.9	4,688	8.4	32	12	70t	33-223	101.1
2018	Los Angeles Rams	14/14	535	338	63.2	3,996	7.5	17	15	66	21-162	84.8
Totals	· ·	52/52	1,778	1,110	62.4	13,577	7.6	82	41	94t	105-779	91.7

		I	Rushing			
Year	Team	Att.	Yards	Avg.	Long	TD
2016	Los Angeles Rams	8	16	2.0	6	1
2017	Los Angeles Rams	28	51	1.8	22	1
2018	Los Angeles Rams	43	108	2.5	16	2
2019	Los Angeles Rams	27	24	0.9	8	2
Totals	•	106	199	1.9	22	6

POSTSEASON

	Passing												
Year	Team	G/S	Att.	Comp.	Pct.	Yards	Yds/Att.	TD	Int.	Long	Sack-Yards	Rating	
2017	Los Angeles Rams	1/1	45	24	53.3	259	5.8	1	0	38	3-13	77.9	
2018	Los Angeles Rams	3/3	106	59	55.7	712	6.7	11	2	39	5-39	71.7	
Totals	ŭ	4/4	151	83	55.0	971	6.4	2	2	39	8-52	73.6	

		Rushing				
Year	Team	Att.	Yards	Avg.	Long	TD
2017	Los Angeles Rams	0	0	0	0	0
2018	Los Angeles Rams	9	22	2.4	11	0
Totals	-	9	22	2.4	11	0

JARED GOFF GAME-BY-GAME



2019 Los	Ang	eles l	Ram	S							
						,	Yards/	1			Sack-
Game	W/L	P/S	Att.	Comp.	Pct.	Yards	Att.	TD	Int.	Long	Yards Rtg.
at Car 9/8	W	1/1	39	23	59.0	186	4.8	1	1	24	1-3 69.0
NO 9/15	W	1/1	28	19	67.9	283	10.1	1	0	66	3-18 112.6
At Cle 9/22	W	1/1	38	24	63.2	268	7.1	2	2	23	1-14 79.8
TB 9/29	L	1/1	68	45	66.1	517	7.6	2	3	37	2-27 80.3
at Sea 10/3	L	1/1	49	29	59.2	395	8.1	1	1	32	0-0 83.3
SF 10/13	L	1/1	24	13	54.2	78	3.3	0	0	12	4-30 60.8
at Atl 10/20	W	1/1	37	22	59.5	268	7.2	2	0	33	0-0 99.8
Cin 10/27	W	1/1	31	17	54.8	372	12.0	2	0	65	0-0 119.3
at Pit 11/10	L	1/1	41	22	53.7	243	5.9	0	2	24	4-25 51.2
Chi 11/17	W	1/1	18	11	61.1	173	9.6	0	1	50	0-0 69.9
Bal 11/25	L	1/1	37	26	70.2	212	5.7	0	2	38	2-13 62.0
at Ari 12/1	W	1/1	43	32	74.4	424	9.9	2	0	48	1-10 120.7
Sea 12/8	W	1/1	31	22	70.9	293	9.5	2	2	33	0-0 95.2
at Dal 12/15	L	1/1	51	33	64.7	284	5.6	2	1	28	2-22 84.1
at SF 12/21											
Ari 12/29											
Totals	8-6	14/14	535	338	63.2	3,996	7.5	17	15	66	21-162 84.8

2017 Los Angeles Rams

Game	W/L	P/S	Att.	Comp.	Pct.	Yards	Att.	TD	Int.	Long	Yards Rtg.
Ind 9/10	W	1/1	29	21	72.4	306	10.60	1	0	39	1-8 117.9
Was 9/17	L	1/1	25	15	60.0	224	8.96	1	1	69	2-12 86.1
at SF 9/21	W	1/1	28	22	78.6	292	10.43	3	0	47	0-0 145.8
at Dal 10/1	W	1/1	36	21	58.3	255	7.08	2	0	53t	1-11 98.7
Sea 10/8	L	1/1	47	22	46.8	288	6.13	0	2	35	2-13 48.9
at Jax 10/15	W	1/1	21	11	52.4	124	5.90	1	0	22	3-17 86.2
Ari 10/22	W	1/1	37	22	59.5	235	6.35	1	1	35	1-7 75.8
at NYG 11/5	W	1/1	22	14	63.6	311	14.14	4	0	67t	0-0 146.8
Hou 11/12	W	1/1	37	25	67.6	355	9.59	3	0	94t	3-22 125.4
at Min 11/19	L	1/1	37	23	62.2	225	6.08	0	0	23	2-16 79.2
NO 11/26	W	1/1	43	28	65.1	354	8.23	2	1	53	4-27 96.5
at Ari 12/3	W	1/1	31	21	67.7	220	7.10	2	1	33	1-7 96.2
Phi 12/10	L	1/1	26	16	61.5	199	7.65	2	0	64	2-1 110.9
at Sea 12/17	W	1/1	21	14	66.7	120	5.71	2	1	15	2-16 93.4
at Ten 12/24	W	1/1	38	22	57.9	301	7.92	4	0	80t	1-15 118.4
SF 12/31	L				D	id Not P	lay				
Totals	11-5	15/15	477	296	62.1	3,804	8.0	28	7	94t	25-172 100.5

Yards/

Sack-

2017 Postseason

							Yards	6/	Sack-			
Game	W/L	P/S	Att.	Comp.	Pct.	Yards	Att.	TD	Int.	Long	Yards	Rtg.
Atl 1/6/18 *	L	1/1	45	24	53.3	259	5.8	1	0	38	3-13	77.9
Totals	0-1	1/1	45	24	53.3	259	5.8	1	0	38	3-13	77.9

* Denotes NFC	: Wi	ld Car	d Game		

2018	Los	Ange	les	Rams
------	-----	------	-----	------

							i ai usi			Sack-			
Game	W/L	P/S	Att.	Comp.	Pct.	Yards	Att.	TD	Int.	Long	Yards	Rtg.	
at Oak 9/10	W	1/1	33	18	54.5	233	7.1	2	0	30	1-8	97.2	
Ari 9/16	W	1/1	32	24	75.0	354	11.1	1	1	57	2-12	108.1	
LAC 9/23	W	1/1	36	29	80.6	354	9.8	3	1	53t	1-4	123.8	
Min 9/27	W	1/1	33	26	78.8	465	14.1	5	0	70t	1-9	158.3	
at Sea 10/7	W	1/1	32	23	71.9	321	10.0	1	2	31	1-8	88.2	
at Den10/14	W	1/1	28	14	50.0	201	7.2	0	1	44	5-27	58.8	
at SF 10/21	W	1/1	24	18	75.0	202	8.4	2	0	32	1-9	127.4	
GB 10/28	W	1/1	35	19	54.3	295	8.4	3	0	32	5-26	111.0	
at NO 11/4	L	1/1	40	28	70.0	391	9.8	3	1	48	0-0	115.7	
Sea 11/11	W	1/1	39	28	71.8	318	8.2	2	0	35	2-11	113.0	
KC 11/19	W	1/1	49	31	63.3	413	8.4	4	0	40	5-34	117.1	
at Det 12/2	W	1/1	33	17	51.5	207	6.3	1	1	26	2-12	68.6	
at Chi 12/9	L	1/1	44	20	45.5	180	4.1	0	4	29	3-25	19.1	
Phi 12/16	L	1/1	53	35	66.0	339	6.4	0	1	33	2-14	75.9	
at Ari 12/23	W	1/1	24	19	79.2	216	9.0	1	0	39		118.1	
SF 12/30	W	1/1	26	15	57.7	199	7.7	4	0	36		121.6	
Totals	13-3	16/16	561	364	64.9	4.688	8.4	32	12	70t	33-223	101.1	

2018 Postseason

20101 03130	ason						Sack-					
Game	W/L	P/S	Att.	Comp.	Pct.	Yards	Att.	TD	Int.	Long	Yards	Rtg.
Dal 1/12/19 *	W	1/1	28	15	53.6	186	6.6	0	0	21	0-0	74.4
at NO 1/20/1	9 ^ W	1/1	40	25	62.5	297	7.4	1	1	39	1-8	83.0
NE 2/3/19!	L	1/1	38	19	50.0	229	6.0	0	1	24	4-31	57.9
Totals	2-1	3/3	106	59	55.7	712	6.7	1	2	39	5-39	71.7
* Denotes NE	C Div	icional	Playo	ff Game	^ Dend	ntes NFC	Char	mnion	shin (Game	I Denote	20

^{*} Denotes NFC Divisional Playoff Game, ^ Denotes NFC Championship Game, ! Denot Super Bowl LIII

2016 Los Angeles Rams

		Yards/ Sack-													
Game	W/L	P/S	Att.	Comp.	Pct.	Yards	Att.	TD	Int.	Long	Yards	Rtg.			
at SF 9/12	L					Dec	lared I	nacti	ve	_		_			
Sea 9/18	W					Dic	Not P	lay							
at TB 9/25	W														
at Ari 10/2	W			Did Not Play Did Not Play											
Buf 10/9	L		Did Not Play												
at Ded 10/16	L		Did Not Play												
NYG 10/23	L					Dic	Not P	lay							
Car 11/6	L					Dic	Not P	lay							
at NYJ 11/13	W					Dic	Not P	lay							
Mia 11/20	L	1/1	31	17	54.8	134	4.3	Ó	0	21	1-9	65.8			
at NO 11/27	L	1/1	32	20	62.5	214	6.7	3	1	31	3-36	100.3			
at NE 12/4	L	1/1	32	14	43.8	161	5.0	1	2	66	4-35	43.9			
Atl 12/11	L	1/1	41	24	58.5	235	5.7	0	2	28	3-27	54.4			
at Sea 12/15	L	1/1	25	13	52.0	135	5.4	0	0	25	4-31	67.9			
SF 12/24	L	1/1	24	11	45.8	90	3.7	1	2	24	4-12	35.1			
Ari 1/1/17	L	1/1	20	13	65.0	120	6.0	0	0	0	0-0	81.3			
Totals	4-12	7/7	205	112	54.6	1.089	5.3	5	7	66	26-222	63.6			



TRANSACTIONS: Selected by the Rams in the first round (10th overall) of the 2015 NFL Draft (4/30/15).

PRO: Fifth-year pro...earned Associated Press Offensive Player of the Year and 101 Awards NFC Offensive Player of the Year accolades in 2017...named First-Team All-Pro honors in 2017 and 2018...earned third-career Pro Bowl honors for his 2018 season performance...career totals of 1,230 carries, 5,288 rushing yards, 56 rushing touchdowns and 12 receiving touchdowns...has hauled in 216 career receptions for 2,069 yards...became fourth player in franchise history to earn Offensive Rookie of the Year honors (2015)...named PFWA's Rookie of the Year and All-Rookie team...earned first Pro Bowl honors in his rookie season in 13 games he appeared in...started all 16 games his second year in 2016...named NFC Player of the Week for Weeks 4, 15, and 16 in 2017...named NFC Player of the Month in September and

December 2017...named NFC Player of the Week for Weeks 6 and 13 in 2018... named NFC Offensive Player of the Month

in October 2018.

2019 SEASON: Returns for fifth professional season as L.A.'s starter at running back... reached both the 5,000-career rushing yards mark and 2,000-career receiving yard milestone in Week 11 win against Chicago...at Dallas (12/15): Started at running back...tallied both a receiving touchdown and a rushing touchdown in a game for the first time this season and the fifth time in his career...12th receiving TD in his career tied him for the secondmost by a Rams RB in franchise history... 2017 NFC Offensive Player tied Steven Jackson and Eric Dickerson (56) for the second-most rushing TDs in franchise history...secured 10-plus rushing 2018 NFC Offensive Player TDs for the third-consecutive season and for the fourth time in his career...vs. Seattle (12/8): Started at running back...rushed 2018 NFC Offensive Player for 79 yards on 23 carries...rushed for one touchdown, his ninth of the season...caught




2017 NFC Offensive Player of the Month: September & December of the Week: Week 4, 15, 16 of the Week: Week 6, 13 of the Month: October

four passes for 34 yards, including a 20-yard long reception...at Arizona (12/1): Started at running back...rushed for 95 yards on 19 carries...tallied his eighth rushing touchdown of the year and the 54th of his career...passed Josh Brown (391) and moved into the top-10 of L.A.'s all-time scoring list...caught one pass for 20 yards...vs. Baltimore (11/25): Started at running back... rushed for 22 yards on six carries...had three receptions out of the backfield...vs. Chicago (11/17): Started at running back... rushed for 97 yards on a season-high 25 carries...scored one touchdown, his seventh of the season...became the sixth running

2,000-Plus Scrimmage Yards, 10-Plus Rushing TDs & Six-Plus Receiving TDs in a Single Season

Receiving 103 in a onigle oeason											
<u>Player</u>	Season	Scrim Yds	Rush TD	Rec TD							
O.J. Simpson	1975-BUF	2,243	16	7							
Marshall Faulk	2000-STL	2,189	18	8							
Marshall Faulk	2001-STL	2,147	12	9							
Todd Gurley II	2017-L.A.	2,093	13	6							



back in franchise history to record 5,000-career rushing yards... became the 26th player in franchise history to reach 2,000-career receiving yards...moved into 11th on L.A.'s all-time scoring list... recorded a season-high 133 all-purpose yards...at Pittsburgh (11/10): Started at running back...rushed for 73 yards on 12 carries (6.1 yards/rush)...tallied a longest rush of 22 yards...vs. Cincinnati (10/27): Started at running back...rushed for 44 yards on 10 carries...recorded his sixth rushing touchdown of the accessor or the page 10/20). Started the season on a three-yard rush...at Atlanta (10/20): Started at running back...rushed for 41 yards on 18 carries...caught one pass, a 13-yard touchdown from QB Jared Goff...vs. San Francisco (10/13): Declared inactive following a quad injury...at Seattle (10/3): Started at running back...rushed for 51 yards on 15 carries...scored two touchdowns for second-consecutive multitouchdown game...caught three passes for six yards...played 67 offensive snaps (93 percent)...vs. Tampa Bay (9/29): Started at running back...rushed for 16 yards on five carries...scored a pair of touchdowns for his first multi-touchdown game of the season... caught seven passes for 54 yards...moved into the top-15 of L.A.'s All-Time Receptions Leaderboard following his seven-catch performance...at Cleveland (9/22): Started at running back... rushed for 43 yards on 14 carries...passed Elroy Hirsch for ninthmost yards from scrimmage with his 43 yards from scrimmage... played 49 snaps (74 percent) at running back...vs. New Orleans (9/15): Started at running back...rushed for 63 yards on 16 carries and a touchdown...tied Eric Dickerson for 13th on the Rams All-Time Scoring lis...played 45 snaps (64 percent) at running back... at Carolina (9/8): Started at running back...tallied 14 carries for 97 yards, averaging 6.9 yards per carry...longest run of 25 yards... played 54 snaps (70 percent) at running back

2018 SEASON: Started the first 14 games of the regular season and all three postseason contests including Super Bowl LIII... led the NFL in touchdowns (21) and was the highest scoring non-kicker (132) for the second consecutive season...finished third in rushing yards (1,251)...scored a career-high 17 rushing touchdowns while averaging a career-best 4.9 yards per carry...his 17 rushing touchdowns were the second-most in a single season in franchise history...posted six multi-touchdown games including a trio of three-score performances...totaled 1,831 scrimmage yards on 315 touches...named Associated Press First Team All-Pro and PFWA All-NFL Team selection for his 2018 performance... vs. Arizona (9/16): Finished with 19 carries for 42 yards and three touchdowns on the ground...passed Les Josephson for seventh place on the Rams all-time rushing list...marked his second career game with three rushing touchdowns...converted two two-point rushing conversions...added three receptions for

31 yards...at Seattle (10/7): Totaled 22 carries for 77 yards and three rushing touchdowns...his second game with three rushing touchdowns on the season and the third of his career...marked his eighth-consecutive game with a touchdown...added four receptions for 36 yards...at Denver (10/14): Tallied 28 carries for a career-high 208 yards and two rushing touchdowns...averaged 7.4 yards per carry...his first career game of 200-plus rushing yards...became the first Rams player to rush for 200-plus yards since Marshall Faulk on 12/23/01...his 208 rushing yards were tied for the eighth most in a single game in franchise history with Marshall Faulk (10/15/00) and Eric Dickerson (11/04/84)...marked his third multi-touchdown game of the season and the 12th of his career...scored a touchdown in his last nine consecutive regular season games...has now scored 11 touchdowns (nine rushing) and a league-leading 70 total points through Week 6... passed Jim Benton and Jack Snow to move into 17th place on the Rams all-time scoring leaders list with 280 career points... added two receptions for 17 yards...at San Francisco (10/21): Recorded 15 carries for 63 yards and two rushing touchdowns... averaged 4.2 yards per carry...added four receptions for 23 yards and one receiving touchdown...marked his fourth game with at least two touchdowns and third game with three touchdowns this season...scored a touchdown in his last 10 consecutive regular season games...has now scored 14 touchdowns (11 rushing) and a league-leading 88 total points through Week 7...passed WR Danny Amendola for 14th place on the Rams all-time all-purpose yardage lis...became only the seventh running back in franchise history to start 50 games for the Rams...vs. Green Bay (10/28): Finished with 25 carries for 114 rushing yards for an average of 4.6 yards per carry...his fourth game with at least 100 rushing yards of the season and the 15th of his career...added a season-high six receptions for 81 yards and a touchdown... notched the third two-point conversion of his career on a 2-yard reception from QB Jared Goff in the third quarter...scored a touchdown in 11 consecutive regular season games, tying Elroy Hirsch for the all-time franchise record...led the NFL in scoring with 15 touchdowns and 96 total points through Week 8...totaled 31 touches for 195 yards...at New Orleans (11/4): Notched 13 carries for 68 yards and one rushing touchdown...averaged 5.2 yards per carry...scored a touchdown for the 12th-consecutive regular season game, breaking Elroy Hirsch's all-time franchise record...led the NFL in scoring with 16 touchdowns and three two-point conversions for 102 total points through Week 9...tied a season-high with six receptions for 11 yards...passed Pete Holohan (159) for 25th place on the Rams all-time reception leaders list with 165 career receptions...totaled 19 touches for 79 yards...vs. Seattle (11/11): Tallied 16 carries for 120 yards and one rushing touchdown...averaged 7.5 yards per carry...marked his fifth game of the season and 16th career game with over 100 rushing yards...passed Ron Brown (5,836) for 13th place on the Rams all-time all-purpose yardage list...scored a touchdown in his 13th-consecutive regular season game...led the NFL in scoring with 108 total points through Week 10...passed Henry Ellard (312) and Tony Zendejas (312) for 15th place on the Rams all-time scoring leaders list...added three receptions for 40 yards...totaled 19 touches for 160 yards...at Detroit (12/2): Registered 23 rushes for 132 yards and two rushing touchdowns...averaged 5.7 yards per carry...longest rush was a season-high 36 yards...marked his sixth game this season (17th career) with 100-plus rushing yards and fifth game this season (12th career) with multiple rushing touchdowns...tied Dan Towler (44) for fourth place on the Rams all-time rushing touchdown leaders list...became the sixth running back in franchise history to reach 1,000 career carries... added three receptions for 33 yards...totaled 26 touches for 165 yards...Divisional Round vs. Dallas (1/12/19): Rushed 16 times for 115 yards and one touchdown, his first career postseason touchdown...marked his second-career 100-yard postseason rushing performance...he and RB C.J. Anderson became the first duo in franchise history to each post 100-plus yard rushing games in a postseason contest...his 115 rushing yards were the eighthmost in a single postseason game in franchise history....passed RB Dick Horner (120), Jim Bertelson (136), Dan Towler (166), John Cappelletti (201) for seventh place on the Rams all-time postseason rushing list...added two receptions for three yards... Championship Round at New Orleans (1/20/19): Tallied four carries for 10 yards and one touchdown...added one reception for three yards...Super Bowl LIII (2/3/19): Recorded 10 carries for 35 yards...passed Tyler Wendell (228) for sixth place on the franchise's postseason rushing list...added one reception.

2017 SEASON: Played in and started 15 games of the regular

season and started in one postseason contest...led the NFL in touchdowns (19), was the highest scoring non-kicker (114), ranked first in the league in scrimmage yards (2,093) and finished second in rushing yards (1,305)...averaged 6.1 yards per touch, 39 rushes for 10-plus yard gains and 66 rushing first downs...he is one-ofthree players in NFL history to record 1,000-plus scrimmage yards, 10-plus rushing touchdowns and five-plus receiving touchdowns in a single season...vs. Washington (9/17): Recorded 16 rushes for 88 yards and three receptions for 48 yards, totaling 19 touches for 136 yards...carried the ball for a 1-yard rushing touchdown and added a second touchdown on an 18-yard reception from QB Jared Goff...marked Gurley's first receiving touchdown of his career and his fourth multi-touchdown game of his career... at San Francisco (9/21): Rushed 28 times for 113 yards and two rushing touchdowns...notched five receptions for 36 yards and one touchdown...marked first time in his career that he scored three times...at Dallas (10/1): Rushed 23 times for 121 yards and caught seven passes for 94 yards and one touchdown...totaled 215 yards from scrimmage on 30 touches...posted his highest total single-game output of his career...named NFC Offensive Player of the Week...at Jacksonville (10/15): Tallied 116 rushing yards on 23 carries for 5.0-yard average...his third 100-plus yard rushing game this season and eighth in his career...vs. Arizona (10/22): Rushed 22 times for 106 yards and one touchdown... caught four passes for 51 yards...notched his fourth 100-plus yard rushing game of the season...vs. New Orleans (11/26): Rushed 17 times for 74 yards... recorded four receptions for 54 yards...totaled 21 touches for 128 yards... his seven 25-plus yard receptions this season currently leads the NFL at his position...at Arizona (12/3): Rushed 19 times for 74 yards...recorded six receptions for 84 yards...totaled 25 touches for 158 yards...vs. Philadelphia (12/10): Rushed 13 times for a team-leading 96 yards and two touchdowns...recorded three receptions for 39 yards...totaled 16 touches for 135 yards from scrimmage...eclipsed the 1,000 yard rushing mark for a second season...**at Seattle (12/17):** Totaled 24 touches for 180 yards from scrimmage and four touchdowns...rushed 21 times for a season-high 152 yards, a 7.2-yard average and three touchdowns...recorded three receptions for 28 yards and one touchdown...was the first Rams player in over a decade with four touchdowns in a single game...second player in franchise history to have 1,800-plus scrimmage yards and 15-plus touchdowns in the team's first 14 games of a season...at Tennessee (12/24): Totaled 32 touches for 275 scrimmage yards, the third highest mark in franchise history in a single game...rushed 22 times for 118 yards...recorded 10 receptions for a career high 158 yards and two touchdowns including an 81-yard touchdown, the secondlongest reception by a running back this season...became the third player in NFL history to have 100-plus rushing yards and 150-plus receiving yards in a single game, joining Ollie Matson (1954) and Herschel Walker (1986)...Wild Card vs. Atlanta (1/6/18): Started at running back...rushed 14 times for 101 yards and a 7.2-yard average...had two long rushes of 26 and 33 yards...totaled four receptions for 10 yards.

2016 SEASON: Carried the ball 278 times for 885 yards and six rushing touchdowns...posted a new career-high in receiving yards (327)...at Tampa Bay (9/25): Rushed for 85 yards on 27 carries, and found the end zone twice...marked his third multi-touchdown game of his career...at Arizona (10/2): Carried the ball 17 times for 33 yards...recorded a career long 33-yard reception...finished with five receptions...vs. Buffalo (10/9): Recorded 23 carries for 72 yards...scored his first rushing touchdown in the Coliseum, his third of the season...caught three passes for 36 yards...totaled 108 yards from scrimmage...at Detroit (10/16): Carried the ball 14 times for 58 yards, a 4.1-yard average...caught four passes for 39 yards for a total of 97 yards on 18 touches...vs. Miami (11/20): Rushed for 76 yards on 20 carries...scored his fourth rushing touchdown of the season on his longest run of the year (24)...at New Orleans (11/27): Rushed the ball 13 times for 50 yards...recorded longest reception of the season after hauling in a 31-yard reception from QB Jared Goff...finished with four receptions for 49 yards...vs. Atlanta (12/11): Totaled 16 carries for 61 yards...scored his fifth rushing touchdown of the season on a three-yard rush...caught three passes for 22 yards...vs. San Francisco (12/26): Carried the ball 23 times for 67 yards... scored his sixth rushing touchdown of the season...hauled in three receptions for 20 yards.

2015 SEASON: Played in 13 games and started 12...earned first Pro Bowl honor...finished the season leading the team in rushes (229) and rushing yards (1,108) and 10 touchdowns...finished the

season third in rushing yards in the NFL...the last Rams running back to have at least 1,000 yards was Steven Jackson (1,045) in 2012...the last Rams rookie running back to reach 1,000 was Jerome Bettis (1,429) in 1993...last time a Rams running back to have a rushing touchdown in at least five consecutive games was Marshall Faulk in Weeks 15-17 in '01 and Weeks 1-3 in '02... recorded five 100-yard rushing games...one of three rookies since 1970 with 700-plus rushing yards in first six career starts (Adrian Peterson, Eric Dickerson)...at Arizona (10/4): Made his first NFL start...led the team in rushes (19) and rushing yards (146)... marked his first 100-yard rushing game of his career...notched a long rush of 52 yards...at Green Bay (10/11): Started at running back...notched his second-consecutive 100-yard rushing game... rushed 30 times for 159 yards, a 5.3-yard average, including a long rush of 55 yards... vs. Cleveland (10/25): Started at running back...scored his first NFL touchdown on a 1-yard rush...added a second touchdown on a 16-yard rush...finished the day with 19 rushes for 128 yards, including a long of 48 yards...also had four receptions for 35 yards, to put his total yards at 163...marked his third consecutive 100-yard rushing game...the last Rams rookie running back to post 100-plus yards in three consecutive games was Eric Dickerson in 1983...vs. San Francisco (11/1): Made his fourth start at running back...rushed 20 times for 133 yards, a 6.7-yard average...has four rushes of 45-plus yards in his first four games as a starter (48 v CLE, 52 at AZ, 55 at GB, 71 v SF)... notched a 71-yard touchdown run, the longest rushing play of the season for the Rams and the fourth longest rush of the season in the NFL...marked his fourth consecutive game with 100-plus yards, last Rams rookie running back to do so was Jerome Bettis in 1993...in his first four career starts, he has rushed for 566 yards, the most yards by any NFL player in his first four starts who began career in Super Bowl era. Previously, the record was held by Billy Sims (539)...vs. Detroit (12/13): Started at running back...rushed 16 times for 140 yards and two touchdowns...marked his fifth 100-plus yard rushing yard game and second multi-touchdown game...notched three rushes for 20-plus yards, including a long of 49 yards....has amassed 975 rushing yards this season on 189 attempts for a 5.2-yard average...his 975 rushing yards rank fourth in the NFL, behind Adrian Peterson (1,251), Doug Martin (1,214),

and Jonathan Stewart (989).

COLLEGE: Notched 18 career 100-yard rushing games at Georgia, second most in school history...also had one 200 yard rushing game...scored 44 career touchdowns (36 rushing, six receiving, two kickoffs), which ranks second in school records behind Herschel Walker (52)...second in school history with 4,322 all-purpose yards and 3,285 rushing yards, trailing Walker (5,749)... one of only four Bulldogs to have 3,000-plus yards rushing in his career...established new school record with career 6.44 average gain per rush (old mark: 6.42, Charley Trippi, 1942, 1945-46)... voted team's offensive MVP for 2014 season...named to the Paul Hornung Award Honor Roll following his performances against Vanderbilt, Tennessee and Clemson during the 2014 season... also tapped three times for Athlon Sports National Player of the Week honors...earned SEC Offensive Player of the Weeks honors six times during his collegiate career...posted a career-high 208 rushing yards on 28 carries and two touchdowns vs. Tennessee (2014)...in 2012, became the second UGA true freshman (Walker in 1980) to rush for more than 1,000 yards...set Georgia freshman running back record with 17 rushing touchdowns, which is tied for third overall at UGA...tallied nine games with at least 100 yards rushing, which ranks tied for third in school history for a season.

PERSONAL: Name pronounced "GUR-lee"...attended Tarboro High School...earned North Carolina Associated Press Player of the Year honors for 2011...NCPreps.com 2A Player of the Year for 2011...SuperPrep All-Mid-Atlantic Team...ESPN.com four star prospect, No. 11 ranked running back, ranked No. 10 in state of North Carolina overall...ESPNHS North Carolina Magazine First Team All State...won three consecutive 2A State Championships at Tarboro High School...rushed for 242 yards and four touchdowns in 2011 State Championship game...as a senior totaled 2,600 yards and 38 touchdowns...played running back and safety during his junior season, totaling 1,472 rushing yards and 26 touchdowns, as well as 79 tackles, an interception, and a forced fumble...ran track for Team USA in Europe during the Spring and Summer of 2011...majored in pre-business...recipient of the Jack and Joy Davis Football Scholarship all three years of his Georgia career.

TODD GURLEY II NFL STATISTICS



					REGUL	AR SEAS	SON					
				Receivi	ng				Rushi	ing		
Year	Team	G/S	No.	Yards	Avg.	Long	TD	Att.	Yards	Avg.	Long	TD
2015	St. Louis Rams	13/12	21	188	9.0	31	0	229	1,106	4.8	71t	10
2016	Los Angeles Rams	16/16	43	327	7.6	33	0	278	885	3.2	24t	6
2017	Los Angeles Rams	15/15	64	788	12.4	80t	6	279	1,305	4.7	57t	13
2018	Los Angeles Rams	14/14	59	580	9.8	56	4	256	1,251	4.9	36	17
2019	Los Angeles Rams	13/13	29	186	6.4	23	2	188	Ź41	3.9	25	10
Totals	U	71/70	216	2,069	9.6	80t	12	1,230	5,288	4.3	71t	56
	POSTSEASON											

				Receivi	ng		Rushing					
Year	Team	G/S	No.	Yards	Avg.	Long	TD	Att.	Yards	Avg.	Long	TD
2017	Los Angeles Rams	1/1	4	10	2.5	4	0	14	101	7.Ž	33	0
2018	Los Angeles Rams	3/3	4	5	1.3	7	0	30	160	5.3	35t	2
Totals	· ·	4/4	8	15	1.9	7	0	44	261	5.9	35t	2

TODD GURLEY II GAME-BY-GAME



2019	Los	Ange	les	Rams
------	-----	------	-----	------

			Rec	eiving					Kusiii	ng		
Game	W/L	P/S	No.	Yards	Avg.	Long	TD	Att.	Yards	Ävg.	Long	TD
at Car 9/8	W	1/1	1	4	4.0	4	0	14	97	6.9	25	0
NO 9/15	W	1/1	3	4	1.3	9	0	16	63	3.9	20	1
at Cle 9/22	W	1/1	0	0	0.0	0	0	14	43	3.1	9	0
TB 9/29	L	1/1	7	54	7.7	12	0	5	16	3.2	13	2
at Sea 10/3	L	1/1	3	6	2.0	3	0	15	51	3.4	12	2
SF 10/13	L					Inactive	9					
at Atl 10/20	W	1/1	1	13	13.0	13	1	18	41	2.3	10	0
Cin 10/27	W	1/1	0	0	0.0	0	0	10	44	4.4	20	1
at Pit 11/10	L	1/1	0	0	0.0	0	0	12	73	5.1	22	0
Chi 11/17	W	1/1	3	36	12.0	23	0	25	97	3.9	13	1
Bal 11/25	L	1/1	3	-3	-1.0	4	0	6	22	3.7	15	0
at Ari 12/1	W	1/1	1	20	20.0	20	0	19	95	5.0	11	1
Sea 12/8	W	1/1	4	34	8.5	20	0	23	79	3.4	23	1
at Dal 12/15	L	1/1	3	18	6.0	9	1	11	20	1.8	8	1
SF 12/21												
Ari 12/29												
Totals	8-6	13/13	29	186	6.4	23	2	188	741	3.9	25	10

2017 Los Angeles Rams

			Rec	eiving					Rushir	ng		
Game	W/L	P/S	No.	Yards	Avg.	Long	TD	Att.	Yards	Āvg.	Long	TD
Ind 9/10	W	1/1	5	58	11.6	24	0	19	40	2.1	12	1
Was 9/17	L	1/1	3	48	16.0	28	1	16	88	5.5	18	1
at SF 9/21	W	1/1	5	36	7.2	27	1	28	113	4.0	29	2
at Dal 10/1	W	1/1	7	94	13.4	53t	1	23	121	5.3	17	0
Sea 10/8	L	1/1	2	7	3.5	6	0	14	43	3.1	11	0
at Jax 10/15	W	1/1	1	4	4.0	4	0	23	116	5.0	14	0
Ari 10/22	W	1/1	4	48	12.0	35	0	22	106	4.8	18t	1
at NYG 11/5	W	1/1	2	45	22.5	44	0	16	59	3.7	36	2
Hou 11/12	W	1/1	6	68	11.3	43	0	11	68	6.2	34	0
at Min 11/19	L	1/1	3	19	6.3	11	0	15	37	2.5	8	1
NO 11/26	W	1/1	4	54	13.5	31	0	17	74	4.4	14	0
at Ari 12/3	W	1/1	6	84	14.0	33	0	19	74	3.9	14	0
Phi 12/10	L	1/1	3	39	13.0	20	0	13	96	7.4	30	2
at Sea 12/17	W	1/1	3	28	9.3	14t	1	21	152	7.2	57t	3
at Ten 12/24	W	1/1	10	158	15.8	80t	2	22	118	5.4	34	0
SF 12/31	L					Inactive						
Totals	11-5	15/15	64	788	123	20t	6	279	1 305	47	57t	13

2017 Postseason

Receiving						Rusillig						
Game	W/L	P/S	No.	Yards	Avg.	Long	TD	Att.	Yards	Āvg.	Long	TD
Atl 1/6/18 *	L	1/1	4	10	2.5	4	0	14	101	7.2	33	0
Totals	0-1	1/1	4	10	2.5	4	0	14	101	7.2	33	0
	100 1451 1											

^{*} Denotes NFC Wild Card Game

2015 St. Louis Rams

			Rec	eiving					Rusnir	1g		
Game	W/L	P/S	No.	Yards	Avg.	Long	TD	Att.	Yards	Āvg.	Long	TD
Sea 9/13	W				Ĭ	nactive	9			_	_	
at Was 9/20	L				- 1	nactive	9					
Pit 9/27	L	1/0	1	5	5.0	5	0	6	9	1.5	4	0
at Ari 10/4	W	1/1	2	15	7.5	8	0	19	146	7.7	52	0
at GB 10/11	L	1/1	0	0	0.0	0	0	30	159	5.3	55	0
Cle 10/25	W	1/1	4	35	8.8	24	0	19	128	6.7	48	2
SF 11/1	W	1/1	3	13	4.3	15	0	20	133	6.7	71t	1
at Min 11/8	L	1/1	3	20	6.7	11	0	24	89	3.7	16	1
Chi 11/15	L	1/1	3	44	14.7	31	0	12	45	3.8	9	1
at Bal 11/22	L	1/1	0	0	0.0	0	0	25	66	2.6	7	1
at Cin 11/29	L	1/1	1	11	11.0	11	0	9	19	2.1	8	0
Ari 12/6	L	1/1	0	0	0.0	0	0	9	41	4.6	34	0
Det 12/13	W	1/1	1	7	7.0	7	0	16	140	8.8	49	2
TB 12/17	W	1/1	2	31	15.5	19	0	21	48	2.3	9	1
at Sea 12/27	W	1/1	1	7	7.0	7	0	19	85	4.5	20	1
at SF 1/3	L					nactive	9					
Totals	7-9	13/12	21	188	9.0	31	0	229	1,108	4.8	71t	10

2018 Los Angeles Rams Receiving

2016 LOS Angeles Rams												
	•		Rec				Rushii	ng				
Game	W/L	P/S	No.	Yards	Avg.	Long	TD	Att.	Yards	Āvg.	Long	TD
at Oak 9/10	W	1/1	3	39	13.0	19	1	20	108	5.4	23	0
Ari 9/16	W	1/1	3	31	10.3	15	0	19	42	2.2	11	3
LAC 9/23	W	1/1	5	51	10.2	25	0	23	105	4.6	14	1
Min 9/27	W	1/1	4	73	18.3	56	1	17	83	4.9	10	0
at Sea 10/7	W	1/1	4	36	9.0	19	0	22	77	3.5	16	3
at Den 10/14	W	1/1	2	17	8.5	13	0	28	208	7.4	29	2
at SF 10/21	W	1/1	4	23	5.8	12	1	15	63	4.2	18	2
GB 10/28	W	1/1	6	81	13.5	32	1	25	114	4.6	23	0
at NO 11/4	L	1/1	6	11	1.8	8	0	13	68	5.2	24	1
Sea 11/11	W	1/1	3	40	13.3	20	0	16	120	7.5	17	1
KC 11/19	W	1/1	3	39	13.0	19	0	12	55	4.6	24	0
at Det 12/2	W	1/1	3	33	11.0	19	0	23	132	5.7	36	2
at Chi 12/9	L	1/1	3	30	10.0	11	0	11	28	2.5	12	0
Phi 12/16	L	1/1	10	76	7.6	11	0	12	48	4.0	21	2
at Ari 12/23	W	0/0				Inactive						
SF 12/30	W	0/0				Inactive	9					
Totals	13-3	14/14	59	580	9.8	56	4	256	1.251	4.9	36	17

2018 Postseason

		Receiving					Rushing					
Game	W/L	P/S	No.	Yards	Avg.	Long	TD	Att.	Yards	Āvg.	Long	TD
Dal 1/12/19*	W	1/1	2	3	1.5	7	0	16	115	7.Ž	35t	1
at NO 1/20/19^	W	1/1	1	3	3.0	3	0	4	10	2.5	6t	1
NE 2/3/19!	L	1/1	1	-1	-1.0	-1	0	10	35	3.5	16	0
Totals	2-1	3/3	4	5	1.3	7	0	30	160	5.3	35t	2
* Denotes NFC	Divisio	nal Pla	yoff C	ame,	^ Dend	otes NF	C Ch	ampio	nship G	ame,	! Denote	es

* Denotes NFC Divisional Playoff Game, ^ Denotes NFC Championship Game, ! Denotes Super Bowl LIII

2016 Los Angeles Rams

	_			eiving			Rushing					
Game	W/L	P/S	No.	Yards		Long	TD	Att.		Avg.	Long	TD
at SF 9/12	L	1/1	1	-5	- 5.Ō	-5	0	17	47	2.8	10	0
Sea 9/18	W	1/1	1	19	19.0	19	0	19	51	2.7	11	0
at TB 9/25	W	1/1	1	-5	-5.0	-5	0	27	85	3.1	16	2
at Ari 10/2	W	1/1	5	49	9.8	33	0	17	33	1.7	5	0
Buf 10/9	L	1/1	3	36	12.0	24	0	23	72	3.1	16	1
at Det 10/16	L	1/1	4	39	9.8	13	0	14	58	4.1	15	0
NYG 10/23	L	1/1	6	35	5.8	20	0	15	57	3.8	8	0
Car 11/6	L	1/1	4	26	0.0	11	0	12	48	0.0	18	0
at NYJ 11/13	W	1/1	1	8	8.0	8	0	21	64	3.0	13	0
Mia 11/20	L	1/1	0	0	0.0	0	0	20	76	3.8	24t	1
at NO 11/27	L	1/1	4	39	9.8	31	0	13	50	3.8	13	0
at NE 12/4	L	1/1	2	9	4.5	7	0	11	38	3.5	9	0
Atl 12/11	L	1/1	3	22	7.3	12	0	16	61	3.8	9	1
at Sea 12/15	L	1/1	1	-2	-2.0	-2	0	14	38	2.7	22	0
SF 12/24	L	1/1	3	20	6.7	9	0	23	67	2.9	11	1
<u>Ari 1/1/17</u>	L	1/1	4	37	9.3	29	0	14	40	2.9	8	0
Totals	4-12	16/16	43	327	7.6	33	0	278	885	3.2	24t	6



TRANSACTIONS: Selected by the Rams in the second round (57th overall) of the 2015 NFL Draft (5/1/15). PRO: Fifth-year pro...has started all 68 career regular season games and four playoff contests in which he saw action at tackle. 2019 SEASON: at Dallas (12/15): Declared inactive...vs. Seattle (12/8): Declared inactive...at Arizona (12/1): Declared inactive... vs. Baltimore (11/25): Declared inactive...vs. Chicago (11/17): Declared inactive...at Pittsburgh (11/10): Started at right tackle and played 64 offensive snaps (83 percent)...helped_RB_Todd Gurley II average over 6.0 yards per carry...vs. Cincinnati (10/27): Started at right tackle and played all 62 offensive snaps...part of offensive line that did not allow a sack for second consecutive game and allowed QB Jared Goff to throw for 300plus yards for the third time in 2019...at Atlanta (10/20): Started at right tackle and played all 76 offensive snaps...helped protect QB Jared Goff, who was not sacked in the game and threw for 268 yards...vs. San Francisco (10/13): Started at right tackle and played all 53 offensive snaps...at Seattle (10/3): Started at right tackle and played all 72 offensive snaps...helped protect QB Jared Goff, who was not sacked in the game...vs. Tampa Bay (9/29): Started at right tackle and played all 98 offensive snaps... helped protect QB Jared Goff, who threw for a career-high 517 yards...at Cleveland (9/22): Started at right tackle and played all 66 snaps...helped L.A.'s offense total 345 yards of offense, including 269 yards passing...vs. New Orleans (9/15): Started at right tackle and played all 70 snaps...helped pave the way for Rams to rush for 115 yards and two touchdowns...at Carolina (9/8): Started at right tackle and played all 77 snaps...part of offensive line that allowed just 1.0 sack on the day...paved the way for Rams to rush for 166 yards and a pair of touchdowns. 2018 SEASON: Started all 16 regular season games and three postseason contests at right tackle, including Super Bowl LIII... was a part of an offensive line that helped the Rams compile the second-most scrimmage yards in the NFL and the second-most single season scrimmage yards in franchise history (6,961)...at Oakland (9/10): Started at right tackle...helped pave the way for RB Todd Gurley II to rush for 108 yards...vs. Chargers (9/23): Started at right tackle...part of an offensive unit that totaled 521 yards...played all 77 offensive snaps...**vs. Minnesota (9/27):** Started at right tackle...part of a unit that posted 556 total yards... protected QB Jared Goff on his way to a career performance with 465 passing yards, five touchdowns and a perfect 158.3 passer rating...at Denver (10/14): Started at right tackle...played all 74 offensive snaps...part of an offensive line that helped RB Todd Gurley II rush for two touchdowns and a career-high 208 yards... at San Francisco (10/21): Started at right tackle...helped pave the way for RB Todd Gurley II to notch his third three-touchdown performance in the first seven games of the season...became only the 24th offensive lineman in franchise history to reach 50 starts with the team...at New Orleans (11/4): Started at right tackle... part of an offensive unit that posted 483 yards of offense and did not allow a sack of QB Jared Goff...vs. Seattle (11/11): Started at right tackle...helped block for RB Todd Gurley II to rush for 120 yards and 7.5 yards per carry...played all 65 offensive snaps...vs. Kansas City (11/19): Started at right tackle...part of an offensive unit that totaled 455 yards...recorded one miscellaneous tackle... played all 80 offensive snaps...at Detroit (12/2): Started at right

tackle...helped pave the way for RB Todd Gurley II to total 165 yards and two rushing touchdowns on 26 touches...played all 69 offensive snaps...at Arizona (12/23): Started at right tackle... part of an offensive unit that rushed for 269 yards...played all 68 offensive snaps...vs. San Francisco (12/30): Started at right tackle...helped provide QB Jared Goff the time to throw for four touchdowns...played all 73 offensive snaps...Divisional Round vs. Dallas (1/12/19): Started at right tackle...played all 79 offensive snaps...helped block for RBs Todd Gurley II and C.J. Anderson to become the first pair of rushers to record 100 rushing yards in a single postseason game in franchise history... Championship Round at New Orleans (1/20/19): Started at right tackle...played all 69 offensive snaps...Super Bowl LIII (2/3/19): Started at right tackle...played all 65 offensive snaps.

allowed QB Jared Goff to post the fourth-highest passer rating (100.5) in a single season in franchise history...at Jacksonville (10/15): Started at right tackle...was part of an offensive unit that allowed RB Todd Gurley II to rush for his third 100-plus yard game of the season...vs. Houston (11/12): Started at right tackle...was a part of an offensive unit that gained 443 total net yards...vs. New Orleans (11/26): Started at right tackle...was apart of an offensive unit that allowed QB Jared Goff to throw for 354 yards, the second-highest single game output of his career...at Arizona (12/3): Started at right tackle...was part of an offensive unit that allowed QB Jared Goff to throw for 220 yards and eclipse the 3,000 yard mark this season...vs. Philadelphia (12/10): Started at right tackle...was part of an offensive unit that allowed RB Todd Gurley to eclipse the 1,000 yard rushing mark...at Seattle (12/17): Started at right tackle...was part of an offensive line that helped the offense rush for a season-high 244 yards and three rushing touchdowns...at Tennessee (12/24): Started at right tackle...was part of an offensive line that helped RB Todd Gurley II record a career high 158 receiving yards and two touchdowns...Wild Card vs. Atlanta (1/6/18): Started at right tackle...was a part of an offensive unit that allowed RB Todd Gurley II to post his seventh 100-plus yard game of the season.

2016 SEASON: Started 15 games at right tackle...at Tampa Bay (9/25): Started at right tackle, and contributed to two rushing touchdowns...at Detroit (10/16): Started at right tackle... helped block for the offense to put up three touchdowns... at New Orleans (11/27): Started at right tackle...allowed time for QB Jared Goff to throw three first half touchdowns.

2015 SEASON: Started 13 games, missed three due to injury.... earned PFWA All-Rookie honors...vs. Seattle (9/13): Started at right tackle in his NFL debut...helped block for the offense to produce 297 receiving yards...at Arizona (10/4): Helped block for QB Nick Foles to throw three touchdowns...vs. Cleveland (10/25): Helped block for RB Todd Gurley II to rush for 120-plus yards for the third consecutive week...vs. San Francisco (11/1): Part of an offensive line that did not allow a sack on QB Nick Foles...vs. Detroit (12/13): Opened up running lanes for RB Todd Gurley II to rush for 140 yards and two touchdowns...vs. Tampa Bay (12/17): Helped block for 319 net yards and three touchdowns.

COLLEGE: Played four years at Wisconsin...earned first-team

All-America (AFCA), second-team All-America (FWAA, Sporting News, USA Today), first team All-Big Ten (consensus), and Big Ten Sportsmanship Award following 2014 senior season...matched school record with 54 career games played...started 42 games in his career, including 41 straight at right tackle over his final three seasons...anchored an offensive line that led the way for two of the three best single season rushing performances in school history at 283.8 yards per game in 2013 and a school-record 320.1 yards per game in 2014...Badgers also set a school record for total offense at 480.8 yards per game in 2013...blocked for three 1,000-yard rushers in Montee Ball, Melvin Gordon and James White, three of the top five rushers in school history...Badgers went 39-16 in his career, matching the second-highest win total by a UW senior class...earned Second-team All-Big Ten (coaches), All-Big Ten honorable mention (media) in 2013...redshirted in 2010.

PERSONAL: Name pronounced "HAY-vin-stine"...ranked by ESPN/Scouts Inc. as the No. 33 offensive tackle in the country, by Scout as No. 42 and by Rivals as No. 43...top offensive tackle in Maryland (ESPN/Scouts Inc.) and ranked as 17th-best player in Maryland by Rivals...as a senior, named first-team

all-state and all-area...served as team captain as a senior... as a junior, named first-team all-state, all-metro and all-area... as a sophomore, named second-team all area...won letters in football and basketball...named to honor roll all four years and was member of National Honor Society as a senior.

Havenstein's Career Games/Starts:

Year	Teams	GP/GS
2019	Los Angeles Rams	9/9
2018	Los Angeles Rams	16/16
	Postseason	3/3
2017	Los Angeles Rams	15/15
	Postseason	1/1
2016	Los Angeles Rams	15/15
<u>2015</u>	St. Louis Rams	13/13
Totals		68/68
	Postseason	4/4



TRANSACTIONS: Signed a two-year contract extension with the Rams (9/11/17)...re-signed with the Rams (12/5/14)...signed with the Rams as an undrafted rookie free agent (4/30/12).

> PRO: Eighth-year pro earned All-Pro honors in six-consecutive seasons (2013-18)... earned four Pro Bowl honors in 2014, 2016,

> 2017 and 2018...tallied the most punts in Rams franchise history with 598 career

> punts...set an NFL record in 2016 with



the most punts downed inside the 20-yard line (50)...in 2014, finished second in the league with 33 punts downed inside the 20...earned his first Pro Bowl appearance for his 2013 performance...became the first Rams punter since 1985 (Dale Hatcher) to Hekker earned All-Pro be named to the Pro Bowl...recorded the honors in 2013 (1st team), be named to the Pro Bowl...recorded the 2014 (2nd team), 2015 highest single-season net average (44.2) (1st team), 2016 (1st in NFL history...converted one career field team), 2017 (1st team) goal and PAT attempt (9/16/18).

and 2018 (2nd team) 2019 SEASON: Enters eighth professional season with the Rams...at Dallas (12/15): Punted five times for 279 yards and a 51.8-yard net average...had four punts downed inside the 20-yard line...longest punt of 69 yards...completed one pass for 5 yards to WR Mike Thomas on a fake punt, the 13th completion of his career...vs. Seattle (12/8): Punted three times for 152 yards and a 49.7-yard net average...long punt of 55 yards...at Arizona (12/1): Punted four times for 165 yards and a 40.0-yard net average...had one punt downed inside the 20...vs. Baltimore (11/25): Punted four times for 200 yards and a 38.8-yard net average...longest punt of 55 yards...vs. Chicago (11/17): Punted six times for 329 yards and a 44.8-yard net average...recorded second-longest punt of the season, a 67-yard boot...had one punt downed inside the 20...at Pittsburgh (11/10): Punted eight times for 379 yards and a 42.3-yard net average...had two punts downed inside the 20...vs. Cincinnati (10/27): Punted five times for 222 yards...averaged 44.4 yards per kick...had three punts downed inside the 20-yard line...at Atlanta (10/20): Had three punts for 95 yards...one punt downed inside the 20...converted on L.A.s first fake punt of the season, completing a pass to S Nick Scott for a 23-yard completion...vs. San Francisco (10/13): Had five punts for 269 yards and a 46.2-yard net average...at Seattle (10/3): Had three punts for 153 yards and a 51.0-yard net average...surpassed the 26,000-career total yardage plateau...vs. Tampa Bay (9/29): Had one punt for 41 yards that was downed inside the 20...at Cleveland (9/22): Punted twice for a total of 79 yards and a 39.5-yard net average...pinned Cleveland inside its own 20 once...vs. New Orleans (9/15): Punted four times for 199 yards and a 41.3-yard net average...had a long of 66 yards...at Carolina (9/8): Punted three times for 138 yards...posted a gross average of 46.0 yards per attempt including a long of 68 yards... added one tackle on a punt return.

2018 SEASON: Punted 43 times for 1,992 yards with a 46.3-yard average...tallied two touchbacks and placed 21 punts inside the 20-yard line...finished fourth in the NFL in punts pinned inside 20 percentage (48.84) despite a career-low 43 punt attempts...named an Associated Press Second Team All-Pro selection...at Oakland (9/10): Punted two times for 117 yards...a 58.5 average and 53.5



net average...placed both punts inside the 20-yard line...his longest punt was 62 yards...vs. Arizona (9/16): Punted two times for 102 yards...a 51.0 average and 41.0 net average...placed one punt inside the 20-yard line...longest punt was 60 yards...converted a 20-yard field goal and one PAT attempt in place of injured K Greg Zuerlein...both career firsts...vs. Minnesota (9/27): Played in his 100th career game...punted two times for 71 yards...a 35.5 net average...at Denver (10/14): Punted three times for 120 yards...a 40.0 net average...placed all three punts inside the 20-yard line... longest punt was 52 yards...vs. Green Bay (10/28): Punted a season-high seven times for 316 yards...a 45.1 average and a 43.3 net average...pinned three punts inside the 20-yard line including a game-high 52-yarder at the Green Bay 1-yard line to set up a Rams safety on the following play...connected with CB Sam Shields on a 12-yard completion in punt formation to convert on fourth-and-three in the second quarter...has at least one pass completion in six of his first seven professional seasons including the last five consecutive seasons...vs. Seattle (11/11): Punted two times for 89 yards...a 44.5 average and 40.0 net average....his longest punt was 55 yards...pinned one punt inside the 20-yard line...vs. Kansas City (11/19): Punted four times for 222 yards...a 55.0 average and 50.0 net average...recorded his longest punt of the season with a 68-yarder late in the fourth quarter...pinned three punts inside the 20-yard line...at Chicago (12/9): Punted three times for 146 yards...a 48.7 average and 41.3 net average...pinned one punt inside the 20-yard line...his longest punt was 62 yards...became the first punter in franchise history to record at least 25,000 yards punting...completed a sevenyard pass to TE Gerald Everett in punt formation to successfully convert on fourth-and-seven in the second quarter...added one special teams tackle...Divisional Round vs. Dallas (1/12/19): Punted one time for 29 yards...a 29.0 gross and net average... Championship Round at New Orleans (1/20/19): Punted four times for 183 yards...a 45.8 gross and net average...pinned one punt inside the 20-yard line...his longest punt was 50 yards... passed Bob Waterfield (five) for third-most punts pinned inside the 20-yard line in the franchise's postseason history...connected with CB Sam Shields on a 12-yard pass in punt formation to convert a fourth-and-five for his first career postseason pass attempt and completion...Super Bowl LIII (2/3/19): Punted nine times for 417 yards...a 46.3 average and a 46.1 net average...pinned five punts inside the 20-yard line...tied Bob Waterfield (nine) for the secondmost punts in a postseason game in franchise history...passed John Baker (six) for the second-most punts pinned inside the

20-yard line in Rams postseason history... his longest punt was 65 yards which set a new Super Bowl 3. Dustin Colquitt/Chiefs:

Most Punts Downed Inside 20-Yard Line in NFL History (Single-Season) 1. Johnny Hekker/Rams: 50 (2016) 2. Dave Zastudil/Cardinals: 46 (2012)

record.

2017 SEASON: Punted 65 times for 3,113 yards a 47.9-yard average...tallied four touchbacks and placed 30 punts inside the 20-yard line...vs. Washington (9/17): Punted four times for 182 yards for a 45.5-yard average and 42.3-yard net average...placed one punt inside the 20-yard line... completed a pass to rookie WR Josh Reynolds for 28 yards on fourth down...at Jacksonville (10/15): Punted seven times for 322 yards...a 46.0-yard average and 43.1-yard net average...placed four punts inside the 20-yard line and had a long of 67 yards...vs. Arizona (10/22): Punted two times for 119 yards...a 59.5 average and 55.0 net average... had a long of 65 yards...placed two punts inside the 20-yard line... vs. Houston (11/12): Punted four times for 205 yards...a 51.3yard average and 42-yard net average...completed a pass to WR Pharoh Cooper for six yards on fourth down...vs. Philadelphia (12/10): Punted five times for 282 yards...a 56.4 average and 50.2 net average...placed three punts inside the 20 yard line...had a long of 64 yards...vs. San Francisco (12/31): Punted seven times for 341 yards...a 48.7 average and 44.1 net average...placed two punts inside the 20-yard line...Wild Card vs. Atlanta (1/6/18): Punted five times for 218 yards for a 43.6-yard average and 42.8yard net average...had a long of 66 yards, a new postseason franchise record.

2016 SEASON: Set new career-highs in punt yardage (4,680) punts inside the 20-yard line (51), net yardage (4,508), and net punt average (46.0), all leading the NFL...booted a career-long 78-yard punt, which tied for the longest punt of the season... allowed only one touchback the entire year...voted team captain by peers...at San Francisco (9/13): Tallied 431 yards on 10 punts, while averaging 43.1 yards a punt...netted a punt total of 42.0 per kick, downing four of them inside the 20-yard line...vs. Seattle (9/18): Totaled 237 yards on six punts, all downed inside the opponent's 20-yard line, for a 39.5-yard average and net average...at Tampa Bay (9/25): Punted five times for 256 yards, averaging 51.2 yards per punt...his longest was a 64-yard boot... at Arizona (10/2): Recorded six punts without any touchbacks, continuing his streak of zero touchbacks this season...Hekker leads the NFL in most punts inside the 20-yard line, with 15...vs. **Buffalo (10/9):** Punted two times for 109 yards, averaging 54.5 yards a punt, and had a net average of 55.5 yards...still has not allowed a touchback this season...vs. New York Giants (10/23): Booted seven punts (six inside the 20-yard line) for 320 yards, averaging 45.7 per kick...has 40 consecutive punts without a touchback, the longest current streak in the NFL...vs. Carolina (11/6): Recorded a then career-long punt of 75 yards which was the third-longest punt in the NFL this season...punted five times for 243 yards for an average of 48.6-yards per kick...tallied his first touchback of the season and placed two punts inside the 20-yard line...at New York Jets (11/13): Punted seven times for 362 yards, averaged 51.7 yards a kick...recorded the fourth longest punt in franchise history with a career-long 78-yard punt...the third longest punt in franchise history is 80 yards, which is shared by P Donnie Jones and Parker Hall...vs. Miami (11/20): Booted eight punts (five inside the 20-yard line) for 364 yards...averaged 45.5 yards a kick...only allowed one return for one yard...placed five punts inside the 20-yard line...at New England (12/4): Booted eight punts (five inside the 20-yard line), averaging 53.8 yards a kick...recorded a net average of 52.9 yards...his longest came on a 76 yard kick...vs. Atlanta (12/11): Booted seven punts for 340 yards, averaging 48.6 yards a kick...placed six punts inside the 20-yard line giving him 46 for the year, tying Dave Zastudil (2012) for the NFL record...at Seattle (12/15): Punted four times for 216 yards, with a 54-yard average and a 50-yard net average... registered a long 66-yard punt...vs. San Francisco (12/26): Punted eight times for 368 yards, averaging 46 yards a kick...set the NFL single-season record for most punts downed inside the 20-yard line (50)...vs. Arizona (1/1): Booted seven punts for 337 yards, giving him a new career-high in single season punts (98).... averaged 48.1 yards a kick and a net average of 44.4 yards... kicked his third punt of the season over 70 yards (73).

2015 SEASON: Punted 96 times for 4,601 yards a 47.9-yard average...tallied six touchbacks and placed a career-high 41 punts inside the 20-yard line...led the NFL rankings in net punting average (43.7) and punts downs inside the opponents' 20-yard line...at **Washington (9/20):** Punted eight times for 381 yards, a 47.6-yard average and 46.1-yard net...tallied a long of 53 yards and placed four punts inside the 20-yard line...at **Arizona (10/4):** Punted seven times for 348 yards, a 49.7-yard average and 45.1-yard net....had a long punt of 57 yards...at **Green Bay**

(10/11): Completed a 20-yard pass to S Cody Davis on a fake punt conversion...marked his second-longest pass completion of his career...punted four times for 181 yards...placed one punt inside the 20-yard line and had a long of 51 yards...vs. Cleveland (10/25): Punted five times for 244 yards for a 48.0-yard average and 48.0-yard net...placed three punts inside the 20-yard line and had a long of 56 yards...vs. San Francisco (11/1): Tallied a long punt of 60 yards, his longest of the season...finished with eight punts for 436 yards, a 54.5-yard average and 49.8-yard net, and placed three punts inside the 20-yard line...vs. Chicago (11/15): Punted six times for 296 yards, a 49.3-yard average, 47.8-yard net and placed three punts inside the 20-yard line...tallied a long punt of 60 yards...vs. Arizona (12/6): Punted eight times for 436 yards, a 54.5-yard average and 48.3-yard net average...placed five punts inside the 20-yard line and had a long of 68 yards...also handled kickoff duties in addition to punting and tallied two kickoffs...vs. Detroit (12/13): Punted six times for 284 yards for a 47.3-yard average and 45.5-yard net average...placed four punts inside the 20-yard line and had a long of 61 yards...vs. Tampa Bay (12/17): Punted five times for 220 yards, a 44-yard average and 44-yard net average...placed three punts inside the 20-yard line.

2014 SEASON: Finished the season with a 46.5-yard gross average for eighth in the league and registered the fourth best single-season total in Rams history...vs. Seattle (10/19): Connected with RB Benny Cunningham on an 18-yard pass in punt formation to convert a fourth-and-3 on the St. Louis 18-yard line with 2:55 left to play...marked his fifth career pass, first of the season...punted three times for 153 yards, a 44.7-yard average... at Kansas City (10/26): Punted six times for 324 yards, a 54.0-yard average...tallied a long of 60 yards...at Arizona (11/9): Punted seven times for 305 yards, a 43.6-yard average...at San Diego (11/23): Connected with WR Stedman Bailey on an 19-yard pass in punt formation to convert a fourth-and-4...marked his sixth career pass, second of the season...punted four times for 178 yards, a 44.5-yard average...tallied a long of 57 yards... vs. Oakland (11/30): Punted six times for 275 yards, a 45.8-yard average...tallied a long of 60 yards...at Washington (12/7): Connected with TE Cory Harkey for a two-point conversion... punted four times for 174 yards, a 43.5-yard average...tallied a long of 61 yards.

2013 SEASON: Earned Pro Bowl and First-Team All-Pro honors after recording the highest single-season net average (44.2) in NFL history...finished with a 46.3-yard gross average for 10th in the league and was the fourth best single-season total in Rams history...opponents averaged just 2.6 yards per return, the best total in the NFL in 2013...also added two special teams tackles... vs. Arizona (9/8): Punted three times for 147 yards...placed one inside the 20-yard line and had one touchback...only one punt was returned and it went for a 1-yard gain...vs. San Francisco (9/26): Notched a career-high 11 punts for 490 yards...averaged 44.5 yards per punt and registered a long of 60 yards...placed six punts inside the 20-yard line and one touchback...vs. Jacksonville (10/6): Punted seven times for 286 yards, a 40.9-yard average and 40.1-yard net...placed two punts inside the 20-yard line and tallied a long of 56 yards...at Houston (10/13): Punted three times for 135 yards...placed one punt inside the 20-yard line...at Carolina (10/20): Punted four times for 159 yards...vs. Tennessee (11/3): Punted five times for 242 yards for a 48.4-yard average and 46.8yard net average...he placed one punt inside the 20-yard line and had a long of 57 yards...at Indianapolis (11/10): Punted five times for 242 yards, including a long of 61 yards...averaged 48.4 yards per punt, a 43.4 net average...vs. Chicago (11/24): Punted two times for 97 yards...his 43.7 net average leads the NFL...at San Francisco (12/1): Punted five times for 244 yards, including a long of 54 yards...registered an average of 48.8 yards, a 47.8 yard net...continues to lead the NFL in net average (44.0)... at Arizona (12/8): Punted five times for 257 yards, a 51.4 yard average and 42.8-yard net average...tallied two touchbacks and a long of 64 yards...vs. New Orleans (12/15): Punted four times for 167 yards, a 41.8-yard average and 41.8-yard net average... registered a long of 52 yards and placed two punts inside the 20-yard line...continues to lead the NFL in net punting average (43.8)...added one special teams tackle...at Seattle (12/29): Punted seven times for 337 yards, a 48.1 average and 48.4 yard net average...vs. Tampa Bay (12/22): Punted two times for 88 yards for a 44-yard average and 44-yard net average.

2012 SEASON: Finished his first NFL campaign with a 45.8-yard gross average and a net average of 39.9 yards per attempt... both of those numbers are the fourth best for a season in Rams

history...at Detroit (9/9): Punted five times for 241 yards, a 48.2yard average and 37.6-yard net...placed one punt inside the 20-yard line and recorded a long of 57 yards...vs. Washington (9/16): Punted three times for 163 yards, a 54.3-yard average and 48.7-yard net, placed one inside the 20-yard line and had a long of 66 yards...at Chicago (9/23): Punted six times for 279 yards, a 46.5-yard average and a long of 56 yards...ranked third in the NFC in punting average with a 48.8 average in three games...vs. Seattle (9/30): Threw a two-yard touchdown pass to WR Danny Amendola on a fake field goal play...no Rams punter has thrown a touchdown pass since the merger...punted four times for 156 yards, a 39-yard average and 38.8-yard net...placed one inside the 20...vs. Arizona (10/4): Punted a season-high seven times for 398 yards, including a season-long of 68 yards...averaged 56.9 yards per punt, setting a franchise single-game record... placed three punts inside the 20-yard line...also made one special teams tackle...at Miami (10/14): Punted three times for 135 yards with a long of 56 yards...averaged 45 yards per punt with a 38.3 net...placed two inside the 20-yard line...at San Francisco (11/11): Threw a 21-yard completion to S Rodney McLeod on fourth-and-four from the St. Louis 10-yard line with :49 left in the half on a fake punt...marked his second pass completion this season and McCleod's first career reception...on a second fake punt, completed a 19-yard pass to TE Lance Kendricks...the play pushed his passing totals to two-for-two for 40 yards on the day, and also marks his third completion this season... punted four times for 147 yards for a 36.8-yard average, 31-yard net and placed one inside the 20-yard line...vs. New York Jets (11/18): Punted five times for 251 yards, a 50.2-yard average, 44.4-yard net...placed one inside the 20-yard line and had a long of 57 yards...at Arizona (11/25): Punted six times for 260 yards, a 43.3yard average and 33.5-yard net...tallied a long of 48 yards and placed one inside the 20-yard line...vs. San Francisco (12/2): Punted a season-high nine times for 388 yards for a 43.1-yard average and 42.4-yard net...tallied a long of 63 yards and placed three punts inside the 20-yard line...at Buffalo (12/9): Punted eight times for 302 yards, a 37.8-yard average and 32.3-yard net... placed two punts inside the 20-yard line and tallied a long of 50 yards...at Tampa Bay (12/23): Punted seven times for 335 yards, a 47.9-yard average and 46.9-yard net. Hekker placed two punts inside the 20-yard line and tallied a long of 57 yards...at Seattle (12/30): Punted five times for 243 yards and finished with a net average of 40.2 yards and a gross average of 48.6 yards.

COLLEGE: Four-year starter, finished his career as one of Oregon State's most prolific punters in history...the third-best

career punt yardage average at OSU at 41.3 yards per punt... set the single-game school record with a 52.5-yard average (6-315) at Utah in 2011...earned College Football Performance Award Punter of the Week...semi-finalist for the Ray Guy Award in 2009...52 career punts of 50+ yards, including 17 as a senior in 2011 when he had six different games with at least one punt of 60+ yards...earned Pac-12 Conference honorable mention...87 career punts downed inside the 20-yard line ...named the Sun Bowl Special Teams MVP in 2008 after averaging 45 yards on 10 punts...also the holder on placekicks for three years...two-time Pac-10 All-Academic selection.

PERSONAL: Has a degree in general science...serves as the Rams' Ambassador for "Fuel Up To Play 60," the joint NFL-National Dairy Council Health and Wellness program for students...served as the state ambassador for Special Olympics in Illinois and Missouri...also on the board for Team Activities for Special Kids (TASK), a year-round instructional sports program that provides athletic and social opportunities to kids with special needs...serves as a Waterboys Ambassador, which supports providing clean, accessible drinking water to rural communities in East Africa...married to Makayla, they have one son, Jett.

JOHNNY HEKKER NFL STATISTICS



	REGULAR SEASON													
			Punting			Opp	Ret.	Net						
Year	Team	Games	No.	Yards	Avg.	Ret.	Yards	Yards	TB	120	Long	Block		
2012	St. Louis Rams	16	82	3,756	45.8	41	402	3,274	4	22	68	0		
2013	St. Louis Rams	16	78	3,609	46.3	30	79	3,450	4	19	64	0		
2014	St. Louis Rams	16	80	3,721	46.5	28	192	3,429	5	33	61	1		
2015	St. Louis Rams	16	96	4,601	47.9	40	289	4,192	6	41	68	0		
2016	Los Angeles Rams	16	98	4,680	47.8	35	152	4,508	1	51	78	0		
2017	Los Angeles Rams	16	65	3,113	47.9	25	152	2,881	4	30	70	0		
2018	Los Angeles Rams	16	43	1,992	46.3	12	104	1,848	2	21	68	0		
<u>2019</u>	Los Angeles Rams	14	56	2,706	48.3	22	190	2,516	4	16	69	<u> </u>		
Totals		126	598	28,178	47.1	233	1,566	26,612	30	232	78	2		
					Passing									
Year	Team	Att.	Comp.	Pct.	Yards	Yards/Att.	TD	Int.	Long	Sack-Yards	s F	Rating		
2012	St. Louis Rams	3	3	100.0	42	14.0	1	0	21	0-0		158.3		
2013	St. Louis Rams	1	0	0.0	0	0.0	0	0	0	0-0		39.6		
2010	Ot. Louis Dame		ŏ	400.0	07	40.5	0	0	40	0 0		440.0		

FdSSIIIY													
Year	Team	Att.	Comp.	Pct.	Yards	Yards/Att.	TD	Int.	Long	Sack-Yards	Rating		
2012	St. Louis Rams	3	3	100.0	42	14.0	1	0	21	0-0	158.3		
2013	St. Louis Rams	1	0	0.0	0	0.0	0	0	0	0-0	39.6		
2014	St. Louis Rams	2	2	100.0	37	18.5	0	0	19	0-0	118.8		
2015	St. Louis Rams	4	1	25.0	20	5.0	0	0	20	0-0	47.9		
2016	Los Angeles Rams	2	1	50.0	4	2.0	0	0	4	0-0	56.3		
2017	Los Angeles Rams	3	2	66.7	34	11.3	0	0	28	0-0	104.9		
2018	Los Angeles Rams	4	2	50.0	19	4.8	0	0	12	0-0	63.5		
2019	Los Angeles Rams	3	2	66.6	28	9.3	0	11	23	0-0	56.9		
Totals	•	22	13	59.1	184	8.4	1	1	28	0-0	82.4		

POSTSEASON													
			Punting			Opp	Ret.	Net					
Year	Team	Games	No.	Yards	Avg.	Ret.	Yards	Yards	TB	120	Long Bloc	ck	
2017	Los Angeles Rams	1	5	218	43.6	1	4	214	0	5	66	0	
<u>2018</u>	Los Angeles Rams	3	14	629	44.9	2	2	627	0	6	65	0	
Totals	<u> </u>	4	19	847	44.6	3	6	841	0	11	66	0	

				ı	Passing						
Year	Team	Att.	Comp.	Pct.	Yards	Yards/Att.	TD	Int.	Long	Sack-Yards	Rating
2018	Los Angeles Rams	1	1 .	100.0	12	12.0	0	0	12	0-0	<u> 116.7</u>
Totals	· ·	1	1	100.0	12	12.0	0	0	12	0-0	116.7

Additional Career Statistics: Threw one touchdown pass to WR Danny Amendola vs. Seattle (9/30/12), Connected with TE Cory Harkey for a two-point conversion...connected with RB Benny Cunningham on an 18-yard pass in punt formation to convert a fourth-and-3 on the St. Louis 18-yard line (10/19/14)...connected with WR Stedman Bailey on an 19-yard pass in punt formation to convert a fourth-and-4 (11/23/14)... connected with S Cody Davis for 20-yard reception to convert a fourth-and-2 at Green Bay (10/11/15)...connected with RB Chase Reynolds for a four-yard reception to convert a fourth-and-one vs. Arizona (1/1/17)...converted a 20-yard field goal and one PAT attempt vs. Arizona (9/16/18)... connected with CB Sam Shields on a 12-yard pass in punt formation to covert a fourth-and-3 (10/28/18)...recorded one rushing attempt for three yards on a fake field goal attempt at New Orleans (11/4/18)...connected with TE Gerald Everett on a 7-yard pass in punt formation to convert a fourth-and-7 at Chicago (12/9/18)...connected with CB Sam Shields on a 12-yard pass in punt formation to convert a fourth-and-3 at Chicago (12/9/18)...connected with CB Sam Shields on a 12-yard pass in punt formation to convert a fourth-and-3 at Chicago (12/9/18)...connected with CB Sam Shields on a 12-yard pass in punt formation to convert a fourth-and-3 at Atlanta (10/20/19)...completed a pass on a fake punt to WR Mike Thomas for a 5-yard completion on fourth-and-4 at Dallas (12/15/19)

Special Teams Tackles: 2012 (1), 2013 (1), 2015 (1), 2017 (1), 2018 (1), 2019 (1)

Regular Season Single Game Highs:

Punts – 11, vs. San Francisco (9/26/13) Long – 78, at New York Jets (11/13/16) Yards – 490, vs. San Francisco (9/26/13)

Postseason Single Game Highs:

Punts – 9, vs. New England (2/3/19, Super Bowl LIII) Long – 66, vs. Atlanta (1/6/18, NFC Wild Card) Yards – 417, vs. New England (2/3/19, Super Bowl LIII)

JOHNNY HEKKER GAME-BY-GAME



2019 Los Angeles Rams	Opp Opp Net Net	2018 Los Angeles Rams Opp Opp Net Net
Game W/L No Yds at Car 9/8 W 3 144 NO 9/15 W 4 199 at Cle 9/22 W 2 79 TB 9/29 L 1 41 at Sea 10/3 L 3 153 SF 10/13 L 5 269 at Atl 10/20 W 3 95 Cin 10/27 W 5 222 at Pit 11/10 L 8 379 Chi 11/17 W 6 329 Bal 11/25 L 4 200 at Ari 12/1 W 4 165 Sea 12/8 W 3 152 at Dal 12/15 L 5 279 at SF 12/21 Ari 12/29 7 7 Totals 8-6 56 2,706	Opp Avg Copp Ret Vds Vds Avg TB I20 Lg Blk 48.0 2 30 114 28.5 0 0 71 1 49.8 3 34 165 41.3 0 0 66 0 39.5 0 0 79 39.5 0 1 41 0 41.0 0 0 41 41.0 0 1 41 0 53.8 3 38 231 46.2 0 1 61 0 31.7 1 -6 101 33.7 0 1 43 0 44.4 1 0 222 44.4 0 3 56 0 54.8 0 0 329 41.8 3 1 67 0 50.0 3 45 155 38.8 0 0 55 0 41.3	Game W/L No Yds Avg Ret Yds Vds Avg Ret Yds Vds Avg TB I20 Lg Blk at Oak 9/10 W 2 117 58.5 1 10 107 53.3 0 2 62 0 Ari 9/16 W 2 102 51.0 0 0 82 41.0 1 1 60 0 Min 9/27 W 2 71 35.5 0 0 71 35.5 0 0 38.0 0 0 39 0 at Sea 10/7 W 1 38 38.0 1 -3 41 41.0 0 1 38 0 at Den10/14 W 3 120 40.0 0 0 120 40.0 0 35.2 0 GB 10/28 W 7 316 45.1 1 13 303 43.3
		2018 Postseason Opp Opp Net Net
2017 Los Angeles Rams Game W/L No Yds Ind 9/10 W 5 218 Was 9/17 L 4 182 at SF 9/21 W 2 113	Opp Opp Net Net Avg Ret Yds Yds Avg TB I20 Lg Blk 43.6 3 0 218 43.6 0 5 47 0 45.5 2 13 169 42.3 0 1 55 0	Game W/L No Yds Avg Rèf Yds Yds Avg TB L20 Lg Blk Dal 1/12/19 * W 1 29 29.0 0 0 29 29.0 0 0 29 0 0 29 0 0 29 0 0 29 0 0 0 29 20 0 0 1 33 45.8 0 1 50 0 0 0 2 2 415 46.1 0 5 65 0 0 0 1 43 45.8 0 0 1 43 45.8 0 0 5 65 0 0 0 0 2 2 44.5 0 6 65 0 0 7 45.8 0 6 65 0 0 4 45.8 0 6 65 0 0 8 0 6 65<
at Dal 10/1 W 2 108 Sea 10/8 L 3 136 at Jax 10/15 W 7 322 Ari 10/22 W 2 119 at NYG 11/5 W 2 75 Hou 11/12 W 4 205 at Min 11/19 L 6 254	56.5 2 9 104 52.0 0 0 64 0 54.0 1 0 108 54.0 0 2 62 0 45.3 1 10 126 42.0 0 0 62 0 46.0 1 0 302 43.1 1 4 67 0 59.5 1 9 110 55.0 0 2 65 0 37.5 0 0 75 37.5 0 1 38 0 51.3 1 17 168 42.0 1 0 55 0 42.3 1 9 245 40.8 0 4 56 0	2016 Los Angeles Rams Opp Opp Net Vds Avg TB I20 Lg Blk Game W/L No Yds Avg Ret Avg Tds Yds Avg Vds Avg Vds Avg TB I20 Lg Blk at SF 9/12 L 10 431 43.1 2 11 420 42.0 0 4 54 0 Sea 9/18 W 6 237 39.5 0 0 237 39.5 0 6 52 0 at Ari 10/2 W 6 277 46.2 3 23 254 42.3 0 3 55 0 Buf 10/9 L 2 109 54.5 2 -2 211 55.5 0 1 57 0
NO 11/26 W 3 138 at Ari 12/3 W 4 207 Phi 12/10 L 5 282 at Sea 12/17 W 5 213 at Ten 12/24 W 4 200 SF 12/31 L 7 341 Totals 11-5 65 3,113	46.0 0 0 138 46.0 0 3 50 0 51.8 2 12 195 48.8 0 0 70 0 56.4 3 11 251 50.2 1 3 64 0 42.6 2 18 195 39.0 0 2 49 0 50.0 2 12 168 42.0 1 1 57 0 48.7 3 32 309 309 0 2 58 0 47.9 25 152 2,881 44.3 4 30 70 0	Buf 10/9 L 2 109 54.5 2 -2 111 55.5 0 1 57 0 at Det 10/16 L 2 94 47.0 1 4 90 45.0 0 0 54 0 NYG 10/23 L 7 320 45.7 4 11 309 44.1 0 6 58 0 Car 11/6 L 5 243 48.6 0 0 223 44.6 1 2 75 0 at NYJ 11/13 W 7 362 51.7 4 10 352 50.3 0 4 78 0 Mia 11/20 L 8 364 45.5 1 1 363 45.4 0 5 61 0 at NO 11/27 L 6 294 49.0 2 8 286 47.7 0 2 68 0 4 NE 12/4 L 8 430 53.8 6 7 423 52.9 0 5 76 0
2017 Postseason Game W/L No Yds	Opp Opp Net Net Avg Ret Yds Yds Avg TB I20 Lg Blk	Atl 12/11 L 7 340 48.6 0 0 340 48.6 0 6 57 0 at Sea 12/15 L 4 216 54.0 2 16 200 50.0 0 0 66 0
Att 1/6/18 * L 5 218 Totals 0-1 5 218 * Denotes NFC Wild Card Game	43.6 1 4 214 42.8 0 5 66 0 43.6 1 4 214 42.8 0 5 66 0	SF 12/24 L 8 368 46.0 2 9 359 44.9 0 4 53 0 <u>Ari 1/1/17 L 7 336 48.1 4 26 311 44.4 0 1 73 0</u> <u>Totals 4-12 98 4,680 47.8 35 152 4,508 46.0 1 51 78 0</u>
2015 St. Louis Rams		2014 St. Louis Rams
Game W/L No Yds Sea 9/13 W 3 142 at Was 9/20 L 8 381 Pit 9/27 L 4 170 at Ari 10/4 W 7 348 at GB 10/11 L 4 181 Cle 10/25 W 5 244 SF 11/1 W 8 436 at Min 11/8 L 8 372 Chi 11/15 L 6 296 at Bal 11/22 L 8 367 at Cin 11/29 L 5 225 Ari 12/6 L 8 436 Det 12/13 W 6 284 TB 12/17 W 5 220 at Sea 12/27 W 6 240 at SF 1/3 L 5 259 Totals 7-9 96 4,601	Avg Ret Yds Vdt Avg TB L20 Lg Blk 47.3 2 63 79 26.3 0 0 55 0 47.6 5 12 381 46.1 0 4 52 0 42.5 0 0 150 37.5 1 2 50 0 49.7 5 32 316 45.1 0 2 57 0 45.3 2 9 152 38.0 1 1 51 0 48.8 2 4 240 48.0 0 3 56 0 54.4 5 38 398 49.8 0 4 60 0 46.5 4 40 332 41.5 0 2 63 0 49.3 3 9 287 47.8 0 3 60 0 45.0	Game W/L No Yds Avg Ret Yds Yds Avg TB L20 Lg Blk Min 9/7 L 6 279 46.5 1 6 273 45.5 0 2 57 0 Dal 9/21 L 1 24 24.0 0 0 0 24 24.0 0 1 24 0 Phi 10/5 L 4 166 41.5 1 23 143 28.6 0 2 56 1 SF 10/13 L 8 351 43.9 5 29 322 40.3 0 2 56 0 Sea 10/19 W 3 153 51.0 2 19 134 51.0 0 1 56 0 at KC 10/26 L 6 324 54.0 4 27 277 46.2 1 1 60 0 at SF 11/2 W 6 281 46.8 1 12 249 41.5 1 2 60 0 at SF 11/2 W 6 281 46.8 1 12 249 41.5 1 2 60 0 Den 11/16 W 6 260 43.3 1 0 260 43.3 0 4 54 0 at SD 11/23 L 4 178 44.5 1 0 178 44.5 0 2 57 0 Den 11/16 W 6 275 45.8 2 4 251 41.8 1 3 60 0 at Was 12/7 W 4 174 43.5 2 3 171 42.8 0 3 61 0 Ari 12/11 L 8 404 50.5 4 54 350 43.8 0 3 59 0 NYG 12/21 L 4 202 50.5 0 0 182 45.5 0 3 56 0 NYG 12/21 L 4 202 50.5 0 0 182 45.5 0 3 61 1 Totals 6-10 80 3,721 46.5 28 192 3,429 42.3 5 33 61 1
2013 St. Louis Rams Game W/L No Yds	Opp Opp Net Net Avg Ret Yds Yds Avg TB I20 Lg Blk	2012 St. Louis Rams Opp Opp Net Net Game W/L No Yds Avg Ret Yds Yds Avg TB I20 Lg Blk
Ari 9/8 W 3 147 at Atl 9/15 L 6 298 at Dal 9/22 L 5 238 SF 9/26 L 11 490 Jax 10/6 W 7 286 at Hou 10/13 W 3 135 at Car 10/20 L 4 159 Sea 10/28 L 4 182 Ten 11/3 L 5 242 at Ind 11/10 W 5 242 Chi 11/24 W 2 97 at SF12/1 L 5 244 at Ari 12/8 L 5 257 NO 12/15 W 4 167 TB 12/22 W 2 88 Sea 21/20 L 7 337	Avg Ret Yds Avg TB I20 Lg Blk 49.0 1 1 126 42.0 1 1 55 0 49.7 2 4 294 49.0 0 63 0 47.6 4 16 222 44.4 0 0 57 0 44.5 1 0 470 42.7 1 6 60 0 45.0 2 6 129 43.0 0 1 47 0 39.8 1 -1 160 40.0 0 0 52 0 45.5 3 9 173 43.3 0 2 55 0 48.4 2 8 234 46.8 0 1 57 0 48.4 3 25 217 43.4 0 1 61 0 48.5 1 0 97<	Addition of the state of the st



T DARRELL HENDERSON JR.

Running Back // Memphis // Batesville, Miss.

GP/GS, (Playoffs): 12/0, (0/0)

Birth Date: 8/19/1997

Acquired: D3A-2019 (No. 70)

TRANSACTIONS: Selected by the Rams in the third round (70th overall) of the 2019 NFL Draft (4/26/19).

PRO: Has played in 12 games...rushed for 140 total yards.

2019 SEASON: Entered season projected to provide depth at running back...recorded first professional rushing yards in Week 6 against San Francisco...at Dallas (12/15): Returned one kickoff for 23 yards...vs. Seattle (12/8): Returned two kickoffs for 35 yards... long return of 20 yards...at Arizona (12/1): Rushed for 17 yards on four carries with a 13-yard carry as a game-long...played seven offensive snaps (nine percent)...vs. Baltimore (11/25): Played eight special teams snaps (30 percent)...vs. Chicago (11/17): Played three offensive snaps (five percent) and two special teams snaps (eight percent)...at Pittsburgh (11/10): Rushed for four yards on four carries...played eight offensive snaps (10 percent)... vs. Cincinnati (10/27): Rushed for a career-high 49 yards on 11 carries...caught two passes for 20 yards...played 30 snaps offensively (48 percent)...at Atlanta (10/20): Had a career-high 11 carries for 31 yards...caught one pass for eight yards...played 26 offensive snaps (34 percent)...vs. San Francisco (10/13): Had six carries for 39 yards...long rush of 22 yards...caught one pass for nine yards...played 17 offensive snaps (32 percent)...at Seattle (10/3): Saw action on special teams where he played one snap... vs. Tampa Bay (9/29): Saw action on special teams where he played nine snaps (24 percent)...at Cleveland (9/22): Did not see game action...vs. New Orleans (9/15): Did not see game action... at Carolina (9/8/19): Had first NFL carry in professional debut for

COLLEGE: In 35 career games played, Henderson is currently the second-leading rusher in Memphis history with 3,082 career rushing yards...his 31 rushing touchdowns are third in school history...his 40 total touchdowns are tied for second-most in program history...became just the third Tiger all-time to rush for over 1,000 yards in multiple seasons...has 4,302 career allpurpose yards, which ranks second in program history...tallied 14 career 100-yard rushing games, which is second-most in program history...as a junior in 2018, started all 10 games and led the nation with 9.15 rushing yards per carry...compiled 1,446 rushing yards (second-most in FBS) on 158 carries (39th-most

in FBS)... tied for FBS lead with 20 total touchdowns and tied for second with 17 rushing touchdowns...rushed for over 100 yards in seven games...compiled back-to-back 200-yard rushing games against Navy and Georgia State, only the second player in program history to log back-to-back 200-yard rushing efforts... his 1,840 all-purpose yards led the FBS in 2018...as a sophomore in 2017, played in 12 games and made 10 starts...was the team's leading rusher with 1,154 yards on 130 carries...posted nine rushing touchdowns...tallied the program's first 1,000-yard rushing season since 2012...the 1,154 yards are the sixth-most for a season in school history...had seven 100-yard rushing games, the fourth-most for a season in program history...logged two rushing plays of 80 or more yards (80 vs. UCLA; 82 vs. Tulane)...the two rushing plays of 80 or more yards were a first since 1990...logged a career-high 278 all-purpose yards in a home win over SMU (147 rushing/15 receiving/116 return)...the 278 all-purpose yards were the fourth-most for a game in program history...saw action in all 13 games and made six starts as a freshman in 2016...also played on the Memphis special teams unit...squad's third-leading rusher with 482 yards on 87 carries (5.5 yard/rush)...second on team with five rushing touchdowns...hauled in 20 receptions for 237 yards and three touchdowns...added two kick returns for 113 yards and one touchdown...fourth on squad with 832 all-purpose yards (482 rushing/237receiving/113 kick return)...had a 99-yard kick return for a touchdown in a road win at SMU, the 99-yard return is the second-longest in school history.

PERSONAL: Named the 2014 state of Mississippi Gatorade Football Player of the Year...honored as the 2014 Best of MS Preps Player of the Year...a 2014 Parade Magazine All-America honorable mention pick...played for Head Coach Lance Pogue...posted 5,801 career rushing yards, which is the eighth-most rushing yards in the state of Mississippi high school football history...had 847 career carries...posted career rushing averages of 109.5 yards per game and 6.8 yards per carry...scored 68 career rushing touchdowns... also caught 39 passes for 559 yards and seven scores in his career...had 75 career touchdowns (68 rushing/seven receiving)... son of Darrell Henderson, Sr., and Barbara Henderson...majored in sport and leisure management.

DARRELL HENDERSON JR. NFL STATISTICS



					REGUL	AR SEAS	SON					
						Rushi	ing					
Year	Team	G/S	No.	Yards	Avg.	Long	TD	Att.	Yards	Avg.	Long	TD
2019	Los Angeles Rams	12/0	4	37	9.3	14	0	37	140	3.8	22	0
Totals	•	12/0	4	37	9.3	14	0	37	140	3.8	22	0
					Kickoff Ret	urns						
Year	Team	G/S	No.	Yards	Avg.	Long	TD	Att.	Yards	Avg.	Long	TD
2019	Los Angeles Rams	12/0	0	0	0.0	0	0	3	58	19.3	23	0
Totals	J	12/0	0	0	0.0	0	0	3	58	19.3	23	0

DARRELL HENDERSON JR. GAME-BY-GAME



2019 Los Angeles Rams Receiving Rushing														Deter								
_		0.00						• • •						Retu								
Game	W/L	G/S	No.	Yards	Avg.	Long	TD	Att.	Yards	Avg.	Long	TD	PR	FC	Yards	Long	TD	KR	Yards	Avg.	Long	
at Car 9/8	W	1/0	0	0	0.0	0	0	0	0	0.0	0	0	0	0	0	0	0	0	0	0.0	0	0
NO 9/15	W	0/0								d Not P												
at Cle 9/22	W	0/0							Di	d Not P	lay											
TB 10/29	L	1/0	0	0	0.0	0	0	0	0	0.0	0	0	0	0	0	0	0	0	0	0.0	0	0
at Sea 10/3	L	1/0	0	0	0.0	0	0	0	0	0.0	0	0	0	0	0	0	0	0	0	0.0	0	0
SF 10/13	L	1/0	1	9	9.0	9	0	6	39	6.5	22	0	0	0	0	0	0	0	0	0.0	0	0
at Atl 10/20	W	1/0	1	8	8.0	8	Õ	11	31	2.8	9	Õ	Õ	Õ	Õ	Õ	Õ	Õ	Õ	0.0	Õ	Õ
Cin 10/27	W	1/0	2	20	10.0	14	ñ	11	49	4.5	15	Õ	ñ	Õ	ñ	ň	Ŏ	Õ	Õ	0.0	ñ	Õ
at Pit 11/10	ï	1/0	0		0.0	0	ñ	1	1	1.0	3	Õ	ñ	ñ	ñ	ñ	ñ	ñ	Õ	0.0	ñ	ñ
Chi 11/17	w	1/0	ñ	ő	0.0	ñ	ñ	ň	ň	0.0	ñ	ñ	ñ	ñ	ñ	ň	ñ	ñ	ő	0.0	ñ	ñ
Bal 11/25	, v	1/0	0	0	0.0	0	0	0	0	0.0	0	0	0	0	0	0	0	0	0	0.0	0	0
at Ari 12/1	\L \A/	1/0	0	0		0	0	0	17		0	0	0	0	0	0	0	0	-		0	0
	W		Ü	Ŭ	0.0	Ü	Ü	4	17	4.3	Ü	0	Ŭ	Ü	Ŭ	Ŏ	0	0	0	0.0	0	Ŭ
at Sea 12/8	W	1/0	Ū	0	0.0	Û	Ü	Ü	Ü	0.0	Ü	0	Ü	Ü	Ū	Ü	0	2	35	17.5	20	0
at Dal 12/15	L	1/0	0	0	0.0	0	0	0	0	0.0	0	0	0	0	0	0	0	1	23	23.0	23	0
SF 12/21																						
Ari 12/29																						
Totals	8-6	12/0	4	37	9.3	14	0	37	140	3.8	22	0	0	0	0	0	0	3	58	19.3	23	0



TRANSACTIONS: Selected in the fourth round of the 2016 draft (110th overall) on 4/30/16.

PRO: Fourth-year pro has played in 61 regular season games with 52 starts and four postseason games (four starts) since being drafted by the Rams in 2016...established single-season bests in receptions (52) and receiving yards (546) during 2019 season... caught 112 career passes for 1,218 yards and six touchdowns... became the 12th tight end in franchise history to record over 1,000 receiving yards in their career...became the first tight end in franchise history to have three-consecutive 100-plus yard receiving games.

2019 SEASON: Enters fourth professional season as a starter at tight end...caught a career-high seven passes for a then careerbest 107 receiving yards in a Week 13 win at Arizona...surpassed the total a week later with 116 yards on seven catches in NFC West win over Seattle...became the first tight end in franchise history to have over 100 receiving yards in three consecutive games following a 12 catch, 111 yard day at Dallas in Week 15... at Dallas (12/15): Started at tight end...caught a career-high 12 passes for 111 receiving yards, his third-consecutive 100-plus receiving yard game...became just the third tight end in franchise history to record three 100-plus yard receiving games and the first to do so in three-consecutive outings...vs. Seattle (12/8): Started at tight end...caught a then career-high seven passes for the second-consecutive game...tallied a career-high 116 receiving yards, including a 33-yard long reception...became the 12th tight end in franchise history to record over 1,000 receiving yards...at Arizona (12/1): Started at tight end...caught a then career high seven passes for a then career-best 107 receiving yards...caught his second touchdown of the season...averaged 15.3 yards per reception...vs. Baltimore (11/25): Started at tight end...tallied five receptions for 20 yards...longest reception of seven yards... vs. Chicago (11/17): Started at tight end...played 42 offensive snaps (76 percent)...at Pittsburgh (11/10): Started at tight end... caught three passes for 22 yards...long reception of 12 yards... played 25 snaps offensively (32 percent)...vs. Cincinnati (10/27): Started at tight end...caught one pass for eight yards...played 34 offensive snaps (55 percent)...at Atlanta (10/20): Started at tight end...caught one pass for eight yards...played 49 snaps (64 percent) offensively...vs. San Francisco (10/13): Started at tight end...caught three passes for a team-best 25 yards...long reception of 12 yards...played 30 offensive snaps (57 percent)... at Seattle (10/3): Started at tight end...caught three passes for 47 yards...long reception of 20 yards...played 40 offensive snaps (56 percent)...**vs. Tampa Bay (9/29):** Started at tight end... caught four passes for 41 yards...longest reception of 13 yards... played 44 offensive snaps (45 percent) and seven special teams snaps (18 percent)...at Cleveland (9/22): Declared inactive after suffering injury in Week 2 against New Orleans...vs. New Orleans (9/15): Started at tight end...had two catches for 21 yards...long reception of 18 yards...played 24 snaps (34 percent) offensively and two snaps (seven percent) on special teams...at Carolina (9/8): Started at tight end and caught four passes for a total of 20 yards and one touchdown...was the fifth touchdown reception of his career...played 40 offensive snaps (52 percent).

2018 SEASON: Started all 16 regular season games and three postseason contests including Super Bowl LIII...hauled in 24

passes for 292 yards and a career-best two touchdowns during regular season action...vs. Arizona (9/16): Recorded one catch for three yards and a touchdown, his first of the season...vs. Chargers (9/23): Notched two receptions for 25 yards, including a long of 20 yards...at Seattle (10/7): Started at tight end...tallied two receptions for 26 yards...at Denver (10/14): Started at tight end and saw action on special teams...helped block for RB Todd Gurley II to amass 208 rushing yards and two touchdowns...at **New Orleans** (11/4): Started at tight end...caught two passes for a season-high 40 yards and average of 20.0 yards per catch... with a 33 yard long...vs. Seattle (11/11): Started at tight end... totaled a season-high three receptions for 25 yards and one touchdown...his second touchdown of the season, setting a new single-season career high...averaged 8.3 yards per reception... vs. Kansas City (11/19): Started at tight end and saw action on special teams...recorded a career-high six receptions for a season-high 68 yards...averaged 10.5 yards per catch...vs. San Francisco (12/30): Started at tight end...recorded one reception for a season-long of 36 yards... Divisional Round vs. Dallas (1/12/19): Started at tight end...posted two receptions for 30 yards with a long of 19 yards...Championship Round at New Orleans (1/20/19): Started at tight end...caught four passes for 25 yards... recorded first-career postseason touchdown...Super Bowl LIII (2/3/19): Started at tight end.

2017 SEASON: Started all 16 games and one postseason contest...tallied a new career-high 25 receptions for 295 yards and one touchdown...at Dallas (10/1): Recorded three receptions for 47 yards...vs. Seattle (10/8): Led the team in receiving yards with a new personal high of 98 yards on four catches...at New York Giants (11/5): Notched one catch for 8 yards and his first touchdown of the season...vs. Houston (11/12): Tallied two catches for 22 yards...vs. New Orleans (11/26): Recorded three catches for 48 yards...Wild Card vs. Atlanta (1/6/18): Totaled one reception for 11 yards.

2016 SEASON: Started six-of-16 games during rookie campaign... hauled in 11 receptions for 85 yards and scored his first career touchdown...at San Francisco (9/13): In his first career NFL game, recorded one reception...at Tampa Bay (9/25): Made first career NFL start at tight end...saw significant action on special teams...at Arizona (10/2): Saw action at tight end and recorded one reception...vs. New York Giants (10/23): Recorded one catch for a four-yard gain...vs. Carolina (11/6): Made second career start at tight end...recorded a career-long 31-yard reception... vs. Atlanta (12/11): Caught one pass for eight yards...at Seattle (12/15): Hauled in a 15-yard reception...vs. San Francisco (12/26): Recorded two receptions for five yards...scored his first career touchown on a two-yard pass from QB Jared Goff.

COLLEGE: Played in 38 games with 15 starts...earned a midseason addition to the Biletnikoff Watch List in 2015...racked up a pair of 100-yard receiving games and four touchdowns through the first four games of the year and caught at least one touchdown in six of his nine games, including two, two-touchdowns game...named the John Mackey Award Tight End of the Week following the season opener at Vanderbilt when he caught four passes for 102 yards...as a junior in 2014, he tallied 230 yards on 15 receptions, including four touchdowns...notched

a breakout performance at No. 19 Marshall when came up with three-touchdowns on six passes for 99 yards, to earn CFPA honorable mention National Tight End of the Week honors...he was also one of only three tight ends last season to catch at least three touchdowns in a game, joined by FIU's Jonnu Smith and Minnesota's Maxx Williams...became one of just four players in WKU history to catch at least three touchdowns in a single game and the first since 1978...in 2013, saw time in seven games and three starts after converting over from wide receiver...finished the year with 13 catches for 169 yards and a touchdown...redshirted in 2012...as a true freshman in 2011, he played in 11 games... finished the regular season with a pair of catches for 92 yards...

tallied his first career catch on a 63-yard touchdown grab.

PERSONAL: Named team MVP and team captain for his senior season at East Lake High School...reeled in 42 receptions as a tight end, leading the county in receptions, to total over 540 receiving yards and eight touchdowns in his final season...finished prep career with over 1,100 yards receiving and 18 touchdowns... earned first-team All-County honors as well as being a Pinellas County All-Star his senior year...rated as a two-star recruit by Rivals.com after lettering all four years in football...also earned a pair of letters on the baseball diamond at the varsity level.

TYLER HIGBEE NFL STATISTICS



RF	വ	1 / 5	2 C	F^{A}	90	M
RE		ι аг	c. 7	ГΑ	.7(1	

				Receivi	ng				Rusn	ıng		
Year	Team	G/S	No.	Yards	Avg.	Long	TD	Att.	Yards	Avg.	Long	TD
2016	Los Angeles Rams	16/7	11	85	7.7	31	1	0	0	0.0	0	0
2017	Los Angeles Rams	16/16	25	295	11.8	38	1	0	0	0.0	0	0
2018	Los Angeles Rams	16/16	24	292	12.2	36	2	0	0	0.0	0	0
2019	Los Angeles Rams	13/13	52	546	10.5	33	2	0	0	0.0	0	0
Totals	•	61/52	112	1,218	10.9	38	6	0	0	0.0	0	0

POSTSEASON Receiving

						Rushi	ing							
Year	Team	G/S	No.	Yards	Avg.	Long	TD	Att.	Yards	Avg.	Long	TD		
2017	Los Angeles Rams	1/1	1	11	11.0	11	0	0	0	0.0	0	0		
2018	Los Angeles Rams	3/3	6	55	9.2	19	1	0	0	0.0	0	0		
Totals	5	4/4	7	66	9.4	19	1	0	0	0.0	0	0		

TYLER HIGBEE GAME-BY-GAME



2019 Los Angeles Rams Receiving

			Rec				Rusiii	ng				
Game	W/L	P/S	No.	Yards	Avg.	Long	TD	Att.	Yards	Ävg.	Long	TD
at Car 9/8	W	1/1	4	20	5.0	6	1	0	0	0.0	0	0
NO 9/15	W	1/1	2	21	10.5	18	0	0	0	0.0	0	0
at Cle 9/22	W	0/0			- 1	nactive						
TB 9/29	L	1/1	4	41	10.2	13	0	0	0	0.0	0	0
at Sea 10/3	L	1/1	3	47	15.7	20	0	0	0	0.0	0	0
SF 10/13	L	1/1	3	25	8.3	9	0	0	0	0.0	0	0
at Atl 10/20	W	1/1	1	8	8.0	8	0	0	0	0.0	0	0
Cin 10/27	W	1/1	1	8	8.0	8	0	0	0	0.0	0	0
at Pit 11/10	L	1/1	3	22	7.3	12	0	0	0	0.0	0	0
Chi 11/17	W	1/1	0	0	0.0	0	0	0	0	0.0	0	0
Bal 11/25	L	1/1	5	20	4.0	7	0	0	0	0.0	0	0
at Ari 12/1	W	1/1	7	107	15.3	26	1	0	0	0.0	0	0
Sea 12/8	W	1/1	7	116	16.6	33	0	0	0	0.0	0	0
at Dal 12/15	L	1/1	12	111	9.3	26	0	0	0	0.0	0	0
SF 12/21												
Ari 12/29												
Totals	8-6	13/13	52	546	10.5	33	2	0	0	0.0	0	0

Puehina

Rushing

2018 Los Angeles Rams Receiving

2010 LOS Alligeles Railis													
	_		Rec	eiving					Rushi				
Game	W/L	P/S	No.	Yards	Avg.	Long	TD	Att.	Yards	Āvg.	Long	TD	
at Oak 9/10	W	1/1	0	0	0.0	0	0	0	0	0.0	0	0	
Ari 9/16	W	1/1	1	3t	3.0	3	1	0	0	0.0	0	0	
LAC 9/23	W	1/1	2	35	17.5	20	0	0	0	0.0	0	0	
Min 9/27	W	1/1	0	0	0.0	0	0	0	0	0.0	0	0	
at Sea 10/7	W	1/1	2	26	13.0	17	0	0	0	0.0	0	0	
at Den 10/14	W	1/1	0	0	0.0	0	0	0	0	0.0	0	0	
at SF 10/21	W	1/1	0	0	0.0	0	0	0	0	0.0	0	0	
GB 10/28	W	1/1	1	6	6.0	6	0	0	0	0.0	0	0	
at NO 11/4	L	1/1	2	40	20.0	33	0	0	0	0.0	0	0	
Sea 11/11	W	1/1	3	25	8.3	10	1	0	0	0.0	0	0	
KC 11/19	W	1/1	6	68	10.5	16	0	0	0	0.0	0	0	
at Det 12/2	W	1/1	2	19	9.5	16	0	0	0	0.0	0	0	
at Chi12/9	L	1/1	1	9	9.0	0	0	0	0	0.0	0	0	
Phi 12/16	L	1/1	2	14	7.0	11	0	0	0	0.0	0	0	
at Ari 12/23	W	1/1	1	16	16.0	16	0	0	0	0.0	0	0	
SF 12/30	W	1/1	1_	36	36.0	36	0	0	0	0.0	0	0	
Totals	13-3	16/16	24	292	122	36	2	0	0	0.0	0	0	

2018 Postseason

			Rec	eiving					Rushii	ng		
Game	W/L	P/S	No.	Yards	Avg.	Long	TD	Att.	Yards	Ăvg.	Long	TD
Dal 1/12/19 *	W	1/1	2	30	15.0	19	0	0	0	0.0	0 -	0
at NO 1/20/19 ^	W	1/1	4	25	6.3	12	1	0	0	0.0	0	0
NE 2/3/19!	L	1/1	2	30	15.0	19	0	0	0	0.0	0	0
Totals	2-1	3/3	6	55	9.2	19	1	0	0	0.0	0	0
* Denotes NFC	Divisio	nal Pla	ayoff G	ame, ^	Deno	tes NF	C Cha	ampior	nship G	ame, !	Denote	s
Super Bowl LIII			•									

2017 Los Angeles Rams Receiving

			Nec	eiviiig					Nusili	ng		
Game	W/L	P/S	No.	Yards	Avg.	Long	TD	Att.	Yards	Ävg.	Long	TD
Ind 9/10	W	1/1	2	17	8.5	9	0	0	0	0.0	0	0
Was 9/17	L	1/1	0	0	0.0	0	0	0	0	0.0	0	0
at SF 9/21	W	1/1	1	4	4.0	4	0	0	0	0.0	0	0
at Dal 10/1	W	1/1	3	47	15.7	29	0	0	0	0.0	0	0
Sea 10/8	L	1/1	4	98	24.5	35	0	0	0	0.0	0	0
at Jax 10/15	W	1/1	1	0	0.0	0	0	0	0	0.0	0	0
Ari 10/22	W	1/1	3	13	4.3	5	0	0	0	0.0	0	0
at NYG 11/5	W	1/1	1	8	8.0	8t	1	0	0	0.0	0	0
Hou 11/12	W	1/1	2	22	11.0	15	0	0	0	0.0	0	0
at Min 11/19	L	1/1	1	5	5.0	5	0	0	0	0.0	0	0
NO 11/26	W	1/1	3	48	16.0	38	0	0	0	0.0	0	0
at Ari 12/3	W	1/1	1	1	6.0	6	0	0	0	0.0	0	0
Phi 12/10	L	1/1	0	0	0.0	0	0	0	0	0.0	0	0
at Sea 12/17	W	1/1	1	12	12.0	12	0	0	0	0.0	0	0
at Ten 12/24	W	1/1	2	15	7.5	10	0	0	0	0.0	0	0
SF 12/31	L	1/1	0	0	0.0	0	0	0	0	0.0	0	0
Totals	11-5	16/16	25	295	11.8	38	1	0	0	0.0	0	0

2017 Postseason

			Rec	eiving					Rusiii	ng		
Game	W/L	P/S	No.	Yards	Avg.	Long	TD	Att.	Yards	Ävg.	Long	TD
Atl 1/6/18 *	L	1/1	1	11	11.0	11	0	0	0	0.0	0 _	0
Totals	0-1	1/1	1	11	11.0	11	0	0	0	0.0	0	0
* D 1 NEO	VACILO											

* Denotes NFC Wild Card Game

2016 Los Angeles Rams Receiving

			Rec	eiving				г	Kusmin	y .		
Game	W/L	P/S	No.	Yards	Avg.	Long	TD	Att.	Yards	Avg.	Long	TD
at SF 9/12	L	1/0	1	2	2.0	2	0	0	0	0.0	0	0
Sea 9/18	W	1/0	0	0	0.0	0	0	0	0	0.0	0	0
at TB 9/25	W	1/1	0	0	0.0	0	0	0	0	0.0	0	0
at Ari 10/2	W	1/0	0	0	0.0	0	0	0	0	0.0	0	0
Buf 10/9	L	1/0	0	0	0.0	0	0	0	0	0.0	0	0
at Det 10/16	L	1/0	1	4	4.0	4	0	0	0	0.0	0	0
NYG 10/23	L	1/0	0	0	0.0	0	0	0	0	0.0	0	0
Car 11/6	L	1/1	1	31	31.0	31	0	0	0	0.0	0	0
at NYJ 11/13	W	1/1	0	0	0.0	0	0	0	0	0.0	0	0
Mia 11/20	L	1/1	2	4	2.0	3	0	0	0	0.0	0	0
at NO 11/27	L	1/1	0	0	0.0	0	0	0	0	0.0	0	0
at NE 12/4	L	1/0	2	16	8.0	10	0	0	0	0.0	0	0
Atl 12/11	L	1/0	1	8	8.0	8	0	0	0	0.0	0	0
at Sea 12/15	L	1/0	1	15	15.0	0	0	0	0	0.0	0	0
SF 12/24	L	1/1	2	5	2.5	3	1	0	0	0.0	0	0
Ari 1/1/17	L	1/0	0	0	0.0	0	0	0	0	0.0	0	0
Totals	4-12	16/6	11	85	7.7	31	1	0	0	0.0	0	0



TRANSACTIONS: Signed a two-year contract extension (5/30/19)...activated from Rams practice squad (12/13/16)... added to practice squad (11/24/16), after being released from active roster (11/22/16)...acquired by the Rams via waivers from New England (12/31/15)...released from England (12/30/15), after being acquired via waivers from Cincinnati (12/25/15)...released by the Bengals (12/24/15), after spending time on their practice squad...originally signed with Cincinnati as an undrafted free agent (5/8/15).

PRO: Fifth-year pro...played in 57 regular season games, starting 23 at the cornerback position...collected 133 career tackles (105 solo), four interceptions, 21 pass breakups and 1.0 sack.

2019 SEASON: Earned first start of the season in Week 6 against San Francisco...nabbed first interception of the season in Week 11 against Chicago...recorded 1.0 sack, the first of his career, in Week 11 against Chicago...recorded two interceptions for the secondconsecutive season with a pick vs. Seattle in Week 14... at Dallas (12/15): Started at cornerback...recorded one solo tackle while playing eight defensive snaps (11 percent) before leaving the game due to an injury...vs. Seattle (12/8): Started at cornerback... recorded three tackles (two solo)...snared his second interception of the season, picking off Seahawks QB Russell Wilson in the end zone on Seattle's final drive of the game...added two passes defensed while playing all 67 defensive snaps...at Arizona (12/1): Started at cornerback...recorded three tackles (one solo) while playing 39 defensive snaps (61 percent)...vs. Baltimore (11/25): Started at cornerback...recorded seven tackles (four solo)...played 77 defensive snaps (99 percent)...vs. Chicago (11/17): Started at cornerback...became first member of Rams' secondary to record an interception and a sack in the same game since Janoris Jenkins in 2013...recorded second-most tackles on L.A.'s defense with six solo stops...added three passes defensed...at Pittsburgh (11/10): Started at cornerback...recorded seven solo tackles and one pass defensed while playing all 74 defensive snaps...vs. Cincinnati (10/27): Started at cornerback...recorded three solo tackles and one pass defensed...played 59 snaps defensively (71 percent)...at Atlanta (10/20): Started at cornerback...recorded four solo tackles and one quarterback hit...played 46 snaps defensively (84 percent)...vs. San Francisco (10/13): Started at cornerback...recorded five tackles (four solo)...had one pass defensed...played all 78 defensive snaps, while also playing nine special teams snaps (35 percent)... at Seattle (10/3): Recorded one tackle defensively...played four defensive snaps and 24 plays on special teams (77 percent)...vs. Tampa Bay (9/29): Recorded one tackle defensively...played 11 snaps defensively (15 percent) and 30 special teams plays (79 percent)...at Cleveland (9/22): Played two defensive snaps (three percent) and 18 special teams snaps (75 percent)... vs. New Orleans (9/15): Played five snaps defensively (eight percent) and 22 snaps on special teams (81 percent)...at Carolina (9/8): Assisted on a pair of tackles in special teams action...played 27 snaps on special teams (77 percent).

2018 SEASON: Played in all 16 games of the regular season, earning seven starts in place of injured CB Aqib Talib...appeared in all three postseason contests including Super Bowl LIII...finished the regular season with 34 tackles (29 solo), five passes defensed and a career-best two interceptions...**vs. Chargers (9/23):** Saw action at cornerback and on special teams...recorded one tackle

on defense...at Seattle (10/7): Started at cornerback and saw action on special teams...notched five tackles (three solo) and one pass deflection...at Denver (10/14): Started at cornerback... split the team lead in tackles with seven solo...at San Francisco (10/21): Started at cornerback and saw action on special teams... recorded four tackles (four solo) on defense, one pass deflection and his first career interception...vs. Green Bay (10/28): Started at cornerback and saw two snaps on special teams...notched one solo tackle and one pass defensed...at New Orleans (11/4): Made his fifth-consecutive start at cornerback and tallied four solo tackles...vs. Seattle (11/11): Started at cornerback...tallied three solo tackles and one tackle for loss...vs. Kansas City (11/19): Started at cornerback and saw action on special teams...totaled four tackles on defense (two solo)...at Detroit (12/2): Saw action at cornerback and on special teams...notched one interception (second of career) and two pass deflections...at Arizona (12/23): Saw action on defense and special teams...totaled three solo tackles on defense...vs. San Francisco (12/30): Saw action on defense and special teams...registered two solo tackles on defense...Divisional Round vs. Dallas (1/12/19): Saw action on defense and special teams...recorded one special teams tackle... Championship Round at New Orleans (1/20/19): Saw action on special teams...Super Bowl LIII (2/3/19): Saw action on defense and special teams.

2017 SEASON: Played in 12 games of the regular season with three starts and one postseason start...finished the regular season with 18 tackles and five passes defensed...at San Francisco (9/21): Saw action at corner and on special teams... made one solo tackle and had two passes defensed...at Dallas (10/1): Saw action at corner and on special teams...recorded one special teams tackle...recovered one fumble on a punt return...at Seattle (12/17): Started at cornerback and saw action on special teams...recorded one solo tackle and two passes defensed... at Tennessee (12/24): Started at cornerback and saw action on special teams...recorded nine assisted tackles and one pass defensed...vs. San Francisco (12/31): Started at cornerback and saw action on special teams...registered three defensive tackles (two solo)...Wild Card vs. Atlanta (1/6/18): Started at cornerback...recorded six tackles (five solo) and three passes defensed.

2016 SEASON: Saw action in 12 contests and started four at cornerback...spent three weeks on practice squad...finished with 38 tackles (35 solo) and three passes defensed...played a significant role on special teams...vs. Seattle (9/18): Recorded three tackles (three solo)...also defended one pass...at Tampa Bay (9/25): Made his first career NFL start at cornerback... recorded a team-high, and career-high 11 tackles (10 solo), and defended a pass...at Arizona (10/2): Started at right cornerback... tallied four tackles (three solo)...at Detroit (10/16): Started his third game of the season at cornerback...tallied seven tackles (six solo)...vs. New York Giants (10/23): Started at cornerback... recorded eight solo tackles...vs. Carolina (11/6): Saw significant action at cornerback and on special teams...at New York Jets (11/13): Recorded four solo tackles and one pass defensed...at Seattle (12/15): Promoted from practice squad to active roster... recorded one solo tackle...vs. San Francisco (12/26): Saw significant action on special teams...recorded one special teams

tackle.

2015 SEASON: Played in three games with Cincinnati: at Cleveland (12/6), vs. Pittsburgh (12/13), at San Francisco (12/20).

COLLEGE: As a senior in 2014, finished seventh on the team in tackles (71) but third in unassisted efforts (59)...second-team Pac-12 all-conference choice and 14-game starter ranked second in the league (1.46 avg.) in passes defended and 11th nationally...in 2013, was the Ducks' fifth-leading tackler among their defensive backs assumed the role as the program's top reserve cornerback and nickel-back...finished the year with 29 tackles (21 solo) and four deflected passes...in 2012, appeared in 10 games, with 22 of his 26 tackles being unassisted...in 2011,

started six of his 14 appearances...in 2010, worked with the scout team during redshirt season.

PERSONAL: Played defensive back and wide receiver for St. Bonaventure...2009 All-Channel League First-Team Defense...2008 second-team All-State Junior by CalHiSports. com...posted 46 tackles and five interceptions for the Seraphs his junior season in 2008...also returned one kickoff for a touchdown and took one of his five picks back for a score...earned a threestar rating from Scout.com...also a three-star recruit according to Rivals.com and the No. 32 corner in the country...parents: Jim Gilmer and Sandra Jennings...has two brothers and two sisters... majored in general social science.

TROY HILL NFL STATISTICS



Eumbles

					REG	GULAR	SEASO	N							
			Tackle	es					Inter	ception	s		Fur	nbles	
Year	Team	G/S	Total	Solo	Asst.	Sacks	Yards	Int.	Yards	Long	TD	PD	FF	FR	Yards
2015	Cincinnati Bengals	3/0	2	1	1	0.0	0.0	0	0	0	0	0	0	0	0
2016	Los Angeles Rams	12/4	38	35	3	0.0	0.0	0	0	0	0	3	0	0	0
2017	Los Angeles Rams	12/3	18	8	10	0.0	0.0	0	0	0	0	5	0	0	0
2018	Los Angeles Rams	16/7	34	29	5	0.0	0.0	2	7	7	0	5	0	0	0
2019	Los Angeles Rams	14/9	41	32	9	1.0	2.0	2	6	6	0	8	0	0	0
Totals	· ·	57/23	133	105	28	1.0	2.0	4	13	7	0	21	0	0	0

POSTSEASON

			Iacki	- -					IIIIGI	ception	3		ı uı	IIDICƏ	
Year	Team	G/S	Total	Solo	Asst.	Sacks '	Yards	Int.	Yards	Long	TD	PD	FF	FR	Yards
2017	Los Angeles Rams	1/1	5	4	1	0.0	0.0	0	0	0	0	3	0	0	0
2018	Los Angeles Rams	2/0	0	0	0	0.0	0.0	0	0	0	0	0	0	0	0
Totals	•	3/1	5	4	1	0.0	0.0	0	0	0	0	3	0	0	0

Additional Career Statistics: Special Teams Tackles: Rams: 2019: (2); 2017 (1), 2016 (2); Postseason: 2018 (1)

Tackles

TROY HILL GAME-BY-GAME

2019 Los	Ange	eles l	Ran	ns											
Game	W/L	P/S	Т	S	Α	Sk	Yds	Int	Yds	Lg	TD	PD	FF	FR	Yds
at CAR 9/8	W	1/0	0	0	0	0.0	0.0	0	0	Õ	0	0	0	0	0
NO 9/15	W	1/0	0	0	0	0.0	0.0	0	0	0	0	0	0	0	0
at Cle 9/22	W	1/0	0	0	0	0.0	0.0	0	0	0	0	0	0	0	0
TB 9/29	L	1/0	1	0	1	0.0	0.0	0	0	0	0	0	0	0	0
at Sea 10/3	L	1/0	1	0	1	0.0	0.0	0	0	0	0	0	0	0	0
SF 10/13	L	1/1	5	4	1	0.0	0.0	0	0	0	0	1	0	0	0
at Atl 10/20	W	1/1	4	4	0	0.0	0.0	0	0	0	0	0	0	0	0
Cin 10/27	W	1/1	3	3	0	0.0	0.0	0	0	0	0	1	0	0	0
at Pit 11/10	L	1/1	7	7	0	0.0	0.0	0	0	0	0	1	0	0	0
Chi 11/17	W	1/1	6	6	0	1.0	2.0	1	6	6	0	3	0	0	0
Bal 11/25	L	1/1	7	4	3	0.0	0.0	0	0	0	0	0	0	0	0
at Ari 12/1	W	1/1	3	1	2	0.0	0.0	0	0	0	0	0	0	0	0
Sea 12/8	W	1/1	3	2	1	0.0	0.0	1	0	0	0	2	0	0	0
at Dal 12/15	L	1/1	1	1	0	0.0	0.0	0	0	0	0	0	0	0	0
at SF 12/15															
Ari 12/29															
Totals	8-6	14/9	41	32	9	1.0	2.0	2	6	6	0	8	0	0	0

2018 Los A	Ange	eles l	₹an	าร											
Game	W/L	P/S	Т	S	Α	Sk	Yds	Int	Yds	Lg	TD	PD	FF	FR	Yds
at Oak 9/10	W	1/0	0	0	0	0.0	0.0	0	0	0	0	0	0	0	0
Ari 9/16	W	1/0	0	0	0	0.0	0.0	0	0	0	0	0	0	0	0
LAC 9/23	W	1/0	1	0	1	0.0	0.0	0	0	0	0	0	0	0	0
Min 9/27	W	1/0	0	0	0	0.0	0.0	0	0	0	0	0	0	0	0
at Sea 10/7	W	1/1	5	3	2	0.0	0.0	0	0	0	0	1	0	0	0
at Den 10/14	W	1/1	7	7	0	0.0	0.0	0	0	0	0	0	0	0	0
at SF 10/21	W	1/1	4	4	0	0.0	0.0	1	7	7	0	1	0	0	0
GB 10/28	W	1/1	1	1	0	0.0	0.0	0	0	0	0	1	0	0	0
at NO 11/4	L	1/1	4	4	0	0.0	0.0	0	0	0	0	0	0	0	0
Sea 11/11	W	1/1	3	3	0	0.0	0.0	0	0	0	0	0	0	0	0
KC 11/19	W	1/1	4	2	2	0.0	0.0	0	0	0	0	0	0	0	0
at Det 12/2	W	1/0	0	0	0	0.0	0.0	1	0	0	0	2	0	0	0
at Chi12/9	L	1/0	0	0	0	0.0	0.0	0	0	0	0	0	0	0	0
Phi 12/16	L	1/0	0	0	0	0.0	0.0	0	0	0	0	0	0	0	0
at Ari 12/23	W	1/0	3	3	0	0.0	0.0	0	0	0	0	0	0	0	0
SF 12/30	W	1/0	2	2	0	0.0	0.0	0	0	0	0	0	0	0	0
Totals	13-3	16/7	34	29	5	0.0	0.0	2	7	7	0	5	0	0	0

Interceptions

2018 Postseason

^Denotes NFC Championship Game

2017 Los	Ange	les l	Ran	าร											
Game	W/L	P/S	Т	S	Α				Yds	Lg	TD	PD	FF	FR	Yds
Ind 9/10	W						:/Susp			_					
Was 9/17	L				Re		/Susp	ende	ed						
at SF 9/21	W	1/0	1	1	0	0.0	0.0	0	0	0	0	2	0	0	0
at Dal 10/1	W	1/0	0	0	0	0.0	0.0	0	0	0	0	0	0	1	0
Sea 10/8	L	1/0	0	0	0	0.0	0.0	0	0	0	0	0	0	0	0
at Jax 10/15	W						nactiv	е							
Ari 10/22	W	1/0	0	0	0	0.0	0.0	0	0	0	0	0	0	0	0
at NYG 11/5	W	1/0	2	2	0	0.0	0.0	0	0	0	0	0	0	0	0
Hou 11/12	W	1/0	0	0	0	0.0	0.0	0	0	0	0	0	0	0	0
at Min 11/19	L					l l	nactive	Э							
NO 11/26	W	1/0	0	0	0	0.0	0.0	0	0	0	0	0	0	0	0
at Ari 12/3	W	1/0	0	0	0	0.0	0.0	0	0	0	0	0	0	0	0
Phi 12/10	L	1/0	2	2	0	0.0	0.0	0	0	0	0	0	0	0	0
at Sea 12/17	W	1/1	1	1	0	0.0	0.0	0	0	0	0	2	0	0	0
at Ten 12/24	W	1/1	9	0	9	0.0	0.0	0	0	0	0	1	0	0	0
SF 12/31	L	1/1	3_	2	_1_	0.0	0.0	0	0	0	0	0	0	0_	0
Totals	11-5	12/3	18	8	10	0.0	0.0	0	0	0	0	5	0	1	0

2017 Postse	ason														
Game	W/L	P/S	Т	S	Α	Sk	Yds	Int	Yds	Lg	TD	PD	FF	FR	Yds
Atl 1/6/18*	L	1/1	6	5	1	0	0	0	0	Õ	0	3	0	0	0
Totals	0-1	1/1	6	5	1	0	0	0	0	0	0	3	0	0	0
*Denotes NF	C Wild	Card	Gan	ne											

2016 Los A	Angel	es R	am	s											
Game	W/L	P/S	Т	S	Α	Sk	Yds	Int	Yds	Lg	TD	PD	FF	FR	Yds
at SF 9/12	L	1/0	0	0	0	0.0	0.0	0	0	ο̈	0	0	0	0	0
Sea 9/18	W	1/0	3	3	0	0.0	0.0	0	0	0	0	1	0	0	0
at TB 9/25	W	1/1	11	10	1	0.0	0.0	0	0	0	0	1	0	0	0
at Ari 10/2	W	1/1	4	3	1	0.0	0.0	0	0	0	0	0	0	0	0
Buf 10/9	L	1/0	0	0	0	0.0	0.0	0	0	0	0	0	0	0	0
at Det 10/16	L	1/0	7	6	1	0.0	0.0	0	0	0	0	0	0	0	0
NYG 10/23	L	1/1	8	8	0	0.0	0.0	0	0	0	0	0	0	0	0
Car 11/6	L	1/0	0	0	0	0.0	0.0	0	0	0	0	0	0	0	0
at NYJ 11/13	W	1/0	4	4	0	0.0	0.0	0	0	0	0	1	0	0	0
Mia 11/20	L					De	eclarec	l Inad	ctive						
at NO 11/27	L					Pr	actice	Squa	ad						
at NE 12/4	L					Pr	actice	Squa	ad						
Atl 12/11	L					Pr	actice	Squa	ad						
at Sea 12/15	L	1/0	1	1	0	0.0	0.0	Ó	0	0	0	0	0	0	0
SF 12/24	L	1/0	0	0	0	0.0	0.0	0	0	0	0	0	0	0	0
Ari 1/1/17	L	0/0	0	0	0	0.0	0.0	0	0	0	0	0	0	0	0
Totals	4-12	12/3	38	35	3	0.0	0.0	0	0	0	0	3	0	0	0



48 HOWARD

Linebacker // TCU // Longview, Texas

Ht./Wt.: 6-1/219
NFL Exp.: 1st year (2nd Rams)
GP/GS, (Playoffs): 14/0, (0/0)
Birth Date: 5/10/1996
Acquired: D7A-2018 (No. 231)

TRANSACTIONS: Signed with the Rams (2/6/19)...signed to the Los Angeles Rams practice squad (10/17/18)...waived from Rams injured reserve (9/7/18)...placed on injured reserve (9/2/18)... selected by the Rams in the seventh round (231st overall) of the 2018 NFL Draft (4/28/18).

PRO: Drafted by the Rams in the seventh round of the 2018 NFL Draft...appeared in 14 regular season games with 11 tackles on defense and six on special teams.

2019 SEASON: Primarily a special teams contributor...leads the Rams with six special teams tackles through Week 14...at Dallas (12/15): Recorded one pass defensed while playing eight defensive snaps (11 percent)...also played 29 special teams snaps (97 percent)...vs. Seattle (12/8): Tallied four solo tackles... added one pass defensed, the first of his career...recorded one tackle on special teams while playing 18 plays (72 percent)... at Arizona (12/1): Recorded a career high four solo defensive tackles while playing 33 defensive snaps (52 percent)...also played 17 snaps on special teams (61 percent)...vs. Baltimore (11/25): Played 18 special teams snaps (67 percent) and one defensive snap...vs. Chicago (11/17): Played 17 snaps on special teams (68 percent)...at Pittsburgh (11/10): Played 27 snaps on special teams (75 percent) where he recorded one tackle...vs. Cincinnati (10/27): Played 15 snaps on special teams (62 percent)...at Atlanta (10/20): Played 15 snaps on special teams (62 percent)...at Atlanta (10/20): Recorded first defensive tackle of professional career...finished the game with three tackles (one solo)...played nine snaps defensively (16 percent)... vs. San Francisco (10/13): Played 20 snaps on special teams (77 percent)...at Seattle (10/3): Recorded one tackle on special teams, where he played 20 snaps (65 percent)...vs. Tampa Bay (9/29): Recorded two tackles while playing on special teams where he played 21 snaps (55 percent)...at Cleveland (9/22): Played 14 snaps on special teams (58 percent)...vs. New Orleans (9/15): Recorded first-career tackle on special teams where he played 18 snaps (67 percent)...at Carolina (9/8): Played one defensive snap.

2018 SEASON: Spent Weeks 7-17 and the postseason on the

Rams practice squad.

COLLEGE: Became the first player in TCU history to lead the team in tackles for three consecutive seasons, topping the 100 mark in all three campaigns...as a senior in 2017, posted 108 stops on the season, which also enabled him to become the career leader in tackles (343) in the 17-year tenure of Head Coach Gary Patterson...named first-team All-Big 12 for the second-straight season...voted honorable-mention Big 12 Defensive Player of the Year...selected as the Valero Alamo Bowl Defensive Most Valuable Player for the second time in three seasons...started all 12 games in which he appeared... finished third in the Big 12 with 108 total tackles, including seven TFL...posted five games with double-digit stops, including four straight to end the year...in 2016 as a junior, started all 13 games, including first 12 games at linebacker then at strong safety for the AutoZone Liberty Bowl...named First-Team All-Big 12 and First-Team Associated Press All-Big 12...led the Big 12 and was ninth in FBS with 130 total tackles...posted 72 solo stops and 58 assisted tackles...posted double-digit tackles in eight games, including career-high 19 against Texas Tech...recorded 3.0 TFL, 1.5 sacks, one fumble forced, two fumble recoveries and two pass breakups...as a sophomore, in 2015, played in all 13 games with 11 starts...honorable mention All-Big 12...led the Horned Frogs in total tackles during the 2015 season with 105 stops, including 63 solo tackles...had 8.0 TFL...snared one interception, two pass breakups...forced three fumbles...in 2014 as a freshman, appeared in all 13 games...saw playing time on defense and special teams.

PERSONAL: Prepped at Longview High School...named District 12-5A Defensive Most Valuable Player as a senior...*Associated Press* honorable-mention 5A All-State selection...totaled eight interceptions and eight pass breakups as a senior...added four defensive touchdowns and two on punt returns as well as one blocked punt.

TRAVIN HOWARD NFL STATISTICS

	-011		\sim \sim \sim	SON
RI	-(-11	IΔK	3F4	12014

			Tackle	es					Inter	ception	S		Fur	nbles	
Year	Team	G/S	Total	Solo	Asst.	Sacks	Yards	Int.	Yards	Long	TD	PD	FF	FR	Yards
2019	Los Angeles Rams	14/0	11	10	1	0.0	0.0	0	0	0	0	2	0	0	0
Totals	•	14/0	11	10	1	0.0	0.0	0	0	0	0	2	0	0	0

Additional Stats: Special Teams Tackles: 2019 (6)

TRAVIN HOWARD NFL STATISTICS

2019 Los	Ange	eles I	Ran	ns											
Game	W/L	P/S	Т	S	Α	Sk	Yds	Int	Yds	Lg	TD	PD	FF	FR	Yds
at CAR 9/8	W	1/0	0	0	0	0.0	0.0	0	0	Õ	0	0	0	0	0
NO 9/15	W	1/0	0	0	0	0.0	0.0	0	0	0	0	0	0	0	0
at Cle 9/22	W	1/0	0	0	0	0.0	0.0	0	0	0	0	0	0	0	0
TB 9/29	L	1/0	0	0	0	0.0	0.0	0	0	0	0	0	0	0	0
at Sea 10/3	L	1/0	0	0	0	0.0	0.0	0	0	0	0	0	0	0	0
SF 10/13	L	1/0	0	0	0	0.0	0.0	0	0	0	0	0	0	0	0
at Atl 10/20	W	1/0	3	2	1	0.0	0.0	0	0	0	0	0	0	0	0
Cin 10/27	W	1/0	0	0	0	0.0	0.0	0	0	0	0	0	0	0	0
at Pit 11/10	L	1/0	0	0	0	0.0	0.0	0	0	0	0	0	0	0	0
Chi 11/17	W	1/0	0	0	0	0.0	0.0	0	0	0	0	0	0	0	0
Bal 11/25	L	1/0	0	0	0	0.0	0.0	0	0	0	0	0	0	0	0
at Ari 12/1	W	1/0	4	4	0	0.0	0.0	0	0	0	0	0	0	0	0
Sea 12/8	W	1/0	4	4	0	0.0	0.0	0	0	0	0	1	0	0	0
at Dal 12/15	L	1/0	0	0	0	0.0	0.0	0	0	0	0	1	0	0	0
at SF 12/21															
Ari 12/29															
Totals	8-6	14/0	11	10	1	0.0	0.0	0	0	0	0	2	0	0	0



TRANSACTIONS: Selected by the Rams in the sixth round (195th overall) of the 2018 NFL Draft (4/28/18).

PRO: First-year pro...earned starting spot at nose tackle during training camp...has played in 14 regular season games (13 starts) and recorded 37 tackles.

2019 SEASON: Earned starting spot at nose tackle during training camp...posted first-career sack in a Week 4 contest against Tampa Bay...at Dallas (12/15): Started at nose tackle... recorded four tackles (two solo) while playing 39 defensive snaps (56 percent)...vs. Seattle (12/8): Started at nose tackle... assisted on one tackle while playing 17 defensive snaps (25 percent)...at Arizona (12/1): Started at nose tackle...recorded four tackles (three solo)...added 1.0 sack, one tackle for loss and a quarterback hit...vs. Baltimore (11/25): Started at nose tackle...tallied three tackles (two solo) while playing 54 defensive snaps (69 percent)...vs. Chicago (11/17): Started at nose tackle ...recorded five tackles (two solo)...contributed to a run defense that allowed just 74 yards in the game...at Pittsburgh (11/10): Assisted on one tackle while playing 37 snaps defensively (50 percent)...played seven special teams snaps (19 percent)...vs. Cincinnati (10/27): Recorded one solo tackle while playing 21 snaps defensively (25 percent)... at Atlanta (10/20): Started at nose tackle...recorded one solo tackle while playing 12 defensive snaps (22 percent)...vs. San Francisco (10/13): Started at nose tackle...tied a career-high with six tackles (five solo)...had one tackle for loss and one quarterback hit...played 44 defensive snaps (56 percent)...at Seattle (10/3): Started at nose tackle... recorded a career-high six tackles (three solo)...tallied one quarterback hit...played 40 defensive snaps (54 percent)...vs. Tampa Bay (9/29): Started at nose tackle...recorded 1.0 sack, the first of his career...added three solo tackles...played 37 defensive snaps (50 percent) and 11 special teams plays (29 percent)... at Cleveland (9/22): Started at nose tackle...tallied one tackle...

played 17 snaps defensively (24 percent) and four special teams snaps (17 percent)...vs. New Orleans (9/15): Started at nose tackle...recorded first NFL tackle...played 22 snaps defensively (34 percent) and four snaps (15 percent) on special teams... at Carolina (9/8): Earned first career start in first game being active...played 36 snaps defensively (54 percent).

2018 SEASON: Spent the entire season on the Rams 53-man roster...declared inactive for all 16 regular season games and three postseason contests.

COLLEGE: Fifth-year senior played in 50 career games overall, including 49 consecutive to end career...as a senior, in 2017, started all 12 games at nose tackle...named honorable mention All-Big Ten in the coaches' vote ... split the Homer Hazel Award for the team's MVP...named to the Academic All-Big Ten list for the third-straight year...honored as the team's recipient of the Big Ten Sportsmanship Award...totaled 41 tackles with 4.5 for a loss, 1.5 sacks, one pass batted down, one forced fumble one blocked field goal...in 2016, as a junior, played in all 12 games with 11 starts at nose tackle...named to the Academic All-Big Ten list...made 30 tackles on the season with 3.5 for loss, 1.0 sack, one forced fumble and one blocked field goal...as a sophomore in 2015, started all 12 games at nose tackle...one-of-22 in the program to be named Academic All-Big Ten...finished third on the team with 5.5 TFL...totaled 22 tackles on the season... as a redshirt freshman in 2014, played in all 13 games on the defensive line...registered three total tackles on the season...as a true freshman in 2013, appeared in one game before receiving a medical redshirt.

PERSONAL: Received undergraduate degree in journalism and media studies...was a graduate student in the labor studies program his final year at Rutgers.

SEBASTIAN JOSEPH-DAY NFL STATISTICS



					KE,	GULAR	SEAS	JIN							
			Tackle	es					Inter	ception	S		Fur	nbles	
Year	Team	G/S	Total	Solo	Asst.	Sacks	Yards	Int.	Yards	Long	TD	PD	FF	FR	Yards
2018	Los Angeles Rams	0/0	-	-	-	-	-	-	-	-	-	-	-	-	-
2019	Los Angeles Rams	14/13	37	22	15	2.0	10.0	0	0	0	0	0	0	0	0
Totals	•	14/13	37	22	15	2.0	10.0	0	0	0	0	0	0	0	0

POSTSEASON

			таскі	es					inter	ception	S		Fur	nbies	
Year	Team	G/S	Total	Solo	Asst.	Sacks	Yards	Int.	Yards	Long	TD	PD	FF	FR	Yards
2018	Los Angeles Rams	0/0	-	-	-	-	-	-	-		-	-	-	-	_
Totals	·	0/0	0	0	0	0.0	0.0	0	0	0	0	0	0	0	0

SEBASTIAN JOSEPH-DAY GAME-BY-GAME



2019 Los	Ange	les l	Ran	าร											
Game	W/L	P/S	Т	S	Α	Sk	Yds	Int	Yds	Lg	TD	PD	FF	FR	Yds
at CAR 9/8	W	1/1	0	0	0	0.0	0.0	0	0	Õ	0	0	0	0	0
NO 9/15	W	1/1	1	0	1	0.0	0.0	0	0	0	0	0	0	0	0
at Cle 9/22	W	1/1	1	0	1	0.0	0.0	0	0	0	0	0	0	0	0
TB 9/29	L	1/1	3	3	0	1.0	3.0	0	0	0	0	0	0	0	0
at Sea 10/3	L	1/1	6	3	3	0.0	0.0	0	0	0	0	0	0	0	0
SF 10/13	L	1/1	6	5	1	0.0	0.0	0	0	0	0	0	0	0	0
at Atl 10/20	W	1/1	1	1	0	0.0	0.0	0	0	0	0	0	0	0	0
Cin 10/27	W	1/0	1	1	0	0.0	0.0	0	0	0	0	0	0	0	0
at Pit 11/10	L	1/1	1	0	1	0.0	0.0	0	0	0	0	0	0	0	0
Chi 11/17	W	1/1	5	2	3	0.0	0.0	0	0	0	0	0	0	0	0
Bal 11/25	L	1/1	3	2	1	0.0	0.0	0	0	0	0	0	0	0	0
at Ari 12/1	W	1/1	4	3	1	1.0	7.0	0	0	0	0	0	0	0	0
Sea 12/8	W	1/1	1	0	1	0.0	0.0	0	0	0	0	0	0	0	0
at Dal 12/15	L	1/1	4	2	2	0.0	0.0	0	0	0	0	0	0	0	0
at SF 12/21															
Ari 12/29															
Totals	8-6	14/13	37	22	15	2.0	10.0	0	0	0	0	0	0	0	0

Totals	13-3	0/0	0	0	0	0.0	0	0	0	0	0	0	0	0	0
SF 12/30	W	0/0					De	eclare	ed inac	tive					
at Ari 12/23	W	0/0					De	eclare	ed inac	tive					
Phi 12/16	L	0/0					De	eclare	ed inac	tive					
at Chi 12/9	L	0/0					De	eclare	ed inac	tive					
at Det 12/2	W	0/0					De	eclare	ed inac	tive					
KC 11/19	W	0/0					De	eclare	ed inac	tive					
Sea 11/11	W	0/0					De	eclare	ed inac	tive					
at NO 11/4	L	0/0					De	eclare	ed inac	tive					
GB 10/28	W	0/0					De	eclare	ed inac	tive					
at SF 10/21	W	0/0					De	eclare	ed inac	tive					
at Den10/14	W	0/0					De	eclare	ed inac	tive					
at Sea 10/7	W	0/0					De	eclare	ed inac	tive					
Min 9/27	W	0/0					De	eclare	ed inac	tive					
LAC 9/23	W	0/0					De	clare	ed inac	tive					
Ari 9/16	W	0/0					De	clare	ed inac	tive					
at Oak 9/10	W	0/0	-	•		•			ed inac				•		
Game	W/L	P/S	T	S	Α	Sk	Yds	Int	Yds	La	TD	PD	FF	FR	Yds
2018 Los	Ange	les l	Ram	าร											

2018 Postseason

Game	W/L	P/S	Т	S	Α	Sk	Yds	Int	Yds	Lg	TD	PD	FF	FR	Yds	
Dal 1/12/19 *	W	0/0					De	clare	d inac	tive						
at NO 1/20/19	^W	0/0					De	clare	d inac	tive						
NE 2/3/19!	L	0/0			Declared inactive Declared inactive											
To Calle	0.4	0.10	_	_	_	~ ~	~ ~	_	_	_	_	_	_	_		



TRANSACTIONS: Selected by the Rams in the third round (69th overall) of the 2017 NFL Draft (4/29/17).

PRO: Started 26-of-37 games career played...leads the Rams in receptions (83) and receiving yards (1,031) through Week 15... recorded first 1,000-yard season of his career in 2019...led the Rams in receiving yards (869) and ranked second in receptions (62) in his rookie season...named to the PFWA All-Rookie team in 2017.

2019 SEASON: Enters third professional season with the Rams...returned from season-ending injury in 2018...recorded first 1,000 yard season of his professional career...established career-high 220 receiving yards in Week 8 vs. Cincinnati... has recorded a single-season high in receiving yards with 1,031...attempted one pass, which landed incomplete...at Dallas (12/15): Started at wide receiver...caught six passes for 41 yards...caught one touchdown, his career-best eighth of the season...vs. Seattle (12/8): Caught four passes for 45 yards... caught his seventh touchdown pass of the season, giving him a single-season career-high...at Arizona (12/1): Started at wide receiver...caught six passes for 65 yards...caught his sixth touchdown of the season and the 17th of his career...averaged 10.8 yards per catch...vs. Baltimore (11/25): Started at wide receiver...caught six passes for 35 yards, establishing a single-season career high in receiving yards...vs. Chicago (11/17): Started at wide receiver...caught three passes for 53 yards... connected with QB Jared Goff on a 50-yard completion, the third time this season the duo connected on a 50-plus-yard completion...at Pittsburgh (11/10): Started at wide receiver... targeted four times...played 71 offensive snaps (92 percent)... vs. Cincinnati (10/27): Started at wide receiver...totaled a career-high 220 receiving yards on seven catches...caught one touchdown on a 65-yard completion...had 165 receiving yards in the first half, the most by a Rams receiver in a half since 1999...became 15th player in franchise history to total 200-plus receiving yards in a game...most receiving yards in a game by a Ram since 1997...at Atlanta (10/20): Started at wide receiver... caught a team-high six passes for 50 yards...long reception of 17 yards...eclipsed the 2,000-yard receiving threshold for his career...vs. San Francisco (10/13): Started at wide receiver... caught four passes for 17 yards...played 45 offensive snaps (85 percent)...at Seattle (10/3): Caught nine passes for 117 yards... recorded over 100 receiving yards in fourth-consecutive game for the first time in his career...caught 15th-career touchdown... played 48 offensive snaps...vs. Tampa Bay (9/29): Started at wide receiver...caught nine passes for 121 yards...recorded his second-consecutive 100-yard game...caught his third touchdown of the year and his 14th from QB Jared Goff...played 92 offensive snaps (94 percent)...at Cleveland (9/22): Started at wide receiver...recorded a career-high 11 catches for 102 yards and two touchdowns...second multi-touchdown game of his career... caught his 12th and 13th touchdowns from QB Jared Goff, the most of any receiver Goff has played with...played all but one snap on offense...vs. New Orleans (9/15): Started at wide receiver...notched five receptions for 120 yards...long reception of 66 yards in fourth quarter, which was L.A.'s longest play from scrimmage since his 70-yard reception in Week 4 of the 2018 season...added one rushing attempt for six yards...at Carolina

(9/8): Started in first appearance following a season-ending injury in 2018...posted seven receptions for 46 yards...averaged 6.6 yards per reception...played 69 snaps in first game action since Week 10 of 2018.

2018 SEASON: Placed on injured reserve (11/19/18)...at Oakland (9/10): Started at wide receiver...hauled in five receptions for 52 yards and one touchdown...vs. Arizona (9/16): Notched six receptions for 63 yards...served as the holder on one successful field goal and PAT attempt...vs. Chargers (9/23): Tallied four catches for 71 yards and a touchdown...registered a long of 53 yards...crossed the 1,000-yard receiving mark for his career... added one rushing attempt...vs. Vikings (9/27): Posted personal bests across the board including nine receptions for 162 yards and two touchdowns...averaged 18.0 yards per reception...recorded a new career-long 70-yard reception for a touchdown...also the longest scoring play for the team this season...added one punt return for four yards...at Seattle (10/7): Notched six catches for 90 yards and one touchdown...his third-consecutive game with a touchdown catch...averaged 15.0 yards per reception...left the game with an injury and did not play the second half...at Denver (10/14): Started at wide receiver...played 28 offensive snaps prior to leaving the game due to injury...recorded one rushing attempt for 12 yards...at San Francisco (10/21): Declared inactive...vs. Green Bay (10/28): Declared inactive...at New Orleans (11/4): Started at wide receiver...caught five passes for 89 yards, one touchdown and an average of 17.8 yards per catch...his longest reception was a 41-yard touchdown in the fourth quarter...set a new single-season career-high with six receiving touchdowns... named an honorary team captain...vs. Seattle (11/11): Started at wide receiver...hauled in five passes for 39 yards prior to leaving the game with an injury in the fourth quarter ... recorded his 100th career reception to become the 60th player to reach the century mark for receptions in Rams history...his longest reception was 25 yards.

2017 SEASON: Started in six-of-15 games and played in one postseason game...tallied 62 receptions for 869 yards and five touchdowns in regular season action...led the team in receiving yards...set the Rams rookie record for receptions...named to PFWA All-Rookie team...Wild Card vs. Atlanta (1/6/18): Saw action at wide receiver...tallied eight receptions for 69 yards and one touchdown...became the first Rams rookie in franchise history to catch eight passes in a postseason game...at Tennessee (12/24): Started at wide receiver...registered four receptions for 65 yards and one touchdown...vs. Philadelphia (12/10): Started at wide receiver...hauled in five receptions for a career-high 118 yards, including a career-long 64-yard reception and one touchdown... posted his second-career 100-plus yard game...at Arizona (12/3): Started at wide receiver...registered five receptions for 68 yards... vs. New Orleans (11/26): Saw action at wide receiver ... recorded a career high in receptions (eight) for 116 receiving yards...first 100-plus yard game of his career...at Minnesota (11/19): Started at wide receiver...hauled in six receptions for 64 yards...at New York Giants (11/5): Made first career start at wide receiver... recorded three receptions for 54 yards...vs. Arizona (10/22): Saw action at wide receiver...hauled in four receptions for 51 yards and a touchdown...at Dallas (10/1): Saw action at wide receiver...had five receptions for 60 yards and a touchdown...vs. Indianapolis

(9/10): Saw action at wide receiver and had four receptions for a game-high 76 yards and a touchdown.

COLLEGE: Kupp was a consensus FCS All-American for the four-straight seasons...earned First-Team All-America honors on all eight 2016 teams announced, bringing his total of All-America honors won in four seasons to 30 (all first-team, including nine in 2013, six in 2014, seven in 2015 and eight in 2016)...in addition, he earned 14 different national player of the year accolades in his career and was a three-time Academic All-America selection... in 2016, Kupp became the first wide receiver and just the fourth player overall in the 54-year history of the Big Sky Conference to earn First Team All-Big Sky honors four seasons...in 2015, Kupp became only the second wide receiver in 42 years to capture the Big Sky Conference Offensive MVP Award, then became one of only 10 repeat winners in league history in 2016...also a two-time team co-captain, honored four times on the Big Sky Conference All-Academic team and was twice selected as an Academic All-Star by the FCS Athletic Director's Association...he was honored as Big Sky Conference Player of the Week six times in his career - four times on offense and twice on special teams... Kupp established 15 FCS, 11 Big Sky and 26 EWU records in his illustrious 52-game Eastern career (all as a starter), and added

a collegiate all-division mark...his 6,464 yards, 428 receptions, 73 touchdown catches, 124.3 average yards per game and 1.40 average touchdowns per game were all FCS records.

PERSONAL: Attended Davis High School where he was a twoway All-State selection...earned First-Team 4A All-State honors as a defensive back and honorable mention accolades as a wide receiver from the Associated Press...finished his senior season with 60 receptions for 1,059 yards (17.7 per catch) and 18 touchdowns, and scored 22 total touchdowns to set a school record...married to the former Anna Croskrey...parents are Craig and Karin Kupp, who were both inducted into the Pacific Lutheran University Hall of Fame in 2003...his father was a fifth-round draft pick by the New York Giants in 1990 and played in 1991 for the Phoenix Cardinals and the Dallas Cowboys...his grandfather, Jake Kupp, was an offensive lineman for the University of Washington and was drafted by the Dallas Cowboys in the 1964 NFL draft and played from 1964-75 with stints with the Washington Redskins, New Orleans Saints and Atlanta Falcons... he was named to the NFL All-Rookie team and was inducted into the New Orleans Saints Hall of Fame in 1991...earned his bachelor's degree in economics. He and his wife, Anna, have one son.

COOPER KUPP NFL STATISTICS



DEGL		054	2011
REGU	ΠΔR	SEA	SON

				Receivi	ng				Rushi	ing		
Year	Team	G/S	No.	Yards	Avg.	Long	TD	Att.	Yards	Avg.	Long	TD
2017	Los Angeles Rams	15/6	62	869	14.0	64	5	0	0	0.0	0	0
2018	Los Angeles Rams	8/8	40	566	14.2	70t	6	4	25	6.3	12	0
2019	Los Angeles Rams	14/12	83	1,031	12.4	66	8	2	4	2.0	6	0
Totals	G	37/26	185	2,466	13.3	70t	19	6	29	4.8	12	0

POSTSEASON

				Receivi	ng				Rusn	ıng		
Year	Team	G/S	No.	Yards	Avg.	Long	TD	Att.	Yards	Avg.	Long	TD
2017	Los Angeles Rams	1/0	8	69	8.6	15	1	0	0	0.0	0	0
Totals	9	1/0	8	69	8.6	15	1	0	0	0.0	0	0

Additional Career Statistics: Returned one punt for four yards vs. Minnesota (9/27/18)...career passing stats: 0/2.

Rushing

Duching

COOPER KUPP GAME-BY-GAME



2019 Los Angeles Rams

			Lec	eiviiig					rusiiii	II I		
Game	W/L	P/S	No.	Yards	Avg.	Long	TD	Att.	Yards	Ăvg.	Long	TD
at Car 9/8	W	1/1	7	46	6.6	10	0	0	0	0	0	0
NO 9/15	W	1/1	5	120	24.0	66	0	1	6	6.0	6	0
at Cle 9/22	W	1/1	11	101	9.3	22	2	0	0	0.0	0	0
TB 9/29	L	1/1	9	121	13.4	29	1	1	-2	-2.0	-2	0
at Sea 10/3	L	1/0	9	117	13.0	26	1	0	0	0.0	0	0
SF 10/13	L	1/1	4	17	4.3	6	0	0	0	0.0	0	0
at Atl 10/20	W	1/1	6	50	8.3	17	0	0	0	0.0	0	0
Cin 10/27	W	1/1	7	220	31.4	65	1	0	0	0.0	0	0
at Pit 11/10	L	1/1	0	0	0.0	0	0	0	0	0.0	0	0
Chi 11/17	W	1/1	3	53	17.7	50	0	0	0	0.0	0	0
Bal 11/25	L	1/1	6	35	5.8	9	0	0	0	0.0	0	0
at Ari 12/1	W	1/1	6	65	10.8	27	1	0	0	0.0	0	0
Sea 12/8	W	1/0	4	45	11.3	21	1	0	0	0.0	0	0
at Dal 12/15	L	1/1	6	41	6.8	11	1	0	0	0.0	0	0
SF TBD												
Ari 12/29												
Totals	8-6	14/12	83	1,031	12.4	66	8	2	4	2.0	6	0

2018 Los Angeles Rams Receiving Game W/I P/S No Vards A

Game	W/L	P/S	No.	Yards	Avg.	Long	TD	Att.	Yards	Avg.	Long	TD
at Oak 9/10	W	1/1	5	52	10.4	12	1	2	10	8.0	12	0
Ari 9/16	W	1/1	6	63	10.5	29	0	0	0	0.0	0	0
LAC 9/23	W	1/1	4	71	17.8	53t	1	1	-3	-3.0	-3	0
Min 9/27	W	1/1	9	162	18.0	70t	2	0	0	0.0	0	0
at Sea 10/7	W	1/1	6	90	15.0	27	1	0	0	0.0	0	0
at Den 10/14	W	1/1	0	0	0.0	0	0	1	12	12.0	12	0
at SF 10/21	W	0/0			De	clared i	nactiv	е				
GB 10/28	W	0/0			De	clared i	nactiv	е				
at NO 11/4	L	1/1	5	89	17.8	41t	1	0	0	0.0	0	0
Sea 11/11	W	1/1	5	39	7.8	25	0	0	0	0.0	0	0
KC 11/19	W	0/0			Inju	ared res	serve ((IR)				
at Det 12/2								` ,				
at Chi Phi 12/9												
Phi 12/16												
at Ari 12/23												
SF 12/30												
Totals	10-1	8/8	40	566	14.2	70t	6	4	25	6.3	12	0

2017 Los Angeles Rams Receiving

			Rec	eiving					Kusni	ng		
Game	W/L	P/S	No.	Yards	Avg.	Long	TD	Att.	Yards	Ävg.	Long	TD
Ind 9/10	W	1/0	4	76	19.0	28	1	0	0	0.0	0	0
Was 9/17	L	1/0	3	33	11.0	17	0	0	0	0.0	0	0
at SF 9/21	W	1/0	2	17	17.0	13	0	0	0	0.0	0	0
at Dal 10/1	W	1/0	5	60	12.0	24	1	0	0	0.0	0	0
Sea 10/8	L	1/0	3	44	14.7	19	0	0	0	0.0	0	0
at Jax 10/15	W	1/0	2	35	17.5	22	0	0	0	0.0	0	0
Ari 10/22	W	1/0	4	51	12.8	18	1	0	0	0.0	0	0
at NYG 11/5	W	1/1	3	54	18.0	35	0	0	0	0.0	0	0
Hou 11/12	W	1/0	6	47	7.8	19	0	0	0.	0.0	0	0
at Min 11/19	L	1/1	6	64	10.7	23	0	0	0	0.0	0	0
NO 11/26	W	1/0	8	116	14.5	53	0	0	0	0.0	0	0
at Ari 12/3	W	1/1	5	68	13.6	25	0	0	0	0.0	0	0
Phi 12/10	L	1/1	5	118	23.6	64	1	0	0	0.0	0	0
at Sea 12/17	W	1/1	2	21	10.5	15	0	0	0	0.0	0	0
at Ten 12/24	W	1/1	4	65	16.3	34	1	0	0	0.0	0	0
SF 12/31	L				Dic	d Not P	ay					
Totals	11-5	15/6	62	869	14.0	64	5	0	0	0.0	0	0
2017 Postseas	on											
Atl 1/6/18	L	1/0	8	69	8.6	15	1	0	0	0.0	0	0
Totals	0-1	1/0	8	69	8.6	15	1	0	0	0.0	0	0



TRANSACTIONS: Signed with the Los Angeles Rams as an undrafted free agent (5/6/16).

PRO: Fourth-year pro, has played in all 62 regular season games (35 starts) and four postseason games (three starts) since joining the team as an undrafted free agent in 2016...selected to the 2018 Pro Bowl as a special teamer...earned Associated Press Second-Team All-Pro honors for his performance on special teams in 2018...tallied 293 career tackles (186 solo), 7.5 sacks, five interceptions and 25 passes defensed...registered first-career sack and first-career interception in Week 16 win over the Titans to clinch the NFC West for the first time since 2003.

2019 SEASON: Enters fourth professional season with the Rams...leads the Rams defense with 124 tackles through 14 games...became the 14th player in franchise history to record 250 tackles with the organization following a 12-tackle output in Week 12 against Baltimore...at Dallas (12/15): Started at linebacker... posted 12 tackles (four solo), his sixth double-digit tackle output of the season...played 67 defensive snaps (96 percent)...vs. Seattle (12/8): Started at linebacker...recorded 10 tackles (eight solo), his fifth double-digit tackle output of the season...added one tackle for loss...played all 67 defensive snaps...at Arizona (12/1): Started at linebacker...tallied a team-high eight tackles (six solo)...surpassed the 100-tackle milestone for the secondconsecutive season...recorded 1.0 sack for a loss of 11 yards...vs. Baltimore (11/25): Started at linebacker...tallied 12 tackles (five solo), his fourth double-digit tackle output through 11 games... played all 78 defensive snaps...vs. Chicago (11/17): Started at linebacker...recorded three tackles (one solo) while playing all 76 defensive snaps...at Pittsburgh (11/10): Started at linebacker... tallied 13 tackles (eight solo)...forced a fumble for the second time in 2019 season and recovered his third fumble of the year... added one tackle for loss...played all 74 defensive snaps...vs. Cincinnati (10/27): Started at linebacker...recorded eight tackles (five solo)...tallied 0.5 sack for a three yard loss...added one QB hit...at Atlanta (10/20): Started at linebacker...recorded three solo tackles...sacked QB Matt Ryan for his first sack of the season and the sixth of his career...snared one interception, the sixth of his career...added two tackles for loss, one quarterback hit and one pass defensed...vs. San Francisco (10/13): Started at linebacker...tied a career-high with 14 tackles (nine solo)... had one pass defensed...played all 78 defensive snaps and 11 special teams plays (42 percent)...at Seattle (10/3): Started at linebacker...recorded seven tackles (three solo)...recovered a fumble, his second of the season...played all 74 defensive snaps and nine plays on special teams...vs. Tampa Bay (9/29): Started at linebacker...recorded eight tackles (three solo)... played all 74 defensive snaps and 10 special teams snaps (26 percent)...at Cleveland (9/22): Started at linebacker...recorded four tackles (three solo)...two passes defensed...played all 72 snaps defensively and seven special teams snaps (29 percent)... vs. New Orleans (9/15): Started at linebacker...posted a teamhigh eight tackles (five solo)...two passes defended...one of three players to play all 65 defensive snaps...played nine snaps (33 percent) on special teams...at Carolina (9/8): Started at linebacker...forced second career fumble and recovered the ball to put a stop to Carolina's opening series...recorded an interception in the fourth quarter, fifth of his career and first of the season...

added a team-high 14 total tackles, including eight solo...added two passes defended...one of two players to play all 67 snaps on defense.

2018 SEASON: Started all 16 regular season games and three

postseason contests, including Super Bowl LIII...led the team with 125 tackles (90 solo), 4.0 sacks, 13 passes defensed, 4.0 sacks and three interceptions including one returned for a touchdown... his 125 tackles were the 10th-most in the NFL in 2018...added two blocked punts and one punt deflection...at Oakland (9/10): Started at linebacker and saw action on special teams...recorded a team-high 13 tackles (11 solo), one interception and one pass defensed...vs. Chargers (9/23): Recorded a team-leading 10 tackles (five solo), one pass defensed and a blocked punt, the third of his career...all three blocked punts have come since the beginning of the 2017 season...played all 52 defensive snaps... vs. Minnesota (9/27): Notched nine total tackles (five solo), two passes defensed and one tackle for loss...played all 74 defensive snaps...at Seattle (10/7): Tallied eight tackles (three solo) and two passes defensed...recorded a pass deflection in four of the first five games of the season...his second consecutive game with multiple passes defensed...played all 60 defensive snaps...deflected a punt in the first quarter...at Denver (10/14): Started at linebacker and saw action on special teams...recorded five tackles (four solo) and two passes defensed...his third consecutive game with multiple passes defensed...played all 66 defensive snaps...at San Francisco (10/21): Started at linebacker and saw action on special teams...notched a teamhigh 10 tackles (eight solo), 2.0 sacks, three tackles for loss and two quarterback hits...blocked a punt out of the end zone for a safety...his second blocked punt of the season and the fourth of his career...marks his second-consecutive season with multiple blocked punts...vs. Green Bay (10/28): Started at linebacker and saw action on special teams...tallied a team-high eight tackles (seven solo), one tackle for loss and one quarterback hit...recorded 1.0 sack for a 14-yard loss...recorded a sack in consecutive weeks for the first time in his career...vs. Seattle (11/11): Started at linebacker and saw action on special teams... shared the team lead in tackles with nine (six solo) and one for loss and one pass deflection... played 67-of-68 defensive snaps... at Detroit (12/2): Started at linebacker and saw action on special teams...totaled four tackles (two solo) including two for loss, 1.0 sack, one quarterback hit and one pass defensed...at Chicago (12/9): Started at linebacker and saw action on special teams... notched six tackles (five solo) including one for loss...reached 100 total tackles in a single season for the first time in his career...at Arizona (12/23): Started at linebacker and saw action on special teams...posted a team-leading nine tackles (seven solo) on defense...added one pass defensed...vs. San Francisco (12/30): Started at linebacker and saw action on special teams...totaled four tackles (three solo) and two passes defensed...notched two interceptions and returned one for his first touchdown of his career...marked his second and third interceptions of the season... Divisional Round vs. Dallas (1/12/19): Started at linebacker and saw action on special teams...tied for the team lead in tackles with seven (five solo) including one tackle for loss...added one pass defensed and one quarterback hit... Championship Round at New Orleans (1/20/19): Started at linebacker and saw action

on special teams...led the team with 12 tackles (11 solo), a new postseason career high...played all 67 defensive snaps...**Super Bowl LIII (2/3/19):** Started at linebacker and saw action on special teams...played all 72 defensive snaps...led the team with 10 tackles (six solo)...added two passes defensed and his first-career postseason interception.

2017 SEASON: Played in all 16 games with four starts and played in one postseason game...recorded 31 tackles (19 solo), one sack, three passes defensed, one forced fumble and one interception...vs. Indianapolis (9/10): Saw action at linebacker and forced a fumble and added solo one tackle...also tallied one special teams tackle...at San Francisco (9/21): Saw action at linebacker and on special teams and registered one solo tackle... at Jacksonville (10/16): Saw action at outside linebacker and on special teams...collected two tackles...blocked a punt that was returned for a touchdown...vs. Arizona (10/22): Saw action at outside linebacker and on special teams...registered his first career pass defensed...tallied three special teams tackles...at New York Giants (11/5): Saw action on defense and on special teams...collected two solo tackles and one pass defensed... blocked a Brad Wing punt in the third quarter...his second blocked punt of the season...vs. Philadelphia (12/10): Started at outside linebacker...recorded four tackles (three solo) and one quarterback hit...added one tackle on special teams...at Seattle (12/17): Saw action on defense and on special teams...collected four tackles (two solo), including one for loss...added two tackles on special teams...at Tennessee (12/24): Started at linebacker for an injured LB Mark Barron and saw action on special teams...recorded a career-high seven tackles (three solo), including one for loss... also notched one pass defensed, his first career interception and a sack...vs. San Francisco (12/31): Started at linebacker and saw action on special teams...totaled a career-high eight tackles (five

solo)...Wild Card vs. Atlanta (1/6/18): Saw action at linebacker and on special teams...notched one special teams tackle.

2016 SEASON: Played in all 16 games on defense and special teams...finished his rookie season with 13 tackles and nine special teams tackles...recipient of the Carroll Rosenbloom Memorial Award as the club's top rookie...vs. New York Giants (10/23): Recorded a personal-best two special teams tackles...vs. Miami (11/20): Played on defense and special teams...recorded his first career tackle...at New Orleans (11/27): Registered two tackles (one solo)...added one special teams tackle...at New England (12/4): Notched a career-high six tackles (five solo)... added one special teams tackle...vs. Arizona (1/1): Led the team with two special teams tackles.

COLLEGE: Played in 49 games...registered 178 career tackles (100 solo), 12.0 sacks, six passes defensed, three forced fumble, and two fumble recoveries...in 2015, started all 13 games... garnered 65 tackles (39 solo), 6.0 sacks, and two passes defensed...named honorable mention All-Pac-12...finished 10th in the Pac-12 in sacks (6.0)...in 2014, played in all 14 games with four starts...collected 37 tackles (22 solo), 1.0 sack, one forced fumble, and one fumble recovery...in 2013, started all 13 games at defensive end...made 62 tackles, 5.0 sacks, two passes defensed, one forced fumble and one fumble recovery...in 2012, played in nine games, had 14 tackles (six solo) and one forced fumble.

PERSONAL: Attended Mount Miguel High School...named first-team All-CIF San Diego Section and First-Team All-East County as both a junior and senior at defensive end...as a senior, helped Mount Miguel to an 8-2 record and a berth in the quarterfinals of the CIF San Diego Section Division IV playoffs...also played basketball.

CORY LITTLETON NFL STATISTICS



					REC	BULAR	SEASC	N							
			Tackle	es					Inter	ception	S		Fur	nbles	
Year	Team	G/S	Total	Solo	Asst.	Sacks	Yards	Int.	Yards	Long	TD	PD	FF	FR	Yards
2016	Los Angeles Rams	16/1	13	8	5	0.0	0.0	0	0	0	0	0	0	0	0
2017	Los Angeles Rams	16/4	31	19	12	1.0	6.0	1	2	0	0	4	1	0	0
2018	Los Angeles Rams	16/16	125	90	35	4.0	43.0	3	48	0	1	13	0	0	0
<u>2019</u>	Los Angeles Rams	14/14	124	69	55	2.5	22.0	2	32	26	0	8	2	3	6
Totals		60/33	293	186	107	7.5	71.0	6	82	26	1	25	3	3	6

POSTSEASON

			таскі	es					inter	ception	S		Fur	nbies	
Year	Team	G/S	Total	Solo	Asst.	Sacks \	Yards	Int.	Yards	Long	TD	PD	FF	FR	Yards
2017	Los Angeles Rams	1/0	0	0	0	0.0	0.0	0	0	0	0	0	0	0	0
2018	Los Angeles Rams	3/3	29	22	7	0.0	0.0	1	0	0	0	3	0	0	0
Totals	•	4/3	29	22	7	0.0	0.0	1	0	0	0	3	0	0	0

Additional Career Statistics: Blocked Punt: 2018 (2), 2017 (2); Deflected Punt: 2018 (1); Special Teams Tackles: 2017: (7), 2016: (9); Postseason: 2018 (1).

CORY LITTLETON GAME-BY-GAME



TD PD FF FR Yds

2019 Los			Ran												
Game	W/L	P/S	Т	S	Α	Sk	Yds	Int	Yds	Lg	TD	PD	FF	FR	Yds
at CAR 9/8	W	1/1	14	8	6	0.0	0.0	1	26	26	0	2	1	1	3
NO 9/15	W	1/1	8	5	3	0.0	0.0	0	0	0	0	2	0	0	0
at Cle 9/22	W	1/1	4	3	1	0.0	0.0	0	0	0	0	2	0	0	0
TB 9/29	L	1/1	8	3	5	0.0	0.0	0	0	0	0	0	0	0	0
at Sea 10/3	L	1/1	7	3	4	0.0	0.0	0	0	0	0	0	0	0	0
SF 10/13	L	1/1	14	9	5	0.0	0.0	0	0	0	0	1	0	1	0
at Atl 10/20	W	1/1	3	3	0	1.0	8.0	1	6	6	0	1	0	0	0
Cin 10/27	W	1/1	8	4	4	0.5	3.0	0	0	0	0	0	0	0	0
at Pit 11/10	L	1/1	13	8	5	0.0	0.0	0	0	0	0	0	1	1	3
Chi 11/17	W	1/1	3	1	2	0.0	0.0	0	0	0	0	0	0	0	0
Bal 11/25	L	1/1	12	4	8	0.0	0.0	0	0	0	0	0	0	0	0
at Ari 12/1	W	1/1	8	6	2	1.0	11.0	0	0	0	0	0	0	0	0
Sea 12/8	W	1/1	10	8	2	0.0	0.0	0	0	0	0	0	0	0	0
at Dal 12/15	L	1/1	12	4	8	0.0	0.0	0	0	0	0	0	0	0	0
at SF 12/21															
Ari 12/29															
Totals	8-6	14/14	124	69	55	2.5	22.0	2	32	26	0	8	2	3	6

2018 Los		les l	Ran	าร											
Game	W/L	P/S	Т	S	Α	Sk	Yds	Int	Yds	Lg	TD	PD	FF	FR	Yds
at Oak 9/10	W	1/1	13	11	2	0.0	0.0	1	7	0	0	1	0	0	0
Ari 9/16	W	1/1	3	3	0	0.0	0.0	0	0	0	0	0	0	0	0
LAC 9/23	W	1/1	10	5	5	0.0	0.0	0	0	0	0	1	0	0	0
Min 9/27	W	1/1	9	5	4	0.0	0.0	0	0	0	0	2	0	0	0
at Sea 10/7	W	1/1	8	3	5	0.0	0.0	0	0	0	0	2	0	0	0
at Den 10/14	W	1/1	5	4	1	0.0	0.0	0	0	0	0	2	0	0	0
at SF 10/21	W	1/1	10	8	2	2.0	19.0	0	0	0	0	0	0	0	0
GB 10/28	W	1/1	8	7	1	1.0	14.0	0	0	0	0	0	0	0	0
at NO 11/4	L	1/1	9	7	2	0.0	0.0	0	0	0	0	0	0	0	0
Sea 11/11	W	1/1	8	6	2	0.0	0.0	0	0	0	0	1	0	0	0
KC 11/19	W	1/1	8	7	1	0.0	0.0	0	0	0	0	0	0	0	0
at Det 12/2	W	1/1	4	2	2	1.0	10.0	0	0	0	0	1	0	0	0
at Chi 12/9	L	1/1	7	5	2	0.0	0.0	0	0	0	0	0	0	0	0
Phi 12/16	L	1/1	10	7	3	0.0	0.0	0	0	0	0	0	0	0	0
at Ari 12/23	W	1/1	9	7	2	0.0	0.0	0	0	0	0	1	0	0	0
SF 12/30	W	1/1	4	3	1	0.0	0.0	2	41	22	1	2	0	0	0
Totals	13-3	16/16	125	90	35	4.0	43.0	3	48	22	1	13	0	0	0

2018 Postseason Game W/L
 2018 Postseason

 Game
 W/L
 P/S
 T
 S
 A
 Sk
 Yds
 Int
 Yds
 Lg
 TD
 PD
 FF
 FR
 Y

 Dal 1/12/19 *
 W
 1/1
 7
 5
 2
 0.0
 0.0
 0
 0
 0
 1
 0
 0
 0
 0
 0
 0
 0
 0
 0
 0
 0
 0
 0
 0
 0
 0
 0
 0
 0
 0
 0
 0
 0
 0
 0
 0
 0
 0
 0
 0
 0
 0
 0
 0
 0
 0
 0
 0
 0
 0
 0
 0
 0
 0
 0
 0
 0
 0
 0
 0
 0
 0
 0
 0
 0
 0
 0
 0
 0
 0
 0
 0
 0
 0
 0
 0
 0
 0
 0
 0
 0
 0
 0<

Super Bowl LIII

2017 Los	Ange	les	Rar	ns
Game	W/L	P/S	Т	S
1 10/40	101	410		

Game	W/L	P/S	Т	s	Α	Sk	Yds	Int	Yds	Lg	TD	PD	FF	FR	Yds
Ind 9/10	W	1/0	1	1	0	0.0	0.0	0	0	Õ	0	0	1	0	0
Was 9/17	L	1/0	0	0	0	0.0	0.0	0	0	0	0	0	0	0	0
at SF 9/21	W	1/0	1	1	0	0.0	0.0	0	0	0	0	0	0	0	0
at Dal 10/1	W	1/0	0	0	0	0.0	0.0	0	0	0	0	0	0	0	0
Sea 10/8	L	1/1	2	2	0	0.0	0.0	0	0	0	0	0	0	0	0
at Jax 10/15	W	1/0	2	0	2	0.0	0.0	0	0	0	0	0	0	0	0
Ari 10/22	W	1/0	0	0	0	0.0	0.0	0	0	0	0	1	0	0	0
at NYG 11/5	W	1/0	2	2	0	0.0	0.0	0	0	0	0	1	0	0	0
Hou 11/12	W	1/0	0	0	0	0.0	0.0	0	0	0	0	1	0	0	0
at Min 11/19	L	1/0	0	0	0	0.0	0.0	0	0	0	0	0	0	0	0
NO 11/26	W	1/0	0	0	0	0.0	0.0	0	0	0	0	0	0	0	0
at Ari 12/3	W	1/0	0	0	0	0.0	0.0	0	0	0	0	0	0	0	0
Phi 12/10	L	1/1	4	3	1	0.0	0.0	0	0	0	0	0	0	0	0
at Sea 12/17	W	1/0	4	2	2	0.0	0.0	0	0	0	0	0	0	0	0
at Ten 12/24	W	1/1	7	3	4	1.0	6.0	1	2	0	0	1	0	0	0
SF 12/31	L	1/1	8	5	3	0.0	0.0	0	0	0	0	0	0	0	0
Totals	11-5	16/4	31	19	12	1.0	6.0	1	2	0	0	4	1	0	0

2016 Los A	Angel	es R	ams	s											
Game	W/L	P/S	Т	S	Α	Sk	Yds	Int	Yds	Lg	TD	PD	FF	FR \	/ds
at SF 9/12	L	1/0	0	0	0	0.0	0.0	0	0	Õ	0	0	0	0	0
Sea 9/18	W	1/0	0	0	0	0.0	0.0	0	0	0	0	0	0	0	0
at TB 9/25	W	1/0	0	0	0	0.0	0.0	0	0	0	0	0	0	0	0
at Ari 10/2	W	1/0	0	0	0	0.0	0.0	0	0	0	0	0	0	0	0
Buf 10/9	L	1/0	0	0	0	0.0	0.0	0	0	0	0	0	0	0	0
at Det 10/16	L	1/0	0	0	0	0.0	0.0	0	0	0	0	0	0	0	0
NYG 10/23	L	1/0	0	0	0	0.0	0.0	0	0	0	0	0	0	0	0
Car 11/6	L	1/0	0	0	0	0.0	0.0	0	0	0	0	0	0	0	0
at NYJ 11/13	W	1/0	0	0	0	0.0	0.0	0	0	0	0	0	0	0	0
Mia 11/20	L	1/0	1	0	1	0.0	0.0	0	0	0	0	0	0	0	0
at NO 11/27	L	1/0	2	1	1	0.0	0.0	0	0	0	0	0	0	0	0
at NE 12/4	L	1/0	6	5	1	0.0	0.0	0	0	0	0	0	0	0	0
Atl 12/11	L	1/1	2	1	0	0.0	0.0	0	0	0	0	0	0	0	0
at Sea 12/15	L	1/0	2	1	1	0.0	0.0	0	0	0	0	0	0	0	0
SF 12/24	L	1/0	0	0	0	0.0	0.0	0	0	0	0	0	0	0	0
Ari 1/1/17	L	1/0	0	0	0	0.0	0.0	0	0	0	0	0	0	0	0
Tatala	4 40	4014	40	•	_	~ ~	~ ~	•	^	•	^	•	•	•	

W/L P/S T S Atl 1/6/18 *
Totals L 1/0 0 0 0-1 1/0 0 0

^{*} Denotes NFC Wild Card Game



TRANSACTIONS: Selected by the Rams in the third round (79th overall) of the 2019 NFL Draft (4/26/19).

PRO: Has appeared in six games...recorded five tackles on defense and two on special teams.

2019 SEASON: Made NFL debut in Week 7 game at Atlanta where he recorded one tackle defensively...at Dallas (12/15): Declared inactive...vs. Seattle (12/8): Declared inactive...at Arizona (12/1): Recorded two solo tackles and added one pass defensed while playing 27 defensive snaps (42 percent)...vs. Baltimore (11/25): Recorded one solo tackle defensively while playing seven snaps (nine percent)...also played 18 snaps on special teams (67 percent)...vs. Chicago (11/17): Recorded one solo tackle defensively, while playing 15 snaps (20 percent)... added a tackle on special teams where he played 19 snaps (76 percent)...at Pittsburgh (11/10): Recorded one tackle on special teams where he played 28 snaps (78 percent)...vs. Cincinnati (10/27): Saw action on special teams where he played 14 snaps (58 percent)...at Atlanta (10/20): Made professional debut after being inactive for first six weeks of the season...recorded one solo tackle on defense while playing nine snaps (16 percent)...vs. San Francisco (10/13): Declared inactive...at Seattle (10/3): Declared inactive...vs. Tampa Bay (9/29): Declared inactive...at Cleveland (9/22): Declared inactive...vs. New Orleans (9/15): Declared inactive...at Carolina (9/8): Declared inactive.

COLLEGE: Two-year letterman at Michigan...played in 30 contests

during his career with 26 starts at cornerback...started every game at cornerback during the 2017 and 2018 seasons...recorded 17 pass breakups, three interceptions, an assisted sack, two tackles for loss and 38 total stops during his career...2018 All-Big Ten First-Team honoree...2017 All-Big Ten honorable mention...as a junior in 2018, earned second varsity letter...started all 13 games at cornerback...All-Big Ten First-Team (coaches)...All-Big Ten Third-Team (media)...named the team's defensive skill player of the year...registered 17 tackles, one interception and nine passed defensed...earned his first varsity letter as a sophomore in 2017... earned All-Big Ten honorable mention (media)...started all 13 games at cornerback...contributed 21 tackles, two tackles for loss, an assisted sack, two interceptions and eight pass breakups... earned his first career start at cornerback against Florida in the Advocare Classic...played in four games as a freshman in 2016... made college debut as backup cornerback vs. Hawaii...played on special teams against Colorado...saw action at cornerback vs. Penn State...played cornerback and special teams against Rutgers.

PERSONAL: Attended Loyola High School (2016) coached by Marvin Sanders...recorded 19 tackles, five pass breakups and one interception as a senior...caught 25 passes for 525 yards and seven touchdowns as a senior...participated in 2016 U.S. Army All-American Bowl...was enrolled in the College of Literature, Science and the Arts, majored in sociology at Michigan.

DAVID LONG JR. NFL STATISTICS



REGULAR SEASON

			Tackle	es				Inte	erceptio	ns			Fur	nbles	
Year	Team	G/S	Total	Solo	Asst.	Sacks	Yards	Int.	Yards	Long	TD	PD	FF	FR	Yards
2019	Los Angeles Rams	6/0	5	5	0	0.0	0.0	0	0	0	0	1	0	0	0
Totals	<u> </u>	6/0	5	5	0	0.0	0.0	0	0	0	0	1	0	0	0

Special Teams Tackles: 2019 (2)

DAVID LONG JR. GAME-BY-GAME



2019 Los A Game at CAR 9/8 NO 9/15	Ange W/L W	les i P/S 0/0 0/0	Ran T	ns S	Α	Sk		Int activ	е	Lg	TD	PD	FF	FR	Yds
at Cle 9/22	W	0/0						activ							
TB 9/29	L	0/0						activ							
at Sea 10/3	L	0/0						activ	-						
SF 10/13	L	0/0					In	activ	е						
at Atl 10/20	W	1/0	1	1	0	0.0	0.0	0	0	0	0	0	0	0	0
Cin 10/27	W	1/0	0	0	0	0.0	0.0	0	0	0	0	0	0	0	0
at Pit 11/10	L	1/0	0	0	0	0.0	0.0	0	0	0	0	0	0	0	0
Chi 11/17 Bal 11/25	W	1/0 1/0	1	1	0	0.0	0.0	0	0	0	0	0	0	0	0
at Ari 12/1	W	1/0	2	2	0	0.0	0.0	0	0	0	0	1	0	0	0
Sea 12/8	W	1/0	2	2	U	0.0		activ	0	U	U	'	U	U	U
at Dal 12/15	Ľ							activ							
at SF 12/21	_								-						
Ari 12/29															
Totals	8-6	6/0	5	5	0	0.0	0.0	0	0	0	0	1	0	0	0



TRANSACTIONS: Signed by the Rams as an unrestricted free agent (3/21/19)...declared free agent (3/13/19)...resigned with the Packers (4/17/15)...signed by Green Bay as a first-round draft choice (26th overall) in the 2009 NFL Draft (7/30/09).

PRO: Eleventh year pro...earned six Pro Bowl selections in his first nine seasons, two more than any Packers linebacker and tied with White for the second-most selections by a defensive player in team history, trailing only S Willie Wood (eight)...has 11.0 sacks in 15 career playoff games, the most in Packers franchise postseason history (since 1982) and tied for No. 5 in NFL playoff history...joined former DE Julius Peppers (84 and seven) as the only players in the NFL with 80-plus sacks (80) and five-plus interceptions (six) from 2009-17...named First-Team All-Pro by The Associated Press in 2010, the first Green Bay linebacker to earn that honor since Tim Harris in 1989. Finished second to Pittsburgh S Troy Polamalu in the AP's Defensive Player of the Year voting in 2010.

2019 SEASON: Enters first season as a Ram as a starter at OLB...at Dallas (12/15): Started at OLB...tallied six tackles (four solo) including one tackle for loss...played 48 defensive snaps (69 percent)...vs. Seattle (12/8): Started at OLB...recorded two tackles (one solo) and added one quarterback hit while playing 43 defensive snaps (64 percent)...at Arizona (12/1): Started at OLB...posted two tackles (one solo)...recorded 1.0 sack, bringing his season total to 8.0 while playing 33 defensive snaps (52 percent)...vs. Baltimore (11/25): Started at OLB...assisted on two tackles while playing 54 defensive snaps (69 percent)... vs. Chicago (11/17): Started at OLB...recorded two tackles (one solo) while playing 62 defensive snaps (82 percent)... at Pittsburgh (11/10): Started at OLB in return to action after missing three games with a broken jaw...recorded 1.0 sack for 5.0 yards...the sack gave him six-consecutive regular season games played with at least 1.0 sack, the longest streak in his career...added three tackles (two solo)...had one tackle for loss...tallied one quarterback hit and one pass defensed... vs. Cincinnati (10/27): Declared inactive...at Atlanta (10/20): Declared inactive...vs. San Francisco (10/13): Declared inactive after injuring his jaw in Week 5 at Seattle...at Seattle (10/3): Started at OLB...finished with five tackles (four solo)...recorded 1.0 sack, giving him a sack in five-straight games for the first time in his career...also tallied one tackle for loss and two quarterback hits...vs. Tampa Bay (9/29): Started at OLB...finished with five tackles (four solo)...two tackles for loss...added 1.0 sack for 6.0 yards...at Cleveland (9/22): Started at OLB...posted 2.0 sacks for his first multi-sack game since 2017...finished the game with three tackles...added two tackles for loss...tallied two quarterback hits...also had one pass defensed and a forced fumble...played 48 snaps (67 percent) defensively...vs. New Orleans (9/15): Started at OLB...recorded three solo tackles...tallied 1.0 sack for five yards...added one tackle for loss and one quarterback hit...at Carolina (9/8): Started at OLB in Rams debut...recorded a tackle on first play of the season...finished game with 1.0 sack and three total tackles...added one quarterback hit and a tackle for loss.

2018 SEASON: Started all 16 games at OLB and recorded 41 tackles (31 solo), 3.5 sacks, nine tackles for a loss (No. 4 on the team), a team-high nine QB hits, a team-high 19 QB pressures and a forced fumble...vs. **Minnesota** (9/16): Posted



three tackles (two solo)...added two QB pressures and a QB hit... at Washington (9/23): Recorded two tackles (both solo)...added a QB hit...vs. Buffalo (9/30): Posted six tackles (three solo)... tallied three QB pressures (tied for team lead)...early in the second quarter, came free from the left side to bring down QB Josh Allen for a shared 9-yard sack with LB Nick Perry...vs. San Francisco (10/15): Posted three tackles (two solo) and a sack...on a critical third down late in the game with the Packers trailing, 30-23, fought off a block to get to QB C.J. Beathard for a 12-yard sack as the Packers forced a three-and-out...at Los Angeles (10/28): Finished with a season-high eight tackles (seven solo)...added a sack, a QB pressure and a QB hit...at New England (11/4): Posted two tackles (one solo)...vs. Miami (11/11): Recorded an assisted tackle and a team-high three QB hits...at Seattle (11/15): Recorded three tackles (all solo)...posted two tackles for loss... added a forced fumble, two QB pressures and a QB hit...on the first play from scrimmage, punched the ball out from RB Chris Carson on a run up the middle, the 15th forced fumble of his career and one that was recovered by Green Bay...at Minnesota (11/25): Posted four tackles (all solo), including two tackles for loss...vs. Atlanta (12/9): Posted three tackles (all solo)...tallied two tackles for loss, 1.0 sack and a QB hit...at Chicago (12/16): Recorded one solo tackle...vs. Detroit (12/30): Tallied two tackles (one solo)...added a team-high three QB pressures.

2017 SEASON: Started all 14 games he played in (nine at LOLB, five at ROLB)...posted 52 tackles (33 solo), 11 tackles for loss (tied for second on the team), a team-high 7.5 sacks, a fumble recovery, three passes defensed, 15 QB hits and 20 QB pressures...led the team in sacks for the seventh time in his career, a franchise record...was named an alternate for the Pro Bowl...at Atlanta (9/17): Finished with five tackles (all solo), 1.5 sacks, three tackles for loss, three QB pressures and a QB hit... vs. Chicago (9/28): Posted three tackles (all solo), 1.0 sack, a forced fumble, a QB pressure and two QB hits...became the all-time franchise leader in sacks (since 1982) on the Packers' first defensive play...at Minnesota (10/15): Finished with two tackles (both solo), including a tackle for a loss, a fumble recovery and two QB hits...early in the second quarter, scooped up a RB Jerick McKinnon fumble at the Green Bay 19-yard line and returned it

down the sideline 63 yards to the Minnesota 18-yard line...vs. Baltimore (10/19): Was limited to just 13 snaps before departing the game early in the second quarter due to injury...on Baltimore's first possession, sacked QB Joe Flacco for an 8-yard loss on third down...finished with 1.0 sack, a QB hit and a QB pressure...at Pittsburgh (10/26): Declared inactive...vs. Tampa Bay (12/3): Finished with five tackles (two solo)...added a season-high 3.0 sacks and a QB pressure...marked his 14th-career game with two-plus sacks...at Cleveland (12/10): Posted four tackles (two solo)... added 1.0 sack, a team-high three QB pressures and a team-best three QB hits.

2016 SEASON: Played in 12 games with nine starts (six at OLB, three at ILB)...ranked third on the team with 5.0 sacks... registered 24 tackles (19 solo), six tackles for loss, 13 QB hits and 14 pressures...part of a run defense that ranked eighth in the league in rushing yards allowed per game (94.7) and seventh in runs of 10-plus yards allowed (37)...was sidelined for four contests (Weeks 3, 8-10) due to injuries and was limited after suffering an injury in Week 12...started all three postseason games and recorded four tackles (three solo), 1.0 sack, a fumble recovery, a forced fumble, three QB hits and two QB pressures... at Jacksonville (9/11): Finished with four tackles (three solo)... added 1.0 sack, a QB pressure and a QB hit...at Minnesota (9/18): Posted three tackles (all solo)...added 1.0 sack, three QB pressures and two QB hits...vs. Detroit (9/25): Declared inactive...vs. New York Giants (10/9): Returned to action, started at ROLB...posted three tackles (all solo), 1.0 sack, a pressure and three QB hits...vs. Chicago (10/20): Recorded four tackles (three solo)...added a team-high three QB hits and one QB pressure.. at Philadelphia (11/28): With injuries to starters Jake Ryan and Blake Martinez, started at ILB and played 44 snaps...finished with five tackles (four solo), 1.0 sack, a QB hit and a QB pressure... vs. Minnesota (12/24): Registered a sack, a forced fumble, two passes defensed, three QB pressures and a QB hit...Wild Card Round vs. New York Giants (1/8/17): Finished with a sack, a forced fumble and a fumble recovery...the forced fumble was the fifth of his career in the playoffs, the most in the NFL since 2009... Divisional Round at Dallas (1/15/17): Started at ROLB and appeared on 49 plays...posted one solo tackle.

2015 SEASON: Started all 16 games in back-to-back seasons for the first time in his career, opening every game at MLB.. ranked second on the team with a career-high 84 tackles (56 solo) and 6.5 sacks...led the team in QB pressures (27) and QB hits (14)...added an interception, a fumble recovery and three passes defensed...was selected to his sixth Pro Bowl in seven seasons...started both postseason games and posted 11 tackles (nine solo), 1.5 sacks, three QB hits, two pressures and a forced fumble...at Chicago (9/13): Made one of the critical plays in the game with just under four minutes remaining when he picked off QB Jay Cutler and returned it 42 yards...vs. Kansas City (9/28): Registered 2.0 sacks, five tackles (four solo)...added a teamhigh six QB pressures and a QB hit...at San Francisco (10/4): Finished with three tackles (two solo)...added three pressures and a QB hit...vs. St. Louis (10/11): Tallied 1.0 sack, five tackles (two solo)...posted three QB hits and two pressures...vs. San Diego (10/18): Finished with seven tackles (four solo...added a team-high four QB hits, a team-best four pressures and a fumble recovery...marked his first fumble recovery since his rookie season in 2009...at Denver (11/1): Registered eight tackles (seven solo) and a QB hit...at Minnesota (11/22): Tied for the team lead with 10 tackles (eight solo)...vs. Dallas (12/13): Led the team with eight tackles (five solo), 1.0 sack, two pressures...added a QB hit tackles (1/2/140). Basistand pressures...added a QB hit...vs. Minnesota (1/3/16): Registered two tackles (both solo), 1.0 sack and a QB pressure...Wild Card Round at Washington (1/10/16): Recorded four tackles (three solo)...added 1.5 sacks, a forced fumble, a QB hit and a pressure... Divisional Round at Dallas (1/16/16): Played all 66 snaps...tied for the team lead with seven tackles (six solo)...added a QB pressure and two QB hits.

2014 SEASON: Started all 16 games for the first time in his career, started four at LOLB, six at ROLB and six at MLB... recorded 69 tackles (53 solo), a team-best 11.0 sacks, an interception, two forced fumbles, six passes defensed, 17 QB hits and 21 pressures...was named to the Pro Bowl for the fifth time in his career...ranked fifth on the team in tackles, second in pressures and tied for second in QB hits...was tied for 12th in the league in sacks...posted 6.5 sacks in the month of December, which ranked fourth in the league...was one of only three players in the NFL with at least 10 sacks, an interception and a forced fumble (Watt and Ware)...his move to ILB coincided with a run

defense that allowed 86.4 yards per game over the final eight contests, fifth in the NFL over that span and 3.6 yards per carry, sixth in the league over that span...started both postseason games and registered nine tackles (seven solo) and a sack... vs. New York Jets (9/14): Started at ROLB as the Packers opened in a 4-3 alignment...registered five tackles (four solo)... added 1.0 sack, a pass defensed, a QB hit and two pressures... at Chicago (9/28): Registered his first interception since 2011... at Miami (10/12): Forced fumble and a QB hit...posted one pass defensed...vs. Carolina (10/19): Posted four tackles (three solo), two QB hits and a team-high three pressures...tallied 0.5 sack for a 3.5 yard loss...at New Orleans (10/26): Started at ROLB and recorded five tackles (three solo)...recorded 1.0 sack...vs. Chicago (11/9): Started on the inside for the first time in his career, opening at MLB...recorded 10 tackles (nine solo)...added 1.0 sack, a QB hit and two pressures...vs. Philadelphia (11/16): Registered five tackles (four solo)...tallied 1.0 sack, a QB hit and a pass defensed...vs. Atlanta (12/8): Started at MLB for the fifth straight game...posted five tackles (four solo), 1.0 sack, a QB hit and a pressure...at Buffalo (12/14): Returned to the ROLB spot in the starting lineup...finished with four tackles (all solo), 2.0 sacks, two QB hits and a pressure...at Tampa Bay (12/21): Started at ROLB and led the team with a season-high 2.5 sacks...added four tackles (three solo), a QB hit and two pressures...vs. Detroit (12/28): Started at MLB and posted four tackles (all solo)...added 1.0 sack and two pressures...posted a sack for the fourth-straight game, tying the longest single-season streak of his career...NFC Championship at Seattle (1/18/15): Started at MLB and posted five solo tackles...added 1.0 sack.

2013 SEASON: Endured a frustrating season that was derailed twice by a broken right thumb, an injury that ultimately ended his season in Week 16...first sustained the fracture in Week 5 vs. Detroit (Oct. 5), missing the next four games (Weeks 6-9) before returning with a restrictive club cast in Week 10...played Weeks 10-16 with casts of decreasing size before aggravating the injury vs. Pittsburgh in Week 16 and ultimately being shut down for the season...both times, the injuries were suffered on sack plays...for the season, started all 11 games in which he appeared, posted 50 tackles (30 solo), a team-leading 7.5 sacks, three passes defensed and a team-high and career-high-tying three forced fumbles...his final sack of the season marked the 50th of his career, making him just the fifth player in Packers history (since 1982) to reach the half-century mark...at San Francisco (9/8): posting a careerhigh 10 tackles (eight solo), including three for a loss...added 1.0 sack...at Cincinnati (9/22): Finished with two tackles (both solo, both for a loss)...added 1.0 sack and a career-high two forced fumbles (both recovered by the Packers)...his pair of turnovers resulted in 10 points amidst a 30-point unanswered stretch by Green Bay...vs. Detroit (10/6): Tallied 1.0 sack...finished with six tackles (three solo), his third sack of the season...added one pass defensed...vs. Philadelphia (11/10): Returned to action after missing four games due to injury...started the game at ROLB and appeared on 36 defensive plays...finished with three tackles (one solo)...at Dallas (12/15): Posted three tackles (one solo)...added 0.5 sack, five QB hits and a pressure...vs. Pittsburgh (12/22): Started and appeared on 21 defensive plays before re-injuring his thumb on a second-quarter sack of QB Ben Roethlisberger.

2012 SEASON: Finished the regular season having played in 12 games (12 starts)...posted 60 tackles (45 solo), 13.0 sacks, four passes defensed and a forced fumble...selected to the Pro Bowl, becoming the first player in Packers history to be named to the all-star game in each of his first four seasons in the league... also named second-team All-Pro by AP...his sack total was the second-highest of his career and ranked fifth in the NFL and second in the NFC, despite missing a month of action...marked his third double-digit sack season...started both playoff games and added 3.0 sacks...at San Francisco (9/9): Finished the season opener with four tackles (three solo)...tallied his seventh multi-sack outing, finishing with 2.5 sacks...vs. Chicago (9/13): Posted seven tackles (six solo), a career-high 3.5 sacks and a pass defensed...combined with his efforts in Week 1, the six sacks matched his personal best for the most sacks in a two-game span in his career...at Houston (10/14): Key part of a front that limited Pro Bowl RB Arian Foster to a career-low (to that point) 1.7- yard average (min. 15 att.) on 17 carries for 29 yards...at Chicago (12/16): Returned to action after missing four games and finished with seven solo tackles...added 2.0 sacks and a pass defensed... NFC Wild Card vs. Minnesota (1/5): Finished with five tackles (four solo), two sacks, six QB hits...forced a fumble that he also

recovered.

2011 SEASON: Voted a Pro Bowl starter for the NFC for the second-consecutive season and became the first Packer since RB John Brockington (1971-73) to be named to the all-star game in each of his first three seasons in the NFL...was again one-of-two OLBs to earn All-NFC honors from Pro Football Weekly/PFWA... started each of the first 15 games before being rested in the regular-season finale with the No. 1 seed in the playoffs secured... for the season, tallied 69 tackles (49 solo), 6.0 sacks and three forced fumbles...marked his third-straight season leading the team in sacks and despite the lower total, his combined 38.5 QB knockdowns and hurries still ranked fourth in the NFL according to STATS LLC...also showed continued development in pass coverage, registering new career highs with nine passes defensed and three interceptions, one of which he returned for a TD...the TD return came at the N.Y. Giants in Week 13 when he intercepted Manning and raced 38 yards down the sideline, becoming the first player in Packers history to score a defensive TD in each of his first three seasons in the league...joined Miami's Kevin Burnett as the only two NFL LBs to return an interception for a TD in both 2010 and 2011...vs. New Orleans (9/8): Recorded five tackles (three solo, one for a loss)...vs. St. Louis (10/16): Credited with two tackles (one solo)...tallied a career-high three passes defensed and his second sack of the season...vs. Minnesota (11/14): Posted six tackles (five solo)...recorded a season-high two sacks. Sacked QB Christian Ponder on the Vikings' opening drive of the game...at New York Giants (12/4): Finished with three tackles (two solo)...forced two turnovers with a strip-sack and an interception...became the first Packers LB since Nick Barnett in 2003 to record an INT in back-to-back games...at Kansas City (12/18): Posted nine tackles (six solo) and a QB hit...vs. Chicago 12/25): Finished with eight tackles (six solo, one for a loss), a QB hit...forced a fumble and added to his career high with his third interception of the season...vs. Detroit (1/1/12): listed as a gameday inactive as the coaching staff chose to rest him in advance of the postseason with the team having already clinched the NFC's No. 1 seed.

2010 SEASON: Appeared in 15 games, starting all of those at LOLB, along with four starts there in the postseason...selected as a Pro Bowl starter for the first time...named First-Team All-Pro by AP, the first Green Bay linebacker to earn that honor since Harris in 1989...finished second to Polamalu in the AP's Defensive Player of the Year voting...named NFL Defensive MVP by Pro Football Weekly...also earned NFC Defensive Player of the Year recognition from Sporting News and the Committee of 101...earned All-NFC recognition from Pro Football Weekly...led the team with 13.5 sacks, which ranked second in the NFC and fourth in the NFL...posted a career-high 83 tackles (55 solo), good for fourth on the team...led the team with 40 QB hits...added his first career INT, which he returned for a TD, four passes defensed and two forced fumbles...led the defense with 3.5 sacks in the playoffs, a franchise record for a single postseason...added 20 tackles (18 solo), a fumble recovery, a forced fumble and a pass defensed...at Philadelphia (9/12): Led the team with 3.0 sacks and a season-best nine tackles (eight solo)...added four QB hits, a forced fumble and a pass defensed...vs. Buffalo (9/19): Posted his second straight three-sack game, becoming the first player in team history (since 1982) to do so...earned NFC Defensive Player of the Week honors for the performance, which included seven tackles (four solo)...at Washington (10/10): Recorded six tackles (five solo), 1.5 sacks, six QB hits and a pass defensed...vs. Minnesota (10/24): Returned to action, playing every snap and registering six tackles (one solo), two QB hits and a pressure...at New York Jets (10/31): Posted five tackles (four solo)...added 1.0 sack, three QB hits and two pressures...vs. Dallas (11/7): Earned NFC Defensive Player of the Week honors for the second time on the season...tallied five tackles (three solo), 1.0 sack, three QB hits and a 62-yard TD return on his first career interception...vs. New York Giants (12/26): Posted six tackles (five solo), including one for a loss...added two QB hits, three QB pressures and a forced fumble...vs. Chicago (1/2/2011): Recorded four tackles (three solo)...tallied 1.0 sack and two QB hurries...NFC Wild Card at Philadelphia (1/9/2011): Posted three tackles (all solo), 1.0 sack and four QB hits...NFC Divisional Round at Atlanta (1/15/2011): Registered a playoff career-high 2.0 sacks, along with five tackles (four solo), two QB hits and a fumble recovery... became the first Packer since Kampman (at Philadelphia, Jan. 11, 2004) to post two sacks in a playoff game...NFC Championship at Chicago (1/23/2011): Recorded a postseason career-high eight tackles (six solo), two QB hits and 0.5 sack...Super Bowl XLV vs. Pittsburgh (2/6/2011): Finished the contest with four tackles (all solo), including one for a loss, two QB hits and a pass defensed.

2009 SEASON: Played in all 16 games with 13 starts at ROLB, and started the team's playoff contest... Was named to the Pro Bowl, becoming the first Packers rookie since Lofton in 1978 to earn the recognition...was initially a first alternate, but earned the trip as an injury replacement for Chicago LB Lance Briggs...was also selected to the Pro Football Weekly/PFWA All-Rookie team... finished third in AP Defensive Rookie of the Year voting...led the team with 10.0 sacks, the most by a Packers rookie in franchise history (since 1982)...became only the second Green Bay rookie to lead the team in sacks (Harris, 1986)...ranked second in the NFL in sacks among rookies behind only Washington's Brian Orakpo (11.0)...led the team with three fumble recoveries, including one he returned for a touchdown...registered 58 tackles (42 solo), a forced fumble, six passes defensed...added a teamhigh 35 QB hits...vs. Cincinnati (9/20): Posted the first sack of his career when he brought down QB Carson Palmer for a nine-yard loss...at Minnesota (10/5): Started the first game of his career, opening at ROLB as the team came out in its nickel package. Late in the second quarter, stripped RB Adrian Peterson of the ball on a rushing play and went untouched down the right sideline for a 42-yard TD; at the time, the score was the longest fumble return for a TD by a Packers rookie in franchise history...vs. Detroit (10/18): Started for the first time in Green Bay's base defense at ROLB, and posted a season-high two sacks, the first Green Bay rookie to do so since 1998...added five tackles (four solo), and was in on two stops for a loss...earned Pepsi NFL Rookie of the

Week honors...vs. Dallas (11/15): Recovered two fumbles to become the first Packers rookie to do so in a game since 1953... earned his second Pepsi Rookie of the Week accolades for his performance...at Baltimore (12/7): Matched his season high with two sacks...added six tackles (all solo) and three QB hits...earned NFC Defensive Player of the Week recognition...at Pittsburgh (12/20): Recorded a season-high eight tackles (six solo), 2.0 sacks, three QB hits, two pressures and a tackle for loss..became the first rookie in team history to post three two-sack games in a season...posted sack in four straight games, a Packers rookie record...NFC Wild Card at Arizona (1/10/2010): Posted seven tackles (five solo), three QB hits and two pressures...tallied 1.0 sack...became the first NFL rookie in playoff history to record a sack, a forced fumble and a defensive fumble recovery in the same game.

COLLEGE: Former walk-on went on to play in four-straight Rose Bowls and the 2009 Senior Bowl...finished his career at USC with 96 tackles, including 5.5 sacks and 13.5 tackles for loss, in 50 games played with 10 starts...graduated with a degree in international relations...as a senior in 2008, earned second-team All-Pacific-10 honors and honorable mention All-America honors from Pro Football Weekly in his only season as a starter...named First-Team Academic All-Pac-10 choice...opened the final 10 games of the season as a stand-up RDE, and was available to play any of the LB positions...played in all 13 games and registered 56 tackles, including nine for loss...added 4.5 sacks, two fumble recoveries, two forced fumbles, two passes defensed and a blocked FG...as a junior in 2007, played in all 13 games with two starts, serving as a key backup and special teams contributor... won USC's co-Special Teams Player of the Year award for the second-consecutive season...posted 17 tackles, three for loss, two forced fumbles, one pass defensed and two blocked FGs...in 2006 as a sophomore, earned a scholarship in the fall and served as a key contributor on special teams, winning USC's co-Special Teams Player of the Year award...as a redshirt freshman in 2005, played in 12 of 13 games...tallied 12 tackles on defense and also saw time on special teams.

PERSONAL: Born in Northridge, Calif...married to Casey...the couple has three children...father, Clay Jr., played LB in the NFL for 19 seasons with the Cleveland Browns (1978-93) and the Atlanta Falcons (1994-96), and was a four-year letterman (1974-77) at Southern California...grandfather, Clay Sr., played DE for four seasons (1950, 53-55) with the San Francisco 49ers...his older brother, Kyle, lettered on USC's 2003 national championship team, and younger brother, Casey, was a Scout.com second-team All-American at Oregon and a fourth-round draft choice of the Philadelphia Eagles in 2011...uncle, Bruce, played offensive line for 19 seasons (1983-2001) with the Houston Oilers/Tennessee Titans and was inducted into the Pro Football Hall of Fame in

2007...cousin, Kevin, played C at Texas A&M and spent time with the Tennessee Titans and Washington Redskins between 2010-13...younger cousin, Jake, also started all four years at A&M and was chosen with the No. 6 overall pick in the 2014 NFL Draft by the Atlanta Falcons...jake's younger brother, Mike, played center at A&M from 2012-15, signed with the Cleveland Browns as an undrafted free agent and currently plays for the Miami Dolphins...a four-year letterman at Agoura High in Agoura Hills, Calif... earned All-CIF First-Team honors at LB as a senior in 2003... played for father in high school as Clay Jr. was team's defensive coordinator, but did not start until his senior year...also played TE...lettered two years in basketball...named the Packers Walter

Payton Man of the Year nominee in 2017, the only league award that recognizes a player's off-the-field community service as well as his playing excellence...participates in the NFL's "My Cause, My Cleats" campaign, wearing specialty game shoes to raise awareness for CureDuchenne, an organization focused on fighting muscular dystrophy in children...has been raising awareness for Cure Duchenne since his second year in the NFL...served as a captain for the Green & Gold Charity Softball Game in 2018... visited with students at St. Mark's Lutheran School in Green Bay as their reward for being among the top donors in the in-school food drive...also hosted a youth skills football camp in Green Bay during the summer of 2012...resides in Calabasas, Calif.

CLAY MATTHEWS NFL STATISTICS



	REGULAR SEASON														
			Tackle	es				Inte	rceptio	ns			Fur	nbles	
Year	Team	G/S	Total	Solo	Asst.	Sacks	Yards	Int.	Yards	Long	TD	PD	FF	FR	Yards
2009	Green Bay Packers	16/13	58	42	16	10.0	63.0	0	0	0	0	6	1	3	46
2010	Green Bay Packers	15/15	83	55	28	13.5	93.5	1	62	62t	1	4	2	0	0
2011	Green Bay Packers	15/15	69	49	20	6.0	29.0	3	47	38t	1	9	3	0	0
2012	Green Bay Packers	12/12	60	45	15	13.0	83.5	0	0	0	0	4	1	0	0
2013	Green Bay Packers	11/11	50	30	20	7.5	50.5	0	0	0	0	3	3	0	0
2014	Green Bay Packers	16/16	69	53	16	11.0	58.0	1	40	40	0	6	2	0	0
2015	Green Bay Packers	16/16	84	56	28	6.5	40.5	1	42	42	0	3	0	1	0
2016	Green Bay Packers	12/9	24	19	5	5.0	35.0	0	0	0	0	3	1	0	0
2017	Green Bay Packers	14/14	52	33	19	7.5	53.0	0	0	0	0	2	1	1	63
2018	Green Bay Packers	16/16	41	31	10	3.5	25.5	0	0	0	0	0	1	0	0
<u>2019</u>	Los Angeles Rams	11/11	36	26	10	8.0	41.0	0	0	0	0	2	2	0	0
Totals	•	154/148	626	438	188	91.5	572.5	6	191	62t	2	42	16	5	109

					Р	OSTSE	ASON								
			Tackle	es				Inte	erceptio	ns			Fur	nbles	
Year	Team	G/S	Total	Solo	Asst.	Sacks	Yards	Int.	Yards	Long	TD	PD	FF	FR	Yards
2009	Green Bay Packers	1/1	7	5	2	1.0	4.0	0	0	0	0	0	1	1	29
2010	Green Bay Packers	4/4	20	18	2	3.5	27.5	0	0	0	0	1	1	1	0
2011	Green Bay Packers	1/1	5	3	2	0.0	0.0	0	0	0	0	0	0	0	0
2012	Green Bay Packers	2/2	12	7	5	3.0	23.0	0	0	0	0	1	1	1	0
2014	Green Bay Packers	2/2	9	7	2	1.0	15.0	0	0	0	0	0	0	0	0
2015	Green Bay Packers	2/2	11	9	2	1.5	16.5	0	0	0	0	0	1	0	0
2016	Green Bay Packers	3/3	4	3	1	1	0	0	0	0	0	0	1	1_	0
Totals	•	15/15	68	52	16	11 0	86.0	0	0	0	0	2	5	4	29

Regular Season Single Game Highs:

Total Tackles – 10, three times, last at Minnesota (11/22/15)

Solo Tackles – 9, vs. Chicago (11/9/14)

Sacks – 3.5, vs. Chiacgo (9/13/12) Interceptions – 1, six times, last at Chicago (9/12/15)

Additional Career Statistics: Touchdowns (3): at Minnesota, 10/5/09, 42-yard fumble return; vs. Dallas, 11/7/10, 62-yard interception return; at N.Y. Giants, 12/4/11, 38-yard interception return.

Career sacks: Jay Cutler (8.5), Christian Ponder (6), Alex Smith (4.5), Sam Bradford (4), Matt Ryan (3.5), Drew Brees (3), Trent Edwards (3), Joe Flacco (3), Eli Manning (3), Ben Roethlisberger (3), Matthew Stafford (3), Jameis Winston (3), Josh McCown (2.5), Cam Newton (2.5), Daunte Culpepper (2), Colin Kaepernick (2), Kevin Kolb (2), Baker Mayfield (2), Kyle Orton (2), Mark Sanchez (2), Michael Vick (2), Nick Foles (1.5), Donovan McNabb (1.5), Tony Romo (1.5), Kyler Murray (1.0), Mason Rudolph (1.0), Russell Wilson (1.0), C.J. Beathard, Blake Bortles, Teddy Bridgewater, Matt Cassel, Andy Dalton, Brett Favre, Mike Glennon, Jared (5), Alex Market Later (5), Alex Market (5), Alex Marke Shaun Hill, Jon Kitna, DeShone Kizer, Andrew Luck, Jake Locker, Carson Palmer, Drew Stanton, Carson Wentz, Josh Allen (.5).

Career interceptions: Jay Cutler (2), Jon Kitna, Eli Manning, Josh McCown, Matthew Stafford.

CLAY MATTHEWS GAME-BY-GAME



2019 Los	Ange	eles F	Ran	าร											
Game	W/L	P/S	Т	S	Α	Sk	Yds	Int	Yds	Lg	TD	PD	FF	FR	Yds
at CAR 9/8	W	1/1	3	2	1	1.0	6.0	0	0	Õ	0	0	0	0	0
NO 9/15	W	1/1	3	3	0	1.0	5.0	0	0	0	0	0	1	0	0
at Cle 9/22	W	1/1	3	3	0	2.0	13.0	0	0	0	0	1	1	0	0
TB 9/29	L	1/1	5	4	1	1.0	6.0	0	0	0	0	0	0	0	0
at Sea 10/3	L	1/1	5	4	1	1.0	6.0	0	0	0	0	0	0	0	0
SF 10/13	L	0/0					lr	nactiv	e						
at Atl 10/20	W	0/0					lr	nactiv	e e						
Cin 10/27	W	0/0					lr	nactiv	e						
at Pit 11/10	L	1/1	3	3	0	1.0	5.0	0	0	0	0	1	0	0	0
Chi 11/17	W	1/1	2	1	1	0.0	0.0	0	0	0	0	0	0	0	0
Bal 11/25	L	1/1	2	0	2	0.0	0.0	0	0	0	0	0	0	0	0
at Ari 12/1	W	1/1	2	1	1	1.0	0.0	0	0	0	0	0	0	0	0
Sea 12/8	W	1/1	2	1	1	0.0	0.0	0	0	0	0	0	0	0	0
at Dal 12/15	L	1/1	6	4	2	0.0	0.0	0	0	0	0	0	0	0	0
at SF 12/21															
Ari 12/29															
Totals	8-6	11/11	36	26	10	8.0	41.0	0	0	0	0	2	2	0	0

2018 Gree	2018 Green Bay Packers Game W/L P/S T S A Sk Yds Int Yds Lg TD PD FF FR Yds														
Game	W/L	P/S	Т	S	Α	Sk	Yds	Int	Yds	Lg	TD	PD	FF	FR	Yds
Chi 9/9	W	1/1	1	1	0	0.0	0.0	0	0	0	0	0	0	0	0
Min 9/16	Т	1/1	3	2	1	0.0	0.0	0	0	0	0	0	0	0	0
at Was 9/23	L	1/1	2	2	0	0.0	0.0	0	0	0	0	0	0	0	0
Buf 9/30	W	1/1	6	3	3	0.5	4.5	0	0	0	0	0	0	0	0
at Det 10/7	L	1/1	1	0	1	0.0	0.0	0	0	0	0	0	0	0	0
SF 10/15	W	1/1	3	2	1	1.0	12.0	0	0	0	0	0	0	0	0
at LA 10/28	L	1/1	8	7	1	1.0	0.0	0	0	0	0	0	0	0	0
at NE 11/4	L	1/1	2	1	1	0.0	0.0	0	0	0	0	0	0	0	0
Mia 11/11	W	1/1	1	0	1	0.0	0.0	0	0	0	0	0	0	0	0
at Sea 11/15	L	1/1	3	3	0	0.0	0.0	0	0	0	0	0	1	0	0
at Min 11/25	L	1/1	4	4	0	0.0	0.0	0	0	0	0	0	0	0	0
Ari 12/2	L	1/1	1	1	0	0.0	0.0	0	0	0	0	0	0	0	0
Atl 12/9	W	1/1	3	3	0	1.0	9.0	0	0	0	0	0	0	0	0
at Chi 12/16	L	1/1	1	1	0	0.0	0.0	0	0	0	0	0	0	0	0
at NYJ 12/23	W	1/1	0	0	0	0.0	0.0	0	0	0	0	0	0	0	0
Det 12/30	L	1/1	2	1	1	0.0	0.0	0	0	0	0	0	0	0	0
Totals	6-9-1	16/16	41	31	10	3.5	25.5	0	0	0	0	0	1	0	0

CLAY MATTHEWS GAME-BY-GAME CONT.



2017 Greei	2017 Green Bay Packers Game W/L P/S T S A Sk Yds Int Yds Lg TD PD FF FR Yds														
	W/L		Т	S	Α	Sk	Yds	Int	Yds	Lg	TD	PD	FF	FR	Yds
Sea 9/10	W	1/1	2	2	0	0.0	0.0	0	0	0	0	0	0	0	0
at Atl 9/17	L	1/1	5	5	0	1.5	15.5	0	0	0	0	0	0	0	0
Cin 9/24	W	1/1	3	3	0	0.0	0.0	0	0	0	0	0	0	0	0
Chi 9/28	W	1/1	3	3	0	1.0	13.0	0	0	0	0	0	1	0	0
at Dal 10/8	W	1/1	6	5	1	0.0	0.0	0	0	0	0	1	0	0	0
at Min 10/15	L	1/1	2	2	0	0.0	0.0	0	0	0	0	0	0	1	63
NO 10/22	L	1/1	6	3	3	0.0	0.0	0	0	0	0	0	0	0	0
Det 11/6	L	1/1	4	1	3	0.0	0.0	0	0	0	0	0	0	0	0
at Chi 11/12	W	1/1	4	1	3	0.0	0.0	0	0	0	0	1	0	0	0
Bal 11/19	L	1/1	1	1	0	1.0	8.0	0	0	0	0	0	0	0	0
at Pit 11/26	L	0/0				- In	nactiv	е							
TB 12/3	W	1/1	5	2	3	3.0	11.5	0	0	0	0	0	0	0	0
at Cle 12/10	W	1/1	4	2	2	1.0	5.0	0	0	0	0	0	0	0	0
at Car 12/17	L	1/1	6	2	4	0.0	0.0	0	0	0	0	0	0	0	0
Min 12/23	L	0/0				- In	nactiv	е							
at Det 12/31	L	1/1	1	1	0	0.0	0.0	0	0	0	0	0	0	0	0
Totals	7-9	14/14	52	33	19	7.5	53.0	0	0	0	0	2	1	1	63

2015 Gree	2015 Green Bay Packers Game W/L P/S T S A Sk Yds Int Yds Lg TD PD FF FR Yds														
Game	W/L		Т	S	Α	Sk	Yds	Int		Lg	TD	PD	FF	FR	Yds
at Chi 9/13	W	1/1	10	8	2	0.0	0.0	1	42	42	0	1	0	0	0
Sea 9/20	W	1/1	2	1	1	0.0	0.0	0	0	0	0	0	0	0	0
KC 9/28	W	1/1	5	4	1	2.0	8.0	0	0	0	0	0	0	0	0
at SF 10/4	W	1/1	3	2	1	1.0	8.0	1	0	0	0	0	0	0	0
StL 10/11	W	1/1	5	2	3	1.5	11.5	0	0	0	0	0	0	0	0
SD 10/18	W	1/1	7	4	3	0.0	0.0	0	0	0	0	0	0	1	0
at Den 11/1	L	1/1	8	7	1	0.0	0.0	0	0	0	0	0	0	0	0
at Car 11/8	L	1/1	7	4	3	0.0	0.0	0	0	0	0	0	0	0	0
Det 11/15	L	1/1	7	4	3	0.0	0.0	0	0	0	0	2	0	0	0
at Min 11/22	W	1/1	10	8	2	0.0	0.0	0	0	0	0	0	0	0	0
Chi 11/26	L	1/1	5	3	2	0.0	0.0	0	0	0	0	0	0	0	0
at Det 12/3	W	1/1	4	2	2	0.0	0.0	0	0	0	0	0	0	0	0
Dal 12/13	W	1/1	8	5	3	1.0	8.0	0	0	0	0	0	0	0	0
at Oak 12/20	W	1/1	0	0	0	0.0	0.0	0	0	0	0	0	0	0	0
at Ari 12/27	L	1/1	1	0	1	0.0	0.0	0	0	0	0	0	0	0	0
Min 1/3/16	L	1/1	2	2	0	1.0	5.0	0	0	0	0	0	0	0	0
Totals	10-6	16/16	84	56	28	6.5	40.5	1	42	42	0	3	0	1	0
2015 Posts	2898	on													
Come	WI	D/C	т	0		er.	Vda	Int	Vda	۱ ۵	TD	DП		ED	Vda

	,,,,,	•													
Game									Yds			PD	FF	FR	Yds
at Was 1/10/16	*W	1/1	4	3	1	1.5	16.5	0	0	0	0	0	1	0	0
at Ari 1/16/16	^ L	1/1	7	6	1	0	0	0	0	0	0	0	0	0	0
Totals	1/1	2/2	11	9	2	1.5	16.5	0	0	0	0	0	1	0	0
* Denotes NF	Totals 1/1 2/2 11 9 2 1.5 16.5 0 0 0 0 0 1 0 0 0 1 0 0 0 1 0 0 0 1 0 0 0 1 0 0 0 1 0 0 0 1 0 0 0 1 0 0 0 1 0 0 0 1 0 0 0 0 1 0 0 0 0 1 0														

2013 Gree	2013 Green Bay Packers Game W/L P/S T S A Sk Yds Int Yds Lg TD PD FF FR Yds														
Game	W/L	P/S	Т	S	Α	Sk	Yds	Int	Yds	Lg	TD	PD	FF	FR	Yds
at SF 9/8	L	1/1	10	8	2	1.0	6.0	0	0	0	0	0	0	0	0
Was 9/15	W	1/1	4	1	3	0.0	0.0	0	0	0	0	0	0	0	0
at Cin 9/22	L	1/1	2	2	0	1.0	5.0	0	0	0	0	0	2	0	0
Det 10/6	W	1/1	6	3	3	1.0	12.0	0	0	0	0	1	0	0	0
at Bal 10/13	W	0/0					nactiv								
Cle 10/20	W	0/0				- II	nactiv	е							
at Min 10/27	W	0/0				- II	nactiv	е							
Chi 11/4	L	0/0					nactiv	е							
Phi 11/10	L	1/1	3	1	2	0.0	0.0	0	0	0	0	0	0	0	0
at NYG 11/1		1/1	4	2	2	1.0	7.0	0	0	0	0	2	0	0	0
Min 11/24	Т	1/1	6	4	2	2.0	9.0	0	0	0	0	0	0	0	0
at Det 11/28	L	1/1	5	3	2	0.0	0.0	0	0	0	0	0	1	0	0
Atl 12/8	W	1/1	4	2	2	0.0	0.0	0	0	0	0	0	0	0	0
at Dal 12/15		1/1	3	1	2	0.5	6.5	0	0	0	0	0	0	0	0
Pit 12/22	L	1/1	3	3	0	1.0	5.0	0	0	0	0	0	0	0	0
at Chi 12/29	W	0/0					<u>nactiv</u>								
Totals	8-7-1	11/11	50	30	20	7.5	50.5	0	0	0	0	3	3	0	0

2013 Post	tseas	on													
Game	W/L	P/S	Т	S	Α	Sk	Yds	Int	Yds	Lg	TD	PD	FF	FR	Yds
SF 1/5/14 *	L	0/0					Ir	activ	/e						
Totals	0-1	0/0	0	0	0	0.0	0.0	0	0	0	0	0	0	0	0
* D 4 A	IFO M	/: I -I	I D												

2016 Gree	n Ba	у Ра	icke	ers											
Game	W/L	P/S	Т	S	Α	Sk	Yds	Int	Yds	Lg	TD	PD	FF	FR	Yds
at Jax 9/11	W	1/1	4	3	1	1.0	10.0	0	0	Õ	0	0	0	0	0
at Min 9/18	L	1/1	3	3	0	1.0	7.0	0	0	0	0	0	0	0	0
Det 9/25	W	0/0				- 1	nactiv	е							
NYG 10/9	W	1/1	3	3	0	1.0	3.0	0	0	0	0	0	0	0	0
Dal 10/16	L	1/1	2	1	1	0.0	0.0	0	0	0	0	0	0	0	0
Chi 10/20	W	1/1	4	3	1	0.0	0.0	0	0	0	0	0	0	0	0
at Atl 10/30	L	0/0				- 1	nactive	9							
Ind 11/6	L	0/0				- 1	nactive	9							
at Ten 11/13	L	0/0				- 1	nactive	9							
at Was 11/20	L	1/1	0	0	0	0.0	0.0	0	0	0	0	0	0	0	0
at Phi 11/28	W	1/1	5	4	1	1.0	10.0	0	0	0	0	0	0	0	0
Hou 12/4	W	1/1	0	0	0	0.0	0.0	0	0	0	0	0	0	0	0
Sea 12/11	W	1/0	2	1	1	0.0	0.0	0	0	0	0	0	0	0	0
at Chi 12/18	W	1/0	0	0	0	0.0	0.0	0	0	0	0	0	0	0	0
Min 12/24	W	1/0	1	1	0	1.0	5.0	0	0	0	0	2	1	0	0
at Det 1/1/17	W	1/1	0	0	0	0.0	0.0	0	0	0	0	1_	0	0	0
Totals	10-6	12/9	24	19	5	5.0	35.0	0	0	0	0	3	1	0	0

2016 Posts	seas	on													
Game	W/L	P/S	Т	S	Α	Sk	Yds	Int	Yds	Lg	TD	PD	FF	FR	Yds
NYG 1/8/17 *	W	1/1	1	1	0	1	0	0	0	0	0	0	1	1	0
at Dal 1/15/17	^ W	1/1	1	1	0	0	0	0	0	0	0	0	0	0	0
at Atl 1/22/17 9	6 L	1/1	2	1	1	0	0	0	0	0	0	0	0	0	0
Totals	2-1	3/3	4	3	1	1	0	0	0	0	0	0	1	1	0
* Denotes NI Championship		ʻildca	rd R	lound,	^ d	lenote	s NFC	Divi	sional	Rour	nd, %	deno	tes N	1FC	

2014 Gree	n Ba	у Ра	cke	rs											
Game	W/L	P/S	Т	S	Α	Sk	Yds	Int	Yds	Lg	TD	PD	FF	FR	Yds
at Sea 9/4	L	1/1	5	3	2	0	0	0	0	Õ	0	0	1	0	0
NYJ 9/14	W	1/1	5	4	1	1	3	0	0	0	0	1	0	0	0
at Det 9/21	L	1/1	4	3	1	0	0	0	0	0	0	1	0	0	0
at Chi 9/28	W	1/1	2	1	1	0	0	1	40	40	0	1	0	0	0
Min 10/2	W	1/1	2	1	1	0	0	0	0	0	0	0	0	0	0
at Mia 10/12	W	1/1	0	0	0	0	0	0	0	0	0	1	1	0	0
Car 10/19	W	1/1	4	3	1	0.5	3.5	0	0	0	0	0	0	0	0
at NO 10/26	L	1/1	5	3	2	1	5	0	0	0	0	0	0	0	0
Chi 11/9	W	1/1	10	9	1	1	5	0	0	0	0	0	0	0	0
Phi 11/16	W	1/1	5	4	1	1	10	0	0	0	0	1	0	0	0
at Min 11/23	W	1/1	4	2	2	0	0	0	0	0	0	1	0	0	0
NE 11/30	W	1/1	6	5	1	0	0	0	0	0	0	0	0	0	0
Atl 12/8	W	1/1	5	4	1	1	1	0	0	0	0	0	0	0	0
at Buf 12/14	L	1/1	4	4	0	2	10	0	0	0	0	0	0	0	0
at TB 12/21	W	1/1	4	3	1	2.5	14.5	0	0	0	0	0	0	0	0
Det 12/28	W	1/1	4	4	0	1	6	0	0	0	0	0	0	0	0
Tatala	40 4	40140	~~		40	44		4	40	40	•	•	•	•	•

2014 Posts	eas	on													
			Т	S	Α	Sk	Yds	Int	Yds	Lg	TD	PD	FF	FR	Yds
Dal 1/11/15 *	W	1/1	4	2	2	0.0	0.0	0	0	0	0	0	0	0	0
at Sea 1/18/15	^ L	1/1	5	5	0	1.0	15.0	0	0	0	0	0	0	0	0
Totals	1-1	2/2	9	7	2	1.0	15.0	0	0	0	0	0	0	0	0
* Denotes NF	C Di	vision	al Ro	ound.	^ de	notes	NFC	Char	npions	dida					

2012 Gree	n Ba	y Pa	cke	ers											
Game	W/L	P/S	Т	S	Α	Sk	Yds	Int	Yds	Lg	TD	PD	FF	FR	Yds
SF 9/9	L	1/1	4	3	1	2.5	14.5	0	0	0	0	0	0	0	0
Chi 9/13	W	1/1	7	6	1	3.5	29.0	0	0	0	0	1	0	0	0
at Sea 9/24	L	1/1	6	4	2	0.0	0.0	0	0	0	0	0	0	0	0
NO 9/30	W	1/1	7	5	2	1.0	10.0	0	0	0	0	0	0	0	0
at Ind 10/7	L	1/1	3	2	1	1.0	0.0	0	0	0	0	0	1	0	0
at Hou 10/14	W	1/1	5	4	1	0.0	0.0	0	0	0	0	0	0	0	0
at StL 10/21	W	1/1	4	2	2	1.0	9.0	0	0	0	0	1	0	0	0
Jax 10/28	W	1/1	4	4	0	0.0	0.0	0	0	0	0	1	0	0	0
Ari 11/4	W	1/1	0	0	0	0.0	0.0	0	0	0	0	0	0	0	0
at Det 11/18	W	0/0			l l	nactiv	е								
at NYG 11/25	L	0/0			l l	nactiv	е								
Min 12/2	W	0/0			l l	nactiv	е								
Det 12/9	W	0/0			l l	nactiv	е								
at Chi 12/16	W	1/1	7	7	0	2.0	14.0	0	0	0	0	1	0	0	0
Ten 12/23	W	1/1	4	3	1	1.0	0.0	0	0	0	0	0	0	0	0
at Min 12/30	L	1/1	9	5	4	1.0	7.0	0	0	0	0	0	0	0	0
Totals	11-5	12/12	60	45	15	13.0	83.5	0	0	0	0	4	1	0	0

2012 Post	tseas	on													
Game	W/L	P/S	Т	S	Α	Sk	Yds	Int	Yds	Lg	TD	PD	FF	FR	Yds
Min 1/5/13 3	* W	1/1	5	4	1	2.0	16.0	0	0	0	0	0	1	1	0
at SF 1/12/13	3 ^ L	1/1	7	3	4	1.0	7.0	0	0	0	0	1	0	0	0
Totals	1-1	2/2	12	7	5	3.0	23.0	0	0	0	0	1	1	1	0
* Denotes N	JFC W	/ildca	rd Ro	ound	^ d	enote	s NFC	Divi	sional	Rour	nd				

CLAY MATTHEWS GAME-BY-GAME CONT.



2011 Gree	n Ba	у Ра	cke	ers											
Game	W/L		Т	S	Α	Sk	Yds	Int	Yds	Lg	TD	PD	FF	FR	Yds
NO 9/8	W	1/1	5	3	2	0.0	0.0	0	0	0	0	0	0	0	0
at Car 9/18	W	1/1	7	4	3	1.0	0.0	0	0	0	0	1	0	0	0
at Chi 9/25	W	1/1	5	4	1	0.0	0.0	0	0	0	0	0	0	0	0
Den 10/2	W	1/1	3	1	2	0.0	0.0	0	0	0	0	0	0	0	0
at Atl 10/9	W	1/1	4	3	1	0.0	0.0	0	0	0	0	0	0	0	0
StL 10/16	W	1/1	2	1	1	1.0	7.0	0	0	0	0	3	0	0	0
at Min 10/23		1/1	6	6	0	1.0	2.0	0	0	0	0	1	0	0	0
at SD 11/6	W	1/1	1	1	0	0.0	0.0	0	0	0	0	0	0	0	0
Min 11/14	W	1/1	6	5	1	2.0	20.0	0	0	0	0	0	1	0	0
TB 11/20	W	1/1	2	2	0	0.0	0.0	0	0	0	0	0	0	0	0
at Det 11/24	W	1/1	5	4	1	0.0	0.0	1	7	7	0	2	0	0	0
at NYG 12/4		1/1	3	2	1	1.0	0.0	1	38	38t	1	1	1	0	0
Oak 12/11	W	1/1	3	1	2	0.0	0.0	0	0	0	0	0	0	0	0
at KC 12/18	L	1/1	9	6	3	0.0	0.0	0	0	0	0	0	0	0	0
Chi 12/25	W	1/1	8	6	2	0.0	0.0	1	2	2	0	1	1	0	0
Det 1/1/12	W	0/0					<u>nactiv</u>	_							
Totals	15-1	15/15	69	49	20	6.0	29.0	3	47	38t	1	9	3	0	0

2011 Posts	seas	on													
Game									Yds	Lg	TD	PD	FF	FR	Υd
NYG 1/15/12	2 * L	1/1	5	3	2	0	0	0	0	0	0	0	0	0	
Totals	0-1	1/1	5	3	2	0	0	0	0	0	0	0	0	0	
* Denotes NF	C Wild	d Card	l Ro	und											

2009 Green Bay Pa	ckers											
Game W/L P/S	T S	Α	Sk	Yds	Int	Yds	Lg	TD	PD	FF	FR	Yds
Chi 09/13 W 1/0	1 1	0	0.0	0.0	0	0	0	0	0	0	0	0
Cin 09/20 L 1/0	1 1	0	1.0	9.0	0	0	0	0	1	0	0	0
at StL 09/27 W 1/0	1 1	0	0.0	0.0	0	0	0	0	1	0	0	0
at Min 10/05 L 1/1	5 1	4	0.0	0.0	0	0	0	0	0	1	1	42
Det 10/18 W 1/1	5 4	1	2.0	13.0	0	0	0	0	1	0	0	0
at Cle 10/25 W 1/1	3 3	0	0.0	0.0	0	0	0	0	0	0	0	0
Min 11/01 L 1/1	5 4	1	0.0	0.0	0	0	0	0	1	0	0	0
at TB 11/08 L 1/1	4 3	1	0.0	0.0	0	0	0	0	0	0	0	0
Dal 11/15 W 1/1	3 1	2	1.0	3.0	0	0	0	0	0	0	2	4
SF 11/22 W 1/1	3 1	2	0.0	0.0	0	0	0	0	1	0	0	0
at Det 11/26 W 1/1	3 2	1	1.0	8.0	0	0	0	0	0	0	0	0
Bal 12/07 W 1/1	6 6	0	2.0	14.0	0	0	0	0	1	0	0	0
at Chi 12/13 W 1/1	5 4	1	1.0	2.0	0	0	0	0	0	0	0	0
at Pit 12/20 L 1/1	8 6	2	2.0	14.0	0	0	0	0	0	0	0	0
Sea 12/27 W 1/1	5 4	1	0.0	0.0	0	0	0	0	0	0	0	0
at Ari 1/3/10 W 1/1	0 0	0	0.0	0.0	0	0	0	0	0	0	0	0
Totals 11-516/13	58 42	16	10.0	63.0	0	0	0	0	6	1	3	46
2009 Postseason												
Game W/L P/S	T S	Α	Sk	Yds	Int	Yds	La	TD	PD	FF	FR	Yds
Ari 1/10/10 * L 1/1	7 5	2	1.0	4.0	0	0	0	0	0	1	1	29
Totals 0-1 1/1	7 5	2	1.0	4.0	0	0	0	0	0	1	1	29
* Denotes NFC Wild Card	Round											

2010 Gree	n Ba	іу Ра	CKE	ers											
Game	W/L	P/S	Т	S	Α	Sk	Yds	Int	Yds	Lg	TD	PD	FF	FR	Yds
at Phi 09/12	W	1/1	9	8	1	3.0	11.0	0	0	o	0	1	1	0	0
Buf 09/19	W	1/1	7	4	3	3.0	33.0	0	0	0	0	0	0	0	0
at Chi 09/27	L	1/1	5	3	2	0.0	0.0	0	0	0	0	0	0	0	0
Det 10/03	W	1/1	4	3	1	1.0	4.0	0	0	0	0	0	0	0	0
at Was 10/10	L	1/1	6	5	1	1.5	5.5	0	0	0	0	0	0	0	0
Mia 10/17	L	0/0				- I	nactive	Э							
Min 10/24	W	1/1	6	1	5	0.0	0.0	0	0	0	0	0	0	0	0
at NYJ 10/31	W	1/1	5	4	1	1.0	6.0	0	0	0	0	0	0	0	0
Dal 11/07	W	1/1	5	3	2	1.0	8.0	1	62	62t	1	2	0	0	0
at Min 11/21	W	1/1	5	4	1	1.0	1.0	0	0	0	0	0	0	0	0
at Atl 11/28	L	1/1	5	2	3	0.0	0.0	0	0	0	0	0	0	0	0
SF 12/05	W	1/1	7	5	2	0.0	0.0	0	0	0	0	0	0	0	0
at Det 12/12	L	1/1	5	3	2	1.0	19.0	0	0	0	0	0	0	0	0
at NE 12/19	L	1/1	4	2	2	0.0	0.0	0	0	0	0	1	0	0	0
NYG 12/26	W	1/1	6	5	1	0.0	0.0	0	0	0	0	0	1	0	0
Chi 1/2/11	W	1/1	4	3	1_	1.0	6.0	0	0	0	0	0	0	0	0
Totale	10 E	15/15	0.3	55	20	12 E	02 5	4	62	62+	4	4	2	Λ	Λ.

2010 Posts	seas	on													
Game	W/L	P/S	Т	S	Α	Sk	Yds	Int	Yds	Lg	TD	PD	FF	FR	Yds
at Phi 1/9/11*	W	1/1	3	3	0	1.0	12.0	0	0	0	0	0	0	0	0
at Atl 1/15/11^	· W	1/1	5	4	1	2.0	13.0	0	0	0	0	0	0	1	0
at Chi 1/23/11	%W	1/1	8	7	1	0.5	2.5	0	0	0	0	0	0	0	0
Pit 2/6/11!	W	1/1	4	4	0	0.0	0.0	0	0	0	0	1	1	0	0
Totals	4-0	4-4	20	18	2	3.5	27.5	0	0	0	0	1	1	1	0
* Danataa MI		ildoo	-d D	haun	۸ ۸	onoto	~ NIEC	Divid	oional	Daur	od 0/	dono	too N	JEC	

Denotes NFC Wildcard Round, Adenotes NFC Divisional Round, denotes NFC Championship, ! denotes Super Bowl XLV



TRANSACTIONS: Signed a contact extension in the 2018 offseason...Signed a four-year contract extension in July 2013 to extend his contract into 2017.Signed with the Rams (7/27/11).

PRO: Ninth-year pro has played in all 142 regular season games of his career...tallied 1,272 clean snaps through first nine seasons...has made 10 tackles on special teams...received Pro Bowl honors in 2016 and 2017.

2019 SEASON: Enters ninth professional season with the Rams organization...at Dallas (12/15): Saw action at long snapper and completed six clean snaps...vs. Seattle (12/8): Saw action at long snapper and completed eight clean snaps...at Arizona (12/1): Saw action at long snapper and completed 11 clean snaps...vs. Baltimore (11/25): Saw action at long snapper and completed six clean snaps...vs. Chicago (11/17): Saw action at long snapper and completed nine clean snaps...at Pittsburgh (11/10): Saw action at long snapper and completed 11 clean snaps...vs. Cincinnati (10/27): Saw action at long snapper and completed nine clean snaps...at Atlanta (10/20): Saw action at long snapper and completed 10 clean snaps...vs. San Francisco (10/13): Saw action at long snapper and completed six clean snaps...at Seattle (10/3): Saw_action_at long snapper and completed 10 clean snaps...vs. Tampa Bay (9/29): Saw action at long snapper and completed eight clean snaps...at Cleveland (9/22): Saw action at long snapper and completed seven clean snaps...played seven snaps on special teams (29 percent)...vs. New Orleans (9/15): Saw action at long snapper and completed nine clean snaps... played nine snaps on special teams (33 percent)...at Carolina (9/8): Saw action at long snapper and completed 12 clean snaps...played 12 snaps on special teams (34 percent).

2018 SEASON: Played in all 16 regular season games and three postseason contests, including Super Bowl LIII...added one special teams tackle on the season...at Oakland (9/10): Saw action at long snapper and recorded 10 clean snaps...added one special teams tackle...at San Francisco (10/21): Saw action at long snapper...tallied 11 clean snaps...vs. Green Bay (10/28): Saw action at long snapper...logged 10 clean snaps...vs. Kansas City (11/19): Saw action at long snapper...compiled a season-high 13 clean snaps...vs. San Francisco (12/30): Saw action at long snapper...posted 11 clean snaps...Divisional Round vs. Dallas (1/12/19): Saw action at long snapper...registered eight clean snaps...Championship Round at New Orleans (1/20/19): Saw action at long snapper...compiled 10 clean snaps...Super Bowl LIII (2/3/19): Saw action at long snapper...totaled a postseason career-high 11 clean snaps.

2017 SEASON: Recorded 151 consecutive clean snaps...had one special teams tackle...named to his second-consecutive Pro Bowl...vs. Indianapolis (9/10): Saw action at long snapper and recorded 13 clean snaps...vs. Washington (9/17): Saw action at long snapper...tallied eight clean snaps...notched one special teams tackle...at Dallas (10/1): Saw action at long snapper... recorded 13 clean snaps...Wild Card vs. Atlanta (1/6/18): Saw action at long snapper...recorded eight clean snaps.

2016 SEASON: Became the first long-snapper in franchise history to make the Pro Bowl...played in all 16 games...tallied 146 clean snaps...at Arizona (10/2): Compiled 10 clean snaps in addition to his first special teams tackle of the season...vs. Miami (11/20):

Notched 11 clean snaps... vs. San Francisco (12/24): Tallied 11 clean snaps.

2015 SEASON: Played in all 16 games...posted 157 snaps on the season, tallying a season-high 13 snaps and one special teams tackle...



vs. Seattle (9/13): Recorded nine snaps...at Washington (9/20): Notched 12 clean snaps...vs. Pittsburgh (9/27): Registered six clean snaps...at Arizona (10/4): Recorded 11 clean snaps... at Green Bay (10/11): Posted 9 clean snaps...vs. Cleveland (10/25): Tallied 11 snaps...vs. San Francisco (11/01): Recorded 12 snaps...at Minnesota (11/08): Tallied 13 snaps...at Baltimore (11/22): Posted 11 snaps...at Cincinnati (11/29): Recorded six snaps and one special teams tackle...vs. Tampa Bay (12/17): Recorded nine clean snaps for the third consecutive week... at Seattle (12/27): Posted 10 clean snaps...at San Francisco (1/3/16): Recorded 11 snaps.

2014 SEASON: Registered 145 clean snaps...vs. Denver (11/16): Recorded 12 clean snaps...vs. Oakland (11/30): Notched a career-high 14 clean snaps...vs. Arizona (12/11): Tallied 10 clean snaps.

2013 SEASON: Played in 16 games...notched 141 clean snaps...at Indianapolis (11/10): Recorded 11 clean snaps...vs. Jacksonville (10/6): Registered 13 clean snaps for the second consecutive week...vs. San Francisco (9/26): Recorded a then career-high 13 clean snaps.

2012 SEASON: Recorded 139 consecutive clean snaps...had four special teams tackles...**at Arizona (11/25):** Tallied 12 clean snaps...**vs. San Francisco (12/2):** Registered 12 clean snaps... **at Buffalo (12/9):** Tallied eight clean snaps...recorded one tackle on special teams.

2011 SEASON: Recorded 150 consecutive clean snaps...notched two special teams tackles...vs. Seattle (11/20): Made 11 clean snaps...vs. New Orleans (10/30): Tallied 12 clean snaps...vs. Arizona (11/27): Recorded 12 clean snaps...at San Francisco (12/4): Recorded eight clean snaps...made one special teams tackle...vs. Cincinnati (12/18): Tallied 11 clean snaps...added one special teams tackle.

COLLEGE: Originally a walk on at Ohio State...handled long-snapping duties for three years...Special Teams Player of the Week vs. Purdue...received his bachelor's degree in December... academic all-Big Ten...John Galbreath award for academic excellence...NFF Hampshire Honor Society...EE All Star Game as a senior...won Top Ten Tenacious three times as a junior... earned a scholarship beginning in the autumn quarter of his junior year...rotated with Dimitrios Makridis and Jackson Haas on long and short snaps for the Big Ten champions during his freshman year...redshirted as a freshman.

PERSONAL: Name pronounced "Mc-KWAYD"...tight end who had 10 catches for 125 yards as a senior at Elder High in Cincinnati... had no unplayable snaps as a junior or senior...earned the Mr. ZIP award for basketball at Elder...National Honor Society... Student Council communications officer...son of Bev and Kevin

McQuaide...has two sisters, Maureen and Katie...married Abby on March 17, 2012, and they have a daughter, Quinn, and two sons, JJ and Wes...2008-09 Big Ten all-academic...an aeronautical and astronautical engineering major...participated in many community events, including Make-A-Wish Celebrity Server dinner, Taste of the NFL, Love Your Melon Distribution event at Mercy, 6th Annual Playground Build at Marygrove and the All-Community Team Ticket program - 4th Down Fan Club.

McQuaide's Career Snap Statistics:

Year	Teams	Clean Snaps
2019	Los Angeles Rams	113
2018	Los Angeles Rams	130
	Postseason	29
2017	Los Angeles Rams	151
	Postseason	8
2016	Los Angeles Rams	146
2015	St. Louis Rams	157
2014	St. Louis Rams	145
2013	St. Louis Rams	141
2012	St. Louis Rams	139
2011	St. Louis Rams	150
Totals	Regular Season	1,272
	Postseason	37



TRANSACTIONS: Signed a futures contract with the Rams (1/8/18)...signed to Rams practice squad (11/24/18)...released (11/21/17)...signed to active roster from practice squad (11/11/17)... signed to the Rams Practice Squad (9/5/17)...released by the Rams (9/3/17)...signed by the Rams as an undrafted free agent (5/2/17).

PRO: Second-year pro has played in 23 regular season games (two starts) and three postseason contests...has four career receptions for 29 yards.

2019 SEASON: Made first start of his NFL career in Week 11 win against Chicago...caught a career-high two passes for 15 yards in Week 15 at Dallas...at Dallas (12/15): Caught a career-high two passes for 15 yards while playing 11 offensive snaps (15 percent)...vs. Seattle (12/8): Started at TE, the second start of his career...played 50 offensive snaps (71 percent) and 11 special teams snaps (44 percent)...did not record any stats...at Arizona (12/1): Played 23 offensive snaps (29 percent) and 14 special teams plays (50 percent)...vs. Baltimore (11/25): Saw action on special teams where he played 13 snaps (48 percent)...vs. Chicago (11/17): Started at TE...made first start of NFL career... played 38 offensive snaps (69 percent)...at Pittsburgh (11/10): Had one reception for nine yards while playing five offensive snaps...forced a fumble on special teams where he also added two solo tackles...vs. Cincinnati (10/27): Played one offensive snap and 12 special teams snaps (50 percent)...at Atlanta (10/20): Played 15 offensive snaps (20 percent) and 18 special teams plays (53 percent)...vs. San Francisco (10/13): Recorded one tackle on special teams where he played 12 snaps (46 percent)...at Seattle (10/3): Played two offensive snaps (three percent) and 13 special teams snaps (42 percent)...vs. Tampa Bay (9/29): Declared inactive...at Cleveland (9/22): Saw first action of the season...played two offensive snaps (three percent) and six special teams snaps (25 percent)...vs. New Orleans (9/15): Declared inactive...at Carolina (9/8): Declared inactive

2018 SEASON: Appeared in 10 regular season games and three postseason contests, including Super Bowl LIII...hauled in his first-career reception in Week 17...also contributed on special teams...vs. San Francisco (12/30): Saw action at tight end and

on special teams...recorded his first career reception (first career) on a five-yard pass from QB Sean Mannion...Divisional Round vs. Dallas (1/12/19): Made postseason debut...saw action at tight end and on special teams...Championship Round at New Orleans (1/20/19): Saw action on special teams...Super Bowl LIII (2/3/19): Saw action on special teams...notched one tackle.

2017 SEASON: Spent Weeks 1-9 on the Rams practice squad before being signed to the active roster for a Week 10 home win over Houston (11/12/17) and a Week 11 road loss to Minnesota (11/19/17)...did not record any stats.

COLLEGE: Earned Pac-12 All-Conference Honorable Mention and Dudley Randolph Clarke Memorial Award for the team's most improved player in 2016...started the last six games of the season but saw action in eight games...ended the season with 23 receptions for 334 yards and four touchdowns...was on the John Mackey Award Watch List (Nation's Top Tight End) in 2015... earned a starting nod against Washington State while coming off the bench in each of the remaining 12 outings to contribute to a formidable tandem at the position...completed the year catching five passes for 39 yards and one touchdown in addition to improving his prowess as an effective blocker at the line of scrimmage... in 2914, started strong yet injuries derailed his momentum until the latter part of the year ... stepped onto the field for 13 of 15 games... in 2013, started five of his appearances...finished the year with 16 catches for 281 yards and three scores...earned John Mackey Tight End of the Week national honors for his effort in his starting debut...recipient of program's Len Casanova Award as the team's first-year player who exemplified the ideals and inspiration of the program's former head football coach and athletics director.

PERSONAL: The two-time First-Team MaxPrep Division IV all-state tight end helped the Central Catholic Raiders to the IV state championship his senior year and a 14-2 mark under Head Coach Roger Canepa... the Scout.com four-star choice and Western Athletic League MVP was listed 10th among the nation's tight end prospects by ESPN.com...caught 33 passes for 625 yards and eight touchdowns in 2012...also recorded 80 tackles and 15.5 quarterback sacks as a linebacker his final year to be named to the Cal-Hi Sports all-state first team on defense.

JOHNNY MUNDT NFL STATISTICS



TD 0 **0**

					REGUL	AK SEAS	ON					
				Receivi	ng				Rushi	ing		
Year	Team	G/S	No.	Yards	Avg.	Long	TD	Att.	Yards	Avg.	Long	TD
2017	Los Angeles Rams	2/0	0	0	0.0	0	0	0	0	0.0	0	0
2018	Los Angeles Rams	10/0	1	5	5.0	5	0	0	0	0.0	0	0
2019	Los Angeles Rams	11/2	3	24	8.0	9	0	0	0	0.0	0	0
Totals	Ü	23/2	4	29	7.3	9	0	0	0	0.0	0	0
					POS	TSEASOI	V					
				Receivi			-		Rushi	ina		

Additional Career Statistics: Special teams tackles: 2019 (3), Rams 2018 postseason (1). Forced Fumbles: 2019 (1).

JOHNNY MUNDT GAME-BY-GAME



2019 Los Angeles Rams Receiving Rushing														
Game	W/L	P/S	No.	Yards	Avg.	Long	TD	Att.	Yards	Āvg.	Long	TD		
at Car 9/8	W	0/0				nactive	9							
NO 9/15	W	0/0			I	nactive	9							
at Cle 9/22	W	1/0	0	0	0.0	0	0	0	0	0.0	0	0		
TB 9/29	L	0/0			I	nactive	9							
at Sea 10/3	L	1/0	0	0	0.0	0	0	0	0	0.0	0	0		
SF 10/13	L	1/0	0	0	0.0	0	0	0	0	0.0	0	0		
at Atl 10/20	W	1/0	0	0	0.0	0	0	0	0	0.0	0	0		
Cin 10/27	W	1/0	0	0	0.0	0	0	0	0	0.0	0	0		
at Pit 11/10	L	1/0	1	9	9.0	9	0	0	0	0.0	0	0		
Chi 11/17	W	1/1	0	0	0.0	0	0	0	0	0.0	0	0		
Bal 11/25	L	1/0	0	0	0.0	0	0	0	0	0.0	0	0		
at Ari 12/1	W	1/0	0	0	0.0	0	0	0	0	0.0	0	0		
Sea 12/8	W	1/1	0	0	0.0	0	0	0	0	0.0	0	0		
at Dal 12/15	L	1/0	2	15	7.5	9	0	0	0	0.0	0	0		
SF 12/21														
Ari 12/29														
Totals	8-5	11/2	3	24	8.0	9	0	0	0	0.0	0	0		

Year 2018 Totals

Team Los Angeles Rams

2018 Los Angeles Rams Receiving Rushing													
	•		Rec	eiving					Rushi	ing			
Game	W/L	P/S	No.	Yards	Avg.	Long	TD	Att.	Yards	Ävg.	Long	TD	
at Oak 9/10	W	1/0	0	0	0.0	0 -	0	0	0	0.0	0	0	
Ari 9/16	W	1/0	0	0	0.0	0	0	0	0	0.0	0	0	
LAC 9/23	W	1/0	0	0	0.0	0	0	0	0	0.0	0	0	
Min 9/27	W	1/0	0	0	0.0	0	0	0	0	0.0	0	0	
at Sea 10/7	W	1/0	0	0	0.0	0	0	0	0	0.0	0	0	
at Den 10/14	W	1/0	0	0	0.0	0	0	0	0	0.0	0	0	
at SF 10/21	W	1/0	0	0	0.0	0	0	0	0	0.0	0	0	
GB 10/28	W	0/0				Inactive							
at NO 11/4	L	0/0				Inactive							
Sea 11/11	W	0/0				Inactive	!						
KC 11/19	W	0/0				Inactive							
at Det 12/2	W	0/0				Inactive							
at Chi 12/9	L	0/0				Inactive	!						
Phi 12/16	L	1/0	0	0	0.0	0	0	0	0	0.0	0	0	
at Ari 12/23	W	1/0	0	0	0.0	0	0	0	0	0.0	0	0	
SF 12/30	W	1/0	1	5	5.0	5	0	0	0	0.0	0	0	
Totals	13-3	10/0	1	5	5.0	5	0	0	0	0.0	0	0	

2018 Postseaso	on											
			Rec				Rushii	ng				
Game	W/L	P/S	No.	Yards	Avg.	Long	TD	Att.	Yards	Ăvg.	Long	TD
Dal 1/12/19 *	W	1/0	0	0	0.0	0	0	0	0	0.0	0	0
at NO 1/20/19 ^	W	1/0	0	0	0.0	0	0	0	0	0.0	0	0
NE 2/3/19!	L	1/0	0	0	0.0	0	0	0	0	0.0	0	0
Totals	2-1	3/0	0	0	0.0	0	0	0	0	0.0	0	0
* Denotes NFC	Divisio	nal Pla	ayoff C	ame, ^	Deno	tes NF	C Cha	ampior	nship G	ame, !	! Denote	S
Super Bowl LIII			•	,				•	•	,		



TRANSACTIONS: Activated from Physically Unable to Perform list (11/5/18)...placed on Physically Unable to Perform list (7/24/18)... selected by the Rams in the fifth round (160th overall) of the 2018 NFL Draft.

2019 SEASON: Entering his second year with the Rams...made his NFL debut in Week 6 against the San Francisco 49ers... at Dallas (12/15): Played four snaps on special teams (six percent)...did not record any stats...vs. Seattle (12/8): Played 12 defensive snaps (18 percent) and 16 special teams plays (64 percent)...at Arizona (12/1): Recorded two tackles (one solo)... vs. Baltimore (11/25): Played seven defensive snaps (nine percent) and 17 special teams play (63 percent)...vs. Chicago (11/17): Played 11 snaps (44 percent) on special teams and five defensive snaps (seven percent)...did not record any statistics... at Pittsburgh (11/10): Recorded one QB Hit...vs. Cincinnati (10/27): Recorded his first-career sack, finished the game with 1.5 sacks...added two tackles (one solo)...tallied two QB hits... at Atlanta (10/20): Recorded two solo tackles and a quarterback hit...played 23 defensive snaps (42 percent) and 13 special teams plays (28 percent)...vs. San Francisco (10/13): Played 13 snaps (50 percent) on special teams and two defensive snaps (three percent)...did not record any statistics....at Seattle (10/3): Declared inactive...vs. Tampa Bay (9/29): Declared inactive...at Cleveland (9/22): Declared inactive...vs. New Orleans (9/15): Declared inactive...at Carolina (9/8): Declared inactive.

2018 SEASON: Declared inactive for the final seven regular

season games and three postseason contests after being on the PUP list for the first nine games of rookie season.

COLLEGE: Recorded 21.0 career sacks to rank second in Oklahoma University history by a linebacker and tied for seventh overall...as a senior in 2017, named First-Team All-American (Walter Camp)...Second-Team All-American (AP, FWAA, Sporting News)...semifinalist for the Bednarik Award, Butkus Award and Lott IMPACT Trophy...named the co-Big 12 Defensive Player of the Year and First-Team All-Big 12 by the league's coaches... started all 14 games...ranked second in Big 12 with 17.5 tackles for loss and third with 8.0 sacks...finished third on team with 76 tackles...in 2016, as a junior, named Second-Team All-Big 12 by league's coaches and AP...registered 9.0 sacks which was tied for the most in OU single-season history by a linebacker and were third most in Big 12 overall on year...led squad and tied for fifth in Big 12 with 12.0 tackles for loss, resulting in a total loss of 62 yards...as a sophomore in 2015, played in nine games...registered nine total tackles...added 2.0 sacks resulting in 12 yards lost...appeared in 11 games as a redshirt freshman in 2014...tallied eight tackles (four solo stops)...posted 2.0 sacks resulting in 19 yards lost...redshirted in 2013.

PERSONAL: Pronounced "o-BO-ny-uh o-kor-RON-kwo"... graduated in December 2017 with a degree in African and African-American studies.

OGBONNIA OKORONKWO NFL STATISTICS



					REC	GULAR	SEASO	N							
			Tackle	es					Inter	ception	s		Fur	nbles	
Year	Team	G/S	Total	Solo	Asst.	Sacks	Yards	Int.	Yards	Long	TD	PD	FF	FR	Yards
2018	Los Angeles Rams	0/0	-	-	-	-	-	-	-	-	-	-	-	-	-
2019	Los Angeles Rams	9/0	6	3	3	1.5	8.0	0	0	0	0	0	0	0	0
Total	•	9/0	6	3	3	1.5	8.0	0	0	0	0	0	0	0	0
					F	OSTSE	ASON								
			Tackle	es					Inter	ception	S		Fur	nbles	
Year	Team	G/S	Total	Solo	Asst.	Sacks	Yards	Int.	Yards	Long	TD	PD	FF	FR	Yards
2018	Los Angeles Rams	0/0	-	-	-	-	-	-	-		-	-	-		
Total		0/0	-	-	-	-	-	-	-	-	-	-	-	-	

OGBONNIA OKORONKWO GAME-BY-GAME



2019 Los	Ange	les I	Ran	าร											
Game	W/Ľ	P/S	Т	S	Α	Sk	Yds	Int	Yds	Lg	TD	PD	FF	FR	Yds
at Car 9/8	W	0/0				- In	nactive	Э		_					
NO 9/15	W	0/0				li	nactive	Э							
at Cle 9/22	W	0/0				li li	nactive	Э							
TB 9/29	L	0/0				li	nactive	Э							
at Sea 10/3	L	0/0				li	nactive	Э							
SF 10/13	L	1/0	0	0	0	0.0	0.0	0	0	0	0	0	0	0	0
at Atl 10/20	W	1/0	2	1	1	0.0	0.0	0	0	0	0	0	0	0	0
Cin 10/27	W	1/0	2	1	1	1.5	8.0	0	0	0	0	0	0	0	0
at Pit 11/10	L	1/0	0	0	0	0.0	0.0	0	0	0	0	0	0	0	0
Chi 11/17	W	1/0	0	0	0	0.0	0.0	0	0	0	0	0	0	0	0
Bal 11/25	L	1/0	0	0	0	0.0	0.0	0	0	0	0	0	0	0	0
at Ari 12/1	W	1/0	2	1	1	0.0	0.0	0	0	0	0	0	0	0	0
Sea 12/8	W	1/0	0	0	0	0.0	0.0	0	0	0	0	0	0	0	0
at Dal 12/15	L	1/0	0	0	0	0.0	0.0	0	0	0	0	0	0	0	0
at SF 12/21															
Ari 12/29															
Totals	8-6	9/0	6	3	3	1.5	8.0	0	0	0	0	0	0	0	0

2018 Los			Ram	าร											
Game	W/L	P/S	Т	S	Α	Sk	Yds	Int	Yds	Lg	TD	PD	FF	FR	Yds
at Oak 9/10	W	0/0				Re	eserve	/PUP	List						
Ari 9/16	W	0/0				Re	eserve	/PUP	List						
LAC 9/23	W	0/0				Re	eserve	/PUP	List						
Min 9/27	W	0/0				Re	eserve	/PUP	List						
at Sea 10/7	W	0/0				Re	eserve	/PUP	List						
at Den 10/14	W	0/0				Re	eserve	/PUP	List						
at SF 10/21	W	0/0				Re	eserve	/PUP	List						
GB 10/28	W	0/0				Re	eserve	/PUP	List						
at NO 11/4	L	0/0				Re	eserve	/PUP	List						
Sea 11/11	W	0/0					Inactiv	е							
KC 11/19	W	0/0					Inactiv	е							
at Det 12/2	W	0/0				- 1	Inactiv	е							
at Chi 12/9	L	0/0					Inactiv	е							
Phi 12/16	L	0/0					Inactiv	е							
at Ari 12/23	W	0/0					Inactiv	е							
SF 12/30	W	0/0					Inactiv	е							
Totals	13-3	0/0	0	0	0	0.0	0.0	0	0	0	0	0	0	0	0

2018 Postseason

ı	Game	W/L	P/S	Т	s	Α	Sk Yds Int	Yds	Lg	TD	PD FI	F FR	Yds
ı	Dal 1/12/19 *	W	0/0				Inactive		_				
ı	at NO 1/20/19) ^W	0/0				Inactive						
ı	NE 2/3/2019!	L	0/0				Inactive						
1	Totala	2.4	0/0	_	_	_	00 00 0	_	_	_	0 0	_	_



TRANSACTIONS: Signed by the Rams as an undrafted rookie free agent (5/14/19).

2019 SEASON: Made his NFL debut in a Week 1 win over the Panthers...at Dallas (12/15): Appeared in 17 snaps on special teams (57 percent)...vs. Seattle (12/8): Declared inactive... at Arizona (12/1): Declared inactive...vs. Baltimore (11/25): Declared inactive...vs. Chicago (11/17): Appeared in 15 special teams plays (60 percent)...did not record any stats...at Pittsburgh (11/10): Appeared in 17 special teams plays (47 percent)...vs. Cincinnati (10/27): Appeared in 13 special teams plays (54 percent)...at Atlanta (10/20): Played eight defensive snaps (15 percent) and 19 special teams snaps (56 percent)...Posted one defensive tackle...vs. San Francisco (10/13): Recorded one solo defensive tackle...the first of his professional career...vs. Seattle (10/3): Appeared in 16 special teams snaps...vs. Tampa Bay (9/29): Appeared in 20 special team snaps (53 percent)...at Cleveland (9/22): Played 12 snaps on special teams...vs. New Orleans (9/15): Played 18 snaps on special teams and two snaps

on defense...at Carolina (9/8): Played 19 snaps on special teams.

COLLEGE: Played in 44 total games in his four years at Georgia... registered 160 tackles (79 solo) with 2.0 sacks...in 2018, as a senior, saw action in all 14 games, with eight starts...tallied 44 tackles on the season...finished fourth on the team with 4.5 tackles for loss...as a junior in 2017, played in nine games, starting seven of them...recorded 35 total stops, including 2.5 tackles for loss... added three QB pressures...in 2016, as a sophomore, started nine-of-10 games played...ranked second on the team with 59 tackles, despite missing the last three regular-season games due to injury...posted a career-best 10 tackles vs. Tennessee, including 1.0 sack and 2.5 tackles for loss...as a freshman in 2015, played in 11 games with two starts...finished with 22 tackles...first-career start came at Georgia Tech...enrolled at UGA in January of 2014.

PERSONAL: A communication studies major at Georgia...recipient of the Virginia and Kenneth McCall Football Scholarship.

NATREZ PATRICK NFL STATISTICS



					REC	GULAR :	SEASC	N							
			Tackle	es					Inter	ception	S		Fur	nbles	
Year	Team	G/S	Total	Solo	Asst.	Sacks	Yards	Int.	Yards	Long	TD	PD	FF	FR	Yards
2019	Los Angeles Rams	11/0	2	2	0	0.0	0.0	0	0	0	0	0	0	0	0
Total	•	11/0	2	2	0	0.0	0.0	0	0	0	0	0	0	0	0

NATREZ PATRICK GAME-BY-GAME



2019 Los	Ange	les F	Ran	าร											
Game	W/L	P/S	Т	S	Α	Sk	Yds	Int	Yds	Lg	TD	PD	FF	FR	Yds
at Car 9/8	W	1/0	0	0	0	0.0	0.0	0	0	0	0	0	0	0	0
NO 9/15	W	1/0	0	0	0	0.0	0.0	0	0	0	0	0	0	0	0
at Cle 9/22	W	1/0	0	0	0	0.0	0.0	0	0	0	0	0	0	0	0
TB 9/29	L	1/0	0	0	0	0.0	0.0	0	0	0	0	0	0	0	0
at Sea 10/3	L	1/0	0	0	0	0.0	0.0	0	0	0	0	0	0	0	0
SF 10/13	L	1/0	1	1	0	0.0	0.0	0	0	0	0	0	0	0	0
at Atl 10/20	W	1/0	1	1	0	0.0	0.0	0	0	0	0	0	0	0	0
Cin 10/27	W	1/0	0	0	0	0.0	0.0	0	0	0	0	0	0	0	0
at Pit 11/10	L	1/0	0	0	0	0.0	0.0	0	0	0	0	0	0	0	0
Chi 11/17	W	1/0	0	0	0	0.0	0.0	0	0	0	0	0	0	0	0
Bal 11/25	L	0/0				l l	nactiv	Э							
at Ari 12/1	W	0/0				l l	nactiv	Э							
Sea 12/8	W	0/0				l l	nactiv	Э							
at Dal 12/15	L	1/0	0	0	0	0.0	0.0	0	0	0	0	0	0	0	0
at SF 12/21															
Ari 12/29															
Totals	8-6	11/0	2	2	0	0.0	0.0	0	0	0	0	0	0	0	0



TRANSACTIONS: Traded to the Rams (10/15/19)...selected by Jacksonville in the first round (No. 5 overall) of the 2016 NFL draft.

PRO: Started 58-of-59 games played...recorded 239 tackles (209 solo)...two-time Pro Bowl selection (2017, 2018)...first-team All-Pro in 2017...tallied 11 games with multiple passes defensed while in Jacksonville, the most through three seasons of any player in franchise history.

2019 SEASON: Traded to the Rams in Week 7...at Dallas (12/15): Started at cornerback...recorded one solo tackle... vs. Seattle (12/8): Started at cornerback...tallied four solo tackles...at Arizona (12/1): Started at cornerback...Appeared in 39 defensive snaps (61 percent)...contributed to a secondary that did not allow a receiving touchdown...vs. Baltimore (11/25): Started at Cornerback...totaled six solo tackles...added one pass defensed...vs. Chicago (11/17): Started at cornerback... recorded four tackles (three solo)...added one pass defensed...at Pittsburgh (11/10): Started at cornerback...recorded three solo tackles...vs. Cincinnati (10/27): Started at cornerback...recorded six solo tackles...at Atlanta (10/20): Made his Rams debut... played 36 snaps (65 percent) off the bench...recorded four solo tackles...forced one fumble...helped limit Falcons QB Matt Ryan to a season-low 159 yards passing...vs. New Orleans (10/13): Declared inactive...at Carolina (10/6): Declared inactive...at Denver (9/29): Declared inactive...vs. Tennessee (9/19): Started at cornerback...tied a career-high with eight tackles (five solo)... forced one fumble...at Houston (9/15): Started at cornerback... totaled four solo tackles and one pass defensed...vs. Kansas City (9/8): Started at cornerback...registered five solo tackles.

2018 SEASON: Started all 16 games for third-consecutive season...earned second-consecutive Pro Bowl nod after recording 65 tackles (62 solo), three interceptions and 13 passes defensed... at New York Giants (9/9): Started at cornerback...recorded five tackles (four solo)...vs. New England (9/16): Started at cornerback...registered three solo tackles...vs. Tennessee (9/23): Started at cornerback...tallied four solo tackles...vs. New York Jets (9/30): Started at cornerback...recorded one solo tackle and one pass defensed...at Kansas City (10/7): Started at cornerback... registered four solo tackles...at Dallas (10/14): Started at cornerback...tallied four tackles (three solo)...added one pass defensed...vs. Houston (10/21): Started at cornerback...recorded one solo tackle and one pass defensed...vs. Philadelphia (10/28): Started at cornerback...registered three solo tackles... tallied one pass defensed and recorded first interception of the season...at Indianapolis (11/11): Started at cornerback... finished with five solo tackles...vs. Pittsburgh (11/18): Started at cornerback...recorded a season-high eight solo tackles... tallied three passes defensed and added two interceptions... at Buffalo (11/25): Started at cornerback...tallied four tackles (three solo)...added one pass defensed...vs. Indianapolis (12/2): Started at cornerback...recorded six solo tackles...added two passes defensed...at Tennessee (12/6): Started at cornerback... registered five solo tackles...vs. Washington (12/16): Started at cornerback...tallied four solo tackles...had one pass defensed...at Miami (12/23): Started at cornerback...had three solo tackles... at Houston (12/30): Started at cornerback...recorded five solo tackles...added two passes defensed.

2017 SEASON: Part of a secondary that was ranked the top passing defense in the NFL...recorded 63 tackles (52 solo), 17 passes defensed and four interceptions en route to his first Pro Bowl appearance and an AFC Championship game appearance... started all 16 regular season games and three postseason contests...at Houston (9/10): Started at cornerback...recorded three tackles (two solo)...added three passes defensed... vs. Tennessee (9/17): Started at cornerback...had two solo tackles... vs. Baltimore (9/24): Started at cornerback...tallied two solo tackles...added one pass defensed and his first interception of the season...at New York Jets (10/1): Started at cornerback...tallied four solo tackles...picked up one pass defensed...at Pittsburgh (10/8): Started at cornerback...registered seven solo tackles... recorded a season-best four passes defensed and his second interception of the season...vs. LA Rams (10/15): Started at cornerback...recorded three tackles (one solo)...at Indianapolis (10/22): Started at cornerback...registered four solo tackles... added two passes defensed...vs. Cincinnati (11/5): Started at cornerback...tallied four solo tackles...had two passes defensed... vs. LA Chargers (11/12): Started at cornerback...registered four tackles (three solo)...tallied two passes defensed...at Cleveland (11/19): Started at cornerback...tallied six tackles (four solo) and one pass defensed...at Arizona (11/26): Started at cornerback... recorded six solo tackles...vs. Indianapolis (12/3): Started at cornerback...registered five tackles (four solo)...added two passes defensed and second interception of the season...vs. Seattle (12/10): Started at cornerback...registered two solo tackles...added one pass defensed and an interception in second consecutive game...vs. Houston (12/17): Started at cornerback... finished with four solo tackles...at San Francisco (12/24): Started at cornerback...tied a season high with seven tackles (four solo)...at Tennessee (12/31): Started at cornerback... registered three tackles (two solo)...Wild Card vs. Buffalo (1/7): Started at cornerback...recorded two solo tackles...added one passe defensed and tallied the first interception of his postseason career... Divisional Round at Pittsburgh (1/14): Started at cornerback...tallied four tackles (three solo)...AFC Championship at New England (1/21): Started at cornerback... tallied two solo tackles.

2016 SEASON: Led all NFL rookies with 14 passes defensed... one-of-four rookies to return an interception for a touchdown... named AFC Defensive Player of the Week for Week 16 after registering four solo tackles, four passes defensed and an interception returned for a touchdown...became the second rookie in the previous eight seasons to tally 50-plus tackles, at least one pick-six and one forced fumble in their rookie season... vs. Green Bay (9/11): Started at cornerback...registered three tackles (two solo) in NFL debut...at San Diego (9/18): Started at cornerback...tállied six solo tackles...vs. Baltimore (9/25): Started at cornerback...recorded five tackles (four solo)...vs. Indianapolis (10/2): Started at cornerback...tallied four solo tackles...at Chicago (10/16): Started at cornerback...recorded two solo tackles and added the first pass defensed of his professional career...vs. Oakland (10/23): Started at cornerback...registered two solo tackles...at Tennessee (10/27): Started at cornerback... registered a career-high eight tackles (four solo)...at Kansas City (11/6): Started at cornerback...tallied two tackles (one solo)... vs. Houston (11/13): Started at cornerback...recorded six solo

tackles...at Detroit (11/20): Started at cornerback...tallied six tackles (five solo)...at Buffalo (11/27): Started at cornerback... recorded three solo tackles...vs. Denver (12/4): Started at cornerback...had four tackles (three solo)...added two passes defensed...vs. Minnesota (12/11): Started at cornerback...tallied two tackles (one solo)...had one pass defensed...at Houston (12/18): Started at cornerback...registered four solo tackles... recorded first forced fumble of his career...had a career-high five passes defensed...tallied first interception of his professional career...vs. Tennessee (12/24): Started at cornerback...had four solo tackles...added four passes defensed and an interception in his second-consecutive game... at Indianapolis (1/1): Started at cornerback...tallied four solo tackles...added one pass defensed.

COLLEGE: Started all 41 games during three years at Florida State...finished career with 180 tackles (119 solo), 23 passes defensed, 15.5 tackles for loss, 5.0 sacks, three forced fumbles, three interceptions and two fumble recoveries...became Florida State's 36th consensus All-American...All-ACC First-Team, AFCA First-Team All-America, Walter Camp First-Team All-America, ESPN.com First-Team All-America in final collegiate season.

PERSONAL: Attended Brentwood (Tenn.) Academy, where he was rated a five-star prospect by both Rivals.com and Scout.com... was a four-star recruit according to ESPN and 247Sports...U.S. Army All-America selection.

JALEN RAMSEY NFL STATISTICS



	REGULAR SEASON														
		Tackl	es				Inte	rcept	ions				Fur	mbles	
Year	Team	Solo	Asst.	Sacks	Yards	Int.	Yards	Long	TD	PD	FF	FR	Yards		
2016	Jacksonville Jaguars	16/16	65	55	10	0.0	0.0	2	65	35	1	14	1	0	0
2017	Jacksonville Jaguars	16/16	63	52	11	0.0	0.0	4	34	18	0	17	0	0	0
2018	Jacksonville Jaguars	16/16	65	62	3	0.0	0.0	3	0	0	0	13	0	0	0
2019	Jaguars/Rams	11/10	46	40	6	0.0	0.0	0	0	0	0	3	2	0	0
Totals	6	59/58	239	209	30	0.0	0.0	9	99	35	1	47	3	0	0

POSTSEASON

		lack	les				Inte	ercept	ions				Fur	nbles	
Year	Team	G/S	Total	Solo	Asst.	Sacks	Yards	Int.	Yards	Long	TD	PD	FF	FR	Yards
2017	Jacksonville Jaguars	3/3	8	7	1	0.0	0.0	1	2	2	0	1	0	0	0
Totals	5	3/3	8	7	1	0.0	0.0	1	2	2	0	0	0	0	0

JALEN RAMSEY GAME-BY-GAME

2018 Jacksonville Jaguars

L 1/1 4 W 1/1 4 L 1/1 4

at Hou 12/18

Ten 12/24 at Ind 1/1



2019 Jacks	sonv	ille .	Jagı	uars	/Lo	s An	aele	s Ra	ams						
Game	W/L	P/S	T	S	Α	Sk	Yds	Int	Yds	Lg	TD	PD	FF		Yds
KC 9/8	Ļ	1/1	5	5	0	0.0	0.0	0	0	0	0	0	0	0	0
at Hou 9/15	L	1/1	4	4	0 4	0.0	0.0	0	0	0	0	1	0	0	0
Ten 9/19	W	1/1	8	4	4	0.0	0.0	0	0	0	0	0	1	0	0
at Den 9/29 at Car 10/6								active							
NO 10/13								active	_						
at Atl 10/20	W	1/0	4	4	0	0.0	0.0	0	0	0	0	0	1	0	0
Cin 10/27	W	1/1	7	6	1	0.0	0.0	Ô	0	Õ	Õ	Ô	ó	Ô	Õ
at Pit 11/10	Ľ	1/1	3	3	ò	0.0	0.0	0	0	Õ	Õ	Õ	ő	ő	ő
Chi 11/17	w	1/1	4	3	ĭ	0.0	0.0	Õ	Ô	Õ	Õ	1	Õ	ŏ	Ö
3al 11/25	Ľ	1/1	6	6	ò	0.0	0.0	ŏ	ŏ	ŏ	Õ	i	ŏ	ŏ	ŏ
at Ari 12/1	w	1/1	Õ	Õ	Õ	0.0	0.0	Õ	Õ	Õ	Õ	Ó	Õ	Õ	Õ
Sea 12/8	W	1/1	4	4	Õ	0.0	0.0	Õ	Ö	Õ	Õ	Õ	Õ	Õ	Ö
at Dal 12/15	Ë	1/1	1	1	Ŏ	0.0	0.0	Ŏ	Ŏ	ŏ	Ŏ	ŏ	Ŏ	ŏ	ŏ
at SF 12/21															
Ari 12/29															
Totals	6-5	11/10	46	40	6	0.0	0.0	0	0	0	0	3	2	0	0
2017 Jack	sonv	/ille	Jag		S										
Game	W/L	P/S	Ţ	s	Ą	Sk	Yds	Int	Yds	Lg	TD	PD		FR	Yds
at Hou 9/10	W	1/1	3	2	1	0.0	0	0	0	0	0	3	0	0	0
Ten 9/17	L	1/1	2	2	0	0.0	0	0	0	0	0	0	0	0	0
Bal 9/24	W	1/1	2	2	0	0.0	0	1	1	1	0	1	0	0	0
at NYJ 10/1	L W	1/1 1/1	4 7	4 7	0	0.0	0	0 1	0 15	0 15	0	1	0	0	0
at Pit 10/8	• • •	1/1		1	2	0.0	0				0		0	0	0
LA 10/15 at Ind 10/22	L W	1/1	3	4	0	0.0	0	0	0	0	0	0	0	0	0
Cin 11/5	W	1/1	1	1	0	0.0	0	0	0	0	0	0	0	0	0
LAC 11/12	W	1/1	4	3	1	0.0	0	0	0	0	0	2	0	0	0
at Cle 11/19	W	1/1	6	4	2	0.0	0	0	0	ő	0	1	0	0	Ö
at Ari 11/26	Ľ	1/1	6	6	0	0.0	0	0	0	0	0	Ó	0	ő	0
Ind 12/3	w	1/1	5	4	1	0.0	Ő	1	18	18	Õ	2	ő	ő	Ő
Sea 12/10	Ŵ	1/1	2	2	ò	0.0	ŏ	i	0	0	Õ	1	ŏ	ŏ	ŏ
Hou 12/17	W	1/1	4	4	Õ	0.0	Õ	Ö	Õ	Õ	Õ	Ó	Õ	Ŏ	Õ
at SF 12/24	Ë	1/1	3	4	3	0.0	Õ	Õ	Õ	Õ	Õ	Õ	Õ	Õ	Õ
at Ten 12/31	Ē	1/1	7	2	ĭ	0.0	ŏ	Ŏ	Ŏ	ŏ	Ŏ	ŏ	ŏ	ŏ	Ŏ
Totals	10/6	16/16	63	52	11	0.0	0	4	34	18	0	17	0	0	0
2017 Postse	ason														
Game	W/L	P/S	Т	S	Α	Sk	Yds	Int	Yds	Lg	TD	PD	FF	FR	Yds
Buf 1/7*	W	1/1	2	2	0	0.0	0	1	2	2	0	1	0	0	0
at Pit 1/14^	W	1/1	4	3	Ĭ	0.0	Õ	Ó	0	0	Õ	0	Õ	Õ	Ō
at NE 1/21!	L	1/1	2	2	0	0.0	0	0	0	0	0	0	0	0	0
Totals	2-1	3/3	8	7	1	0.0	0	1	2	2	0	1	0	0	0
* Denotes AF			l Gar	ne, ^	Den	otes A	FC D	ivisio	nal Ro	und (Game	, ! De	enote	es AF	C
Championehi															

Championship Game

2010 Jack	SULLY	IIIe (,										
Game	W/L	P/S	Т	s	Α	Sk	Yds	Int	Yds	Lg	TD	PD	FF	FR	Yds
at NYG 9/9	W	1/1	5	4	1	0.0	0	0	0	Õ	0	0	0	0	0
NE 9/16	W	1/1	3	3	0	0.0	0	0	0	Ó	0	0	0	0	0
Ten 9/23	L	1/1	4	4	0	0.0	0	0	0	Ô	0	0	0	0	0
NYJ 9/30	W	1/1	1	1	Õ	0.0	Ō	Õ	Õ	Õ	Õ	1	Õ	Õ	Õ
at KC 10/7	Ë	1/1	4	4	Ŏ	0.0	Ŏ	Õ	Ŏ	Õ	ŏ	Ó	Ŏ	Õ	Ŏ
at Dal 10/14	Ē	1/1	4	3	1	0.0	Ō	Õ	Õ	Õ	Õ	1	Õ	Õ	Õ
Hou 10/21	Ī	1/1	1	ĩ	Ó	0.0	Ō	Õ	Õ	Õ	Õ	1	Õ	Õ	Õ
Phi 10/28	Ē	1/1	3	3	Õ	0.0	Õ	Ĭ.	Ö	Õ	Õ	1	Õ	Õ	Õ
at Ind 11/11	L	1/1	5	5	0	0.0	0	0	0	0	0	0	0	0	0
Pit 11/18	Ē	1/1	8	8	Õ	0.0	Ō	2	Õ	Õ	Õ	3	Õ	Õ	Õ
at Buf 11/25	Ē	1/1	4	3	Ĭ.	0.0	Õ	0	Ö	Õ	Õ	Ĭ.	Õ	Õ	Õ
Ind 12/2	W	1/1	6	6	0	0.0	0	0	0	Ó	0	2	0	0	0
at Ten 12/6	L	1/1	5	5	0	0.0	0	0	0	Ó	0	0	0	0	0
Was 12/16	L	1/1	4	4	0	0.0	0	0	0	Ó	0	1	0	0	0
at Mia 12/23	W	1/1	3	3	0	0.0	0	0	0	0	0	0	0	0	0
		414	_	_	^	\cap	0	0	0	Ω	^	2	0	^	0
at Hou 12/30	L	1/1	5	5	0	0.0	U		U	U	0		U	0	U
at Hou 12/30 Totals	5-11	1/1 16/16		62	3	0.0	0	3	0	0	0	13	0	0	<u>0</u>
Totals		16/16	65	62	3										
Totals		16/16	65	62	3										
Totals 2016 Jack	sonv	16/16 /ille -	65 Jag	62 uars	3	0.0	Ō	3	Ö	Ö	0			0	Ō
Totals 2016 Jack Game		16/16	65 Jag T	62 uars	3							13	Ō	0 FR	0 Yds
Totals 2016 Jack Game GB 9/11	sonv	16/16 /ille . P/S 1/1	65 Jag T 3	uars S 2	3 A 1	0.0 Sk 0.0	Vds 0	3 Int 0	Yds 0	0 Lg	TD 0	PD 0	0 FF 0	FR 0	Yds 0
Totals 2016 Jack Game GB 9/11 at SD 9/18	sonv	16/16 /ille - P/S 1/1 1/1	65 Jag T 3 6	62 uars S 2 6	3 A 1 0	0.0 Sk 0.0 0.0	0 Yds 0 0	3 Int	0 Yds 0 0	0 Lg 0 0	TD 0 0	13 PD 0 0	FF 0 0	FR 0 0	Yds 0 0
Totals 2016 Jack Game GB 9/11	son\ W/L L L	16/16 /ille . P/S 1/1	65 Jag T 3	uars S 2	3 A 1	0.0 Sk 0.0	Vds 0	3 Int 0 0	Yds 0	0 Lg	TD 0	PD 0	0 FF 0	FR 0	Yds 0
Totals 2016 Jack Game GB 9/11 at SD 9/18 Bal 9/25	sonv W/L L L L	76/16 Ville (P/S) 1/1 1/1 1/1	65 Jag T 3 6 5 4	62 uars S 2 6 4 4	3 A 1 0 1	0.0 Sk 0.0 0.0 0.0	0 Yds 0 0 0	3 Int 0 0	0 Yds 0 0 0	0 Lg 0 0	0 TD 0 0	PD 0 0 0	FF 0 0 0 0	FR 0 0 0	7ds 0 0 0
Totals 2016 Jack Game GB 9/11 at SD 9/18 Bal 9/25 Ind 10/2	SON W/L L L L W	76/16 /ille - P/S 1/1 1/1 1/1 1/1	65 Jag T 3 6 5 4 2	62 uars S 2 6 4 4 2	3 A 1 0 1 0	0.0 Sk 0.0 0.0 0.0 0.0	0 Yds 0 0 0	3 Int 0 0 0	Yds 0 0 0 0 0 0	0 Lg 0 0 0	0 TD 0 0 0	PD 0 0 0 0	FF 0 0 0 0 0	FR 0 0 0 0	7ds 0 0 0
Totals 2016 Jack Game GB 9/11 at SD 9/18 Bal 9/25 Ind 10/2 at Chi 10/16	SON W/L L L L W	76/16 7ille - P/S 1/1 1/1 1/1 1/1 1/1	65 Jag T 3 6 5 4	62 uars S 2 6 4 4	3 A 1 0 1 0	0.0 Sk 0.0 0.0 0.0 0.0 0.0	7ds 0 0 0 0	3 Int 0 0 0 0	Yds 0 0 0 0 0 0 0	0 Lg 0 0 0 0	0 TD 0 0 0	PD 0 0 0 1	FF 0 0 0 0 0 0	FR 0 0 0 0 0	7ds 0 0 0 0
Totals 2016 Jack Game GB 9/11 at SD 9/18 Bal 9/25 Ind 10/2 at Chi 10/16 Oak 10/23 at Ten 10/27	SON W/L L L L W	76/16 7/IIIe (P/S) 1/1 1/1 1/1 1/1 1/1 1/1	65 Jag T 3 6 5 4 2 2 8	62 uars S 2 6 4 4 2 2	3 A 1 0 1 0 0 0	0.0 Sk 0.0 0.0 0.0 0.0 0.0	7ds 0 0 0 0 0	3 Int 0 0 0 0	Yds 0 0 0 0 0 0 0 0 0 0	0 Lg 0 0 0 0	0 TD 0 0 0	PD 0 0 0 0 1 0	FF 0 0 0 0 0 0	FR 0 0 0 0 0 0 0	Yds 0 0 0 0 0
Totals 2016 Jack Game GB 9/11 at SD 9/18 Bal 9/25 Ind 10/2 at Chi 10/16 Oak 10/23	SON W/L L L L W	76/16 7/IIIe - 7/IS 1/1 1/1 1/1 1/1 1/1 1/1 1/1	65 Jag T 3 6 5 4 2 2	62 uars S 2 6 4 4 2 2 4	3 A 1 0 1 0 0 4	0.0 Sk 0.0 0.0 0.0 0.0 0.0 0.0	Yds 0 0 0 0 0 0 0 0 0 0 0	3 Int 0 0 0 0 0	Yds 0 0 0 0 0 0 0 0 0 0 0	Lg 0 0 0 0 0 0 0 0	0 TD 0 0 0 0	PD 0 0 0 1 0 0 0 0	FF 0 0 0 0 0 0 0	FR 0 0 0 0 0 0 0 0	Yds 0 0 0 0 0
Totals 2016 Jack Game GB 9/11 at SD 9/18 Bal 9/25 Ind 10/2 at Chi 10/16 Oak 10/23 at Ten 10/27 at KC 11/6	SON W/L L L L W	76/16 7/IIIe 7 1/1 1/1 1/1 1/1 1/1 1/1 1/1 1/	65 Jag T 3 6 5 4 2 8 2	62 uars 2 6 4 4 2 2 4 1 6	3 A 1 0 1 0 0 4 1	0.0 Sk 0.0 0.0 0.0 0.0 0.0 0.0 0.0	Yds 0 0 0 0 0 0 0 0 0 0 0	3 Int 0 0 0 0 0 0	Yds 0 0 0 0 0 0 0 0 0 0 0	Lg 0 0 0 0 0 0 0 0 0	TD 0 0 0 0 0 0 0 0 0	PD 0 0 0 0 1 0 0 0 0 0	FF 0 0 0 0 0 0 0 0	FR 0 0 0 0 0 0 0 0 0	Yds 0 0 0 0 0 0 0 0 0 0 0 0 0 0 0 0 0 0 0
Totals 2016 Jack Game GB 9/11 at SD 9/18 Bal 9/25 Ind 10/2 at Chi 10/16 Oak 10/23 at Ten 10/27 HOUST TEN 11/6 HOU 11/13	SON W/L L L L W	76/16 7/IIIe 7 1/1 1/1 1/1 1/1 1/1 1/1 1/1 1/	65 Jag T 365422826	62 uars 2 6 4 4 2 2 4 1	3 A 1 0 1 0 0 4 1 0	0.0 Sk 0.0 0.0 0.0 0.0 0.0 0.0 0.0 0.0	Yds 0 0 0 0 0 0 0 0 0 0 0 0 0	3 Int 0 0 0 0 0 0 0	Yds 0 0 0 0 0 0 0	Lg 0 0 0 0 0 0 0 0 0 0	TD 0 0 0 0 0 0 0 0 0 0 0 0 0 0 0 0 0 0 0	PD 0 0 0 0 0 0 0 0 0 0 0 0 0 0 0 0 0 0 0	FF 0 0 0 0 0 0 0 0 0	FR 0 0 0 0 0 0 0 0 0 0	Yds 0 0 0 0 0 0 0 0 0 0 0 0 0 0 0 0 0 0 0
Totals 2016 Jack Game GB 9/11 at SD 9/18 Bal 9/25 Ind 10/2 at Chi 10/16 Cak 10/23 at Ten 10/27 at KC 11/6 at C 11/6 at Det 11/20	SON W/L L L L W	76/16 /ille . P/S 1/1 1/1 1/1 1/1 1/1 1/1 1/1 1	65 Jag T 3654228266	62 uars S 2 6 4 4 2 2 4 1 6 5	3 A 1 0 1 0 0 4 1 0 1	0.0 Sk 0.0 0.0 0.0 0.0 0.0 0.0 0.0 0.0 0.0	Yds 0 0 0 0 0 0 0 0 0 0 0 0 0 0 0 0 0	3 Int 0 0 0 0 0 0 0	Yds 0 0 0 0 0 0 0 0	Lg 0 0 0 0 0 0 0 0 0 0 0	0 TD 0 0 0 0 0 0	PD 0 0 0 0 0 0 0 0 0 0 0 0 0 0 0 0 0 0 0	FF 0 0 0 0 0 0 0 0 0 0	FR 0 0 0 0 0 0 0 0 0 0 0 0	Yds 0 0 0 0 0 0 0 0 0 0 0 0 0 0 0 0 0 0 0
Totals 2016 Jack Game GB 9/11 at SD 9/18 Bal 9/25 Ind 10/2 at Chi 10/16 Oak 10/23 at Ten 10/27 at KC 11/6 Hou 11/13 at Det 11/20 at Buf 11/27	SON W/L L L L W	76/16 /ille . P/S 1/1 1/1 1/1 1/1 1/1 1/1 1/1 1	65 Jag T 36542282663	62 uars S 2 6 4 4 2 2 4 1 6 5 3	3 1 0 1 0 0 4 1 0 1 0	0.0 Sk 0.0 0.0 0.0 0.0 0.0 0.0 0.0 0.0 0.0	Yds 0 0 0 0 0 0 0 0 0 0 0 0 0 0 0 0 0 0 0	3 Int 0 0 0 0 0 0 0 0	Yds 0 0 0 0 0 0 0 0 0 0 0 0 0 0 0 0 0 0 0	Lg 0 0 0 0 0 0 0 0 0 0 0 0 0 0 0 0 0 0 0	0 TD 0 0 0 0 0 0	PD 0 0 0 0 0 0 0 0 0 0 0 0 0 0 0 0 0 0 0	FF 0 0 0 0 0 0 0 0 0 0 0 0 0 0 0 0 0 0	FR 0 0 0 0 0 0 0 0 0 0 0 0 0 0 0 0 0 0 0	Yds 0 0 0 0 0 0 0 0 0 0 0 0 0 0 0 0 0 0 0

0.0 0.0 0.0

0

0

35 30 0 35 30 0

1



TRANSACTIONS: Selected by the Rams in the second round (No. 61 overall) of the 2019 NFL Draft (4/26/19).

2019 SEASON: Made his NFL debut in a Week 1 win at Carolina... currently ranks third on the team with 88 tackles (53 solo)...at Dallas (12/15): Started at saftey...totaled 10 tackles (three solo) ...vs. Seattle (12/8): Started at safety...tallied six tackles (four solo)...at Arizona (12/1): Started at safety...recorded his first-career interception and returned it 31 yards for a touchdown... tallied two solo tackles...included one pass defensed...vs. Baltimore (11/25): Started at safety...recorded his first career QB hit...tallied 10 tackles (six solo)...added one pass defensed...vs. Chicago (11/17): Started at saftey...tallied eight tackles (seven solo)...including one tackle for loss...added one pass defensed...at Pittsburgh (11/10): Started at saftey...tallied 9 tackles (six solo)... included two tackles for a loss...vs. Cincinnati (10/27): Started at saftey...lead the defense with 12 tackles (nine solo)...added one pass defensed...at Atlanta (10/20): Earned his first-career start at safety...recorded six tackles (five solo)...vs. San Francisco (10/13): Totaled six tackles (four solo)...at Seattle (10/3): Declared inactive...vs. Tampa Bay (9/29): Appeared in 30 snaps on defense (41 percent) and 12 special teams snaps (32 percent)... tailled three tackles (one solo)...at Cleveland (9/22): Appeared in 55 snaps on defense (76 percent) and nine on special teams (38 percent)...recorded three tackles (one solo) and one pass defensed...vs. New Orleans (9/15): Tallied six tackles (two solo) and one pass defensed on defense...played 40 defensive snaps (62 percent)...recorded his first-career pass defensed...at Carolina (9/8): Finished third on the team with seven tackles (three solo)... played 32 snaps (48 percent) on defense and 16 (46 percent) on special teams...added a special teams tackle.

COLLEGE: Played in and started the first 13 games of the 2018

season, before missing the Rose Bowl due to injury...named a 2018 first-team All-American by various media outlets, received 2018 All-Pac-12 First-Team honors...finished fourth on the Husky defense with 59 tackles (33 solo)...led the team with 5.0 sacks in his final season at Washington...made three tackles, including 2.0 sacks and recovered a fumble in the Husky win over North Dakota...posted a career-high nine tackles, including one for a loss at Oregon...in 2017, as a sophomore, played in all 13 games, started 12...named to the Academic All-Pac-12 First-Team...also earned first-team All-Pac-12 accolades...finished third on the team with 59 tackles (38 solo)...added 2.0 sacks and one interception on the season...named the UW coaches' special teams player of the game after the victory over Montana, when he finished with three solo tackles...posted six tackles and notched his fifth career interception in win over Utah...tallied four tackles against Penn State in the Fiesta Bowl...played in all 14 games, starting 10 as a freshman in 2014...finished fifth on the team with 53 tackles (29 solo)...one-of-four freshmen to play in the season opener against Rutgers...snared two interceptions and added five tackles against USC...made seven tackles against Alabama in the Chickfil-A Peach Bowl...earned the Travis Spring Most Outstanding Freshman at the team's postseason awards banquet.

PERSONAL: Attended Sehome High School where as a senior, earned *USA Today* All-State First-Team, *Associated Press* 2A All-State First-Team, All-Whatcom County First-Team, and All-NWC First-Team honors...earned a spot on the All-USA Western Washington First Team as a defensive back...played on the USA National Teams at the youth level...credited with 117 tackles, seven tackles for loss, four forced fumbles and three interceptions as a senior in 2015...played for Coach Bob Norvell at Sehome.

TAYLOR RAPP NFL STATISTICS



					KE'	GULAR	SEAS	אכ							
			Tackles	;				Inter	ception	S			Fu	umbles	5
Year	Team	G/S	Total	Solo	Asst.	Sacks '	Yards	Int.	Yards	Long	TD	PD	FF	FR	Yards
2019	Los Angeles Rams	13/8	88	53	35	0.0	0.0	1	31 _t	31 <u>t</u>	1	7	0	0	0
Totals	•	13/8	88	53	35	0.0	0.0	1	31t	31t	1	7	0	0	0

DECLII AD CEACON

Additional Career Statistics: Special teams tackles: Rams: 2019 (1),

TAYLOR RAPP GAME-BY-GAME



2019 Los			Ran	าร											
Game	W/L	P/S	Т	S	Α	Sk	Yds	Int	Yds	Lg	TD	PD	FF	FR	Yds
at Car 9/8	W	1/0	7	3	4	0.0	0.0	0	0	0	0	0	0	0	0
NO 9/15	W	1/0	6	2	4	0.0	0.0	0	0	0	0	1	0	0	0
at Cle 9/22	W	1/0	3	1	2	0.0	0.0	0	0	0	0	1	0	0	0
TB 9/29	L	1/0	3	1	2	0.0	0.0	0	0	0	0	0	0	0	0
at Sea 10/3	L	0/0				l	nactive	е							
SF 10/13	L	1/0	6	4	2	0.0	0.0	0	0	0	0	0	0	0	0
at Atl 10/20	W	1/1	6	5	1	0.0	0.0	0	0	0	0	0	0	0	0
Cin 10/27	W	1/1	12	9	3	0.0	0.0	0	0	0	0	1	0	0	0
at Pit 11/10	L	1/1	9	6	3	0.0	0.0	0	0	0	0	0	0	0	0
Chi 11/17	W	1/1	8	7	1	0.0	0.0	0	0	0	0	1	0	0	0
Bal 11/25	L	1/1	10	6	4	0.0	0.0	0	0	0	0	1	0	0	0
at Ari 12/1	W	1/1	2	2	0	0.0	0.0	1	31t	31t	1	2	0	0	0
Sea 12/8	W	1/1	6	4	2	0.0	0.0	0	0	0	0	0	0	0	0
at Dal 12/15	L	1/1	10	3	7	0.0	0.0	0	0	0	0	0	0	0	0
at SF 12/21															
Ari 12/29															
Totals	8-6	13/8	88	53	35	0.0	0.0	1	31 t	31 t	1	7	0	0	0



TRANSACTIONS: Signed by the Rams as an undrafted rookie free agent (5/14/19).

2019 SEASON: Made his NFL debut on special teams in a Week 1 win at Carolina...one-of-three Rams defenders to make the roster in 2019 after joining the team as an undrafted free agent... at Dallas (12/15): Tallied five tackles (three solo)...vs. Seattle (12/8): Assisted on one tackle...at Arizona (12/1): Started at linebacker...tailled six tackles (five solo)...vs. Baltimore (11/25): Appeared in 24 special teams plays (89 percent) while playing one snap defensively...vs. Chicago (11/17): Assisted on one tackle... at Pittsburgh (11/10): Started at linebacker...recorded one solo tackle...vs. Cincinnati (10/27): Appeared in 15 special teams plays (62 percent)...played 10 snaps on defense (12 percent)... at Atlanta (10/20): Started at linebacker...forced one fumble on special teams...recorded five tackles (one solo) on defense... vs. San Francisco (10/13): Started at linebacker...tailled 10 tackles (seven solo)...at Seattle (10/3): Made his first career start at linebacker...totaled a team-high 13 tackles (eight solo)...vs. Tampa Bay (9/29): Played in 18 defensive snaps (24 percent) and 28 special teams snaps (74 percent)...recorded his first career tackle...finsished the game with three total tackles (two solo)...at Cleveland (9/22): Appeared in 12 snaps on special teams...did not record any stats...vs. New Orleans (9/15): Played 15 snaps on special teams...did not record any stats...at Carolina (9/8): Played 17 snaps (51 percent) on special teams.

COLLEGE: In his three seasons at Delaware, totaled 283 tackles... currently ranks 22nd all-time at Delaware in total tackles...earned First-Team All-CAA honors all three years as a Blue Hen...in 2018,

earned All-American accolades after recording 131 tackles on the year, the fifth-most in a single-season ever by a Delaware player.... named a finalist for the Buck Buchanan Award, given to FCS' top defensive player...as a junior in 2017, started all 11 games at outside linebacker for the Blue Hens named First-Team All-CAA... finished the season ranked first on the team in tackles with 89 (34 solo)...added 1.5 sacks, seven tackles for loss, one forced fumble, one fumble recovery, one interception, three pass breakups... blocked one kick on special teams...fielded one punt return for 20 yards...in 2016, started all 11 games at outside linebacker after transferring from Penn State...earned honorable mention Hero Sports Sophomore All-American honors....named Second-Team All-CAA honors...finished second on the team with 63 tackles (36 solo)...added 1.0 sack, 4.5 tackles for loss, two interceptions, one pass breakup and two forced fumbles, one fumble recovery, and a blocked kick...in 2015, at Penn State, started at outside linebacker in 11 games as a redshirt freshman...earned First-Team Freshman All-Big 10 and Second-Team Freshman All-American honors... ranked fourth on the team with 67 tackles...added 5.5 tackles for loss and an interception...redshirted as a true freshman at Penn State in 2014.

PERSONAL: Reeder was an honor student as a finance major at Delaware...career objective is to work in real estate investment and development...his father, Dan, played fullback and linebacker at Delaware and played two seasons in the NFL with the Los Angeles Raiders (fifth-round draft pick) and Pittsburgh Steelers as a fullback.

TROY REEDER NFL STATISTICS



REGULAR SEASON

		Tack	les				Inte	ercept	ions				Fun	nbles	
Year	Team	G/S	Total	Solo	Asst.	Sacks	Yards	Inṫ.	Yards	Long	TD	PD	FF	FR	Yards
2019	Los Angeles Rams	14/5	45	27	18	0.0	0.0	0	0	0	0	0	1	0	0
Totals	<u> </u>	14/5	45	27	18	0.0	0.0	0	0	0	0	0	1	0	0

Additional Career Statistics: Special teams tackles: Rams: 2019 (4)

TROY REEDER GAME-BY-GAME



2019 Los A Game at Car 9/8 NO 9/15 at Cle 9/22 TB 9/29 at Sea 10/3 SF 10/13 at Atl 10/20	W/L W W L L L	P/S 1/0 1/0 1/0 1/0 1/1 1/1 1/1	T 0 0 0 3 13 10 5	S 0 0 0 2 8 7	A 0 0 0 1 5 3 4	Sk 0.0 0.0 0.0 0.0 0.0 0.0 0.0 0.0 0.0	Yds 0.0 0.0 0.0 0.0 0.0 0.0	Int 0 0 0 0 0 0 0 0 0 0 0 0 0 0 0 0 0 0 0	Yds 0 0 0 0 0 0	Lg 0 0 0 0 0 0 0 0 0 0 0 0 0 0 0 0 0 0 0	TD 0 0 0 0 0 0 0	0 0 0 0 0 0	FF 0 0 0 0 1 1 0	0 0 0 0 0	Yds 0 0 0 0 0 0 0 0
	L W L W L W L			•				-	-	•	-	-	0 1 0 0 0 0 0	-	0 0 0 0 0 0 0
Totals	8-6	14/5	45	27	18	0.0	0.0	0	0	0	0	0	1	0	0



TRANSACTIONS: Selected by the Rams in the fourth round (117th overall) of the 2017 NFL Draft (4/30/17).

PRO: Third-year pro, has played in all 46 regular season games (11 starts) and four postseason contests (two starts) since being drafted by the Rams in 2017...tallied 59 career receptions for 800 yards and seven touchdowns.

2019 SEASON: Returns for his third season with the Rams... has caught 17 passes for 258 yards on the season...averages 15.2 yards per reception in 2019...at Dallas (12/15): Caught two receptions for 36 yards with a long of 28 yards...vs. Seattle (12/8): Rushed three times for 29 yards with a career-long of 12 yards and average of 9.7 yards...at Arizona (12/1): Hauled in four passes for 39 yards with a long of 20 yards...vs. Baltimore (11/25): Caught two passes for eight yards with a long of six yards...vs. Chicago (11/17): Caught three passes for 55 yards with a long of 26 yards...at Pittsburgh (11/10): Caught three passes for 49 yards with a long of 21...vs. Cincinnati (10/27): Caught three passes for 73 yards with a long of 31 yards...recorded his seventh career touchdown...at Atlanta (10/20): Targeted once...did not record any stats...vs. San Francisco (10/13): Targeted once... did not record any stats...at Seattle (10/3): Caught one pass for 12 yards...vs. Tampa Bay (9/29): Caught his first reception of the season for 22 yards...played 11 special teams snaps (29 percent)...at Cleveland (9/22): Targeted once in Week 3 win over Cleveland...vs. New Orleans (9/15): Saw action at wide receiver and on special teams...at Carolina (9/8): Targeted twice in week 1 over Carolina...did not record any stats.

2018 SEASON: Finished the regular season with a career-high in receptions (29), receiving yards (402) and touchdowns (five)... played in all 16 regular season games and three postseason contests...at Seattle (10/7): Caught two passes for 39 yards with a long of 22...recorded one rushing attempt for a 10-yard gain... added one special teams tackle...at San Francisco (10/21): Started at wide receiver...caught one pass for 19 yards...vs. Green Bay (10/28): Caught three passes for 42 yards and a career-high two touchdowns...vs. Seattle (11/11): Appeared in 10 offensive plays and seven special teams plays...recovered an onside kick... vs. Kansas City (11/19): Caught a career-high six passes for 80 yards and one touchdown...at Detroit (12/2): Caught two passes for 19 yards with a long of 14 yards...at Chicago (12/9): Caught three passes for 36 yards...vs. Philadelphia (12/16): Caught five passes for 70 yards...had a career-long 33-yard reception...at Arizona (12/23): Caught two passes for 44 yards with a long of

26 yards...vs. San Francisco (12/30): Caught four passes for 55 yards and two touchdowns...marked his second multi-touchdown game of the season...Divisional Round vs. Dallas (1/12/19): Made first-career playoff start...caught one pass for 19 yards... rushed the ball once for nine yards...Championship Round at New Orleans (1/20/19): Caught four passes for 74 yards...rushed the ball once for 16 yards...Super Bowl LIII (2/3/19): Caught three passes for 28 yards.

2017 SEASON: Finished the regular season with 11 receptions for 104 yards and one touchdown...vs. Washington (9/17): Recorded first-career reception for 28 yards on a fake punt from P Johnny Hekker...vs. New Orleans (11/26): Made his first career start at wide receiver...tallied four catches for 37 yards...scored his first-career touchdown on a seven-yard strike from QB Jared Goff...Wild Card vs. Atlanta (1/6/18): Saw action at wide receiver and on special teams...made one special teams tackle.

COLLEGE: Led the SEC with 30 career receiving touchdowns, which ranks second in school history...also led the SEC in receiving yards (2,788)...caught a touchdown in the final eight games of his career...is the only player in Texas A&M and SEC history with multiple 90-yard plus receptions in his career...made at least two catches in every game...finished 2016 season with 61 receptions for 885 yards and 12 touchdowns...as a junior in 2015, averaged a team-best 17.8 yards on 51 catches for 907 yards while seeing action in 12 of 13 games...reeled in five touchdowns...had three 100-yard games...posted a career high 11 receptions for 177 yards against Louisville in the bowl game... in 2014, had a spectacular first season at Texas A&M with a team-best 842 receiving yards and 13 receiving touchdowns on 52 catches...broke the school record for receiving touchdowns previously held by Jeff Fuller (2010) and Mike Evans (2013)... his 13 receiving scores ranked No. 2 in the SEC and tied for No. 5 nationally...was the only receiver to catch at least one pass in 2013, attended Tyler Junior College in Tyler, Texas...earned second-team all-conference honors at TJC after making 44 catches for 782 yards and 12 touchdowns.

PERSONAL: Attended John Jay High School in San Antonio, Texas...named to the San Antonio Express-News' Class 5A "Super Team" as a senior... also earned all-District 27-5A honors after making 44 catches for 667 yards and eight touchdowns and 48 tackles and three pickoffs on defense...son of Michele Reynolds...recreation, park and tourism sciences major.

JOSH REYNOLDS NFL STATISTICS



REGULAR SEASON

				Receivi	ng				Rush	ing		
Year	Team	G/S	No.	Yards	Avg.	Long	TD	Att.	Yards	Avg.	Long	TD
2017	Los Angeles Rams	16/1	11	104	9.5	28	1	0	0	0.0	0	0
2018	Los Angeles Rams	16/8	29	402	13.9	33	5	2	8	4.0	10	0
2019	Los Angeles Rams	14/2	19	295	15.5	31	1	5	23	4.6	12	0
Totals	•	46/11	59	800	13.6	33	7	7	31	4.4	12	0

POSTSEASON

				Receivi	ng				Rusii	ing		
Year	Team	G/S	No.	Yards	Avg.	Long	TD	Att.	Yards	Avg.	Long	TD
2017	Los Angeles Rams	1/0	0	0	0.0	0	0	0	0	0.0	0	0
2018	Los Angeles Rams	3/2	8	121	15.1	33	0	2	25	12.5	16	0
Totals	<u> </u>	4/2	8	121	15.1	33	0	2	25	12.5	16	0

Additional Career Statistics: Special Teams Tackles: 2018: (1), 2017: (2), 2017 Postseason: (1).

JOSH REYNOLDS GAME-BY-GAME



2019 Los Angeles Rams

			Rec	eiving					Rusni	ng		
Game	W/L	P/S	No.	Yards	Avg.	Long	TD	Att.	Yards	Ävg.	Long	TD
at Car 9/8	W	1/0	0	0	0.0	0	0	0	0	0	0	0
NO 9/15	W	1/0	0	0	0.0	0	0	0	0	0	0	0
at Cle 9/22	W	1/0	0	0	0.0	0	0	0	0	0	0	0
TB 9/29	L	1/0	1	22	22.0	22	0	0	0	0	0	0
at Sea 10/3	L	1/0	1	12	12.0	12	0	0	0	0	0	0
SF 10/13	L	1/0	0	0	0.0	0	0	0	0	0	0	0
at Atl 10/20	W	1/0	0	0	0.0	0	0	0	0	0	0	0
Cin 10/27	W	1/0	3	73	24.3	31	1	1	-1	-1.0	-1	0
at Pit 11/10	L	1/1	3	49	7.3	21	0	0	0	0	0	0
Chi 11/17	W	1/1	3	55	18.3	26	0	1	-5	-5.0	-5	0
Bal 11/25	L	1/0	2	8	4.0	6	0	0	0	0	0	0
at Ari 12/1	W	1/0	4	39	9.8	20	0	0	0	0	0	0
Sea 12/8	W	1/0	0	0	0.0	0	0	3	29	9.7	12	0
at Dal 12/15	L	1/0	2	36	18.0	28	0	0	0	0.0	0	0
SF 12/21												
Ari 12/29												
Totals	8-6	14/2	19	295	15.5	31	1	5	23	4.6	12	

2018 Los Angeles Rams Receiving

			Lec	civilig					rusiii	ng		
Game	W/L	P/S	No.	Yards	Avg.	Long	TD	Att.	Yards	Ävg.	Long	TD
at Oak 9/10	W	1/0	0	0	0.0	0	0	0	0	0.0	0	0
Ari 9/16	W	1/0	0	0	0.0	0	0	0	0	0.0	0	0
LAC 9/23	W	1/0	0	0	0.0	0	0	0	0	0.0	0	0
Min 9/27	W	1/0	0	0	0.0	0	0	0	0	0.0	0	0
at Sea 10/7	W	1/0	2	39	19.5	22	0	1	10	10.0	10	0
at Den 10/14	W	1/0	1	-2	-2.0	-2	0	0	0	0.0	0	0
at SF 10/21	W	1/1	1	19	19.0	19	0	0	0	0.0	0	0
GB 10/28	W	1/1	3	42	14.0	22	2	1	-2	-2.0	-2	0
at NO 11/4	L	1/0	0	0	0.0	0	0	0	0	0.0	0	0
Sea 11/11	W	1/0	0	0	0.0	0	0	0	0	0.0	0	0
KC 11/19	W	1/1	6	80	13.3	27	1	0	0	0.0	0	0
at Det 12/2	W	1/1	2	19	9.5	14	0	0	0	0.0	0	0
at Chi 12/9	L	1/1	3	36	12.0	16	0	0	0	0.0	0	0
Phi 12/16	L	1/1	5	70	12.0	33	0	0	0	0.0	0	0
at Ari 12/23	W	1/1	2	44	22.0	26	0	0	0	0.0	0	0
SF 12/30	W	1/1	4	55	13.8	29t	2	0	0	0.0	0	0
Totals	13-3	16/8	29	402	13.9	33	552	8	4.0	10	0	0

2018 Postseason

			Rec	eiving					Rusni	ing		
Game	W/L	P/S	No.	Yards	Avg.	Long	TD	Att.	Yards	Ävg.	Long	TD
Dal 1/12/19 *	W	1/1	1	19	19.0	19	0	1	9	9.0	9	0
at NO 1/20/19 ^	W	1/0	4	74	18.5	33	0	1	16	16.0	16	0
NE 2/3/2019!	L	1/1	3	28	9.3	11	0	0	0	0.0	0	0
Totals	2-1	3/2	8	121	15.1	33	0	2	25	12.5	16	0
* D + NICO I	D: :-:-	I DI-		\ /	D	4 NIT	0 01-		I-: F	N EE /	O	

Denotes NFC Divisional Playoff Game, ^ Denotes NFC Championship Playoff Game,

! Denotes Super Bowl LIII

2017 Los Angeles Rams Receiving

			Rec	eiving					Rusn	ıng		
Game	W/L	P/S	No.	Yards	Avg.	Long	TD	Att.	Yards	s Āvg.	Long	TD
Ind 9/10	W	1/0	0	0	0.0	0	0	0	0	0.0	0	0
Was 9/17	L	1/0	1	28	28.0	28	0	0	0	0.0	0	0
at SF 9/21	W	1/0	0	0	0.0	0	0	0	0	0.0	0	0
at DAL 10/1	W	1/0	0	0	0.0	0	0	0	0	0.0	0	0
Sea 10/8	L	1/0	0	0	0.0	0	0	0	0	0.0	0	0
at Jax 10/15	W	1/0	0	0	0.0	0	0	0	0	0.0	0	0
Ari 10/22	W	1/0	0	0	0.0	0	0	0	0	0.0	0	0
at NYG 11/5	W	1/0	0	0	0.0	0	0	0	0	0.0	0	0
Hou 11/12	W	1/0	0	0	0.0	0	0	0	0	0.0	0	0
at Min 11/19	L	1/0	0	0	0.0	0	0	0	0	0.0	0	0
NO 11/26	W	1/1	4	37	9.3	14	1	0	0	0.0	0	0
at Ari 12/3	W	1/0	2	6	3.0	3	0	0	0	0.0	0	0
Phi 12/10	L	1/0	2	17	8.5	15	0	0	0	0.0	0	0
at Sea 12/17	W	1/0	0	0	0.0	0	0	0	0	0.0	0	0
at Ten 12/24	W	1/0	0	0	0.0	0	0	0	0	0.0	0	0
SF 12/31	L	1/0	2	16	8.0	11	0	0	0	0.0	0	0
Totals	11-5	16/1	11	104	9.5	28	1	0	0	0.0	0	0

2017 Postseason

			Rec	eiving					Rusiii	ng		
Game	W/L	P/S	No.	Yards	Avg.	Long	TD	Att.	Yards	Āvg.	Long	TD
Atl 1/6/18 *	L	1/0	0	0	0.0	0	0	0	0	0.0	0	0
Totals	0-1	1/0	0	0	0.0	0	0	0	0	0.0	0	0

* Denotes NFC Wild Card Playoff Game



TRANSACTIONS: Signed by the Rams as a free agent (4/7/17)... released by the Bills...signed by Buffalo (8/9/15)...originally entered the NFL as an undrafted free agent signed by the Buffalo Bills (4/29/13).

PRO: Seventh-year cornerback enters his third season with the Rams after originally joining the team as a free agent prior to the 2017 season...played in 109 career regular season games with 22 starts...tallied six career interceptions and returned two for touchdowns.

2019 SEASON: Entering his third year with the Rams...at Dallas (12/15): Tallied three solo tackles...vs. Seattle (12/8): Played 51 snaps on defense (63 percent) and five special teams snaps (20 percent)...did not record any stats...at Arizona (12/1): Recorded one solo tackle...vs. Baltimore (11/25): Appeared in 16 snaps on defense (21 precent) and 5 special teams (19 percent)...did not record any stats...vs. Chicago (11/17): Started at nickel... tallied four tackles (three solo)...including one tackle for loss... added one pass defensed...at Pittsburgh (11/10): Forced one fumble...tallied four solo tackle...vs. Cincinnati (10/27): Started at cornerback...tallied one solo tackle...contributed one special teams tackle...added one pass defensed...at Atlanta (10/20): Tallied one solo tackle...vs. San Francisco (10/13): Started at linebacker...tvs. San Francisco (10/13): Totaled four solo tackles...included two TFL...at Seattle (10/3): Forced one fumble...recorded two solo tackles...vs. Tampa Bay (9/29): Tallied three solo tackles...at Cleveland (9/22): Recorded one solo tackle and one pass defensed...vs. New Orleans (9/15): Totaled six tackles (four solo) and one pass defensed...at Carolina (9/8): Played 42 snaps (63 percent) on defense and 7 snaps on special teams in the season opening win against Panthers...recorded two solo tackles on defense.

2018 SEASON: Played in all 16 games for the fifth time in his career...finished with 35 tackles (24 solo), one interception and four passes defensed...vs. Arizona (9/16): Recorded four total tackles (three solo)...vs. Chargers (9/23): Totaled three tackles (two solo)...vs. Minnesota (9/27): Totaled three solo tackles...had one tackle for loss...at Seattle (10/7): Had four total tackles (one solo), including one tackle for loss...at Denver (10/14): Posted one pass defensed...at San Francisco (10/21): Recorded two tackles (one solo)...added one pass defensed...vs. Green Bay (10/28): Recorded three solo tackles, including one tackle for loss... at New Orleans (11/4): Recorded one solo tackle...vs. Seattle (11/11): Recorded one solo tackle...vs. Kansas City (11/19): Had one solo tackle on defense and one special teams tackle... at Detroit (12/2): Totaled three tackles (two solo)...at Chicago (12/9): Recorded one interception...had three tackles (two solo)... tallied two passes defensed...vs. Philadelphia (12/16): Earned first start of 2018...tallied three tackles (two solo)...at Arizona (12/23): Recorded one solo tackle...vs. San Francisco (12/30): Recorded one defensive tackle and one special teams tackle... Divisional Round vs. Dallas (1/12/19): Recorded two solo tackles...Championship Round at New Orleans (1/20/19): Earned first career playoff start...had one solo tackle...tallied two passes defensed...Super Bowl LIII (2/3/19): Tallied two tackles (one solo)...added one pass defensed.

2017 SEASON: Finished the regular season with 50 total tackles

(36 solo), including two for loss...recorded nine passes defensed, two interceptions, one forced fumble and one fumble recovery... vs. Washington (9/17): Tallied five tackles (three solo) and one forced fumble...at San Francisco (9/21): Intercepted one pass with a return of 25 yards...also collected four tackles (three solo), one fumble recovery and recorded two passes defensed... at Jacksonville (10/15): Finished with two tackles (one solo)... intercepted one pass for a 31-yard return...recorded one pass defensed...vs. Philadelphia (12/10): Tied a career-high with seven solo tackles and three passes defensed...Wild Card vs. Atlanta (1/6/18): Saw action at cornerback...registered three tackles and one pass defensed.

2016 SEASON: Played in 16 games for the fourth-straight season...finished the season with 35 tackles (32 solo), one forced fumble and one fumble recovery as well as two interceptions with one returned for a touchdown...**at Los Angeles (10/9):** Recorded two interceptions, returning one for a 41-yard touchdown.

2015 SEASON: Played in all 16 games...recorded 44 tackles (38 solo)...vs. New England (9/20): Notched six tackles (six solo)...vs. Houston (12/6): Tallied five tackles (five solo) and three passes defensed. vs. Indianapolis (1/3/16): Recorded six tackles (four solo)...added one sack and one pass defensed.

2014 SEASON: Started 6-of-16 games played...recorded a career-high 45 total tackles...at New York Jets (10/26): Led the Bills defense with a career-high seven tackles (five solo)...vs. New York Jets (11/23): Tallied three tackles (three solo), one sack and one pass defensed.

2013 SEASON: Played in all 16 games as a rookie, started two...made 39 tackles (30 solo) and three sacks...at Miami (10/20): Picked off Dolphins QB Ryan Tannehill, for his first career interception, returning it 19 yards for a touchdown...at Jacksonville (12/15): Made his first career start at cornerback... notched a career-high six tackles...took down Jaguars QB Chad Henne for his first career sack...added a forced fumble and fumble recovery.

COLLEGE: A three-year starter for the Trojans at USC... finished his career with 163 tackles, seven interceptions and two touchdowns...as a junior, started all 13 games, tallied 52 tackles (36 solo) and one interception in addition to blocking a kick...started 12 games for the 10-win Trojans as a sophomore... recorded 5.5 tackles for loss, 2.0 sacks and two interceptions, including one returned for a touchdown...also returned 12 punts for 132 yards...named to the All-Pac 12 first team...recipient of USC's 2011 John McKay Award, given to the underclassman with the most competitive spirit...started all 13 games at cornerback as a freshman, notching 48 tackles, a team-high four interceptions and one returned for a touchdown as well as a forced fumble... an All-Pac 12 honorable mention selection as a freshman... also participated in track at USC...received his degree in policy, planning and development, with an emphasis in real estate development in the spring of 2019.

PERSONAL: Played defensive back and running back at Frostproof (Fla.) High School...scored 15 touchdowns on offense and defense as a senior...rushed for 1,600 yards as a junior... as a sophomore, rushed for 1,500 yards and tallied seven interceptions...also lettered in baseball and track.

NICKELL ROBEY-COLEMAN NFL STATISTICS



					RE	EGULA	R SEAS	ON							
		Tackl	es				Inte	ercepti	ions				Fur	nbles	
Year	Team	G/S	Total	Solo	Asst.	Sacks	Yards	Int.	Yards	Long	TD	PD	FF	FR	Yards
2013	Buffalo Bills	16/2	39	30	9	3.0	23.0	1	19t	19t	1	10	1	1	0
2014	Buffalo Bills	16/7	47	38	9	1.0	2.0	0	0	0	0	7	0	2	2
2015	Buffalo Bills	16/3	44	38	6	1.0	0.0	0	0	0	0	4	0	0	0
2016	Buffalo Bills	16/3	30	27	3	0.0	0.0	2	44	41t	1	7	1	1	36t
2017	Los Angeles Rams	15/4	46	36	10	0.0	0.0	2	56	31	0	9	1	1	0
2018	Los Angeles Rams	16/1	37	25	12	0.0	0.0	1	0	0	0	4	0	0	0
2019	Los Angeles Rams	14/2	32	29	3	0.0	0.0	0	0	0	0	5	2	0	12
Totals	-	109/22	275	223	52	5.0	25.0	6	119	41t	2	46	5	5	50

POSTSEASON Tackles Interceptions **Fumbles** TD PD G/S Solo Asst. Sacks Yards FF Year Team Total Int. Yards Long FR Yards 2017 Los Angeles Rams 1/0 0 0 0 3 0 3 0.0 0.0 0 0 0 0 0 <u>2018</u> Los Angeles Rams <u>3/1</u> 0.0 0 0.0 **Totals** 4/1 0.0 0.0

Additional Career Statistics: Special teams tackles: Rams: 2019 (1), 2018 (2), 2017 (4), Bills: 2016 (4), 2015 (2), 2014 (3), TOTAL: (10)... Scored a touchdown on a 36-yard fumble recovery against the New York Jets in Week Two of the 2016 season...Also forced a fumble on special teams.

Regular Season Single Game Highs:

Total Tackles – 7, two times, last vs. Philadelphia (12/10/17) Interceptions – 2, at Los Angeles (10/9/16) Pass Defensed – 3, three times, last vs. Philadelphia (12/10/17)

Postseason Single Game Highs:

Total Tackles – 3, vs. Atlanta (1/6/18, NFC Wild Card)
Pass Defensed - 2, at New Orleans (1/20/19, NFC Championship)

NICKELL ROBEY-COLEMAN GAME-BY-GAME



2019 Los	Ange	eles I	Ran	าร											
Game	W/L	P/S	Т	S	Α	Sk	Yds	Int	Yds	Lg	TD	PD	FF	FR	Yds
at Car 9/8	W	1/0	2	2	0	0.0	0.0	0	0	0	0	0	0	0	0
NO 9/15	W	1/0	6	4	2	0.0	0.0	0	0	0	0	1	0	0	0
at Cle 9/22	W	1/0	1	1	0	0.0	0.0	0	0	0	0	1	0	0	0
TB 9/29	L	1/0	3	3	0	0.0	0.0	0	0	0	0	0	0	0	0
at Sea 10/3	L	1/0	2	2	0	0.0	0.0	0	0	0	0	0	1	0	0
SF 10/13	L	1/0	4	4	0	0.0	0.0	0	0	0	0	0	0	0	0
at Atl 10/20	W	1/0	1	1	0	0.0	0.0	0	0	0	0	0	0	0	0
Cin 10/27	W	1/1	1	1	0	0.0	0.0	0	0	0	0	2	0	0	0
at Pit 11/10	L	1/0	4	4	0	0.0	0.0	0	0	0	0	0	1	0	0
Chi 11/17	W	1/1	4	3	1	0.0	0.0	0	0	0	0	1	0	0	0
Bal 11/25	L	1/0	0	0	0	0.0	0.0	0	0	0	0	0	0	0	0
at Ari 12/1	W	1/0	1	1	0	0.0	0.0	0	0	0	0	0	0	0	0
Sea 12/8	W	1/0	0	0	0	0.0	0.0	0	0	0	0	0	0	0	0
at Dal 12/15	L	1/0	3	3	0	0.0	0.0	0	0	0	0	0	0	0	0
at SF 12/21															
Ari 12/29															
Totals	8-6	14/2	32	29	3	0.0	0.0	0	0	0	0	5	2	0	0

2017 Los Angles Rams															
Game	W/L	P/S	Т	S	Α	Sk	Yds	Int	Yds	Lg	TD	PD	FF	FR	Yds
Ind 9/10	W	1/0	2	2	0	0.0	0.0	0	0	_0	0	1	0	0	0
Was 9/17	L	1/1	5	3	2	0.0	0.0	0	0	0	0	0	1	0	0
at SF 9/21	W	1/1	4	3	1	0.0	0.0	1	25	25	0	2	0	1	0
at DAL 10/1	W	1/0	5	3	2	0.0	0.0	0	0	0	0	0	0	0	0
Sea 10/8	L	1/1	6	5	1	0.0	0.0	0	0	0	0	0	0	0	0
at Jax 10/15	W	1/1	2	1	1	0.0	0.0	1	31	31	0	1	0	0	0
Ari 10/22	W	1/0	2	1	1	0.0	0.0	0	0	0	0	0	0	0	0
at NYG 11/5	W	1/0	2	1	1	0.0	0.0	0	0	0	0	1	0	0	0
Hou 11/12	W	1/0	4	3	1	0.0	0.0	0	0	0	0	0	0	0	0
at Min 11/19	L	1/0	1	1	0	0.0	0.0	0	0	0	0	0	0	0	0
NO 11/26	W					I	nactiv	е							
at Ari 12/3	W	1/0	1	1	0	0.0	0.0	0	0	0	0	1	0	0	0
Phi 12/10	L	1/1	7	7	0	0.0	0.0	0	0	0	0	3	0	0	0
at Sea 12/17	W	1/0	4	2	2	0.0	0.0	0	0	0	0	0	0	0	0
at Ten 12/24	W	1/0	2	0	2	0.0	0.0	0	0	0	0	0	0	0	0
SF 12/31	L_	1/0	3	3	0	0.0	0.0	0_	0	0	0	0	0	0_	0
Totals	11-5	15/4	50	36	14	0.0	0.0	2	56	31	0	9	1	1	0
2017 Postse			_	_											
Game	W/L	P/S	Т	S	Α	Sk			Yds	Lg	TD	PD	FF	FR	Yds
Atl 1/6/18 *	L_	1/0	3_	0	3	0.0	0.0	0_	0	0	0	_1_	0	0	0
Totals	0-1	1/0	3	0	3	0.0	0.0	0	0	0	0	1	0	0	0
* Denotes NF	C Wild	I Card	Play	off G	ame										

2015	Ruffalo	Rille

Game	VV/L	P/S	- 1	S	Α	SK	Yas	Int	Yas	Lg	טו	PD	FF	FR	Yas
Ind 9/13	W	1/0	6	4	2	1.0	0.0	0	0	Õ	0	1	0	0	0
NE 9/20	L	1/0	6	6	0	0.0	0.0	0	0	0	0	0	0	0	0
at Mia 9/27	W	1/1	5	3	2	0.0	0.0	0	0	0	0	0	0	0	0
NYG 10/4	L	1/0	3	2	1	0.0	0.0	0	0	0	0	0	0	0	0
at Ten 10/11	W	1/0	4	4	0	0.0	0.0	0	0	0	0	0	0	0	0
Cin 10/18	L	1/0	0	0	0	0.0	0.0	0	0	0	0	0	0	0	0
at JAX 10/25	L	1/0	0	0	0	0.0	0.0	0	0	0	0	0	0	0	0
Mia 11/8	W	1/1	3	3	0	0.0	0.0	0	0	0	0	0	0	0	0
at NYJ 11/12	W	1/0	0	0	0	0.0	0.0	0	0	0	0	0	0	0	0
at NE 11/23	L	1/0	0	0	0	0.0	0.0	0	0	0	0	0	0	0	0
at KC 11/29	L	1/0	2	2	0	0.0	0.0	0	0	0	0	0	0	0	0
Hou 12/6	W	1/0	5	5	0	0.0	0.0	0	0	0	0	3	0	0	0
at Phi 12/13	L	1/0	2	0	2	0.0	0.0	0	0	0	0	0	0	0	0
at Was 12/20	L	1/0	2	0	2	0.0	0.0	0	0	0	0	0	0	0	0
Dal 12/28	W	1/0	3	3	0	0.0	0.0	0	0	0	0	0	0	0	0
NYJ 1/3/16	W	1/0	3	2	1_	0.0	0.0	0	0	0	0	0	0	0	0
Totals	8-8	16/2	44	38	6	1.0	0.0	0	0	0	0	4	0	0	0

2018 Los	Ange	les l	Ran	าร											
Game	W/L	P/S	Т	S	Α	Sk	Yds	Int	Yds	Lg	TD	PD	FF	FR	Yds
at Oak 9/10	W	1/0	2	0	2	0.0	0.0	0	0	0	0	0	0	0	0
Ari 9/16	W	1/0	4	3	1	0.0	0.0	0	0	0	0	0	0	0	0
LAC 9/23	W	1/0	3	2	1	0.0	0.0	0	0	0	0	0	0	0	0
Min 9/27	W	1/0	3	3	0	0.0	0.0	0	0	0	0	0	0	0	0
at Sea 10/7	W	1/0	4	1	3	0.0	0.0	0	0	0	0	0	0	0	0
at Den10/14	W	1/0	0	0	0	0.0	0.0	0	0	0	0	1	0	0	0
at SF 10/21	W	1/0	2	1	1	0.0	0.0	0	0	0	0	1	0	0	0
GB 10/28	W	1/0	3	3	0	0.0	0.0	0	0	0	0	0	0	0	0
at NO 11/4	L	1/0	1	1	0	0.0	0.0	0	0	0	0	0	0	0	0
Sea 11/11	W	1/0	1	1	0	0.0	0.0	0	0	0	0	0	0	0	0
KC 11/19	W	1/0	1	1	0	0.0	0.0	0	0	0	0	0	0	0	0
at Det 12/2	W	1/0	3	2	1	0.0	0.0	0	0	0	0	0	0	0	0
at Chi 12/9	L	1/0	3	2	1	0.0	0.0	1	0	0	0	2	0	0	0
Phi 12/16	L	1/1	3	2	1	0.0	0.0	0	0	0	0	0	0	0	0
at Ari 12/23	W	1/0	1	1	0	0.0	0.0	0	0	0	0	0	0	0	0
SF 12/30	W	1/0	1	1	0	0.0	0.0	0	0	0	0	0	0	0	0
Totals	13-3	16/1	35	24	11	0.0	0.0	1	0	0	0	4	0	0	0

2018 Postsea	son														
Game	W/L	P/S	Т	S	Α	Sk	Yds	Int	Yds	Lg	TD	PD	FF	FR	Yds
Dal 1/12/19 *	W	1/0	2	2	0	0.0	0.0	0	0	0	0	0	0	0	0
at NO 1/20/19	^W	1/1	1	1	0	0.0	0.0	0	0	0	0	2	0	0	0
NE 2/3/2019!	L	1/0	2	1	1	0.0	0.0	0	0	0	0	1	0	0	0
Totals	2-1	3/1	5	4	1	0.0	0.0	0	0	0	0	3	0	0	0
* Denotes NF0 ! Denotes Sup				off G	ame,	^ Dei	notes I	NFC	Cham	pions	ship P	layoff	· Gar	ne,	

2016 Buffalo Bills

ZUIU Dulla	וט טו	II 3													
Game	W/L	P/S	Т	S	Α	Sk	Yds	Int	Yds	Lg	TD	PD	FF	FR	Yds
at Bal 9/11	L	1/0	0	0	0	0.0	0.0	0	0	O_	0	0	0	0	0
NYJ 9/15	L	1/0	5	5	0	0.0	0.0	0	0	0	0	0	0	1	36t
Ari 9/25	W	1/0	1	1	0	0.0	0.0	0	0	0	0	0	0	0	0
at NE 10/2	W	1/0	2	2	0	0.0	0.0	0	0	0	0	0	0	0	0
at LA 10/9	W	1/0	1	0	1	0.0	0.0	2	44	41t	1	2	0	0	0
SF 10/16	W	1/1	1	1	0	0.0	0.0	0	0	0	0	0	0	0	0
at Mia 10/23	L	1/0	1	1	0	0.0	0.0	0	0	0	0	0	0	0	0
NE 10/30	L	1/1	2	1	1	0.0	0.0	0	0	0	0	0	0	0	0
at Sea 11/7	L	1/0	1	1	0	0.0	0.0	0	0	0	0	0	0	0	0
at Cin 11/20	W	1/0	3	2	1	0.0	0.0	0	0	0	0	1	0	0	0
Jax 11/27	W	1/0	1	1	0	0.0	0.0	0	0	0	0	1	0	0	0
at Oak 12/4	L	1/0	2	2	0	0.0	0.0	0	0	0	0	0	0	0	0
Pit 12/11	L	1/1	3	3	0	0.0	0.0	0	0	0	0	0	0	0	0
Cle 12/18	W	1/0	2	2	0	0.0	0.0	0	0	0	0	0	0	0	0
Mia 12/24	L	1/0	1	1	0	0.0	0.0	0	0	0	0	0	0	0	0
at NYJ 1/1/17	L_	1/0	3	3	0	0.0	0.0	0	0	0	0	0	0	0	0
Totals	7-9	16/3	29	26	3	0.0	0.0	2	44	41t	1	4	0	1	36t

2014 Buffa	lo Bi	lls													
Game	W/L	P/S	Т	S	Α	Sk	Yds	Int	Yds	Lg	TD	PD	FF	FR	Yds
at Chi 9/7	W	1/1	0	0	0	0.0	0.0	0	0	Õ	0	1	0	0	0
Mia 9/14	W	1/1	5	4	1	0.0	0.0	0	0	0	0	0	0	0	0
SD 9/21	L	1/1	1	1	0	0.0	0.0	0	0	0	0	0	0	0	0
at Hou 9/28	L	1/0	2	1	1	0.0	0.0	0	0	0	0	0	0	0	0
at Det 10/5	W	1/1	5	4	1	0.0	0.0	0	0	0	0	0	0	1	2
NE 10/12	L	1/0	2	2	0	0.0	0.0	0	0	0	0	1	0	0	0
Min 10/19	W	1/0	3	2	1	0.0	0.0	0	0	0	0	1	0	0	0
at NYJ 10/26	W	1/0	7	5	2	0.0	0.0	0	0	0	0	0	0	0	0
KC 11/9	L	1/0	0	0	0	0.0	0.0	0	0	0	0	0	0	0	0
at Mia 11/13	L	1/1	3	3	0	0.0	0.0	0	0	0	0	0	0	1	0
NYJ 11/23	W	1/0	3	3	0	0.0	0.0	0	0	0	0	1	0	0	0
Cle 11/30	W	1/0	2	2	0	0.0	0.0	0	0	0	0	0	0	0	0
at Den 12/7	L	1/0	2	1	1	0.0	0.0	0	0	0	0	0	0	0	0
GB 12/14	W	1/1	4	3	1	0.0	0.0	0	0	0	0	1	0	0	0
at Oak 12/21	L	1/0	1	1	0	0.0	0.0	0	0	0	0	1	0	0	0
at NE 12/28	W	1/1	5	4	1	0.0	0.0	0	0	0	0	0	0	0	0
Totals	9-7	16/6	45	36	9	0.0	0.0	0	0	0	0	6	0	2	2



TRANSACTIONS: Selected by the Rams in the seventh round (No. 243 overall) of the 2019 NFL Draft (4/27/19).

2019 SEASON: Made his NFL debut in a Week 1 win over the Panthers...at Dallas (12/15): Played 29 snaps on special teams (97 percent)...did nto record any stats...vs. Seattle (12/8): Appeared in 18 special teams snaps (72 percent)...did not record any stats...at Arizona (12/1): Played in 17 special teams snaps (61 percent) and 14 snaps on defense (22 percent.)...posted two tackles (one solo), marking his first NFL tackles...vs. Baltimore (11/25): Appeared in 25 special teams snaps (93 percent)...vs. Chicago (11/17): Appeared in 20 special teams snaps (80 percent)...recorded one special teams tackle...at Pittsburgh (11/10): Appeared in 30 special teams snaps (83 percent)...vs. Cincinnati (10/27): Appeared in 17 special teams plays (71 percent)...at Atlanta (10/20): Caught one pass for 23 yards on a fake punt play...vs. San Francisco (10/13): Started at linebacker...tvs. San Francisco (10/13): Appeared in 25 special teams snaps (96 percent)... recorded one special teams tackle...at Seattle (10/3): Played 25 snaps (81 percent) on special teams...vs. Tampa Bay (9/29): Played 30 snaps (79 percent) on special teams...did not record any stats...at Cleveland (9/22): Played 17 snaps (71 percent) on special teams...did not record any stats...at Carolina (9/8): Played 28 snaps (80 percent) on special teams...did not record any stats...

COLLEGE: Played in 52 games for Penn State...recorded 114 defensive tackles (60 solo), 2.5 tackles for loss and 1.0 sack with the Nittany Lions...snared three interceptions and added five passes defensed in 52 collegiate games...returned 20 kickoffs for 448 yards (22.4 yards/return)...recorded 30 rushing attempts as a redshirt freshman in 2015, amassing 133 yards (4.4 yards per rush)...caught four passes for 43 yards (10.8 yards/reception) in his collegiate career...made 12 starts as a senior in 2018... one-of-10 Penn Staters to enter 2018 having already earned a degree...won the team's Captain Award and shared the Bob Mitinger Memorial Award, as an ultimate teammate who exhibits

courage, character and social responsibility his final season on campus...finished senior season with a single-season best 65 tackles (35 solo), 1.0 sack, three interceptions, four passes defensed and a fumble recovery...as a junior in 2017, earned the Captain's Award at the annual team banquet...appeared in all 13 games with one start in 2017...selected team captain prior to the season...made his second career start - and first on defense at Maryland (11/25), with his only other start coming at running back vs. Indiana in 2015...in 2016, as a sophomore, appeared in 13 games...wore No. 25 in the regular season finale to honor injured senior Von Walker...finished third on the team in special teams tackles (eight)...appeared in 13 games with one start as a redshirt freshman in 2015...one-of-17 redshirt freshmen to see action and one-of-seven freshmen to earn a start...made his first career start vs. Indiana at running back...selected as the John Bruno Memorial Award winner for the team's outstanding member of special teams...recorded 30 rushing attempts, amassed 133 yards (4.4 yards per rush)...caught four passes for 43 yards (10.8 yards/reception).

PERSONAL: Full name is Nicholas Michael Scott...son of Irvin and Lakisha Scott...has two older brothers, Irvin and Leon... brother, Irvin, played cornerback at Holy Cross from 2010-13...volunteered with KEEN Greater D.C. (Kids Enjoy Exercise Now), helping elementary-age disabled students enjoy sports and exercise...graduated in May 2018 with a degree in psychology... pursued a second degree in labor and employment relations his final season at Penn State...interested in a possible career as a sports psychologist...a four-year letterman during his high school career...played his freshman and sophomore seasons at Brookline (Mass.) High School for Head Coach Kevin Mahoney and played his final two seasons at Fairfax High School for Head Coach Kevin Simonds...played running back, quarterback, wide receiver, linebacker, safety and returned kicks during his prep career.

NICK SCOTT NFL STATISTICS



					RE	:GULAR	SEAS	ON							
		Tack	les	Interceptions									Fur	nbles	
Year	Team	G/S	Total	Solo	Asst.	Sacks	Yards	Int.	Yards	Long	TD	PD	FF	FR	Yards
2019	Los Angeles Rams	13/0	2	1	1	0.0	0.0	0	0	0	0	0	0	0	0
Totals		13/0	2	1	1	0.0	0.0	0	0	0	0	0	0	0	0

Additional Career Statistics: Special teams tackles: Rams: 2019 (4); Caught one pass for 23 yards on a fake punt play.

NICK SCOTT GAME-BY-GAME



2019 Los Angeles Rams															
Game	W/L	P/S	Т	S	Α	Sk	Yds	Int	Yds	Lg	TD	PD	FF	FR	Yds
at Car 9/8	W	1/0	0	0	0	0.0	0.0	0	0	0	0	0	0	0	0
NO 9/15	W	1/0	0	0	0	0.0	0.0	0	0	0	0	0	0	0	0
at Cle 9/22	W	1/0	0	0	0	0.0	0.0	0	0	0	0	0	0	0	0
TB 9/29	L	1/0	0	0	0	0.0	0.0	0	0	0	0	0	0	0	0
at Sea 10/3	L	1/0	0	0	0	0.0	0.0	0	0	0	0	0	0	0	0
SF 10/13	L	1/0	0	0	0	0.0	0.0	0	0	0	0	0	0	0	0
at Atl 10/20	W	1/0	0	0	0	0.0	0.0	0	0	0	0	0	0	0	0
Cin 10/27	W	1/0	0	0	0	0.0	0.0	0	0	0	0	0	0	0	0
at Pit 11/10	L	1/0	0	0	0	0.0	0.0	0	0	0	0	0	0	0	0
Chi 11/17	W	1/0	0	0	0	0.0	0.0	0	0	0	0	0	0	0	0
Bal 11/25	L	1/0	0	0	0	0.0	0.0	0	0	0	0	0	0	0	0
at Ari 12/1	W	1/0	2	1	1	0.0	0.0	0	0	0	0	0	0	0	0
Sea 12/8	W	1/0	0	0	0	0.0	0.0	0	0	0	0	0	0	0	0
at Dal 12/15	L	1/0	0	0	0	0.0	0.0	0	0	0	0	0	0	0	0
at SF 12/21															
Ari 12/29															
Totals	8-6	14/0	2	1	1	0.0	0.0	0	0	0	0	0	0	0	0



TRANSACTIONS: Signed to the Rams active roster from the Cardinals practice squad (9/2/19)...signed to Cardinals practice squad (9/1/19)...cut by Arizona (8/31/19)...signed by the Cardinals (12/31/18)...signed to the Arizona Cardinals practice squad (10/15/18)...waived from the Titans practice squad (10/9/18)... signed to the Tennessee Titans practice squad (9/3/18)...waived by the 49ers (9/1/18)...signed by the San Francisco 49ers as an undrafted free agent (5/2/18).

2019 SEASON: at Dallas (12/15): Appeared in one snap on special teams...vs. Seattle (12/8): Appeared in five special teams snaps (20 percent)...at Arizona (12/1): Appeared in 13 snaps on offense (17 percent) and three special teams snaps (eight percent)...vs. Baltimore (11/25): Appeared in two special teams snaps (eight percent)...vs. Chicago (11/17): Appeared in three special teams plays (12 percent)...at Pittsburgh (11/10): Appeared in 13 snaps on offense (17 percent) and three special teams snaps (eight percent)...vs. Cincinnati (10/27): Appeared in four special teams plays (17 percent)...at Atlanta (10/20): Appeared in four snaps on offense (five percent) and 10 special teams snaps (29 percent)...vs. San Francisco (10/13): Declared inactive...vs. Seattle (10/3): Declared inactive...vs. Tampa Bay (9/29): Declared inactive... at Cleveland (9/22): Made his NFL debut in a Week 3 win over the Browns...played five snaps on special teams (21 percent)...vs. New Orleans (9/15): Declared inactive...at Carolina (9/8): Declared inactive.

COLLEGE: Played in 53 games (47 starts) in five years at Washington...as a senior in 2017, earned First-Team All-Pac-12 and honorable mention academic All-Pac-12 honors...started all 13 games at center and was recipient of Washington's John P. Angel Lineman of the Year Award and Academic Achievement Award...as a junior in 2016, started all 14 games at center and earned Second-Team All-Pac-12 and honorable mention academic All-Pac-12 honors...started all 13 games on the offensive line and was the recipient of the John P. Angel Lineman of the Year Award as a sophomore in 2015...as a freshman in 2014, played in 13 games (seven starts)...redshirted in 2013.

PERSONAL: Attended Loyola (Los Angeles, Calif.) High School. where he played on the offense and defensive line...as a junior and senior earned All-Serra League honors and helped lead the Cubs to an 8-3 record and a trip to the CIF Southern Section Pac-5 playoffs...prior to his junior and senior season, was named a top offensive lineman in the area by the Los Angeles Times.

Shelton's Career Games/Starts:

Year	Teams	GP/GS
2019	Los Angeles Rams	9/0
Totals	-	9/0



TRANSACTIONS: Selected by the Rams in the sixth round (206th overall) of the 2017 NFL Draft (4/30/17).

PRO: Second-year pro, has played in 29 regular season games and one postseason contest with four starts since being drafted in 2017.

2019 SEASON: Entering his third season with the Rams...at Dallas (12/15): Played 12 snaps on special teams (17 percent) and two snaps on defense (seven percent)...did not record any stats...vs. Seattle (12/8): Appeared in 12 snaps on defense (18 percent) and one special teams snap (20 percent)...did not record any stats...at Arizona (12/1): Declared inactive... vs. Baltimore (11/25): Assisted on one tackle...vs. Chicago (11/17): Appeared in 11 snaps on defense (14 percent)...did not record any stats...at Pittsburgh (11/10): Delcared inactive... vs. Cincinnati (10/27): Appeared in 19 snaps on defense (23 percent)...did not record any stats...at Atlanta (10/20): Appeared in 20 snaps on defense (36 percent) and two special teams snaps (six percent)...vs. San Francisco (10/13): Delcared inactive... vs. Seattle (10/3): Played 14 snaps on defense and assisted on one tackle...vs. Tampa Bay (9/29): Appeared in eight snaps on defensive and four special teams ... did not record any stats ... at Cleveland (9/22): Recorded three tackles (one solo)...vs. New Orleans (9/15): Played 12 snaps on defense and assisted on one tackle...at Carolina (9/8): Played 14 defensive snaps in a season opening win at Carolina...didn't record any stats.

2018 SEASON: Played in two games at defensive tackle...vs. **Kansas City (11/19):** Appeared in one defensive play...vs. **Green Bay (10/28):** Made first appearance of 2018...played in five defensive plays and one special teams snap.

2017 SEASON: Finished the regular season with 18 tackles (12 solo), one pass defensed and one quarterback hit...vs. Indianapolis (9/10): Recorded two tackles and contributed one

pass defensed in first NFL action...at San Francisco (9/21): Recorded three tackles (one solo)...at Dallas (10/1): Made his first career start at defensive tackle...finished with three tackles (two solo) and one quarterback hit....at Seattle (12/17): Recorded his first career forced fumble...Wild Card vs. Atlanta (1/6/18): Saw action on offense and special teams.

COLLEGE: Earned First-Team All-American Athletic Conference and First-Team All-Louisiana College Football Team honors (2015, 2016)...a four-year letterman played in 48 career games with 36 consecutive starts at defensive tackle...finished career with 40.5 tackles for loss...started all 12 games as a senior in 2016...ranked fourth in the conference in tackles for loss with 18.5 (1.54 per game) and eighth in sacks at 5.5 (0.46 per game)...also had two quarterback hurries, one forced fumble and one fumble recovery during season...Started all 12 games as a junior...totaled 62 tackles (42 solo), 15.0 tackles for loss, 2.0 sacks, one forced fumble and one fumble recovery...in 2014, started all 12 games as a sophomore...totaled 47 tackles (21 solo) with 6.5 tackles for loss, 2.0 sacks, one forced fumble and one pass break-up... played in 12 games as a true freshman...posted 14 tackles (7 solo) with a half tackle for loss and a pass break-up...

PERSONAL: Three-year letterman at Scotlandville High...rated a three-star recruit by Rivals.com and 247Sports.com while garnering two-star status by Scout.com...helped lead the Hornets to a combined 13 wins, including a trip to the state playoffs as a sophomore...as a senior, named first-team all-state, all-metro and all-district while claiming Baton Rouge Metro and District 4-5A Defensive MVP honors...posted 54 tackles, 19 tackles for loss, 5.0 sacks and three blocked field goals...also selected to play in the 11th Annual U.S. Army Red Stick Bowl...named to all-district team as a junior...born Tanzel E. Smart, Jr. in Baton Rouge, La... son of Lewanna Ventress.

TANZEL SMART NFL STATISTICS



REGULAR	SEASON	
		Intercentic

			Tackle	es				Inte	erceptio	ns			Fur	nbles	
Year	Team	G/S	Total	Solo	Asst.	Sacks	Yards	Int.	Yards	Long	TD	PD	FF	FR	Yards
2017	Los Angeles Rams	16/4	18	12	6	0.0	0.0	0	0	0	0	1	1	0	0
2018	Los Angeles Rams	2/0	0	0	0	0.0	0.0	0	0	0	0	0	0	0	0
2019	Los Angeles Rams	11/0	6	1	5	0.0	0.0	0	0	0	0	0	0	0	0
Totals	•	29/4	24	13	11	0.0	0.0	0	0	0	0	1	1	0	0

POSTSEASON

			таскі	es				Inte	erceptio	ns			Fur	nbies	
Year	Team	G/S	Total	Solo	Asst.	Sacks \	Yards	Int.	Yards	Long	TD	PD	FF	FR	Yards
2017	Los Angeles Rams	1/0	0	0	0	0.0	0.0	0	0	0	0	0	0	0	0
2018	Los Angeles Rams	0/0	0	0	0	0.0	0.0	0	0	0	0	0	0	0	0
Totals		1/0	0	0	0	0.0	0.0	0	0	0	0	0	0	0	0

TANZEL SMART GAME-BY-GAME



2019 Los	Ange	eles l	Ran	าร											
Game	W/L	P/S	Т	S	Α	Sk	Yds	Int	Yds	La	TD	PD FF	FR	Yds	

Ari 12/29 Totals	8-6	11/0	6		5	0.0	0.0	0	0	0	0	0	0	0	
at SF 12/21															
at Dal 12/15	L	1/0	0	0	0	0.0	0.0	0	0	0	0	0	0	0	0
Sea 12/8	W	1/0	0	0	0	0.0	0.0	0	0	0	0	0	0	0	0
at Ari 12/1	W	0/0					Inacti	ve							
Bal 11/25	L	1/0	1	0	1	0.0	0.0	0	0	0	0	0	0	0	0
Chi 11/17	W	1/0	0	0	0	0.0	0.0	0	0	0	0	0	0	0	0
at Pit 11/10	L	0/0					Inacti	ive							
Cin 10/27	W	1/0	0	0	0	0.0	0.0	0	0	0	0	0	0	0	0
at Atl 10/20	W	1/0	0	0	0	0.0	0.0	0	0	0	0	0	0	0	0
SF 10/13	L	0/0					Inact	ive							
at Sea 10/3	L	1/0	1	0	1	0.0	0.0	0	0	0	0	0	0	0	0
TB 9/29	L	1/0	0	0	0	0.0	0.0	0	0	0	0	0	0	0	0
at Cle 9/22	W	1/0	3	1	2	0.0	0.0	0	0	0	0	0	0	0	0
NO 9/15	W	1/0	1	0	1	0.0	0.0	0	0	0	0	0	0	0	0
at Car 9/8	W	1/0	0	0	0	0.0	0.0	0	0	Õ	0	0	0	0	0
Guillo				•	•	٠.٠				-9					

2018 Los Angeles Rams

Game	W/L	P/S	Т	S	Α	Sk	Yds	Int	Yds	Lg	TD	PD	FF	FR	Yds
at Oak 9/10	W	0/0					nactive			•					
Ari 9/16	W	0/0				- 1	nactive	•							
LAC 9/23	W	0/0				- 1	nactive	•							
Min 9/27	W	0/0				- 1	nactive	9							
at Sea 10/7	W	0/0				- 1	nactive	•							
at Den10/14	W	0/0				- 1	nactive	•							
at SF 10/21	W	0/0				- 1	nactive	•							
GB 10/28	W	1/0	0	0	0	0.0	0.0	0	0	0	0	0	0	0	0
at NO 11/4	L	0/0				- 1	nactive	•							
Sea 11/11	W	0/0				- 1	nactive	•							
KC 11/19	W	1/0	0	0	0	0.0	0.0	0	0	0	0	0	0	0	0
at Det 12/2	W	0/0				- 1	nactive	•							
at Chi 12/9	L	0/0				- 1	nactive	•							
Phi 12/16	L	0/0				- 1	nactive	•							
at Ari 12/23	W	0/0				- 1	nactive	•							
SF 12/30	W	0/0					nactive	Э							
Tatala	400	0/0	_	_	_	~ ~	~ ~	_	_	_	_	_	_	_	

2018 Postseason

Game	W/L	P/S	Т	S	Α	Sk	Yds	Int	Yds	Lg	TD	PD F	FF	FR	Yds	
Dal 1/12/19 *	W	0/0		Inactive Inactice												
at NO 1/20/19	^W	0/0														
NE 2/3/2019!	L	0/0		Inactive												
		- 10	_	_	_			_	_	_	_	_	_	_	_	

2017 Los Angeles Rams

-U11 -U31			VUII													
Game	W/L	P/S	Т	S	Α	Sk	Yds	Int	Yds	Lg	TD	PD	FF	FR	Yds	
Ind 9/10	W	1/0	2	2	0	0.0	0.0	0	0	0	0	1	0	0	0	
Was 9/17	L	1/0	2	1	1	0.0	0.0	0	0	0	0	0	0	0	0	
at SF 9/21	W	1/0	3	1	2	0.0	0.0	0	0	0	0	0	0	0	0	
at Dal 10/1	W	1/1	3	2	1	0.0	0.0	0	0	0	0	0	0	0	0	
Sea 10/8	L	1/0	1	1	0	0.0	0.0	0	0	0	0	0	0	0	0	
at Jax 10/15	W	1/1	2	1	1	0.0	0.0	0	0	0	0	0	0	0	0	
Ari 10/22	W	1/1	1	1	0	0.0	0.0	0	0	0	0	0	0	0	0	
at NYG 11/5	W	1/1	2	1	1	0.0	0.0	0	0	0	0	0	0	0	0	
Hou 11/12	W	1/0	0	0	0	0.0	0.0	0	0	0	0	0	0	0	0	
at Min 11/19	L	1/0	0	0	0	0.0	0.0	0	0	0	0	0	0	0	0	
NO 11/26	W	1/0	0	0	0	0.0	0.0	0	0	0	0	0	0	0	0	
at Ari 12/3	W	1/0	0	0	0	0.0	0.0	0	0	0	0	0	0	0	0	
Phi 12/10	L	1/0	0	0	0	0.0	0.0	0	0	0	0	0	0	0	0	
at Sea 12/17	W	1/0	0	0	0	0.0	0.0	0	0	0	0	0	1	0	0	
at Ten 12/24	W	1/0	0	0	0	0.0	0.0	0	0	0	0	0	0	0	0	
SF 12/31	L	1/0	2	2	0	0.0	0.0	0	0	0	0	0	0	0	0	
Takala	44 5	4014	40	40	_	~ ~	~ ~	_	_	_	_	4	4	_		

2017 Postseason

Game	W/L	P/S	Т	S	Α	Sk	Yds	Int	Yds	Lg	TD	PD	FF	FR	Yds
Atl1/6/18 *	L	1/0	0	0	0	0.0	0.0	0	0	Õ	0	0	0	0	0
Totals	0-1	1/0	0	0	0	0.0	0.0	0	0	0	0	0	0	0	0

^{*} Denotes NFC Wild Card Playoff Game



88 THOMAS

Wide Receiver // Southern Miss. // Chicago, Ill.

Ht./Wt.: 6-1/189 NFL Exp.: 3rd (4th Rams) GP/GS: 38/1, (Playoffs): (0/0) Birth Date: 8/16/1994 Acquired: D6C-2016 (No. 206)

TRANSACTIONS: Placed on injured/reserve (9/18/18)...selected by Los Angeles in the sixth round (206th overall) of the 2016 NFL Draft (4/30/16).

PRO: Third-year pro has appeared in 38 games with one start...played in 2018 season opener before being placed on season-ending injured reserve...totaled 144 yards receiving on 10 receptions in his career.

2019 SEASON: at Dallas (12/15): Caught one pass for five yards on a fake punt play...recorded one tackle on special teams... vs. Seattle (12/8): Appeared in 10 special teams snaps (40 percent)...did not record any stats...at Arizona (12/1): Played 14 special teams snaps (50 percent) and seven offensive snaps... did not record any stats...vs. Baltimore (11/25): Appeared in 11 special teams snaps (41 percent)...vs. Chicago (11/17): Caught his first pass of the season from QB Jared Goff for nine yards... at Pittsburgh (11/10): Appeared in 26 special teams snaps (72 percent) and three offensive snaps...vs. Cincinnati (10/27): Played four snaps on offense...appeared on 10 special teams snaps (42 percent)...at Pittsburgh (11/10):...at Atlanta (10/20): Returned one punt for three yards...vs. San Francisco (10/13): Appeared in 14 snaps on special teams (54 percent)...at Seattle (10/3): Appeared in 15 plays on special teams...vs. Tampa Bay (9/29): Played 12 special teams snaps...at Cleveland (9/22): Played nine snaps (38 percent) on special teams...vs. New Orleans (9/15): Played 16 snaps (59 percent) on special teams...vs. New Orleans (9/15): Played 17 special teams snaps (49 percent).

2018 SEASON: at Oakland (9/10): Appeared in 12 special teams plays...vs. Arizona (9/16): Declared inactive...placed on injured/reserve (9/18/18).

2017 SEASON: Finished the regular season with five receptions for 93 yards in his sophomore campaign...at Jacksonville (10/15): Saw first action of the 2017 season, primarily on special teams...at Minnesota (11/19): Hauled in one catch for 12 yards... at Arizona (12/3): Recorded one kick return for 15 yards...vs. Philadelphia (12/10): Blocked an Eagles P Donnie Jones punt and CB Blake Countess scooped it up and ran it 16 yards for a touchdown...vs. San Francisco (12/31): Made his first career start at wide receiver...led the team in receiving yards with three catches for 75 yards, including a 50-yard reception...Wild Card vs. Atlanta (1/6/18): Declared Inactive.

2016 SEASON: Played in 15 games as a rookie...became a significant contributor on special teams while racking up six special teams tackles...vs. **Buffalo (10/9):** Returned three kickoffs

for 62 yards...recorded a special teams tackle...at New England (12/4): Saw action at wide receiver and on special teams... recorded three special teams tackles, giving him five on the season...vs. Atlanta (12/11): Caught his first NFL pass from QB Jared Goff for a 16 yard gain...returned six kickoffs for 118 yards, including a long of 41 yards...at Seattle (12/15): Caught one pass for six yards...Week 17 vs. Arizona (1/1): Hauled in a 15 yard reception...recorded his sixth special teams tackle of the season.

COLLEGE: As a senior in 2015, named honorable mention All-Conference USA...set a single-season school marks his senior campaign with 1,391 receiving yards and added 14 touchdown receptions...played in 13-of-14 games...tallied 71 receptions for 19.6 yards/reception...had at least one touchdown catch in each of his final 10 games...notched 100-yard receiving games eight times, including a season-high 190 yards and two scoring grabs against Washington in the Zaxby's Heart of Dallas Bowl (12/26)... also had a 162-yard receiving game that included an acrobatic one-handed touchdown catch that was featured on ESPN's Top 10 plays at Louisiana Tech (11/28)...had a 155 receiving yard and three touchdown performance against North Texas (10/3)... ranks second at the school in career 100-yard games with the program with 10...first on the team in 20-plus yard plays with 34 (28 receptions, six kick returns) to go along with five touchdown grabs of 50 or more yards...in 2014, named All-Conference USA (Honorable Mention)...played in all 12 games on the season, made nine starts...tallied 592 receiving yards and 625 kickoff return yards for 1,217 all-purpose yards...finished the year with 592 yards receiving on 41 catches and five touchdowns...finished with a season-high two touchdowns...notched a pair of 100yard receiving games...notched six games with 100 or more all-purpose yards, including a pair of 200+ games – Louisiana Tech (222) and Middle Tennessee (207)...in 2013, attended Dodge City Community College...led DCCC with 42 receptions for 709 yards (70.9 yards per game/16.9 average) with three touchdowns in 10 games ...named Honorable Mention All-American...in 2012, attended College of Dupage as a freshman.

PERSONAL: Lettered at DuSable High School in Chicago, Ill....helped the Panthers to the State Playoffs as a senior... named first-team All-District as a junior and senior...scored 29 touchdowns combined as a junior and senior...as a senior, notched six touchdowns in a game against Carver HS...son of Lisa Wilson and Michael Thomas...has an older brother, Nate Brown...majored in interdisciplinary studies.

MICHAEL THOMAS NFL STATISTICS



					NFL 5	HAIISIIC	5					
			Red	ceiving				Kicko	ff Returns			
Year	Team	G/S	No.	Yards	Avg.	Long	TD	Att.	Yards	Avg.	Long	TD
2016	Los Angeles Rams	15/0	3	37	12.3	16	0	9	180	20.0	41	0
2017	Los Angeles Rams	8/1	5	93	18.6	50	0	1	15	15.0	15	0
2018	Los Angeles Rams	1/0	0	0	0.0	0	0	0	0	0	0	0
2019	Los Angeles Rams	14/0	2	14	7.0	9	0	0	0	0	0	0
Totals		38/1	10	144	14.4	50	0	10	195	19.5	41	0

Additional Career Statistics: Special Teams Tackles: Rams: 2016 (6), 2017 (1), 2019 (1) Total: (8).

MICHAEL THOMAS GAME-BY-GAME



2019 Los A	Angeles	Rams																				
Game at Car 9/8 NO 9/15 at Cle 9/22 TB 10/3 at Sea 10/3 SF 10/13 at Atl 10/20 Cin 10/27 at Pit 11/17 Bal 11/25 at Ari 12/1 Sea 12/8 at Dal 12/15 SF 12/21 Ari 12/29	W/L W W L L W W L W L	G/S 1/0 1/0 1/0 1/0 1/0 1/0 1/0 1/0 1/0 1/0	No. 0 0 0 0 0 0 0 0 0 0 0 0 0 0 0 0 0 0 0	Receivin Yards 0 0 0 0 0 0 0 0 0 0 0 5	9 Avg. 0.0 0.0 0.0 0.0 0.0 0.0 0.0 0.0 0.0 0	Long 0 0 0 0 0 0 0 0 0 0 0 5	TD 0 0 0 0 0 0 0 0 0 0 0 0 0 0 0 0 0 0 0	Att. 0 0 0 0 0 0 0 0 0 0 0 0 0 0 0 0 0 0	Yards 0 0 0 0 0 0 0 0 0 0 0 0 0 0 0 0 0 0 0	Rushing Avg. 0.0 0.0 0.0 0.0 0.0 0.0 0.0 0.0 0.0 0	Long 0 0 0 0 0 0 0 0 0 0 0 0 0 0 0 0 0 0 0	TD 0 0 0 0 0 0 0 0 0 0 0 0 0 0 0 0 0 0 0	PR 0 0 0 0 0 0 0 0 0 0 0 0 0 0 0 0 0 0 0	Retur FC 0 0 0 0 0 0 0 0 0 0 0 0 0 0 0 0 0 0	ns Yards 0 0 0 0 0 0 0 0 0 0 0 0 0 0 0 0 0 0 0	Long 0 0 0 0 0 0 0 0 0 0 0 0 0 0 0 0 0 0 0	TD 0 0 0 0 0 0 0 0 0 0 0 0 0 0 0 0 0 0 0	KR 0 0 0 0 0 0 0 0 0 0 0 0 0 0 0 0 0 0 0	Yards 0 0 0 0 0 0 0 0 0 0 0 0 0 0 0 0 0 0 0	Avg. 0.0 0.0 0.0 0.0 0.0 0.0 0.0 0.0 0.0 0	Long 0 0 0 0 0 0 0 0 0 0 0 0 0 0 0 0 0 0 0	TD 0 0 0 0 0 0 0 0 0 0 0 0 0 0 0 0 0 0 0
Totals	8-6	14/0	2	14	7.0	9	0	0	0	0.0	0	0	1	0	3	3	0	0	0	0.0	0	0
2018 Los A Game at Oak 9/10 Ari 9/16 Totals	Angeles W/L W W 2-0	Rams G/S 1/0 0/0 1/0	No. 0	Receivin Yards 0		Long 0	TD 0	Att. 0	Yards 0	Rushing Avg. 0.0 Inactive 0.0	Long	TD 0	PR 0	Retur FC 0		Long 0	TD 0	KR 0	Yards 0	Avg. 0.0	Long 0	TD 0
2017 Los A	Angeles	Rams																				
Game Ind 9/10 Was 9/17 at SF 9/21 at Dal 10/1	W/L W L W	G/S 0/0 0/0 0/0 0/0 0/0	No.	Receivin Yards		Long	TD	Att.	Yards	Rushing Avg. Suspende Suspende Suspende	Long ed ed	TD	PR	Retur FC		Long	TD	KR	Yards	Avg.	Long	TD
Sea 10/8									S	Suspende	ed											
at Jax 10/15 Ari 10/22 at NYG 11/5	L W W W	0/0 1/0 0/0 0/0	0	0	0.0	0	0	Re 0	S	Suspende commisio 0.0 Inactive Inactive	ed ner Exer 0	npt 0	0	0	0	0	0	0	0	0.0	0	0
Ari 10/22 at NYG 11/5 Hou 11/12 at Min 11/19 NO 11/26 at Ari 12/3 Phi 12/10 at Sea 12/17 at Ten 12/24 SF 12/31	W W W L W L W	1/0 0/0 0/0 0/0 1/0 1/0 1/0 1/0 1/0 1/0	1 0 0 1 0 0 3	12 0 0 6 0 0 75	12.0 0.0 0.0 6.0 0.0 0.0 25.0	12 0 0 6 0 50	0 0 0 0 0	0 0 0 0 0 0 0 0 0	0 0 0 0 0 0 0	Suspende commisio 0.0 Inactive Inactive 0.0 0.0 0.0 0.0 0.0 0.0	ed ner Exer 0 0 0 0 0 0 0	0 0 0 0 0 0 0 0	0 0 0 0 0	0 0 0 0 0 0 0 0	0 0 0 0 0	0 0 0 0 0	0 0 0 0 0	0 0 1 0 0 0	0 0 15 0 0	0.0 0.0 15.0 0.0 0.0 0.0	0 0 15 0 0	0 0 0 0 0
Ari 10/22 at NYG 11/5 Hou 11/12 at Min 11/19 NO 11/26 at Ari 12/3 Phi 12/10 at Sea 12/17 at Ten 12/24	W W W L W U L W L	1/0 0/0 0/0 0/0 1/0 1/0 1/0 1/0 1/0 1/0	1 0 0 1 0	12 0 0 6 0	12.0 0.0 0.0 6.0 0.0 0.0	12 0 0 6 0	0 0 0 0 0 0 0	0 0 0 0 0 0 0	0 0 0 0 0 0	Suspende commisio 0.0 Inactive Inactive 0.0 0.0 0.0 0.0 0.0	ed ner Exer 0 0 0 0 0 0 0 0	0 0 0 0 0 0 0	0 0 0 0 0	0 0 0 0 0 0	0 0 0 0 0 0	0 0 0 0 0 0 0	0 0 0 0	0 0 1 0 0	0 0 15 0 0	0.0 0.0 15.0 0.0 0.0	0 0 15 0 0	0 0 0 0 0 0

MICHAEL THOMAS GAME-BY-GAME CONT.



0

2016 Los A	naeies	Rams																				
	•		F	Receivin	q				F	Rushing	q			Retu	rns							
Game	W/L	G/S	No.	Yards	Avg.	Long	TD	Att.	Yards	Avg.	Long	TD	PR	FC	Yards	Long	TD	KR	Yards	Avg.	Long	TD
at SF 9/12	L	1/0	0	0	0.0	0	0	0	0	0.0	0	0	0	0	0	0	0	0	0	0.0	0 -	0
Sea 9/18	W	1/0	0	0	0.0	0	0	0	0	0.0	0	0	0	0	0	0	0	0	0.0	0	0	0
at TB 9/25	W	1/0	0	0	0.0	0	0	0	0	0.0	0	0	0	0	0	0	0	0	0.0	0	0	0
at Ari 10/2	W	1/0	0	0	0.0	0	0	0	0	0.0	0	0	0	0	0	0	0	0	0.0	0	0	0
Buf 10/9	L	1/0	0	0	0.0	0	0	0	0	0.0	0	0	0	0	0	0	0	3	62	20.7	22	0
at Det 10/16	L	1/0	0	0	0.0	0	0	0	0	0.0	0	0	0	0	0	0	0	0	0.0	0	0	0
NYG 10/23	L	1/0	0	0	0.0	0	0	0	0	0.0	0	0	0	0	0	0	0	0	0.0	0	0	0
Car 11/6	L	1/0	0	0	0.0	0	0	0	0	0.0	0	0	0	0	0	0	0	0	0	0.0	0	0
at NYJ 11/13	W	1/0	0	0	0.0	0	0	0	0	0.0	0	0	0	0	0	0	0	0	0	0.0	0	0
Mia 11/20	L	1/0	0	0	0.0	0	0	0	0	0.0	0	0	0	0	0	0	0	0	0	0.0	0	0
at NO 11/27	L	1/0	0	0	0.0	0	0	0	0	0.0	0	0	0	0	0	0	0	0	0	0.0	0	0
at NE 12/4	L	1/0	0	0	0.0	0	0	0	0	0.0	0	0	0	0	0	0	0	0	0	0.0	0	0
Atl 12/11	L	1/0	1	16	16.0	16	0	0	0	0.0	0	0	0	0	0	0	0	6	118	19.7	41	0
at Sea 12/15	L	1/0	1	6	6.0	6	0	0	0	0.0	0	0	0	0	0	0	0	0	0	0.0	0	0
SF 12/24	L	0/0																				
SF 12/24	L	0/0																				

0

0

4-12

Atl 12/11 at Sea 12/15 SF 12/24 Ari 1/1/17 Totals



TRANSACTIONS: Signed to the active roster from practice squad (11/16/19)...signed to Rams practice squad (10/15/19)...released by Rams (10/12/19)...signed by the Rams as an undrafted rookie free agent (5/14/19).

2019 SEASON: Signed to the Rams 53-man roster...made his NFL debut in a Week 11 win over the Bears...at Dallas (12/15): Returned one punt for zero yards...vs. Seattle (12/8): Saw action as a punt returner...signaled for three fair catches... at Arizona (12/1): Declared inactive...vs. Baltimore (11/25): Declared inactive...vs. Chicago (11/17): Appeared in 13 snaps on special teams (52 percent)...at Cleveland (9/22): Declared inactive...vs. New Orleans (9/15): Declared inactive...at Carolina (9/8): Declared inactive.

COLLEGE: Played in 44 games at Eastern Washington...totaled 156 receptions for 2,233 yards and 18 touchdowns...returned 48 kicks for the Eagles, totaling 1,114 yards and averaged 23.2 yards per kickoff return...added three kick returns of 40-plus yards in his college career...as a senior in 2018, played in 15 games for the Eagles...posted 1,379 yards on 84 receptions...scored 11 receiving

touchdowns...averaged 16.4 yards per reception and 91.9 yards receiving per game in his final season at Eastern...earned First-Team All-Big Sky accolades...as a junior in 2017, named Third Team All-Big Sky honors...started EWU's first 10 games as a wide receiver and played in a total of 11 games in 2017...finished the season with 693 yards on 59 receptions with five touchdowns...as a sophomore in 2016, played in eight games as a wide receiver and kick returner...missed six games with an injury suffered on a 65-yard kickoff return against UC Davis...caught six passes for 64 yards...returned 15 kickoffs for 379 yards...in 2015, as a redshirt freshman, finished with with 772 all-purpose yards...played in 10 games with one start...finished the year with seven catches for 97 yards...added 680 yards on 31 kickoff returns...ranked eighth in the Big Sky with a 21.9 average per return, with a long of 47...the 680 return yards ranked as the 10th-most in school history.

PERSONAL: Prepped at Deer Valley High...communication studies major at Eastern...parents are Marcus and Batala Webster...has a twin brother, Nzuzi, who played cornerback for the Eagles...mother, Batala, is a native of the Democratic Republic of the Congo.

NSIMBA WEBSTER NFL STATISTICS



					REGUI	AR SEA	SON					
				Receivi	ng				Rushi	ing		
Year	Team	G/S	No.	Yards	ັAvg.	Long	TD	Att.	Yards	ັAvg.	Long	TD
2019	Los Angeles Rams	3/0	0	0	0.0	0	0	0	0	0.0	0	0
Totals	•	3/0	0	0	0.0	0	0	0	0	0.0	0	0
				unt Retu	rns				Kickoff Ret	urns		
Year 2019	Team	G/S 2/0	No.	Yards	Avg.	Long	TD	Att.	Yards	Avg.	Long	TD
2019	Los Angeles Rams		2	-1	-0.5	0 -	0	0	0	0.0	0 -	0
Totals		2/0	2	-1	-0.5	0	0	0	0	0.0	0	0

NSIMBA WEBSTER GAME-BY-GAME



2019 Los A	ngeles	Rams		Receivin	a					Rushing				Retu	me							
Game at Car 9/8 NO 9/15 at Cle 9/22 TB 10/29 at Sea 10/3 SF 10/13 at Atl 10/20 Cin 10/27 at Pit 11/10	W/L W L L W W -	G/S 1/0 1/0 1/0 1/0 1/0 1/0 1/0 0/0 0/0 0/0	No.	Yards	⁹ Avg.	Long	TD	Att.	Yards No Pro Pro		ad ad	TD	PR	FC	Yards	Long	TD	KR	Yards	Avg.	Long	TD
Chi 11/17 Bal 11/25	Ŵ L	1/0 0/0	0	0	0.0	0	0	0	0.0	0.0 ' Inactive	0	0	0	0	0	0	0	0	0	0.0	0	0
at Ari 12/1 at Sea 12/8 at Dal 12/15 SF 12/21 Ari 12/29	W W L	1/0 1/0	0	0	0.0 0.0	0	0	0	0.0 0.0	Inactive 0.0 0.0	0	0	2	3	-1 0	0	0	0	0	0.0 0.0	0	0
Totals	8-6	3/0	0	0	0.0	0	0	0	0	0.0	0	0	3	3	-1	0	0	0	0	0.0	0	0



TRANSACTIONS: Signed by the Rams (3/8/19)...released by Baltimore (3/7/19)...signed with Baltimore as an unrestricted free agent (3/15/16)...declared free agent (3/9/16)...signed by San Diego as a second-round draft choice (37th overall) in the 2007 NFL Draft (7/23/07).

PRO: 13th year pro, has played in 199 games with 184 starts... tallied 1,128 tackles (859 solo), 29 interceptions (four returned for touchdowns), 98 passes defensed, 9.5 sacks, eight forced fumbles and seven fumble recoveries...his 29 career interceptions ranks third amongst active safties...the only active NFL safety with at least 1,000 tackles, 25 interceptions and at least 5.0 sacks in a career...in 2016, Weddle was one of three NFL safeties (Landon Collins & Kurt Coleman) with at least four interceptions and 1.0 sack...shared the NFL lead (Kyle Arrington and Charles Woodson) with a career-high seven interceptions in 2011...posted a team and career-high 125 tackles in 2008...scored on a fumble recovery, returning it a Chargers' franchise-record 86 yards, vs. Atl. (11/30/08).

2019 SEASON: Entering his first season with the Rams as a team captain...at Dallas (12/15): Started at safety...registered five tackles (three solo)...vs. Seattle (12/8): Started at safety... registered eight tackles (six solo)...posted one QB hit...at Arizona (12/1): Started at safety...assisted on one tackle...vs. Baltimore (11/25): Recorded nine tackles (eight solo)...added one pass defensed...vs. Chicago (11/17): Registered six tackles (four solo)...at Pittsburgh (11/10): Recorded seven tackles (four solo)...vs. Cincinnati (10/27): Tallied six solo tackles...at Atlanta (10/20): Taillied two tackles (one solo)...vs. San Francisco (10/13): Recorded 10 tackles (four solo)...at Seattle (10/3): Registered seven tackles (four solo)...vs. Tampa Bay (9/29): Recorded a team and season high 15 tackles (10 solo)...added two pass defensed...at Cleveland (9/22): Registered six tackles (three solo)...vs. New Orleans (9/15): Tailled 7 tackles (five solo) and one pass defensed...at Carolina (9/8): Played 26 snaps on defense recorded 6 tackles (two solo) in the season opening win over the Panthers.

2018 SEASON: Started all 16 regular season games and one playoff contest...earned his sixth Pro Bowl after registering 68 tackles (54 solo), three passes defensed and 1.0 sack for the league's No. 1 overall (292.9 ypg) and No. 2 scoring (17.9 points/game) defense...his six career Pro Bowls tie Earl Thomas for most among active safeties...vs. Buffalo (9/9): Led the secondary and posted one QB hit for a defense that registered 6.0 sacks, two interceptions and limited the Bills to just 153 yards of offense in the 47-3 season-opening win...at Pittsburgh (9/30): Registered four solo tackles for a defense that allowed the Steelers just 47 second-half yards in the 26-14...at Cleveland (10/7): Recorded his first sack of the season, resulting in a nine-yard loss...added eight tackles (seven solo) for a defense that registered 10 tackles for loss and 5.0 sacks in the contest...vs. New Orleans (10/21): Posted seven tackles (five solo)...helped limit the Saints to just 205 passing yards...registered the 1,000th tackle of his career... at Atlanta (12/2): Recorded two solo tackles and one pass defensed...at Kansas City (12/9): Registered six tackles (five solo), a QB hit and one pass defensed...at Chargers (12/22): Posted two solo tackles for a defense that limited the Chargers to a season-low 198 total yards...Wild Card Round vs. Chargers



(1/6/19): Recorded seven solo tackles, including a tackles for loss, for a defense that limited the Chargers to 243 total yards.

2017 SEASON: Earned his fifth Pro Bowl nod after registering 63 tackles, eight passes defensed, two forced fumbles, one fumble recovery and a team-leading six interceptions, which tied for the third-most in the NFL...started all 16 games for a unit that led the league in both takeaways (34) and interceptions (22) and finished ranked 12th overall (325.1 ypg)...vs. Cleveland (9/17): Posted four tackles and one interception for a unit that forced five turnovers (four interceptions and one fumble recovery)... vs. Pittsburgh (10/1): Tallied a team-high eight tackles and produced the 25th interception of his career on the first drive of the second half...vs. Chicago (10/15): Posted five tackles and forced one fumble (recovered by the Ravens)...at Tennessee (11/5): Returned a QB Marcus Mariota interception 22 yards and posted four solo tackles...at Green Bay (11/19): Produced his team-leading fourth interception of the season and added four tackles for a defense that forced five turnovers, registered 6.0 sacks and posted its third shutout of the 2017 season in a 23-0 win...vs. Detroit (12/3): Posted three tackles and contributed to two Ravens' takeaways, earning one forced fumble on a sack and returning an interception 45 yards for a touchdown...at Cleveland (12/17): Registered his sixth interception of the season and 10th since 2016 for a defense that produced four takeaways and held the Browns to 146 passing yards.

2016 SEASON: Earned his fourth Pro Bowl nod, posting 89 tackles (48 solo), 1.0 sack, one forced fumble, a teamleading four interceptions and a single-season career-high 13 passes defensed...as a team, finished first in the league with 18 interceptions (tied, SD and KC)...Baltimore also allowed the NFL's fifth-fewest rushing yards (89.4 ypg) and ranked seventh overall (322.1 ypg)...his four interceptions were tied for fifth among safeties in 2016...at Cleveland (9/18): Secured a second-quarter interception and posted six stops (five solo) for a defense that posted a shutout in the final three quarters in a 25-20, come-frombehind win...at Jacksonville (9/25): Recorded four solo tackles and a tied for team-high two passes defensed for a unit that limited the Jaguars to 216 yards of total offense...at New York Giants (10/16): Stripped WR Odell Beckham Jr. on the Giants' first play...

finished with seven tackles (four solo) and one forced fumble... at New York Jets (10/23): Finished second on the team with 10 tackles...vs. Cleveland (11/10): Posted four solo stops and one interception...he returned the interception 25 yards...part of a defense that limited the Browns to 144 yards of total offense... vs. Miami (12/4): Recorded a career-long 53-yard interception return after picking off QB Ryan Tannehill...part of a defense that produced three interceptions and allowed just 277 total yards... at New England (12/12): Intercepted QB Tom Brady in the end zone to prevent a Patriots' touchdown...tallied a team-high 11 tackles, including 1.0 sack...marked the first time in his career that he posted a sack and INT in the same game...vs. Philadelphia (12/18): Finished second on the team with nine tackles.

2015 SEASON: Started all 13 games he played for the Chargers in his final season with the franchise...led the Chargers secondary with 75 tackles (52 solo), adding 0.5 sacks, six passes defensed and one fumble recovery, before being placed on injured reserve (groin) on 12/28...vs. Cleveland (10/4): Posted 10 tackles, 0.5 sack...added one special teams stop...vs. Chicago (11/9): Registered a season-high 13 tackles (nine solo) and one fumble recovery after missing two games due to injury (groin)...vs. Denver (12/6): Led the team with a career-high three passes defensed...added six tackles (four solo)...at Oakland (12/24): Tallied three tackles (one solo) before leaving the contest due to a second-quarter injury (groin).

2014 SEASON: Earned his third Pro Bowl...named Chargers Defensive Player of the Year...earned First-Team All-Pro accolades...posted a team-high 104 tackles (82 solo), one interception, eight passes defensed and forced two fumbles while starting all 16 games...vs. Jacksonville (9/28): Notched four tackles (three solo)...helped secure a 33-14 victory with a fourth-quarter interception which he returned 17 yards...vs. Kansas City (10/19): Posted 10 tackles (eight solo) and two special teams stops in his 100th-career start...at Denver (10/23): Recorded a team and season-high 11 tackles (nine solo)...forced one fumble... at San Francisco (12/20): Tallied nine tackles (seven solo) and forced one fumble...set up a game-winning field goal by forcing a fumble on the second play of overtime.

2013 SEASON: Earned Pro Bowl and Chargers Defensive Player of the Year honors after totaling a team-high 103 tackles (78 solo), 1.0 sack, two interceptions, nine passes defensed, forced one fumble and added two fumble recoveries...started all 16 regular season games and both postseason contests.. posted 10 tackles (six solo), one pass defensed and one special teams stop in postseason action...vs. Dallas (9/29): Posted six stops and one pass defensed...added a touchdown-saving tackle on the Chargers' one-yard line...the tackle resulted in a fumble and Chargers' touchback...at Washington (11/3): Registered a season and game-high 14 tackles (eight solo) in his 100th-career game...at. Kansas City (11/24): Sealed a 41-38 victory with a tackle, forced fumble and fumble recovery on the game's final play...finished with five solo tackles...vs. Cincinnati (12/1): Posted six tackles (five solo), one interception, which he returned 21 yards...one tackle for loss, one special teams stop and one fumble recovery, which he returned 27 yards to set up a fourth-quarter field goal...vs. Oakland (12/22): Set up a San Diego scoring drive (scored three plays later) with a second-quarter interception...finished with four tackles (two solo) and one QB hit... vs. Kansas City (12/29): Recorded a game-high 12 tackles (nine solo), two tackles for loss and two special teams stops...extended the Chargers' game-winning drive by converting a first down on a two-yard rush on fourth-and-two in overtime.

2012 SEASON: Named the Chargers' MVP with a team-high 97 tackles (83 solo), 1.0 sack, three interceptions (one returned for a touchdown), eight passes defensed and forced two fumbles... started all 16 games...vs. Tennessee (9/16): Recorded an interception...added three solo tackles....at Kansas City (9/30): Recorded an interception and added five solo stops...at New Orleans (10/7): Strip-sacked QB Drew Brees on the Saints' opening drive...finished the game with seven tackles (six solo)... at Denver (11/18): Returned a QB Peyton Manning interception 23 yards for a touchdown, ending Manning's streak of 231-straight passes at home without a pick...added six tackles (five solo)...vs. Carolina (12/16): Posted a game-high-tying 10 tackles (seven solo) and executed a fake punt with a four-yard run for first down from team's own 28-yard line late in third quarter...vs. Oakland (12/30): Posted eight tackles (seven solo)...added a six-yard firstdown carry on a fourth-and-one fake punt in the second quarter.

2011 SEASON: Garnered Pro Bowl, Chargers Defensive Player of Year and First-Team All-Pro honors...tallied 84 tackles (66 solo), a career-high seven interceptions (tied for NFL's most) and 11 passes defensed...started all 16 games...vs. Kansas City (9/25): Intercepted a fourth-quarter QB Matt Cassel pass with 55 seconds remaining to clinch a 20-17 victory...added three tackles (two solo)...vs. Miami (10/2): Sealed a 26-16 victory with a fourth-quarter interception...added eight tackles (six solo) and one QB hit in the contest...at New York Jets (10/23): Secured a touchdown-saving interception (returned 25 yards) on the San Diego goal-line...finished with six tackles (five solo)...at Kansas City (10/31): Established a career-high two interceptions...added seven solo tackles on Monday Night Football...at Jacksonville (12/5): Set up a San Diego scoring drive with a second-quarter interception...tallied four tackles...vs. Buffalo (12/1): Intercepted QB Ryan Fitzpatrick, his career-best seventh interception of the season...tallied three stops (two solo).

2010 SEASON: Started all 16 games...earned Associated Press Second-Team All-Pro recognition after totaling 95 tackles (79 solo), 0.5 sack, two interceptions (one returned for a touchdown) and 10 passes defensed...at Houston (11/7): Deflected QB Matt Schaub's pass intended for WR Jacoby Jones in the end zone, finishing the game with eight stops (seven solo), one tackles for loss and two passes defensed...at Indianapolis (11/28): Returned a QB Peyton Manning interception 41 yards for a touchdown... added four solo stops...posted two passes defensed...at Cincinnati (12/26): Totaled a career-high 16 tackles (11 solo)... added one pass defensed...at Denver (1/2/11): Recorded six tackles (five solo)...added one interception.

2009 SEASON: Played in 13 regular season games and one postseason contest...led the Chargers' defensive backs with 82 tackles (68 solo)...added 1.5 sacks, two interceptions (one returned for a touchdown), seven passes defensed and a career-high seven tackles for loss...at Baltimore (9/20): Tallied a team-high and season-best 10 tackles (nine solo), including one tackles for loss...vs. Miami (9/27): Returned a QB Chad Henne interception 31 yards, marking his first pick-six...added seven tackles (six solo)...at Tennessee (12/25): Secured a third-quarter interception, to help clinch a No. 2 playoff seed and 42-17 victory... added four tackles (three solo)...finished with one interception, one tackle for loss and two passes defensed...Divisional Round vs. New York Jets (1/17/10): Recorded a team-high eight solo tackles...added 1.0 sack and one tackle for loss.

2008 SEASON: Established a career high and a team-leading 125 tackles (103 solo)...added 1.0 sack, one interception, five passes defensed and one fumble recovery (returned for a franchise-record 86 yards and a touchdown)...started all 16 games and two postseason contests...vs. New York Jets (9/22): Finished with seven tackles (five solo)...snared one interception...vs. Atlanta (11/30): Returned a fumble 86 yards (franchise record) for his first-career touchdown...added 10 tackles (seven solo)...vs. Denver (12/28): Tallied a season-high-tying 11 tackles (10 solo) and one pass defensed in the AFC West clinching 52-21 victory... Wild Card Round vs. Indianapolis (1/3/09): Posted seven tackles (six solo), including one tackle for loss...added a game-high three passes defensed...Divisional Round at Pittsburgh (1/11/09): Registered a game-high 11 stops (nine solo), including 1.0 sack and one tackle for loss.

2007 SEASON: Played in 15 regular season games and three postseason contests as a rookie...had 48 tackles (37 solo), 1.0 sack (-5 yards), one interception and six passes defensed... vs. Chicago (9/9): Recorded four solo tackles, 1.0 sack and two QB hits in his NFL debut...vs. Houston (10/28): Secured his first-career interception....added four tackles (three solo)... added one QB hit and one pass defensed...Divisional Round at Indianapolis (1/13/08): Intercepted a QB Peyton Manning pass in the endzone.

COLLEGE: Two-time Mountain West Conference Defensive Player of Year and First-Team All-MWC honoree (2005-06)... tabbed a First-Team (senior) and Second-Team (junior) All-America recipient...named to Utah's Football Leadership Committee (2004) and earned freshman All-America recognition (2003)...became the only MWC player to score a passing, rushing, interception return and fumble recovery touchdown in a season (2006) and career...competed in 48 games (45 starts) at Utah, totaling 277 tackles (165 solo), a conference-record 18 interceptions (three returned for touchdowns), a school-record nine forced fumbles, 22.5 tackles for loss and 10 sacks...posted

64 stops (40 solo), a MWC-record-tying seven interceptions (second in school history), one forced fumble, three fumble recoveries, 2.5 tackles for loss and 1.0 sack as a senior in 2006... named Walter Camp National Player of Week after registering three interceptions (two returned for touchdowns) and one rushing score vs. San Diego State...majored in special education at Utah.

PERSONAL: Weddle married his high school sweetheart, Chanel, in July 2005 and the couple has four children: Brooklyn, Silver, Gaige and Kamri...Chanel surprised Eric with the news that she was pregnant with Brooklyn on the day he was drafted...Chanel played soccer at Utah State...frequently plays basketball and golf and enjoys movie nights and bowling with his family...hit his first-ever hole-in-one in Jan. 2014 and has a single-digit handicap... distributed coats and warm weather gear to homeless men at the annual Helping Up Mission Coat Distribution in downtown Baltimore

in 2017...joined teammates in serving as celebrity shoppers at the Ravens' annual Holiday Helpers events at Target to shop for holiday gifts with Baltimore youth in need...helped promote PLAY 60, the NFL movement for an active generation, by participating in an assembly at Summit Park Elementary School...joined Ravens alumni and teammates during former Raven Lardarius Webb's annual turkey distribution event to serve a warm meal to families in need...prepped at Alta Loma (CA) HS, where he was a two-time Mt. Baldy League Offensive and Defensive MVP, three-time all-league honoree, two-time All-California Interscholastic Federation recipient and Mt. Baldy Rookie of the Year...recorded 129 tackles, five interceptions, four forced fumbles, five fumble recoveries, 587 rushing yards, 965 passing yards and 27 overall touchdowns as a senior in 2002...also lettered in basketball and baseball...Weddle, whose grandmother is a two-time breast cancer survivor, supports awareness for the disease.

ERIC WEDDLE NFL STATISTICS



					REC	GULAR	SEASC	N							
			Tackle	es				Inte	erceptio	ns			Fun	nbles	
Year	Team	G/S	Total	Solo	Asst.	Sacks	Yards	Int.	Yards	Long	TD	PD	FF	FR	Yards
2007	San Diego Chargers	15/0	48	37	11	1.0	5.0	1	0	0	0	6	0	0	0
2008	San Diego Chargers	16/16	125	103	22	1.0	3.0	1	3	3	0	5	0	1	86
2009	San Diego Chargers	13/13	82	68	14	1.5	9.5	2	44	31t	1	7	0	0	0
2010	San Diego Chargers	16/16	95	79	16	0.5	4.0	2	64	41t	1	10	0	0	0
2011	2011 San Diego Chargers 16/16 84 66 18 0.0 0.0 7 89 26 0 11													0	0
2012	2012 San Diego Chargers 16/16 97 83 14 1.0 0.0 3 52 23t 1 8													2	0
2013	San Diego Chargers	16/16	103	78	25	1.0	6.0	2	21	21	0	9	1	2	27
2014	San Diego Chargers	16/16	104	82	22	0.0	0.0	1	17	17	0	8	2	0	0
2015	San Diego Chargers	13/13	75	52	23	0.5	4.0	0	0	0	0	6	0	1	0
2016	Baltimore Ravens	16/16	89	48	41	1.0	5.0	4	92	53	0	13	1	0	0
2017	Baltimore Ravens	16/16	63	49	14	1.0	7.0	6	85	45t	1	8	2	1	0
2018	Baltimore Ravens	16/16	68	54	14	1.0	9.0	0	0	0	0	3	0	0	0
<u>2019</u>	Los Angeles Rams	13/13	90	57	33	0.0	0.0	0	0	0	0	4	0	0	0
Totals	3	199/184	1,128	859	269	9.5	52.5	29	467	53	4	98	8	7	113

					P	POSTSE	EASON								
	Tackles Interceptions Fumbles														
Year	Team	G/S	Total	Solo	Asst.	Sacks	Yards	Int.	Yards	Long	TD	PD	FF	FR	Yards
2007	San Diego Chargers	3/0	12	7	5	0.0	0.0	1	0	0	0	1	0	0	0
2008	San Diego Chargers	2/2	18	15	3	1.0	4.0	0	0	0	0	3	0	0	0
2009	San Diego Chargers	1/1	8	8	0	1.0	7.0	0	0	0	0	0	0	0	0
2013	San Diego Chargers	2/2	10	6	4	0.0	0.0	0	0	0	0	1	0	0	0
2018	Baltimore Ravens	1/1	7	7	0	0.0	0.0	0	0	0	0	0	0	0	0
Totals	•	9/6	55	43	12	2.0	11.0	1	0	0	0	5	0	0	0

Regular Season Single Game Highs:

Total Tackles – 16, at Cincinnati (12/26/10)

Sacks – 1.0, eight times, last at Cleveland (10/7/18)

Interceptions – 2, at Kansas City (10/31/11)

Passes Defensed - 3, vs. Denver (12/6/15)

Special Teams Tackles: (38): 2007 (6); 2008 (2); 2010 (1); 2011 (4); 2013 (12); 2014 (10); 2015 (3)

Additional Career Statistics: Returned a punt for 18 yards vs. Pit. (11/4/18); Has 2 fumble recoveries in 2012 (10/15/12 vs. Den. and 10/28/12 at Cle.)

ERIC WEDDLE GAME-BY-GAME



2019 Los	Ange	eles	Ran	าร											
Game	W/L	P/S	Т	S	Α	Sk	Yds	Int	Yds	Lg	TD	PD	FF	FR	Yds
at Car 9/8	W	1/1	6	2	4	0.0	0.0	0	0	Õ	0	0	0	0	0
NO 9/15	W	1/1	7	5	2	0.0	0.0	0	0	0	0	1	0	0	0
at Cle 9/22	W	1/1	6	3	3	0.0	0.0	0	0	0	0	0	0	0	0
TB 9/29	L	1/1	15	10	5	0.0	0.0	0	0	0	0	2	0	0	0
at Sea 10/3	L	1/1	7	4	3	0.0	0.0	0	0	0	0	0	0	0	0
SF 10/13	L	1/1	10	4	6	0.0	0.0	0	0	0	0	0	0	0	0
at Atl 10/20	W	1/1	2	1	1	0.0	0.0	0	0	0	0	0	0	0	0
Cin 10/27	W	1/1	6	6	0	0.0	0.0	0	0	0	0	0	0	0	0
at Pit 11/10	L	1/1	7	4	3	0.0	0.0	0	0	0	0	0	0	0	0
Chi 11/17	W	1/1	6	4	2	0.0	0.0	0	0	0	0	0	0	0	0
Bal 11/25	L	1/1	9	8	1	0.0	0.0	0	0	0	0	1	0	0	0
at Ari 12/1	W	1/1	1	0	1	0.0	0.0	0	0	0	0	0	0	0	0
Sea 12/8	W	1/1	8	6	2	0.0	0.0	0	0	0	0	0	0	0	0
at Dal 12/15	L	1/1	5	3	2	0.0	0.0	0	0	0	0	0	0	0	0
at SF 12/21															
<u>Ari 12/29</u>															
Totals	8-6	14/14	95	60	35	0.0	0.0	0	0	0	0	4	0	0	0

2017 Baltir	more	Rav	en:	s											
Game	W/L	P/S	Т	S	Α	Sk	Yds	Int	Yds	Lg	TD	PD	FF	FR	Yds
at Cin 9/10	W	1/1	2	1	1	0.0	0.0	0	0	0	0	0	0	0	0
Cle 9/17	W	1/1	4	4	0	0.0	0.0	1	2	2	0	1	0	0	0
at Jax 9/24	L	1/1	4	4	0	0.0	0.0	0	0	0	0	0	0	0	0
Pit 10/1	L	1/1	8	4	4	0.0	0.0	1	0	0	0	2	0	0	0
at Oak 10/8	W	1/1	7	4	3	0.0	0.0	0	0	0	0	1	0	0	0
Chi 10/15	L	1/1	5	5	0	0.0	0.0	0	0	0	0	0	1	0	0
at Min 10/22	L	1/1	3	2	1	0.0	0.0	0	0	0	0	0	0	0	0
Mia 10/26	W	1/1	3	3	0	0.0	0.0	0	0	0	0	0	0	0	0
at Ten 11/5	L	1/1	4	4	0	0.0	0.0	1	22	0	0	1	0	0	0
at GB 11/19	W	1/1	4	4	0	0.0	0.0	1	3	0	0	1	0	0	0
Hou 11/27	W	1/1	5	5	0	0.0	0.0	0	0	0	0	0	0	0	0
Det 12/3	W	1/1	3	2	1	1.0	7.0	1	45	45t	1	1	1	0	0
at Pit 12/10	L	1/1	6	3	3	0.0	0.0	0	0	0	0	0	0	0	0
at Cle 12/17	W	1/1	2	1	1	0.0	0.0	1	13	13	0	1	0	0	0
Ind 12/23	W	1/1	2	2	0	0.0	0.0	0	0	0	0	0	0	0	0
Cin 12/31	L	1/1	1	1	0	0.0	0.0	0	0	0	0	0	0	1	0
Totals	9-7	16/16	63	49	14	1.0	7.0	6	85	45t	1	8	2	1	0

2015 San I	Dieg	o Ch	arg	ers											
Game	W/Ľ	P/S	T	S	Α	Sk	Yds	Int	Yds	Lg	TD	PD	FF	FR	Yds
Det 9/13	W	1/1	7	7	0	0.0	0.0	0	0	0	0	2	0	0	0
at Cin 9/20	L	1/1	10	7	3	0.0	0.0	0	0	0	0	0	0	0	0
at Min 9/27	L	1/1	8	6	2	0.0	0.0	0	0	0	0	0	0	0	0
Cle 10/4	W	1/1	10	6	4	0.5	4.0	0	0	0	0	0	0	0	0
Pit 10/12	L	1/1	3	1	2	0.0	0.0	0	0	0	0	0	0	0	0
at GB 10/18	L	1/1	2	2	0	0.0	0.0	0	0	0	0	0	0	0	0
Oak 10/25	L					- II	nactiv	е							
at Bal 11/1	L					- II	nactiv	е							
Chi 11/9	L	1/1	13	9	4	0.0	0.0	0	0	0	0	0	0	1	0
KC 11/22	L	1/1	4	1	3	0.0	0.0	0	0	0	0	0	0	0	0
at Jax 11/29	W	1/1	4	4	0	0.0	0.0	0	0	0	0	0	0	0	0
Den 12/6	L	1/1	6	4	2	0.0	0.0	0	0	0	0	3	0	0	0
at KC 12/13	L	1/1	3	3	0	0.0	0.0	0	0	0	0	0	0	0	0
Mia 12/20	W	1/1	2	1	1	0.0	0.0	0	0	0	0	1	0	0	0
at Oak 12/24		1/1	3	1	2	0.0	0.0	0	0	0	0	0	0	0	0
at Den 1/3/10	6 L					li	<u>nactiv</u>	е							
Totals	4-12	13/13	75	52	23	0.5	4.0	0	0	0	0	6	0	1	0

2013 San E)ieg	o Ch	arge	ers											
		P/S	Т	S	Α	Sk	Yds	Int	Yds	Lg	TD	PD	FF	FR	Yds
Hou 9/9	L	1/1	9	7	2	0.0	0.0	0	0	0	0	1	0	0	0
at Phi 9/15	W	1/1	3	3	0	0.0	0.0	0	0	0	0	1	0	0	0
at Ten 9/22	L	1/1	9	6	3	0.0	0.0	0	0	0	0	1	0	0	0
Dal 9/29	W	1/1	6	4	2	0.0	0.0	0	0	0	0	1	0	0	0
at Oak 10/6	L	1/1	5	3	2	0.0	0.0	0	0	0	0	0	0	0	0
Ind 10/14	W	1/1	5	4	1	0.0	0.0	0	0	0	0	1	0	0	0
at Jax 10/20	W	1/1	5	5	0	0.0	0.0	0	0	0	0	0	0	0	0
at Was 11/3	L	1/1	14	8	6	0.0	0.0	0	0	0	0	0	0	0	0
Den 11/10	L	1/1	7	4	3	0.0	0.0	0	0	0	0	0	0	0	0
at Mia 11/17	L	1/1	7	7	0	1.0	6.0	0	0	0	0	1	0	0	0
at KC 11/24	W	1/1	5	5	0	0.0	0.0	0	0	0	0	0	1	1	0
Cin 12/1	L	1/1	6	5	1	0.0	0.0	1	21	21	0	1	0	1	27
NYG 12/8	W	1/1	4	4	0	0.0	0.0	0	0	0	0	0	0	0	0
at Den 12/12	W	1/1	2	2	0	0.0	0.0	0	0	0	0	1	0	0	0
Oak 12/22	W	1/1	4	2	2	0.0	0.0	1	0	0	0	1	0	0	0
KC 12/29	W	1/1	12	9	3	0.0	0.0	0	0	0	0	0	0	0	0
Totals	9-7	16/16	103	78	25	1.0	6.0	2	21	21	0	9	1	2	27

2013 Posts	seas	on													
Game	W/L	P/S	Т	S	Α	Sk	Yds	Int	Yds	Lg	TD	PD	FF	FR	Yds
at Cin 1/5/14	* W	1/1	5	3	2	0.0	0.0	0	0	Õ	0	1	0	0	0
at Den 1/12/14	1 ^ L	1/1	5	3	2	0.0	0.0	0	0	0	0	0	0	0	0
Totals	1-1	2/2	10	6	4	0.0	0.0	0	0	0	0	1	0	0	0
* Denotes Al		ildcar	d R	haur	^ d	anota	ΔFC	Divio	lenois	⊋∩i in	Н				

2018 Baltiı	more	Rav	/en:	s											
Game	W/L	P/S	Т	s	Α	Sk	Yds	Int	Yds	Lg	TD	PD	FF	FR	Yds
Buf 9/9	W	1/1	Ö	õ	0	0.0	0.0	0	0	0	0	.0	0	0	0
at Cin 9/13	ĭ	1/1	7	6	1	0.0	0.0	ñ	0	Õ	Õ	1	Õ	ő	ő
Den 9/23	w	1/1	5	4	i	0.0	0.0	0	0	0	Ö	Ó	Ö	Ô	0
at Pit 9/30	W	1/1	4	4	ó	0.0	0.0	n	0	Ö	Ö	ő	0	ő	0
at Cle 10/7	L	1/1	8	7	1	1.0	9.0	0	0	0	0	0	0	0	0
at Ten 10/14	W	1/1	4		2			0	•	-	0	0	0	-	0
NO 10/21	٧v	1/1	7	2 5	2	0.0	0.0	0	0	0		0	0	0	•
	Ŀ		•		1			0		0	0			•	0
at Car 10/28	Ŀ	1/1	6	5		0.0	0.0	0	0		0	0	0	0	0
Pit 11/4	L	1/1	7	6	1	0.0	0.0	0	0	0	0	0	0	0	0
Cin 11/18	W	1/1	1	1	0	0.0	0.0	0	0	0	0	0	0	0	0
Oak 11/25	W	1/1	3	3	0	0.0	0.0	0	0	0	0	0	0	0	0
at Atl 12/2	W	1/1	2	2	0	0.0	0.0	0	0	0	0	1	0	0	0
at KC 12/9	L	1/1	6	5	1	0.0	0.0	0	0	0	0	1	0	0	0
TB 12/16	W	1/1	5	2	3	0.0	0.0	0	0	0	0	0	0	0	0
at LAC 12/22	W	1/1	2	2	0	0.0	0.0	0	0	0	0	0	0	0	0
Cle 12/30	W	1/1	1_	0	1_	0.0	0.0	0	0	0	0	0	0	0	0
Totals	10-6	16/16	68	54	14	1.0	9.0	0	0	0	0	3	0	0	0
2018 Posts	seas	on													
Game		P/S	Т	S	Α	Sk	Yds	Int	Yds	La	TD	PD	FF	FR	Yds
LAC 1/6/19 *	' Ľ	1/1	7	7	0	0.0	0.0	0	0	0	0	0	0	0	0
Totals	0-1	1/1	7	7	Õ	0.0	0.0	Ō	Ö	Ō	Ō	Ö	Ō	Ō	ō
* Denotes AF0	C Wild	l Card	Rou	ınd											

2016 Baltir	nore	e Rav	/en	s											
Game	W/L	P/S	Т	S	Α	Sk	Yds	Int	Yds	Lg	TD	PD	FF	FR	Yds
Buf 9/11	W	1/1	4	3	1	0.0	0.0	0	0	Õ	0	1	0	0	0
at Cle 9/18	W	1/1	6	5	1	0.0	0.0	1	0	0	0	1	0	0	0
at Jax 9/25	W	1/1	4	4	0	0.0	0.0	0	0	0	0	2	0	0	0
Oak 10/2	L	1/1	1	0	1	0.0	0.0	0	0	0	0	1	0	0	0
Was 10/9	L	1/1	5	1	4	0.0	0.0	0	0	0	0	0	0	0	0
at NYG 10/16	L	1/1	7	4	3	0.0	0.0	0	0	0	0	0	1	0	0
at NYJ 10/23	L	1/1	10	3	7	0.0	0.0	0	0	0	0	0	0	0	0
Pit 11/6	W	1/1	4	2	2	0.0	0.0	0	0	0	0	1	0	0	0
Cle 11/10	W	1/1	4	4	0	0.0	0.0	1	25	25	0	1	0	0	0
at Dal 11/20	L	1/1	6	4	2	0.0	0.0	0	0	0	0	0	0	0	0
Cin 11/27	W	1/1	7	5	2	0.0	0.0	0	0	0	0	1	0	0	0
Mia 12/4	W	1/1	3	2	1	0.0	0.0	1	53	53	0	2	0	0	0
at NE 12/12	L	1/1	11	6	5	1.0	5.0	1	14	14	0	1	0	0	0
Phi 12/18	W	1/1	9	3	6	0.0	0.0	0	0	0	0	0	0	0	0
at Pit 12/25	L	1/1	4	2	2	0.0	0.0	0	0	0	0	1	0	0	0
at Cin 1/1/17	L	1/1	4	0	4	0.0	0.0	0	0	0	0	1	0	0	0
Totals	8-8	16/16	89	48	41	1.0	5.0	4	91	53	0	13	1	0	0

2014 San	Dieg	o Ch	arg	ers											
Game	W/L	P/S	T	S	Α	Sk	Yds	Int	Yds	Lg	TD	PD	FF	FR	Yds
at Ari 9/8	L	1/1	4	3	1	0.0	0.0	0	0	0	0	2	0	0	0
Sea 9/14	W	1/1	4	3	1	0.0	0.0	0	0	0	0	0	0	0	0
at Buf 9/21	W	1/1	10	9	1	0.0	0.0	0	0	0	0	1	0	0	0
Jax 9/28	W	1/1	4	3	1	0.0	0.0	1	17	17	0	1	0	0	0
NYJ 10/5	W	1/1	4	4	0	0.0	0.0	0	0	0	0	1	0	0	0
at Oak 10/12	W	1/1	7	3	4	0.0	0.0	0	0	0	0	1	0	0	0
KC 10/19	L	1/1	10	8	2	0.0	0.0	0	0	0	0	0	0	0	0
at Den 10/23	L	1/1	11	9	2	0.0	0.0	0	0	0	0	0	1	0	0
at Mia 11/2	L	1/1	5	5	0	0.0	0.0	0	0	0	0	0	0	0	0
Oak 11/16	W	1/1	4	3	1	0.0	0.0	0	0	0	0	1	0	0	0
StL 11/23	W	1/1	9	6	3	0.0	0.0	0	0	0	0	1	0	0	0
at Bal 11/30	W	1/1	4	2	2	0.0	0.0	0	0	0	0	0	0	0	0
NE 12/7	L	1/1	6	5	1	0.0	0.0	0	0	0	0	0	0	0	0
Den 12/14	L	1/1	8	7	1	0.0	0.0	0	0	0	0	0	0	0	0
at SF 12/20	W	1/1	9	7	2	0.0	0.0	0	0	0	0	0	1	0	0
at KC 12/28	L	1/1	5	5	0	0.0	0.0	0	0	0	0	0	0	0	0
Totals	9-7	16/16	104	82	22	0.0	0.0	1	17	17	0	8	2	0	0

2012 San	Dieg	o Ch	arg	ers											
Game	W/L	P/S	T	S	Α	Sk	Yds	Int	Yds	Lg	TD	PD	FF	FR	Yds
at Oak 9/10	W	1/1	7	7	0	0.0	0.0	0	0	0	0	0	0	0	0
Ten 9/16	W	1/1	3	3	0	0.0	0.0	1	8	8	0	1	0	0	0
Atl 9/23	L	1/1	5	3	2	0.0	0.0	0	0	0	0	0	0	0	0
at KC 9/30	W	1/1	5	3	2	0.0	0.0	1	21	21	0	1	0	0	0
at NO 10/7	L	1/1	7	6	1	1.0	0.0	0	0	0	0	0	1	0	0
Den 10/15	L	1/1	6	5	1	0.0	0.0	0	0	0	0	1	0	1	0
at Cle 10/28	L	1/1	6	5	1	0.0	0.0	0	0	0	0	1	1	1	0
KC 11/1	W	1/1	7	7	0	0.0	0.0	0	0	0	0	0	0	0	0
at TB 11/11	L	1/1	5	5	0	0.0	0.0	0	0	0	0	0	0	0	0
at Den 11/18	L	1/1	6	5	1	0.0	0.0	1	23t	23t	1	1	0	0	0
Bal 11/25	L	1/1	7	6	1	0.0	0.0	0	0	0	0	1	0	0	0
Cin 12/2	L	1/1	3	3	0	0.0	0.0	0	0	0	0	0	0	0	0
at Pit 12/9	W	1/1	5	4	1	0.0	0.0	0	0	0	0	2	0	0	0
Car 12/16	L	1/1	10	7	3	0.0	0.0	0	0	0	0	0	0	0	0
at NYJ 12/23	W	1/1	7	7	0	0.0	0.0	0	0	0	0	0	0	0	0
Oak 12/30	W	1/1	8	7	1_	0.0	0.0	0	0	0	0	0	0	0	0
Totals	7-9	16/16	97	83	14	1.0	0.0	3	52	23t	1	8	2	2	0

ERIC WEDDLE GAME-BY-GAME CONT.



Game Min 9/11 at NE 9/18 KC 9/25 Mia 10/2 at Den 10/9 at NYJ 10/23 at KC 10/31 GB 11/6 Oak 11/10 at Chi 11/20 Den 11/27 at Jax 12/18 at Det 12/11 Bal 12/18 at Det 12/24 Totals	W/L W L W W L L L L L L W W L	o Ch P/S 1/1 1/1 1/1 1/1 1/1 1/1 1/1 1/1 1/1 1	T 41138267294643465	ers 3 8 2 6 2 5 7 1 7 4 4 4 4 2 4 3 4 66	A 1 3 1 2 0 1 0 1 2 0 2 0 1 1 0 3 1 18	Sk 0.0 0.0 0.0 0.0 0.0 0.0 0.0 0.0 0.0 0.	Yds 0.0 0.0 0.0 0.0 0.0 0.0 0.0 0.0 0.0 0.	Int 0 0 1 1 1 0 0 0 0 0 0 7	Yds 0 0 0 20 0 25 18 0 0 0 26 0 0 89	Lg 0 0 0 20 0 25 11 0 0 0 0 26 0 0 0 26	TD 0 0 0 0 0 0 0 0 0 0 0 0 0 0 0 0 0 0 0	PD 0 0 1 1 1 1 2 0 0 0 1 1 1 1 2 0 0 1 1 1 1	FF 0 0 0 0 0 0 0 0 0 0 0 0 0 0 0 0 0 0	FR 0 0 0 0 0 0 0 0 0 0 0 0 0 0 0 0 0 0 0	Yds 0 0 0 0 0 0 0 0 0 0 0 0 0 0 0 0 0 0 0
2009 San I Game at Oak 9/14 Bal 9/20 Mia 9/27 at Pit 10/4 Den 10/19 at KC 10/25 Oak 11/1 at NYG 11/8 Phi 11/15 at Den 11/22 KC 11/29 at Cle 12/6 at Dal 12/13	W/L W L L W W W		10 7 7 5 3 8 9 6 7 2	ers 5 5 9 6 5 5 3 5 8 5 5 2	A 1 1 2 0 0 3 1 1 2 0		Yds 0.0 0.0 0.0 0.0 0.0 0.0 0.0 0.0 3.5 0.0 nactiv	0 0 1 0 0 0 0 0 0	Yds 0 0 31t 0 0 0 0 0	Lg 0 0 31t 0 0 0 0	TD 0 0 1 0 0 0 0 0 0 0 0 0	PD 1 0 1 0 0 1 1 0 0 0	FF 0 0 0 0 0 0 0 0 0 0 0 0 0	FR 0 0 0 0 0 0 0 0 0 0 0 0 0 0 0 0 0 0 0	Yds 0 0 0 0 0 0 0 0 0 0 0 0 0 0 0 0 0 0 0
Cin 12/13 Cin 12/20 at Ten 12/25 Was 1/3/10 Totals	W W W	1/1 1/1 3 13/13	8 4 8 82	7 3 68	1 1	0.0	0.0 0.0 nactiv	0 1	0 13 44	0 13 31t	0 0	0 2 7	0	0	0 0 0
2009 Posts Game NYJ 1/17/10 Totals * Denotes AF	W/L * L 0-1	1/1 1/1	T 8 8 Rou	S 8 8 nd	A 0	Sk 1.0 1.0		Int 0	Yds 0 0	Lg 0	TD 0	PD 0	FF 0	FR 0 0	Yds 0 0
													٠		
2007 San E Game Chi 9/9 at NE 9/16 at GB 9/23 KC 9/30 at Den 10/7 Oak 10/14 Hou 10/28 at Min 11/4 Ind 11/11 at Jax 11/18 Bal 11/25 at KC 12/2 at Ten 12/9 Det 12/16 Den 12/24 at Oak 12/30	W /S L L L S S S L S L S S S S S S S S S S	o Ch P/S 1/1 1/1 1/1 1/1 1/1 1/1 1/1 1/1 1/1 1	arg T 452235414 244116	ers 5 4 3 1 2 1 5 3 1 3 2 3 3 1 0 5	A 0 2 1 0 2 0 1 0 1 0 1 1 0 1 1	0.0	Yds 5.0 0.0 0.0 0.0 0.0 0.0 0.0 0.0 0.0 0.0	0 0 0 0 0 0 1	Yds 0 0 0 0 0 0 0 0 0 0 0 0 0 0 0 0 0 0 0	Lg 0 0 0 0 0 0 0 0 0 0 0 0 0 0 0 0 0 0 0	TD 0 0 0 0 0 0 0 0 0 0 0 0 0 0 0 0 0 0 0	PD 0 0 0 0 1 0 1 1 0 0 1 1 0 0 1 1 0 0 0 1 1 0 0 0 1 1 0 0 0 1 1 0 0 0 1 1 0 0 0 0 1 1 0		FR 0 0 0 0 0 0 0 0 0 0 0 0 0 0 0 0 0 0 0	Yds 0 0 0 0 0 0 0 0 0 0 0 0 0 0 0 0 0 0 0

2010 San	Dieg	o Ch	arg	ers											
Game	W/L	P/S	Т	S	Α	Sk	Yds	Int	Yds	Lg	TD	PD	FF	FR	Yds
at KC 9/13	L	1/1	1	1	0	0.0	0.0	0	0	0	0	1	0	0	0
Jax 9/19	W	1/1	5	3	2	0.5	4.0	0	0	0	0	0	0	0	0
at Sea 9/26	L	1/1	6	6	0	0.0	0.0	0	0	0	0	0	0	0	0
Ari 10/3	W	1/1	1	1	0	0.0	0.0	0	0	0	0	0	0	0	0
at Oak 10/10	L	1/1	3	2	1	0.0	0.0	0	0	0	0	0	0	0	0
at StL 10/17	L	1/1	12	11	1	0.0	0.0	0	0	0	0	1	0	0	0
NE 10/24	L	1/1	5	3	2	0.0	0.0	0	0	0	0	0	0	0	0
Ten 10/31	W	1/1	11	10	1	0.0	0.0	0	0	0	0	1	0	0	0
at Hou 11/7	W	1/1	8	7	1	0.0	0.0	0	0	0	0	2	0	0	0
Den 11/22	W	1/1	3	2	1	0.0	0.0	0	0	0	0	1	0	0	0
at Ind 11/28	W	1/1	4	4	0	0.0	0.0	1	41t	41t	1	2	0	0	0
Oak 12/5	L	1/1	6	5	1	0.0	0.0	0	0	0	0	0	0	0	0
KC 12/12	W	1/1	3	3	0	0.0	0.0	0	0	0	0	0	0	0	0
SF 12/16	W	1/1	5	5	0	0.0	0.0	0	0	0	0	0	0	0	0
at Cin 12/26	L	1/1	16	11	5	0.0	0.0	0	0	0	0	1	0	0	0
at Den 1/2/11	W	1/1	6	5	1_	0.0	0.0	1_	23	23	0	1	0	0	0
Totals	9-7	16/16	95	79	16	0.5	4.0	2	64	41t	1	10	0	0	0

2008 San	Dieg	o Ch	arg	ers											
Game	W/L	P/S	Т	S	Α	Sk	Yds	Int	Yds	Lg	TD	PD	FF	FR	Yds
Car 9/7	L	1/1	11	7	4	0.0	0.0	0	0	0	0	1	0	0	0
at Den 9/14	L	1/1	4	3	1	0.0	0.0	0	0	0	0	0	0	0	0
NYJ 9/22	W	1/1	7	5	2	0.0	0.0	1	3	3	0	1	0	0	0
at Oak 9/28	W	1/1	7	7	0	0.0	0.0	0	0	0	0	0	0	0	0
at Mia 10/5	L	1/1	10	8	2	0.0	0.0	0	0	0	0	0	0	0	0
NE 10/12	W	1/1	10	10	0	0.0	0.0	0	0	0	0	0	1	0	0
at Buf 10/19	L	1/1	9	7	2	0.0	0.0	0	0	0	0	1	0	0	0
at NO 10/26	L	1/1	4	4	0	0.0	0.0	0	0	0	0	0	0	0	0
KC 11/9	W	1/1	4	4	0	1.0	3.0	0	0	0	0	0	0	0	0
at Pit 11/16	L	1/1	11	7	4	0.0	0.0	0	0	0	0	0	0	0	0
Ind 11/23	L	1/1	10	8	2	0.0	0.0	0	0	0	0	0	0	0	0
Atl 11/30	L	1/1	10	7	3	0.0	0.0	0	0	0	0	0	0	1	86
Oak 12/4	W	1/1	3	3	0	0.0	0.0	0	0	0	0	0	0	0	0
at KC 12/14	W	1/1	5	5	0	0.0	0.0	0	0	0	0	0	0	0	0
at TB 12/21	W	1/1	9	8	1	0.0	0.0	0	0	0	0	1	0	0	0
at Den 12/28	W	1/1	11	10	1_	0.0	0.0	0	0	0	0	1_	0	0	0
Totals	8-8	16/16	125	103	22	1.0	3.0	1	3	3	0	5	0	1	86

2008 Postseason



TRANSACTIONS: Signed with Rams as a free agent (3/9/17)... signed contract extension with Bengals (9/23/15)...signed contract extension with Bengals (8/31/11)...signed contract extension with Bengals (7/27/08)...signed with Bengals (7/29/06)...selected by Cincinnati in the second round of 2006 NFL Draft (55th overall)... and named to the PFWA All-NFL Team in 2017.

PRO: 14th-year pro has competed in 213 regular season games with 209 starts and started all 10 postseason contests...four-time NFL Pro Bowler (2013, 2016, 2017, 2018)...named to the Associated Press All-Pro team in 2015...recorded three seasons with allowing only 1.0 sack or less (2007, 2014, 2016)...registered nine seasons (2006-2007, 2009, 2011-2015, 2018) in which his pass blocking has produced a 1,000 yard receiver...registered six seasons in which he blocked for three different 1,000-yard rushers (R.Johnson: 2006, C.Benson: 2009-2011, B.Green-Ellis: 2012, T. Gurley: 2017-18)...one of 12 players that has recorded wins against all NFL teams with a Week 8 win over Cincinnati Bengals...named the Rams 2018 Walter Payton Man of the Year for his commitment to contributing off the field.

2019 SEASON: Entering his third season with the Rams as a captain...at Dallas (12/15): Appeared in all 77 offensive snaps... helped paved the way for QB Jared Goff throw for 284 yards... vs. Seattle (12/8): Allowed QB Jared Goff to throw for 293 yards without absorbing a sack for the fifth time this season...at Arizona (12/1): Started at left tackle and played 76 offensive snaps... contributed to an offensive line that helped protect QB Jared Goff to throw for over 400 yards...vs. Baltimore (11/25): Appeared in all 48 snaps on offense...vs. Chicago (11/17): Started at left tackle and played 55 offensive snaps...contributed to an offensive line that helped RB Todd Gurley II rush for 97 yards...prevented QB Jared Goff from absorbing any sacks...at Pittsburgh (11/10): Started at left tackle and played 77 offensive snaps...contributed to an offensive line that helped RB Todd Gurley II average over 6.0 yards per rush...vs. Cincinnati (10/27): Started at left tackle and played 57 offensive snaps...became one-of-12 players in NFL history to start and win against all 32 NFL teams... contributed to an offensive line that helped gain 470 total offensive yards without surrendering a sack...at Atlanta (10/20): Started at left tackle and played 72 offensive snaps...contributed to an offensive line that helped gain 381 total offensive yards without surrendering a sack...San Francisco (10/13): Appeared in all 53 snaps on offense...at Seattle (10/3): Started his 200th career game...helped provide time for QB Jared Goff to throw for 395 with no sacks allowed...vs. Tampa Bay (9/29): Appeared in every offensive snap...helped protect QB Jared Goff to throw for over 500 yards...at Cleveland (9/22): Appeared in all 66 offensive plays...helped protect QB Jared Goff to throw for 269 yards... vs. New Orleans (9/15): Started at left tackle and played all 70 offensive snaps...contributed to an offensive line that helped gain 380 total offensive yards...at Carolina (9/8): Played all 77 offesnive snaps...protected QB Jared Goff to complete 23 passes for 186 yards.

2018 SEASON: Played in all 16 games...was part of an offensive line that was named the Built Ford Tough Offensive Line of the Year...helped protect QB Jared Goff to throw for 4,688 yards and 32 touchdowns...at **Oakland (9/10):** Played all 63 offensive snaps...helped open up rushing lanes for RB Todd Gurley II to



rush for 108 yards...vs. Arizona (9/16): Played in all 72 offensive snaps...protected QB Jared Goff to complete 24 passes for 354 yards...vs. Chargers (9/23): Appeared in 74 offensive snaps... helped the offense gain over 500 total yards...vs. Minnesota (9/27): Started at left tackle for all 55 offensive snaps...contributed to an offensive line that helped gain 556 total offensive yards... at Seattle (10/7): Played in all 66 offensive snaps...helped protect QB Jared Goff to throw for 321 yards...at Denver (10/14): Helped the offense gain 444 total yards...at San Francisco (10/21): Helped RB Todd Gurley II total three touchdowns and reach his 10th-consecutive game with a touchdown...vs. Green Bay (10/28): Appeared in all 78 offensive plays...guided the offense to gain 416 total yards...at New Orleans (11/4): Provided enough time for QB Jared Goff to throw for 391 yards... vs. Seattle (11/11): Appeared in all 65 offensive plays...helped guide the offense to gain 456 total yards and four touchdowns... vs. Kansas City (11/19): Appeared in all 80 offensive plays... helped protect QB Jared Goff to throw for over 400 yards...at Detroit (12/2): Appeared in all 69 offensive plays...protected RB Todd Gurley II to rush for two touchdowns...at Arizona (12/23): Appeared in 60 offensive plays...helped protect QB Jared Goff to rush for one touchdown...vs. San Francisco (12/30): Appeared in 26 offensive plays before exiting the game due to an injury in the second quarter...Divisional Round vs. Dallas (1/12/19): Appeared in all 79 offensive plays...helped pave the way for the Rams to rush for 273 yards, a postseason franchise record... Championship Round at New Orleans (1/20/19): Appeared in all 69 offensive plays...protected QB Jared Goff to complete 25 passes...Super Bowl LIII (2/3/19): Appeared in all 65 offensive

2017 SEASON: Key part of the offensive line that helped the offense post 51 touchdowns...all five offensive linemen started 16 games, including the postseason...named Pro Bowl alternate...at San Francisco (9/21): Played all 67 offensive snaps, and paved the way for RB Todd Gurley who scored three total touchdowns... at Dallas (10/1): Played all 69 offensive snaps...helped give QB Jared Goff time in the pocket to throw for 255 yards and two touchdowns...at New York Giants (11/5): Goff had zero hits or sacks and threw for 311 yards and four touchdowns...at Seattle (12/17): Was a part of an offensive line unit that allowed RB Todd Gurley II to amass 180 yards from scrimmage and four touchdowns...at Tennessee (12/24): Helped pave the way for RB Todd Gurley who tallied 118 yards rushing and 158 receiving yards...Wild Card vs. Atlanta (1/6/18): Started at left tackle... helped pave the way for RB Todd Gurley II who notched 101 yards rushing on 14 carries.

2016 SEASON: Started all 16 regular season games at left tackle... earned a Pro Bowl nod for the second-consecutive season, third

time in his career...at New York Jets (9/11): Contributed to an offensive line unit that helped QB Andy Dalton throw for 366 yards...at Pittsburgh (9/18): Blocked the blindside of QB Andy Dalton to produce 366 yards through the air...vs. Denver (9/25): Blocked for a rushing attack that totaled 143 net yards...vs. Miami (9/29): Helped the offense control possession for 38:02.

2015 SEASON: Started at left tackle in all 16 regular season games, including one playoff start in an AFC Wild Card match-up versus Pittsburgh...received Pro Bowl honors for the second time in his career...named to the All-Pro team by the Associated Press...vs. San Diego (9/20): Recorded second-straight game without allowing a sack...paved the way for an offensive unit to produced a 175-yard rushing output...vs. Kansas City (10/4): Contributed to an offensive line that allowed no sacks...helped guide Bengals to their first game in franchise history with more than 300 net passing yards (321) and four rushing touchdowns... vs. Seattle (10/11): Helped lead the rally from a 24-7 fourth-quarter deficit as Bengals became first team since Week 15 of the 2010 season to win after trailing by 17 or more in the final period.

2014 SEASON: Started 16 games at left tackle, including an AFC Wild Card playoff contest at Indianapolis...named first-team All-Pro by Peter King's Monday Morning QB and second-team All-Pro by The Associated Press...part of the protection that allowed no sacks in the first three games of the season, for first time in franchise history...helped lead a pass protection unit that helped the Bengals rank third in NFL in fewest sacks allowed (23) and least sack yardage allowed (130)...supported a rushing attack that ranked sixth in the league with 134.2 yards per game... vs. Baltimore (10/26): Helped power the way for three 1-yard touchdown runs in goal line situations, including the game-winning touchdown by QB Andy Dalton on fourth-and-1 play late in fourth quarter...at Cleveland (12/14): Contributed to an offense that powered 244 rushing yards, the highest rushing yardage total for the Bengals since Nov. 28, 2004 vs. Cleveland (253 yards)...vs. Denver (12/22): Paved the way for the offense to produce 207 rushing yards in a playoff-clinching win.

2013 SEASON: Started all 14 regular season games he appeared in, starting at left tackle and left guard positions, including the Wild Card playoff match-up against San Diego...vs. New York Jets (10/27): Contributed to pass protection that allowed only one sack, as QB Andy Dalton threw a career-best five touchdown passes...vs. San Diego (1/5/14): Aided a 439-yard offensive output in the AFC Wild Card playoffs.

2012 SEASON: Selected to the Pro Bowl for the first time in his career...helped RB BenJarvus Green-Ellis post an NFL-leading 14 conversions on third-and-1 rushing plays, with only one failure to convert...part of the run-blocking effort for Green-Ellis to gain at least 100 yards four times in a five-game stretch, only second

Whitworth's Career Games/Starts:

Year	Teams	GP/GS
2019	Los Angeles Rams	14/14
2018	Los Angeles Rams	16/16
	Postseason	3/3
2017	Los Angeles Rams	15/15
	Postseason	1/1
2016	Cincinnati Bengals	16/16
2015	Cincinnati Bengals	16/16
	Postseason	1/1
2014	Cincinnati Bengals	16/16
	Postseason	1/1
2013	Cincinnati Bengals	14/14

instance of a Bengals back getting four 100-yarders in five games.

2011 SEASON: Started at left tackle in every regular season game, and the AFC Wild Card playoff contest at Houston.

2010 SEASON: Started all 16 games at the left tackle position... helped Cincinnati's offense rank second in the AFC and sixth in the NFL in fewest sacks allowed per passing attempt (one every 22.07 passing attempts).

2009 SEASON: Voted by teammates as a team captain...guided team to a single-season record of eight games with a 100-yard rusher, including an individual club mark of six by RB Cedric Benson...at Baltimore (10/11): Assisted RB Cedric Benson (27-for-120) to become first player in 40 games to rush for 100 yards against Baltimore...vs. Chicago (10/25): Paved the way for RB Cedric Benson's career-high 189 rushing yard output, while also aiding a sack-free performance up front...vs. New York Jets (1/9/10): Guided RB Cedric Benson to a Bengals postseason-record 169 rushing yards in an AFC Wild Card playoff game.

2008 SEASON: Started the first 10 games at left guard, but suffered a season-ending ankle injury in Week 11 vs. Philadelphia.

2007 SEASON: Started all 16 games of the regular season at both left tackle and left guard...played on 1,041-of-1,047 offensive team snaps (99.4 percent) as Bengals set club record for fewest sacks allowed (17).

2006 SEASON: Veterans' injuries opened the door for the rookie to make 12 starts among his 16 games played...made 10-of-12 starts at left tackle...**vs. Cleveland (9/17):** Earned first professional start in his second career game, opening at left guard.

COLLEGE: A pillar of the LSU offensive line from 2002-05, Whitworth never missed a game or a practice due to injury... closed career with the second-most starts (52) in NCAA Division I...played primarily left tackle and was credited with no sacks allowed as a senior, and only one as a junior...earned All-SEC First-Team honors as both a junior and senior, including a consensus nod as a senior...started every game as a sophomore in 2003 as LSU won the BCS national championship with a 13-1 mark...spent five years at LSU, including 2001 redshirt.

PERSONAL: Hometown is West Monroe, La...led West Monroe High School to three Class 5A state football titles, as a freshman, sophomore and senior...graduated from LSU in December 2005 with degree in general studies...former junior tennis champion in Louisiana, and is also an excellent golfer...a Bengals leader in community service, working through his BigWhit 77 Foundation... hosts a fund-raising golf tournament in Louisiana, and enjoys serving as a motivational speaker to youth groups, and is known for having personally reached out to families in need... married to his wife Melissa, with four children (twins Sarah and Drew, Michael, and Katherine).

	Postseason	1/1
2012	Cincinnati Bengals	16/16
	Postseason	1/1
2011	Cincinnati Bengals	16/16
	Postseason	1/1
2010	Cincinnati Bengals	16/16
2009	Cincinnati Bengals	16/16
	Postseason	1/1
2008	Cincinnati Bengals	10/10
2007	Cincinnati Bengals	16/16
<u>2006</u>	Cincinnati Bengals	16/12
Totals		213/209
	Postseason	10/10



TRANSACTIONS: Acquired via waivers by the Los Angeles Rams (10/8/18)...released by the Baltimore Ravens (10/6/18)...signed with the Ravens as a rookie free agent (5/4/18).

PRO: Made Rams debut (12/30/18)...was with the Baltimore Ravens through Weeks 1-5 of 2018...appeared in three games between Weeks 2-4 for Baltimore.

2019 SEASON: In his second season with the Rams...at Dallas (12/15): Tallied a career-high five tackles (four solo)...recorded one tackle for a loss...vs. Seattle (12/8): Appeared in three snaps on defense (four percent) and 16 special teams plays (64 percent)... at Arizona (12/1): Declared inactive...vs. Baltimore (11/25): Declared inactive...vs. Chicago (11/17): Declared inactive... at Pittsburgh (11/10): Appeared in 12 snaps on special teams (33 percent)...vs. Cincinnati (10/27): Appeared in 24 snaps on defense (29 percent) and 14 special teams plays (58 percent)... at Atlanta (10/20): Earned first-career start at cornerback... recovered a fumble on a punt return in the Falcons' endzone for a touchdown, his first career score...added two special teams tackles...vs. San Francisco (10/13): Appeared in 23 snaps on special teams (88 percent)...at Seattle (10/3): Appeared in 23 snaps on special teams (74 percent)...vs. Tampa Bay (9/29): Played 24 snaps (63 percent) on special teams...at Cleveland (9/22): Played 14 snaps (58 percent) on special teams...recorded one special teams tackle...vs. New Orleans (9/15): Declared inactive...at Carolina (9/8): Played 22 snaps (63 percent) on

special teams in Week 1 win over Carolina...did not record any stats.

2018 SEASON: Played in three games (Weeks 2-4) with the Ravens...did not record any statistics...made Rams debut in the final game of the regular season...vs. San Francisco (12/30): Made first appearance as a Ram...played in four defensive plays and 16 special teams plays.

COLLEGE: Played two seasons at UAB...saw action in 25 games with 18 starts...totaled 75 tackles with 26 passes defensed and six interceptions...as a senior, named First-Team All-America by Pro Football Focus...earned First-Team All-Conference USA in 2017... in 2017, recorded 50 tackles (38 solo) and five interceptions returned for 80 yards...led the C-USA in passes defensed with 20 and was ranked fifth in the NCAA among the Football Bowl Subdivision...had a 41-yard pick-six at Southern Mississippi... recorded first fumble recovery at North Texas...had career-highs against Coastal Carolina in tackles (eight) and tackles for loss (three)...in 2016, the football program at UAB was reinstated, but no games were played...the football program was disbanded prior to the 2015 season...started in five games in 2014 during his first year with the Blazers...started career as a walk-on...studied communications and nutrition.

PERSONAL: Attended Creekside High School in Jacksonville, Fla....played basketball and track.

DARIOUS WILLIAMS NFL STATISTICS



	REGULAR SEASON														
			Tackle	es				Inte	erceptio	ns			Fur	nbles	
Year	Team	G/S	Total	Solo	Asst.	Sacks	Yards	Int.	Yards	Long	TD	PD	FF	FR	Yards
2018	Baltimore Ravens	3/0	0	0	0	0.0	0.0	0	0	0	0	0	0	0	0
2018	Los Angeles Rams	1/0	0	0	0	0.0	0.0	0	0	0	0	0	0	0	0
2019	Los Angeles Rams	10/1	7	6	1	0.0	0.0	0	0	0	0	0	0	1_	0
Totals	•	14/1	7	6	1	0.0	0.0	0	0	0	0	0	0	1	0
					F	POSTSE	ASON								

						00:00	70011								
			Tackle	es				Inte	erceptio	ns			Fur	nbles	
Year	Team	G/S	Total	Solo	Asst.	Sacks '	Yards	Int.	Yards	Long	TD	PD	FF	FR	Yards
2018	Los Angeles Rams	0/0	0	0	0	0.0	0.0	0	0	0	0	0	0	0	0
Totals	<u> </u>	0/0	0	0	0	0.0	0.0	0	0	0	0	0	0	0	0

Additional Career Statistics: Special Teams Tackles: Rams: 2019 (3), fumble recovery in the endzone for a touchdown (Week 7, 2019)

DARIOUS WILLIAMS GAME-BY-GAME

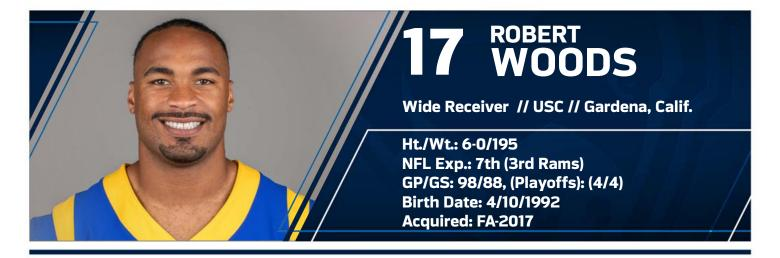


2019 Los	Ange	eles F	Ran	าร											
Game	W/L	P/S	Т	S	Α	Sk	Yds	Int	Yds	Lg	TD	PD	FF	FR	Yds
at Car 9/8	W	1/0	0	0	0	0.0	0.0	0	0	Õ	0	0	0	0	0
NO 9/15	W	0/0				- 1	nactiv	е							
at Cle 9/22	W	1/0	0	0	0	0.0	0.0	0	0	0	0	0	0	0	0
TB 9/29	L	1/0	0	0	0	0.0	0.0	0	0	0	0	0	0	0	0
at Sea 10/3	L	1/0	0	0	0	0.0	0.0	0	0	0	0	0	0	0	0
SF 10/13	L	1/0	0	0	0	0.0	0.0	0	0	0	0	0	0	0	0
at Atl 10/20	W	1/1	0	0	0	0.0	0.0	0	0	0	0	0	0	1	0
Cin 10/27	W	1/0	2	2	0	0.0	0.0	0	0	0	0	0	0	0	0
at Pit 11/10	L	1/0	0	0	0	0.0	0.0	0	0	0	0	0	0	0	0
Chi 11/17	W	0/0				- 1	nactiv	е							
Bal 11/25	L	0/0				- 1	nactiv	е							
at Ari 12/1	W	0/0				- 1	nactiv	е							
Sea 12/8	W	1/0	0	0	0	0.0	0.0	0	0	0	0	0	0	0	0
at Dal 12/15	L	1/0	5	4	1	0.0	0.0	0	0	0	0	0	0	0	0
at SF 12/21															
Ari 12/29															
Totals	8-6	10/1	7	6	1	0.0	0.0	0	0	0	0	0	0	1	0

2018 Los				าร											
Game	W/L	P/S	Т	S	Α	Sk	Yds	Int	Yds	Lg	TD	PD	FF	FR	Yds
at Den10/14	W					I	nactive	Э		_					
at SF 10/21	W					- 1	nactive	Э							
GB 10/28	W					- 1	nactive	Э							
at NO 11/4	L					- 1	nactive	Э							
Sea 11/11	W					- 1	nactive	9							
KC 11/19	W					- 1	nactive	Э							
at Det 12/2	W					- 1	nactive	9							
at Chi 12/9	L					- 1	nactive	9							
Phi 12/16	L					- 1	nactive	9							
at Ari 12/23	W					- 1	nactive	9							
SF 12/30	W	1/0	0	0	0	0.0	0.0	0	0	0	0	0	0	0	0
Totals	8-3	1/0	0	0	0	0.0	0.0	0	0	0	0	0	0	0	0
2018 Post	seas	on													

 2018 Postseason

 Game
 W/L
 P/S
 T
 S
 A
 Sk
 Yds
 Int
 Yds
 Lg
 TD
 PD
 FF
 FR
 Yds

 Dal 1/12/19 *
 W
 0/0
 Inactive
 

TRANSACTIONS: Signed by the Rams as a free agent (3/9/17)... selected by the Buffalo Bills in the second round (41st overall) of the 2013 NFL Draft (4/26/13).

PRO: Seventh-year wide receiver enters his third season with the Rams, after signing as a free agent prior to the 2017 season... hauled in the third-longest reception in franchise history, a 94-yard touchdown reception from QB Jared Goff vs. Houston (11/12/17)...has played in 98 regular season games with 88 starts in addition to four postseason starts...posted his first 1,000-plus yard season in the NFL in 2018.

2019 SEASON: Ranked second on the team in receptions (71) and receiving yards (933) through Week 15...at Dallas (12/15): Started at wide receiver...caught four passes for 17 yards... vs. Seattle (12/8): Started at wide receiver...caught his first touchdown of the season...hauled in seven receptions for 98 yards with a long of 20 yards...rushed twice for 29 yards with a long of 16 yards...at Arizona (12/1): Started at wide receiver... hauled in a career-best 172 receiving yards on 13 receptions with a long of 48 yards...vs. Baltimore (11/25): Started at wide receiver...caught six passes for 97 yards with a long of 38 yards...vs. Chicago (11/17): Declared inactive...at Pittsburgh (11/10): Started at wide receiver...caught seven passes for 95 yards with a long of 24 yards...vs. Cincinnati (10/27): Started at wide receiver...caught two passes for 36 yards with a long of 31 yards...rushed four times for six yards with a long of six yards...at Atlanta (10/20): Started at wide receiver...caught five passes for 80 yards with a long of 25 yards...rushed one time for 6 yards... vs. San Francisco (10/13): Started at wide receiver...recorded 16 rushing yards on two carries...scored his second career-rushing touchdown...at Seattle (10/3): Started at wide receiver...hauled in five receptions for 48 yards with a long of 17 yards...vs. Tampa Bay (9/29): Hauled in a season best 13 receptions for 164 yards... entered top-20 in franchise history with (2,307) receiving yards... at Cleveland (9/22): Recorded three receptions for 40 yards and rushed twice for 18 yards...vs. New Orleans (9/15): Started at wide receiver...caught two passes for 33 yards with a long of 19 yards...rushed one time for 9 yards...at Carolina (9/8): Started at wide receiver in Week 1 win...hauled in eight receptions for a team-high 70 yards...added 16 rushing yards on two carries.

2018 SEASON: Started all 16 regular season games at wide receiver...finished with a career-high in receiving yards (1,219), receptions (86) and touchdowns (six)...averaged 14.2 yards per reception...proved versatility by totaling 157 rushing yards on 19 carries and one rushing touchdown...at Oakland (9/10): Started at wide receiver...hauled in three receptions for 39 yards with a long 19-yard receptions..vs. Arizona (9/16): Started at wide receiver... notched six receptions for 81 yards with a long 21-yard reception...vs. Chargers (9/23): Played in 74 offensive plays...led the team in receptions (10), receiving yards (104) and touchdowns (two)... marked his first 100-plus yard game of the season, sixth career... also his third career multi-touchdown game...tied two careerbests with 10 receptions and two touchdowns...added 13 rushing yards...vs. Minnesota (9/27): Caught all five targets for 101 yards and one touchdown...had his longest reception of the season (36 yards)...at Seattle (10/7): Recorded five receptions for a teamleading 92 yards...tallied a career-long 56-yard rush...rushed

twice for 53 yards...at Denver (10/14): Led the team in receptions (seven) and receiving yards (109)...rushed the ball once for 12 yards...at San Francisco (10/21): Recorded his 300th career reception...led the team in receptions (five) and receiving yards (78) with a long of 32 yards...recorded one rushing attempt for six yards...vs. Green Bay (10/28): Caught five passes for 70 yards... vs. New Orleans (11/4): Had five receptions for 71 yards with a long of 19 yards...rushed the ball twice for four yards...vs. Seattle (11/11): Tallied four receptions for 89 yards...set a single-season career high in reception yards (832)...rushed the ball three times for 17 yards...vs. Kansas City (11/19): Caught four passes for 72 yards and one touchdown...at Detroit (12/2): Led the team in receptions (five) and reception yards (67)...had an eight-yard touchdown reception...rushed the ball twice for 11 yards...played one snap on special teams...at Chicago (12/9): Led the team in receptions (seven) and receiving yards (61)...eclipsed 1,000 total receiving yards , a new career best...vs. Philadelphia (12/16): Tallied seven receptions for 74 yards...rushed the ball once for 19 yards...recorded one offensive tackle...at Arizona (12/23): Led the team in receptions (six) and reception yards (89) with a long of 39 yards, which was a touchdown...rushed the ball twice for 15 yards and one touchdown...marked his first rushing touchdown of his career...vs. San Francisco (12/30): Had two receptions for 24 yards...rushed the ball once for one yard...Divisional Round vs. Dallas (1/12/19): Led the team in receptions (six) and reception yards (69)...rushed the ball once for nine yards...Championship **Round at New Orleans (1/20/19):** Tallied six receptions for 33 yards...**Super Bowl Lill (2/3/19):** Totaled five receptions for 70 yards...rushed the ball once for five yards.

2017 SEASON: Finished the regular season with a career-high in receiving yards (781) on 56 catches...tallied five touchdowns... at San Francisco (9/21): Started at wide receiver...hauled in six receptions for 108 yards with a long 31-yard reception...marked his fourth 100-plus yard receiving game of his career...at New York Giants (11/5): Started at wide receiver...hauled in two touchdowns on 70 yards receiving...notched his first multi-touchdown game of his career...converted a third-and-33 with a 52-yard reception for a TD, only the third, third-and-30+ conversion since 1991...vs. Houston (11/12): Started at wide receiver...had a career day with eight receptions for 171 yards and two touchdowns... hauled in the third-longest reception in franchise history, a 94-yard touchdown reception from QB Jared Goff...at Seattle (12/17): Started at wide receiver...hauled in a 1-yard touchdown pass...Wild Card vs. Atlanta (1/6/18): Started at wide receiver registered his third 100-plus receiving yard game this season and sixth game of his career... led the team in receptions (nine) and receiving yards (142)...his 142 receiving yards are the fourth-highest output in a single postseason game in Rams history.

2016 SEASON: Played in 13 games, started 10...led the Bills with 613 receiving yards...finished second on the team with 51 receptions...**at New England (10/2):** Hauled in seven receptions for 89 yards...**vs. San Francisco (10/16):** Caught five passes for 44 yards and a touchdown...**at Seattle (11/7):** Notched a careerhigh 10 receptions for 162 yards.

2015 SEASON: Played in 14 games, started nine...ended the year with 47 receptions for 552 yards and three touchdowns...vs.

New England (10/4): Hauled in three passes for 60 yards and one touchdown...at **Jacksonville (10/25):** Tied a then career-high with nine receptions...added one touchdown on 84 yards receiving.

2014 SEASON: Started 15-of-16 games...finished the season with 65 receptions for 699 yards and five touchdowns...vs. New England (10/12): Led the Bills with seven receptions for 78 yards and one touchdown...vs. New York Jets (10/26): Set previous career highs with nine catches for 118 yards...also added one touchdown reception.

2013 SEASON: Started 13-of-14 games played...became the first Buffalo rookie receiver with 40 receptions since 2004...led the team in receiving yards three times...vs. New England (9/8): Caught his first career touchdown on an 18-yard reception from QB E.J. Manuel...vs. Baltimore (9/29): Led the Bills with 80 receiving yards...at Jacksonville (12/15): Set career highs with five receptions for 82 yards...all five of his receptions resulted in first downs...notched his third touchdown reception of the season.

COLLEGE: Started 38-of-38 games in his three-year career at USC...finished his career as the Trojans' all-time leader in

receptions (252)...currently ranks eighth in program history with 2,930 receiving yards and second in receiving touchdowns (32)...also set the Trojans all-time record for most receptions in a game with 17 (9/3/11) vs. Minnesota...ended his time at USC with 200 total points scored...as a sophomore, led the Pac-12 with 9.3 receptions per game...in 2010, was named the Pac-10's Offensive Freshman of the Year...became the first true freshman wide receiver to start the season opener at wide receiver in the post-World War II era.

PERSONAL: A member of the 2009 USA Today All-USA First Team as a senior at Serra High School in Gardena, Calif., after tallying 15 touchdowns and more than 1,100 receiving yards in addition to eight interceptions on defense while helping the school to a 15-0 record and the California Division III championship...as a junior added 19 receiving touchdowns and seven interceptions on defense...also ran track at Serra, where he won the CIF Division IV 200 and 400-meter races and was a member of the winning 1,600-meter relay team...graduated with a bachelor's degree in policy, planning and development.

ROBERT WOODS NFL STATISTICS

	REGULAR SEASON Receiving Rushing													
Year	Team	G/S	No.	Yards	Avg.	Long	TD	Att.	Yards	Avg.	Long	TD		
2013	Buffalo Bills	14/14	40	587	14.7	57	3	2	16	8.0	13	0		
2014	Buffalo Bills	16/15	65	699	10.8	37	5	0	0	0.0	0	0		
2015	Buffalo Bills	14/9	47	552	11.7	37	3	1	0	0.0	0	0		
2016	Buffalo Bills	13/10	51	613	12.0	34	1	1	6	6.0	0	0		
2017	Los Angeles Rams	12/11	56	781	13.9	94t	5	2	12	6.0	8	0		
2018	Los Angeles Rams	16/16	86	1,219	14.2	39t	6	19	157	8.3	56	1		
2019	Los Angeles Rams	13/14	75	950	12.7	38	1	14	100	7.1	20	1		
Totals	•	98/88	416	5,401	12.9	94t	24	39	291	7.4	56	2		

					POS'	TSEASOI	N					
				Receivi	ng				Rushi	ing		
Year	Team	G/S	No.	Yards	Avg.	Long	TD	Att.	Yards	Avg.	Long	TD
2017	Los Angeles Rams	1/1	9	142	15.8	38	0	0	0	0.0	0	0
2018	Los Angeles Rams	3/3	17	172	10.1	18	0	4	11	2.8	9	0
Totals	•	4/4	26	314	12.1	38	0	4	11	2.8	9	0

Regular Season Single Game Highs:

Receptions – 10 (twice), last vs. Los Angeles Chargers (9/23/18)

Reception Yards - 162, at Seattle (11/7/16)

Touchdowns - 2 (four times), last at Arizona Cardinals (12/23/18)

Longest Reception – 94t, vs. Houston (11/12/17)

Postseason Single Game Highs:

Receptions – 9, vs. Atlanta (1/6/18, NFC Wild Card) Reception Yards – 142, vs. Atlanta (1/6/18, NFC Wild Card) Longest Reception – 38, vs. Atlanta (1/6/18, NFC Wild Card)

ROBERT WOODS GAME-BY-GAME



2019 Los A	ngele	s Ra	ms									
	_			eiving					Rushi	ng		
Game	W/L	P/S	No.	Yards	Avg.	Long	TD	Att.	Yards	Āvg.	Long	TD
at Car 9/8	W	1/1	8	70	8.8	22	0	2	16	8.0	20	0
NO 9/15	W	1/1	2	33	16.5	19	0	1	9	9.0	9	0
at Cle 9/22	W	1/1	3	40	13.3	18	0	2	18	9.0	17	0
TB 9/29	L	1/1	13	164	12.6	37	0	0	0	0.0	0	0
at Sea 10/3	L	1/1	5	48	9.6	17	0	0	0	0.0	0	0
SF 10/13	L	1/1	0	0	0	0	0	2	16	16.0	8	1
at Atl 10/20	W	1/1	5	80	16.0	25	0	1	6	6.0	6	0
Cin 10/27	W	1/1	2	36	18.0	31	0	4	6	1.5	6	0
at Pit 11/10	L	1/1	7	95	13.6	24	0	0	0	0.0	0	0
Chi 11/17	W	0/0				Inactive	9					
Bal 11/25	L	1/1	6	97	16.2	38	0	0	0	0.0	0	0
at Ari 12/1	W	1/1	13	172	13.2	48	0	0	0	0.0	0	0
Sea 12/8	W	1/1	7	98	14.0	20	1	2	29	14.5	16	0

8-6 13/13 75 950 12.7 48 1 14 100 5.9 20

2017	Los	Ange	les	Rams

sea 12/8 at Dal 12/15 SF 12/21 Ari 12/29 Totals

	_		Rec	eiving	g				R	ushin	g		
Game	W/L	P/S	No.	Yds	Avg.	Lg	TD	Att.	Yds	Avg.	Lg	TD	
Ind 9/10	W	1/1	3	53	17.7	27	0	0	0	0.0	0	0	
Was 9/17	L	1/1	1	8	8.0	8	0	0	0	0.0	0	0	
at SF 9/21	W	1/1	6	108	18.0	31	0	0	0	0.0	0	0	
at Dal 10/1	W	1/1	2	17	8.5	19	0	0	0	0.0	0	0	
Sea 10/8	L	1/1	5	66	13.2	20	0	1	8	8.0	8	0	
at Jax 10/15	W	1/1	5	70	14.0	22	0	0	0	0.0	0	0	
Ari 10/22	W	1/1	5	59	11.8	17	0	1	4	4.0	4	0	
at NYG 11/5	W	1/1	4	7T0	17.5	52t	2	0	0	0.0	0	0	
Hou 11/12	W	1/1	8	171	21.4	94t	2	0	0	0.0	0	0	
at Min 11/19	L	1/1	8	81	10.1	23	0	0	0	0.0	0	0	
NO 11/26	W				lı lı	nactiv	е						
at Ari 12/3	W				lı lı	nactiv	е						
Phi 12/10	L				lı lı	nactiv	е						
at Sea 12/17	W	1/1	6	45	7.5	14	1	0	0	0.0	0	0	
at Ten 12/24	W	1/1	3	33	11.0	13	0	0	0	0.0	0	0	
SF 12/31	L	0/0											
Totals	11/5	12/11	56	781	13.9	94t	5	2	12	6.0	8	0	

2017 Postseason

			Rec	eiving	g			R	ushin	g		
Game	W/L	P/S	No.	Yds	Avg.	Lg	TD	Att.	Yds	Avg.	Lg	TD
Atl 1/6/18 *	L	1/0	9	142	15.8	38	0	0	0	0.0	o	0
Totals	0-1	1/1	9	142	15.8	38	0	0	0	0.0	0	0
* Denotes NFC	Wild (Card P	layoff (Game								

2015 Buffalo Bills

2010 Dullai	о він	5										
			Rec	eiving	g				R	ushin	g	
Game	W/L	P/S	No.		Avg.	Lg	TD	Att.	Yds	Avg.	Lg	TD
Ind 9/13	W	1/0	2	27	13.5	15	0	0	0	0.0	0	0
NE 9/20	L	1/0	3	60	20.0	32t	1	0	0	0.0	0	0
at Mia 9/27	W	1/0	4	38	9.5	16	0	0	0	0.0	0	0
NYG 10/4	L	1/0	3	33	11.0	17	0	0	0	0.0	0	0
at Ten 10/11	W	1/1	1	6	6.0	6	0	0	0	0.0	0	0
Cin 10/18	L	1/1	4	47	11.8	22	0	0	0	0.0	0	0
at Jax 10/25	L	1/1	9	84	9.3	16t	1	0	0	0.0	0	0
Mia 11/8	W	1/1	0	0	0.0	0	0	1	0	0.0	0	0
at NYJ 11/12	W	1/1	3	19	6.3	10	0	0	0	0.0	0	0
at NE 11/23	L	1/1	4	44	11.0	18	0	0	0	0.0	0	0
at KC 11/29	L	1/1	3	25	8.3	12	0	0	0	0.0	0	0
Hou 12/6	W	1/1	2	19	9.5	17	1	0	0	0.0	0	0
at Phi 12/13	L	1/0	5	106	21.2	37	0	0	0	0.0	0	0
at Was 12/20	L	1/1	4	44	11.0	17	0	0	0	0.0	0	0
Dal 12/27	W	0/0					Inactive					
NYJ 1/3/16	W	0/0					Inactive)				
Totals	8-8	14/9	47	552	11.7	37	3	1	0	0.0	0	0

2013 Buffalo Bills

			Rec	eivin	g				R	lushin	g	
Game	W/L	P/S	No.	Yds	Avg.	Lg	TD	Att.	Yds	Avg.	Lg	TD
NE 9/8	L	1/1	1	18	18.Ŏ	18	1	0	0	0.0	o	0
Car 9/15	W	1/1	4	68	17.0	28	0	1	3	3.0	3	0
at NYJ 9/22	L	1/1	2	35	17.5	29	0	0	0	0.0	0	0
Bal 9/29	W	1/1	4	80	20.0	42t	1	1	13	13.0	13	0
at Cle 10/3	L	1/1	5	64	12.8	24	0	0	0	0.0	0	0
Cin 10/13	L	1/1	2	9	4.5	6	1	0	0	0.0	0	0
at Mia 10/20	W	1/1	3	24	8.0	11	0	0	0	0.0	0	0
at NO 10/27	L	1/1	1	7	7.0	7	0	0	0	0.0	0	0
KC 11/3	L	1/0	4	44	11.0	18	0	0	0	0.0	0	0
at Pit 11/10	L	0/0					Inactive	Э				
NYJ 11/17	W	0/0					Inactive	Э				
Atl 12/1	L	1/1	2	39	19.5	33	0	0	0	0.0	0	0
at TB 12/8	L	1/1	3	20	6.7	9	0	0	0	0.0	0	0
at Jax 12/15	W	1/1	5	82	16.4	20	1	0	0	0.0	0	0
Mia 12/22	W	1/1	3	70	23.3	57	0	0	0	0.0	0	0
at NE 12/29	L	1/1	1	27	27.0	27	0	0	00	0.0	0	0
Totals	6-10	14/13	40	587	14.7	57	3	2	16	8.0	13	0

2018 Los Angeles Rams Receiving

2018 LOS A	ngeie	s Kai	ms									
	_		Rec	eiving					Rushi	ng		
Game	W/L	P/S	No.	Yards	Avg.	Long	TD	Att.	Yards	Ävg.	Long	TD
at Oak 9/10	W	1/1	3	37	12.3	20	0	1	6	6.0	6	0
Ari 9/16	W	1/1	6	81	13.5	21	0	0	0	0.0	0	0
LAC 9/23	W	1/1	10	104	10.4	22	2	3	13	4.3	8	0
Min 9/27	W	1/1	5	101	20.2	36	1	0	0	0.0	0	0
at Sea 10/7	W	1/1	5	92	18.4	31	0	2	53	26.5	56	0
at Den 10/14	W	1/1	7	109	15.6	28	0	1	12	12.0	12	0
at SF 10/21	W	1/1	5	78	15.6	32	0	1	6	6.0	6	0
GB 10/28	W	1/1	5	70	14.0	19	0	0	0	0.0	0	0
at NO 11/4	L	1/1	5	71	14.2	19	0	2	4	2.0	2	0
Sea 11/11	W	1/1	4	89	22.3	35	0	3	17	5.7	14	0
KC 11/19	W	1/1	4	72	18.0	36	1	0	0	0.0	0	0
at Det 12/2	W	1/1	5	67	13.4	23	1	2	11	5.5	9	0
at Chi 12/9	L	1/1	7	61	8.7	29	0	0	0	0.0	0	0
Phi 12/16	L	1/1	7	74	10.6	20	0	1	19	19.0	19	0
at Ari 12/23	W	1/1	6	89	14.8	39t	1	2	15	7.5	11	1
SF 12/30	W	1/1	2	24	12.0	18	0	1	1	1.0	1	0
Totals	13-3	16/16	86	1,219	14.2	39t	6	19	157	8.3	56	1

2018 Postseason

				eivin					- 1	kusnin	g	
Game	W/L	P/S	No.	Yds	Avg.	Lg	TD	Att.	Yds	Avg.	Lg	TD
Dal 1/12/19 *	W	1/1	6	69	11.5	18	0	1	9	9.0	9	0
at NO 1/20/19	^ W	1/1	6	33	5.5	16	0	2	-3	-1.5	1	0
NE 2/3/2019!	L	1/1	5	70	14.0	18	0	1	5	5.0	5	0
Totals	2-1	3/3	17	172	10.1	18	0	4	11	2.8	9	0
* Denotes NFC	Divisio	nal Pla	ayoff G	iame, [,]	^ Denot	tes NF	C Cha	ampior	ship F	Playoff C	ame,	
! Denotes Super	r Bowl	LIII	•						•	•		

2016 Buffalo Bills

		Re	eceivi	ing				F	Rushing	q		
Game	W/L	P/S		Yds	Avg	Lg	TD	Att	Yds `	Avg	Lg	TD
at Bal 9/11	L	1/1	4	20	5.0	9	0	0	0	0.0	Õ	0
NYJ 9/15	L	1/1	1	10	10.0	10	0	0	0	0.0	0	0
Ari 9/25	W	1/1	6	51	8.5	24	0	0	0	0.0	0	0
at NE 10/2	W	1/1	7	89	12.7	23	0	0	0	0.0	0	0
at LA 10/9	W	1/1	2	26	13.0	17	0	0	0	0.0	0	0
SF 10/16	W	1/1	5	44	8.8	18	1	1	6	6.0	6	0
at Mia 10/23	L	0/0				nactive	Э					
NE 10/30	L	1/0	4	50	12.5	20	0	0	0	0.0	0	0
at Sea 11/7	L	1/1	10	162	16.2	29	0	0	0	0.0	0	0
at Cin 11/20	W	1/1	3	41	13.7	24	0	0	0	0.0	0	0
Jax 11/27	W	0/0				nactive						
at Oak 12/4	L	0/0				nactive	9					
Pit 12/11	L.	1/0	1	29	29.0	29	0	0	0	0.0	0	0
Cle 12/18	W	1/0	1	5	5.0	5	0	0	0	0.0	0	0
Mia 12/24	L	1/1	3	43	14.3	34	0	0	0	0.0	0	0
at NYJ 1/1/17	L_	1/1	4	43	10.8	16	0	0	0	0.0	0	0
Totals	7-9	13/10	51	613	12.0	34	1	1	6	6.0	6	0

2014 Buffalo Bills Receiving

2014 Dulla	ио в	1115										
		Re	ceivi	ing				F	Rushing	1		
Game	W/L	P/S	No.	Yds	Avg	Lg	TD	Att	Yds `	Avg	Lg	TD
at Chi 9/7	W	1/1	4	78	19.5	32	0	0	0	0.0	Õ	0
Mia 9/14	W	1/1	1	5	5.0	5	0	0	0	0.0	0	0
SD 9/21	L	1/1	3	19	6.3	15	0	0	0	0.0	0	0
at Hou 9/28	L	1/1	3	17	5.6	13	0	0	0	0.0	0	0
at Det 10/5	W	1/1	3	37	12.3	18	0	0	0	0.0	0	0
NE 10/12	L	1/1	7	78	11.3	35	1	0	0	0.0	0	0
Min 10/19	W	1/1	4	10	2.5	7	0	0	0	0.0	0	0
at NYJ 10/26	W	1/1	3	50	16.7	25	1	0	0	0.0	0	0
KC 11/9	L	1/1	6	52	8.7	20	0	0	0	0.0	0	0
at Mia 11/13	L	1/1	2	15	7.5	9	0	0	0	0.0	0	0
NYJ 11/23	W	1/1	9	118	13.1	37	1	0	0	0.0	0	0
Cle 11/30	W	1/1	3	71	17.8	34	0	0	0	0.0	0	0
at Den 12/7	L	1/1	3	36	12.0	17	0	0	0	0.0	0	0
GB 12/14	W	1/1	2	22	11.0	18	0	0	0	0.0	0	0
at Oak 12/21	L	1/1	7	52	7.4	30	1	0	0	0.0	0	0
at NE12/28	W	1/0	4	39	9.8	20	1_	0	0	0.0	0	0
Totals	9-7	16/15	65	699	10.8	37	5	0	0	0.0	0	0



TRANSACTIONS: Traded to the Rams (10/15/19)...selected by Baltimore with the No. 122 pick in the 2018 NFL Draft.

PRO: Appeared in 28 games (six starts)...recorded 60 career tackles (46 solo)...2.5 career sacks.

2019 SEASON: Traded to the Rams from the Baltimore Ravens in Week 7...appeared in five games with Baltimore with three starts... recorded 11 tackles (nine solo)...forced one fumble in a Week 3 win over the Bengals...at Dallas (12/15): Appeared in 21 snaps on special teams (70 percent)... did not record any stats...vs. Seattle (12/8): Appeared in 16 special teams plays (64 percent)... at Arizona (12/1): Played in 16 special teams plays (57 percent)... did not record any stats...vs. Baltimore (11/25): Recorded one special teams plays (68 percent)...at Pittsburgh (11/10): Appeared in 26 special teams plays (72 percent)...vs. Cincinnati (10/27): Appeared in 15 special teams plays (62 percent)...at Atlanta (10/20): Declared Inactive.

2018 SEASON: Appeared in 16 games as a rookie, recording 47 tackles (37 solo), 2.5 sacks, 1 PD and 1 FF for the NFL's No. 1 overall (292.9 ypg) and No. 2 scoring (17.9 ppg) defense... at Kansas City (12/9): Contributed one of the Ravens' 15 QB hits...the 15 QB hits are the most Baltimore's defense has produced in a game since 2014...at Atlanta (12/2): Registered three solo tackles and a FF for a defense that held Atlanta to just 131 yards – the fewest by a Falcons team since 1999 in the 26-16 win...at Tennessee (10/14): Had 3 tackles and 1.0 sack for a defense that posted franchise records in sacks (11.0) and passing yards allowed (51) in the 21-0 win...vs. Denver (9/23): Earned his first-career start and posted a game-high 10 tackles in the 27-14 victory...at Cincinnati (9/13): Recorded a career-high seven tackles (four solo), including one TFL...played the majority

of the game, filling in for an injured C.J. Mosley...vs. Buffalo (9/9): Appeared in his first-career NFL game and recorded his first-career sack, posting four tackles (all solo) and one TFL for a defense that registered 6.0 sacks and two interceptions in the 47-3 season-opening win.

COLLEGE: His 304 career tackles rank 13th in UCLA history... returned an INT a career-long 40 yards vs. Stanford (2016)...in 2015, recorded his first-career INT (returned 23 yards for a TD) at UNLV...earned honorable mention on the All-Pac-12 academic team (2017)...named Second-Team All-Pac-12 (2016)...eclipsed the century mark in tackles (110), en route to earning first-team All-Pac-12 honors and second-team USA TODAY All-American honors in 2017...as a senior, posted a single-game career-high 15 tackles vs. Cal, earning Pac-12 Player of the Week honors.

PERSONAL: Prepped at John Curtis (River Ridge, LA) HS, where he recorded 122 tackles as a senior, earned team MVP honors and helped lead his team to a state championship...in 2013, was named to the American Family Insurance/USA Today All-USA second team and was tabbed the Times Picayune/NOLA.com All-Metro Small Schools Defensive Player of the Year...chosen to play in the U.S. Army All-America Bowl and led the West team with 6 tackles...was an active member of the UCLA community and enjoyed partaking in service projects...was a member of the debate team his junior year at UCLA...majored in sociology...one of his papers was published as an example for students in future classes...adoptive father, Dominic Brown, set several school football records at Destrehan (LA) HS, but had them broken by Hall of Fame Ravens S Ed Reed...traveled to Israel and Greece during the 2019 offseason.

KENNY YOUNG NFL STATISTICS



					RE	EGULAI	R SEAS	ON							
		Tack	les				Inte	ercept	ions				Fur	nbles	
Year	Team	G/S	Total	Solo	Asst.	Sacks	Yards	Inṫ.	Yards	Long	TD	PD	FF	FR	Yards
2018	Baltimore Ravens	16/3	47	37	10	2.5	5.5	0	0	0	0	1	1	1	0
2019	Baltimore Ravens	5/3	13	11	2	0.0	0.0	0	0	0	0	0	1	0	0
2019	Los Angeles Rams	7/0	0	0	0	0.0	0.0	0	0	0	0	0	0	0	0
Totals		28/6	60	48	12	2.5	5.5	0	0	0	0	1	2	1	0

POSTSEASON

		іаск	ies				inte	ercept	ions				Fur	nbies	
Year	Team	G/S	Total	Solo	Asst.	Sacks	Yards	Int.	Yards	Long	TD	PD	FF	FR	Yards
2018	Baltimore Ravens	1/0	2	2	0	0.0	0.0	0	0	0	0	0	0	0	0
Totals		1/0	2	2	0	0.0	0.0	0	0	0	0	0	0	0	0

Additional Career Statistics: Special Teams Tackles: Rams: 2019 (1)

KENNY YOUNG GAME-BY-GAME



2019 Balti	2019 Baltimore Ravens/Los Angeles Rams														
Game	W/L	P/S	Т	S	Α	Šk	Yds	Int	Yds	Lg	TD	PD	FF	FR	Yds
at Mia 9/8	W	1/1	2	2	0	0.0	0.0	0	0	0	0	0	0	0	0
Ari 9/15	W	1/0	0	0	0	0.0	0.0	0	0	0	0	0	0	0	0
at KC 9/22	L	1/1	7	6	1	0.0	0.0	0	0	0	0	0	1	0	0
Cle 9/29	L	1/1	4	3	1	0.0	0.0	0	0	0	0	0	0	0	0
Cin 10/13	W	1/0	0	0	0	0.0	0.0	0	0	0	0	0	0	0	0
at Atl 10/20	W	0/0				l l	nactive	9							
Cin 10/27	W	1/0	0	0	0	0.0	0.0	0	0	0	0	0	0	0	0
at Pit 11/10	L	1/0	0	0	0	0.0	0.0	0	0	0	0	0	0	0	0
Chi 11/17	W	1/0	0	0	0	0.0	0.0	0	0	0	0	0	0	0	0
Bal 11/25	L	1/0	0	0	0	0.0	0.0	0	0	0	0	0	0	0	0
at Ari 12/1	W	1/0	0	0	0	0.0	0.0	0	0	0	0	0	0	0	0
Sea 12/8	W	1/0	0	0	0	0.0	0.0	0	0	0	0	0	0	0	0
at Dal 12/15	L	1/0	0	0	0	0.0	0.0	0	0	0	0	0	0	0	0
at SF 12/21															
Ari 12/29															
Totals	8/5	12/3	13	11	2	0.0	0.0	0	0	0	0	0	1	0	0

2018 Baltimore Ravens															
Game	W/L	P/S	Т	S	Α	Sk	Yds	Int	Yds	Lg	TD	PD	FF	FR	Yds
Buf 9/9	W	1/0	4	4	0	1.0	0.0	0	0	Õ	0	0	0	0	0
at Cin 9/13	L	1/0	7	4	3	0.0	0.0	0	0	0	0	0	0	0	0
Den 9/23	W	1/1	10	8	2	0.0	0.0	0	0	0	0	0	0	0	0
at Pit 9/30	W	1/1	0	0	0	0.0	0.0	0	0	0	0	0	0	0	0
at Cle 10/7	L	1/1	2	1	1	0.5	2.5	0	0	0	0	0	0	1	0
at Ten10/14	W	1/0	3	2	1	1.0	3.0	0	0	0	0	0	0	0	0
NO 10/21	L	1/0	4	3	1	0.0	0.0	0	0	0	0	0	0	0	0
at Car 10/28	L	1/0	2	1	1	0.0	0.0	0	0	0	0	0	0	0	0
Pit 11/4	L	1/0	4	3	1	0.0	0.0	0	0	0	0	0	0	0	0
Cin 11/18	W	1/0	4	4	0	0.0	0.0	0	0	0	0	0	0	0	0
Oak 11/25	W	1/0	2	2	0	0.0	0.0	0	0	0	0	1	0	0	0
at Atl 12/2	W	1/0	3	3	0	0.0	0.0	0	0	0	0	0	1	0	0
at KC 12/9	L	1/0	0	0	0	0.0	0.0	0	0	0	0	0	0	0	0
TB 12/16	W	1/0	1	1	0	0.0	0.0	0	0	0	0	0	0	0	0
at LAC 12/22	W	1/0	1	1	0	0.0	0.0	0	0	0	0	0	0	0	0
Cle 12/30	W	1/0	0	0	0	0.0	0.0	0	0	0	0	0	0	0	0
Totals	10-6	16/3	47	37	10	2.5	5.5	0	0	0	0	1	1	1	0

 2018 Postseason

 LAC 1/6/19 * L
 1/0
 2
 2
 0
 0.0
 0
 0
 0
 0
 0
 0
 0
 0
 0
 0
 0
 0
 0
 0
 0
 0
 0
 0
 0
 0
 0
 0
 0
 0
 0
 0
 0
 0
 0
 0
 0
 0
 0
 0
 0
 0
 0
 0
 0
 0
 0
 0
 0
 0
 0
 0
 0
 0
 0
 0
 0
 0
 0
 0
 0
 0
 0
 0
 0
 0
 0
 0
 0
 0
 0
 0
 0
 0
 0
 0
 0
 0
 0
 0
 0
 0
 0
 0
 0
 0
 0
 0
 0
 0
 0
 0
 0
 0
 0
 0
 0
 0
 0
 0
 0
 0
 0
 0
 0
 0
 0
 0
 0
 0
 0
 0
 0
 0
 <



TRANSACTIONS: Returned from injured/reserve (2/5/18)... placed on injured/reserve (12/20/17)...re-signed with the Rams (3/15/17)...selected by the Rams in the sixth round (150th overall) of the 2012 NFL Draft (4/28/12).

PRO: Eighth-year pro has played in 117 regular season games... earned his first Pro Bowl, All-Pro and PFWA honors in 2017... converted 199-of-241 career field goals...led the NFL in scoring with 158 points, despite only playing in 14 games in 2017...his 158 points were the third-most scored by a Rams in a single season... has scored 848 career points, which ranks second in franchise history...set the franchise record for most points (83) on the road in a single season, previously held by RB Marshall Faulk (78), which he set in 2000...Zuerlein (20) tied Jeff Wilkins for most field goals made on the road in a single season...converted seven-ofseven field goals, setting a franchise record for most field goals in a game at Dallas (10/1/17), earning him NFC special teams POW...set franchise record with 61-yard field goal at Minnesota (11/8/15)...broke the franchise record for 50-plus yard field goals in a season in 2012...made his first 15 field goal attempts of his career, a new franchise record for most consecutive field goals by a rookie...with seven field goals of 50 yards or more, he owns the team record in the category and ranked second all-time among NFL rookies following the 2012 season...kicked the longest field goal by a rookie in league history (60 yards)...broke the franchise record for longest field goal (60 yards) and owns three of the four longest field goals in Rams history...became the first kicker in league history to kick a 50-plus and 60-plus yard field goal in the same game (vs. Seattle, 9/30/12).

2019 SEASON: Dallas (12/15): Connected on one PAT...vs.

Seattle (12/8): Connected on four PATs...had one field goal blocked...at Arizona (12/1): Converted two-of-three field goal attempts from 27 and 33 yards...added four successful PATs... vs. Baltimore (11/25): Converted two-of-two field goal attempts from 32 and 46 yards..vs. Chicago (11/17): Converted on a field goal attempts from 38 yards...connected on two PATs...at Pittsburgh (11/10): Converted one-of-two field goal attempts from 30 yards...missed from 56 yards...connected one PAT...vs. Cincinnati (10/27): Converted on a field goal attempt from 23 yardsat Pittsburgh (11/10):connected on three PATs...at Atlanta (10/20): Converted three-of-four field goal attempts from 55, 25, and 20 yards...connected on four PATs...vs. San Francisco (10/13): Converted one PAT...at Seattle (10/3): Converted threeof-four field goal attempts from 47, 32, and 36 yards...connected on two PATs...vs. Tampa Bay (9/29): Converted two of two field goals with a long of 58 yards...extended his record of most made field goals from 50-plus yards in franchise history to 31...moved into second place in franchise history with (792) career points... at Cleveland (9/22): Converted two-of-three field goals including a 53-yard field goal in the first quarter...connected on two PATs... vs. New Orleans (9/15): Converted two-of-two field goals from 24 and 22 yards...added three successful PATs...at Carolina (9/8): Converted three-of-four field goals from 49 yards, 56 yards, 27 yards.

2018 SEASON: Converted 27 field goals and 35 extra points... finished with 116 total points...became the franchise leader in made 50-yard field goals with 28...made the longest gamewinning field goal in NFL postseason history from 57 yards out...

appeared in 100th career game in Week 14...at Oakland (9/10): Converted four-of-five field goals from 20, 28, 55, and 20 yards...reached 25 field goals in the 50-plus yard range in his career... at San Francisco (10/21): Returned from a groin injury...made three-of-three field goals with a long of 37 yards...tallied 13 points... vs. Green Bay (10/28): Converted two-



of-two field goals with a long of 43 yards...became kicker with second-most made field goals (159) in franchise history...vs. New Orleans (11/4): Converted two-of-three field goal attempts... made a 56-yard field goal in the second quarter...tied the franchise record (26) for most career 50-plus yard field goals... vs. Seattle (11/11): Converted three-of-three field goal attempts with a long of 37 yards...made three PATs for 202 career PATs... became fifth kicker in franchise history (119th kicker overall) to successfully convert 200-plus PATs...vs. Kansas City (11/19): Converted two-of-two field goals...at Detroit (12/2): Converted three-of-three field goals with a long of 48 yards...at Chicago (12/9): Appeared in 100th career game...converted two-of-three field goals with a long of 50 yards...became franchise leader (27) in made 50-plus yard field goals...vs. Philadelphia (12/16): Converted three-of-three field goals with a long of 41 yards... at Arizona (12/23): Converted one-of-two field goals...vs. San Francisco (12/30): Converted two-of two field goals with a long of 51 yards...extended his record of most made field goals from 50-plus yards in franchise history to 28... Divisional Round vs. Dallas (1/12/19): Made postseason debut...converted three-offour field goals with a long of 44 yards... Championship Round at New Orleans (1/20/19): Converted four-of-four field goals with a long of 57 yards, which was also the game-winning field goal in overtime to secure the win and a trip to Super Bowl LIII...the 57-yarder marked the longest game-winning field goal in NFL postseason history...Super Bowl LIII (2/3/19): Converted oneof-two field goals, connecting from 53 yards (missed from 48), the second-longest field goal in Super Bowl history...made one special teams tackle.

2017 SEASON: Led the NFL in scoring with 158 points, despite only playing in 14 games...his 158 points are the third-most scored by a Rams in a single season...set the franchise record for most points (83) on the road in a single season, previously held by RB Marshall Faulk (78), which he set in 2000...Zuerlein (20) tied Jeff Wilkins for most field goals made on the road in a single season... vs. Indianapolis (9/10): Converted three-for-three on field goal attempts...made a 50-yard field goal in the first quarter, his 19th career field goal of 50-plus yards...connected on all five PATs... at Dallas (10/1): Converted 7-of-7 field goals, setting a franchise record for most field goals in a game earning him NFC special teams POW...passed RB Marshall Faulk for fifth on the Rams' all-time scoring list...vs. Seattle (10/8): Converted a 35-yard field goal and had one failed attempt...connected on 19-consecutive field goal attempts dating back to 12/4/16, the longest streak of his career and tied for second-longest in franchise history...former K Jeff Wilkins made 19-consecutive FGs in 2003 after connecting on 30-consecutive FG attempts from 199-2001...at Jacksonville (10/15): Converted two-for-two on field goals including a seasonlong 56-yard field goal...vs Arizona (10/22): Converted four-offour on field goals including a long of 53-yards...vs. Houston Texans (11/12): Converted four-of-four field goals from 27, 33, 50, and 33 yards...at Arizona Cardinals (12/3): Converted fourof-four field goal attempts.

2016 SEASON: Finished with an 86.3 field goal percentage (19-of-22)...went perfect on the year in extra points (23-of-23)... currently ranks eighth in franchise history in total points scored (479)...vs. Seattle (9/18): Converted three-of-three field goals... at Tampa Bay (9/25): Converted on a 53-yard field goal, while tallying seven kickoffs, all of which were touchbacks...vs. Buffalo (10/9): Made four-of-four field goals, including a season-long 54-yard kick...at New York Jets (11/13): Scored all nine of the team's points...made three-of-three field goals...now has 454 career points to move past former WR Torry Holt for eighth most career points in franchise history...vs. Miami (11/20): Converted a 46-yard field goal...at New England (12/4): Converted a 44-yard field goal...vs. Arizona (1/1): Went two-for-two on field goal attempts, converting from 37 and 36 yards.

2015 SEASON: Converted 20 field goals...vs. Seattle (9/13): Made four extra points and two-of-two field goals including a 37-yard game-winner in overtime...at Washington (9/20): Made a 52-yard field goal and one extra point...vs. Pittsburgh (9/27): Made field goals of 49 and 27 yards...at Arizona (10/4): Made a 30-yard field goal and three extra points...vs. Cleveland (10/25): Made a 39-yard field goal and an extra point...vs. Cleveland (10/25): Made a 39-yard field goal and an extra point...vs. San Francisco (11/1): Made a 38-yard field goal and converted both extra point attempts...vs. Chicago (11/15): Made field goals of 26 and 38 yards...vs. Detroit (12/13): Converted all three extra

point attempts.

2014 SEASON: Finished the season converting 24-of-30 field goals and 34 extra points for 106 total points...converted five field goals of 50-plus yards for a career-high 71.4 percent...at **Tampa Bay (9/14):** Converted four field goals of 36, 36, 46 and 38 yards out...the 38-yard field goal came with :38 second remaining in play, to help seal the win...vs. **Denver (11/16):** Earned NFC Special Teams Player of the Week honors...converted field goal attempts of 37, 29, 22, 55 and 53 yards...vs. **New York Giants**

(12/21): Converted field goal of 51 and 20 yards.

2013 SEASON: vs. Arizona (9/8): Made four-of-four field goals including a 48-yard game winning kick in the fourth quarter...at Atlanta (9/15): Made one field goal from 29 yards...made threeof-three extra points...at Dallas (9/22): Did not attempt any field goals...converted one-of-one extra points...vs San Francisco (9/26): Made one field goal from 40 yards...vs. Jacksonville (10/6): Converted two-of-two field goals...at Houston (10/6): Made one field goal from 42 yards...converted five-of-five extra points...recorded one special teams tackle...at Carolina (10/20): Converted two-of-two field goals...vs. Seattle (10/28): Converted three-of-four field goals...vs. Tennessee (11/3): Did not convert a 44-yard field goal attempt...at Indianapolis (11/10): Converted one field goal of 32 yards...made five-of-five extra points... vs. Chicago (11/24): Converted field goals from 29 and 40 yards...made four-of-four extra points...at San Francisco (12/1): Converted both field goal attempts from 43 and 34 yards...at Arizona (12/8): Converted one field goal from 44 yards...vs. New Orleans (12/15): Converted two-of-two field goals from 31 and 35 yards...tacked on three extra points...successfully converted an onside kick in the first quarter...vs. Tampa Bay (12/22):

Converted three-of-three field goal attempts from 54, 25 and 48 yards...marks a new season long...at Seattle (12/29): Converted one field goal from 36 yards...moved into first place in franchise history in career field goal percentage (49/59, 83.1 percent).

2012 SEASON: Made seven field goals from 50 yards or more... broke the franchise record for 50+ yard field goals in a season... made his first 15 field goal attempts of his career and finished the year 23-for-31 overall...with seven field goals of 50 yards or more, he owns team record in the category and ranks second all time among NEI rookies, kicked the longest field goal by a

made his first 15 field goal attempts of his career and finished the year 23-for-31 overall...with seven field goals of 50 yards or more, he owns team record in the category and ranks second all time among NFL rookies...kicked the longest field goal by a rookie in league history (60 yards)...broke the franchise record for longest field goal (60 yards) and owns three of the four longest field goals in Rams history...in Week 4 became the first kicker in league history to kick a 50-plus and 60-plus yard field goal in the same game...set a new franchise record for most consecutive field goals by a rookie (15)...**at Chicago (9/23):** Converted his first 50-plus yard field goal of his career, after clearing a 56-yard field goal...kick is good for second longest in franchise history, longest kick in Soldier Field history...scored all of the Rams' points (six) after hitting two-of-two field goals (56, 46)...vs. Seattle (9/30): Converted a 60-yard field goal, which set a new franchise record and marked the second longest kick of the season in the NFL behind San Francisco's David Aker's who kicked a 63-yard field goal...kicked a career-high four field goals (58, 48, 60, 24)...tied for third place in franchise history for most 50-plus yard field goals made in a season with three...remains perfect on the year in field goals, going 12-for-12, marking the most consecutive field goals made by a Rams rookie in team history...vs. Arizona (10/4): Hit his fourth field goal over 50 yards (53)...at Miami (10/14): Converted 48- and 32-yard field goals in the first quarter to give him 15 consecutive field goals made to start his career...currently 10-for-12 on 40-plus yard field goals...vs. San Francisco (12/2): Sent the team to overtime with a 53-yard field goal...converted a game-winning 54-yard field goal...only three other players have kicked field goals of at least 50 yards to send a game to overtime and then win it (Green Bay's Chris Jacke, 1996; Indianapolis' Mike Vanderjagt, 2002; Denver's Matt Prater, 2011)...he is the first NFL kicker to tie a game with a field goal of 50-plus yards as time expired in the fourth quarter and kick an overtime field goal of 50-plus yards in the same game...set a new NFL record for most field goals of 53 yards or longer (six) after hitting his game-winning 53-yarder, the previous best was set by Jason Hanson with five in 2008...he now has seven field goals of 50-plus yards, he's now one shy of tying Morten Anderson's NFL record of seven set in 1995 and later fied by Jason Hanson in 2008.

COLLEGE: Was named All-American by six different organizations following his senior season...three-time selection to First-Team All-Mid America Intercollegiate Athletic Association and also earned MIAA Special Teams Player of the year as a senior...finished his career at Missouri Western after transferring from Nebraska-

Omaha when UNO dropped its football program.

PERSONAL: Played at Pius X High School in Lincoln...All-class, all-state selection as a placekicker as a junior and senior...set state mark for most field goals in a season with 12...converted 43-of-45 PATS and went 12-for-16 on field goals with a long of 52 yards... also lettered in soccer...a 2005 Sports Illustrated preseason high school All-American...majored in business...name is pronounced ZURR-line...participated in many community events, including the Taste of the NFL, Coach Fisher & Friends Celebrity Softball game and the All-Community Team Ticket program - 4th Down Fan Club.

GREG ZUERLEIN NFL STATISTICS



REGULAR SEASON Scoring														
Year	Team GP	FG	FGA	Pct.	Long	Block	XPM	XPA	Pct.	Block	Pts.			
2012	St. Louis Rams 16	23	31	74.2	60	0	26	26	100.0	0	95			
2013	St. Louis Rams 16	26	28	92.9	54	0	34	34	100.0	0	112			
2014	St. Louis Rams 16	24	30	80.0	56	1	34	35	97.1	0	106			
2015	St. Louis Rams 14	20	30	66.7	61	2	26	28	92.9	1	86			
2016	Los Angeles Rams 16	19	22	86.4	54	0	23	23	100.0	0	80			
2017	Los Angeles Rams 14	38	40	95.0	56	0	44	46	95.7	0	158			
2018	Los Angeles Rams 11	27	31	87.1	56	0	35	36	97.2	0	116			
<u>2019</u>	Los Angeles Rams 14	22	29	75.9	58	1	33	33	100.0	0	99			
Totals	117	199	241	82.6	61	4	256	262	97.7	1	852			
				Fie	ld Goals									
Year	Team	1-19	Pct.	20-29	Pct.	30-39	Pct.	40-49	Pct.	50+	Pct.			
2012	St. Louis Rams	1/1	100.0	4/4	4000	4.10	00.7	7/7	4000	7/40	53.8			
2013		1/ 1	100.0	4/4	100.0	4/6	66.7	7/7	100.0	7/13	55.6			
	St. Louis Rams	0/0	0.0	7/7	100.0	10/10	100.0	8/9	88.9	1/2	50.0			
2014	St. Louis Rams	0/0 1/1	0.0 100.0	7/7 6/7	100.0 85.7	10/10 10/12	100.0 83.3	8/9 2/3	88.9 66.7	1/2 5/7	50.0 71.4			
2015	St. Louis Rams St. Louis Rams	0/0 1/1 1/1	0.0 100.0 100.0	7/7 6/7 2/2	100.0 85.7 100.0	10/10 10/12 9/10	100.0 83.3 90.0	8/9 2/3 5/8	88.9 66.7 62.5	1/2 5/7 3/9	50.0 71.4 33.3			
2015 2016	St. Louis Rams St. Louis Rams Los Angeles Rams	0/0 1/1 1/1 0/0	0.0 100.0 100.0 0.0	7/7 6/7 2/2 5/5	100.0 85.7 100.0 100.0	10/10 10/12 9/10 9/9	100.0 83.3 90.0 100.0	8/9 2/3 5/8 3/4	88.9 66.7 62.5 75.0	1/2 5/7 3/9 2/4	50.0 71.4 33.3 100.0			
2015 2016 2017	St. Louis Rams St. Louis Rams Los Angeles Rams Los Angeles Rams	0/0 1/1 1/1 0/0 1/1	0.0 100.0 100.0 0.0 100.0	7/7 6/7 2/2 5/5 8/8	100.0 85.7 100.0 100.0 100.0	10/10 10/12 9/10 9/9 11/12	100.0 83.3 90.0 100.0 91.7	8/9 2/3 5/8 3/4 12/12	88.9 66.7 62.5 75.0 100.0	1/2 5/7 3/9 2/4 6/7	50.0 71.4 33.3 100.0 85.7			
2015 2016 2017 2018	St. Louis Rams St. Louis Rams Los Angeles Rams Los Angeles Rams Los Angeles Rams	0/0 1/1 1/1 0/0 1/1 0/0	0.0 100.0 100.0 0.0 100.0 0.0	7/7 6/7 2/2 5/5 8/8 9/9	100.0 85.7 100.0 100.0 100.0 100.0	10/10 10/12 9/10 9/9 11/12 10/10	100.0 83.3 90.0 100.0 91.7 100.0	8/9 2/3 5/8 3/4 12/12 4/6	88.9 66.7 62.5 75.0 100.0 66.7	1/2 5/7 3/9 2/4 6/7 4/6	50.0 71.4 33.3 100.0 85.7 60.0			
2015 2016 2017	St. Louis Rams St. Louis Rams Los Angeles Rams Los Angeles Rams	0/0 1/1 1/1 0/0 1/1	0.0 100.0 100.0 0.0 100.0	7/7 6/7 2/2 5/5 8/8	100.0 85.7 100.0 100.0 100.0	10/10 10/12 9/10 9/9 11/12	100.0 83.3 90.0 100.0 91.7	8/9 2/3 5/8 3/4 12/12	88.9 66.7 62.5 75.0 100.0	1/2 5/7 3/9 2/4 6/7	50.0 71.4 33.3 100.0 85.7			

	POSTSEASON Scoring Value For FOA FOA FOA Black Place														
Year	Team G	P FG	FGA	Pct.	Long	Block	XPM	XPA	Pct.	Block	Pts.				
2018	Los Angeles Rams 3	8	10	80.0	57	0	5	5	100.0	0	29				
Totals	3	8	10	80.0	57	0	5	5	100.0	0	29				
				Fie	eld Goals										
Year	Team	1-19	Pct.	20-29	Pct.	30-39	Pct.	40-49	Pct.	50+	Pct.				
2018	Los Angeles Rams	0/0	0.0	3/3	100.0	1/1	100.0	2/3	66.7	2/3	66.7				
Totals	<u> </u>	0/0	0.0	3/3	100.0	1/1	100.0	2/3	66.7	2/3	66.7				

Additional Career Statistics: Special Teams Tackles: Rams: 2018 (1), 2015 (2) 2014 (1), 2013 (1). Total: (4).

Regular Season Single Game Highs: Field Goals Made – 7, at Dallas (10/1/17) Field Goals Attempted – 7, at Dallas (10/1/17) Longest – 61, at Minnesota (11/8/15)

Postseason Single Game Highs: Field Goals Made – 4, at New Orleans (1/20/19) Field Goals Attempted – 4, at New Orleans (1/20/19) Longest – 57, at New Orleans (1/20/19)

GREG ZUERLEIN GAME-BY-GAME



2019 Los Angeles Rams										
Game	W/L	Pts	XP/XPA	FG/FGA	1-19	20-29	30-39	40-49	50+	Kick-By-Kick
at Car 9/8	W	12	3/3	3/4	0/0	1/1	0/0	1/2	1/1	49,56,27
NO 9/15	W	9	3/3	2/2	0/0	2/2	0/0	0/0	0/0	24,22
Cle 9/22	W	8	2/2	2/3	0/0	0/0	1/1	0/1	1/1	53,37
Tam 9/29	L	10	4/4	2/2	0/0	0/0	0/0	1/1	1/1	44,58
at Sea 10/3	L	11	2/2	3/4	0/0	0/0	2/2	1/2	0/0	47,32,36
SF 10/13	L	1	1/1	0/0	0/0	0/0	0/0	0/0	0/0	7- 7
at Atl10/20	W	13	4/4	3/4	0/0	2/2	0/0	0/1	1/1	55,25,20
Cin 10/27	W	6	3/3	1/1	0/0	1/1	0/0	0/0	0/0	23
at Pit 11/10	L	4	1/1	1/2	0/0	0/0	1/1	0/0	0/1	30
Chi 11/17	W	5	2/2	1/1	0/0	0/0	1/1	0/0	0/0	38
Bal 11/25	Ë	6	0/0	2/2	0/0	0/0	1/1	1/1	0/0	32,46
at Ari 12/1	W	10	4/4	2/3	0/0	1/1	1/1	0/1	0/0	27,33
Sea 12/8	W	4	4/4	0/1	0/0	0/0	0/1	0/0	0/0	
at Dal12/15	Ë	1	1/1	0/0	0/0	0/0	0/0	0/0	0/0	
at SF 12/21										
Ari 12/29										
Totals	8-6	96	27/27	18/23	0/0	7/7	8/10	4/9	4/5	

GREG ZUERLEIN GAME-BY-GAME CONT.



2018 Los Angeles Rams Game at Oak 9/10 Ari 9/16	W/L W W	Pts 15	XP/XPA 3/3	FG/FGA 4/5	1-19 0/0 Did N	20-29 3/3 lot Play	30-39 0/0	40-49 0/1	50+ 1/1	Kick-By-Kick 46WR, 20, 28, 55, 20
LAC 9/23 Min 9/27 at Sea 10/7	W W W				Ina Ina	ctive ctive ctive				
at Den10/14	W	40	4/4	0/0		ctive	0/0	0/0	0/0	25 27 22
at SF 10/21 GB 10/28	W	13 7	4/4 1/1	3/3 2/2	0/0 0/0	0/0 0/0	3/3 1/1	0/0 1/1	0/0 0/0	35, 37, 33 43, 35
at NO 11/4	L	9	3/3	2/3	0/0	0/0	1/1	0/0	1/2	51WR, 56. 34
Sea 11/11 KC 11/19	W	12 12	3/3 6/7	3/3 2/2	0/0 0/0	1/1 1/1	2/2 1/1	0/0 0/0	0/0 0/0	35, 37, 20 23, 33
at Det 12/2	W	12	3/3	3/3	0/0	1/1	0/0	2/2	0/0	24, 47, 48
at Chi 12/9 Phi 12/16	L L	6 11	0/0 2/2	2/3 3/3	0/0 0/0	1/1 0/0	0/0 2/2	0/1 1/1	1/1 0/0	27, 50 40UR 41, 36, 37
at Ari 12/23	W	7	4/4	1/2	0/0	1/1	0/0	0/0	0/1	57LU, 21
<u>SF 12/30</u> Totals	W 13-3	12 116	6/6 35/36	2/2 27/31	0/0 0/0	1/1 9/9	0/0 10/10	0/0 4/6	1/1 4/6	28, 51
	.00		00,00	2,,01	0/0	0.0	10/10	-110	-1.0	
2018 Postseason Game	W/L	Pts	XP/XPA	FG/FGA	1-19	20-29	30-39	40-49	50+	Kick-By-Kick
Dal 1/12/19 *	W	12	3/3	3/4	0/0 0/0	2/2	0/0	1/1	0/1	25, 23, 63WR, 44
at NO 1/20/19 ^ NE 2/3/2019 !	L	14 3	2/2 0/0	4/4 1/2	0/0	1/1 0/0	1/1 0/0	1/1 0/1	1/1 1/1	36, 24, 48, 57 53, 48WL
Totals	2-1	29	5/5	8/10	0/0	3/3	1/1	2/3	2/3	
* Denotes NFC Divisional Playoff	Game, ^ De	enotes NFC	Cnampionsn	p Playoii Gan	ne, ! Denote	s Super Bow	I LIII			
2017 Los Angeles Rams		_								
Game Ind 9/10	W/L W	Pts 14	XP/XPA 5/5	FG/FGA 3/3	1-19 0/0	20-29 0/0	30-39 1/1	40-49 1/1	50+ 1/1	Kick-By-Kick 50, 35, 44
Was 9/17	L	8	2/2	2/2	0/0	0/0	1/1	1/1	0/0	32, 40
at SF 9/21	W	11	5/5 2/2	2/2 7/7	1/1 0/0	0/0	0/0	1/1 4/4	0/0	48, 19
at Dal 10/1 Sea 10/8	L	23 4	2/2 1/1	1/2	0/0	1/1 0/0	2/2 1/2	0/0	0/0 0/0	49, 44, 44, 30, 28, 43, 33 35, 36WR
at Jax 10/15	W	9	3/3	2/2	0/0	1/1	0/0	0/0	1/1	56, 29
Ari 10/22 at NYG 11/5	W	15 15	3/3 6/6	4/4 3/3	0/0 0/0	1/1 1/1	2/2 0/0	0/0 2/2	1/1 0/0	23, 33, 53, 34 27, 46, 47
Hou 11/12	W	15	3/3	4/4	0/0	1/1	2/2	0/0	1/1	27, 33, 50, 33
at Min 11/19 NO 11/26	L W	1 14	1/1 2/2	0/0 4/5	0/0 0/0	0/0 1/1	0/0 0/0	0/0 2/2	0/0 1/2	50, 63SH, 46, 49, 26
at Ari 12/3	W	14	2/3	4/4	0/0	2/2	0/0	1/1	1/1	56, 20, 24, 41
Phi 12/10 at Sea 12/17	L W	5 10	0/0 4/5	0/0 2/2	0/0 0/0	0/0 0/0	0/0 2/2	0/0 0/0	0/0 0/0	36, 31
at Ten 12/24	VV	10	4/3	lnj	ured/Reserv	/e	212	0/0	0/0	30, 31
SF 12/31 Totals	10-4	158	44/46	lnj 38/40	ured/Resen 1/1	/e 8/8	11/12	12/12	6/7	
				33.13		0.0			•	
2016 Los Angeles Rams Game	W/L	Pts	XP/XPA	FG/FGA	1-19	20-29	30-39	40-49	50+	Kick-By-Kick
at SF 9/12	L	0	0/0	0/0	0/0	0/0	0/0	0/0	0/0	KICK-By-KICK
Sea 9/18	W	9	0/0	3/3	0/0	1/1	1/1	1/1	0/0	39, 28, 47
at TB 9/25 at Ari 10/2	W	7 5	4/4 2/2	1/1 1/1	0/0 0/0	0/0 1/1	0/0 0/0	0/0 0/0	1/1 0/0	53 29
Buf 10/9	Ļ	13	1/1	4/4	0/0	1/1	2/2	0/0	1/1	37, 32, 54, 22
at Det 10/16 NYG 10/23	L L	4 4	4/4 1/1	0/0 1/1	0/0 0/0	0/0 0/0	0/0 1/1	0/0 0/0	0/0 0/0	36
Car 11/6	L	4	1/1	1/3	0/0	1/1	0/0	0/0	0/2	55WR, 55WR, 25
at NYJ 11/13 Mia 11/20	W	9 4	0/0 1/1	3/3 1/2	0/0 0/0	1/1 0/0	2/2 0/0	0/0 1/2	0/0 0/0	20, 38, 34 46, 48LU
at NO 11/27	Ē	3	3/3	0/0	0/0	0/0	0/0	0/0	0/0	
at NE 12/4 Atl 12/11	L	4 2	1/1 2/2	1/1 0/0	0/0 0/0	0/0 0/0	0/0 0/0	1/1 0/0	0/0 0/0	44
at Sea 12/15	Ē	3	0/0	1/1	0/0	0/0	1/1	0/0	0/0	36
SF 12/24 Ari 1/1/17	L	3 6	3/3 0/0	0/0 2/2	0/0 0/0	0/0 0/0	0/0 2/2	0/0 0/0	0/0 0/0	37, 36
Totals	4-12	80	23/23	19/22	0/0	5/5	9/9	3/4	2/4	57,50
	7-12	00								
	712	00								
2015 St. Louis Rams			V=0/-							w. - w.
Game	W/L	Pts	XP/XPA 4/4	FG/FGA	1-19 0/0	20-29 0/0	30-39	40-49 0/0	50+ 0/0	Kick-By-Kick 33 37
Game Sea 9/13 at Was 9/20	W/L W L	Pts 10 4	4/4 1/1	2/2 1/1	0/0 0/0	0/0 0/0	2/2 0/0	0/0 0/0	0/0 1/1	33, 37 52
Game Sea 9/13 at Was 9/20 Pit 9/27	W/L W L L	Pts 10 4 6	4/4 1/1 0/0	2/2 1/1 2/2	0/0 0/0 0/0	0/0 0/0 1/1	2/2 0/0 0/0	0/0 0/0 1/1	0/0 1/1 0/0	33, 37 52 49, 27
Game Sea 9/13 at Was 9/20 Pit 9/27 at Ari 10/4 at GB 10/11	W/L W L L W L	Pts 10 4 6 6 4	4/4 1/1 0/0 3/3 1/1	2/2 1/1 2/2 1/1 1/4	0/0 0/0 0/0 0/0 0/0 0/0	0/0 0/0 1/1 0/0 0/0	2/2 0/0 0/0 1/1 0/0	0/0 0/0 1/1 0/0 1/1	0/0 1/1 0/0 0/0 0/3	33, 37 52 49, 27 30 42, 50B, 53WL, 63WL
Game Sea 9/13 at Was 9/20 Pit 9/27 at Ari 10/4 at GB 10/11 Cle 10/25	W/L W L W L W	Pts 10 4 6 6 4 6	4/4 1/1 0/0 3/3 1/1 3/3	2/2 1/1 2/2 1/1 1/4 1/3	0/0 0/0 0/0 0/0 0/0 0/0 0/0	0/0 0/0 1/1 0/0 0/0 0/0	2/2 0/0 0/0 1/1 0/0 1/2	0/0 0/0 1/1 0/0 1/1 0/0	0/0 1/1 0/0 0/0 0/0 0/3 0/1	33, 37 52 49, 27 30 42, 50B, 53WL, 63WL 39, 63WR, 35WR
Game Sea 9/13 at Was 9/20 Pit 9/27 at Ari 10/4 at GB 10/11	W/L W L L W L	Pts 10 4 6 6 4 6 5 12	4/4 1/1 0/0 3/3 1/1 3/3 2/2 0/0	2/2 1/1 2/2 1/1 1/4 1/3 1/2 4/5	0/0 0/0 0/0 0/0 0/0 0/0 0/0 0/0 0/0	0/0 0/0 1/1 0/0 0/0 0/0 0/0 0/0	2/2 0/0 0/0 1/1 0/0 1/2 1/1 1/1	0/0 0/0 1/1 0/0 1/1 0/0 0/1 1/2	0/0 1/1 0/0 0/0 0/3 0/1 0/0 2/2	33, 37 52 49, 27 30 42, 50B, 53WL, 63WL 39, 63WR, 35WR 38, 40B 61,35,45,48WR, 53
Game Sea 9/13 at Was 9/20 Pit 9/27 at Ari 10/4 at GB 10/11 Cle 10/25 SF 11/1 at Min 11/8 Chi 11/15	W/L W L W L W W	Pts 10 4 6 6 4 6 5 12 7	4/4 1/1 0/0 3/3 1/1 3/3 2/2 0/0 1/1	2/2 1/1 2/2 1/1 1/4 1/3 1/2 4/5 2/2	0/0 0/0 0/0 0/0 0/0 0/0 0/0 0/0 0/0 0/0	0/0 0/0 1/1 0/0 0/0 0/0 0/0 0/0 0/0 1/1	2/2 0/0 0/0 1/1 0/0 1/2 1/1 1/1	0/0 0/0 1/1 0/0 1/1 0/0 0/1 1/2 0/0	0/0 1/1 0/0 0/0 0/3 0/1 0/0 2/2 0/0	33, 37 52 49, 27 30 42, 50B, 53WL, 63WL 39, 63WR, 35WR 38, 40B 61,35,45,48WR, 53 26, 38
Game Sea 9/13 at Was 9/20 Pit 9/27 at Ari 10/4 at GB 10/11 Cle 10/25 SF 11/1 at Min 11/8 Chi 11/1/5 at Bal 11/22	W/L W L W L W L	Pts 10 4 6 6 4 6 5 12	4/4 1/1 0/0 3/3 1/1 3/3 2/2 0/0	2/2 1/1 2/2 1/1 1/4 1/3 1/2 4/5	0/0 0/0 0/0 0/0 0/0 0/0 0/0 0/0 0/0 0/0	0/0 0/0 1/1 0/0 0/0 0/0 0/0 0/0	2/2 0/0 0/0 1/1 0/0 1/2 1/1 1/1	0/0 0/0 1/1 0/0 1/1 0/0 0/1 1/2	0/0 1/1 0/0 0/0 0/3 0/1 0/0 2/2	33, 37 52 49, 27 30 42, 50B, 53WL, 63WL 39, 63WR, 35WR 38, 40B 61,35,45,48WR, 53
Game Sea 9/13 at Was 9/20 Pit 9/27 at Ari 10/4 at GB 10/11 Cle 10/25 SF 11/1 at Min 11/8 Chi 11/15 at Bal 11/22 at Cin 11/29 Ari 12/6	W/L	Pts 10 4 6 6 4 6 5 12 7 1	4/4 1/1 0/0 3/3 1/1 3/3 2/2 0/0 1/1 1/2	2/2 1/1 2/2 1/1 1/4 1/3 1/2 4/5 2/2 0/0	0/0 0/0 0/0 0/0 0/0 0/0 0/0 0/0 0/0 0/0	0/0 0/0 1/1 0/0 0/0 0/0 0/0 0/0 0/0 1/1 0/0	2/2 0/0 0/0 1/1 0/0 1/2 1/1 1/1 1/1 0/0	0/0 0/0 1/1 0/0 1/1 0/0 0/1 1/2 0/0 0/0	0/0 1/1 0/0 0/0 0/3 0/1 0/0 2/2 0/0 0/1	33, 37 52 49, 27 30 42, 50B, 53WL, 63WL 39, 63WR, 35WR 38, 40B 61,35,45,48WR, 53 26, 38
Game Sea 9/13 at Was 9/20 Pit 9/27 at Ari 10/4 at GB 10/11 Cle 10/25 SF 11/1 at Min 11/8 Chi 11/1/5 at Bal 11/22 at Cin 11/29 Ari 12/6 Det 12/13	W/L W L W L W L W W W W W W W W W W W W W	Pts 10 4 6 6 4 6 5 12 7 1	4/4 1/1 0/0 3/3 1/1 3/3 2/2 0/0 1/1 1/2	2/2 1/1 2/2 1/1 1/4 1/3 1/2 4/5 2/2 0/0	0/0 0/0 0/0 0/0 0/0 0/0 0/0 0/0 0/0 0/0	0/0 0/0 1/1 0/0 0/0 0/0 0/0 0/0 1/1 0/0	2/2 0/0 0/0 1/1 0/0 1/2 1/1 1/1 1/1 0/0	0/0 0/0 1/1 0/0 1/1 0/0 0/1 1/2 0/0 0/0	0/0 1/1 0/0 0/0 0/3 0/1 0/0 2/2 0/0 0/1	33, 37 52 49, 27 30 42, 50B, 53WL, 63WL 39, 63WR, 35WR 38, 40B 61,35,45,48WR, 53 26, 38 52WR
Game Sea 9/13 at Was 9/20 Pit 9/27 at Añi 10/4 at GB 10/11 Cle 10/25 SF 11/1 at Min 11/8 Chi 11/15 at Bal 11/22 at Cin 11/29 Ari 12/6 Det 12/13 TB 12/17 at Sea 12/27	W/L	Pts 10 4 6 6 4 6 5 12 7 1 3 7 5	4/4 1/1 0/0 3/3 1/1 3/3 2/2 0/0 1/1 1/2 3/3 4/4 2/3	2/2 1/1 2/2 1/1 1/4 1/3 1/2 4/5 2/2 0/0 0/0	0/0 0/0 0/0 0/0 0/0 0/0 0/0 0/0 0/0 0/0	0/0 0/0 1/1 0/0 0/0 0/0 0/0 0/0 1/1 0/0	2/2 0/0 0/0 1/1 0/0 1/2 1/1 1/1 1/1 0/0 0/0 0/0 0/0	0/0 0/0 1/1 0/0 1/1 0/0 0/1 1/2 0/0 0/0 0/0	0/0 1/1 0/0 0/0 0/3 0/1 0/0 2/2 0/0 0/1	33, 37 49, 27 30 42, 50B, 53WL, 63WL 39, 63WR, 35WR 38, 40B 61,35,45,48WR, 53 26, 38 52WR
Game Sea 9/13 at Was 9/20 Pit 9/27 at Ari 10/4 at GB 10/11 Cle 10/25 SF 11/1 at Min 11/8 Chi 11/15 at Bal 11/22 at Cin 11/29 Ari 12/6 Det 12/13 TB 12/17	W/L W L L W W L L L W W W	Pts 10 4 6 6 4 6 5 12 7 1 3 3 7	4/4 1/1 0/0 3/3 1/1 3/3 2/2 0/0 1/1 1/2	2/2 1/1 2/2 1/1 1/4 1/3 1/2 4/5 2/2 0/0	0/0 0/0 0/0 0/0 0/0 0/0 0/0 0/0 0/0 0/0	0/0 0/0 1/1 0/0 0/0 0/0 0/0 0/0 0/0 1/1 0/0	2/2 0/0 0/0 0/0 1/1 0/0 1/2 1/1 1/1 1/1 0/0 0/0	0/0 0/0 1/1 0/0 1/1 0/0 0/1 1/2 0/0 0/0 0/0	0/0 1/1 0/0 0/0 0/3 0/1 0/0 2/2 0/0 0/1	33, 37 52 49, 27 30 42, 50B, 53WL, 63WL 39, 63WR, 35WR 38, 40B 61,35,45,48WR, 53 26, 38 52WR

GREG ZUERLEIN GAME-BY-GAME CONT.



2014 St. Louis Rams										
Game	W/L	Pts	XP/XPA	FG/FGA	1-19	20-29	30-39	40-49	50+	Kick-By-Kick
Min 9/8	L	6	0/0	2/3	0/0	0/0	0/0	1/1	1/2	50WL, 56, 46
at TB 9/14	W	13	1/1	4/4	0/0	0/0	3/3	1/1	0/0	36,35,46,38
Dal 9/21	L	7	4/4	1/1	0/0	1/1	0/0	0/0	0/0	28
at PHI 10/5	L	4	4/4	0/0	0/0	0/0	0/0	0/0	0/0	
SF 10/13	L	5	2/2	1/1	0/0	0/0	1/1	0/0	0/0	38
Sea 10/19	W	4	4/4	0/1	0/0	0/0	0/0	0/0	0/1	52
at KC 10/26	L	1	1/1	0/1	0/0	0/0	0/1	0/0	0/0	38WR
at SF 11/2	W	7	1/1	2/2	0/0	0/0	2/2	0/0	0/0	37, 39
at Ari 11/9	L	2	2/2	0/0	0/0	0/0	0/0	0/0	0/0	,
Den 11/16	W	16	1/1	5/5	0/0	2/2	1/1	0/0	2/2	37,29,22,55,53
at SD 11/23	L	6	3/3	1/2	0/0	1/1	0/0	0/1	0/0	22,46B
Oak 11/30	W	10	7/7	1/1	0/0	0/0	1/1	0/0	0/0	38
at Was 12/7	W	4	1/2	1/3	0/0	0/1	1/2	0/0	0/0	28WR, 38WR, 34
Ari 12/11	L	6	0/0	2/2	1/1	1/1	0/0	0/0	0/0	24,19
NYG 12/21	L	9	3/3	2/2	0/0	1/1	0/0	0/0	1/1	51,20
at Sea 12/28	L	6	0/0	2/2	0/0	0/0	1/1	0/0	1/1	33,52
Totals	6-10	106	34/35	24/30	1/1	6/7	10/12	2/3	5/7	
2013 St. Louis Rams										
Game	W/L	Pts	XP/XPA	FG/FGA	1-19	20-29	30-39	40-49	50+	Kick-By-Kick
Ari 9/9	W	13	1/1	4/4	0/0	1/1	2/2	1/1	0/0	36, 25, 38, 48
at Atl 9/15	L	6	3/3	1/1	0/0	1/1	0/0	0/0	0/0	29
at Dal 9/22	L	1	1/1	0/0	0/0	0/0	0/0	0/0	0/0	
SF 9/26	L	3	0/0	1/1	0/0	0/0	0/0	1/1	0/0	40
Jax 10/6	W	10	4/4	2/2	0/0	0/0	2/2	0/0	0/0	32, 37
at Hou 10/13	W	8	5/5	1/1	0/0	0/0	0/0	1/1	0/0	42
at Car 10/20	L	7	1/1	2/2	0/0	1/1	0/0	1/1	0/0	28, 42
Sea 10/28	L	9	0/0	3/4	0/0	2/2	1/1	0/0	0/1	33, 28, 27, 50WR
Ten 11/3	L	3	3/3	0/1	0/0	0/0	0/0	0/1	0/0	44WR
at Ind 11/10	W	8	5/5	1/1	0/0	0/0	1/1	0/0	0/0	32
Chi 11/24	W	10	4/4	2/2	0/0	1/1	0/0	1/1	0/0	29, 40
at SF 12/1	L	7	1/1	2/2	0/0	0/0	1/1	1/1	0/0	43, 34
at Ari 12/8	L	4	1/1	1/1	0/0	0/0	0/0	1/1	0/0	44
NO 12/15	W	9	3/3	2/2	0/0	0/0	2/2	0/0	0/0	31, 35
TB 12/22	W	11	2/2	3/3	0/0	1/1	0/0	1/1	1/1	54, 25, 48
at Sea 12/29		3	0/0	1/1	0/0	0/0	1/1	0/0	0/0	<u>36</u>
Totals	7-9	112	34/34	26/28	0/0	7/7	10/10	8/9	1/2	
2012 St. Louis Rams		_								
Game	W/L	Pts	XP/XPA	FG/FGA	1-19	20-29	30-39	40-49	50+	Kick-By-Kick
at Det 9/9	L	11	2/2	3/3	0/0	1/1	0/0	2/2	0/0	48, 29, 46
Was 9/16	W	11	2/2	3/3	0/0	0/0	2/2	1/1	0/0	9, 33, 42
at Chi 9/23	L	6	0/0	2/2	0/0	0/0	0/0	1/1	1/1	56, 46
Sea 9/30	W	13	1/1	4/4	0/0	1/1	0/0	1/1	2/2	58, 48, 60, 24
Ari 10/4	W	5	2/2	1/1	0/0	0/0	0/0	0/0	1/1	53
at Mia 10/14	Ļ	6	0/0	2/5	0/0	0/0	1/2	1/1	0/2	48, 32, 52WL, 37WL, 66WL
GB 10/21	Ļ	8	2/2	2/2	0/0	0/0	0/0	1/1	1/1	50, 43
NE 10/28	Ļ	1	1/1	0/0	0/0	0/0	0/0	0/0	0/0	
at SF 11/11	Ţ	6	3/3	1/2	0/0	1/1	0/0	0/0	0/1	27, 58WR
NYJ 11/18	L	1	1/1	0/0	0/0	0/0	0/0	0/0	0/0	0711 10
at Ari 11/25	W	7	4/4	1/2	1/1	0/0	0/1	0/0	0/0	35WL, 19
SF 12/2	W	6	0/0	2/3	0/0	0/0	0/0	0/0	2/3	58WR, 53, 54
at Buf 12/9	W	1	1/1	0/0	0/0	0/0	0/0	0/0	0/0	
Min 12/16	L	2	2/2	0/0	0/0	0/0	0/0	0/0	0/1	57WR
at TB 12/23	W	4 7	4/4 1/1	0/0	0/0 0/0	0/0 1/1	0/0 1/1	0/0 0/0	0/0 0/1	E4\MD 00 05
at Sea 12/30	7-8-1	95		2/3 23/31	1/1	4/4	4/6			51WR, 39, 25
Totals	7-0-1	90	26/26	23/31	1/1	4/4	4/0	7/7	7/13	



TRANSACTIONS: Selected by the Rams in the fourth round (111th overall) of the 2018 NFL Draft (4/28/18).

PRO: Second-year pro out of Michigan State, played in 22 games with nine starts in his career, after playing 13 regular season games during his rookie campaign and all three postseason contests.

2019 SEASON: Second-year professional earned his first start at center in the 2019 season opener...at Pittsburgh (11/10): Started at center and played 13 offensive snaps before exiting with an injury...vs. Cincinnati (10/27): Started at center...helped provide a pocket for QB Jared Goff and WR Cooper Kupp to connect for 220 yards...kept Goff from being sacked for the second-straight game...at Atlanta (10/20): Started at center...helped provide a pocket for QB Jared Goff to throw for 268 yards and two touchdowns, without giving up a sack...vs. San Francisco (10/13): Started at center...helped pave the way for the Rams to march 56 yards down the field for an opening drive touchdown... at Seattle (10/3): Started at center...helped provide a pocket for QB Jared Goff to throw for 395 yards and no sacks...vs. Tampa Bay (9/29): Started at center...helped QB Jared Goff throw for a career-high 517 yards, only the third 500-plus yard passing output in franchise history...at Cleveland (9/22): Started at center... helped provide time for QB Jared Goff to throw for 269 yards and two touchdowns...vs. New Orleans (9/15): Started at center... helped the Rams rush for 115 yards...played all 70 offensive snaps...at Carolina (9/8): Made first NFL start...played all 77 offensive snaps...helped pave the way for the Rams to amass 166 yards rushing and average 5.2 yards per rushing attempt.

2018 SEASON: Played in 13 games during his rookie season in addition to three postseason games...at Oakland (9/10): Made NFL debut...played nine special teams snaps...vs. Arizona (9/16): Made offensive debut, playing seven snaps at center in the fourth quarter...vs. Minnesota (9/27): Played seven special teams snaps...at Seattle (10/7): Played six special teams snaps... at New Orleans (11/4): Played seven special teams snaps...
vs. Kansas City (11/19): Played nine special teams snaps...
at Detroit (12/2): Played six special teams snaps...at Chicago (12/9): Played three snaps at the center position, in addition to three special teams snaps...vs. Philadelphia (12/16): Played five special teams snaps...vs. Arizona (12/23): Played eight offensive snaps in the fourth quarter in addition to six special teams snaps throughout the game...vs. San Francisco (12/30): Played 18 snaps at the center position late in the game in addition to eight plays on special teams...Divisional Round vs. Dallas (1/12/19): Made postseason debut...played seven special teams snaps... Championship Round at New Orleans (1/20/19): Played seven special teams snaps...Super Bowl LIII (2/3/19): Played two special teams snaps.

COLLEGE: Four-year letter winner, played in 51 career games, including 38 starts (17 at center, 16 at left guard, five at right guard)...was voted a 2017 team captain...earned second-team All-Big Ten accolades three straight years (2015-17)... extremely durable lineman finished his career starting in 28 consecutive games, including all 13 games at center in 2017...

three-time Academic All-Big Ten honoree...versatile lineman played both guard spots and center throughout his collegiate career...as a senior in 2017, led the offensive line with 98 knockdowns...played a team-high 977 snaps...voted the team's most inspirational player (Biggie Munn Award) on offense... received the Downtown Coaches Club Award, given to the team's most outstanding offensive player and the Up Front Award (most outstanding lineman: offense)...named a semifinalist for the William V. Campbell Trophy, widely known as the 'Academic Heisman'...was the 2017 Michael R. Sadler Scholar-Athlete Award recipient (top Division I college football scholar-athlete in state of Michigan)...as a junior in 2016, was one of only three players on the team and the only offensive lineman to start all 12 games...named second-team All-Big Ten choice by the media and third-team pick by the coaches...appeared in all 14 games, including 12 starts (10 at left guard; two at center) as a sophomore in 2015...collected 82.5 knockdowns during the regular season, second most on the team...as a freshman in 2014, named a first-team Freshman All-American by the Football Writers Association of America and Scout.com.

PERSONAL: Three-year starter at Hinsdale Central for Coach Rich Tarka...earned first-team all-state honors (8A) from the Illinois High School Coaches Association and *Chicago Tribune* as a senior...two-time All-West Suburban Conference first-team honoree... also played on the defensive line recorded 16 tackles, including three for losses and 1.0 sack (11 yards), along with an interception and fumble recovery in 2013...first wrestler in Hinsdale Central history to win four state medals (second at 285 pounds in 2014; first at 285 in 2013; third at 285 in 2012; third at 215 in 2011)...as a junior, won the 2013 3A state wrestling championship at heavyweight (285 pounds), finishing the season with a perfect 48-0 record...nearly claimed back-to-back state titles at 285 pounds, but lost in overtime in the championship match; finished his senior year with a 45-2 record...ranked sixth nationally at 285 pounds by IntermatWrestle.com...also won the state title in the shot put in 2013...selected Chicago Sun-Times Male Athlete of the Year for 2013-14...was named the No. 1 Doings/Pioneer Press West Group sports story of 2013...son of John and Leslie Allen...his older brother, Jack, was a four-year letter winner (2012-15) and two-time first-team All-American center (2014-15) at Michigan State; he spent his rookie season (2016) in the NFL with the New Orleans Saints...his younger brother, Matt, is an offensive lineman at Michigan State...majored in economics.

Allen's Career Games/Starts:

Year	Teams	GP/GS
2019	Los Angeles Rams	9/9
2018	Los Angeles Rams	13/0
	Postseason	3/0
Totals		22/9
	Postseason	3/0



TRANSACTIONS: Signed to the Los Angeles Rams as a free agent (5/2/19)...waived from the Redskins practice squad (1/7/19)... signed to the Redskins practice squad (11/26/18)...waived by the Titans (9/1/18)...activated to the Titans roster from practice squad (12/9/17)...added to the Titans practice squad (10/5/17)...waived by the Titans (10/3/17)...signed with the Titans (5/15/17).

PRO: First-year pro, appeared in one regular season game for the Titans during the 2017 season.

2018 SEASON: Spent the final four weeks of the regular season on the Redskins practice squad...a member of the Titans for the offseason and training camp.

2017 SEASON: Spent time on Tennessee's practice squad and active roster...apperaed in one game, a Week 14 contest at Arizona...did not record any stats.

COLLEGE: A two-time First-Team All-Big 12 selection at TCU...played in 43 games for the Horned Frogs, totaling 133 tackles (64 solo), 27.5 tackles for loss, 19.0 sacks, four fumble recoveries, three forced fumbles, three passes defensed and

one interception...in 2016, received First-Team All-Big 12 and Academic All-Big 12 recognition...played as a graduate student after earning his degree in May 2016...played in 13 games... recorded 49 tackles (25 solo) and 8.0 sacks...in 2017, as a junior, started all 13 games ...named First-Team All-Big 12 and Second-Team Associated Press All-Big 12...posted 47 tackles (25 solo), with 11.5 tackles for loss and 9.0 sacks...recorded three fumble recoveries and two pass breakups with a forced fumble...as a sophomore in 2014, appeared in all 13 games, including seven starts...totaled 33 tackles (10 solo) on the year with five for loss... found the end zone with a 33-yard interception return...redshirted his second season on campus in 2013...as a true freshman in 2012, appeared in four games, adding depth on the defensive line...made four solo tackles on the year.

PERSONAL: Prepped at Marcus High School...totaled 51 tackles, including 13.0 sacks, as a senior...named First-team All-District 8-5A his final year as a prep...received honorable-mention all-state



TRANSACTIONS: Signed by the Rams as an undrafted rookie free agent (5/14/19).

COLLEGE: Played in 35 games in his four years at Texas A&M... registered 112 tackles (55 solo)...added 23.5 tackles for loss and 17.0 sacks resulting in 90 yards lost...as a senior in 2018, started all 13 games and led the Aggies and was tied for sixth in the SEC with 6.5 sacks resulting in 34 yards lost...ranked third in the SEC tackles for loss with 10.5 for 38 yards...led the Aggies with five QB hurries...in 2017, as a junior, led the team with 10.5 sacks and was second in tackles for loss at 12.0...ranked fourth on the team with 56 tackles...named SEC Defensive Lineman of

the Week after recording five tackles, 2.0 sacks and a QB hurry against Arkansas...as a sophomore in 2016, transitioned from linebacker to defensive end...played in four games...contributed three tackles, including one for a loss of nine yards...added a QB hurry...as a freshman in 2015, contributed three tackles while seeing action in five games.

PERSONAL: Coached by Joey McCullough at Plano East High School...earned All-District honors for three seasons...named All-Collin County Utility Player of the Year by *The Plano Courier* after making 42 tackles, 2.0 sacks and 32 QB pressures, while seeing action at defensive end, linebacker and running back.



TRANSACTIONS: Selected by the Rams in the seventh round (224th overall) of the 2015 NFL Draft (5/2/15).

PRO: Fifth-year pro has played in 69 games with five starts... recorded 26 special teams tackles...a standout special teams performer...earned first-career start in 2017 Week 17 contest against San Francisco.

2019 SEASON: Enters his fifth season with the Rams during the 2019 season...at Pittsburgh (11/10): Declared inactive... vs. Cincinnati (10/27): Declared inactive...at Atlanta (10/20): Declared inactive...vs. San Francisco (10/13): Played 25 snaps on special teams (96 percent)...at Seattle (10/3): Declared inactive after suffering an injury against Tampa Bay...vs. Tampa Bay (9/29): Started at linebacker...made two tackles before missing the remainder of the game with a shoulder injury... at Cleveland (9/22): Started at linebacker...finished the game with one tackle...played 12 defensive snaps (17 percent) and 13 special teams snaps (54 percent)...vs. New Orleans (9/15): Started at linebacker...finished with four tackles (three solo)... played 24 snaps (37 percent) defensively and 15 snaps (56 percent) on special teams...at Carolina (9/8): Recorded three tackles, (one solo)...added a tackle on special teams...played 25 snaps defensively (37 percent).

2018 SEASON: Appeared in all 16 regular season games and three postseason contests including Super Bowl LIII...saw action at linebacker and served as a special teams contributor...compiled 10 total tackles (six solo) and one pass defensed...notched four special teams tackles for the second consecutive season...vs. Arizona (9/16): Saw action at linebacker and special teams... recorded three solo tackles on defense...at San Francisco (10/21): Saw action on defense and special teams...notched two tackles (one solo) and one pass deflection on defense...at New Orlean's (11/4): Saw action at linebacker and on special teams...recorded one solo tackle on defense and made one solo special teams tackle...vs. Kansas City (11/19): Saw significant action on special teams...notched a season-high three special teams tackles...at Arizona (12/23): Saw action on defense and special teams...registered one solo tackle on defense...vs. San Francisco (12/30): Saw action on defense and special teams... tallied three assisted tackles on defense...Divisional Round vs. Dallas (1/12/19): Saw action on defense and special teams... tallied one solo tackle on defense, his first career postseason tackle...Championship Round at New Orleans (1/20/19): Saw significant action on special teams...notched three special teams tackles (one solo)...Super Bowl LIII (2/3/19): Saw significant action on special teams.

2017 SEASON: Played in all 16 games of the regular season and one postseason...saw action at linebacker and served as a contributor on special teams...notched a career-high 11 tackles (eight solo), one sack, one pass defensed, and one forced fumble...at Arizona (12/3): Saw action at linebacker for an injured Alec Ogletree and on special teams...recorded four tackles (one solo), one pass defensed, and his first career sack... at Seattle (12/17): Saw action at linebacker and special teams...recorded two solo tackles on defense...vs. San Francisco

(12/31): Started at linebacker and played on special teams... notched four solo tackles...Wild Card vs. Atlanta (1/6/18): Saw action at linebacker...recorded one tackle and one forced fumble on special teams.

2016 SEASON: Served as a major contributor on special teams... finished second on the team with 10 special teams tackles...at Tampa Bay (9/25): Saw action at linebacker, and recorded one special teams tackle.at Arizona (10/2): Recorded two special teams tackles...at Detroit (10/16): Saw action at linebacker and recorded a tackle on special teams...vs. New York Giants (10/23): Recorded two special teams tackles...vs. Carolina (11/6): Registered one special teams tackle...at New York Jets (11/13): Tallied one special teams tackle...at New England (12/4): Recorded one special teams tackle...at Seattle (12/15): Recorded his first pass defensed of his career...vs. San Francisco (12/26): Racked up his 10th special teams tackle of the season...

2015 SEASON: Played in 16 games...saw action on special teams and made seven tackles...vs. Seattle (9/13): Made his NFL debut...saw action on special teams and made one tackle... at Baltimore (11/22): Saw action on special teams...tallied two tackles.

COLLEGE: All-American linebacker and three-time All-Big 12 honoree...made 322 career tackles, 24 for loss and 26 quarterback hurries...member of winningest class in school history, in five seasons with program...part of school-record five straight bowl teams, two conference championships (2013 & 2014 Big 12 titles), two bowl wins in four seasons of play following redshirt year - 26-1 home record (40-12 overall)...started 32 of 48 career games as three-year starting linebacker and quarterback of the defense...named All-America as senior and All-Big 12 in 2012, 2013 and 2014...led Big 12 in tackles (9.5 per game) in 2012... selected second team by AP, coaches, ESPN, Athlon, Phil Steele and Waco Tribune-Herald...elected 2013 Lott IMPACT Trophy quarter-finalist...scored first career touchdown on 91-yard fumble return (second longest in BU history) in win over Buffalo...served as a redshirt freshman in 2011...was a true freshman in 2010.

PERSONAL: Name pronounced "HAY-gur"...all-state linebacker/ running back from Westlake High School in Austin, Texas... named first-team AP Class 5A linebacker as senior in 2009 after leading WHS to 13-3 record, DI state runner-up finish and No. 3 final ranking...named 2009 District 25-5A Defensive MVP...totaled 158 tackles, 15 tackles-for-loss, eight sacks, one interception, four quarterback pressures and seven pass breakups as senior... also credited with 13 rushing touchdowns in 2009...totaled 59 tackles and two interceptions as junior in 2008 in first season as starter on 9-5 Westlake squad ... earned 2008 first-team All-District 25-5A honors at linebacker...also had 250 rushing yards and 116 receiving yards as junior...son of Britt and Bridgette Hager... born in Austin, Texas...father, Britt, is former Texas All-American and played linebacker with the Philadelphia Eagles, Denver Broncos and St. Louis Rams...graduated in December 2014 with Bachelor's degree in health, human performance and recreation studies.

BRYCE HAGER NFL STATISTICS



	REGULAR SEASON														
			Tackle	es					Inter	ception	S		Fum	nbles	
Year	Team	G/S	Total	Solo	Asst.	Sacks	Yards	Int.	Yards	Long	TD	PD	FF	FR	Yards
2015	St. Louis Rams	16/0	0	0	0	0.0	0.0	0	0	0	0	0	0	0	0
2016	Los Angeles Rams	16/0	0	0	0	0.0	0.0	0	0	0	0	1	0	0	0
2017	Los Angeles Rams	16/1	11	8	3	1.0	4.0	0	0	0	0	1	1	1	0
2018	Los Angeles Rams	16/0	10	6	4	0.0	0.0	0	0	0	0	1	0	0	0
2019	Los Angeles Rams	5/4	10	4	6	0.0	0.0	0	0	0	0	1	0	0	0
Totals	· ·	69/5	31	18	13	1.0	4.0	0	0	0	0	3	1	1	0

		Tack	les					Inter	ception		Fumbles				
Year	Team	G/S	Total	Solo	Asst.	Sacks	Yards	Int.	Yards	Long	TD	PD	FF	FR	Yards
2017	Los Angeles Rams	1/0	0	0	0	0.0	0.0	0	0	0	0	0	0	0	0
2018	Los Angeles Rams	3/0	1	1	0	0.0	0.0	0	0	0	0	0	0	0	0
Totals	3	4/0	1	1	0	0.0	0.0	0	0	0	0	0	0	0	0

Additional Career Statistics: Special Teams Tackles: 2019 (1), 2018 (4), 2017 (4), 2015 (7), 2016 (10), Postseason 2018 (3), 2017 (1).

BRYCE HAGER GAME-BY-GAME



2019 Los a Game at Car 9/8 NO 9/15 at Cle 9/22 TB 9/29 at Sea 10/3 SF 10/13 at Ali 10/20 Cin 10/27 at Pit 11/10 Chi 11/17 Bal 11/25 at Ari 12/1 sea 12/8 at Dal 12/15 at SF TBD	Ange W/L W L L W W L	P/S 1/1 1/1 1/1 1/1 1/1 0/0 1/0	Ram T 3 4 1 2 0	18 8 1 3 0 0	A 2 1 1 2 0	Sk 0.0 0.0 0.0 0.0 0.0	0.0 Ir Ir	Int 0 0 0 0 nactiv 0 nactiv nactiv	0 /e /e	Lg 0 0 0 0 0	TD 0 0 0 0 0 0	PD 0 0 0 0 0 0	FF 0 0 0 0 0	FR 0 0 0 0 0 0	Yds 0 0 0 0
Ari 12/29 Totals	5-4	5/4	10	4	6	0.0	0.0	0	0	0	0	0	0	0	0

2017	Los	Angles	Rams

Game	W/L	P/S	Т	S	Α	Sk	Yds	Int	Yds	Lg	TD	PD	FF	FR	Yds
Ind 9/10	W	1/0	0	0	0	0.0	0.0	0	0	Ō	0	0	0	0	0
Was 9/17	L	1/0	0	0	0	0.0	0.0	0	0	0	0	0	0	0	0
at SF 9/21	W	1/0	0	0	0	0.0	0.0	0	0	0	0	0	0	0	0
at Dal 10/1	W	1/0	0	0	0	0.0	0.0	0	0	0	0	0	0	0	0
Sea 10/8	L	1/0	0	0	0	0.0	0.0	0	0	0	0	0	0	0	0
at Jax 10/15	W	1/0	0	0	0	0.0	0.0	0	0	0	0	0	0	0	0
Ari 10/22	W	1/0	0	0	0	0.0	0.0	0	0	0	0	0	0	0	0
at NYG 11/5	W	1/0	1	1	0	0.0	0.0	0	0	0	0	0	0	0	0
Hou 11/12	W	1/0	0	0	0	0.0	0.0	0	0	0	0	0	0	0	0
at Min 11/19	L	1/0	0	0	0	0.0	0.0	0	0	0	0	0	0	0	0
NO 11/26	W	1/0	0	0	0	0.0	0.0	0	0	0	0	0	0	0	0
at Ari 12/3	W	1/0	4	1	3	1.0	4.0	0	0	0	0	1	0	0	0
Phi 12/10	L	1/0	0	0	0	0.0	0.0	0	0	0	0	0	0	0	0
at Sea 12/17	W	1/0	2	2	0	0.0	0.0	0	0	0	0	0	0	0	0
at Ten 12/24	W	1/0	0	0	0	0.0	0.0	0	0	0	0	0	0	0	0
SF 12/31	L_	1/1	4	4	0	0.0	0.0	0	0	0	0	0	1_	1	0
Totals	11-5	16/1	11	8	3	1.0	4.0	0	0	0	0	1	1	1	0

Game	VV/L	P/5		3	Α	SK	ras	IΠτ	ras	Lg	טו	עץ	FF	ΓK	ras
Atl 1/6/18 *	L	1/0	0	0	0	0.0	0.0	0	0	ō	0	0	0	0	0
Totals	0-1	1/0	0	0	0	0.0	0.0	0	0	0	0	0	0	0	0
* D 4 NIC	-C \A/:I-	10	0												

2018	Los	Ange	les	Rams
2010	_03	Aligo	103	Ilaiii

Game	W/L	P/S	Ť	S	Α	Sk	Yds	Int	Yds	Lg	TD	PD	FF	FR	Yds
at Oak 9/10	W	1/0	0	0	0	0.0	0.0	0	0	0	0	0	0	0	0
Ari 9/16	W	1/0	3	3	0	0.0	0.0	0	0	0	0	0	0	0	0
LAC 9/23	W	1/0	0	0	0	0.0	0.0	0	0	0	0	0	0	0	0
Min 9/27	W	1/0	0	0	0	0.0	0.0	0	0	0	0	0	0	0	0
at Sea 10/7	W	1/0	0	0	0	0.0	0.0	0	0	0	0	0	0	0	0
at Den 10/14	W	1/0	0	0	0	0.0	0.0	0	0	0	0	0	0	0	0
at SF 10/21	W	1/0	2	1	1	0.0	0.0	0	0	0	0	1	0	0	0
GB 10/28	W	1/0	0	0	0	0.0	0.0	0	0	0	0	0	0	0	0
at NO 11/4	L	1/0	1	1	0	0.0	0.0	0	0	0	0	0	0	0	0
Sea 11/11	W	1/0	0	0	0	0.0	0.0	0	0	0	0	0	0	0	0
KC 11/19	W	1/0	0	0	0	0.0	0.0	0	0	0	0	0	0	0	0
at Det 12/2	W	1/0	0	0	0	0.0	0.0	0	0	0	0	0	0	0	0
at Chi 12/9	L	1/0	0	0	0	0.0	0.0	0	0	0	0	0	0	0	0
Phi 12/16	L	1/0	0	0	0	0.0	0.0	0	0	0	0	0	0	0	0
at Ari 12/23	W	1/0	1	1	0	0.0	0.0	0	0	0	0	0	0	0	0
SF 12/30	W	1/0	3	0	3	0.0	0.0	0	0	0	0	0	0	0	0
Totals	13.3	16/0	10	6	4	0.0	0.0	0	0	0	0	1	0	0	0

2018 Post Season

20101 031 00	uson														
Game	W/L	P/S	Т	s	Α	Sk	Yds	Int	Yds	Lg	TD	PD	FF	FR	Yds
Dal 1/12/19*	W	1/0	1	1	0	0.0	0.0	0	0	Õ	0	0	0	0	0
at NO 1/20/19	^ W	1/0	0	0	0	0.0	0.0	0	0	0	0	0	0	0	0
NE 2/3/19!	L	1/0	0	0	0	0.0	0.0	0	0	0	0	0	0	0	0
Totals	2-1	3/0	1	1	0	0.0	0.0	0	0	0	0	0	0	0	0
* Denotes NF0	C Divis	sional	Play	off G	ame,	^ Dei	notes	NFC	Cham	pions	ship G	ame,	! De	enote	s

2016 Los Angeles Rams

Game	W/L	P/S	Т	S	Α	Sk	Yds	Int	Yds	Lg	TD	PD	FF	FR	Yds
at SF 9/12	L	1/0	0	0	0	0.0	0.0	0	0	Õ	0	0	0	0	0
Sea 9/18	W	1/0	0	0	0	0.0	0.0	0	0	0	0	0	0	0	0
at TB 9/25	W	1/0	0	0	0	0.0	0.0	0	0	0	0	0	0	0	0
at Ari 10/2	W	1/0	0	0	0	0.0	0.0	0	0	0	0	0	0	0	0
Buf 10/9	L	1/0	0	0	0	0.0	0.0	0	0	0	0	0	0	0	0
at Det 10/16	L	1/0	0	0	0	0.0	0.0	0	0	0	0	0	0	0	0
NYG 10/23	L	1/0	0	0	0	0.0	0.0	0	0	0	0	0	0	0	0
Car 11/6	L	1/0	0	0	0	0.0	0.0	0	0	0	0	0	0	0	0
at NYJ 11/13	W	1/0	0	0	0	0.0	0.0	0	0	0	0	0	0	0	0
Mia 11/20	L	1/0	0	0	0	0.0	0.0	0	0	0	0	0	0	0	0
at NO 11/27	L	1/0	0	0	0	0.0	0.0	0	0	0	0	0	0	0	0
at NE 12/4	L	1/0	0	0	0	0.0	0.0	0	0	0	0	0	0	0	0
Atl 12/11	L	1/0	0	0	0	0.0	0.0	0	0	0	0	0	0	0	0
at Sea 12/15	L	1/0	0	0	0	0.0	0.0	0	0	0	0	1	0	0	0
SF 12/24	L	1/0	0	0	0	0.0	0.0	0	0	0	0	0	0	0	0
<u>Ari 1/1/17</u>	L	1/0	0	0	0	0.0	0.0	0	0	0	0	0	0	0	0
Totals	4-12	16/0	0	0	0	0.0	0.0	0	0	0	0	1	0	0	0

2015 St. Lo	ouis	Ram	ıs												
Game	W/L	P/S	Т	S	Α	Sk	Yds	Int	Yds	Lg	TD	PD	FF	FR	Yds
Sea 9/13	W	1/0	0	0	0	0.0	0.0	0	0	0	0	0	0	0	0
at Was 9/20	L	1/0	0	0	0	0.0	0.0	0	0	0	0	0	0	0	0
Pit 9/27	L	1/0	0	0	0	0.0	0.0	0	0	0	0	0	0	0	0
at Ari 10/4	W	1/0	0	0	0	0.0	0.0	0	0	0	0	0	0	0	0
at GB 10/11	L	1/0	0	0	0	0.0	0.0	0	0	0	0	0	0	0	0
Cle 10/25	W	1/0	0	0	0	0.0	0.0	0	0	0	0	0	0	0	0
SF 11/1	W	1/0	0	0	0	0.0	0.0	0	0	0	0	0	0	0	0
at Min 11/8	L	1/0	0	0	0	0.0	0.0	0	0	0	0	0	0	0	0
Chi 11/15	L	1/0	0	0	0	0.0	0.0	0	0	0	0	0	0	0	0
at Bal 11/22	L	1/0	0	0	0	0.0	0.0	0	0	0	0	0	0	0	0
at Cin 11/29	L	1/0	0	0	0	0.0	0.0	0	0	0	0	0	0	0	0
Ari 12/6	L	1/0	0	0	0	0.0	0.0	0	0	0	0	0	0	0	0
Det 12/13	W	1/0	0	0	0	0.0	0.0	0	0	0	0	0	0	0	0
TB 12/17	W	1/0	0	0	0	0.0	0.0	0	0	0	0	0	0	0	0
at Sea 12/27	W	1/0	0	0	0	0.0	0.0	0	0	0	0	0	0	0	0
at SF 1/3	L	1/0	0	0	0	0.0	0.0	0	0	0	0	0	0	0	0
Totals	7-9	16/0	0	0	0	0.0	0.0	0	0	0	0	0	0	0	0



TRANSACTIONS: Selected by the Rams in the third round (91st overall) of the 2017 NFL Draft (4/29/17).

PRO: Third-year pro, has played in all 38 regular season games (32 starts) and four postseason contests (four starts) for the Rams since being drafted in 2017...started 11 contests as a rookie... snared first-career interception in first-career start against Seattle (10/8/17) and returned it 69 yards.

2019 SEASON: Enters third professional year as a leader in Rams' defensive backfield... at Atlanta (10/20): Placed on injured reserve after sustaining a shoulder injury in Week 6 against San Francisco...vs. San Francisco (10/13): Recorded nine tackles (four solo) while playing 62 defensive snaps (79 percent)... at Seattle (10/3): Recorded five tackles (two solo)...played 66 defensive snaps (89 percent)...also played seven special teams snaps...vs. Tampa Bay (9/29): Started at safety and recorded 11 tackles (six solo)...played 73 defensive snaps (99 percent)... at Cleveland (9/22): Started at safety and played all 72 snaps defensively...recorded a team-high nine tackles...intercepted Browns QB Baker Mayfield in the final minute of the game to seal the win...second time in his career he tallied an interception in consecutive games...added one pass defensed...vs. New Orleans (9/15): Intercepted Saints QB Drew Brees on opening drive of the game...tallied six tackles (four solo)...one tackle for loss and one pass defended...played 63 snaps defensively (97 percent)...at Carolina (9/8): Recorded 11 tackles in start at safety (six solo)...added one tackle for loss...one of two players to play all 67 defensive snaps for L.A.

2018 SEASON: Started all 16 regular season games and three postseason contests, including Super Bowl LIII...posted a careerhigh 119 tackles (82 solo), 11 passes defensed, four interceptions and one forced fumble...his 119 tackles were the second-most by a non-linebacker in the NFL this season...at Oakland (9/10): Started at safety...recorded nine tackles (six solo)...notched two passes defensed and one interception in the endzone to halt a scoring drive...vs. Chargers (9/23): Recorded four tackles (two solo) and forced his first career fumble...played all 52 defensive snaps...vs. Minnesota (9/27): Notched a team-high 11 tackles (six solo) and two pass deflections...played all 74 defensive snaps...at Seattle (10/7): Started at strong safety...tallied six tackles (three solo) and one quarterback hit...played all 60 defensive snaps... at Denver (10/14): Started at safety and saw action on special teams...recorded four tackles (two solo), one pass defensed, one quarterback hit and one interception...marked his second interception of 2018 and set a new season high...played all 66 defensive snaps...at San Francisco (10/21): Started at safety and saw action on special teams...notched two tackles (two solo) on defense, one pass defensed and one interception...vs. Seattle (11/11): Started at strong safety... compiled six tackles (four solo) on defense and one special teams tackle...vs. Kansas City (11/19): Started at strong safety and saw action on special teams...paced the team with 11 total tackles on defense (nine solo), including one for loss...played all 72 defensive snaps...at Detroit (12/2): Started at strong safety and saw action on special teams...posted a team-best 12 tackles (10 solo)...played all 72 defensive snaps...at Chicago (12/9): Started at strong safety... totaled six tackles (five solo) including one for loss, one pass defensed and one interception (fourth of season, fifth of career)...

played 70-of-71 defensive snaps...vs. Philadelphia (12/16): Started at strong safety...played all 64 defensive snaps...led the team in total tackles (14) and solo tackles (11), both new single-game career-highs...added one pass defensed...eclipsed the 100-tackle mark for the first time in his career...vs. San Francisco (12/30): Started at strong safety...led the team with eight tackles (five solo)...added one pass defensed...Divisional Round vs. Dallas (1/12/19): Started at safety...shared the team lead with seven tackles (four solo)...played all 58 defensive snaps... Championship Round at New Orleans (1/20/19): Started at safety...notched four tackles (three solo), one pass defensed and first-career postseason interception...played all 67 defensive snaps...Super Bowl LIII (2/3/19): Started at safety...compiled seven tackles (five solo).

2017 SEASON: Played in all 16 games of the regular season with 11 starts and one postseason start...finished the regular season with 91 tackles, 11 passes defensed, one interception and one tackle for loss...at San Francisco (9/21): Saw action at defensive back and on special teams...recorded two special teams tackles... vs. Seattle (10/8): Started at safety first-career start and saw action on special teams...notched his first career interception and returned it 69 yards for the 10th longest interception return in Rams history...added six tackles on defense including two solo stops and 2 pass breakups...at Jacksonville (10/15): Started at safety and saw action on special teams...notched five tackles (three solo) and two passes defensed...at Minnesota (11/19): Started at safety and saw action on special teams...recorded 12 tackles (seven solo)...vs. New Orleans (11/26): Started at safety and saw action on special teams...recorded six solo tackles and two passes defensed...at Arizona (12/3): Started at safety and saw action on special teams...tallied eight tackles (six solo) and two passes defensed...vs. Philadelphia (12/10): Started at safety and saw action on special teams...recorded a team-leading 13 tackles (six solo) and two passes defensed...at Seattle (12/17): Started at safety and saw action on special teams...totaled a team-leading six tackles (two solo) and one pass defensed...Wild Card vs. Atlanta (1/6/18): Started at safety...totaled six tackles (four solo).

COLLEGE: Started all 13 games at free safety as a senior in 2016...served as a team captain...finished the season second on the Eagles with 77 tackles...led the team with three interceptions, racking up 47 return yards...notched 2.5 tackles for a loss, 1.0 sack, nine pass breakups, two fumbles recovered and one forced...tied for third in the ACC with three interception returns ... part of a defense that ranked on eight top 10 lists, including ninth in total defense (314.2 yards/game), second in sacks (3.62 sacks/ game) and 10th in turnovers gained (27)...notched a single-game high 12 tackles (12/26/16)...started all 12 games in 2015...played the first nine games at strong safety before starting the last three games at left corner back ...totaled 63 tackles, three interceptions. two forced fumbles, three pass breakups and one blocked kick... member of the BC defense that ranked No. 1 nationally in total yards (254.3), and part of the Eagles' defensive backfield that was ranked fifth nationally in passing efficiency allowed (104.66)... played in eight games as a sophomore with two starts...recorded 25 tackles on the season, including 28 solo stops...saw action in 12 games at cornerback and on special teams as a freshman.

PERSONAL: Earned First Team all-County and Second Team All-State accolades...All-Gazette First-Team honoree...recorded 50 tackles, six tackles for loss, five interceptions and 13 pass break ups as a senior...named team captain as a senior...played for head coach Bryan Pierre...also played basketball and served as captain as a sophomore...enrolled as a communication major in

the Morrissey College of Arts and Sciences...recipient of the Jay McGillis '93 Memorial Scholarship Fund in 2016...John and his older brother Travis are the children of Tanya and John Johnson.

JOHN JOHNSON III NFL STATISTICS



					RE(GULAR	SEASO	ON							
			Tackle	es					Inter	ception	S		Fur	nbles	
Year	Team	Asst.	Sacks	Yards	Int.	Yards	Long	TD	PD	FF	FR	Yards			
2017	Los Angeles Rams	16/11	91	55	36	0.0	0.0	1	69	69	0	11	0	0	0
2018	Los Angeles Rams	16/16	119	82	37	0.0	0.0	4	46	35	0	11	1	0	0
2019	Los Angeles Rams	6/5	51	24	27	0.0	0.0	2	0	0	0	2	0	0	0
Totals	· ·	38/32	261	161	100	0.0	0.0	7	115	69	0	23	1	0	0

POSTSEASON Tackles Interceptions **Fumbles** G/S TD PD Year Solo Asst. Yards Long FF **Yards** Team Total Sacks Yards Int. FR 2017 Los Angeles Rams 1/1 6 0.0 0.0 0 0 <u>201</u>8 <u>18</u> 3/3 0 Los Angeles Rams Totals 4/4 24 0.0 0.0

Additional Career Statistics: Special Teams Tackles: 2018 (1); 2017 (5).

Regular Season Single Game Highs:

Total Tackles – 14, vs. Philadelphia (12/16/18) Solo Tackles – 11, vs. Philadelphia (12/16/18)

Postseason Single Game Highs:

Game Atl 1/6/18 Totals

0-1 1/1

Total Tackles – 7, twice, last vs. New England (2/3/19, Super Bowl LIII) Solo Tackles – 5, vs. New England (2/3/19, Super Bowl LIII)

JOHN JOHNSON III GAME-BY-GAME



2019 Los A	Ange	les	Ran	าร											
Game	W/L	P/S	Т	S	Α		Yds		Yds	Lg	TD	PD	FF	FR	Yds
at CAR 9/8	W	1/1	11	6	5	0.0	0.0	0	0	0	0	0	0	0	0
NO 9/15	W	1/1	6	4	2	0.0	0.0	1	0	0	0	1	0	0	0
at Cle 9/22	W	1/1	9	2	7	0.0	0.0	1	0	0	0	1	0	0	0
TB 9/29	L	1/1	11	6	5	0.0	0.0	0	0	0	0	0	0	0	0
at Sea 10/3	L	1/0	5	2	3	0.0	0.0	0	0	0	0	0	0	0	0
SF 10/13	L	1/1	9	4	5	0.0	0.0	0	0	0	0	0	0	0	0
at Atl 10/20	W						Inju	ıred	Reser	ve					
Cin 10/27															
at Pit 11/10															
Chi 11/17															
Bal 11/25															
at Ari 12/1															
Sea 12/8															
at Dal 12/15															
at SF TBD															
<u>Ari 12/29</u>															
Totals	4-3	6/5	51	24	27	0.0	0.0	2	0	0	0	2	0	0	0

2017 Los	Ange	les l	Ran	าร											
Game	W/Ľ	P/S	Т	S	Α	Sk	Yds	Int	Yds	Lg	TD	PD	FF	FR	Yds
Ind 9/10	W	1/0	2	1	1	0.0	0.0	0	0	Õ	0	0	0	0	0
Was 9/17	L	1/0	0	0	0	0.0	0.0	0	0	0	0	0	0	0	0
at SF 9/21	W	1/0	0	0	0	0.0	0.0	0	0	0	0	0	0	0	0
at Dal 10/1	W	1/0	3	3	0	0.0	0.0	0	0	0	0	0	0	0	0
Sea 10/8	L	1/1	6	2	4	0.0	0.0	1	69	69	0	2	0	0	0
at Jax 10/15	at Jax 10/15 W 1/1 5 3 2 0.0 0.0 0 0 0 2 0 0 0														
Ari 10/22 W 1/1 6 4 2 0.0 0.0 0 0 0 0 0 0 0															
at NYG 11/5	W	1/1	8	3	5	0.0	0.0	0	0	0	0	0	0	0	0
Hou 11/12	W	1/1	5	3	2	0.0	0.0	0	0	0	0	1	0	0	0
at Min 11/19	L	1/1	12	7	5	0.0	0.0	0	0	0	0	0	0	0	0
NO 11/26	W	1/1	6	6	0	0.0	0.0	0	0	0	0	0	0	0	0
at Ari 12/3	W	1/1	8	6	2	0.0	0.0	0	0	0	0	2	0	0	0
Phi 12/10	L	1/0	13	6	7	0.0	0.0	0	0	0	0	2	0	0	0
at Sea 12/17	W	1/1	6	2	4	0.0	0.0	0	0	0	0	1	0	0	0
at Ten 12/24	W	1/1	7	5	2	0.0	0.0	0	0	0	0	1	0	0	0
SF 12/31	L_	1/1	4	4	0	0.0	0.0	0	0	0	0	0	0	0	0
Totals	11-5	16/11	91	55	36	0.0	0.0	1	69	69	0	11	0	0	0
2017 Postsea	ason														

0.0 0.0

2018 Los /	2018 Los Angeles Rams														
Game	W/L	P/S	Т	S	Α	Sk	Yds	Int	Yds	Lg	TD	PD	FF	FR	Yds
at Oak 9/10	W	1/1	9	6	3	0.0	0.0	1	0	0	0	2	0	0	0
Ari 9/16	W	1/1	7	6	1	0.0	0.0	0	0	0	0	1	0	0	0
LAC 9/23	W	1/1	4	2	2	0.0	0.0	0	0	0	0	0	1	0	0
Min 9/27	W	1/1	11	6	5	0.0	0.0	0	0	0	0	2	0	0	0
at Sea 10/7	W	1/1	6	3	3	0.0	0.0	0	0	0	0	0	0	0	0
at Den 10/14	W	1/1	4	2	2	0.0	0.0	1	0	0	0	1	0	0	0
at SF 10/21	W	1/1	2	2	0	0.0	0.0	1	11	11	0	1	0	0	0
GB 10/28	W	1/1	5	3	2	0.0	0.0	0	0	0	0	1	0	0	0
at NO 11/4	L	1/1	9	5	4	0.0	0.0	0	0	0	0	0	0	0	0
Sea 11/11	W	1/1	6	4	2	0.0	0.0	0	0	0	0	0	0	0	0
KC 11/19	W	1/1	11	9	2	0.0	0.0	0	0	0	0	0	0	0	0
at Det 12/2	W	1/1	12	10	2	0.0	0.0	0	0	0	0	0	0	0	0
at Chi 12/9	L	1/1	6	5	1	0.0	0.0	1	35	35	0	1	0	0	0
Phi 12/16	L	1/1	14	11	3	0.0	0.0	0	0	0	0	1	0	0	0
at Ari 12/23	W	1/1	5	3	2	0.0	0.0	0	0	0	0	0	0	0	0
SF 12/30	W	1/1	8	5	3	0.0	0.0	0	0	0	0	1	0	0	0
Totals	13-3	16/16	119	82	37	0.0	0.0	4	46	35	0	11	1	0	0

2018 Postsea	son														
Game	W/L	P/S	Т	S	Α	Sk	Yds	Int	Yds	Lg	TD	PD	FF	FR	Yds
Dal 1/12/19 *	W	1/1	7	4	3	0.0	0.0	0	0	Õ	0	0	0	0	0
at NO 1/20/19	^W	1/1	4	3	1	0.0	0.0	1	0	0	0	1	0	0	0
NE 2/3/19!	L	1/1	7	5	2	0.0	0.0	0	0	0	0	0	0	0	0
Totals	2-1	3/3	18	12	6	0.0	0.0	1	0	0	0	1	0	0	0
* Denotes NF0	C Divis	sional	Play	off G	ame,	^ De	notes	NFC	Chan	npions	ship G	ame	.!De	enote	:S
Cuper Devil I I			,												

Super Bowl LIII



TRANSACTIONS: Selected by the Rams in the fifth round (147th overall) of the 2018 NFL Draft (4/28/18).

2018 SEASON: Appeared in all 16 regular season games and three postseason contests, including Super Bowl LIII...added four tackles on special teams during the regular season...at Oakland (9/10): Made his NFL debut and saw action on special teams...vs. Arizona (9/16): Saw significant action on special teams...recorded one special teams tackle...at San Francisco (10/21): Saw action on special teams...recorded one special teams tackle...at New Orleans (11/4): Saw action on special teams tackle...vs. San Francisco (12/30): Saw action on special teams...recorded one assisted tackle...Divisional Round vs. Dallas (1/12/19): Made postseason debut...saw significant action on special teams...recorded one special teams tackle... Championship Round at New Orleans (1/20/19): Saw action on special teams...notched two special teams tackles (one solo)... Super Bowl LIII (2/3/19): Saw significant action on special teams...

COLLEGE: Finished career ranked fifth all-time at Virginia with 411 career tackles...became just the second player in ACC history to lead the league in tackles in three straight seasons, joining Boston College's Luke Kuechly (2009-11)...[along with Quin Blanding (137) and Jordan Mack (114)] became one-of-two FBS programs (New Mexico State) and the only "Power 5" school to have a trio of players with at least 100 tackles in the same season...As a senior in 2017, named Sporting News All-American first-team, Walter Camp All-American Second-Team, Football Writers Association of America All-American second-team, USA Today All-American second-team, Associated Press All-American Third-Team, All-ACC First-Team, Campbell Trophy Winner (Academic Heisman), Butkus Award Semifinalist, Jason Witten Collegiate Man of the Year Semifinalist, Lott IMPACT Trophy Finalist, Bobby Bowden Award Finalist...started all 13 of UVA's 2017 games...led the ACC in tackles for the third year in a row...his 145 tackles rank No. 2 all-time at UVA on the single-

season list...as a junior in 2016, named FWAA All-America Second-Team, All-ACC First-Team, Coaches All-ACC First-Team, CoSIDA Academic All-American Second-Team, ESPN.com All-ACC team, Associated Press All-ACC First-Team, semifinalist for the Butkus Award, semifinalist for the Lott IMPACT Trophy... started all 12 of UVA's games in 2016...led the ACC and finished third in the nation with 11.2 tackles per game...his 134 tackles tied with Wali Rainer for fourth-most single-season tackles in Virginia's program history...as a sophomore in 2015, named College Sports Madness All-American Third-Team, All-ACC First-Team, All-ACC Coaches Second-Team...started all 12 of UVA's games in 2015 as a sophomore...finished the regular season first in the ACC and 17th in the nation with 117 tackles...registered double-digit tackles in seven of UVA's 12 games...led UVA with 82 tackles on rushing plays...as a redshirt freshman in 2014, appeared in all 12 of Virginia's games...saw most of his time on special teams...finished season with 15 defensive tackles and a team-leading nine special teams tackles...made collegiate debut against No. 7 UCLA in the season opener.

PERSONAL: A linebacker and tight end at the Gilman School for Head Coach Biff Poggi...a three-year letterwinner and a three-time All-Maryland Interscholastic Athletic Association Conference honoree...two-time Maryland Consensus All-State first-team defense...two-time All-Metro first-team...was the 2012 All-Metro Defensive Player of the Year...Baltimore Sun's Defensive Co-Player of the Year...helped Gilman to a MIAA A Conference title defense...served as team captain as a senior and helped lead Gilman to a No. 19 ranking in the *USA Today* Super 25 high school team rankings...a 2011 MaxPreps Air Force Junior All-American second-team linebacker...also played lacrosse at Gilman in 2011... volunteered with Ronald McDonald House Charities and the Agape House...son of Michael and Donna Kiser...has a younger brother, Jordan.

MICAH KISER NFL STATISTICS



					REC	SULAR	SEASC	ON							
			Tackle	es					Inter	ception	s		Fur	nbles	
Year	Team	G/S	Total	Solo	Asst.	Sacks	Yards	Int.	Yards	Long	TD	PD	FF	FR	Yards
2018	Los Angeles Rams	16/0	0	0	0	0.0	0.0	0	0	0	0	0	0	0	0
Total	<u> </u>	16/0	0	0	0	0.0	0.0	0	0	0	0	0	0	0	0
					Р	OSTSE	ASON								
			Tackle	es					Inter	ception	S		Fur	nbles	
Year	Team	G/S	Total	Solo	Asst.	Sacks	Yards	Int.	Yards	Long	TD	PD	FF	FR	Yards
2018	Los Angeles Rams	3/0	0	0	0	0.0	0.0	0	0	0	0	0	0	0	0
Totals	•	3/0	0	0	0	0.0	0.0	0	0	0	0	0	0	0	0

Additional Career Statistics: Special teams tackles: Rams 2018 (4); Postseason: 2018 (3).

MICAH KISER GAME-BY-GAME



2018 Los Angeles Rams															
Game	W/L	P/S	Т	S	Α	Sk	Yds	Int	Yds	Lg	TD	PD	FF	FR	Yds
at Oak 9/10	W	1/0	0	0	0	0.0	0.0	0	0	0	0	0	0	0	0
Ari 9/16	W	1/0	0	0	0	0.0	0.0	0	0	0	0	0	0	0	0
LAC 9/23	W	1/0	0	0	0	0.0	0.0	0	0	0	0	0	0	0	0
Min 9/27	W	1/0	0	0	0	0.0	0.0	0	0	0	0	0	0	0	0
at Sea 10/7	W	1/0	0	0	0	0.0	0.0	0	0	0	0	0	0	0	0
at Den 10/14	W	1/0	0	0	0	0.0	0.0	0	0	0	0	0	0	0	0
at SF 10/21	W	1/0	0	0	0	0.0	0.0	0	0	0	0	0	0	0	0
GB 10/28	W	1/0	0	0	0	0.0	0.0	0	0	0	0	0	0	0	0
at NO 11/4	L	1/0	0	0	0	0.0	0.0	0	0	0	0	0	0	0	0
Sea 11/11	W	1/0	0	0	0	0.0	0.0	0	0	0	0	0	0	0	0
KC 11/19	W	1/0	0	0	0	0.0	0.0	0	0	0	0	0	0	0	0
at Det 12/2	W	1/0	0	0	0	0.0	0.0	0	0	0	0	0	0	0	0
at Chi 12/9	L	1/0	0	0	0	0.0	0.0	0	0	0	0	0	0	0	0
Phi 12/16	L	1/0	0	0	0	0.0	0.0	0	0	0	0	0	0	0	0
at Ari 12/23	W	1/0	0	0	0	0.0	0.0	0	0	0	0	0	0	0	0
SF 12/30	W	1/0	0	0	0	0.0	0.0	0	0	0	0	0	0	0	0
Totals	13-3	16/0	0	0	0	0.0	0.0	0	0	0	0	0	0	0	0
0040 Danta															
2018 Postse	ason W/L	P/S	т	s		Sk	Yds	Ind	Vda	۱	TD	PD	FF	ED	Yds
Game Dal 1/12/19 *	W	1/0	0	0	A			Int O	Yds	Lg	TD		0		
			•	•	•	0.0	0.0	•	0	0	•	0	_	0	0
at NO 1/20/19 NE 2/3/19!) ^ VV	1/0 1/0	0	0	0	0.0	0.0	0	0	0	0	0	0	0	0
INE 2/3/19!		1/0		4	<u> </u>	0.0	0.0	<u> </u>	<u> </u>	<u>U</u>	<u> </u>	0	0	<u>U</u>	

Totals
 2-1
 3/0
 0
 0
 0
 0
 0
 0
 0
 0
 0
 0
 0
 0
 0
 0
 0
 0
 0
 0
 0
 0
 0
 0
 0
 0
 0
 0
 0
 0
 0
 0
 0
 0
 0
 0
 0
 0
 0
 0
 0
 0
 0
 0
 0
 0
 0
 0
 0
 0
 0
 0
 0
 0
 0
 0
 0
 0
 0
 0
 0
 0
 0
 0
 0
 0
 0
 0
 0
 0
 0
 0
 0
 0
 0
 0
 0
 0
 0
 0
 0
 0
 0
 0
 0
 0
 0
 0
 0
 0
 0
 0
 0
 0
 0
 0
 0
 0
 0
 0
 0
 0
 0
 0
 0



TRANSACTIONS: Selected by the Rams in the seventh round (244th overall) of the 2018 NFL Draft (4/28/18).

2018 SEASON: Appeared in all 16 regular season games and three postseason contests, including Super Bowl LIII...tallied four tackles (three solo) during the regular season...added two special teams tackles...at Oakland (9/10): Made his NFL debut..saw action on defense and special teams...recorded one tackle for loss...at Denver (10/14): Saw action at linebacker and on special teams...notched one tackle on defense...vs. Green Bay (10/28): Saw action on special teams...recorded one special teams tackle...vs. Philadelphia (12/16): Saw action on special teams...registered one tackle on special teams...vs. San Francisco (12/30): Saw action on defense and special teams...notched two total tackles (one solo) on defense...Divisional Round vs. Dallas (1/12/19): Made postseason debut...saw action on special teams...Championship Round at New Orleans (1/20/19): Saw action on special teams...Super Bowl LIII (2/3/19): Saw action on defense and special teams...

COLLEGE: As a senior in 2017, started all 13 games for the Mustangs...tied for the national lead with three blocked kicks... was second on the team with 74 tackles (42 solo stops)...had 15.5 tackles for loss, 9.5 sacks and 10 quarterback hurries (all team highs)...registered 4.0 sacks against UConn, tied for most in a game at SMU...ranked sixth nationally in sacks per game

(0.73)...finished 13th among active FBS players in sacks (20.5)... moved up to a tie for second on SMU's all-time list with 20.5 career sacks...his 9.5 sacks in 2017 placed him tied for fifth in a season at SMU...finished his career in the top 15 among active leaders for assisted sacks (ninth), sack yards (11th), tackles for loss yards (11th), total tackles for loss (12th), total sacks (13th) and solo sacks (14th)...in 2016, as a junior, started all 12 games at defensive end...named First-Team All-American Athletic Conference, becoming the first Mustang defensive lineman since 2012 to be named first-team all-conference... anchored the Mustang defense finishing fifth in the AAC in tackles for loss (15) and tied for sixth in sacks (6.0)...ranked second on the team with 65 tackles...started all 12 games at defensive end in 2015 as a sophomore...posted a team-high 64 tackles and nine tackles for loss...recorded 5.0 sacks, two QB hurries and a forced fumble...blocked a field goal that was returned for a touchdown... as a redshirt freshman in 2014, played in all 12 games...made 23 tackles (12 solo)...added two QBHs...appeared in some goalline offensive sets, catching a two-point conversion at Tulsa and hauling in a three-yard touchdown reception against USF... redshirted as a true freshman in 2013.

PERSONAL: A two-time District MVP...named First-Team 2A All-State selection and the All-State Defensive MVP (*Associated Press*)...earned additional letters in basketball, baseball, powerlifting and track.

JUSTIN LAWLER NFL STATISTICS



					REC	GULAR	SEASO	N					_			
		Tackles							Inter	ception	S		Fumbles			
Year	Team	G/S	Total	Solo	Asst.	Sacks	Yards	Int.	Yards	Long	TD	PD	FF	FR	Yards	
2018	Los Angeles Rams	16/0	4	3	1	0.0	0.0	0	0	0	0	0	0	0	0	
Totals	•	16/0	4	3	1	0.0	0.0	0	0	0	0	0	0	0	0	
POSTSEASON																
		Tackles						Inter	ception		Fumbles					
Year	Team	G/S	Total	Solo	Asst.	Sacks	Yards	Int.	Yards	Long	TD	PD	FF	FR	Yards	
2018	Los Angeles Rams	3/0	0	0	0	0.0	0.0	0	0	0	0	0	0	0	0	
Totals		3/0	0	0	0	0.0	0.0	0	0	0	0	0	0	0	0	

Additional Career Statistics: Special teams tackles: Rams 2018 (2).



TRANSACTIONS: Placed on injured reserve...signed with the Los Angeles Rams as a free agent (9/13/18)...waived by the Rams (8/31/18)...signed by the Rams as a free agent (7/24/18)...signed with the Jets (11/11/17)...signed with the Colts as an undrafted free agent (5/4/17).

PRO: Third-year pro, played first game as a Ram on Sept. 16, 2018 against the Cardinals...played 32 career games, including seven regular season games for the New York Jets as a rookie in 2017.

2019 SEASON: Returning for his second season with the Rams...at Arizona (12/1): Returned one kickoff for 14 yards... returned one punt for 6 yards...signaled for four fair catches... vs. Baltimore (11/25): Returned two kickoffs for 44 yards with a long of 23 yards...returned one punt for four yards...vs. Chicago (11/17): Returned one kickoff for 27 yards...returned two punts for 0 yards...signaled for three fair catches...at Pittsburgh (11/10): Returned three punts for 21 yards (7.0 yards/return)...tallied a season best 94 yards on four kick returns with a long of 30 yards... vs. Cincinnati (10/27): Returned a kickoff for 14 yards...called for three fair catches...at Atlanta (10/20): Returned three punts for 33 yards with a long of 25 yards...vs. San Francisco (10/13): Returned three kickoffs for 74 yards...fielded one punt for an eight yard return...at Seattle (10/3): Returned two punts for 16 yards... vs. Tampa Bay (9/29): Signaled for a fair...returned one kickoff for 22 yards...at Cleveland (9/22): Returned two punts for no yards... signaled for a fair catch...vs. New Orleans (9/15): Returned two punts for 42 yards (21.0 yards/return)...called for 3 fair catches... posted a season best 32-yard-punt return...at Carolina (9/8): Returned two punts for 19 yards with a long of 16 yards.

2018 SEASON: Finished the regular season with 13 games played...tallied 26 punt returns for 280 yards, which ranked sixth in the league...returned six kickoffs for 108 yards...vs. Arizona (9/16): Made Rams debut...returned six punts for 133 yards... tallied a 60-yard punt return, a new personal best...averaged 22.2 yards per return...returned one kickoff for 22 yards...vs. Chargers (9/23): Returned two punts for eight yards and one kickoff for a season-long 24 yards...left the game in third quarter with a hand injury and did not return...at Denver (10/14): Returned two punts for 29 yards...at San Francisco (10/21): Returned two punts for 36 yards (18.0 yards/return) and one kickoff for 23 yards...

vs. Seattle (11/11): Returned two punts for 22 yards and one kickoff for 12 yards...at Detroit (12/2): Returned three punts for 18 yards...at Chicago (12/9): Returned one kickoff for 18 yards... at Arizona (12/23): Returned two punts for 26 yards...vs. San Francisco (12/30): Returned two punts for 11 yards...Divisional Round vs. Dallas (1/12/19): Made postseason debut...returned two punts for 12 yards...Championship Round at New Orleans (1/20/19): Returned one kickoff for 17 yards...Super Bowl LIII (2/3/19): Returned one kickoff for 27 yards and two punts for 12 yards...

2017 SEASON: vs. Carolina (11/26): Returned 16 punts for 38 yards with a long of 17 yards...had a long kick return for 32 yards... at New Orleans (12/17): Caught two passes for 18 yards...rushed the ball once for 15 yards...brought back five kick returns for 106 yards...at Chargers (12/24): Returned seven punts for 30 yards... tallied 16 kickoff returns for a total of 325 yards, averaging 20.3 yards per return.

COLLEGE: As a redshirt senior in 2016, was named team captain...earned First-Team All-Mid-American Conference at punt return...Second-Team All-MAC honors...earned both team offensive MVP and Special Teams Player of the Year...started in 11-of-12 games...ranked second in the nation for punt return touchdowns with two...ranked second in the nation for punt returns average (16.3 yards)...led team in scoring with 72 points on 12 touchdowns...transferred from Utah State where he was tied for first all-time in Mountain West history with four punt return touchdowns...ranked third all-time at Utah with averaging 11.5 yards per punt return...tallied 127 career receptions putting him at 11th all-time in school history...totaled 1,031 reception yards placing him as the 32nd player in school history to exceed 1,000 career receiving yards...as a junior, started 10-of-13 games at wide receiver...totaled 51 receptions for 504 yards, which ranked second on the team...earned honorable mention All-Mountain West as a punt returner as a sophomore in 2013...totaled 59 receptions for 395 yards...played in 12 games his freshman year.

PERSONAL: Formal name is Bruce Natson, Jr....nickname is JoJo... son of Lakeltha and Bruce Natson, Sr....has a brother Branden and a sister Britney...majored in organizational supervision...earned his bachelor's degree in 2016.

JOJO NATSON NFL STATISTICS



						LAR SEA	SON			_			
Year 2017 2018 2019 Totals	Team New York Jets Los Angeles Rams Los Angeles Rams	G/S 7/0 13/0 12/0 32/0	No. 2 0 0 2	Receivi Yards 18 0 0 18	ng Avg. 9.0 0.0 0.0 9.0	Long 19 0 0 19	TD 0 0 0 0 0	Att. 1 0 0	Rush Yards 15 0 0	ing Avg. 15.0 0.0 0.0 15.0	Long 15 0 0	TD 0 0 0	
Punt Returns Kickoff Returns													
Year 2017 2018 2019 Totals	Team New York Jets Los Angeles Rams Los Angeles Rams	G/S 7/0 13/0 12/0 32/0	No. 16 26 19 61	Yards 38 280 149 463	Avg. 2.4 10.8 7.8 7.7	Long 17 60 35 60	TD 0 0 0	Att. 16 6 13 35	Yards 325 108 289 722	Avg. 20.3 18.0 22.2 20.6	Long 32 24 30 32	TD 0 0 0 0 0 0	
POSTSEASON													
				Receivi	ing				Rush	ing			
Year	Team	G/S	No.	Yards	Avg.	Long	ΤĎ	Att.	Yards	Avg.	Long	ΤĎ	
2018 Totals	Los Angeles Rams	3/0 3/0	0	0	0.0	0	0	0	0	0.0 0.0	0	0	
			F	unt Retu	ırns				Kickoff Ret	urns			
Year	Team	G/S	No.	Yards	Avg.	Long	TD	Att.	Yards	Avg.	Long	TD	
2018 Totals	Los Angeles Rams	3/0 3/0	<u>5</u>	24 24	4.8 4.8	13 13 13	0	<u>2</u>	44 44	22.0 22.0	27 27 27	<u>0</u>	
iotais		3/0	ວ	4 4	4.0	13	U	2	44	44. U	41	U	

Regular Season Single Game Career Highs: Kickoff Return Yards – 106, at New Orleans (12/17/17) Kickoff Return Long – 32, vs. Carolina (11/26/17) Punt Return Yards – 133, vs. Arizona Cardinals (9/16/18) Punt Return Long – 60, vs. Arizona Cardinals (9/16/18)

JOJO NATSON GAME-BY-GAME



2019 Los A	Angeles I	Rams	ı	Receiving	q				ı	Rushing	1			Retui	ns							
Game at Car 9/8	W/L W	G/S 1/0	No. 0	Yards O	Avg. 0.0	Long	TD	Att.	Yards 0	Avg. 0.0	Long	TD 0	PR 2 2 2 2	FC	Yards 19	16	TD 0	KR 0	Yards 0	Avg. 0.0	Long	0
NO 9/15 at Cle 9/22	W	1/0 1/0	0	0	0.0	0	0	0	0	0.0 0.0	0	0	2 2	3 1	42 0	32 0	0	0	0	0.0	0	0
TB 10/29 at Sea 10/3	L	1/0 1/0	0	0	0.0 0.0	0	0	0	0	0.0 0.0	0	0	0 2	1 0	0 16	0 15	0	1 0	22 0	22.0 0.0	22 0	0
SF 10/13 at Atl 10/20	L W	1/0 1/0	0	0	0.0	0	0	0	0	0.0 0.0	0	0	1 3	0	8 33 0	8 35 0	0	3 0	74 0	24.7 0.0	27 0	0
Cin 10/27 at Pit 11/10	W	1/0 1/0	0	0	0.0	0	0	0	0.0	0.0	0	0	0	0 3 4	0 18	0 21	0	1	14	14.0 23.5	14	0
Chi 11/17 Bal 11/25	W	1/0 1/0	Ŏ O	Ŏ 0	0.0	Ŏ 0	0	Ŏ O	0.0	0.0	0	0	Ž 1	3	0	0	Ŏ 0	1 2	94 27 44	23.5 27.0 22.0	30 27 23 14	000000000
at Ari 12/1 at Sea 12/8	Ŵ	1/0	Ŏ	ŏ	0.0	Ŏ	Ŏ	Ŏ	0.0	0.0	Ŏ	Ŏ	1	4	6	6	Ŏ	1	14	14.0	14	Ŏ
at Dal 12/15 SF TBD																						
Ari 12/29 Totals	7-5	12/0	0	0	0.0	0	0	0	0	0.0	0	0	19	20	149	35	0	13	289	22.2	30	0
2018 Los A	Ingeles I		٠,	- 																		
Game	W/L	G/S 0/0	No.	Receivino Yards	Avg.	Long	TD	Att.	Yards	Rushing Avg.	Long	TD	PR	Retur FC	ns Yards	Long	TD	KR	Yards	Avg.	Long	TD
at Oak 9/10 Ari 9/16 LAC 9/23	W	1/0 1/0	0	0	0.0	0	0	0	0	t with Te	0 0	0	6	0	133 8	60 7	0	1	22 24	22.0 24.0	22 24	0
Min 9/27 at Sea 10/7	W	0/0 0/0	U	U	0.0	U	U	U	U	0.0 Inactive	-	U	2	U	0	1	U	'	24	24.0	24	U
at Den 10/14 at SF 10/21	W	1/0 1/0	0	0	0.0	0	0	0	0	Inactive 0.0	0	0	2	0	29	26	0	0	0	0.0	0	0
GB 10/28 at NO 11/04	W	1/0 1/0 1/0	0	0	0.0 0.0	0	0	Ŏ	0	0.0 0.0 0.0	0	0	2 2 2 0	0	29 36 2 0	26 36 2 0	0	1	23 9 0	0.0 23.0 9.0 0.0	23 9 0	0
Sea 11/11 KC 11/19	W	1/0 1/0 1/0	0	0	0.0 0.0	0	0	Ŏ	0	0.0 0.0	0	0	2	Ŏ	22 -3	11	0	1	12 0	12.0 0.0	12 0	0
at Det 12/2 at Chi 12/9	W	1/0 1/0 1/0	0	0	0.0 0.0	0	0	Ŏ	0	0.0 0.0	0	0	3	1 2	18 0	-3 8 0	Ŏ	0	0 18	0.0 18.0	0 18	0
Phi 12/16 at Ari 12/23	Ė.	1/0 1/0 1/0	0	0	0.0 0.0	0	0	0	0	0.0 0.0	0	0	2	1	-2 26	3 26	0	0	0	0.0	0	0
SF 12/30 Totals	₩ 13-3	1/0 1/0 13/0	0	Ö	0.0 0.0	0	0	Ö	Ŏ	0.0 0.0	0	Ŏ 0	2 2 26	<u> </u>	11 280	16 60	0	0	0 108	0.0 18.0	0 24	000000000000000000000000000000000000000
2018 Posts		13/0	U	U	0.0	U	U	U	U	0.0	U	U	20	3	200	00	U	0	100	10.0	24	U
Game	W/L	G/S	No.	Receiving Yards	g Avg.	Long	TD	Att.	Yards	Rushing Avg.	Long	TD	PR	Retur FC	ns Yards	Long	TD	KR	Yards	Δνα	Long	TD
Dal 1/12/19 * at NO 1/20/19	W	1/0 1/0	0	0	0.0 0.0	0	0	0	0	0.0	0	0	2	0	12	12	0	0	0 17	Avg. 0.0 17.0	17	0
NE 2/3/2019! Totals	<u>:</u> 2-1	1/Ŏ 3/0	Ŏ 0	Ŏ	0.0 0.0	Ŏ	Ŏ O	Ŏ 0	Ŏ	0.0	Ŏ	Ŏ O	<u>2</u>	2	12 24	13 13	Ŏ	1 2	27 44	27.0 22.0	27 27	0 0 0
* Denotes NF0	C Divisional	Playoff C	Same, ^	Denotes	NFC C	Champion	ship Pl	ayoff Ga	me, ! De	enotes S	uper Bov	vl LĬII		_			•	_	••			·
2017 New `				Receiving	9.				1	Rushing	١.			Retur								
Game at TB 11/12	W/L └	G/S 1/0	No. 0	Yards `	Avg. 0.0	Long	TD	Att.	Yards 0	Avg. 0.0	Long	TD	PR 1	FC	Yards -2	Long -2	TD	KR 3	Yards 54 52	Avg. 18.0	Long 24	0
Car 11/26 KC12/3	Ϋ́	1/0 1/0	1 0	-1 0	-1.0 0.0	-1 0	0	0	0	0.0 0.0	0	0	4 0	0 2	7	17 0	0	2 2	42	26.0 21.0	24 32 23 27 24	0
at Den 12/10 at NO 12/17	Ļ	1/0 1/0	0	0 19	0.0 19.0	0 19	0	0	0 15	0.0 15.0	0 15	0	1 <u>1</u>	1	-1 0	0	0	1 5	27 106	27.0 21.2	27 24	0
LAC 12/24 at NE 12/31	L L	1/0 1/0	0	0	0.0 0.0	0	0	0	0	0.0 0.0	0	0	7	0	30 4	11 5	0	0	0 44	0.0 14.7	0 23 32	00000
Totals	1-6	7/0	2	18	9.0	19	0	1	15	15.0	15	0	16	8	38	17	0	16	325	20.3	32	0



TRANSACTIONS: Selected by the Rams in the third round (89th overall) of the 2018 NFL Draft (4/27/18).

PRO: Second-year pro, has appeared in 22 regular season games with six starts...appeared in all 16 regular season and three postseason games as a rookie in 2018...earned his first career start at left guard in 2019 season opener at Carolina (9/8/19).

2019 SEASON: Returning for his second year with the Rams... vs. San Francisco (10/13): Appeared in 10 offensive snaps (19 percent...at Seattle (10/3): Appeared in all 67 snaps on offense... helped block for QB Jared Goff to throw for 395 yards with no sacks allowed...vs. Tampa Bay (9/29): Appeared in every offensive snap...Provided protection to help the offense gain 547 total yards..at Cleveland (9/22): Appeared in all offensive snaps and five (21 percent) special teams snaps...contributed to an offensive line that helped gain 345 total offensive yards...vs. New Orleans (9/15): Appeared in every offensive play and five special teams plays...at Carolina (9/8): Started at left guard...played in all 77 offensive snaps...guided the offense to gain 352 total yards.

2018 SEASON: Contributed heavily on special teams and also filled in for the offensive line as a rookie behind veterans Rodger Saffold III and Andrew Whitworth...at Oakland (9/10): Made NFL debut...appeared in nine special teams plays...vs. Chargers (9/23): Appeared in three offensive plays and six special teams plays...vs. Minnesota (9/27): Played in seven special teams plays...at Seattle (10/7): Played in six special teams plays...at Denver (10/14): Appeared in five offensive plays and six special teams plays...at San Francisco (10/21): Played in 10 offensive snaps and seven special teams plays...at New Orleans (11/4): Appeared in seven special teams plays...at New Orleans (11/19): Appeared in six special teams plays...at Chicago (12/9): Appeared in five offensive plays and three special teams plays... at Arizona (12/23): Appeared in eight offensive plays and six special teams plays...vs. San Francisco (12/30): Appeared in

a career-high 47 offensive plays and eight special teams plays... filled in at left tackle for an injured Andrew Whitworth...was a part of five offensive scoring drives...Divisional Round vs. Dallas (1/12/19): Made postseason debut...appeared in seven special teams plays...Championship Round at New Orleans (1/20/19): Appeared in seven special teams plays...Super Bowl LIII (2/3/19): Appeared in two special teams plays.

COLLEGE: Received Honorable Mention All-Big 12 as a senior in 2017...started all 14 games at left tackle in his final year at TCU... closed his career with 40 consecutive starts, representing every game over his final three seasons...became a four-time Academic All-Big 12 honoree with his first-team recognition...selected to play in the Reese's Senior Bowl and invited to the NFL Combine... started all 13 games at left tackle as a junior in 2016...named Second-Team Academic All-Big 12...as a sophomore in 2015, started all 13 games for TCU on the offensive line...received Second-Team All-Academic Big 12 honors...part of offensive line that allowed TCU to produce a 1,000-yard rusher and 1,000-yard receiver in the same season for just the second time in program history...played all 13 games as a redshirt freshman in 2014... named First-Team Academic All-Big 12...redshirted in his first season on campus in 2013.

PERSONAL: Attended Plano High School where he was a First-Team District 10-5A selection as a senior...named to the *Associated Press* Class 5A honorable mention all-state as a senior.

Noteboom's Career Games/Starts:

Year	Teams	GP/GS
2019	Los Angeles Rams	6/6
2018	Los Angeles Rams	16/0
	Postseason	3/0
Totals	•	22/6
Posts	season	3/0