

9

6

PHILADELPHIA EAGLES GAME NOTES SUNDAY, FEB. 4, 2018 • 6:30 PM EST • U.S. BANK STADIUM

0

PHILADELPHIA EAGLES GAME NOTES



PHILADELPHIA EAGLES AT NEW ENGLAND PATRIOTS

Sunday, Feb. 4, 2018 • 6:30 p.m. ET (NBC) • U.S. Bank Stadium (Minneapolis, MN)



SUPER BOWL LII

The NFC Champion Philadelphia Eagles will take on the AFC Champion New England Patriots in Super Bowl LII on Sunday, February 4, 2018, at U.S. Bank Stadium in Minneapolis, MN.



- Philadelphia will make its third Super Bowl appearance, having previously played in Super Bowl XV vs. Oakland (L, 10-27) following the 1980 season and Super Bowl XXXIX vs. New England (L, 21-24) following the 2004 season.
- Sunday marks the seventh NFL championship game in Eagles history. Philadelphia played in four NFL Championships in 1947 (L, 21-28 at Chicago Cardinals), 1948 (W, 7-0 vs. Chicago Cardinals), 1949 (W, 14-0 at L.A. Rams) and 1960 (W, 17-13 vs. Green Bay Packers).

BEST RECORDS IN NFL

- The Eagles, Patriots, Steelers and Vikings each tied for the best regular-season record in the NFL in 2017 (13-3).
- Philadelphia owns the 5th-highest winning percentage (.595) in the NFL (including playoffs) since 2000, behind New England (.744), Pittsburgh (.650), Indianapolis (.615) and Green Bay (.611).

HIGHEST WINNING PERCENTAGES (NFL TEAMS SINCE 2000 - INCLUDING PLAYOFFS)

<u>Rk.</u>	Team	Record	W%
1.	New England Patriots	241-83	.744
2.	Pittsburgh Steelers	203-109-1	.650
3.	Indianapolis Colts	192-120	.615
4.	Green Bay Packers	190-121-1	.611
5.	Philadelphia Eagles	184-125-1	.595

SERIES HISTORY

The Eagles own a 7-6 all-time record vs. New England (including playoffs). Philadelphia has won 6 of the last 10 games in the series, including a 35-28 victory at New England in the last game between the two clubs in 2015.

ALL-TIME GAMES vs. NEW ENGLAND

<u>Date</u> 12-06-15	Location . New England	
11-27-11	Philadelphia	L, 20-38
	New England	
02-06-05	. Jacksonville (SB)	L, 21-24
09-14-03	Philadelphia	L, 10-31
12-19-99	. Philadelphia	W. 24-9
	. Philadelphia	
11-04-90		W, 48-20
11-04-90 11-29-87	. Philadelphia	W, 48-20 V, 34-31 (OT)
11-04-90 11-29-87 12-09-84	. Philadelphia . New England V	W, 48-20 V, 34-31 (OT) W, 27-17
11-04-90 11-29-87 12-09-84 09-13-81	. Philadelphia . New England V . Philadelphia	W, 48-20 V, 34-31 (OT) W, 27-17 W, 13-3
11-04-90 11-29-87 12-09-84 09-13-81 10-08-78	. Philadelphia . New England V . Philadelphia . Philadelphia	W, 48-20 V, 34-31 (OT) W, 27-17 W, 13-3 L, 14-24

2017 SCHEDULE & RESULTS

PRES	EASON (2-2)			
Thurs Thurs	Aug. 10 Aug. 17 Aug. 24		Green Bay BUFFALO MIAMI N.Y. Jets	L, 9-24 W, 20-16 W, 38-31 L, 10-16
	Ū			·
REGU	LAR SEASO	N (13	<u>-3)</u> ·····	••••••
Sun. Sun.	Sept. 10 Sept. 17 Sept. 24 Oct. 1	at at	Washington Kansas City N.Y. GIANTS L.A. Chargers	L, 20-27 W, 27-24
		at	ARIZONA Carolina WASHINGTON	W, 34-7 W, 28-23 W, 34-24
Sun.			SAN FRANCISCO	,
Sun. Sun. Sun.	Nov. 19	at	DENVER Dallas CHICAGO	W, 51-23 W, 37-9 W, 31-3
Sun.	Dec. 3 Dec. 10	at at		L, 10-24 W, 43-35
Sun. Mon. Sun.	Dec. 25		N.Y. Giants OAKLAND DALLAS	W, 34-29 W, 19-10 L, 0-6
POSTS	SEASON (2-	<u>o)</u>		
Sat. Sun. Sun.	Jan. 13 Jan. 21 Feb. 4		ATLANTA MINNESOTA New England	W, 15-10 W, 38-7 6:30 p.m. (NBC)

ON THE CALL

TELEVISION

NBC will broadcast Sunday's game to a national audience. **Al Michaels** (play-by-play) and **Cris Collinsworth** (analyst) will call the game from the booth. **Michele Tafoya** will report from the sidelines.

EAGLES RADIO

Calling the game on **94 WIP** and the **Eagles Radio Network** will be **Merrill Reese**, the NFL's longest-tenured play-byplay announcer (41st season), and former Eagles All-Pro wide receiver **Mike Quick** (analyst). **Howard Eskin** will report from the sidelines.

NATIONAL RADIO

Kevin Harlan (play-by-play), Boomer Esiason (analyst) and Mike Holmgren (analyst) will call the game for Westwood One's national radio broadcast. Ed Werder and Tony Boselli will report from the sidelines.

SPANISH RADIO ·····

Rickie Ricardo, Gus Salazar and Maria Berral will handle the broadcast in Spanish on La Mega 105.7 FM and the Eagles Spanish Radio Network.

PHILADELPHIA EAGLES GAME NOTES



TEAM NOTES

- Philadelphia has held opponents to 10-or-fewer points in 4 consecutive games (dating back to Week 16), which is the club's longest streak since 1974 (5 games). The last NFL team to accomplish that feat was the 2009 Broncos (4).
- This is the first time in franchise history that the Eagles have allowed 10-or-fewer points in back-to-back games of the same postseason. The last NFL team to accomplish that feat was the 2009 Ravens (2).
- In the NFC Championship, Philadelphia defeated Minnesota, 38-7. The Eagles scored the 2nd-most points in team playoff history (W, 58-37 vs. Detroit on 12/30/95). The club's +31 point margin was the best in team playoff history.
- The Eagles became just the fourth team in NFL history to score 38+ points and allow no more than 7 points in a conference championship game since the 1970 merger.
- Philadelphia's 456 total yards (346 passing, 110 rushing) in the conference championship victory vs. Minnesota were the most in Eagles playoff history.
- Philadelphia totaled 27 first downs (7 rushing, 19 passing, 1 penalty) in the NFC Championship against the Vikings were the most in team postseason history.
- The Eagles converted 10-of-14 (71.4%) third-down attempts in the win vs. Minnesota, which marked the **best thirddown conversion rate in franchise playoff history**. It was the **2nd-best third-down conversion rate in NFL playoff history**, trailing only Atlanta's 76.9% (10-of-13) in the 2016 NFC Championship vs. Green Bay (1/22/17).

2017 RANKINGS (REGULAR SEASON)

	(
	OFFE	NSE		
	EAG	LES	PATR	IOTS
<u>Category</u>	<u>Stats</u>	<u>Rk</u>	<u>Stats</u>	<u>Rk</u>
Total Offense	365.8	7	394.2	1
Rush Offense	132.2	3	118.1	10
Pass Offense	233.6	13	276.1	2
Points Per Game	28.6	3	28.6	2
3rd-Down Off. %	41.7	8	40.6	10
4th-Down Off. %	65.4	3	61.5	5
Red Zone Off. (TD%)	65.5	1	60.0	5
	DEFE	NOF		
	DEFE	NSE		
	EAG	LES	PATR	IOTS
<u>Category</u>	<u>Stats</u>	<u>Rk</u>	<u>Stats</u>	
Total Defense	306.5	4	366.0	29
Rush Defense	79.2	1	114.8	20
Pass Defense	227.3	17	251.3	30
Points Per Game	18.4	4	18.5	5
3rd-Down Def. %	32.2	3	39.4	21
4th-Down Def. %	22.2	1t	43.5	13
Red Zone Def. (TD%)	55.3	20	43.8	4
	TEA	M		
		LES	PATR	IOTS
<u>Category</u>	Stats		Stats	
Turnover Diff.	(+11)		(+6)	

7.3.....26

60.1.....22t

Penalties/Game

Penalty Yards/Game

5.97

52.28

PLAYER NOTES

- In 3 career playoff games, Nick Foles has completed 72of-96 (75.0%) attempts for 793 yards, 5 TDs, 0 INTs and a 116.4 passer rating. During the 2017 playoffs, Foles has completed 49-of-63 (77.8%) attempts for 598 yards, 3 TDs, 0 INTs and a 122.1 passer rating.
- Foles is the only player in NFL history to record a 100+ passer rating in each of his first 3 career postseason games (min. 20 attempts/game). Foles joins Donovan McNabb during the 2004 playoffs (1/16/05-1/23/05) as the only Eagles QBs to record a 100+ passer rating in back-toback games of the same postseason.
- In the NFC Championship vs. Minnesota, Foles produced a 141.1 passer rating (perfect 158.3 in the second half), which is the **2nd-best figure in Eagles postseason history**, behind Rodney Peete on 12/30/95 vs. Detroit (143.3).
- LeGarrette Blount has 10 rushing TDs in 10 career playoff games (including 2 TDs this postseason). His 10 rushing TDs are the 7th-most in NFL playoff history, behind Hall of Famers Emmitt Smith (19), Thurman Thomas (16), Franco Harris (16), Terrell Davis (12), John Riggins (12) and Marcus Allen (11).
- Blount is the first Eagle with rushing TDs in back-to-back playoff games since Brian Westbrook during the 2006 playoffs (1/7/07-1/13/07).
- Alshon Jeffery caught 2 TDs in the win against the Vikings. Jeffery is the fifth Eagle with 2 receiving TDs in a playoff game (first since Brent Celek on 1/18/09 at Arizona).

2017 TEAM LEADERS (REGULAR SEASON)

RUSHING YARDS (TDs)										
LeGarrette Blount 766 (2)	Dion Lewis 896 (6)									
Jay Ajayi 408 (1)	Mike Gillislee									
Corey Clement 321 (4)	Rex Burkhead 264 [5]									
Carson Wentz 299 (0)	James White 171 (0)									

RECEIVING YARDS (TDs)

Zach Ertz 824 (8)	Rob Gronkows
Alshon Jeffery 789 (9)	Brandin Cooks
Nelson Agholor	Danny Amendo
Torrey Smith	Chris Hogan
Trey Burton 248 (5)	James White

Rob Gronkowski 1,084 [8] Brandin Cooks 1,082 [7] Danny Amendola 659 [2] Chris Hogan 439 [5] James White 429 [3]

INTERCEPTIONS (YARDS)

Patrick Robinson	D
Ronald Darby	Μ
Rodney McLeod	SI
Jalen Mills	Se

Duron Harmon	4 (12)
Malcolm Butler	2 (-1)
Stephon Gilmore	2 (59)
Several players tied	1

SACKS (YARDS)

Brandon Graham9.5 (-67.5)	Trey Flowers6.5 (-29.5)
Fletcher Cox5.5 (-40.5)	Kyle Van Noy5.5 (-33.5)
Several players tied 5.0	Deatrich Wise5.0 (-38)

2017 PATRIOTS REGULAR-SEASON STATS

New England Patriots / Week 17 / Through Sunday, December 31, 2017 / Regular Season

Won 13, Lost	5								Rushing D.Lewis			No. 180	Yds 896	Avg 5.0	Long 44	
9/7/2017	L	27-4	12		Kansas	City Ch	iefs		M.Gillislee			104	383	3.7	16	
9/17/2017	Ŵ	36-2	20			Orleans		ts	R.Burkhead			64	264	4.1	31	
9/24/2017	Ŵ	36-3							J.White			43	171	4.0	10	
10/1/2017	Ľ	30-3			Houston Texans Carolina Panthers				B.Bolden			13	67	5.2	20	
					at Tamp		515		B.Cooks			9	40	4.4	13	
10/5/2017	W	19- 1	14		Buccan				T.Brady			25	28	1.1	7	
10/15/2017	w	24- 1	17			York Jet	te		C.Hogan			3	17	5.7	13	
10/22/2017	W	24-				Falcons			N.Ebner			1	14	14.0	14	
	W	21-1						-	P.Dorsett			1	7	7.0	7	
10/29/2017						geles Ch		s				1	5	5.0	5	
11/12/2017	W	41-1				er Bron			J.Hollister						-	
11/19/2017	W	33-8				and Raid			B.Hoyer			4	-3	-0.8	0	
11/26/2017	W	35- 1				Dolphins			Team			448	1889	4.2	44	
12/3/2017	W	23-3			at Buffa				Opponents			390	1836	4.7	87t	
12/11/2017	L	20-2				ni Dolphi			Receiving			No.	Yds	Δva	Long	
12/17/2017	W	27-2	24		at Pittsl	ourgh St	eelers	5	R.Gronkowski			69	1084	15.7	53t	
12/24/2017	W	37- 1	16		Buffalo	Bills			B.Cooks			65	1082	16.6	64t	
12/31/2017	W	26-6	6		New Yo	ork Jets			D.Amendola			65 61	659		041 27	
						New	_							10.8		
					Fn	gland	Oppo	onent	J.White			56	429	7.7	27	
Total First Do	wns					389		325	C.Hogan			34	439	12.9	47t	
Rushing						107		98	D.Lewis			32	214	6.7	20	
Passing						232		204	R.Burkhead			30	254	8.5	23	
•						232 50		204 23	P.Dorsett			12	194	16.2	39	
Penalty	40/44				~		~		D.Allen			10	86	8.6	22	
3rd Down: Mad	JE/AII					2/202		2/208	M.Bennett			6	53	8.8	27	
3rd Down Pct.					4	0.6%		9.4%	J.Develin			6	38	6.3	10	
4th Down: Mac	ıe/Att					8/13		10/23	J.Hollister			4	42	10.5	19	
4th Down Pct.						61.5%		3.5%	K.Britt			2	23	11.5	16	
Possession A					:	30:37		29:23	M.Gillislee			1	15	15.0	15	
Total Net Yard	IS					6307		5856	B.Bolden			1	7	7.0	7	
Avg. Per Game	э				:	394.2	;	366.0	Team			389	4619	11.9	64t	
Total Plays						1070		1022	Opponents			367	4319	11.3	78t	
Avg. Per Play						5.9		5.7	Opponents			307	4315	11.0	701	
Net Yards Rus	shing					1889		1836	Interceptions			No.	Yds	Avg	Long	
Avg. Per Game	а					118.1		114.8	D.Harmon			4	12	3.0	12	
Total Rushes						448		390	S.Gilmore			2	59	29.5	39	
Net Yards Pas	sina					4418		4020	M.Butler			2	-1	-0.5	1	
Avg. Per Game	-					276.1		251.3	P.Chung			1	30	30.0	30	
Sacked/Yards						5/201		2/299	E.Lee			1	8	8.0	8	
Gross Yards	LUSI				5	4619		4319	J.Jones			1	6	6.0	6	
Attempts/Com	plations				E0	7/389	50	0/367	D.McCourty			1	0	0.0	0	
		,				6.3%			Team			12	114	9.5	39	
Completion Pc					C		0	2.2%				8	63	7.9	29	
Had Intercepte						8		12	Opponents			0	63	7.9	29	
Punts/Average					55	3/43.4	67	/44.9	Punting	No	Yds	Avg	Net	TB Ir	n Lg	1
Net Punting A						40.5		39.8	R.Allen	58	2515	43.4	40.5	3 24	1 6Ö	j
Penalties/Yard					9	5/835	111/	1035	Team	58	2515	43.4	40.5	3 24	1 60	J
Fumbles/Ball	Lost					13/4		19/6	Opponents	67	3008	44.9	39.8	4 23	68 68	3
Touchdowns						49		33			_			_	_	
Rushing						16		6	Punt Returns		Re		Yds		Long	
Passing						32		24	D.Amendola		2		231	8.6	40	
Returns						1		3	B.Reedy			4 0	32	8.0	13	
Score By Peri	ods		Q1	Q2	Q3	Q4	от	Pts	P.Chung			1 3	0	0.0	0	
Team			92	179	96	91	0	458	Team		3	2 21	263	8.2	40	
Opponents			62	98	51	85	0	296	Opponents		2	3 14	105	4.6	16	
Scoring	TD	Ru	Ра	Rt	PAT	FG	2Pt	Pts	Kickoff Return	16		No.	Yds	A	Long	
S.Gostkowski	0	0	0	0	45/47		0	156		15						
D.Lewis	10	6	3	1	-0/0	0/0	0	60	D.Lewis			23	570	24.8	103t	
R.Gronkowski		0	8	0	0/0	0/0	1	50	D.McCourty			2	15	7.5	12	
R.Burkhead	о 8	5	3	0	0/0	0/0	0	48	R.Burkhead			1	17	17.0	17	
									D.Amendola			1	16	16.0	16	
B.Cooks	7	0	7	0	0/0	0/0	1	44	P.Chung			1	4	4.0	4	
M.Gillislee	5	5	0	0	0/0	0/0	0	30	Team			28	622	22.2	103t	
C.Hogan	5	0	5	0	0/0	0/0	0	30	Opponents			58	1095	18.9	34	
J.White	3	0	3	0	0/0	0/0	0	18	Electric de la							
D.Amendola	2	0	2	0	0/0	0/0	0	12	Field Goals		1-19	20-29	30-39			
	1	0	1	0	0/0	0/0	0	6	S.Gostkowski		0/0	16/ 16	9/9		11	
D.Allen	0	0	0	0	0/0	0/0	0	2	Team		0/ 0	16/ 16	9/ 9		11	
D.Allen B.King	-	Ō	0	0	0/0	0/0	0	2	Opponents		0/ 0	3/3	11/ 14	4 7/	10	
	0		-	-				-								
B.King	0 49	16	32	1	45/47	37/40	2	458	Fumbles Lost:	TRrad	V3 M	Gillielae	1 Total:	1		
B.King E.Lee			32 24	1 3			2 1	458 296	Fumbles Lost: Opponent Fum						. 1	

M.Flowers 3.5, M.Brown 2.5, A.Butler 2.0, D.Hightower 2.0, E.Roberts 2.0, J.Harrison 2.0, D.Harris 1.5, J.Jones 1.0, M.Butler

1.0, D.McCourty 1.0, C.Marsh 1.0, L.Guy 1.0 Team: 41.0, Opponents: 35.0

Passing	Att	Cmp	Yds	Cmp%	Yds/Att	TD	TD%	Int	Int%	Long	Sack	Lost	Rating	
T.Brady	581	385	4577	66.3%	7.9	32	5.5%	8	1.4%	64t	35/	201	102.8	
B.Hoyer	6	4	42	66.7%	7.0	0	0.0%	0	0.0%	27	0/	0	86.8	
Team	587	389	4619	66.3%	7.9	32	5.5%	8	1.4%	64t	35/	201	102.6	
Opponents	590	367	4319	62.2%	7.3	24	4.1%	12	2.0%	78t	42/	299	89.5	

2017 PATRIOTS POSTSEASON STATS

NEW ENGLAND PATRIOTS / WEEK 20 / THROUGH SUNDAY, JANUARY 21, 2018 / POSTSEASON

WON 2, LOST 0				* RUSHING		No.	Yds	Avg I	Long TD
01/13 W 35-14	Tennessee		65 , 878	D. Lewis		24	96	4.0	18 0
01/21 W 24-20	Jacksonvi	lle	65 , 878	Bolden		4	27	6.8	20 1
02/04	Philadelp	hia		White		7	15	2.1	6t 2
	N.E.	Opj	ο.	Burkhead		1	5	5.0	5 0
TOTAL FIRST DOWN	IS	53	37	Amendola		1	3	3.0	3 0
Rushing		11	9	Brady		6	2	0.3	2 0
Passing		36		Hoyer LG		3	-1	3	0 0
Penalty		6	1	Hoyer TM		3	-1	3	0 0
3rd Down: Made	/A++ 14		11/30	TEAM			147	3.2	20 3
3rd Down Pct.	./ ///// 11	48.3		OPPONENTS			166	3.5	14 1
4th Down: Made	∧ / ∆ + +	1/1	2/4	* RECEIVING			Yds	Avg I	
4th Down Pct.		100.0	50.0	Amendola		18	196	10.9	25 2
POSSESSION AVG.			31:06	D. Lewis		16	111	6.9	31 0
TOTAL NET YARDS		.34 . 782	641	Cooks			132	14.7	31 0
			320.5			9 7	102		27 1
Avg. Per Game		391.0		Gronkowski		7		14.6	
Total Plays		141	132	White			51 24	7.3	15 1
Avg. Per Play		5.5		Hogan		3		8.0	17 1
NET YARDS RUSHIN	IG	147	166	Dorsett		1	31	31.0	31 0
Avg. Per Game		73.5	83.0	J. Hollister		1	0	0.0	0 0
Total Rushes		46	48	TEAM		62	647	10.4	31 5
NET YARDS PASSIN		635	475	OPPONENTS		45	547	12.2	36 3
Avg. Per Game		317.5	237.5	* INTERCEPTIONS		No. Y		-	Long TD
Sacked/Yards I			11/72	TEAM		0	0		0
Gross Yards		647	547	OPPONENTS		0	0		0
Att./Completic			73/45	* PUNTING		Yds Av	-		In Lg B
Completion Pct		67.4	61.6	R. Allen	10	419 41.			5 57 0
Had Intercepte		0	0	TEAM	10	419 41.			5 57 0
PUNTS/AVERAGE			13/43.9	OPPONENTS	13	571 43.			6 62 0
NET PUNTING AVG.			13/39.9	* PUNT RETURNS		Ret FC	Yds	2	Long TD
PENALTIES/YARDS				Amendola		58	52		20 0
FUMBLES/BALL LOS	Т	1/1	1/0	TEAM		58	52		20 0
TOUCHDOWNS		8	4	OPPONENTS		1 5	0	0.0	0 0
Rushing		3	1	* KICKOFF RETURN	S	No. Y		Avg Lo	ong TD
Passing		5	3	D. Lewis		3	61	20.3	27 0
Returns		0	0	TEAM		3	61	20.3	27 0
* SCORE BY PERIC	DS Q1	Q2 Q3 Q4	4 OT PTS	OPPONENTS		6 1	24	20.7	25 0
TEAM	3	28 7 23	1 0 59	* FIELD GOALS	1-1	9 20-29	30-3	9 40-49	9 50+
OPPONENTS	7	14 3 10	0 0 34	Gostkowski	0/	0 0/ 0	1/	1 0/ 0	0 0/1
* SCORING I	'D-Ru-Pa-Rt	K-PAT	FG S PTS	TEAM	0/	0 0/ 0	1/	1 0/ 0	0 0/1
White	3 2 1 0		0 18	OPPONENTS	0/	0 0/ 0	0/	0 1/ 1	1 1/ 1
Amendola	2 0 2 0		0 12	Gostkowski: (53N)(31G)				
Gostkowski	0 0 0 0	8/81,	/ 2 0 11	TM: (53N)(31G)					
Bolden	1 1 0 0		06	OPP: () (54G, 43G)					
Gronkowski	1 0 1 0		0 6						
Hogan	1 0 1 0		0 6						
TEAM	8 3 5 0	8/81,	/ 2 0 59						
OPPONENTS	4 1 3 0	4/42	/ 2 0 34						
2-Pt Conv: TM 0-	0, OPP 0-0								
SACKS: A. Butler			2,						
M. Flowers 1, T.									
Jean Francois LG			м 1,						
Van Noy 1, TM 11									
FUM/LOST: D. Lew									
	·								
* PASSING		Att Cmp	Yds Cmp%	Yds/Att TD TD%	Int I	nt% Long	Sac	k/Lost	Rating
Brady		-	627 67.0			0.0 31		/ 12	105.0
Amendola		1 1	20 100.0			0.0 20	0		118.8
TEAM		92 62	647 67.4			0.0 31		/ 12	105.7
OPPONENTS		73 45	547 61.6			0.0 36	11		98.4
011000000		10	UI, UI.(J			, , , , , ,	

JEFFREY LURIE I CHAIRMAN AND CEO

In 1994, Jeffrey Lurie purchased the Philadelphia Eagles, launching the most successful run in franchise history.

During his time as Chairman and CEO, the Eagles have become a perennial contender, establishing a winning tradition by capturing eight NFC East titles, playing in six NFC Championships and making appearances in Super Bowls XXXIX and LII. This unprecedented run of success led to a greater overall winning percentage, more playoff games (26), and more playoff victories (13) than it



had under all previous ownership groups combined.

While Lurie's teams have thrived on the field, he has also built a successful business and community-oriented organization over the two decades that he has served as Chairman and CEO.

After purchasing the Eagles, Lurie recognized that the organization was in need of a total reconstruction, design, and relocation of its office headquarters, practice facility, and stadium. He immediately committed to providing the franchise with everything it needed to succeed and constructed two state-of-theart facilities in South Philadelphia: the NovaCare Complex (2001) and Lincoln Financial Field (2003).

Although Lincoln Financial Field was erected specifically to house its primary tenant, the Philadelphia Eagles, Lurie also created a multidimensional event destination that could house a wide variety of events. Fittingly, the first ticketed event at the new stadium was a soccer match between Manchester United and FC Barcelona in August 2003.

Since then, Lincoln Financial Field has continued to evolve with an ever-changing entertainment landscape and underwent a two-year, \$125 million revitalization in 2013. Over the years, the venue has hosted high-profile events including sold-out concerts, national and international soccer matches, the NCAA Lacrosse Championships, the Army-Navy Game, Monster Jam, Temple University football games, and more.

Lurie serves on numerous NFL committees, including the Finance Committee, Broadcast Committee, International Committee, and the Super Bowl Advisory Committee.

He is also a thoughtful and compassionate philanthropist. Inspired by his younger brother, who is autistic, Lurie and his entire family are devoted to raising both money and awareness for research on the causes of the neurodevelopmental disorder.

In 2017, Lurie launched Eagles Autism Challenge to raise money to address the complex medical and scientific issues associated with the condition of autism. The Challenge is a landmark biking and 5K run/walk event that directs 100 percent of participantraised funds to autism research and programs at three nationally recognized institutions – Children's Hospital of Philadelphia, Drexel University, and Thomas Jefferson University and Jefferson Health.

"Autism is one of the most under-funded conditions in the country, and we need to raise awareness," Lurie has noted. "Those who have autism are wonderful people, usually highly intelligent, sweet, and caring. They are often unable to effectively communicate with others. A great deal more research needs to be done."

In recognition of the organization's commitment to the community, as well as their Tackling Breast Cancer and Go Green campaigns, the Eagles were presented with the coveted 2011 Sports Team of the Year Award by Beyond Sport.

Prior to entering business, Lurie served as an adjunct assistant professor of social policy at Boston University. He earned a B.A. from Clark University, a master's in psychology from Boston University, and a Ph.D. in social policy from Brandeis University.

Born on September 8, 1951, Lurie has two children. He is married and resides in the Philadelphia area with his wife, Tina. In his free time, he enjoys traveling, golfing, tennis, movies, music, and discovering great restaurants.

BEHIND THE SCENES WITH JEFFREY LURIE

Favorite Philadelphia restaurants: Barclay Prime, Nomad, Osteria, Radicchio Café, Tequilas Restaurant, Tinto, Vernick and Vietnam Restaurant

Favorite Philadelphia breakfast spot: Honey's Sit N Eat Favorite music: Ranges from The Doors to Bob Marley to Shakira First concert attended: Beach Boys

Favorite player growing up: Bobby Orr

Favorite TV shows of all-time: Hogan's Heroes, The Fugitive, 24 Favorite books: When Breath Becomes Air, The Kite Runner, Favorite all-time movies: The Great Escape, The Godfather Part II, Silver Linings Playbook

Favorite recent movie: Lion

Favorite dog breeds: Bernese Mountain Dog, Wheaten Terrier

LURIE'S LANDMARKS



- Is the winningest owner in Eagles history and has led the franchise longer than any owner in team history (22 years)
- One of Lurie's philanthropic endeavors was the creation of the team's non-profit charitable wing in 1995. For 20 years, Eagles Youth Partnership (EYP) served more than 50,000 at-risk children in the greater Philadelphia region annually with a focus on health and education programming
- In 2015, Lurie oversaw EYP's transition to the Eagles Charitable Foundation that now provides children in the local community with greater access to vision care and autism research and services. Its signature program – the Eagles Eye Mobile – travels to local schools to provide free eye exams and prescription eye glasses to under- and uninsured students
- Under Lurie's direction, the Eagles launched the groundbreaking "Go Green!" initiative aimed at reducing the organization's impact on the environment and creating programs that improve the quality of life in the Philadelphia region. In 2008, the Eagles received the Ongoing Commitment Award from the Environmental Media Association
- Lurie's Screen Pass Pictures served as executive producers of *Inocente*, which earned an Academy Award for Best Short Documentary in 2013, and the 2010 documentary film *Inside Job*, which earned the Academy Award for Best Documentary Feature
- Lurie is a director of the NLM Family Foundation, which devotes much of its resources to autism research and education, and he also established the Lurie Family Foundation

CONFERENCE CHAMPIONSHIP GAME APPEARANCES (SINCE 1995)									
Rank	Team	Appearances							
1	New England Patriots	13							
2	Pittsburgh Steelers	8							
3	Green Bay Packers	7							
4	Philadelphia Eagles	6							
5t	Denver Broncos	5							
5t	Indianapolis Colts	5							

REGULAR-SEASON RECORDS & PLAYOFF APPEARANCES (SINCE 1995)

Rank	Team	Record (Pct.)	Appearances
1	New England Patriots	258-110 (.701)	18
2	Green Bay Packers	234-133-1 (.637)	17
3	Pittsburgh Steelers	233-134-1 (.635)	17
4	Denver Broncos	222-146 (.603)	14
5	Indianapolis Colts	217-151 (.590)	13
6	Philadelphia Eagles	206-160-2 (.563)	13
7	Seattle Seahawks	201-166-1 (.548)	12

DON SMOLENSKI I PRESIDENT

Don Smolenski, now in his 19th season with the organization, was originally hired by the team in 1998 as chief financial officer. He was promoted to senior vice president/chief financial officer in 2001 and was named the team's chief operating officer in 2010. In 2012, he was named to his current role of team president.



As president, Smolenski directs the club's business and strategic efforts,

including sales, marketing, communications, and operations. He has played a key role in significant projects from the construction of Lincoln Financial Field to the club's internationally recognized environmental and philanthropic programs. During his tenure as president, Smolenski has infused energy and creativity throughout the organization with his engaging leadership style. In 2015, he was named to the Most Admired CEOs list by the *Philadelphia Business Journal* and in 2016 the Philadelphia Eagles were named to Philly.com's Top Workplaces list.

In his first year as president, Smolenski spearheaded a twoyear, \$125 million Lincoln Financial Field revitalization project that added 1,600 seats, HD video boards, and graphics paying tribute to the team's history. Over the years, Lincoln Financial Field has hosted high-profile events including sold-out concerts, national and international soccer matches, the NCAA Lacrosse Championships, the Army-Navy Game, Monster Jam, Temple University football, and more.

Smolenski plays an important role in the team's environmental initiatives. Because of their Go Green program, the Eagles have emerged as a leader in environmental stewardship in the sports industry. Those efforts include conservation efforts, recycling programs, and use of renewable energy including wind and solar.

Smolenski serves as the treasurer of the team's public charity, Eagles Charitable Foundation, which provides children in the Philadelphia region with greater access to vision care and provides funds to support autism research and services. In addition, Smolenski helped launch the Eagles Care initiative in 2013. The Eagles Care program forges annual, strategic partnerships with five local nonprofit organizations in order to deepen the impact of the team's community efforts. The Eagles also host an annual Huddle Up For Autism event at Lincoln Financial Field in partnership with the Center for Autism Research at the Children's Hospital of Philadelphia. In addition to his leadership roles within the Eagles organization, Smolenski is a member of the Greater Philadelphia Chamber of Commerce Board, the FM Global Advisory Board, the Philadelphia Sports Congress, the Panasonic Advisory Board, and the Children's Hospital of Philadelphia (CHOP) Foundation Board of Overseers. Smolenski is also the co-chair of the CHOP Corporate Council and is involved with Leadership Philadelphia, a nonprofit organization that promotes leadership and community involvement. This past year, in partnership with the Philadelphia Sports Congress, Smolenski assisted in bringing the NFL Draft back to Philadelphia for the first time since 1961.

Before joining the Eagles, Smolenski served as chief financial officer for the International Hockey League, where he oversaw all league financial matters and played an integral role in the expansion of the league. Through the development of expansion models and the analysis of league performance models, Smolenski saw the league grow from 12 to 19 teams.

Smolenski began his career as a public accountant with Arthur Andersen.

An outdoor enthusiast, Smolenski enjoys an active lifestyle and has completed the Detroit, Pittsburgh, and Boston Marathons. He earned his Bachelor of Arts degree in biology from Amherst College and holds a Master of Science degree in accounting. Don and his wife, Karen, have two sons, Jake and Shane.

BEHIND THE SCENES WITH SMOLENSKI Favorite Eagles moment: "Standing on the field after the 2004 NFC Championship game watching 68,000 Eagles fans celebrate." Proudest accomplishment with the Eagles: "The countless acts of emotional connections between our staff and our fans that I witness every day." Favorite part of game day: "Standing on the upper concourse looking out at all of the Eagles fans tailgaiting throughout the complex. Always humbling." Best thing about Eagles fans: "Honesty, loyalty and passion." Favorite TV show: The Simpsons Favorite movie: Star Wars Bucket list: Climbing Mt. Kilimanjaro First job: Newspaper delivery boy

HOWIE ROSEMAN I EXECUTIVE VICE PRESIDENT OF FOOTBALL OPERATIONS

Howie Roseman, executive vice president of football operations, is in his 18th season with the Philadelphia Eagles. Roseman is an influential voice within the organization and provides valuable perspective pertaining to both football and business decisions that help shape the franchise.

Prior to being promoted to his current role, Roseman served as the team's general manager from 2010-14.



At the time of his 2010 promotion to general manager, Roseman was just 34 years old and became the youngest NFL executive to be named to the post in 30 years. In his first year as general manager, he oversaw a major overhaul of the roster, making it one of the youngest in the NFL. The revamped Eagles squad earned an NFC East division crown in 2010 and then again in 2013. In 2014, the Eagles won ten games with an NFC-high nine Pro Bowl players.

Since that time, Roseman has overseen the reshaping of a roster that included two separate trades that allowed the Eagles to move up in the first round of the 2016 NFL draft to select North Dakota State QB Carson Wentz. Eight days prior to the start of the 2016 regular season, Roseman executed another trade that sent QB Sam Bradford to the Minnesota Vikings in exchange for a 2017 first-round pick, which the Eagles used to select Tennessee's Derek Barnett, and a 2018 fourth-round pick. Prior to the 2016 and 2017 season, Roseman continued to solidify the team's core by retaining key veterans while adding to the team through free agency and the draft.

Since hiring Roseman in 2000, the Eagles have earned 11 playoff berths, eight division titles, six NFC Championship appearances, two NFC Championship crowns and trips to Super Bowl XXXIX and Super Bowl LII.

In addition to overseeing the team's roster moves, Roseman is also responsible for establishing the organization's scouting and personnel department, as well as overseeing the executives who specialize in analytics, sports science, player engagement and NFL compliance.

After relentlessly pursuing jobs in NFL front offices, Roseman finally got his foot in the door as an intern with the Eagles when the team was headquartered at Veterans Stadium.

Roseman was elevated to director of football administration in 2003 and then to vice president of football administration in 2006. In that role, he worked in the personnel department evaluating players around the NFL and for the draft. He also represented the team to the NFL on contract, salary cap and player personnel matters.

In 2007, Roseman was invited to participate in the NFL-Stanford Program for managers at the Stanford Graduate School of Business, a program developed by the NFL to promote development of leaders within the league.

From 2008-09, Roseman served as the team's vice president of player personnel. In that role, he managed the college scouting staff, organized and ran draft meetings, and scouted the top college prospects around the country.

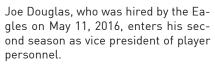
2017 OFFSEASON - NOTABLE ADDITIONS

- March 9 Agreed to terms with WR Torrey Smith on a three-year contract ... Signed LB Najee Goode to a one-year contract ... Agreed to terms with WR Alshon Jeffery (Chi.) on a one-year contract ... Agreed to terms with G Chance Warmack (Ten.) on a one-year contract
- March 10 Agreed to terms with G/C Stefen Wisniewski on a three-year contract
- March 13 Agreed to terms with QB Nick Foles (KC) on a twoyear contract
- March 28 Agreed to terms with DE Chris Long (NE) on a twoyear contract ... Agreed to terms with CB Patrick Robinson (Ind.) on a one-year contract
- April 4 Acquired DT Tim Jernigan and a 2017 3rd-round pick (99th overall) from Baltimore in exchange for a 2017 3rd-round pick (74th overall)
- April 27 Selected DE Derek Barnett (Tennessee) in the 1st round (14th overall)
- April 28 Selected CB Sidney Jones (Washington) in the 2nd round (43rd overall) ... Selected CB Rasul Douglas (West Virginia) in the 3rd round (99th overall)
- April 29 Selected WR Mack Hollins (North Carolina) in the 4th round (118th overall), RB Donnel Pumphrey (San Diego State) in the 4th round (132nd overall), WR Shelton Gibson (West Virginia) in the 5th round (166th overall), LB Nathan Gerry (Nebraska) in the 5th round (184th overall), DT Elijah Qualls (Washington) in the 6th round (214th overall)
- May 18 Signed RB LeGarrette Blount to a one-year contract
- June 14 Signed T Jason Peters to a one-year contract extension
- August 3 Agreed to terms with S Corey Graham on a oneyear contract
- August 11 Acquired CB Ronald Darby from Buffalo in exchange for WR Jordan Matthews and a 2018 3rd-round pick

Roseman is also active in the Philadelphia-area community, contributing to a variety of initiatives involving military and children. He was named Honorary Commander for the Joint Base McGuire-Dix-Lakehurst for his continued efforts with the military. His charitable endeavors have benefited the Alex's Lemonade Stand Foundation, the Boys & Girls Clubs of America, USA Football, Pop Warner and Cop Wheels. He is also a member of the Governing Body of the Global Sports Management Summit and YPO.

Born in Brooklyn, NY, Roseman earned his bachelor's degree from the University of Florida before earning a JD degree from Fordham Law School. Howie and his wife, Mindy, reside in suburban Philadelphia with their four children.

JOE DOUGLAS I VICE PRESIDENT OF PLAYER PERSONNEL



Prior to joining the Eagles, Douglas spent the 2015 season as the director of college scouting for the Chicago Bears after working in the Baltimore Ravens' personnel department for 16 years (2000-15).

During his time in Baltimore, Doug-

las was instrumental in acquiring a number of key performers for the Ravens, both through the draft and during the undrafted free agent signing period. Some of the players that he had a hand in obtaining included QB Joe Flacco, G Ben Grubbs, LB Pernell McPhee, LB C.J. Mosley, K Justin Tucker, CB Lardarius Webb and G Marshal Yanda. Grubbs, Mosley, Yanda and Tucker have combined for 12 Pro Bowls with the Ravens.

"I have known Joe for several years and have admired his work with both the Ravens and the Bears," said Howie Roseman, Eagles executive vice president of football operations. "He is a guy that we had targeted from the outset. I feel that we are very fortunate to have him lead our player personnel department. [Ravens general manager] Ozzie Newsome and [Bears general manager] Ryan Pace spoke very highly of him and his work. He is passionate about football, passionate about scouting and he played a vital role in the success of the Ravens over the last decade."

As a member of the Ravens organization, Douglas held various posts which included serving as the club's national scout (2012-15), Southeast area scout (2009-11), East Coast area scout (2008) and Northeast area scout (2003-07). Douglas was first hired by Baltimore in 2000, where he worked as a player personnel assistant for three years. He was responsible for fall and spring scouting assignments, college workouts and draft visit coordination, managing the team's college video library and assisting the pro personnel department with special teams evaluations of club opponents and unrestricted free agents.

An All-Atlantic 10 selection, Douglas started 45 consecutive games at tackle for the University of Richmond. Following his collegiate playing career, he transitioned into a volunteer assistant coach with the Spiders' football team in 1999.

As an offensive lineman at Lee-Davis High School (Mechanicsville, VA), Douglas was recognized as a two-time all-state honoree.

He and his wife, Shannon, have two daughters, Addison and Leighton, and a son, Thomas.

DOUGLAS' CAREER TIMELINE								
1999	Richmond	Volunteer Asst. Coach						
2000-02	Baltimore Ravens	Player Personnel Asst.						
2003-07	Baltimore Ravens	Northeast Area Scout						
2008	Baltimore Ravens	East Coast Area Scout						
2009-11	Baltimore Ravens	Southeast Area Scout						
2012-15	Baltimore Ravens	National Scout						
2015-16	Chicago Bears	Director of College Scouting						
2016-	Philadelphia Eagles	V.P. of Player Personnel						

EAGLES SCOUTING DEPARTMENT

Joe Douglas, Vice President of Player Personnel Andy Weidl, Assistant Director of Player Personnel Tom Donahoe, Senior Football Advisor Anthony Patch, Senior Director of College Scouting Dwayne Joseph, Director of Pro Scouting Ian Cunningham, Director of College Scouting Mike Bradway, Assistant Director of College Scouting Brandon Brown, Assistant Director of Pro Scouting Trey Brown, Player Personnel Executive College/Pro T.J. McCreight, Player Personnel Executive Alan Wolking, Southeast Area Scout Jim Ward, Midwest Area Scout Ryan Myers, Pro/College Scout Phil Bhaya, NFS Scout Casey Weidl, College Scouting Coordinator Matt Holland, Pro Scout John Hill, Pro Scouting Coordinator Chris Nolan, Scouting Assistant Patrick McDonough, Scouting Assistant



DOUG PEDERSON I HEAD COACH



Doug Pederson was named head coach of the Philadelphia Eagles on January 18, 2016, following a three-year run as the offensive coordinator of the Kansas City Chiefs from 2013-15.

In just his second season as an NFL head coach, Pederson led the Eagles to a 13-3 regular-season record, an NFC East title, the No. 1 seed in the NFC playoffs and a berth in Super Bowl LII. As a first-year head coach with the Eagles in 2016, Pederson helped



develop rookie quarterback Carson Wentz, the No. 2-overall pick in the 2016 NFL Draft, and prepared the first-year signal caller to start the regular-season opener vs. the Cleveland Browns.

Under Pederson's direction, Wentz went on to set a team and all-time NFL rookie record with 379 completions, while posting franchise rookie records in pass attempts (607), passing yards (3,782), passing touchdowns (16) and completion percentage (62.4%). Wentz also produced the 4th-most passing yards (3,782) in single-season team history and NFL rookie history. Wentz started all 16 games in his rookie season, becoming the first Eagles quarterback to start all 16 regular-season games since Donovan McNabb in 2008.

Prior to arriving in Philadelphia, Pederson served as the offensive coordinator in Kansas City from 2013-15 and helped guide the Chiefs to a 31-17 regular-season record.

During his time in Kansas City, the Chiefs excelled at protecting the football and committed the third-fewest turnovers (50) in the NFL from 2013-15. Over that span, Kansas City's +29 turnover differential ranked third in the league.

In 2015, Pederson helped the Chiefs rebound from a 1-5 start to win a franchise-record 11 consecutive games, including Kansas City's first playoff victory in 22 years. During the Chiefs' regular-season winning streak, which began in Week 7, the club ranked tied for first in the NFL in rushing touchdowns (14), fourth in rushing yards per game (143.8) and tied for fifth in points per game (27.8). Limited turnovers helped propel the team's run, as the Chiefs committed just seven turnovers (four INTs, three fumbles) after Week 6 and finished the 2015 regular season with the second-fewest turnovers in the league (15).

Kansas City acquired QB Alex Smith via trade in 2013 and the 10-year veteran experienced the most productive stretch of his career under Pederson's tutelage: a three-year span during which he set a Chiefs record for wins by a starting quarterback in his first three years as a starter (30). During his three years in Pederson's offense, Smith notched three consecutive 3,000yard seasons, threw the second-fewest interceptions among quarterbacks with at least 1,000 attempts (20) and ranked fourth among all quarterbacks with 1,183 rushing yards. Smith's 20 interceptions from 2013-15 marked the lowest three-season total of his career in years that he played more than 10 games.

Before joining Kansas City, Pederson served as the quarterbacks coach in Philadelphia from 2011-12. In his first season as the Eagles quarterbacks coach, Pederson helped QB Michael Vick become the second quarterback in NFL history to top the 3,000-yard passing and 500-yard rushing plateaus in consecutive seasons. That year, under Pederson's direction, Vick set career highs in completions (253) and passing yards (3,303) while throwing the third-most touchdowns of his career (18). Vick's yards through the air, combined with his 589 rushing yards, helped Philadelphia's offense record a then-franchiserecord 6,386 net yards (now the second-highest total) and notch

PEDERSON'S COACHING TIMELINE									
2005-08	Calvary Baptist Academy	Head Coach							
2009-10	Philadelphia Eagles	Offensive Quality Control							
2011-12	Philadelphia Eagles	Quarterbacks							
2013-15	Kansas City Chiefs	Offensive Coordinator							
2016-	Philadelphia Eagles	Head Coach							

a team-record 356 first downs. Additionally, the 2011 Eagles offense ranked second in the league in plays of 10-plus yards (258) and tied for second in plays of 20-plus yards (84).

Pederson began his pro coaching career as an offensive quality control coach with the Eagles in 2009 and served in that capacity through the 2010 season. In his two seasons in that role, the Eagles combined for 868 points and set single-season franchise scoring records in back-to-back years (429 in 2009 and 439 in 2010).

In 2010, Pederson assisted an Eagles offense that recorded a then-franchise-record 6,230 net yards (now fourth), which ranked second in the NFL that season, and a then-franchiserecord 439 points, which ranked third in the league. The 2010 Eagles ranked tied for first in plays of 20-plus yards (80) and quick-strike touchdown drives (11), and finished second in scoring outside of the red zone (139 points).

During Pederson's first season as an NFL coach (2009), the Eagles offense recorded the fifth-most passing yards in team history (4,089), which at the time ranked second in club annals.

A 12-year NFL veteran, Pederson played quarterback for the Green Bay Packers, Miami Dolphins, Philadelphia Eagles and Cleveland Browns after originally being drafted by the Carolina Panthers in the 1995 expansion draft. Pederson was coached by three of the most successful coaches in NFL history: Don Shula, Mike Holmgren and Andy Reid. Additionally, Pederson played alongside Pro Bowl quarterbacks Brett Favre, Dan Marino, Donovan McNabb and Jim McMahon.

Pederson served as a backup quarterback for Green Bay from 1995-98 and 2001-04, and was part of Packer teams that won Super Bowl XXXI, two NFC Championships (1996 and 1997) and six division titles. Pederson made eight starts for the Browns in 2000 and logged 1,047 yards and two touchdowns on 117 completions. In 1999, Pederson made nine starts for the Eagles, completing 119 passes for 1,276 yards and seven touchdowns.

In a 1993 contest against the Eagles, Pederson was pressed into duty when Dolphins starter Scott Mitchell left the game with a shoulder injury. In the second half, he helped guide Miami to a 19-14 win that marked Don Shula's 325th career victory.

Pederson attended Northeast Louisiana (now Louisiana Monroe) where he was a three-year starter at quarterback. He finished his college career with 6,445 yards and 33 touchdowns on 571-of-1,032 passing. As a senior, Pederson led the Southland Conference in passing when he completed 205 of 367 passes for 2,282 yards and 10 touchdowns. In 1989, he set a school record with 619 passing yards against Stephen F. Austin. Pederson graduated from Northeast Louisiana with a B.B.A. in business management.

The Bellingham, WA, native (born January 31, 1968) earned three letters each in football, baseball and basketball at Ferndale (WA) H.S., where he was an all-league selection at quarterback, safety and kicker and finished his high school career with 1,880 yards and 19 TDs on 106-of-250 passing.

Pederson and his wife, Jeannie, have three sons: Drew, Josh and Joel. Jeannie played basketball at Louisiana College.

COACHES CAPSULES

FRANK REICH

Offensive Coordinator

2nd year in Philadelphia



- In 2016, his first season with the Eagles, coordinated an offense that was directed by rookie signal caller Carson Wentz. Wentz set a team and all-time NFL rookie record with 379 completions and posted franchise rookie records in pass attempts, passing yards, passing touchdowns and completion percentage. Wentz's 3,782 passing yards marked the fourth-highest total in single-season team history and NFL rookie history
- Helped San Diego Chargers QB Philip Rivers achieve one of the finest stretches of his career, guiding the veteran signal caller to three straight 4,000-yard passing seasons and 92 total TDs from 2013-15
- A former third-round draft choice of the Buffalo Bills in the 1985 NFL Draft, enjoyed a 14-year NFL playing career. Was a part of Bills teams that went to four-straight Super Bowls (1990-1993)
- Engineered the greatest comeback in NFL history, bringing the Bills back from a 32 point second-half deficit to defeat the Houston Oilers in a 1992 Wild Card game

JIM SCHWARTZ Defensive Coordinator

2nd year in Philadelphia



- In 2016, his first season with the Eagles, guided the team's transition from a 3-4 to a 4-3 defense and oversaw a unit that featured Pro Bowl DT Fletcher Cox and second-team All-Pro Brandon Graham. In addition to Cox and Graham's accolades, second-year linebacker Jordan Hicks led all NFL linebackers with five INTs. The Eagles defense finished third in the NFL in red zone defense (45.1 pct.)
- In 2014, directed a Bills defense that allowed the second-fewest points in the NFL (16.9 ppg), notched a league-high 54 sacks, held opponents to a leaguebest 33.2 percent third-down conversion rate and allowed the second-lowest cumulative quarterback rating (74.5)
- Served as head coach of the Detroit Lions from 2009-2013. Guided the team to its first playoff berth since 1999 when he coached Detroit to a 10-6 record in 2011
- Spent 10 years with the Tennessee Titans, serving as defensive coordinator from 2001-08. Helped the Titans reach Super Bowl XXXIV and win three division titles
- Attended Georgetown, where he was a four-year letterwinner at linebacker

DAVE FIPP

Special Teams Coordinator

5th year in Philadelphia

- In 2016, the Eagles ranked second in the NFL with a franchise record 27.314 kickoff return average, led the league with five kickoff returns of 50-plus yards, and were the only team to record multiple kickoff returns for TDs (two)
- Under his direction in 2015, the Eagles ranked second in the NFL in punt return average (11.4)
- In 2014, the Eagles ranked first in the annual *Dallas Morning News* special teams rankings compiled by Rick Gosselin. That year, special teams accounted for a franchise-best and NFL-high seven TDs
- Served as assistant special teams coach with the Miami Dolphins (2011-12) and the San Francisco 49ers (2008-10)
- Coached in college for 10 years at San Jose St., Nevada, Cal Poly, Holy Cross and his alma mater, Arizona
- Walked on at Arizona and played from 1994-97 as a safety and special teamer

EUGENE CHUNG Assistant Offensive Line/ Tight Ends/Run Game 5th year in Philadelphia

- Rejoined Eagles staff in 2016, having previously served as the team's offensive line assistant from 2010-12. Has previously coached with Eagles Head Coach Doug Pederson in both Philly and Kansas City
- In 2016, helped offensive line coach Jeff Stoutland field seven different starting offensive line combinations
- Was the assistant offensive line coach for the Chiefs from 2013-15. In those three seasons, the Chiefs ranked first in the NFL with 54 rushing TDs
- Originally a first-round pick of the New England Patriots in 1992 (13th overall), enjoyed a six-year playing career

PHILLIP DANIELS Defensive Quality Control/ Assistant Defensive Line 2nd year in Philadelphia

- Joined the Eagles in 2016 and assisted Chris Wilson with a defensive line that featured Pro Bowl DT Fletcher Cox and second-team All-Pro DE Brandon Graham
- Originally a fourth-round pick of the Seahawks in 1996, he played for Seattle (1996-99), Chicago (2000-03) and Washington (2004-10). Totaled 512 tackles, 62 sacks, 51 PDs, 15 forced fumbles and 12 fumble recoveries in his career



JOHN DEFILIPPO Quarterbacks





- Hired by the Eagles in the 2016 offseason and tutored rookie quarterback Carson Wentz, who set a team and all-time NFL rookie record with 379 completions. Under his direction, Wentz posted franchise rookie records in pass attempts, passing yards, passing TDs and completion percentage. Wentz's 3,782 passing yards marked the 4th-highest total in single-season team history and NFL rookie history
- Served as Cleveland Browns offensive coordinator in 2015 and was the quarterbacks coach of the Oakland Raiders from 2012-14. Helped develop Raiders rookie QB Derek Carr in 2014, as he led all rookies in completions (348), passing yards (3,270) and passing touchdowns (21)
- A former quarterback, he played at Radnor (PA) High School and James Madison

KEN FLAJOLE Linebackers 2nd year in Philadelphia

- In 2016, coached LB Jordan Hicks and helped the second-year player lead all NFL LBs with five INTs
- Has coached every defensive position in his 38-year coaching career
- Served as the St. Louis Rams' defensive coordinator from 2009-2011 and coached the Carolina Panthers LBs from 2003-08
- Spent 21 years coaching in the college ranks prior to entering the NFL in 1998
- Played collegiately at Pacific Lutheran and Wenatchee Valley CC

MIKE GROH Wide Receivers 1st year in Philadelphia



- Joined the Eagles in 2017 after serving as the passing game coordinator/wide receivers coach for the L.A. Rams in 2016
- Coached receivers for the Chicago Bears from 2013-15 and oversaw a position group that featured Pro Bowlers Alshon Jeffery and Brandon Marshall. Helped Jeffery hit he 1,000-yard plateau in both 2013 (1,421) and 2014 (1,133)
- Won national championships in 2011-12 as wide receivers coach and recruiting coordinator for the University of Alabama
- Coached at UVA from 2001-08 and served as the OC in his final 3 seasons. Also played QB for the Cavaliers and led the team to bowl victories in 1994 and 1995
- The son of longtime NFL coach Al Groh

COACHES CAPSULES

MATTHEW HARPER Assistant Special Teams

5th year in Philadelphia

- Enters his fifth year in Philadelphia and his fourth as the team's assistant special teams coach. Worked as assistant defensive backs coach in 2015
- In 2014, the Eagles ranked first in Rick Gosselin's annual Dallas Morning News special teams ranking
- Was as a coaching intern and G.A. at Oregon from 2009-12. Played two seasons as a safety at Oregon (2006-07) after transferring from City College of San Francisco
- Son of two-time Nebraska All-America DE and 11-year NFL vet Willie Harper

TIM HAUCK Safeties 2nd year in Philadelphia



- Under his direction in 2016, Malcolm Jenkins returned 2 INTs for TDs and Rodney McLeod set career highs in tackles (117), INTs (3) and PDs (10)
- · Served as the defensive coordinator and CBs coach for UNLV from 2013-14
- Enjoyed a 13-year NFL playing career and appeared in 183 regular-season games. Totaled 357 tackles, 16 PDs, six FFs, four FRs and 162 special teams tackles
- Played in 51 games for the Eagles (1999-2002) and logged 158 tackles on defense and 47 tackles on special teams. Started alongside Brian Dawkins in 1999 and finished second on the team with 122 tackles
- Was a two-time first-team All-American safety at Montana

JUSTIN PEELLE **Tiaht Ends**

5th year in Philadelphia

- Under Peelle's direction in 2016, Zach Ertz logged a career-high 78 catches, marking the second-most by an Eagles TE in franchise history
- In his first season as tight ends coach (2015), Ertz notched a career-high 853 receiving yards
- Played TE for 10 seasons in NFL with San Diego, Miami, Atlanta and San Francisco. Caught 123 passes and 12 TDs
- Drafted in 4th round in 2002 by Chargers from Oregon, where he finished with 70 career catches and 14 scores

DUCE STALEY **Running Backs**

7th year in Philadelphia

- Originally a third-round pick of Eagles in 1997, enters his seventh season on the Eagles coaching staff and his fifth as running backs coach
- In 2013, helped All-Pro RB LeSean McCoy become the first Eagle to lead the NFL in rushing and scrimmage yards since 1947
- Worked first two seasons in Philadelphia as an assistant special teams coach, while helping with the running backs
- Gained 5,785 yards during his 10-year NFL career with Philadelphia (1997-2003) and Pittsburgh (2004-06)
- Ranks 5th on team's all-time rushing list. Is one of three Eagles to top 200 yards rushing in a game (Steve Van Buren and McCoy)
- Won a Super Bowl with Pittsburgh in 2005
- His Eagle teammates voted him offensive MVP three times (1998, 1999, and 2002)

JEFF STOUTLAND **Offensive Line**

5th year in Philadelphia

- In 2016, Stoutland helped the Eagles battle injuries by fielding seven different starting offensive line combinations. His only two linemen to start all 16 games (Jason Peters and Jason Kelce) both made the Pro Bowl
- Coached one of the best offensive lines in the nation at Alabama from 2011-12 and helped Crimson Tide to a National Championship in 2012
- Also coached successful offensive lines at Miami, FL (2007-10), Michigan St. (2000-06), Syracuse (1999) and Cornell (1993-96)



- In 2016, his first season with the added responsibilities of assistant QBs coach, worked with rookie QB Carson Wentz and helped him set a team and all-time NFL rookie record with 379 completions
- Brother, Zac, is the assistant WRs coach for the L.A. Rams
- Lettered two years as a QB at Marshall after transferring from Butler Community College, where he led the school to two JUCO championships (2007-08)



CORY UNDLIN Defensive Backs





- Coached safety tandem Malcolm Jenkins and Rodney McLeod in 2016 and helped McLeod set career highs in tackles (117), INTs (3) and PDs (10). In his first year coaching Eagles DBs (2015), Jenkins earned his first career trip to the Pro Bowl
- · Spent three years with the Denver Broncos prior to arriving in Philadelphia and worked with three Pro Bowl DBs in 2014 -Agib Talib, Chris Harris Jr., and T.J. Ward
- Also held NFL coaching positions in Jacksonville, Cleveland and New England

DINO VASSO



- Enters second season with Philadelphia after serving as a coaching assistant with the Kansas City Chiefs (2013-15). Worked primarily with the secondary in K.C.
- Was a four-year DB at the University of New Hampshire
- A native of Crum Lynne, PA, lettered in football at Ridley H.S. in Folsom, PA

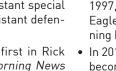
CHRIS WILSON Defensive Line

2nd year in Philadelphia



- In his first season with the Eagles, oversaw the d-line's transition to a 4-3. Brandon Graham was named second-team AP All-Pro in his first season back at DE and Fletcher Cox was named to the Pro Bowl
- Coached 23 years in the college ranks including positions at Missouri, USC, Georgia, Mississippi State and Oklahoma
- Coached Jets DE Leonard Williams at USC and worked closely with Cox at Mississippi State
- Played collegiately at Oklahoma where he recorded 303 tackles. Was a 12th-round draft pick of the Chicago Bears in 1992






WR NELSON AGHOLOR 13

6-0 | 198 📾 3rd Year BORN: May 24, 1993 (Age 24)



Berkeley Prep



THREE STEP DROP

If he could be a superhero, he would be: The Flash

First job: Cashier at PDQ

Pregame ritual: Calls his mother on the phone to pray with her

If he could play another sport, what position/team: PG, New York Knicks

Hobbies: Cooking. "My best meal is yellow rice, pork chops and plantains."

Best player he has faced: "Patrick Peterson is a great competitor."

Favorite books: Things Fall Apart by Chinua Achebe & Oh, the Places You'll Go by Dr. Seuss

Three favorite throwback jerseys: Michael Jordan, Emsley A. Laney High School; Reggie Bush, USC; Charlie Ward, Florida State Nelson Agholor was originally selected by the Eagles in the 1st round (20th overall) of the 2015 NFL Draft. Agholor finished his collegiate career at USC with 179 receptions for 2,571 yards and 20 TDs in 40 games (30 starts), while setting a school record with 4 punt return TDs.

MOST RECEIVING TDS NFL WIDE RECEIVERS IN 2017

Andre Hopkins (Hou.)	13	
/ante Adams (GB)	10	
tonio Brown (Pit.)	9	
hon Jeffery (Phi.)	9	
rvin Jones Jr. (Det.)	9	
vis Landry (Mia.)	9	
lson Agholor (Phi.)	8	
veral players tied	8	
	Andre Hopkins (Hou.) vante Adams (GB) tonio Brown (Pit.) hon Jeffery (Phi.) rvin Jones Jr. (Det.) vis Landry (Mia.) lson Agholor (Phi.) veral players tied	vante Adams (GB) 10 tonio Brown (Pit.) 9 hon Jeffery (Phi.) 9 rvin Jones Jr. (Det.) 9 rvis Landry (Mia.) 9 Ison Agholor (Phi.) 8

THIRD-DOWN YARDS PER RECEPTION

NFL PLAYERS IN 2017 (min. 20 receptions)

Nelson Agholor (Phi.)	17.5
Antonio Brown (Pit.)	17.0
Keenan Allen (LAC)	15.3

CAREER HIGHLIGHTS

2017 · PHILADELPHIA EAGLES (16/10, 2/2)

- Tied for 7th among NFL WRs with a career-high 8 receiving TDs, trailing only DeAndre Hopkins (13), Davante Adams (10), Antonio Brown (9), Alshon Jeffery (9), Marvin Jones Jr. (9) and Jarvis Landry (9)
- Ranked 1st in the NFL in third-down yards per reception (17.5) (min. 20 receptions)
- Led the Eagles with three 50+ yard receptions, which are the most by an Eagle in a single season since Jeremy Maclin in 2014 (7)

WR NELSON AGHOLOR 13

AGHOLOR'S CAREER STATISTICS										
RECEIVING OFF SNAP										
Year	Team	GP/S	'S No Yards Avg Lg TD No Po							
2015	Philadelphia	13/12	23	283	12.3	53t	1	671	58%	
2016	Philadelphia	15/14	36	365	10.1	40t	2	883	78%	
2017	Philadelphia	16/10	62	768	12.4	72t	8	813	72%	
Totals		44/36	121	1416	11.7	72t	11			
		F	PLAY	0FFS						
2017	Philadelphia	2/2	6	83	13.8	42	0	97	73%	
Totals		2/2	6	83	13.8	42	0			
	ADDITIONAL STATISTICS									
Fumbles/Lost: 2/1 - 2016 (1/0); 2015 (1/1)										
Fumble	Fumble Recovery TD: 1 - 11/16/27 vs. Chi.									
Kickof	Kickoff Returns: 5 for 92 yards (18.4 avg.) in 2016									

CAREER HIGHS									
Receptions	8	12/10/17 at LAR							
Receiving Yards	141	12/3/17 at Sea.							
Receiving Long	72t	10/8/17 vs. Ari.							
Receiving TDs	1	11x, last: 12/17/17 at NYG							

CAREER HIGHLIGHTS (Continued)

- Totaled 59 yards on 3 receptions (19.7 avg.) in the 38-7 win vs. Minnesota in the NFC Championship (1/21/18). Extended a 12-play, 92-yard TD drive in the third quarter with a 42yard reception on third down
- Helped set up an Eagles TD drive (1-yard rushing TD by LeGarrette Blount) with a 21-yard gain on an end-around in the 15-10 win vs. Atl. (1/13/18) in the Divisional Round. Marked the longest rush ever by an Eagles WR in the playoffs and the longest overall by an Eagles WR since DeSean Jackson on 10/17/10 vs. Atlanta (31 yards)
- Registered a career-high 8 receptions for 64 yards in the 43-35 win at LAR (12/10/17)
- Paced the Eagles with 7 receptions for a career-high 141 receiving yards while also adding a 27-yard TD at Sea. (12/3/17). Became the first Eagle to produce 140+ receiving yards and 1+ TD in a single game since Jordan Matthews on 12/20/15 vs. Ari. (159 yards, 1 TD)

HIGH SCHOOL STANDOUT

Agholor attended Berkeley Prep High School in Tampa, FL, earning All-America honors as a senior running back, wide receiver, cornerback and safety. In his career, Agholor notched 4,732 rushing yards, 921 receiving yards, 12 INTs and 8 kickoff return TDs.

As a senior, Agholor accumulated 212 carries for 1,983 yards and 28 TDs and 10 receptions for 117 yards and 2 TDs. He also racked up 35 tackles and 3 INTs on defense while returning 8 punts for a 32.0-yard average. As a junior, Agholor had 1,440 yards on offense, 3 INTs on defense and 323 return yards.

2017 GAME-BY-GAME STATISTICS										
Date	Opp		GP/S	Rec	Yds	Avg	Lg	TD	Snaps	Pct
Sep 10	at Was	W	1/0	6	86	14.3	58t	1	42	62%
Sep 17	at KC	L	1/0	1	9	9.0	9	1	55	76%
Sep 24	NYG	W	1/0	2	20	10.0	11	0	45	59%
Oct 1	at LAC	W	1/1	3	58	19.3	36	0	61	77%
Oct 8	Ari	W	1/1	4	93	23.3	72t	1	47	70%
Oct 12	at Car	W	1/1	4	55	13.8	24t	1	48	77%
Oct 23	Was	W	1/1	4	45	11.3	14	1	47	72%
Oct 29	SF	W	1/1	3	26	8.7	17	0	36	51%
Nov 5	Den	W	1/0	2	36	18.0	35	0	40	58%
Nov 19	at Dal	W	1/0	1	-2	-2.0	-2	0	47	73%
Nov 26	Chi	W	1/1	3	32	10.7	15t	1	65	83%
Dec 3	at Sea	L	1/1	7	141	20.1	51	1	66	88%
Dec 10	at LAR	W	1/1	8	64	8.0	18	0	77	85%
Dec 17	at NYG	W	1/1	7	59	8.4	16	1	49	72%
Dec 25	0ak	W	1/1	4	35	8.8	12	0	58	85%
Dec 31	Dal	L	1/0	3	11	3.7	7	0	30	51%
Totals			16/10	62	768	12.4	72t	8	813	72%
PLAYOFFS										
Jan 13	Atl	W	1/1	3	24	8.0	10	0	51	76%
Jan 21	Min	W	1/1	3	59	19.7	42	0	46	71%
Feb 4	at NE									
Totals	Totals			6	83	13.8	42	0	97	73%



As a sophomore, Agholor made All-State as he ran for 970 yards with 15 TDs and had 14 receptions for 239 yards with 3 TDs on offense, while totaling 31 tackles and 4 INTs on defense.

Agholor also played basketball at Berkeley, where he averaged 12.8 points, 4.8 rebounds, 4.3 assists and 2.3 steals as a senior.

BIRDSEED

Agholor, who was a communication major at USC, was originally born in Nigeria and moved to the United States when he was 5 years old. Agholor is the son of Felix and Caroline and is the fourth of five children. His father played high-level soccer in Nigeria.



WR NELSON AGHOLOR 13

2016 GAME-BY-GAME STATISTICS										
Date	Opp		GP/S	Rec	Yds	Avg	Lg	TD	Snaps	Pct
Sep 11	Cle	W	1/1	4	57	14.3	35t	1	67	87%
Sep 19	at Chi	W	1/1	4	42	10.5	18	0	56	78%
Sep 25	Pit	W	1/1	3	21	7.0	11	0	52	82%
Oct 9	at Det	L	1/1	2	27	13.5	18	0	48	79%
Oct 16	at Was	L	1/0	3	34	11.3	18	0	42	81%
Oct 23	Min	W	1/1	2	10	5.0	6	0	43	74%
Oct 30	at Dal	L	1/1	3	25	8.3	11	0	71	91%
Nov 6	at NYG	L	1/1	4	41	10.3	23	0	69	92%
Nov 13	Atl	W	1/1	2	7	3.5	4	0	72	91%
Nov 20	at Sea	L	1/1	0	0			0	70	88%
Nov 28	GB	L	0/0			IN	IACTIV	E		
Dec 4	at Cin	L	1/1	4	23	5.8	8	0	80	100%
Dec 11	Was	L	1/1	2	22	11.0	13	0	68	87%
Dec 18	at Bal	L	1/1	1	9	9.0	9	0	85	98%
Dec 22	NYG	W	1/1	2	47	23.5	40t	1	54	96%
Jan 1	Dal	W	1/1	0	0			0	6	8%
Totals			15/14	36	365	10.1	40t	2	883	78%



	2015 GAME-BY-GAME STATISTICS									
Date	Opp		GP/S	Rec	Yds	Avg	Lg	TD	Snaps	Pct
Sep 14	at Atl	L	1/1	1	5	5.0	5	0	59	80%
Sep 20	Dal	L	1/1	3	31	10.3	12	0	47	76%
Sep 27	at NYJ	W	1/1	0	0			0	68	93%
Oct 4	at Was	L	1/1	3	64	21.3	45	0	54	96%
Oct 11	NO	W	1/1	1	5	5.0	5	0	34	40%
Oct 19	NYG	W	0/0			INACT	IVE (Al	KLE)	
Oct 25	at Car	L	0/0			INACT	IVE (Al	IKLE		
Nov 8	at Dal	W	0/0			INACT	IVE (Al	KLE		
Nov 15	Mia	L	1/0	3	32	10.7	21	0	53	55%
Nov 22	ТВ	L	1/1	3	11	3.7	7	0	54	76%
Nov 26	at Det	L	1/1	2	15	7.5	12	0	39	66%
Dec 6	at NE	W	1/1	0	0			0	33	54%
Dec 13	Buf	W	1/1	3	62	20.7	53t	1	59	77%
Dec 20	Ari	L	1/1	0	0			0	57	89%
Dec 26	Was	L	1/1	2	35	17.5	18	0	68	84%
Jan 3	at NYG	W	1/1	2	23	11.5	16	0	46	70%
Totals 13/			13/12	23	283	12.3	53t	1	671	58%

CAREER HIGHLIGHTS (Continued)

- Recorded 2 TDs in the 31-3 win vs. Chi. (11/26/17). Caught a 15-yard TD in the second quarter and also registered his first career fumble recovery TD in the fourth quarter
- Posted 4 receptions for 45 yards and 1 TD in the 34-24 Monday Night Football victory vs. Was. (10/23/17). Marked his 3rd consecutive game with a receiving TD, which was the longest streak of his career
- Caught a 24-yard TD in the fourth quarter and finished with 55 yards on 4 receptions in the 28-23 win at Car. (10/12/17) on *Thursday Night Football*
- Registered career highs in receiving yards (93) and receiving average (23.3) while posting a career-long 72-yard TD in the 34-7 win vs. Ari. (10/8/17)
- Produced a 9-yard TD at KC (9/17/17)
- Recorded a career-high 6 receptions for 86 yards at Was. (9/10/17), including a 58-yard TD on the opening drive

2016 - PHILADELPHIA EAGLES (15/14)

- Legistered a season-long 40-yard TD in the second quarter vs. NYG (12/22/16)
- Caught a 35-yard TD in the third quarter of the Eagles' 29-10 opening day victory vs. Cle. (9/11/16)

2015 - PHILADELPHIA EAGLES (13/12)

- Recorded the first TD of his NFL career on a 53-yard reception that gave the Eagles a 14-7, second-quarter advantage in the 23-20 win vs. Buf. (12/13/15)
- His 53-yard TD against the Bills was the longest TD reception by an Eagles rookie since Hank Baskett corralled TDs of 89 and 87 yards during the 2006 campaign



RB JAY AJAYI 36

6-0 | 223 🕷 3rd Year BORN: June 15, 1993 (Age 24)

5.7

Liberty High School

Frisco,

Texas

Originally selected by the Dolphins in the 5th round (149th overall) of the 2015 NFL Draft, Jay Ajayi (pronounced uh-JYE-ee) was acquired by Philadelphia from Miami in exchange for a 2018 4th-round pick on 10/31/17. In 2016, Ajayi was voted to his first career Pro Bowl after totaling the 3rd-most rushing yards (1,272) in Dolphins single-season history and becoming just the fourth player in NFL history to rush for 200+ yards three times in the same season.

RUSHING YARDS NFL PLAYERS IN 2016

	Ezekiel Elliott	1,631
	Jordan Howard	1,313
and and	DeMarco Murray	1,287
and a start	Jay Ajayi	1,272
	Le'Veon Bell	1,268

DOLPHINS SINGLE-SEASON HISTORY

Ricky Williams (2002)	1,853
Ricky Williams (2003)	1,372
Jay Ajayi (2016)	1,272

CAREER HIGHLIGHTS

2017 · DOLPHINS & EAGLES (14/8, 2/2)

- Became the first player in NFL history to produce 400+ rushing yards with two different teams (465 yards with Miami and 408 yards with Philadelphia)
- Led the Eagles with 99 scrimmage yards in the 38-7 win vs. Min. (1/21/18) in the NFC Championship

Boise State D5b-15 (149th overall)

by Miami Acquired: T-Mia-17

3+ GAMES WITH 200+ RUSHING YARDS IN SAME SEASON

NFL HISTORY



Ajayi ranked 3rd in the NFL in 10+ yard runs (39) and 5th in rushing average (4.89) during his breakout season in 2016 (min. 200 attempts).

RB JAY AJAYI 36

			RUSHING					RECEIVING						OFF SNAP	
Year	Team	GP/S	Att	Yds	Avg	Lg	TD	No	Yds	Avg	Lg	TD	TYS	No	Pct
2015	Miami	9/0	49	187	3.8	24	1	7	90	12.9	20	0	277	158	15%
2016	Miami	15/12	260	1272	4.9	62t	8	27	151	5.6	15	0	1423	581	61%
2017	Miami	7/7	138	465	3.4	21	0	14	67	4.8	15	0	532	320	71%
	Philadelphia	7/1	70	408	5.8	71	1	10	91	9.1	32	1	499	189	17%
	Totals	14/8	208	873	4.2	71	1	24	158	6.6	32	1	1031		
Totals		38/20	517	2332	4.5	71	10	58	399	6.9	32	1	2731		
					PL/	AYO	FS	-							
2016	Miami	1/1	16	33	2.1	8	0	3	12	4.0	5	0	45	43	66%
2017	Philadelphia	2/2	33	127	3.8	16	0	6	70	11.7	32	0	197	59	45%
Totals	- I	3/3	49	160	3.3	16	0	9	82	9.1	32	0	242		
			ADD	ITION	AL C	ARE	ER S	STAT	ISTIC	s					
Fumble	es/Lost: 7/3 - 201	7 (3/2): 2	016 (4)	/1) Kic	c Retur	ns: 1	for 2	0 varo	ls on 12	/14/15	vs. N	/G			



	CAREER	HIGHS
Rush Attempts	32	12/24/16 at Buf.
Rushing Yards	214	10/23/16 vs. Buf.
Rushing Long	71	11/19/17 at Dal.
Rushing TDs	2	10/16/16 vs. Pit.
Receptions	6	12/4/16 at Bal.
Receiving Yards	52	11/29/15 at NYJ
Receiving Long	32	2x, last: 1/13/18 vs. Atl. (Div.)
Receiving TDs	1	12/25/17 vs. 0ak.

CAREER HIGHLIGHTS (Continued)

- Registered a team-high 98 scrimmage yards (54 rushing, 44 receiving) in the 15-10 win vs. Atl. (1/13/18) in the Divisional Round
- Became the first Eagle with 50+ rushing yards and 40+ receiving yards in a playoff game since Brian Westbrook on 1/16/05 vs. Minnesota (70 rushing, 47 receiving)
- Posted a career-high-tying 32-yard run in the fourth quarter in the Divisional playoff vs. the Falcons. Marked the longest rush by an Eagle in the postseason since Brian Westbrook logged a 62-yard rushing TD on 1/13/07 at New Orleans
- Paced the Eagles rushing attack with 15 carries for 78 yards (5.2 avg.) in the 43-35 win at LAR (12/10/17)

	100+ YARD RUSHING GAMES (6)										
Date	Opponent	Yards	Att	TDs							
10/23/16	vs. Buffalo Bills (W, 28-25)	214	28	1							
12/24/16	at Buffalo Bills (W, 34-31)	206	32	1							
10/16/16	vs. Pittsburgh Steelers (W, 30-15)	204	25	2							
10/15/17	at Atlanta Falcons (W, 20-17)	130	26	0							
9/17/17	at L.A. Chargers (W, 19-17)	122	28	0							
11/6/16	vs. N.Y. Jets (W, 27-23)	111	24	1							

MULTI-TOUCHDOWN GAMES (1)									
Date	Opponent	TDs							
10/16/16	vs. Pittsburgh Steelers (W, 30-15)	2							

- Led the Eagles with 91 yards on 7 rush attempts (13.0 avg.), including a career-long 71-yard run in the 37-9 win at Dal. (11/19/17) on Sunday Night Football
- Posted a 46-yard rushing TD in his Eagles debut vs. Den. (11/5/17). Marked the 2nd-longest rushing TD of his career and the first allowed by the Broncos in 2017
- Started each of his 7 games with the Dolphins and rushed 138 times for 465 yards (3.4 avg.)
- Rushed 26 times for 130 yards (5.0 avg.) in the 20-17 victory at Atl. (10/15/17)

BIRDSEED

Ajayi was born in London, England, to his father, Ibi, and mother, Kemi, who are both natives of Nigeria. Ajayi was raised in Texas and prepped at Liberty (Frisco, TX) High School, where he earned two letters in football and one in track and field.

As a senior, Ajayi was named second-team all-state and was voted as a Parade All-American after recording 225 carries for 2,240 yards (10.0 avg.) and 35 TDs. As a junior, Ajayi tallied 209 carries for 1,627 yards (7.8 avg.) and 20 TDs.

In track and field, Ajayi was a member of the 4x400m, 4x200m and 4x100m district championship track teams.

Ajayi was a member of the National Society of High School Scholars. Ajayi has served as a NFL UK Ambassador, making appearances on BBC Sports and Sky Sports.





RB JAY AJAYI 36



	2	017 G	AME-I	BY-G	AMES	STATI	STIC	CS (I	MIAI	MI & F	HILA	DEL	.PH	IA)		
					RU	SHING				RE	CEIVIN	G			SNAPS	
Date	Op	p	GP/S	Att	Yds	Avg	Lg	TD	No	Yds	Avg	Lg	TD	TYS	No	Pct
Sep 17	at LAC	W	1/1	28	122	4.4	20	0	2	4	2.0	3	0	126	64	94%
Sep 24	at NYJ	L	1/1	11	16	1.5	8	0	2	9	4.5	5	0	25	33	52%
Oct 1	NO	L	1/1	12	46	3.8	15	0	1	8	8.0	8	0	54	32	62%
Oct 8	Ten	W	1/1	25	77	3.1	11	0	2	2	1.0	2	0	79	46	78%
Oct 15	at Atl	W	1/1	26	130	5.0	18	0	0	0			0	130	48	72%
Oct 22	NYJ	W	1/1	23	51	2.2	11	0	3	26	8.7	15	0	77	51	69%
Oct 26	at Bal	L	1/1	13	23	1.8	21	0	4	18	4.5	6	0	41	46	70%
ACQUIRED BY EAGLES FROM DOLPHINS IN EXCHANGE FOR 2018 4TH-ROUND PICK (10/31/17)																
Nov 5	Den	W	1/0	8	77	9.6	46t	1	0	0			0	77	17	25%
Nov 19	at Dal	W	1/0	7	91	13.0	71	0	1	10	10.0	10	0	101	13	20%
Nov 26	Chi	W	1/0	5	26	5.2	30	0	1	7	7.0	7	0	33	22	28%
Dec 3	at Sea	L	1/0	9	35	3.9	11	0	3	11	3.7	11	0	46	31	41%
Dec 10	at LAR	W	1/0	15	78	5.2	19	0	1	2	2.0	2	0	80	43	47%
Dec 17	at NYG	W	1/0	12	49	4.1	22	0	2	40	20.0	32	0	89	35	51%
Dec 25	Oak	W	1/1	14	52	3.7	14	0	2	21	10.5	17t	1	73	28	41%
Dec 31	Dal	L	0/0							NACTIV	Έ					
Totals			14/8	208	873	4.2	71	1	24	158	6.6	32	1	1031		
						PL/	AYOI	FFS								
Jan 13	Atl	W	1/1	15	54	3.6	11	0	3	44	14.7	32	0	98	29	43%
Jan 21	Min	W	1/1	18	73	4.1	16	0	3	26	8.7	13	0	99	30	46%
Feb 4	at NE															
Totals			2/2	33	127	3.8	16	0	6	70	11.7	32	0	197	59	45%

CAREER HIGHLIGHTS (Continued)

Totaled 28 carries for 122 yards (4.4 avg.) at LAC (9/17/17)

2016 · MIAMI DOLPHINS (15/12, Playoffs: 1/1)

- Named to his first career **Pro Bowl** after recording career highs in rush attempts (260), rushing yards (1,272), rushing average (4.89) and rushing TDs (8)
- Ranked 4th in the NFL in rushing yards (1,272), trailing only Ezekiel Elliott (1,631), Jordan Howard (1,313) and DeMarco Murray (1,287)
- His 1,272 rushing yards were the 3rd-most in Dolphins single-season history, behind Ricky Williams in 2002 (1,853) and 2003 (1,372)
- Produced the 5th-best rushing average (4.89) in the NFL, trailing only LeSean McCoy (5.41), Jordan Howard (5.21), Mark Ingram (5.09) and Ezekiel Elliott (5.07) (min. 200 attempts). Also ranked 3rd in 10+ yard runs (39), behind Elliott (48) and Howard (43)
- Became just the fourth player in NFL history to record 3 games with 200+ rushing yards in the same season, joining Tiki Barber in 2005 (3), Earl Campbell in 1980 (4) and O.J. Simpson in 1973 (3)
- Rushed a season-high 32 times for 206 yards (6.4 avg.) and 1 TD in the 34-31 overtime win at Buf. (12/24/16). Became the fourth NFL player to rush for 420+ yards in a single season against the same opponent, joining Jamal Lewis is 2003 (500 vs. Cleveland), 0.J. Simpson in 1973 (469 vs. New England) and LaDainian Tomlinson in 2003 (430 vs. Oakland)

- His 206-yard effort against the Bills earned him Week 16 AFC Offensive Player of the Week and FedEx Ground Player of the Week honors. Became the third player in Dolphins history to be named Player of the Week three times in a season, joining CB Sam Madison in 1999 and QB Dan Marino in 1984
- Carried the ball 24 times for 111 yards (4.6 avg.) and 1 TD in the 27-23 victory vs. NYJ (11/6/16). Marked his 3rd straight game with 100+ rushing yards. His 529 rushing yards in Weeks 6-9 were the 3rd-most over a 3-game span in Dolphins single-season history
- Named AFC Offensive Player of the Week and FedEx Ground Player of the Week for Week 7 after rushing 28 times for 214 yards (7.6 avg.) and 1 TD in the 28-25 victory vs. Buf. (10/23/16). His 214 rushing yards were the 3rd-most in Dolphins history (including playoffs)
- Became the fourth player (fifth overall) in NFL history to rush for 200+ yards in consecutive games, joining O.J.
 Simpson (1973, 1976), Earl Campbell (1980) and Ricky Williams (2002). Had 9 runs of 10+ yards, which tied for the 3rd-highest single-game total in the NFL since 1994
- Garnered AFC Offensive Player of the Week and FedEx Ground Player of the Week accoloades for Week 6 after rushing 25 times for 204 yards (8.2 avg.) and 2 TDs vs. Pit (10/16/16). His 204 rushing yards are the 6th-most in Dolphins history (including playoffs). Also ran for a careerlong 62-yard TD

DT BEAU ALLEN 94

6-3 | 327 # 4th Year BORN: Nov. 14, 1991 (Age 26)

Minnetonka, Minnesota



☆



Wisconsin D7-14 (224th overall) by Philadelphia

THREE STEP DROP

If he could play another sport: Would be a member of the PGA Tour

Surprisingly good at: "I'm shockingly good at yard games. I take a lot of pride in that."

Favorite meal: Mom's Porcupine Meatballs (meatballs with rice inside)

Biggest Pet Peeve: When you hold the door open for someone and they don't say "thank you"

Favorite TV shows: Band of Brothers, Curb Your Enthusiasm, Game of Thrones, It's Always Sunny in Philadelphia, The Office, Seinfeld, The Sopranos, True Detective, The Wire

Favorite throwback jerseys: Reggie White, Eagles; Reggie White, Packers; one of the Hanson Brothers, Kirby Puckett, Minnesota Twins A seventh-round pick of the Eagles from Wisconsin in 2014, Beau Allen has missed just one game during his first four seasons in the NFL and has been a key member of the team's defensive line rotation. Allen, who never missed a game in college, finished his Badgers career with 94 tackles and 8.0 sacks en route to becoming a two-time All-Big Ten honorable mention selection (2012-13).

> In 2016, Allen became the first Eagle since Dan Klecko in 2008 to play on both sides of the football in the same game. Allen played 17 snaps as a defensive tackle and four as a fullback vs. Cleveland on opening day (9/11/16).

CAREER HIGHLIGHTS

- 2017 · PHILADELPHIA EAGLES (15/3, Playoffs: 2/0)
 - Recorded a season-high 4 tackles
 (3 solo), including 1 TFL, at Car.
 (10/12/17)
 - Made his first start of the season at LAC (10/1/17) in place of an injured Fletcher Cox. Notched the first fullsack of his career when he took down Chargers QB Philip Rivers in the 2nd quarter

2016 - PHILADELPHIA EAGLES (15/3)

- Registered career highs in games started (three), tackles (32), tackles for loss (four) and defensive snaps played (412, 40%). Also added a halfsack and his first-career fumble recovery
- Posted a half-sack of Joe Flacco at Bal. (12/18/16)
- Started in place of Bennie Logan vs. Min. (10/23/16) and recorded three tackles, two QB pressures, and his first career fumble recovery
- Played 17 snaps as a DT and four as a FB vs. Cle. (9/11/16) and served as a lead blocker on a 1-yd. TD run by **Ryan Mathews**. Became the first Eagle since **Dan Klecko** in 2008 to play on both sides of the football in the same game

DT BEAU ALLEN 94

					Α	LLEN	'S CAR	EER	STATI	STIC	S							
	TACKLES PASS DEFENSE FUMBLES DEF SNAPS																	
Year	Team	GP/S	Total	Solo	Asst	TFL	Sacks	Int	Yds	Lg	TD	PD	QBP/H	FF	FR	Yds	No	Pct
2014	Philadelphia	16/0	15	8	7	0	0.5	0	0		0	0	1	0	0	0	195	17%
2015	Philadelphia	16/2	31	19	12	1	0.0	0	0		0	1	2	0	0	0	343	28%
2016	Philadelphia	16/3	32	19	13	4	0.5	0	0		0	0	7	0	1	0	412	40%
2017	Philadelphia	15/3	24	17	7	7	1.0	0	0		0	0	12	0	0	0	422	41%
Totals	_	63/8	102	63	39	12	2.0	0	0		0	1	22	0	1	0		
	PLAYOFFS																	
2017	Philadelphia	2/0	2	1	1	0	0.0	0	0		0	0	1	0	0	0	50	38%
Totals		2/0	2	1	1	0	0.0	0	0		0	0	1	0	0	0		

CAREER HIGHS									
Total Tackles	6	2x, last: 1/3/16 at NYG							
Solo Tackles	4	1/3/16 at NYG							
Sacks	1.0	10/1/17 at LAC							
Hurries	3	10/23/16 vs. Min.							
PDs	1	10/4/15 at Was.							
FRs	1	10/23/16 vs. Min.							





"THE ALLEN" RECLINER

In the 2016 offseason, Allen starred in a commercial for Bob's Discount Furniture along with the company's co-founder Bob Kaufman. The store now offers a recliner named after the defensive tackle called "The Allen."

BIRDSEED

Allen is the son of Susie and Matt Allen. Matt is a senior vice president of sales for Elizabeth Arden and Susie is a registered nurse. Matt also was the varsity spirit squad captain at Wisconsin.

Allen's brother, Jack, works in finance in New York City, and his sister, Grace, now attends the University of Wisconsin after helping her team win the state basketball championship as a senior at Minnetonka High School.

Allen's grandfather, Fred T. Westphal, was an All-American swimmer at Wisconsin (1956-59). His uncle, John Westphal, played football for the Badgers (1980-81).

Allen has a Vizsla dog named Penny (short for Penelope Anne Lumpkins, Jr. Allen III).

Allen was nicknamed "The Polar Bear" at Wisconsin due to his size and northern heritage.



THE UNZiPPED

Allen played bass guitar from 7th through 9th grade for a band called THE UNZiPPED. Recalled Allen, "We were the undisputed winners of our 8th grade talent show at Minnetonka Middle School. We played classic rock like Led Zeppelin and Van Halen."

BIGGEST FOOTBALL INFLUENCE

Allen claims his football career was most influenced by his position coach at Wisconsin, Charlie Partridge, now the DL coach at the University of Pittsburgh. "I thought he was a great coach and I had a lot of respect for him and the way he went about his business. I think he

HIGH SCHOOL STANDOUT

Allen was an all-state selection by the *Associated Press* as a senior at Minnetonka HS. Allen also played hockey, lacrosse and participated in track and field in high school. He was a member of the 2009 Minnesota state champion lacrosse team.



TRADITION ... ALL SEVEN LAYERS OF IT

Allen is really proud of his family tradition of having a seven-layer jello at every holiday meal. "I can't even describe how big a deal this is in our family. My mother makes it and we don't even wait for dessert to eat it. It's an appetizer."





DT BEAU ALLEN 94

	2	201	7 GAN	1E-E	3Y-G	AME	ST/	ATIS	STIC	S		
Date	Орр		GP/S	Tot	Solo	Sk	Q	PD	FF	FR	Snaps	Pct
Sep 10	at Was	W	1/0	1	0	0.0	0	0	0	0	25	40%
Sep 17	at KC	L	1/0	2	1	0.0	1	0	0	0	15	28%
Sep 24	NYG	W	1/0	0	0	0.0	1	0	0	0	50	72%
Oct 1	at LAC	W	1/1	2	2	1.0	2	0	0	0	38	67%
Oct 8	Ari	W	1/1	0	0	0.0	1	0	0	0	26	43%
Oct 12	at Car	W	1/0	4	3	0.0	0	0	0	0	41	50%
Oct 23	Was	W	1/0	3	2	0.0	0	0	0	0	21	33%
Oct 29	SF	W	1/0	0	0	0.0	1	0	0	0	29	44%
Nov 5	Den	W	1/0	2	1	0.0	0	0	0	0	30	47%
Nov 19	at Dal	W	1/0	2	2	0.0	0	0	0	0	15	24%
Nov 26	Chi	W				INAC	CTIVE	(KN	EE)			
Dec 3	at Sea	L	1/0	0	0	0.0	0	0	0	0	23	37%
Dec 10	at LAR	W	1/0	2	2	0.0	0	0	0	0	14	29%
Dec 17	at NYG	W	1/0	1	1	0.0	1	0	0	0	32	36%
Dec 25	Oak	W	1/0	3	2	0.0	0	0	0	0	22	32%
Dec 31	Dal	L	1/1	2	1	0.0	1	0	0	0	41	61%
Totals			15/3	24	17	1.0		0	0	0	422	41%
				P	LAY	OFF:	5					
Jan 13	Atl	W	1/0	0	0	0.0	1	0	0	0	26	41%
Jan 21	Min	W	1/0	2	1	0.0	0	0	0	0	24	36%
Feb 4	at NE											
Totals		2/0	2	1	0.0	1	0	0	0	50	38%	

CAREER HIGHLIGHTS (Continued)

2015 · PHILADELPHIA EAGLES (16/2)

 Registered a career-high 6 tackles at Was. (10/4/15) and at NYG (1/3/16)

2014 · PHILADELPHIA EAGLES (16/0)

 Notched the first sack of his career, helping bring down Ryan Fitzpatrick in a win at Hou. (11/2/14)

COLLEGE HIGHLIGHTS

- Set a school record with 54 games played, having never missed a contest in his college career. A three-time Academic All-Big Ten selection (2011-13) and consensus All-Big Ten honorable mention choice (2012-13)
- A four-year letterwinner, rounded out his Wisconsin career with 94 tackles (15 TFLs), eight sacks, two blocked kicks and a fumble recovery for a TD after a blocked punt during his senior campaign
- Started all 13 games as a senior in 2013, registering 20 tackles (two TFLs), 1.5 sacks and a fumble recovery
- As a junior in 2012, ranked second on the team with 7.5 TFLs, while also tallying 37 tackles, 2.5 sacks and a forced fumble in all 14 starts
- Finished second on the team with four sacks as a sophomore in 2011, in addition to 22 tackles (5.5 TFLs) in 14 games

	2016 GAME-BY-GAME STATISTICS											
Date	Opp		GP/S	Tot	Solo	Sk	Hur	PD	FF	FR	Snaps	Pct
Sep 11	Cle	W	1/0	1	0	0.0	0	0	0	0	17	33%
Sep 19	at Chi	W	1/0	2	2	0.0	0	0	0	0	11	21%
Sep 25	Pit	W	1/0	0	0	0.0	0	0	0	0	17	28%
Oct 9	at Det	L	1/0	1	0	0.0	0	0	0	0	8	13%
Oct 16	at Was	L	1/0	3	2	0.0	0	0	0	0	43	58%
Oct 23	Min	W	1/1	3	2	0.0	3	0	0	1	51	67%
Oct 30	at Dal	L	1/1	1	1	0.0	0	0	0	0	54	69%
Nov 6	at NYG	L	1/1	5	3	0.0	0	0	0	0	49	77%
Nov 13	Atl	W	1/0	0	0	0.0	0	0	0	0	9	18%
Nov 20	at Sea	L	1/0	1	0	0.0	1	0	0	0	24	36%
Nov 28	GB	L	1/0	2	1	0.0	0	0	0	0	25	35%
Dec 4	at Cin	L	1/0	2	0	0.0	0	0	0	0	22	34%
Dec 11	Was	L	1/0	2	1	0.0	0	0	0	0	15	31%
Dec 18	at Bal	L	1/0	4	3	0.5	1	0	0	0	22	38%
Dec 22	NYG	W	1/0	3	2	0.0	2	0	0	0	29	33%
Jan 1	Dal	W	1/0	2	2	0.0	0	0	0	0	16	29%
Totals	otals			32	19	0.5	7	0	0	1	412	40%

	2015 GAME-BY-GAME STATISTICS											
Date	Opp		GP/S	Tot	Solo	Sk	Hur	PD	FF	FR	Snaps	Pct
Sep 14	at Atl	L	1/0	2	2	0.0	0	0	0	0	12	16%
Sep 20	Dal	L	1/0	2	0	0.0	0	0	0	0	19	22%
Sep 27	at NYJ	W	1/0	1	0	0.0	0	0	0	0	28	35%
Oct 4	at Was	L	1/0	6	3	0.0	0	1	0	0	54	64%
Oct 11	NO	W	1/0	1	1	0.0	0	0	0	0	21	30%
Oct 19	NYG	W	1/0	1	1	0.0	0	0	0	0	11	16%
Oct 25	at Car	L	1/0	0	0	0.0	0	0	0	0	15	25%
Nov 8	at Dal	W	1/0	2	1	0.0	0	0	0	0	9	12%
Nov 15	Mia	L	1/0	0	0	0.0	0	0	0	0	8	12%
Nov 22	ТВ	L	1/0	0	0	0.0	0	0	0	0	16	21%
Nov 26	at Det	L	1/0	2	1	0.0	0	0	0	0	21	29%
Dec 6	at NE	W	1/0	1	1	0.0	2	0	0	0	15	17%
Dec 13	Buf	W	1/0	1	1	0.0	0	0	0	0	18	24%
Dec 20	Ari	L	1/0	2	1	0.0	0	0	0	0	19	25%
Dec 26	Was	L	1/1	4	3	0.0	0	0	0	0	38	51%
Jan 3	at NYG	W	1/1	6	4	0.0	0	0	0	0	39	46%
Totals	lotals			31	19	0.0	2	1	0	0	343	28%

TRANSACTIONS

2014	Drafted by PHI in 7th round (224th overall)
	Signed 4-vear contract

- 7/24/17 Placed on Active/NFI List
- 8/25/17 Passed physical/removed from NFI List



RB KENJON BARNER 38



Riverside, California

Notre Dame High School

Oregon D6-13 (182nd overall) by Carolina Acquired: FA 2017

THREE STEP DROP

Hobbies: Bowling, wakeboarding, water sports, camping and going to the beach

Favorite teams/athletes growing up: Los Angeles Lakers, San Francisco 49ers, Kobe Bryant

If he could play another sport, what position/team: Poing guard, Los Angeles Lakers

Favorite movies: Chasing Mavericks, Phantom of the Opera, Something Borrowed

Favorite musicians: Miguel (R&B), Cody Allen & Rascall Flatts (Country), Hoobastank and Nickelback (Alternative)

Favorite meal: Eggs, bacon and syrup

Three favorite throwback jerseys: Allen Iverson, Philadelphia 76ers; Garrison Hearst, San Francisco 49ers; Eric Dickerson, SMU Kenjon Barner (pronounced KEN-yon) rejoined Philadelphia in Week 4 in 2017 after spending training camp and preseason with the Los Angeles Chargers. In 2016, Barner emerged as the Eagles' primary kick returner and led the team with 277 yards and a 30.8 average. The Oregon product was originally selected by the Panthers in the 6th round (182nd overall) of the 2013 NFL Draft.

ALL-PURPOSE YARDS UNIVERSITY OF OREGON HISTORY

LaMichael James	5,869
Kenjon Barner	5,848
De'Anthony Thomas	5,345

CAREER HIGHLIGHTS

2017 · PHILADELPHIA EAGLES (13/1, 2/0)

- Followed up a career-long 22-yard reception with a 4-yard rushing TD on the Eagles opening drive at Dal. (11/19/17) on Sunday Night Football
- Named NFC Special Teams Player of the Week after totaling career highs in punt returns (3), punt return yards (110) and punt return average (36.7) in the 34-7 win vs. Ari. (10/8/17). His 76 yard punt return in the first quarter was the longest by an Eagle since Darren Sproles (83yard TD) on 12/6/15 at New England

2016 - PHILADELPHIA EAGLES (13/0)

- Set career highs and led the team in kick return yardage (277), return average (30.8) and tied for first in returns (9)
- Recorded three returns for 114 yards (38.0 avg.), including a 52-yard return in a win vs. Atl. (11/13/16)
- Scored on a 3-yard TD run in the third quarter at NYG (11/6/16)
- Matched his career high in rushing yards (42) and crossed the goal line for his first-career rushing touchdown in a convincing 34-3 home win vs. Pit. (9/25/16)
- Ran for a career-high 42 yards on four carries (10.5 avg.) in a seasonopening win vs. Cle. (9/11/16)



RB KENJON BARNER 38

	BARNER'S CAREER STATISTICS																									
RUSHING								RECEIVING					OFF S	SNAPS	5 PUNT RETURNS						KICK RETURNS					
Year	Team	GP/S	Att	Yds	Avg	Lg	TD	No	Yds	Avg	Lg	TD	TYS	No	Pct	No	FC	Yds	Avg	Lg	TD	No	Yds	Avg	Lg	TD
2013	Carolina	8/0	6	7	1.2	2	0	2	7	3.5	5	0	14	24	2%	0	0	0			0	2	17	8.5	17	0
2015	Philadelphia	10/0	28	124	4.4	19	0	9	22	2.4	12	0	146	79	7%	1	0	-3	-3.0	-3	0	1	10	10.0	10	0
2016	Philadelphia	13/0	27	129	4.8	19	2	5	42	8.4	15	0	171	99	10%	2	0	22	11.0	22	0	9	277	30.8	61	0
2017	Philadelphia	13/1	16	57	3.6	18	1	5	56	11.2	22	0	113	78	7%	27	15	240	8.9	76	0	10	194	19.4	27	0
Totals		44/1	77	317	4.1	19	3	21	127	6.0	22	0	444			30	15	259	8.6	76	0	22	498	22.6	61	0
					•	•				PL/	YO	FS	1						•							
2013	Carolina	1/0	0	0			0	0	0			0	0	0	0%	0	0	0			0	1	16	16.0	16	0
2017	Philadelphia	2/0	0	0			0	0	0			0	0	1	1%	1	4	10	10.0	10	0	1	26	26.0	26	0
Totals		3/0	0	0			0	0	0			0	0			1	4	10	10.0	10	0	2	42	21.0	26	0
	ADDITIONAL CAREER STATISTICS																									

Fumbles/Lost: 5/1 - 2017 (3/0), 2015 (1/1), 2013 (1/0) Fumble Recoveries: 1 - 2017 (1)

CAREER HIGHLIGHTS (Continued)

2015 - PHILADELPHIA EAGLES (10/0)

- Hauled in career highs of five catches for 21 yards in a season-finale victory at NYG (1/3/16)
- Carried a career-high nine times for 39 yards and added two receptions for seven yards in a win at NE (12/6/15)

2013 · CAROLINA PANTHERS (8/0, Playoffs: 1/0)

 Appeared in eight games and rushed six times for seven yards while adding two receptions for seven yards

COLLEGE HIGHLIGHTS

- Played in 49 games (20 starts) at Oregon and finished his career ranked second in school history with 3,623 rushing yards and tied for second with 41 rushing touchdowns. Also totaled 54 catches for 591 yards and seven touchdowns
- Averaged 22.5 yards on 61 kickoff returns for 1,371 yards and one touchdown and 10.1 yards on 26 punt returns for 263 yards and one touchdown
- Finished second in school history with 5,848 all-purpose yards and third with 300 points scored
- Recorded 13 career games with 100+ yards rushing
- As a senior in 2012, garnered first-team All-America honors and was a first-team All-Pac-12 Conference choice after compiling 1,767 yards (second most in school history) on 278 carries with a school-record-tying 21 rushing touchdowns

	CAREER	HIGHS
Rush Attempts	9	12/6/15 at NE
Rushing Yards	42	2x, last: 9/25/16 vs. Pit.
Rushing Long	19	2x, last: 9/11/16 vs. Cle.
Rushing TDs	1	2x, last: 11/6/16 at NYG
Receptions	5	1/3/16 at NYG
Receiving Yards	25	12/18/16 at Bal.
Receiving Long	22	11/19/17 at Dal.
Receiving TDs		
Kick Returns	3	2x, last: 11/28/16 vs. GB
Kick Return Yards	114	11/13/16 vs. Atl.
Kick Return Long	61	12/4/16 at Cin.
Punt Returns	5	11/5/17 vs. Den.
Punt Return Yards	110	10/8/17 vs. Ari.
Punt Return Long	76	10/8/17 vs. Ari



BIRDSEED

Barner prepped at Notre Dame HS (Riverside, CA), where he led the state in both rushing and scoring as a senior, while finishing second in the country in scoring (22.8 ppg) and fourth in rushing (240.3 ypg) after tallying 3,124 yards on the ground and 46 touchdowns. Barner was one of only three players in school history to ever run for more than 3,000 yards in one season and eclipsed the 300-yard mark on three occasions.

Barner is the son of Gary and Wilhelmenia Barner and has five siblings (four brothers and one sister). He also has a son, Kingston.



RB KENJON BARNER 38

2017 GAME-BY-GAME STATISTICS																						
					R	USHIN	G			RE	CEIVIN	IG			SN	APS		PU	NT RE	TURN	IS	
Date	Op	p	GP/S	Att	Yds	Avg	Lg	TD	No	No Yds Avg Lg TD TYS				No	Pct	No	FC	Yds	Avg	Lg	TD	
						SIG	NED E	BY EA	GLES	5 TO 53	-MAN	ROST	ER (9	/26/17)							
Oct 1	at LAC	W	1/0	0	0			0	0	0			0	0	0	0%	3	0	15	5.0	13	0
Oct 8	Ari	W	1/0	5	23	4.6	16	0	0	0			0	23	17	25%	3	1	110	36.7	76	0
Oct 12	at Car	W	1/0	5	7	1.4	6	0	1	9	9.0	9	0	16	22	35%	1	1	0	0.0	0	0
Oct 23	Was	W	1/0	2	4	2.0	2	0	0	0			0	4	4	6%	2	2	22	11.0	22	0
Oct 29	SF	W	1/0	0	0			0	2	11	5.5	7	0	11	4	6%	2	1	14	7.0	10	0
Nov 5	Den	W	1/1	0	0			0	0	0			0	0	2	3%	5	1	22	4.4	8	0
Nov 19	at Dal	W	1/0	1	4	4.0	4t	1	1	22	22.0	22	0	26	2	3%	0	4	0			0
Nov 26	Chi	W	1/0	0	0			0	0	0			0	0	4	5%	1	1	17	17.0	17	0
Dec 3	at Sea	L	1/0	0	0			0	0	0			0	0	2	3%	1	3	0	0.0	0	0
Dec 10	at LAR	W	1/0	0	0			0	0	0			0	0	6	7%	3	0	11	3.7	7	0
Dec 17	at NYG	W	1/0	2	21	10.5	18	0	0	0			0	21	6	9%	0	1	0			0
Dec 25	0ak	W	1/0	0	0			0	0	0			0	0	2	3%	3	0	18	6.0	8	0
Dec 31	Dal	L	1/0	1	-2	-2.0	-2	0	1	14	14.0	14	0	12	7	12%	3	0	11	3.7	8	0
Totals			13/1	16	57	3.6	18	1	5	56	11.2	22	0	113	78	7%	27	15	240	8.9	76	0
									P	LAYC	FFS											
Jan 13	Atl	W	1/0	0	0			0	0	0			0	0	1	1%	0	3	0			0
Jan 21	Min	W	1/0	0	0			0	0	0			0	0	0	0%	1	1	10	10.0	10	0
Feb 4	at NE																					
Totals			0/0	0	0			0	0	0			0	0	1	1%	1	4	10	10.0	10	0



TRANSACTIONS

2013	Drafted by CAR in 6th round (182nd overall)
8/19/14	Signed 4-year contract Traded by CAR to PHI in exchange for conditional 7th- round pick in 2015
8/30/14	Waived/injured by PHI
11/4/14	Signed by PHI to practice squad
12/30/14	Re-signed by PHI
3/21/17	Signed by LAC
9/2/17	Released by LAC
9/26/17	Signed by PHI

DE DEREK BARNETT 96

6-3 | 259 Rookie BORN: June 25, 1996 (Age 21)

Brentwood, Tennessee

Brentwood Academy



MOST SACKS

UNIVERSITY OF TENNESSEE HISTORY



BARNETT

(2014 - 16)

33.0



32.0

TACKLES FOR LOSS

UNIVERSITY OF TENNESSEE HISTORY

 53.0
 Leonard Little (1995-97)

 52.0
 Derek Barnett (2014-16)

Derek Barnett was selected by the Eagles with the 14th-overall pick in the 2017 NFL Draft following a highly-decorated, threeyear career at the University of Tennessee. In 2016, Barnett was named first-team All-America by the Associated Press after registering 13.0 sacks, bringing his career total to 33.0 and surpassing Pro Football Hall of Famer and Eagles legend Reggie White for the school record.

TOTAL PRESSURES

.

NCAA EDGE DEFENDERS IN 2016 (PRO FOOTBALL FOCUS)

Hunter Dimick (Utah)	83
Derek Barnett (Tenn.)	78
Trey Hendrickson (FAU)	77

CAREER HIGHLIGHTS

2017 · PHILADELPHIA EAGLES (15/0, 2/0)

- Named to the PFWA's All-Rookie Team after producing the most sacks (5.0) by an Eagles rookie since Fletcher Cox (5.5) in 2012
- Strip-sacked QB Case Keenum to halt a Vikings red zone drive in the 38-7 win vs. Min. (1/21/18) in the NFC Championship. Became the first Eagles rookie to record a stripsack in a playoff game since Derrick Burgess on 1/27/02 at StL (Kurt Warner). The takeaway helped set up a 76-yard TD drive that gave the Eagles a 21-7 second-quarter lead
- Capped off the Eagles' 19-10 victory vs. Oak. (12/25/17) with a 23-yard fumble recovery TD as time expired. Became the first Eagles rookie to produce a fumble recovery TD since Brian Rolle on 11/7/11 vs. Chicago (22-yard TD)
- Led the Eagles with a career-hightying 2.0 sacks in the 37-9 win at Dal. (11/19/17), including his first career strip-sack that resulted in a 37-yard fumble recovery TD by Nigel Bradham. Became the first Eagles rookie to have two multi-sack games since Trent Cole in 2005

DE DEREK BARNETT 96



MOTHER'S INSPIRATION

Barnett considers his mother, Christine, his best friend and inspiration. Christine, who works in a UPS warehouse and at times has held three jobs to support her three children, instilled a humble attitude in Barnett at an early age.

"She always told me, 'Stay humble and put your head down and just work.' I think I get that attitude from her. Even though she worked a lot, she was still always there and made sure I had everything I needed."

Barnett noted in his pre-draft *Players' Tribune* article that his mother deserves to be taken care of for all of her hard work, but she admirably prefers to live her life as usual.

"She's already told me that she's going to keep her same job at the UPS warehouse — on her feet, sweating, sorting packages on a tight deadline — even after I make it to the league."



NFL DRAFT COVER LETTER

Prior to the 2017 NFL Draft, Barnett penned a letter in *The Players' Tribune* to the league's general managers.

"I just thought it was a great way to express my feelings, and my mom thought it would be a good idea to get that letter out as well."

Barnett expressed his admiration for Reggie White, whose career sacks record he broke at the University of Tennessee, but assured readers that his work was not done yet.

"Right now, you might know me as the kid who broke Reggie White's sack record at Tennessee, but that's not the only thing I'm going to be remembered for by the time I leave this game. I promise you that."



REGGIE WHITE'S RECORD

As a junior at the University of Tennessee in 2016, Barnett set a new school record with 33.0 career sacks, surpassing the previous record of 32.0 set by Pro Football Hall of Famer and Eagles legend Reggie White (1980-83). After breaking the record, Barnett received a phone call from Sara White.

"She was just congratulating me on everything I've accomplished. Even though I broke the record, I told her Reggie is still Reggie. I don't think I'm better than Reggie. It meant a lot."

Along with watching film of White, Barnett admires the games of several other NFL players, past and present. "I like watching [Seahawks DE] Michael Bennett play. I like his demeanor. He uses his hands very well. When I was younger, [Pro Football Hall of Famer and former Giants DE] Michael Strahan was one of the best to do it. I look up to a lot of those guys."

MAKING AN IMPRESSION

Prior to the 2017 NFL Combine, Barnett caught the flu and his numbers were not as good as he originally anticipated. However, that did not keep him from making an impression on NFL teams, especially the Eagles.

"I caught the flu a few days before we ran, and I knew I probably wasn't going to test my best. But I knew it was an important job interview and I knew I had to go out there and grind it out. I told myself to just go out there and do my best and control what I can control, and I did so."

BIRDSEED

Barnett lettered at Brentwood Academy (Brentwood, TN), where he earned numerous all-state honors as a defensive end. As a senior, Barnett recorded 60 tackles, 18 TFL, 5.5 sacks and 1 FF and helped lead his team to a state semifinal berth.

Barnett began playing football at an early age as both a guard and defensive end. He developed an immediate love for the game.

"The first time I picked it up, I started playing football in fifth grade, and I always used to play backyard football when I was younger. When I picked it up the first day of practice I had a blast, and I knew I was going to go a long way with it."

Barnett majored in communication studies at Tennessee.





DE DEREK BARNETT 96

	BARNETT'S CAREER STATISTICS																	
TACKLES							PASS DEFENSE						F	UMBL	ES	DEF SNAPS		
Year	Team	GP/S	Total	Solo	Asst	TFL	Sacks	Int	Yds	Lg	TD	PD	QPH	FF	FR	Yds	No	Pct
2017	Philadelphia	15/0	25	18	7	9.0	5.0	0	0		0	0	32	1	2	0	424	41%
Totals 15/0			25	18	7	9.0	5.0	0	0		0	0	32	1	2	0		
							PLA	(0FF	S									
2017	Philadelphia	2/0	2	2	0	1.0	0.0	0	0		0	0	7	1	0	0	49	38%
Totals		2/0	2	2	0	1.0	0.0	0	0		0	0	7	1	0	0		
	ADDITIONAL CAREER STATISTICS																	
Fumbl	Fumble Recovery TD: 12/25/17 vs. Oak. Blocked FGs: 10/29/17 vs. SF Blocked PAT: 12/17/17 at NYG Special Teams FR: 10/29/17 vs. SF																	

Eagles Executive Vice President of Football Operations Howie Roseman on Derek Barnett

He stands for what we want to be, and I think everyone in this city will see what kind of person he is, what kind of player he is. Unbelievably high character, unbelievable worker, and tremendously talented and productive.

	CAREER HIGHS								
Total Tackles	4	11/19/17 at Dal.							
Solo Tackles	3	2x, last: 11/5/17 vs. Den.							
Sacks	2.0	2x, last: 11/19/17 at Dal.							
Pressures/Hurries	6	2x, last: 1/13/18 vs. Atl. (Div.)							
PDs	-								
FFs	1	11/19/17 at Dal.							
FRs	1	2x, last: 12/25/17 vs. Oak.							

CAREER HIGHLIGHTS (Continued)

"

- Blocked a Robbie Gould FG attempt in the third quarter and recovered and returned the fumble for an 8-yard gain vs. SF (10/30/17)
- Posted a career-high 2.0 sacks in the 34-24 Monday Night Football victory vs. Was. (10/24/17). Became the first Eagles rookie to register 2.0+ sacks in a single game since Trent Cole (2.0) on 11/20/05 at NYG
- Combined with Justin Hamilton to sack Cam Newton in the 28-23 win at Car. (10/12/17)
- Recovered his first career fumble after Chris Long stripsacked Chargers QB Philip Rivers at LAC (10/1/17)

COLLEGE HIGHLIGHTS

- Played in all 39 games (36 starts) during his three-year career at the University of Tennessee, where he set a new school record with 33.0 career sacks. Surpassed the previous record of 32.0 set by Pro Football Hall of Famer and Eagles legend **Reggie White** (1980-83)
- Compiled 52.0 TFL in his career, finishing 2nd all-time in school history behind Leonard Little (53.0 from 1995-97)
- Earned first-team All-America honors from the Associated Press as a junior in 2016 after registering a career-high 13.0 sacks with 56 total tackles, 19 TFL, 16 hurries and 2 FFs

2017 GAME-BY-GAME STATISTICS												
Date	Opp		GP/S	Tot	Solo	Sk	QPH	PD	FF	FR	Snaps	Pct
Sep 10	at Was	W	1/0	2	2	0.0	-	0	0	0	26	41%
Sep 17	at KC	L	1/0	1	1	0.0	-	0	0	0	21	40%
Sep 24	NYG	W	1/0	0	0	0.0	-	0	0	0	26	38%
Oct 1	at LAC	W	1/0	3	2	0.0	-	0	0	1	24	42%
Oct 8	Ari	W	1/0	0	0	0.0	-	0	0	0	26	43%
Oct 12	at Car	W	1/0	2	0	0.5	-	0	0	0	39	48%
Oct 23	Was	W	1/0	3	3	2.0	-	0	0	0	36	56%
Oct 29	SF	W	1/0	2	2	0.0	-	0	0	0	34	52%
Nov 5	Den	W	1/0	3	3	0.0	-	0	0	0	29	45%
Nov 19	at Dal	W	1/0	4	2	2.0	-	0	1	0	32	51%
Nov 26	Chi	W	1/0	0	0	0.0	1	0	0	0	26	47%
Dec 3	at Sea	L	1/0	1	0	0.5	3	0	0	0	26	42%
Dec 10	at LAR	W	1/0	0	0	0.0	0	0	0	0	17	35%
Dec 17	at NYG	W	1/0	2	2	0.0	0	0	0	0	42	48%
Dec 25	0ak	W	1/0	2	1	0.0	4	0	0	1	20	29%
Dec 31	Dal	L	0/0				IN	ACTI	VE			
Totals			15/0	25	18	5.0	-	0	1	2	424	41%
				P	LAY	OFF	5					
Jan 13	Atl	W	1/0	0	0	0.0	6	0	0	0	16	25%
Jan 21	Min	W	1/0	2	2	1.0	1	0	1	0	33	49%
Feb 4	at NE											
Totals			2/0	2	2	1.0	7	0	1	0	49	38%





T WILL BEATTY 66

6-6 | 319 📾 9th Year BORN: March 2, 1985 (Age 32)

York, Pennsylvania

m

☆

William Penn High School



CAREER HIGHLIGHTS

2016 - NEW YORK GIANTS (6/0)

 Saw action in six contests after missing the entire 2015 season due to injury

2014 - NEW YORK GIANTS (16/16)

- Played in every game for the third consecutive season and started all 16 games for the 2nd year in a row. Was 1 of 7 Giants to start every game and 1 of 3 offensive linemen, joining center J.D. Walton and right guard John Jerry
- Was part of a line that helped the Giants finish 10th in the NFL in yards-per-game (367.2), including 7th in passing yardage (267.0), and helped **Eli Manning** set a franchise record with 379 completions

Originally selected by the Giants in the 2nd round (60th overall) of the 2009 NFL Draft, Will Beatty was signed by the Eagles as a free agent on 11/14/17 after spending the first eight seasons of his career with New York. Beatty has appeared in 88 career games, including 62 starts between left tackle (58) and right tackle (four). The York, PA, native played collegiately at UConn, where he earned All-Big East Conference first-team honors from the league's media and coaches and was named All-America honorable mention.

T WILL BEATTY 66



CAREER HIGHLIGHTS (Continued)

2013 - NEW YORK GIANTS (16/16)

 Started all 16 games for the 1st time in his career at left tackle. Joined Kevin Boothe and Justin Pugh as offensive linemen who started every game

2012 - NEW YORK GIANTS (16/15)

Was part of a line that allowed an NFL-low 20 sacks and helped the Giants average 116.4 rushing yards a game, a 27.2-yard improvement over 2011. The line did not give up a sack in 3 consecutive games from Sept. 30 to Oct. 14. The Giants scored 429 points, the 2nd-highest total in franchise history

2011 - NEW YORK GIANTS (10/10)

Was a member of the line that helped the Giants offense set franchise records with 6,161 total yards and 4,734 net passing yards. With the line providing excellent protection for **Eli Manning**, the 2011 Giants established team records for completions with 359, had at least 200 passing yards in every game for the 1st time in their history and finished 5th in the NFL in passing yards, their highest ranking since they finished 5th in 1984

2010 - NEW YORK GIANTS (8/2)

 Made his 1st career start at left tackle vs. Jacksonville (11/28/10)

2009 - NEW YORK GIANTS (16/4)

 Made 1st NFL start vs. Arizona on Oct. 25 for Kareem McKenzie (groin injury). First rookie offensive lineman to start for the Giants since Chris Snee on Nov. 29, 2004

COLLEGE HIGHLIGHTS

- Played in 39 games with 35 starts at UConn. Was credited with 238 knockdowns/key blocks, including 30 blocks that led to touchdowns
- During his final 2 seasons as a full-time starter, he delivered 173 knockdowns, 23 touchdown-resulting blocks and 16 blocks downfield
- As a senior in 2008, started all 13 games at left tackle. Earned All-Big East Conference 1st-team honors from the league's media and coaches and named All-America honorable mention. Shared the team's Joseph M. Giannelli Unsung Hero Award with teammate **Dahna Deleston**. Part of an offensive line that helped tailback **Donald Brown** lead the nation in rushing

TRANSACTIONS

2009	Drafted by NYG in 2nd round (60th overall)
2/27/13	Re-signed by NYG to 5-year contract
9/1/15	Placed on PUP List (torn pectoral)
2/8/16	Activated from PUP List
2/10/16	Released by NYG
8/31/16	Signed by NYG
11/15/17	Signed by PHI

	BEATTY'S	CAREE	ER SE	ERVI	CE	
			STA	RTS	OFF S	NAPS
Year	Team	GP/S	LT	RT	No	Pct
2009	N.Y. Giants	16/4	0	4	N/A	N/A
2010	N.Y. Giants	8/2	2	0	N/A	N/A
2011	N.Y. Giants	10/10	10	0	N/A	N/A
2012	N.Y. Giants	16/15	14	0	953	93%
2013	N.Y. Giants	16/16	16	0	1004	98%
2014	N.Y. Giants	16/16	16	0	1114	99%
2016	N.Y. Giants	6/0	0	0	7	1%
2017	Philadelphia	1/0	0	0	40	4%
Totals	i	89/63	58	4		
		PLAYOF	FS			
2017	Philadelphia	0/0		INA	CTIVE	
Totals	i	0/0	0	0		

BIRDSEED

Beatty attended William Penn (York, PA) High School, where he earned first-team All-County honors on both offense and defense ... A team captain, Beatty played defensive end, defensive tackle, offensive tackle and tight end during his high school career ... Earned a combined 7 varsity letters in football, basketball and track ... Beatty was also an Honor Roll student and member of the Future Leaders of America ... Human development and family studies major at UConn ... Both of his parents are pastors.

RB LEGARRETTE BLOUNT 29

6-0 | 250 📾 8th Year BORN: Dec. 5, 1986 (Age 31)

Perry, Florida Taylor County High School

Oregon UDFA-10 by Tennessee Acquired: FA (NE) 2017

18 RUSHING TDS IN A SINGLE SEASON

NFL PLAYERS SINCE 2007



BLOUNT 2016 ADRIAN PETERSON 2009



LeGarrette Blount signed a one-year contract with the Eagles on May 18, 2017, after leading the NFL with a career-high 18 rushing TDs with the Patriots in 2016. Originally signed by the Tennessee Titans as an undrafted free agent in 2010, Blount went on to win two Super Bowls (XLIX and LI) with the New England Patriots.

RUSHING Touchdowns

RUNNING BACKS SINCE 2010

	Marshawn Lynch	64	
	LeSean McCoy	62	
	Adrian Peterson	59	
	LeGarrette Blount	51	
	Arian Foster	51	
1h			

YARDS-PER-CARRY

NFL PLAYERS IN 2017 (MIN. 150 ATTEMPTS)

ALL-TIME POSTSEASON RUSHING TOUCHDOWNS

Emmitt Smith (17 GP)	19	
Thurman Thomas (21 GP)	16	
Franco Harris (19 GP)	16	
Terrell Davis (8 GP)	12	
John Riggins (9 GP)	12	
Marcus Allen (16 GP)	11	
LeGarrette Blount (10 GP)	10	

RB LEGARRETTE BLOUNT 29

				RU	SHING				REC	EIVIN	G			OFF S	NAPS
Year	Team	GP/S	Att	Yds	Avg	Lg	TD	No	Yds	Avg	Lg	TD	TYS	No	Pct
2010	Tampa Bay	13/7	201	1007	5.0	53	6	5	14	2.8	7	0	1021	N/A	N/A
2011	Tampa Bay	14/14	184	781	4.2	54t	5	15	148	9.9	35	0	929	N/A	N/A
2012	Tampa Bay	13/0	41	151	3.7	35	2	1	2	2.0	2	0	153	92	9%
2013	New England	16/7	153	772	5.0	47t	7	2	38	19.0	32	0	810	286	24%
2014	Pittsburgh	11/0	65	266	4.1	50	2	6	36	6.0	13	0	302	128	12%
	New England	5/1	60	281	4.7	34	3	4	18	4.5	11	0	299	103	9%
	Totals	16/1	125	547	4.4	50	5	10	54	5.4	13	0	601		
2015	New England	12/6	165	703	4.3	38t	6	6	43	7.2	14	1	746	305	27%
2016	New England	16/8	299	1161	3.9	44	18	7	38	5.4	16	0	1199	527	47%
2017	Philadelphia	16/11	173	766	4.4	68	2	8	50	6.3	20	1	816	353	31%
Totals	•	116/54	1341	5888	4.4	68	51	54	387	7.2	35	2	6275		
					PL/	AYO	FS								
2013	New England	2/1	29	172	5.9	73t	4	0	0			0	172	35	26%
2014	New England	3/0	47	189	4.0	22	3	0	0			0	189	80	36%
2016	New England	3/1	35	109	3.1	18	1	1	8	8.0	8	0	117	74	31%
2017	Philadelphia	2/0	15	40	2.7	11t	2	0	0			0	40	31	23%
Totals		10/2	126	510	4.0	73t	10	1	8	8.0	8	0	518		
		·	ADD	ITION		ARE	ER	STAT	ISTIC	s					
Fumbl	es/Lost: 17/11 -	2010 (4/	(3); 20	11 (5/3)	; 2013	(3/2);	2014	4 (1/1); 2015	(1/0); 2	2016 (2/1];	2017	(1/1)	
Kick R	eturns: 22 for 59	7 yards	(27.1 a	avg.) - 2	2013 (1	7 for	494 v	ards	; 2014	5 for 1	03 ya	rds)			





2-Point Conversions: 1	rushing	at Car.	(10/12/17)
------------------------	---------	---------	------------

	CAREER	HIGHS
Rush Attempts	30	1/18/15 vs. Ind. (AFC Champ.)
Rushing Yards	189	12/29/13 vs. Buf.
Rushing Long	73t	1/11/14 vs. Ind. (AFC Div.)
Rushing TDs	4	1/11/14 vs. Ind. (AFC Div.)
Receptions	3	4x, last: 10/2/16 vs. Buf.
Receiving Yards	56	11/27/11 at Ten.
Receiving Long	35	11/27/11 at Ten.
Receiving TDs	1	2x, last: 9/10/17 at Was.

MULTI-TOUCHDOWN GAMES (12)

Date	Opponent	TDs									
1/11/14	vs. Indianapolis Colts (AFC Div.) (W)	4									
11/13/16	vs. Seattle Seahawks (L)	3									
9/27/15	vs. Jacksonville Jaguars (W)	3									
1/18/15	vs. Indianapolis Colts (AFC Champ.) (W)	3									
12/24/16	vs. New York Jets (W)	2									
10/23/16	at Pittsburgh Steelers (W)	2									
9/22/16	vs. Houston Texans (W)	2									
11/23/14	vs. Detroit Lions (W)	2									
12/29/13	vs. Buffalo Bills (W)	2									
12/22/13	at Baltimore Ravens (W)	2									
9/18/11	at Minnesota Vikings (W)	2									
10/31/10	at Arizona Cardinals (W)	2									

CAREER HIGHLIGHTS

- Is tied for 4th among NFL RBs with 51 rushing TDs since 2010, trailing only Marshawn Lynch (64), LeSean McCoy (62) and Adrian Peterson (59)
- Has registered 10 career rushing TDs in the postseason, which is the most among active NFL players and ranks 7th all-time in NFL history

2017 · PHILADELPHIA EAGLES (16/11, Playoffs: 2/0)

- Broke a 7-7 tie in the 2nd quarter of the NFC Championship Game vs. Min. (1/21/18) when he plowed over Vikings S Andrew Sendejo on the way to an 11-yard TD run
- Gave the Eagles a 6-3 lead in the team's Divisional Playoff win vs. Atl. (1/13/18) on a 1-yard TD run in the 2nd quarter
- Led the Eagles with 97 rushing yards on 15 carries (6.5 avg.) vs. Chi. (11/26/17)
- Scored the final points of a 33-10 win vs. SF (10/29/17) on a 12-yard carry in the 4th quarter
- Converted the first 2-point conversion of his career at Car. (10/12/17)
- Led the Eagles with 136 yards on 16 carries (8.5 avg.) and notched a 20-yard catch at LAC (10/1/17). His 136 yards marked the 5th-highest single-game total of his career (including playoffs) and the most rushing yards by an Eagle since LeSean McCoy recorded 159 yards on the ground at Dal. (11/27/14). In the 4th quarter, set up the Eagles final TD of the game with a 68-yard run to the Chargers' 3-yard line. The 68-yard carry was the 2nd-longest run of his career

RB LEGARRETTE BLOUNT 29

	RUSHING RECEIVING								G			SNAPS				
Date	Op	p	GP/S	Att	Yds	Avg	Lg	TD	No	Yds	Avg	Lg	TD	TYS	No	Pct
Sep 10	at Was	w	1/1	14	46	3.3	7	0	1	1	1.0	1t	1	47	23	34%
Sep 17	at KC	L	1/0	0	0			0	1	0	0.0	0	0	0	6	8%
Sep 24	NYG	W	1/1	12	67	5.6	20	1	0	0			0	67	22	29%
Oct 1	at LAC	W	1/0	16	136	8.5	68	0	1	20	20.0	20	0	156	26	33%
Oct 8	Ari	W	1/1	14	74	5.3	37	0	0	0			0	74	26	39%
Oct 12	at Car	W	1/1	14	67	4.8	18	0	0	0			0	67	30	48%
Oct 23	Was	W	1/0	14	29	2.1	21	0	0	0			0	29	25	39%
Oct 29	SF	W	1/1	16	48	3.0	12t	1	1	4	4.0	4	0	52	35	50%
Nov 5	Den	W	1/0	9	37	4.1	10	0	0	0			0	37	16	23%
Nov 19	at Dal	W	1/1	13	57	4.4	30	0	0	0			0	57	30	47%
Nov 26	Chi	W	1/1	15	97	6.5	35	0	0	0			0	97	37	47%
Dec 3	at Sea	L	1/1	8	26	3.3	11	0	0	0			0	26	14	19%
Dec 10	at LAR	W	1/1	7	12	1.7	4	0	2	11	5.5	7	0	23	15	17%
Dec 17	at NYG	W	1/1	7	21	3.0	7	0	0	0			0	21	17	25%
Dec 25	Oak	W	1/0	5	12	2.4	6	0	1	3	3.0	3	0	15	12	18%
Dec 31	Dal	L	1/1	9	37	4.1	9	0	1	11	11.0	11	0	48	19	32%
Totals			16/11	173	766	4.4	68	2	8	50	6.3	20	1	816	353	31%
						PL/	YOI	FFS								
Jan 13	Atl	W	1/0	9	19	2.1	8	1	0	0			0	19	20	30%
Jan 21	Min	W	1/0	6	21	3.5	11t	1	0	0			0	21	11	17%
Feb 4	at NE															
Totals			2/0	15	40	2.7	11t	1	0	0			0	40	31	23%

CAREER HIGHLIGHTS (Continued)

- Registered his first rushing TD as an Eagle in the team's Week 3 win vs. NYG (9/24/17). Carried 12 times for 67 yards (5.6 avg.)
- In his Eagles debut at Was. (9/10/17), recorded the second receiving TD of his career when he caught a 1-yard pass from QB Carson Wentz in the second quarter

2016 - NEW ENGLAND PATRIOTS (16/8, Playoffs: 3/1)

 Was a member of the Patriots' Super Bowl LI-winning team, when he posted career highs with 299 rush attempts for 1,161 yards (3.9 avg.) and an NFL-leading 18 TDs in 16 regular-season games (eight starts)

2015 - NEW ENGLAND PATRIOTS (12/6)

- Appeared in 12 regular-season contests (six starts) and rushed 165 times for 703 yards (4.3 avg.) and 6 TDs. Also caught 6 passes for 43 yards (7.2 avg.) and 1 TD
- Rushed for a team-high 78 yards on 18 carries, including 3 TDs, in the win vs. Jax. (9/27/15). His 3 rushing TDs tied for the 2nd-highest total in Patriots history
- Tallied 16 carries for 93 yards, including a season-long 38yard TD, and caught an 11-yard TD pass at Ind. (10/18/15). Marked the first TD reception of his NFL career

	100+ YARD RUSHING GAME	ES (17)		
Date	Opponent	Yards	Att	TDs
12/29/13	vs. Buffalo Bills (W)	189	24	2
1/11/14	vs. Indianapolis Colts (AFC Div.) (W)	166	24	4
12/26/10	vs. Seattle Seahawks (W)	164	18	0
1/18/15	vs. Indianapolis Colts (AFC Champ.) (W)	148	30	3
10/1/17	at Los Angeles Chargers (W)	136	16	0
11/8/15	vs. Washington Redskins (W)	129	29	1
10/3/11	vs. Indianapolis Colts (W)	127	25	1
10/23/16	at Pittsburgh Steelers (W)	127	24	2
11/20/16	at San Francisco 49ers (W)	124	19	0
9/18/16	vs. Miami Dolphins (W)	123	29	1
10/31/10	at Arizona Cardinals (W)	120	22	2
9/21/14	at Carolina Panthers (W)	118	10	1
12/19/10	vs. Detroit Lions (L)	110	15	1
11/20/11	at Green Bay Packers (L)	107	18	1
9/22/16	vs. Houston Texans (W)	105	24	2
12/5/10	vs. Atlanta Falcons (L)	103	20	1
11/27/11	at Tennessee Titans (L)	103	20	0

LB NIGEL BRADHAM 53

ABLES

6-2 | 241 @ 6th Year BORN: Sept. 4, 1989 (Age 28)

Crawfordville, Florida Wakulla High School

 $\widehat{\mathbf{U}}$



Florida State D4a-12 (105th overall) by Buffalo Acquired: FA (Buf) 2016

THREE STEP DROP

First job: Stocked frozen foods in the dairy department at Winn-Dixie. "I quit after three days. It was too cold, man!"

Why he chose to attend Florida State: Despite having offers from virtually every Division I program, FSU was Bradham's "dream school." Bradham grew up watching Seminoles football

"Welcome to the NFL" moment: Having to hit former NFL fullback Vonta Leach his rookie year. "I was sore after that one."

Unique offseason training methods: Yoga

NFL players he looked up to growing up: Derrick Brooks & Ray Lewis

If he could play another sport, what position: First or third base for the Miami Marlins

Three favorite throwback jerseys: Deion Sanders, Atlanta Falcons; Derrick Brooks, Tampa Bay Buccaneers; Dick Butkus, Chicago Bears Nigel Bradham led all Eagles LBs with 99 tackles and a career-high 7 TFL while tying for the team-lead with 2 FFs in his debut season with Philadelphia. Originally a 4th-round selection of the Buffalo Bills in the 2012 NFL Draft, Bradham (pronounced BRAD-em) has played in 88 career games (69 starts) and has compiled 428 tackles, 25.0 TFL, 25 PDs, 6.5 sacks, 5 FFs and 2 INTs.

MOST TACKLES EAGLES PLAYERS IN 2016

Rodney McLeod	117	
Malcolm Jenkins	114	
Nigel Bradham	99	
Jordan Hicks	95	
Jalen Mills	67	

CAREER HIGHLIGHTS

2017 · PHILADELPHIA EAGLES (15/15, 2/2)

- Sacked Falcons QB Matt Ryan on third down in the third quarter in the 15-10 win vs. Atl. (1/13/18) in the Divisional Round. Helped set up an Eagles drive that resulted in a goahead, 37-yard FG by Jake Elliott that gave Philadelphia a 12-10 lead
- Forced a fumble of Rams WR Tavon Austin on a lateral play that Brandon Graham picked up and returned for a TD in the 43-35 win at LAR (12/10/17)
- Recovered the fumble on a Derek Barnett strip-sack of Cowboys QB Dak Prescott and returned it 37 yards for his first career TD at Dal. (11/19/17) on Sunday Night Football
- Registered 5 tackles (4 solo) and 1.0 sack in the 51-23 win vs. Den. (11/5/17)

LB NIGEL BRADHAM 53

					E	BRAD	IAM'S	CAR	EER S	TATIS	STICS	5							
	TACKLES PASS DEFENSE												FUMBLES			DEF SNAPS		ST	
Year	Team	GP/S	Total	Solo	Asst	TFL	Sacks	Int	Yds	Lg	TD	PD	Hur	FF	FR	Yds	No	Pct	No
2012	Buffalo	16/11	47	27	20	2.0	0.0	0			0	1	0	0	1	0	395	36%	10
2013	Buffalo	16/2	38	21	17	1.0	0.0	0			0	0	0	0	0		285	25%	13
2014	Buffalo	14/14	102	65	37	6.0	2.5	1	0	0	0	7	7	2	0		805	74%	1
2015	Buffalo	11/11	57	42	15	4.0	1.0	0			0	4	3	0	0		728	67%	1
2016	Philadelphia	16/16	99	67	32	7.0	2.0	1	28	28	0	5	2	2	1	0	990	97%	3
2017	Philadelphia	15/15	85	67	18	5.0	1.0	0			0	8	2	1	1	37	923	90%	0
Totals		88/69	428	289	139	25.0	6.5	2	28	28	0	25	14	5	3	37			28
	PLAYOFFS																		
2017	Philadelphia	2/2	6	5	1	1.0	1.0	0			0	1	0	0	0		130	100%	0
Totals		2/2	6	5	1	1.0	1.0	0			0	1	0	0	0				0

	CAREER	HIGHS					
Total Tackles	14	12/22/16 vs. NYG					
Solo Tackles	10	10/26/14 at NYJ					
Sacks	1.5	9/28/14 at Hou.					
INTs	1	2x, last: 9/19/16 at Chi.					
PDs	2	3x, last: 12/17/17 at NYG					
FFs	1 5x, last: 12/10/17 at LAR						
FRs	1	3x, last: 11/19/17 at Dal.					

CAREER HIGHLIGHTS (Continued)

 Combined for 10 tackles (7 solo), including 1.0 TFL, and added a career-high-tying 2 PDs in the 28-23 win at Car. (10/12/17)

2016 - PHILADELPHIA EAGLES (16/16)

- Led all Eagles LBs with 99 tackles and a career-high 7 TFL while tying for the team-lead with 2 FFs. Also started a career-high 16 games and played 97% (990) of Philadelphia's defensive snaps
- Totaled a career-high 14 tackles in the 24-19 win vs. NYG (12/22/16)
- In the Monday Night Football victory at Chi. (9/19/16), intercepted Bears QB Jay Cutler in the third quarter and returned it 28 yards to Chicago's 2-yard line to set up a Carson Wentz-to-Trey Burton passing TD

2014 · BUFFALO BILLS (14/14)

Set career highs in tackles (102), PDs (7), QB hurries (7), sacks (2.5) and FFs (2). Also recorded the first INT of his career when he picked off Texans QB Ryan Fitzpatrick at Hou. (9/28/14)

2013 · BUFFALO BILLS (16/2)

 Registered 38 tackles (21 solo). Also posted a career-high 13 special teams tackles

2012 · BUFFALO BILLS (16/11)

 Started the final 11 contests of his rookie season and posted 47 tackles (27 solo), 1 PD and 1 FR. Ranked 2nd among Bills players with 10 special teams tackles

	2	201	7 GAN	1E-I	3Y-G	AME	ST/	ATIS	5TI(S		
Date	Орр		GP/S	Tot	Solo	Sk	Int	PD	FF	FR	Snaps	Pct
Sep 10	at Was	W	1/1	4	3	0.0	0	1	0	0	63	100%
Sep 17	at KC	L	1/1	4	2	0.0	0	0	0	0	53	100%
Sep 24	NYG	W	1/1	7	6	0.0	0	0	0	0	69	100%
Oct 1	at LAC	W	1/1	5	5	0.0	0	0	0	0	57	100%
Oct 8	Ari	W	1/1	7	7	0.0	0	0	0	0	45	75%
Oct 12	at Car	W	1/1	10	7	0.0	0	2	0	0	78	95%
Oct 23	Was	W	1/1	3	3	0.0	0	0	0	0	64	100%
Oct 29	SF	W	1/1	3	2	0.0	0	1	0	0	66	100%
Nov 5	Den	W	1/1	5	4	1.0	0	0	0	0	54	84%
Nov 19	at Dal	W	1/1	6	5	0.0	0	0	0	1	63	100%
Nov 26	Chi	W	1/1	1	0	0.0	0	0	0	0	44	80%
Dec 3	at Sea	L	1/1	6	4	0.0	0	0	0	0	62	100%
Dec 10	at LAR	W	1/1	5	4	0.0	0	2	1	0	48	100%
Dec 17	at NYG	W	1/1	10	7	0.0	0	2	0	0	88	100%
Dec 25	Oak	W	1/1	9	8	0.0	0	0	0	0	69	100%
Dec 31	Dal	L	0/0				IN	ACTI	IVE			
Totals			15/15	85	67	1.0	0	8	1	1	923	90%
				P	LAY	OFF:	5					
Jan 13	Atl	W	1/1	3	2	1.0	0	1	0	0	63	100%
Jan 21	Min	W	1/1	3	3	0.0	0	0	0	0	67	100%
Feb 4	at NE											
Totals			2/2	6	5	1.0	0	1	0	0	130	100%



LB NIGEL BRADHAM 53

	2	201	6 GAN	1E-E	3Y-G	AME	ST/	ATIS	STIC	cs		
Date	Орр		GP/S	Tot	Solo	Sk	Int	PD	FF	FR	Snaps	Pct
Sep 11	Cle	W	1/1	5	4	0.0	0	0	0	0	51	100%
Sep 19	at Chi	W	1/1	1	1	0.0	1	1	0	0	50	96%
Sep 25	Pit	W	1/1	4	4	0.0	0	0	0	0	56	93%
Oct 9	at Det	L	1/1	6	5	0.0	0	0	0	1	48	79%
Oct 16	at Was	L	1/1	9	2	0.0	0	1	0	0	74	100%
Oct 23	Min	W	1/1	8	6	1.0	0	1	0	0	76	100%
Oct 30	at Dal	L	1/1	7	5	0.0	0	0	0	0	77	99%
Nov 6	at NYG	L	1/1	7	5	0.0	0	1	0	0	64	100%
Nov 13	Atl	W	1/1	4	3	0.0	0	1	0	0	47	94%
Nov 20	at Sea	L	1/1	7	6	0.0	0	0	0	0	66	99%
Nov 28	GB	L	1/1	11	7	0.0	0	0	0	0	71	100%
Dec 4	at Cin	L	1/1	5	4	0.0	0	0	1	0	61	95%
Dec 11	Was	L	1/1	3	2	0.0	0	0	0	0	47	98%
Dec 18	at Bal	L	1/1	4	3	1.0	0	0	1	0	57	98%
Dec 22	NYG	W	1/1	14	9	0.0	0	0	0	0	89	100%
Jan 1	Dal	W	1/1	4	1	0.0	0	0	0	0	56	100%
Totals		16/16	99	67	2.0	1	5	2	1	990	97 %	

COLLEGE HIGHLIGHTS

- Appeared in 53 games (39 starts) at Florida State. During his four-year career, recorded 306 tackles (189 solo), 21.5 TFL and 9 sacks
- Led Florida State in tackles in three consecutive seasons (2009-11), becoming the first Seminole to accomplish the feat since Marvin Jones (1990-92)
- Earned All-ACC honorable mention honors in 2011 and was named the Seminoles' MVP after totaling a team-high 86 tackles with 5 PDs, 2 sacks and 2 INTs
- Started all 14 games as a junior in 2010 and led the Seminoles defense with a career-high 98 tackles (54 solo)
- In 2009, received honorable mention Sophomore All-American honors from *College Football News* after starting 12 games and leading the team with 93 tackles (61 solo)

TRANSACTIONS

- **2012** Drafted by BUF in 4th round (105th overall) Signed 4-year contract
- 7/30/14 Suspended by NFL for one game
- **9/8/14** Activated from reserve/suspended list
- **3/10/16** Agreed to terms with PHI on 2-year contract

2015 GAME-BY-GAME STATISTICS (BUF)												
Date	Opp		GP/S	Tot	Solo	Sk	Int	PD	FF	FR	Snaps	Pct
Sep 13	Ind	W	1/1	8	7	1.0	0	0	0	0	75	100%
Sep 20	NE	L	1/1	4	2	0.0	0	0	0	0	86	100%
Sep 27	at Mia	W	1/1	4	4	0.0	0	0	0	0	76	100%
Oct 4	NYG	L	1/1	8	7	0.0	0	1	0	0	71	100%
Oct 11	at Ten	W	1/1	6	4	0.0	0	1	0	0	69	100%
Oct 18	Cin	L	1/1	3	2	0.0	0	1	0	0	55	90%
Oct 25	at Jax	L	1/1	1	1	0.0	0	1	0	0	67	100%
Nov 8	Mia	W	1/1	7	4	0.0	0	0	0	0	69	100%
Nov 12	at NYJ	W	1/1	7	4	0.0	0	0	0	0	56	95%
Nov 23	at NE	L	1/1	5	3	0.0	0	0	0	0	67	100%
Nov 29	at KC	L	1/1	4	4	0.0	0	0	0	0	37	60%
Dec 6	Hou	W	0/0	INACTIVE (ANKLE)								
Dec 13	at Phi	L	0/0	INACTIVE (ANKLE)								
Dec 20	at Was	L	0/0	INACTIVE (ANKLE)								
Dec 27	Dal	W	0/0	INACTIVE (ANKLE)								
Jan 3	at NYJ	W	0/0	INACTIVE (ANKLE)								
Totals 11/11				57	42	1.0	0	4	0	0	728	67 %

	201	4 G	AME-	BY-	GAM	IE ST		STI	cs (BU	F)	
Date	Opp		GP/S	Tot	Solo	Sk	Int	PD	FF	FR	Snaps	Pct
Sep 7	at Chi	W	0/0	SUSPENDED BY NFL								
Sep 14	Mia	W	1/1	7	2	0.0	0	1	0	0	66	84%
Sep 21	SD	L	1/1	13	4	0.0	0	0	0	0	60	91%
Sep 28	at Hou	L	1/1	3	2	1.5	1	1	0	0	27	40%
Oct 5	at Det	W	0/0	INACTIVE (KNEE)								
Oct 12	NE	L	1/1	11	7	0.0	0	0	0	0	57	80%
Oct 19	Min	W	1/1	7	6	0.0	0	0	0	0	55	87%
Oct 26	at NYJ	W	1/1	11	10	0.0	0	1	1	0	79	94%
Nov 9	KC	L	1/1	7	7	0.0	0	0	1	0	55	92%
Nov 13	at Mia	L	1/1	4	4	0.0	0	0	0	0	62	93%
Nov 24	NYJ	W	1/1	8	5	0.0	0	1	0	0	42	72%
Nov 30	Cle	W	1/1	12	9	1.0	0	1	0	0	64	93%
Dec 7	at Den	L	1/1	6	2	0.0	0	0	0	0	52	95%
Dec 14	GB	W	1/1	8	4	0.0	0	2	0	0	63	89%
Dec 21	at Oak	L	1/1	1	0	0.0	0	0	0	0	67	93%
Dec 28	at NE	W	1/1	4	3	0.0	0	0	0	0	56	84%
Totals	Totals 1				65	2.5	1	7	2	0	805	74%

BIRDSEED

Bradham was a consensus five-star prospect and earned *Parade* All-America honors after finishing his career at Wakulla High School with over 430 tackles and 20 sacks.

As a senior in 2007, Bradham earned first-team 3A All-State honors and was named the *Tallahassee Democrat* All-Big Bend Defensive Player of the Year, compiling 145 tackles, 8 sacks and 4 INTs. He was a finalist for the 2008 U.S. Army Player of the Year award and earned a spot in the U.S. Army All-American Bowl.

Bradham graduated from Florida State in December 2011 with a degree in social science.

DE BRYAN BRAMAN 50

5.7

6-5 | 241 # 7th Year BORN: May 4, 1987 (Age 30)

Spokane, Washington

Shadle Park High School



West Texas A&M UDFA (2011) by Houston Acquired: FA 2017

BIRDSEED

- Was a standout DE and track athlete at Shadle Park (WA) High School
- Son of Tina Braman-Fields and Robert Dire. Has two sisters, Alyssa and Marissa, and a daughter, Blakely

THREE STEP DROP

Talent he'd like to have: Ability to play the guitar and piano

His most interesting man in the world: Stephen Hawking

If he could be any superhero, he would be: Superman

Best player he has faced: Jason Peters in practice

First jersey: Gary Payton, Seattle Supersonics

Favorite athletes growing up: Brett Favre and Reggie White

If he could play another sport, what position/team: Decathlete, Team USA Bryan Braman, who rejoined the Eagles in Week 15 of 2017, has carved out a seven-year NFL career as a "core four" special teams player, leading Philadelphia in special teams snaps in each of the last two seasons (428 in 2015, 362 in 2016). Originally signed by the Texans as an undrafted free agent in 2011, Braman has recorded 53 special teams tackles, 3 blocked punts (including 1 TD) and 1 special teams fumble recovery in 97 career regular-season games.

SPECIAL TEAMS SNAPS EAGLES PLAYERS IN 2016

	Bryan Braman	362 (82%)
1	Chris Maragos	361 (82%)
1	Najee Goode	292 (66%)
	Trey Burton	274 (62%)
	Jaylen Watkins	230 (52%)

CAREER HIGHLIGHTS

2017 · PHILADELPHIA EAGLES (3/0, 2/0)

Was a member of Eagles special teams units that combined for 3 blocked kicks (punt, FG, PAT) in the 34-29 win at NYG (12/17/17). Marked the first time an NFL team blocked a punt, FG and PAT in the same game since the Buffalo Bills on 11/24/91 at New England (blocked 2 FGs, 1 PAT and 1 punt) (*Elias Sports*)

2016 - PHILADELPHIA EAGLES (16/0)

- Led the Eagles with 362 special teams snaps (82%) and finished the season with 6 special teams tackles
- Helped block for Josh Huff's 98-yard kickoff return TD vs. Min. (10/23/17). Marked the first time in team history that the Eagles returned kickoffs for TDs in consecutive weeks
- Paved the way for Wendell Smallwood's kickoff return TD at Was. (10/16/17)

2015 - PHILADELPHIA EAGLES (16/0)

 Led the Eagles with a career-high 428 special teams tackles (86%) and finished the season with 7 special teams tackles

DE BRYAN BRAMAN 50

					BRAMA	N'S C/	AREER	STATIS	TICS						
					TACKLES	5		F	FUMBLE	s	DEF S	NAPS	ST	ST S	NAPS
Year	Team	GP/S	Total	Solo	Asst	TFL	Sacks	FF	FR	Yds	No	Pct	No	No	Pct
2011	Houston	16/0	1	0	1	1.0	0.5	0	1	0	N/A	N/A	7	N/A	N/A
2012	Houston	14/0	6	4	2	0.0	0.0	0	0	0	61	6%	16	310	62%
2013	Houston	16/0	0	0	0	0.0	0.0	0	0	0	17	2%	8	336	69%
2014	Philadelphia	16/0	0	0	0	0.0	0.0	0	0	0	9	1%	8	426	82%
2015	Philadelphia	16/0	1	1	0	1.0	1.0	0	0	0	15	1%	7	427	86%
2016	Philadelphia	16/0	0	0	0	0.0	0.0	0	0	0	3	1%	6	362	82%
2017	Philadelphia	3/0	1	1	0	0.0	0.0	0	0	0	12	1%	0	67	15%
Totals		97/0	9	6	3	2.0	1.5	0	1	0			52		
		,				PL	AYOFFS	5	·	·	·		÷		
2011	Houston	2/0	0	0	0	0.0	0.0	0	0	0	N/A	N/A	1	N/A	N/A
2012	Houston	2/0	0	0	0	0.0	0.0	0	0	0	0	0%	1	41	67%
2017	Philadelphia	2/0	0	0	0	0.0	0.0	0	0	0	0	0%	0	31	72%
Totals		6/0	0	0	0	0.0	0.0	0	0	0			2		
				A	DDITIO	DNAL C	AREER	STATI	STICS						
Blocke	d Punts: (1) - Block	ed a Pat M	cAfee pu	int and re	eturned i	t 8 yards	vs. Ind. (2/16/12)						
Specia	l Teams TDs: (3) - 1	1/16/14 at	GB (Tim	Masthay	y); 12/16/	12 vs. In	d. (Pat Mc	Afee); 10	0/14/12 v	/s. GB (T i	m Masth	ay)			-

Special Teams Fumble Recoveries: (1) - 12/13/15 vs. Buf. Misc. Fumbles/Lost: (1/1) - 1/13/18 vs. Atl.



CAREER HIGHLIGHTS (Continued)

- Recovered a muffed punt in the win vs. Buf. (12/13/15).
 Following the fumble recovery, Sam Bradford connected with Nelson Agholor for a 53-yard TD to give the Eagles a 14-7 advantage
- Was part of a punt return unit that scored 2 TDs in a 35-28 win at NE (12/6/15), generating scores off a blocked punt and a return. Also notched a hit on Patriots QB Tom Brady in the contest
- Recorded the first full-sack of his career when he dropped Saints QB Drew Brees for an 11-yard loss vs. NO (10/11/15)

2014 · PHILADELPHIA EAGLES (16/0)

- Registered 426 special teams snaps (82%) and finished the season with 8 special teams tackles
- Blocked a Tim Masthay punt in the fourth quarter at GB (11/16/14). The punt was recovered by Malcolm Jenkins on the Packers' 5-yard line

2013 - HOUSTON TEXANS (16/0)

 Saw action in 336 special teams snaps (69%) and finished the season with 8 special teams tackles

HIGH SCHOOL TRACK STAR

Braman was heavily recruited out of Shadle Park (WA) HS as a standout track star, competing in the 4 x 100 relay, high jump, long jump and javelin. Braman has considered training for the javelin following his football career and would love to have the chance to throw in the Olympics for Team USA.

MORE ABOUT BRAMAN

Braman claims to get his size from his late grandfather, Ivan Cecil Braman, a WWII veteran who was 7-foot-4 and 360 pounds.

While at Long Beach City College (2007-08), Braman modeled for Abercrombie & Fitch and did casting calls in Los Angeles.

DE BRYAN BRAMAN 50

				S	STIC	ATIS	ST/	AME	BY-G	1E-E	7 GAN	201	2	
0	Date	Pct	Snaps	FR	FF	PD	QPH	Sk	Solo	Tot	GP/S		Opp	Date
Cle	Sep 11		7)	12/1	(12/	TER	I ROS	B-MAN	TO 53	GLES	BY EAG	IED	SIGN	
at Cl	Sep 19	0%	0	0	0	0	0	0.0	0	0	1/0	W	at NYG	Dec 17
Pit	Sep 25	0%	0	0	0	0	0	0.0	0	0	1/0	W	0ak	Dec 25
at De	Oct 9	18%	12	0	0	0	0	0.0	1	1	1/0	L	Dal	Dec 31
at W	Oct 16	1%	12	0	0	0	0	0.0	1	1	3/0			Totals
Min	Oct 23						5	OFF:	LAY	P				
at Da	Oct 30	0%	0	0	0	0	0	0.0	0	0	1/0	W	Atl	Jan 13
at N	Nov 6	0%	0	0	0	0	0	0.0	0	0	1/0	W	Min	Jan 21
Atl	Nov 13			0	0	0	0	0.0	0	0	2/0		1	Totals

CAREER HIGHLIGHTS

2012 · HOUSTON TEXANS (14/0, Playoffs: 2/0)

- Was named a **Pro Bowl** alternate after leading the team with 16 special teams tackles and notching a franchise-best 2 blocked punts. Also selected to USA Today's All-Joe Team
- Blocked a Pat McAfee punt in the second guarter vs. Ind. (12/16/12) and ran it back 8 yards for his first career TD
- Recovered an onside kick in a win vs. Bal. (10/21/12)
- Blocked a fourth-quarter punt which was scooped up by DeVier Posey for a TD vs. GB (10/14/12)

2011 - HOUSTON TEXANS (16/0, Playoffs: 2/0)

- Finished the season with 7 special teams tackles
- Registered a half-sack as he helped bring down Titans QB Matt Hasselbeck for a 7-yard loss vs. Ten. (1/1/12)
- Recovered his first career fumble at TB (11/13/11)

COLLEGE HIGHLIGHTS

- In two seasons at West Texas A&M, saw action in 17 games and recorded 57 tackles, 9.0 sacks, 7 QB hurries, 6 PDs, 2 blocked kicks and 1 INT
- Started all 12 games as a junior in 2009, leading the team with 7.5 sacks and adding 37 tackles, 5 PDs, 4 QB hurries, 1 blocked kick and 1 INT
- Earned first-team SCFA All-Southern Conference accolades as a defensive end for Long Beach City College in 2008, totaling a team-best 5.0 sacks, 24 tackles and 1 FR
- In 2006, was a redshirt freshman at Idaho

TRANSACTIONS

2011	Signe	d by	HOU	as	undrafted	free	agent
				-			

- 3/12/14 Signed by PHI to 2-year contract
- 3/15/15 Signed by PHI to 1-year contract extension
- 8/24/17 Signed by NO
- 9/9/17 Released by NO
- 12/12/17 Signed by PHI

	2	201	6 GA	1E-E	3Y-G	AME	ST/	ATIS	5TIC	S		
Date	Opp		GP/S	Tot	Solo	Sk	Hur	PD	FF	FR	Snaps	Pct
Sep 11	Cle	W	1/0	0	0	0.0	0	0	0	0	1	2%
Sep 19	at Chi	W	1/0	0	0	0.0	0	0	0	0	0	0%
Sep 25	Pit	W	1/0	0	0	0.0	0	0	0	0	0	0%
Oct 9	at Det	L	1/0	0	0	0.0	0	0	0	0	0	0%
Oct 16	at Was	L	1/0	0	0	0.0	0	0	0	0	0	0%
Oct 23	Min	W	1/0	0	0	0.0	0	0	0	0	0	0%
Oct 30	at Dal	L	1/0	0	0	0.0	0	0	0	0	0	0%
Nov 6	at NYG	L	1/0	0	0	0.0	0	0	0	0	0	0%
Nov 13	Atl	W	1/0	0	0	0.0	0	0	0	0	0	0%
Nov 20	at Sea	L	1/0	0	0	0.0	0	0	0	0	0	0%
Nov 28	GB	L	1/0	0	0	0.0	0	0	0	0	0	0%
Dec 4	at Cin	L	1/0	0	0	0.0	0	0	0	0	0	0%
Dec 11	Was	L	1/0	0	0	0.0	0	0	0	0	0	0%
Dec 18	at Bal	L	1/0	0	0	0.0	0	0	0	0	0	0%
Dec 22	NYG	W	1/0	0	0	0.0	0	0	0	0	0	0%
Jan 1	Dal	W	1/0	0	0	0.0	0	0	0	0	2	4%
Totals	-	-	16/0	0	0	0.0	0	0	0	0	3	1%

	2	201	5 GAN	1E-E	3Y-G	AME	ST/	ATIS	STIC	CS		
Date	Opp		GP/S	Tot	Solo	Sk	Hur	PD	FF	FR	Snaps	Pct
Sep 14	at Atl	L	1/0	0	0	0.0	0	0	0	0	0	0%
Sep 20	Dal	L	1/0	0	0	0.0	0	0	0	0	0	0%
Sep 27	at NYJ	W	1/0	0	0	0.0	0	0	0	0	0	0%
Oct 4	at Was	L	1/0	0	0	0.0	0	0	0	0	0	0%
Oct 11	NO	W	1/0	1	1	1.0	0	0	0	0	7	10%
Oct 19	NYG	W	1/0	0	0	0.0	0	0	0	0	2	3%
Oct 25	at Car	L	1/0	0	0	0.0	0	0	0	0	0	0%
Nov 8	at Dal	W	1/0	0	0	0.0	0	0	0	0	0	0%
Nov 15	Mia	L	1/0	0	0	0.0	0	0	0	0	0	0%
Nov 22	ТВ	L	1/0	0	0	0.0	0	0	0	0	2	3%
Nov 26	at Det	L	1/0	0	0	0.0	0	0	0	0	0	0%
Dec 6	at NE	W	1/0	0	0	0.0	0	0	0	0	2	2%
Dec 13	Buf	W	1/0	0	0	0.0	0	0	0	0	0	0%
Dec 20	Ari	L	1/0	0	0	0.0	0	0	0	0	0	0%
Dec 26	Was	L	1/0	0	0	0.0	0	0	0	0	0	0%
Jan 3	at NYG	W	1/0	0	0	0.0	0	0	0	0	2	2%
Totals			16/0	1	1	1.0	0	0	0	0	15	1%





G BRANDON BROOKS 79

6-5 | 335 👼 6th Year BORN: Aug. 19, 1989 (Age 28)

Riverside University High School

Milwaukee, ☆ Wisconsin



Miami (Ohio) D3b-12 (76th overall) by Houston Acquired: FA (Hou) 2016

THREE STEP DROP

First jersey: Ray Allen, Milwaukee Bucks

If he could be any superhero: Deadpool, The Flash, or Wolverine

First job: Worked on the grounds crew in college at Miami. Landscaped and poured concrete

Player he models his game after: Larry Allen

Best players he has faced: Geno Atkins and Ndamukong Suh

Hobbies: Golfing and reading

Favorite Halloween costume: The Black Ranger from Power Rangers

Three favorite throwback jerseys: Reggie White, Philadelphia Eagles, Satchel Paige, George Gervin

Favorite Philadelphia restaurant: Ralph's Italian Resturant

Favorite books: Zero to One by Peter Thiel, Outliers by Malcolm Gladwell, and The Road to Character by David Brooks



Originally a third-round draft pick of the Houston Texans in 2012, **Brandon Brooks** signed a five-year contract with the Eagles as a free agent during the 2016 offseason and started 14 games in his first season in Philadelphia. In 2017, Brooks was voted to his first career Pro Bowl.

BIRDSEED

- Attended Riverside University High School in Milwaukee, WI, where he played on both offense and defense. Was named a two-time team MVP and served as a captain as a senior, leading the team to an 11-2 record and an appearance in the state playoffs
- Also played basketball and baseball for the Tigers and threw the shotput
- His last touchdown came on a postcorner route as a junior TE in high school
- Son of Robert and Dorothy Brooks
- Earned his degree in psychology from Miami University (Ohio)



CAREER HIGHLIGHTS

- Was voted to his first career Pro Bowl for his performance during the 2017 season
- Started 14 games at right guard in his first season with the Eagles (2016)
- In 2015, started 14 games for Houston, opening 13 contests at right guard 1 start at left guard. Also started the Texans' Wild Card game vs. KC (1/9/16)
- Opened 15 games for the Texans at right guard in 2014 and paved the way for the Texans ground game to accumulate 2,161 yards, the secondmost rushing yards in a single season in franchise history and the fifth-highest total in the NFL that season. Was part of an offensive line that surrendered just 26 sacks, marking the fourth-best total in the NFL
- Became a full-time starter in 2013 and opened 15 contests for the Texans at right guard

G BRANDON BROOKS 79




HOMETOWN PRIDE

An avid fan of Wisconsin sports, Brandon's favorite teams growing up were the Green Bay Packers, Milwaukee Brewers and Milwaukee Bucks. His favorite athletes as a kid were Rav Allen. Sam Cassell, Brett Favre, Ahman Green and Glenn Robinson. The first jersey he ever owned was a Ray Allen Bucks jersey. If he could play another professional sport, he would want to be a pitcher for the Brewers.

AN EARLY INFLUENCE

Brandon took up football at the age of 12 when he played tight end and middle linebacker for the RIverside Tigers. He cites his former neighbor, Jarrod Johnson, as the biggest influence on his football career. Johnson, a former offensive lineman himself, played with the San Diego Chargers, the Pittsburgh Steelers and the Sacramento Surge of the World League. The two still talk to this day.



COLLEGE HIGHLIGHTS

- Started 41 of the 45 games he played for the Miami University (Ohio) RedHawks and was a three-time All-Mid-American Conference second-team selection
- Registered 287 knockdowns and 47 touchdown-resulting blocks, including 35 touchdown-resulting blocks on the Redhawks' 40 rushing touchdowns during his career
- Made the switch to right guard for his senior season (2011) and started all 12 games, earning an appearance in the East-West Shrine Game
- Missed the beginning of his junior season (2010) with an injury, but returned to start two games at left tackle and four games at left guard, helping the RedHawks go 6-0 in those contests. Despite the injury, earned All-MAC second-team honors for a second-consecutive season
- As a sophomore in 2009, earned second-team All-MAC honors after starting 12 games at left tackle and registering 12 touchdown-resulting blocks
- Was named the RedHawks Freshman of the Year as a redshirt freshman in 2008 after he started all 12 games at left guard and recorded 70 knockdowns

TRANSACTIONS

2012 Drafted by HOU in 3rd round (76th overall) Signed 4-year contract 3/9/16 Agreed to terms with PHI on a 5-year contract

	BROOKS	CARE	ERS	ERVI	LE	
			STA	RTS	OFF S	NAPS
Year	Team	GP/S	LG	RG	No	Pct
2012	Houston	6/0	0	0	110	10%
2013	Houston	15/15	0	15	1043	93%
2014	Houston	15/15	0	15	985	89%
2015	Houston	14/14	1	13	981	83%
2016	Philadelphia	14/14	0	14	991	87%
2017	Philadelphia	16/16	0	16	1077	95%
Totals	;	80/74	1	73		
		PLAYOI	FFS			
2012	Houston	2/0	0	0	63	40%
2015	Houston	1/1	0	1	64	100%
2017	Philadelphia	2/2	0	2	132	100%
Totals	i	5/3	0	3		

PROOKS' CAREER SERVICE

TE TREY BURTON 88

6-3 | 235 # 4th Year BORN: Oct. 29, 1991 (Age 26)

Venice, Florida Venice High School



Florida Acquired: UDFA 2014

SPECIAL TEAMS TACKLES

EAGLES PLAYERS IN 2015

19	Trey Burton
16	Chris Maragos
12	Najee Goode

THREE STEP DROP

Desired talent: Being in a church choir

If he wasn't in football, he would be: Financial advisor

If he could have one dinner guest: His grandfather, John McClintock, who passed away when he was in high school

Player he models his game after: James Casey

Best player he has lined up against: Jordan Hicks in practice

First jersey: Dan Marino, Miami Dolphins

Favorite Philadelphia restaurants: Mixto and Prime Stache

Favorite musicians: Lindsey Seals, Lecrae and Andy Mineo A versatile threat in the collegiate ranks, Trey Burton originally signed with the Eagles as an undrafted free agent during the 2014 offseason. Burton has been a key member of the Eagles special teams units over the past four seasons, recording 42 special teams tackles, a blocked punt, blocked punt return

TD, forced fumble, fumble recovery and onside kick recovery. In 2016, Burton registered career highs with 37 catches for 327 yards and also added his first career receiving TD.

UNIVERSITY OF FLORIDA SINGLE-GAME RANKINGS

RUSHING TOUCHDOWNS

T. Burton (9/25/10 vs. Kentucky)	5
T. Tebow (11/10/07 at S. Carolina)	4
Four players tied	4

POINTS BY A NON-KICKER

T. Burton (9/25/10 vs. Kentucky)	36
T. Tebow (11/10/07 at S. Carolina)	30
Many players tied	24

CAREER HIGHLIGHTS 2017 - Philadelphia Eagles (15/1, 2/0)

- Posted a career-high 5 receiving TDs, which are the most by an undrafted Eagle since James Thrash in 2002 (6)
- Registered a 13-yard TD that gave the Eagles a 21-20 second-quarter lead in the 34-29 win at NYG (12/17/17)
- Caught TDs of 20 and 11 yards to record his first career multi-TD game in the 43-35 win at LAR (12/10/17). Became the first undrafted Eagle with 2+ receiving TDs in a single game since Greg Lewis on 11/25/07 at NE (2 TDs). Finished the game with a career-high 71 receiving yards
- Helped give the Eagles a 37-9 lead with his first career 2-point conversion following Nigel Bradham's 37-yard fumble recovery TD at Dal. (11/19/17) on Sunday Night Football
- Posted the longest TD reception (27 yards) of his career in the 51-23 win vs. Den. (11/5/17)

TE TREY BURTON 88

	BU	RTON'	S CA	REER	STAT	ISTI	CS			
				REC	EIVIN	G		OFF S	NAPS	ST
Year	Team	GP/S	No	Yards	Avg	Lg	TD	No	Pct	т
2014	Philadelphia	15/0	0	0			0	6	1%	7
2015	Philadelphia	16/0	3	54	18.0	43	0	63	5%	19
2016	Philadelphia	15/4	37	327	8.8	32	1	331	29%	7
2017	Philadelphia	15/1	23	248	10.8	27t	5	300	27%	9
Totals		61/5	63	629	10.0	43	6			42
			PL/	AYOFF	S					
2017	Philadelphia	2/0	1	12	12.0	12	0	27	20%	0
Totals	·	2/0	1	12	12.0	12	0			0
	ADD	ITION	AL C	AREEI	R STA	TIST	ICS			
Special	Teams TDs: 27	-yard bl	ocked	l punt re	eturn o	on 12/	28/14	4 at N	′G	
Specia	Teams FF: 1 -	2016 (1)	Spe	ecial Te	ams F	R: 2 -	2017	7 (1); 2	016 (1,)
Blocke	d punt: 9/28/14	at SF	Onsid	e Kick F	Recove	e ry: 9/	'17/1	7 at K0	2	
Rushin	g: 5 for 10 yards	s in 2014	4 2-P	oint Co	nvers	i on: 1	1/19/	17 at [Dal.	



Former Eagles LB and Special Teams Pro Bowler Ike Reese on Trey Burton's versatility

Trey brings you the rare combination of a special teams player: He brings you the speed, he has the agility, he plays with the aggressiveness and he has the athletic ability. That's what you want out of your special teams players.

	CAREER	HIGHS
Receptions	7	12/11/16 vs. Was.
Receiving Yards	71	12/10/17 at LAR
Receiving Long	43	11/26/15 at Det.
Receiving TDs	2	12/10/17 at LAR



CAREER HIGHLIGHTS (Continued)

- Caught a 15-yard TD pass from **Carson Wentz** on the opening drive in the 34-7 win vs. Ari. (10/8/17)
- Recovered an Eagles onside kick by Jake Elliott with :05 remaining in the game at KC (9/17/17). Marked the team's first successful onside kick since 12/30/12 at NYG (Alex Henery kick recovered by Brandon Hughes)
- Notched the 2nd special teams fumble recovery of his NFL career on a muffed punt return by Redskins WR Jamison Crowder at Was. (9/10/17). The takeaway set up a TD drive that gave the Eagles a 13-0 lead in the second quarter

CHARITABLE INTERESTS

"

As the son of a single mother, Burton hopes to get involved in charities that focus on helping children who grow up without fathers in their lives.

HIGH SCHOOL STANDOUT

As a senior at Venice (FL) High School in 2009, Burton threw for 1,876 yards, 18 TDs and 1 INT and rushed for 821 yards and 22 TDs, earning FSWA 5A All-State First-Team honors. Burton also garnered all-state honors after passing for 1,399 yards and 12 TDs and recording 919 yards and 24 TDs on the ground. Burton also played basketball and ran track at Venice HS.

PHILLY APPRECIATION

Burton has a great appreciation for Philadelphia's history and enjoys exploring the city in his free time. "I was never exposed to anything like this when I was growing up."

BIRDSEED

Burton is the son of Cindy Burton and has two brothers, Clay Burton (who played collegiately at Florida and went to training camp with the Buffalo Bills in 2015) and Jake MacFarland. Burton and his wife, Yesenia, have three children. Burton graduated from Florida with a bachelor's degree in family, youth and community science.





TE TREY BURTON 88

	2	201	7 GAN	1E-B`	Y-GAN	IE ST	ATIS	FICS		
Date	Орр		GP/S	Rec	Yds	Avg	Lg	TD	Snaps	Pct
Sep 10	at Was	W	1/0	0	0			0	14	21%
Sep 17	at KC	L	1/0	1	10	10.0	10	0	14	19%
Sep 24	NYG	W	1/0	2	7	3.5	8	0	19	25%
Oct 1	at LAC	W	1/0	0	0			0	9	11%
Oct 8	Ari	W	1/0	2	16	8.0	15t	1	16	24%
Oct 12	at Car	W	1/0	1	9	9.0	9	0	13	21%
Oct 23	Was	W	1/0	1	7	7.0	7	0	16	25%
Oct 29	SF	W	1/0	2	21	10.5	15	0	21	30%
Nov 5	Den	W	1/1	2	41	20.5	27t	1	47	68%
Nov 19	at Dal	W	1/0	0	0			0	13	20%
Nov 26	Chi	W	0/0			INACT	IVE (B	ACK)		
Dec 3	at Sea	L	1/0	4	42	10.5	14	0	21	28%
Dec 10	at LAR	W	1/0	5	71	14.2	20t	2	48	53%
Dec 17	at NYG	W	1/0	2	15	7.5	13t	1	11	16%
Dec 25	Oak	W	1/0	0	0			0	10	15%
Dec 31	Dal	L	1/0	1	9	9.0	9	0	28	47%
Totals			15/1	23	248	10.8	27t	5	300	27%
				PL	AYOF	FS				
Jan 13	Atl	W	1/0	0	0			0	14	21%
Jan 21	Min	W	1/0	1	12	12.0	12	0	13	20%
Feb 4	at NE									
Totals			2/0	1	12	12.0	12	0	27	20%



2016 GAME-BY-GAME STATISTICS GP/S Date Opp Rec Yds Avg Lg TD Snaps Pct W 0/0 INACTIVE (CALF) Sep 11 Cle W Sep 19 at Chi 1/0 5 49 9.8 14 31 43% 1 Sep 25 Pit W 1/0 2 19 9.5 16 0 33 51% Oct 9 at Det L 1/0 1 5 5.0 5 0 11 18% at Was 1/1 7 7.0 7 0 17% Oct 16 L 1 9 Oct 23 Min W 1/0 0 0 0.0 0 0 13 22% at Dal Oct 30 L 1/0 1 6.0 0 12 15% 6 6 at NYG Nov 6 L 1/0 3 55 18.3 32 0 17 23% Nov 13 Atl W 1/0 0 0 0.0 0 0 9 11% Nov 20 at Sea 1/1 14.0 0 7 1 14 14 9% L 9 Nov 28 GB 1/1 3 3.3 0 L 10 19 32% Dec 4 at Cin L 1/0 5 53 10.6 15 0 53 66% Dec 11 Was 1/0 7 9.3 16 0 37 47% L 65 at Bal 1/1 2 2 1.0 1 0 25% Dec 18 L 22

CAREER HIGHLIGHTS (Continued)

1

5

37

2016 - PHILADELPHIA EAGLES (15/4)

W 1/0

W

1/0

15/4

Dec 22 NYG

Dal

Jan 1

Totals

 Produced career highs in receptions (37), receiving yards (327) and offensive snaps played (331, 29%) in 2016

3

39

327

3.0

7.8

8.8

3 0

12

32

0

1

16

42

331

29%

55%

29%

- Forced the first fumble of his career when he stripped the ball loose from Ravens KR Chris Moore on a kick return in the second quarter at Bal. (12/18/16)
- Made his first-career NFL start at Was. (10/16/16)
- Hauled in his first-career TD off a 2-yard pass from QB
 Carson Wentz in the third quarter at Chi. (9/19/16). Totaled career highs with 5 receptions for 49 yards

2015 - PHILADELPHIA EAGLES (16/0)

- Finished the 2015 season with a team-high 19 special teams tackles, which is tied for the highest total by an Eagle in the regular season since 2009
- Notched the first 2 receptions of his NFL career at Det. (11/26/15), including a 43-yarder in the first quarter
- Earned a spot on the 2014 PFWA All-Rookie team as a special teams player. Had 7 special teams tackles

FATHER FIGURES

Burton claims the biggest influences on his life were a trio of mentors: his late grandfather, John McClintock, and two of his high school coaches, John Peacock and Larry Shannon.

"They kept me going in the right direction. I didn't have a father growing up, so they were my father figures through high school. If I ever needed anything or need anything to this day, I can always go to them and ask for anything."

NFL FAMILY TREE

Burton's grandfather, Lawrence Burton, was the 7th-overall pick in the 1975 NFL Draft and also sprinted for Team USA in the 1972 Summer Olympics in Munich.

Lawrence split time with new Orleans and San Diego during a five-year NFL career, hauling in 44 catches for 804 yards and 7 TDs. Additionally, he placed 4th for the United States in Munich in the 200-meter final.



TE BRENT CELEK 87

6-4 | 255 @ 11th Year BORN: Jan. 25, 1985 (Age 32)

Cincinnati, Ohio La Salle High School



LONGEST-TENURED PRO ATHLETES IN PHILADELPHIA

ACTIVE PLAYERS (MLB, NBA, NFL, NHL)





THREE STEP DROP

Favorite businessperson: Elon Musk

First job: A janitor in his uncle's motorcycle shop

Bucket list: Driving in a NASCAR race

First jerseys: Charles Woodson, Michigan; Jerome Bettis, Pittsburgh Steelers

Favorite TV show: Nature documentaries narrated by David Attenborough

Favorite musician: Guordan Banks

One of the toughest and most reliable players in team history, **Brent Celek** does it all from the TE position. He is a big target in the passing game, a relentless blocker and an unquestioned leader on the squad. Despite not being invited to the NFL Scouting Combine, Celek went on to become a 5thround pick (162nd overall) in 2007 and developed

into one of the most productive Eagles TEs ever. Celek has also ingrained himself within the community with his philanthropic work and business acumen. After inking a new deal in 2016, Celek is signed through 2018.



CAREER HIGHLIGHTS

- Celek's 175 regular-season games played for the Eagles ranks fourth all-time in franchise history, trailing only David Akers (188), Brian Dawkins (183) and Harold Carmichael (180)
- Has produced the 4th-most catches (398) in franchise history, trailing only Harold Carmichael (589 from 1971-83), Pete Retzlaff (452 from 1956-66) and Brian Westbrook (426 from 2002-09)
- Ranks 8th in Eagles history with 4,998 receiving yards, behind Harold Carmichael (8,978 from 1971-83), Pete Retzlaff (7,412 from 1956-66), Mike Quick (6,464 from 1982-90), DeSean Jackson (6,117 from 2008-13), Pete Pihos (5,619 from 1947-55), Tommy McDonald (5,499 from 1957-63) and Bobby Walston (5,363 from 1951-62)

TE BRENT CELEK 87



				REC	OFF SNAPS				
Year	Team	GP/S	No	Yards	Avg	Lg	TD	No	Pct
2007	Philadelphia	16/4	16	178	11.1	29	1	N/A	N/A
2008	Philadelphia	16/7	27	318	11.8	44	1	N/A	N/A
2009	Philadelphia	16/15	76	971	12.8	47t	8	N/A	N/A
2010	Philadelphia	16/15	42	511	12.2	65t	4	N/A	N/A
2011	Philadelphia	16/16	62	811	13.1	73	5	N/A	N/A
2012	Philadelphia	15/14	57	684	12.0	34	1	862	76%
2013	Philadelphia	16/15	32	502	15.7	42	6	845	77%
2014	Philadelphia	16/15	32	340	10.6	37	1	815	69%
2015	Philadelphia	16/13	27	398	14.7	60	3	603	52%
2016	Philadelphia	16/8	14	155	11.1	24	0	439	39%
2017	Philadelphia	16/10	13	130	10.0	28	1	462	41%
Totals		175/132	398	4998	12.6	73	31		
		P	LAY	0FFS					
2008	Philadelphia	3/3	19	151	7.9	31t	3	N/A	N/A
2009	Philadelphia	1/1	3	59	19.7	26	0	N/A	N/A
2010	Philadelphia	1/1	2	25	12.5	16	0	N/A	N/A
2013	Philadelphia	1/1	2	16	8.0	24	0	41	71%
2017	Philadelphia	2/1	1	6	6.0	6	0	54	41%
Totals		9/8	27	257	9.5	31t	3		
	ADDIT	IONAL	CAR		TATI	STIC	S_		

Kick Returns: 3-30, 10.0 avg. - 2010 (1-12); 2017 (2-18)



CAREER HIGHS								
Receptions	10	12/28/10 vs. Min.						
Receiving Yards	157	9/16/12 vs. Bal.						
Receiving Long	73	12/18/11 vs. NYJ						
Receiving TDs	1	31x, last: 12/10/17 at LAR						

CAREER HIGHLIGHTS (Continued)

2017 · PHILADELPHIA EAGLES (16/10, Playoffs: 2/1)

 Hauled in his first touchdown of the season on a 5-yard reception from QB Carson Wentz in the first quarter at LAR (12/10/17). The TD tied the game at 7-7

2015 - PHILADELPHIA EAGLES (16/13)

- Recorded the 30th receiving TD of his NFL career at Det. (11/26/15)
- Posted 134 yards on 4 catches, including a 60-yard grab from Sam Bradford vs. Mia. (11/15/15). His 33.5 yards per reception were the most by an NFL TE since M.L. Harris (37.0) at NYJ on 9/16/84 (min. 4 receptions)

2013 - PHILADELPHIA EAGLES (16/15, Playoffs: 1/1)

 Hauled in a 1-yard TD from Nick Foles vs. Ari. (12/1/13), moving past Chad Lewis (23 from 1997-2005) for the 2ndmost TDs ever by an Eagles TE, trailing only Pete Retzlaff (47 from 1956-66)

2012 · PHILADELPHIA EAGLES (15/14)

 Totaled 157 receiving yards at Bal. (9/16/12), which is the 2nd-most yards ever by a TE in single-game franchise history, behind **Pete Retzlaff**'s 204-yard effort against the Redskins on 11/14/65

2011 · PHILADELPHIA EAGLES (16/16)

Tied Jeremy Maclin for the team's most receiving TDs (5) while ranking 2nd in receptions (62) and 3rd in receiving yards (811). Celek (811), Maclin (859) and DeSean Jackson (961) became the first trio in Eagles history to each post 800+ receiving yards in the same season

BUSINESS INTERESTS

Celek acquired his desire to invest and research business ventures during his college classes at Cincinnati. "I would often get bored in class and sometimes just log onto the internet during class to research companies." Not much has changed today as Celek uses Flip Board to keep up with all the latest news and trends in business, style, entrepreneurship, architecture and design.

40 UNDER 40

In 2014, Celek became the first NFL player to ever be named to *Philadelphia Business Journal*'s "40 under 40" for his success in his multiple business ventures.



TAKE FLIGHT FOUNDATION

Founded in 2010, Celek's Take Flight Foundation has a primary goal of providing seriously ill and physically-challenged children throughout Greater Philadelphia with daily support and lifechanging experiences. For more information on Celek's foundation, visit brentcelek.org.



MAD MONEY

A friend of die-hard Eagles fan and CSNBC's *Mad Money* host Jim Cramer, the two met for the first time for dinner in 2009 and have regularly talked about football and finance ever since.

🗿 @brentcelek

TE BRENT CELEK 87

"



ESPN analyst Jon Gruden on Brent Celek's approach to the game

I love players that sacrifice their personal statistics for the team, and Celek leads the Eagles in that category.

	100+ YARD GAMES (8)						
Date	Opponent	Yards	Rec	TDs			
9/16/12	vs. Baltimore Ravens (W, 24-23)	157	8	0			
12/18/11	vs. New York Jets (W, 45-19)	156	5	1			
11/15/15	vs. Miami Dolphins (L, 19-20)	134	4	0			
11/2/08	at Seattle Seahawks (W, 26-7)	131	6	0			
12/27/09	vs. Denver Broncos (W, 30-27)	121	4	1			
11/10/14	vs. Carolina Panthers (W, 45-21)	116	5	0			
9/27/09	vs. Kansas City Chiefs (W, 34-14)	104	8	1			
9/20/09	vs. New Orleans Saints (L, 22-48)	104	8	0			

CAREER HIGHLIGHTS (Continued)

2010 · PHILADELPHIA EAGLES (16/15, Playoffs: 1/1)

 Set a regular-season career high with 10 catches for a season-high 97 yards vs. Min. (12/28/10)

2009 · PHILADELPHIA EAGLES (16/15, Playoffs: 1/1)

- Setting career highs with 76 receptions, 971 yards and 8 TDs. Among TEs in franchise history, only Pete Retzlaff (1,190 yards and 10 TDs in 1965) has recorded more receiving yards and TDs in a single season
- Celek (24 years old), DeSean Jackson (23) and Jeremy Maclin (21) became the first trio of teammates age 24-or-younger in NFL history to each post 50+ catches, 750+ yards and 4+ TDs in a single season in 2009
- Notched two straight 100+ yard receiving games (104 vs. NO - 9/20/09; 104 vs. KC - 9/27/09), becoming the first Eagles TE to accomplish the feat since Pete Retzlaff in 1965

	2	201	7 GAN	1E-B`	Y-GAN	1E ST	ATIS	FICS		
Date	Орр		GP/S	Rec	Yds	Avg	Lg	TD	Snaps	Pct
Sep 10	at Was	W	1/1	1	11	11.0	11	0	25	37%
Sep 17	at KC	L	1/1	0	0			0	17	24%
Sep 24	NYG	W	1/1	0	0			0	20	26%
Oct 1	at LAC	W	1/1	0	0			0	34	43%
Oct 8	Ari	W	1/0	1	5	5.0	5	0	26	39%
Oct 12	at Car	W	1/0	0	0			0	24	39%
Oct 23	Was	W	1/1	1	3	3.0	3	0	31	48%
Oct 29	SF	W	1/0	1	14	14.0	14	0	30	43%
Nov 5	Den	W	1/1	3	39	13.0	15	0	54	78%
Nov 19	at Dal	W	1/1	1	28	28.0	28	0	23	36%
Nov 26	Chi	W	1/1	0	0			0	30	38%
Dec 3	at Sea	L	1/0	0	0			0	23	31%
Dec 10	at LAR	W	1/1	1	5	5.0	5	1	47	52%
Dec 17	at NYG	W	1/0	0	0			0	23	34%
Dec 25	Oak	W	1/0	1	12	12.0	12	0	20	29%
Dec 31	Dal	L	1/1	3	13	4.3	6	0	35	59%
Totals			16/10	13	130	10.0	28	1	462	41%
				PL	AYOF	FS				
Jan 13	Atl	W	1/1	1	6	6.0	6	0	26	39%
Jan 21	Min	W	1/0	0	0			0	28	43%
Feb 4	at NE									
Totals			2/1	1	6	6.0	6	0	54	41%

FUEL TO THE FIRE

Celek admits getting snubbed for the combine in 2007 was a huge motivating factor for him. "It ticked me off, to be honest. I thought I would be drafted higher, but it just lit a fire under me that I will always carry."

BRENT'S NO. 1 FAN

Celek's No. 1 fan is his grandfather, Ed, and vice versa. "We've been very close from when he was little on up," Ed said. Brent gave his grandfather the ball from his first TD in 2007.

'THE BUS'

Celek tries to model his game after one of the all-time great running backs: Hall of Famer Jerome Bettis. "I grew up watching Jerome Bettis and loved the way he played. He was a beast, the first guy never took him down. When I have the ball in my hands, I try to be like him. That's my mindset."

BIRDSEED

Celek and his wife, Celeste, reside in Philadelphia. His parents, Steve and Debbie, own three hair salons and spas in Cincinnati named Paragon Salon. Celek has two younger brothers: Garrett, who is a tight end for the San Francisco 49ers, and Tyler. He also has two younger sisters: Stephanie and Mackenzie.

Celek was a two-time all-distrcit and all-league selection at La Salle High School (Cincinnati, OH) who also lettered in track and field, participating in the shotput and discus events. Celek began playing football in the 2nd grade as a fullback for Our Lady of Visitation (Cincinnati, OH).

Celek grew up a fan of the Cincinnati Bengals as his family owned 10 season tickets. His favorite Bengal of all time is Boomer Esiason. He also enjoyed watching Notre Dame football.

RB COREY CLEMENT 30

5-10 | 220 ® Rookie BORN: Nov. 2, 1994 (Age 23)

Glassboro, New Jersey

Glassboro High School ☆



SPECIAL TEAMS TACKLES

EAGLES PLAYERS IN 2017

19	Kamu Grugier-Hill
10	Corey Clement
10	Najee Goode
10	Corey Graham

BIRDSEED

- Is the son of Latanya and Steve Clement. Interned at Merrill Lynch during the summer of 2016. Majored in life sciences communication at the University of Wisconsin
- Prepped at Glassboro HS (Glassboro, NJ), where he was coached by Mark Maccarone. Selected to the Semper Fidelis All-American Bowl after finishing his high school career with an outstanding 6,245 rushing yards, 34 rushing TDs and 90 total TDs
- Earned first-team all-state honors after rushing for 2,323 yards and 33 TDs while also recording 47 tackles and 8.0 sacks as a senior. Set the New Jersey state record with 479 yards against Gloucester City. Ran for 2,510 yards and 36 total TDs as a junior. Tallied 1,205 rushing yards and 15 TDs as a sophomore

Corey Clement signed with the Eagles as an undrafted free agent during the 2017 offseason and was the only undrafted rookie to make the Eagles opening-day, 53-man roster. Clement spent four years at Wisconsin and was a member of the winningest senior class in Badgers history (41-13, .759). He amassed 3,092 rushing yards and finished 8th all-time in career rushing average (5.4) and 9th in rushing TDs (36).

EAGLES ROOKIE RBS Total Touchdowns

Mel Bleeker (1944)	8
Don Johnson (1953)	7
Steven Van Buren (1944)	7
Corey Clement (2017)	6
Hal Giancanelli (1953)	6
Bob Thurbon (1943)	6

NFL ROOKIES IN 2017 Total Touchdowns

Alvin Kamara (NO)	14
Kareem Hunt (KC)	11
Leonard Fournette (Jax)	10
JuJu Smith-Schuster (Pit)	8
Christian McCaffrey (Car)	7
Corey Clement (Phi)	6
3 Other Rookies	6

CAREER HIGHLIGHTS

 Hauled in 5 passes in the 2017 Divisional Playoff win vs. Atl. (1/13/18) to become the first Eagles rookie to record 5+ receptions in a playoff game since Jeremy Maclin caught 7 passes at Dal. (1/9/10). Is the first undrafted Eagle to accomplish the feat

2017 · PHILADELPHIA EAGLES (16/0, Playoffs: 2/0)

- Recorded a team-high 5 receptions for 31 yards in the Divisional Playoff win vs. Atl. (1/13/18). His 5 catches marked a single-game career high for the rookie. Also registered 3 first downs in the win
- Became the first undrafted rookie with at least 2 TDs rushing and receiving since Jed Collins (Saints) in 2011
- Is the first Eagles rookie RB to record multiple receiving TDs in a season since Junior Tautalatasi (2) in 1986

RB COREY CLEMENT 30

	CLEMENT'S CAREER STATISTICS															
			RUSHING				RECEIVING					OFF S	NAPS	ST		
Year	Team	GP/S	Att	Yds	Avg	Lg	TD	No	Yds	Avg	Lg	TD	TYS	No	Pct	т
2017	Philadelphia	16/0	74	321	4.3	28	4	10	123	12.3	28	2	444	256	23%	10
Totals 16/0			74	321	4.3	28	4	10	123	12.3	28	2	444			10
						PLA	YOF	FS								
2017	Philadelphia	2/0	3	25	8.3	14	0	6	39	6.5	11	0	64	37	28%	0
Totals		2/0	3	25	8.3	14	0	6	39	6.5	11	0	64			0
	ADDITIONAL CAREER STATISTICS															
2-Poin	t Conversions:	1 rushir	ng at l	Dal. (11	/19/17)										

Kick Returns: 2-49, 24.5 avg. - 2017 (2-49); Post-season Kick Returns: 1-22, 22.0 avg. - 2017 (1-22)

				RUSHING				RECEIVING						SN	SNAPS	
Date	Op	p	GP/S	Att	Yds	Avg	Lg	TD	No	Yds	Avg	Lg	TD	TYS	No	Pct
Sep 10	at Was	W	1/0	0	0			0	0	0			0	0	0	0%
Sep 17	at KC	L	1/0	0	0			0	0	0			0	0	1	1%
Sep 24	NYG	W	1/0	6	22	3.7	15t	1	0	0			0	22	8	4%
Oct 1	at LAC	W	1/0	10	30	3.0	10	0	0	0			0	30	19	24%
Oct 8	Ari	W	1/0	7	17	2.4	6	0	1	22	22.0	22	0	39	23	34%
Oct 12	at Car	W	1/0	2	2	1.0	3	0	0	0			0	2	10	16%
Oct 23	Was	W	1/0	1	6	6.0	6	0	1	9	9.0	9t	1	15	12	18%
Oct 29	SF	W	1/0	10	54	5.4	22	0	0	0			0	54	19	27%
Nov 5	Den	W	1/0	12	51	4.3	28	2	1	15	15.0	15t	1	66	28	41%
Nov 19	at Dal	W	1/0	6	50	8.3	17	1	0	0			0	50	19	30%
Nov 26	Chi	W	1/0	4	27	6.8	9	0	1	12	12.0	12	0	39	15	19%
Dec 3	at Sea	L	1/0	3	7	2.3	8	0	3	30	10.0	23	0	37	28	37%
Dec 10	at LAR	W	1/0	6	24	4.0	11	0	1	28	28.0	28	0	52	27	30%
Dec 17	at NYG	W	1/0	4	17	4.3	10	0	1	1	1.0	1	0	18	10	15%
Dec 25	Oak	W	1/0	2	14	7.0	12	0	1	6	6.0	6	0	20	27	40%
Dec 31	Dal	L	1/0	1	0	0.0	0	0	0	0			0	0	11	19%
Totals			16/0	74	321	4.3	28	4	10	123	13.0	28	2	444	256	23%
						PL/	AY0I	FS								
Jan 13	Atl	W	1/0	1	5	5.0	5	0	5	31	6.2	11	0	36	16	24%
Jan 21	Min	W	1/0	2	20	10.0	14	0	1	8	8.0	8	0	28	21	32%
Feb 4	at NE															
Totals			2/0	3	25	8.3	14	0	6	39	6.5	11	0	64	37	28%



	CAREER HIGHS						
Rush Attempts	12	11/5/17 vs. Den.					
Rushing Yards	54	10/29/17 vs. SF					
Rushing Long	28	11/5/17 vs. Den.					
Rushing TDs	2	11/5/17 vs. Den.					
Receptions	3	12/3/17 at Sea.					
	5	Playoffs: 1/13/18 vs. Atl.					
Receiving Yards	30	12/3/17 at Sea.					
	31	Playoffs: 1/13/18 vs. Atl.					
Receiving Long	28	12/10/17 at LAR					
Receiving TDs	1	2x, last: 11/5/17 vs. Den.					

	MULTI-TOUCHDOWN GAMES (1)						
Date Opponent TDs							
11/5/17	11/5/17 vs. Denver Broncos (W)						

DT FLETCHER COX 91

6-4 | 310 📾 6th Year BORN: Dec. 13, 1990 (Age 27)

Yazoo City, Mississippi ☆ Yazoo City High School



Mississippi State D1-12 (12th overall) by Philadelphia

SACKS SINCE 2015

NFL DEFENSIVE TACKLES

Aaron Donald	30.0
Geno Atkins	29.0
Kawann Short	24.5
Fletcher Cox	21.5
Gerald McCoy	21.5

膈

THREE STEP DROP

Nickname: Bug Eye

Favorite meal: Mom's baked beans, mac and cheese, grilled chicken and pork chops

Best player he has ever faced: Cowboys T Tyron Smith

If he could play another sport, what position: First baseman, New York Yankees

First jersey owned: LaDanian Tomlinson, San Diego Chargers

Three favorite throwback jerseys: Michael Jordan, Chicago Bulls; Ronnie Lott, San Francisco 49ers; Ken Griffey Jr., Cincinnati Reds A powerful and disruptive force, Fletcher Cox has established himself as one of the league's best defensive players after Philadelphia traded up three spots in the 2012 NFL Draft to take him with the 12th-overall selection. The three-time Pro Bowl honoree, who ranks 2nd all-time among Eagles interior linemen with 34.0 career sacks, signed a six-year contract on June 16, 2016.



EAGLES CAREER SACKS All-time Eagles Interior DL



CAREER HIGHLIGHTS

- Both of his NFL TDs have occured on opening weekend. Notched his first career TD in the 2014 season opener when he returned a fumble 17 yards vs. Jax. (9/7/14). Found the end zone again in the first game of 2017 when he returned a **Kirk Cousins** fumble 20 yards in the 4th guarter to seal an Eagles win
- His 34.0 sacks rank 2nd all-time among Eagles interior defensive linemen behind only Andy Harmon (39.5 from 1991-97)
- Ranks 4th among NFL defensive tackles with 21.5 sacks since 2015, behind **Geno Atkins** (27.0), **Aaron Donald** (27.0) and **Kawaan Short** (23.0)

2017 · PHILADELPHIA EAGLES (14/14, Playoffs: 2/2)

- Was named to his third-consecutive Pro Bowl and earned second-team *AP* All-Pro honors
- Recorded a season-high 7 tackles, including 2 TFLs, and notched a sack of Falcons QB **Matt Ryan** in the team's Divisional Playoff win vs. Atl. (1/13/18)

DT FLETCHER COX 91

						COX'S	5 CARE	ER S	TATIS	TICS								
				TACKLES PASS DEFENSE							FUMBLES			DEF SNAPS				
Year	Team	GP/S	Total	Solo	Asst	TFL	Sacks	Int	Yds	Lg	TD	PD	QBP/H	FF	FR	Yds	No	Pct
2012	Philadelphia	15/9	65	46	19	7.0	5.5	0	0		0	2	24	0	0	0	509	49%
2013	Philadelphia	16/16	66	44	22	1.0	3.0	0	0		0	3	21	0	1	3	882	73%
2014	Philadelphia	16/16	70	59	11	7.0	4.0	0	0		0	0	14	1	3	21	921	80%
2015	Philadelphia	16/16	104	80	24	16.5	9.5	0	0		0	0	32	3	2	0	983	81%
2016	Philadelphia	16/16	53	34	19	10.0	6.5	0	0		0	4	21	1	1	0	773	76%
2017	Philadelphia	14/14	35	23	12	4.0	5.5	0	0		0	3	34	1	2	20	608	59%
Totals		93/87	393	286	107	45.5	34.0	0	0		0	12	146	6	9	44		
							PLA	YOF	FS									
2013	Philadelphia	1/1	3	3	0	0.0	0.0	0	0		0	0	0	0	0	0	61	85%
2017	Philadelphia	2/2	11	9	2	2.0	1.0	0	0		0	0	5	0	0	0	110	85%
Totals		3/3	14	12	2	2.0	1.0	0	0		0	0	5	0	0	0		
						ADD	ITIONA	L ST	ATIST	ICS								

2017 - Registered 1.0 sack of Eli Manning on a 2-point conversion at NYG (12/17)

	MULTI-SACK GAMES (5)	
Date	Opponent	Sacks
10/11/15	vs. New Orleans Saints (W, 39-17)	3.0
9/25/16	vs. Pittsburgh Steelers (W, 34-3)	2.0
12/26/15	vs. Washington Redskins (L, 24-38)	2.0
12/11/16	vs. Washington Redskins (L, 22-27)	1.5
12/13/12	vs. Cincinnati Bengals (L, 13-34)	1.5

	CAREER	HIGHS
Total Tackles	13	12/7/14 vs. Sea.
Solo Tackles	11	12/7/14 vs. Sea.
Sacks	3.0	10/11/15 vs. NO
Hurries/Hits	8	12/6/15 at NE
PDs	2	10/12/17 at Car.
FFs	2	10/11/15 vs. NO
FRs	1	9x, last: 12/25/17 vs. Oak.



SMALL TOWN ROOTS

Cox grew up in the small town of Yazoo, MS, which has a population of less than 30,000 people. "It was a big adjustment for me," said Cox, whose graduating class was just 100 students.

HIGH SCHOOL STANDOUT

Cox attended Yazoo City HS (Yazoo, MS), where he recorded 104 tackles, 10 sacks, 1 INT and 1 FR as a senior. Cox notched 103 tackles, 11 sacks and 2 INTs (one of which he returned for a TD) during his junior season. He also played basketball and participated in track in the second leg of the 4 x 100 meter team.

BIRDSEED

Cox is the son of Melissa Cox, who works at a Nissan dealership. He has two sisters, Fantasia and Nakeia, and an older brother, Shaddrick, who passed away during the 2015 offseason. Cox owns two pitbulls named Debow and Nina.

THE MECHANIC

One of Cox's passions off the field is fixing up old cars. In fact, he believes he'd most likely work as a mechanic if he wasn't playing football. "I didn't have much of a choice. It runs in the family," said Cox, who now has his own drag racing team using a 1991 Ford Mustang drag radial, which is driven by Shawn Ayers. The team competes in professional events around the country.

BIGGEST INFLUENCES

Cox claims the biggest influence on his life and career is his late older brother, Shaddrick, who passed away during the 2015 offseason. Said Cox, "He was my father figure. I always looked up to him, especially for decision making. He always taught me about doing the right things and being successful in life. I try to emulate him every day. He taught me my love for cars."

Cox also credits his high school guidance counselor, Christie Cater, and his late high school position coach, Kyle Wallace, for his success. "Coach Wallace picked me up every day for summer workouts. He pushed me to my limits."



DT FLETCHER COX 91

"

Eagles Defensive Coordinator Jim Schwartz on the importance of Fletcher Cox

He's a difficult matchup one-on-one; he plays the run well and he plays the pass well. You know, there's a reason we gave him all that money, and it's not because he fits a certain scheme or anything else. He's just a really good player.

	2	201	7 GAN	1E-E	BY-G	AME	ST/	ATIS	STIC	S				
Date	Opp		GP/S	Tot	Solo	Sk	Q	PD	FF	FR	Snaps	Pct		
Sep 10	at Was	W	1/1	1	1	1.0	2	0	1	1	43	68%		
Sep 17	at KC	L	1/1	3	2	1.0	0	0	0	0	44	83%		
Sep 24	NYG	W	1/1	1	1	0.0	0	0	0	0	17	25%		
Oct 1	at LAC	W	INACTIVE (CALF)											
Oct 8	Ari	W				INA	CTIVE	(CA	LF)					
Oct 12	at Car	W	1/1	2	0	0.5	2	2	0	0	65	79%		
Oct 23	Was	W	1/1	1	1	1.0	1	0	0	0	51	80%		
Oct 29	SF	W	1/1	4	1	1.0	2	1	0	0	45	68%		
Nov 5	Den	W	1/1	2	2	0.0	2	0	0	0	39	61%		
Nov 19	at Dal	W	1/1	3	3	0.0	1	0	0	0	46	73%		
Nov 26	Chi	W	1/1	3	3	1.0	5	0	0	0	35	64%		
Dec 3	at Sea	L	1/1	4	2	0.0	1	0	0	0	51	82%		
Dec 10	at LAR	W	1/1	5	3	0.0	5	0	0	0	37	77%		
Dec 17	at NYG	W	1/1	2	1	0.0	1	0	0	0	70	80%		
Dec 25	Oak	W	1/1	4	3	0.0	2	0	0	1	62	90%		
Dec 31	Dal	L	1/1	0	0	0.0	0	0	0	0	3	4%		
Totals			14/14	35	23	5.5		3	1	2	608	59%		
				P	LAY	OFF:	5							
Jan 13	Atl	W	1/1	7	6	1.0	2	0	0	0	57	90%		
Jan 21	Min	W	1/1	4	3	0.0	3	0	0	0	53	79%		
Feb 4	at NE													
Totals	·		2/2	11	9	1.0		0	0	0	110	85%		

TOUCHDOWNS (2)											
Date	Date Opponent										
9/10/17	at Washington Redskins (W, 30-17)	20-yard FR									
9/7/14	vs. Jacksonville Jaguars (W, 34-17)	17-yard FR									

CAREER HIGHLIGHTS (Continued)

- Recovered a fumble forced by Vinny Curry in the third quarter to set up a game-tying 35-yard FG by Jake Elliott in the 19-10 victory vs. Oak. (12/25/17)
- Made an impact play late in the 3rd quarter at NYG (12/17/17) after the Giants scored a TD to cut Philadelphia's lead to 31-29. New York opted to attempt a two-point conversion to tie the game, but Cox sacked **Eli Manning** to preserve an Eagles' lead they would never relinquish
- Brought down 49ers QB C.J. Beathard for an 8-yard sack on third down in the second quarter to force a punt. The Eagles offense scored a TD on the ensuing drive to take a 9-0 lead

- Sacked Redskins QB Kirk Cousins for a 6-yard loss in the 4th quarter to put Washington in second-and-16. Two plays later, Eagles S Corey Graham intercepted Cousins
- After missing two games with a calf injury, returned to action in Week 6 at Car. (10/12/17) and provided a boost to the Eagles defense. With Carolina leading 10-3 in the second quarter, bulled Panthers G **Trai Turner** into QB **Cam Newton** and hit the quarterback's throwing arm to force an errant pass that was intercepted by Eagles CB **Rasul Douglas** inside the Carolina 20-yard line. The turnover led to an Eagles TD that tied the game at 10-10. Philadelphia never trailed again following the score. Also recorded a half sack of Newton at the end of the first half to put Carolina in a second-and-17 and push them out of field goal range
- Sacked Chiefs QB Alex Smith on third-and-5 late in the first half at KC (9/17/17)
- Started off the 2017 season with a big performance in the team's win at Was. (9/10/17). Recorded a strip-sack of Redskins QB Kirk Cousins in the first quarter that was recovered by LB Jordan Hicks. Sealed the victory for Philadelphia when he grabbed a fourth quarter fumble and returned it 20 yards for his second career TD. His score extended the Eagles' lead to 28-17 with less than two minutes remaining in regulation. Became the first Eagle to post a sack, FF and TD in a game since Chris Clemons (12/28/2008 vs. Dal)

2016 - PHILADELPHIA EAGLES (16/16)

- Voted to the **Pro Bowl** for the second time in his career after tying for the 5th-most sacks (6.5) by an NFL defensive tackle, trailing only **Geno Atkins** (9.0), **Aaron Donald** (8.0), **Gerald McCoy** (7.0) and **Leonard Williams** (7.0)
- Posted 1.5 sacks of Redskins Cousins vs. Was. (12/11/16), marking his fifth-career multi-sack game





DE VINNY CURRY 75

6-3 | 279 📾 6th Year BORN: June 30, 1988 (Age 29)

Neptune, New Jersey

Neptune High School



Marshall D2b-12 (59th overall) by Philadelphia

THREE STEP DROP

First jobs: Stocking milk in a grocery store at 16 and washing dishes at a nursing home at 17

Hobbies: Fashion, bowling, watching movies

Collects: Jordans (over 600 pairs)

Biggest pet peeve: Clutter

Person he'd like to have dinner with: His mother

If he could play another sport, what position/team: Point guard, New York Knicks

Favorite Halloween costume: The Ultimate Warrior

Favorite meal: Crab

Favorite movie: Friday

Favorite TV show: Martin

Three favorite throwback jerseys: Jerome Brown, Philadelphia Eagles; Allen Iverson, Philadelphia 76ers; Michael Jordan, Chicago Bulls

Favorite quote: "To be the man, you gotta beat the man!" - Ric Flair A lifelong fan of the Philadelphia Eagles, Vinny Curry has emerged as a pass-rushing threat in the Eagles defensive line rotation, signing a five-year contract in 2016 that will keep him in Philadelphia through 2020. Selected in the second round in 2012, Curry was named the 2011 Conference USA Defensive Player

of the Year as a senior after posting 11 sacks, seven forced fumbles and 22 tackles for a loss.

CAREER HIGHLIGHTS

2017 · PHILADELPHIA EAGLES (16/16)

- Registered career highs with 41 QBPs (1st on team) and 13 TFLs (2nd on team)
- Stripped the ball loose from Raiders RB Marshawn Lynch, which was recovered by Rodney McLeod, in the third quarter of a 19-10 home win vs. Oak. (12/25)
- Recorded his second consecutive game with a sack, taking down Broncos QB Brock Osweiler for an 8-yard loss vs. Den. (11/5)
- Registered a sack of 49ers QB CJ Beathard, a season-high 5 tackles and 2 QB pressures in a 33-10 win vs. SF (10/29)
- Brought down Cardinals QB
 Carson Palmer for an 8-yard loss and totaled 4 tackles in a win vs. Ari. (10/8)

2016 - PHILADELPHIA EAGLES (16/0)

 Produced the fourth-most tackles for loss (six) on the Eagles defense, including 2.5 sacks

2015 - PHILADELPHIA EAGLES (16/0)

- Ranked second on the team with a career-high 21 hurries in 2015
- Notched his second-career multisack game when he registered two takedowns of Lions QB Matthew Stafford at Det. (11/26/15)

2014 - PHILADELPHIA EAGLES (16/0)

- Finished second on the team with a career-high nine sacks and tied for first with four forced fumbles. Joined Justin Houston (22.0-4), J.J. Watt (20.5-4), Ryan Kerrigan (13.5-5), Paul Kruger (11.0-4) and Robert Quinn (10.5-5) as the only NFL players to record at least nine sacks and four forced fumbles
- Tallied his second consecutive game with a sack-fumble when he forced Packers QB Aaron Rodgers to the ground for a 6-yard loss in the second quarter at GB (11/16/14)

DE VINNY CURRY 75

			1		ر ا	UKKI	'S CAR	EEK	JIAN	3110	3						r	
				٦	TACKLES	5		PASS DEFENSE						FUMBLES			DEF SNAPS	
Year	Team	GP/S	Total	Solo	Asst	TFL	Sacks	Int	Yds	Lg	TD	PD	QBP/H	FF	FR	Yds	No	Pct
2012	Philadelphia	6/0	9	7	2	1.0	0.0	0	0		0	0	0	0	0	0	88	8%
2013	Philadelphia	14/0	21	17	4	1.0	4.0	0	0		0	5	9	0	0	0	317	26%
2014	Philadelphia	16/0	16	12	4	2.0	9.0	0	0		0	0	4	4	1	0	371	32%
2015	Philadelphia	16/0	26	16	10	4.5	3.5	0	0		0	0	21	0	0	0	427	35%
2016	Philadelphia	16/0	27	19	8	6.0	2.5	0	0		0	0	10	0	0	0	435	43%
2017	Philadelphia	16/16	48	32	16	13.0	3.0	0	0		0	1	41	1	0	0	578	56%
Totals		84/16	147	103	44	27.5	22.0	0	0		0	6	85	5	1	0		
							PLA	YOFI	FS									
2013	Philadelphia	1/0	3	1	2	0.0	0.0	0	0		0	0	0	0	0	0	14	19%
2017	Philadelphia	2/2	5	3	2	0.0	0.0	0	0		0	0	7	0	0	0	83	64%
Totals 3/2		8	4	4	0.0	0.0	0	0		0	0	7	0	0	0			





THE NATURE BOY

When Curry isn't on the field chasing the quarterback or stuffing the run, he can be found watching his favorite pastime - professional wrestling. In fact, two items on his bucket list include becoming a WWE wrestler and competing at WrestleMania.

Curry has only been left starstruck once in his life. At WrestleMania 32, Curry had the rare opportunity to meet his childhood wrestling idol, Ric Flair. In college, Curry even dressed up as his favorite all-time wrestler, Ric Flair, during a press conference.

MOST MEMORABLE GAME

Grieving the loss of a loved one is a distressing time for anyone and following up a tragic loss with an appearance in an emotionallycharged football game can be overwhelming. As challenging as it was, Curry did just that.

On October 14, 2011, Curry attended his mother's funeral. On October 15, the very next day, he joined his Marshall teammates and defeated conference rival Rice at home, 24-20. Curry had arguably the greatest game of his career as he posted nine tackles, 3.5 sacks and a forced fumble. His performance earned him the FWAA/Bronko Nagurski National Defensive Player of the Week award.

COMMUNITY CHAMPION

During the 2017 season, Curry was named the Week 11 NFLPA Community MVP for donating 200 Thanksgiving meals to families in need through his 2nd annual Thanksgiving Rush program.

HIGH SCHOOL STANDOUT

Curry was a standout performer at Neptune (NJ) High School, where he garnered first-team All-State, All-Shore, All-County and All-Conference honors. Curry was also named team MVP and team captain at Neptune.

BIRDSEED

@mrgetflee

Curry is the son of Vincent Curry and Linda Jackson. His mother passed away during his senior year in college after a battle with liver cancer. His Aunt Ginja has been his guardian ever since. "She has been so supportive of me through all the tough times, and has always been there for me."

Curry has five siblings - Shawnda Johnson, Thomas Jackson, Amanda Johnson, Jillisa Curry and Renea Unverzaght.

WE ARE MARSHALL

Curry wears No. 75 in remembrance of the 75 lives that were lost in the 1970 Marshall plane crash. "I want to show appreciation for what Marshall meant to me and the great tradition I was part of."

ALWAYS AN EAGLE

Curry grew up a huge Eagles fan. "It all started with Ricky Watters. I originally wanted to play running back and he was my favorite player. After that, I just loved rooting for them, I have pictures and jerseys all over my house. It was such a special moment for me to get drafted by the team I've rooted for all my life."



DE VINNY CURRY 75

	2	201	7 GAN	1E-E	3Y-G	AME	ST/	ATIS	STIC	:S		
Date	Орр		GP/S	Tot	Solo	Sk	Q	PD	FF	FR	Snaps	Pct
Sep 10	at Was	W	1/1	1	0	0.0	2	0	0	0	37	59%
Sep 17	at KC	L	1/1	4	4	0.0	2	0	0	0	33	62%
Sep 24	NYG	W	1/1	3	1	0.0	0	0	0	0	46	67%
Oct 1	at LAC	W	1/1	1	0	0.0	0	0	0	0	30	53%
Oct 8	Ari	W	1/1	4	4	1.0	0	0	0	0	34	57%
Oct 12	at Car	W	1/1	4	3	0.0	0	0	0	0	40	49%
Oct 23	Was	W	1/1	2	1	0.0	1	0	0	0	27	42%
Oct 29	SF	W	1/1	5	5	1.0	2	0	0	0	32	48%
Nov 5	Den	W	1/1	3	2	1.0	0	0	0	0	34	53%
Nov 19	at Dal	W	1/1	4	1	0.0	0	0	0	0	34	54%
Nov 26	Chi	W	1/1	3	2	0.0	1	0	0	0	26	47%
Dec 3	at Sea	L	1/1	1	1	0.0	5	0	0	0	35	56%
Dec 10	at LAR	W	1/1	1	0	0.0	2	0	0	0	30	62%
Dec 17	at NYG	W	1/1	4	2	0.0	4	0	0	0	46	52%
Dec 25	Oak	W	1/1	4	3	0.0	4	1	1	0	51	74%
Dec 31	Dal	L	1/1	4	3	0.0	4	0	0	0	43	63%
Totals			16/16	48	32	3.0		1	1	0	578	56%
				P	PLAY	OFF	S					
Jan 13	Atl	W	1/1	3	2	0.0	4	0	0	0	47	75%
Jan 21	Min	W	1/1	2	1	0.0	3	0	0	0	36	54%
Feb 4	at NE											
Totals			2/2	5	3	0.0		0	0	0	83	64%

CAREER HIGHLIGHTS (Continued)

- Recorded a strip-sack of Panthers QB Cam Newton vs. Car. (11/10/14), setting a career high with five sacks on the season. Also recovered a fumble to set up a LeSean McCoy 1-yard TD run
- Notched his first-career multi-sack game and his fourth sack in three contests when he brought down Giants QB Eli Manning twice vs. NYG (10/12/14)
- Registered the first sack-fumble of his career when he chased down Rams QB Austin Davis and stripped the ball loose in the second quarter vs. StL (10/5/14)

2013 · PHILADELPHIA EAGLES (14/0)

- Ranked tied for third on the team with four sacks and third with nine QB pressures despite playing in just 26 percent of the team's defensive snaps
- Recorded his first-career sack, bringing down QB Alex Smith for a 6-yard loss in the third quarter vs. KC (9/19/13)



	2	201	6 GAN	1E-E	3Y-G	AME	ST/	ATIS	STIC	S		
Date	Opp		GP/S	Tot	Solo	Sk	Hur	PD	FF	FR	Snaps	Pct
Sep 11	Cle	W	1/0	0	0	0.0	1	0	0	0	24	46%
Sep 19	Sep 19 at Chi W		1/0	2	2	0.0	0	0	0	0	24	46%
Sep 25	Pit	W	1/0	0	0	0.0	2	0	0	0	26	43%
Oct 9	at Det	L	1/0	4	2	1.0	2	0	0	0	16	26%
Oct 16	at Was	L	1/0	2	1	0.0	1	0	0	0	31	42%
Oct 23	Min	W	1/0	0	0	0.0	1	0	0	0	41	54%
Oct 30	at Dal	L	1/0	0	0	0.0	0	0	0	0	32	41%
Nov 6	at NYG	L	1/0	3	2	0.0	0	0	0	0	30	47%
Nov 13	Atl	W	1/0	1	1	0.0	0	0	0	0	26	52%
Nov 20	at Sea	L	1/0	2	1	0.5	1	0	0	0	26	39%
Nov 28	GB	L	1/0	6	4	0.0	1	0	0	0	31	44%
Dec 4	at Cin	L	1/0	1	0	0.0	0	0	0	0	26	41%
Dec 11	Was	L	1/0	1	1	0.0	0	0	0	0	15	31%
Dec 18	at Bal	L	1/0	2	2	0.0	0	0	0	0	28	48%
Dec 22	NYG	W	1/0	1	1	0.0	1	0	0	0	34	38%
Jan 1	Dal	W	1/0	2	2	1.0	0	0	0	0	25	45%
Totals			16/0	27	19	2.5	10	0	0	0	435	43%

COLLEGE HIGHLIGHTS

- Finished his career with 26 sacks, 49 tackles for a loss and 10 forced fumbles
- Was named Conference USA Defensive Player of the Year in 2011 after posting 11 sacks, 22 tackles for a loss and seven forced fumbles as a senior
- Earned first-team All-Conference USA honors as a junior in 2010, leading all defensive linemen in the nation in tackles with 94 total stops and ranking fifth in the nation with 12 sacks
- Started all 13 games as a sophomore in 2009 and recorded 59 tackles, 8.5 tackles for a loss and 3.5 sacks. Named honorable mention all-conference by the league's coaches
- Made seven appearances during his freshman season in 2008, tallying nine tackles and one forced fumble

TRANSACTIONS

2012 Drafted by PHI in 2nd round (59th overall) Signed 4-year contract

2/3/16 Signed by PHI to 5-year contract through 2020

	CAREER	HIGHS
Total Tackles	6	2x, last: 11/28/16 vs. GB
Solo Tackles	6	11/26/15 at Det.
Sacks	2.0	2x, last: 11/26/15 at Det.
Hurries	5	12/3/17 at Sea.
PDs	2	12/1/13 vs. Ari.
FFs	1	5x, last: 12/25/17 vs. 0ak.
FRs	1	11/10/14 vs. Car.

	MULTI-SACK GAMES (2)	
Date	Opponent	Sacks
11/26/15	at Detroit Lions (L, 14-45)	2.0
10/12/14	at New York Giants (W, 27-0)	2.0

CB RONALD DARBY 41

5-11 | 193 📾 3rd Year BORN: Jan. 2, 1994 (Age 24)

Oxon Hill. Marvland

Potomac High School



Florida State D2-15 (50th overall) by Buffalo Acquired: T-Buf-17

2017 EAGLES LEADERS

INTERCEPTIONS

Patrick Robinson	4
Ronald Darby	3
2 Others	3

ALL-WORLD TRACK STAR

Darby has not only excelled on the gridiron during his athletic career, as he was also a track star while in high school. Darby was a member of the USA medley relay team that brough home a gold medal from the 2011 World Youth Championships in France.

BIRDSEED

Darby is the son of Jarina and Ronald Sr. Darby. Darby majored in social science at Florida State.

🧿 @realronalddarby



Originally selected by Buffalo in the 2nd round (50th overall) of the 2015 NFL Draft, Ronald Darby was acquired by the Eagles from the Bills in exchange for WR Jordan Matthews and a 2018 3rd-round pick on Aug. 11, 2017. In 2015, Darby was named NFL Defensive Rookie of the Year by Pro Football Focus after registering a careerhigh 21 PDs and 2 INTs.

24

1991





RONALI DARBY 2015



CAREER HIGHLIGHTS

2017 · PHILADELPHIA EALGES (8/7, Playoffs: 2/2)

- Led the Eagles defense with a career-high-tying 4 passes defensed in the NFC Championship Game vs. Min. (1/21/18)
- In his first career playoff game, led the Eagles defense with 10 tackles, including 1 TFL, and recorded 1 pass defensed
- Despite missing 8 games due to injury, ranked second on the defense with a single-season career-high 3 INTs
- For the second week in a row, snagged a game-changing INT when he picked off Raiders QB **Derek Carr** with less than 1 minute remaining in regulation vs. Oak. (12/25/17). Six plays later, Eagles K **Jake Elliott** hit a game-winning field goal to break a 10-10 tie
- Down 7-20 midway through the 2nd quarter at NYG (12/17/17), sparked the Eagles with an INT of Giants QB Eli Manning that he returned to the Giants' 20. The pick led to an Eagles' TD and a 14-point run that helped Philadelphia recapture a 21-20 lead
- Led the defense in tackles (6) for the second-straight week vs. Chi. (11/26/17)
- After missing 8 games due to injury, returned to action in Week 11 at Dal. (11/19/17) and recorded an INT of Cowboys QB Dak Prescott in the 2nd quarter. Also led the defense with 8 tackles

CB RONALD DARBY 41

					D	ARBY'	S CARI	EER S	STATI	STICS	5	•				•		
TACKLES								PASS DEFENSE						F	UMBL	DEF SNAPS		
Year	Team	GP/S	Total	Solo	Asst	TFL	Sacks	Int	Yds	Lg	TD	PD	Hur	FF	FR	Yds	No	Pct
2015	Buffalo	15/15	68	61	7	3	0.0	2	48	27	0	21	0	0	0	0	914	84%
2016	Buffalo	14/14	69	60	9	1	0.0	0	0		0	12	1	0	0	0	821	77%
2017	Philadelphia	8/7	39	35	4	1	0.0	3	42	37	0	11	0	0	0	0	382	37%
Totals	-	37/36	176	156	20	5	0.0	5	90	37	0	44	1	0	0	0		
	PLAYOFFS																	
2017	Philadelphia	2/2	19	14	5	1	0.0	0	0		0	5	0	0	0	0	127	98%
Totals 2/2			19	14	5	1	0.0	0	0		0	5	0	0	0	0		

	CAREER	HIGHS
Total Tackles	10	2x, last: 12/11/16 vs. Pit.
	10	Playoffs: 1/13/18 vs. Atl.
Solo Tackles	10	11/8/15 vs. Mia.
INTs	1	5x, last: 12/25/17 vs. Oak.
PDs	4	9/27/15 at Mia.
	4	Playoffs: 1/21/18 vs. Min.

CAREEER HIGHLIGHTS (Continued)

2016 · BUFFALO BILLS (14/14)

- Recorded a career-high 69 tackles (60 solo) and added 12 passes defensed
- After batting down a pass at Sea. (11/7/16), became the fastest Bills player to reach 30 career PDs
- Registered a career-high-tying 10 tackles (7 solo) vs. Pit. (12/11/16)

2015 - BUFFALO BILLS (15/15)

- Named the NFL's Defensive Rookie of the Year by Pro Football Focus and voted to the PFWA All-Rookie Team after recording a career-high 21 PDs and 2 INTs
- His rookie-franchise-record 21 PDs ranked 2nd in Bills single-season history, trailing only Nate Odomes (24) in 1991
- Led the team with a career-high 10 tackles (all solo), including 1.0 TFL, vs. Mia. (11/8/15)
- Made his NFL debut vs. Ind. (9/13/15) and recorded 6 tackles (5 solo), 2 PDs and 1 INT. Became the first Bill to record an INT in his first-career game since **Donte Whitner** in 2006

COLLEGE HIGHLIGHTS

- Was a three-year standout cornerback at Florida State who started from 2013-14 after capturing the ACC Defensive Rookie of the Year honors in 2012
- Allowed just 9 completions and 0 TDs on 27 targets during 2013 national championship season
- Finished his career with 79 tackles and 16 pass breakups over 42 career games (23 starts). Targeted once every 10.1 snaps, the fewest of any cornerback in the draft
- Started all 14 games at cornerback in 2014. Registered a career-high 43 tackles to go along with 4 PDs and 1 FF

	2	201	7 GAN	1E-E	3Y-G	AME	E ST/	ATIS	5 T I(:S			
Date	Орр		GP/S	Tot	Solo	Sk	Int	PD	FF	FR	Snaps	Pct	
Sep 10	at Was	W	1/1	1	1	0.0	0	0	0	0	18	29%	
Sep 17	at KC	L				INAC	TIVE	(AN	(LE)				
Sep 24	NYG	W				INAC	TIVE	(ANł	(LE)				
Oct 1	at LAC	W				INAC	TIVE	(ANł	(LE)				
Oct 8	Ari	W				INAC	TIVE	(ANł	(LE)				
Oct 12	at Car	W				INAC	TIVE	(ANł	(LE)				
Oct 23	Was	W				INAC	TIVE	(ANł	(LE)				
Oct 29	SF	W				INAC	TIVE	(ANł	(LE)				
Nov 5	Den	W				INAC	TIVE	(ANł	(LE)				
Nov 19	at Dal	W	1/1	8	8	0.0	1	2	0	0	63	100%	
Nov 26	Chi	W	1/1	6	5	0.0	0	2	0	0	44	80%	
Dec 3	at Sea	L	1/1	3	2	0.0	0	3	0	0	56	90%	
Dec 10	at LAR	W	1/1	6	6	0.0	0	0	0	0	48	100%	
Dec 17	at NYG	W	1/1	7	7	0.0	1	2	0	0	84	96%	
Dec 25	Oak	W	1/1	8	6	0.0	1	1	0	0	63	91%	
Dec 31	Dal	L	1/0	0	0	0.0	0	1	0	0	6	9%	
Totals			8/7	39	35	0.0	3	11	0	0	382	37%	
				P	LAY	0FF:	S						
Jan 13	Atl	W	1/1	10	8	0.0	0	1	0	0	61	97%	
Jan 21	Min	W	1/1	9	6	0.0	0	4	0	0	66	98%	
Feb 4	at NE												
Totals			2/2	19	14	0.0	0	5	0	0	127	98%	

- In 2013, made nine starts and played in all 14 games as a key member of the nation's No. 1 pass defense (156.6 ypg)
- Appeared in all 14 games in 2012 and tied for the team lead with 8 PDs. Saw more action than any other freshman defensive player that season

TRANSACTIONS

2015	Drafted by BUF in 2nd round (50th overall)										
8/11/17	Signed 4-year contract Acquired by PHI from BUF in exchange for WR										
	Jordan Matthews and 3rd-round pick in 2018										

CB RASUL DOUGLAS 32

35

6-2 | 209 ® Rookie BORN: Aug. 29, 1995 (Age 22)

East Orange, New Jersey ☆ East Orange High School



BIRDSEED

- Is one of seven siblings raised by his grandmother in East Orange, NJ
- Credits his little league baseball coach, Mike Davis, for helping turn his life around. Davis was also the P.A. announcer for East Orange HS and a mentor for at-risk youth. "He was the one who took me out of the streets. He made sure we did what we had to do."
- Nassau Community College had no dorms, so Douglas lived in an apartment eight miles from campus and took the bus to and from school and practice each day. On his own financially, Douglas slept on the floor and battled hunger
- Would wait until the end of the day to eat and often ordered off the dollar menu at McDonald's, eating half of the meal and saving the rest for later. "Every time I eat, I always think I'm making up a meal that I missed in junior college ... It definitely fuels me all the time, just thinking about what I went through, practicing on an empty stomach, going to school on an empty stomach. You can't even focus. So that definitely makes me want to play all-out all the time."

Rasul Douglas (pronounced RAH-sool) was drafted by the Eagles in the 3rd round (99th overall) of the 2017 NFL Draft following a two-year collegiate career at West Virginia. Douglas, who tied for the NCAA lead with 8 INTs as a senior in 2016, registered 78 tackles (55 solo), 9 INTs and 2 FFs in 24 games with the Mountaineers.

2017 EAGLES LEADERS INTERCEPTIONS

Patrick Robinson	4
Ronald Darby	3
Rodney McLeod	3
Jalen Mills	3
Rasul Douglas & 2 Others	2

PASSES DEFENSED

Jalen Mills	22
Patrick Robinson	22
Rasul Douglas	14

CAREER HIGHLIGHTS

2017 · PHILADELPHIA EAGLES (14/5, Playoffs: 2/0)

- Compiled a career-high 7 tackles vs. Dal (12/31/17)
- Tied a career high with 3 PDs vs. Chi. (11/26/17)
- Notched the 2nd INT of his career in the team's Week 6 win at Car. (10/12/17). With the Eagles trailing 10-3 in the 2nd quarter, picked off Panthers QB Cam Newton at the Carolina 19 and returned it to the 12. The interception set up a Carson Wentz touchdown pass that tied the game at 10-10. Also notched 5 tackles (4 solo) and a career-high 3 PDs
- Made his first career start in Week 3 vs. NYG (9/24/17) and notched the first INT of his pro career when he picked off Giants QB **Eli Manning** in the 2nd quarter. On the pick, ran stride-forstride down the sideline with Giants WR **Brandon Marshall** and leapt at the 4 yard line to snag the ball. Finished the game with 6 tackles and a pass defensed. Became the first Eagle to record an INT within his first two career games since Nate Allen in 2010

CB RASUL DOUGLAS 32



	DOUGLAS' CAREER STATISTICS																
		TACKLES PASS DEFENSE FUMBLES DEF SNAPS S														ST	
Year	Team	GP/S	Total	Solo	Asst	TFL	Sacks	Int	Yds	Lg	TD	PD	FF	FR	No	Pct	No
2017	Philadelphia	14/5	39	32	7	0	0.0	2	7	7	0	14	0	0	420	41%	2
Totals		14/5	39	32	7	0	0.0	2	7	7	0	14	0	0			2
						PL	AYOFF	S									
2017	Philadelphia	2/0	0	0	0	0	0.0	0	0		0	0	0	0	0	0%	0
Totals 2/0 0 0 0 0.0									0		0	0	0	0			0

	2	201	7 GAN	1E-E	BY-G	AME	ST/	ATIS	STIC	CS		
Date	Opp		GP/S	Tot	Solo	Sk	Int	PD	FF	FR	Snaps	Pct
Sep 10	at Was	W	INACTIVE									
Sep 17	at KC	L	1/0	6	5	0.0	0	1	0	0	39	74%
Sep 24	NYG	W	1/1	6	5	0.0	1	1	0	0	69	100%
Oct 1	at LAC	W	1/1	3	2	0.0	0	1	0	0	57	100%
Oct 8	Ari	W	1/1	3	3	0.0	0	1	0	0	20	33%
Oct 12	at Car	W	1/1	5	4	0.0	1	3	0	0	56	68%
Oct 23	Was	W	1/0	1	1	0.0	0	0	0	0	28	44%
Oct 29	SF	W	1/0	2	1	0.0	0	2	0	0	30	46%
Nov 5	Den	W	1/0	4	3	0.0	0	2	0	0	37	58%
Nov 19	at Dal	W	1/0	0	0	0.0	0	0	0	0	0	0%
Nov 26	Chi	W	1/0	2	2	0.0	0	3	0	0	11	20%
Dec 3	at Sea	L	1/0	0	0	0.0	0	0	0	0	1	2%
Dec 10	at LAR	W	1/0	0	0	0.0	0	0	0	0	0	0%
Dec 17	at NYG	W				I	NAC	IVE				
Dec 25	Oak	W	1/0	0	0	0.0	0	0	0	0	4	6%
Dec 31	Dal	L	1/1	7	6	0.0	0	0	0	0	68	100%
Totals			14/5	39	32	0.0	2	14	0	0	420	41%
				P	LAY	OFF:	5					
Jan 13	Atl	W	1/0	0	0	0.0	0	0	0	0	0	0%
Jan 21	Min	W	1/0	0	0	0.0	0	0	0	0	0	0%
Feb 4	at NE											
Totals			2/0	0	0	0.0	0	0	0	0	0	0%

	CAREER	HIGHS
Total Tackles	7	12/31/17 vs. Dal.
Solo Tackles	6	12/31/17 vs. Dal.
INTs	1	2x - last: 10/12/17 at Car.
PDs	3	2x - last: 11/26/17 vs. Chi.

COLLEGE HIGHLIGHTS

- Played in his first pro game at KC (9/17/17) and was pressed into duty on defense after starting CB Jaylen Watkins suffered a hamstring injury early in the game. Finished the with a team-high 6 tackles and 1 PD
- Collected first-team All-Big 12 honors as a senior in 2016, when he tied for the NCAA lead with 8 INTs (also Florida State's **Tarvarus McFadden**). Returned an interception 54 yards for a TD in a win vs. Brigham Young (9/24/16)
- Played in 11 games as a junior in 2015, adding depth at cornerback and seeing action on special teams. Recorded his first-career INT with the Mountaineers in a win at Kansas (11/21/15)
- Prior to transferring to West Virginia, played at Nassau Community College (Garden City, NY). Named NJCAA All-American First Team and was selected as a PrepStar JUCO All-American after leading his team to a 10-0 record, No. 6 national ranking and a victory in the Valley of Sun Bowl in 2014

TRANSACTIONS

2017 Dr

Drafted by PHI in 3rd round (99th overall) Signed 4-year contract



LB DANNELL ELLERBE 57

6-1 | 245 @ 9th Year BORN: Nov. 29, 1985 (Age 32)

Rockingham, North Carolina





Georgia UDFA (2009) by Baltimore Acquired: FA 2017

BIRDSEED

- Earned Associated Press All-State honors as a senior at Richmond Senior High School in Rockingham, NC. Posted 165 tackles and 9.0 sacks
- Also lettered in track and field
- Participated in the NFL Finance Camp at the University of Miami (FL) School of Business Administration in March 2015.
- Graduated from Georgia with a degree in housing

Dannell Ellerbe entered the NFL as an undrafted free agent with Baltimore in 2009 and went on to win a Super Bowl in his final season with the Ravens (2012). Now in his ninth season, Ellerbe signed with the Eagles on Nov. 13, 2017. He has appeared in 91 games (52 starts), including playoffs, and has totaled 463 tackles, 10.5 sacks, 4 INTs, 2 FFs and 4 FRs. The former Georgia Bulldog totaled 148 tackles and 8.5 sacks in his four-year college career.

SACK LEADERS New orleans saints 2016

	Cameron Jordan	7.5
	Nick Fairley	6.5
-h	Dannell Ellerbe	4.0
1	Sheldon Rankins	4.0

CAREER HIGHLIGHTS

- Won Super Bowl XLVII with the Baltimore Ravens in 2012. Started all 4 postseason contests and tied current Eagles teammate **Corey Graham** for second on the team with 32 postseason tackles
- Was the only undrafted free agent to make the Ravens' opening day roster in 2009

2017 · PHILADELPHIA EAGLES (3/2, Playoffs: 1/1)

- Started the final two games of the season at MLB after signing with the team in the middle of November
- Saw his first extended defensive action of the season when he started at MLB vs. Oak. (12/25/17). Tallied 5 tackles, including a TFL

2016 - NEW ORLEANS SAINTS (9/8)

- Despite missing 7 contests due to a quad injury, including the first 6 games of the season, finished third on the team with 4.0 sacks
- Recorded one sack in four-straight games spanning Nov. 13 through Dec. 4. During that 4-game stretch, notched 26 total tackles

2013 - MIAMI DOLPHINS (15/15)

- Set career highs in tackles (101), INTs (2), PDs (5) and FRs (2) during his first season in Miami. His 101 tackles ranked third on the Dolphins defense
- Logged a career-high 4 passes defensed and an INT vs. Cin. (10/31/13)

LB DANNELL ELLERBE 57

						ELLEF	RBE'S (CARE	ER ST	ATIS	TICS	;							
				1	ACKLES	5			P/	SS DE	FENS	E		F	UMBL	ES	DEF S	NAPS	ST
Year	Team	GP/S	Total	Solo	Asst	TFL	Sacks	Int	Yds	Lg	TD	PD	Hur	FF	FR	Yds	No	Pct	No
2009	Baltimore	13/3	55	37	18	3	0.0	1	28	28	0	4	NA	0	1	0	NA	NA	8
2010	Baltimore	11/1	29	22	7	1	1.0	0	0		0	1	NA	0	0	0	NA	NA	6
2011	Baltimore	9/3	17	13	4	1	0.0	0	0		0	0	NA	0	0	0	NA	NA	1
2012	Baltimore	13/7	89	66	23	8	4.5	0	0		0	2	NA	0	0	0	651	57%	3
2013	Miami	15/15	101	70	31	3	1.0	2	25	16	0	5	NA	0	2	0	1010	88%	0
2014	Miami	1/1	2	2	0	0	0.0	0	0		0	0	NA	0	0	0	18	2%	0
2015	New Orleans	6/4	45	39	6	0	0.0	0	0		0	1	NA	1	1	0	250	24%	0
2016	New Orleans	9/8	53	38	15	5	4.0	0	0		0	2	NA	0	0	0	444	42%	0
2017	Philadelphia	3/2	8	7	1	2	0.0	0	0		0	0	0	0	0	0	76	7%	0
Totals	_	80/44	399	294	105	23	10.5	3	53	28	0	15	NA	1	4	0			18
							Ρ	LAYC	FFS										
2009	Baltimore	2/2	16	15	1	1	0.0	0	0		0	0	NA	0	0	0	NA	NA	0
2010	Baltimore	2/0	7	5	2	1	0.0	0	0		0	0	NA	1	0	0	NA	NA	2
2011	Baltimore	2/1	6	3	3	0	0.0	0	0		0	0	NA	0	0	0	NA	NA	0
2012	Baltimore	4/4	32	25	7	2	0.0	1	2	2	0	2	NA	0	0	0	309	94%	0
2017	Philadelphia	1/1	3	3	0	0	0.0	0	0		0	0	0	0	0	0	23	18%	0
Totals		11/8	64	51	13	4	0.0	1	2	2	0	2	NA	1	0	0			2
					ļ	DDIT	IONAL	CAR	EER S	TAT	STIC	5							

Special Teams Forced Fumbles: 1 in 2012 (vs. Cle. 9/27/12)

	CARE	ER HIGHS
Total Tackles	14	2x, last: 10/15/15 vs. Atl.
Solo Tackles	12	10/15/15 vs. Atl.
Sacks	1.5	9/23/12 vs. NE
INTs	1	4x, last: 1/20/13 at NE (AFC Champ.)
PDs	4	10/31/13 vs. Cin.
FFs	1	2x, last: 10/15/15 vs. Atl.
FRs	1	4x, last: 10/15/15 vs. Atl.

CAREER HIGHLIGHTS (Continued)

2012 · BALTIMORE RAVENS (13/7, Playoffs 4/4)

- Had a breakout year for the Super Bowl champion Baltimore Ravens. Played in 13 games (7 starts) during the regular season and compiled 89 tackles, a career-high 4.5 sacks and two PDs. Started all 4 games in the playoffs and tied for second on the team with 32 tackles
- Led the Ravens defense with 9 tackles in the Super Bowl victory vs. SF (2/3/13)
- Intercepted Patriots QB Tom Brady in the AFC Championship Game (1/20/13) with less than 7 minutes remaining to help preserve Baltimore's lead

2010 · BALTIMORE RAVENS (11/1, Playoffs 2/0)

 Tallied 6 tackles and notched the first forced fumble of his career in the AFC Divisional Playoff game at Pit. (1/15/11)

	4	201	2017 GAME-BY-GAME STATISTICS														
Date	Орр		GP/S	Tot	Solo	Sk	Int	PD	FF	FR	Snaps	Pct					
			SIG	NED	BY E	AGLES	5 (11/	13)									
11/19	at Dal	W				I	NACI	IVE									
11/26	Chi	W		INACTIVE													
12/3	at Sea	L	1/0	0	0	0.0	0	0	0	0	1	2%					
12/10 at LAR W DID NOT PLAY																	
12/17	at NYG	W		INACTIVE													
12/25	Oak	W	1/1	5	4	0.0	0	0	0	0	27	39%					
12/31	Dal	L	1/1	3	3	0.0	0	0	0	0	48	71%					
Totals	,		3/2	8	7	0.0	0	0	0	0	76	7 %					
				P	LAY	OFF:	5										
Jan 13	Atl	W	1/1	3	3	0.0	0	0	0	0	23	37%					
Jan 21	Min	W		INACTIVE (HAMSTRING)													
Feb 4	at NE																
Totals			1/1	3	3	0.0	0	0	0	0	23	37%					

2017 GAME-BY-GAME STATISTIC

2009 · BALTIMORE RAVENS (13/3, Playoffs 2/2)

- Was the only undrafted free agent to make the Ravens' opening-day 53-man roster. Totaled 55 tackles, 4 PDs, a FR and 1 INT during his rookie season
- Notched the first INT of his career in the regular-season finale at Oak. (1/3/10) when he picked of Raiders QB JaMarcus Russell. Also recovered a Russell fumble to mark the first fumble recovery of his career

K JAKE ELLIOTT 4



5-9 | 167 Rookie BORN: Jan. 21, 1995 (Age 22)

La Grange, Illinois Lyons Township High School



Memphis D5a-17 (153rd overall) by Cincinnati Acquired: PS-Cin-17

THREE STEP DROP

Hobbies: Golf

First job: Tennis instructor

Bucket list: Going to Australia. "My best friend from college is from there, so I am going to try to visit him. I always wanted to go there."

If he could play another sport, what position/team: Shortstop, Chicago Cubs

Player he models his game after: Fellow Memphis alum Stephen Gostkowski

Favorite meal: Deep dish pizza

Favorite quote: "Success isn't owned. It's rented and rent is due every day."

Originally selected by the Bengals in the 5th round (153rd overall) of the 2017 NFL Draft, Jake Elliott was signed by the Eagles from Cincinnati's practice squad following a Week 1 injury to Caleb Sturgis. In Week 3 vs. N.Y. Giants, Elliott connected on a franchise-record 61-yard FG to win the game, marking the longest FG ever by a rookie and tying for the 3rd-longest walk-off FG in NFL history. Elliott enjoyed a record-setting career at the University of Memphis and finished among the Top 10 in FBS scoring history by a kicker with 445 career points.

LONGEST FIELD GOAL EAGLES ALL-TIME HISTORY

 Jake Elliott (9/24/17)
 61

 Tony Franklin (11/12/79)
 59

 David Akers (9/14/03)
 57

LONGEST GAME-ENDING FIELD GOAL

NFL HISTORY

Tom Dempsey (11/8/70)	63
Matt Bryant (10/22/06)	62
Jake Elliott (9/24/17)	61

.

CAREER HIGHLIGHTS

2017 · PHILADELPHIA EAGLES (15/0, 2/0)

- Owns the franchise record for most 50+ yard FGs (5) in a single season
- Tied with David Akers in 2004 for the most 40+ yard FGs (17) in Eagles singleseason history
- Connected on each of his 3 FG attempts in the 15-10 win vs. Atl. (1/13/18) in the Divisional Round, including a 53-yard FG, which is the longest FG in Eagles playoff history (previously 51 yards by **David Akers** on 1/4/09 at Minnesota). Also gave the Eagles a 12-10 lead in the third quarter when he kicked a go-ahead FG from 37 yards
- Has made 3 game-winning FGs this season: Week 3 vs. NYG, Week 14 at LAR, Week 16 vs. Oak.

K JAKE ELLIOTT 4



	ELLIOTT'S CAREER STATISTICS												
Year	Team	GP	FG-FGA	Pct	Lg	Blk	XP-XPA	Pct	Blk	Pts	K0s	ТВ	ST
2017	Philadelphia	15	26-31	83.9	61	0	39-42	92.9	0	117	82	42	0
Totals		15	26-31	83.9	61	0	39-42	92.9	0	117	82	42	0
					PL	AYOF	FS						
2017	Philadelphia	2	4-4	100.0	53	0	5-6	83.3	0	17	10	7	0
Totals		2	4-4	100.0	53	0	5-6	83.3	0	17	10	7	0



	CAREER HIGHS									
Points	10/1/17 at LAC									
FGs	4	10/1/17 at LAC								
FG Attempts	4	10/1/17 at LAC								
Longest FG	61	9/24/17 vs. NYG								
Longest Attempt	61	9/24/17 vs. NYG								
PATs	6	11/5/17 vs. Den.								

RE	GULAR SEAS	ON FG SPLITS	
	FG-FGA	Pct	Lg
vs. NFC	17-20	85.0%	61
vs. AFC	9-11	81.8%	53
Home	12-15	80.0%	61
Away	14-16	87.5%	53
Turf	3-4	75.0%	
Grass	23-27	85.2%	61
Indoors			
Outdoors	26-31	83.9%	61
September	4-6	66.7%	61
October	12-13	92.3%	53
November	2-3	66.7%	45
December	8-9	88.9%	
When Tied	4-5	80.0%	61

CAREER HIGHLIGHTS (Continued)

- Connected on a 48-yard FG to give the Eagles a 13-10 lead with 22 seconds remaining in the fourth quarter of the 19-10 win vs. Oak. (12/25/17)
- Made 12 consecutive FGs (46, 61, 45, 40, 53, 47, 36, 28, 50, 48, 50, 42), including 4 straight from 50+ yards, from Weeks 3-7. During that stretch, his FGs averaged 45.5 yards in distance
- Posted career highs with 4 FGs (45, 40, 53, 47) and 14 points at LAC (10/1/17). Became the first Eagles kicker to make 4 FGs of 40+ yards in a single game since David Akers on 10/3/04 at Chicago
- Connected on a career-high 4 FGs from 45, 40, 53 and 47 yards in the 26-24 win at L.A. Chargers (10/1/17)
- Named NFC Special Teams Player of the Week, Pepsi NFL Rookie of the Week and Castrol Edge Clutch Performer of the Week for his game-winning effort in Week 3
- Kicked a game-winning, franchise-record 61-yard FG as time expired vs. NYG (9/24/17). Converted back-to-back FGs from 46 and 61 yards in the last 0:51 to erase a 24-21 deficit
- His 61-yard FG vs. NYG was the longest FG ever by a rookie and tied for the 7th-longest FG in NFL history, trailing only Matt Prater (64 on 12/8/13 vs. Ten.), David Akers (63 on 9/9/12 at GB), Sebastian Janikowski (63 on 9/12/11 at Den.), Jason Elam (63 on 10/25/98 vs. Jax.), Tom Dempsey (63 on 11/8/70 vs. Det.) and Matt Bryant (62 on 10/22/06 vs. Phi.). Also tied for the 3rd-longest game-ending FG in NFL history, behind Dempsey and Bryant
- Made his NFL debut at KC (9/17/17), converting 2 of 3 FG attempts from 34 and 40 yards. Booted the Eagles' first successful onside kick since 12/30/12 at NYG (Alex Henery)

COLLEGE HIGHLIGHTS

• First player in American Athletic Conference history to earn first-team all-league honors all four years

BIRDSEED

Elliott prepped at Lyons Township High School (La Grange, IL), which is located outside of Chicago. Elliott connected on 15 of 21 FGs as a senior, as well as 43 of 44 PATs, en route to being named All-Illinois First Team by the *Chicago Tribune*. As a junior, Elliott went 12 for 13 on FGs and 28 for 28 on PATs.

Elliott was named the 2016 American Athletic Conference Football Scholar-Athlete of the YEar and received a \$2,000 scholarship for graduate or professional studies. Elliott was a seven-time Dean's List student, three-time AAC All-Academic Team member and was the recipient of Memphis' Zach Curlin Award as the school's top male student-athlete for 2016-17.



K JAKE ELLIOTT 4

	2017 GAME-BY-GAME STATISTICS												
Date	Ор	p	FG-FGA	Pct	Lg	Blk	XP-XPA	Pct	Blk	Pts	Kick By Kick		
		SIGN	ED BY EA	GLES F	ROM E	BENGA	ALS PRAC	TICE S	QUAD	(9/12	2/17)		
Sep 17	at KC	L	2-3	66.7	40	0	2-2	100.0	0	8	(34), 30WL, (40)		
Sep 24	NYG	W	2-3	66.7	61	0	3-3	100.0	0	9	52WL, (46), (61)		
Oct 1	at LAC	W	4-4	100.0	53	0	2-2	100.0	0	14	(45), (40), (53), (47)		
Oct 8	Ari	W	2-2	100.0	36	0	4-4	100.0	0	10	(36), (28)		
Oct 12	at Car	W	2-2	100.0	50	0	2-2	100.0	0	8	(50), (48)		
Oct 23	Was	W	2-3	66.7	50	0	4-4	100.0	0	10	(50), (42), 45RU		
Oct 29	SF	W	2-2	100.0	51	0	1-3	33.3	0	7	(40), (51)		
Nov 5	Den	W	1-1	100.0	45	0	6-7	85.7	0	9	(45)		
Nov 19	at Dal	W	0-1	0.0		0	1-1	100.0	0	1	34WR		
Nov 26	Chi	W	1-1	100.0	45	0	4-4	100.0	0	7	(45)		
Dec 3	at Sea	L	1-1	100.0	26	0	1-1	100.0	0	4	(26)		
Dec 10	at LAR	W	3-3	100.0	41	0	4-4	100.0	0	13	(22), (41), (33)		
Dec 17	at NYG	W	2-2	100.0	28	0	4-4	100.0	0	10	(28), (20)		
Dec 25	Oak	W	2-3	66.7	48	0	1-1	100.0	0	7	33WR, (35), (48)		
Dec 31	Dal	L	0-0			0	0-0		0	0			
Totals			26-31	83.9	61	0	39-42	92.9	0	117			
					Pl	_AY0	FFS						
Jan 13	Atl	W	3-3	100.0	53	0	0-1	0.0	0	9	(53), (37), (21)		
Jan 21	Min	W	1-1	100.0	38	0	5-5	100.0	0	8	(38)		
Feb 4	at NE												
Totals			4-4	100.0	53	0	5-6	83.3	0	17			



COLLEGE HIGHLIGHTS (Continued)

- Four-time Lou Groza Award semifinalist (top collegiate placekicker), including finalist recognition in 2015
- Totaled school-best 445 career points, topping Stephen Gostkowski (369) and DeAngelo Williams (362)
- Became the second player in school history to lead the team in scoring all four years, joining K John Butler (1986-89)
- During his four seasons (2013-16) at Memphis, ranked 2nd among NCAA kickers in points (445), trailing only Zane Gonzalez (492). Also led the nation with 10 FGs of 50+ yards in that span
- Holds school record for longest FG (56 yards) and kicked 4 of the 5 longest FGs in program history (56, 54, 53, 53)
- Career kickoff yardage average was 63.7 yards
- In 2016, totaled 121 points, going 21 for 26 on FGs and 58 of 58 on PATs. Led the AAC in FGs made, FG percentage (80.8%) and PAT percentage (100.0%), while finishing second among kickers in scoring. Recorded eight double-digit scoring games. Recorded 64 touchbacks on 92 kickoffs (69.6%) and helped Memphis rank second in the nation in kick return defense (16.04 yards/return)

TRANSACTIONS

2017

- Drafted by CIN in 5th round (153rd overall)
- Signed 4-year contract
- 9/2/17 Waived by CIN
- 9/3/17 Signed by CIN to practice squad
- 9/12/17 Signed by PHI from CIN practice squad




TE ZACH ERTZ 86



Danville, ☆ California Monte Vista High School

FAGLES



THREE STEP DROP

Bucket list: Skydiving Talent he'd most like to have: The ability to read minds 'Welcome to the NFL' moment: Seeing Michael Vick in a meeting Favorite musician: Jason Aldean Favorite TV shows: Game of Thrones and Homeland

MULTIPLE GAMES WITH 13+ CATCHES & 100+ YDS

NFL TIGHT ENDS SINCE 1960



Originally selected by the Eagles in the 2nd round (35th overall) of the 2013 NFL Draft, Zach Ertz led the team in all receiving categories in 2016 after signing a 5-year contract extension during the offseason. Ertz, who produced the most catches and receiving yards ever by an Eagles TE in their first five NFL seasons, was named to the 2018 Pro Bowl, becoming the first Eagles TE to be named to the all-star game since Chad Lewis in 2003.

MOST RECEPTIONS NFL TIGHT ENDS IN 2017

Travis Kelce (KC)83Jack Doyle (Ind.)80Zach Ertz (Phi.)74Delanie Walker (Ten.)74Rob Gronkowski (NE)69

MOST RECEIVING YARDS NFL TIGHT ENDS IN 2017

Rob Gronkowski (NE)	1,084
Travis Kelce (KC)	1,038
Zach Ertz (Phi.)	824
Delanie Walker (Ten.)	807
Evan Engram (NYG)	722

MOST RECEIVING TDS

NFL TIGHT ENDS IN 2017

Jimmy Graham (Sea.)	10
Zach Ertz (Phi.)	8
Rob Gronkowski (NE)	8
Travis Kelce (KC)	8
Kyle Rudolph (Min.)	8

ALL-TIME EAGLES TIGHT ENDS

	Pete Retzlaff (1965)	10
	Zach Ertz (2017)	8
	Brent Celek (2009)	8
	Pete Retzlaff (1964)	8
1	Pete Retzlaff (1961)	8

TE ZACH ERTZ 86

	ERTZ'S CAREER STATISTICS													
				REC	EIVIN	G		OFF S	OFF SNAPS					
Year	Team	GP/S	No	Yards	Avg	Lg	TD	No	Pct					
2013	Philadelphia	16/3	36	469	13.0	38	4	450	41%					
2014	Philadelphia	16/5	58	702	12.1	35t	3	587	50%					
2015	Philadelphia	15/7	75	853	11.4	60	2	790	68%					
2016	Philadelphia	14/12	78	816	10.5	30	4	851	75%					
2017	Philadelphia	14/13	74	824	11.1	53	8	778	69%					
Totals		75/40	321	3664	11.4	60	21							
		P	PLAY	0FFS				·						
2013	Philadelphia	1/0	3	22	7.3	15	1	23	40%					
2017	Philadelphia	2/1	8	93	11.6	36	0	112	85%					
Totals		3/1	14	147	10.5	36	1							
	ADDIT	IONAL	CAR	EER S	TATI	STIC	s	1	1					
Fumble	s/Lost: 3/3 - <i>2</i>	017 (1/1	1: 201	5 (1/1); 1	2014 (1	1/1)								

Forced Fumbles: 1 - 11/22/15 vs. TB

CAREER HIGHS									
Receptions 15 12/20/14 at Was.									
Receiving Yards	152	1/3/16 at NYG							
Receiving Long	60	1/3/16 at NYG							
Receiving TDs	2	3x, last: 10/12/17 at Car.							



	4	201	7 GAN	1E-D)	I-UAP	IE 31/				
Date	Орр		GP/S	Rec	Yds	Avg	Lg	TD	Snaps	Pct
Sep 10	at Was	W	1/1	8	93	11.6	23	0	60	88%
Sep 17	at KC	L	1/1	5	97	19.4	53	0	60	83%
Sep 24	NYG	W	1/1	8	55	6.9	12	1	75	99%
Oct 1	at LAC	W	1/1	5	81	16.2	38	0	60	76%
Oct 8	Ari	W	1/1	6	61	10.2	14	1	57	85%
Oct 12	at Car	W	1/1	2	18	9.0	17t	2	49	79%
Oct 23	Was	W	1/0	5	89	17.8	46	1	53	82%
Oct 29	SF	W	1/1	4	34	8.5	14	1	64	91%
Nov 5	Den	W	0/0		IN	ACTIVE	(HAM	STRI	NG)	
Nov 19	at Dal	W	1/1	2	8	4.0	6	0	60	94%
Nov 26	Chi	W	1/1	10	103	10.3	22	1	65	83%
Dec 3	at Sea	L	1/1	2	24	12.0	14	0	45	60%
Dec 10	at LAR	W	0/0		INA	CTIVE	(CONC	CUSSI	ON)	
Dec 17	at NYG	W	1/1	6	56	9.3	17	1	60	88%
Dec 25	Oak	W	1/1	9	81	9.0	25	0	56	82%
Dec 31	Dal	L	1/1	2	24	12.0	15	0	14	24%
Totals			14/13	74	824	11.1	53	8	778	69 %
				PL	AYOF	FS				
Jan 13	Atl	W	1/0	3	32	10.7	11	0	59	88%
Jan 21	Min	W	1/1	8	93	11.6	36	0	53	82%
Feb 4	at NE									
Totals	1		2/1	11	125	11.4	36	0	112	85%

2017 GAME-BY-GAME STATISTICS

CAREER HIGHLIGHTS

- Owns the 5th-most receptions (321) by an NFL TE since 2013, trailing only Delanie Walker (356), Jason Witten (346), Jimmy Graham (341), and Greg Olsen (331)
- Since 2013, ranks 6th among NFL TEs in receiving yards (3,664), behind Rob Gronkowski (4,516), Greg Olsen (4,192), Delanie Walker (4,156), Jimmy Graham (4,152) and Travis Kelce (3,900)



THE NEWLYWEDS

Ertz and his wife, Julie, who is a star defender on the U.S. Women's National Soccer team, got married in the 2017 offseason. They couple was also featured in *ESPN Magazine*'s "The Body Issue."

HIGH SCHOOL STANDOUT

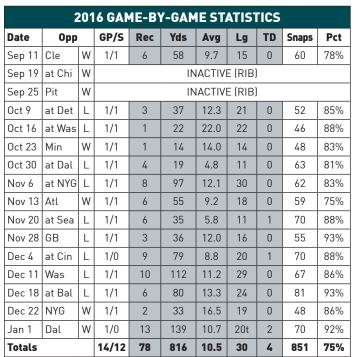
Ertz graduated from Monte Vista HS (Danville, CA), where he was a first-team all-state selection as a senior after catching 56 passes for 756 yards and 14 TDs. In addition to garnering All-Northern California first-team honors from *NorCalPreps.com*, first-team All-Metro honors from the *San Francisco Chronicle*, All-East Bay honors from the *Contra Costa Times* and first-team All-East Bay Athletic League honors following his senior season, Ertz was named the 2008 *Cal-Hi Sports* North Coast Section Scholar Athlete of the Year.

Ertz also played high school basketball with Mark Appel, who was selected by the Houston Astros with the No. 1-overall pick in the 2013 MLB Draft and now plays in the Phillies organization. Their basketball team went 32-4 and lost in the NorCal finals. Ertz was a center and Appel was a small forward.

@ZERTZ_86 🚺 @zachertz



TE ZACH ERTZ 86



CAREER HIGHLIGHTS (Continued)

- Has produced the most receptions (321) and receiving yards
 (3,664) by an Eagles TE in his first five NFL seasons
- Is the first Eagles TE to post three consecutive seasons with 800+ receiving yards since Pete Retzlaff from 1963-65

2017 - PHILADELPHIA EAGLES (14/13, 2/1)

- Voted to his first career Pro Bowl. Became the first Eagles TE named to the all-star game since Chad Lewis in 2003
- Tied for the 2nd-most receiving TDs (8) by an NFL TE, trailing only Jimmy Graham (10)
- His 8 receiving TDs are tied for the 2nd-most ever by an Eagles TE, behind Pete Retzlaff in 1965 (10)
- Ranked 3rd among NFL TEs in receptions (72), trailing only Travis Kelce (83) and Jack Doyle (80)

	2015 GAME-BY-GAME STATISTICS											
Date	Opp		GP/S	Rec	Yds	Avg	Lg	TD	Snaps	Pct		
Sep 14	at Atl	L	1/0	3	46	15.3	21	0	52	70%		
Sep 20	Dal	L	1/0	3	17	5.7	9	0	40	65%		
Sep 27	at NYJ	W	1/0	2	30	15.0	21	0	38	52%		
Oct 4	at Was	L	1/1	2	11	5.5	7	0	38	68%		
Oct 11	NO	W	1/0	5	60	12.0	21	0	56	67%		
Oct 19	NYG	W	1/1	4	43	10.8	17	0	67	86%		
Oct 25	at Car	L	1/1	5	63	12.6	24	0	75	90%		
Nov 8	at Dal	W	1/1	5	44	8.8	27	0	59	81%		
Nov 15	Mia	L	1/0	7	68	9.7	27	0	76	79%		
Nov 22	ТВ	L	1/1	2	12	6.0	7	0	14	20%		
Nov 26	at Det	L	0/0		INA	CTIVE	(CONC	USSI	ON)			
Dec 6	at NE	W	1/1	2	9	4.5	5t	1	53	87%		
Dec 13	Buf	W	1/0	5	98	19.6	41	0	60	78%		
Dec 20	Ari	L	1/0	8	78	9.8	22t	1	49	77%		
Dec 26	Was	L	1/1	13	122	9.4	17	0	64	79%		
Jan 3	at NYG	W	1/0	9	152	16.9	60	0	49	74%		
Totals		-	15/7	75	853	11.4	60	2	790	68%		





GREEN & SILVER SLUGGER

Ertz captured the Eagles annual batting practice competition title at Citizens Bank Park in 2016, winning a hotly-contested final round over fellow Eagles TE Trey Burton. Other participants were 2015 champion Jon Dorenbos, head coach Doug Pederson, Bennie Logan, Chris Maragos, Donnie Jones and Chase Daniel.

HOLIDAY SPIRIT

Ertz partners annually with Bringing Hope Home's Adopt-A-Family program during the holiday season and does all of a family's holiday shopping. He also hosts the family at a home game, where he hands out presents and gives a tour of the locker room.

BIRDSEED

Ertz is the son of Lisa and Douglas, and has three younger brothers: Shane, Nic and Jackson. Lisa is an office manager and legal assistant, and Doug is a software salesman. Ertz also has a Bernese Mountain dog named Apollo.

His father, Douglas, played football at Lehigh University from 1981-84 and his uncle, Davis, played baseball at the University of Vermont from 1970-72.

Ertz earned his bachelor's degree in management science and engineering at Stanford.

6-6 | 243 📾 6th Year BORN: Jan. 20, 1989 (Age 29)

Austin, Texas Westlake High School



by Philadelphia Acquired: FA (KC) 2017

PASSER RATING

EAGLES ALL-TIME HISTORY

92.7 Nick Foles (2012-14, 17)

88.8	Carson Wentz (2016-17)
87.7	Michael Vick (2009-13)

36.5 Donovan McNabb (1999-2009)

27-2

Foles enjoyed a breakout season in 2013, throwing 27 TDs against 2 INTs for a 119.2 passer rating.

His 13.5 TD-INT ratio in 2013 ranks 2nd in NFL single-season history, trailing only Tom Brady in 2016 (14.0 - 28 TDs, 2 INTs).

His 19 TDs to start a season without an INT were the 2ndmost in NFL history, behind Peyton Manning (20 in 2013).

Became the first Eagle to lead the league in passer rating since Tommy Thompson in 1949. Originally a 3rd-round draft choice (88th overall) by the Eagles in the 2012 NFL Draft, Nick Foles spent the first three seasons of his pro career with Philadelphia prior to stints with St. Louis (2015) and Kansas City (2016). The Eagles' all-time leader in passer rating (92.7), Foles has completed 833-of-1,386 attempts (60.1%) for 9,752 yards, 61 TDs and an 87.4 passer rating in 49 career games (39 starts).



BURK LUCKMAN 10/17/54 at Was. 11/43/43 at NYG

CAREER HIGHLIGHTS

- Has produced a 92.7 passer rating with the Eagles which ranks 1st in all-time team history (min. 500 attempts)
- Owns the 3rd-best career completion percentage (61.1%) in Eagles history, trailing Sam Bradford (65.0%) and Carson Wentz (61.5) (min. 500 attempts)
- Foles became the first QB in franchise history to throw for 300+ yards and 3+ TDs in a playoff game, when he recorded 352 yards and 3 TDs in the NFC Championship Game vs. Min. (1/21/18)
- In Philadelphia's 2017 Divisional Playoff win vs. Atl. (1/13/18), completed 23-of-30 attempts (76.7%) for the highest single-game completion percentage in Eagles post-season history
- In three career postseason contests, has combined to complete 72-of-96 passes (75.0%) for 793 yards, 5 TDs, 0 INTs and a 116.4 passer rating. He is the first Philadelphia QB in team history to record a 100+ passer rating in threestraight playoff games



Year Team GP/S Att Cmp Pct Yds Y/A TD Int Lg Sk/Yd Rate Att Yds Va Pct 2012 Philadelphia 7/6 265 161 60.8 1699 6.4 6 5 46 20/131 79.1 11 42 3.8 14 1 454 40% 2013 Philadelphia 13/10 317 203 64.0 2891 9.1 27 2 63t 28/173 119.2 57 221 3.9 21 3 702 64% 2014 Philadelphia 8/8 311 186 59.8 2163 7.0 13 10 68t 9/74 81.4 16 68 4.3 14 0 545 46% 2015 St. Louis 11/11 337 190 56.4 2052 6.1 7 10 68 14.98 69.0 17 20 1.2 10 1 653 68% 2016 Kansas City <								PAS	SING						R	USHIN	IG		OFF	SNAPS
2013 Philadelphia 13/10 317 203 64.0 2891 9.1 27 2 63t 28/173 119.2 57 221 3.9 21 3.3 702 64.0 2014 Philadelphia 8/8 311 186 59.8 2163 7.0 13 10 68t 9/74 81.4 16 68 4.3 14 0 545 46% 2015 St. Louis 11/11 337 190 56.4 2052 6.1 7 10 68 14/98 69.0 17 20 1.2 10 1 65.3 68% 2016 Kansas City 3/1 55 36 65.5 410 7.5 3 0 49 4/34 105.9 4 -10. 1 0 106 10% 2017 Philadelphia 7/3 101 57 56.4 537 5.3 5 2 5 5/44 79.5 11 3 0.3 21 5 2017	Year	Team	GP/S	Att	Cmp	Pct	Yds	r	r		Lg	Sk/Yd	Rate	Att	1			TD		
2014 Philadelphia 8/8 311 186 59.8 2163 7.0 13 10 68t 9/74 81.4 16 68 4.3 14 0 545 46% 2015 St. Louis 11/11 337 190 56.4 2052 6.1 7 10 68 14/98 69.0 17 20 1.2 10 1 653 68% 2016 Kansas City 3/1 55 36 65.5 410 7.5 3 0 49 4/34 105.9 4 -4 -1.0 -1 0 106 10% 2017 Philadelphia 7/3 101 57 56.4 537 5.3 5 2 35 5/44 79.5 11 3 0.3 9 0 212 19% 2017 Philadelphia 7/3 101 57 56.4 537 5.3 5 2 35 5/44 79.5 11 3 0.3 20 21 19% 21 25 26	2012	Philadelphia	7/6	265	161	60.8	1699	6.4	6	5	46	20/131	79.1	11	42	3.8	14	1	454	40%
2015 St. Louis 11/11 337 190 56.4 205 6.1 7 10 68 14/98 69.0 17 20 1.2 10 1 653 68% 2016 Kansas City 3/1 55 36 65.5 410 7.5 3 0 49 4/34 105.9 4 -4 -1.0 -1 0 106 10% 2017 Philadelphia 7/3 101 57 56.4 537 5.3 5 2 35 5/44 79.5 11 3 0.3 9 0 212 19% Totals 49/39 1386 833 60.1 9752 7.0 61 29 68 80/554 87.4 11 3 0.3 21 5 Totals 49/39 1386 833 60.1 9752 7.0 61 29 68 80/554 87.4 116 35 3.0 21 5 2013 Philadelphia 1/1 33 <t< td=""><td>2013</td><td>Philadelphia</td><td>13/10</td><td>317</td><td>203</td><td>64.0</td><td>2891</td><td>9.1</td><td>27</td><td>2</td><td>63t</td><td>28/173</td><td>119.2</td><td>57</td><td>221</td><td>3.9</td><td>21</td><td>3</td><td>702</td><td>64%</td></t<>	2013	Philadelphia	13/10	317	203	64.0	2891	9.1	27	2	63t	28/173	119.2	57	221	3.9	21	3	702	64%
2016 Kansas City 3/1 55 36 65.5 410 7.5 3 0 49 4/34 105.9 4 -4 -1.0 -1 0 106 10% 2017 Philadelphia 7/3 101 57 56.4 537 5.3 5 2 35 5/44 79.5 11 3 0.3 9 0 212 19% Totals 49/39 1386 833 60.1 9752 7.0 61 29 68t 80/554 87.4 116 350 3.0 21 5	2014	Philadelphia	8/8	311	186	59.8	2163	7.0	13	10	68t	9/74	81.4	16	68	4.3	14	0	545	46%
2017 Philadelphia 7/3 101 57 56.4 537 5.3 5 2 35 5/44 79.5 11 3 0.3 9 0 212 19% Totals 49/39 1386 833 60.1 9752 7.0 61 29 68 80/554 87.4 116 30.3 9 0 212 19% Totals 49/39 1386 833 60.1 9752 7.0 61 29 68 80/554 87.4 116 30.3 9 0 212 19% Totals 49/39 1386 833 60.1 9752 7.0 61 29 68 80/554 87.4 116 350 30 21 5 2013 Philadelphia 1/1 33 23 69.7 195 5.9 2 0 40 2/19 105.0 1 3 3.0 3 0 58 100% 2013 Philadelphia 1/1 33 23	2015	St. Louis	11/11	337	190	56.4	2052	6.1	7	10	68	14/98	69.0	17	20	1.2	10	1	653	68%
Totals 49/39 1386 833 60.1 9752 7.0 61 29 68t 80/554 87.4 116 350 3.0 21 5 OPTIALS Philadelphia 1/1 33 23 69.7 195 2 0 40 2/19 105.0 1 3 3.0 3 0 58 100% 2013 Philadelphia 1/1 33 23 69.7 195 5.9 2 0 40 2/19 105.0 1 3 3.0 3 0 58 100% 2016 Kansas City 0/0 0 0 0 0 0 0 0 0 0 0 0 0 0 0 0 0 0 0 0 0 0 0 0 0 1 0 10 10 10 10 10 10 10 129 <t< td=""><td>2016</td><td>Kansas City</td><td>3/1</td><td>55</td><td>36</td><td>65.5</td><td>410</td><td>7.5</td><td>3</td><td>0</td><td>49</td><td>4/34</td><td>105.9</td><td>4</td><td>-4</td><td>-1.0</td><td>-1</td><td>0</td><td>106</td><td>10%</td></t<>	2016	Kansas City	3/1	55	36	65.5	410	7.5	3	0	49	4/34	105.9	4	-4	-1.0	-1	0	106	10%
Philadelphia 1/1 33 23 69.7 195 5.9 2 0 40 2/19 105.0 1 3 3.0 3 0 5.8 100% 2013 Philadelphia 1/1 33 23 69.7 195 5.9 2 0 40 2/19 105.0 1 3 3.0 3 0 58 100% 2016 Kansas City 0/0 0 0 0 0 0 0 0 0 0 0 0 0 0 0 0 0 0 0 0 0 0 0 0 0 0 0 0 0 0 0 0 0 0 0 0 0 0 0 0 0 0 0 0 0 0 0 0 0 0 0 0 0	2017	Philadelphia	7/3	101	57	56.4	537	5.3	5	2	35	5/44	79.5	11	3	0.3	9	0	212	19%
2013 Philadelphia 1/1 33 23 69.7 195 5.9 2 0 40 2/19 105.0 1 3 3.0 3 0 58 100% 2016 Kansas City 0/0 0 0 1 0 10 10 10 10 10 10	Totals 49/39 1386 833 60.1 9752 7.0 61 29									68t	80/554	87.4	116	350	3.0	21	5			
2016 Kansas City 0/0 0 0 0 0 0 1 0 120 98% 2017 Philadelphia 2/2 63 49 77.8 598 9.5	PLAYOFFS																			
2017 Philadelphia 2/2 63 49 77.8 598 9.5 3 0 53t 2/14 122.1 5 -2 -0.4 1 0 129 98%	2013 Philadelphia 1/1 33 23 69.7 195 5.9 2 0 40 2/19 105.0 1 3 3.0 3 0 58 100%																			
	2016 Kansas City 0/0 0 0 0 0 0 0 0/0 0 0 0 0 0 0 0 0 0 0 0																			
Totals 3/3 96 72 75.0 793 8.3 5 0 53t 4/33 116.4 6 1 0.2 3 0	2017	Philadelphia	2/2	63	49	77.8	598	9.5	3	0	53t	2/14	122.1	5	-2	-0.4	1	0	129	98%
	Totals		3/3	96	72	75.0	793	8.3	5	0	53t	4/33	116.4	6	1	0.2	3	0		
ADDITIONAL CAREER STATISTICS	Fumble	es/Lost: 27/12 -	2012 (8)	/31- 201	3 [4/2]									hles/l	2/0 - 2					

CAREER HIGHLIGHTS (Continued)

2017 · PHILADELPHIA EAGLES (7/3, Playoffs: 2/2)

- Led the Eagles to Super Bowl LII by orchestrating a 31-point offensive performance that saw him complete 26-of-33 passes (78.8%) for 352 yards and 3 TDs for a QB rating of 141.4. His 352 passing yards marked the 4th-highest total in Eagles single-game postseason history and his 141.4 rating is the 2nd-highest single-game QB rating in team postseason history
- Earned the first playoff win of his career when he helped lead the Eagles to victory against the Falcons in the Divisional Round of the playoffs vs. Atl. (1/13/18). Completed 23-of-30 passes (76.7%) for 246 yards and a QB rating of 100.1
- With starting QB Carson Wentz on Injured Reserve, made his first start as an Eagle since the 2014 season and led Philadelphia to a 34-29 victory at NYG (12/17/17) by throwing

BORN INTO FOOTBALL

Growing up in Austin, TX, Foles claims he has been in a footballthirsty environment his whole life. "High school football was the big thing growing up in Austin. Friday Night Lights, the whole deal. I was thrown right in it and loved it."

In fact, there is a baby picture of Foles after he was born with a football in his hands. "It's actually pretty funny because in that picture I'm using the same grip on the ball as I do now."

BIRDSEED

Foles and his wife, Tori, have a daughter named Lily. Tori played volleyball at Arizona and is the sister of former Eagles TE Evan Moore. Foles is the son of Larry and Melissa, who both are in the restaurant business. He has two sisters: Lacey and Katie.

Foles was a roommate of Brent Celek's brother, Garrett, as a freshman at Michigan State.

for 237 yards and 4 TDs with 0 INTs (115.8 QBR). The win secured a first-round playoff bye for the Eagles. Foles' 4 TD passes were the second-highest single-game total of his career

- With the Eagles trailing the Rams 31-35 in the fourth quarter at LAR (12/10/17) entered the game following an injury to Carson Wentz. Led the offense to back-to-back field goal drives to give Philadelphia a 37-35 lead with less than four minutes remaining in regulation. Philadelphia went on to defeat LA 43-35, capturing its first NFC East title since 2013. In the win, Foles led his 7th career game-winning drive and 6th career fourth-quarter comeback
- Completed his first attempt of the season when he hit WR Nelson Agholor for a 35-yard gain on fourth-and-1 late in the fourth quarter vs. Den. (11/5/17). The completion moved the Eagles to the 4-yard line and set up a Corey Clement TD run on the next play

DUAL-SPORT ATHLETE

Foles starred at Westlake HS (Austin, TX), where he set school career records for passing yards (5,658) and TDs (56), breaking marks previously held by Drew Brees. Foles was teammates with Ravens K Justin Tucker at Westlake.

Additionally, Foles was also a three-year starter and two-time MVP for Westlake's basketball team, averaging 15 points and 11 rebounds in 2005-06 while earning all-district honors. He was recruited by numerous Division I basketball programs.

STILL MENTORING

While at Arizona, Foles served as a mentor to four brothers (Aaron, Jose, Chris and Anthony) from an underprivileged home in Tucson. "I'd spend time with them every weekend. It was a great experience for me. I still mentor and talk to them and help them in any way I can."



							2017	GAN	1E-B`	Y-GA	ME S	TATISTI	CS							
								PA	SSING	;					R	USHIN	IG		SN	APS
Date	Орј	נ	GP/S	Att	Cmp	Pct	Yds	Y/A	TD	Int	Lg	Sk/Yds	Rat	Att	Yds	Avg	Lg	TD	No	Pct
Sep 10	at Was	W									DID	NOT PLAY								
Sep 17	at KC	L									DID	NOT PLAY								
Sep 24	NYG	W									DID	NOT PLAY								
Oct 1	at LAC	W									DID	NOT PLAY								
Oct 8	Ari	W		DID NOT PLAY																
Oct 12	at Car	W		DID NOT PLAY																
Oct 23	Was	W		DID NOT PLAY																
Oct 29	SF	W	1/0	0	0		0		0	0		0/0		2	-2	-1.0	-1	0	9	13%
Nov 5	Den	W	1/0 1 1 100.0 35 35.0 0 0 35 1/8 118.8 1 -1 -1.0 -1										0	14	20%					
Nov 19	at Dal	W									DID	NOT PLAY								
Nov 26	Chi	W	1/0	3	3	100.0	21	7.0	0	0	22	0/0	95.8	4	-3	-0.8	0	0	11	14%
Dec 3	at Sea	L									DID	NOT PLAY								
Dec 10	at LAR	W	1/0	10	6	60.0	42	4.2	0	0	16	1/7	69.6	1	9	9.0	9	0	23	25%
Dec 17	at NYG	W	1/1	38	24	63.2	237	6.2	4	0	32	1/4	115.8	2	0	0.0	1	0	68	100%
Dec 25	0ak	W	1/1	38	19	50.0	163	4.3	1	1	25	2/25	59.4	0	0			0	68	100%
Dec 31	Dal	L	1/1	11	4	36.4	39	3.6	0	1	15	0/0	9.3	1	0	0.0	0	0	19	32%
Totals			7/3	101	57	56.4	537	5.3	5	2	35	5/44	79.5	11	3	0.4	9	0	212	19%
									PL	AY0	FFS									
Jan 13	Atl	W	1/1	30	23	76.7	246	8.2	0	0	32	1/8	100.1	5	-2	-0.4	1	0	67	100%
Jan 21	Min	W	1/1	33	26	78.8	352	10.7	3	0	53t	1/6	141.4	0	0			0	62	95%
Feb 4	at NE																			
Totals			2/2	63	49	77.8	598	9.5	3	0	53t	2/14	122.1	5	-2	-0.4	1	0	129	98%

	CAREER	HIGHS
Pass Attempts	62	10/26/14 at Ari.
Completions	36	10/26/14 at Ari.
Passing Yards	428	12/15/13 at Min.
YPA (min. 20 att.)	14.5	11/3/13 at Oak.
Passing Long	68	2x, last: 10/11/15 at GB
Passing TDs	7	11/3/13 at Oak.
Com. % (min. 20 att.)	84.0	12/22/13 vs. Chi.
QB Rtg. (min. 20 att.)	158.3	11/3/13 at Oak.
Rush Attempts	9	2x, last: 12/1/13 vs. Ari.
Rushing Yards	47	11/17/13 vs. Was.
Rushing Long	21	12/15/13 at Min.
Rushing TDs	1	5x, last: 9/13/15 vs. Sea.



	300+ YARD GAMES (9)											
Date	Opponent	Yards										
12/15/13	at Minnesota Vikings (L, 30-48)	428										
10/26/14	at Arizona Cardinals (L, 20-24)	411										
11/3/13	at Oakland Raiders (W, 49-20)	406										
12/9/12	at Tampa Bay Buccaneers (W, 23-21)	381										
1/21/18	NFC Champ vs. Minnesota Vikings (W, 38-7)	352										
12/23/12	vs. Washington Redskins (L, 20-27)	345										
9/15/14	at Indianapolis Colts (W, 30-27)	331										
9/21/14	vs. Washington Redskins (W, 37-34)	325										
9/7/14	vs. Jacksonville Jaguars (W, 34-17)	322										

	3-PLUS TOUCHDOWN GAMES (9)	
Date	Opponent	TDs
11/3/13	at Oakland Raiders (W, 49-20)	7
12/17/17	at New York Giants (W, 34-29)	4
1/21/18	NFC Champ vs. Minnesota Vikings (W, 38-7)	3
10/4/15	at Arizona Cardinals (W, 24-22)	3
9/21/14	vs. Washington Redskins (W, 37-34)	3
12/15/13	at Minnesota Vikings (L, 30-48)	3
12/1/13	vs. Arizona Cardinals (W, 24-21)	3
11/10/13	at Green Bay Packers (W, 27-13)	3
10/13/13	at Tampa Bay Buccaneers (W, 31-20)	3





	2016 GAME-BY-GAME STATISTICS (KANSAS CITY)																			
								PAS	SING						R	USHIN	IG		SN	APS
Date	Орр		GP/S	Att	Cmp	Pct	Yds	Y/A	TD	Int	Lg	Sk/Yd	Rate	Att	Yds	Avg	Lg	TD	No	Pct
Sep 11	SD	W	0/0								D	ID NOT F	PLAY							
Sep 18	at Hou	L	0/0								D	ID NOT F	PLAY							
Sep 25	NYJ	W	0/0								D	ID NOT F	PLAY							
Oct 2	at Pit	L	0/0								D	ID NOT F	PLAY							
Oct 16	at Oak	W	0/0		DID NOT PLAY															
Oct 23	NO	W	0/0		DID NOT PLAY															
Oct 30	at Ind	W	1/0	22	16 72.7 223 10.1 2 0 49 2/16 135.2 1 -1 -1 0 45 61%															
Nov 6	Jax	W	1/1	33	3 20 60.6 187 5.7 1 0 24 2/18 86.3 3 -3 -1.0 -1 0 58 100%											100%				
Nov 13	at Car	W	0/0		DID NOT PLAY															
Nov 20	ТВ	L	0/0								D	ID NOT F	PLAY							
Nov 27	at Den	W	0/0								D	ID NOT F	PLAY							
Dec 4	at Atl	W	0/0								D	ID NOT F	PLAY							
Dec 8	Oak	W	0/0								D	ID NOT F	PLAY							
Dec 18	Ten	L	0/0								D	ID NOT F	PLAY							
Dec 25	Den	W	0/0								D	ID NOT F	PLAY							
Jan 1	at SD	W	1/0	0	0		0		0	0		0/0		0	0			0	3	5%
Totals	· · · · ·		3/1	55	36	65.5	410	7.5	3	0	49	4/34	105.9	4	-4	-1.0	-1	0	106	10%
									PL/	YOF	FS									
Jan 15	Pit	L	0/0								D	ID NOT F	PLAY							
Totals			0/0	0	0		0		0	0		0/0		0	0			0		

CAREER HIGHLIGHTS (Continued)

2016 - KANSAS CITY CHIEFS (3/1)

 Saw action in three games (one start) as a back-up to QB Alex Smith. Completed 36-of-55 (65.5%) attempts for 410 yards, 3 TDs, 0 INTs and a 105.9 passer rating

2014 - PHILADELPHIA EAGLES (8/8)

- Posted his 3rd career 400-yard game (411) and set career highs with 62 attempts. and 36 completions at Ari. (10/26/14)
- Became the sixth QB since 1950 to throw for 320+ yards in each of the first three games of the season (322 9/7/14 vs. Jax.; 331 9/15/14 at Ind.; 325 9/21/14 vs. Was.), joining Drew Brees (2013), Robert Griffin III (2013), Tom Brady (2011), Kurt Warner (2000) and Drew Bledsoe (1994)
- Threw for 322 yards, including a career-long, 68-yard TD pass to Jeremy Maclin, in a comeback win vs. Jax. (9/7/14)

2013 · PHILADELPHIA EAGLES (13/10, Playoffs: 1/1)

- Enjoyed a breakout season in 2013, completing 203-of-317 (64.0%) attempts for 2,891 yards, 27 TDs, 2 INTs and a 119.2 passer rating in only 10 starts. Earned a spot in the 2014 Pro Bowl and was named the game's Most Valuable Player
- Produced the best TD-INT ratio (27 TDs, 2 INTs) in NFL history in 2013. Is the only player in NFL history to record 20+ TDs with fewer than 2 INTs. Joined **Tom Brady** (36 TDs, 4 INTs in 2010) as the only QBs in NFL history to register 25+ TDs with fewer than 5 INTs in a single season
- Posted the 3rd-lowest INT percentage (0.63) in NFL history in 2013. His 19 TDs to start a season without an INT were the 2nd-most in NFL history, behind **Peyton Manning** (20 in 2013). Set an Eagles franchise record with 237 attempts without an INT (12/23/12-12/8/13)

10	0+ RATING GAMES (18) - Min. 15 At	tts.
Date	Opponent	Rating
11/3/13	at Oakland Raiders (W, 49-20)	158.3
11/10/13	at Green Bay Packers (W, 27-13)	149.3
1/21/18	NFC Champ vs. Minnesota Vikings (W, 38-7)	141.4
10/30/16	at Indianapolis Colts (W, 30-14)	135.2
10/13/13	at Tampa Bay Buccaneers (W, 31-20)	133.3
12/22/13	vs. Chicago Bears (W, 54-11)	131.7
10/4/15	at Arizona Cardinals (W, 24-22)	126.9
12/29/13	at Dallas Cowboys (W, 24-22)	124.4
12/17/17	at New York Giants (W, 34-29)	115.8
9/13/15	vs. Seattle Seahawks (W, 34-31)	115.8
10/6/13	at New York Giants (W, 36-21)	114.9
9/21/14	vs. Washington Redskins (W, 37-34)	114.4
12/1/13	vs. Arizona Cardinals (W, 24-21)	112.0
1/4/14	WC Playoff - vs. New Orleans Saints (L, 24-26)	105.0
11/17/13	vs. Washington Redskins (W, 24-16)	104.3
12/15/13	at Minnesota Vikings (L, 30-48)	103.5
11/1/15	vs. San Francisco 49ers (W, 27-6)	101.9
1/13/18	Div. Playoff - vs. Atlanta Falcons (W, 15-10)	100.1

- Led the NFL in QB rating (119.2), yards per attempt (9.1) and TD percentage (8.5) in 2013. Became the first Eagle to lead the league in QB rating since **Tommy Thompson** in 1949
- His nine games with a 100+ passer rating in 2013 tied a franchise record (Donovan McNabb in 2004) and ranked 2nd in the NFL, trailing only Peyton Manning (10)

LB NATHAN GERRY 47

6-2 | 218 ® Rookie BORN: Feb. 23, 1995 (Age 22)



Washington ☆ High School



Nebraska D5b-17 (184th overall) by Philadelphia

MOST INTERCEPTIONS

NCAA SAFETIES (2014-16)

14	Gerod Holliman (Louisville)
14	Xavier Woods (Lousiana Tech)
13	Nathan Gerry (Nebraska)
13	Dylan Haines (Texas)

THREE STEP DROP

First job: Host at Famous Daves

- Prized possession: His mom
- Best player he ever lined up against: Detroit Lions RB Ameer Abdullah
- Player he models his game after: Minnesota Vikings S Harrison Smith

Moment left star stuck:

"My first preseason game. I was on the sidelines and Green Bay made a play on our sideline and I was like, 'Oh wow, that's Clay Matthews.' That was probably the first one that I was really star struck by."

Favorite quote:

"A winner never quits and a quitter nevers wins."

Nathan Gerry was selected by the Eagles in the 5th round (184th overall) of the 2017 NFL Draft following an impressive collegiate career as a safety at the University of Nebraska. Gerry, who converted to linebacker when he was drafted by Philadelphia, totaled 273 tackles (163 solo), 19.0 TFL, 19 PDs, 13 INTs, 3 FFs and 2.0 sacks in 50 games (40 starts) with the Cornhuskers. As a senior in 2016, the South Dakota native was a Bednarik Award semifinalist, earned All-America recognition and was named first-team All-Big Ten.

BIRDSEED

FADLES

- Is the son of Kelli and Brian Gerry. Majored in sociology at Nebraska. During college, volunteered his time with team hospital visits, Big Brothers/Big Sisters and Uplifting Athletes
- Helped lead Washington (SD) High School's football team to a 48-3 record and three state championships. Was a two-way starter, playing running back and wide receiver. Also handled kicking and punting duties as a senior
- Also a track standout in high school. Won his second straight 200-meter state title as a senior as well as the 100-meter event. Set the state record in the 200 meters with a time of 21.52

CAREER HIGHLIGHTS

2017 · PHILADELPHIA EAGLES (10/1, Playoffs: 2/0)

- Saw the first defensive action of his pro career vs. Dal. (12/31/17) and recorded one solo tackle and a pass defensed
- Logged a team-high 2 special teams tackles, the first tackles of his pro career, vs. Den. (11/5/17)
- Played in his first NFL game vs. Was. (10/23/17) after being called up from the Eagles practice squad on Oct. 19, 2017

COLLEGE HIGHLIGHTS

In 2016, was named a Bednarik Award semifinalist, earned All-America recognition and was named first-team All-Big Ten following a strong senior season

LB NATHAN GERRY 47



						GER	RY'S C/	AREE	R STA	TIST	ICS								
				1	ACKLES	5			PA	SS DE	FENS	E		F	UMBL	ES	DEF SNAPS		ST
Year	Team	GP/S	Total	Solo	Asst	TFL	Sacks	Int	Yds	Lg	TD	PD	Hur	FF	FR	Yds	No	Pct	No
2017	2017 Philadelphia 10		1	1	0	0.0	0.0	0	0		0	1	0	0	0	0	20	2%	6
Totals	Totals		1	1	0	0.0	0.0	0	0		0	1	0	0	0	0			6
	PLAYOFFS																		
2017	2017 Philadelphia 2/0		0	0	0	0	0.0	0	0		0	0	0	0	0	0	1	1%	0
Totals	Totals 2/0		0	0	0	0	0.0	0	0		0	0	0	0	0	0			0

COLLEGE HIGHLIGHTS (Continued)

- Played in 11 games (all starts) as a senior and finished 2nd on the team with 74 tackles (47 solo). Had six games with at least 7 tackles, including a pair of 9-tackle performances. Added 4 INTs for the third-consecutive season
- Started every game as a junior in 2015 and led the Huskers with 79 tackles and 4 INTs. Posted eight outings with at least 6 tackles. Voted third-team All-Big Ten by the media
- Earned Honorable Mention All-Big Ten accolades from the league's coaches as a sophomore in 2014. Started every game and led Nebraska with a career-high 5 INTs, all in Big Ten games
- Capped the regular season with a career-high 15 tackles and an INT at Iowa (11/28/14) to earn Big Ten Defensive Player of the Week honors

TRANSACTIONS

2017	Drafted by PHI in 5th round (184th overall) Signed 4-year contract
9/2/17	Waived by PHI
9/4/17	Signed by PHI to the practice squad

10/19/17 Signed by PHI from practice squad to active roster



	2017 GAME-BY-GAME STATISTICS													
Date	Opp		GP/S	Tot	Solo	Sk	Int	PD	FF	FR	Snaps	Pct		
SIGNE) BY EAG	GLE	S FRON	1 PRA	ACTIC	ESQU	JAD T	0 A0	CTIVE	E RO	STER (10/19)		
10/23	Was	W	1/0	0	0	0.0	0	0	0	0	0	0%		
10/29	SF	W	1/0	0	0	0.0	0	0	0	0	0	0%		
11/5	Den	W	1/0	0	0	0.0	0	0	0	0	0	0%		
11/19	at Dal	W	1/0	0	0	0.0	0	0	0	0	0	0%		
11/26	Chi	W	1/0	0	0	0.0	0	0	0	0	0	0%		
12/3 at Sea L			1/0	0	0	0.0	0	0	0	0	0	0%		
12/10	at LAR	W	1/0	0	0	0.0	0	0	0	0	0	0%		
12/17	at NYG	W	1/0	0	0	0.0	0	0	0	0	0	0%		
12/25	0ak	W	1/0	0	0	0.0	0	0	0	0	0	0%		
12/31	Dal	L	1/1	1	1	0.0	0	1	0	0	20	29%		
Totals			10/1	1	1	0.0	0	1	0	0	20	2%		
PLAYOFFS														
Jan 13	Atl	W	1/0	0	0	0.0	0	0	0	0	0	0%		
Jan 21	Min	W	1/0	0	0	0.0	0	0	0	0	1	1%		
Feb 4	at NE													
Totals			2/0	0	0	0.0	0	0	0	0	1	1%		

WR SHELTON GIBSON 18

5-11 | 191 Rookie BORN: March 20, 1995 (Age 22)

☆ Cleveland, Ohio Cleveland Heights High School



BIRDSEED

- Is the son of Shalett and Shelton Gibson. Has four siblings. Majored in multidisciplinary studies at West Virginia
- Prepped at Cleveland Heights HS (Cleveland, OH), where he finished with 700 receiving yards as a senior while scoring as a receiver, rusher, kickoff returner, punt returner and passed for a TD. Named No. 6 on the 2012 Cleveland Plain Dealer Top 50 Northeast Ohio football players. Also played in the U.S. Army All-American Bowl
- Grabbed 27 passes for 518 yards and 4 TDs as a junior in 2011. Recorded 45 receptions for 532 yards and 21 TDs as a sophomore
- Also lettered in track and field, participating in sprints and relays

Among NCAA players with at least 20.0 yards per reception from 2015-16 (min. 40 receptions), Gibson ranks 1st with 17 TDs. Shelton Gibson was selected by the Eagles in the 5th round (166th overall) of the 2017 NFL Draft. Gibson, who excelled as a receiver and kick returner during his three-year career at West Virginia, earned second-team All-Big 12 honors after totaling 43 receptions for 951 yards (22.1 avg.) and 8 TDs as a junior in 2016. In his sophomore campaign in 2015, Gibson registered 37 catches for 887 yards (24.0 avg.) and a career-high 9 TDs.

RECEIVING AVERAGE

NCAA PLAYERS (2015-16)

FABLES

Jalen Robinette	26.2
Shelton Gibson	23.0
Mack Hollins	22.9
Chris Moore	21.8
Bryce Treggs	21.2

COLLEGE HIGHLIGHTS

- Appeared in 38 games during his three-year career at West Virginia, where he amassed 84 receptions for 1,898 yards (22.6 avg.) and 17 TDs. Also had 53 kickoff returns for 1,244 yards (23.5 avg.) and 1 TD, including a 100-yard kick return TD
- Ranked 4th in the nation with 22.1 yards per reception as a junior in 2016, trailing only Jalen Robinette (27.4, Air Force), Jester Weah (24.2, Pittsburgh) and Jaylen Smith (22.2, Louisville). Registered career highs in receptions (43) and receiving yards (951) en route to second-team All-Big 12 honors
- Earned All-Big 12 Honorable Mention as a sophomore in 2015 after ranking 2nd in the nation with 23.97 yards per reception, trailing only current Eagles teammate Mack Hollins (24.8, North Carolina). Produced 37 catches for 887 yards and a career-high 9 TDs. Returned 11 kickoffs for 361 yards (32.8 avg.), including a 100-yard TD at Baylor (10/17/15)

WR SHELTON GIBSON 18

	2	201	7 GAN	1E-B`	/-GAN	IE ST	ATIS	FICS							
Date	Орр		GP/S	Rec	Yds	Avg	Lg	TD	Snaps	Pct					
Sep 10	at Was	W	0/0			IN	ACTIV	E							
Sep 17	at KC	L	0/0		INACTIVE										
Sep 24	NYG	W	0/0			IN	ACTIV	E							
Oct 1	at LAC	W	0/0		INACTIVE										
Oct 8	Ari	W	0/0	INACTIVE											
Oct 12	at Car	W	0/0		INACTIVE										
Oct 23	Was	W	0/0	INACTIVE											
Oct 29	SF	W	0/0	INACTIVE											
Nov 5	Den	W	0/0			IN	ACTIV	E							
Nov 19	at Dal	W	0/0			IN	ACTIV	E							
Nov 26	Chi	W	1/0	0	0	0.0	0	0	4	5%					
Dec 3	at Sea	L	1/0	0	0	0.0	0	0	0	0%					
Dec 10	at LAR	W	1/0	0	0	0.0	0	0	0	0%					
Dec 17	at NYG	W	1/0	0	0	0.0	0	0	0	0%					
Dec 25	Oak	W	0/0			IN	ACTIV	E							
Dec 31	Dal	L	1/0	2	11	5.5	6	0	13	22%					
Totals		J	5/0	2	11	5.5	6	0	17	2%					
				PL	AYOF	FS									
Jan 13	Atl	W	1/0	0 0 0.0 0 0 0%											
Jan 21	Min	W	1/0	0	0	0.0	0	0	0	0%					
Feb 4	at NE														
Totals			2/0	0	0	0.0	0	0	0	0%					

	GIBSON'S CAREER STATISTICS													
				REC		OFF S	NAPS	ST						
Year	Team	GP/S	No	Yards	Avg	Lg	TD	No	Pct	Т				
2017	Philadelphia	5/0	2	11	5.5	6	0	17	2%	1				
Totals		5/0	2	11	5.5	6	0			1				
			PL/	AYOFF	S									
2017	Philadelphia	2/0	0	0	0.0	0	0	0	0%	0				
Totals	·	0	0	0.0	0	0			0					

TRANSACTIONS

2017 Drafted by PHI in 5th round (166th overall) Signed 4-year contract





LB NAJEE GOODE 52

6-0 | 244 @ 6th Year BORN: June 4, 1989 (Age 28)

Cleveland, Ohio High School



West Virginia D5-12 (140th overall) by Tampa Bay Acquired: W (TB) 2013

THREE STEP DROP

Hobbies: Drawing and working on cars

Best player he has faced: Tom Brady

Funniest Eagle: Lane Johnson

If he could play another sport: Striker for Manchester United

Bucket list: H.A.L.O. jump -- a 30,000 ft. skydive at a small landing target

First job: Worked at a cheese factory where he packed and wrapped cheese

Strangest food he likes to eat: Sardines with jalapenos and pineapple

Favorite athlete as a kid: His father, John Goode

Favorite athlete to watch now: Usain Bolt

Najee Goode provides the Eagles with quality depth at linebacker and is a standout on special teams. In 2016, Goode recorded 12 special teams tackles to finish second on the team. The year before, Goode rebounded from a pectoral injury suffered in 2014, to play 349 snaps on special teams (70 percent) and finish third on the team in special teams tackles (12). A twotime team captain at West Virginia, Goode finished his college career with 157 tackles, including 22.5 TFLs, 8.0 sacks, 2 INTs, 2 FFs and 2 FRs.

SPECIAL TEAMS TACKLES

EAGLES PLAYERS SINCE 2015

Chris Maragos	35
Trey Burton	35
Najee Goode	34

EAGLES PLAYERS IN 2016

Chris Maragos	13	
Najee Goode	12	
Mychal Kendricks	9	

CAREER HIGHLIGHTS

2017 · PHILADELPHIA EAGLES (16/3)

 Tied for 2nd on the team with 10 special teams tackles

2016 · PHILADELPHIA EAGLES (16/0)

 Finished 2nd on the Eagles with 12 special teams tackles. Tallied an Eagles single-game season-high 3 special teams tackles at NYG (11/6/16)

2015 · PHILADELPHIA EAGLES (14/0)

- Despite signing to the Eagles 53-man roster in Week 3, finished the year ranked 3rd with 12 special teams tackles
- Scored second TD of his career when he returned a blocked punt by S Chris Maragos for a score at NE (12/6/15). His TD tied the game at 14-14 before halftime and helped propel the Birds to a 35-28 win over the previously 10-1 Patriots

LB NAJEE GOODE 52

	GOODE'S CAREER STATISTICS																		
			TACKLES						P	ASS D	EFEN	SE		FUMBLES			DEF SNAPS		ST
Year	Team	GP/S	Total	Solo	Asst	TFL	Sacks	Int	Yds	Lg	TD	PD	QBP/H	FF	FR	Yds	No	Pct	No
2012	Tampa Bay	3/0	0	0	0	0.0	0.0	0	0		0	0	0	0	0	0	3	0%	0
2013	Philadelphia	14/1	18	11	7	0.0	1.0	0	0		0	2	0	0	1	2	190	16%	8
2014	Philadelphia	1/0	0	0	0	0.0	0.0	0	0		0	0	0	0	0	0	0	0%	0
2015	Philadelphia	14/0	5	5	0	0.0	0.0	0	0		0	1	0	0	0	0	37	3%	12
2016	Philadelphia	16/0	0	0	0	0.0	0.0	0	0		0	0	0	0	0	0	2	0%	12
2017	Philadelphia	16/3	19	12	7	2.0	0.0	0	0		0	0	0	0	0	0	200	19%	10
Totals		64/4	42	28	14	2.0	1.0	0	0		0	3	0	0	1	2			42
							F	PLAY	0FFS										
2013	Philadelphia	1/0	0	0	0	0.0	0.0	0	0		0	0	0	0	0	0	0	0%	0
2017	Philadelphia	2/1	2	2	0	0.0	0.0	0	0		0	0	0	0	0	0	8	6%	2
Totals		3/1	2	2	0	0.0	0.0	0	0		0	0	0	0	0	0			2

CAREER HIGHLIGHTS (Continued)

2013 · PHILADELPHIA EAGLES (14/1, Playoffs: 1/0)

- Recorded his first-career sack, taking down Redskins QB
 Robert Griffin III in his first-career start vs. Was. (11/17/13).
 Also notched six tackles and two passes defensed in the contest
- Recovered a mishandled long snap at the Giants 2-yard line and ran it in for his first-career touchdown vs. NYG (10/27/13)

TOUCHDOWNS											
Date	Opponent	TDs									
12/6/15	at New England Patriots (W, 35-28)	Blocked Punt									
10/27/13	vs. New York Giants (L, 7-15)	Fumble Recovery									



BORN TO BE A BIRD

Najee and his father, John Goode, are the first father-son duo to take snaps for the Eagles. John played in 14 games for the Eagles in 1985. Said Najee: "When I signed with the Eagles my father told me that the fans are extremely passionate about their sports. He said I should enjoy the moment and just make plays ... I was 4 years old and I knew the Eagles chant - E-A-G-L-E-S, EAGLES! I used to hear my dad do it all the time."

	CAREER	HIGHS
Total Tackles	7	12/31/17 vs. Dal.
Solo Tackles	6	12/31/17 vs. Dal.



VeePiO VENTURE

Goode serves as an advisor for a tech company called VeePiO which functions as the world's first real-time monetization platform for interactive social video. VeePiO allows content creators to make interactive videos that reveal pictures, comments, and the ability to purchase anything a viewer sees - simply by touching or clicking the screen. For more information visit: **Veep.io**.

BOUNCING BACK

Goode's football career almost ended before it began after he broke his femur as a freshman in high school. "I remember it to this day," said Goode. "It was on a screen play. The doctors told me I would never be able to play football again because the injury was right on my growth plate."After surgery and months of rehab, Goode beat the odds and returned to the field for the end of his sophomore season. "That year sitting out was very tough for me. I'm just so happy everything worked out."

BIRDSEED

Goode attended Benedictine High School in Cleveland where he was a dual-threat QB and a LB. He also lettered in track and field, where he won the Division II state title in the discus with a school-record toss of 172'01."

Goode is the son of Fatimah and John Goode. His first child, daughter, Lillianna, was born in June 2016. He also has a dog named Titan.

Goode earned his degree in industrial engineering.





LB NAJEE GOODE 52

	2	201	7 GAN	1E-E	3Y-G	AME	ST/	ATIS	STIC	CS		
Date	Орр		GP/S	Tot	Solo	Sk	Int	PD	FF	FR	Snaps	Pct
Sep 10	at Was	W	1/0	0	0	0.0	0	0	0	0	0	0%
Sep 17	at KC	L	1/0	0	0	0.0	0	0	0	0	1	2%
Sep 24	NYG	W	1/0	0	0	0.0	0	0	0	0	12	17%
Oct 1	at LAC	W	1/0	0	0	0.0	0	0	0	0	0	0%
Oct 8	Ari	W	1/0	0	0	0.0	0	0	0	0	8	13%
Oct 12	at Car	W	1/0	0	0	0.0	0	0	0	0	5	6%
Oct 23	Was	W	1/1	5	3	0.0	0	0	0	0	49	77%
Oct 29	SF	W	1/0	0	0	0.0	0	0	0	0	1	2%
Nov 5	Den	W	1/0	1	0	0.0	0	0	0	0	13	20%
Nov 19	at Dal	W	1/0	0	0	0.0	0	0	0	0	0	0%
Nov 26	Chi	W	1/0	1	1	0.0	0	0	0	0	17	31%
Dec 3	at Sea	L	1/0	3	2	0.0	0	0	0	0	18	29%
Dec 10	at LAR	W	1/0	0	0	0.0	0	0	0	0	0	0%
Dec 17	at NYG	W	1/1	1	0	0.0	0	0	0	0	8	9%
Dec 25	0ak	W	1/0	1	0	0.0	0	0	0	0	9	13%
Dec 31	Dal	L	1/1	7	6	0.0	0	0	0	0	59	87%
Totals			16/3	19	12	0.0	0	0	0	0	200	19%
PLAYOFFS												
Jan 13	Atl	W	1/0	0	0	0.0	0	0	0	0	2	3%
Jan 21	Min	W	1/1	2	2	0.0	0	0	0	0	6	9%
Feb 4	at NE											
Totals		-	2/1	2	2	0.0	0	0	0	0	8	6%

2015 GAME-BY-GAME STATISTICS

Date	Opp		GP/S	Tot	Solo	Sk	Int	PD	FF	FR	Snaps	Pct
	SIG	NE	D TO TH	HE EA	GLES	53-N	1AN F	ROST	ER (9/22	2)	
Sep 27	at NYJ	W	1/0	1	1	0.0	0	0	0	0	4	5%
Oct 4	at Was	L	1/0	0	0	0.0	0	0	0	0	0	0%
Oct 11	NO	W	1/0	3	3	0.0	0	0	0	0	14	20%
Oct 19	NYG	W	1/0	1	1	0.0	0	1	0	0	8	12%
Oct 25	at Car	L	1/0	0	0	0.0	0	0	0	0	1	2%
Nov 8	at Dal	W	1/0	0	0	0.0	0	0	0	0	0	0%
Nov 15	Mia	L	1/0	0	0	0.0	0	0	0	0	0	0%
Nov 22	ТВ	L	1/0	0	0	0.0	0	0	0	0	0	0%
Nov 26	at Det	L	1/0	0	0	0.0	0	0	0	0	0	0%
Dec 6	at NE	W	1/0	0	0	0.0	0	0	0	0	0	0%
Dec 13	Buf	W	1/0	0	0	0.0	0	0	0	0	0	0%
Dec 20	Ari	L	1/0	0	0	0.0	0	0	0	0	0	0%
Dec 26	Was	L	1/0	0	0	0.0	0	0	0	0	0	0%
Jan 3	at NYG	W	1/0	0	0	0.0	0	0	0	0	10	12%
Totals	Totals			5	5	0.0	0	1	0	0	37	3%

	2014 GAME-BY-GAME STATISTICS													
Date	Орр		GP/S	Tot	Solo	Sk	Int	PD	FF	FR	Snaps	Pct		
Sep 7	Jax	W	1/0	0	0	0.0	0	0	0	0	0	0%		
	PLACED ON INJURED RESERVE (PECTORAL) ON 9/9													
Totals			1/0	0	0	0.0	0	0	0	0	0	0%		

	2	201	6 GAN	1E-I	3Y-G	AME	ST/	ATIS	STIC	S		
Date	Орр		GP/S	Tot	Solo	Sk	Int	PD	FF	FR	Snaps	Pct
Sep 11	Cle	W	1/0	0	0	0.0	0	0	0	0	1	2%
Sep 19	at Chi	W	1/0	0	0	0.0	0	0	0	0	0	0%
Sep 25	Pit	W	1/0	0	0	0.0	0	0	0	0	1	2%
Oct 9	at Det	L	1/0	0	0	0.0	0	0	0	0	0	0%
Oct 16	at Was	L	1/0	0	0	0.0	0	0	0	0	0	0%
Oct 23	Min	W	1/0	0	0	0.0	0	0	0	0	0	0%
Oct 30	at Dal	L	1/0	0	0	0.0	0	0	0	0	0	0%
Nov 6	at NYG	L	1/0	0	0	0.0	0	0	0	0	0	0%
Nov 13	Atl	W	1/0	0	0	0.0	0	0	0	0	0	0%
Nov 20	at Sea	L	1/0	0	0	0.0	0	0	0	0	0	0%
Nov 28	GB	L	1/0	0	0	0.0	0	0	0	0	0	0%
Dec 4	at Cin	L	1/0	0	0	0.0	0	0	0	0	0	0%
Dec 11	Was	L	1/0	0	0	0.0	0	0	0	0	0	0%
Dec 18	at Bal	L	1/0	0	0	0.0	0	0	0	0	0	0%
Dec 22	NYG	W	1/0	0	0	0.0	0	0	0	0	0	0%
Jan 1	Dal	W	1/0	0	0	0.0	0	0	0	0	0	0%
Totals			16/0	0	0	0.0	0	0	0	0	2	0%

COLLEGE HIGHLIGHTS

- Appeared in a West Virginia-record 52 games (25 starts) and totaled 157 tackles, 22.5 TFLs, 8.0 sacks, 2 INTs, 2 FFs and 2 FRs. Served as team captain as a junior and a senior
- Earned first-team All-Big East accolades following his senior season and led the team with 87 tackles and 15 TFLs, while finishing 3rd on the team in sacks with 5.0. Also recorded 1 FF, 1 FR and 2 INTs
- Played in 12 games (11 starts) as a junior and ranked eighth on the team with 47 tackles, including 8.5 tackles for loss
- Saw action in all 13 games (one start) as a sophomore, finishing the season with 11 tackles
- Appeared in 13 games as a redshirt freshman in 2008 and recorded 12 tackles

TRANSACTIONS

2012 Drafted by TB in 5th round (140th overall) Signed 4-year contract 9/1/13 Waived by TB 9/2/13 Acquired off waivers by PHI 9/9/14 Placed on Injured Reserve (torn pectoral) 9/5/15 Waived by PHI 9/22/15 Signed by PHI to 1-year contract 2/10/16 Re-signed by PHI 1-year contract 9/3/16 Released by PHI 9/10/16 Re-signed by PHI Signed by PHI to 1-year contract 3/9/17

DE BRANDON GRAHAM 55

ΑΡ

2016

6-2 | 265 📾 8th Year BORN: April 3, 1988 (Age 29)

Detroit, Michigan Crockett Vocational Technical



Michigan D1-10 (13th overall) by Philadelphia

2016 DISRUPTIONS

COMBINED SACKS, HURRIES & QB KNOCKDOWNS



GRAHAM

78.0



AARON DONALD 76.5



THREE STEP DROP

Bucket list: Drive a NASCAR car First jersey: Dave Bing, Detroit Pistons First job: Working the grill at McDonald's Favorite Halloween costume: Batman, when he was 10 years old Favorite movie: Equalizer Favorite book: New Money: Staying Rich by Phillip Buchanon Favorite quote: "Those who stay, will

be champions." - Bo Schembechler

Originally selected by Philadelphia with the 13th-overall pick in the 2010 NFL Draft, Brandon Graham is the longest-tenured member of the Eagles defense. In 2016, Graham was named second-team All-Pro by the Associated Press and was voted a first alternate to the Pro Bowl after leading the league with 78 combined

sacks, hurries and QB knockdowns (according to *Stats LLC*).

FORCED FUMBLES NFL PLAYERS SINCE 2014

Lavonte David (TB)	15
Jamie Collins (Cle.)	12
Bruce Irvin (Oak.)	12
Chandler Jones (Ari.)	12
Ryan Kerrigan (Was.)	12
Robert Quinn (LAR)	12
Cameron Wake (Mia.)	12
Brandon Graham (Phi.)	11

CAREER HIGHLIGHTS

 Is tied for the 8th-most FFs (11) in the NFL since 2014, trailing only Lavonte David (15), Jamie Collins (12), Bruce Irvin (12), Chandler Jones (12), Ryan Kerrigan (12), Robert Quinn (12) and Cameron Wake (12)

2017 - PHILADELPHIA EAGLES (15/15, 2/2)

- Led the Eagles with a careerhigh 9.5 sacks, which are the most by an Eagle since Fletcher Cox in 2015 (9.5)
- Sealed the victory with a 16-yard fumble recovery TD forced by Nigel Bradham in the 43-35 win at LAR (12/10/17). Marked the first TD of his NFL career
- Totaled 1.5 sacks at Sea. (12/3/17)
- Recorded his 7th-career multisack game (2.0), including a stripsack that led to a 20-yard fumble recovery TD by Fletcher Cox at Was. (9/10/17)

DE BRANDON GRAHAM 55

						GRAH	AM'S (CARE	ER ST	ATIS	TICS								
				1	ACKLES	5			P/	SS DE	FENS	E		F	UMBL	.ES	DEF S	NAPS	ST
Year	Team	GP/S	Total	Solo	Asst	TFL	Sacks	Int	Yds	Lg	TD	PD	QPH	FF	FR	Yds	No	Pct	No
2010	Philadelphia	13/6	19	12	7	1.0	3.0	0	0		0	0	13	2	0	0	N/A	N/A	0
2011	Philadelphia	3/0	4	2	2	1.0	0.0	0	0		0	0	1	0	0	0	N/A	N/A	0
2012	Philadelphia	16/6	50	34	16	7.0	5.5	0	0		0	1	27	2	1	0	420	40%	0
2013	Philadelphia	16/0	21	14	7	2.0	3.0	0	0		0	0	7	1	0	0	323	27%	7
2014	Philadelphia	16/1	43	29	14	13.5	5.5	0	0		0	0	18	4	0	0	499	43%	8
2015	Philadelphia	16/10	63	44	19	12.5	6.5	0	0		0	1	7	3	0	0	858	71%	0
2016	Philadelphia	16/16	64	50	14	14.0	5.5	0	0		0	1	30	2	1	4	764	75%	0
2017	Philadelphia	15/15	51	43	8	14.0	9.5	0	0		0	1	27	2	1	0	666	65%	0
Totals		111/54	315	228	87	65.0	38.5	0	0		0	4	130	15	3	4			15
		·	5				P	LAYC	FFS			·					·	·	
2010	Philadelphia	0/0					PLA	CED OI	N INJUI	RED R	ESERV	/E (AC	L) ON	12/14/	10				

Totals		3/2	5	3	2	0.0	1.0	0	0		0	0	8	0	0	0			1
2017	Philadelphia	2/2	3	2	1	0.0	0.0	0	0		0	0	7	0	0	0	110	85%	0
2013	Philadelphia	1/0	2	1	1	0.0	1.0	0	0		0	0	1	0	0	0	22	31%	1
2010	Philadelphia	0/0					PLAC	ED OI	N INJU	RED RI	ESERV	'E (ACI	_) ON	12/14/	10				

CAREER HIGHLIGHTS (Continued)

2016 · PHILADELPHIA EAGLES (16/16)

- Named second-team All-Pro by the Associated Press and voted a first alternate to the Pro Bowl after leading the NFL with 78 combined sacks, hurries and QB knockdowns (according to Stats LLC)
- Started all 16 games for the first time in his career and led the Eagles with career highs in TFL (14) and hurries (30)
- Was a disruptive force throughout a 21-10 win vs. Min. (10/23/16), recording 3 tackles (2 solo), a career-high 6 hurries and a strip-sack of Vikings QB Sam Bradford
- Registered a sack in three consecutive games to open the 2016 season. Became the first Eagle to record a sack in each of the first three games of a season since Jason Babin, Trent Cole and Cullen Jenkins in 2011



	CAREER	HIGHS
Total Tackles	10	12/13/12 vs. Cin.
Solo Tackles	9	12/4/16 at Cin.
Sacks	2.5	12/13/12 vs. Cin.
Hurries	6	10/23/16 vs. Min.
PDs	1	4x, last: 10/23/17 vs. Was.
FFs	2	11/8/15 at Dal.
FRs	1	2x, last: 9/25/16 vs. Pit.

BIGGEST INFLUENCE

Graham names his mother, Tasha Graham, as being the most influential person in his life. A cancer survivor, Tasha was diagnosed with leukemia at a young age. She spent most of her life working at a Chrysler auto plant to support Brandon and his three sisters.

Recalled Tasha, "The doctors told me I would never be able to have kids, so I cherish them because of that. When I was working at Chrysler, working hard, trying to make ends meet, it was for them and Brandon saw that."

THE SELECT 100

Graham organized a co-ed, high school football camp in Michigan called the Select 100 that takes 10 students (five boys and five girls) from each of Detroit's 20 public schools. The inaugural camp took place in summer 2015 and helps promote teamwork, confidence through sports and self esteem.

FUTURE PLANS

Graham is currently nine credits shy of obtaining a degree in sports management and plans to finish following his football career. He has also taken an interest in sports broadcasting and would like to attend the NFL's Broadcast Boot Camp.

HIGH SCHOOL STANDOUT

Graham was a four-year starter at Crockett Vocational Technical (Detroit, MI) and earned Parade, EA Sports and USA Today firstteam All-America honors as a senior. That year, he was also named the Michigan Gatorade Player of the Year.

Graham recorded 307 tackles, including 112 TFL, 56 sacks, 16 FRs, 6 FFs and 2 INTs during his high school career. Additionally, Graham averaged more than 40 yards per attempt as a punter.

Outside of football, Graham lettered in basketball and track and field. Graham regularly donates uniforms and equipment to his high school alma mater.





DE BRANDON GRAHAM 55

	2	201	7 GAN	1E-E	3Y-G	AME	ST/	ATIS	STIC	cs		
Date	Орр		GP/S	Tot	Solo	Sk	QPH	PD	FF	FR	Snaps	Pct
Sep 10	at Was	W	1/1	4	3	2.0	-	0	1	0	43	68%
Sep 17	at KC	L	1/1	5	5	0.5	-	0	0	0	38	72%
Sep 24	NYG	W	1/1	1	1	0.0	-	0	0	0	46	67%
Oct 1	at LAC	W	1/1	2	1	0.0	-	0	0	0	44	77%
Oct 8	Ari	W	1/1	4	4	1.0	-	0	0	0	43	72%
Oct 12	at Car	W	1/1	3	1	0.5	-	0	0	0	62	76%
Oct 23	Was	W	1/1	1	1	0.0	-	1	0	0	44	69%
Oct 29	SF	W	1/1	3	2	1.0	-	0	0	0	44	67%
Nov 5	Den	W	1/1	5	5	0.0	-	0	0	0	40	62%
Nov 19	at Dal	W	1/1	4	4	1.0	-	0	0	0	44	70%
Nov 26	Chi	W	1/1	5	5	1.0	2	0	1	0	34	62%
Dec 3	at Sea	L	1/1	5	4	1.5	2	0	0	0	47	76%
Dec 10	at LAR	W	1/1	1	1	0.0	2	0	0	1	36	75%
Dec 17	at NYG	W	1/1	4	3	1.0	2	0	0	0	63	72%
Dec 25	Oak	W	1/1	4	3	0.0	1	0	0	0	38	55%
Dec 31	Dal	L	0/0			١N	IACTI	VE (ANK	LE)		
Totals			15/15	51	43	9.5	-	1	2	1	666	65%
				P	LAY	OFF	S					
Jan 13	Atl	W	1/1	3	2	0.0	4	0	0	0	57	90%
Jan 21	Min	W	1/1	0	0	0.0	3	0	0	0	53	79%
Feb 4	at NE											
Totals			2/2	3	2	0.0	7	0	0	0	110	85%

CAREER HIGHLIGHTS (Continued)

2015 - PHILADELPHIA EAGLES (16/10)

- Finished the 2015 season tied for the team lead with 3 FFs and ranked 3rd with a career-high 6.5 sacks. Also set a career high with 63 tackles (44 solo)
- Posted his sixth-career multi-sack game after taking down Patriots QB **Tom Brady** twice at NE (12/6/15)
- Recorded 2 sacks against Cowboys QB Matt Cassel at Dal. (11/8/15), jarring the ball loose on both takedowns
- His career-high 2 FFs at Dal. (11/8/15) made him just the fifth Eagle since 1994 to post 2 sacks and 2 FFs in the same game, joining Fletcher Cox (10/11/15 vs. N0), Jevon Kearse (11/20/05 at NYG), Bobby Taylor (9/15/97 at Dal.) and William Fuller (10/29/95 vs. StL)

LEADING BY EXAMPLE

Rod Oden, who was an assistant coach at Crockett Vocational Technical (Detroit, MI) while Graham was in high school, is now the head coach there and fondly reflects on Graham's work ethic and the impact he has made on the program.

"He was an absolute leader," said Oden. "The entire school would follow Brandon. He's a leader in demonstration. We say, 'Leadership is demonstrated, it's not announced.' He walks in a room and his presence commands respect. People see him put in the extra hours. They see him run the extra sprints, lift the extra weights, and they follow. Now we have kids who want to be the next Brandon. They're still following."

	2016 GAME-BY-GAME STATISTICS												
Date	Opp		GP/S	Tot	Solo	Sk	Hur	PD	FF	FR	Snaps	Pct	
Sep 11	Cle	W	1/1	3	2	1.0	2	0	1	0	36	69%	
Sep 19	at Chi	W	1/1	4	4	1.0	1	0	0	0	37	71%	
Sep 25	Pit	W	1/1	4	2	1.0	2	0	0	1	42	70%	
Oct 9	at Det	L	1/1	6	5	0.0	1	0	0	0	53	87%	
Oct 16	at Was	L	1/1	3	2	0.0	3	0	0	0	57	77%	
Oct 23	Min	W	1/1	3	2	1.0	6	0	1	0	57	75%	
Oct 30	at Dal	L	1/1	6	4	0.0	5	1	0	0	64	82%	
Nov 6	at NYG	L	1/1	1	1	0.0	1	0	0	0	52	81%	
Nov 13	Atl	W	1/1	3	3	1.0	1	0	0	0	38	76%	
Nov 20	at Sea	L	1/1	2	1	0.0	1	0	0	0	48	72%	
Nov 28	GB	L	1/1	6	5	0.0	1	0	0	0	54	76%	
Dec 4	at Cin	L	1/1	9	9	0.0	1	0	0	0	49	77%	
Dec 11	Was	L	1/1	2	2	0.0	0	0	0	0	33	79%	
Dec 18	at Bal	L	1/1	6	3	0.5	1	0	0	0	43	74%	
Dec 22	NYG	W	1/1	4	3	0.0	3	0	0	0	63	71%	
Jan 1	Dal	W	1/1	2	2	0.0	1	0	0	0	38	68%	
Totals			16/16	64	50	5.5	30	1	2	1	764	75%	



BIRDSEED

Graham is the son of Tasha Graham and Derrick Walton and has three younger sisters: Brittany, Mikayla and Brianna. Graham married Carlyne Williams during the 2014 offseason and resides in Philadelphia. The couple gave birth to their first child, daughter Emerson, in the winter of 2016. They also have a cocker spaniel named Midnight.

Graham began playing football as a linebacker, center and running back for the Detroit Giants when he was 7 years old. His greatest love besides football growing up was doing flips in gymnastics. "I started doing it when I was young and I just got better and better. It's really fun. I can do about 10 in a row now."



S COREY GRAHAM 24

6-0 | 196 📾 11th Year BORN: July 25, 1985 (Age 32)







New Hampshire D5-07 (168th overall) by Chicago Acquired: FA 2017

CAREER HIGHLIGHTS

- A member of Baltimore's Super Bowl XLVII-winning team that defeated San Francisco, 34-31, in New Orleans on 2/3/13. Totaled 32 tackles (20 solo), 7 PDs and 2 INTs (including a 39-yard TD in the AFC Divisional Round on 1/12/13 at Den.) during the Ravens' playoff run
- His streak of 159 consecutive regular-season games (165 including playoffs) ended on 9/24/17 vs. NYG, when he was rendered inactive with a hamstring injury

2017 · PHILADELPHIA EAGLES (14/1, 2/0)

- Intercepted Vikings QB Case Keenum in the 38-7 win vs. Min. (1/21/18) in the NFC Championship. Marked his first postseason INT since his 2-INT game on 1/12/13 at Denver with Baltimore
- Recorded 4 tackles (3 solo) and 1 INT in the 31-3 win vs. Chi. (11/26/17)
- Intercepted Redskins QB Kirk Cousins in the 34-24 Monday Night Football victory vs. Was. (10/23/17)

A member of the Baltimore's Super Bowl XLVII-winning team, Corey Graham agreed to terms on a one-year contract with the Eagles on August 3, 2017. The Buffalo native has totaled 566 tackles, 65 PDs, 17 INTs, 16.0 TFL, 5 FRs, 4 FFs and 3.0 sacks in 171 career games (64 starts) with the Bears (2007-11), Ravens (2012-13), Bills (2014-16) and Eagles (2017).

SPECIAL TEAMS TACKLES EAGLES PLAYER IN 2017

.

Kamu Grugier-Hill	19
Corey Clement	10
Najee Goode	10
Corey Graham	10
Trey Burton	9

BIRDSEED

 Graham and his wife, Alison, have a son, Chance. Attended Turner Carroll (Buffalo, NY) High School

2016 · BUFFALO BILLS (16/16)

FAGLES

 Started all 16 games at safety and ranked 3rd on the Bills defense in tackles (82) and passes defensed (9)

2015 · BUFFALO BILLS (16/16)

- Started all 16 games at safety and registered career highs in tackles (teamhigh 122), hurries (8) and fumble recoveries (2). Posted multiple INTs for the fifth consecutive season
- Scored on a 44-yard INT-TD at Jax. (London) (10/25/15)
- Produced a game-high 10 tackles (8 solo), including 1.0 TFL, and added 2 special teams stops at Ten. (10/11/15). Became the first Bills defensive back to record 10+ tackles in three straight contests since George Wilson in 2011
- Set a career-high with 13 tackles (8 solo) vs. NYG (10/4/15)

S COREY GRAHAM 24

						GRAH	AM'S (CARE	ER ST	ATIS	TICS				·				
				1		5			P/	SS DE	FENS	E		F	UMBL	ES	DEF S	NAPS	ST
Year	Team	GP/S	Total	Solo	Asst	TFL	Sacks	Int	Yds	Lg	TD	PD	Hur	FF	FR	Yds	No	Pct	No
2007	Chicago	13/0	0	0	0	0.0	0.0	0	0		0	0	0	0	0	0	N/A	N/A	20
2008	Chicago	16/9	93	73	20	3.0	0.0	1	6	6	0	6	0	1	1	0	N/A	N/A	14
2009	Chicago	16/1	18	14	4	0.0	0.0	0	0		0	4	1	0	0	0	N/A	N/A	23
2010	Chicago	16/0	0	0	0	0.0	0.0	0	0		0	0	0	0	0	0	N/A	N/A	25
2011	Chicago	16/0	5	4	1	0.0	0.0	3	11	10	0	3	1	1	0	0	N/A	N/A	22
2012	Baltimore	16/8	54	36	18	1.0	0.0	2	20	20	0	8	0	1	0	0	574	50%	6
2013	Baltimore	16/5	68	51	17	5.0	1.0	4	28	28	0	12	2	1	0	0	687	64%	5
2014	Buffalo	16/9	77	59	18	0.0	0.0	2	75	45	0	16	0	0	1	0	778	72%	6
2015	Buffalo	16/16	122	91	31	4.0	1.0	2	60	44t	1	4	8	0	2	29	980	90%	5
2016	Buffalo	16/16	82	57	25	2.0	1.0	1	0	0	0	6	1	0	1	0	1052	98%	5
2017	Philadelphia	14/1	47	32	15	1.0	0.0	2	73	59	0	6	4	0	0	0	370	36%	10
Totals		171/65	566	417	149	16.0	3.0	17	273	59	1	65	17	4	5	29			141
							Ρ	LAYC	OFFS										
2010	Chicago	2/0	0	0	0	0.0	0.0	0	0		0	0	0	0	0	0	N/A	N/A	2
2012	Baltimore	4/4	32	20	12	0.0	0.5	2	39	39t	1	7	2	0	0	0	328	99%	0
2017	Philadelphia	2/0	8	7	1	0.0	0.0	1	0	0	0	1	0	0	0	0	59	45%	1
Totals	·	8/4	33	21	12	0.0	0.5	2	39	39t	1	7	2	0	0	0			2
					4	DDIT	IONAL	CAR	EER S	TATI	STIC	5							

Kick Returns: 1 for 7 yards on 12/23/12 vs. NYG Special Teams Fumble Recoveries: 1 - (12/20/15 at Was.)

	CAREER	HIGHS
Total Tackles	13	2x, last: 10/4/15 vs. NYG
Solo Tackles	12	11/30/08 at Min.
Sacks	1.0	3x, last: 9/25/16 vs. Ari.
INTs	2	2x, last: 11/24/13 vs. NYJ
PDs	3	6x, last: 9/25/16 vs. Ari.
FFs	1	4x, last: 9/29/13 at Buf.
FRs	1	5x, last: 10/9/16 at LAR

	TOUCHDOWNS	
Date	Opponent	TDs
10/25/15	at Jacksonville Jaguars (L, 31-34)	44-yard INT
1/12/13	at Denver Broncos (AFC Div.) (W, 38-35)	39-yard INT



CAREER HIGHLIGHTS (Continued)

2014 - BUFFALO BILLS (16/9)

- Played in all 16 games (nine starts) and recorded a careerhigh 16 PDs, marking his second consecutive season with double-digit passes defensed
- Made his first career start at safety vs. NE (10/12/14)
- Started at cornerback in his Buffalo debut at Chi. (9/7/14). Picked off Jay Cutler in the second quarter and returned it for a career-long 43 yards

2013 - BALTIMORE RAVENS (16/5)

- Appeared in all 16 contests (five starts) and led the Ravens with a career-high 4 INTs
- Registered a career-high-tying 2 INTs in a 19-3 victory vs. NYJ (11/24/13)

2012 - BALTIMORE RAVENS (16/8, 4/4)

- Finished tied for 2nd on the team with 32 tackles in the postseason. Also posted a team-leading 7 PDs, 2 INTs (returned 1 for a TD) and a half-sack
- Produced 8 tackles (7 solo), a team-leading 3 PDs and tied a playoff-franchise record with 2 INTs in the 38-35 doubleovertime win in the Divisional game at Den. (1/12/13). Returned his first INT 39 yards for a TD, while his second INT in overtime set up Justin Tucker's game-winning FG

2011 · CHICAGO BEARS (16/0)

 Earned his first **Pro Bowl** nod as a special teamer after leading the Bears with 22 special teams tackles

S COREY GRAHAM 24

	2	201	7 GAN	4E-E	3Y-G	AME	ST/	ATIS	STIC	:S		
Date	Орр		GP/S	Tot	Solo	Sk	Int	PD	FF	FR	Snaps	Pct
Sep 10	at Was	W	1/0	2	1	0.0	0	0	0	0	18	29%
Sep 17	at KC	L	1/0	5	3	0.0	0	0	0	0	41	77%
Sep 24	NYG	W	0/0			INAC	CTIVE	(HA	MST	RIN	G)	
Oct 1	at LAC	W	0/0			INAC	CTIVE	(HA	MST	RIN	G)	
Oct 8	Ari	W	1/0	3	1	0.0	0	0	0	0	40	67%
Oct 12	at Car	W	1/0	0	0	0.0	0	1	0	0	7	9%
Oct 23	Was	W	1/0	7	4	0.0	1	1	0	0	32	50%
Oct 29	SF	W	1/0	2	1	0.0	0	0	0	0	14	21%
Nov 5	Den	W	1/0	3	3	0.0	0	1	0	0	18	28%
Nov 19	at Dal	W	1/0	1	0	0.0	0	0	0	0	10	16%
Nov 26	Chi	W	1/0	4	3	0.0	1	1	0	0	20	36%
Dec 3	at Sea	L	1/0	3	3	0.0	0	0	0	0	23	37%
Dec 10	at LAR	W	1/0	0	0	0.0	0	0	0	0	10	21%
Dec 17	at NYG	W	1/0	9	7	0.0	0	2	0	0	54	61%
Dec 25	Oak	W	1/0	2	1	0.0	0	0	0	0	15	22%
Dec 31	Dal	L	1/1	6	5	0.0	0	0	0	0	68	100%
Totals			14/1	47	32	0.0	2	6	0	0	370	36%
				P	LAY	OFF	5					
Jan 13	Atl	W	1/0	1	1	0.0	0	0	0	0	24	38%
Jan 21	Min	W	1/0	7	6	0.0	1	1	0	0	35	52%
Feb 4	at NE											
Totals			2/0	8	7	0.0	1	1	0	0	59	45%

CAREER HIGHLIGHTS (Continued)

 Recorded interceptions in three consecutive games: 11/13/11 vs. Det, 11/20/11 vs. SD, 11/27/11 at Oak.

2010 · CHICAGO BEARS (16/0, 2/0)

 Earned USA Today's All-Joe Team honors (players who are critical to their team but don't receive Pro Bowl nods) after leading the NFL with a career-high 25 special teams stops

2009 - CHICAGO BEARS (16/1)

Finished second on the team with 23 special teams tackles

2008 · CHICAGO BEARS (16/9)

 Ranked 5th on the team with 93 tackles and tied for 3rd with 14 special teams stops

2007 · CHICAGO BEARS (13/0)

 Produced the 2nd-most special teams tackles (20) on the team. Notched his first career NFL score on a blocked punt that he returned 7 yards for a TD vs. GB (12/23/07)

COLLEGE HIGHLIGHTS

- Holds University of New Hampshire school record and ranks 7th all-time in Division I-AA history with 1,787 yards on 65 kickoff returns (27.5 avg.) and 3 TDs in four seasons with the Wildcats (2003-06). His 27.5-yard average ranks 2nd in Atlantic 10 Conference history
- Only player in UNH annals to score a TD on an interception, kickoff return and punt return during a career

	201	6 G	AME-	BY-	GAM	E ST	ATI	STI	cs (BU	F)	
Date	Opp		GP/S	Tot	Solo	Sk	Int	PD	FF	FR	Snaps	Pct
Sep 11	at Bal	L	1/1	1	1	0.0	0	0	0	0	68	100%
Sep 15	NYJ	L	1/1	4	3	0.0	0	0	0	0	74	100%
Sep 25	Ari	W	1/1	4	4	1.0	1	3	0	0	82	100%
Oct 2	at NE	W	1/1	2	1	0.0	0	0	0	0	56	100%
Oct 9	at LAR	W	1/1	4	4	0.0	0	0	0	1	66	100%
Oct 16	at SF	W	1/1	8	5	0.0	0	0	0	0	51	84%
Oct 23	at Mia	L	1/1	8	7	0.0	0	0	0	0	72	99%
Oct 30	NE	L	1/1	1	1	0.0	0	0	0	0	68	100%
Nov 7	at Sea	L	1/1	6	3	0.0	0	0	0	0	47	100%
Nov 20	at Cin	W	1/1	6	4	0.0	0	1	0	0	73	100%
Nov 27	Jax	W	1/1	6	4	0.0	0	0	0	0	68	100%
Dec 4	at Oak	L	1/1	11	6	0.0	0	1	0	0	71	100%
Dec 11	Pit	L	1/1	8	4	0.0	0	1	0	0	72	96%
Dec 18	Cle	W	1/1	3	3	0.0	0	0	0	0	58	100%
Dec 24	Mia	L	1/1	7	5	0.0	0	0	0	0	68	99%
Jan 1	at NYJ	L	1/1	5	4	0.0	0	0	0	0	58	94%
Totals			16/16	82	57	1.0	1	6	0	1	1052	98%

	201	5 G	AME-	BY-	GAM	E ST	ATI	STI	cs (BU	F)	
Date	Орр		GP/S	Tot	Solo	Sk	Int	PD	FF	FR	Snaps	Pct
Sep 13	Ind	W	1/1	1	1	0.0	0	0	0	0	1	1%
Sep 20	NE	L	1/1	9	6	0.0	0	0	0	0	83	97%
Sep 27	at Mia	W	1/1	12	10	0.0	0	0	0	0	76	100%
Oct 4	NYG	L	1/1	13	8	1.0	0	0	0	0	69	97%
Oct 11	at Ten	W	1/1	10	8	0.0	0	0	0	0	67	97%
Oct 18	Cin	L	1/1	7	4	0.0	0	0	0	0	60	98%
Oct 25	at Jax	L	1/1	9	8	0.0	1	1	0	0	60	90%
Nov 8	Mia	W	1/1	8	8	0.0	0	0	0	0	68	99%
Nov 12	at NYJ	W	1/1	5	3	0.0	1	1	0	0	59	100%
Nov 23	at NE	L	1/1	7	3	0.0	0	0	0	0	67	100%
Nov 29	at KC	L	1/1	5	4	0.0	0	0	0	0	61	98%
Dec 6	Hou	W	1/1	3	2	0.0	0	1	0	0	76	100%
Dec 13	at Phi	L	1/1	9	8	0.0	0	0	0	0	74	96%
Dec 20	at Was	L	1/1	8	5	0.0	0	0	0	0	56	98%
Dec 27	Dal	W	1/1	11	8	0.0	0	0	0	0	54	92%
Jan 3	NYJ	W	1/1	5	5	0.0	0	1	0	0	49	86%
Totals			16/16	122	91	1.0	2	4	0	0	980	90%





LB KAMU GRUGIER-HILL 54

6-2 | 220 @ 2nd Year BORN: May 16, 1994 (Age 23)

Honolulu, 🕁 Hawaii

Kamehameha High School



EASTERN

Eastern Illinois D6a-16 (208th overall) by New England Acquired: W (NE) 2016

EAGLES LEADERS 2017 Special Teams Tackles

19	Kamu Grugier-Hill
10	Corey Clement
10	Najee Goode
10	Corey Graham

THREE STEP DROP

Hobbies: Surfing and going to the beach If he could be a superhero: Incredible Hulk Biggest pet peeve: Making plans with

someone who doesn't follow through Funniest Eagle: Lane Johnson First jersey owned: Randy Moss, Vikings Favorite teams/athletes growing up: San Francisco 49ers, Brian Dawkins


and Randy Moss

Favorite athletes to watch now: Steph Curry and Lionel Messi Favorite food: Hawaiian foods, especially Laulau [pig wrapped in a luau leaf] Favorite movies: Horrible Bosses 1 and 2, Wedding Crashers Favorite TV show: Shark Tank Kamu Grugier-Hill (pronounced KAH-moo GREW-jay HILL) was acquired by the Eagles off waivers from the New England Patriots on Sept. 4, 2016, following the 53-man roster cutdown. Originally a sixth-round draft choice of the Patriots in 2016, Grugier-Hill

played in 49 games at Eastern Illinois and earned first-team Ohio Valley Conference accolades as a junior and senior. A special teams standout with the Eagles, Grugier-Hill led the team in 2017 with 19 ST tackles and was named a Pro Bowl alternate.

BIRDSEED

- The son of Elina Grugier-Bell. Has three siblings: two older brothers and one older sister
- Started playing football as a junior in high school. Began playing because one of his best friends suggested he try out for the team. Before he began playing football, he played soccer and volleyball. Started playing soccer at the age of 4
- Was a safety and punter at Kamehameha (HI) High School. Totaled 86 tackles and 5 sacks as a senior in 2011. Was named first-team All-Interscholastic League
- Earned his degree in kinesiology from Eastern Illinois



CAREER HIGHLIGHTS

2017 · PHILADELPHIA EAGLES (16/0, Playoffs: 2/0)

- Finished the regular season with a teamhigh 19 special teams tackles. Was named a Pro Bowl alternate
- Recorded a career-high 4 tackles on defense vs. Dal.. (12/31/17)
- Had an impact game on special teams in the Eagles' 34-29 win at NYG (12/17/17). With the Eagles trailing 14-20 in the second quarter, blocked a punt deep in New York territory to help set up a **Trey Burton** TD that gave Philadelphi a 21-20 lead. Also notched 4 special teams tackles, the most by an Eagle in a single-game this season

Following an early injury to K **Jake Elliott** at Dal. (11/19/17), stepped forward to handle kickoff duties for the remainder of the game. Kicked off 4 times and registered 1 touchback

LB KAMU GRUGIER-HILL 54



					GR	UGIE	R-HILĽ	'S CA	REER	STA	risti	CS							
				1		5			P/	SS DE	FENS	E		F	UMBL	ES	DEF S	NAPS	ST
Year	Team	GP/S	Total	Solo	Asst	TFL	Sacks	Int	Yds	Lg	TD	PD	Hur	FF	FR	Yds	No	Pct	No
2016	Philadelphia	12/0	1	1	0	1	0.0	0	0		0	0	0	0	0	0	1	0%	5
2017	Philadelphia	16/0	9	8	1	0	0.0	0	0		0	0	0	0	0	0	85	8%	19
Totals		28/0	10	9	1	1	0.0	0	0		0	0	0	0	0	0			24
							Ρ	LAYC	OFFS										
2017	Philadelphia	2/0	0	0	0	0	0.0	0	0		0	0	0	0	0	0	0	0%	0
Totals	•	2/0	0	0	0	0	0.0	0	0		0	0	0	0	0	0			0
	ADDITIONAL CAREER STATISTICS																		

Blocked Punts: 1 in 2017 at NYG (12/17)

	2	201	7 GAN	1E-I	3Y-G	AME	ST/	ATIS	STIC	S		
Date	Opp		GP/S	Tot	Solo	Sk	Int	PD	FF	FR	Snaps	Pct
Sep 10	at Was	W	1/0	0	0	0.0	0	0	0	0	0	0%
Sep 17	at KC	L	1/0	0	0	0.0	0	0	0	0	0	0%
Sep 24	NYG	W	1/0	0	0	0.0	0	0	0	0	0	0%
Oct 1	at LAC	W	1/0	0	0	0.0	0	0	0	0	0	0%
Oct 8	Ari	W	1/0	1	1	0.0	0	0	0	0	7	12%
Oct 12	at Car	W	1/0	0	0	0.0	0	0	0	0	0	0%
Oct 23	Was	W	1/0	0	0	0.0	0	0	0	0	0	0%
Oct 29	SF	W	1/0	0	0	0.0	0	0	0	0	0	0%
Nov 5	Den	W	1/0	1	1	0.0	0	0	0	0	10	16%
Nov 19	at Dal	W	1/0	0	0	0.0	0	0	0	0	0	0%
Nov 26	Chi	W	1/0	2	2	0.0	0	0	0	0	11	20%
Dec 3	at Sea	L	1/0	0	0	0.0	0	0	0	0	2	3%
Dec 10	at LAR	W	1/0	0	0	0.0	0	0	0	0	0	0%
Dec 17	at NYG	W	1/0	1	1	0.0	0	0	0	0	2	2%
Dec 25	0ak	W	1/0	0	0	0.0	0	0	0	0	0	0%
Dec 31	Dal	L	1/0	4	3	0.0	0	0	0	0	53	78%
Totals			16/0	9	8	0.0	0	0	0	0	85	8%
				P	LAY	OFF:	5					
Jan 13	Atl	W	1/0	0	0	0.0	0	0	0	0	0	0%
Jan 21	Min	W	1/0	0	0	0.0	0	0	0	0	0	0%
Feb 4	at NE											
Totals			2/0	0	0	0.0	0	0	0	0	0	0%



CAREER HIGHLIGHTS (Continued)

- Recorded 3 special teams tackles vs. Was. (10/23/17) and at Car. (10/12/17)
- Saw his first defensive action of the season vs. Ari. (10/8/17) and recorded one solo tackle

2016 · PHILADELPHIA EAGLES (12/0)

- Finished his rookie year with 5 special teams tackles and one tackle on defense
- Made his first career tackle in the NFL when he dropped Browns RB Duke Johnson Jr. for a 6-yard loss on a fake punt vs. Cle. (9/11/16)

COLLEGE HIGHLIGHTS

- Played in 49 games (27 starts) for the Eastern Illinois Panthers and finished his career with 236 tackles (136 solo), nine sacks, six interceptions, nine passes defensed, four forced fumbles and five fumble recoveries
- Made 10 starts as a senior in 2015 and was named first-team Ohio Valley Conference after compiling 70 tackles (50 solo) and a career-high 6.5 sacks. Also registered an interception and set a single-season career-high with three fumble recoveries
- Appeared in 12 games (11 starts) as a junior in 2014 and garnered first-team OVC accolades after leading the team with a career-high 97 tackles (47 solo). Also notched 1.5 sacks, two FFs, two FRs recoveries and three INTs. Was named the OVC Defensive Player of the Week after he compiled 19 tackles in a win at Tennessee Tech (11/1/14)

TRANSACTIONS

2016	Drafted by NE in 6th round (208th overall)
9/3/16	Waived by NE
9/4/16	Acquired off waivers by PHI

WR MACK HOLLINS 10

6-4 221 🕷 Rookie BORN: Sept. 16, 1993 (Age 24)

Rockville. Maryland Wootten 🏠 **High School**



North Carolina D4a-17 (118th overall) by Philadelphia

THREE STEP DROP

Dream job: Own a worldrenowned aquarium

Interesting pets: Owned a python and boa during high school and bred African Cichlid fish. "My dad had a lion growing up, so we've had it all."

Favorite TV shows: Good Times, Sanford & Son

Would most like to own: Motorcycle

Favorite activity: Fishing

RECEIVING TOUCHDOWNS UNIVERSITY OF NORTH CAROLINA HISTORY

NICKS

21





QUINSHAD DAVIS (2012-15) 25

HAKEEM MACK HOLLINS (2006-08) (2013-16) 20



Mack Hollins was drafted by the Eagles in the 4th round (118th overall) of the 2017 NFL Draft. Originally from Rockville. MD. Hollins made North Carolina's football team as a walk-on and finished his career as one of the Tar Heels' top all-time receivers. Hollins set the UNC career record with 20.6 yards per reception while his 20 career receiving TDs ranked 3rd in school history.

YARDS PER RECEPTION NCAA PLAYERS (2015-16)

Jalen Robinette (AF)	26.2
Shelton Gibson (WVU)	23.0
Mack Hollins (UNC)	22.9

NCAA PLAYERS IN 2015

Mack Hollins (UNC)	24.8
Jalen Robinette (AF)	24.7
Shelton Gibson (WVU)	24.0

Hollins led North Carolina with a career-high 8 receiving TDs in back-to-back seasons from 2014-15. Among ACC players, only Virginia Tech's Isaiah Ford had more receiving TDs (17) in that span.

CAREER HIGHLIGHTS

2017 · PHILADELPHIA EAGLES (16/0, 2/0)

- Caught a 64-yard TD in the 34-24 Monday Night Football victory vs. Was. (10/23/17), marking the longest TD reception by an Eagles rookie since Hank Baskett (89-yard TD) on 12/31/06 vs. Atlanta
- Totaled a career-high 38 yards on 2 receptions in the 28-23 win at Car. (10/12/17), including a career-long 20-yard reception
- Posted the first receptions of his NFL career at KC (9/17/17), finishing with 3 catches for 32 yards. Also added 1 special teams tackle

.

WR MACK HOLLINS 10

	HOLLINS' CAREER STATISTICS									
				REC	OFF S	OFF SNAPS				
Year	Team	GP/S	No	Yards	Avg	Lg	TD	No	Pct	Т
2017	Philadelphia	16/0	16	226	14.1	64t	1	287	25%	5
Totals	·	16/0	16	226	14.1	64t	1			5
			PL	AYOFF	S					
2017	Philadelphia	2/0	1	9	9.0	9	0	31	23%	0
Totals		2/0	1	9	9.0	9	0			0

	2	201	7 GAN	1E-B`	Y-GAN	1E ST	ATIS	FICS		
Date	Орр		GP/S	Rec	Yds	Avg	Lg	TD	Snaps	Pct
Sep 10	at Was	W	1/0	0	0			0	5	7%
Sep 17	at KC	L	1/0	3	32	10.7	13	0	17	22%
Sep 24	NYG	W	1/0	0	0			0	8	11%
Oct 1	at LAC	W	1/0	0	0			0	9	11%
Oct 8	Ari	W	1/0	0	0			0	14	21%
Oct 12	at Car	W	1/0	2	38	19.0	20	0	9	15%
Oct 23	Was	W	1/0	1	64	64.0	64t	1	8	12%
Oct 29	SF	W	1/0	2	30	15.0	24	0	18	26%
Nov 5	Den	W	1/0	1	8	8.0	8	0	30	43%
Nov 19	at Dal	W	1/0	1	7	7.0	7	0	10	16%
Nov 26	Chi	W	1/0	2	12	6.0	8	0	38	49%
Dec 3	at Sea	L	1/0	1	10	10.0	10	0	17	23%
Dec 10	at LAR	W	1/0	0	0			0	38	42%
Dec 17	at NYG	W	1/0	0	0			0	13	19%
Dec 25	Oak	W	1/0	0	0			0	9	13%
Dec 31	Dal	L	1/0	3	25	8.3	12	0	44	75%
Totals			16/0	16	226	14.1	64t	1	287	25%
				PL	AYOF	FS				
Jan 13	Atl	W	1/0	1	9	9.0	9	0	16	24%
Jan 21	Min	W	1/0	0	0			0	15	23%
Feb 4	at NE									
Totals			2/0	1	9	9.0	9	0	31	23%



	CAREER HIGHS										
Receptions	3	9/17/17 at KC									
Receiving Yards	64	10/23/17 vs. Was.									
Receiving Long	64t	10/23/17 vs. Was.									
Receiving TDs	1	10/23/17 vs. Was.									

COLLEGE HIGHLIGHTS

- Came to UNC as a walk-on and finished his career as one of the top receivers in school history. Totaled 81 receptions for 1,667 yards (20.6 avg.) and 20 TDs. His 20 career receiving TDs rank 3rd all-time in Tar Heels history
- Set the UNC career record for yards per reception (20.6 avg.). Led the NCAA in yards per reception (24.8 avg.) as a junior in 2015
- Named to second-team All-ACC after finishing the season with 30 catches for a team-high 745 yards and 8 TDs as a junior in 2015
- As a sophomore in 2014, collected honorable mention All-ACC accolades after finishing with 35 catches for a team-high 613 yards and 8 TDs

TRANSACTIONS

2017 Drafted by PHI in 4th round (118th overall) *Signed 4-year contract*

EXOTIC ANIMALS

Hollins, whose dream job is to own a world-renowned aquarium, has been interested in exotic animals for quite some time. He is the owner of two snakes – a Ball Python and a Sunglow Boa – and has previously owned turtles. He also breeds African Cichlid fish. However, Hollins' father, Richard, might have the most interesting pet story in their family.

"My dad had a lion growing up. His dad had it in a big cage in his yard. I guess in Ohio the permits aren't as difficult to get exotic animals. I don't know how Philly will feel about some of the exotic animals, but I might have to get a couple."

WALK-ON STORY

Hollins, who served four terms as a special teams captain at North Carolina, originally joined the Tar Heels football team as a walk-on and finished his career as one of the top receivers in school history, totaling 81 receptions for 1,667 yards (20.6 avg.) and 20 TDs. Hollins credits taking advantage of special teams opportunities for leading to his on-field success in college.

"Special teams is really the way I got on the field. You have one opportunity, one play, to make a difference, and I take that play very seriously. It's either field position or it's points, so it's just as important as any offensive or defensive snap."

BIRDSEED

Hollins is the son of Karyn and Richard Hollins. Hollins prepped at Wootton High School (Rockville, MD), where he played wide receiver and on defense and also participated in basketball and lacrosse. He also spent a postgrad year at Fork Union Military Academy (Fork Union, VA). Hollins graduated from the University of North Carolina with a degree in exercise and sport science.





NFL



St. Matthews. **South Carolina** 1

Calhoun County High School



South Carolina D2-12 (45th overall) by Chicago Acquired: FA (Chi) 2017

THREE STEP DROP

First job: Doing inventory at a kids school at the mall

Desired talent: Ability to sing

If he could play another sport, what position/team: Point guard or shooting guard, Chicago Bulls

Best player he ever lined up against: "Myself, because you have to beat yourself first before you do anything else."

Player he models his game after: **Randv Moss**

Favorite movie: Friday

Favorite TV shows: **Power and Game of Thrones**

Favorite meal: Lasagna

Three favorite throwback jerseys: Michael Jordan, Chicago Bulls; Penny Hardaway, Orlando Magic; Kobe Bryant, Los **Angeles Lakers**

A premier talent at WR, Alshon Jeffery originally signed a one-year contract with the Philadelphia Eagles during the 2017 offseason and signed a four-year contract extension with the Eagles on Dec. 2, 2017. Jeffery was originally selected by the Chicago Bears in the 2nd round (45th overall) of the 2012 NFL Draft and was named to the 2014 Pro Bowl. **2017 RECEIVING TDS WIDE RECEIVERS IN 2017** DeAndre Hopkins (Hou.) Davante Adams (GB) Antonio Brown (Pit.) Alshon Jefferv (Phi.) Marvin Jones Jr. (Det.) Jarvis Landry (Mia.) **2017 RECEIVING TDS** NFL PLAYERS IN NOV. & DEC. Alshon Jeffery (Phi.) Doug Baldwin (Sea.) Antonio Brown (Pit.) Jimmy Graham (Sea.) DeAndre Hopkins (Hou.) Marvin Jones Jr. (Det.) Jarvis Landry (Mia.)

CAREER HIGHLIGHTS

Sammy <u>Watkins (LAR)</u>

13

10

9 9

9

9

6

6

6

6

6

6

6

6

- Among NFL players with at least 300 receptions since 2013, ranks 4th in yards per catch (14.8), behind T.Y. Hilton (15.7), Julio Jones (15.3) and Mike Evans (14.8)
- Has posted the 9th-most receiving yards (4,971) in the NFL since 2013, trailing only Antonio Brown (7,848), Julio Jones (6,897), Demaryius Thomas (6,385), T.Y. Hilton (5,966), DeAndre Hopkins (5,865), A.J. Green (5,806), Larry Fitzerald (5,132) and Golden Tate (5,122)
- Became the 5th Eagle to record multiple receiving TDs in a playoff game when he caught 2 TD passes in the NFC Championship Game vs. Min. (1/21/18). Joined Brent Celek, Chad Lewis, Fred Barnett and Harold Carmichael as the only Eagles to accomplish the feat

2017 · PHILADELPHIA EAGLES (16/16, Playoffs: 2/2)

Hauled in 5 catches for 85 yards including TDs of 53 and 5 yards in the NFC Championship Game vs. Min. (1/21/18). Marked the 4th multi-TD game of his career

	JEFF	ERY'S	CAR	EER S	TATIS	STIC	5		-
				REC		OFF SNAPS			
Year	Team	GP/S	No	Yards	Avg	Lg	TD	No	Pct
2012	Chicago	10/6	24	367	15.3	55	3	431	41%
2013	Chicago	16/14	89	1421	16.0	80t	7	963	91%
2014	Chicago	16/16	85	1133	13.3	74	10	957	90%
2015	Chicago	9/8	54	807	14.9	50	4	502	46%
2016	Chicago	12/12	52	821	15.8	54	2	692	69%
2017	Philadelphia	16/16	57	789	13.8	53t	9	927	82%
Totals		79/72	361	5338	14.8	80t	35		
		P	PLAY	0FFS					
2017	Philadelphia	2/2	9	146	16.2	53t	2	115	87%
Totals		2/2	9	146	16.2	53t	2		
	ADDIT	IONAL	CAR	EER S	TATI	STIC	S		
Rushin	Rushing: (22-138, 6.3 avg.) - 2013 (16-105, 6.6 avg.); 2014 (6-33, 5.5 avg.)								
Fumbles/Lost: (5/1) - 2013 (3/1); 2014 (1/0); 2015 (1/0)									
2-Point Conversions: (3 Rec.) - 1 at Was. (9/10/17); 1 vs. SF (10/29/17);									
1 at Da	l. (11/19/17)								
Passes	Defensed: (1)	- 1 vs. Sl	F (10/:	29/17)					

	CAREER	HIGHS
Receptions	12	12/1/13 at Min.
Receiving Yards	249	12/1/13 at Min.
Receiving Long	80t	12/1/13 at Min.
Receiving TDs	2	3x, last: 11/5/17 vs. Den.
	2	Playoffs: 1/21/18 vs. Min.

	100+ YARD GAMES (1	3)		
Date	Opponent	Yards	Rec	TDs
12/1/13	at Minnesota Vikings (L, 20-23)	249	12	2
10/6/13	vs. New Orleans Saints (L, 18-26)	218	10	1
11/9/15	at San Diego Chargers (W, 22-19)	151	10	0
10/18/15	at Detroit Lions (L, 34-37)	147	8	1
10/12/14	at Atlanta Falcons (W, 27-13)	136	5	0
11/16/14	vs. Minnesota Vikings (W, 21-13)	135	11	1
11/1/15	vs. Minnesota Vikings (L, 20-23)	116	10	1
11/10/13	vs. Detroit Lions (L, 19-21)	114	9	0
12/13/15	vs. Washington Redskins (L, 21-24)	107	6	1
9/29/13	at Detroit Lions (L, 32-40)	107	5	1
9/11/16	at Houston Texans (L, 14-23)	105	4	0
9/22/14	at New York Jets (W, 27-19)	105	8	0
10/20/13	at Washington Redskins (L, 41-45)	105	4	0

	2	201	7 GAN	1E-B`	Y-GAN	IE ST	ATIS	rics		
Date	Орр		GP/S	Rec	Yds	Avg	Lg	TD	Snaps	Pct
Sep 10	at Was	W	1/1	3	38	12.7	24	0	60	88%
Sep 17	at KC	L	1/1	7	92	13.1	18	1	61	85%
Sep 24	NYG	W	1/1	4	56	14.0	19	0	67	88%
Oct 1	at LAC	W	1/1	3	29	9.7	13	1	68	86%
Oct 8	Ari	W	1/1	3	31	10.3	16	0	53	79%
Oct 12	at Car	W	1/1	4	71	17.8	37	0	56	90%
Oct 23	Was	W	1/1	2	37	18.5	24	0	53	82%
Oct 29	SF	W	1/1	2	62	31.0	53t	1	48	69%
Nov 5	Den	W	1/1	6	84	14.0	32t	2	49	71%
Nov 19	at Dal	W	1/1	4	67	16.8	22	1	47	73%
Nov 26	Chi	W	1/1	5	52	10.4	16	1	67	86%
Dec 3	at Sea	L	1/1	4	61	15.3	23	0	70	93%
Dec 10	at LAR	W	1/1	5	52	10.4	15	1	86	95%
Dec 17	at NYG	W	1/1	4	49	12.3	19	1	61	90%
Dec 25	Oak	W	1/1	0	0			0	63	93%
Dec 31	Dal	L	1/1	1	8	8.0	8	0	18	31%
Totals	,		16/16	57	789	13.8	53t	9	927	82%
				PL	AYOF	FS				
Jan 13	Atl	W	1/1	4	61	15.3	21	0	56	84%
Jan 21	Min	W	1/1	5	85	17.0	53t	2	59	91%
Feb 4	at NE									
Totals	Totals			9	146	16.2	53t	2	115	87%

	MULTI-TOUCHDOWN GAMES (4)										
Date	Opponent	TDs									
1/21/18	NFC Champ vs. Minnesota Vikings (38-7)	2									
11/5/17	vs. Denver Broncos (W, 51-23)	2									
11/27/14	at Detroit Lions (L, 17-34)	2									
12/1/13	at Minnesota Vikings (L, 20-23)	2									

CAREER HIGHLIGHTS (Continued)

- Led the offense with 61 receiving yards on 4 receptions (15.3 avg.) in the Divisional Playoff win vs. Atl. (1/13/18). Also tied for the team lead with 4 first downs in the game
- Finished the year with a team-high 9 receiving TDs and ranked 2nd in total points (60)
- Caught three 2-point conversions in 2017 to lead the NFL. The last player to record three 2-point conversions in a single season was **Reggie Bush** in 2007
- Tied for 3rd amongst NFL WRs in receiving TDs (9), marking the second-highest single-season total of his career

BIRDSEED

Jeffery attended Calhoun County HS (St. Matthews, SC), where he was named first-team all-state as a defensive back. As a senior, Jeffery caught 35 passes for 740 yards and 14 TDs, averaged 65 yards on kickoff returns and 35 yards on punt returns with 3 TDs and totaled 50 tackles on defense. Jeffery, who was also a standout basketball player, helped lead Calhoun County to four state titles.



	201	6 (GAME-	BY-G	AME	STATI	STIC	S (C	HI)			
Date	Орр		GP/S	Rec	Yds	Avg	Lg	TD	Snaps	Pct		
Sep 11	at Hou	L	1/1	4	105	26.3	54	0	53	95%		
Sep 19	Phi	L	1/1	5	96	19.2	49	0	50	96%		
Sep 25	at Dal	L	1/1	5	70	14.0	22	0	65	100%		
Oct 2	Det	W	1/1	3 46 15.3 22 0 56 81								
Oct 9	at Ind	L	1/1	5 77 15.4 38 0 61 92%								
Oct 16	Jax	L	1/1	7 93 13.3 26 0 74 939								
Oct 20	at GB	L	1/1	3	33	11.0	11	0	45	94%		
Oct 31	Min	W	1/1	4	63	15.8	34	1	57	93%		
Nov 13	at TB	L	1/1	4	47	11.8	16	0	55	98%		
Nov 20	at NYG	L	0/0		S	USPEN	NDED I	BY NF	Ľ			
Nov 27	Ten	L	0/0		S	USPEN	NDED I	BY NF	L			
Dec 4	SF	W	0/0		S	USPEN	NDED I	BY NF	L			
Dec 11	at Det	L	0/0		S	USPEN	NDED I	BY NF	Ľ			
Dec 18	GB	L	1/1	6 89 14.8 27 1 61 92%								
Dec 24	Was	L	1/1	5	92	18.4	37	0	66	96%		
Jan 1	at Min	L	1/1	1 10 10.0 10 0 49 82%								
Totals			12/12	52	821	15.8	54	2	692	69 %		

CAREER HIGHLIGHTS (Continued)

- Caught his first TD pass from QB Nick Foles at NYG (12/17/17). The score marked the 7th time during a 7-week span that he found the end zone
- Hauled in a 2-yard TD reception on fourth-and-goal late in the 3rd quarter at LAR (12/10/17) to put the Eagles ahead 31-28
- Scored for the 4th week in a row when he hauled in a 8-yard TD with 5 seconds remaining in the first half vs. Chi. (11/26/17)
- Notched a TD for the 3rd straight game at Dal. (11/19/17), marking the first time he has scored in 3+ consecutive games since 2014. Also caught a 2-point conversion
- Led the Eagles with 6 catches for 84 yards and 2 TDs vs. Den. (11/5/17) becoming the first Eagles WR to record a multi-TD game since 2015. Beat Broncos CB Aqib Talib for 32-yard TD on the Eagles' first possession of the game and broke free from Talib again in the third quarter for a 4-yard TD on third-and-goal
- Provided a quick answer following a third quarter TD by the 49ers that cut the Eagles' lead to 20-7 vs. SF (10/29/17). Three plays after the score, lept over 49ers CB Ahkello Witherspoon at the 25-yard line and raced down the sideline for a 53-yard touchdown. Also registered his second 2-point conversion of the season in the 2nd quarter
- Late in the 3rd quarter at Car. (10/12/17) hauled in a season-long 37-yard reception from Wentz to move the Eagles deep into Panthers' territory. Two plays later, Wentz connected with WR **Nelson Agholor** on a 24-yard TD that put Philadelphia up 28-16. Led the Eagles with 71 receiving yards on 4 catches (17.8 avg.)
- Capped the Eagles' first drive of the game at LAC (10/1/17) with an 8-yard TD reception from Wentz

2015 GAME-BY-GAME STATISTICS (CHI)														
Date	Орр		GP/S	Rec	Yds	Avg	Lg	TD	Snaps	Pct				
Sep 13	GB	L	1/0	5 78 15.6 25 0 56										
Sep 20	Ari	L	0/0	INACTIVE (CALF, HAMSTRING)										
Sep 27	at Sea	L	0/0	INACTIVE (HAMSTRING)										
Oct 4	0ak	W	0/0		INACTIVE (HAMSTRING)									
Oct 11	at KC	W	0/0	INACTIVE (HAMSTRING)										
Oct 18	at Det	L	1/1	8	147	18.4	45	1	69	86%				
Nov 1	Min	L	1/1	10 116 11.6 28 1 58 9										
Nov 9	at SD	W	1/1	10	151	15.1	47	0	63	88%				
Nov 15	at StL	W	1/1	3	23	7.7	10	0	35	54%				
Nov 22	Den	L	0/0			INACT	IVE (GI	ROIN)						
Nov 26	at GB	W	1/1	7	90	12.9	22	0	60	90%				
Dec 6	SF	L	1/1	4	85	21.3	31	0	75	96%				
Dec 13	Was	L	1/1	6	107	17.8	50	1	56	95%				
Dec 20	at Min	L	1/1	1	10	10.0	10t	1	30	47%				
Dec 27	at TB	W	0/0	INACTIVE (HAMSTRING)										
PLACED ON INJURED RESERVE (HAMSTRING) ON 12/30/15														
Totals			9/8	54	807	14.9	50	4	502	46%				

	201	4 (GAME-	BY-G	AME	STATI	STIC	S (C	HI)	
Date	Орр		GP/S	Rec	Yds	Avg	Lg	TD	Snaps	Pct
Sep 7	Buf	L	1/1	5	71	14.2	44	0	36	49%
Sep 14	at SF	W	1/1	3	47	15.7	29	0	54	92%
Sep 22	at NYJ	W	1/1	8	105	13.1	42	0	61	92%
Sep 28	GB	L	1/1	4	39	9.8	13	1	64	82%
Oct 5	at Car	L	1/1	6	97	16.2	31	1	63	98%
Oct 12	at Atl	W	1/1	5	136	27.2	74	0	68	93%
Oct 19	Mia	L	1/1	2	9	4.5	5	0	51	96%
Oct 26	at NE	L	1/1	5	59	11.8	22	1	68	99%
Nov 9	at GB	L	1/1	6	63	10.5	22	0	65	93%
Nov 16	Min	W	1/1	11	135	12.3	34	1	74	96%
Nov 23	ТВ	W	1/1	3	22	7.3	16	1	54	95%
Nov 27	at Det	L	1/1	9	71	7.9	26	2	50	78%
Dec 4	Dal	L	1/1	6	95	15.8	27t	1	66	96%
Dec 15	NO	L	1/1	4	78	19.5	35	1	60	100%
Dec 21	Det	L	1/1	6	72	12.0	20t	1	63	98%
Dec 28	at Min	L	1/1	2	34	17.0	19	0	60	98%
Totals	Totals		16/16	85	1133	13.3	74	10	957	90%







	201	20	GAME-	-BY-G	AME	STATI	STIC	s (c i	HI)			
Date	Орр		GP/S	Rec	Yds	Avg	Lg	TD	Snaps	Pct		
Sep 9	Ind	W	1/0	3	80	26.7	42t	1	41	54%		
Sep 13	at GB	L	1/0	1	7	7.0	7	0	37	62%		
Sep 23	StL	W	1/1	5	5 45 9.0 10 0 51					74%		
Oct 1	at Dal	W	1/0	3 32 10.7 16 0 41 75%								
Oct 7	at Jax	W	1/1	2 20 10.0 10t 1 44 59%								
Oct 22	Det	W	0/0	INACTIVE (HAND)								
Oct 28	Car	W	0/0	INACTIVE (HAND)								
Nov 4	at Ten	W	0/0			INACT	IVE (H	AND)				
Nov 11	Hou	L	0/0			INACT	IVE (H	AND)				
Nov 19	at SF	L	1/0	2	15	7.5	9	0	26	44%		
Nov 25	Min	W	0/0			INACT	IVE (K	NEE)				
Dec 2	Sea	L	0/0			INACT	IVE (K	NEE)				
Dec 9	at Min	L	1/1	3	57	19.0	30	1	57	73%		
Dec 16	GB	L	1/1	0	0			0	43	80%		
Dec 23	at Ari	W	1/1	1 35 35.0 35 0 38 62%						62%		
Dec 30	at Det	W	1/1	4 76 19.0 55 0 53 77%								
Totals			10/6	24	367	15.3	55	3	431	41%		

CAREER HIGHLIGHTS (Continued)

- Caught a 19-yard pass from Wentz and ducked out of bounds at the Giants 43 with 1 second remaining in regulation vs. NYG (9/24/17). The clutch reception set up K Jake Elliott's game-winning, 61-yard field goal that gave the Eagles a 27-24 victory and improved the team's record to 2-0 in the NFC East
- Scored his first touchdown as an Eagle when he hauled in a 16-yard pass from Wentz in the third quarter at KC (9/17/17). The score gave the Eagles their first lead of the game at 10-6. Led the team with 7 receptions and finished second with 92 receiving yards
- Registered 3 catches for 38 yards in his Eagles debut at Was.
 (9/10/17) and snagged a 2-point conversion from QB Carson
 Wentz to bring the final score to 30-17, Philadelphia

	2013 GAME-BY-GAME STATISTICS (CHI)													
Date	Opp		GP/S	Rec	Yds	Avg	Lg	TD	Snaps	Pct				
Sep 8	Cin W		1/0	5	42	8.4	18	0	56	88%				
Sep 15	Min	W	1/1	1	11	11.0	11	0	61	91%				
Sep 22	at Pit	W	1/1	7	51	7.3	9	0	42	68%				
Sep 29	at Det	L	1/1	5	107	21.4	44	1	70	97%				
Oct 6	NO	L	1/1	10	218	21.8	58	1	53	95%				
Oct 10	NYG	W	1/1	1	27	27.0	27	0	56	82%				
Oct 20	at Was	L	1/1	4	105	26.3	35	0	49	89%				
Nov 4	at GB	W	1/1	5	60	12.0	16	1	73	95%				
Nov 10	Det	L	1/1	9	114	12.7	18	0	72	96%				
Nov 17	Bal	W	1/1	7	83	11.9	18	0	61	98%				
Nov 24	at StL	L	1/0	4	42	10.5	18	0	70	89%				
Dec 1	at Min	L	1/1	12	249	20.8	80t	2	64	96%				
Dec 9	Dal	W	1/1	5	84	16.8	26	1	69	96%				
Dec 15	at Cle	W	1/1	5	72	14.4	45t	1	64	96%				
Dec 22	at Phi	L	1/1	6	76	12.7	21	0	53	82%				
Dec 29	GB	L	1/1	3	80	26.7	67	0	50	100%				
Totals			16/14	89	1421	16.0	80t	7	963	91%				

2016 - CHICAGO BEARS (12/12)

 Led the Bears in yards per reception (15.8) and receiving yards per game (68.4) (min. 20 receptions)

2015 · CHICAGO BEARS (9/8)

- Tallied 54 catches for a team-high 807 yards (14.9) and 4 TDs, despite appearing in just nine games
- Registered four games with 100+ receiving yards (147 10/18/15 at Det.; 116 11/1/15 vs. Min.; 151 11/9/15 at SD; 107 12/13/15 vs. Was.). His three consecutive games with 100+ yards tied for Chicago's franchise record

2014 · CHICAGO BEARS (16/16)

- Recorded his second consecutive 1,000+ yard receiving campaign after leading the Bears with 1,133 yards and a career-high 10 TDs on 85 receptions (13.3 avg.)
- Caught TDs in six straight games from 11/16-12/14/14. Became the third player in franchise history to accomplish the feat, joining Curtis Conway (7 in 1995) and Ken Kavanaugh (7 in 1947)

2013 - CHICAGO BEARS (16/14)

- Earned his first trip to the Pro Bowl and was named PFWA's Most Improved Player after registering career highs in receptions (89) and receiving yards (1,421) in 2013
- Set the top two Bears marks for receiving yards in 2013, posting 218 yards vs. NO (10/6/13) and 249 yards at Min. (12/1/13). Became the 8th player in NFL history with multiple 200+ yard receiving performances in a single season
- Notched a career-high 12 catches at Min. (12/1/13), tying for the 4th-most single-game receptions in Bears history

6-0 | 204 👼 9th Year BORN: Dec. 20, 1987 (Age 30)

Piscataway, New Jersey

Piscataway High School



Ohio State D1-09 (14th overall) by New Orleans Acquired: FA (NO) 2014

MOST INT-TDs NFL PLAYERS SINCE 2009





THREE STEP DROP

First job: Working in the township parks department in high school Favorite movie: School Daze If he could play another sport, what position/team: Anchor for the United States Olympic track team in the 4x4 relay Best player he has lined up against: Former Lions WR Calvin Johnson Favorite athlete growing up: Ray Lewis Three favorite throwback jerseys: Joe Namath, New York Jets; Sean Taylor, Washington Redskins; Michael Jordan, UNC A dynamic playmaker at the safety position, Malcolm Jenkins signed with Philadelphia on the first day of free agency in 2014 and has emerged as a pillar in the Eagles locker room. Originally selected by the Saints with the 14th-overall pick in the 2009 NFL Draft, Jenkins has been named to the Pro Bowl twice since joining the Eagles (2016 & 2018), becoming just the fifth safety in team history to earn multiple Pro Bowl berths.



MOST INT-TDS EAGLES HISTORY



MOST INT-TDS NFL PLAYERS SINCE 2013

Aqib Talib	6
William Gay	5
Malcolm Jenkins	4
Eric Berry	4
Karlos Dansby	4
Janoris Jenkins	4

CAREER HIGHLIGHTS

- Since he entered the league in 2009, is one of only four NFL players to record 6 INT-TDs, joining Aqib Talib (10), Janoris Jenkins (7) and Charles Tillman (6). Is the only safety to accomplish the feat
- Joins Aqib Talib (6), William Gay (5), Eric Berry (4), Karlos Dansby (4) and Janoris Jenkins (4) as the only NFL players with at least 4 INT-TDs since 2013. Jenkins and Berry are the only safeties with 4 INT-TDs in that span
- Ranks 2nd in Eagles history with 4 INT-TDs, trailing only Eric Allen (5 from 1988-94)
- Is one of only six NFL players with 12+ INTs (12) and 6+ FFs (6) since 2013, joining Marcus Peters (19 INTs, 6 FFs), Glover Quin (19 INTs, 7 FFs), Mike Adams (15 INTs, 9 FFs), Earl Thomas (15 INTs, 7 FFs) and Eric Weddle (13 INTs, 6 FFs)

PISCATAWAY POP WARNER

BRAVES'

MALCOLM

JENKINS



HUMBLE BEGINNINGS

For a player who won a Super Bowl and played in a Pro Bowl, Jenkins' career did not exactly begin in a blaze of glory. Jenkins was originally a 9-year-old, back-up guard for the Piscataway Braves of his Pop Warner squad in New Jersey. Jenkins recalled that he played just seven plays per game that was mandatory for all players in that league. "All I remember is that I got my seven plays in and from there it was a race to get the free hot dog."

MALCOLM JENKINS FOUNDATION

Launched in 2010, the Malcolm Jenkins Foundation aims to provide resources, experiences and opportunities for the

underserved youth. The organization's goal is to inspire and create positive change in the lives of children. Said Jenkins, "For as much as I have been given in life, I feel obligated to give children the guidance, experience and an opportunity. And then watch them take off." For more info, please visit **TheMalcolmJenkinsFoundation.org**.



CELEBRITY FAMILY FEUD

In 2016, Jenkins participated in a NFL version of *Celebrity Family Feud* hosted by Steve Harvey, which aired on July 3. Jenkins and the rest of the NFC defense defeated the AFC offense and collected \$25,000 for Got Your 6 charity in the Fast Money round, thanks to Jenkins' impressive 152-point effort.

THE WALKING DEAD

After reading *The Zombie Survival Guide* by Max Brooks, Jenkins began collecting an array of different survival tools in what he describes as a "half-hearted attempt at doomsday prepping." Jenkins names AMC's *The Walking Dead* as his favorite TV show.

BIRDSEED

Jenkins is the son of Willie Lee and Gwendolyn V. Jenkins. His dad is a software engineer for Comcast and his mom is the president of the Malcolm Jenkins Foundation.

Jenkins was a leader in the Omega Psi Phi fraternity at Ohio State, graduating with a bachelor's degree in communications.



STYLIN' IN THE SECONDARY

Jenkins has fully immersed himself in the world of fashion and, more specifically, the bow tie. At the suggestion from his wife, Morrisa, Jenkins launched his own company, Rock Avenue Bow Ties, which specializes in the design and creation of neck wear and pocket squares and encourages self expression in its customers. For more info, visit **rockavenuebowties.com**.



During the 2017 offseason, Jenkins opened his own custom suite store in Philadelphia, **Damari Savile**.

MOTIVATING VOICES

Jenkins credits many for helping him get to where he is today, but he singled out three people: his father, Lee Jenkins; his high school football and track coach, Larry Lester; and his college coach, Jim Tressel.

"My father's best advice was, 'You don't know what you don't know,' meaning you constantly need to learn more. Larry Lester taught me how to prepare and how to train. We'd sometimes be the only two people on the field on a weekend, just trying to get myself better. And Coach Tressel taught me about integrity and how to be a pro before I even became a pro."

BYRON "WHIZZER" WHITE AWARD

In February 2017, Jenkins was announced as the recipient of the NFLPA's Byron "Whizzer" White Award for his outstanding charitable efforts off the field. As the winner, Jenkins received \$100,000 to donate to the charity of his choice.

Jenkins joined Brian Dawkins, Troy Vincent and Reggie White as Eagles who have won the Byron "Whizzer" White Award.

Byron "Whizzer" White led the NFL in rushing yards in 1938 and 1940 and later served as a Supreme Court Justice from 1962-93.

HONORED BY ALMA MATER

Jenkins earned the Jesse Owens Influential Athlete Award by the Ohio State Alumni Association in 2012. This award acknowledges "an African-American alumnus and former student-athlete who exemplifies great character and talent, demonstrates exceptional professional success and continues to reflect the highest qualities of a consummate athlete and humanitarian."

MALCOLM & MORRISA

Jenkins and his wife, Morrisa, have one daughter, Elle. Malcolm and Morrisa met on Facebook while he was a senior at Ohio State. "She was at Southern Miss, so we talked on Facebook for a while and I just happened to get drafted by the Saints. New Orleans was only an hour and 10 minutes from where she was in Hattiesburg, so we started hanging out and the rest is history."

Morrisa recently started a company called Meaux Moisture (meauxmoisture.com), which sells all-natural body care products. "I use her products on my beard," said Jenkins. "I give all the credit for my beard to my wife."

@malcolmjenkins27

						JENK	INS' C	AREI	ER ST/	ATIST	IICS		-						
				1	ACKLES	5			PASS DEFENSE					F	UMBL	ES	DEF S	NAPS	ST
Year	Team	GP/S	Total	Solo	Asst	TFL	Sacks	Int	Yds	Lg	TD	PD	Hur	FF	FR	Yds	No	Pct	No
2009	New Orleans	14/6	55	49	6	0.0	0.0	1	14	14	0	4	2	0	0	0	N/A	N/A	9
2010	New Orleans	15/15	64	54	10	3.0	1.0	2	105	96t	1	12	1	1	2	0	N/A	N/A	4
2011	New Orleans	15/15	77	63	14	0.0	1.0	0	0		0	9	4	1	1	30	N/A	N/A	0
2012	New Orleans	13/13	94	65	29	2.0	0.0	1	55	55t	1	7	2	0	0	0	873	77%	0
2013	New Orleans	14/14	68	44	24	4.0	2.5	2	35	31	0	6	3	2	0	0	819	84%	1
2014	Philadelphia	16/16	113	68	45	3.0	0.0	3	67	53t	1	14	0	0	1	0	1153	99%	4
2015	Philadelphia	16/16	120	92	28	13.0	0.0	2	99	99t	1	15	0	3	1	0	1214	99%	9
2016	Philadelphia	16/16	114	82	32	5.0	1.0	3	98	64t	2	13	3	0	1	0	1019	99%	3
2017	Philadelphia	16/16	119	83	36	11.0	1.0	2	0	0	0	12	5	1	1	0	948	92%	8
Totals		135/127	824	600	224	41.0	6.5	16	473	99t	6	92	20	8	7	30			38
							P	LAYC	FFS										
2009	New Orleans	2/0	5	5	0	1.0	0.0	0	0		0	1	0	0	0	0	N/A	N/A	0
2010	New Orleans	0/0	0	0	0	0.0	0.0	0	0		0	0	0	0	0	0	N/A	N/A	0
2011	New Orleans	2/2	13	12	1	1.0	1.0	0	0		0	1	1	0	0	0	N/A	N/A	0
2013	New Orleans	2/2	8	4	4	0.0	0.0	0	0		0	0	0	0	0	0	118	100%	0
2017	Philadelphia	2/2	15	12	3	0.0	0.0	0	0		0	0	2	0	0	0	130	100%	0
Totals		8/6	41	33	8	2.0	1.0	0	0		0	2	3	0	0	0			0
					ļ		ONAL	CAR	EER S	TATIS	STIC	5							

Blocked Field Goals: (2) - 12/17/17 at NYG (Aldrick Rosas); 11/25/12 vs. SF (David Akers)

Special Teams FFs: (3) - 2009 (2); 2014 (1) Special Teams FRs: (1) - 2009 (1) Lost Fumbles: (1) - 2017 (1)

	CAREER	HIGHS
Total Tackles	14	9/20/15 vs. Dal.
Solo Tackles	13	10/23/17 vs. Was.
Sacks	1.5	10/13/13 at NE
INTs	2	2x, last: 12/22/16 vs. NYG
PDs	3	8x, last: 12/22/16 vs. NYG
FFs	2	9/27/15 at NYJ
FRs	1	7x, last: 12/25/17 vs. Oak.

CAREER HIGHLIGHTS (Continued)

2017 · PHILADELPHIA EAGLES (16/16, Playoffs: 2/2)

- Earned his second career trip to the Pro Bowl (2016 & 2018)
- Finished the season with a team-high 119 tackles, marking the second-highest single-season total of his career
- With the Raiders deep in Eagles' territory threatening to break a 10-10 tie late in the 4th quarter vs. Oak. (12/25/17), ripped the ball away from RB Jalen Richard and recovered the fumble
- With the Eagles up 31-29 in the 4th quarter at NYG (12/17/17), blocked his second career field goal to preserve Philadelphia's lead in an eventual 34-29 win that secured a first-round playoff bye
- Snagged an INT for the second game in a row when he picked off Bears QB Mitchell Trubisky vs. Chi. (11/26/17)
- Registered his first INT of the season in Week 11 at Dal. (11/19/17) when he picked off Cowboys QB Dak Prescott in the end zone during the fourth quarter

	2017 GAME-BY-GAME STATISTICS												
Date	Opp		GP/S	Tot	Solo	Sk	Int	PD	FF	FR	Snaps	Pct	
Sep 10	at Was	W	1/1	6	3	0.0	0	1	0	0	63	100%	
Sep 17	at KC	L	1/1	6	4	0.0	0	1	0	0	53	100%	
Sep 24	NYG	W	1/1	11	6	0.0	0	0	0	0	69	100%	
Oct 1	at LAC	W	1/1	7	6	0.0	0	0	0	0	57	100%	
Oct 8	Ari	W	1/1	9	5	0.0	0	2	0	0	60	100%	
Oct 12	at Car	W	1/1	10	5	0.0	0	1	0	0	82	100%	
Oct 23	Was	W	1/1	13	13	1.0	0	0	0	0	64	100%	
Oct 29	SF	W	1/1	8	6	0.0	0	1	0	0	66	100%	
Nov 5	Den	W	1/1	8	5	0.0	0	2	0	0	54	84%	
Nov 19	at Dal	W	1/1	5	4	0.0	1	2	0	0	63	100%	
Nov 26	Chi	W	1/1	4	3	0.0	1	1	0	0	44	80%	
Dec 3	at Sea	L	1/1	6	6	0.0	0	0	0	0	62	100%	
Dec 10	at LAR	W	1/1	4	3	0.0	0	0	0	0	48	100%	
Dec 17	at NYG	W	1/1	10	6	0.0	0	1	0	0	88	100%	
Dec 25	0ak	W	1/1	10	8	0.0	0	0	1	1	69	100%	
Dec 31	Dal	L	1/1	2	0	0.0	0	0	0	0	6	9%	
Totals			16/16	119	83	1.0	2	12	1	1	948	92%	
				P	LAY	OFF	5						
Jan 13	Atl	W	1/1	8	6	0.0	0	0	0	0	63	100%	
Jan 21	Min	W	1/1	7	6	0.0	0	0	0	0	67	100%	
Feb 4	at NE												
Totals	Totals			15	12	0.0	0	0	0	0	130	100%	

	2016 GAME-BY-GAME STATISTICS											
Date	Opp		GP/S	Tot	Solo	Sk	Int	PD	FF	FR	Snaps	Pct
Sep 11	Cle	W	1/1	4	2	0.0	0	1	0	0	51	98%
Sep 19	at Chi	W	1/1	4	3	1.0	0	1	0	0	52	100%
Sep 25	Pit	W	1/1	7	4	0.0	0	3	0	0	60	100%
Oct 9	at Det	L	1/1	7	3	0.0	0	0	0	0	61	100%
Oct 16	at Was	L	1/1	8	7	0.0	1	1	0	0	74	100%
Oct 23	Min	W	1/1	7	6	0.0	0	1	0	1	76	100%
Oct 30	at Dal	L	1/1	10	9	0.0	0	0	0	0	78	100%
Nov 6	at NYG	L	1/1	6	3	0.0	0	1	0	0	64	100%
Nov 13	Atl	W	1/1	8	6	0.0	0	0	0	0	50	100%
Nov 20	at Sea	L	1/1	7	7	0.0	0	0	0	0	67	100%
Nov 28	GB	L	1/1	11	8	0.0	0	0	0	0	71	100%
Dec 4	at Cin	L	1/1	9	6	0.0	0	0	0	0	64	100%
Dec 11	Was	L	1/1	4	1	0.0	0	0	0	0	48	100%
Dec 18	at Bal	L	1/1	6	5	0.0	0	1	0	0	58	100%
Dec 22	NYG	W	1/1	10	7	0.0	2	3	0	0	89	100%
Jan 1	Dal	W	1/1	6	5	0.0	0	1	0	0	56	100%
Totals			16/16	114	82	1.0	3	13	0	1	1019	99%

CAREER HIGHLIGHTS (Continued)

 Dropped Redskins QB Kirk Cousins for his first sack of the season vs. Was. (10/23/17) and led the team with 13 tackles In Week 5 vs. Ari. (10/8/17), led the defense with 9 tackles and tallied a season-high 2 passes defensed

2016 · PHILADELPHIA EAGLES (16/16)

- Only four NFL players had 2 INT-TDs in 2016: Malcolm Jenkins, Eric Berry, Deion Jones and Bradley Roby. Jenkins joined Lito Sheppard (2 in 2004), Eric Allen (4 in 1993), Seth Joyner (2 in 1992) and Bibbles Bawel (2 in 1995) as the only Eagles with multiple INT-TDs in a single season
- Intercepted Giants QB Eli Manning twice (1 for TD) vs. NYG (12/22/16), giving him his second-career multi-INT game. Became the first Eagle with 2 INTs and 1 TD in a single game since Dimitri Patterson (11/15/10 at Was.). His performance earned him his fourth-career NFC Defensive Player of the Week award (second with the Eagles)
- In his 100th career start, became the first player in team history to record an INT-TD in three consecutive seasons after picking off Redskins QB Kirk Cousins for a 64-yard score at Was. (10/16/16)

2015 - PHILADELPHIA EAGLES (16/16)

- Earned his first trip to the **Pro Bowl** after posting career and team highs in tackles (120), PDs (15) and FFs (3)
- Garnered NFC Defensive Player of the Week honors for the third time in his career after returning a 99-yard INT to the end zone off of Patriots QB Tom Brady at NE (12/6/15)

2014 · PHILADELPHIA EAGLES (16/16)

 Led the Eagles with 113 tackles and ranked 2nd on the team with 3 INTs

	2015 GAME-BY-GAME STATISTICS											
Date	Opp		GP/S	Tot	Solo	Sk	Int	PD	FF	FR	Snaps	Pct
Sep 14	at Atl	L	1/1	8	6	0.0	0	3	0	0	75	97%
Sep 20	Dal	L	1/1	14	10	0.0	0	1	0	1	85	100%
Sep 27	at NYJ	W	1/1	5	3	0.0	0	1	2	0	79	100%
Oct 4	at Was	L	1/1	9	9	0.0	0	0	0	0	84	100%
Oct 11	NO	W	1/1	12	8	0.0	0	2	0	0	69	100%
Oct 19	NYG	W	1/1	3	2	0.0	0	0	1	0	68	100%
Oct 25	at Car	L	1/1	3	1	0.0	1	1	0	0	61	100%
Nov 8	at Dal	W	1/1	9	6	0.0	0	0	0	0	78	100%
Nov 15	Mia	L	1/1	10	9	0.0	0	1	0	0	67	100%
Nov 22	ТВ	L	1/1	5	4	0.0	0	1	0	0	78	100%
Nov 26	at Det	L	1/1	8	7	0.0	0	0	0	0	72	100%
Dec 6	at NE	W	1/1	5	4	0.0	1	1	0	0	89	100%
Dec 13	Buf	W	1/1	6	6	0.0	0	0	0	0	74	100%
Dec 20	Ari	L	1/1	7	3	0.0	0	0	0	0	76	100%
Dec 26	Was	L	1/1	7	7	0.0	0	2	0	0	75	100%
Jan 3	at NYG	W	1/1	9	7	0.0	0	2	0	0	84	100%
Totals			16/16	120	92	0.0	2	15	3	1	1214	99%



TOUCHDOWNS (7)								
Date	Date Opponent							
12/6/15	at New England Patriots (W, 35-28)	99-yard INT						
12/12/10	vs. St. Louis Rams (W, 31-13)	96-yard INT						
10/16/16	at Washington Redskins (L, 20-27)	64-yard INT						
11/18/12	at Oakland Raiders (W, 38-17)	55-yard INT						
9/28/14	at San Francisco 49ers (L, 21-26)	53-yard INT						
12/22/16	vs. New York Giants (W, 24-19)	34-yard INT						
12/26/11	vs. Atlanta Falcons (W, 45-16)	30-yard FR						



DT TIM JERNIGAN 93

6-2 | 295 📾 4th Year BORN: Sept. 24, 1992 (Age 25)



Columbia High School



Florida State D2-14 (48th overall) by Baltimore Acquired: T-Bal-2017

THREE STEP DROP

- First job: Bag boy at Winn-Dixie Hobbies: Antique cars. Owns 1964 and 1972 Chevrolet Impalas
- Bucket list: Learning how to ski
- If he could play another sport: "Every big man dreams of being a point guard. I would've definitely been a point guard if I could've had it my way."
- Best players he's lined up against: Mike and Maurkice Pouncey
- Favorite athletes: Muhammad Ali, Mike Tyson, Terrell Owens
- Moment left star struck: Meeting Michael Vick after playing the Steelers in 2015

Favorite movie: *Next Friday* Favorite TV show: *Power* Favorite music: Rick Ross Originally selected by the Ravens in the 2nd round (48th overall) of the 2014 NFL Draft, Tim Jernigan was acquired by the Eagles in a trade with Baltimore on April 4, 2017. In 58 career regular-season games, Jernigan has recorded 125 tackles (66 solo), 53 hurries, 25.0 TFL, 15.5 sacks, 3 PDs and 1 FR. Jernigan produced 4.0+ sacks in three straight years from 2014-16, including a career-high 5.0 QB takedowns in 2016.

MOST SACKS Baltimore ravens in 2016

Terrell Suggs	8.0
Tim Jernigan	5.0
Matt Judon	4.0

TACKLES FOR LOSS

.

BALTIMORE RAVENS IN 2016

Terrell Suggs	11.0
Tim Jernigan	9.0
Zach Orr	6.0

CAREER HIGHLIGHTS

2017 · PHILADELPHIA EAGLES (15/15, 2/2)

- Sacked Cowboys QB Dak Prescott in the fourth quarter of the 37-9 win at Dal. (11/19/17) on Sunday Night Football
- Recorded his first sack as an Eagle against Redskins QB Kirk Cousins at Was. (9/10/17). Became the first Eagles DL to register a sack in his first game with the team since Fletcher Cox (9/9/12 at Cle.)

2016 - BALTIMORE RAVENS (16/15)

 Produced 31 tackles (16 solo) and recorded career highs with 9.0 TFL and 5.0 sacks for a Ravens defense that allowed the 5th-fewest rushing yards (89.4 ypg) in the NFL and ranked 7th overall (322.1 ypg)

DT TIM JERNIGAN 93

					JER	NIGA	N'S CA	REEF	R STAT	ISTI	CS							
	TACKLES PASS DEFENSE						FUMBLES			DEF SNAPS								
Year	Team	GP/S	Total	Solo	Asst	TFL	Sacks	Int	Yds	Lg	TD	PD	QPH	FF	FR	Yds	No	Pct
2014	Baltimore	12/3	23	11	12	3.0	4.0	0	0		0	0	10	0	0	0	304	28%
2015	Baltimore	15/6	37	18	19	4.0	4.0	0	0		0	0	14	0	0	0	531	50%
2016	Baltimore	16/15	31	16	15	9.0	5.0	1	0	0	0	3	11	0	1	0	630	60%
2017	Philadelphia	15/15	33	21	13	9.0	2.5	0	0		0	0	18	0	0	0	492	48%
Totals		58/39	125	66	59	25.0	15.5	1	0	0	0	3	53	0	1	0		
							PLA	(0FF	S									
2014	Baltimore	1/0	2	2	0	1.0	1.0	0	0		0	0	2	0	0	0	18	26%
2017	Philadelphia	2/2	3	1	2	0.0	0.0	0	0		0	0	0	0	0	0	56	43%
Totals		3/2	5	3	2	1.0	1.0	0	0		0	0	2	0	0	0		

CAREER HIGHS								
Total Tackles	6	3x, last: 9/18/16 at Cle.						
Solo Tackles	4	9/18/16 at Cle.						
Sacks	2.0	12/14/14 vs. Jax.						
Hurries	5	12/14/14 vs. Jax.						
PDs	2	9/25/16 at Jax.						
FFs	-							
FRs	1	10/23/16 at NYJ						

CAREER HIGHLIGHTS (Continued)

- Intercepted a Steelers QB Ben Roethlisberger pass tipped by DT Brandon Williams for his first-career INT in the 21-14 victory vs. Pit. (11/6/16)
- Recorded his first-career fumble recovery and tallied 4 tackles, 2 hurries and 1.0 sack at NYJ (10/23/16)
- Posted 2 tackles, a career-high 2 PDs (one of which led to an INT) and 1.0 sack in the 19-17 win at Jax. (9/25/16)
- Tied his career-high with 6 tackles (4 solo) and notched 1.0 sack, 3 hurries and 2 TFL in a 25-20 win at Cle. (9/18/16)

2015 - BALTIMORE RAVENS (15/6)

- Established a career high with 37 tackles (18 solo) for a Ravens defense (337.4 ypg) that ranked 8th in the NFL. Also added 4.0 sacks for a second-consecutive season
- Led all Ravens defensive linemen with a career-high-tying 6 tackles at Cin. (1/3/16)

2014 · BALTIMORE RAVENS (12/3, Playoffs: 1/0)

 Contributed 23 tackles (11 solo) and 4.0 sacks for a Ravens defense that finished 2nd in the NFL (tied with Philadelphia) with 49.0 sacks (Buffalo - 54.0)

	2	201	7 GAN	1E-E	3Y-G	AME	ST/	ATIS	5TI(S		
Date	Opp		GP/S	Tot	Solo	Sk	QPH	PD	FF	FR	Snaps	Pct
Sep 10	at Was	W	1/1	2	1	1.0	-	0	0	0	40	63%
Sep 17	at KC	L	1/1	5	2	0.5	-	0	0	0	32	60%
Sep 24	NYG	W	1/1	3	3	0.0	-	0	0	0	50	72%
Oct 1	at LAC	W	1/1	2	1	0.0	-	0	0	0	42	74%
Oct 8	Ari	W	1/1	4	2	0.0	-	0	0	0	46	77%
Oct 12	at Car	W	1/1	1	1	0.0	-	0	0	0	25	30%
Oct 23	Was	W	1/1	0	0	0.0	-	0	0	0	17	27%
Oct 29	SF	W	1/1	2	2	0.0	-	0	0	0	29	44%
Nov 5	Den	W	1/1	1	1	0.0	-	0	0	0	20	31%
Nov 19	at Dal	W	1/1	5	1	1.0	-	0	0	0	30	48%
Nov 26	Chi	W	1/1	3	2	0.0	0	0	0	0	26	47%
Dec 3	at Sea	L	1/1	2	2	0.0	0	0	0	0	31	50%
Dec 10	at LAR	W	1/1	1	1	0.0	0	0	0	0	30	62%
Dec 17	at NYG	W	1/1	1	1	0.0	2	0	0	0	41	47%
Dec 25	0ak	W	1/1	1	1	0.0	3	0	0	0	33	48%
Dec 31	Dal	L	0/0				IN	ACTI	VE			
Totals			15/15	33	21	2.5	-	0	0	0	492	48%
				P	LAY	OFF	5					
Jan 13	Atl	W	1/1	2	0	0	0.0	0	0	0	29	46%
Jan 21	Min	W	1/1	1	1	0	0.0	0	0	0	27	40%
Feb 4	at NE											
Totals		2/2	3	1	0.0	0	0	0	0	56	43%	



BIRDSEED

Jernigan prepped at Columbia High School (Lake City, FL), where he earned U.S. Army All-American and All-USA first-team defense recognition (*USA Today*), was named to the 2010 All-First Coast first-team (*Florida Times-Union*) and was rated a five-star defensive lineman (*Scout.com*). Jernigan recorded 77 tackles, 32 TFL, 14.0 sacks and 1 INT as a senior, while also scoring 4 goal-line TDs as a short-yardage running back.

T LANE JOHNSON 65

6-6 | 317 📾 5th Year BORN: May 8, 1990 (Age 27)

Groveton, Texas Groveton High School



Oklahoma D1-13 (4th overall) by Philadelphia

THREE STEP DROP

Hobbies: Hunting and fishing

Funniest Eagle: Allen Barbre

Favorite movie: Forrest Gump

Favorite TV show: Impractical Jokers

First job: Grave digger in high school

Biggest pet peeve: Drivers that take a long time to make a turn

Favorite teams/athletes growing up: Houston Rockets, Green Bay Packers & Brett Favre

If he could play another sport, what position: Small forward, Houston Rockets

Three favorite throwback jerseys: Hakeem Olajuwon, Houston Rockets; Michael Vick, Atlanta Falcons; Bo Jackson, Los Angeles Raiders A gifted athlete who played collegiately as a quarterback, tight end and defensive lineman at Oklahoma before transitioning to the offensive line in 2011, Lane Johnson was selected by the Philadelphia Eagles with the No. 4-overall pick in the 2013 NFL Draft. Prior to the 2016 season, Johnson signed a new sixyear contract with the Eagles and was named first-team All-Pro by the Associated Press in 2017.

АΡ

2017

2018

Cannet

嗣

CAREER HIGHLIGHTS

 Named first-team All-Pro by the Associated Press in 2017 and earned Pro Bowl honors for the first time in his career

- Started all 16 games in 2015, opening 14 contests at RT and making his first two career starts at LT at Dal. (11/8/15) and vs. Mia. (11/15/15)
- Opened 12 contests at RT in 2014, helping pave the way for the NFL's 3rd-leading rusher, LeSean McCoy (1,319 yards), while allowing just one sack
- In 2013, helped the Eagles set then-team records in both points scored (442) and total net yards (6,676). Was part of an offensive line that blocked for the NFL's leading rusher, LeSean McCoy, who posted a franchise-record 1,607 yards
- Made his NFL debut at Was. (9/9/13), becoming the first Eagles rookie to start at tackle on opening day since John Welbourn in 1999

.

IN THE TRENCHES

Best part of being an offensive lineman: Being physical and the brotherhood that exists with his fellow linemen

Worst part about being 6-6, 317: Not having the beach body you want

Most underrated aspect of the position: Athleticism

Best player he has lined up against: Dwight Freeney

T LANE JOHNSON 65



LIFE IN THE FAST LANE

Johnson did not start playing football until the 7th grade when he was a quarterback for his middle school team in Coldspring, TX. He earned all-state honors as a QB in high school, but did not receive a scholarship offer.

He began his college career at Kilgore (TX) College, where, at 202 pounds, he quarterbacked the Rangers in 2008. After transfering to Oklahoma as a tight end in 2009, he redshirted for one year before playing tight end and defensive end in 2010.

He finally settled in as a right tackle in 2011 before moving to the left side in 2012.

MOTHER'S INFLUENCE

Johnson credits his mother, Ray Ann, for being where he is today. Ray Ann has a degree in criminal justice and works as a social worker with death-row inmates at a prison in Riverside, TX. Lane was proud to purchase his mother a new home in 2014.

"She was a single mother and she raised me by herself. She didn't have a lot, but she made sure I was happy."

FAMILY TIES

Johnson leans on the advice of his father-in-law, John Goodman, who played defensive line for the Pittsburgh Steelers from 1981-85.

"He's been a mentor to me. He's been in my shoes - been there, done that. He's taught me how to best work through adversity and the tough times."

STRONG IMPRESSION

Before transfering to Oklahoma, Johnson played one year at Kilgore (TX) College for head coach J.J. Eckert. Eckert on Johnson's progression:

"One day we were in a goal-line drill and we were short a tight end due to injuries, and we have this big monster (Johnson) sitting right next to us. We said, 'Could you go play tight end on this play? Just run through the C-gap and if you see someone, just hit 'em. Well, he pancaked a linebacker and Division I college coaches were there and his stock went high basically just on one play in a goal-line drill."

SMALL TOWN ROOTS

Johnson's graduating class from Groveton High School consisted of just 35 students. In fact, Groveton's listed population in 2010 was just 1,057.

Johnson played quarterback and safety at Groveton, where he was an all-region and honorable mention all-state selection. Johnson also lettered in track and field, as he placed 4th in the shot put at the state's track championships. He was also a member of Groveton's baseball and basketball teams.

BIRDSEED

Johnson and his wife, Chelsea, reside in Edmond, OK. They have a son, Jace; a daughter, Journey Lane; and a dog, Mox. Johnson majored in human relations at Oklahoma.



COLLEGE HIGHLIGHTS

- As a senior in 2012, started 11 games at left tackle and garnered third-team All-America accolades from CBSSports.com and second-team All-Big 12 honors from the conference's coaches. Anchored a Sooner offense that ranked 12th in the nation with 497.9 total yards per game and registered a team-best 123 knockdowns. Also led the Big 12 with 19 TD-resulting blocks
- Started 12 games at right tackle as a junior in 2011 as the Sooners ranked 10th in the nation in scoring (39.5 ppg), 5th in offense (512.3 ypg) and 5th in passing (349.4 ypg), while allowing the 7th-fewest sacks in the nation (11)
- Began his sophomore season in 2010 as a tight end before converting to a defensive lineman
- Was a two-time Academic All-Big 12 first-team honoree
- Redshirted in 2009 after transferring from Kilgore (TX) College
- Appeared in nine games as a reserve QB at Kilgore, completing 32 of 61 passes for 510 yards, 3 TDs and 7 INTs, while adding 24 yards and 1 TD on 17 carries

TRANSACTIONS

2013	Drafted by PHI in 1st round (4th overall)
	Signed 4-year contract
7/23/14	Suspended by NFL for four games
9/29/14	Activated from reserve/suspended list
1/29/16	Signed 6-year contract through 2021
10/11/16	Suspended by NFL for 10 games
12/20/16	Activated from reserve/suspended list

	JOHNSON'S CAREER SERVICE								
			STA	RTS	OFF SNAPS				
Year	Team	GP/S	LT	RT	No	Pct			
2013	Philadelphia	16/16	0	16	1102	100%			
2014	Philadelphia	12/12	0	12	889	76%			
2015	Philadelphia	16/16	2	14	1156	100%			
2016	Philadelphia	6/6	0	6	407	36%			
2017	Philadelphia	15/15	0	15	964	85%			
Totals	1	65/65	2	63					
		PLAYOI	FFS						
2013	Philadelphia	1/1	0	1	58	100%			
2017	Philadelphia	2/2	0	2	132	100%			
Totals		3/3	0	3					

WR MARCUS JOHNSON 14

6-1 | 204 ₪ 1st Year BORN: August 5, 1994 (Age 23)





THREE STEP DROP

- First job: Worked as a landscaper in high school If he could play another pro sport: Outfield, New York Yankees
- Favorite meal: His mother's jambalaya
- Favorite movies: Any horror film
- Favorite TV show: American Horror Story
- Favorite musician: Lil Wayne
- Favorite Halloween costume: The "Scream" outfit

Three favorite throwback jerseys: Allen Iverson, Philadelphia 76ers Wilt Chamberlain, L.A. Lakers Babe Ruth, NY Yankees

TRANSACTIONS

2016	Signed by PHI as UDFA
9/3/16	Waived by PHI
9/4/16	Signed by PHI to practice squad
9/13/16	Released by PHI from practice squad
12/2/16	Signed by PHI to practice squad
1/2/17	Re-signed by PHI



Marcus Johnson originally signed with the Eagles in the 2016 offseason as an undrafted free agent and spent time on the Eagles practice squad last season. During his four-year collegiate career at Texas, Johnson played in 42 games (18 starts) and totaled 61 catches for 793 yards (13.0 avg.) and 4 TDs.

.

BIRDSEED 😏 @Mojomdj

- Grew up a loyal fan of the Texas Longhorns and considers the school's last win over Texas A&M - a gamewinning field goal by Justin Tucker in 2011 - to be one of his two greatest sports moments
- Looks up to Cardinals WR Larry Fitzgerald: "He made me want to play wide receiver. He approaches his job with great focus and is a true student of the game. I really enjoy watching him on film because it gives me a chance to visualize and understand how much he concentrates on the small details of the game."
- Compiled 110 catches for 2,051 yards (18.6 avg.) and 21 touchdowns in his final three seasons at Clear Spring High School in League City, TX. Lettered in track and field
- His father, Morlon, played basketball at Prairie View A&M and his mother, Laquitha, is a vascular technician
- Has a younger brother, Malik, and a younger sister, McKenzie

COLLEGE HIGHLIGHTS

- Appeared in 42 games (18 starts) for the Texas Longhorns, finishing his career with 61 catches for 793 yards (13.0 avg.) and 4 TDs
- Played in 10 games (7 starts) as a senior in 2015, notching 12 catches for 130 yards (10.6 avg.) and a touchdown
- Appeared in 13 games (7 starts) as a junior in 2014 and snagged a careerhigh 27 receptions for 313 yards (11.6 avg.) and a score. Also contributed in the return game with 10 kick returns for 191 yards (19.1 avg.)



1	5	

	2	201	7 GAN	1E-B`	Y-GAM	IE ST	ATIS	ГICS		
Date	Opp		GP/S	Rec	Yds	Avg	Lg	TD	Snaps	Pct
Sep 10	at Was	W	1/0	0	0	0.0	0	0	7	5%
Sep 17	at KC	L	0/0			IN	ACTIV	E		
Sep 24	NYG	W	1/0	0	0	0.0	0	0	7	9%
Oct 1	at LAC	W	1/0	0	0	0.0	0	0	9	11%
Oct 8	Ari	W	1/0	1	6	6.0	6	0	14	21%
Oct 12	at Car	W	1/0	1	16	16.0	16	0	6	10%
Oct 23	Was	W	1/0	0	0	0.0	0	0	10	15%
Oct 29	SF	W	1/0	0	0	0.0	0	0	21	30%
Nov 5	Den	W	1/0	0	0	0.0	0	0	20	29%
Nov 19	at Dal	W	1/0	0	0	0.0	0	0	13	20%
Nov 26	Chi	W	0/0	INACTIVE						
Dec 3	at Sea	L	0/0			IN	ACTIV	E		
Dec 10	at LAR	W	0/0			IN	ACTIV	E		
Dec 17	at NYG	W	0/0			IN	ACTIV	E		
Dec 25	Oak	W	0/0			IN	ACTIV	E		
Dec 31	Dal	L	1/0	3	3 23 7.7 16 0 3			39	66%	
Totals	I		10/0	5	45	9.0	16	0	146	13%
		_	·	PL	AYOF	FS				
Jan 13	Atl	W	0/0	INACTIVE						
Jan 21	Min	W	0/0			IN	ACTIV	E		
Feb 4	at NE									
Totals			0/0	0	0			0		

	JOHNSON'S CAREER STATISTICS									
				REC	EIVIN	G		OFF S	ST	
Year	Team	GP/S	No	Yards	Avg	Lg	TD	No	Pct	Т
2017	Philadelphia	10/0	5	45	9.0	16	0	146	13%	0
Totals		10/0	5	45	9.0	16	0			0
			PL/	AYOFF	S			·		
2017	Philadelphia	0/0	0	0			0			0
Totals		0/0	0	0			0			0

P DONNIE JONES 8

6-2 | 221 👼 14th Year BORN: July 5, 1980 (Age 37)

Baton Rouge, Louisiana

Baton Rouge Catholic



Louisiana State D7-04 (224th overall) by Seattle Acquired: FA (Hou) 2013

CAREER PUNTS INSIDE THE 20

EAGLES ALL-TIME HISTORY

138	Donnie Jones (2013-present
106	Jeff Feagles (1990-93)
102	Sav Rocca (2007-10)

THREE STEP DROP

- Actor that would play him in a movie: Will Ferrell in a comedy and Robert De Niro in a drama
- First job: Working in the Chicken Shack at Blue Bayou, a water park in Baton Rouge

Career if not football: Working at a brokerage firm

Favorite movie: The Shawshank Redemption

Favorite TV show: Shows on HGTV and the *Real Housewives* series

Favorite meal: Cajun Creole food, red beans and rice, fried catfish

Favorite musician: Kenny Chesney, Eric Church

Favorite place to visit: Cabo San Lucas

AP 2008

FARLES

AP

A veteran of 13 NFL seasons, Donnie Jones signed with the Eagles in 2013 and quickly solidified himself as the top punter in franchise history in terms of both gross and net punting average. Jones was originally drafted by the Seattle Seahawks in the seventh round of the 2004 NFL Draft and went on to become a twotime All-Pro selection with St. Louis from 2008-09.

GROSS PUNTING AVG. EAGLES ALL-TIME HISTORY

Donnie Jones (2013-present)	45.4
Joe Muha (1946-50)	43.0
Sav Rocca (2007-10)	42.9

EAGLES SINGLE-SEASON HISTORY

Joe Muha (1948)	47.3
Donnie Jones (2015)	47.0
Mat McBriar (2012)	46.6
Donnie Jones (2016)	45.8

NET PUNTING AVG.

EAGLES ALL-TIME HISTORY

Donnie Jones (2013-present)	40.5	
Sav Rocca (2007-10)	37.6	
Dirk Johnson (2003-06)	36.0	

EAGLES SINGLE-SEASON HISTORY

Donnie Jones (2015)	41.6
Donnie Jones (2016)	40.7
Donnie Jones (2013)	40.5

CAREER HIGHLIGHTS

- Jones is the top punter in Eagles history in terms of gross average, net average, and punts inside the 20
- Has played in 208 consecutive games, which stands as the third-longest active streak in the NFL, trailing Texans P Shane Lechler (254) and Cowboys TE Jason Witten (235)



P DONNIE JONES 8

		•		JO	NES' C	AREER	STATIS	STIC	5				•	
Year	Team	GP	No	Yds	Avg	Opp Ret	Yards	ТВ	Net Yds	Net Avg	In20	Lg	Blk	ST
2004	Seattle	6	26	988	38.0	11	79	2	869	32.2	6	51	1	1
2005	Miami	16	88	3,827	43.5	46	227	7	3,460	39.3	31	63	0	3
2006	Miami	16	85	3,640	42.8	49	367	10	3,073	35.7	28	64	1	1
2007	St. Louis	16	78	3,684	47.2	48	437	9	3,067	39.3	18	80	0	0
2008	St. Louis	16	82	4,100	50.0	57	590	7	3,370	41.1	20	68	0	2
2009	St. Louis	16	90	4,212	46.8	41	260	10	3,752	41.7	34	63	0	1
2010	St. Louis	16	94	4,276	45.5	45	435	4	3,761	40.0	32	63	0	1
2011	St. Louis	16	105	4,652	44.3	45	552	9	3,920	37.0	29	65	1	2
2012	Houston	16	88	4,150	47.2	48	483	5	3,567	40.5	28	66	0	2
2013	Philadelphia	16	82	3,681	44.9	28	223	5	3,358	40.5	33	70	1	1
2014	Philadelphia	16	76	3,331	43.8	29	238	7	2,953	38.9	34	68	0	0
2015	Philadelphia	16	86	4,038	47.0	42	215	8	3,663	41.6	29	64	2	0
2016	Philadelphia	16	63	2,888	45.8	25	202	6	2,566	40.7	21	72	0	0
2017	Philadelphia	16	67	3033	45.3	25	171	5	2762	40.6	21	62	1	0
Totals		214	1,110	50,500	45.5	539	4,479	94	44,141	39.5	364	80	7	14
PLAYOFFS														
2012	Houston	2	8	308	38.5	4	12	1	276	34.5	3	48	0	0
2013	Philadelphia	1	5	244	48.8	3	31	1	193	38.6	1	55	0	0
2017	Philadelphia	2	6	253	42.2	0	0	1	233	38.8	5	54	0	0
Totals		5	19	805	42.4	7	43	3	702	36.9	9	55	0	0

CAREER HIGHLIGHTS (Continued)

- One of only seven players in NFL history to record a 50.0 gross avg. in a single season, accomplishing the feat in 2008 with St. Louis
- Garnered second-team All-Pro honors in both 2008 and 2009 while with the Rams and was also selected to the 2008 USA Today All-Joe team
- Set Texans' team records with a gross average of 47.2 yards and a net average of 40.5 yards during his lone season with Houston in 2012
- Holds Rams' records in punts, gross avg. and net avg.

AVID GOLFER

Jones enjoys golfing in his spare time and plays four to five times a week during the offseason. If he could have one talent, he would love to be able to play professionally. "I'd like to be a really good golfer and play on the PGA tour. I'm not bad. I have my good days and my bad, but I love it."

Jones has had the opportunity to play two of the most prestigious golf courses in the world - Merion and Pine Valley. He says his ideal foursome to play a round with would be himself, Arnold Palmer, Jack Nicklaus and Tiger Woods.

HIGH SCHOOL STANDOUT

Jones earned all-state and all-district honors as a senior at Baton Rouge Catholic, where he averaged 43.4 yards per punt on a team that reached the Class 5A semifinals. Jones says the last time he scored a touchdown was in 1998.

Jones also threw the javelin and participated in the high jump at Baton Rouge Catholic.

FAMILY MAN

Jones' greatest love besides football is his family. "Definitely my family. That's something that's very important to me, especially when you have kids. It's so important to be that positive influence for them. I love being able to spend time with them away from football, whether it's going to their games or on vacations with the whole family. It's great to be able to spend quality time with them and help create memories that our kids will have forever."

BIRDSEED

Jones, who resides in Baton Rouge, LA, in the offseason, is the son of Amanda and Don Jones and has one sister, Mandy. Jones and his wife, Aubrie, have a son, Weston, a daughter, Addison, and also have one dog, a poodle named Rilie.

Jones graduated from LSU with a degree in finance.

Jones' nickname is "Donnie Longball," which was given to him by former teammate Connor Barwin.

P DONNIE JONES 8

	:	201	7 GAI	ME-BY	-GAM	E STA	TIST	ICS				2	201	I6 GA	ME-B	Y-GAI	ME ST	ATIS	TICS		
Date	Орр)	No	Yds	Avg	Net	TB	In20	Lg	Blk	Date	Орр		No	Yds	Avg	Net	TB	In20	Lg	Blk
Sep 10	at Was	W	4	170	42.5	41.8	0	1	50	0	Sep 11	Cle	W	6	295	49.2	39.2	3	3	72	0
Sep 17	at KC	L	4	169	42.3	35.3	1	1	49	0	Sep 19	at Chi	W	5	218	43.6	30.6	0	1	55	0
Sep 24	NYG	W	4	182	45.5	40.5	1	0	58	0	Sep 25	Pit	W	4	165	41.3	40.5	0	1	47	0
Oct 1	at LAC	W	2	95	47.5	46.0	0	2	54	0	Oct 9	at Det	L	2	76	38.0	38.0	0	0	42	0
Oct 8	Ari	W	3	129	43.0	40.7	0	1	57	0	Oct 16	at Was	L	6	266	44.3	42.2	0	3	55	0
Oct 12	at Car	W	6	305	50.8	45.0	0	1	59	0	Oct 23	Min	W	4	202	50.5	43.3	1	1	60	0
Oct 23	Was	W	3	153	51.0	43.0	0	1	52	0	Oct 30	at Dal	L	6	269	44.8	41.7	0	2	62	0
Oct 29	SF	W	6	275	45.8	41.0	1	2	50	0	Nov 6	at NYG	L	3	141	47.0	43.7	0	1	48	0
Nov 5	Den	W	2	108	54.0	32.0	0	0	55	0	Nov 13	Atl	W	2	86	43.0	38.5	0	0	43	0
Nov 19	at Dal	W	6	275	45.8	42.5	1	1	61	0	Nov 20	at Sea	L	7	344	49.1	39.0	2	0	60	0
Nov 26	Chi	W	2	87	43.5	43.5	0	2	46	0	Nov 28	GB	L	2	71	35.5	35.5	0	2	37	0
Dec 3	at Sea	L	3	123	41.0	40.3	0	3	43	0	Dec 4	at Cin	L	3	118	39.3	36.3	0	2	48	0
Dec 10	at LAR	W	3	142	47.3	36.3	0	1	62	1	Dec 11	Was	L	2	106	53.0	46.5	0	1	54	0
Dec 17	at NYG	W	4	187	46.8	40.0	1	1	49	0	Dec 18	at Bal	L	2	94	47.0	47.0	0	1	51	0
Dec 25	Oak	W	8	334	41.8	39.3	0	1	51	0	Dec 22	NYG	W	5	237	47.4	47.8	0	2	55	0
Dec 31	Dal	L	7	299	42.7	41.0	0	3	55	0	Jan 1	Dal	W	4	200	50.0	44.3	0	1	53	0
Totals		·	67	3,033	45.3	40.6	5	21	62	1	Totals			63	2,888	45.8	40.7	6	21	72	0
				PL	AYOFF	S															
Jan 13	Atl	W	3	123	41.0	34.3	1	2	54	0				CAR	EER H	IIGHS					
Jan 21	Min	W	3	130	43.3	43.3	0	3	45	0		Punts	;		11			1/3/10 vs. SF			
Feb 4	at NE											Yards 551			1	1/3/10 vs. SF					
Totals		L	6	253	42.2	38.8	1	5	54	0		Long			80			10/21	/07 at 1	Sea.	
											Inside 20 7 12/1/13			/12	۸:						

CAREER HIGHLIGHTS (Continued)

2016 - PHILADELPHIA EAGLES (16/0)

- His 45.8-yard gross average ranked as the fourth-best mark in team history and his 40.7-yard net average was second
- His 47.8-yard net average vs. NYG (12/22/16) was the fifthhighest single-game total in team history
- Landed two punts inside the 20-yard line at Dal. (10/30/16), moving past Jeff Feagles (106) and setting the Eagles record
- Booted a 72-yard punt vs. Cle (9/11), the second longest of his career

2015 - PHILADELPHIA EAGLES (16/0)

- Ranked sixth in the NFL in net average (41.6) and seventh in gross average (47.0). His net average set an Eagles singleseason record
- Posted a 54.3-yard gross average and a 49.0-yard net average vs. NYG (10/19/15), which ranked for third and tied for second in a single game by an Eagles punter, respectively
- Finished the 2014 season ranked fourth in Eagles history with a 43.8-yard gross average and third with a 38.9-yard net average

2014 - PHILADELPHIA EAGLES (16/0)

- Set an Eagles record and tied a career high with 34 punts inside the 20-yard line, surpassing his previous record of 33 set in 2013. That total also tied Arizona's **Drew Butler** for the NFL lead
- Booted a 68-yarder vs. Dal. (12/14/14), tying for the third-

	CAREER	HIGHS					
Punts	11	1/3/10 vs. SF					
Yards	551	1/3/10 vs. SF					
Long	80	10/21/07 at Sea.					
Inside 20	7	12/1/13 vs. Ari.					
Gross Avg.	56.3	11/22/09 vs. Ari.					
Net Avg.	52.3	12/14/14 vs. Dal.					
ADDITIONAL CAREER STATISTICS							
Passing		2008 (1-0-0)					
Rushing	4	-9: 2005 (1-0); 2006 (1-0);					

Kusning	2011 (1-9); 2008 (1-0); 2011 (1-9); 2016 (1)
Fumbles	2: 2006 (1); 2016 (1)
Kickoffs	4-230: 2004 (1-54); 2005 (1-55); 2009 (1-63); 2012 (1-58)

longest punt of his career

- His 53.8-yard gross average at Ind. (9/15/14) was the thirdhighest single-game average in Eagles history
- In 2013, ranked first in Eagles history in single-season net punting average (40.4) and third in gross punting average (4 4.9)

2013 · PHILADELPHIA EAGLES (16/0, Playoffs: 1/0)

- Led the NFL with 27 punts downed without a return and finished tied for fourth in the league with a franchise-best 33 punts inside the 20-yard line
- Recorded a 48.8-yard gross average vs. NO (1/4/14), which ranked as the fourth-highest in Eagles postseason history

CB SIDNEY JONES 22

6-0 | 181 ® Rookie BORN: May 21, 1996 (Age 21)

Diamond Bar, California West Covina High School



THREE STEP DROP

- Nickname: Sid the Kid
- Prized possession: His jeep

Bucket list: Skydiving

Surprisingly good at: Cooking

- If he could play another sport, what position/team: Center, Los Angeles Lakers
- Players he models his game after: Marcus Peters, Richard Sherman, Desmond Trufant
- Favorite athletes growing up: Randy Moss, Kobe Bryant

Favorite movie: Transformers

Favorite music: Hip Hop, R & B

Favorite meal: Pasta

Three favorite throwback jerseys: Kobe Bryant, Los Angeles Lakers; Kevin Durant, Seattle Supersonics; Allen Iverson, Philadelphia 76ers Sidney Jones was selected by the Eagles in the 2nd round (43rd overall) of the 2017 NFL Draft. Jones played collegiately at the University of Washington, where he was a two-time first-team All-Pac-12 selection (2015-16) and second-team All-America honoree (*Sports Illustrated*, *Football Writers*) in 2016. In 40 career games (39 starts) with the Huskies, Jones posted 145 tackles (105 solo), 30 PDs, 9 INTs, 6 FFs and 3 FRs.

CAREER INTERCEPTIONS

WASHINGTON PLAYERS SINCE 1996

Marcus Peters (2012-14)	11	
Sean Parker (2010-13)	11	
Derrick Johnson (2000-04)	11	
Sidney Jones (2014-16)	9	
Evan Benjamin (2002-05)	8	

CAREER HIGHLIGHTS 2017 · PHILADELPHIA EAGLES (1/0, 0/0)

 Activated from the Non-Football Injury List (Achilles) to the 53-man roster in Week 17 and recorded 3 tackles (2 solo) in his NFL debut vs. Dal. (12/31/17). Saw action in 29 defensive snaps at cornerback and 7 special teams snaps on the punt return unit

COLLEGE HIGHLIGHTS

- In 2016, was named second-team All-America (Sports Illustrated, Football Writers) while garnering first-team All-Pac-12 accolades
- Started all 14 games of the 2016 season and finished with 9 PDs, 3 INTs and 2 FFs. Made 7 tackles in the win at Arizona (9/24/16), earning himself the team's defensive player of the week honors. Named the Pac-12 Player of the Week after intercepting two passes and adding two other PDs in a win at California (11/5/16). Totaled 3 tackles and 1 FF in the Pac-12 Championship Game victory vs. Colorado (12/2/16)

CB SIDNEY JONES 22



						JC	NES'	CARE	ER S	TATIS	TICS								
				Т	ACKLE	S			F	PASS D	EFENS	E		F	UMBLE	S	DEF S	NAPS	ST
Year	Team	GP/S	Total	Solo	Asst	TFL	Sacks	Int	Yds	Lg	TD	PD	Hur	FF	FR	Yds	No	Pct	No
2017	Philadelphia	1/0	3	2	1	0.0	0.0	0			0	0	0	0	0		29	3%	0
Totals	Totals		3	2	1	0.0	0.0	0			0	0	0	0	0				0
		,						PLA	YOFF	5								ż	
2017	Philadelphia	0/0	0	0	0	0.0	0.0	0			0	0	0	0	0		0	0%	0
Totals	Totals 0/0		0	0	0	0.0	0.0	0			0	0	0	0	0				0



CAREER HIGHS								
Total Tackles	3	12/31/17 vs. Dal.						
Solo Tackles	2	12/31/17 vs. Dal.						
Sacks	-							
INTs	-							
PDs	-							
FFs	-							
FRs	-							

	2	201	7 GAN	1E-E	3Y-G	AME	ST/	ATIS	STIC	S		
Date	ite Opp		GP/S	Tot	Solo	Sk	Int	PD	FF	FR	Snaps	Pct
	PLACE	ON RES	SERVE/NFI LIST (ACHILLES) ON 9/1/17									
	ACTIVATED TO 53-MAN ROSTER ON 12/30/17											
Dec 31	Dal	L	1/0	3	2	0.0	0	0	0	0	29	43%
Totals			1/0	3	2	0.0	0	0	0	0	29	3%
				P	LAY	OFF:	5					
Jan 13	Atl	W	0/0			INAC	TIVE	(HA	MST	RIN	3)	
Jan 21 Min W			0/0	INACTIVE								
Feb 4 at NE												
Totals			0/0	0	0	0.0	0	0	0	0	0	0%

COLLEGE HIGHLIGHTS (Continued)

- Started all 13 games in 2015 and finished the year as the Pac-12 leader in PDs (14) while tying for 2nd in FFs (3), tying for 4th in INTs (4) and tying for 5th in FRs (2). Forced a fumble, picked it up and ran 70 yards for a TD vs. California (9/26/15). Returned a 35-yard INT for a TD against Utah (11/7/15). Notched a 69-yard INT-TD and three other PDs in the Apple Cup win over Washington State (11/27/15)
- In 2014, appeared in 13 contests (12 starts) as a true freshman.
 Logged 61 tackles (48 solo), 7 PDs, 2 INTs, 1 FF and 1 FR

TRANSACTIONS

2017	Drafted by PHI in 2nd round (43rd overall)
	Signed 4-year contract
9/1/17	Placed on Reserve/Non-Football Injury List
12/30/17	Activated to 53-man roster



BIRDSEED

🈏 @SidneyJonesIV 👩 @sidneyjonesiv

Jones prepped at West Covina (CA) High School, where he was named Hacienda League Defensive Player of the Year and earned firstteam All-CIF Southern Section Southeast Division honors at defensive back as a senior in 2013. Jones, who played cornerback, free safety, running back and wide receiver while also returning kicks and punts for the Bulldogs, helped lead West Covina into the CIF Southern Section Southeast Division playoffs that year as well.

As a junior in 2012, Jones received first-team All-CIF SS Southeast Division and first-team All-Hacienda League honors at defensive back and helped lead the Bulldogs to the CIF-SS Southeast Division semifinals. As a sophomore in 2011, West Covina finished the season 13-1 and won the CIF-SS Southeast Division, beating La Serna, 84-21, in the championship game. That squad scored 240 points in four postseason contests.

C JASON KELCE 62

6-3 | 295 # 7th Year BORN: Nov. 5, 1987 (Age 29)

☆ Cleveland, Ohio Cleveland Heights High School



Cincinatti D6a-11 (191st overall) by Philadelphia

THREE STEP DROP

If he could play another sport: Center for the Philadelphia Flyers

First job: Worked a youth hockey camp when he was 14 years old

First football team: Played LB and FB for the Roxboro Rockets in 7th grade

Three items needed on deserted island: Duct tape, lighter, fishing pole

Three favorite throwback jerseys: Chuck Bednarik, Philadelphia Eagles Jim Brown, Cleveland Browns Wayne Gretzky, Edmonton Oilers

Pregame ritual: Listens to Christmas music and combs his beard

Favorite movies: The Big Lebowski and The Last Gladiators

Favorite teams/athletes as a kid: All Cleveland teams. Michael Jordan, Wayne Gretzky and Jerome Bettis Jason Kelce arrived at the University of Cincinnati as a walk-on linebacker in 2006 and is now a 2-time Pro Bowl center with the Eagles. Between then and now, Kelce used an incredible amount of athleticism, diligent work ethic, and intelligence to make his present a reality. A 6th-round draft pick of the Eagles in 2011, Kelce made the most of his opportunity as

a rookie and became an immediate starter. Following the 2013 season, he was rewarded with a 7-year contract extension.



CAREER HIGHLIGHTS

- Named first-team All-Pro by the Associated Press in 2017
- In 2016, earned his second Pro Bowl trip in three years after becoming the only Eagles player to see action in all 1,133 offensive snaps
- Voted to the Pro Bowl for the first time in 2014, becoming the first Eagles center to gain such recognition since Jim Ringo was named to his 10th Pro Bowl following the 1967 campaign
- Named the team's Ed Block Courage Award recipient in 2013. The award honors those NFL players who exemplify commitment to the principles of sportsmanship and courage and is given by a vote of the team for efforts as well as individual performance. Also garnered USA Today's 2013 All-Joe team honors, which recognizes the NFL players whose work doesn't necessarily garner headlines, but is integral to the success of their team
- In 2013, helped the Eagles set a team record with 6,676 total yards of offense and a then-team record 442 points
- Was named to Dallas Morning News columnist Rick Gosselin's NFL All-Rookie team after starting all 16 games for an offense that set a team record in first downs (356) and a then-team record in total net yards (6,386)

.

C JASON KELCE 62

FOOTBALL IS FAMILY

Jason comes from a football lineage, as his younger brother, Travis, was a teammate at Cincinnati (2008-10) as a tight end and was drafted by Kansas City in 2013. His uncle, Don Blalock, played defensive tackle for Purdue (1976-77) and his grandfather, Don Blalock, played football at Ohio University.

Travis is a two-time Pro Bowl TE and was voted All-Pro by the Associated Press in 2016. Last season, Jason and Travis both played in the Pro Bowl and the two will face off for the first time in their NFL careers in 2017 when the Eagles travel to Kansas City to take on the Chiefs in Week 2. The Eagles and Chiefs last played when Travis was a rookie in 2013, but he missed the contest with a knee injury.

Travis is pictured on the left in both pictures.





BIRDSEED

Jason is the son of Donna and Ed Kelce. Donna works in banking, while Ed is a sales rep in the steel business. Cites his dad as the biggest influence on his career. "He really pushed me to be the best I could be and was somebody that I've always looked up to."

Jason grew up playing a variety of different sports including hockey, lacrosse, soccer and baseball. "Playing all of those sports has helped me adapt to any circumstance that is thrown my way."

Jason graduated from Cincinnati with a degree in marketing.

CAREER HIGHLIGHTS (Continued)

 Became the first Eagles rookie offensive lineman to start all 16 games since **Doug Brzezineski** did so in 1999 and the first rookie in team history to start every game at center

COLLEGE HIGHLIGHTS

- Kelce started his final 38 games at Cincinnati during a 47game career – 26 at left guard and 12 at center
- Started 12 games at center in 2010, and was an All-American honorable mention and All-Big East Conference first-team selection by *The NFL Draft Report*, adding second-team All-Big East honors from the league's coaches
- As a junior in 2009, earned All-Big East Conference secondteam honors while starting all 13 games at left guard
- In 2008, earned Sophomore All-American third-team and All-Big East Conference second-team honors from *The NFL Draft Report* in his first season as a starter
- In 2007, the former walk-on linebacker added more than 40 pounds to his frame during the offseason, shifting to the offensive line, where he competed in nine games as a reserve at center and both offensive guard positions
- Joined the team as a walk-on in 2006, earning Scout Team Defensive Player of the Year honors while lining up as a 240pound linebacker

TRANSACTIONS

2011	Drafted by PHI in 6th round (191st overall)
	Signed 4-year contract
9/8/12	Placed on Injured Reserve (knee)
2/27/14	Signed by PHI to a 7-year contract through 2020

	KELCE'S CAREER SERVICE									
			STARTS	OFF SNAPS						
Year	Team	GP/S	С	No	Pct					
2011	Philadelphia	16/16	16							
2012	Philadelphia	2/2	2	136	12%					
2013	Philadelphia	16/16	16	1095	99%					
2014	Philadelphia	12/12	12	828	70%					
2015	Philadelphia	16/16	16	1156	100%					
2016	Philadelphia	16/16	16	1133	100%					
2017	Philadelphia	16/16	16	1079	95%					
Totals	;	94/94	94							
	P	LAYOF	FS		·					
2013	Philadelphia	1/1	1	58	100%					
2017	Philadelphia	2/2	2	132	100%					
Totals		3/3	3							

LB MYCHAL KENDRICKS 95

6-0 | 240 📾 6th Year BORN: Sept. 28, 1990 (Age 27)

Fresno, California

Hoover High School



California D2a-12 (46th overall) by Philadelphia

THREE STEP DROP

- First job: Worked concession stands for several local semi-pro teams
- Funniest Eagle: Lane Johnson
- If he could play another sport: Defender for Barcelona
- Best players he has faced: Aaron Rodgers and Drew Brees

Three favorite throwback jerseys: Kobe Bryant (#8), L.A. Lakers; Ricky Williams, Texas; Willie Mays, S.F. Giants

Thing he can't live without: Oreos

Strangest thing he likes to eat: Eggo waffles with Kraft singles A second-round draft choice of the Eagles in 2012, Mychal Kendricks has played in 85 regular-season games (74 starts) for the Eagles and has compiled 521 tackles and 14.0 sacks. In 2015, Kendricks signed a 4-year contract with Philadelphia. Prior to entering the NFL, he was named the 2011 Pac-12 Defensive Player of the Year at California after leading the Golden Bears

California after leading the Golden Bears with a career-high 106 tackles.

4+ SACK & 3+ INT SINGLE-SEASONS

EAGLES PLAYERS SINCE 1982





SETH JOYNER 6.5 & 3 INT (1991)





MYCHAL KENDRICKS 4.0 & 3 INT (2013)

CAREER HIGHLIGHTS

5.5 & 3 INT

(1996)

- Is one of only three Eagles since 1982 to post at least four sacks and three interceptions in a single season, recording four sacks and three picks in 2013. Joined **Williams Thomas** (1996) and **Seth Joyner** (1991 and '92) as the only other Eagles to accomplish the feat
- In 2013, he and **DeMeco Ryans** became the first pair of linebackers in Eagles history to post 4+ sacks and 2+ interceptions in the same season

2017 · PHILADELPHIA EAGLES (15/13, Playoffs: 2/2)

- Recorded a team-high 10 tackles in the NFC Championship Game vs. Min. (1/21/18)
- Registered 7 tackles, 1 PD, 2 QBPs and a sack of 49ers QB C.J. Beathard in the team's Week 8 win vs. SF (10/29/17)

Recorded 13 tackles (12 solo) at Car. (10/12/17), marking the highest singlegame tackle total by an Eagle in 2017. His 12 solo tackles tied his single-game career high and his 13 total tackles were his most since he recorded 16 vs. Sea. in 2014 (12/7/14)

LB MYCHAL KENDRICKS 95

					ŀ	KENDR	RICKS	CAR	EER S	TATIS	STICS	5			-				
				٦	TACKLES	5			P/	SS DE	FENS	E		F	UMBL	ES	DEF S	NAPS	ST
Year	Team	GP/S	Total	Solo	Asst	TFL	Sacks	Int	Yds	Lg	TD	PD	Hur	FF	FR	Yds	No	Pct	No
2012	Philadelphia	15/14	88	70	18	8.0	1.0	0	0		0	11	1	0	0	0	927	88%	0
2013	Philadelphia	15/15	137	96	41	3.0	4.0	3	25	18	0	1	6	1	4	0	991	83%	0
2014	Philadelphia	12/11	108	77	31	4.0	4.0	0	0		0	2	3	3	0	0	761	66%	0
2015	Philadelphia	13/13	91	71	20	8.0	3.0	0	0		0	1	1	1	0	0	628	52%	3
2016	Philadelphia	15/8	29	24	5	2.0	0.0	0	0		0	1	3	0	1	0	273	27%	9
2017	Philadelphia	15/13	72	56	16	4.0	2.0	0	0		0	6	5	0	0	0	612	59%	4
Totals		85/74	525	394	131	29.0	14.0	0	0		0	22	19	5	5	0			16
							Р	LAYC	FFS	·	·	·							
2013	Philadelphia	1/1	10	10	0	1.0	0.0	0	0		0	0	0	0	0	0	72	100%	0
2017	Philadelphia	2/2	15	12	3	0.0	0.0	0	0		0	1	0	0	0	0	80	62%	0
Totals	•	3/3	25	22	3	1.0	0.0	0	0		0	1	0	0	0	0			0

CAREER HIGHLIGHTS (Continued)

 Tallied 7 tackles (6 solo) and 2 PDs vs. NYG (9/24/17). Early in the 3rd quarter, deflected an **Eli Manning** pass that was intercepted by CB **Patrick Robinson**. The turnover turned into an Eagles TD and gave Philadelphia a 14-0 lead

	CAREER	HIGHS
Total Tackles	17	10/27/13 vs. NYG
Solo Tackles	12	2x, last: 10/12/17 at Car.
Sacks	2.0	12/22/13 vs. Chi.
Interceptions	1	3x, last: 12/29/13 at Dal.
Passes Defensed	3	2x, last: 12/9/12 at TB



BORN TO BE A BIRD

Mychal's father, Marvin, was on the Eagles training camp roster in 1972 after playing college football at UCLA, where he led the Bruins in rushing twice in 1970 and 1971. Said Mychal: "He was so happy the day I got drafted here because the Eagles were his team. I remember being so excited, but he may have even been more excited. He followed them all the time when I was growing up. It was a dream come true for the both of us."





BROTHERLY LOVE

Mychal's younger brother, Eric, was a second-round draft pick of the Minnesota Vikings in 2015. They grew up playing football, basketball and soccer together and remain very close to this day. The brothers workout, snowboard and skateboard together whenever possible.

RENAISSANCE MAN

While he was always known for his athletic talents on the field growing up, Kendricks' passion off the field is in the fine arts. Kendricks attended Bullard Talent, a private school that specializes in the fine arts from kindergarten through 8th grade. While there, Kendricks acted in plays such as *Robin Hood*, *Aladdin* and *The Lion King*. He also learned to dance in hip-hop, urban, tap and jazz styles. Said Kendricks: "I have an appreciation for all kinds of art and going there really instilled that in me at a young age. I would go there during the day and then play sports for other schools. You have to win a raffle to get in. My mom did that for me and I got lucky."

BIRDSEED

Parents are Yvonne Thagon and Marvin Kendricks. Yvonne is a pharmacist technician and Marvin is a retired social worker. Also has a stepmother, Joanne, who is a medical sales rep for Merck His three brothers all played college football: Chad (Sacramento State), Terence (Fresno State) and Eric (UCLA).

LB MYCHAL KENDRICKS 95

	2017 GAME-BY-GAME STATISTICS											
Date	Орр		GP/S	Tot	Solo	Sk	Int	PD	FF	FR	Snaps	Pct
Sep 10	at Was	W	1/1	2	1	0.0	0	0	0	0	23	37%
Sep 17	at KC	L	1/1	2	1	1.0	0	1	0	0	20	38%
Sep 24	NYG	W	1/0	7	6	0.0	0	2	0	0	48	70%
Oct 1	at LAC	W	1/1	5	3	0.0	0	0	0	0	24	42%
Oct 8	Ari	W	1/1	1	1	0.0	0	0	0	0	28	47%
Oct 12	at Car	W	1/0	13	12	0.0	0	0	0	0	55	67%
Oct 23	Was				INA	CTIVE	(HAN	1STF	RING)		
Oct 29	SF	W	1/1	7	6	1.0	0	1	0	0	52	79%
Nov 5	Den	W	1/1	5	4	0.0	0	1	0	0	47	73%
Nov 19	at Dal	W	1/1	3	2	0.0	0	0	0	0	56	89%
Nov 26	Chi	W	1/1	4	3	0.0	0	1	0	0	38	69%
Dec 3	at Sea	L	1/1	8	6	0.0	0	0	0	0	53	85%
Dec 10	at LAR	W	1/1	1	0	0.0	0	0	0	0	38	79%
Dec 17	at NYG	W	1/1	9	8	0.0	0	0	0	0	61	69%
Dec 25	0ak	W	1/1	4	2	0.0	0	0	0	0	54	78%
Dec 31	Dal	L	1/1	1	1	0.0	0	0	0	0	15	22%
Totals			15/13	72	56	2.0	0	6	0	0	612	59%
				P	LAY	OFF	S					
Jan 13	Atl	W	1/1	5	5	0.0	0	1	0	0	43	68%
Jan 21	Min	W	1/1	10	7	0.0	0	0	0	0	37	55%
Feb 4	at NE											
Totals			2/2	15	12	0.0	0	1	0	0	80	62%

CAREER HIGHLIGHTS (Continued)

 Dropped Chiefs QB Alex Smith for a 5-yard sack in the second quarter at KC (9/17/17)

2015 · PHILADELPHIA EAGLES (13/13)

- Finished 3rd on the team in tackles (91)
- Tallied his third consecutive game with a sack the longest streak of his career - when he dropped Dolphins QB Ryan Tannehill for an 8-yard loss vs. Mia. (11/15/15)

2014 - PHILADELPHIA EAGLES (12/11)

- Ranked 2nd on the defense with 108 tackles and tied for 3rd with 3 FFs
- Led the team with a season-best 16 tackles and forced his third fumble of the season when he stripped the ball from Seahawks RB Marshawn Lynch vs. Sea. (12/7/14)

2013 · PHILADELPHIA EAGLES (15/15, Playoffs: 1/1)

- Led the NFL with 4 FRs and finished the year ranked 2nd on the team with a career-high 137 tackles
- Forced a fumble of RB DeMarco Murray and intercepted QB
 Kyle Orton at Dal. (12/29/13). The two turnovers led to 10 points by the Eagles on their ensuing drives
- Posted 2.0 sacks of QB Jay Cutler vs. Chi. (12/22/13)
- Collared 12 tackles, a sack and an INT (Matt Cassel) in the same game for the first time in his career at Min. (12/15/13)

	2016 GAME-BY-GAME STATISTICS											
Date	Орр		GP/S	Tot	Solo	Sk	Int	PD	FF	FR	Snaps	Pct
Sep 11	Cle	W	1/0	0	0	0.0	0	0	0	0	19	37%
Sep 19	at Chi	W	1/1	3	3	0.0	0	0	0	0	20	38%
Sep 25	Pit	W	1/1	1	1	0.0	0	0	0	0	9	15%
Oct 9	at Det	L	1/0	3	2	0.0	0	0	0	0	26	43%
Oct 16	at Was	L	1/1	3	3	0.0	0	0	0	0	22	30%
Oct 23	Min	W	1/0	2	2	0.0	0	0	0	0	24	32%
Oct 30	at Dal	L	1/0	3	3	0.0	0	0	0	0	19	24%
Nov 6	at NYG	L	1/0	1	1	0.0	0	0	0	0	3	5%
Nov 13	Atl	W	1/1	5	3	0.0	0	1	0	0	19	38%
Nov 20	at Sea	L	1/1	3	2	0.0	0	0	0	0	31	46%
Nov 28	GB	L	1/1	1	1	0.0	0	0	0	0	13	18%
Dec 4	at Cin	L	1/1	0	0	0.0	0	0	0	1	26	41%
Dec 11	Was	L	1/0	1	1	0.0	0	0	0	0	8	17%
Dec 18	at Bal	L	1/0	1	0	0.0	0	0	0	0	20	34%
Dec 22	NYG	W	1/1	2	2	0.0	0	0	0	0	14	16%
Jan 1	Dal	W	0/0				NACT	IVE (QUA	D)		
Totals	-		15/8	29	24	0.0	0	1	0	1	273	27%

	2015 GAME-BY-GAME STATISTICS											
Date	Opp		GP/S	Tot	Solo	Sk	Int	PD	FF	FR	Snaps	Pct
Sep 14	at Atl	L	1/1	10	6	0.0	0	0	0	0	77	100%
Sep 20	Dal	L	1/1	6	6	0.0	0	0	0	0	39	46%
Sep 27	at NYJ	W	0/0			INAC	CTIVE	(HA	MST	RIN	G)	
Oct 4	at Was	L	1/1	7	3	0.0	0	0			11	13%
Oct 11	ct 11 NO W 0/0 INACTIVE (HAMSTRING)											
Oct 19 NYG W 0/0 INACTIVE (HAMSTRING)												
Oct 25	at Car	L	1/1	7	7	1.0	0	0	0	0	52	85%
Nov 8	at Dal	W	1/1	5	5	1.0	0	0	0	0	56	72%
Nov 15	Mia	L	1/1	8	6	1.0	0	0	0	0	40	60%
Nov 22	ТВ	L	1/1	5	4	0.0	0	0	1	0	56	72%
Nov 26	at Det	L	1/1	7	5	0.0	0	0	0	0	63	88%
Dec 6	at NE	W	1/1	4	4	0.0	0	0	0	0	48	54%
Dec 13	Buf	W	1/1	8	7	0.0	0	0	0	0	42	57%
Dec 20	Ari	L	1/1	10	9	0.0	0	0	0	0	43	57%
Dec 26	Was	L	1/1	5	4	0.0	0	0	0	0	43	57%
Jan 3	at NYG	W	1/1	9	5	0.0	0	1	0	0	58	69%
Totals	·		13/13	91	71	3.0	0	1	1	0	628	52%

- Recovered a fumble of QB Matthew Stafford in the 4th quarter vs. Det. (12/8/13). The turnover led to an Eagles TD on the ensuing possession to seal the game at 34-20
- Amassed a career-high 17 tackles vs. NYG (10/27/13)
- Notched two takeaways at NYG (10/6/13), as he recovered a fumble of RB Brandon Jacobs and recorded his first career interception (QB Eli Manning). The Eagles scored 10 total points following his turnovers, including a crucial TD on the very next play after his interception in the fourth quarter to put the team up 29-21



DE CHRIS LONG 56



6-3 | 270 🕷 10th Year BORN: March 28, 1985 (Age 32)

Charlottesville. Virginia 🎡

> St. Anne's-**Belfield School**



Virginia D1-08 (2nd overall) by St. Louis Acquired: FA (NE) 2017

SACK LEADERS **ACTIVE NFL DEFENSIVE ENDS SINCE 2008**





76.0

CHARLES JOHNSON

67.5

CHRIS

LONG







CLIFF

AVRIL 74.0



DWIGHT

FREENEY

65.5



71.0

64.5 63.5 Long has produced eight-career multi-sack performances.

including three games with a career-high 3.0 sacks.

Chris Long was signed by the Philadelphia Eagles to a two-year contract on March 31, 2017, after spending the 2016 season with the Super Bowl LI-winning New England Patriots. Originally selected by the St. Louis Rams with the 2ndoverall pick in the 2008 NFL Draft. Long has compiled 430 tackles (272 solo), 83 TFL, 63.5 sacks, 12 PDs, 13 FFs and 6 FRs in 146 career regular-season games (103 starts).

MOST STRIP-SACKS **NFL PLAYERS IN 2017**

Yannick Ngakoue (Jax) 6 Chris Long (Phi) 4 Joey Bosa (LAC) 4 Aaron Donald (LAR) 4 DeMarcus Lawrence (Dal) 4 Terrell Suggs (Bal) 4

MOST FORCED FIIMRLES

PHILADELPHIA EAGLES IN 2017

Chris Long Brandon Graham

CAREER HIGHLIGHTS

Ranks 9th among active NFL defensive ends with 62.5 sacks since 2008, trailing only Julius Peppers (98.5), Cameron Wake (92.0), J.J. Watt (76.0), Cliff Avril (74.0), Calais Campbell (71.0), Charles Johnson (67.5), Dwight Freeney (65.5) and Carlos Dunlap (64.5)

4

2017 · PHILADELPHIA EAGLES(16/1, Playoffs: 2/0)

- Recorded 8 QB pressures/hits in the NFC Championship Game vs. Min. (1/21/18), one of which forced a Case Keenum interception that was returned 50 yards for a TD by CB Patrick Robinson. The pick-6 tied the score at 7-7 in the 1st quarter and sparked a run of 38 unanswered points from the Eagles that sent them to Super Bowl LII. Also recovered a red zone fumble to thwart a Vikings drive in the 2nd quarter
- Led the team with 4 forced fumbles on the season. All 4 FFs have come on sacks. Finished 2nd on the defense with 38 QB pressures/hits
- Recorded a strip-sack and a career-high 8 QB hits/hurries of Raiders QB Derek Carr vs. Oak. (12/25/17)

DE CHRIS LONG 56



	LONG'S CAREER STATISTICS																	
				1	TACKLES	5			Р	ASS D	EFEN	SE		F	UMBL	ES	DEF S	NAPS
Year	Team	GP/S	Total	Solo	Asst	TFL	Sacks	Int	Yds	Lg	TD	PD	QBP/H	FF	FR	Yds	No	Pct
2008	St. Louis	16/16	61	40	21	10	4.0	0	0		0	0	12	0	1	2	N/A	N/A
2009	St. Louis	16/4	56	36	20	7	5.0	0	0		0	1	12	1	0	0	N/A	N/A
2010	St. Louis	16/16	35	22	13	8	8.5	0	0		0	2	20	3	1	0	N/A	N/A
2011	St. Louis	16/16	46	30	16	15	13.0	0	0		0	2	21	1	0	0	N/A	N/A
2012	St. Louis	16/16	56	35	21	15	11.5	0	0		0	1	19	0	0	0	877	82%
2013	St. Louis	16/16	59	35	24	13	8.5	0	0		0	3	12	2	2	45	839	79%
2014	St. Louis	6/6	21	11	10	3	1.0	0	0		0	0	1	0	1	0	232	22%
2015	St. Louis	12/5	29	18	11	2	3.0	0	0		0	0	5	1	0	0	484	42%
2016	New England	16/7	35	22	13	7	4.0	0	0		0	3	10	1	1	0	677	65%
2017	Philadelphia	16/1	32	23	9	3	5.0	0	0		0	0	38	4	0	0	495	48%
Totals		146/103	430	272	158	83	63.5	0	0		0	12	150	13	6	47		
							PLA	YOFI	FS									
2016	New England	3/0	1	1	0	0	0.0	0	0		0	0	1	0	0	0	62	33%
2017	Philadelphia	2/0	3	3	0	0	0.0	0	0		0	0	10	0	1	0	51	39%
Totals		5/0	4	4	0	0	0.0	0	0		0	0	11	0	1	0		

CAREER HIGHLIGHTS (Continued)

- Made a game-defining play in the 4th quarter at LAR (12/10/17) when he strip-sacked Rams QB Jared Goff deep in Rams' territory and Rodney McLeod scooped up the ball. The turnover set up K Jake Elliott's game-winning field goal
- Sacked Denver QB Brock Osweiler in the 3rd quarter vs. Den. (11/5/17) and jarred the ball loose

HIGH SCHOOL STANDOUT

Long attended St. Anne's-Belfield School in Charlottesville, VA, and was named 2003 Gatorade Player of the Year in Virginia and rated as the 2nd-best player in the state by *Charlottesville Daily Progress*.

Long was a three-time first-team All-State selection on both offense and defense and was selected conference Defensive Player of the Year in his final two seasons, as well as Student Sports Junior All-American in 2002.

Long registered 91 tackles and 15.0 sacks as a senior to help his team to an undefeated season and a state championship.

He also played basketball, lacrosse and baseball.

THE FAMILY TREE

Long's father, Howie, played in the NFL for 13 seasons and was inducted into the Pro Football Hall of Fame in 2000 following seven Pro Bowl appearances and two Defensive Player of the Year awards. His older brother, Howie Jr., serves as a player personnel assistant with the Oakland Raiders and his younger brother, Kyle, plays offensive line for the Chicago Bears.

Long is also related to Gertrude Ederle, who became the first woman to swim across the English Channel in 1926.



(O) @laflamablanca95

CHRIS LONG FOUNDATION

In 2015, the Chris Long Foundation was launched to raise money for **Waterboys**, a signature initiative dedicated to building wells for communities in East Africa.

Long was named the **NFLPA Community MVP** for Week 2 of the 2017 season for "his ongoing efforts to enhance the lives of others through programs focused on youth, clean water, military appreciation and homelessness."

Early in the 2017 season, The Chris Long Foundation, in partnership with Boys & Girls of Central Virginia and St. Anne's Belfield School, announced that Chris donated his first six game checks of the season to fund two seven-year scholarships in his hometown of Charlottesville, VA.

Later in the year, Chris announced that he would donate the remainder of his game checks (10) to organizations supporting educational equity and opportunity in St. Louis, Boston and Philadelphia. Through the **Pledge 10 for Tomorrow** campaign, fans and businesses are encouraged to make their own pledge to one of the three cities at **https://pledgeit.org/matchup/ pledge10**. For the city that has the most pledges by the end of season, Chris will give an additional \$50,000 to the campaign's partner charity in that city.

For more information on the Chris Long Foundation visit: **chrislongfoundation.org**. For more information on Waterboys visit: **waterboys.org**



DE CHRIS LONG 56

	2017 GAME-BY-GAME STATISTICS											
Date	Орр		GP/S	Tot	Solo	Sk	Q	PD	FF	FR	Snaps	Pct
Sep 10	at Was	W	1/0	2	1	0.0	0	0	0	0	26	41%
Sep 17	at KC	L	1/0	1	1	1.0	1	0	0	0	20	38%
Sep 24	NYG	W	1/0	0	0	0.0	0	0	0	0	27	39%
Oct 1	at LAC	W	1/0	1	1	1.0	1	0	1	0	21	37%
Oct 8	Ari	W	1/0	1	1	0.0	1	0	0	0	29	48%
Oct 12	at Car	W	1/0	2	1	0.0	1	0	0	0	41	50%
Oct 23	Was	W	1/0	2	2	0.0	0	0	0	0	38	59%
Oct 29	SF	W	1/0	1	0	0.0	1	0	0	0	33	50%
Nov 5	Den	W	1/0	3	2	1.0	0	0	1	0	35	55%
Nov 19	at Dal	W	1/0	4	3	0.0	2	0	0	0	31	49%
Nov 26	Chi	W	1/0	1	1	0.0	3	0	0	0	27	49%
Dec 3	at Sea	L	1/0	2	1	0.0	2	0	0	0	26	42%
Dec 10	at LAR	W	1/0	2	2	1.0	0	0	1	0	18	43%
Dec 17	at NYG	W	1/0	0	0	0.0	3	0	0	0	39	44%
Dec 25	Oak	W	1/0	3	2	1.0	8	0	1	0	42	61%
Dec 31	Dal	L	1/1	6	5	0.0	2	0	0	0	42	62%
Totals			16/1	32	23	5.0		0	4	0	495	48%
				P	LAY	OFF:	5					
Jan 13	Atl	W	1/0	1	1	0.0	2	0	0	0	20	32%
Jan 21	Min	W	1/0	2	2	0.0	8	0	0	1	31	46%
Feb 4	at NE											
Totals			2/0	3	3	0.0	10	0	0	1	51	39%

CAREER HIGHLIGHTS (Continued)

- Set the tone early in the Eagles' Week 4 win at LAC (10/1/17) when he notched a strip-sack of QB **Philip Rivers** in Eagles' territory on the game's opening possession. Rookie DE **Derek Barnett** recovered the ball and the Eagles offense converted the turnover into a TD to take a 7-0 lead
- Recorded his first sack as an Eagle in Week 2 at KC (9/17/17) when he dropped Chiefs QB Alex Smith for a 5-yard loss on third down in the third quarter

2016 - NEW ENGLAND PATRIOTS (16/7, Playoffs: 3/0)

 Helped the Patriots win Super Bowl LI after making his firstcareer postseason appearance. Played 677 snaps (65%) in 16 regular-season games (seven starts) and recorded 4.0 sacks, 3 PDs, 1 FF and 1 FR

2013 - ST. LOUIS RAMS (16/16)

- Recovered a fumble of Colts QB Andrew Luck forced by Rams DE Robert Quinn and returned it 45 yards for his firstcareer TD at Ind. (11/10/13). Also tallied 4 tackles and 1 sack
- Posted a career-high-tying 3.0 sacks of Seahawks QB Russell Wilson vs. Sea. (10/28/13) while adding 5 tackles, including 4 TFL. Marked his third-career game with 3.0 QB takedowns
- Recorded a career-high 8 tackles (4 solo) at Atl. (9/15/13)

	2016 GAME-BY-GAME STATISTICS (NE)											
Date	Opp		GP/S	Tot	Solo	Sk	Hur	PD	FF	FR	Snaps	Pct
Sep 11	at Ari	W	1/1	3	3	1.0	1	0	0	0	39	64%
Sep 18	Mia	W	1/1	2	2	0.0	3	1	0	1	45	70%
Sep 22	Hou	W	1/1	2	0	0.0	0	1	0	0	55	78%
Oct 2	Buf	L	1/1	4	2	0.0	0	0	0	0	60	77%
Oct 9	at Cle	W	1/0	1	0	0.0	0	0	0	0	47	75%
Oct 16	Cin	W	1/1	3	1	0.0	0	0	0	0	41	60%
Oct 23	at Pit	W	1/1	2	1	0.0	1	0	0	0	50	69%
Oct 30	at Buf	W	1/1	4	4	0.0	0	0	0	0	53	69%
Nov 13	Sea	L	1/0	0	0	0.0	0	0	0	0	37	53%
Nov 20	at SF	W	1/0	3	1	0.0	0	0	0	0	45	71%
Nov 27	at NYJ	W	1/0	1	1	1.0	0	0	1	0	30	53%
Dec 4	LAR	W	1/0	1	1	1.0	3	0	0	0	30	59%
Dec 12	Bal	W	1/0	4	2	0.0	0	0	0	0	46	66%
Dec 18	at Den	W	1/0	2	2	0.0	0	0	0	0	33	53%
Dec 24	NYJ	W	1/0	2	1	1.0	1	0	0	0	31	55%
Jan 1	at Mia	W	1/0	1	1	0.0	1	1	0	0	35	59%
Totals			16/7	35	22	4.0	10	3	1	1	677	65%
				P	LAY	0FF:	5		1			
Jan 14	Hou	W	1/0	0	0	0.0	0	0	0	0	27	39%
Jan 22	Pit	W	1/0	1	1	0.0	0	0	0	0	20	29%
Feb 5	Atl	W	1/0	0	0	0.0	1	0	0	0	15	31%
Totals			3/0	1	1	0.0	1	0	0	0	62	33%

	CAREER	HIGHS
Total Tackles	8	3x, last: 9/15/13 at Atl.
Solo Tackles	6	2x, last: 11/30/14 vs. Oak.
Sacks	3.0	3x, last: 10/28/13 vs. Sea.
Hurries/Hits	8	12/25/17 vs. Oak.
	8	Playoffs: 1/21/18 vs. Min.
PDs	1	12x, last: 1/1/17 at Mia.
FFs	1	13x, last: 12/25/17 vs. Oak.
FRs	1	6x, last: 9/18/16 vs. Mia.
	1	Playoffs: 1/21/18 vs. Min.

	MULTI-SACK GAMES (8)	
Date	Opponent	Sacks
10/28/13	vs. Seattle Seahawks (L, 9-14)	3.0
12/30/12	at Seattle Seahawks (L, 13-20)	3.0
10/30/11	vs. New Orleans Saints (W, 31-21)	3.0
11/18/12	vs. New York Jets (L, 13-27)	2.0
9/23/12	at Chicago Bears (L, 6-23)	2.0
12/4/11	at San Francisco 49ers (L, 0-26)	2.0
10/17/10	vs. San Diego Chargers (W, 20-17)	2.0
10/26/08	at New England Patriots (L, 16-23)	2.0

	TOUCHDOWNS (1)										
Date	Opponent	TDs									
11/10/13	vs. Indianapolis Colts (W, 38-8)	45-yard FR									

LS RICK LOVATO 45

6-2 | 249 @ 1st Year BORN: Sept. 9, 1992 (Age 25)

Middletown, New Jersey Middletown High School South



Old Dominion UDFA (2015) by Chicago Acquired: FA 2016

BIRDSEED

 Began long snapping as a freshman at Middletown South (NJ) High School. Also played center and defensive line

.

 Named third-team all-Monmouth County and all-conference as a senior in 2010

L0	VATO'S CAREER	SERVIC	E
			ST
Year	Team	GP	Т
2015	Green Bay	2	0
2016	Washington	2	0
	Philadelphia	3	0
	Totals	5	0
2017	Philadelphia	16	4
Totals		23	4
	PLAYOFFS		
2015	Green Bay	2	0
2017	Philadelphia	2	0
Totals		4	0



A four-year letterman at Old Dominion, Rick Lovato snapped in all 50 games during his four-year collegiate career. Lovato entered the NFL in 2015 as an undrafted free agent with the Chicago Bears and saw his first NFL game action as a member of the Green Bav Packers in Week 16 of the 2015 season. Lovato snapped in the Packers' final two regular-season contests and both of the club's playoff games. In 2016, he appeared in two contests with the Washington Redskins before signing with the Eagles on Dec. 12, 2016, following a season-ending injury to veteran long snapper Jon Dorenbos.

CAREER HIGHLIGHTS

- Joined the Eagles in 2016 and served as the team's long snapper for the final three games after previously long snapping for the Redskins vs. GB (11/20/16) and at Dal. (11/24/16)
- In 2015, snapped in the Packers' final two regular-season games at Ari. (12/27/15) and vs. Min. (1/3/16). Also played in both of Green Bay's postseason contests at Was. (1/10/16) and at Ari. (1/16/16)

COLLEGE HIGHLIGHTS

- Served as Old Dominion's long snapper in all 50 games during his four-year college career. Registered four career tackles on special teams
- Named a College Sports News Fabulous 50 All-American and was selected an FCS All-American as a sophomore in 2012

TRANSACTIONS

 2015
 Signed by CHI as UDFA

 8/31/15
 Waived by CHI

 12/22/15
 Signed by GB

 9/3/16
 Waived by GB

 11/19/16
 Signed by WAS

 11/29/16
 Waived by WAS

 12/21/16
 Signed by PHI

S RODNEY MCLEOD 23

5-10 | 195 📾 6th Year BORN: June 23, 1990 (Age 27)

Hyattsville, Maryland & DeMatha Catholic

UeMatha Catholic High School



Virginia UDFA (2012) by St. Louis Acquired: FA (LAR) 2016

THREE STEP DROP

Hobbies: Puzzles and video games

Bucket list: Ride in a helicopter, skydive and travel to Paris

If he could be any superhero: Batman

Favorite movies: Any Given Sunday, The Dark Knight, Friday

Favorite musicians: Drake, Fabolous, Future

Best player he has faced: Packers QB Aaron Rodgers

Player he models his game after: Seahawks S Earl Thomas

Favorite athletes growing up: Kobe Bryant, Deion Sanders

Favorite athletes now: Steph Curry, LeBron James

Three favorite throwback jerseys: Walter Payton, Jerry Rice, Deion Sanders One of the most durable players in the NFL, Rodney McLeod signed a five-year contract with the Eagles in the 2016 offseason. The hard-hitting safety led Philadelphia with a career-high 117 tackles while adding 10 PDs and 3 INTs in his debut season with the team. Originally signed by the Rams as an undrafted free agent in 2012, McLeod is one of just two NFL players with 11+ INTs and 9+ FFs since 2013.

MOST TACKLES EAGLES PLAYERS IN 2016

R. McLeod	117	
M. Jenkins	114	
N. Bradham	99	
J. Hicks	95	

CAREER HIGHLIGHTS

 Joins Byron Maxwell (11 INTs, 10 FFs) as the only NFL players to produce 11+ INTs and 9+ FFs since 2013 (according to Pro Football Reference)

2017 · PHILADELPHIA EAGLES (14/14, 2/2)

- Sacked Falcons QB Matt Ryan for a 10yard loss in the third quarter of the 15-10 win vs. Atl. (1/13/18) in the Divisional Round. Marked the first sack by an Eagles safety in a playoff game since Brian Dawkins on 1/4/09 at Minnesota
- Produced 10 tackles (5 solo) in the 19-10 victory vs. Oak. (12/25/17)
- Combined for 13 tackles (8 solo) and recovered a fumble forced by Chris Long and returned in 9 yards to set up a 33yard Jake Elliott FG in the 43-35 win at LAR (12/10/17)
- Recorded his career-high-tying 3rd INT of the season when he picked off Cowboys QB **Dak Prescott** in the first quarter of the 37-9 win at Dal. (11/19/17) on *Sunday Night Football*. Became the first Eagles player to post an INT in 3+ straight games since **Malcolm Jenkins** from 9/15/14-9/28/14 (also 3)

S RODNEY MCLEOD 23

						McLE	OD'S C	ARE	ER ST	ATIS	TICS								
				1	ACKLES	5			P/	SS DE	FENS	E		F	UMBL	ES	DEF S	NAPS	ST
Year	Team	GP/S	Total	Solo	Asst	TFL	Sacks	Int	Yds	Lg	TD	PD	Hur	FF	FR	Yds	No	Pct	No
2012	St. Louis	16/0	0	0	0	0.0	0.0	0	0		0	0	0	0	0	0	4	1%	16
2013	St. Louis	16/16	87	68	19	2.0	0.0	2	2	2	0	6	0	1	2	7	1060	99%	3
2014	St. Louis	16/16	96	64	32	3.0	0.0	2	1	1	0	5	0	2	2	9	1025	99%	1
2015	St. Louis	16/16	106	73	33	2.0	0.0	1	4	4	0	5	0	3	1	20	1153	99%	0
2016	Philadelphia	16/16	117	78	39	3.0	1.0	3	5	5	0	10	1	1	0	0	1014	99%	5
2017	Philadelphia	14/14	78	52	26	2.0	0.0	3	54	50	0	11	2	1	1	0	846	82%	4
Totals		94/78	484	335	149	12.0	1.0	11	66	50	0	36	3	8	6	36			29
							Ρ	LAYC	FFS				·						
2017	Philadelphia	2/2	12	11	1	1.0	1.0	0	0		0	2	1	0	0	0	130	100%	0
Totals	otals 2/2 12 11 1 1.0 1.0 0 0 0 2 1 0 0 0 0																		
	ADDITIONAL CAREER STATISTICS																		

Special Teams FFs: 1 on 10/13/13 at Hou. Receptions: 1 for 21 yards on 11/11/12 at SF



GOVERNOR OF GOOD

McLeod was named the Eagles' 2016 Governor of Good for attending the most community service events throughout the year.

HOMETOWN FOOTBALL CAMP

McLeod hosts an annual football camp at his high school alma mater, DeMatha Catholic, in Hyattsville, MD. The free camp focuses on improving football fundamentals for kids between the ages of 9-14. The camp features motivational speakers who guide campers through a variety of topics, including perseverance, dedication to academics and healthy living.

BRISET

McLeod is the son of Kimberly Holloman and Rodney McLeod. He has five younger siblings and an English bulldog named Caesar.

McLeod graduated from Virginia with a degree in sociology.

CAREER HIGHLIGHTS (Continued)

- Intercepted Broncos QB Brock Osweiler in the third quarter and returned it a career-long 50 yards to set up an Eagles TD drive in the 51-23 win vs. Den. (11/5/17)
- Registered his first INT of the season when he picked off 49ers QB C.J. Beathard in the second guarter of the 33-10 win vs. SF (10/29/17)
- Totaled a career-high 3 PDs along with 6 tackles (4 solo) and 2 QB pressures in the 28-23 win at Car. (10/12/17)
- Forced a goal-line fumble (J.J. Nelson) on the Cardinals' final possession in the 34-7 win vs. Ari. (10/8/17)

2016 - PHILADELPHIA EAGLES (16/16)

- Led the team with a career-high 117 tackles. Also added career highs with 10 PDs and 3 INTs
- Logged double-digit tackles (11) for a third-straight game in a win vs. Min. (10/23/16). Made a game-changing INT in the first guarter when he picked off Vikings QB Sam Bradford in the end zone. Recorded a strip-sack of Bradford, which was the first QB takedown of his career

HIGH SCHOOL STANDOUT

McLeod played defensive back, wide receiver and kick returner in high school at DeMatha Catholic, where he earned second-team all-state and first-team all-conference honors as a senior defensive back in 2007 after intercepting three passes.

McLeod also hauled in 24 receptions for 52 yards (21.7 avg.) and 8 TDs while returning 3 kickoffs for scores.

As a junior in 2006, McLeod helped lead DeMatha to its fourthstraight conference title, recording 2 INTs and earning secondteam all-conference recognition. On offense, McLeod snagged 20 passes for 400 yards (20.0 avg.) and 7 TDs.

McLeod was also a member of DeMatha's 400-meter relay team.





S RODNEY MCLEOD 23

	2	201	7 GAN	1E-E	3Y-G	AME	ST/	ATIS	5TI(cs		
Date	Орр		GP/S	Tot	Solo	Sk	Int	PD	FF	FR	Snaps	Pct
Sep 10	at Was	W	1/1	4	2	0.0	0	0	0	0	63	100%
Sep 17	at KC	L	1/1	2	2	0.0	0	0	0	0	12	23%
Sep 24	NYG	W	0/0			INAC	CTIVE	(HA	MST	RIN	G)	
Oct 1	at LAC	W	1/1	2	1	0.0	0	1	0	0	57	100%
Oct 8	Ari	W	1/1	4	3	0.0	0	1	1	0	60	100%
Oct 12	at Car	W	1/1	6	4	0.0	0	3	0	0	81	99%
Oct 23	Was	W	1/1	5	3	0.0	0	2	0	0	64	100%
Oct 29	SF	W	1/1	5	4	0.0	1	1	0	0	66	100%
Nov 5	Den	W	1/1	5	2	0.0	1	1	0	0	63	98%
Nov 19	at Dal	W	1/1	7	5	0.0	1	1	0	0	60	95%
Nov 26	Chi	W	1/1	1	1	0.0	0	0	0	0	55	100%
Dec 3	at Sea	L	1/1	7	5	0.0	0	0	0	0	60	97%
Dec 10	at LAR	W	1/1	7	7	0.0	0	0	0	1	48	100%
Dec 17	at NYG	W	1/1	13	8	0.0	0	1	0	0	88	100%
Dec 25	Oak	W	1/1	10	5	0.0	0	0	0	0	69	100%
Dec 31	Dal	L	0/0				IN	ACTI	VE			
Totals			14/14	78	52	0.0	3	11	1	1	846	82%
				P	LAY	OFF	S					
Jan 13	Atl	W	1/1	8	8	1.0	0	1	0	0	63	100%
Jan 21	Min	W	1/1	4	3	0.0	0	1	0	0	67	100%
Feb 4	at NE											
Totals			2/2	12	11	1.0	0	2	0	0	130	100%

	CAREER	HIGHS
Total Tackles	17	10/16/16 at Was.
Solo Tackles	12	10/16/16 at Was.
Sacks	1.0	10/23/16 vs. Min.
INTs	1	11x, last: 11/19/17 at Dal.
PDs	3	10/12/17 at Car.
FFs	1	9x, last: 10/8/17 vs. Ari.
FRs	1	6x, last: 12/10/17 at LAR

Date	Opponent	TDs				
10/25/15	vs. Cleveland Browns (W, 24-6)	20-yard FR				



	2	201	6 GAN	1E-E	3Y-G	AME	ST/	ATIS	STIC	:S		
Date	Opp		GP/S	Tot	Solo	Sk	Int	PD	FF	FR	Snaps	Pct
Sep 11	Cle	W	1/1	3	3	0.0	1	0	0	0	50	96%
Sep 19	at Chi	W	1/1	4	4	0.0	0	0	0	0	50	96%
Sep 25	Pit	W	1/1	7	6	0.0	1	2	0	0	60	100%
Oct 9	at Det	L	1/1	13	9	0.0	0	0	0	0	61	100%
Oct 16	at Was	L	1/1	17	12	0.0	0	1	0	0	73	99%
Oct 23	Min	W	1/1	11	5	1.0	1	1	1	0	75	99%
Oct 30	at Dal	L	1/1	7	5	0.0	0	0	0	0	78	100%
Nov 6	at NYG	L	1/1	3	2	0.0	0	2	0	0	64	100%
Nov 13	Atl	W	1/1	6	3	0.0	0	1	0	0	50	100%
Nov 20	at Sea	L	1/1	7	3	0.0	0	2	0	0	67	100%
Nov 28	GB	L	1/1	9	4	0.0	0	0	0	0	71	100%
Dec 4	at Cin	L	1/1	9	6	0.0	0	0	0	0	64	100%
Dec 11	Was	L	1/1	7	5	0.0	0	0	0	0	48	100%
Dec 18	at Bal	L	1/1	7	6	0.0	0	0	0	0	58	100%
Dec 22	NYG	W	1/1	3	2	0.0	0	0	0	0	89	100%
Jan 1	Dal	W	1/1	4	3	0.0	0	1	0	0	56	100%
Totals		-	16/16	117	78	1.0	3	10	1	0	1014	99%

CAREER HIGHLIGHTS (Continued)

- Set a new single-game career high when he collected 17 tackles (12 solo) at Was. (10/16/16)
- Compiled a team-high 13 tackles (9 solo) at Det. (10/9/16), marking the 2nd-highest single-game total of his career
- Intercepted Browns QB Robert Griffin III in his Eagles debut vs. Cle. (9/11/16)

2015 · ST. LOUIS RAMS (16/16)

- Posted his first-career 100+ tackle campaign (106). Also recorded a career-high 3 FFs and a fumble recovery TD, while adding 5 PDs and 1 INT
- Totaled 12 tackles (6 solo) at Bal. (11/22/15). Forced a fumble in the first quarter when he stripped Ravens WR Jeremy Butler on third down and picked off QB Joe Flacco in the second quarter
- Scored the first TD of his career when he picked up a loose ball vs. Cle. (10/25/15) and returned it 20 yards for a score

2014 - ST. LOUIS RAMS (16/16)

- Registered 5 PDs, 2 INTs, 2 FFs and 2 FRs
- Picked off Redskins QB Colt McCoy in the first quarter of a 24-0 win at Was. (12/7/14) and forced a fumble of RB Silas Redd in the fourth quarter

2013 · ST. LOUIS RAMS (16/16)

- Voted a special teams captain by his teammates and earned the starting job at free safety
- Notched the first INT of his career when he picked off Titans QB Jake Locker late in the fourth quarter vs. Ten. (11/3/13)
- Forced a fumble on a third-quarter kickoff return at Hou. (10/13/13) that was recovered and returned for a TD by Rams LB Darren Bates

DE STEVEN MEANS 51

6-3 | 263 # 3rd Year BORN: Sept. 16, 1990 (Age 26)

Buffalo, New York

Grover Cleveland High School



Buffalo D5-13 (147th overall) by Tampa Bay Acquired: PS-Hou-15

THREE STEP DROP

First job: Burger flipper at McDonald's

Bucket list: Create jobs for his family by establishing an enterprise

Moment he was left starstruck: Getting a head nod from Marshawn Lynch during pregame warmups as a rookie with Tampa Bay

Favorite meal: Cereal - Frosted Flakes and Cinnamon Toast Crunch

Favorite movie: God's Not Dead

Favorite TV shows: The Walking Dead, The Wire

Favorite Halloween costume: Dressed up as a cheerleader in college

Three favorite throwback jerseys: Michael Jordan, Chicago Bulls; Barry Sanders, Detroit Lions; Lawrence Taylor, New York Giants Originally a 5th-round draft choice of the Tampa Bay Buccaneers in 2013, Steven Means was signed by the Eagles off of the Texans practice squad following Week 13 of the 2015 season. Means has played in 19 career games, including eight contests with Philadelphia. A native of Buffalo, NY, Means was a four-year letterman at the University at Buffalo, where he finished his career ranked 4th in school history with 18.5 sacks.

MOST SACKS INVERSITY OF RUFFALO HISTORY

Khalil Mack (2010-13)	28.5
Vince Canosa (1992-95)	24.0
Rich Dadabo (1989-92)	24.0
Trevor Scott (2004-07)	19.0
Steven Means (2009-12)	18.5

CAREER HIGHLIGHTS

2017 - PHILADELPHIA EAGLES (6/0)

 Logged a career-high 39 snaps in a Week 17 contest vs. Dal. (12/31), tallying a 7-yard sack of Cowboys QB Dak Prescott and career highs with 4 QBPs and 3 tackles

2016 - PHILADELPHIA EAGLES (8/0)

- Blocked his first-career punt with under two minutes remaining vs. Dal. (1/1/17). It was recovered by the Eagles inside the 10-yard line and led to a rushing TD three plays later
- Notched his first-career sack and forced fumble in a win vs. Min. (10/24/16)

2013- TAMPA BAY BUCCANEERS (10/0)

Played in a career-high 10 games with the Buccaneers during his rookie campaign in 2013. Logged 5 tackles (3 solo) in 77 defensive snaps

DE STEVEN MEANS 51

					P	IEAN	S' CAR	EER	STATI	STIC	S								
				1	ACKLES	5			P	ASS D	EFEN	SE		F	UMBL	ES	DEF S	F SNAPS	
Year	Team	GP/S	Total	Solo	Asst	TFL	Sacks	Int	Yds	Lg	TD	PD	QBP/H	FF	FR	Yds	No	Pct	
2013	Tampa Bay	10/0	5	3	2	0.0	0.0	0	0		0	0	0	0	0	0	77	12%	
2014	Tampa Bay	1/0	1	1	0	0.0	0.0	0	0		0	0	0	0	0	0	4	6%	
	Baltimore	0/0	0	0	0	0.0	0.0	0	0		0	0	0	0	0	0	0	0%	
	Totals	1/0	1	1	0	0.0	0.0	0	0		0	0	0	0	0	0			
2015	Philadelphia	0/0	0	0	0	0.0	0.0	0	0		0	0	0	0	0	0			
2016	Philadelphia	8/0	4	3	1	0.0	1.0	0	0		0	0	0	1	0	0	36	4%	
2017	Philadelphia	6/0	3	3	0	2.0	1.0	0	0		0	0	4	0	0	0	53	5%	
Totals		25/0	13	10	3	2.0	2.0	0	0		0	0	4	1	0	0			
							PLA	YOFI	FS										
2014	Baltimore	0/0	0	0	0	0.0	0.0	0	0		0	0	0	0	0	0			
2017	Philadelphia	0/0	0	0	0	0.0	0.0	0	0		0	0	0	0	0	0			
Totals		0/0	0	0	0	0.0	0.0	0	0		0	0	0	0	0	0			
					AD	DITIO	NAL C	AREE	R STA	TIST	ĊS								

Blocked punt: (1) - 1/1/17 vs. Dallas

	CAREER	HIGHS
Total Tackles	3	12/31/17 vs. Dal.
Solo Tackles	3	12/31/17 vs. Dal.
Sacks	1.0	2x, last: 12/31/17 vs. Dal.
FFs	1	10/23/16 vs. Min.

COLLEGE HIGHLIGHTS

- Appeared in 48 games (42 starts) at Buffalo, posting 185 tackles, 29.5 TFL, 18.5 sacks, 3 FFs, 3 FRs and 2 INTs, while also blocking 5 kicks
- Finished his career ranked 4th in Buffalo annals in sacks with 18.5 and tied for 10th in tackles for loss with 29.5

MEANS vs. PETERS

According to Means, the best player he has ever lined up against is current teammate and Eagles LT Jason Peters. In fact, Peters was part of his "Welcome to the NFL" moment. As a rookie for the Buccaneers in 2013, Means' performance in a Week 4 matchup against the Cardinals led to increased snaps the following game. It just so happened that the next contest would be against the Eagles and the offensive line anchor, Peters.

"I just remember this one play where Jason literally lifted me up in the air and slammed me to the ground. It didn't stop there. He rested his hands on my chest and made sure that my back remained on the grass until the play was over. I was in total shock at the time and just kept thinking that you have to come ready to play on every single down at this level."

STUDENT OF THE GAME



BIRDSEED

Means, who earned his degree in sociology at the University of Buffalo, is the son of Gwen and Steven Means Sr. He has two younger brothers, Brandon and Cameron.

Means was a two-time All-Western New York selection at Grover Cleveland HS, where he notched 108 tackles, 20.0 sacks, 5 FFs and 1 INT as a senior in 2007, leading his team to an appearance in the Western New York Harvard Cup.

STANDING OUT

Means' most memorable college moment took place in a game against Miami (OH) when he found that an NFL rep was in attendance to scout him. It was the first time that he realized his NFL dream could come to fruition.

Means enjoyed watching some of the game's elite pass rushers, including Bruce Smith, Michael Strahan and Lawrence Taylor. He currently follows the careers of J.J. Watt, Pernell McPhee, Elvis Dumervil, Cliff Avril and college teammate Khalil Mack. Growing up, Means was a huge fan of his hometown team the Buffalo Bills and QB Doug Flutie.



DE STEVEN MEANS 51

	2	201	7 GAN	1E-E	3Y-G	AME	ST/	ATIS	STIC	S		
Date	Орр		GP/S	Tot	Solo	Sk	Q	PD	FF	FR	Snaps	Pct
Sep 10	at Was	W	0/0				IN	ACT	VE			
Sep 17	at KC	L	0/0				IN	ACT	VE			
Sep 24	NYG	W	0/0		INACTIVE							
Oct 1	at LAC	W	1/0	0	0	0.0	0	0	0	0	4	7%
Oct 8	Ari	W	1/0	0	0	0.0	0	0	0	0	3	5%
Oct 12	at Car	W	1/0	0	0	0.0	0	0	0	0	1	1%
Oct 23	Was	W	0/0				IN	ACT	IVE			
Oct 29	SF	W	0/0				IN	ACT	VE			
Nov 5	Den	W	0/0				IN	ACT	VE			
Nov 19	at Dal	W	0/0				IN	ACT	VE			
Nov 26	Chi	W	1/0	0	0	0.0	0	0	0	0	6	11%
Dec 3	at Sea	L	0/0				IN	ACT	VE			
Dec 10	at LAR	W	1/0	0	0	0.0	0	0	0	0	0	0%
Dec 17	at NYG	W	0/0				IN	ACT	IVE			
Dec 25	0ak	W	0/0				IN	ACT	IVE			
Dec 31	Dal	L	1/0	3	3	1.0	4	0	0	0	39	57%
Totals			6/0	3	3	1.0		0	0	0	53	5%
				P	LAY	OFF:	5					
Jan 13	Atl	W	0/0	INACTIVE								
Jan 21	Min	W	0/0	INACTIVE								
Feb 4	at NE											
Totals			0/0	0	0	0.0	0	0	0	0		

COLLEGE HIGHLIGHTS (Continued)

- As a senior in 2012, earned All-MAC second-team honors after posting career highs in tackles (77), tackles for loss (11) and sacks (6.5)
- Notched 33 tackles and 2.5 sacks as a junior in 2011. Also returned an interception for a touchdown
- Collared 50 tackles, a team-leading 4.5 sacks and 2 FFs as a redshirt sophomore in 2010
- Led the Bulls in sacks (five) as a redshirt freshman in 2009, earning first-team All-Freshman honors from Phil Steele

TRANSACTIONS

2013	Drafted by TB in 5th round (147th overall)
	Signed 4-year contract
9/9/14	Waived by TB
10/7/14	Signed by BAL to practice squad
12/23/14	Signed by BAL to active roster
3/9/15	Re-signed by BAL
9/2/15	Waived by BAL
10/21/15	Signed by HOU to practice squad

- Signed by PHI from HOU practice squad 12/8/15
- 8/30/17 Signed by PHI to 1-year contract extension

	2	201	6 GAN	1E-I	3Y-G	AME	E ST/	ATIS	STIC	S		
Date	Орр		GP/S	Tot	Solo	Sk	Hur	PD	FF	FR	Snaps	Pct
Sep 11	Cle	W	1/0	0	0	0.0	0	0	0	0	0	0%
Sep 19	at Chi	W	1/0	0	0	0.0	0	0	0	0	7	13%
Sep 25	Pit	W	1/0	1	1	0.0	0	0	0	0	6	10%
Oct 9	at Det	L	0/0				IN	ACT	VE			
Oct 16	at Was	L	0/0				IN	ACT	VE			
Oct 23	Min	W	1/0	1	1	1.0	0	0	1	0	5	7%
Oct 30	at Dal	L	1/0	0	0	0.0	0	0	0	0	2	3%
Nov 6	at NYG	L	1/0	0	0	0.0	0	0	0	0	0	0%
Nov 13	Atl	W	0/0				IN	ACT	VE			
Nov 20	at Sea	L	0/0				IN	ACT	VE			
Nov 28	GB	L	0/0				IN	ACT	VE			
Dec 4	at Cin	L	0/0				IN	ACT	VE			
Dec 11	Was	L	1/0	2	1	0.0	0	0	0	0	11	23%
Dec 18	at Bal	L	0/0			INACTIVE						
Dec 22	NYG	W	0/0	INACTIVE								
Jan 1	Dal	W	1/0	0	0	0.0	0	0	0	0	5	9%
Totals			8/0	4	3	1.0	0	0	1	0	36	4%

2	015 G	AM	E-BY	-GA	ME S	TAT	ISTI	CS (HO	U &	PHI)			
Date	Opp		GP/S	Tot	Solo	Sk	Hur	PD	FF	FR	Snaps	Pct		
SIGNED TO TEXANS PRACTICE SQUAD (10/21/15)														
SIGNED TO EAGLES 53-MAN ROSTER (12/8/15)														
Dec 13 Buf W 0/0 INACTIVE														
Dec 20	Ari	L	0/0				IN	ACT	VE					
Dec 26	Was	L	0/0				IN	ACT	VE					
Jan 3	at NYG	W	0/0				IN	ACT	VE					
Totals			0/0	0	0	0.0	0	0	0	0				

:	2014 GAME-BY-GAME STATISTICS (TB & BAL)														
Date	Орр		GP/S	Tot	Solo	Sk	Hur	PD	FF	FR	Snaps	Pct			
Sep 7	Car	L	1/0	1	1	0.0	0	0	0	0	4	6%			
WAIVED BY BUCCANEERS (9/9/14)															
SIGNED TO RAVENS PRACTICE SQUAD (10/7/14)															
SIGNED TO RAVENS 53-MAN ROSTER (12/23/14)															
Dec 28	Cle	W	0/0				IN	ACTI	VE						
Totals			1/0	1	1	0.0	0	0	0	0					
				P	LAY	OFF:	5								
Jan 3	at Pit	W	0/0				IN	ACTI	VE						
Jan 10	an 10 at NE L 0/0 INACTIVE														
Totals		0	0												

CB JALEN MILLS 31

6-0 | 191 🕷 2nd Year BORN: April 6, 1994 (Age 23)



FABLES



Louisiana State D7a-16 (233rd overall) by Philadelphia

THREE STEP DROP

First job: Sold a local newspaper door-to-door when he was 14

Bucket list: Go on a safari, scuba dive with sharks, travel to Australia, Dubai and Paris

Desired talent: Be a genius. "I would want to be the next Albert Einstein."

Player he models his game after: Cardinals S Tyrann Mathieu

First jersey: Allen Iverson, Philadelphia 76ers (black jersey)

Favorite athletes growing up: Allen Iverson, Tracy McGrady, Roy Jones Jr.

Favorite athletes to watch now: LeBron James, Derrick Rose, Usain Bolt, Serena Williams

Favorite movies: Belly, Finding Nemo, Paid in Full, Scarface

Favorite book: The One Year Uncommon Life Daily Challenge by Tony Dungy

Favorite music: Future, Kodak Black, Lil Uzi Vert, Young Thug

Favorite meal: Shrimp and rice

An experienced defensive back who was a fouryear starter at LSU, Jalen Mills was selected by the Eagles in the seventh round of the 2016 NFL Draft. The 2015 first-team All-America honoree finished his Tigers career with 216 tackles, eight tackles for loss, six interceptions and four sacks in 46 games (45 starts). Mills earned a starting job in his second NFL season and finished the year ranked 2nd on the Eagles defense with 3 INTs.

2017 EAGLES Passes defensed	LEADERS
Jalen Mills	22
Patrick Robinson	22
Rasul Douglas	14
TOTAL TACKLES	
Malcolm Jenkins	119
Jalen Mills	86
Nigel Bradham	85
INTERCEPTIONS	
Patrick Robinson	4
Jalen Mills	3

CAREER HIGHLIGHTS

2 Other Plavers

Earned NFC Defensive Player of the Week following the team's Week 8 win over the San Francisco 49ers (10/29/17). Became the first Eagle to win the award since 2007. Tallied 8 tackles and an INT return for a TD in the victory

2017 · PHILADELPHIA EAGLES (15/15, Playoffs: 2/2)

- As Philadelphia held a 15-10 lead with just over 1 minute remaining in regulation in the Divisional Playoff vs. Atl. (1/13/18), blanketed Falcons WR Julio Jones on fourth-and-goal from the Eagles 2-yard line. His coverage forced an incompletion in the corner of the end zone that sealed the game for the Eagles. Led the defense with a career-high-tying 3 PDs
- Led the Eagles with 3 passes defensed in the Divisional Playoff win vs. Atl. (1/13/18)
- Finished the season tied for 1st on the team with 22 PDs and ranked 2nd in tackles (86)
- Notched the first pick-six of his career when he intercepted 49ers QB C.J.
 Beathard with less than 2 minutes remaining in the first half vs. SF (10/29/17)

CB JALEN MILLS 31



	MILLS' CAREER STATISTICS																	
			PASS DEFENSE							UMBL	DEF SNAPS							
Year	Team	GP/S	Total	Solo	Asst	TFL	Sacks	Int	Yds	Lg	TD	PD	Hur	FF	FR	Yds	No	Pct
2016	Philadelphia	16/2	67	55	12	0	0.0	0	0		0	10	0	0	0	0	661	65%
2017	Philadelphia	15/15	86	68	18	1	0.0	3	53	37t	1	22	0	0	0	0	932	90%
Totals		31/17	153	123	30	1	0.0	3	53	37t	1	32	0	0	0	0		
							PLA	(0FF	S									
2017	Philadelphia	2/2	6	5	1	0	0.0	0	0		0	4	0	0	0	0	130	100%
Totals	*	2/2	6	5	1	0	0.0	0	0		0	4	0	0	0	0		

CAREER HIGHLIGHTS (Continued)

- Tallied his second INT of the season in the team's Week 6 win at Car. (10/12/17) when he picked of Panthers QB Cam Newton deep in Eagles' territory late in the fourth quarter
- Recorded a single-game career-high 3 passes defensed vs. Ari. (10/8/17)
- Led the team with a career-high 12 tackles (11 solo) and added 2 PDs vs. NYG (9/24/17)
- Earned a starting job in his second season and recorded his first career INT in the season opener at Was. (9/10/17). With the Eagles clinging to a 2-point lead and the Redskins threatening to score in the fourth quarter, picked off a **Kirk Cousins** pass on the goaline to halt Washington's red zone drive. Also led the defense with career-high-tying 9 tackles (all solo) and 2 PDs

2016 · PHILADELPHIA EAGLES (16/2)

- As a rookie, tied for fourth on the Eagles defense with 10 passes defensed and finished fifth on the team in total tackles (67)
- Registered a career-high nine tackles (six solo) in a win vs. NYG (12/22/16)
- Made the first start of his career at Was. (10/16/16) and recorded seven tackles (five solo) and a pass defensed
- Tied for the team lead with a then-career-high eight tackles (seven solo) in a 34-3 win vs. Pit. (9/25/16)
- Played in the first game of his NFL career vs. Cle. (9/11) and recorded two tackles and a pass defensed

	CAREER	HIGHS
Total Tackles	12	9/24/17 vs. NYG
Solo Tackles	11	9/24/17 vs. NYG
INTs	1	3x, last: 10/29/17 vs. SF
PDs	3	2x, last: 11/19/17 at Dal.
	3	Playoffs: 1/13/18 vs. Atl.

FÚTBOL FAN

A big soccer fan to this day, Mills played left midfield and left forward in high school. He attended the COPA America Centenario games at Lincoln Financial Field in the 2016 offseason and says if he could play any other sport he would be a forward for the U.S. national team. His favorite soccer players are Cristiano Ronaldo and Lionel Messi.



2017 GAME-BY-GAME STATISTICS

Date	Opp		GP/S	Tot	Solo	Sk	Int	PD	FF	FR	Snaps	Pct				
Sep 10	at Was	W	1/1	9	9	0.0	1	2	0	0	63	100%				
Sep 17	at KC	L	1/1	2	2	0.0	0	0	0	0	53	100%				
Sep 24	NYG	W	1/1	12	11	0.0	0	2	0	0	69	100%				
Oct 1	at LAC	W	1/1	5	3	0.0	0	1	0	0	57	100%				
Oct 8	Ari	W	1/1	6	5	0.0	0	3	0	0	58	97%				
Oct 12	at Car	W	1/1	5	3	0.0	1	1	0	0	81	99%				
Oct 23	Was	W	1/1	6	6	0.0	0	0	0	0	64	100%				
Oct 29	SF	W	1/1	8	5	0.0	1	2	0	0	61	92%				
Nov 5	Den	W	1/1	4	3	0.0	0	2	0	0	64	100%				
Nov 19	at Dal	W	1/1	8	7	0.0	0	3	0	0	63	100%				
Nov 26	Chi	W	1/1	2	2	0.0	0	1	0	0	44	80%				
Dec 3	at Sea	L	1/1	7	5	0.0	0	1	0	0	60	97%				
Dec 10	at LAR	W	1/1	0	0	0.0	0	0	0	0	48	100%				
Dec 17	at NYG	W	1/1	4	3	0.0	0	2	0	0	85	97%				
Dec 25	0ak	W	1/1	8	4	0.0	0	2	0	0	62	90%				
Dec 31	Dal	L				INAC	TIVE	(ANF	(LE)							
Totals			15/15	86	68	0.0	3	22	0	0	932	90%				
				P	LAY	OFF:	5									
Jan 13	Atl	W	1/1	1	1	0.0	0	3	0	0	63	100%				
Jan 21	Min	W	1/1	5	4	0.0	0	1	0	0	67	100%				
Feb 4	at NE															
Totals	1	1	2/2	6	5	0.0	0	4	0	0	130	100%				
							<u> </u>									
				000	CHDO	DWN	5 (1	J								

	TOUCHDOWNS (1)										
Date	Opponent	TDs									
10/29/17	10/29/17 vs. San Francisco 49ers (W, 33-10)										

BIRDSEED

Mills is the son of Kisa Mills and has an older brother, Jaquan, and a dog, a Morkie named Baby.

Mills spent one season at DeSoto (TX) High School and helped lead his team to a 10-2 record as a senior, after transferring from Lancaster High School.

Mills began playing football when he was 12 as a defensive end for the Oak Cliff Titans. He moved to WR and QB before switching to the secondary as a junior in high school.

DT ELIJAH QUALLS 98

6-1 | 321 Rookie BORN: Feb. 11, 1995 (Age 22)

A Petaluma, California Casa Grande High School



Washington D6-17 (214th overall) by Philadelphia

THREE STEP DROP

- Hobbies: Playing video games, going to the beach, barbequing, having bonfires and hanging out with his dog, Storm
- Desired talent: Acting. "I was a drama major and that's actually something that, hopefully, after a long, good football career, I want to get into acting or directing."

Surprisingly good at: Doing backflips

- Best player he ever lined up against: USC quarterback Sam Darnold
- Player he models his game after: Los Angeles Rams DT Aaron Donald
- Favorite sports moment: Winning the Pac-12 Championship

Three favorite throwback jerseys: Michael Jordan, Chicago Bulls; Penny Hardaway, Orlando Magic; Kobe Bryant, Los Angeles Lakers Elijah Qualls was selected by the Eagles in the 6th round (214th overall) of the 2017 NFL Draft. In 39 career games at the University of Washington, Qualls recorded 78 tackles (43 solo), 12.5 TFL and 7.5 sacks. The California native collected first-team All-Pac-12 honors following his senior season in 2016, when he posted a career-high 38 tackles (18 solo), including 5.0 TFL, along with 3.0 sacks.

COLLEGE HIGHLIGHTS

- Posted a career-high 38 tackles (18 solo), including 5.0 TFL, along with 3.0 sacks en route to first-team All-Pac-12 honors as a senior in 2016
- Played in 10 games (eight starts) as a junior in 2015. Produced 26 tackles (16 solo) and registered a career-high 4.5 sacks
- Saw action in all 14 games as a sophomore in 2013 and finished the season with 13 tackles (8 solo), including 2.0 TFL

TRANSACTIONS

2017

Drafted by PHI in 6th round (214th overall) Signed 4-year contract

BIRDSEED

- Prepped at Casa Grande (CA) High School, where he played defensive tackle, center and running back
- As a senior, earned first-team All-Metro from the San Francisco Chronicle, first-team All-North Bay League on defense and secondteam on offense. Rushed for 708 yards and 10 TDs on 106 carries and notched 83 tackles
- As a junior, earned Cal Hi Sports all-state and first-team all-league honors as both a running back and defensive lineman. Rushed for 1,139 yards and 13 TDs on 166 carries and posted 76 tackles on defense
- Also an outstanding high school wrestler, winning the league title and advancing to state as a junior

DT ELIJAH QUALLS 98

	QUALLS' CAREER STATISTICS																	
		PASS DEFENSE					UMBL	ES	DEF SNAPS									
Year	Team	GP/S	Total	Solo	Asst	TFL	Sacks	Int	Yds	Lg	TD	PD	QBP/H	FF	FR	Yds	No	Pct
2016	Philadelphia	6/0	4	2	2	0.0	0.0	0	0		0	0	5	0	0	0	103	10%
Totals 6/			4	2	2	0.0	0.0	0	0		0	0	5	0	0	0		
							PLA	YOF	FS									
2017	Philadelphia	0/0	0	0	0	0.0	0.0	0	0		0	0	0	0	0	0		
Totals	otals 0/0 0 0 0 0.0 0.								0		0	0	0	0	0	0		

	2	ATIS	STIC	S												
Date	Орр		GP/S	Tot	Solo	Sk	Q	PD	FF	FR	Snaps	Pct				
Sep 10	at Was	W	0/0				IN	ACT	IVE							
Sep 17	at KC	L	1/0	0	0	0.0	0	0	0	0	9	17%				
Sep 24	NYG	W	1/0	0	0	0.0	0	0	0	0	14	20%				
Oct 1	at LAC	W	1/0	0	0	0.0	1	0	0	0	13	23%				
Oct 8	Ari	W	1/0	1	0	0.0	1	0	0	0	14	23%				
Oct 12	at Car	W	0/0				IN	ACT	IVE							
Oct 23	Was	W	0/0	INACTIVE												
Oct 29	SF	W	0/0	INACTIVE												
Nov 5	Den	W	0/0	INACTIVE												
Nov 19	at Dal	W	0/0				IN	ACT	IVE							
Nov 26	Chi	W	1/0	0	0	0.0	1	0	0	0	17	31%				
Dec 3	at Sea	L	0/0				IN	ACT	IVE							
Dec 10	at LAR	W	0/0				IN	ACT	IVE							
Dec 17	at NYG	W	0/0				IN	ACT	IVE							
Dec 25	Oak	W	0/0				IN	ACT	IVE							
Dec 31	Dal	L	1/0	3	2	0.0	0	0	0	0	36	53%				
Totals			6/0	4	2	0.0		0	0	0	103	10%				
_		_		P	LAY	OFF	S _		_	_						
Jan 13	Atl	W	0/0				IN	ACT	IVE							
Jan 21	Min	W	0/0	INACTIVE												
Feb 4	at NE															
Totals			0/0	0	0	0.0	0	0	0	0						

CB PATRICK ROBINSON 21

AGLES

5-11 191 🕷 8th Year BORN: Sept. 7, 1987 (Age 30)

> Miami. Florida Gulliver **Preparatory** School



Florida State D1-10 (32nd overall) by New Orleans Acquired: FA 2017

2017 EAGLES LEADERS

PASSES DEFENSED

Patrick Robinson	22
Jalen Mills	22
Rasul Douglas	14

INTERCEPTIONS

Patrick Robinson	4
Ronald Darby	ł
Jalen Mills	1
Rodney McLeod	

THREE STEP DROP

Hobbies: Reading and watching movies Favorite movies: Friday, New Jack City, Aladdin, Money Talks Favorite food: Chicken tenders Favorite vacation spot: Florida Keys Favorite sports team: Miami Heat If he could have dinner with anyone, it would be: Will Smith

Patrick Robinson signed with the Philadelphia Eagles on March 31, 2017 and finished the 2017 regular season with a team-high 4 INTs and a career-high 22 PDs. Originally selected by New Orleans with the 32nd-overall pick in the 2010 NFL Draft, Robinson has produced 301 tackles (252 solo), 81 PDs, 14 INTs, 3 FFs and 2.0 sacks in 97 career regular-season games (57 starts).





99 YARDS 11/5/12 vs. PHI

11/23/14 AT SD CAREER HIGHLIGHTS

99 YARDS

2017 · PHILADELPHIA EAGLES (16/8, Playoff: 2/0)

- Changed the momentum of the NFC Championship Game vs. Min. (1/21/18) when he intercepted Vikings QB Case Keenum and returned the pick 50 yards for a score to tie the game at 7-7. His pick-6 marked the 7th INT-TD in Eagles playoff history and is the 2nd-longest such return
- Intercepted Raiders QB Derek Carr vs. Oak. (12/25/17), marking his 4th INT of the season

Picked off his third pass of the year when he snagged a throw by Broncos QB Brock Osweiler in the first quarter vs. Den. (11/5/17). Three plays later, the Eagles scored a TD to go up 17-3

CB PATRICK ROBINSON 21

					ROB	INSO	N'S CA	REEF	R STAT	ISTI	CS							
				٦	TACKLES	5			P/	ASS DE	FENS	E		F	UMBL	ES	DEF S	NAPS
Year	Team	GP/S	Total	Solo	Asst	TFL	Sacks	Int	Yds	Lg	TD	PD	Hur	FF	FR	Yds	No	Pct
2010	New Orleans	11/4	25	23	2	1.0	0.0	0	0		0	2	0	0	0	0	N/A	N/A
2011	New Orleans	15/7	45	37	8	5.0	0.0	4	31	25	0	15	0	0	0	0	N/A	N/A
2012	New Orleans	16/16	64	53	11	1.0	1.0	3	99	99t	1	18	1	1	0	0	1093	96%
2013	New Orleans	2/0	2	1	1	0.0	0.0	0	0		0	0	0	0	0	0	22	2%
2014	New Orleans	14/6	36	29	7	0.0	0.0	2	2	2	0	11	0	0	0	0	612	57%
2015	San Diego	16/10	49	43	6	2.0	0.0	1	27	27	0	8	1	1	0	0	978	84%
2016	Indianapolis	7/6	26	20	6	0.0	0.0	0	0		0	5	0	1	0	0	401	37%
2017	Philadelphia	16/8	54	46	8	1.0	1.0	4	36	19	0	22	0	0	0	0	710	69%
Totals	_	97/57	301	252	49	10.0	2.0	14	195	99t	1	81	2	3	0	0		
		·		·			PLA	(OFF	S		·	·	·		·	·		
2010	New Orleans	1/1	1	1	0	0.0	0.0	0	0		0	1	0	0	0	0	N/A	N/A
2011	New Orleans	2/1	5	5	0	0.0	0.0	0	0		0	1	0	0	0	0	N/A	N/A
2017	Philadelphia	2/0	4	1	3	0.0	0.0	1	50	50t	1	1	0	0	0	0	92	71%
Totals		5/2	10	7	3	0.0	0.0	1	50	50t	1	3	0	0	0	0		
					ADD	ITION		REER	STAT	ISTI	cs			_				
Specia	l Teams Tackles	s: (10) - 2	2010 (4);	2011 (2	; 2014 (4) Pos	tseason	Specia	al Tearr	ns Tacl	des: ()	2) - 20	11 (2)					
Field 0	oal Block: (1) -	1 vs. Ari	. (10/8/1	7)														

	CAREER	HIGHS
Total Tackles	8	4x, last: 12/6/15 vs. Den.
Solo Tackles	8	10/10/10 at Ari.
Sacks	2.0	2x, last: 12/10/17 at LAR
INTs	1	14x, last: 12/25/17 vs. Oak.
	1	Playoffs: 1/21/18 vs. Min.
PDs	4	10/8/17 vs. Ari.
FFs	1	3x, last: 10/9/16 vs. Chi.



	TOUCHDOWNS (2)	
Date	Opponent	TDs
1/21/18	NFC Champ vs. Minnesota Vikings (W, 38-7)	50-yard INT
11/5/12	vs. Philadelphia Eagles (W, 28-13)	99-yard INT

CAREER HIGHLIGHTS (Continued)

- Intercepted his second pass of the season early in the second half at Car. (10/12/17). Alertly snagged a ball that went in and out of the hands of RB Jonathan Stewart to set the Eagles' offense up at the Carolina 17. Two plays later, the Eagles scored a TD to take an 18-10 lead
- Logged a single-game career-high 4 passes defensed vs. Ari. (10/8/17)
- Picked off his first pass as an Eagle when he snagged a defected **Eli Manning** pass in Week 3 vs. NYG (9/24/17). His INT helped set up an Eagles TD that put Philadelphia up 14-0 in the 3rd quarter. Also logged a season-high 6 tackles and tied a career-high with 3 PDs

2016 - INDIANAPOLIS COLTS (7/6)

Compiled 26 tackles (20 solo), 5 PDs and 1 FF

BIRDSEED

Robinson attended South Miami (FL) High School and Gulliver Preparatory School in Miami, where he graduated as a four-star recruit and the No. 16-ranked cornerback in the nation according to *Rivals.com*.

Robinson was named first-team all-state as a senior and represented Team Florida in the CaliFlorida Bowl. He earned all-region honors as a junior after recording 32 receptions for 491 yards and 6 TDs on offense and 8 INTs on defense.

Robinson majored in social science at Florida State.

CB PATRICK ROBINSON 21

	2	201	7 GAN	1E-E	3Y-G	AME	ST/	ATIS	STIC	S		
Date	Орр		GP/S	Tot	Solo	Sk	Int	PD	FF	FR	Snaps	Pct
Sep 10	at Was	W	1/0	4	4	0.0	0	0	0	0	52	83%
Sep 17	at KC	L	1/0	3	2	0.0	0	0	0	0	32	60%
Sep 24	NYG	W	1/1	6	6	0.0	1	3	0	0	61	88%
Oct 1	at LAC	W	1/0	4	4	0.0	0	2	0	0	32	56%
Oct 8	Ari	W	1/0	4	4	0.0	0	4	0	0	46	77%
Oct 12	at Car	W	1/1	5	4	0.0	1	2	0	0	80	98%
Oct 23	Was	W	1/1	2	1	0.0	0	0	0	0	46	72%
Oct 29	SF	W	1/1	2	2	0.0	0	1	0	0	18	27%
Nov 5	Den	W	1/1	2	1	0.0	1	2	0	0	51	80%
Nov 19	at Dal	W	1/1	4	3	0.0	0	1	0	0	43	68%
Nov 26	Chi	W	1/0	3	2	0.0	0	0	0	0	38	69%
Dec 3	at Sea	L	1/1	1	1	0.0	0	1	0	0	32	52%
Dec 10	at LAR	W	1/1	3	3	1.0	0	2	0	0	48	100%
Dec 17	at NYG	W	1/0	5	4	0.0	0	1	0	0	47	53%
Dec 25	Oak	W	1/0	4	3	0.0	1	2	0	0	42	61%
Dec 31	Dal	L	1/0	2	2	0.0	0	1	0	0	42	62%
Totals			16/8	54	46	1.0	4	22	0	0	710	69 %
				P	LAY	OFF	5					
Jan 13	Atl	W	1/0	1	0	0.0	0	0	0	0	36	57%
Jan 21	Min	W	1/0	3	1	0.0	1	1	0	0	56	84%
Feb 4	at NE											
Totals			2/0	4	1	0.0	1	1	0	0	92	71%

	201	15	GAME	-BY	-GAI	4E S	TAT	ST	CS	(SD)	
Date	Opp		GP/S	Tot	Solo	Sk	Int	PD	FF	FR	Snaps	Pct
Sep 13	Det	W	1/0	3	2	0.0	1	1	1	0	35	75%
Sep 20	at Cin	L	1/0	1	1	0.0	0	0	0	0	29	44%
Sep 27	at Min	L	1/1	5	4	0.0	0	1	0	0	54	96%
Oct 4	Cle	W	1/1	2	2	0.0	0	1	0	0	68	96%
Oct 12	Pit	L	1/0	3	2	0.0	0	1	0	0	34	60%
Oct 18	at GB	L	1/1	1	1	0.0	0	0	0	0	40	76%
Oct 25	0ak	L	1/0	3	2	0.0	0	0	0	0	42	68%
Nov 1	at Bal	L	1/0	3	2	0.0	0	0	0	0	26	38%
Nov 9	Chi	L	1/1	2	2	0.0	0	0	0	0	22	31%
Nov 22	KC	L	1/1	5	5	0.0	0	0	0	0	45	71%
Nov 29	at Jax	W	1/1	4	4	0.0	0	2	0	0	56	79%
Dec 6	Den	L	1/0	8	7	0.0	0	1	0	0	66	96%
Dec 13	at KC	L	1/1	2	2	0.0	0	0	0	0	54	100%
Dec 20	Mia	W	1/1	5	5	0.0	0	0	0	0	56	98%
Dec 24	at Oak	L	1/1	0	0	0.0	0	0	0	0	53	76%
Jan 3	at Den	L	1/1	2	2	0.0	0	1	0	0	12	18%
Totals			16/10	49	43	0.0	1	8	1	0	978	84%

2016 GAME-BY-GAME STATISTICS (IND) Date GP/S Tot Solo Sk Int PD FF FR Snaps Pct Opp 5 5 0 0 31 Sep 11 Det L 1/1 0.0 1 0 48% 0/0 INACTIVE (CONCUSSION) Sep 18 at Den L Sep 25 SD W 0/0 INACTIVE (CONCUSSION) 1/0 3 3 0.0 0 0 0 0 62 86% Oct 2 at Jax L 0 1 Oct 9 Chi W 1/1 6 4 0.0 0 0 47 71% 0/0 INACTIVE (KNEE, HIP) Oct 16 at Hou L Oct 23 at Ten | W 1/1 3 0 0.0 0 1 0 0 69 95% 2 Oct 30 KC 1/1 3 0.0 0 0 L 4 0 69 93% Nov 6 at GB W 1/1 2 2 0.0 0 0 0 0 69 100% Nov 20 Ten W 0/0 INACTIVE (GROIN) 0.0 0 1 0 0 54 100% Nov 24 Pit L 1/1 3 3 INACTIVE (GROIN) Dec 5 at NYJ W 0/0 Dec 11 Hou L 0/0 INACTIVE (GROIN) PLACED ON INJURED RESERVE (GROIN) ON 12/13/16 7/6 26 20 0.0 0 5 1 0 401 37% Totals

	201	4	GAME	-BY-	GAN	1E S'	TAT	STI	CS	(N0))		
Date	Opp		GP/S	Tot	Solo	Sk	Int	PD	FF	FR	Snaps	Pct	
Sep 7	at Atl	L	1/1	3	3	0.0	0	0	0	0	64	89%	
Sep 14	at Cle	L	1/1	6	5	0.0	0	1	0	0	55	73%	
Sep 21	Min	W	1/0	0	0	0.0	0	0	0	0	1	2%	
Sep 28	at Dal	L	0/0			INAC	CTIVE	(HA	MST	RIN	3)		
Oct 5	ТВ	W	1/0	1	1	0.0	1	2	0	0	27	43%	
Oct 19	at Det	L	0/0										
Oct 26	GB	W	1/0	2	2	0.0	0	0	0	0	43	63%	
Oct 30	at Car	W	1/0	1	0	0.0	0	2	0	0	25	44%	
Nov 9	SF	L	1/0	3	2	0.0	0	1	0	0	45	65%	
Nov 16	Cin	L	1/0	1	1	0.0	0	0	0	0	51	84%	
Nov 24	Bal	L	1/1	5	4	0.0	0	1	0	0	56	95%	
Nov 30	at Pit	W	1/1	5	4	0.0	0	3	0	0	87	98%	
Dec 7	Car	L	1/1	5	4	0.0	0	0	0	0	71	96%	
Dec 15	at Chi	W	1/0	0	0	0.0	1	1	0	0	16	27%	
Dec 21	Atl	L	1/1	3	2	0.0	0	0	0	0	49	75%	
Dec 28	at TB	W	1/0	1	1	0.0	0	0	0	0	22	33%	
Totals			14/6	36	29	0.0	2	11	0	0	612	57%	

	2013 GAME-BY-GAME STATISTICS (NO)													
Date Opp GP/S Tot Solo Sk Int PD FF FR Snaps Pct														
Sep 8	Atl	W	1/0	2	1	0.0	0	0	0	0	18	32%		
Sep 15	ep 15 at TB W		at TB W		1/0	0	0	0.0	0	0	0	0	4	7%
	PLA	CED	ON IN	JURE	D RE	SERVI	E (KN	EE)	0N 9	/18/	13			
Totals 2/0 2 1 0.0 0 0 0 22 2%										2%				



G ISAAC SEUMALO 73

6-4 | 303 BORN: Oct. 29, 1993 (Age 23)

Corvallis,





Oregon State D3-16 (79th overall) by Philadelphia

BIRDSEED

- Is the son of Karen and Joe Seumalo. Has three brothers (Andrew, Levi and Noah) and a sister (Jessi)
- Prepped at Corvallis (OR) High School, where he was named 5A First-Team All-State as an offensive and defensive lineman in both his junior and senior seasons. Was also an Under Armour and ESPN All-American

THREE STEP DROP

- Favorite sports moment: Hawaii's 2008 Sugar Bowl season
- If he could play another sport: Ping pong
- First job: Delivering newspapers in his neighborhood. He had to wake up at 3 a.m. to start his route

Favorite meal: Hawaiian food

Favorite TV show: It's Always Sunny in Philadelphia A versatile offensive lineman out of Oregon State, Isaac Seumalo was drafted by the Eagles in the third round of the 2016 NFL Draft. Seumalo (pronounced Sayu-mah-low), was a key reserve for the Eagles in 2016 and made 4 starts at three different positions as a rookie. A standout at Corvallis (OR) HS, Seumalo was rated as the No. 2 offensive lineman in the nation by SuperPrep.

CAREER HIGHLIGHTS

- Proved to be a key reserve on the offensive line as a rookie in 2016, as he played in 9 games and started contests at three different positions (2 at RG, 1 at LG, 1 at RT)
- Made the first start of his career on *Monday Night Football* when he opened at RG vs. GB (11/28/16)

COLLEGE HIGHLIGHTS

- Made 37 career starts at Oregon State, opening contests at every position on the offensive line except for left guard
- Sat out the 2014 season while recovering from a foot injury, but returned to the field as a redshirt junior in 2015 and went on to start all 12 games for the Beavers (nine at RG, three at LT). Prior to the season, was named to the Outland Trophy and Rotary Lombardi Award watch lists and finished the year with All-Pac-12 Honorable Mention and Pac-12 All-Academic First team honors
- Started 10 games at center and two games at RT as a sophomore in 2013, earning Pac-12 All-Conference Second Team honors, while also being named to the Capital One Academic All-District team and the Pac-12 All-Academic First Team
- In 2012, became the first freshman starting center for Oregon State since Roger Levasa in 1978. Was just one of two true freshmen in the country to start their team's season opener at center. Earned All-Pac-12 honorable mention and was named Freshman All-America by *Phil Steele* and *CBSSports.com*

G ISAAC SEUMALO 73



FOOTBALL IS FAMILY

Isaac's father, Joe, played college football at Hawaii and is currently the defensive line coach at San Jose State. Prior to coaching, Joe played professionally in NFL Europe and the Canadian Football League.

Joe Seumalo and Eagles head coach Doug Pederson were teammates in 1995 with the Rhein Fire.

Isaac's brother, Andrew, is a GA at the University of Nebraska and played DT for OSU from 2009-2012. Isaac and Andrew teamed up for one season when Isaac was a freshman and Andrew was a senior.

Isaac's sister, Jessi, played volleyball for the Beavers and is currently a football recruiting GA at her alma mater.

TRANSACTIONS

2016 Drafted by PHI in 3rd round (79th overall) Signed 4-year contract

	SEUMAL	0'S CA	REEI	R SEI	RVIC	E	
			STA	RTS		OFF S	NAPS
Year	Team	GP/S	LG	RG	RT	No	Pct
2016	Philadelphia	9/4	1	2	1	335	30%
2017	Philadelphia	14/2	2	0	0	284	25%
Totals	i	23/6	3	2	1		
		PLAY	0FFs	5			
2017	Philadelphia	2/0	0	0	0	13	10%
Totals	i	2/0	0	0			

RB WENDELL SMALLWOOD 28

5-10 | 208 📾 2nd Year BORN: Jan. 20, 1994 (Age 24)

Elkton, Maryland Eastern Christian Academy



West Virginia D5a-16 (153rd overall) by Philadelphia

THREE STEP DROP

First job: Counselor at the YMCA

Favorite TV show: Martin

Favorite quote: "Do you not know that in a race all the runners run, but only one gets the prize? Run in such a way as to get the prize." - Corinthians 9:24

If he could play another sport, what position: Shooting guard, Philadelphia 76ers

Player he models his game after: Marshall Faulk

Three favorite throwback jerseys: Brian Westbrook, Philadelphia Eagles; Michael Vick, Atlanta Falcons; Michael Jordan, North Carolina

RUSHING LEADERS

WEST VIRGINIA SINGLE-SEASON HISTORY

1,744	Steve Slaton (2006)	
1,710	Avon Cobourne (2002)	
1,589	Amos Zereoue (1997)	
1,519	W. Smallwood (2015)	

FAGLES

A native of nearby Wilmington, DE, and a fan of the Eagles during his childhood, Wendell Smallwood (pronounced wen-DELL) joined his hometown team after being selected in the 5th round of the 2016 NFL Draft. In 2015, Smallwood earned All-Big 12 second-team honors after setting career highs with 1,519 yards and 12 TDs on 238 carries (6.4 avg.) at West Virginia.

300+ RUSHING YDS & 250+ KICK RETURN YDS

ALL-TIME EAGLES ROOKIES



CAREER HIGHLIGHTS

2017 · PHILADELPHIA EAGLES (8/3, 0/0)

- Rushed for 34 yards in the win at LAC (10/1/17), including his 2nd career rushing TD. Also added career highs in receptions (tied, 4) and receiving yards (45)
- Paced the Eagles' rushing attack with 71 yards on 12 attempts (5.9 avg.) vs. NYG (9/24/17). His 71 yards were the 2nd-highest single-game total of his career (79 yards on 9/25/16 vs. Pit.)

2016 - PHILADELPHIA EAGLES (13/3)

 Became the first Eagle to record 300+ rushing yards and 250+ kick return yards since Correll Buckhalter in 2007. Joined James McAlister (1975), Ted Dean (1960), Ken Keller (1956) and Steve Van Buren (1944) as the only Eagles rookies to accomplish the feat

RB WENDELL SMALLWOOD 28



	SMALLWOOD'S CAREER STATISTICS																			
				RL	RE	ECEIVING				OFF S	SNAPS	KICK RETURNS								
Year	Team	GP/S	Att	Att Yds Avg Lg TD No Yds Avg Lg						TD	TYS	No	Pct	No	Yds	Avg	Lg	TD		
2016	Philadelphia	13/3	77	312	4.1	19	1	6	55	9.2	18	0	367	164	16%	9	261	29.0	86t	1
2017	Philadelphia	8/3	47	174	3.7	26	1	13	103	7.9	24	0	277	172	15%	4	93	23.3	28	0
Totals		21/6	124	486	3.9	26	2	19	158	8.3	24	0	644			13	354	27.2	86t	1
								PL	AYOF	FS										
2017	Philadelphia	0/0	0	0			0	0	0			0	0	0	0%	0	0			0
Totals 0/0 0 0 (0	0	0			0	0			0	0			0
	ADDITIONAL CAREER STATISTICS																			

Fumbles/Lost: 1/1 - 2016 (1/1) Special Teams Tackles: 2 - 2016 (2)

	CAREER	HIGHS
Rush Attempts	17	9/25/16 vs. Pit.
Rushing Yards	79	9/25/16 vs. Pit.
Rushing Long	20	9/24/17 vs. NYG
Rushing TDs	1	2x, last: 10/1/17 at LAC
Receptions	4	2x, last: 10/1/17 at LAC
Receiving Yards	45	10/1/17 at LAC
Receiving Long	24	10/1/17 at LAC
Receiving TDs		
Kick Returns	2	4x, last: 9/24/17 vs. NYG
Kick Return Yards	86	10/16/16 at Was.
Kick Return Long	86t	10/16/16 at Was.

	RETURN TOUCHDOWNS (1)											
Date	Date Opponent Yards Return												
10/16/16	at Washington Redskins (L, 20-27)	86	KR										



CAREER HIGHLIGHTS (Continued)

- Registered his first-career kickoff return TD (86 yards) at Was. (10/16/16), becoming the first Eagles rookie RB to post a kickoff return TD since **Derrick Witherspoon** in 1995
- Smallwood and Josh Huff (98-yard TD vs. Min. on 10/23/16) became the first duo in Eagles history and NFL's fifth since 1970 to produce kickoff return TDs in consecutive weeks
- Rushed for a career-high 79 yards on 17 carries (4.6 avg.) and recorded the first TD of his NFL career. His 79 rushing yards were the most by an Eagles rookie since Bryce Brown on 12/2/12 at Dal. (169 yards)

COLLEGE HIGHLIGHTS

- Appeared in 38 games (22 starts) and finished his three-year college career with 425 carries for 2,462 yards (5.8 avg.) and 12 TDs. Ended his West Virginia career ranked 9th all-time on the school's rushing list
- Compiled 68 career receptions for 618 yards (9.1 avg.), finishing 5th all-time among RBs in school history in both receptions and receiving yards
- In 2015, led the Big 12 in rushing yards with the 4th-highest single-season total in school history (1,519). Was named second-team All-Big 12 by the Associated Press

TRANSACTIONS

2016 Drafted by PHI in 5th round (153rd overall) Signed 4-year contract

12/12/16 Placed on Injured Reserve (knee)

ALWAYS AN EAGLE

Smallwood grew up a fan of the Philadelphia Eagles in nearby Wilmington, DE. One of his favorite games he attended was the Eagles-Packers playoff game on January 11, 2004, when he witnessed the Eagles' 4th-and-26 conversion that led to a comeback win in overtime.

Smallwood's favorite all-time Eagle was Duce Staley, who now serves as his position coach. "I was star-struck at the combine after meeting him. I even asked for a picture with him."

BIRDSEED

Smallwood, who majored in criminology with a minor in communications at West Virginia, is the son of Nichelle Barber and Wendell Smallwood. He has a pit bull named Prince.

Smallwood began playing football as a fullback and guard for the Claymont (DE) Falcons as a 7-year-old. He played his first three high school seasons at Red Lion Christian Academy in Bear, DE, before finishing high school at Eastern Christian Academy in Elkton, MD.



@WSmallwood28

RB WENDELL SMALLWOOD 28

						20	17 G	AME	-BY	-GAM	IE ST	ATIS	TIC	5					•	•	
					R	USHIN	G			RE	CEIVIN	IG			SN	APS		кіск	RETU	RNS	
Date	Op	р	GP/S	Att	Yds	Avg	Lg	TD	No	Yds	Avg	Lg	TD	TYS	No	Pct	No	Yds	Avg	Lg	TD
Sep 10	at Was	W	1/0	4	4	1.0	3	0	1	5	5.0	5	0	9	15	22%	0	0			0
Sep 17	at KC	L	1/1	3	4	1.3	8	0	1	-3	-3.0	-3	0	1	14	19%	2	55	27.5	28	0
Sep 24	NYG	W	1/0	12	71	5.9	20	0	1	9	9.0	9	0	80	43	57%	2	38	19.0	23	0
Oct 1	at LAC	W	1/1	10	34	3.4	11	1	4	45	11.3	24	0	79	35	44%	0	0			0
Oct 8	Ari	W	0/0								INA	CTIVE	E (KN	EE)							
Oct 12	at Car	W	0/0								INA	CTIVE	E (KN	EE)							
Oct 23	Was	W	1/0	8	25	3.1	9	0	2	14	7.0	8	0	39	24	37%	0	0			0
Oct 29	SF	W	1/0	1	5	5.0	5	0	1	9	9.0	9	0	14	13	19%	0	0			0
Nov 5	Den	W	1/0	5	5 25 5.0 26 0 0 0 0 25 6 9% 0 0										0						
Nov 19	at Dal	W	0/0									INAC	TIVE								
Nov 26	Chi	W	0/0									INAC	TIVE								
Dec 3	at Sea	L	0/0									INAC	TIVE								
Dec 10	at LAR	W	0/0									INAC	TIVE								
Dec 17	at NYG	W	0/0									INAC	TIVE								
Dec 25	Oak	W	0/0									INAC	TIVE								
Dec 31	Dal	L	1/0	4	6	1.5	5	0	3	24	8.0	12	0	30	22	37%	0	0			0
Totals			8/3	47	174	3.7	26	1	13	103	7.9	24	0	277	172	15%	4	93	23.3	28	0
					PLAYOFFS																
Jan 13	Atl	W	0/0		INACTIVE																
Jan 21	Min	W	0/0	INACTIVE																	
Feb 4	at NE																				
Totals			0/0	0 0 0 0 0 0 0 0 0. 0. 0. 0 0 0. 0. 0. 0 0											0						

						20	16 G	AME	-BY	-GAM	IE ST	ATIS	TIC	5							
					R	USHIN	G			RE	CEIVIN	IG			SN	APS		кіск	RETU	RNS	
Date	Op	р	GP/S	Att	Yds	Avg	Lg	TD	No	Yds	Avg	Lg	TD	TYS	No	Pct	No	Yds	Avg	Lg	TD
Sep 11	Cle	W	1/0	1	1	1.0	1	0	0	0			0	1	2	3%	1	23	23.0	23	0
Sep 19	at Chi	W	1/0	2	16	8.0	11	0	0	0			0	16	5	7%	1	30	30.0	30	0
Sep 25	Pit	W	1/0	17	79	4.6	14	1	0	0			0	79	24	37%	0	0			0
Oct 9	at Det	L	1/0	0	0			0	0	0			0	0	1	2%	0	0			0
Oct 16	at Was	L	1/0	4	6	1.5	7	0	1	14	14.0	14	0	20	10	19%	1	86	86.0	86t	1
Oct 23	Min	W	1/0	4	13	3.3	4	0	0	0			0	13	5	9%	0	0			0
Oct 30	at Dal	L	1/0	1	-5	-5.0	-5	0	0	0			0	-5	1	1%	0	0			0
Nov 6	at NYG	L	1/0	2	25	12.5	19	0	0	0			0	25	4	5%	2	50	25.0	26	0
Nov 13	Atl	W	1/0	13	70	5.4	19	0	0	0			0	70	19	24%	2	32	16.0	17	0
Nov 20	at Sea	L	1/0	13	48	3.7	18	0	4	31	7.8	18	0	79	38	48%	0	0			0
Nov 28	GB	L	1/1	9	37	4.1	9	0	1	10	10.0	10	0	47	22	37%	0	0			0
Dec 4	at Cin	L	1/1	8	19	2.4	9	0	0	0			0	19	24	30%	1	13	13.0	13	0
Dec 11	1 Was L 1/1 3 3 1.0 5								0	0			0	3	9	12%	1	27	27.0	27	0
					P	LACED) ON I	NJUF	RED F	RESER	/E (KN	EE) O	N 12/	12/16							
Totals									6	55	9.2	18	0	367	164	16%	9	261	29.0	86t	1

WR TORREY SMITH 82

6-0 | 205 # 7th Year BORN: Jan. 26, 1989 (Age 29)

Falmouth, ☆ Virginia Stafford High School



Maryland D2-11 (58th overall) by Baltimore Acquired: FA 2017

THREE STEP DROP

First job: Cashier at Walmart Bucket list: Go fishing in Alaska Desired talent: Ability to sing R&B Surprisingly good at: Debating

If he could play another sport: "Basketball. I'd play point guard with wherever LeBron James is."

Best players he's lined up against: Champ Bailey and Darrelle Revis

Favorite players: Randy Moss, Michael Vick

Moment left star struck: "It was weird because when I was in college Ray Lewis' brother played on my team. The first time I saw him, I was like, 'Man, this is Ray Lewis at our school!' And then I ended up playing with him."

Favorite movie: Forrest Gump

Favorite TV show: Anything on HGTV. "That's my network now! I've been all over it."

Favorite meal: Fried chicken and macaroni and cheese

First jersey: Allen Iverson

Torrey Smith was signed by the Philadelphia Eagles to a three-year contract on March 10, 2017, following a two-year stint with the San Francisco 49ers. Originally selected by the Ravens in the 2nd round (58th overall) of the 2011 NFL Draft, Smith was a member of Baltimore's Super Bowl XLVII-winning team. The seventh-year wideout has totaled 302 catches for 4,951 yards (16.5 avg.) and 39 TDs in 108 career games, while posting 522 yards and

YARDS PER RECEPTION

5 TDs on 28 receptions (18.6 avg.) in 10 career postseason contests.

SINCE 2011 (MIN. 200 RECEPTIONS)





.

DESEAN JACKSON 16.9

JACKSON 16.6

VINCENT

SMITH

CAREER HIGHLIGHTS

- A member of Baltimore's Super Bowl XLVII-winning team that defeated San Francisco, 34-31, in New Orleans on 2/3/13. Caught 11 passes for 233 yards (21.2 avg.) and 2 TDs during the Ravens' playoff run
- Since 2011, ranks 3rd in the NFL in yards per reception (16.4), trailing only DeSean Jackson (16.9) and Vincent Jackson (16.6) (min. 200 receptions)

2017 · PHILADELPHIA EAGLES (16/14, 2/2)

- Totaled 5 receptions for 69 yards (13.8 avg.) and 1 TD in the 38-7 win vs. Min. (1/21/18) in the NFC Championship. His 41-yard TD was the 2nd-longest of his postseason career, trailing only a 59-yard TD with Baltimore at Denver (1/12/13)
- Caught 6 passes for a season-high 100 yards (16.7 avg.) in the 43-35 win at LAR (12/10/17), marking his first 100+ yard game since 9/20/15 at Pit. with SF (120 yards)
- Posted 3 receptions for 28 yards, including an 11-yard TD, in the 37-9 win at Dal. (11/19/17) on Sunday Night Football

WR TORREY SMITH 82



TORREY SMITH FAMILY FUND

The Torrey Smith Family Fund is a nonprofit that aims to provide youth with the tools they need to identify, unleash and reach their full potential.

Please visit **TorreySmith.org** for more information on his work in the community.

- In March 2017, Smith held his Sixth Annual Charity Basketball Game. All proceeds benefit the Torrey Smith Family Fund. The Smith family has been working in collaboration with established nonprofits and corporate partners to create important new programs in Baltimore.
- "Torrey's Back to School Program" is held each August with the purpose of ensuring that low-income elementary and middle school students have the basic items needed to begin the school year. Teachers also receive supplies they need to start the school year.
- In 2016, the Smiths began their mentoring programs geared towards high school boys in need of support and guidance with the launch of the L.E.V.E.L. (Leadership, Education, Vision, Effort, Love) Teen Summit. In total, thirty students participated in the overnight weekend Summit which included various workshops and presentations that focused on character building, decision making, leadership, and goal setting. Smith continues to meet with the youth on a monthly basis. The vision of the mentoring program is to introduce boys to positive male mentors, encourage students to pursue higher education and help them create a foundation for a successful future.
- During the 2016 offseason, Smith funded every school in East Baltimore to help give students the tools and opportunities they need to succeed. He appeared on the "Late Show with Stephen Colbert" to promote the effort.
- In partnership with Scholastic, and with the generosity of other corporations, the non-profit created reading rooms in five different Baltimore schools. The program enhances literacy by providing over 1200 age-appropriate books to the children in these schools. The rooms provide a vibrant and comfortable place for students to read or borrow a book.
- In honor of Torrey's late brother, Tevin Jones, the Torrey Smith Family Fund awards four annual college scholarships to high school seniors. Recipients of the scholarship are awarded \$5,000, distributed over four years



MAN OF THE YEAR

Smith has been selected as his team's Walter Payton NFL Man of the Year nominee three times (2016 with San Francisco; 2013-14 with Baltimore). Named after the late Hall of Fame running back of the Chicago Bears, the Walter Payton NFL Man of the Year Award is given annually to the player who best exemplifies a commitment to philanthropy and community involvement.

"I've been giving back since day one, even when my family was the one receiving help. I always felt like your time was just as important as your money. I know what a lot of these families are going through and what a lot of these kids are going through. I wanted to be that support system for them, and that's why it's important for me to give back."

MAKING A DIFFERENCE

Smith used his time and resources to help those affected by the contaminated water supply in Flint, MI, during the 2016 offseason. Despite having no ties to Michigan, Smith and former teammate, Justin Forsett, teamed with The United Way, who helped coordinate school visits along with the donation of bottled water to Loving Hands, which is an adult and senior care service.

BIRDSEED

Smith (born James Torrey Smith) and his wife, Chanel (who grew up in Conshohocken, PA, and attended Plymouth-Whitemarsh HS), have two sons: Torrey Jeremiah (T.J.) and Kameron James. Smith, the oldest of seven children in his family, graduated with a bachelor's degree in criminology and criminal justice from the University of Maryland in 2010. In 2017, Smith, along with his wife, earned their MBA from the University of Miami.

During his time at Stafford HS (Falmouth, VA), Smith played wide receiver, running back and cornerback and saw action as a kick returner. Smith also played basketball in high school.








WR TORREY SMITH 82

	SMI	TH'S C	ARE	ER ST/	ATISI	IICS			
				REC	EIVIN	G		OFF S	NAPS
Year	Team	GP/S	No	Yards	Avg	Lg	TD	No	Pct
2011	Baltimore	16/14	50	841	16.8	74t	7	NA	NA
2012	Baltimore	16/16	49	855	17.4	54	8	919	84%
2013	Baltimore	16/16	65	1128	17.4	74	4	1098	97%
2014	Baltimore	16/16	49	767	15.7	53	11	788	73%
2015	San Francisco	16/12	33	663	20.1	76t	4	772	76%
2016	San Francisco	12/12	20	267	13.4	53t	3	644	62%
2017	Philadelphia	16/14	36	430	11.9	59t	2	735	65%
Totals		108/100	302	4951	16.4	76t	39		
		P	PLAY	0FFS					
2011	Baltimore	2/1	4	91	22.8	42	1	NA	NA
2012	Baltimore	4/4	11	233	21.2	59t	2	272	96%
2014	Baltimore	2/2	5	90	18.0	35	1	100	75%
2017	Philadelphia	2/2	8	108	13.5	41t	1	83	63%
Totals	-	10/9	28	522	18.6	59t	5		
	ADDIT	IONAL	CAR	EER S	TATI	STIC	S		
Rushin	ig: 8-45, 5.6 avg	2017 ((1-(-3)), 2012	(3-9);	2011 (4-39,)	
Kick R	eturns: 2-37, 18	3.5 avg	2016	(1-13);	2011	(1-24)			
Punt R	eturns: 1-9, 9.0	avg. in 2	2017						
Fumbl	es/Lost: 2/0 - <i>2</i>	013 (1/0	l; 201	1 (1/0)					

	CAREER	HIGHS										
Receptions	Receptions 7 2x, last: 9/15/13 vs. Cle.											
Receiving Yards	166	9/29/13 at Buf.										
Receiving Long	76t	10/18/15 vs. Bal.										
Receiving TDs	3	9/25/11 at StL										



	2	201	7 GAN	1E-B`	Y-GAN	IE ST	ATIS	rics		
Date	Opp		GP/S	Rec	Yds	Avg	Lg	TD	Snaps	Pct
Sep 10	at Was	W	1/1	1	30	30.0	30	0	48	71%
Sep 17	at KC	L	1/1	4	66	16.5	24	0	62	86%
Sep 24	NYG	W	1/1	4	29	7.3	14	0	58	76%
Oct 1	at LAC	W	1/0	1	9	9.0	9	0	57	72%
Oct 8	Ari	W	1/1	3	70	23.3	59t	1	42	63%
Oct 12	at Car	W	1/1	1	6	6.0	6	0	35	56%
Oct 23	Was	W	1/1	0	0			0	41	63%
Oct 29	SF	W	1/1	0	0			0	32	46%
Nov 5	Den	W	1/1	1	11	11.0	11	0	31	45%
Nov 19	at Dal	W	1/1	3	28	9.3	11t	1	42	66%
Nov 26	Chi	W	1/0	4	30	7.5	11	0	41	53%
Dec 3	at Sea	L	1/1	5	29	5.8	11	0	58	77%
Dec 10	at LAR	W	1/1	6	100	16.7	46	0	67	74%
Dec 17	at NYG	W	1/1	2	17	8.5	10	0	51	75%
Dec 25	0ak	W	1/1	1	5	5.0	5	0	55	81%
Dec 31	Dal	L	1/1	0	0			0	15	25%
Totals			16/14	36	430	11.9	59t	2	735	65%
				PL	AYOF	FS				
Jan 13	Atl	W	1/1	3	39	13.0	20	0	42	63%
Jan 21	Min	W	1/1	5	69	13.8	41t	1	41	63%
Feb 4	at NE									
Totals			2/2	8	108	13.5	41t	1	83	63%

CAREER HIGHLIGHTS (Continued)

 Recorded a season-high 70 yards on 3 catches (23.3 avg.) in the 34-7 win vs. Ari. (10/8/17), including a 59-yard TD. Marked his longest receiving TD since posting a 73-yard score on 10/8/15 vs. Baltimore with San Francisco

2015 - SAN FRANCISCO 49ERS (16/12)

- Led the NFL with 20.1 yards per reception in his debut season with the 49ers (min. 30 receptions)
- Became the first 49er to register 3 receiving TDs of 70+ yards in a single season since John Taylor in 1989. At the time, became the first NFL player to accomplish the feat since Josh Gordon in 2013 (*Elias Sports Bureau*)
- Caught a career-long 76-yard TD from 49ers QB Colin Kaepernick vs. Bal. (10/18/15)

2014 · BALTIMORE RAVENS (16/16, 2/2)

- Finished his time in Baltimore as the club's career leader in receiving average (16.9), totaling 213 receptions for 3,591 yards and 30 TDs from 2011-14
- Produced a career-high 11 TDs, becoming the first Raven to record 10+ receiving TDs since Michael Jackson (14 in 1996)

2013 - BALTIMORE RAVENS (16/16)

 Sallied career highs in receptions (65) and receiving yards (1,128), becoming the first Raven to reach 1,000+ receiving yards in a single season since **Derrick Mason** (1,028 in 2009)

QB NATE SUDFELD 7

6-6 | 227 # 2nd Year BORN: Oct. 7, 1993 (Age 24)

Modesto, California Modesto Christian

High School



BIRDSEED

- Has completed mission trips to Uganda with Assist International, an aid organization started by his grandfather, Bob Pagett
- Attended Modesto (CA) Christian High School, where he earned Trans Valley League Offensive MVP, second team all-state and first team all-district honors as a senior. Set school single-season records in passing TDs (29) and passing yards (2,332). Played both football and basketball
- Is the son of Ralph and Michelle Sudfeld. His brothers, Matthew and Zach, each played college football. Matthew was a WR at Brown (2007-11) and Zach was a TE at Nevada (2007-12) who played two seasons in the NFL
- Liberal studies major at Indiana



Nate Sudfeld was signed to the Eagles' active roster on 11/1/17 after spending the first 8 weeks of the season on Philadelphia's practice squad. Sudfeld, who was originally a 6th-round draft choice (187th overall) by the Redskins in 2016, played collegiately at Indiana, where he finished as the Hoosiers' all-time leader in passing TDs (61) and passing yards (7,879).

CAREER HIGHLIGHTS

2017 · PHILADELPHIA EAGLES (1/0, 1/0)

- Appeared in his first career playoff game in the 38-7 win vs. Min. (1/21/18), kneeling 3 times to close the NFC Championship victory
- Made his NFL debut in relief of Nick Foles in the season finale vs. Dal. (12/31/17). Completed 19-of-23 (82.6%) attempts for 134 yards and a 90.9 passer rating
- Signed to the active roster on 11/1/17 after spending the first 8 weeks on the Eagles practice squad

2016 - WASHINGTON REDSKINS (0/0)

 Spent the entire season on the active roster. Rendered inactive in all 16 regular season games

PASSING TDS All-time Indiana History

 Nate Sudfeld (2012-15)
 61

 Kellen Lewis (2006-08)
 48

 Ben Chappell (2007-10)
 45

PASSING YARDS All-time Indiana History

Nate Sudfeld (2012-15)7,879A. Randle El (1998-2001)7,469Ben Chappell (2007-10)7,251

QB NATE SUDFELD 7



					SU	DFEL	D'S	CAF	REE	R ST	ATISTIC	s	-						
							PAS	SING						R	USHIN	IG		OFF S	SNAPS
Year	Team	GP/S	Att	Cmp	Pct	Yds	Y/A	TD	Int	Lg	Sk/Yd	Rate	Att	Yds	Avg	Lg	TD	No	Pct
2016	Washington	0/0	0	0		0		0	0		0/0		0	0			0	0	0%
2017				19	82.6	134	5.8	0	0	16	3/24	90.9	1	22	22.0	22	0	40	4%
Totals				0	82.6	0	5.8	0	0	16	0/0	90.9	0	0	22.0	22	0	40	4%
								PLA	YOFF	S				•			•		
2017	Philadelphia	1/0	0	0		0		0	0		0/0		3	-4	-1.3	-1	0	3	2%
Totals			0	0		0		0	0		0/0		3	-4	-1.3	-1	0	3	2%

						2	017	GAMI	E-BY	-GAM	IE ST	ATISTI	ICS							
								PAS	SING						R	USHIN	G		SN	APS
Date	Opp		GP/S	Att	Cmp	Pct	Yds	Y/A	TD	Int	Lg	Sk/Yd	Rat	Att	Yds	Avg	Lg	TD	No	Pct
				SIG	NED B	Y EAGI	_ES FF	ROM P	RACTI	CE SQ	UAD T	O ACTIV	E ROST	ER (11	/1/17]					
Nov 5	Den	W	0/0									INACTIV	/E	-						
Nov 19	at Dal	W	0/0									INACTIV	/E							
Nov 26	Chi	W	0/0	0/0 INACTIVE																
Dec 3	at Sea	L	0/0		INACTIVE															
Dec 10	at LAR	W	0/0									INACTIV	/E							
Dec 17	at NYG	W	0/0								D	ID NOT F	PLAY							
Dec 25	Oak	W	0/0								D	ID NOT F	PLAY							
Dec 31	Dal	L	1/0	23	19	82.6	134	5.83	0	0	16	3/24	90.9	1	22	22.0	22	0	40	4%
Totals			1/0	23	19	82.6	134	5.83	0	0	16	3/24	90.9	1	22	22.0	22	0	0	0%
									PL	AYOF	FS									
Jan 13	Atl	W	0/0		DID NOT PLAY															
Jan 21	n 21 Min W 1/0 0 0 0 0 0 0/0 3 -4 -1.3 -1 0 3 2%																			
Totals			1/0	0	0		0		0	0		0/0		3	-4	-1.3	-1	0	3	2%

					201	5 GAI	1E-B	Y-GA	MES	STATI	STIC	S (WAS	SHING	TON)					
								PAS	SING						R	USHIN	IG		SN	APS
Date	Орр		GP/S	Att	Cmp	Pct	Yds	Y/A	TD	Int	Lg	Sk/Yd	Rat	Att	Yds	Avg	Lg	TD	No	Pct
Sep 12	Pit	L	0/0									INACTIV	/E							
Sep 18	Dal	L	0/0									INACTIV	/E							
Sep 25	at NYG	W	0/0	INACTIVE																
Oct 2	Cle	W	0/0		INACTIVE															
Oct 9	at Bal	W	0/0		INACTIVE															
Oct 16	Phi	W	0/0									INACTIV	/E							
Oct 23	at Det	L	0/0									INACTIV	/E							
Oct 30	at Cin	Т	0/0									INACTIV	/E							
Nov 13	Min	W	0/0									INACTIV	/E							
Nov 20	GB	W	0/0									INACTIV	/E							
Nov 24	at Dal	L	0/0									INACTIV	/E							
Dec 4	at Ari	L	0/0									INACTIV	/E							
Dec 11	at Phi	W	0/0									INACTIV	/E			-				
Dec 19	Car	L	0/0		INACTIVE															
Dec 24	at Chi	W	0/0		INACTIVE															
Jan 1	NYG	L	0/0									INACTIV	/E							
Totals			0/0	0	0		0		0	0		0/0		0	0			0	0%	0%

DT DESTINY VAEAO 97

6-4 | 299 📾 2nd Year BORN: Jan. 15, 1994 (Age 23)

Pago Pago, American Samoa





Washington State Acquired: UDFA 2016

THREE STEP DROP

If he could play another sport, what team/position: Forward for the Manu Samoa rugby squad

If he could be any superhero: Superman

Favorite family tradition: Tonai (a big, traditional family dinner on Sundays in Samoa) 嗣

Favorite movie: Lord of the Rings

Favorite meal: Taro and palusami

Favorite hobby: Swimming

Favorite quote: "When you have confidence, you can have a lot of fun. And when you have fun, you can do amazing things." - Joe Namath

TRANSACTIONS

.

2016 Signed by PHI as UDFA

A native of American Somoa who never set foot in the United States until he enrolled at Washington State in 2012, Destiny Vaeao (VIE-ow) was signed by the Eagles as an undrafted free agent in 2016. At Washington State, he combined for 84 tackles, including 19 TFL, 7.0 sacks, 2 FFs and 2 FRs in 44 career games.

CAREER HIGHLIGHTS

2016 - PHILADELPHIA EAGLES (16/0)

 Joined Sam Rayburn (2.0 in 2003) as the only undrafted rookies in Eagles history to record multiple sacks in a season

.

- Sacked Giants QB Eli Manning and notched a career-high 4 tackles at NYG (11/6/16)
- Notched his first-career sack and forced fumble (recovered by Eagles LB Jordan Hicks) as he chased down Bears QB Jay Cutler at Chi. (9/19/16)

.

COLLEGE HIGHLIGHTS

- Named to the All-Pac-12 Second Team after registering 41 tackles (20 solo), 12 TFL, 4.5 sacks, 1 FF, 1 FR and one blocked kick in 13 starts as a senior in 2015. Ranked tied for 10th in the Pac-12 in tackles for loss
- Started all 10 games he appeared in as a junior in 2014, posting 14 tackles (nine solo), 3.5 TFL, 2.0 sacks and 1 FR
- Appeared in 11 games (10 starts) as a sophomore in 2013, producing 24 tackles (16 solo) and 3.5 TFL
- Totaled 5 tackles (2 solo) as a true freshman in 2012, making two starts in his 10 appearances

DT DESTINY VAEAO 97

					۷	AEA0	'S CAR	EER	STATI	STIC	S							
				1	ACKLES	5			P	ASS D	EFEN	SE		F	UMBL	ES	DEF S	NAPS
Year	Team	GP/S	Total	Solo	Asst	TFL	Sacks	Int	Yds	Lg	TD	PD	QBP/H	FF	FR	Yds	No	Pct
2016	Philadelphia	16/0	19	11	8	1.0	2.0	0	0		0	0	3	1	0	0	268	26%
2017	Philadelphia	11/0	17	8	9	0.0	0.0	0	0		0	1	0	0	0	0	230	22%
Totals				19	17	1.0	2.0	0	0		0	1	3	1	0	0		
							PLA	YOF	FS									
2017	7 Philadelphia 1/0		1	1	0	0.0	0.0	0	0		0	0	0	0	0	0	11	16%
Totals	, ,		1	1	0	0.0	0.0	0	0		0	0	0	0	0	0		

2017 GAME-BY-GAME STATISTICS PD FF FR Snaps Date Opp GP/S Tot Solo Sk Q Pct 9/10 at Was W 1/0 2 0 0.0 0 0 0 0 10% 12 9/17 at KC L 0/0 **INACTIVE (WRIST)** NYG 9/24 0/0 W **INACTIVE (WRIST)** 10/1W **INACTIVE (WRIST)** at LAC 0/0 10/8 Ari W 0/0 **INACTIVE (WRIST)** 10/12 at Car W 0/0 **INACTIVE (WRIST)** W 34% 10/23 Was 1/0 1 1 0.0 0 0 0 0 22 10/29 SF W 1/04 2 0.0 0 0 0 0 17 26% W 2 11/5 Den 1/0 2 0.0 0 0 0 44% 0 28 11/19 W 1/0 32% at Dal 2 1 0.0 0 1 0 Ο 20 11/26 Chi W 1/0 1 0 0.0 0 0 0 0 23 42% 21% 12/3 at Sea L 1/0 1 1 0.0 0 0 0 0 13 12/10 at LAR W 1/0 0 0 0.0 0 0 0 0 9 19% at NYG 12/17 1/0 26% W 1 0 0.0 0 0 0 Ο 23 12/25 W 1/0 Ω 0.0 0 0 7 10% 0ak 0 0 Ω 3 12/31 Dal 1/0 1 0.0 0 0 0 0 56 82% Totals 11/0 17 8 0.0 0 0 230 22% ---1 **PLAYOFFS** Jan 13 Atl W 0/0 INACTIVE 16% W 0.0 0 0 Jan 21 Min 1/0 1 0 0 11 Feb 4 at NE

	2	201	6 GAN	1E-E	3Y-G	AME	ST/	ATIS	STIC	S		
Date	Opp		GP/S	Tot	Solo	Sk	Hur	PD	FF	FR	Snaps	Pct
Sep 11	Cle	W	1/0	0	0	0.0	0	0	0	0	12	23%
Sep 19	at Chi	W	1/0	1	1	1.0	1	0	1	0	7	13%
Sep 25	Pit	W	1/0	1	1	0.0	2	0	0	0	19	32%
Oct 9	at Det	L	1/0	0	0	0.0	0	0	0	0	8	13%
Oct 16	at Was	L	1/0	1	1	0.0	0	0	0	0	28	38%
Oct 23	Min	W	1/0	2	1	0.0	0	0	0	0	30	39%
Oct 30	at Dal	L	1/0	0	0	0.0	0	0	0	0	28	36%
Nov 6	at NYG	L	1/0	4	4	1.0	0	0	0	0	21	33%
Nov 13	Atl	W	1/0	1	0	0.0	0	0	0	0	8	16%
Nov 20	at Sea	L	1/0	2	0	0.0	0	0	0	0	16	24%
Nov 28	GB	L	1/0	0	0	0.0	0	0	0	0	14	20%
Dec 4	at Cin	L	1/0	2	1	0.0	0	0	0	0	16	25%
Dec 11	Was	L	1/0	1	0	0.0	0	0	0	0	13	27%
Dec 18	at Bal	L	1/0	0	0	0.0	0	0	0	0	9	16%
Dec 22	NYG	W	1/0	1	0	0.0	0	0	0	0	22	25%
Jan 1	Dal	W	1/0	3	2	0.0	0	0	0	0	17	30%
Totals		-	16/0	19	11	2.0	3	0	1	0	268	26%

	CAREER	HIGHS
Total Tackles	4	11/6/16 at NYG
Solo Tackles	4	11/6/16 at NYG
Sacks	1.0	2x, last: 11/6/16 at NYG
Hurries	2	9/25/16 vs. Pit.
PDs	1	11/19/17 at Dal.
FFs	1	9/19/16 at Chi.
FRs		

FAVORITE FOOTBALL MEMORY

1 1 0.0 0 0 0 0

1/0

Vaeao's favorite football memory was beating Stanford guard Joshua Garnett (2016 first-round pick of the 49ers) for a sack and forced fumble of QB Kevin Hogan.

FORMER TIGHT END

Vaeao was an accomplished high school tight end and was recruited mostly at that position by colleges. He opted to play at Washington State so he could play on the defensive line.

BIRDSEED

Totals

Vaeao, who earned a degree in criminal justice from Washington State in May 2015, is the son of Naomi Vaeao and the late Tepatasi Vaeao and has three brothers and one sister. His older sister also attended Washington State.

Vaeao reached the Island Championship game with Tafuna High School (Pago Pago, American Samoa) in each of his last two seasons, winning the title his junior year. As a senior, he produced 500 receiving yards and 8 TDs as a tight end.

Vaeao was selected to play in the International Bowl All-Star Game for high school seniors from Samoa and Canada against seniors from other states. He participated in the 2011 Samoa Bowl, 2012 IFAF World Game and 2012 IFAF Samoa vs. Australia Game.

Vaeao, who also played soccer, rugby and volleyball at Tafuna, was a high school teammate of Lene Maiava, who was signed as an undrafted free agent by the Seahawks from the University of Arizona in 2016.

🔘 @destinyvaeao



T HALAPOULIVAATI VAITAI 72

黀

6-6 | 320 📾 2nd Year BORN: June 16, 1993 (Age 24)





Texas Christian D5b-16 (164th overall) by Philadelphia

THREE STEP DROP

If he could play another sport: **WWE wrestler** If he could be any superhero: Batman Strangest thing he likes to eat: Octopus Favorite athlete as a kid: Yao Ming Favorite athlete to watch now: **Jason Peters** Favorite meal: Hamburger and french fries **Favorite movies:** Action. comedies. thrillers Favorite TV shows: Fresh Prince of Bel-Air and Friends Favorite music: Enjoys all types of music, but is particularly fond of country and island reggae Favorite quote: "I don't have to

Favorite quote: "I don't have t do this, I get to do this." A versatile offensive lineman who has college experience playing both tackle positions, Halapoulivaati Vaitai (pronounced hal-lah-poo-lee-VAH-tee VIE-tie) was selected by the Eagles in the fifth round (164th overall) of the 2016 NFL Draft. In his rookie season, Vaitai played in 7 games and made 6 starts at RT for the Eagles.

CAREER HIGHLIGHTS

- Filled in at RT for the Eagles as a rookie in 2016, appearing in 7 games with 6 starts
- Started and played in his firstcareer NFL game, lining up at RT in a Week 6 divisional matchup at Was. (10/16/16)

COLLEGE HIGHLIGHTS

 Competed in 42 games (31 starts) at both tackle positions for TCU (2012-15), where he was a two-time All-Big 12 second-team selection

BIRDSEED

- Nickname is 'Big V'
- Began playing flag football in first grade for the Packers
- Halapoulivaati is named after his father's cousin. "He and my dad are extremely close," says Big V, "They're like brothers."
- His parents, Talikavili and Shirley Vaitai, are originally from Tonga and moved to the United States in the 1980s. He has younger twin brothers named Kevin and Will
- Has two dogs: a terrier named Abby and a chihuahua named Coffee. Abby was a rescue dog that his fiance, Caitlin, gave to him for his birthday. He named his chihuahua Coffee because he is hyper

ØTCU74 🔟 @philly_72

T HALAPOULIVAATI VAITAI 72

BAND OF BROTHERS

Halapoulivaati is the oldest of three Vaitai brothers. Twins Kevin and Will are just 11 months younger than 'Big V' and the three played on the offensive line together at Haltom (TX) HS. After playing TE as a freshman, 'Big V' moved to RT as a sophomore and immediately earned a starting job. That year, he was joined on the o-line by Kevin (LG) and Will (RG). Big V stayed at RT for his final two years at Haltom, while Kevin moved to C and Will moved to LG.

POLYNESIAN ROOTS

Vaitai learned to play the guitar at a young age when his cousin taught him three chords. He plays by ear and does not read music. "Polynesians are very musically talented and they always play by ear. I also know how to play the ukulele, but prefer the guitar because it's bigger." Growing up, Vaitai and his family ate a lot of traditional Polynesian foods. "Roasted pig is a staple and spinach is a main ingredient in every dish.



APPLIED LEARNING

Vaitai majored in criminal justice at TCU with a minor in social work. After his playing career is over, he wants to work for the Department of Homeland Security. In Fall 2015, Vaitai interned with Youth Advocate Programs, Inc., an agency that provides direct service to vulnerable and high-need youth and families. As a part of his internship, 'Big V' was paired with a sixth grader who suffered from severe ADHD. "My job was to mentor him and take him out after school. It was a very eye-opening experience. The hardest part of the job is having to shut down your feelings and emotions. You get exposed to serious and dire living conditions, but our only job is to be a big brother to the kids. We can't try to fix everything."

CAREER HIGHLIGHTS (Continued)

- As a senior in 2015, was awarded with second-team All-Big 12 accolades after starting in 11 of 12 contests, anchoring an o-line that contributed to a 1,000-yard receiver and a 1,000yard rusher in the same season for just the second time in TCU history
- Earned All-Big 12 second-team honors in 2014 after starting at right tackle for all 13 games. Was part of an offense that ranked second in the nation in scoring (46.5 ppg) and tied for fifth in total offense (533.0 ypg), in addition to setting singleseason school records for points (604), passing yards (4,240), total yards (6,929), first downs (331) and plays (1,038)

TRANSACTIONS

2016

Drafted by PHI in 5th round (164th overall) *Signed 4-year contract*

	VAITA	'S CAR	EER SE	RVICE		
			STA	RTS	0FF S	NAPS
Year	Team	GP/S	RT	LT	No	Pct
2016	Philadelphia	7/6	6	0	423	37%
2017	Philadelphia	16/10	1	9	829	73%
Totals	· · · · · · · · · · · · · · · · · · ·	23/16	7	9		
		PLAY	OFFS			
2017	Philadelphia	2/2	0	2	132	100%
Totals		2/2	0	2		

G CHANCE WARMACK 67

6-2 | 323 👼 5th Year BORN: Sept. 14, 1991 (Age 26)

☆ Atlanta, Georgia **Westlake High School**



Alabama D1-13 (10th overall) by Tennessee Acquired: FA (Ten) 2017

BIRDSEED

- At Alabama, Warmack developed the custom of rolling up his jersey to just under the numbers as a way to stay cooler. Soon, the fad became known as "Warmacking," and fans began posting photos on social media of their exposed bellies. Warmack highlighted the best fan photos with what he called "Warmackin' Wednesdays"
- Warmack's brother, Dallas, followed in his footsteps and is currently an offensive lineman at Alabama
- Warmack attended Westlake HS (Atlanta, GA), where he played with Panthers QB Cam Newton during his freshman and sophomore years

@chancewarmack

O @warmackin LANE Johnson 4тн

Chance Warmack was signed by the Philadelphia Eagles on March 10, 2017, after spending the first four seasons of his pro career with the Titans. Warmack was originally selected by Tennessee with the 10th-overall pick in the 2013 NFL Draft and has played in 48 career games (all starts at RG). The Atlanta native was a part of three national championship teams at Alabama, where he was tutored by Eagles OL coach Jeff Stoutland.



.







JONATHAN COOPER 7тн

CHANCE WARMACK 10тн

CAREER HIGHLIGHTS

- With starts in all 16 games at RG in 2013, became the first Titans rookie offensive lineman to start every dame since Michael Roos in 2005
- Became the first offensive lineman selected by the Titans/Oilers in the 1st round (10th overall) since tackle Brad Hopkins (13th overall) in 1993 and the first guard drafted with the club's 1st-round choice since Bruce Matthews (9th overall) in 1983

G CHANCE WARMACK 67

COLLEGE HIGHLIGHTS

- In a four-year career at Alabama, appeared in 45 games, including starts in his final 40 contests at LG. Credited with 49 TD-resulting blocks while clearing lanes for individual ball carries to record 25 performances of 100+ yards during his time in the starting lineup. Also totaled 316 key blocks/ knockdowns for the Crimson Tide
- As a senior in 2012, was a unanimous first-team All-American selection while helping Alabama to a national championship, starting all 14 contests. Added All-SEC firstteam accolades and was rated the best interior offensive lineman eligible for the 2013 NFL Draft by *The NFL Draft Report*. Paced a veteran-filled front wall with 37 pancakes, 128 key blocks/knockdowns and 19 TD-resulting blocks. Blocked for ten 100+ yard rushing performances, opening holes for a rushing offense that ranked 16th in the nation (227.5 yards per game), in addition to paving the way for the team's 445.5 yards per game in total offense
- As a junior in 2011, started all 13 games for the second consecutive season was named honorable mention All-America by *Pro Football Weekly* and second-team All-SEC by the league's coaches. Helped Alabama rank 16th nationally in rushing offense (214.5 yards per game), while blocking for eleven 100+ yard rushers
- As a sophomore in 2010, took over the first-string LG duties, starting all 13 games. Helped the Crimson Tide rank 22nd nationally in total offense (444.1 yards per game). Anchored an offensive line that provided time for the nation's No. 4 quarterback in passing efficiency

TRANSACTIONS

- 2011 Drafted by TEN in 1st round (10th overall) Signed 4-year contract
- **3/10/17** Signed by PHI to 1-year contract

WARMACK'S CAREER SERVICE

				STARTS	OFF S	NAPS
Year	Те	am	GP/S	LG	No	Pct
2013	Te	nnessee	16/16	16	1075	100%
2014	Te	nnessee	16/16	16	965	99%
2015	Te	nnessee	14/14	14	830	80%
2016	Te	nnessee	2/2	2	134	13%
2017	Ph	iladelphia	10/3	3	318	28%
Totals			58/51	51		
		Ρ	LAYOF	FS		
2017		Philadelphia	1/0	0	1	1%
Totals			1/0	0		



S JAYLEN WATKINS 26

5-11 | 194 👼 3rd Year BORN: Nov. 27, 1991 (Age 25)

Cape Coral, Florida Cape Coral High School



Florida D4-14 (101st overall) by Philadelphia Acquired: PS-Buf-15

THREE STEP DROP

Hobbies: Reading, fishing, bowling

If he could play another sport: Baseball, outfielder, Miami Marlins

Three favorite throwback jerseys: Donovan McNabb, Philadelphia Eagles Deion Sanders, Atlanta Falcons Charles Woodson, Michigan

What he would do if not playing football: Attending graduate school

Biggest pet peeve: People chewing loudly

Best player he has faced: Odell Beckham Jr.

First job: Worked at the Boys & Girls Clubas a sophomore in high school

Favorite athlete as a kid: Donovan McNabb

Favorite movie: Warrior

If he could be a superhero: Thor

Originally selected by the Eagles in the fourth round of the 2014 NFL Draft, Jaylen Watkins was a four-year letterman at the University of Florida. Watkins spent his rookie year with the Eagles and re-joined the team towards the end of the 2015 season after the Eagles signed him from the Buffalo Bills practice squad. In 2016, Watkins saw significant action on defense and set career highs with 51 tackles and 6 passes defensed.

CAREER HIGHLIGHTS

2016 · PHILADELPHIA EAGLES (16/4)

- Finished the season with career highs in tackles (51) and passes defensed (6). Also tallied a careerhigh 4 tackles on special teams
- Logged single-game career highs in tackles (10) and passes defensed (3) at NYG (11/6/16)
- Made his first NFL start at Dal. (10/30/16)

COLLEGE HIGHLIGHTS

- Started 28 of 48 games at Florida (20 at cornerback, two at slot corner and his final six appearances at free safety). Recorded 133 tackles (4 for a loss) and 3 INTs, one of which he returned for a touchdown, during his collegiate tenure. Also finished his career ranked 11th in school history with 21 pass deflections
- Played both right cornerback and safety as a senior in 2013, recording a career-high 52 tackles, two tackles for loss and seven passes defensed. Was also the recipient of the Gators' Gene Elleson Community Service Award

TRANSACTIONS

2014	Drafted by PHI in 4th round (101st overall)
	Signed 4-year contract
9/5/15	Waived by PHI
9/8/15	Signed by BUF to the
	practice squad
11/27/15	Signed by PHI from the BUF
	practice squad

S JAYLEN WATKINS 26

WATKINS' CAREER STATISTICS																		
			٦		5			P	ASS D	EFEN	SE		F	UMBL	ES	DEF S	NAPS	ST
Team	GP/S	Total	Solo	Asst	TFL	Sacks	Int	Yds	Lg	TD	PD	QBP/H	FF	FR	Yds	No	Pct	No
Philadelphia	4/0	3	3	0	0.0	0.0	0	0		0	1	0	0	0	0	30	3%	1
Philadelphia	4/0	3	2	1	0.0	0.0	0	0		0	3	0	0	0	0	83	7%	3
Philadelphia	16/4	51	34	17	1.0	0.0	0	0		0	6	2	0	0	0	388	38%	4
Philadelphia	12/2	19	17	2	2.0	0.0	0	0		0	0	0	0	0	0	168	16%	4
•	36/6	76	56	20	3.0	0.0	0	0		0	10	2	0	0	0			12
						F	PLAY	0FFS										
Philadelphia	2/0	0	0	0	0.0	0.0	0	0		0	0	0	0	0	0	0	0%	0
•	2/0	0	0	0	0.0	0.0	0	0		0	0	0	0	0	0			0
	Philadelphia Philadelphia Philadelphia Philadelphia	Philadelphia4/0Philadelphia4/0Philadelphia16/4Philadelphia12/236/6Philadelphia2/0	Philadelphia4/03Philadelphia4/03Philadelphia16/451Philadelphia12/21936/676	Team GP/S Total Solo Philadelphia 4/0 3 3 Philadelphia 4/0 3 2 Philadelphia 16/4 51 34 Philadelphia 16/4 51 34 Philadelphia 16/4 51 35 Philadelphia 12/2 19 17 Solo 76 56 Philadelphia 2/0 0 0	Team GP/S Total Solo Asst Philadelphia 4/0 3 3 0 Philadelphia 4/0 3 2 1 Philadelphia 16/4 51 34 17 Philadelphia 16/4 51 34 2 Philadelphia 16/4 51 34 2 Philadelphia 12/2 19 17 2 Solo 76 56 20 Philadelphia 2/0 0 0 0	Team GP/S Total Solo Asst TFL Philadelphia 4/0 3 3 0 0.0 Philadelphia 4/0 3 2 1 0.0 Philadelphia 4/0 3 2 1 0.0 Philadelphia 16/4 51 344 17 1.0 Philadelphia 12/2 19 17 2 2.0 Philadelphia 12/2 19 56 20 3.0 Philadelphia 12/2 19 56 20 3.0 Philadelphia 2/2 0 56 20 3.0	Feam GP/S Total Solo Asst TFL Sacks Philadelphia 4/0 3 3 0 0.0 0.0 Philadelphia 4/0 3 2 1 0.0 0.0 Philadelphia 16/4 51 344 17 1.0 0.0 Philadelphia 12/2 19 17 2 2.0 0.0 Philadelphia 12/2 19 17 2 0.0 0.0 Philadelphia 12/2 19 56 20 3.0 0.0 Philadelphia 2/2 0.0 56 20 3.0 0.0 Philadelphia 2/0 0 0 0 0.0 0.0	Image: Field of the system of the s	Image: Field of the state	Image: Field of the state	Image: Figure	Image: Figure Field of the state for the state fo	Image: Figure 1 Image: Fig	Image: Field of the state in the s	Image: Field of the state in the state interview of the state interv	Image: style with the system is style w	Image: style with the style with t	Image: Field of the state in therestate in the state in the state in the state in the





BROTHERLY LOVE

Watkins' younger brother, Sammy, was a first-round draft pick of the Buffalo Bills in 2014. Prior to their college games, the brothers would send each other words of encouragement. Sammy would never leave his room to head to the stadium until he texted Jaylen, "Play today like it's your last game." Jaylen always responded with "Play hard and be safe." The two brothers were reunited as teammates in 2015, when Jaylen signed to the Bills practice squad and spent nearly three months with Buffalo until he was re-signed by the Eagles.

CAPE CORAL HALL OF FAME

Before moving on to play at the University of Florida, Jaylen Watkins was a standout quaterback and wide receiver at Cape Coral (FL) High School. A 2010 graduate, Watkins returned to Cape Coral H.S. during the Eagles' 2016 bye week and was inducted into the school's Hall of Fame. During the game, Watkins had his No. 7 jersey retired and helped out on the Seahawks' sideline, as his alma mater defeated Ida Baker 46-36.



LEE COUNTY LEGENDS

Lee County, FL (which houses Cape Coral and Fort Myers) has turned out a plethora of NFL talent, including Deion Sanders, Jevon Kearse and the Watkins brothers. "It was crazy for our hometown when Sammy and I got selected. We've had a lot of guys get drafted recently, but obviously not two brothers. Fort Myers isn't the biggest town, but it's put together a nice little bit of history on the football field. We had a few other guys selected [in 2015] with Tre Boston going to Carolina and Aaron Lynch heading to San Francisco."

BIRDSEED

Watkins is the son of Brandy Green and Samuel Watkins III. Brandy is a second-grade teacher and Samuel is a truck driver. Watkins' brother, Sammy, plays for the Buffalo Bills. His cousin, Jeremy Ware, was selected by the Oakland Raiders in the seventh round of the 2010 NFL Draft.

Watkins recently married his long-time girlfriend Gerraka Lewis. The two met when Watkins was playing Pop Warner football and they both attended Cape Coral (FL) High School and the University of Florida.

Watkins, who earned his degree from Florida in family, youth and community science, played quarterback, wide receiver and defensive back in high school. As a senior in 2009, he passed for 1,230 yards and 13 TDs and rushing for 928 yards with 10 TDs. He also racked up 29 receptions for 461 yards and 5 TDs.

Watkins also ran track at Cape Coral and advanced to the Class-4A Track Championships in the 4x100 relay.



	2	201	7 GAN	1E-E	3Y-G	AME	ST/	ATIS	STIC	S		
Date	Opp		GP/S	Tot	Solo	Sk	Int	PD	FF	FR	Snaps	Pct
Sep 10	at Was	W	1/0	3	3	0.0	0	0	0	0	15	24%
Sep 17	at KC	L	1/1	2	1	0.0	0	0	0	0	14	26%
Sep 24	NYG	W	0/0			INAC	TIVE	(HA	MST	RIN	G)	
Oct 1	at LAC	W	0/0			INAC	TIVE	(HA	MST	RIN	G)	
Oct 8	Ari	W	0/0			INAC	TIVE	(HA	MST	RIN	G)	
Oct 12	at Car	W	0/0			INAC	TIVE	(HA	MST	RIN	G)	
Oct 23	Was	W	1/0	3	3	0.0	0	0	0	0	17	27%
Oct 29	SF	W	1/0	2	2	0.0	0	0	0	0	27	41%
Nov 5	Den	W	1/0	1	1	0.0	0	0	0	0	13	20%
Nov 19	at Dal	W	1/0	0	0	0.0	0	0	0	0	0	0%
Nov 26	Chi	W	1/1	0	0	0.0	0	0	0	0	11	20%
Dec 3	at Sea	L	1/0	0	0	0.0	0	0	0	0	0	0%
Dec 10	at LAR	W	1/0	0	0	0.0	0	0	0	0	1	2%
Dec 17	at NYG	W	1/0	0	0	0.0	0	0	0	0	7	8%
Dec 25	0ak	W	1/0	0	0	0.0	0	0	0	0	1	1%
Dec 31	Dal	L	1/0	8	7	0.0	0	0	0	0	62	91%
Totals			12/2	19	17	0.0	0	0	0	0	168	16%
PLAYOFFS												
Jan 13	Atl	W	1/0	0	0	0.0	0	0	0	0	0	0%
Jan 21	Min	W	1/0	0	0	0.0	0	0	0	0	0	0%
Feb 4	at NE											
Totals 2/0 0 0 0.0 0 0 0 0						0	0	0%				

	2015 GAME-BY-GAME STATISTICS											
Date	Орр		GP/S	Tot	Solo	Sk	Int	PD	FF	FR	Snaps	Pct
9	SIGNED	ΒY	EAGLES	S FRC)M BI	LLS P	RACI	ICE	SQU	AD (11/27)	
Dec 6	at NE	W	1/0	0	0	0.0	0	0	0	0	3	3%
Dec 13	Buf	W	1/0	0	0	0.0	0	0	0	0	0	0%
Dec 20	Ari	L	1/0	1	1	0.0	0	2	0	0	49	64%
Dec 26	Was	L	1/0	2	1	0.0	0	1	0	0	31	41%
Jan 3	at NYG	W	0/0	INACTIVE (SHIN)								
Totals	Totals .				2	0.0	0	3	0	0	83	7%

CAREER HIGHS									
Total Tackles	10	11/6/16 at NYG							
Solo Tackles	7	2x, last: 12/31/17 vs. Dal.							
PDs	3	11/6/16 at NYG							



	2016 GAME-BY-GAME STATISTICS											
Date	Opp		GP/S	Tot	Solo	Sk	Int	PD	FF	FR	Snaps	Pct
Sep 11	Cle	W	1/0	0	0	0.0	0	0	0	0	1	2%
Sep 19	at Chi	W	1/0	0	0	0.0	0	0	0	0	0	0%
Sep 25	Pit	W	1/0	0	0	0.0	0	1	0	0	3	5%
Oct 9	at Det	L	1/0	1	0	0.0	0	0	0	0	11	18%
Oct 16	at Was	L	1/0	0	0	0.0	0	0	0	0	1	1%
Oct 23	Min	W	1/0	7	5	0.0	0	1	10	0	46	61%
Oct 30	at Dal	L	1/1	1	1	0.0	0	0	0	0	15	19%
Nov 6	at NYG	L	1/1	10	7	0.0	0	3	0	0	61	95%
Nov 13	Atl	W	1/0	1	0	0.0	0	0	0	0	33	66%
Nov 20	at Sea	L	1/0	4	4	0.0	0	0	0	0	36	54%
Nov 28	GB	L	1/0	9	6	0.0	0	0	0	0	58	82%
Dec 4	at Cin	L	1/0	7	6	0.0	0	1	0	0	39	61%
Dec 11	Was	L	1/1	1	0	0.0	0	0	0	0	2	4%
Dec 18	at Bal	L	1/1	5	2	0.0	0	0	0	0	38	66%
Dec 22	NYG	W	1/0	5	3	0.0	0	0	0	0	37	42%
Jan 1	Dal	W	1/0	0	0	0.0	0	0	0	0	7	13%
Totals	otals			51	34	0.0	0	6	0	0	388	38%

	2014 GAME-BY-GAME STATISTICS											
Date	Opp		GP/S	Tot Solo Sk Int PD FF FR Snaps Pc						Pct		
Sep 7	Jax	W	0/0			INA	CTIVE	(HA	MST	RIN	G)	
Sep 15	at Ind	W	0/0				IN	ACT	IVE			
Sep 21	Was	W	1/0	0	0	0.0	0	0	0	0	0	0%
Sep 28	at SF	L	0/0				IN	ACT	IVE			
Oct 5	StL	W	0/0				IN	ACT	IVE			
Oct 12	NYG	W	1/0	0	0	0.0	0	0	0	0	0	0%
Oct 26	at Ari	L	0/0				IN	ACT	IVE			
Nov 2	at Hou	W	1/0	0	0	0.0	0	0	0	0	0	0%
Nov 10	Car	W	0/0				IN	ACT	IVE			
Nov 16	at GB	L	0/0				IN	ACT	IVE			
Nov 23	Ten	W	0/0				IN	ACT	IVE			
Nov 27	at Dal	W	0/0				IN	ACT	IVE			
Dec 7	Sea	L	0/0				IN	ACT	IVE			
Dec 14	Dal	L	0/0	INACTIVE								
Dec 20	at Was	L	0/0	DID NOT PLAY								
Dec 28	at NYG	W	1/0	3	3	0.0	0	1	0	0	30	38%
Totals			4/0	3 3 0.0 0 1 0 30 3%						3%		

C/G STEFEN WISNIEWSKI 61

6-3 | 305 📾 6th Year BORN: March 22, 1989 (Age 28)

Pittsburgh, Pennsylvania

☆ Central Catholic High School



Penn State D2-11 (48th overall) by Oakland Acquired: FA (Jax) 2016

THREE STEP DROP

Biggest influence: His father, Leo, who also played at Penn State and was selected bythe Baltimore Colts in the 1982 NFL Draft

First jersey: His uncle, Steve, who was an eight-time Pro Bowler and two-time All-Pro selection at guard with the L.A.Rams and Oakland Raiders (1989-2001)

Best player he has faced: Dontari Poe

Best part of playing offensive line: "It's the strongest community and it's a genuine unit. There's a real camaraderieon the offensive line.

Most challenging aspect of the o-line: "It's an unnatural position. When you pass block, you're moving backward trying to stop someone coming at you at full force. It takes a lot of training."

Position he'd like to play: Defensive end

Originally a 2nd-round draft pick of the Oakland Raiders in 2011, Stefen Wisniewski (pronounced STEF-in wiz-NEW-skee) originally signed with the Eagles as a free agent during the 2016 offseason and re-signed with the club in 2017 on a three-year deal. The versatile lineman out of Penn State played in all 16 games for the Eagles in 2016 and made 6 starts at LG.

CAREER HIGHLIGHTS


 Has played in 107 regular-season games with 94 starts during his seven-year career. Versatility has allowed him to start 32 games at LG and 62 games at C

- Proved to be a key reserve on the Eagles offensive line in his first season with the club in 2016. Played in all 16 games and made 6 starts at LG. Made his first start of the season at LG at NYG (11/6/16), marking the first time he started a game at the guard position since his rookie year in 2011
- In 2015, started all 16 games at center for the Jacksonville Jaguars and helped protect second-year QB Blake Bortles, who set career highs in completions (355), passing yards (4,428) and TD passes (35)
- Despite suffering a torn labrum in 2014, battled through the injury to start all 16 games at center for the Raiders and allowed just 1.5 sacks on the season. Protected Raiders QB **Derek Carr** as the rookie posted the second-most completions (348) and the fifthmost passing touchdowns (21) by a rookie in NFL history
- After playing left guard as a rookie, made the transition to center during the 2012 offseason and started 15 games at the position for the Raiders after missing the season opener with a calf injury
- Started all 16 games at left guard for Oakland as a rookie and was named to the *Pro Football Weekly* All-Rookie Team. Was a part of an offensive line that surrendered a single-season franchise-low 25 sacks, marking the third-lowest total in the league

.

C/G STEFEN WISNIEWSKI 61







FOOTBALL IS FAMILY

Stefen's father, Leo Wisniewski (pictured left), was selected by the Baltimore Colts with the 1st pick in the 2nd round of the 1982 NFL Draft (28th overall) and played NT in the league for three seasons (1982-1984). Leo played in 36 games for the Colts and compiled 14.5 sacks, including a career-high 7 in 1984, the first year the Colts played in Indianapolis. Like Stefen, Leo played collegiately at Penn State where he earned three letters for the Nittany Lions and served as a team captain as a senior in 1981.

The NFL ties do not stop with Stefen's father, as his uncle, Steve Wisniewski (pictured right), was an eight-time Pro Bowler and two-time first-team all-pro as a guard for the Raiders from 1989-1991. Seven years after his older brother Leo was selected with the 1st pick of the 2nd round, Steve also became the 1st pick of the 2nd round (29th overall) when he was selected by the Dallas Cowboys in the 1989 NFL Draft. Cowboys rookie head coach Jimmy Johnson immediately traded Steve to the Raiders in exchange for 2nd-round, 3rd-round and 5th-round selections, one of which (2nd round, 39th overall) he used to select current FOX analyst and former FB Daryl Johnston. Like brother Leo and nephew Stefen, Steve played collegiately at Penn State. Steve is pictured below playing in the 1998 Pro Bowl.

HOMEWARD BOUND

After signing with the Eagles in the 2016 offseason, Wisniewski returns to his home state of Pennsylvania, where he spent the majority of his early football career. A native of Pittsburgh, PA, he was a two-time 1st-team all-state selection at Central Catholic (PA) High School. Wisniewski went on to play collegiately at Penn State, where he earned four letters for the Nittany Lions and was named first-team All-American as a senior in 2010.

COLLEGE HIGHLIGHTS

- Earned four letters for the Penn State Nittany Lions and became the first student-athlete in school history to be named an ESPN Academic All-American three times (2008-2010). Appeared in 46 games with 39 starts
- Started all 13 games at right guard as a senior in 2010 and was named a first-team All-American
- Made the switch from guard to center for the 2009 season and started every game for the Nittany Lions, playing 905 snaps and earning first-team All-Big Ten recognition from the coaches and media. Also earned third-team All-American honors from Collegefootballnews.com
- Played in eight games with one start at right guard as a true freshman in 2007 and became the first true freshman to start a game on the Penn State offensive line since 1999. Was just one of two true freshmen to see action during the season and was named to *The Sporting News* Freshman All-Big Ten team

BIRDSEED

A native of Pittsburgh, PA, Wisniewski played for coach Terry Trotten at Central Catholic (PA) High School, where he was a twotime first-team all-state selection. In addition to playing football, Wisniewski also lettered ont he school's wrestling team and was a member of the National Honor Society. Wisniewski compiled a perfect 4.0 GPA twice at Penn State. He is the son of Leo and Cindy Wisniewski and has one sister, Sarah.

TRANSACTIONS

2011	Drafted by OAK in 2nd round
	Signed 4-year contract
4/19/15	Signed by JAX to a 1-year contract
4/4/16	Signed by PHI to a 1-year contract
3/10/17	Agreed to terms with PHI on a 3-year contract

	W	ISNIEWSKI	'S CAR	EEK	SER	VICE		
				STA	RTS	OFF S	NAPS	
Year	Те	am	GP/S	LG	С	No	Pct	
2011	0a	kland	16/16	15	1			
2012	0a	kland	15/15	0	15	1008	93%	
2013	0a	kland	14/14	0	14	904	87%	
2014	0a	kland	16/16	0	16	1013	98%	
2015	Ja	cksonville	16/16	0	16	1058	100%	
2016	Ph	iladelphia	16/6	6	0	607	54%	
2017	Ph	iladelphia	14/11	11	0	696	62%	
Totals			107/94	32	62			
PLAYOFFS								
2017		Philadelphia	2/2	2	0	131	99%	
Totals			2/2	2	0			

PHILADELPHIA 30, WASHINGTON 17

SUNDAY, SEPTEMBER 10, 2017 - FEDEXFIELD



POST-GAME NOTES

EAGLES ON OPENING DAY

The Eagles have won 8 of their last 10 season openers, including 6 of their last 7. The Eagles have scored the most opening day points (294) in the NFL since 2008. The Eagles have won 4 straight opening day games against NFC East opponents since 2000.

CARSON WENTZ THROWS FOR 300 YARDS, 2 TDS

 Carson Wentz became the first QB in Eagles history to throw a TD pass on the first drive of the season in consecutive years. Wentz is the 4th QB to win his first two opening day starts with the Eagles since 1950, joining Michael Vick (2011-12), Norm Snead (1964-65) and Adrian Burk (1951-52).

STOUT DEFENSE

- Fletcher Cox became the first Eagles player to post a sack, forced fumble and TD in a game since Chris Clemons (12/28/2008 vs. Dal).
- Brandon Graham recorded his first strip-sack of the season, which led to a 20-yard fumble recovery for TD by Cox.
- Jordan Hicks recovered the fumble on Cox's first-quarter sack. Hicks has recorded 12 takeaways (7 INTs, 5 FRs) in his first 25 career NFL games.
- Jalen Mills recorded his 1st-career INT when he picked off Kirk Cousins on a fourth-quarter, third-down red zone pass intended for Jamison Crowder.

MORE NOTES FROM THE GAME

- Trey Burton notched the 2nd special teams fumble recovery of his NFL career on a muffed punt.
- Nelson Agholor helped give the Eagles a 7-0 lead in the first quarter when he caught a career-long 58-yard TD pass from Wentz.



٦	EAM STATISTICS	
	PHILADELPHIA	WASHINGTON
First Downs	19	16
Net Yards Gained	356	264
Rushes/Yards	24/58	17/64
Net Yards Passing	298	200
Att/Comp/INT	39/26/1	40/23/1
Sacked/Yards Lost	2/9	4/40
Punts/Average	4/42.5	4/40.5
Fumbles/Lost	1/1	3/3
Penalties/Yards	8/76	2/15
Time of Possession	34:16	25:44
3rd-Down Efficiency	8/14	3/11
Turnover Ratio	+2	-2

	SCORING RECAP									
Team	Qtr.	Eagles	Redskins							
Eagles	1	11:28	N.Agholor 58 yd. pass from C.Wentz (C.Sturgis kick) (3-56. 1:07)	7	0					
Eagles	2	13:23	L.Blount 1 yd. pass from C.Wentz (kick failed, wl) (8-39, 4:20)	13	0					
Redskins	2	8:30	R.Kerrigan 24 yd. interception return (D.Hopkins kick)	13	7					
Redskins	2	1:17	C.Thompson 29 yd. pass from K.Cousins (D.Hopkins kick) (8-69, 2:39)	13	14					
Eagles	2	0:00	C.Sturgis 50 yd. Field Goal (10-43, 1:17)	16	14					
Eagles	3	10:38	C.Sturgis 42 yd. Field Goal (9-51, 4:22)	19	14					
Redskins	3	2:06	D.Hopkins 33 yd. Field Goal (16-66, 8:32)	19	17					
Eagles	4	1:59	C.Sturgis 37 yd. Field Goal (6-33, 3:47)	22	17					
Eagles	4	1:29	F.Cox 20 yd. fumble return (C.Wentz-A.Jeffery pass)	30	17					

EAGLES INDIVIDUAL STATISTICS

RUSHING: L.Blount 14-46, C.Wentz 4-6, W.Smallwood 4-4, D.Sproles 2-2

RECEIVING: Z.Ertz 8-93, N.Agholor 6-86-1TD, D.Sproles 5-43, A.Jeffery 3-38, T.Smith 1-30, B.Celek 1-11, W.Smallwood 1-5, L.Blount 1-1-1TD PASSING: C.Wentz 26-39-307-2TDs-1

INTERCEPTIONS: J.Mills 1-15

INTERCEPTIONS: J.MILLS 1-15

SACKS: B.Graham 2.0, F.Cox 1.0, T.Jernigan 1.0

FIELD GOALS: C.Sturgis (50G, 42G, 37G)

REDSKINS INDIVIDUAL STATISTICS

RUSHING: R.Kelley 10-30, K.Cousins 4-30, C.Thompson 3-4

RECEIVING: T.Pryor 6-66, J.Reed 5-36, R.Grant 4-61, C.Thompson 4-52-1TD, J.Crowder 3-14, B.Quick 1-11

PASSING: K.Cousins 23-40-240-1TD-1

INTERCEPTIONS: R.Kerrigan 1-24-1TD

SACKS: P.Smith 1.0, M.Ioannidis 0.5, R.Kerrigan 0.5

FIELD GOALS: D.Hopkins (33G)

PHILADELPHIA 20, KANSAS CITY 27

SUNDAY, SEPTEMBER 17, 2017 - ARROWHEAD STADIUM



POST-GAME NOTES

ERTZ REACHES 3,000 RECEIVING YARDS

- Zach Ertz eclipsed 3,000+ receiving yards (now 3,030) in just his 63rd career game, tying Tony Gonzalez (1997-2000) for the 9th-fastest pace by an NFL TE to reach that milestone since the 1970 merger. Among NFL TEs in that span, only Kellen Winslow Sr. (45, 1979-83), Rob Gronkowski (47, 2010-14), Jimmy Graham (49, 2010-14), Kellen Winslow Jr. (55, 2004-10), Antonio Gates (56, 2003-07), Mark Bavaro (60, 1985-89), Bob Tucker (60, 1970-74) and Jeremy Shockey (62, 2002-06) have posted 3,000+ receiving yards in fewer games.
- Ertz finished the game with 5 catches for 97 yards (19.4 avg.). Ertz has recorded 90+ receiving yards in three straight games, which is the longest active streak in the NFL.

EIGHT SACKS THROUGH TWO GAMES

- The Eagles have recorded 8.0 sacks in the first two games of the season. That is their highest total through the season's first two games since 2011 (9.0).
- Fletcher Cox now has 30.5 career sacks, which are the 4thmost ever by an Eagles interior defensive lineman, trailing only Andy Harmon (39.5, 1991-97), Ken Clarke (32.5, 1978-87) and Corey Simon (32.0, 2000-04).
- Chris Long registered his first sack as an Eagle in the third quarter. Long has produced the 7th-most sacks (59.5) among active NFL defensive ends since 2008.

MORE FROM THE GAME

 Donnie Jones played in his 200th career game. Jones has played in 194 consecutive contests, which is the 4th-longest active streak in the NFL, behind Shane Lechler (240), Jason Witten (220*) and Eli Manning (200*).



٦	EAM STATISTICS	
	PHILADELPHIA	KANSAS CITY
First Downs	27	16
Net Yards Gained	406	344
Rushes/Yards	17/107	19/112
Net Yards Passing	299	232
Att/Comp/INT	46/25/1	28/21/0
Sacked/Yards Lost	6/34	4/19
Punts/Average	4/42.3	5/45.4
Fumbles/Lost	3/1	0/0
Penalties/Yards	4/30	5/40
Time of Possession	30:49	29:11
3rd-Down Efficiency	8/15	5/12
Turnover Ratio	-2	+2

	SCORING RECAP					
Team	Qtr.	Time	Play Description (Extra Point) (Drive Info)	Eagles	Chiefs	
Chiefs	1	11:22	C.Santos 34 yd. Field Goal (8-73, 3:38)	0	3	
Eagles	1	4:28	J.Elliott 34 yd. Field Goal (11-58, 6:54)	3	3	
Chiefs	2	0:17	C.Santos 39 yd. Field Goal (4-3, 0:49)	3	6	
Eagles	3	4:08	A.Jeffery 16 yd. pass from C.Wentz (J.Elliott kick) (7-81, 4:20)	10	6	
Chiefs	3	1:20	K.Hunt 53 yd. run (C.Santos kick) (5-83, 2:48)	10	13	
Eagles	4	11:57	J.Elliott 40 yd. Field Goal (10-44, 4:23)	13	13	
Chiefs	4	6:25	T.Kelce 15 yd. pass from A.Smith (C.Santos kick) (5-31, 2:51)	13	20	
Chiefs	4	2:14	K.Hunt 2 yd. run (C.Santos kick) (6-56, 3:13)	13	27	
Eagles	4	0:08	N.Agholor 9 yd. pass from C.Wentz (J.Elliott kick) (13-75, 2:06)	20	27	

EAGLES INDIVIDUAL STATISTICS

RUSHING: C.Wentz 4-55, D.Sproles 10-48, W.Smallwood 3-4

RECEIVING: A.Jeffery 7-92-1TD, Z.Ertz 5-97, T.Smith 4-66, M.Hollins 3-32, D.Sproles 2-30, T.Burton 1-10, N.Agholor 1-9-1TD, L.Blount 1-0, W.Smallwood 1--3 PASSING: C.Wentz 25-46-333-2TDs-1

INTERCEPTIONS: None

SACKS: F.Cox 1.0, M.Kendricks 1.0, C.Long 1.0, B.Graham 0.5, T.Jernigan 0.5

FIELD GOALS: J.Elliott (34G, 30WL, 40G)

CHIEFS INDIVIDUAL STATISTICS

RUSHING: K.Hunt 13-81-2TDs, A.Smith 4-21, T.Hill 1-6, A.Wilson 1-4

RECEIVING: T.Kelce 8-103-1TD, C.Conley 4-55, T.Hill 4-43, K.Hunt 3-28, A.Wilson 2-22

PASSING: A.Smith 21-28-251-1TD-0

INTERCEPTIONS: C.Jones 1--3

SACKS: C.Jones 3.0, D.Ford 1.0, J.Houston 1.0, B.Logan 1.0

FIELD GOALS: C.Santos (34G, 39G)

PHILADELPHIA 27, N.Y. GIANTS 24

SUNDAY, SEPTEMBER 24, 2017 - LINCOLN FINANCIAL FIELD



POST-GAME NOTES

ELLIOTT MAKES HISTORY


- Jake Elliott connected on a franchise-record 61-yard FG as time expired to give the Eagles a 27-24 home victory. Elliott converted back-to-back FGs of 46 and 61 yards in the last 51 seconds of the game to erase a 24-21 deficit.
- Elliott's 61-yard FG is tied for the 7th-longest FG in NFL history, trailing only Matt Prater (64 yards on 12/8/13 vs. Tennessee), David Akers (63 yards on 9/9/12 at Green Bay), Sebastian Janikowski (63 yards on 9/12/11 at Denver), Jason Elam (63 yards on 10/25/98 vs. Jacksonville), Tom Dempsey (63 yards on 11/8/70 vs. Detroit) and Matt Bryant (62 yards on 10/22/06 vs. Philadelphia). It is also tied for the 3rd-longest walk-off FG in NFL history, behind Dempsey and Bryant.
- Elliott's 61-yard FG is also the longest ever by an NFL rookie, breaking the record of 60 set by Greg Zuerlein on 9/30/12 vs. Seattle.

EAGLES RUSH FOR 193 YARDS

The Eagles totaled season highs in rush attempts (39) and rushing yards (193). The last time Philadelphia had at least 39 rush attempts in a single game was on 11/27/14 at Dallas (45 attempts for 256 yards and 2 TDs in a 33-10 victory). The Eagles' 193 rushing yards were their most in a single game since 11/13/16 vs. Atlanta (38 attempts for 208 yards and 2 TDs in a 24-15 victory).

MORE FROM THE GAME

- Rasul Douglas registered his first career INT in the first guarter, becoming the first Eagle to record an INT within his first two career games since Nate Allen in 2010.
- The Eagles' 37:32 time of possession was their highest since 11/13/16 vs. Atlanta (38:10).



٦	TEAM STATISTICS					
	N.Y. GIANTS	PHILADELPHIA				
First Downs	21	24				
Net Yards Gained	415	354				
Rushes/Yards	17/49	39/193				
Net Yards Passing	366	161				
Att/Comp/INT	47/35/2	31/21/0				
Sacked/Yards Lost	0/0	3/15				
Punts/Average	4/38.5	4/45.5				
Fumbles/Lost	0/0	1/1				
Penalties/Yards	10/137	9/103				
Time of Possession	22:28	37:32				
3rd-Down Efficiency	3/10	5/14				
Turnover Ratio	-1	+1				

SCORING RECAP					
Team	Qtr.	Time	Play Description (Extra Point) (Drive Info)	Giants	Eagles
Eagles	2	9:29	L.Blount 1 yd. run (J.Elliott kick) (18-90, 9:34)	0	7
Eagles	3	5:15	Z.Ertz 3 yd. pass from C.Wentz (J.Elliott kick) (7-54, 3:43)	0	14
Giants	4	12:39	0.Beckham 10 yd. pass from E.Manning (A.Rosas kick) (5-55, 2:10)	7	14
Giants	4	10:53	0.Beckham 4 yd. pass from E.Manning (A.Rosas kick) (4-33, 1:20)	14	14
Giants	4	7:12	S.Shepard 77 yd. pass from E.Manning (A.Rosas kick) (2-78, 0:40)	21	14
Eagles	4	5:40	C.Clement 15 yd. run (J.Elliott kick) (4-75, 1:32)	21	21
Giants	4	3:08	A.Rosas 41 yd. FG (7-52, 2:32)	24	21
Eagles	4	0:51	J.Elliott 46 yd. FG (8-47, 2:17)	24	24
Giants	4	0:00	J.Elliott 61 yd. FG (3-19, 0:13)	24	27

EAGLES INDIVIDUAL STATISTICS

RUSHING: W.Smallwood 12-71, L.Blount 12-67-1TD, C.Clement 6-22-1TD, C.Wentz 6-22, D.Sproles 3-11

RECEIVING: Z.Ertz 8-55-1TD, A.Jeffery 4-56, T.Smith 4-29, N.Aqholor 2-20, T.Burton 2-7, W.Smallwood 1-9

PASSING: C.Wentz 21-31-176-1TD-0

INTERCEPTIONS: R.Douglas 1-0, P.Robinson 1-0

SACKS: None

FIELD GOALS: J.Elliott (52WL, 46G, 61G)

GIANTS INDIVIDUAL STATISTICS

RUSHING: P.Perkins 9-22, O.Darkwa 7-22, S.Vereen 1-5

RECEIVING: 0.Beckham 9-79-2TDs, B.Marshall 8-66, S.Shepard 7-133-1TD, E.Engram 5-45, S.Vereen 2-18, P.Perkins 2-8, O.Darkwa 1-11, R.Lewis 1-6

PASSING: E.Manning 35-47-366-3TDs-2

INTERCEPTIONS: None

SACKS: J.Bromley 1.0, D.Kennard 1.0, O.Vernon 1.0

FIELD GOALS: A.Rosas (41G)

PHILADELPHIA 26, L.A. CHARGERS 24

SUNDAY, OCTOBER 1, 2017 - STUBHUB CENTER



POST-GAME NOTES

RUSHING TO VICTORY

- The Eagles' 214 rushing yards marked the team's highest single-game total since 11/27/14 at Dallas (256 – W, 33-10).
- LeGarrette Blount led Philadelphia with a season-high 136 yards on 16 attempts (8.5 avg.). Blount's 136 yards marked the 5th-highest rushing total of his career. Blount became the first Eagle to rush for 136+ yards in a single game since LeSean McCoy on 11/27/14 at Dallas (159 W, 33-10).

CONSECUTIVE FIELD GOALS

 Jake Elliott booted the Eagles to leads of 10-0, 13-0, 16-7 and 19-10 with FGs from 45, 40, 53 and 47 yards. Elliott has now made 6 consecutive FG attempts, all of which have been from 40+ yards (46, 61, 45, 40, 53, 47). During that stretch, Elliott's made FGs are averaging 48.7 yards in distance.

TIME OF POSSESSION


Philadelphia turned in a time of possession of 39:18, which was its highest single-game figure since 9/11/16 vs. Cleveland (39:20 – W, 29-10). The Eagles posted a 37:00+ time of possession in consecutive games (37:32 in Week 3 vs. NYG) for the first time since 10/16/11-10/30/11.

TOTAL NET YARDS

 Philadelphia's 454 total net yards were the club's most in a single game since 11/8/15 at Dallas (459 – W, 33-27).

MORE FROM THE GAME

 The Eagles returned to the Los Angeles area for the first time since 9/23/90, when they defeated the Rams, 27-21, at Anaheim Stadium.



TEAM STATISTICS						
	PHILADELPHIA	L.A. CHARGERS				
First Downs	26	18				
Net Yards Gained	454	400				
Rushes/Yards	42/214	13/58				
Net Yards Passing	240	342				
Att/Comp/INT	31/17/0	38/22/0				
Sacked/Yards Lost	1/2	2/5				
Punts/Average	2/47.5	4/47.8				
Fumbles/Lost	1/0	2/1				
Penalties/Yards	9/58	9/39				
Time of Possession	39:18	20:42				
3rd-Down Efficiency	9/16	5/10				
Turnover Ratio	+1	-1				

	SCORING RECAP				
Team	Qtr.	Time	Play Description (Extra Point) (Drive Info)	Eagles	Chargers
Eagles	1	8:00	A.Jeffery 8 yd. pass from C.Wentz (J.Elliott kick) (6-68, 4:44)	7	0
Eagles	1	0:05	J.Elliott 45 yd. FG (11-65, 5:35)	10	0
Eagles	2	6:42	J.Elliott 40 yd. FG (11-58, 5:15)	13	0
Chargers	2	6:32	Ty.Williams 75 yd. pass from P.Rivers (Y.Koo kick) (1-75, 0:10)	13	7
Eagles	2	4:08	J.Elliott 53 yd. FG (8-40, 2:24)	16	7
Chargers	2	0:00	Y.Koo 28 yd. FG (8-77, 0:56)	16	10
Eagles	3	0:55	J.Elliott 47 yd. FG (13-60, 6:51)	19	10
Chargers	4	13:42	A.Ekeler 35 yd. run (Y.Koo kick) (7-75, 2:13)	19	17
Eagles	4	9:14	W.Smallwood 3 yd. run (J.Elliott kick) (7-75, 4:28)	26	17
Chargers	4	6:44	H.Henry 4 yd. pass from P.Rivers (Y.Koo kick) (8-75, 2:30)	26	24

EAGLES INDIVIDUAL STATISTICS

RUSHING: L.Blount 16-136, W.Smallwood 10-34-1TD, C.Clement 10-30, C.Wentz 6-14

RECEIVING: Z.Ertz 5-81, W.Smallwood 4-45, N.Agholor 3-58, A.Jeffery 3-29-1TD, L.Blount 1-20, T.Smith 1-9

PASSING: C.Wentz 17-31-242-1TD-0

INTERCEPTIONS: None

SACKS: B.Allen 1.0, C.Long 1.0

FIELD GOALS: J.Elliott (45G, 40G, 53G, 47G)

CHARGERS INDIVIDUAL STATISTICS

RUSHING: A.Ekeler 1-35-1TD, M.Gordon 10-22, B.Oliver 2-1

RECEIVING: K.Allen 5-138, Ty.Williams 5-115-1TD, A.Gates 3-18, A.Ekeler 2-23, T.Benjamin 2-21, H.Henry 2-16-1TD, M.Gordon 1-7, D.Inman 1-7, B.Oliver 1-2 PASSING: P.Rivers 22-38-347-2TDs-0

INTERCEPTIONS: NONE

SACKS: D.Philon 1.0

FIELD GOALS: Y.Koo (28G)

PHILADELPHIA 34, ARIZONA 7

SUNDAY, OCTOBER 8, 2017 - LINCOLN FINANCIAL FIELD

POST-GAME NOTES

CARSON WENTZ'S CAREER DAY


- Carson Wentz threw for a career-high 4 TDs, including 3 in the first quarter (previous career high was 2). Wentz's 4 passing TDs were the most by an Eagle in a single game since Nick Foles on 11/3/13 at Oakland (7). Wentz (24 years, 282 days) became the youngest Eagle to throw 4+ TDs in a single game since Donovan McNabb (24 years, 15 days) on 12/10/00 at Cleveland (also 4). Wentz became the first Eagle to record 3 first-quarter passing TDs since at least 1991.
- On third down, Wentz went 11-of-12 (91.7%) for 225 yards (18.8 avg.), 3 TDs, 9 first downs and a 158.3 passer rating (all single-game bests by an NFL QB on third down in 2017). His third-down passing yards and yards per attempt were the most by an Eagle since at least 1991 and he recorded the most third-down completions and highest third-down completion percentage by an Eagle since Donovan McNabb on 10/1/00 vs. Atlanta (11-of-11, 100.0%) (min. 10 attempts). Additionally, Wentz recorded the most third-down passing TDs by an Eagle since McNabb on 11/27/08 vs. Arizona (also 3)

FIRST-QUARTER SCORING

 Philadelphia opened with 3 consecutive TD drives (all passing TDs) in the first 14:17 of the game, giving the Eagles an early 21-0 advantage. Philadelphia scored 21+ points in the first quarter for the sixth time since 1950, last doing so on 12/22/13 vs. Chicago (also 21).

MORE FROM THE GAME

- Nelson Agholor finished with a career-high 93 yards on 4 receptions (23.3 avg.), including a career-long 72-yard TD in the third quarter that gave the Eagles a 31-7 lead.
- Torrey Smith caught a season-high 70 yards on 3 catches (23.3 avg.), including a 59-yard TD that made it 21-0 in the first quarter. It was Smith's longest receiving TD since registering a 73-yard score on 10/8/15 vs. Baltimore with SF.



٦	TEAM STATISTICS					
	ARIZONA	PHILADELPHIA				
First Downs	16	19				
Net Yards Gained	307	419				
Rushes/Yards	14/31	33/122				
Net Yards Passing	276	297				
Att/Comp/INT	44/28/0	30/21/1				
Sacked/Yards Lost	2/15	1/7				
Punts/Average	7/49.6	3/43.0				
Fumbles/Lost	1/1	0/0				
Penalties/Yards	7/61	5/60				
Time of Possession	24:13	35:47				
3rd-Down Efficiency	4/14	9/14				
Turnover Ratio	Even	Even				

	SCORING RECAP					
Team	Qtr.	Time	Play Description (Extra Point) (Drive Info)	Cardinals	Eagles	
Eagles	1	8:19	T.Burton 15 yd. pass from C.Wentz (J.Elliott kick) (10-54, 5:26)	0	7	
Eagles	1	3:52	Z.Ertz 11 yd. pass from C.Wentz (J.Elliott kick) (3-15, 1:30)	0	14	
Eagles	1	0:43	T.Smith 59 yd. pass from C.Wentz (J.Elliott kick) (3-64, 1:33)	0	21	
Cardinals	2	11:42	J.Brown 13 yd. pass from C.Palmer (P.Dawson kick) (10-75, 4:01)	7	21	
Eagles	3	9:18	J.Elliott 36 yd. Field Goal (11-57, 5:42)	7	24	
Eagles	3	6:16	N.Agholor 72 yd. pass from C.Wentz (J.Elliott kick) (3-63, 1:01)	7	31	
Eagles	4	2:00	J.Elliott 28 yd. Field Goal (13-58, 9:14)	7	34	

EAGLES INDIVIDUAL STATISTICS

RUSHING: L.Blount 14-74, K.Barner 5-23, C.Clement 7-17, C.Wentz 6-11, T.Smith 1--3

RECEIVING: Z.Ertz 6-61-1TD, N.Agholor 4-93-1TD, T.Smith 3-70-1TD, A.Jeffery 3-31, T.Burton 2-16-1TD, C.Clement 1-22, M.Johnson 1-6, B.Celek 1-5

PASSING: C.Wentz 21-30-304-4TDs-1

INTERCEPTIONS: None

SACKS: V.Curry 1.0, B.Graham 1.0

FIELD GOALS: J.Elliott (36G, 28G)

CARDINALS INDIVIDUAL STATISTICS

RUSHING: C.Johnson 9-21, J.Nelson 1-14, K.Williams 3--2, A.Ellington 1--2

RECEIVING: A.Ellington 9-65, L.Fitzgerald 6-51, J.Nelson 4-80, Ja.Brown 3-39, J.Brown 2-26-1TD, J.Gresham 2-16, C.Johnson 1-8, E.Penny 1-6 PASSING: C.Palmer 28-44-291-1TD-0

PASSING: U.Palmer 28-44-291-11D-0

INTERCEPTIONS: A.Bethea 1-0

SACKS: C.Jones 1.0

FIELD GOALS: P.Dawson (51B)

PHILADELPHIA 28, CAROLINA 23

SUNDAY, OCTOBER 12, 2017 - BANK OF AMERICA STADIUM



WENTZ THROWS FOR 3TDs

- Carson Wentz became the first Eagle to throw 3+ TDs in back-to-back games (7 TDs in 2 games) since Nick Foles from 11/3/13-11/10/13 (10 TDs in 2 games).
- Wentz finished with 222 yards, on 16-of-30 passing, for 3 TDs and a 110.7 QB rating. It was his second consecutive game with a QB rating over 110 (128.3 vs. Arizona on 10/8/17).

MULTI-TOUCHDOWN GAME FOR ERTZ


 Zach Ertz caught a 1-yard TD in the second quarter to tie the game, 10-10, and a 17-yard TD in the third quarter to take the lead, 18-10. It was the 3rd multi-TD performance of Ertz's career and first since 1/1/17 vs. Dallas (also 2).

TAKEAWAYS

- Philadelphia scored 15 points off takeaways after its defense turned in its second game with multiple INTs this season (also 9/24/17 vs. NYG - 2).
- Rasul Douglas, Jalen Mills and Patrick Robinson each picked off Cam Newton to give Philadelphia its first 3-INT game since 12/22/16 vs. NYG (W, 24-19).
- Douglas became the 7th Eagle since 1970 to produce multiple INTs in their first 5 career games

MORE FROM THE GAME

- DE Derek Barnett and DT Justin Hamilton recorded the first sacks of their pro careers when they teamed up to bring down Newton in the fourth quarter
- Philadelphia's defense held Carolina's RB unit to 1 total rushing yard for the game



٦	TEAM STATISTICS					
	PHILADELPHIA	CAROLINA				
First Downs	15	23				
Net Yards Gained	310	305				
Rushes/Yards	27/101	25/80				
Net Yards Passing	209	225				
Att/Comp/INT	30/16/0	52/28/3				
Sacked/Yards Lost	3/13	2/14				
Punts/Average	6/50.8	3/45.3				
Fumbles/Lost	2/1	1/0				
Penalties/Yards	10/126	1/1				
Time of Possession	28:34	31:26				
3rd-Down Efficiency	5/14	4/16				
Turnover Ratio	+2	-2				

SCORING RECAP					
Team	Qtr.	Time	Play Description (Extra Point) (Drive Info)	Eagles	Panthers
Eagles	1	6:57	J.Elliott 50 yd. FG (11-53, 5:18)	3	0
Panthers	1	2:17	G.Gano 39 yd. FG (9-54, 4:40)	3	3
Panthers	2	10:34	C.Newton 16 yd. run (G.Gano kick) (4-43, 1:59)	3	10
Eagles	2	2:32	Z.Ertz 1 yd. pass from C.Wentz (J.Elliott kick) (7-12, 3:54)	10	10
Eagles	3	13:59	Z.Ertz 17 yd. pass from C.Wentz (L.Blount run) (2-17, 0:08)	18	10
Panthers	3	11:19	G.Gano 20 yd. FG (7-63, 2:40)	18	13
Eagles	3	8:02	J.Elliott 48 yd. FG (7-45, 3:17)	21	13
Panthers	3	3:23	G.Gano 46 yd. FG (7-37, 2:42)	21	16
Eagles	4	14:55	N.Agholor 24 yd. pass from C.Wentz (J.Elliott kick) (6-75, 3:28)	28	16
Panthers	4	8:04	C.McCaffrey 1 yd. pass from C.Newton (G.Gano kick) (13-75, 6:51)	28	23

EAGLES INDIVIDUAL STATISTICS

RUSHING: L.Blount 14-67, C.Wentz 6-25, K.Barner 5-7, C.Clement 2-2

RECEIVING: A.Jeffery 4-71, N.Agholor 4-55-1TD, M.Hollins 2-38, Z.Ertz 2-18-2TDs, M.Johnson 1-16, K.Barner 1-9, T.Burton 1-9, T.Smith 1-6

PASSING: C.Wentz 16-30-222-3TDs-0

INTERCEPTIONS: R.Douglas 1-7, J.Mills 1-1, P.Robinson 1-0

SACKS: D.Barnett 0.5, F.Cox 0.5, B.Graham 0.5, J.Hamilton 0.5

FIELD GOALS: J.Elliott (50G, 48G)

PANTHERS INDIVIDUAL STATISTICS

RUSHING: C.Newton 11-71-1TD, C.McCaffrey 4-8, C.Samuel 1-8, F.Whittaker 1--3, J.Stewart 8--4

RECEIVING: C.McCaffrey 10-56-1TD, K.Benjamin 9-99, E.Dickson 4-36, D.Funchess 3-36, R.Shepard 2-12

PASSING: C.Newton 28-52-239-1TD-3

INTERCEPTIONS: NONE

SACKS: J.Bradberry 1.0, T.Davis 1.0, J.Peppers 1.0

FIELD GOALS: G.Gano (39G, 20G, 46G)

PHILADELPHIA 34, WASHINGTON 24

MONDAY, OCTOBER 23, 2017 - LINCOLN FINANCIAL FIELD



WENTZ TIES CAREER HIGH IN PASSING TDs

Through Week 7, Carson Wentz now leads the NFL with a career-high 17 passing TDs. Wentz is the first Eagles QB to throw 3+ TDs in 3 consecutive games since Bobby Thomason from 11/1/53-11/15/53 (also 3 games). Wentz is the first Eagles QB since 1950 to throw 17+ TDs and no more than 4 INTs in the first 7 games of the season

ERTZ LEADS EAGLES RECEIVERS

 Ertz has caught a TD in 3 straight games, which is the longest streak by an Eagle since Jordan Matthews from 12/20/15-9/11/16 (4 games) and the longest by an Eagles TE since Brent Celek from 12/18/11-1/1/12 (3 games)

MULTIPLE EAGLES WITH 5+ RECEIVING TDs

 Nelson Agholor and Ertz are just the third pair of Eagles since 1950 to each record 5+ receiving TDs in the first 7 games of the season, joining Tommy McDonald (5) and Pete Retzlaff (5) in 1961 and Pete Pihos (7) and Bobby Walston (8) in 1954

KEY ROOKIE PERFORMANCES

- Mack Hollins and Corey Clement became the first pair of Eagles rookies to post receiving TDs in the same game since Jason Avant and Hank Baskett on 12/31/06 vs. Atlanta
- Hollins' 64-yard TD was the first score of Hollins' career and was the longest receiving TD by an Eagles rookie since Hank Baskett (89-yard TD) on 12/31/06 vs. Atlanta
- Clement, who caught a 9-yard TD, is the first Eagles rookie running back to catch a TD since Robert Drummond on 12/24/89 vs. Phoenix Cardinals
- Derek Barnett became the first Eagles rookie to register 2.0+ sacks in a single game since Trent Cole (also 2.0) on 11/20/05 at N.Y. Giants



TEAM STATISTICS						
	WASHINGTON	PHILADELPHIA				
First Downs	19	23				
Net Yards Gained	344	371				
Rushes/Yards	18/75	33/127				
Net Yards Passing	269	244				
Att/Comp/INT	40/30/1	25/17/1				
Sacked/Yards Lost	4/34	3/24				
Punts/Average	5/47.8	3/51.0				
Fumbles/Lost	1/0	2/0				
Penalties/Yards	5/55	9/55				
Time of Possession	30:15	29:45				
3rd-Down Efficiency	4/12	6/12				
Turnover Ratio	Even	Even				

	SCORING RECAP				
Team	Qtr.	Time	Play Description (Extra Point) (Drive Info)	Redskins	Eagles
Redskins	1	11:18	N.Rose 27 yd. Field Goal (8-66, 3:42)	3	0
Eagles	2	13:15	J.Elliott 50 yd. Field Goal (9-63, 4:04)	3	3
Redskins	2	9:14	C.Thompson 7 yd. pass from K.Cousins (N.Rose kick) (7-81, 4:01)	10	3
Eagles	2	3:19	M.Hollins 64 yd. pass from C.Wentz (J.Elliott kick) (7-80, 3:01)	10	10
Eagles	2	0:22	Z.Ertz 4 yd. pass from C.Wentz (J.Elliott kick) (6-80, 1:30)	10	17
Eagles	3	9:43	C.Clement 9 yd. pass from C.Wentz (J.Elliott kick) (10-81, 5:17)	10	24
Redskins	3	0:44	J.Reed 5 yd. pass from K.Cousins (N.Rose kick) (8-52, 4:04)	17	24
Eagles	4	11:10	N.Agholor 10 yd. pass from C.Wentz (J.Elliott kick) (9-75, 4:34)	17	31
Eagles	4	6:19	J.Elliott 42 yd. Field Goal (4-2, 2:20)	17	34
Redskins	4	3:17	J.Reed 12 yd. pass from K.Cousins (N.Rose kick) (9-75, 3:02)	24	34

EAGLES INDIVIDUAL STATISTICS

RUSHING: C.Wentz 8-63, L.Blount 14-29, W.Smallwood 8-25, C.Clement 1-6, K.Barner 2-4

RECEIVING: Z.Ertz 5-89-1TD, N.Agholor 4-45-1TD, A.Jeffery 2-37, W.Smallwood 2-14, M.Hollins 1-64-1TD, C.Clement 1-9-1TD, T.Burton 1-7, B.Celek 1-3

PASSING: C.Wentz 17-25-268-4TDs-1

INTERCEPTIONS: C.Graham 1-14

SACKS: D.Barnett 2.0, F.Cox 1.0, M.Jenkins 1.0

FIELD GOALS: J.Elliott (50G, 42G 45RU)

REDSKINS INDIVIDUAL STATISTICS

RUSHING: C.Thompson 7-38, K.Cousins 3-18, R.Kelley 7-16, J.Crowder 1-3

RECEIVING: J.Reed 8-64-2TDs, C.Thompson 5-26-1TD, V.Davis 4-67, J.Doctson 3-39, R.Grant 3-19, J.Crowder 2-28, T.Pryor 2-14, R.Kelley 2-14, N.Paul 1-32

PASSING: K.Cousins 30-40-303-3TDs-1

INTERCEPTIONS: Q.Dunbar 1-0

SACKS: Z.Brown 1.5, M.Foster 0.5, J.Galette 0.5, R.Kerrigan 0.5

FIELD GOALS: N.Rose (27G)

PHILADELPHIA 33, SAN FRANCISCO 10

SUNDAY, OCTOBER 29, 2017 - LINCOLN FINANCIAL FIELD

POST-GAME NOTES

WENTZ CONTINUES IMPRESSIVE SEASON

- Through Week 8, Carson Wentz leads the NFL with a career-high 19 passing TDs, which are the most by an Eagles QB through 8 games since 1950.
- Wentz joined Aaron Rodgers in 2015 (19-213), Steve Young in 1988 (21-227) and Fran Tarkenton in 1967 (19-214) as the only NFL QBs since 1950 with 19+ passing TDs and 200+ rushing yards through 8 games.

ERTZ EXTENDS TOUCHDOWN STREAK

 Zach Ertz has caught a TD pass in 4 consecutive games, becoming the first Eagles TE to accomplish that feat since Charle Young from 12/1/74-9/21/75 (also 4). Ertz became the only Eagles TE since 1970 to record 6+ receiving TDs through 8 games.

RUSHING OFFENSE

Philadelphia has now recorded 100+ rushing yards in 7 consecutive games for the first time since 12/30/12-10/13/13 (also 7).

ELLIOTT IN THE RECORD BOOKS

 Jake Elliott converted each of his FG attempts from 40 and 51 yards. Elliott now owns the franchise record for the most 50+ yard FGs (5) in a single season. Elliott is tied with Paul McFadden in 1984 for the 2nd-most 40+ yard FGs (13) in Eagles single-season history, trailing only David Akers in 2004 (17).

MORE FROM THE GAME

 Donnie Jones played in his 200th consecutive game, which is the 4th-longest active streak in the NFL, trailing only Shane Lechler (245), Jason Witten (226) and Eli Manning (206).



TEAM STATISTICS						
	SAN FRANCISCO	PHILADELPHIA				
First Downs	14	19				
Net Yards Gained	238	304				
Rushes/Yards	24/94	31/112				
Net Yards Passing	144	192				
Att/Comp/INT	36/17/2	32/18/1				
Sacked/Yards Lost	4/23	3/19				
Punts/Average	8/45.5	6/45.8				
Fumbles/Lost	0/0	0/0				
Penalties/Yards	6/69	4/35				
Time of Possession	27:03	32:57				
3rd-Down Efficiency	3/15	4/14				
Turnover Ratio	-1	+1				

	SCORING RECAP					
Team	Qtr.	Time	Play Description (Extra Point) (Drive Info)	49ers	Eagles	
Eagles	1	2:36	J.Elliott 40 yd. Field Goal (11-52, 5:50)	0	3	
Eagles	2	1:51	Z.Ertz 1 yd. pass from C.Wentz (kick failed, wl) (6-56, 2:51)	0	9	
Eagles	2	1:24	J.Mills 37 yd. interception return (C.Wentz-A.Jeffery pass)	0	17	
Eagles	3	8:01	J.Elliott 51 yd. Field Goal (6-19, 1:25)	0	20	
49ers	3	4:29	Breida 21 yd. pass from C.Beathard (R.Gould kick) (2-21, 0:14) 7		20	
Eagles	3	3:37	3:37 A.Jeffery 53 yd. pass from C.Wentz (J.Elliott kick) (3-75, 0:52) 7 27		27	
Eagles	4	10:22	L.Blount 12 yd. run (kick failed, wl) (8-62, 3:38)	7	33	
49ers	4	5:20	R.Gould 50 yd. Field Goal (11-43, 5:02)	10	33	

EAGLES INDIVIDUAL STATISTICS

RUSHING: C.Clement 10-54, L.Blount 16-48-1TD, C.Wentz 2-7, W.Smallwood 1-5, N.Foles 2--2

RECEIVING: Z.Ertz 4-34-1TD, N.Agholor 3-26, A.Jeffery 2-62-1TD, M.Hollins 2-30, T.Burton 2-21, K.Barner 2-11, B.Celek 1-14, W.Smallwood 1-9, L.Blount 1-4

PASSING: C.Wentz 18-32-211-2TDs-1

INTERCEPTIONS: J.Mills 1-37-1TD, R.McLeod 1-4

SACKS: F.Cox 1.0, V.Curry 1.0, B.Graham 1.0, M.Kendricks 1.0

FIELD GOALS: J.Elliott (40G, 51G)

49ERS INDIVIDUAL STATISTICS

RUSHING: C.Beathard 6-40, C.Hyde 12-25, M.Breida 5-17, K.Juszczyk 1-12

RECEIVING: M.Breida 4-39-1TD, C.Hyde 4-22, T.Taylor 3-33, G.Kittle 2-22, P.Garcon 2-17, G.Celek 1-24, C.Hikutini 1-10

PASSING: C.Beathard 17-36-167-1TD-2

INTERCEPTIONS: Witherspoon 1-19

SACKS: L.Douzable 2.0, E.Mitchell 1.0

FIELD GOALS: R.Gould (27B, 50G)

PHILADELPHIA 51, DENVER 23

SUNDAY, NOVEMBER 5, 2017 - LINCOLN FINANCIAL FIELD

POST-GAME NOTES

RECORDS AND STREAKS

- Philadelphia started 8-1 for just the fifth time in franchise history, having previously done so in 2004, 1980, 1960 and 1949.
- Philadelphia owns a 7+ game winning streak for the first time since 12/27/03-10/31/04 (8 games). The last time the Eagles won 7+ straight games in a single season was in 2004 (7 games, 9/12/04-10/31/04).

POINT PRODUCTION

Philadelphia scored 50+ points for just the ninth time in franchise history. The Eagles' 51 points were their most in a single game since 12/22/13 vs. Chicago (W, 54-11). Philadelphia has scored 30+ points in 3 consecutive games for the first time since 9/7/14-9/21/14 (also 3).

RUSHING OFFENSE

 Philadelphia rushed for 197 yards against a Denver defense that entered the game ranked 2nd in the NFL in rushing yards allowed per game (72.9 ypg through Week 8).

RUSHING DEFENSE

Philadelphia held Denver to just 35 rushing yards on 19 attempts (1.8 avg.). Philadelphia has held teams to just 598 rushing yards this season. The Eagles' 598 rushing yards allowed are their fewest allowed through 9 games since 1944 (518 yards).

CLEMENT COMBINES FOR 3 TDs

 Corey Clement became the first Eagle to record 2+ rushing TDs and 1+ receiving TD in the same game since Brian Westbrook on 11/27/08 vs. Ari. (2 rushing, 2 receiving). Clement is the first Eagles rookie to accomplish that feat since Don Johnson on 11/15/53 vs. Bal. (2 rushing, 1 receiving).



TEAM STATISTICS					
	DENVER	PHILADELPHIA			
First Downs	14	25			
Net Yards Gained	226	419			
Rushes/Yards	19/35	37/197			
Net Yards Passing	191	222			
Att/Comp/INT	38/19/2	28/16/0			
Sacked/Yards Lost	3/17	2/12			
Punts/Average	6/50.3	2/54.0			
Fumbles/Lost	1/0	1/1			
Penalties/Yards	14/105	5/35			
Time of Possession	30:06	29:54			
3rd-Down Efficiency	3/13	5/13			
Turnover Ratio	-1	+1			

SCORING RECAP

			SCURING RECAP		
Team	Qtr.	Time	Play Description (Extra Point) (Drive Info)	Broncos	Eagles
Broncos	1	10:35	B.McManus 52 yd. Field Goal (9-41, 4:25)	3	0
Eagles	1	6:34	A.Jeffery 32 yd. pass from C.Wentz (J.Elliott kick) (7-75, 4:01)	3	7
Eagles	1	1:53	J.Elliott 45 yd. Field Goal (6-29, 2:14)	3	10
Eagles	1	0:53	C.Clement 15 yd. pass from C.Wentz (J.Elliott kick) (3-15, 0:51)	3	17
Broncos	2	11:05	B.McManus 53 yd. Field Goal (4-8, 1:00)	6	17
Eagles	2	9:15	T.Burton 27 yd. pass from C.Wentz (J.Elliott kick) (6-75, 1:50)	6	24
Broncos	2	3:03	B.McManus 24 yd. Field Goal (12-69, 6:12)	9	24
Eagles	2	1:20	J.Ajayi 46 yd. run (J.Elliott kick) (4-75, 1:43)	9	31
Eagles	3	7:32	C.Clement 2 yd. run (J.Elliott kick) (13-77, 7:28)	9	38
Eagles	3	3:00	A.Jeffery 4 yd. pass from C.Wentz (kick failed, wr) (3-11, 1:25)	9	44
Broncos	4	9:45	D.Thomas 1 yd. pass from B.Osweiler (B.McManus kick) (13-75, 8:15)	16	44
Broncos	4	8:09	B.Marshall 19 yd. fumble return (B.McManus kick)	23	44
Eagles	4	4:44	C.Clement 4 yd. run (J.Elliott kick) (5-48, 3:25)	23	51

EAGLES INDIVIDUAL STATISTICS

RUSHING: J.Ajayi 8-77-1TD, C.Clement 12-51-2TDs, L.Blount 9-37, W.Smallwood 5-25, C.Wentz 2-8, N.Foles 1--1

RECEIVING: A.Jeffery 6-84-2TDs, B.Celek 3-39, T.Burton 2-41-1TD, N.Agholor 2-36, C.Clement 1-15-1TD, T.Smith 1-11, M.Hollins 1-8

PASSING: C.Wentz 15-27-199-4TDs-0, N.Foles 1-1-35-0TDs-0

INTERCEPTIONS: R.McLeod 1-50, P.Robinson 1-17

SACKS: N.Bradham 1.0, V.Curry 1.0, C.Long 1.0

FIELD GOALS: J.Elliott (45G)

BRONCOS INDIVIDUAL STATISTICS

RUSHING: D.Booker 6-21, C.Anderson 9-13, J.Charles 4-1

RECEIVING: D.Thomas 8-70-1TD, J.Charles 4-23, C.Latimer 2-51, D.Booker 2-9, E.Sanders 1-30, I.McKenzie 1-14, A.Derby 1-11

PASSING: B.Osweiler 19-38-208-1TD-2

INTERCEPTIONS: NONE

SACKS: B.Marshall 1.0, V.Miller 1.0

FIELD GOALS: B.McManus (52G, 53G, 24G)

PHILADELPHIA 37, DALLAS 9

SUNDAY, NOVEMBER 19, 2017 - AT&T STADIUM

POST-GAME NOTES

EAGLES RUSH FOR 215 YARDS & 2 TDs

- Philadelphia rushed for a season-high 215 yards, which are the club's most in a single game since rushing for 256 yards at Dallas on 11/27/14.
- Jay Ajayi led the Eagles with 91 yards on 7 carries (13.0 avg.), including a career-long 71-yard rush in the 3rd quarter.
- Corey Clement scored his 4th rushing TD of the season and is now tied for the 3rd-most rushing TDs by an Eagles rookie in franchise history, trailing only Don Johnson in 1953 (5) and Steve Van Buren in 1944 (5).

EAGLES SACK PRESCOTT 4 TIMES

- Philadelphia recorded 4.0 sacks vs. Dak Prescott and has now produced multiple sacks in 7 consecutive games, which is the club's longest streak since 12/20/15-10/9/16 (also 7). The last time the Eagles tallied multiple sacks in 7+ straight games in a single season was in 2012 (8 games, 10/28/12-12/13/12J.
- Derek Barnett led the Eagles with a career-high-tying 2.0 sacks, becoming the first Eagles rookie to have two multisack games since Trent Cole in 2005. Barnett now has 4.5 sacks (all of which have been recorded in the last 5 games), which are the most by an Eagles rookie since Fletcher Cox (5.5) in 2012.

MORE FROM THE GAME

Alshon Jeffery caught his 6th TD pass of the season and added a 2-point conversion in the 3rd quarter. Jeffery leads the NFL with three 2-point conversions this season. The last NFL player to record three 2-point conversions in a single season was Reggie Bush in 2007.



TEAM STATISTICS					
	PHILADELPHIA	DALLAS			
First Downs	17	14			
Net Yards Gained	383	225			
Rushes/Yards	33/215	27/112			
Net Yards Passing	168	113			
Att/Comp/INT	27/14/0	32/18/3			
Sacked/Yards Lost	0/0	4/32			
Punts/Average	6/45.8	5/46.8			
Fumbles/Lost	0/0	1/1			
Penalties/Yards	3/30	2/10			
Time of Possession	29:29	30:31			
3rd-Down Efficiency	5/14	3/14			
Turnover Ratio	+4	-4			

	SCORING RECAP				
Team	Qtr.	Time	Play Description (Extra Point) (Drive Info)	Eagles	Cowboys
Cowboys	1	13:22	M.Nugent 48 yd. FG (4-7, 1:38)	0	3
Eagles	1	9:03	K.Barner 4 yd. run (J.Elliott kick) (8-75, 4:19)	7	3
Cowboys	1	3:16	M.Nugent 27 yd. FG (11-65, 5:47)	7	6
Cowboys	2	0:55	M.Nugent 47 yd. FG (15-59, 7:19)	7	9
Eagles	3	10:56	Clement 11 yd. run (C.Clement run) (8-75, 4:04) 15		9
Eagles	3	5:40	T.Smith 11 yd. pass from C.Wentz (C.Wentz-A.Jeffery pass) (5-90, 2:28)	23	9
Eagles	4	12:02	A.Jeffery 17 yd. pass from C.Wentz (pass failed) (11-85, 5:48)	29	9
Eagles	4	10:43	N.Bradham 37 yd. fumble return (C.Wentz-T.Burton pass)	37	9

EAGLES INDIVIDUAL STATISTICS

RUSHING: J.Ajayi 7-91, L.Blount 13-57, C.Clement 6-50-1TD, C.Wentz 6-13, K.Barner 1-4-1TD

RECEIVING: A. Jeffery 4-67-1TD, T.Smith 3-28-1TD, Z.Ertz 2-8, B.Celek 1-28, K.Barner 1-22, J.Ajayi 1-10, M.Hollins 1-7, N.Agholor 1--2 PASSING: C.Wentz 14-27-168-2TDs-0

INTERCEPTIONS: R.McLeod 1-13, R.Darby 1-5, M.Jenkins 1-0

SACKS: D.Barnett 2.0, B.Graham 1.0, T.Jernigan 1.0

FIELD GOALS: J.Elliott (34WR))

COWBOYS INDIVIDUAL STATISTICS

RUSHING: A.Morris 17-91, R.Smith 8-11, D.Prescott 2-10

RECEIVING: D.Bryant 8-63, T.Williams 4-35, B.Butler 2-19, C.Beasley 2-7, N.Brown 1-14, J.Witten 1-7

PASSING: D.Prescott 18-31-145-0TDs-3, C.Rush 0-1-0-0TDs-0

INTERCEPTIONS: NONE

SACKS: NONE

FIELD GOALS: M.Nugent (48G, 27G, 47G)

PHILADELPHIA 31, CHICAGO 3

SUNDAY, NOVEMBER 26, 2017 - LINCOLN FINANCIAL FIELD

POST-GAME NOTES

RECORDS & STREAKS

- Philadelphia owns the best record (10-1) in the NFL this season. The Eagles have started 10-1 for just the fourth time in franchise history (tied for their best start all-time through 11 games), having previously done so in 2004, 1980 and 1949.
- Philadelphia has won a franchise-record-tying 9 consecutive games for just the third time in team history, having previously done so in 2003 (10/19/03-12/15/03) and 1960 (9/30/60-12/4/60).

POINT PRODUCTION

 Philadelphia leads the NFL with 351 points, which are the most through 11 games in franchise history.

EAGLES DEFENSE

- Philadelphia allowed only 140 total yards, which was their fewest allowed in a single game since 12/1/96 vs. N.Y. Giants (121 yards). The Eagles also held Chicago to just 6 rushing yards, which is their fewest rushing yards allowed in a single game since 1950.
- The Eagles have held opponents to 9-or-fewer points in back-to-back games for the first time in a single season since 11/21/04-11/28/04 (also 2 games).

RUSHING OFFENSE

Philadelphia finished the game with 176 rushing yards, including a game-high 97 yards on 15 carries by LeGarrette Blount. The Eagles have rushed for 175+ yards in 3 consecutive games for the first time since 11/25/90-12/9/90 (also 3 games).

TOUCHDOWN TRIO

- Zach Ertz led Philadelphia with season highs in receptions (10) and receiving yards (103) and became the Eagles' first 100+ yard receiver this season.
- Philadelphia has three different players with 6+ receiving TDs (Ertz – 7, Agholor – 6, Jeffery – 6) through 11 games for the first time in franchise history.



TEAM STATISTICS						
	CHICAGO	PHILADELPHIA				
First Downs	8	24				
Net Yards Gained	140	420				
Rushes/Yards	14/6	33/176				
Net Yards Passing	134	244				
Att/Comp/INT	33/17/2	39/26/0				
Sacked/Yards Lost	2/13	1/4				
Punts/Average	6/41.8	2/43.5				
Fumbles/Lost	2/0	4/3				
Penalties/Yards	9/56	11/70				
Time of Possession	22:52	37:08				
3rd-Down Efficiency	3/13	7/16				
Turnover Ratio	+1	-1				

SCORING RECAP					
Team	Qtr.	Time	Play Description (Extra Point) (Drive Info)	Bears	Eagles
Eagles	1	6:04	Z.Ertz 17 yd. pass from C.Wentz (J.Elliott kick) (8-44, 3:36)	0	7
Eagles	2	10:52	N.Agholor 15 yd. pass from C.Wentz (J.Elliott kick) (9-56, 5:27)	0	14
Eagles	2	6:52	J.Elliott 45 yd. Field Goal (5-18, 2:29)	0	17
Eagles	2	0:05	A.Jeffery 8 yd. pass from C.Wentz (J.Elliott kick) (13-69, 4:33) 0 24		24
Bears	3	8:40	C.Santos 39 yd. Field Goal (10-36, 6:20)	3	24
Eagles	4	13:37	N.Agholor fumble recovery in end zone (J.Elliott kick) (6-73, 2:25)	3	31

EAGLES INDIVIDUAL STATISTICS

RUSHING: L.Blount 15-97, C.Wentz 5-29, C.Clement 4-27, J.Ajayi 5-26, N.Foles 4--3

RECEIVING: Z.Ertz 10-103-1TD, A.Jeffery 5-52-1TD, T.Smith 4-30, N.Agholor 3-32-1TD, M.Hollins 2-12, C.Clement 1-12, J.Ajayi 1-7

PASSING: C.Wentz 23-36-227-3TDs-0, N.Foles 3-3-21-0TDs-0

INTERCEPTIONS: C.Graham 1-59, M.Jenkins 1-0

SACKS: F.Cox 1.0, B.Graham 1.0

FIELD GOALS: J.Elliott (45G)

BEARS INDIVIDUAL STATISTICS

RUSHING: M.Trubisky 4-12, Jo.Howard 7-6, B.Cunningham 1--1, T.Cohen 2--11

RECEIVING: D.Inman 4-64, T.McBride 2-20, D.Brown 2-20, K.Wright 2-15, Jo.Howard 2-13, T.Cohen 2-8, B.Cunningham 1-9, A.Shaheen 1-1, D.Sims 1--3

PASSING: M.Trubisky 17-33-147-0TDs-2

INTERCEPTIONS: NONE

SACKS: J.Bullard 1.0

FIELD GOALS: C.Santos (54SH, 38G)

PHILADELPHIA 10, SEATTLE 24

SUNDAY, DECEMBER 3, 2017 - CENTURYLINK FIELD

POST-GAME NOTES

AGHOLOR'S CAREER GAME

- Nelson Agholor led the Eagles with career highs in receptions (7) and receiving yards (141) while also adding a 27-yard TD in the fourth quarter. Agholor's 141 receiving yards are the most by an Eagle in a single game since Zach Ertz on 1/3/16 at N.Y. Giants (152 yards).
- Agholor is tied with Zach Ertz and Alshon Jeffery for the team lead with a career-high 7 receiving TDs (tied for 5th-most in the NFL). This is the first time in franchise history that the Eagles have had three different receivers with 7+ receiving TDs each through 12 games. The last NFL team to accomplish that feat was the 2014 Broncos (Julius Thomas – 12, Demaryius Thomas – 10, Emmanuel Sanders – 7).

WENTZ MOVES UP IN EAGLES RECORD BOOK

- Carson Wentz leads the NFL with a career-high 29 passing TDs, which are now tied with Norm Snead in 1967 for the 4th-most in Eagles single-season history, trailing only Sonny Jurgensen in 1961 (32), Donovan McNabb in 2004 (31) and Randall Cunningham in 1990 (30).
- Wentz's 348 passing yards were the 2nd-highest single-game total of his career (364 yards on 11/6/16 at N.Y. Giants).

GRAHAM & BARNETT REGISTER SACKS

- Brandon Graham finished the game with 1.5 sacks to bring his season total to a career-high 8.5 sacks, which are the most by an Eagle since Fletcher Cox in 2015 (9.5) and the most by an Eagle through 12 games since Connor Barwin in 2014 (12.5). Graham now has 37.5 career sacks, which are the 7th-most in Eagles all-time history.
- Derek Barnett registered a half-sack to bring his season total to 5.0 sacks, which are the most by an Eagles rookie since Fletcher Cox in 2012 (5.5) and the most by an Eagles rookie through 12 games since Trent Cole in 2005 (5.0).



TEAM STATISTICS					
	PHILADELPHIA	SEATTLE			
First Downs	25	20			
Net Yards Gained	425	310			
Rushes/Yards	26/98	25/101			
Net Yards Passing	327	209			
Att/Comp/INT	45/29/1	31/20/0			
Sacked/Yards Lost	3/21	2/18			
Punts/Average	3/41.0	5/39.8			
Fumbles/Lost	2/1	0/0			
Penalties/Yards	7/64	5/46			
Time of Possession	31:54	28:06			
3rd-Down Efficiency	8/16	6/12			
Turnover Ratio	-2	+2			

SCORING RECAP					
Team	Qtr.	Time	Play Description (Extra Point) (Drive Info)	Eagles	Seahawks
Seahawks	1	9:47	B.Walsh 46 yd. Field Goal (12-53, 5:13)	0	3
Seahawks	1	0:10	J.Graham 11 yd. pass from R.Wilson (B.Walsh kick) (5-85, 2:48)	0	10
Eagles	2	7:51	J.Elliott 26 yd. Field Goal (16-75, 7:19)	3	10
Seahawks	3	5:42	T.Lockett 1 yd. pass from R.Wilson (B.Walsh kick) (11-80, 3:57)	3	17
Eagles	4	12:08	N.Agholor 27 yd. pass from C.Wentz (J.Elliott kick) (7-81, 3:48)	10	17
Seahawks	4	7:29	J.McKissic 15 yd. pass from R.Wilson (B.Walsh kick) (10-73, 4:39)	10	24

EAGLES INDIVIDUAL STATISTICS

RUSHING: J.Ajayi 9-36, C.Wentz 6-30, L.Blount 8-26, C.Clement 3-7

RECEIVING: N.Agholor 7-141-1TD, T.Smith 5-29, A.Jeffery 4-61, T.Burton 4-42, C.Clement 3-30, J.Ajayi 3-11, Z.Ertz 2-24, M.Hollins 1-10 PASSING: C.Wentz 29-45-348-1TD-1

INTERCEPTIONS: NONE

INTERCEPTIONS: NONE

SACKS: B.Graham 1.5, D.Barnett 0.5

FIELD GOALS: J.Elliott (26G)

SEAHAWKS INDIVIDUAL STATISTICS

RUSHING: M.Davis 16-64, R.Wilson 6-31, T.Rawls 1-4, E.Lacy 1-3, J.McKissic 1--1

RECEIVING: D.Baldwin 5-84, M.Davis 4-37, N.Vannett 3-40, J.Graham 3-26-1TD, T.Lockett 2-17-1TD, P.Richardson 2-8, J.McKissic 1-15-1TD

PASSING: R.Wilson 20-31-227-3TDs-0

INTERCEPTIONS: B.Maxwell 1-0

SACKS: F.Clark 2.0, J.Coleman 1.0

FIELD GOALS: B.Walsh (46G)

PHILADELPHIA 43, L.A. RAMS 35

SUNDAY, DECEMBER 10, 2017 - LOS ANGELES MEMORIAL COLISEUM

POST-GAME NOTES

NFC EAST CHAMPIONS

Philadelphia has clinched its 10th NFC East title and 25th all-time postseason appearance. The last time the Eagles clinched the division crown in Week 14 or earlier was in 2004 [clinched in Week 12].

WENTZ SETS NEW EAGLES RECORD

- Carson Wentz established a new single-season franchise record with a career-high 33 passing TDs, breaking the previous mark of 32 set by Sonny Jurgensen in 1961.
- Wentz's 33 passing TDs are tied with Daunte Culpepper in 2000 (33) for the 4th-most ever by an NFL QB in his first or second year, behind Dan Marino in 1984 (48), Kurt Warner in 1999 (41) and Blake Bortles in 2015 (35).

FOLES LEADS COMEBACK

Nick Foles relieved an injured Wentz and engineered his 7th career game-winning drive and 6th career fourth-quarter comeback. Foles finished the game 6-of-10 for 42 yards.

TOUCHDOWNS BY TIGHT ENDS

- Despite missing Zach Ertz, tight ends accounted for 3 of Philadelphia's 4 receiving TDs. Each of those 3 TDs came during the first half when the Eagles scored 21 unanswered points on 3 consecutive scoring drives.
- Trey Burton, who now has a career-high 4 receiving TDs this season, caught TDs of 20 and 11 yards to record his first career multi-TD game. Burton became the first undrafted Eagle with 2+ receiving TDs in a single game since Greg Lewis on 11/25/07 at New England (2 TDs).

MORE FROM THE GAME

Brandon Graham sealed the victory with a 16-yard fumble recovery TD, which was the first score of his NFL career.



TEAM STATISTICS					
	PHILADELPHIA	L.A. RAMS			
First Downs	29	17			
Net Yards Gained	455	307			
Rushes/Yards	32/139	17/109			
Net Yards Passing	316	198			
Att/Comp/INT	51/29/1	26/16/0			
Sacked/Yards Lost	2/17	2/1			
Punts/Average	4/35.5	5/56.4			
Fumbles/Lost	1/0	2/2			
Penalties/Yards	10/67	7/102			
Time of Possession	39:12	20:48			
3rd-Down Efficiency	8/20	2/7			
Turnover Ratio	+1	-1			

	SCORING RECAP				
Team	Qtr.	Time	Play Description (Extra Point) (Drive Info)	Eagles	Rams
Rams	1	13:00	T.Gurley 2 yd. run (G.Zuerlein kick) (3-37, 0:56)	0	7
Eagles	1	8:44	B.Celek 5 yd. pass from C.Wentz (J.Elliott kick) (8-75, 4:16)	7	7
Eagles	1	2:54	T.Burton 20 yd. pass from C.Wentz (J.Elliott kick) (7-88, 3:43)	14	7
Eagles	2	11:10	T.Burton 11 yd. pass from C.Wentz (J.Elliott kick) (11-80, 4:32)	21	7
Rams	2	9:24	C.Kupp 6 yd. pass from J.Goff (G.Zuerlein kick) (6-75, 1:46)	21	14
Eagles	2	0:09	J.Elliott 22 yd. Field Goal (10-80, 1:40)	24	14
Rams	3	11:41	S.Watkins 1 yd. pass from J.Goff (G.Zuerlein kick) (6-71, 3:19)	24	21
Rams	3	10:07	B.Countess 16 yd. return of blocked punt (G.Zuerlein kick)	24	28
Eagles	3	2:20	A.Jeffery 2 yd. pass from C.Wentz (J.Elliott kick) (15-75, 7:47)	31	28
Rams	4	13:58	T.Gurley 1 yd. run (G.Zuerlein kick) (7-75, 3:22)	31	35
Eagles	4	9:54	J.Elliott 41 yd. Field Goal (10-52, 4:04)	34	35
Eagles	4	3:45	J.Elliott 33 yd. Field Goal (7-10, 4:28)	37	35
Eagles	4	0:00	B.Graham 16 yd. fumble return (run failed)	43	35

EAGLES INDIVIDUAL STATISTICS

RUSHING: J.Ajayi 15-78, C.Clement 6-24, C.Wentz 3-16, L.Blount 7-12, N.Foles 1-9 RECEIVING: N.Agholor 8-64, T.Smith 6-100, T.Burton 5-71-2TDs, A.Jeffery 5-52-1TD, L.Blount 2-11, C.Clement 1-28, B.Celek 1-5-1TD, J.Ajayi 1-2 PASSING: C.Wentz 23-41-291-4TDs-1, N.Foles 6-10-42-0-0 **INTERCEPTIONS: NONE** SACKS: C.Long 1.0, P.Robinson 1.0 FIELD GOALS: J.Elliott (22G, 41G, 33G)

RAMS INDIVIDUAL STATISTICS

RUSHING: T.Gurley 13-96-2TDs, T.Austin 1-6, M.Brown 1-5, J.Goff 2-2 RECEIVING: C.Kupp 5-118-1TD, T.Gurley 3-39, S.Watkins 3-21-1TD, J.Reynolds 2-17, G.Everett 1-6, M.Thomas 1-6, P.Cooper 1-9, T.Austin 0--9 PASSING: J.Goff 16-26-199-2TDs-0 INTERCEPTIONS: K.Webster 1-0 SACKS: M.Brockers 1.0, R.Quinn 1.0 FIELD GOALS: NONE

PHILADELPHIA 34, N.Y. GIANTS 29

SUNDAY, DECEMBER 17, 2017 - METLIFE STADIUM



POST-GAME NOTES

RECORDS & STREAKS

 The Eagles have started 12-2 or better for just the second time in franchise history, having previously done so in 2004. The team's win over the Giants secured the Eagles a firstround bye in the playoffs for the first time since 2004

NICK FOLES' FIRST START

 In his first start of the season, Nick Foles recorded his second career game with 4+ passing TDs

OFFENSIVE NOTES

- Alshon Jeffery hauled in his 9th TD of the season (7th in the last 7 games) in the 1st quarter to give the Eagles a 7-6 lead. His 9 receiving TDs are the most by an Eagles since Jeremy Maclin recorded 10 in 2014
- Zach Ertz caught his 8th TD of the season, marking a new single-season career high. Ertz's 8 receiving TDs are tied with Brent Celek in 2009 for the most receiving TDs by an Eagles TE since the 1970 NFL merger
- A 3rd quarter TD catch by Nelson Agholor brought his season total to 8. Jeffery (9), Ertz (8) and Agholor (8) are the first trio in Eagles history to each record 8+ receiving TDs in the same season

SPECIAL TEAMS NOTES

- The Eagles tallied a total of three blocks on special teams Sunday, becoming the first team to block a PAT, FG and a punt in the same game since the Buffalo Bills accomplished the feat against the New England Patriots on 11/24/91 (two blocked FGs, PAT and punt)
- Malcolm Jenkins blocked the second FG of his career and Derek Barnett, who blocked a FG earlier in the season vs. SF, recorded his second career blocked kick when he deflected New York's first extra point attempt of the game. Special teams standout Kamu Grugier-Hill registered his first career blocked punt in the 2nd quarter



1	TEAM STATISTICS					
	PHILADELPHIA	N.Y. GIANTS				
First Downs	22	27				
Net Yards Gained	341	504				
Rushes/Yards	27/108	23/75				
Net Yards Passing	233	429				
Att/Comp/INT	38/24/0	57/37/1				
Sacked/Yards Lost	1/4	1/5				
Punts/Average	4/46.8	3/24.7				
Fumbles/Lost	1/0	0/0				
Penalties/Yards	7/44	5/67				
Time of Possession	30:53	29:07				
3rd-Down Efficiency	6/13	10/18				
Turnover Ratio	+1	-1				

SCORING RECAP								
Team	Qtr.	Time	Play Description (Extra Point) (Drive Info)	Eagles	Giants			
Giants	1	9:04	0.Darkwa 1 yd. run (kick blocked) (13-75, 5:56)	0	6			
Eagles	1	5:28	A.Jeffery 3 yd. pass from N.Foles (J.Elliott kick) (7-75, 3:36)	7	6			
Giants	1	1:26	T.King 13 yd. pass from E.Manning (A.Rosas kick) (10-75, 4:02)	7	13			
Giants	2	13:44	S.Shepard 67 yd. pass from E.Manning (A.Rosas kick) (3-80, 1:03)	7	20			
Eagles	2	4:49	Z.Ertz 10 yd. pass from N.Foles (J.Elliott kick) (5-20, 1:24)	14	20			
Eagles	2	2:20	T.Burton 13 yd. pass from N.Foles (J.Elliott kick) (3-18, 0:56)	21	20			
Giants	2	0:27	A.Rosas 28 yd. Field Goal (11-65, 1:53)	21	23			
Eagles	3	9:18	J.Elliott 28 yd. Field Goal (11-64, 5:42)	24	23			
Eagles	3	5:47	N.Agholor 10 yd. pass from N.Foles (J.Elliott kick) (5-59, 2:51)	31	23			
Giants	3	1:57	T.King 57 yd. pass from E.Manning (pass failed) (8-80, 3:50)	31	29			
Eagles	4	3:56	J.Elliott 20 yd. Field Goal (14-60, 7:30)	34	29			

EAGLES INDIVIDUAL STATISTICS

RUSHING: J.Ajayi 12-49, L.Blount 7-21, K.Barner 2-21, C.Clement 4-17, N.Foles 2-0

RECEIVING: N.Agholor 7-59-1TD, Z.Ertz 6-56-1TD, A.Jeffery 4-49-1TD, J.Ajayi 2-40, T.Smith 2-17, T.Burton 2-15-1TD, C.Clement 1-1 PASSING: N.Foles 24-38-237-4TDs-0

INTERCEPTIONS: R.Darby 1-37

SACKS: B.Graham 1.0

FIELD GOALS: J.Elliott (28G, 20G)

GIANTS INDIVIDUAL STATISTICS

RUSHING: W.Gallman 8-39, S.Vereen 5-15, E.Engram 1-14, O.Darkwa 9-7-1TD RECEIVING: S.Shepard 11-139-1TD, E.Engram 8-87, W.Gallman 6-40, S.Vereen 5-15, R.Lewis 4-74, T.King 2-70-2TDs, O.Darkwa 1-9 PASSING: E.Manning 37-57-434-3TDs-1 INTERCEPTIONS: NONE SACKS: O.Vernon 1.0 FIELD GOALS: A.Rosas (286, 48B)

PHILADELPHIA 19, OAKLAND 10

MONDAY, DECEMBER 25, 2017 - LINCOLN FINANCIAL FIELD

POST-GAME NOTES

SINGLE-SEASON WINS AND POINTS


- With one game remaining in the regular season, Philadelphia has tied the most wins in franchise history with 13 (2004).
- The Eagles are 7-0 at home for the first time since 2004.
- Philadelphia has scored 457 points this season (30.5 points per game), which ranks 2nd all-time in single-season franchise history, trailing only 2014 (474 points). Heading into the final week of the regular season, the Eagles are 18 points shy of setting a new club record.

TAKEAWAYS

- The Eagles finished the game with a season-high 5 takeaways (3 FRs, 2 INTs) marking the first time that the team has recorded at least 5 takeaways in a game since 11/10/14 vs. Carolina (also 5).
- Derek Barnett sealed Philadelphia's win with a 23-yard fumble recovery TD as time expired to give the game its final score, 19-10. Barnett is the first Eagles rookie to produce a fumble recovery TD since Brian Rolle on 11/7/11 vs. Chicago.
- Barnett's fumble receovery TD marked the Eagles' 5th of the season, which is the most the team has ever recorded in a single season.

MORE FROM THE GAME

- Jake Elliott connected on a 48-yard FG to give the Eagles a 13-10 lead with 22 seconds remaining in the fourth quarter. It was his third game-winning FG of the season (also Week 3 vs. N.Y. Giants and Week 14 at L.A. Rams). Elliott is now tied with David Akers in 2004 for the most 40+ yard FGs (17) in single-season franchise history.
- Zach Ertz now has 800 receiving yards this season and is the first Eagles TE to record 800+ receiving yards in three consecutive seasons since Pete Retzlaff from 1963-65.
- Chris Long recorded his 5th sack of the season when he strip-sacked Derek Carr on third-and-8 in the 4th quarter. Four of his five sacks have been strip-sacks.



TEAM STATISTICS							
	OAKLAND	PHILADELPHIA					
First Downs	13	12					
Net Yards Gained	274	216					
Rushes/Yards	33/137	21/78					
Net Yards Passing	137	138					
Att/Comp/INT	29/15/2	38/19/1					
Sacked/Yards Lost	1/3	2/25					
Punts/Average	5/41.4	8/41.8					
Fumbles/Lost	4/3	3/1					
Penalties/Yards	7/50	8/60					
Time of Possession	34:21	25:39					
3rd-Down Efficiency	3/13	1/14					
Turnover Ratio	-3	+3					

	SCORING RECAP								
Team	Qtr.	Raiders	Eagles						
Eagles	1	2:51	J.Ajayi 17 yd. pass from N.Foles (J.Elliott kick) (11-58, 6:16)	0	7				
Raiders	2	12:36	A.Cooper 63 yd. pass from D.Carr (G.Tavecchio kick) (3-74, 1:24)	7	7				
Raiders	3	10:50	G.Tavecchio 25 yd. Field Goal (8-69, 4:10)	7					
Eagles	3	2:13	J.Elliott 35 yd. Field Goal (5-13, 1:33)	10	10				
Eagles	4	0:22	J.Elliott 48 yd. Field Goal (6-21, 0:32)	10	13				
Eagles	4	0:00	D.Barnett 23 yd. fumble return (run failed)	10	19				

EAGLES INDIVIDUAL STATISTICS

```
RUSHING: J.Ajayi 14-52, C.Clement 2-14, L.Blount 5-12
```

RECEIVING: Z.Ertz 9-81, N.Agholor 4-35, J.Ajayi 2-21-1TD, B.Celek 1-12, C.Clement 1-6, T.Smith 1-5, L.Blount 1-3

PASSING: N.Foles 19-38-163-1TD-1

INTERCEPTIONS: P.Robinson 1-19, R.Darby 1-0

SACKS: C.Long 1.0

FIELD GOALS: J.Elliott (33WR, 35G, 48G)

RAIDERS INDIVIDUAL STATISTICS

RUSHING: M.Lynch 25-95, J.Richard 4-42, D.Carr 3-3, D.Washington 1--3

RECEIVING: A.Cooper 3-66-1TD, S.Roberts 3-23, L.Smith 2-16, J.Richard 2-14, M.Lynch 2--3, J.Cook 1-15, C.Patterson 1-7, D.Washington 1-2

PASSING: D.Carr 15-29-140-1TD-2

INTERCEPTIONS: R.Nelson 1-3

SACKS: D.Autry 1.0, J.Ward 1.0

FIELD GOALS: G.Tavecchio (25G, 48WR)

PHILADELPHIA 0, DALLAS 6

SUNDAY, DECEMBER 31, 2017 - LINCOLN FINANCIAL FIELD

POST-GAME NOTES

EAGLES RECORD BOOKS

- Philadelphia finished the regular season with a franchise-record-tying 13 wins (also 2004). The Eagles tied with Minnesota, New England and Pittsburgh for the best record in the NFL this season. This is the fifth time in team history that Philadelphia has at least tied for the best record in the NFL, previously doing so in 2002 (12-4, tied for best record in NFL), 1980 (12-4, tied for best record in NFL), 1960 (10-2, best record in NFL, tied for most wins) and 1949 (best record in NFL, most wins).
- Philadelphia finished with the 2nd-most points in team history (463, 28.9 points per game), trailing only their 2014 production (474, 29.6 points per game).
- Philadelphia finished with 338 total first downs this season, which are the 5th-highest total in single-season franchise history.

MORE FROM THE GAME

- Over the last two games of the regular season, Philadelphia held opponents to just 8.0 points per game and allowed only 8 conversions on 28 third-down attempts (28.6%).
- Eleven different receivers caught passes for the Eagles, including seven different players with multiple receptions.
- Zach Ertz now has 3,664 career receiving yards, moving past Jason Avant (3,646, 2006-13) and into 14th place on the Eagles all-time list.
- Steven Means sacked Dak Prescott for a 7-yard loss in the second quarter. The takedown was Means' first sack (2nd of his career) since bringing down Sam Bradford on a sack-fumble on 10/23/16 vs. Minnesota. Means was also credited with 3 solo tackles, 2 TFL and 2 QB hits.



TEAM STATISTICS							
	DALLAS	PHILADELPHIA					
First Downs	16	12					
Net Yards Gained	301	219					
Rushes/Yards	32/129	18/70					
Net Yards Passing	172	149					
Att/Comp/INT	30/17/0	34/23/1					
Sacked/Yards Lost	1/7	3/24					
Punts/Average	8/44.5	7/42.7					
Fumbles/Lost	1/1	3/1					
Penalties/Yards	7/64	7/49					
Time of Possession	30:05	29:55					
3rd-Down Efficiency	5/15	2/11					
Turnover Ratio	+1	-1					

				_
SC0	ых	C D		•
560			- 7-	16

Team	Team Qtr. Time Play Description (Extra Point) (Drive Info)				Eagles			
Cowboys	4	12:19	B.Butler 20 yd. pass from D.Prescott (kick failed, wl) (12-99, 5:48)	6	0			

EAGLES INDIVIDUAL STATISTICS

RUSHING: L.Blount 9-37, N.Sudfeld 1-22, N.Agholor 1-7, W.Smallwood 4-6, N.Foles 1-0, C.Clement 1-0, K.Barner 1--2

RECEIVING: M.Hollins 3-25, W.Smallwood 3-24, M.Johnson 3-23, B.Celek 3-13, N.Agholor 3-11, Z.Ertz 2-24, S.Gibson 2-11, K.Barner 1-14, L.Blount 1-11, T.Burton 1-9, A.Jeffery 1-8

PASSING: N.Sudfeld 19-23-134-0TDs-0, N.Foles 4-11-39-0TDs-1

INTERCEPTIONS: NONE

SACKS: S.Means 1.0

FIELD GOALS: NONE

COWBOYS INDIVIDUAL STATISTICS

RUSHING: E.Elliott 27-103, D.Prescott 2-16, T.Williams 1-9, A.Morris 2-1

RECEIVING: R.Switzer 4-32, E.Elliott 3-38, D.Bryant 3-24, B.Butler 2-50-1TD, J.Witten 2-17, T.Williams 2-5, J.Hanna 1-13

PASSING: D.Prescott 17-30-179-1TD-0

INTERCEPTIONS: C.Awuzie 1-0

SACKS: A.Brown 1.0, D.Jones 1.0, D.Ross 1.0

FIELD GOALS: D.Bailey (23WL)

PHILADELPHIA 15, ATLANTA 10

SATURDAY, JANUARY 13, 2018 - LINCOLN FINANCIAL FIELD

POST-GAME NOTES

EAGLES ADVANCE TO NFC CHAMPIONSHIP

 With a 15-10 victory over Atlanta, Philadelphia is set to play in the NFC Championship for the first time since the 2008 season (1/18/09 at Arizona – L, 25-32). The Eagles will host the conference title game for the first time since the 2004 season (1/23/05 vs. Atlanta – W, 27-10).

HOME SWEET HOME

- Philadelphia has produced a 14-3 (.824) record at home under head coach Doug Pederson, which is the best home record in the NFL over the last two seasons (including playoffs). The Eagles also own the best home record in the NFL this season at 8-1 (.889).
- The Eagles are 14-7 (.667) all-time at home in the playoffs, including a 5-3 (.625) mark at Lincoln Financial Field. The Eagles also improved to 5-0 all-time at home in the Divisional Round.
- Philadelphia has outscored opponents 244-117 (+127) at home this season, allowing just 13.0 points per game, as well as only 7.3 points per game in the last four contests. The Falcons' 10 points were the fewest points allowed by the Eagles in the playoffs since the 2004 NFC Championship vs. Atlanta (W, 27-10).

ELLIOTT SETS EAGLES POSTSEASON RECORD

 Jake Elliott connected on a 53-yard FG at the end of the second quarter to cut the deficit, 10-9. The 53-yarder is the longest FG in Eagles postseason history (previously 51 yards by David Akers on 1/4/09 at Minnesota).

FOLES GETS FIRST CAREER PLAYOFF WIN

- Nick Foles completed 23-of-30 (76.7%) attempts for 246 yards and a 100.1 passer rating. Foles' 76.7% completion percentage is the highest single-game figure in Eagles playoff history.
- In two career postseason contests, Foles has combined to complete 46-of-63 (73.0%) attempts for 441 yards, 2 TDs, 0 INTs and a 102.7 passer rating.



TEAM STATISTICS							
	ATLANTA	PHILADELPHIA					
First Downs	19	22					
Net Yards Gained	281	334					
Rushes/Yards	20/86	32/96					
Net Yards Passing	195	238					
Att/Comp/INT	36/22/0	30/23/0					
Sacked/Yards Lost	3/15	1/8					
Punts/Average	6/33.8	3/41.0					
Fumbles/Lost	0/0	4/2					
Penalties/Yards	4/73	4/24					
Time of Possession	27:54	32:06					
3rd-Down Efficiency	4/13	6/13					
Turnover Ratio	+2	-2					

SCORING RECAP								
Team	Qtr.	Time	Play Description (Extra Point) (Drive Info)	Falcons	Eagles			
Falcons	1	9:04	M.Bryant 33 yd. Field Goal (11-59, 5:32)	3	0			
Eagles	2	10:28	L.Blound 1 yd. run (kick failed, hlu) (14-86, 6:44)	3	6			
Falcons	2	5:41	D.Freeman 6 yd. pass from M.Ryan (M.Bryant kick) (4-18, 1:50)	10	6			
Eagles	2	0:00	J.Elliott 53 yd. Field Goal (5-37, 0:46)	10	9			
Eagles	3	0:11	J.Elliott 37 yd. Field Goal (12-74, 5:42)	10	12			
Eagles	4	6:02	J.Elliott 21 yd. Field Goal (14-80, 7:57)	10	15			

EAGLES INDIVIDUAL STATISTICS

RUSHING: J.Ajayi 15-54, N.Agholor 2-20, L.Blount 9-19-1TD, C.Clement 1-5, N.Foles 5--2

RECEIVING: C.Clement 5-31, A.Jeffery 4-61, J.Ajayi 3-44, T.Smith 3-39, Z.Ertz 3-32, N.Agholor 3-24, M.Hollins 1-9, B.Celek 1-6

PASSING: N.Foles 23-30-246-0TDs-0

INTERCEPTIONS: NONE

SACKS: N.Bradham 1.0, F.Cox 1.0, R.McLeod 1.0

FIELD GOALS: J.Elliott (53G, 37G, 21G)

FALCONS INDIVIDUAL STATISTICS

RUSHING: T.Coleman 10-79, D.Freeman 10-7

RECEIVING: J.Jones 9-101, D.Freeman 5-26-1TD, M.Sanu 3-50, T.Gabriel 2-4, T.Coleman 1-14, L.Toilolo 1-12, A.Hooper 1-3

PASSING: M.Ryan 22-36-210-1TD-0

INTERCEPTIONS: NONE

SACKS: T.McKinley 1.0

FIELD GOALS: M.Bryant (33G)

PHILADELPHIA 38, VIKINGS 7

SUNDAY, JANUARY 21, 2018 - LINCOLN FINANCIAL FIELD

POST-GAME NOTES

EAGLES CLINCH SUPER BOWL BERTH

- Philadelphia clinched its third conference championship (1980, 2004, 2017) in franchise history and will represent the NFC in Super Bowl LII vs. New England in Minneapolis on Sunday, February 4.
- Philadelphia's 38 points were the 2nd-most points scored in team postseason history. The Eagles' +31 point margin is the highest mark in team postseason history.

HOME SWEET HOME

- The Eagles improved to 15-7 (.682) all-time in home playoff games, including a 6-3 (.667) mark at Lincoln Financial Field.
- Philadelphia has produced a 15-3 (.833) record at home under head coach Doug Pederson, which is the best home record in the NFL over the last two seasons (including playoffs). The Eagles also own the best home record in the NFL this season at 9-1 (.900).

FOLES THROWS FOR 352 YARDS, 3 TDs & 0 INTs

- Nick Foles completed 26-of-33 (78.8%) attempts for 352 yards, 3 TDs, 0 INTs and a 141.1 passer rating. Foles became the only QB in Eagles history to throw for 300+ yards and 3+ TDs in a single postseason game.
- Foles' 141.1 passer rating is the 2nd-best figure in Eagles single-game postseason history, behind Rodney Peete on 12/30/95 vs. Detroit (143.3).

JEFFERY'S MULTI-TOUCHDOWN GAME

 Alshon Jeffery caught TDs of 53 and 5 yards to give the Eagles leads of 21-7 and 38-7, respectively. Jeffery is the fifth Eagle to record multiple receiving TDs in a playoff game.

ROBINSON RETURNS INTERCEPTION

 Patrick Robinson helped swing the momentum of the game when he intercepted Case Keenum at the 50-yard line in the first quarter and returned the pick for a touchdown to tie the game, 7-7. The return is the 2nd-longest INT-TD in team postseason history, trailing only Damon Moore's 59-yard TD on 1/12/02 vs. Tampa Bay.



TEAM STATISTICS							
MINNESOTA PHILADELPHIA							
First Downs	22	27					
Net Yards Gained	333	456					
Rushes/Yards	18/70	30/110					
Net Yards Passing	263	346					
Att/Comp/INT	48/28/2	33/26/0					
Sacked/Yards Lost	1/8	1/6					
Punts/Average	3/48.3	3/43.3					
Fumbles/Lost	1/1	0/0					
Penalties/Yards	2/19	4/55					
Time of Possession	25:56	34:04					
3rd-Down Efficiency	6/13	10/14					
Turnover Ratio	-3	+3					

SCORING RECAP								
Team	Vikings	Eagles						
Vikings	1	10:14	K.Rudolph 25 yd. pass from C.Keenum (K.Forbath kick) (9-75, 4:46)	7	0			
Eagles	1	6:26	P.Robinson 50 yd. interception return (J.Elliott kick)	7	7			
Eagles	2	13:37	L.Blount 11 yd. run (J.Elliott kick) (12-75, 6:20)	7	14			
Eagles	2	1:09	A.Jeffery 53 yd. pass from N.Foles (J.Elliott kick) (7-76, 2:07)	7	21			
Eagles	2	0:00	J.Elliott 38 yd. Field Goal (4-60, 0:29)	7	24			
Eagles	3	10:05	T.Smith 41 yd. pass from N.Foles (J.Elliott kick) (8-75, 4:55)	7	31			
Eagles	4	14:10	A.Jeffery 5 yd. pass from N.Foles (J.Elliott kick) (12-92, 7:11)	7	38			

EAGLES INDIVIDUAL STATISTICS

RUSHING: J.Ajayi 18-73, L.Blount 6-21-1TD, C.Clement 2-20, N.Agholor 1-0, N.Sudfeld 3--4

RECEIVING: Z.Ertz 8-93, A.Jeffery 5-85-2TDs, T.Smith 5-69-1TD, N.Agholor 3-59, J.Ajayi 3-26, T.Burton 1-12, C.Clement 1-8

PASSING: N.Foles 26-33-352-3TDs-0

INTERCEPTIONS: P.Robinson 1-50-1TD, C.Graham 1-0

SACKS: D.Barnett 1.0

FIELD GOALS: J.Elliott (38G))

VIKINGS INDIVIDUAL STATISTICS

RUSHING: J.McKinnon 10-40, L.Murray 6-18, C.Keenum 1-8, J.Wright 1-4

RECEIVING: J.McKinnon 11-86, S.Diggs 8-70, J.Wright 3-51, A.Thielen 3-28, L.Murray 2-11, K.Rudolph 1-25-1TD

PASSING: C.Keenum 28-48-271-1TD-2

INTERCEPTIONS: NONE

SACKS: D.Hunter 1.0

FIELD GOALS: NONE



2017 UNOFFICIAL DEPTH CHART



Compiled by the Eagles public relations staff

OFFEN	SE					
WR	17	Alshon Jeffery	14	Marcus Johnson		
LT	72	Halapoulivaati Vaitai	73	Isaac Seumalo		
LG	61	Stefen Wisniewski	67	Chance Warmack		
C	62	Jason Kelce	61	Stefen Wisniewski		
RG	79	Brandon Brooks	73	Isaac Seumalo		
RT	65	Lane Johnson	66	Will Beatty		
TE	86	Zach Ertz	87	Brent Celek	88	Trey Burton
WR	13	Nelson Agholor	10	Mack Hollins		
WR	82	Torrey Smith	10	Mack Hollins	18	Shelton Gibson
RB	29	LeGarrette Blount	36	Jay Ajayi	28	Wendell Smallwood
			30	Corey Clement	38	Kenjon Barner
QВ	9	Nick Foles	7	Nate Sudfeld		
DEFEN	SE		·			
DE	75	Vinny Curry	96	Derek Barnett	51	Steven Means
DT	93	Tim Jernigan	94	Beau Allen		
DT	91	Fletcher Cox	97	Destiny Vaeao	98	Elijah Qualls
DE	55	Brandon Graham	56	Chris Long	50	Bryan Braman
OLB	95	Mychal Kendricks	54	Kamu Grugier-Hill		
MLB	57	Dannell Ellerbe	52	Najee Goode		
OLB	53	Nigel Bradham	47	Nathan Gerry		
CB	31	Jalen Mills	21	Patrick Robinson	22	Sidney Jones
CB	41	Ronald Darby	32	Rasul Douglas	26	Jaylen Watkins
S	23	Rodney McLeod	24	Corey Graham		
S	27	Malcolm Jenkins	26	Jaylen Watkins		
SPECI	AL TE	AMS				
P	8	Donnie Jones				
K	4	Jake Elliott				
H	8	Donnie Jones				
PR	38	Kenjon Barner	82	Torrey Smith		
KR	38	Kenjon Barner	30	Corey Clement	28	Wendell Smallwood
LS	45	Rick Lovato				

PRONUNICIATION GUIDE							
Nelson Agholor	AGG-uh-lore	Rasul Douglas	RAH-sool	Rick Lovato	luh-VAH-toe		
Jay Ajayi	uh-JYE-ee	Dannell Ellerbe	duh-NELL ELL-er-bee	Rodney McLeod	muh-CLOUD		
Kenjon Barner	KEN-yon	Nathan Gerry	GARY	Isaac Seumalo	say-uh-MAH-low		
Will Beatty	bee-dee	Najee Goode	NAH-jee GOOD	Wendell Smallwood	when-DELL		
LeGarrette Blount	luh-GARE-et BLUNT	Kamu Grugier-Hill	KAH-moo GREW-jay	Destiny Vaeao	VIE-ow		
Bryan Braman	BRAY-min	Alshon Jeffery	AL-shon jeff-ree	Halapoulivaati Vaitai	hal-lah-P00-lee-VAH-tee VIE-tie		
Brent Celek	SELL-ick	Jason Kelce	KELL-see	Stefen Wisniewski	STEFF-in wiz-NEW-ski		
Corey Clement	CLEM-int	Mychal Kendricks	MICHAEL				

ALPHABETICAL ROSTER



NO	NAME	POS	HT	WT	DOB	AGE	EXP	COLLEGE	HOMETOWN	HOW ACQ
13	Agholor, Nelson	WR	6-0	198	5/24/93	24	3	USC	Tampa, FL	D1-15
36	Ajayi, Jay	RB	6-0	223	6/15/93	24	3	Boise State	Frisco, TX	T-Mia-17
94	Allen, Beau	DT	6-3	327	11/14/91	26	4	Wisconsin	Minnetonka, MN	D7-14
38	Barner, Kenjon	RB	5-9	195	4/28/90	27	4	Oregon	Riverside, CA	FA-17
96	Barnett, Derek	DE	6-3	259	6/25/96	21	R	Tennessee	Brentwood, TN	D1-17
66	Beatty, Will	Т	6-6	319	3/2/85	32	9	Connecticut	York, PA	FA-17
29	Blount, LeGarrette	RB	6-0	250	12/5/86	31	8	Oregon	Perry, FL	FA-NE-17
53	Bradham, Nigel	LB	6-2	241	9/4/89	28	6	Florida State	Crawfordville, FL	FA-Buf-16
50	Braman, Bryan	DE	6-5	241	5/4/87	30	7	West Texas A&M	Spokane, WA	FA-17
79	Brooks, Brandon	G	6-5	335	8/19/89	28	6	Miami (OH)	Milwaukee, WI	FA-Hou-1
88	Burton, Trey	TE	6-3	235	10/29/91	26	4	Florida	Venice, FL	UDFA-14
87	Celek, Brent	TE	6-4	255	1/25/85	33	11	Cincinnati	Cincinnati, OH	D5b-07
30	Clement, Corey	RB	5-10	220	11/2/94	23	R	Wisconsin	Glassboro, NJ	UDFA-17
91	Cox, Fletcher	DT	6-4	310	12/13/90	27	6	Mississippi State	Yazoo City, MS	D1-12
75	Curry, Vinny	DE	6-3	279	6/30/88	29	6	Marshall	Neptune, NJ	D2b-12
41	Darby, Ronald	CB	5-11	193	1/2/94	24	3	Florida State	Oxon Hill, MD	T-Buf-17
32	Douglas, Rasul	CB	6-2	209	8/29/95	22	R	West Virginia	East Orange, NJ	D3-17
57	Ellerbe, Dannell	LB	6-1	245	11/29/85	32	9	Georgia	Rockingham, NC	FA-17
4	Elliott, Jake	K	5-9	167	1/21/95	23	R	Memphis	La Grange, IL	PS-Cin-17
36	Ertz, Zach	TE	6-5	250	11/10/90	27	5	Stanford	Danville, CA	D2-13
9	Foles, Nick	QB	6-6	243	1/20/89	29	6	Arizona	Austin, TX	FA-KC-17
47	Gerry, Nathan	LB	6-2	218	2/23/95	22	R	Nebraska	Sioux Falls, SD	D5b-17
8	Gibson, Shelton	WR	5-11	191	3/20/95	22	R	West Virginia	Cleveland, OH	D5a-17
52	Goode, Najee	LB	6-0	244	6/4/89	28	6	West Virginia	Cleveland, OH	W-TB-13
55	Graham, Brandon	DE	6-2	265	4/3/88	29	8	Michigan	Detroit, MI	D1-10
24	Graham, Corey	S	6-0	196	7/25/85	32	11	New Hampshire	Buffalo, NY	FA-17
54	Grugier-Hill, Kamu	LB	6-2	220	5/16/94	23	2	Eastern Illinois	Honolulu, HI	W-NE-16
10	Hollins, Mack	WR	6-4	221	9/16/93	24	R	North Carolina	Rockville, MD	D4a-17
17	Jeffery, Alshon	WR	6-3	218	2/14/90	27	6	South Carolina	St. Matthews, SC	FA-Chi-12
27	Jenkins, Malcolm	S	6-0	204	12/20/87	30	9	Ohio State	Piscataway, NJ	FA-N0-14
93	Jernigan, Tim	DT	6-2	295	9/24/92	25	4	Florida State	Lake City, FL	T-Bal-17
65	Johnson, Lane	Т	6-6	317	5/8/90	27	5	Oklahoma	Groveton, TX	D1-13
14	Johnson, Marcus	WR	6-1	204	8/5/94	23	1	Texas	League City, TX	UDFA-16
8	Jones, Donnie	Р	6-2	221	7/5/80	37	14	LSU	Baton Rouge, LA	FA-Hou-1
22	Jones, Sidney	СВ	6-0	181	5/21/96	21	R	Washington	Diamond Bar, CA	D2-17
62	Kelce, Jason	С	6-3	295	11/5/87	30	7	Cincinnati	Cleveland, OH	D6a-11
95	Kendricks, Mychal	LB	6-0	240	9/28/90	27	6	California	Fresno, CÁ	D2a-12
56	Long, Chris	DE	6-3	270	3/28/85	32	10	Virginia	Charlottesville, VA	FA-NE-17
45	Lovato, Rick	LS	6-2	249	9/9/92	25	1	Old Dominion	Middletown, NJ	FA-16
23	McLeod, Rodney	S	5-10	195	6/23/90	27	6	Virginia	Hyattsville, MD	FA-LAR-1
51	Means, Steven	DE	6-3	263	9/16/90	27	3	Buffalo	Buffalo, NY	PS-Hou-1
31	Mills, Jalen	CB	6-0	191	4/6/94	23	2	LSU	DeSoto, TX	D7a-16
98	Qualls, Elijah	DT	6-1	321	2/11/95	22	R	Washington	Petaluma, CA	D6-17
21	Robinson, Patrick	CB	5-11	191	9/7/87	30	8	Florida State	Miami, FL	FA-17
73	Seumalo, Isaac	G	6-4	303	10/29/93	24	2	Oregon State	Corvallis, OR	D3-16
28	Smallwood, Wendell	RB	5-10	208	1/20/94	24	2	West Virginia	Elkton, MD	D5a-16
82	Smith, Torrey	WR	6-0	205	1/26/89	29	7	Maryland	Falmouth, VA	FA-17
7	Sudfeld, Nate	QB	6-6	227	10/7/93	24	2	Indiana	Modesto, CA	FA-17
, 97	Vaeao, Destiny	DT	6-4	299	1/15/94	24	2	Washington State	Pago Pago, AS	UDFA-16
72	Vaitai, Halapoulivaati	T	6-6	320	6/16/93	24	2	TCU	Haltom, TX	D5b-16
67	Warmack, Chance	G	6-2	323	9/14/91	26	5	Alabama	Atlanta, GA	FA-Ten-1
26	Watkins, Jaylen	S	5-11	194	11/27/91	26	3	Florida	Cape Coral, FL	PS-Buf-1
61	Wisniewski, Stefen	C/G	6-3	305	3/22/89	28	7	Penn State	Pittsburgh, PA	FA-Jax-1
	moniewoki, oteren	0,0					-	i chin otate	i ktobal gil, i A	TA SUA T
0	Androws Josh	C/C	4.2	211		ACTICE S		Orogon State	Ontaria CA	
58 22	Andrews, Josh Bausby, De'Vante	C/G	6-2	311	6/21/91	26 25	3 2	Oregon State	Ontario, CA Kansas City, MO	UDFA-14
33 95		CB	6-2	190	1/15/93			Pittsburg State		FA-17
85	Brown, Billy	TE	6-4	255	3/20/93	24	R	Shepherd	Gaithersburg, MD	UDFA-17
19	Davis, Rashard	WR	5-9	175	9/14/95	22	R	James Madison	Charlottesville, VA	UDFA-17
78	Greene, Darrell	G	6-3	321	10/29/92	25	1	San Diego State	Oakley, CA	FA-17
39	Jones-Quartey, Harold	S	5-11	210	8/6/93	24	3	Findlay	Columbus, OH	FA-17
35	Killings, D.J.	CB	6-0	185	8/9/95	22	R	Central Florida	Jacksonville, FL	UDFA-17
49	Sullivan, Tre	S	6-0	200	11/1/93	24	R	Shepherd	Brandywine, MD	UDFA-17
	Treggs, Bryce	WR	6-0	185	4/30/94	23	2	California	Bellflower, CA	FA-17
16 89	Ward, Greg	WR	5-11	186	7/12/95	22	R	Houston	Tyler, TX	UDFA-17

	INJURED RESERVE														
-															
58	Hicks, Jordan	LB	6-1	236	6/27/92	25	3	Texas	Cincinnati, OH	D3-15					
42	Maragos, Chris	S	5-10	200	1/6/87	31	8	Wisconsin	Racine, WI	FA-Sea-14					
71	Peters, Jason	Т	6-4	328	1/22/82	36	14	Arkansas	Queen City, TX	T-Buf-09					
34	Pumphrey, Donnel	RB	5-9	176	12/6/94	23	R	San Diego State	Las Vegas, NV	D4b-17					
-	Shittu, Aziz	DT	6-2	288	7/27/94	23	1	Stanford	Atwater, CA	UDFA-16					
43	Sproles, Darren	RB	5-6	190	6/20/83	34	13	Kansas State	Olathe, KS	T-N0-14					
6	Sturgis, Caleb	K	5-9	192	8/9/89	28	5	Florida	St. Augustine, FL	FA-15					
59	Walker, Joe	LB	6-2	236	12/11/92	25	2	Oregon	Palos Verdes, CA	D7c-16					
11	Wentz, Carson	QB	6-5	237	12/30/92	25	2	North Dakota State	Bismarck, ND	D1-16					
-	Williams, Dom	WR	6-2	200	12/11/92	25	1	Washington State	Pomona, CA	FA-17					

NUMERICAL ROSTER



NÛ	NAME	POS	HT	WT	DOB	AGE	EXP	COLLEGE	HOMETOWN	HOW ACO
4	Jake Elliott	K	5-9	167	1/21/95	23	R	Memphis	La Grange, IL	PS-Cin-17
7	Nate Sudfeld	QB	6-6	227	10/7/93	23	2	Indiana	Modesto, CA	FA-17
8	Donnie Jones	P	6-2	221	7/5/80	37	14	LSU	Baton Rouge, LA	FA-Hou-13
9	Nick Foles	QB	6-6	243	1/20/89	29	6	Arizona	Austin. TX	FA-KC-17
10	Mack Hollins	WR	6-4	243	9/16/93	24	R	North Carolina	Rockville, MD	D4a-17
13	Nelson Agholor	WR	6-0	198	5/24/93	24	3	USC	Tampa, FL	D4a-17
14	Marcus Johnson	WR	6-1	204	8/5/94	23	1	Texas	League City, TX	UDFA-16
17	Alshon Jefferv	WR	6-3	218	2/14/90	27	6	South Carolina	St. Matthews. SC	FA-Chi-17
18	Shelton Gibson	WR	5-11	191	3/20/95	22	R	West Virginia	Cleveland, OH	D5a-17
21	Patrick Robinson	СВ	5-11	191	9/7/87	30	8	Florida State	Miami, FL	FA-17
22	Sidney Jones	СВ	6-0	181	5/21/96	21	R	Washington	Diamond Bar, CA	D2-17
23	Rodney McLeod	S	5-10	195	6/23/90	27	6	Virginia	Hyattsville, MD	FA-LAR-16
24	Corey Graham	S	6-0	196	7/25/85	32	11	New Hampshire	Buffalo, NY	FA-17
26	Jaylen Watkins	S	5-11	194	11/27/91	26	3	Florida	Cape Coral, FL	PS-Buf-15
27	Malcolm Jenkins	S	6-0	204	12/20/87	30	9	Ohio State	Piscataway, NJ	FA-N0-14
28	Wendell Smallwood	RB	5-10	208	1/20/94	24	2	West Virginia	Elkton, MD	D5a-16
29	LeGarrette Blount	RB	6-0	250	12/5/86	31	8	Oregon	Perry, FL	FA-NE-17
30	Corey Clement	RB	5-10	220	11/2/94	23	R	Wisconsin	Glassboro, NJ	UDFA-17
31	Jalen Mills	CB	6-0	191	4/6/94	23	2	LSU	DeSoto, TX	D7a-16
32	Rasul Douglas	CB	6-2	209	8/29/95	22	R	West Virginia	East Orange, NJ	D3-17
36	Jay Ajayi	RB	6-0	223	6/15/93	24	3	Boise State	Frisco, TX	T-Mia-17
38	Kenjon Barner	RB	5-9	195	4/28/90	27	4	Oregon	Riverside, CA	FA-17
41	Ronald Darby	CB	5-11	193	1/2/94	24	3	Florida State	Oxon Hill, MD	T-Buf-17
45	Rick Lovato	LS	6-2	249	9/9/92	25	1	Old Dominion	Middletown, NJ	FA-16
47 50	Nathan Gerry	LB DE	6-2 6-5	218 241	2/23/95	22 30	R 7	Nebraska Weet Texes A 8 M	Sioux Falls, SD	D5b-17
50 51	Bryan Braman Steven Means	DE	6-5 6-3	263	5/4/87 9/16/90	30 27	3	West Texas A&M Buffalo	Spokane, WA Buffalo, NY	FA-17 PS-Hou-15
51	Naiee Goode	LB	6-3 6-0	263	6/4/89	27	6	West Virginia	Cleveland, OH	W-TB-13
52	Nigel Bradham	LB	6-2	244	9/4/89	28	6	Florida State	Crawfordville, FL	FA-Buf-16
54	Kamu Grugier-Hill	LB	6-2	220	5/16/94	23	2	Eastern Illinois	Honolulu. HI	W-NE-16
55	Brandon Graham	DE	6-2	265	4/3/88	29	8	Michigan	Detroit, MI	D1-10
56	Chris Long	DE	6-3	270	3/28/85	32	10	Virginia	Charlottesville, VA	FA-NE-17
57	Dannell Ellerbe	LB	6-1	245	11/29/85	32	9	Georgia	Rockingham, NC	FA-17
61	Stefen Wisniewski	C/G	6-3	305	3/22/89	28	7	Penn State	Pittsburgh, PA	FA-Jax-16
62	Jason Kelce	C	6-3	295	11/5/87	30	7	Cincinnati	Cleveland, OH	D6a-11
65	Lane Johnson	Т	6-6	317	5/8/90	27	5	Oklahoma	Groveton, TX	D1-13
66	Will Beatty	т	6-6	319	3/2/85	32	9	Connecticut	York, PA	FA-17
67	Chance Warmack	G	6-2	323	9/14/91	26	5	Alabama	Atlanta, GA	FA-Ten-17
72	Halapoulivaati Vaitai	т	6-6	320	6/16/93	24	2	TCU	Haltom, TX	D5b-16
73	Isaac Seumalo	G	6-4	303	10/29/93	24	2	Oregon State	Corvallis, OR	D3-16
75	Vinny Curry	DE	6-3	279	6/30/88	29	6	Marshall	Neptune, NJ	D2b-12
79	Brandon Brooks	G	6-5	335	8/19/89	28	6	Miami (OH)	Milwaukee, WI	FA-Hou-16
82	Torrey Smith	WR	6-0	205	1/26/89	29	7	Maryland	Falmouth, VA	FA-17
86	Zach Ertz	TE	6-5	250	11/10/90	27	5	Stanford	Danville, CA	D2-13
87	Brent Celek	TE TE	6-4 6-3	255 235	1/25/85	33 26	11 4	Cincinnati	Cincinnati, OH	D5b-07
88 91	Trey Burton		6-3 6-4	235	10/29/91 12/13/90	26 27	4	Florida Mississippi State	Venice, FL	UDFA-14 D1-12
91	Fletcher Cox Tim Jernigan	DT	6-4 6-2	295	9/24/92	27	6 4	Florida State	Yazoo City, MS Lake City, FL	D1-12 T-Bal-17
93	Beau Allen	DT	6-2 6-3	295 327	9/24/92 11/14/91	25	4	Wisconsin	Minnetonka, MN	D7-14
74 95	Mychal Kendricks	LB	6-3 6-0	240	9/28/90	20	6	California	Fresno, CA	D2a-12
96	Derek Barnett	DE	6-3	259	6/25/96	21	R	Tennessee	Brentwood, TN	D1-17
97	Destiny Vaeao	DT	6-4	299	1/15/94	24	2	Washington State	Pago Pago, AS	UDFA-16
98	Elijah Qualls	DT	6-1	321	2/11/95	22	Ŕ	Washington	Petaluma, CA	D6-17
, 5			• •	VL 1	2, , , 0				. clatania, on	50 17
						AOTIOF				

	PRACTICE SQUAD														
16	Bryce Treggs	WR	6-0	185	4/30/94	23	2	California	Bellflower, CA	FA-17					
19	Rashard Davis	WR	5-9	175	9/14/95	22	R	James Madison	Charlottesville, VCA	UDFA-17					
33	De'Vante Bausby	CB	6-2	190	1/15/93	25	2	Pittsburg State	Kansas City, MO	FA-17					
35	D.J. Killings	CB	6-0	185	8/9/95	22	R	Central Florida	Jacksonville, FL	UDFA-17					
39	Harold Jones-Quartey	S	5-11	210	8/6/93	24	3	Findlay	Columbus, OH	FA-17					
49	Tre Sullivan	S	6-0	200	11/1/93	24	R	Shepherd	Brandywine, MD	UDFA-17					
68	Josh Andrews	C/G	6-2	311	6/21/91	26	3	Oregon State	Ontario, CA	UDFA-14					
78	Darrell Greene	G	6-3	321	10/29/92	25	1	San Diego State	Oakley, CA	FA-17					
85	Billy Brown	TE	6-4	255	3/20/93	24	R	Shepherd	Gaithersburg, MD	UDFA-17					
89	Greg Ward	WR	5-11	186	7/12/95	22	R	Houston	Tyler, TX	UDFA-17					

	INJURED RESERVE													
6	Caleb Sturgis	K	5-9	192	8/9/89	28	5	Florida	St. Augustine, FL	FA-15				
11	Carson Wentz	QB	6-5	237	12/30/92	25	2	North Dakota State	Bismarck, ND	D1-16				
34	Donnel Pumphrey	RB	5-9	176	12/6/94	23	R	San Diego State	Las Vegas, NV	D4b-17				
42	Chris Maragos	S	5-10	200	1/6/87	31	8	Wisconsin	Racine, WI	FA-Sea-14				
43	Darren Sproles	RB	5-6	190	6/20/83	34	13	Kansas State	Olathe, KS	T-N0-14				
58	Jordan Hicks	LB	6-1	236	6/27/92	25	3	Texas	Cincinnati, OH	D3-15				
59	Joe Walker	LB	6-2	236	12/11/92	25	2	Oregon	Palos Verdes, CA	D7c-16				
71	Jason Peters	т	6-4	328	1/22/82	36	14	Arkansas	Queen City, TX	T-Buf-09				
-	Randall Goforth	CB	5-10	190	1/27/94	24	R	UCLA	Long Beach, CA	UDFA-17				
-	Aziz Shittu	DT	6-2	288	7/27/94	23	1	Stanford	Atwater, CA	UDFA-16				
-	Dom Williams	WR	6-2	200	12/11/92	25	1	Washington State	Pomona, CA	FA-17				

POSITIONAL ROSTER



NO	NAME	POS	HT	WT	DOB	AGE	EXP	COLLEGE	HOMETOWN	HOW ACQ
7	Nate Sudfeld	QB	6-6	227	10/7/93	24	2	Indiana	Modesto, CA	FA-17
9	Nick Foles	QB	6-6	243	1/20/89	29	6	Arizona	Austin, TX	FA-KC-17
28	Wendell Smallwood	RB	5-10	208	1/20/94	24	2	West Virginia	Elkton, MD	D5a-16
29	LeGarrette Blount	RB	6-0	250	12/5/86	31	8	Oregon	Perry, FL	FA-NE-17
30	Corey Clement	RB	5-10	220	11/2/94	23	R	Wisconsin	Glassboro, NJ	UDFA-17
36	Jay Ajayi	RB	6-0	223	6/15/93	24	3	Boise State	Frisco, TX	T-Mia-17
38	Kenjon Barner	RB	5-9	195	4/28/90	27	4	Oregon	Riverside, CA	FA-17
10	Mack Hollins	WR	6-4	221	9/16/93	24	R	North Carolina	Rockville, MD	D4a-17
13	Nelson Agholor	WR	6-0	198	5/24/93	24	3	USC	Tampa, FL	D1-15
14	Marcus Johnson	WR	6-1	204	8/5/94	23	1	Texas	League City, TX	UDFA-16
17	Alshon Jeffery	WR	6-3	218	2/14/90	27	6	South Carolina	St. Matthews, SC	FA-Chi-17
18	Shelton Gibson	WR	5-11	191	3/20/95	22	R	West Virginia	Cleveland, OH	D5a-17
82	Torrey Smith	WR	6-0	205	1/26/89	29	7	Maryland	Falmouth, VA	FA-17
86	Zach Ertz	TE	6-5	250	1/20/07	27	, 5	Stanford	Danville, CA	D2-13
87	Brent Celek	TE	6-5 6-4	250 255	1/25/85	33	5 11	Cincinnati	Cincinnati, OH	D2-13 D5b-07
88	Trey Burton	TE	6-4 6-3	235			4	Florida	Venice, FL	
					10/29/91	26	4		,	UDFA-14
61	Stefen Wisniewski	C/G	6-3	305	3/22/89	28		Penn State	Pittsburgh, PA	FA-Jax-16
62	Jason Kelce	C	6-3	295	11/5/87	30	7	Cincinnati	Cleveland, OH	D6a-11
65	Lane Johnson	T	6-6	317	5/8/90	27	5	Oklahoma	Groveton, TX	D1-13
66	Will Beatty	T	6-6	319	3/2/85	32	9	Connecticut	York, PA	FA-17
67	Chance Warmack	G	6-2	323	9/14/91	26	5	Alabama	Atlanta, GA	FA-Ten-1
72	Halapoulivaati Vaitai	Т	6-6	320	6/16/93	24	2	TCU	Haltom, TX	D5b-16
73	Isaac Seumalo	G	6-4	303	10/29/93	24	2	Oregon State	Corvallis, OR	D3-16
79	Brandon Brooks	G	6-5	335	8/19/89	28	6	Miami (OH)	Milwaukee, WI	FA-Hou-1
50	Bryan Braman	DE	6-5	241	5/4/87	30	7	West Texas A&M	Spokane, WA	FA-17
51	Steven Means	DE	6-3	263	9/16/90	27	3	Buffalo	Buffalo, NY	PS-Hou-1
55	Brandon Graham	DE	6-2	265	4/3/88	29	8	Michigan	Detroit, MI	D1-10
56	Chris Long	DE	6-3	270	3/28/85	32	10	Virginia	Charlottesville, VA	FA-NE-17
75	Vinny Curry	DE	6-3	279	6/30/88	29	6	Marshall	Neptune, NJ	D2b-12
91	Fletcher Cox	DT	6-4	310	12/13/90	27	6	Mississippi State	Yazoo City, MS	D1-12
93	Tim Jernigan	DT	6-2	295	9/24/92	25	4	Florida State	Lake City, FL	T-Bal-17
94	Beau Allen	DT	6-3	327	11/14/91	26	4	Wisconsin	Minnetonka, MN	D7-14
96	Derek Barnett	DE	6-3	259	6/25/96	21	R	Tennessee	Brentwood, TN	D1-17
97	Destiny Vaeao	DT	6-4	299	1/15/94	24	2	Washington State	Pago Pago, AS	UDFA-16
98	Elijah Qualls	DT	6-1	321	2/11/95	22	R	Washington	Petaluma, CA	D6-17
47	Nathan Gerry	LB	6-2	218	2/23/95	22	R	Nebraska	Sioux Falls, SD	D5b-17
52	Najee Goode	LB	6-0	244	6/4/89	28	6	West Virginia	Cleveland, OH	W-TB-13
53	Nigel Bradham	LB	6-2	241	9/4/89	28	6	Florida State	Crawfordville, FL	FA-Buf-16
54	Kamu Grugier-Hill	LB	6-2	220	5/16/94	23	2	Eastern Illinois	Honolulu, HI	W-NE-16
57	Dannell Ellerbe	LB	6-1	245	11/29/85	32	9	Georgia	Rockingham, NC	FA-17
95	Mychal Kendricks	LB	6-0	240	9/28/90	27	6	California	Fresno, CA	D2a-12
21	Patrick Robinson	СВ	5-11	191	9/7/87	30	8	Florida State	Miami, FL	FA-17
22	Sidney Jones	СВ	6-0	181	5/21/96	21	R	Washington	Diamond Bar, CA	D2-17
23	Rodney McLeod	S	5-10	195	6/23/90	27	6	Virginia	Hyattsville, MD	FA-LAR-1
24	Corey Graham	S	6-0	196	7/25/85	32	11	New Hampshire	Buffalo, NY	FA-17
26	Jaylen Watkins	S	5-11	194	11/27/91	26	3	Florida	Cape Coral, FL	PS-Buf-1
27	Malcolm Jenkins	S	6-0	204	12/20/87	30	9	Ohio State	Piscataway, NJ	FA-N0-14
31	Jalen Mills	СВ	6-0	191	4/6/94	23	2	LSU	DeSoto, TX	D7a-16
32	Rasul Douglas	СВ	6-2	209	8/29/95	22	R	West Virginia	East Orange, NJ	D3-17
41	Ronald Darby	СВ	5-11	193	1/2/94	24	3	Florida State	Oxon Hill, MD	T-Buf-17
4	Jake Elliott	К	5-9	167	1/21/95	23	R	Memphis	La Grange, IL	PS-Cin-17
8	Donnie Jones	Р	6-2	221	7/5/80	37	14	LSU	Baton Rouge, LA	FA-Hou-1
45	Rick Lovato	LS	6-2	249	9/9/92	25	1	Old Dominion	Middletown, NJ	FA-16

ROSTER BREAKDOWN

	HOW ACQUIRED	•
Year	<u>Player</u> Brent Celek	Acq
2007 2009	Jason Peters (IR)	D5b T-Buf
2009	Brandon Graham	D1
2010	Jason Kelce	D6a
2012	Fletcher Cox	D00
	Mychal Kendricks	D2a
	Vinny Curry	D2b
2013	Lane Johnson	D1
	Zach Ertz	D2
	Donnie Jones	FA-Hou
	Najee Goode	W-TB
2014	Beau Allen	D7
	Malcolm Jenkins	FA-NO
	Chris Maragos (IR)	FA-Sea
	Trey Burton Darren Sproles (IR)	UDFA T-NO
2015	Nelson Agholor	D1
2015	Jordan Hicks (IR)	D3
	Caleb Sturgis (IR)	FA
	Steven Means	PS-Hou
	Jaylen Watkins	PS-Buf
2016	Carson Wentz (IR)	D1
	Isaac Seumalo	D3
	Wendell Smallwood	D5a
	Halapoulivaati Vaitai	D5b
	Jalen Mills	D7a
	Joe Walker (IR)	D7c
	Nigel Bradham	FA-Buf
	Brandon Brooks Rodney McLeod	FA-Hou FA-LAR
	Stefen Wisniewski	FA-LAR FA-Jax
	Rick Lovato	FA-Jax FA
	Marcus Johnson	UDFA
	Destiny Vaeao	UDFA
	, Kamu Grugier-Hill	W-NE
2017	Derek Barnett	D1
	Sidney Jones	D2
	Rasul Douglas	D3
	Mack Hollins	
		D4a
	Donnel Pumphrey (IR)	D4b
	Donnel Pumphrey (IR) Shelton Gibson	D4b D5a
	Donnel Pumphrey (IR) Shelton Gibson Nathan Gerry	D4b D5a D5b
	Donnel Pumphrey (IR) Shelton Gibson Nathan Gerry Elijah Qualls	D4b D5a D5b D6
	Donnel Pumphrey (IR) Shelton Gibson Nathan Gerry Elijah Qualls LeGarrette Blount	D4b D5a D5b D6 FA-NE
	Donnel Pumphrey (IR) Shelton Gibson Nathan Gerry Elijah Qualls LeGarrette Blount Nick Foles	D4b D5a D5b D6 FA-NE FA-KC
	Donnel Pumphrey (IR) Shelton Gibson Nathan Gerry Elijah Qualls LeGarrette Blount Nick Foles Alshon Jeffery	D4b D5a D5b D6 FA-NE FA-KC FA-Chi
	Donnel Pumphrey (IR) Shelton Gibson Nathan Gerry Elijah Qualls LeGarrette Blount Nick Foles	D4b D5a D5b D6 FA-NE FA-KC
	Donnel Pumphrey (IR) Shelton Gibson Nathan Gerry Elijah Qualls LeGarrette Blount Nick Foles Alshon Jeffery Chris Long	D4b D5a D5b D6 FA-NE FA-KC FA-Chi FA-NE
	Donnel Pumphrey (IR) Shelton Gibson Nathan Gerry Elijah Qualls LeGarrette Blount Nick Foles Alshon Jeffery Chris Long Chance Warmack	D4b D5a D5b D6 FA-NE FA-KC FA-Chi FA-NE FA-Ten
	Donnel Pumphrey (IR) Shelton Gibson Nathan Gerry Elijah Qualls LeGarrette Blount Nick Foles Alshon Jeffery Chris Long Chance Warmack Kenjon Barner	D4b D5a D5b D6 FA-NE FA-KC FA-Chi FA-NE FA-Ten FA
	Donnel Pumphrey (IR) Shelton Gibson Nathan Gerry Elijah Qualls LeGarrette Blount Nick Foles Alshon Jeffery Chris Long Chance Warmack Kenjon Barner Will Beatty	D4b D5a D5b D6 FA-NE FA-KC FA-Chi FA-NE FA-Ten FA FA
	Donnel Pumphrey (IR) Shelton Gibson Nathan Gerry Elijah Qualls LeGarrette Blount Nick Foles Alshon Jeffery Chris Long Chance Warmack Kenjon Barner Will Beatty Bryan Braman Dannell Ellerbe Corey Graham	D4b D5a D5b D6 FA-NE FA-KC FA-Chi FA-NE FA-Ten FA FA FA FA FA FA
	Donnel Pumphrey (IR) Shelton Gibson Nathan Gerry Elijah Qualls LeGarrette Blount Nick Foles Alshon Jeffery Chris Long Chance Warmack Kenjon Barner Will Beatty Bryan Braman Dannell Ellerbe Corey Graham Patrick Robinson	D4b D5a D5b D6 FA-NE FA-KC FA-Chi FA-NE FA-Ten FA FA FA FA FA FA FA
	Donnel Pumphrey (IR) Shelton Gibson Nathan Gerry Elijah Qualls LeGarrette Blount Nick Foles Alshon Jeffery Chris Long Chance Warmack Kenjon Barner Will Beatty Bryan Braman Dannell Ellerbe Corey Graham Patrick Robinson Torrey Smith	D4b D5a D5b D6 FA-NE FA-KC FA-Chi FA-Chi FA-Ten FA FA FA FA FA FA FA
	Donnel Pumphrey (IR) Shelton Gibson Nathan Gerry Elijah Qualls LeGarrette Blount Nick Foles Alshon Jeffery Chris Long Chance Warmack Kenjon Barner Will Beatty Bryan Braman Dannell Ellerbe Corey Graham Patrick Robinson Torrey Smith Nate Sudfeld	D4b D5a D5b D6 FA-NE FA-KC FA-Chi FA-Chi FA-Ten FA FA FA FA FA FA FA FA FA
	Donnel Pumphrey (IR) Shelton Gibson Nathan Gerry Elijah Qualls LeGarrette Blount Nick Foles Alshon Jeffery Chris Long Chance Warmack Kenjon Barner Will Beatty Bryan Braman Dannell Ellerbe Corey Graham Patrick Robinson Torrey Smith Nate Sudfeld Corey Clement	D4b D5a D5b D6 FA-NE FA-KC FA-Chi FA-Chi FA-Ten FA FA FA FA FA FA FA FA FA FA FA FA FA
	Donnel Pumphrey (IR) Shelton Gibson Nathan Gerry Elijah Qualls LeGarrette Blount Nick Foles Alshon Jeffery Chris Long Chance Warmack Kenjon Barner Will Beatty Bryan Braman Dannell Ellerbe Corey Graham Patrick Robinson Torrey Smith Nate Sudfeld Corey Clement Ronald Darby	D4b D5a D5b D6 FA-NE FA-KC FA-Chi FA-Chi FA-Ten FA FA FA FA FA FA FA FA FA FA FA FA FA
	Donnel Pumphrey (IR) Shelton Gibson Nathan Gerry Elijah Qualls LeGarrette Blount Nick Foles Alshon Jeffery Chris Long Chance Warmack Kenjon Barner Will Beatty Bryan Braman Dannell Ellerbe Corey Graham Patrick Robinson Torrey Smith Nate Sudfeld Corey Clement Ronald Darby Tim Jernigan	D4b D5a D5b D6 FA-NE FA-KC FA-Chi FA-Chi FA-Ten FA FA FA FA FA FA FA FA FA FA FA FA FA
	Donnel Pumphrey (IR) Shelton Gibson Nathan Gerry Elijah Qualls LeGarrette Blount Nick Foles Alshon Jeffery Chris Long Chance Warmack Kenjon Barner Will Beatty Bryan Braman Dannell Ellerbe Corey Graham Patrick Robinson Torrey Smith Nate Sudfeld Corey Clement Ronald Darby	D4b D5a D5b D6 FA-NE FA-KC FA-Chi FA-Chi FA-Ten FA FA FA FA FA FA FA FA FA FA FA FA FA

	BY DRAFT ROUN	ח	
Rd	Player	Team	Year
1st	Chris Long	StL	2008
	Malcolm Jenkins	NO	2009
	Brandon Graham	Phi	2010
	Patrick Robinson	NO	2010
	Fletcher Cox	Phi	2012
	Lane Johnson	Phi	2013
	Chance Warmack	Ten	2013
	Nelson Agholor	Phi	2015
	Carson Wentz (IR)	Phi	2016
	Derek Barnett	Phi	2017
2nd	Will Beatty	NYG	2009
	Torrey Smith	Bal	2011
	Stefen Wisniewski	Oak	2011
	Vinny Curry	Phi	2012
	Alshon Jeffery	Chi	2012
	Mychal Kendricks	Phi	2012
	Zach Ertz	Phi	2013
	Tim Jernigan	Bal	2014
	Ronald Darby Sidney Jones	Buf Phi	2015 2017
3rd	Brandon Brooks	Hou	2017
Sru	Brandon Brooks Nick Foles	Phi	2012
	Jordan Hicks (IR)	Phi	2012
	Isaac Seumalo	Phi	2016
	Rasul Douglas	Phi	2010
4th	Darren Sproles (IR)	SD	2005
	Nigel Bradham	Buf	2012
	Jaylen Watkins	Phi	2014
	Mack Hollins	Phi	2017
	Donnel Pumphrey (IR)	Phi	2017
5th	Brent Celek	Phi	2007
5th			
5th	Brent Celek Corey Graham Najee Goode	Phi Chi TB	2007 2007 2012
5th	Brent Celek Corey Graham Najee Goode Steven Means	Phi Chi TB TB	2007 2007 2012 2013
5th	Brent Celek Corey Graham Najee Goode Steven Means Caleb Sturgis (IR)	Phi Chi TB TB Mia	2007 2007 2012 2013 2013
5th	Brent Celek Corey Graham Najee Goode Steven Means Caleb Sturgis (IR) Jay Ajayi	Phi Chi TB TB Mia Mia	2007 2007 2012 2013 2013 2015
5th	Brent Celek Corey Graham Najee Goode Steven Means Caleb Sturgis (IR) Jay Ajayi Wendell Smallwood	Phi Chi TB TB Mia Mia Phi	2007 2007 2012 2013 2013 2015 2016
5th	Brent Celek Corey Graham Najee Goode Steven Means Caleb Sturgis (IR) Jay Ajayi Wendell Smallwood Halapoulivaati Vaitai	Phi Chi TB TB Mia Mia Phi Phi	2007 2007 2012 2013 2013 2015 2016 2016
5th	Brent Celek Corey Graham Najee Goode Steven Means Caleb Sturgis (IR) Jay Ajayi Wendell Smallwood Halapoulivaati Vaitai Jake Elliott	Phi Chi TB TB Mia Mia Phi Phi Cin	2007 2012 2013 2013 2013 2015 2016 2016 2017
5th	Brent Celek Corey Graham Najee Goode Steven Means Caleb Sturgis (IR) Jay Ajayi Wendell Smallwood Halapoulivaati Vaitai Jake Elliott Nathan Gerry	Phi Chi TB TB Mia Mia Phi Cin Phi	2007 2012 2013 2013 2015 2016 2016 2017 2017
	Brent Celek Corey Graham Najee Goode Steven Means Caleb Sturgis (IR) Jay Ajayi Wendell Smallwood Halapoulivaati Vaitai Jake Elliott Nathan Gerry Shelton Gibson	Phi Chi TB Mia Mia Phi Phi Phi Phi Phi	2007 2007 2012 2013 2013 2015 2016 2016 2016 2017 2017 2017
5th 6th	Brent Celek Corey Graham Najee Goode Steven Means Caleb Sturgis (IR) Jay Ajayi Wendell Smallwood Halapoulivaati Vaitai Jake Elliott Nathan Gerry Shelton Gibson Jason Kelce	Phi Chi TB Mia Mia Phi Phi Cin Phi Phi Phi	2007 2007 2012 2013 2013 2015 2016 2016 2017 2017 2017 2011
	Brent Celek Corey Graham Najee Goode Steven Means Caleb Sturgis (IR) Jay Ajayi Wendell Smallwood Halapoulivaati Vaitai Jake Elliott Nathan Gerry Shelton Gibson Jason Kelce Kenjon Barner	Phi Chi TB TB Mia Phi Phi Cin Phi Phi Car	2007 2007 2012 2013 2013 2015 2016 2016 2017 2017 2017 2017 2011 2013
	Brent Celek Corey Graham Najee Goode Steven Means Caleb Sturgis (IR) Jay Ajayi Wendell Smallwood Halapoulivaati Vaitai Jake Elliott Nathan Gerry Shelton Gibson Jason Kelce Kenjon Barner Kamu Grugier-Hill	Phi Chi TB TB Mia Phi Cin Phi Phi Car NE	2007 2007 2012 2013 2013 2015 2016 2016 2017 2017 2017 2017 2011 2013 2016
	Brent Celek Corey Graham Najee Goode Steven Means Caleb Sturgis (IR) Jay Ajayi Wendell Smallwood Halapoulivaati Vaitai Jake Elliott Nathan Gerry Shelton Gibson Jason Kelce Kenjon Barner Kamu Grugier-Hill Nate Sudfeld	Phi Chi TB TB Mia Phi Phi Cin Phi Phi Car	2007 2007 2012 2013 2013 2015 2016 2016 2017 2017 2017 2017 2011 2013
	Brent Celek Corey Graham Najee Goode Steven Means Caleb Sturgis (IR) Jay Ajayi Wendell Smallwood Halapoulivaati Vaitai Jake Elliott Nathan Gerry Shelton Gibson Jason Kelce Kenjon Barner Kamu Grugier-Hill	Phi Chi TB TB Mia Phi Phi Cin Phi Phi Car NE Was	2007 2007 2012 2013 2015 2016 2016 2017 2017 2017 2017 2011 2013 2016 2016 2016
6th	Brent Celek Corey Graham Najee Goode Steven Means Caleb Sturgis (IR) Jay Ajayi Wendell Smallwood Halapoulivaati Vaitai Jake Elliott Nathan Gerry Shelton Gibson Jason Kelce Kenjon Barner Kamu Grugier-Hill Nate Sudfeld Elijah Qualls	Phi Chi TB TB Mia Phi Phi Cin Phi Phi Car NE Was Phi	2007 2007 2012 2013 2015 2016 2016 2017 2017 2017 2017 2011 2013 2016 2016 2016 2016 2016
6th	Brent Celek Corey Graham Najee Goode Steven Means Caleb Sturgis (IR) Jay Ajayi Wendell Smallwood Halapoulivaati Vaitai Jake Elliott Nathan Gerry Shelton Gibson Jason Kelce Kenjon Barner Kamu Grugier-Hill Nate Sudfeld Elijah Qualls Donnie Jones	Phi Chi TB TB Mia Phi Phi Cin Phi Phi Car NE Was Phi Sea	2007 2007 2012 2013 2015 2016 2016 2017 2017 2017 2017 2011 2013 2016 2016 2016 2016 2016
6th	Brent Celek Corey Graham Najee Goode Steven Means Caleb Sturgis (IR) Jay Ajayi Wendell Smallwood Halapoulivaati Vaitai Jake Elliott Nathan Gerry Shelton Gibson Jason Kelce Kenjon Barner Kamu Grugier-Hill Nate Sudfeld Elijah Qualls Donnie Jones Beau Allen	Phi Chi TB TB Mia Phi Phi Cin Phi Phi Car NE Was Phi Sea Phi	2007 2007 2012 2013 2015 2016 2016 2017 2017 2017 2017 2017 2011 2013 2016 2016 2016 2016 2014 2014 2014 2016
6th	Brent Celek Corey Graham Najee Goode Steven Means Caleb Sturgis (IR) Jay Ajayi Wendell Smallwood Halapoulivaati Vaitai Jake Elliott Nathan Gerry Shelton Gibson Jason Kelce Kenjon Barner Kamu Grugier-Hill Nate Sudfeld Elijah Qualls Donnie Jones Beau Allen Jalen Mills	Phi Chi TB TB Mia Phi Phi Cin Phi Phi Car NE Was Phi Sea Phi Sea Phi Phi	2007 2007 2012 2013 2015 2016 2016 2017 2017 2017 2017 2017 2011 2013 2016 2016 2016 2016 2017 2004 2014 2014 2014
6th 7th	Brent Celek Corey Graham Najee Goode Steven Means Caleb Sturgis (IR) Jay Ajayi Wendell Smallwood Halapoulivaati Vaitai Jake Elliott Nathan Gerry Shelton Gibson Jason Kelce Kenjon Barner Kamu Grugier-Hill Nate Sudfeld Elijah Qualls Donnie Jones Beau Allen Jalen Mills Joe Walker (IR)	Phi Chi TB TB Mia Phi Phi Cin Phi Phi Car NE Was Phi Sea Phi Sea Phi Phi	2007 2007 2012 2013 2015 2016 2016 2017 2017 2017 2017 2017 2011 2013 2016 2016 2016 2016 2014 2014 2014 2016
6th 7th	Brent Celek Corey Graham Najee Goode Steven Means Caleb Sturgis (IR) Jay Ajayi Wendell Smallwood Halapoulivaati Vaitai Jake Elliott Nathan Gerry Shelton Gibson Jason Kelce Kenjon Barner Kamu Grugier-Hill Nate Sudfeld Elijah Qualls Donnie Jones Beau Allen Jalen Mills Joe Walker (IR) Jason Peters (IR) Dannell Ellerbe LeGarrette Blount	Phi Chi TB TB Mia Phi Phi Cin Phi Phi Car NE Was Phi Sea Phi Sea Phi Sea Phi Buf Bal Ten	2007 2012 2013 2015 2016 2016 2016 2017 2017 2017 2017 2017 2017 2017 2014 2016 2016 2016 2014 2014 2014 2016 2016 2016
6th 7th	Brent Celek Corey Graham Najee Goode Steven Means Caleb Sturgis (IR) Jay Ajayi Wendell Smallwood Halapoulivaati Vaitai Jake Elliott Nathan Gerry Shelton Gibson Jason Kelce Kenjon Barner Kamu Grugier-Hill Nate Sudfeld Elijah Qualls Donnie Jones Beau Allen Jalen Mills Joe Walker (IR) Jason Peters (IR) Dannell Ellerbe LeGarrette Blount	Phi Chi TB TB Mia Phi Phi Cin Phi Phi Car NE Was Phi Sea Phi Sea Phi Buf Bal Ten SF	2007 2007 2012 2013 2015 2016 2016 2017 2017 2017 2017 2017 2017 2017 2017
6th 7th	Brent Celek Corey Graham Najee Goode Steven Means Caleb Sturgis (IR) Jay Ajayi Wendell Smallwood Halapoulivaati Vaitai Jake Elliott Nathan Gerry Shelton Gibson Jason Kelce Kenjon Barner Kamu Grugier-Hill Nate Sudfeld Elijah Qualls Donnie Jones Beau Allen Jalen Mills Joe Walker (IR) Jason Peters (IR) Dannell Ellerbe LeGarrette Blount Chris Maragos (IR)	Phi Chi TB Mia Phi Phi Phi Phi Car Phi Car NE Was Phi Sea Phi Sea Phi Buf Buf Bal Ten SF Hou	2007 2007 2012 2013 2015 2016 2016 2017 2017 2017 2017 2017 2017 2017 2014 2016 2016 2016 2016 2016 2016 2016 2016
6th 7th	Brent Celek Corey Graham Najee Goode Steven Means Caleb Sturgis (IR) Jay Ajayi Wendell Smallwood Halapoulivaati Vaitai Jake Elliott Nathan Gerry Shelton Gibson Jason Kelce Kenjon Barner Kamu Grugier-Hill Nate Sudfeld Elijah Qualls Donnie Jones Beau Allen Jalen Mills Joe Walker (IR) Jason Peters (IR) Dannell Ellerbe LeGarrette Blount Chris Maragos (IR) Bryan Braman Rodney McLeod	Phi Chi TB Mia Phi Phi Phi Phi Car Phi Phi Sea Phi Sea Phi Phi Buf Bal Ten SF Hou StL	2007 2012 2013 2013 2015 2016 2016 2016 2017 2017 2017 2017 2017 2017 2017 2014 2016 2016 2016 2016 2016 2016 2016 2009 2010 2010 2011 2011 2012
6th 7th	Brent Celek Corey Graham Najee Goode Steven Means Caleb Sturgis (IR) Jay Ajayi Wendell Smallwood Halapoulivaati Vaitai Jake Elliott Nathan Gerry Shelton Gibson Jason Kelce Kenjon Barner Kamu Grugier-Hill Nate Sudfeld Elijah Qualls Donnie Jones Beau Allen Jalen Mills Joe Walker (IR) Jason Peters (IR) Dannell Ellerbe LeGarrette Blount Chris Maragos (IR) Bryan Braman Rodney McLeod Trey Burton	Phi Chi TB TB Mia Phi Phi Phi Phi Car NE Was Phi Sea Phi Phi Buf Bal Ten SF Hou StL Phi	2007 2012 2013 2013 2015 2016 2016 2016 2017 2017 2017 2017 2017 2017 2017 2017
6th 7th	Brent Celek Corey Graham Najee Goode Steven Means Caleb Sturgis (IR) Jay Ajayi Wendell Smallwood Halapoulivaati Vaitai Jake Elliott Nathan Gerry Shelton Gibson Jason Kelce Kenjon Barner Kamu Grugier-Hill Nate Sudfeld Elijah Qualls Donnie Jones Beau Allen Jalen Mills Joe Walker (IR) Jason Peters (IR) Dannell Ellerbe LeGarrette Blount Chris Maragos (IR) Bryan Braman Rodney McLeod Trey Burton Rick Lovato	Phi Chi TB TB Mia Phi Phi Phi Phi Car NE Was Phi Sea Phi Sea Phi Buf Bal Ten SF Hou StL Phi Chi	2007 2012 2013 2013 2015 2016 2016 2016 2017 2017 2017 2017 2017 2017 2017 2017
6th 7th	Brent Celek Corey Graham Najee Goode Steven Means Caleb Sturgis (IR) Jay Ajayi Wendell Smallwood Halapoulivaati Vaitai Jake Elliott Nathan Gerry Shelton Gibson Jason Kelce Kenjon Barner Kamu Grugier-Hill Nate Sudfeld Elijah Qualls Donnie Jones Beau Allen Jalen Mills Joe Walker (IR) Jason Peters (IR) Dannell Ellerbe LeGarrette Blount Chris Maragos (IR) Bryan Braman Rodney McLeod Trey Burton Rick Lovato Marcus Johnson	Phi Chi TB TB Mia Phi Phi Phi Phi Car NE Was Phi Sea Phi Sea Phi Buf Bal Ten SF Hou StL Phi Chi Phi	2007 2012 2013 2013 2015 2016 2016 2016 2017 2017 2017 2017 2017 2017 2017 2017
6th 7th	Brent Celek Corey Graham Najee Goode Steven Means Caleb Sturgis (IR) Jay Ajayi Wendell Smallwood Halapoulivaati Vaitai Jake Elliott Nathan Gerry Shelton Gibson Jason Kelce Kenjon Barner Kamu Grugier-Hill Nate Sudfeld Elijah Qualls Donnie Jones Beau Allen Jalen Mills Joe Walker (IR) Jason Peters (IR) Dannell Ellerbe LeGarrette Blount Chris Maragos (IR) Bryan Braman Rodney McLeod Trey Burton Rick Lovato	Phi Chi TB TB Mia Phi Phi Phi Phi Car NE Was Phi Sea Phi Sea Phi Buf Bal Ten SF Hou StL Phi Chi	2007 2012 2013 2013 2015 2016 2016 2016 2017 2017 2017 2017 2017 2017 2017 2017

BYEX	PERI	NCE	
<u>Player</u>	Exp	G/S	w/Phi
Donnie Jones	14	214/0	80/0
Jason Peters (IR)	14	176/166	111/111
Darren Sproles (IR)	13	171/28	49/9
Brent Celek	11	175/133	4//4
Corey Graham Chris Long	11 10	171/65 146/103	14/1 16/1
Will Beatty	9	89/63	10/1
Dannell Ellerbe	9	87/83	3/2
Malcolm Jenkins	9	135/127	64/64
LeGarrette Blount	8	116/54	16/11
Brandon Graham	8	111/54	
Chris Maragos (IR)	8	99/3	53/3
Patrick Robinson	8	97/57	16/8
Bryan Braman	7	97/0	51/0
Jason Kelce	7	94/94	
Torrey Smith	7	108/100	16/14
Stefen Wisniewski	7	107/94	30/17 31/31
Nigel Bradham Brandon Brooks	6 6	88/69 80/74	31/31
Fletcher Cox	6	94/88	30/30
Vinny Curry	6	94/88 84/16	
Nick Foles	6	49/39	35/27
Najee Goode	6	64/4	61/4
Alshon Jeffery	6	79/72	16/16
Mychal Kendricks	6	85/74	
Rodney McLeod	6	94/78	30/30
Zach Ertz	5	75/40	
Lane Johnson	5	65/65	
Caleb Sturgis (IR)	5	62/0	30/0
Chance Warmack	5	59/51	11/3
Beau Allen	4	63/8	0110
Kenjon Barner	4	44/1	36/1
Trey Burton Tim Jernigan	4	61/5 58/39	15/15
Nelson Agholor	3	44/36	15/15
Jay Ajayi	3	38/20	7/1
Ronald Darby	3	37/36	8/7
Jordan Hicks (IR)	3	31/28	
Steven Means	3	25/0	14/0
Jaylen Watkins	3	36/5	
Kamu Grugier-Hill	2	28/0	
Jalen Mills	2	31/17	
Isaac Seumalo	2	23/6	
Wendell Smallwood	2	21/6	
Nate Sudfeld	2	1/0	
Destiny Vaeao	2 2	27/0	
Halapoulivaati Vaitai Joe Walker (IR)	2	23/16 12/3	
Carson Wentz (IR)	2	29/29	
Marcus Johnson	1	10/0	
Rick Lovato	1	23/0	19/0
Derek Barnett	R	15/0	
Corey Clement	R	16/0	
Rasul Douglas	R	14/5	
Jake Elliott	R	15/0	
Nathan Gerry	R	10/1	
Shelton Gibson	R	5/0	
Mack Hollins	R	16/0	
Sidney Jones	R	1/0	
D. Pumphrey (IR)	R	0/0	
Elijah Qualls	R	6/0	



2017 PERSONNEL MOVES

15

- January 2: Re-signed the following players to reserve/future contracts: LB Don Cherry, TE Anthony Denham, G Darrell Greene, CB Aaron Grymes, WR Marcus Johnson, C Aaron Neary, DT Aziz Shittu, WR David Watford
- January 4: Signed WR Rasheed Bailey to reserve/future contract
- January 9: Signed CB Mitchell White to reserve/future contract ... Parted ways with wide receivers coach Greg Lewis
- January 11: Signed G Josh LeRibeus and WR Dom Williams to reserve/ future contracts
- January 12: Signed FB Andrew Bonnet to reserve/future contract
- January 18: Signed G Dallas Thomas to reserve/future contract
- January 23: Agreed to terms with Mike Groh as wide receivers coach ... Signed DT Justin Hamilton to reserve/future contract
- Feburary 8: Released CB Leodis McKelvin
- March 4: Agreed to terms with S Jaylen Watkins on 1-year contract
- March 7: Extended 2nd-round tender to TE Trey Burton
- March 9: Released DE Connor Barwin ... Agreed to terms with WR Torrey Smith on 3-year contract ... Signed LB Najee Goode to 1-year contract ... Agreed to terms with WR Alshon Jeffery [Chi.] on 1-year contract ... Agreed to terms with G Chance Warmack (Ten.) on 1-year contract
- March 10: Agreed to terms with G/C Stefen Wisniewski on 3-year contract
- March 13: Agreed to terms with QB Nick Foles (KC) on 2-year contract ... Released QB Chase Daniel
- March 28: Agreed to terms with DE Chris Long (NE) on 2-year contract
 ... Agreed to terms with CB Patrick Robinson (Ind.) on 1-year contract
- April 3: TE Trey Burton signed 1-year contract
- **April 4:** Acquired DT **Tim Jernigan** and 2017 3rd-round pick (99th overall) from Baltimore in exchange for 2017 3rd-round pick (74th overall)
- April 10: Agreed to terms with QB Matt McGloin (Oak.) on 1-year contract
- April 27: Selected DE Derek Barnett (Tennessee) in 1st round (14th overall)
- April 28: Selected CB Sidney Jones (Washington) in 2nd round (43rd overall) ... Selected CB Rasul Douglas (West Virginia) in 3rd round (99th overall)
- April 29: Selected WR Mack Hollins (North Carolina) in the 4th round (118th overall) ... Traded 4th-round pick (139th overall) and 7th-round pick (230th overall) to Minnesota for 4th-round pick (132nd overall) ... Selected RB Donnel Pumphrey (San Diego State) in 4th round (132nd overall) ... Traded 5th-round pick (155th overall) to Tennessee for 5th-round pick (164th overall) and 6th-round pick (214th overall) ... Traded 5th-round pick (164th overall) and 6th-round pick (194th overall) to Miami for two 5th-round picks (166th and 184th overall) ... Selected WR Shelton Gibson (West Virginia) in 5th round (166th overall) ... Selected DT Elijah Qualls (Washington) in 6th round (214th overall)
- May 2: Waived/injured DT Aziz Shittu and WR Dom Williams
- May 3: Claimed LB Steven Daniels off waivers from Washington
- May 4: Waived FB Andrew Bonnet and RB Terrell Watson ... Released G Josh LeRibeus
- May 11: Signed the following seven draft picks to 4-year contracts: CB Sidney Jones (D2), CB Rasul Douglas (D3), WR Mack Hollins (D4a), RB Donnel Pumphrey (D4b), WR Shelton Gibson (D5a), LB Nathan Gerry (D5b), DT Elijah Qualls (D6) ... Signed the following 10 UDFAs: RB Corey Clement, DT Winston Craig, QB Jerod Evans, CB Randall Goforth, P Cameron Johnston, C Tyler Orlosky, S Tre Sullivan, DT Charles Walker, WR Greg Ward, CB Jomal Wiltz ... Waived WR Rasheed Bailey
- May 12: Signed UDFA TE Billy Brown
- May 14: Waived/injured QB Jerod Evans ... Signed UDFA T Victor Salako

- May 18: Signed RB LeGarrette Blount to 1-year contract ... Waived/ injured DT Charles Walker
- June 1: Waived LB Steven Daniels
- June 5: Signed DT Gabe Wright to 1-year contract
- June 14: Signed T Jason Peters to 1-year contract extension
- June 30: Waived WR Dorial Green-Beckham
- July 23: Released CB Dwayne Gratz ... Placed DT Beau Allen and CB Sidney Jones on Active/Non-Football Injury List ... Signed UDFA QB Dane Evans
- July 24: Signed UDFA TE Adam Zaruba to 3-year contract
- July 26: Signed LB Steven Daniels to 3-year contract ... Waived DE Marcus Smith ... Acquired 2019 conditional draft pick from Denver in exchange for G/T Allen Barbre
- July 31: Signed CB Tay Glover-Wright to 1-year contract
- August 2: Waived/injured CB Randall Goforth
- August 3: Agreed to terms with S Corey Graham on 1-year contract
- August 11: Acquired CB Ronald Darby from Buffalo in exchange for WR Jordan Matthews and 2018 3rd-round pick
- August 12: Waived LB Steven Daniels ... Signed UDFA WR Keevan Lucas to 3-year contract
- August 13: Waived CB Mitchell White ... Signed UDFA WR Rashard Davis
- August 15: Released RB Ryan Mathews ... Signed CB Mitchell White
- August 21: Acquired a 2018 5th-round pick from Seattle in exchange for G/T Matt Tobin and 2018 7th-round pick
- August 26: Waived CB Tay Glover-Wright, WR Keevan Lucas and WR David Watford
- August 27: Acquired CB Dexter McDougle from N.Y. Jets in exchange for S Terrence Brooks
- August 28: Acquired 2019 7th-round pick from New Orleans in exchange for LS Jon Dorenbos
- August 30: Signed LB Carlos Fields, DE Jake Metz and LB Christian Tago ... Waived CB Mitchell White ... Released CB Ron Brooks ... Signed DE Steven Means to 1-year contract extension
- September 1: Released QB Matt McGloin ... Waived WR Paul Turner with injury settlement ... Placed CB Sidney Jones on Reserve/Non-Football Injury List ... Waived the following 13 players: LB Don Cherry, DT Winston Craig, WR Rashard Davis, TE Anthony Denham, QB Dane Evans, LB Carlos Fields, CB Aaron Grymes, DE Jake Metz, C Tyler Orlosky, T Victor Salako, LB Christian Tago, DT Gabe Wright, TE Adam Zaruba
- September 2: Signed G Chance Warmack to 1-year contract extension
 ... Waived/injured DE Alex McCalister and S Tre Sullivan ... Released G
 Dallas Thomas ... Waived the following 14 players: C/G Josh Andrews,
 TE Billy Brown, LB Nathan Gerry, T Dillon Gordon, G Darrell Greene,
 DT Justin Hamilton, T Taylor Hart, P Cameron Johnston, RB Byron
 Marshall, C Aaron Neary, CB C.J. Smith, WR Bryce Treggs, WR Greg
 Ward, CB Jomal Wiltz ... Signed CB Dexter McDougle to 1-year contract
 extension
- September 4: Signed the following 10 players to the practice squad: C/G Josh Andrews, TE Billy Brown, LB Nathan Gerry, T Dillon Gordon, DT Justin Hamilton, RB Byron Marshall, CB C.J. Smith, QB Nate Sudfeld, WR Bryce Treggs, WR Greg Ward
- September 8: Waived DE Alex McCalister and S Tre Sullivan with injury settlements from Reserved/Injured List
- September 12: Released CB C.J. Smith from practice squad ... Signed T Victor Salako to practice squad ... Placed K Caleb Sturgis (hip) on Injured Reserve ... Agreed to terms with K Jake Elliott ... Released WR Greg Ward from practice squad ... Signed CB De'Vante Bausby to practice squad
- September 15: Placed RB Donnell Pumphrey (hamstring) on Injured Reserve

2017 PERSONNEL MOVES

- September 18: Released T Victor Salako from practice squad ... Agreed to terms with WR Greg Ward to join practice squad
- September 20: Claimed S Trae Elston off waivers from Buffalo
- September 25: Placed RB Darren Sproles (knee) on Injured Reserve
- September 26: Signed RB Kenjon Barner to 1-year contract
- September 30: Waived S Trae Elston ... Promoted DT Justin Hamilton from practice squad to active roster
- October 3: Signed CB D.J. Killings to practice squad
- October 4: Signed WR Rashard Davis to practice squad
- October 10: Released WR Rashard Davis from practice squad ... Signed DE Alex McCalister to practice squad
- October 19: Placed S Chris Maragos (knee) on Injured Reserve ... Promoted LB Nathan Gerry from practice squad to active roster ... Signed WR Rashard Davis to practice squad
- October 25: Placed T Jason Peters (knee) on Injured Reserve ... Signed T Taylor Hart to 2-year contract ... Released DE Alex McCalister from practice squad ... Signed LB Don Cherry to practice squad
- October 31: Acquired RB Jay Ajayi from Miami in exchange for 2018 4th-round pick ... Placed LB Jordan Hicks (Achilles) on Injured Reserve
- November 1: Waived DT Justin Hamilton ... Signed QB Nate Sudfeld from practice squad to active roster
- November 3: Signed DT Justin Hamilton to practice squad
- November 7: Released LB Don Cherry from practice squad ... Signed S Tre Sullivan to practice squad
- November 9: Signed DT Tim Jernigan to 4-year contract extension through 2021
- November 13: Waived CB Dexter McDougle ... Signed LB Dannell
 Ellerbe
- November 14: Waived T Taylor Hart ... Signed T Will Beatty ... Signed S Harold Jones-Quartey to practice squad
- December 1: Placed S Harold Jones-Quartey on Practice Squad -Injured Reserve ... Signed C Jon Toth to practice squad
- December 8: Released T Dillon Gordon from practice squad ... Signed G Darrell Greene to practice squad ... Signed DT Winston Craig to practice squad
- December 12: Placed QB Carson Wentz (knee) on Injured Reserve ... Signed DE Bryan Braman
- December 14: Released WR Rashard Davis from practice squad ... Signed WR Bryce Treggs to practice squad
- December 27: Released C Jon Toth from practice squad ... Signed WR Rashard Davis to practice squad
- December 29: Placed LB Joe Walker (neck) on Injured Reserve
- December 30: Activated CB Sidney Jones to 53-man roster
- January 3: Signed the following players to reserve/future contracts: CB Eli Bouka, P Cameron Johnston, WR Marquess Wilson, TE Adam Zaruba
- January 9: Signed C Jon Toth to reserve/future contract ... Released DT Winston Craig from practice squad ... Signed S Harold Jones-Quartey to practice squad
- January 15: Signed TE Joshua Perkins to reserve/future contract



2017 GAME-BY-GAME STARTERS

	OFFENSE											
	QВ	RB	WR	WR	WR	TE	TE	LT	LG	C	RG	RT
@Was	Wentz	Blount	Jeffery	Smith		Ertz	Celek	Peters	Seumalo	Kelce	Brooks	Johnson
@KC	Wentz	Smallwood	Jeffery	Smith		Ertz	Celek	Peters	Seumalo	Kelce	Brooks	Johnson
NYG	Wentz	Blount	Jeffery	Smith		Ertz	Celek	Peters	Warmack	Kelce	Brooks	Johnson
@LAC	Wentz	Smallwood	Jeffery	Agholor		Ertz	Celek	Peters	Wisniewski	Kelce	Brooks	Johnson
Ari	Wentz	Blount	Jeffery	Smith	Agholor	Ertz		Peters	Wisniewski	Kelce	Brooks	Johnson
@Car	Wentz	Blount	Jeffery	Smith	Agholor	Ertz		Peters	Wisniewski	Kelce	Brooks	Vaitai
Was	Wentz	Smallwood	Jeffery	Smith	Agholor	Celek		Peters	Wisniewski	Kelce	Brooks	Johnson
SF	Wentz	Blount	Jeffery	Smith	Agholor	Ertz		Vaitai	Wisniewski	Kelce	Brooks	Johnson
Den	Wentz	Barner	Jeffery	Smith		Celek	Burton	Vaitai	Wisniewski	Kelce	Brooks	Johnson
@Dal	Wentz	Blount	Jeffery	Smith		Ertz	Celek	Vaitai	Wisniewski	Kelce	Brooks	Johnson
Chi	Wentz	Blount	Jeffery	Agholor		Ertz	Celek	Vaitai	Wisniewski	Kelce	Brooks	Johnson
@Sea	Wentz	Blount	Jeffery	Smith	Agholor	Ertz		Vaitai	Wisniewski	Kelce	Brooks	Johnson
@LAR	Wentz	Blount	Jeffery	Smith	Agholor	Ertz		Vaitai	Wisniewski	Kelce	Brooks	Johnson
@NYG	Foles	Blount	Jeffery	Smith	Agholor	Ertz		Vaitai	Warmack	Kelce	Brooks	Johnson
Oak	Foles	Ajayi	Jeffery	Smith	Agholor	Ertz		Vaitai	Warmack	Kelce	Brooks	Johnson
Dal	Foles	Blount	Jeffery	Smith		Ertz	Celek	Vaitai	Wisniewski	Kelce	Brooks	Johnson
						PLAY	OFFS					
Ati	Foles	Ajayi	Jeffery	Smith	Agholor	Celek		Vaitai	Wisniewski	Kelce	Brooks	Johnson
Min	Foles	Ajayi	Jeffery	Smith	Agholor	Ertz		Vaitai	Wisniewski	Kelce	Brooks	Johnson
@NE												

						DEFI	ENSE					
	DE	DT	DT	DE	OLB	MLB	OLB	CB	CB	CB/LB	S	S
@Was	Graham	Cox	Jernigan	Curry	Bradham	Hicks	Kendricks	Darby	Mills		Jenkins	McLeod
@KC	Graham	Cox	Jernigan	Curry	Bradham	Hicks	Kendricks	Mills	Watkins		Jenkins	McLeod
NYG	Graham	Cox	Jernigan	Curry	Bradham	Hicks		Mills	Douglas	Robinson	Jenkins	Maragos
@LAC	Graham	Allen	Jernigan	Curry	Bradham	Hicks	Kendricks	Mills	Douglas		Jenkins	McLeod
Ari	Graham	Allen	Jernigan	Curry	Bradham	Hicks	Kendricks	Mills	Douglas		Jenkins	McLeod
@Car	Graham	Cox	Jernigan	Curry	Bradham	Hicks		Mills	Douglas	Robinson	Jenkins	McLeod
Was	Graham	Cox	Jernigan	Curry	Bradham	Hicks	Goode	Mills	Robinson		Jenkins	McLeod
SF	Graham	Cox	Jernigan	Curry	Bradham	Walker	Kendricks	Mills	Robinson		Jenkins	McLeod
Den	Graham	Cox	Jernigan	Curry	Bradham	Walker	Kendricks	Mills	Robinson		Jenkins	McLeod
@Dal	Graham	Cox	Jernigan	Curry	Bradham		Kendricks	Mills	Darby	Robinson	Jenkins	McLeod
Chi	Graham	Cox	Jernigan	Curry	Bradham	Walker	Kendricks	Mills	Darby		Jenkins	McLeod
@Sea	Graham	Cox	Jernigan	Curry	Bradham		Kendricks	Mills	Darby	Robinson	Jenkins	McLeod
@LAR	Graham	Cox	Jernigan	Curry	Bradham		Kendricks	Mills	Darby	Robinson	Jenkins	McLeod
@NYG	Graham	Cox	Jernigan	Curry	Bradham	Goode	Kendricks	Mills	Darby		Jenkins	McLeod
Oak	Graham	Cox	Jernigan	Curry	Bradham	Ellerbe	Kendricks	Mills	Darby		Jenkins	McLeod
Dal	Long	Cox	Allen	Curry	Goode	Ellerbe	Kendricks	Douglas		Gerry	Jenkins	Graham
						PLAY	OFFS					
Atl	Graham	Cox	Jernigan	Curry	Bradham	Ellerbe	Kendricks	Mills	Darby		Jenkins	McLeod
Min	Graham	Cox	Jernigan	Curry	Bradham	Goode	Kendricks	Mills	Darby		Jenkins	McLeod
@NE												

2017 PARTICIPATION CHART

ispit. Jay. x <th< th=""><th>PLAYER</th><th>@Was</th><th>@KC</th><th>NYG</th><th>@LAC</th><th>Ari</th><th>@Car</th><th>Was</th><th>SF</th><th>Den</th><th>@Dal</th><th>Chi</th><th>@Sea</th><th>@LAR</th><th>@NYG</th><th>Oak</th><th>Dal</th><th>G/S</th><th>IA</th><th>DNP</th></th<>	PLAYER	@Was	@KC	NYG	@LAC	Ari	@Car	Was	SF	Den	@Dal	Chi	@Sea	@LAR	@NYG	Oak	Dal	G/S	IA	DNP
idea P	Agholor, Nelson	Р	Р	Р	WR	WR	WR	WR	WR	Р	Р	WR	WR	WR	WR	WR	Р	16/10		
Barner, Kenjen X X X P	Ajayi, Jay	Х	Х	Х	Х	Х	Х	Х	Х	Р	Р	Р	Р	Р	Р	RB	IA	7/1	1	
Barnet, Dorek P <	Allen, Beau	Р	Р	Р	DT	DT	Р	Р	Р	Р	P	IA	Р	Р	Р	Р	DT	15/3	1	
Besty, Will X <th< th=""><th>Barner, Kenjon</th><th>Х</th><th>Х</th><th>Х</th><th>Р</th><th>Р</th><th>Р</th><th>Р</th><th>Р</th><th>RB</th><th>Р</th><th>Р</th><th>Р</th><th>Р</th><th>Р</th><th>Р</th><th>Р</th><th>13/1</th><th></th><th></th></th<>	Barner, Kenjon	Х	Х	Х	Р	Р	Р	Р	Р	RB	Р	Р	Р	Р	Р	Р	Р	13/1		
Biosen, LeGarente 60 P RB P RB RB RB RB RB RB RB RB P RB P RB RB RB RB RB P	Barnett, Derek	Р	Р	Р	Р	Р	Р	Р	Р	Р	P	Р	Р	Р	Р	Р	IA	15/0	1	
Brandm, Nigel OLB <	Beatty, Will	Х	Х	Х	Х	Х	Х	Х	Х	Х	IA	IA	IA	IA	DNP	DNP	Р	1/0	4	2
Brans. Bryan X <t< th=""><th>Blount, LeGarrette</th><th>RB</th><th>Р</th><th>RB</th><th>Р</th><th>RB</th><th>RB</th><th>Р</th><th>RB</th><th>Р</th><th>RB</th><th>RB</th><th>RB</th><th>RB</th><th>RB</th><th>Р</th><th>RB</th><th>16/11</th><th></th><th></th></t<>	Blount, LeGarrette	RB	Р	RB	Р	RB	RB	Р	RB	Р	RB	RB	RB	RB	RB	Р	RB	16/11		
Broaks, Brandom R0	Bradham, Nigel	OLB	OLB	OLB	OLB	OLB	OLB	OLB	OLB	OLB	OLB	OLB	OLB	OLB	OLB	OLB	IA	15/15	1	
Burton, Trey P P P P P TE P IA P P P P TE TA T	Braman, Bryan				Х		Х								Р	Р	Р	-		
Celeba, Browni TE TE P	Brooks, Brandon									RG		RG						16/16		
Clament, Carey P	Burton, Trey																P	15/1	1	
Cox. Fielcher DT DT <thdt< th=""> DT DT</thdt<>	Celek, Brent																	-		
Curry, Vinny DE																		-		
Darby, Ronald CB IA P																				
Douglas, Rasul IA P CB CB CB CB P																		-		
Ellerte, Danell X <thx< th=""> X X</thx<>																		-		
Ellion, Jake X P <t< th=""><th></th><th></th><th></th><th></th><th></th><th></th><th></th><th></th><th></th><th></th><th></th><th></th><th></th><th></th><th></th><th></th><th></th><th></th><th></th><th></th></t<>																				
Elston, frae X <t< th=""><th></th><th></th><th></th><th></th><th></th><th></th><th></th><th></th><th></th><th></th><th></th><th></th><th></th><th></th><th></th><th></th><th></th><th>-</th><th></th><th>1</th></t<>																		-		1
Fritz, Zach TE TE TE TE TE TE TA TE TA TE TA TE TA P <t< th=""><th></th><th></th><th></th><th>•</th><th></th><th></th><th></th><th></th><th></th><th></th><th></th><th></th><th></th><th></th><th></th><th></th><th></th><th></th><th></th><th></th></t<>				•																
Folses, Naktan DNP DNP DNP DNP DNP P DNP																				
Gerry, Natham PS PS PS PS PS PS P																				
Gibson, Shelton IA IA <thia< th=""> IA IA</thia<>										•								-		9
Goods, Najee P DE	•										· ·									
Graham, Brandon DE DE <thde< th=""> DE DE</thde<>																		-		
Graham, Corey P <										-								-		
Grugier-Hill, Kamu P																		-		
Hamilton, Justin PS PS PS P P IA IA PS PS PS X <thx< th=""> X X X</thx<>																		-		
Hart, Taylor X <t< th=""><th></th><th></th><th></th><th></th><th></th><th></th><th></th><th></th><th></th><th></th><th></th><th></th><th></th><th></th><th></th><th></th><th></th><th>-</th><th></th><th></th></t<>																		-		
Hicks, Jordan MLB MLB MLB MLB MLB MLB MLB MLB IR IR </th <th></th> <th>-</th> <th></th> <th></th>																		-		
Hollins, Mack P <	· · · · ·																	-		
Jeffery, Alshon WR Johnson, Lane P <th></th> <th>-</th> <th></th> <th></th>																		-		
Jenkins, Matcolm S <th></th> <th></th> <th></th> <th></th> <th></th> <th></th> <th>-</th> <th></th> <th></th> <th>•</th> <th></th> <th></th> <th></th> <th></th> <th></th> <th></th> <th></th> <th>-</th> <th></th> <th></th>							-			•								-		
Jernigan, Tim DT	• •																	-		
Johnson, Lane RT NFI																		-		
Johnson, Marcus P IA P Decide Ca	e .																	-		
Jones, Donnie P <																				
Jones, Sidney NFI Loxoto, Rick		Р	Р	Р	Р	Р	Р	Р	Р	Р	Р	Р	Р	Р	Р	Р	Р	-		
Kendricks, Mychal OLB OLB OLB OLB OLB OLB P IA OLB OLD OLD OLD OLD OLD OLD		NFI	NFI	NFI	NFI	NFI	NFI	NFI	NFI	NFI	NFI	NFI	NFI	NFI	NFI	NFI	Р	-		
Long, Chris P <th< th=""><th></th><th>С</th><th>С</th><th>С</th><th>С</th><th>С</th><th>С</th><th>С</th><th>С</th><th>С</th><th>С</th><th>С</th><th>С</th><th>С</th><th>С</th><th>С</th><th>С</th><th>16/16</th><th></th><th></th></th<>		С	С	С	С	С	С	С	С	С	С	С	С	С	С	С	С	16/16		
Lovato, Rick P <t< th=""><th>Kendricks, Mychal</th><th>OLB</th><th>OLB</th><th>Р</th><th>OLB</th><th>OLB</th><th>Р</th><th>IA</th><th>OLB</th><th>OLB</th><th>OLB</th><th>OLB</th><th>OLB</th><th>OLB</th><th>OLB</th><th>OLB</th><th>OLB</th><th>15/13</th><th>1</th><th></th></t<>	Kendricks, Mychal	OLB	OLB	Р	OLB	OLB	Р	IA	OLB	OLB	OLB	OLB	OLB	OLB	OLB	OLB	OLB	15/13	1	
Maragos, Chris P P S P P P IR	Long, Chris	Р	Р	Р	Р	Р	Р	Р	Р	Р	Р	Р	Р	Р	Р	Р	DE	16/1		
McDougle, Dexter IA P P P P P P P P X	Lovato, Rick	Р	Р	Р	Р	Р	Р	Р	Р	Р	Р	Р	Р	Р	Р	Р	Р	16/0		
McLeod, Rodney S S IA S	Maragos, Chris	Р	Р	S	Р	Р	Р	IR	IR	IR	IR	IR	IR	IR	IR	IR	IR	6/1		
Means, Steven IA IA IA IA P P P IA IA IA P IA IA P 6/0 10 P Mills, Jalen CB IA	McDougle, Dexter	IA	Р	Р	Р	Р	Р	Р	Р	Р	X	Х	Х	X	Х	Х	Х	8/0	1	
Mills, Jalen CB	McLeod, Rodney	S	S	IA	S	S	S	S	S	S	S		S	S	S	S	IA	14/14	2	
Peters, Jason LT LT <th></th> <th>-</th> <th></th> <th></th>																		-		
Pumphrey, Donnel IA IR IR<																				
Qualts, Elijah IA P P P P IA																				
Robinson, Patrick P P CB P CB P <t< th=""><th></th><th></th><th></th><th></th><th></th><th></th><th></th><th></th><th></th><th></th><th></th><th></th><th></th><th></th><th></th><th></th><th></th><th></th><th></th><th></th></t<>																				
Seumalo, Isaac LG LG P IA IA P																				
Smallwood, Wendell P RB P RB IA IA RB P P IA IA IA IA RB P P IA IA IA IA RB P P IA IA IA IA P 8/3 8 9 Smith, Torrey WR WR WR P WR IA																				
Smith, Torrey WR WR P WR MR 16/14																				
Sproles, Darren P P IR	· · ·																	-		
Sturgis, Caleb P IR																				
Sudfeld, Nate PS PA	<u> </u>																			
Vaeao, Destiny P IA IA IA IA IA P																				
Vaitai, Halapoulivaati P P P P P P RT P LT L T L																				2
Walker, Joe PEPEPEPEPEPEPEPEMI BI MIBI PEMIBI A FIAT PEAT IR 12/3 3	· •																			
Warmack, Chance IA IA LG P P IA P P DNP P LG LG P 11/3 3 Watkins, Jaylen P CB IA IA IA P P P P P P P P P IA IA IA IA IA P <td< th=""><th></th><th>-</th><th></th><th></th><th></th><th></th><th></th><th></th><th></th><th></th><th></th><th></th><th></th><th></th><th>-</th><th></th><th></th><th></th><th></th><th>2</th></td<>		-													-					2
	· · · · · · · · · · · · · · · · · · ·																			
Wisniewski, Stefen P P P LG IA IA LG 14/11 2	WISHIEWSKI, STETEN				LU	LU	L0	LU	1 10	LU	LU	LU	LU	LU	IA	IA	LU	14/11	2	

POSITION - start **P** - played (did not start) **IA** - inactive **IR** - Injured Reserve **DNP** - dressed but did not play **PS** - practice squad member **NFI** - Reserve/Non-Football Injury **SUSP** - suspended **X** - not with team **EX** - roster exemption

2017 PARTICIPATION CHART

PLAYOFF PARTICIPATION

OFFENSE

PLAYER	Ati	Min	at NE	G/S	IA	DNP
Agholor, Nelson	WR	WR		2/2		
Ajayi, Jay	RB	RB		2/2		
Barner, Kenjon	Р	Р		2/0		
Beatty, Will	IA	IA		0/0	2	
Blount, LeGarrette	Р	Р		2/0		
Brooks, Brandon	RG	RG		2/2		
Burton, Trey	Р	Р		2/0		
Celek, Brent	TE	Р		2/1		
Clement, Corey	Р	Р		2/0		
Ertz, Zach	Р	TE		2/1		
Foles, Nick	QB	QB		2/2		
Gibson, Shelton	Р	Р		2/0		
Hollins, Mack	Р	Р		2/0		
Jeffery, Alshon	WR	WR		2/2		
Johnson, Lane	RT	RT		2/2		
Johnson, Marcus	IA	IA		0/0	2	
Kelce, Jason	С	С		2/2		
Seumalo, Isaac	Р	Р		2/0		
Smallwood, Wendell	IA	IA		0/0	2	
Smith, Torrey	WR	WR		2/2		
Sudfeld, Nate	DNP	Р		1/0		1
Vaitai, Halapoulivaati	LT	LT		2/2		
Warmack, Chance	Р	DNP		1/0		1
Wisniewski, Stefen	LG	LG		2/2		

SPECIAL TEAMS

PLAYER	Atl	Min	at NE	G/S	IA	DNP
Elliott, Jake	Р	Р		2/0		
Jones, Donnie	Р	Р		2/0		
Lovato, Rick	Р	Р		2/0		

PLAYER	Ati	Min	at NE	G/S	A	DNP
Allen, Beau	Р	Р		2/0		
Barnett, Derek	Р	Р		2/0		
Bradham, Nigel	OLB	OLB		2/2		
Braman, Bryan	Р	Р		2/0		
Cox, Fletcher	DT	DT		2/2		
Curry, Vinny	DE	DE		2/2		
Darby, Ronald	СВ	СВ		2/2		
Douglas, Rasul	Р	Р		2/0		
Ellerbe, Dannell	MLB	IA		1/1	1	
Gerry, Nathan	Р	Р		2/0		
Goode, Najee	Р	MLB		2/1		
Grugier-Hill, Kamu	Р	Р		2/0		
Graham, Brandon	DE	DE		2/2		
Graham, Corey	Р	Р		2/0		
Jenkins, Malcolm	S	S		2/2		
Jernigan, Tim	DT	DT		2/2		
Jones, Sidney	IA	IA		0/0	2	
Kendricks, Mychal	OLB	OLB		2/2		
Long, Chris	Р	Р		2/0		
McLeod, Rodney	S	S		2/2		
Means, Steven	IA	IA		0/0	2	
Mills, Jalen	СВ	СВ		2/2		
Qualls, Elijah	IA	IA		0/0	2	
Robinson, Patrick	Р	Р		2/0		
Vaeao, Destiny	IA	Р		1/0	1	
Watkins, Jaylen	Р	Р		2/0		

POSITION - startP - played (did not start)IA - inactiveIR -Injured ReserveDNP - dressed but did not playPS - practicesquad memberNFI - Reserve/Non-Football InjurySUSP -suspendedX - not with teamEX - roster exemption

DEFENSE

2017 SNAP COUNTS

	OFFENSE	@Was	@KC	NYG	@LAC	Ari	@Car	Was	SF	Den	@Dal	Chi	@Sea	@LAR	@NYG	Oak	Dal	Snaps	Pct
	TOTAL PLAYS	68	72	76	79	67	62	65	70	69	64	78	75	91	68	68	59	1131	
	Carson Wentz	68	72	76	79	67	62	65	61	55	64	67	75	68	IR	IR	IR	879	78%
8ĵ	Nick Foles	DNP	DNP	DNP	DNP	DNP	DNP	DNP	9	14	DNP	11	DNP	23	68	68	19	212	19%
	Nate Sudfeld	PS	PS	PS	PS	PS	PS	PS	PS	IA	IA	IA	IA	IA	DNP	DNP	40	40	4%
	LeGarrette Blount	23	6	22	26	26	30	25	35	16	30	37	14	15	17	12	19	353	31%
	Corey Clement	0	1	7	19	23	10	12	19	28	19	15	28	27	10	27	11	256	23%
	Jay Ajayi	Х	Х	Х	Х	Х	Х	Х	Х	17	13	22	31	43	35	28	IA	189	17%
8	Wendell Smallwood	15	14	43	35	IA	IA	24	13	6	IA	IA	IA	IA	IA	IA	22	172	15%
	Darren Sproles	33	50	5	IR	IR	IR	IR	IR	IR	IR	IR	IR	IR	IR	IR	IR	88	8%
	Kenjon Barner	Х	Х	Х	0	17	22	4	4	2	2	4	2	6	6	2	7	78	7%
	Donnel Pumphrey	IA	IR	IR	IR	IR	IR	IR	IR	IR	IR	IR	IR	IR	IR	IR	IR	0	0%
	Alshon Jeffery	60	61	67	68	53	56	53	48	49	47	67	70	86	61	63	18	927	82%
	Nelson Agholor	42	55	45	61	47	48	47	36	40	47	65	66	77	49	58	30	813	72%
WR	Torrey Smith	48	62	58	57	42	35	41	32	31	42	41	58	67	51	55	15	735	65%
3	Mack Hollins	5	17	8	9	14	9	8	18	30	10	38	17	38	13	9	44	287	25%
	Marcus Johnson	7	IA	7	9	14	6	10	21	20	13	IA	IA	IA	IA	IA	39	146	13%
	Shelton Gibson	IA	IA	IA	IA	IA	IA	IA	IA	IA	IA	4	0	0	0	IA	13	17	2%
	Zach Ertz	60	60	75	60	57	49	53	64	IA	60	65	45	IA	60	56	14	778	69 %
Ë.	Brent Celek	25	17	20	34	26	24	31	30	54	23	30	23	47	23	20	35	462	41%
	Trey Burton	14	14	19	9	16	13	16	21	47	13	IA	21	48	11	10	28	300	27%
	Jason Kelce	68	72	76	79	67	62	65	61	69	64	67	75	91	68	68	27	1079	95 %
	Brandon Brooks	68	72	76	79	67	62	65	70	55	64	78	75	91	68	68	19	1077	95 %
ш	Lane Johnson	68	72	76	79	33	IA	65	70	49	64	67	75	91	68	68	19	964	85%
	Halapoulivaati Vaitai	45	3	5	8	34	62	30	70	69	64	78	75	91	68	68	59	829	73%
NE	Stefen Wisniewski	0	0	44	49	42	62	65	69	69	64	75	75	31	IA	IA	51	696	62%
NSI	Jason Peters	31	72	75	79	67	62	36	IR	IR	IR	IR	IR	IR	IR	IR	IR	422	37%
OFFENSIVE LINE	Chance Warmack	IA	IA	32	30	25	0	IA	10	14	DNP	14	DNP	17	68	68	40	318	28%
•	Isaac Seumalo	68	72	0	IA	IA	8	0	9	25	1	13	0	44	4	0	40	284	25%
	Will Beatty	Х	Х	Х	Х	Х	X	Х	Х	Х	IA	IA	IA	IA	DNP	DNP	40	40	4%
	Taylor Hart	Х	Х	Х	Х	Х	X	Х	IA	IA	Х	Х	X	Х	Х	Х	Х	0	0%

	DEFENSE	@Was	@KC	NYG	@LAC	Ari	@Car	Was	SF	Den	@Dal	Chi	@Sea	@LAR	@NYG	Oak	Dal	Snaps	Pct
	TOTAL PLAYS	63	53	69	57	60	82	64	66	64	63	55	62	48	88	69	68	1031	
	Brandon Graham	43	38	46	44	43	62	44	44	40	44	34	47	36	63	38	IA	666	65%
	Fletcher Cox	43	44	17	IA	IA	65	51	45	39	46	35	51	37	70	62	3	608	59%
	Vinny Curry	37	33	46	30	34	40	27	32	34	34	26	35	30	46	51	43	578	56%
ш	Chris Long	26	20	27	21	29	41	38	33	35	31	27	26	18	39	42	42	495	48%
DEFENSIVE LINE	Tim Jernigan	40	32	50	42	46	25	17	29	20	30	26	31	30	41	33	IA	492	48%
VE	Derek Barnett	26	21	26	24	26	39	36	34	29	32	26	26	17	42	20	IA	424	41%
NSI	Beau Allen	25	15	50	38	26	41	21	29	30	15	IA	23	14	32	22	41	422	41%
	Destiny Vaeao	12	IA	IA	IA	IA	IA	22	17	28	20	23	13	9	23	7	56	230	22%
	Elijah Qualls	IA	9	14	13	14	IA	IA	IA	IA	IA	17	IA	IA	IA	IA	36	103	10%
	Steven Means	IA	IA	IA	4	3	1	IA	IA	IA	IA	6	IA	0	IA	IA	39	53	5%
	Justin Hamilton	PS	PS	PS	11	18	15	IA	IA	PS	PS	PS	PS	Х	Х	Х	Х	44	4%
	Bryan Braman	Х	Х	Х	Х	Х	Х	Х	Х	Х	Х	Х	X	Х	0	0	12	12	1%
	Nigel Bradham	63	53	69	57	45	78	64	66	54	63	44	62	48	88	69	IA	923	90%
	Mychal Kendricks	23	20	48	24	28	55	IA	52	47	56	38	53	38	61	54	15	612	59%
	Jordan Hicks	63	53	14	57	45	34	2	IA	IR	IR	IR	IR	IR	IR	IR	IR	268	26%
8	Najee Goode	0	1	12	0	8	5	49	1	13	0	17	18	0	8	9	59	200	19%
-	Joe Walker	0	0	3	0	0	13	11	29	15	20	8	IA	IA	0	IA	IR	99	10%
	Kamu Grugier-Hill	0	0	0	0	7	0	0	0	10	0	11	2	0	2	0	53	85	8%
	Dannell Ellerbe	X	Х	Х	X	Х	X	Х	Х	X	IA	IA	1	DNP	IA	27	48	76	7%
	Nathan Gerry	PS	PS	PS	PS	PS	PS	0	0	0	0	0	0	0	0	0	20	20	2%
	Malcolm Jenkins	63	53	69	57	60	82	64	66	54	63	44	62	48	88	69	6	948	92%
	Jalen Mills	63	53	69	57	58	81	64	61	64	63	44	60	48	85	62	IA	932	90%
	Rodney McLeod	63	12	IA	57	60	81	64	66	63	60	55	60	48	88	69	IA	846	82%
S	Patrick Robinson	52	32	61	32	46	80	46	18	51	43	38	32	48	47	42	42	710	69 %
ACI	Rasul Douglas	IA	39	69	57	20	56	28	30	37	0	11	1	0	IA	4	68	420	41%
	Ronald Darby	18	IA	IA	IA	IA	IA	IA	IA	IA	63	44	56	48	84	63	6	382	37%
ISI	Corey Graham	18	41	IA	IA	40	7	32	14	18	10	20	23	10	54	15	68	370	36%
DEFENSIVE BACKS	Jaylen Watkins	15	14	IA	IA	IA	IA	17	27	13	0	11	0	1	7	1	62	168	16%
	Chris Maragos	0	0	69	0	0	0	IR	IR	IR	IR	IR	IR	IR	IR	IR	IR	69	7%
	Dexter McDougle	IA	0	0	2	4	0	7	32	10	Х	Х	Х	Х	Х	Х	Х	55	5%
	Sidney Jones	NFI	NFI	NFI	NFI	NFI	NFI	NFI	NFI	NFI	NFI	NFI	NFI	NFI	NFI	NFI	29	29	3%
	Trae Elston	Х	Х	0	Х	Х	X	Х	Х	X	X	Х	X	Х	Х	Х	Х	0	0%

2017 SNAP COUNTS

SPECIAL TEAMS	@Was	@KC	NYG	@LAC	Ari	@Car	Was	SF	Den	@Dal	Chi	@Sea	@LAR	@NYG	Oak	Dal	Snaps	Pct
TOTAL PLAYS	26	30	28	27	28	32	32	32	36	26	23	22	36	32	27	20	457	
Grugier-Hill, Kamu	17	20	16	18	20	25	25	27	28	21	17	20	24	26	23	18	345	75%
Burton, Trey	18	19	16	17	20	23	24	24	28	19	IA	17	21	23	24	15	308	67%
Goode, Najee	17	19	16	17	20	23	7	22	23	19	15	16	20	21	21	17	293	64%
Clement, Corey	13	19	16	17	12	22	21	24	21	19	15	16	20	21	20	15	291	64%
Hollins, Mack	6	13	12	17	20	22	17	20	21	19	12	13	12	14	11	3	232	51%
Graham, Corey	13	10	IA	IA	11	10	17	15	11	11	13	11	16	15	17	11	181	40%
Gerry, Nathan	PS	PS	PS	PS	PS	PS	15	16	21	19	15	16	20	21	20	18	181	40%
Watkins, Jaylen	17	4	IA	IA	IA	IA	9	20	14	19	13	13	16	17	12	11	165	36%
Elliott, Jake	X	10	11	13	13	11	14	12	17	4	11	5	16	13	8	1	159	35%
Robinson, Patrick	5	12	11	14	15	14	12	1	10	7	6	11	13	11	10	4	156	34%
Celek, Brent	9	11	11	10	8	11	12	8	14	7	9	7	14	12	7	2	152	33%
Jones, Donnie	9	9	10	8	9	12	10	11	10	8	7	5	12	10	12	7	149	33%
Lovato, Rick	9	9	10	8	9	12	10	11	10	8	7	5	12	10	12	7	149	33%
Jenkins, Malcolm	10	10	11	11	8	12	9	11	11	9	7	6	14	10	6	0	145	32%
Allen. Beau	8	11	12	10	7	8	11	8	13	6	IA	6	15	11	7	3	136	30%
McDougle, Dexter	IA	11	16	16	20	22	21	16	13	X	X	X	X	X	X	X	135	30%
Walker, Joe	8	11	9	6	6	13	15	16	16	16	5	IA	IA	6	IA	IR	127	28%
Barner, Kenjon	X	X	X	8	10	9	11	11	12	9	8	10	11	10	8	9	126	28%
Maragos, Chris	20	24	15	20	21	26	IR	IR	IR	IR	IR	IR	IR	IR	IR	IR	126	28%
Ertz, Zach	8	11	11	10	8	10	9	8	IA	2	5	1	IA	0	0	0	83	18%
Douglas, Rasul	IA	7	2	1	2	0	1	0	6	7	7	5	8	IA	16	19	81	18%
Brooks, Brandon	5	5	6	6	6	5	7	5	8	2	5	2	8	6	4	0	80	18%
Vaitai, Halapoulivaati	5	5	6	6	6	5	7	5	8	2	5	2	8	6	4	0	80	18%
Barnett, Derek	4	6	5	4	2	5	4	3	6	5	3	9	12	5	3	IA	76	17%
Johnson, Lane	5	4	6	6	3	IA	7	5	5	2	5	2	8	6	4	0	68	15%
Seumalo, Isaac	5	5	6	IA	IA	5	7	5	8	2	5	2	8	6	4	0	68	15%
Braman, Bryan	X	X	X	X	X	X	X	X	X	X	X	X	X	26	23	18	67	15%
Curry, Vinny	3	5	5	4	2	5	4	4	5	3	3	4	7	5	20	3	64	14%
Mills, Jalen	4	6	6	4	2	4	4	3	5	5	3	4	8	6	0	IA	64	14%
Wisniewski, Stefen	5	5	6	6	6	5	7	5	8	2	5	2	2	IA	IA	0	64	14%
Graham, Brandon	4	5	6	4	2	4	4	3	5	4	3	4	7	5	2	IA	62	14%
Kendricks, Mychal	9	8	8	7	6	6	IA	0	0	2	1	3	9	0	0	2	61	13%
Bradham, Nigel	1	1	6	0	0	0	4	4	7	5	4	7	12	5	3	IA	59	13%
Johnson, Marcus	5	IA	4	5	9	3	10	8	8	7	IA	IA	IA	IA	IA	0	59	13%
Jernigan, Tim	4	4	5	4	2	3	3	3	3	3	3	4	6	5	3	IA	55	12%
McLeod, Rodney	7	2	IA	0	1	0	5	7	6	4	5	2	7	5	3	IA	54	12%
Means, Steven	IA	IA	IA	8	10	5	IA	IA	IA	IA	15	IA	7	IA	IA	5	50	11%
Smallwood, Wendell	8	10	0	2	IA	IA	4	7	5	IA	IA	IA	IA	IA	IA	0	47	10%
Gibson, Shelton	IA	IA	IA	IA	IA	IA	IA	, IA	IA	IA	7	8	9	8	IA	12	44	10%
Warmack, Chance	IA	IA	0	6	6	5	IA	0	3	DNP	5	DNP	6	6	4	0	41	9%
Long, Chris	1	6	0	0	1	0	4	3	5	4	0	0	2	0	0	3	29	6%
Hicks, Jordan	4	6	1	4	2	2	0	IA	IR	IR	IR	IR	IR	IR	IR	IR	19	4%
Vaeao, Destiny	2	IA	IA	IA	IA	IA	1	0	2	2	2	0	0	0	0	4	13	3%
Ellerbe, Dannell	X	X	X	X	X	X	X	X	X	IA	IA	4	DNP	IA	4	3	11	2%
Qualls, Elijah	IA	1	4	0	3	IA	IA	IA	IA	IA	0	IA	IA	IA	IA	3	11	2%
Sproles, Darren	4	5	2	IR	IR	IR	IR	IR	IR	IR	IR	IR	IR	IR	IR	IR	11	2%
Sturgis, Caleb	11	IR	IR	IR	IR	IR	IR	IR	IR	IR	IR	IR	IR	IR	IR	IR	11	2%
Darby, Ronald	2	IA	IA	IA	IA	IA	IA	IA	IA	2	1	0	3	1	0	0	9	2%
Elston, Trae	X	X	7	X	X	X	X	X	X	X	X	X	X	X	X	X	7	2%
Jones, Sidney	NFI	NFI	, NFI	NFI	NFI	NFI	NFI	NFI	NFI	NFI	NFI	NFI	NFI	 NFI	NFI	7	7	2%
Cox, Fletcher	1	0	1	IA	IA		0	0		1	1		2	0	0	0	6	1%
Hamilton, Justin	PS	PS	PS	0	0	4	IA	IA	PS	PS	PS	PS	X	X	X	X	4	1%
Smith, Torrey	0	0	2	0	0	0	0	0	0	0	0	0	0	0	0	0	2	1%
Sandi, roney		0	2		0		0	0	0	0	0		0	0	0	0	-	. 70

2017 SNAP COUNTS



PLAYOFF SNAP COUNTS

OFFENSE

	OFFENSE	Atl	Min	at NE	Snaps	Pct
	TOTAL PLAYS	67	65		132	
B	Nick Foles	67	62		129	98%
o,	Nate Sudfeld	DNP	3		3	2%
	Jay Ajayi	29	30		59	45%
	Corey Clement	16	21		37	28%
RB	LeGarrette Blount	20	11		31	23%
	Kenjon Barner	1	0		1	1%
	Wendell Smallwood	IA	IA		0	0%
	Alshon Jeffery	56	59		115	87 %
	Nelson Agholor	51	46		97	73%
۳	Torrey Smith	42	41		83	63%
>	Mack Hollins	16	15		31	23%
	Shelton Gibson	0	0		0	0%
	Marcus Johnson	IA	IA		0	0%
	Zach Ertz	59	53		112	85%
Ħ	Brent Celek	26	28		54	41%
	Trey Burton	14	13		27	20%
	Brandon Brooks	67	65		132	100%
	Lane Johnson	67	65		132	100%
	Jason Kelce	67	65		132	100%
K	Halapoulivaati Vaitai	67	65		132	100%
ENS	Stefen Wisniewski	66	65		131	99%
OFFENSIVE LINE	Isaac Seumalo	5	8		13	10%
	Chance Warmack	1	DNP		1	1%
	Will Beatty	IA	IA		0	0%

DEFENSE

	DEFENSE	Atl	Min	at NE	Snaps	Pct
	TOTAL PLAYS	63	67		130	
	Fletcher Cox	57	53		110	85%
	Brandon Graham	57	53		110	85%
	Vinny Curry	47	36		83	64%
W	Tim Jernigan	29	27		56	43%
	Chris Long	20	31		51	39%
SIV	Beau Allen	26	24		50	38%
DEFENSIVE LINE	Derek Barnett	16	33		49	38%
	Destiny Vaeao	IA	11		11	8%
	Bryan Braman	0	0		0	0%
	Steven Means	IA	IA		0	0%
	Elijah Qualls	IA	IA		0	0%
	Nigel Bradham	63	67		130	100%
	Mychal Kendricks	43	37		80	62%
8	Dannell Ellerbe	23	IA		23	18%
-	Najee Goode	2	6		8	6%
	Nathan Gerry	0	1		1	1%
	Kamu Grugier-Hill	0	0		0	0%
	Malcolm Jenkins	63	67		130	100%
	Rodney McLeod	63	67		130	100%
CKS	Jalen Mills	63	67		130	100%
BA	Ronald Darby	61	66		127	98%
IVE	Patrick Robinson	36	56		92	71%
DEFENSIVE BACKS	Corey Graham	24	35		59	45%
DEF	Rasul Douglas	0	0		0	0%
	Jaylen Watkins	0	0		0	0%
	Sidney Jones	IA	IA		0	0%

SPECIAL TEAMS	Atl	Min	at NE	Snaps	Pct
TOTAL PLAYS	22	21		43	
Burton, Trey	19	20		39	91%
Grugier-Hill, Kamu	17	15		32	74%
Braman, Bryan	17	14		31	72%
Clement, Corey	15	14		29	67 %
Gerry, Nathan	15	14		29	67 %
Goode, Najee	15	14		29	67 %
Graham, Corey	13	12		25	58%
Elliott, Jake	8	12		20	47 %
Jones, Donnie	7	9		16	37%
Lovato, Rick	7	9		16	37%
Robinson, Patrick	9	7		16	37%
Celek, Brent	6	8		14	33%
Douglas, Rasul	9	5		14	33%
Gibson, Shelton	8	6		14	33%
Allen, Beau	6	7		13	30%
Barner, Kenjon	8	5		13	30%
Hollins, Mack	6	6		12	28%
Jenkins, Malcolm	6	5		11	26%
Brooks, Brandon	4	6		10	23%
Johnson, Lane	4	6		10	23%
Seumalo, Isaac	4	6		10	23%
Vaitai, Halapoulivaati	4	6		10	23%
Watkins, Jaylen	4	6		10	23%
Wisniewski, Stefen	4	6		10	23%
McLeod, Rodney	4	5		9	21%
Barnett, Derek	4	3		7	16%
Bradham, Nigel	3	1		4	9%
Graham, Brandon	3	1		4	9%
Mills, Jalen	3	1		4	9%
Curry, Vinny	2	1		3	7%
Jernigan, Tim	2	1		3	7 %
Ellerbe, Dannell	2	IA		2	5%
Cox, Fletcher	1	0		1	2%
Darby, Ronald	1	0		1	2%
Ertz, Zach	1	0		1	2%
Long, Chris	1	0		1	2%

SPECIAL TEAMS

Reco Head			Doug Pederso	n
1/13	W	15-10	Atlanta	69,596
1/21	W	38-7	Minnesota	69,596
2/4			at New England	

<u>Rushing</u>	<u>No.</u>	<u>Yds</u>	<u>Avg.</u>	<u>Lg.</u>	<u>TD</u>
J.Ajayi	33	127	3.8	16	0
L.Blount	15	40	2.7	11t	2
C.Clement	3	25	8.3	14	0
N.Agholor	3	20	6.7	21	0
N.Foles	5	-2	-0.4	1	0
N.Sudfeld	3	-4	-1.3	-1	0
Team	62	206	3.3	21	2
Opponents	38	156	4.1	23	0

<u>Scoring</u>	<u>TD</u>	<u>Ru.</u>	<u>Rec.</u>	<u>Ret.</u>	<u>PAT</u>	<u>FG</u>	<u>2pt.</u>	<u>Saf.</u>	<u>Pts.</u>
J.Elliott	0	0	0	0	5/6	4/4	0		17
A.Jeffery	2	0	2	0			0		12
L.Blount	2	2	0	0			0		12
P.Robinson	1	0	0	1			0		6
T.Smith	1	0	1	0			0		6
Team	6	2	3	1	5/6	4/4	0		53
Opponents	2	0	2	0	2/2	1/1	0		17
2-Pt. Conversi	ions:	Tear	m 0/0,	Орро	onents	: 0/0			

Field Goals (Game-by-Game)

<u>1-19</u> <u>20-29</u> <u>30-39</u> <u>40-49</u>

2/2

2/2

0/0

0/0

0/0

5 54

1

1

1

1/1

1/1

<u>50+</u>

1/1

1/1

0/0 TB In20 Lg. Blk.

5 54 0

4 53

0

0

TEAM STATS	EAGLES	<u>0PP</u>
Total First Downs	49	41
Rushing	15	10
Passing	31	28
Penalty	3	3
3rd Down: Made/Att	16/27	10/26
3rd Down Pct.	59.3%	38.5%
4th Down: Made/Att	1/1	1/4
4th Down Pct.	100.0%	25.0%
Possession Avg.	33:05	26:55
Total Net Yards	790	614
Avg. Per Game	395.0	307.0
Total Plays	127	126
Avg. Per Play	6.2	4.9
Net Yards Rushing	206	156
Avg. Per Game	103.0	78.0
Total Rushes	62	38
Net Yards Passing	584	458
Avg. Per Game	292.0	229.0
Sacked/Yards Lost	2/14	4/23
Gross Yards	598	481
Attempts/Completions	63/49	84/50
Completion Pct.	77.8%	59.5%
Had Intercepted	0	2
Punts/Average	6/42.2	9/38.7
Net Punting Avg.	38.8	35.3
Penalties/Yards	8/79	6/92
Fumbles/Ball Lost	4/2	1/1
Touchdowns	6	2
Rushing	2	0
Passing	3	2
Returns	1	0

Score By Period	<u>Q1</u>	<u>Q2</u>	<u>Q3</u>	<u>Q4</u>	<u>0T</u>	<u>Pts.</u>
Team	7	26	10	10	0	53
Opponents	10	7	0	0	0	17

<u>Receiving</u>	<u>No.</u>	<u>Yds</u>	<u>Avg.</u>	<u>Lg.</u>	<u>TD</u>
Z.Ertz	11	125	11.4	36	0
A.Jeffery	9	146	16.2	53t	2
T.Smith	8	108	13.5	41t	1
N.Agholor	6	83	13.8	42	0
J.Ajayi	6	70	11.7	32	0
C.Clement	6	39	6.5	11	0
T.Burton	1	12	12.0	12	0
M.Hollins	1	9	9.0	9	0
B.Celek	1	6	6.0	6	0
Team	49	598	12.2	53t	3
Opponents	50	481	9.6	33	2

Interceptions	<u>No.</u>	<u>Yds</u>	<u>Avg.</u>	<u>Lg.</u>	<u>TD</u>
P.Robinson	1	50	50.0	50t	1
C.Graham	1	0	0.0	0	0
Team	2	50	25.0	50t	1
Opponents	0	0			0

Sacks D.Barnett 1.0, N.Bradham 1.0, F.Cox 1.0, R.McLeod 1.0, Team: 4.0, Opponents: 2.0

Fumbles Lost: J.Ajayi 1, B.Braman 1, Total: 2 Opp. Recoveries: C.Long 1, Total: 1

Passing	<u>Att.</u>	<u>Cmp.</u>	<u>Yds.</u>	<u>Cmp.%</u>	<u>Yds./Att.</u>	<u>TD</u>	<u>TD%</u>	<u>Int.</u>	<u>Int.%</u>	Lg	<u>Sack</u>	<u>Lost</u>	<u>Rat.</u>
N.Foles	63	49	598	77.8%	9.5	3	4.8%	0	0.0%	53t	2	14	122.1
Team	63	49	598	77.8%	9.5	3	4.8%	0	0.0%	53t	2	14	122.1
Opponents	84	50	481	59.5 %	5.7	2	2.4%	2	2.4%	33	4	23	73.6

12	0	Opponents	0/	/0	0	/0	1/	1	
9	0								
6	0	Punting	<u>No.</u>	<u>Yd</u>	<u>s</u> ,	<u>Avg.</u>	<u>Ne</u>	t	
3t	3	D.Jones	6	25	3	42.2	38.	8	
33	2	Team	6	25	3	42.2	38.	8	
		Opponents	9	34	8	38.7	35.	3	
.g.	TD								
		Punt Returns	s <u>Re</u>	<u>t.</u>	FC	Yds	<u>A</u>	/g.	
ōOt	1	K.Barner	1		/	10	10) (
0	0	N.Darner			4	10		J.U	J

Elliott: (53G, 37G, 21G) (38G)

0/0

0/0

Opps: (33G) ()

Field Goals

J.Elliott

Team

Punt Returns	<u>ket.</u>	<u>FC</u>	<u>ras</u>	<u>Avg.</u>	<u>Lg.</u>	<u>עו</u>
K.Barner	1	4	10	10.0	10	0
B.Braman	1	0	0	0.0	0	0
Team	2	4	10	5.0	10	0
Opponents	0	5	0	0	0	0

Kick Returns	<u>No.</u>	<u>Yds</u>	<u>Avg.</u>	<u>Lg.</u>	<u>TD</u>
K.Barner	1	26	26.0	26	0
C.Clement	1	22	22.0	22	0
Team	2	48	24.0	26	0
Opponents	2	31	15.5	23	0

		DE	FEN	SIVE	STA [®]	TISTI	CS			
<u>Player</u>	<u>Total</u>	<u>Solo</u>	<u>Asst.</u>	<u>TFL</u>	<u>Sacks</u>	QBP/H	<u>INT</u>	<u>KD</u>	<u>FF</u>	<u>FR</u>
Darby	19	14	5	1	0.0	0	0	5	0	0
Jenkins	15	12	3	1	0.0	2	0	0	0	0
Kendricks	15	12	3	0	0.0	0	0	1	0	0
McLeod	12	11	1	1	1.0	1	0	2	0	0
Cox	11	9	2	2	1.0	5	0	0	0	0
C.Graham	8	7	1	0	0.0	0	1	1	0	0
Bradham	6	5	1	1	1.0	0	0	1	0	0
Mills	6	5	1	0	0.0	0	0	4	0	0
Curry	5	3	2	0	0.0	7	0	0	0	0
Robinson	4	1	3	0	0.0	0	1	1	0	0
Ellerbe	3	3	0	0	0.0	0	0	0	0	0
Long	3	3	0	0	0.0	10	0	0	0	1
B.Graham	3	2	1	0	0.0	7	0	0	0	0
Jernigan	3	1	2	0	0.0	0	0	0	0	0
Barnett	2	2	0	0	1.0	7	0	0	1	0
Goode	2	2	0	0	0.0	0	0	0	0	0
Allen	2	1	1	0	0.0	1	0	0	0	0
Vaeao	1	1	0	0	0.0	0	0	0	0	0
Totals	120	94	26	6	4.0	40	2	15	1	1
*Tackle tota	ls alre	ady fa	ctor in	sack	s and T	FLs; Q	BP/H	= QB F	Pressu	res +

DEFENSIVE SINGLE-GAME BESTS

TACKLES	2 players tied with 10
Darby vs. Atl. (1/13); Kend	ricks vs. Min. (1/21)
TACKLES FOR LOSS	2 by Cox vs. Atl. (1/13)
SACKS	4 players tied with 1.0
Barnett vs. Min. (1/21), Br. Atl. (1/13); McLeod vs. Atl.	adham vs. Atl. (1/13); Cox vs. (1/13)
PASSES DEFENSED	4 by Darby vs. Min. (1/21)
INTERCEPTIONS	2 players tied with 1
C.Graham vs. Min. (1/21),	Robinson vs. Min. (1/21)
FORCED FUMBLES	1 by Barnett vs. Min. (1/21)
	1 by Long vs. Min. (1/21)
FUMBLE RECOVERIES	T Dy LUIIY VS. MIII. (1/21)

Hits

SACKS (4)		FUMBLE RECOVER	IES (1)	INTERCEPTION	S (2)	SPECIAL TEA	
Derek Barnett	1.0	Chris Long	1	Corey Graham	1	TACKLES (3	3)
Nigel Bradham	1.0	-		Patrick Robinson	1	Najee Goode	2
Fletcher Cox	1.0	FORCED FUMBL	ES (1)			Corey Graham	1
Rodney McLeod	1.0	Derek Barnett	1				

GAME-BY-GAME TEAM STATS

OFF		1/13	1/21			DEFE		1/13	1/21		
OFFENSE		Atl	Min	Totals		DEFENSE		Atl	Min	Totals	
ш	JetoT	22	27	49		ш́.	letoT	19	22	41	
irst [ysny	8	2	15		irst C	ysny	9	4	10	
First Downs	sseq	12	19	31		First Downs	sseq	11	17	28	
s	Pen	2	1	с	1	s	neq	2	H	m	
3rd	vnoj	9	10	16 2		3rd	vnoj	4	9	10	
3rd Down	#A 1≏Ω	13 .4	14 .7	27 .5		3rd Down	₩ 19	13 .3	13 .4	26 .3	
	Pct	.462	.714 (.593			Pct	308	.462 (.385	
4th Dn.	vnoJ #A	1 1	0 0	1		4th Dn.	vnoJ #A	1 2	0 2	1 4	
. Time	ssod	32:06	34:04	33:05		. Time	ssoq	27:54	25:56	26:55	
Tota	syal	63	64	127		Tota	svelq	59	67	126	
al Net Yds	sbraf	334	456	790	395.0	al Net Yds	sbreY	281	333	614	
/ds	€л₩	5.3	7.1	6.2		/ds	ρνΑ	4.8	5.0	4.9	ĺ
2	ĦА	32	30	62		R	11 A	20	18	38	
Rushing	sbreY	96	110	206	103.0	Rushing	sbreY	86	70	156	
6	βνΑ	3.0	3.7	3.3	_	6	ρνΑ	4.3	3.9	4.1	
	j∍N	238	346	584			^j 9N	195	263	458	
	syses			7			syses	с	1	4	
	sbraf	8	9	14			sbreY	15	8	23	
Passing	รรงาอ	246	352	598	292.0	Passing	ssorð	210	271	481	
bu	ĦА	30	33	63	0.	ing	ĦА	36	48	84	
	ძლიე	23 .	26 .	49 .			ძლიე	22 .	28 .	50 .	
	Ъ¢	.767	.788	.778			Ъ¢	.611	.583	.595	
	TNI	0	0	0		-	TNI	0	2	2	
Pu	0N	3 41	3 40	6 42		Pu	0N	6 33	3 48	6 38	
Punting	б∧∀	41.0 3/	43.3 4;	42.2 38		Punting	б∧∀	33.8 3.	48.3 38	38.7 3	
	19N	34.3 4	43.3 4	38.8 8			19N	33.8 4	38.3 2	35.3 6	
Penalty	oN Yards	4 24	4 55	8 79		Penalty	oN sbreY	4 73	2 19	5 92	
	oN	4	0	4			٥N	0	9 1	1	
Fumble	tsoj	2	0	2		Fumble	teoj	0	1	1	
	٥N	£	2	5		Red	٥N	£	e	9	
Red Zone	0 T	1	2	с		Red Zone	0 T	1	0	-	
	ysny 94	2 1	0 1	2 2			ysny 97	1 0	0	1 0	
TDs	sseq	0	m	m		TDs	sseq	1		2	
	fэЯ	0	1	-			fэЯ	0	0	0	

2017 POSTSEASON GAME-BY-GAME STATS



			EAGLES GA	ME-BY-GAN	IE INDIVIDU	AL LEADERS		
<u>Date</u>	<u> Opp</u>	Pass Yds.	Rushing Yds.	Receptions	Receiving Yds.	<u>Touchdowns</u>	<u>Sacks</u>	<u>Tackles</u>
1/13	Atl	N.Foles - 246	J.Ajayi - 54	C.Clement - 5	A.Jeffery - 61	L.Blount - 1	3 Players - 1.0	R.Darby 10
1/21	Min	N.Foles - 352	J.Ajayi - 73	Z.Ertz - 8	Z.Ertz - 93	A.Jeffery - 2	D.Barnett - 1.0	M.Kendricks 10

	OPPONENT GAME-BY-GAME INDIVIDUAL LEADERS												
<u>Date</u>	<u>Opp</u>	<u>Pass Yds.</u>	<u>Rushing Yds.</u>	Receptions	Receiving Yds.	<u>Touchdowns</u>	<u>Sacks</u>	<u>Tackles</u>					
1/13	Atl	M.Ryan - 210	T.Coleman - 79	J.Jones - 9	J.Jones - 101	D.Freeman - 1	T.McKinley - 1.0	R.Alford - 8					
1/21	Min	C.Keenum - 271	J.McKinnon - 40	J.McKinnon - 11	J.McKinnon - 86	K.Rudolph - 1	D.Hunter - 1.0	4 Players - 6					

	EAGLES THIRD-AND														
<u>Date</u>	<u>te</u> <u>Opponent</u> <u>1</u> <u>2</u> <u>3</u> <u>4</u> <u>5</u> <u>6</u> <u>7</u> <u>8</u> <u>9</u> <u>10+</u> <u>Total</u>														
1/13	Atl	0-0	1-2	2-3	0-1	0-1	0-0	2-3	1-1	0-0	0-2	6-13			
1/21	Min	1-1	0-0	1-1	1-2	2-2	2-2	0-1	1-1	0-0	2-4	10-14			
Totals:		1-1	1-2	3-4	1-3	2-3	2-2	2-4	2-2	0-0	2-6	16-27			
		100.0	50.0	75.0	33.3	66.7	100.0	50.0	100.0		33.3	59.3			

	OPPONENTS THIRD-AND												
<u>Date</u>	<u>Opponent</u>	<u>1</u>	<u>2</u>	<u>3</u>	<u>4</u>	<u>5</u>	<u>6</u>	<u>7</u>	<u>8</u>	<u>9</u>	<u>10+</u>	<u>Total</u>	
1/13	Atl	0-0	0-0	1-1	0-1	1-2	1-3	0-0	0-1	0-1	1-4	4-13	
1/21	Min	0-0	1-2	1-1	0-0	0-1	1-3	0-1	0-1	1-1	2-3	6-13	
Totals		0-0	1-2	2-2	0-1	1-3	2-6	0-1	0-2	1-2	3-7	10-26	
			50.0	100.0	00.0	33.3	33.3	00.0	00.0	50.0	42.9	38.5	



				E/	AGL	.ES G	AME-	BY-GA	ME	DRIV	ES				
							<u>Dri</u>	ves Ende	ed By	<u>.</u>			Points	Points	Drive
Date	Opponent	<u>Quarterback</u>	<u>Drives</u>	<u>TD</u>	<u>FG</u>	<u>MFG</u>	<u>Punt</u>	<u>Down</u>	<u>INT</u>	<u>FUM</u>	<u>Safety</u>	<u>Clock</u>	Yielded	Per Drive	Efficiency
1/13	Atl	Foles	9	1	3	0	3	0	0	1	0	1	15	1.67	44.4
1/21	Min	Foles	9	4	1	0	3	0	0	0	0	1	31	3.44	55.6
							T0 ⁻	TALS							
		Foles	18	5	4	0	6	0	0	1	0	2	46	2.56	50.0
		TEAM	18	5	4	0	6	0	0	1	0	2	46	2.56	50.0

			(OPP	ON	ENT	5 GAM	E-BY-	GAM	E DR	IVES				
							Dri	ves Ende	ed By	<u></u>			Points	Points	Drive
Date	<u>Opponent</u>	Quarterback	<u>Drives</u>	TD	FG	<u>MFG</u>	<u>Punt</u>	<u>Down</u>	<u>INT</u>	FUM	<u>Safety</u>	<u>Clock</u>		Per Drive	
1/13	Atl	Ryan	9	1	1	0	6	1	0	0	0	0	10	1.11	22.2
1/21	Min	Keenum	9	1	0	0	3	2	2	1	0	0	7	0.78	11.1
							TO.	TALS							
		Opponents	18	2	1	0	9	3	2	1	0	0	17	0.94	16.7

	TAKEAWAYS												
<u>Date</u>	Opponent	Turnover	<u>Starting</u> <u>L.O.S.</u>	<u>Point of</u> <u>Turnover</u>	<u>Resulting</u> <u>L.O.S</u>	<u>Quarter</u>	Result (Points)						
1/13	Atl	NONE											
1/21	Min	+ P.Robinson INT (C.Keenum)	MIN 43	50		1	Touchdown (7)						
		*C.Long FR (D.Barnett FF of C.Keenum)	PHI 16	PHI 24	PHI 24	2	Touchdown (7)						
		*C.Graham INT (C.Keenum)	PHI 15	PHI 7	PHI 7	4	Clock (0)						
Totals: 3 takeaways resulting in 14 points													
L.O.S	L.O.S Line of scrimmage, * - Red zone play, + - Touchdown return, (ST) - Special teams play, (TB) - Touchback, (OFF) - Offensive Recovery												

		GIVEAV	VAYS								
<u>Date</u>	<u>Opponent</u>	Turnover	Starting L.O.S.	<u>Point of</u> <u>Turnover</u>	<u>Resulting</u> <u>L.O.S</u>	<u>Quarter</u>	<u>Result (Points)</u>				
1/13	Atl	J.Ajayi FUM (FF by R.Allen, FR by K.Neal)	ATL 33	ATL 27	ATL 26	1	Field Goal (3)				
		(ST) - B.Braman muffed punt		PHI 18	PHI 18	2	Touchdown (7)				
1/21	Min	NONE									
Totals:	Fotals: 2 giveaways resulting in 10 points										
L.0.S	Line of scrim	mage, * - Red zone play, + - Touchdown return, (ST	- Special te	ams play, (TE) - Touchbacl	<, (OFF) - 0	ffensive Recovery				

	RED ZONE												
<u>Team</u>	<u>Total</u>	TD	<u>FG</u>	MFG	<u>Dwn.</u>	<u>Fbl.</u>	<u>INT</u>	<u>Clk.</u>	Pnt.	<u>TD%</u>	Score%		
EAGLES	5	3	2	0	0	0	0	0	26	60.0	100.0		
Opponents	6	1	1	0	2	1	1	0	10	16.7	33.3		
				GO.	AL-T	0-G	0						
<u>Team</u>	<u>Total</u>	<u>TD</u>	<u>FG</u>	MFG	<u>Dwn.</u>	<u>Fbl.</u>	<u>INT</u>	<u>Clk.</u>	Pnt.	<u>TD%</u>	Score%		
EAGLES	2	2	0	0	0	0	0	0	13	100.0	100.0		
Opponents	3	1	0	0	2	0	0	0	7	33.3	33.3		

EAGL	ES WI	EEKL	NFL	RAN	KINGS	5
	<u>0</u>	FFENS		D	EFENS	<u>E</u>
<u>Week</u>	<u>Rush</u>	Pass	<u>Total</u>	<u>Rush</u>	<u>Pass</u>	<u>Total</u>
Divisional	8th	8th	7th	5th	t-2nd	3rd
Conference	7th	5th	3rd	2nd	5th	2nd

MOST FIRST	DOWN	S EAR	NED
<u>Player</u>	<u>Rush</u>	<u>Rec.</u>	<u>Total</u>
Jay Ajayi	5	3	8
Alshon Jeffery		8	8
Zach Ertz		7	7
Corey Clement	3	3	6
Torrey Smith		6	6
LeGarrette Blount	5		5
Nelson Agholor	1	3	4
Trey Burton		1	1

REPL	AY CHALLI	ENGES
	<u>Challenges</u>	No. Overturned
EAGLES	1	1
Opponents	0	0

LC	NGEST DRIV	'ES		
	EAGLES	OPPONENTS		
MOST PLAYS:	14 2x-vs. Atl. (1/13) 14-86-6:44 Touchdown	14 vs. Atl. (1/13) 14-74-5:04 Downs		
	14-80-7:57 Field Goal			
MOST YARDS:	92 vs. Min. (1/21) 12-92-7:11 Touchdown	75 2x-vs. Min. (1/21 9-75-4:46 Touchdown		
		11-75-3:47 Downs		
MOST TIME:	7:11 vs. Min. (1/21) 12-92-7:11 Touchdown	6:03 vs. Min. (1/21) 11-61-6:03 Fumble		
LONGEST	ТОИСНОО	'N DRIVES		
	EAGLES	OPPONENTS		
MOST PLAYS:	14 vs. Atl. (1/13) 14-86-6:44	9 vs. Min. (1/21) 9-75-4:46		
MOST YARDS:	92 vs. Min. (1/21) 12-92-7:11	75 vs. Min. (1/21) 9-75-4:46		
MOST TIME:	7:11	4:46		

PENALTY BREA	KDOWN	
Type of Penalty (Yards Lost)	<u>Phi.</u>	<u> Opp.</u>
Total Penalties	8 (79)	6 (92)
Offensive	2 (15)	1 (5)
Defensive	4 (34)	4 (72)
Special Teams	2 (30)	1 (15)
First Downs Given Up by Penalty	3	3

2017 POSTSEASON 20+ YARD PLAYS



DIVISIONAL - EAGLES vs. FALCONS (1/13)

EAGLES: 3 pass, 1 rush									
Description	<u>Run</u>	Pass							
Nick Foles to Jay Ajayi		32							
Nelson Agholor run	21								
Nick Foles to Alshon Jeffery		21							
Nick Foles to Torrey Smith		20							
FALCONS: 3 pass, 1 rush									
Description	<u>Run</u>	Pass							
Matt Ryan to Mohamed Sanu		24							
T : O									
Tevin Coleman run	23								
Natt Ryan to Julio Jones	23	21							

CHAMPIONSHIP - EAGLES vs. VIKINGS (1/21)

EAGLES: 4 pass, 0 rush									
Description	<u>Run</u>	Pass							
Nick Foles to Alshon Jeffery		53T							
Nick Foles to Nelson Agholor		42							
Nick Foles to Torrey Smith		41T							
Nick Foles to Zach Ertz		36							
VIKINGS: 3 pass, 0 rush									
Description	<u>Run</u>	Pass							
Case Keenum to Jarius Wright		33							
Case Keenum to Kyle Rudolph		25T							
Case Keenum to Stefon Diggs		22							

2017 REGULAR-SEASON STATS

		: 13-3 ach:	Doug Pederso	n
9/10	W	30-17	at Washington	78,685
9/17	L	20-27	at Kansas City	74,971
9/24	W	27-24	N.Y. Giants	69,596
10/1	W	26-24	at L.A. Chargers	25,374
10/8	W	34-7	Arizona	69,596
10/12	W	28-23	at Carolina	74,373
10/23	W	34-24	Washington	69,596
10/29	W	33-10	San Francisco	69,596
11/5	W	51-23	Denver	69,596
11/19	W	37-9	at Dallas	93,247
11/26	W	31-3	Chicago	69,596
12/3	L	10-24	at Seattle	69,075
12/10	W	43-35	at L.A. Rams	67,752
12/17	W	34-29	at N.Y. Giants	76,896
12/25	W	19-10	Oakland	69,596
12/31	L	0-6	Dallas	69,596

TEAM STATS	EAGLES	<u>0PP</u>
Total First Downs	338	272
Rushing	108	62
Passing	193	177
Penalty	37	33
3rd Down: Made/Att	96/230	66/205
3rd Down Pct.	41.7%	32.2%
4th Down: Made/Att	17/26	4/18
4th Down Pct.	65.4%	22.2%
Possession Avg.	32:41	27:19
Total Net Yards	5852	4904
Avg. Per Game	365.8	306.5
Total Plays	1073	976
Avg. Per Play	5.5	5.0
Net Yards Rushing	2115	1267
Avg. Per Game	132.2	79.2
Total Rushes	473	337
Net Yards Passing	3737	3637
Avg. Per Game	233.6	227.3
Sacked/Yards Lost	36/230	38/246
Gross Yards	3967	3883
Attempts/Completions	564/341	601/363
Completion Pct.	60.5%	60.4%
Had Intercepted	9	19
Punts/Average	68/44.6	83/44.9
Net Punting Avg.	40.6	39.6
Penalties/Yards	116/962	101/917
Fumbles/Ball Lost	25/11	19/12
Touchdowns	53	34
Rushing	9	7
Passing	38	24
Returns	6	3

						1
Score By Period	<u>Q1</u>	<u>Q2</u>	<u>Q3</u>	<u>Q4</u>	<u>0T</u>	<u>Pts.</u>
Team	106	118	107	126	0	457
Opponents	48	81	63	103	0	295

RushingNo.YdsL.Blount173766J.Ajayi70408C.Clement74321C.Wentz64299W.Smallwood47174D.Sproles1561K.Barner1657N.Sudfeld122N.Agholor17N.Foles113T.Smith1-3Team4732115Opponents3371267ReceivingNo.YdsZ.Ertz74824N.Agholor62768A.Jeffery57789T.Smith36430T.Burton23248M.Hollins16226B.Celek13103C.Clement10123J.Ajayi1091L.Blount850D.Sproles773K.Barner556M.Johnson545S.Gibson211Team3413967Opponents3633883InterceptionsNo.YdsP.Robinson436R.Darby342C.Graham27M.Jenkins20Team19278Opponents943R.Douglas27M.Jenkins20Team19278Opponents943R	<u>Avg.</u>	<u>Lg.</u>	TD								
J.Ajayi70408C.Clement74321C.Wentz64299W.Smallwood47174D.Sproles1561K.Barner1657N.Sudfeld122N.Agholor17N.Foles113Team4732115Opponents3371267ReceivingNo.YdsZ.Ertz74824N.Agholor62768A.Jeffery57789T.Smith36430T.Burton23248M.Hollins16226B.Celek13103C.Clement10123J.Ajayi1091L.Blount850D.Sproles773K.Barner556M.Johnson545S.Gibson211Team3413967Opponents3633883InterceptionsNo.YdsP.Robinson436R.Darby342C.Graham27M.Jenkins20Team19278Opponents943R.Douglas27M.Jenkins20T.Smith10, M.JenkinsP.Robinson 1.0, J.Harwirgan10, M.JenkinsP.Robinson 1.0, J.Harwirgan2, M.K.N.Bradham 1.0, M.JenkinsP.Robinson 1.0, M.Jenkins<	<u>Avg.</u> 4.4	<u>Ly.</u> 68	2								
C.Clement 74 321 C.Wentz 64 299 W.Smallwood 47 174 D.Sproles 15 61 K.Barner 16 57 N.Sudfeld 1 22 N.Agholor 1 7 N.Foles 11 3 T.Smith 1 -3 Team 473 2115 Opponents 337 1267 Receiving No. Yds Z.Ertz 74 824 N.Agholor 62 768 A.Jeffery 57 789 T.Smith 36 430 T.Burton 23 248 M.Hollins 16 226 B.Celek 13 103 W.Smallwood 13 103 W.Smallwood 13 103 C.Clement 10 123 J.Ajayi 10 91 L.Blount 8	5.8	71	1								
C.Wentz 64 299 W.Smallwood 47 174 D.Sproles 15 61 K.Barner 16 57 N.Sudfeld 1 22 N.Agholor 1 7 N.Foles 11 3 T.Smith 1 -3 Team 473 2115 Opponents 337 1267 Receiving No. Yds Z.Ertz 74 824 N.Agholor 62 768 A.Jeffery 57 789 T.Smith 36 430 T.Burton 23 248 M.Hollins 16 226 B.Celek 13 103 C.Clement 10 123 J.Ajayi 10 91 L.Blount 8 50 D.Sproles 7 73 K.Barner 5 56 M.Johnson 5 45	4.3	28	4								
W.Smallwood 47 174 D.Sproles 15 61 K.Barner 16 57 N.Sudfeld 1 22 N.Agholor 1 7 N.Foles 11 3 T.Smith 1 -3 Team 473 2115 Opponents 337 1267 Receiving No. Yds Z.Ertz 74 824 N.Agholor 62 768 A.Jeffery 57 789 T.Smith 36 430 T.Burton 23 248 M.Hollins 16 226 B.Celek 13 103 C.Clement 10 123 J.Ajayi 10 91 L.Blount 8 50 D.Sproles 7 73 K.Barner 56 45 S.Gibson 2 11 Team 341 3967	4.3	24	4								
D.Sproles 15 61 K.Barner 16 57 N.Sudfeld 1 22 N.Agholor 1 7 N.Foles 11 3 T.Smith 1 -3 Team 473 2115 Opponents 337 1267 Receiving No. Yds Z.Ertz 74 824 N.Agholor 62 768 A.Jeffery 57 789 T.Smith 36 430 T.Burton 23 248 M.Hollins 16 226 B.Celek 13 103 C.Clement 10 123 J.Ajayi 10 91 L.Blount 8 50 D.Sproles 7 73 K.Barner 5 56 M.Johnson 5 45 S.Gibson 2 11 Team 343 363	3.7	26	1								
K.Barner 16 57 N.Sudfeld 1 22 N.Agholor 1 7 N.Foles 11 3 T.Smith 1 -3 Team 473 2115 Opponents 337 1267 Receiving No. Yds Z.Ertz 74 824 N.Agholor 62 768 A.Jeffery 57 789 T.Smith 36 430 T.Burton 23 248 M.Hollins 16 226 B.Celek 13 103 C.Clement 10 123 J.Ajayi 10 91 L.Blount 8 50 D.Sproles 7 73 K.Barner 5 56 M.Johnson 5 45 S.Gibson 2 11 Team 341 3967 Opponents 363 3883 </td <td>4.1</td> <td>12</td> <td>0</td>	4.1	12	0								
N.Sudfeld 1 22 N.Agholor 1 7 N.Foles 11 3 T.Smith 1 -3 Team 473 2115 Opponents 337 1267 Receiving No. Yds Z.Ertz 74 824 N.Agholor 62 768 A.Jeffery 57 789 T.Smith 36 430 T.Burton 23 248 M.Hollins 16 226 B.Celek 13 103 C.Clement 10 123 J.Ajayi 10 91 L.Blount 8 50 D.Sproles 7 73 K.Barner 5 56 M.Johnson 5 45 S.Gibson 2 11 Team 341 3967 Opponents 363 3883 Interceptions No. Yds P.Robinson 4 36 R.McLeod 3 42 C.Graham 2 7 M.Jenkins 2 0 Team 19 278 Opponents	3.6	18	1								
N.Agholor 1 7 N.Foles 11 3 T.Smith 1 -3 Team 473 2115 Opponents 337 1267 Receiving No. Yds Z.Ertz 74 824 N.Agholor 62 768 A.Jeffery 57 789 T.Smith 36 430 T.Burton 23 248 M.Hollins 16 226 B.Celek 13 103 C.Clement 10 123 J.Ajayi 10 91 L.Blount 8 50 D.Sproles 7 73 K.Barner 5 56 M.Johnson 5 45 S.Gibson 2 11 Team 341 3967 Opponents 363 3883 Interceptions No. Yds P.Robinson 4 36 <td>22.0</td> <td>22</td> <td>0</td>	22.0	22	0								
N.Foles 11 3 T.Smith 1 -3 Team 473 2115 Opponents 337 1267 Receiving No. Yds Z.Ertz 74 824 N.Agholor 62 768 A.Jeffery 57 789 T.Smith 36 430 T.Burton 23 248 M.Hollins 16 226 B.Celek 13 103 C.Clement 10 123 J.Ajayi 10 91 L.Blount 8 50 D.Sproles 7 73 K.Barner 5 56 M.Johnson 5 45 S.Gibson 2 11 Team 341 3967 Opponents 363 3883 Interceptions No. Yds P.Robinson 4 36 R.McLeod 3 67 J.Mills 3 53 R.Douglas 2	7.0	7	0								
T.Smith 1 -3 Team 473 2115 Opponents 337 1267 Receiving No. Yds Z.Ertz 74 824 N.Agholor 62 768 A.Jeffery 57 789 T.Smith 36 430 T.Burton 23 248 M.Hollins 16 226 B.Celek 13 103 C.Lement 10 123 J.Ajayi 10 91 L.Blount 8 50 D.Sproles 7 73 K.Barner 5 56 M.Johnson 5 455 S.Gibson 2 11 Team 341 3967 Opponents 363 3883 Interceptions No. Yds P.Robinson 4 36 R.McLeod 3 47 J.Mills 3 53 R.Douglas 2 7 M.Jenkins	0.3	9	0								
Team 473 2115 Opponents 337 1267 Receiving No. Yds Z.Ertz 74 824 N.Agholor 62 768 A.Jeffery 57 789 T.Smith 36 430 T.Burton 23 248 M.Hollins 16 226 B.Celek 13 103 C.Clement 10 123 J.Ajayi 10 91 L.Blount 8 50 D.Sproles 7 73 K.Barner 5 56 M.Johnson 5 455 S.Gibson 2 11 Team 341 3967 Opponents 363 3883 Interceptions No. Yds P.Robinson 4 36 R.Darby 3 42 C.Graham 2 7 M.Jenkins 2 0 <td>-3.0</td> <td>-3</td> <td>0</td>	-3.0	-3	0								
Opponents 337 1267 Receiving No. Yds Z.Ertz 74 824 N.Agholor 62 768 A.Jeffery 57 789 T.Smith 36 430 T.Smith 36 430 T.Burton 23 248 M.Hollins 16 226 B.Celek 13 103 C.Clement 10 123 J.Ajayi 10 91 L.Blount 8 50 D.Sproles 7 73 K.Barner 5 56 M.Johnson 5 45 S.Gibson 2 11 Team 341 3967 Opponents 363 3883 Interceptions Mo. Yds P.Robinson 4 36 R.McLeod 3 67 J.Mills 3 53 R.Darby 3 42 <td>4.5</td> <td>71</td> <td>9</td>	4.5	71	9								
Receiving No. Yds Z.Ertz 74 824 N.Agholor 62 768 A.Jeffery 57 789 T.Smith 36 430 T.Burton 23 248 M.Hollins 16 226 B.Celek 13 130 W.Smallwood 13 103 C.Clement 10 123 J.Ajayi 10 91 L.Blount 8 50 D.Sproles 7 73 K.Barner 5 56 M.Johnson 5 455 S.Gibson 2 11 Team 341 3967 Opponents 363 3883 Interceptions No. Yds P.Robinson 4 36 R.McLeod 3 67 J.Mills 3 53 R.Darby 3 42 C.Graham 2 0 <td>3.8</td> <td>53t</td> <td>7</td>	3.8	53t	7								
Z.Ertz 74 824 N.Agholor 62 768 A.Jeffery 57 789 T.Smith 36 430 T.Burton 23 248 M.Hollins 16 226 B.Celek 13 103 C.Clement 10 123 J.Ajayi 10 91 L.Blount 8 50 D.Sproles 7 73 K.Barner 5 56 M.Johnson 5 45 S.Gibson 2 11 Team 341 3967 Opponents 363 3883 Interceptions No. Yds P.Robinson 4 36 R.McLeod 3 67 J.Mills 3 53 R.Douglas 2 7 M.Jenkins 2 0 Team 19 278 Opponents 9 43 Duglas 2 7 M.Jenkins 2 0 Team 19 278 Opponents 9 43 Scham 1.0, M.Bradham 1.0, M.Jenkins P.Robinson 1.0, J.Ham											
N.Agholor 62 768 A.Jeffery 57 789 T.Smith 36 430 T.Burton 23 248 M.Hollins 16 226 B.Celek 13 103 C.Clement 10 123 J.Ajayi 10 91 L.Blount 8 50 D.Sproles 7 73 K.Barner 5 56 M.Johnson 5 45 S.Gibson 2 11 Team 341 3967 Opponents 363 3883 Interceptions No. Yds P.Robinson 4 36 R.McLeod 3 67 J.Mills 3 53 R.Darby 3 42 C.Graham 2 7 M.Jenkins 2 0 Team 19 278 Opponents 9 43 C.Graham 9 43 D.O.Bradham 1.0, M.Jenkins	<u>Avg.</u> 11.1	<u>53</u>	8								
A.Jeffery 57 789 T.Smith 36 430 T.Smith 23 248 M.Hollins 16 226 B.Celek 13 130 W.Smallwood 13 103 C.Clement 10 123 J.Ajayi 10 91 L.Blount 8 50 D.Sproles 7 73 K.Barner 5 56 M.Johnson 5 45 S.Gibson 2 11 Team 341 3967 Opponents 363 3883 Interceptions No. Yds P.Robinson 4 36 R.McLeod 3 67 J.Mills 3 53 R.Darby 3 42 C.Graham 2 7 M.Jenkins 2 0 Team 19 278 Opponents 9 43 B.Graham 9.5, F.Cox 5.5, D.Barr 7 Y.Curry 3.0, T.Jernigan 2.5, M	12.4	72t	8								
T.Smith 36 430 T.Burton 23 248 M.Hollins 16 226 B.Celek 13 130 W.Smallwood 13 103 C.Clement 10 123 J.Ajayi 10 91 L.Blount 8 50 D.Sproles 7 73 K.Barner 5 56 M.Johnson 5 45 S.Gibson 2 11 Team 341 3967 Opponents 363 3883 Interceptions No. Yds P.Robinson 4 36 R.McLeod 3 67 J.Mills 3 53 R.Darby 3 42 C.Graham 2 7 M.Jenkins 2 0 Team 19 278 Opponents 9 43 Discraham 9.5, F.Cox 5.5, D.Barr Y.Curry 3.0, T.Jernigan 2.5, M.K. 1.0, N.Bradham 1.0, M.Jenkins P.Robinson 1.0, J.Hamilton 0.5,	12.4	53t	8 9								
T.Burton 23 248 M.Hollins 16 226 B.Celek 13 130 W.Smallwood 13 103 C.Clement 10 123 J.Ajayi 10 91 L.Blount 8 50 D.Sproles 7 73 K.Barner 5 56 M.Johnson 5 45 S.Gibson 2 11 Team 341 3967 Opponents 363 3883 Interceptions No. Yds P.Robinson 4 36 R.McLeod 3 67 J.Mills 3 53 R.Darby 3 42 C.Graham 2 7 M.Jenkins 2 0 Team 19 278 Opponents 9 43 C.Graham 9.5, F.Cox 5.5, D.Barr Y.Curry 3.0, T.Jernigan 2.5, M.K. N.O, N.Bradham 1.0, M.Jenkins P.Robinson 1.0, J.Hamilton 0.5, nents: 36.0 Eust: C.Wentz 3, N.Foles 2, J.Aja<	11.9	53t	9								
M.Hollins 16 226 B.Celek 13 130 W.Smallwood 13 103 C.Clement 10 123 J.Ajayi 10 91 L.Blount 8 50 D.Sproles 7 73 K.Barner 5 56 M.Johnson 5 45 S.Gibson 2 11 Team 341 3967 Opponents 363 3883 Interceptions No. Yds P.Robinson 4 36 R.McLeod 3 67 J.Mills 3 53 R.Darby 3 42 C.Graham 2 7 M.Jenkins 2 0 Team 19 278 Opponents 9 43 Diponents 9 43 M.Jenkins 2 0 Team 10, M.Jenkins 2 <	10.8	27t	5								
B.Celek 13 130 B.Celek 13 103 W.Smallwood 13 103 C.Clement 10 123 J.Ajayi 10 91 L.Blount 8 50 D.Sproles 7 73 K.Barner 5 56 M.Johnson 5 45 S.Gibson 2 11 Team 341 3967 Opponents 363 3883 Interceptions No. Yds P.Robinson 4 36 R.McLeod 3 67 J.Mills 3 53 R.Darby 3 42 C.Graham 2 7 M.Jenkins 2 0 Team 19 278 Opponents 9 43 Sacks B.Graham 9.5, F.Cox 5.5, D.Barr N.O. N.Bradham 1.0, M.Jenkins P.Robinson 1.0, J.Hamilton 0.5, nents: 36.0 Eust: C.Wentz 3, N	14.1	27t	1								
W.Smallwood 13 103 C.Clement 10 123 J.Ajayi 10 91 L.Blount 8 50 D.Sproles 7 73 K.Barner 5 56 M.Johnson 5 45 S.Gibson 2 11 Team 341 3967 Opponents 363 3883 Interceptions No. Yds P.Robinson 4 36 R.McLeod 3 67 J.Mills 3 53 R.Darby 3 42 C.Graham 2 73 R.Douglas 2 7 M.Jenkins 2 0 Team 19 278 Opponents 9 43 Scks B.Graham 9.5, F.Cox 5.5, D.Barr N.O. N.Bradham 1.0, M.Jenkins P.Robinson 1.0, J.Hamilton 0.5, nents: 36.0 Eust: C.Wentz 3, N.Foles 2, J.Aja Z.Ertz 1, M.Jenkins 1, M.Johnsor	10.0	28	1								
C.Clement 10 123 J.Ajayi 10 91 L.Blount 8 50 D.Sproles 7 73 K.Barner 5 56 M.Johnson 5 45 S.Gibson 2 11 Team 341 3967 Opponents 363 3883 Interceptions No. Yds P.Robinson 4 36 R.McLeod 3 67 J.Mills 3 53 R.Darby 3 42 C.Graham 2 73 R.Douglas 2 7 M.Jenkins 2 0 Team 19 278 Opponents 9 43 C.Graham 9.5, F.Cox 5.5, D.Barr V.Curry 3.0, T.Jernigan 2.5, M.K 1.0, N.Bradham 1.0, M.Jenkins P.Robinson 1.0, J.Hamilton 0.5, nents: 36.0 Eust: C.Wentz 3, N.Foles 2, J.Aja Z.Ertz 1, M.Jenkins 1, M.Johnsor	7.9	24	0								
J.Ajayi 10 91 L.Blount 8 50 D.Sproles 7 73 K.Barner 5 56 M.Johnson 5 45 S.Gibson 2 11 Team 341 3967 Opponents 363 3883 Interceptions No. Yds P.Robinson 4 36 R.McLeod 3 67 J.Mills 3 53 R.Darby 3 42 C.Graham 2 7 M.Jenkins 2 0 Team 19 278 Opponents 9 43 C.Graham 9.5, F.Cox 5.5, D.Barr V.Curry 3.0, T.Jernigan 2.5, M.K 1.0, N.Bradham 1.0, M.Jenkins 9 P.Robinson 1.0, J.Hamilton 0.5, nents: 36.0 36.0 Eust: C.Wentz 3, N.Foles 2, J.Aja Z.Ertz 1, M.Jenkins 1, M.Johnsor	12.3	28	2								
L.Blount 8 50 D.Sproles 7 73 K.Barner 5 56 M.Johnson 5 45 S.Gibson 2 11 Team 341 3967 Opponents 363 3883 Interceptions No. Yds P.Robinson 4 36 R.McLeod 3 67 J.Mills 3 53 R.Darby 3 42 C.Graham 2 73 R.Douglas 2 7 M.Jenkins 2 0 Team 19 278 Opponents 9 43 C.Graham 9.5, F.Cox 5.5, D.Barr V.Curry 3.0, T.Jernigan 2.5, M.K 1.0, N.Bradham 1.0, M.Jenkins 7 P.Robinson 1.0, J.Hamilton 0.5, nents: 36.0 Eumbles	9.1	32	1								
D.Sproles 7 73 K.Barner 5 56 M.Johnson 5 45 S.Gibson 2 11 Team 341 3967 Opponents 363 3883 Interceptions No. Yds P.Robinson 4 36 R.McLeod 3 67 J.Mills 3 53 R.Darby 3 42 C.Graham 2 7 M.Jenkins 2 0 Team 19 278 Opponents 9 43 Sacks B.Graham 9.5, F.Cox 5.5, D.Barr S.Gury 3.0, T.Jernigan 2.5, M.K 1.0, M.Jenkins P.Robinson 1.0, J.Hamilton 0.5, nents: 36.0 Sacks Elset: C.Wentz 3, N.Foles 2, J.Aja Z.Ertz 1, M.Jenkins 1, M.Johnsor	6.3	20	1								
K.Barner 5 56 M.Johnson 5 45 S.Gibson 2 11 Team 341 3967 Opponents 363 3883 Interceptions No. Yds P.Robinson 4 36 R.McLeod 3 67 J.Mills 3 53 R.Darby 3 42 C.Graham 2 73 R.Douglas 2 7 M.Jenkins 2 0 Team 19 278 Opponents 9 43 Sccks B.Graham 9.5, F.Cox 5.5, D.Barr S.Graham 1.0, M.Jenkins P.Robinson 1.0, J.Hamilton 0.5, nents: 36.0 36.0 Eust: C.Wentz 3, N.Foles 2, J.Aja Z.Ertz 1, M.Jenkins 1, M.Johnsor 1.0, J.Ansor	10.4	16	0								
M.Johnson 5 45 S.Gibson 2 11 Team 341 3967 Opponents 363 3883 Interceptions No. Yds P.Robinson 4 36 R.McLeod 3 67 J.Mills 3 53 R.Darby 3 42 C.Graham 2 73 R.Douglas 2 7 M.Jenkins 2 0 Team 19 278 Opponents 9 43 Scraks Sacks B.Graham 9.5, F.Cox 5.5, D.Barr V.Curry 3.0, T.Jernigan 2.5, M.K 1.0, N.Bradham 1.0, M.Jenkins P.Robinson 1.0, J.Hamilton 0.5, nents: 36.0 Eust: C.Wentz 3, N.Foles 2, J.Aja Z.Ertz 1, M.Jenkins 1, M.Johnsor	11.2	22	0								
S.Gibson 2 11 Team 341 3967 Opponents 363 3883 Interceptions No. Yds P.Robinson 4 36 R.McLeod 3 67 J.Mills 3 53 R.Darby 3 42 C.Graham 2 73 R.Douglas 2 7 M.Jenkins 2 0 Team 19 278 Opponents 9 43 Scks B.Graham 9.5, F.Cox 5.5, D.Barr V.Curry 3.0, T.Jernigan 2.5, M.K 1.0, N.Bradham 1.0, M.Jenkins P.Robinson 1.0, J.Hamilton 0.5, nents: 36.0 Eust: C.Wentz 3, N.Foles 2, J.Aja Z.Ertz 1, M.Jenkins 1, M.Johnsor	9.0	16	0								
Team 341 3967 Opponents 363 3883 Interceptions No. Yds P.Robinson 4 36 R.McLeod 3 67 J.Mills 3 53 R.Darby 3 42 C.Graham 2 73 R.Douglas 2 7 M.Jenkins 2 0 Team 19 278 Opponents 9 43 Sacks B.Graham 9.5, F.Cox 5.5, D.Barr N.O.Bradham 1.0, M.Jenkins P.Robinson 1.0, J.Hamilton 0.5, nents: 36.0 Eust: C.Wentz 3, N.Foles 2, J.Aja Z.Ertz 1, M.Jenkins 1, M.Johnsor	5.5	6	0								
Interceptions No. Yds P.Robinson 4 36 P.Robinson 4 36 R.McLeod 3 67 J.Mills 3 53 R.Darby 3 42 C.Graham 2 73 R.Douglas 2 7 M.Jenkins 2 0 Team 19 278 Opponents 9 43 Sacks B.Graham 9.5, F.Cox 5.5, D.Barr V.Curry 3.0, T.Jernigan 2.5, M.K 1.0, N.Bradham 1.0, M.Jenkins 1 N.Broham 1.0, J.Hamilton 0.5, nents: 36.0 54.0 Eust: C.Wentz 3, N.Foles 2, J.Aja Z.Ertz 1, M.Jenkins 1, M.Johnsor 7	11.6	72t	38								
P.Robinson 4 36 R.McLeod 3 67 J.Mills 3 53 R.Darby 3 42 C.Graham 2 73 R.Douglas 2 7 M.Jenkins 2 0 Team 19 278 Opponents 9 43 Sacks B.Graham 9.5, F.Cox 5.5, D.Barr V.Curry 3.0, T.Jernigan 2.5, M.K 1.0, N.Bradham 1.0, M.Jenkins P.Robinson 1.0, J.Hamilton 0.5, nents: 36.0 Eumbles Lost: C.Wentz 3, N.Foles 2, J.Aja Z.Ertz 1, M.Jenkins 1, M.Johnsor	10.7	77t	24								
P.Robinson 4 36 R.McLeod 3 67 J.Mills 3 53 R.Darby 3 42 C.Graham 2 73 R.Douglas 2 7 M.Jenkins 2 0 Team 19 278 Opponents 9 43 Sacks B.Graham 9.5, F.Cox 5.5, D.Barr V.Curry 3.0, T.Jernigan 2.5, M.K 1.0, N.Bradham 1.0, M.Jenkins P.Robinson 1.0, J.Hamilton 0.5, nents: 36.0 Eumbles Lost: C.Wentz 3, N.Foles 2, J.Aja Z.Ertz 1, M.Jenkins 1, M.Johnsor	<u>Avg.</u>	<u>Lg.</u>	TD								
R.McLeod 3 67 J.Mills 3 53 R.Darby 3 42 C.Graham 2 73 R.Douglas 2 7 M.Jenkins 2 0 Team 19 278 Opponents 9 43 Sacks B.Graham 9.5, F.Cox 5.5, D.Barr V.Curry 3.0, T.Jernigan 2.5, M.K 1.0, N.Bradham 1.0, M.Jenkins P.Robinson 1.0, J.Hamilton 0.5, nents: 36.0 5.0 Eumbles Lost: C.Wentz 3, N.Foles 2, J.Aja Z.Ertz 1, M.Jenkins 1, M.Johnsor 1.0	9.0	19	0								
R.Darby 3 42 C.Graham 2 73 R.Douglas 2 7 M.Jenkins 2 0 Team 19 278 Opponents 9 43 Sacks B.Graham 9.5, F.Cox 5.5, D.Barr V.Curry 3.0, T.Jernigan 2.5, M.K 1.0, N.Bradham 1.0, M.Jenkins 2 P.Robinson 1.0, J.Hamilton 0.5, nents: 36.0 Eumbles Lost: C.Wentz 3, N.Foles 2, J.Aja Z.Ertz 1, M.Jenkins 1, M.Johnsor	22.3	50	0								
C.Graham 2 73 R.Douglas 2 7 M.Jenkins 2 0 Team 19 278 Opponents 9 43 Sacks B.Graham 9.5, F.Cox 5.5, D.Barr V.Curry 3.0, T.Jernigan 2.5, M.K 1.0, N.Bradham 1.0, M.Jenkins P.Robinson 1.0, J.Hamilton P.Robinson 1.0, J.Hamilton Dest: C.Wentz V.Foles 2, J.Aja Z.Ertz 1, M.Jenkins	17.7	37t	1								
R.Douglas 2 7 M.Jenkins 2 0 Team 19 278 Opponents 9 43 Sacks Sacks B.Graham 9.5, F.Cox 5.5, D.Barr V.Curry 3.0, T.Jernigan 2.5, M.K 1.0, N.Bradham 1.0, M.Jenkins i P.Robinson 1.0, J.Hamilton 0.5, nents: 36.0 Eust: C.Wentz 3, N.Foles 2, J.Aja Z.Ertz 1, M.Jenkins 1, M.Johnsor	14.0	37	0								
M.Jenkins 2 0 Team 19 278 Opponents 9 43 Sacks Sacks B.Graham 9.5, F.Cox 5.5, D.Barr V.Curry 3.0, T.Jernigan 2.5, M.K. 1.0, N.Bradham 1.0, M.Jenkins P.Robinson 1.0, J.Hamilton 0.5, nents: 36.0 Eust: C.Wentz 3, N.Foles 2, J.Aja Z.Ertz 1, M.Jenkins 1, M.Johnsor	36.5	59	0								
Team 19 278 Opponents 9 43 Sacks Sacks B.Graham 9.5, F.Cox 5.5, D.Barr V.Curry 3.0, T.Jernigan 2.5, M.K. 1.0, N.Bradham 1.0, M.Jenkins P.Robinson 1.0, J.Hamilton 0.5, nents: 36.0 Eumbles Lost: C.Wentz 3, N.Foles 2, J.Aja Z.Ertz 1, M.Jenkins 1, M.Johnsor	3.5	7	0								
Opponents943SacksB.Graham 9.5, F.Cox 5.5, D.BarrV.Curry 3.0, T.Jernigan 2.5, M.K.1.0, N.Bradham 1.0, M.JenkinsP.Robinson 1.0, J.Hamilton 0.5, nents: 36.0EumblesLost: C.Wentz 3, N.Foles 2, J.AjaZ.Ertz 1, M.Jenkins 1, M.Johnsor	0.0	0	0								
Sacks B.Graham 9.5, F.Cox 5.5, D.Barr V.Curry 3.0, T.Jernigan 2.5, M.K. 1.0, N.Bradham 1.0, M.Jenkins P.Robinson 1.0, J.Hamilton 0.5, nents: 36.0 Eust: C.Wentz 3, N.Foles 2, J.Aja Z.Ertz 1, M.Jenkins 1, M.Johnsor	14.6 4.8	59 24t	1								
B.Graham 9.5, F.Cox 5.5, D.Barr V.Curry 3.0, T.Jernigan 2.5, M.K 1.0, N.Bradham 1.0, M.Jenkins ' P.Robinson 1.0, J.Hamilton 0.5, nents: 36.0 Eumbles Lost: C.Wentz 3, N.Foles 2, J.Aja Z.Ertz 1, M.Jenkins 1, M.Johnsor	4.0	241									
Fumbles Lost: C.Wentz 3, N.Foles 2, J.Aja Z.Ertz 1, M.Jenkins 1, M.Johnsor	endricks 1.0, S.Me	2.0, B.	.Allen 0,								
Lost: C.Wentz 3, N.Foles 2, J.Aja Z.Ertz 1, M.Jenkins 1, M.Johnsor											
	ayi 1, L.B										
Opp. Recoveries: D.Barnett 2, 1 1, T. Burton 1, B.Graham 1, J.H M.Jenkins 1, R.McLeod 1, Tean	licks 1, N	1.Hollii									

14.50111115 1,11		u 1, 100											
Passing	<u>Att.</u>	<u>Cmp.</u>	<u>Yds.</u>	<u>Cmp.%</u>	<u>Yds./Att.</u>	<u>TD</u>	<u>TD%</u>	<u>Int.</u>	<u>Int.%</u>	Lg	<u>Sack</u>	<u>Lost</u>	Rat.
C.Wentz	440	265	3296	60.2%	7.5	33	7.5%	7	1.6%	72t	28	162	101.9
N.Foles	101	57	537	56.4%	5.3	5	5.0%	2	2.0%	35	5	44	79.5
N.Sudfeld	23	19	134	82.6%	5.8	0	0.0%	0	0.0%	16	3	24	91.0
Team	564	341	3967	60.5%	7.0	38	6.7%	9	1.6%	72t	36	230	97.6
Opponents	601	363	3883	60.4%	6.5	24	4.0%	19	3.2%	77t	38	246	79.5

<u>Scoring</u>	<u>TD</u>	<u>Ru.</u>	<u>Rec.</u>	<u>Ret.</u>	<u> PAT</u>	<u>FG</u>	<u>2pt.</u>	<u>Saf.</u>	<u>Pts.</u>	
J.Elliott	0	0	0	0	39/42	26/31	0		117	
A.Jeffery	9	0	9	0			3		60	
N.Agholor	9	0	8	1			0		54	
Z.Ertz	8	0	8	0			0		48	
C.Clement	6	4	2	0			1		38	
T.Burton	5	0	5	0			1		32	
L.Blount	3	2	1	0			1		20	
T.Smith	2	0	2	0			0		12	
J.Ajayi	2	1	1	0			0		12	
C.Sturgis	0	0	0	0	1/2	3/3	0		10	
K.Barner	1	1	0	0			0		6	
N.Bradham	1	0	0	1			0		6	
F.Cox	1	0	0	1			0		6	
B.Celek	1	0	1	0			0		6	
B.Graham	1	0	0	1			0		6	
W.Smallwood	1	1	0	0			0		6	
J.Mills	1	0	0	1			0		6	
M.Hollins	1	0	1	0			0		6	
D.Barnett	1	0	0	1			0		6	
Team	53	9	38	6	40/44	29/34	6		457	
Opponents	34	7	24	3	31/33	20/26	0		295	
2-Pt. Conversions: Team 6/9, Opponents: 0/1										

Field Goals (Game-by-Game)

Opps: [33G] [34G, 39G] [41G] [28G] [51B] [39G, 20G, 46G] [27] [27B, 50G] [52G, 53G, 24G] [48G, 27G, 47G] [54SH, 38G] [46G] [] [28G, 48B] [25G, 48WR] [23WL]

Field Goals	<u>1</u> -	- <u>19</u>	<u>20-29</u>	<u>30-39</u>	<u>40</u>	-49	<u>50+</u>	
J.Elliott	0	/0	5/5	4/7	12	/13	5/6	
C.Sturgis	0	/0	0/0	1/1	1	/1	1/1	
Team	0	/0	5/5	5/8	13	/14	6/7	
Opponents	0	/0	7/9	5/5	5	/7	3/5	
Punting	<u>No.</u>	<u>Yds</u>	<u>Avg.</u>	<u>Net</u>	<u>TB</u>	<u>In20</u>	<u>Lg.</u>	<u>Blk.</u>
D.Jones	67	3033	45.3	40.6	5	21	62	1
Team	68	3033	44.6	40.6	5	21	62	1
Opponents	83	3725	44.9	39.6	9	29	64	1
Punt Return			C Yds	Δva	1	n T	_	

Punt Returns	<u>Ret.</u>	FC	<u>ras</u>	<u>Avg.</u>	<u>Lg.</u>	<u>יו</u>
K.Barner	27	15	240	8.9	76	0
D.Sproles	1	5	10	10.0	10	0
T.Smith	1	0	9	9.0	9	0
Team	29	20	259	8.9	76	0
Opponents	25	14	171	6.8	44	0

Kick Returns	<u>No.</u>	<u>Yds</u>	<u>Avg.</u>	<u>Lg.</u>	<u>TD</u>
K.Barner	10	194	19.4	27	0
W.Smallwood	4	93	23.3	28	0
C.Clement	2	49	24.5	35	0
B.Celek	2	18	9.0	10	0
Team	18	354	19.7	35	0
Opponents	47	1015	21.6	61	0

2017 REGULAR-SEASON DEFENSIVE STATS

		DEF	ENS	VE S	TATI	STIC	S			
<u>Player</u>	<u>Total</u>	<u>Solo</u>	Asst.	TFL	<u>Sacks</u>	QBP/H	<u>INT</u>	<u>KD</u>	FF	FR
Jenkins	119	83	36	11	1.0	5	2	12	1	1
Mills	86	68	18	2	0.0	0	3	22	0	0
Bradham	85	67	18	5	1.0	2	0	8	1	1
McLeod	78	52	26	2	0.0	2	3	11	1	2
Kendricks	72	56	16	4	2.0	5	0	6	0	0
Robinson	54	46	8	1	1.0	0	4	22	0	0
B.Graham	51	43	8	16	9.5	26	0	1	2	1
C.Graham	47	32	15	1	0.0	4	2	6	0	0
Curry	47	31	16	13	3.0	41	0	1	1	0
Darby	39	35	4	1	0.0	0	3	11	0	0
Douglas	39	32	7	0	0.0	0	2	14	0	0
Cox	35	23	12	4	5.5	36	0	3	1	1
Jernigan	34	21	13	9	2.5	18	0	0	0	0
Long	32	23	9	3	5.0	38	0	0	4	0
Hicks	28	24	4	0	0.0	2	0	0	0	1
Barnett	25	18	7	9	5.0	32	0	0	1	2
Allen	24	17	7	7	1.0	12	0	0	0	0
Watkins	19	17	2	1	0.0	0	0	0	0	0
Goode	19	12	7	2	0.0	0	0	0	0	0
Vaeao	17	8	9	0	0.0	0	0	1	0	0
Walker	10	6	4	0	0.0	0	0	1	0	0
Grugier-Hill	9	8	1	0	0.0	0	0	0	0	0
Maragos	9	6	3	1	0.0	0	0	0	0	0
Ellerbe	8	7	1	2	0.0	0	0	0	0	0
Qualls	4	2	2	0	0.0	5	0	0	0	0
Means	3	3	0	2	1.0	4	0	0	0	0
Jones	3	2	1	0	0.0	0	0	0	0	0
McDougle	2	2	0	0	0.0	0	0	1	0	0
Hamilton	2	1	1	0	0.5	2	0	0	0	0
Braman	1	1	0	0	0.0	0	0	0	0	0
Gerry	1	1	0	0	0.0	0	0	1	0	0
A.Jeffery	0	0	0	0	0.0	0	0	1	0	0
Totals	1002	747	255	96	38.0	234	19	122	12	9

FUMBLE RECOVER	IES (9)	INTERCEPTIONS	5 (19)
Derek Barnett	Derek Barnett 2		4
Fletcher Cox	2	Ronald Darby	3
Nigel Bradham	1	Rodney McLeod	3
Brandon Graham	1	Jalen Mills	3
Jordan Hicks	1	Rasul Douglas	2
Malcolm Jenkins	1	Corey Graham	2
Rodney McLeod	1	Malcolm Jenkins	2

FORCED FUMBLES (12) **MISC. FORCED FUMBLES (1)** 1

1

1

Chris Long Brandon Graham

Derek Barnett

Nigel Bradham

Rodney McLeod

Fletcher Cox Vinny Curry Malcolm Jenkins

	4	Wendell Smallwood	1
	2		
	1	MISC. FUMBLE RECOVE	KIES (1)
_	1	Mack Hollins	1
	1		
	1		

5	Pressures + Hits	
	SACKS (38)	
	Brandon Graham	9.5
	Fletcher Cox	5.5
	Derek Barnett	5.0
	Chris Long	5.0
	Vinny Curry	3.0
	Tim Jernigan	2.5
	Mychal Kendricks	2.0
	Beau Allen	1.0
	Nigel Bradham	1.0
	Malcolm Jenkins	1.0
	Steven Means	1.0
	Patrick Robinson	1.0
	Justin Hamilton	0.5

INDIVIDUAL CINCLE CAME DECT

INDIVIDUAL SI	NGLE-GAME BESTS						
TACKLES	3 players tied with 13						
Jenkins vs. Was. (10/23); I McLeod at NYG (12/17)	Kendricks at Car. (10/12);						
TACKLES FOR LOSS	2 players tied with 3						
D.Barnett vs. Was. (10/23)); B.Graham vs. Ari. (10/8)						
SACKS	2 players tied with 2						
Barnett vs. Was. (10/23) & (9/10)	at Dal. (11/19); Graham at Was						
PASSES DEFENSED	4 by Robinson vs. Ari. (10/8)						
INTERCEPTIONS	7 players tied with 1						
Was. (10/23) & vs. Chi. (11/26); Jenkins at Dal. (11/19) & vs. Chi. (11/26); McLeod vs. SF (10/29), vs. Den. (11/5) & at Dal. (11/19); Mills at Was. (9/10); at Car. (10/12); vs. SF (10/29); Robinson vs. NYG (9/24), at Car. (10/12), vs. Den. (11/5) & vs. Oak. (12/25)							
FORCED FUMBLES	10 players tied with 1						
Barnett at Dal. (11/19); Bradham at LAR (12/10); Cox at Was. (9/10); Curry vs. Oak. (12/25); B.Graham at Was. (9/10) & vs. Chi. (11/26); Grugier-Hill vs. Was. (10/23); Jenkins vs. Oak. (12/25); Long at LAC (10/1), vs. Den. (11/5), at LAR (12/10) & vs. Oak. (12/25); McLeod vs. Ari. (10/8); Smallwood vs. Dal. (12/31)							
FUMBLE RECOVERIES	9 players tied with 1						
Barnett at LAC (10/1) & vs. Oak. (12/25); Bradham at Dal. (11/19); Burton at Was. (9/10); Cox at Was. (9/10) & vs. Oak. (12/25); B.Graham at LAR (12/10); Hicks at Was. (9/10); Hollins vs. Dal. (12/31); Jenkins vs. Oak. (12/25); McLeod at LAR (12/10)							
SPECIAL TEAMS TACKLES	4 by Grugier-Hill at NYG (12/17						
	IAL TEAMS (LES (114)						

SPECIAL TEA TACKLES (11	
Kamu Grugier-Hill	19
Corey Clement	10
Najee Goode	10
Corey Graham	10
Trey Burton	9
Malcolm Jenkins	8
Nathan Gerry	6
Chris Maragos	6
Mack Hollins	5
Mychal Kendricks	4
Rick Lovato	4
Dexter McDougle	4
Rodney McLeod	4
Jaylen Watkins	4
Patrick Robinson	3
Joe Walker	3
Rasul Douglas	2
Bryan Braman	1
Trae Elston	1
Shelton Gibson	1

ST FUMBLE RECOVERIES (1) **ST FORCED FUMBLES (1)** Trey Burton Kamu Grugier-Hill 1

2017 REGULAR-SEASON GAME-BY-GAME

APPRIME TRAM STAT Import Net Net Net Net Net Net Net Net Net Ne	3,465 37 239 3,704 571 346 .606 19 75 44.9 39.7 94 852 18 11 36 20 10 7 23 231.0	
Image: Part of the	37 239 3,704 571 346 .606 19 75 44.9 39.7 94 852 18 11 36 20 10 231.0 231.0	
Total NET/AGAME TEAM STATA Total NET/AG Passing Passing <th colspa<="" th=""><th>37 239 3,704 571 346 .606 19 75 44.9 39.7 94 852 18 11 36 20 231.0 231.0</th></th>	<th>37 239 3,704 571 346 .606 19 75 44.9 39.7 94 852 18 11 36 20 231.0 231.0</th>	37 239 3,704 571 346 .606 19 75 44.9 39.7 94 852 18 11 36 20 231.0 231.0
Ideat Net Yas Passing Passing <th colspa<="" th=""><th>37 239 3,704 571 346 .606 19 75 44.9 39.7 94 852 18 11 36 231.0 231.0</th></th>	<th>37 239 3,704 571 346 .606 19 75 44.9 39.7 94 852 18 11 36 231.0 231.0</th>	37 239 3,704 571 346 .606 19 75 44.9 39.7 94 852 18 11 36 231.0 231.0
Intertrine Passing Passing <th <="" colspa="12" t<="" th=""><th>37 239 3,704 571 346 .606 19 75 44.9 39.7 94 852 18 11 231.0 231.0</th></th>	<th>37 239 3,704 571 346 .606 19 75 44.9 39.7 94 852 18 11 231.0 231.0</th>	37 239 3,704 571 346 .606 19 75 44.9 39.7 94 852 18 11 231.0 231.0
Ideal National Parama	37 239 3,704 571 346 .606 19 75 44.9 39.7 94 852 18 231.0 231.0	
Ideal National Parama	37 239 3,704 571 346 .606 19 75 44.9 39.7 94 852 231.0	
Interture Passing Purting Purting Passing Passing Passing Passing Passing Passing Passing Passing Purting Passing Passing <th colspa="</th"><th>37 239 3,704 571 346 .606 19 75 44.9 39.7 94 231.0</th></th>	<th>37 239 3,704 571 346 .606 19 75 44.9 39.7 94 231.0</th>	37 239 3,704 571 346 .606 19 75 44.9 39.7 94 231.0
Intertex Rushing Passing Parsing Punting 1 2 2 2 2 2 2 4 2 4 4 2 4 4 2 4 4 2 4 4 2 4 4 2 4 4 2 4 4 2 4 4 2 4 4 2 4 4 2 4 4 2 4 4 2 4 4 4 4 4 4 4 4 4 4 4 4 4 4	37 239 3,704 571 346 .606 19 75 44.9 39.7 231.0	
Total NetYds Rushing Passing Passing Punting 1 2	37 239 3,704 571 346 .606 19 75 44.9 231.0 231.0	
Interime int	37 239 3,704 571 346 .606 19 75 44.9 231.0 231.0	
Intervine Passing Rushing Passing Passing Passing Passing Passing Passing Passing Passing Rushing Passing Passing Passing Passing Passing Rushing Passing Passing Passing Passing Passing Passing Rushing Rushing Passing Passing Passing Passing Passing Passing Rushing Rushing Passing Passing Passing Passing Passing Passing Rushing Passing Rushing Passing Ru Passing Ru Passing Passing Ru Passing Passing Passing Passing Ru Passing Ru Passing Passing Ru Passing Passing Passing Ru Passing Ru Passing Passing Ru Passing Ru <th>37 239 3,704 571 346 .606 19 75 231.0</th>	37 239 3,704 571 346 .606 19 75 231.0	
InterVids Rushing Passing InterVids Rushing Passing Passing InterVids Passing Passing Passing InterVids	37 239 3,704 571 346 .606 19 231.0	
Intervise Passing Intervise Rushing Passing Total Net Vids Rushing Passing Passing 66 356 5.5 24 58 51 21 20 25 54 73 356 5.1 10 10 5.3 29 15 31 17 56 73 356 5.1 10 37 209 1 7 30 21 50 66 310 5.2 27 101 37 209 1 7 30 20 15 50 66 310 5.2 27 101 37 209 21 50 50 66 311 5.2 28 33 215 55 50 50 50 50 50 71 33 112 312 21 32 21 50 50 50 <td< th=""><th>37 239 3,704 571 346 .606 231.0</th></td<>	37 239 3,704 571 346 .606 231.0	
CAME-BY-CAME TEAM Institute Ydis Rushting Page 60 Fotal Net Ydis Rushting Past 60 9 90 <	37 239 3,704 571 346 231.0	
CAME-BY-CAME TEAM Inshing Pasting Total Net Yds Rushing Pasting Fotal Net Yds Rushing Rushing Pasting Pasting Fotal Net Yds Rushing Rushing Pasting Pasting Pasting Fotal Net Yds Sis Sis <th>37 239 3,704 571 231.0</th>	37 239 3,704 571 231.0	
CAME-BY-CAME TEAM Inshing Pasting Total Net Yds Rushing Pasting Fotal Net Yds Rushing Rushing Pasting Pasting Fotal Net Yds Rushing Rushing Pasting Pasting Pasting Fotal Net Yds Sis Sis <th>37 239 3,704 231.</th>	37 239 3,704 231.	
Add a field	37 239 3,	
CAME-BY-GAME TE Inder Vdes Rushing Total Net Vdes Siste 5:5 24 Siste 5:5 Siste 5:5 <th cols<="" th=""><th>37</th></th>	<th>37</th>	37
CAME-BY-CAME Inter Yds Rushing Total Net Yds Rushing 298 65 356 5.5 24 58 29 66 310 5.2 24 58 29 66 310 5.2 27 101 37 299 66 310 5.2 27 101 37 299 66 310 5.2 27 101 37 299 66 311 112 38 244 31 132 316 67 419 6.5 33 112 316 53 244 73 420 58 33 112 316 316 73 420 58 33 116 233 244 74 425 57 26 33 216 233 74 425 57 26 33 244 74<		
GAME-BY-GAN-Gan-Gan-Gan-Gan-Gan-Gan-Gan-Gan-Gan-Gan	-65	
GAME-BY-GAN-Gan-Gan-Gan-Gan-Gan-Gan-Gan-Gan-Gan-Gan	4	
	3.7	
	1,138 75.9	
	305	
GA 1,011 1,018	5.0	
GA 1,011 1,018	4,603 306.9	
	913 4 30	
Horse Horse <th< th=""><th></th></th<>		
	27:08	
HA O O I HA I O I I HA I O I O I HA I O I O I HA I O I <th>17</th>	17	
	4	
Wh With 550 5643 571 571 571 571 571 571 571 571 571 571 571 571 571 571 571 571 571 571 571 571 571 570 571 570 571 570 571 570 571 570 571 570 571 570 571 570 571 571 571 571 571 571 571 571 571 571 571 571 571 571 572 571 572 572 573 573 573 574	.321	
March March March March	190	
	61	
<u>α</u> u σ σ σ σ σ σ σ σ σ σ σ σ σ σ σ σ σ σ	32	
Passed 11 <th< th=""><th>168</th></th<>	168	
First Downs Pass 7 6 12 11 7 6 12 11 9 5 4 13 8 9 5 4 13 8 9 5 9 5 11 9 5 9 13 11 9 7 8 14 11 1 2 5 8 15 6 1 2 3 7 9 8 12 11 2 12 11 8 14 8 14 12 11 8 12 13 3 2 15 8 12 12 12 1 2 9 2 15 12 1 2 1 2 1 2 1 2 1 1 2 1 2 1 2	5 56	
Image: Second state	256	
ASE at Was at KC at Vas Ari Ari Totals Totals Ari Ari Ari Ari Ari Ari Ari Ari Ari Totals Ari Totals Ari Ari Totals Ari Ari Ari Ari Ari Ari Ari Ari Ari Ari	Totals	
047 9/24 9/24 9/24 10/12 10/12 11/15 11/12 12/13 12/13 12/13 12/13 12/13 12/13 12/13 12/13 12/13 12/13 12/13 12/13 12/13 12/13 11/15	10/71	

2017 REGULAR-SEASON GAME-BY-GAME

	EAGLES INDIVIDUAL LEADERS									
Date	<u> Opp</u>	<u>Pass Yds.</u>	<u>Rushing Yds.</u>	Receptions	Receiving Yds.	<u>Touchdowns</u>	<u>Sacks</u>	<u>Tackles</u>		
9/10	at Was	C.Wentz - 307	L.Blount - 46	Z.Ertz - 8	Z.Ertz - 93	3 Players - 1	B.Graham - 2.0	J.Mills - 9		
9/17	at KC	C.Wentz - 333	C.Wentz - 55	A.Jeffery - 7	Z.Ertz - 97	2 Players - 1	3 Players - 1.0	2 Players - 6		
9/24	vs. NYG	C.Wentz - 176	W.Smallwood - 71	Z.Ertz - 8	A.Jeffery - 56	3 Players - 1	None	J.Mills - 12		
10/1	at LAC	C.Wentz - 242	L.Blount - 136	Z.Ertz - 5	Z.Ertz - 81	2 Players - 1	2 Players - 1.0	J.Hicks - 9		
10/8	vs. Ari	C.Wentz - 304	L.Blount - 74	Z.Ertz - 6	N.Agholor - 93	4 Players - 1	2 Players - 1.0	M.Jenkins - 9		
10/12	at Car	C.Wentz - 222	L.Blount - 67	2 Players - 4	A.Jeffery - 71	Z.Ertz - 2	4 Players - 0.5	M.Kendricks - 13		
10/23	vs. Was	C.Wentz - 268	C.Wentz - 63	Z.Ertz - 5	Z.Ertz - 89	4 Players - 1	D.Barnett - 2.0	M.Jenkins - 13		
10/29	vs. SF	C.Wentz - 211	C.Clement - 54	Z.Ertz - 4	A.Jeffery - 62	4 Players - 1	4 Players - 1.0	2 Players - 8		
11/5	vs. Den	C.Wentz - 199	J.Ajayi - 77	A.Jeffery - 6	A.Jeffery - 84	C.Clement - 3	3 Players - 1.0	M.Jenkins - 8		
11/19	at Dal	C.Wentz - 168	J.Ajayi - 91	A.Jeffery - 4	A.Jeffery - 67	5 Players - 1	D.Barnett - 2.0	2 Players - 8		
11/26	vs. Chi	C.Wentz - 227	L.Blount - 97	Z.Ertz - 10	Z.Ertz - 103	N.Agholor - 2	2 Players - 1.0	R.Darby - 6		
12/3	at Sea	C.Wentz - 348	J.Ajayi - 35	N.Agholor - 7	N.Agholor - 141	N.Agholor - 1	B.Graham - 1.5	M.Kendricks - 8		
12/10	at LAR	C.Wentz - 291	J.Ajayi - 78	N.Agholor - 8	T.Smith - 100	T.Burton - 2	2 Players - 1.0	R.McLeod - 7		
12/17	at NYG	N.Foles - 237	J.Ajayi - 49	N.Agholor - 7	N.Agholor - 59	4 Players - 1	B.Graham - 1.0	R.McLeod - 13		
12/25	vs. Oak	N.Foles - 163	J.Ajayi - 52	Z.Ertz - 9	Z.Ertz - 81	2 Players - 1	C.Long - 1.0	2 Players - 10		
12/31	vs. Dal	N.Sudfeld - 134	L.Blount - 37	5 Players - 3	M.Hollins - 25	None	S.Means - 1.0	J.Watkins - 8		

			OPP	ONENT INDI	VIDUAL LEA	DERS		
<u>Date</u>	<u>Opp</u>	<u>Pass Yds.</u>	<u>Rushing Yds.</u>	Receptions	Receiving Yds.	<u>Touchdowns</u>	<u>Sacks</u>	<u>Tackles</u>
9/10	at Was	K.Cousins - 240	R.Kelley - 30	T.Pryor - 6	T.Pryor - 66	2 Players - 1	P.Smith - 1.0	Z.Brown - 12
9/17	at KC	A.Smith - 251	K.Hunt - 81	T.Kelce - 8	T.Kelce - 103	K.Hunt - 2	C.Jones - 3.0	2 Players - 6
9/24	vs. NYG	E.Manning - 366	2 players - 22	0.Beckham - 9	S.Shepard - 133	0.Beckham - 2	3 Players - 1.0	K.Robinson - 10
10/1	at LAC	P.Rivers - 347	A.Ekeler - 35	2 Players - 5	K.Allen - 138	3 Players - 1	D.Philon - 1.0	J.Addae - 11
10/8	vs. Ari	C.Palmer - 291	C.Johnson - 21	A.Ellington - 9	J.Nelson - 80	J.Brown - 1	C.Jones - 1.0	T.Branch - 10
10/12	at Car	C.Newton - 239	C.Newton - 71	C.McCaffrey - 10	K.Benjamin - 99	2 Players - 1	3 Players - 1.0	M.Adams - 8
10/23	vs. Was	K.Cousins - 303	C.Thompson - 38	J.Reed - 8	V.Davis - 67	J.Reed - 2	Z.Brown - 1.5	Z.Brown - 13
10/29	vs. SF	C.Beathard - 167	C.Beathard - 40	2 Players - 4	M.Breida - 39	M.Breida - 1	L.Douzable - 2.0	2 Players - 7
11/5	vs. Den	B.Osweiler - 208	D.Booker - 21	D.Thomas - 8	D.Thomas - 70	2 Players - 1	2 Players - 1.0	V. Miller - 8
11/19	at Dal	D.Prescott - 145	A.Morris - 91	D.Bryant - 8	D.Bryant - 63	None	None	4 Players - 5
11/26	vs. Chi	M.Trubisky - 147	M.Trubisky - 12	D.Inman - 4	D.Inman - 64	None	J.Bullard - 1.0	C.LeBlanc - 7
12/3	at Sea	R.Wilson - 227	M.Davis - 64	D.Baldwin - 5	D.Baldwin - 84	3 Players - 1	F.Clark - 2.0	B.Wagner - 13
12/10	at LAR	J.Goff - 199	T.Gurley - 96	C.Kupp - 5	C.Kupp - 118	T.Gurley - 2	2 Players - 1.0	J.Johnson - 10
12/17	at NYG	E.Manning - 434	W.Gallman - 39	S.Shepard - 11	S.Shepard - 139	T.King - 2	0.Vernon - 1.0	2 Players - 9
12/25	vs. Oak	D.Carr - 140	M.Lynch - 95	2 Players - 3	A.Cooper - 66	A.Cooper - 1	2 Players - 1.0	N.Bowman - 7
12/31	vs. Dal	D.Prescott - 179	E.Elliott - 103	R.Switzer - 4	B.Butler - 50	B.Butler - 1	3 Players - 1.0	S.Lee - 8

2017 REGULAR-SEASON STATISTICS

	RED ZONE												
Team Total TD FG MFG Dwn. Fbl. INT Clk. Pnt. TD% Sc									Score%				
EAGLES	55	36	12	3	0	2	0	2	286	65.5	87.3		
Opponents	38	21	10	2	3	0	2	0	176	55.3	81.6		
				GO.	AL-T	0-G	0						
<u>Team</u>	<u>Total</u>	<u>TD</u>	<u>FG</u>	MFG	<u>Dwn.</u>	<u>Fbl.</u>	<u>INT</u>	<u>Clk.</u>	Pnt.	<u>TD%</u>	Score%		
EAGLES	24	20	3	0	0	1	0	0	147	83.3	95.8		
Opponents	19	13	2	2	2	0	0	0	96	68.4	78.9		

EAGL	ES WI	EEKLY	' NFL	RAN	(INGS	
	<u>0</u>	FFENSE	<u> </u>	D	EFENS	E
Week	<u>Rush</u>	<u>Pass</u>	<u>Total</u>	<u>Rush</u>	<u>Pass</u>	<u>Total</u>
Week 1	24th	5th	11th	t-10th	15th	10th
Week 2	20th	3rd	5th	14th	16th	12th
Week 3	9th	10th	9th	6th	25th	21st
Week 4	t-3rd	11th	3rd	2nd	30th	24th
Week 5	5th	8th	3rd	2nd	29th	22nd
Week 6	5th	9th	3rd	1st	29th	20th
Week 7	4th	9th	5th	1st	29th	20th
Week 8	5th	11th	6th	1st	26th	14th
Week 9	3rd	13th	5th	1st	25th	11th
Week 10	4th	14th	4th	1st	26th	10th
Week 11	2nd	15th	3rd	1st	19th	7th
Week 12	2nd	15th	3rd	1st	16th	6th
Week 13	2nd	14th	3rd	1st	16th	3rd
Week 14	2nd	11th	3rd	1st	13th	4th
Week 15	2nd	8th	3rd	1st	22nd	6th
Week 16	2nd	12th	4th	1st	20th	5th
Week 17	3rd	13th	7th	1st	17th	4th

MOST FIRST I	DOMN	S EAR	RNED
<u>Player</u>	<u>Rush</u>	<u>Rec.</u>	<u>Total</u>
Zach Ertz		46	46
Alshon Jeffery		44	44
Nelson Agholor	1	35	36
LeGarrette Blount	30	3	33
Carson Wentz	26		26
Corey Clement	19	6	25
Jay Ajayi	14	6	20
Wendell Smallwood	9	6	15
Trey Burton		14	14
Torrey Smith		11	11
Mack Hollins		8	8
Brent Celek		7	7
Darren Sproles	4	3	7
Kenjon Barner	3	1	4
Marcus Johnson		3	3
Nick Foles	1		1
Nate Sudfeld	1		1

I ANGEST ADIVES

LU	INGEST DRIV	ES
	EAGLES	OPPONENTS
MOST PLAYS:	18 vs. NYG (9/24) 18-90-9:34 Touchdown	16 at Was (9/10) 16-66-8:32 Field Goal
MOST YARDS:	90 2x - at Dal (11/19) 5-90-2:28 Touchdown	99 vs. Dal (12/31) 12-99-5:48 Touchdown
MOST TIME:	9:34 vs. NYG (9/24) 18-90-9:34 Touchdown	8:32 at Was (9/10) 16-66-8:32 Field Goal
LONGEST	тоисноо	'N DRIVES
	EAGLES	<u>OPPONENTS</u>
MOST PLAYS:	18 vs. NYG (9/24) 18-90-9:34	13 3x - at NYG (12/17) 13-76-5:56
MOST YARDS:	90 2x - at Dal (11/19) 5-90-2:28	99 vs. Dal (12/31) 12-99-5:48
MOST TIME:	9:34 vs. NYG (9/24) 18-90-9:34	8:15 at Den (11/5) 13-75-8:15

PENALTY BREAKDOWN											
Type of Penalty (Yards Lost)	<u>Phi.</u>	<u> Opp.</u>									
Total Penalties	116 (962)	101 (917)									
Offensive	54 (454)	39 (325)									
Defensive	50 (410)	45 (460)									
Special Teams	12 (98)	17 (132)									
First Downs Given Up by Penalty	33	37									

REPL	AY CHALLI	ENGES										
	Challenges No. Overturned											
EAGLES	6	2										
Opponents	6	2										

2017 REGULAR-SEASON THIRD-DOWNS

					EAGLE	S THIRI	D-AND	•				
Date	<u>Opponent</u>	<u>1</u>	2	<u>3</u>	<u>4</u>	<u>5</u>	<u>6</u>	<u>7</u>	<u>8</u>	<u>9</u>	<u>10+</u>	<u>Total</u>
9/10	at Was	1-2	0-0	0-1	1-1	0-0	1-1	1-1	0-1	0-1	4-6	8-14
9/17	at KC	1-1	0-0	0-0	2-2	0-0	0-0	2-5	0-0	0-0	3-7	8-15
9/24	vs. NYG	1-1	0-1	1-1	0-1	0-0	2-3	0-1	1-3	0-0	0-3	5-14
10/1	at LAC	2-2	2-3	4-4	0-1	0-0	0-0	0-0	1-3	0-0	0-3	9-16
10/8	vs. Ari	1-1	1-1	1-1	0-0	1-2	1-1	0-0	0-1	0-0	4-7	9-14
10/12	at Car	1-1	0-0	1-3	0-2	1-2	0-0	0-3	0-0	0-0	2-3	5-14
10/23	vs. Was	1-1	0-0	1-3	1-1	0-0	1-1	0-1	1-2	1-1	0-2	6-12
10/29	vs. SF	1-2	0-1	0-0	1-1	2-3	0-0	0-1	0-2	0-1	0-3	4-14
11/5	vs. Den	1-1	0-0	1-2	0-0	1-1	0-2	0-1	0-2	1-1	1-3	5-13
11/19	at Dal	2-2	1-1	0-1	0-0	0-2	1-1	0-0	0-2	0-0	1-5	5-14
11/26	vs. Chi	1-2	0-0	1-1	0-0	2-2	0-1	0-0	1-1	1-3	1-6	7-16
12/3	at Sea	2-2	2-4	0-1	1-1	0-0	1-5	0-0	0-0	0-0	2-3	8-16
12/10	at LAR	1-1	0-1	2-2	0-1	0-3	0-0	1-1	2-2	0-2	2-7	8-20
12/17	at NYG	2-2	0-1	0-1	0-0	1-2	0-1	0-1	2-2	1-1	0-2	6-13
12/25	vs. Oak	0-1	0-1	0-1	0-3	1-3	0-0	0-0	0-0	0-1	0-4	1-14
12/31	vs. Dal	0-0	1-1	1-1	0-1	0-2	0-0	0-3	0-0	0-0	0-3	2-11
Totals:		18-22	7-15	13-23	6-15	9-22	7-16	4-18	8-21	4-11	20-67	96-230
		81.8	46.7	56.5	40.0	40.1	43.8	22.2	38.1	36.4	29.9	41.7

	OPPONENTS THIRD-AND												
Date	<u>Opponent</u>	<u>1</u>	<u>2</u>	<u>3</u>	<u>4</u>	<u>5</u>	<u>6</u>	<u>7</u>	<u>8</u>	<u>9</u>	<u>10+</u>	<u>Total</u>	
9/10	at Was	0-0	1-1	0-0	0-0	0-0	0-3	0-0	0-1	0-1	2-5	3-11	
9/17	at KC	0-0	1-1	1-1	2-4	0-1	1-1	0-1	0-2	0-0	0-1	5-12	
9/24	vs. NYG	0-2	1-2	0-0	1-1	1-1	0-1	0-1	0-0	0-0	0-2	3-10	
10/1	at LAC	0-0	0-0	0-1	2-2	0-0	0-0	0-0	1-1	0-1	2-5	5-10	
10/8	vs. Ari	1-2	0-1	0-1	0-0	0-0	0-0	0-0	1-2	1-3	1-5	4-14	
10/12	at Car	1-2	0-1	0-0	1-2	0-2	0-0	0-0	2-2	0-2	0-5	4-16	
10/23	vs. Was	0-2	0-1	0-0	1-1	1-2	0-1	1-1	0-1	0-1	1-2	4-12	
10/29	vs. SF	1-3	0-1	0-0	0-0	1-2	0-2	0-1	0-0	1-2	0-4	3-15	
11/5	vs. Den	1-1	0-1	0-0	0-0	1-1	1-2	0-1	0-0	0-0	0-7	3-13	
11/19	at Dal	0-0	1-2	0-1	1-2	1-2	0-1	0-1	0-1	0-0	0-4	3-14	
11/26	vs. Chi	0-0	0-1	0-0	0-0	1-2	0-0	0-0	0-1	0-1	2-8	3-13	
12/3	at Sea	1-1	0-0	0-0	0-1	1-1	0-1	2-3	1-2	0-0	1-3	6-12	
12/10	at LAR	0-0	0-0	0-2	0-1	1-1	0-0	0-0	0-0	0-0	1-3	2-7	
12/17	at NYG	1-1	3-3	2-2	0-2	3-3	0-0	0-1	0-2	1-1	0-3	10-18	
12/25	vs. Oak	1-1	1-1	0-2	1-1	0-1	0-0	0-1	0-2	0-0	0-4	3-13	
12/31	vs. Dal	0-0	0-0	1-1	0-0	2-4	0-0	2-6	0-1	0-0	0-3	5-15	
Totals:		7-15	8-16	4-11	9-17	13-23	2-12	5-17	5-18	3-12	10-64	66-205	
		46.7	50.0	36.4	52.9	56.5	16.7	29.4	27.8	25.0	15.6	32.2	

2017 REGULAR-SEASON DRIVE EFFICIENCY

				E/	AGL	.ES G	AME-	BY-GA	ME	DRIV	ES				
							<u>Dri</u>	ves Ende	d By	<u>.</u>			Points	Points	Drive
<u>Date</u>	Opponent	<u>Quarterback</u>	<u>Drives</u>	<u>TD</u>	FG	<u>MFG</u>	<u>Punt</u>	<u>Down</u>	<u>INT</u>	<u>FUM</u>	<u>Safety</u>	<u>Clock</u>	Yielded	Per Drive	
9/10	at Was	Wentz	12	2	3	0	4	0	1	1	0	1	22	1.83	41.7
9/17	at KC	Wentz	11	2	2	1	4	0	1	0	0	1	20	1.82	36.4
9/24	vs. NYG	Wentz	13	3	2	1	4	1	0	1	0	1	27	2.08	38.5
10/1	at LAC	Wentz	9	2	4	0	2	0	0	0	0	1	26	2.89	66.7
10/8	vs. Ari	Wentz	11	4	2	0	3	0	1	0	0	1	34	3.09	54.5
10/12	at Car	Wentz	13	3	2	0	6	0	0	1	0	1	28	2.15	38.5
10/23	vs. Was	Wentz	12	4	2	1	3	0	1	0	0	1	34	2.83	50.0
10/29	vs. SF	Wentz	12	3	2	0	6	0	1	0	0	0	25	2.08	41.7
		Foles	1	0	0	0	0	0	0	0	0	1	0	0.00	0.00
	-1	TOTAL vs. SF	13	3	2	0	6	0	1	0	0	0	25	1.92	38.5
11/5	vs. Den	Wentz	10	6	1	0	2	1	0	0	0	0	44	4.40	70.0
		Foles	4	1	0	0	0	1	0	1	0	1	7	1.75	25.0
	_	TOTAL vs. Den	14	7	1	0	2	2	0	1	0	1	51	3.64	57.1
11/19	at Dal	Wentz	12	4	0	1	6	0	0	0	0	1	29	2.42	33.3
11/26	vs. Chi	Wentz	9	4	1	0	2	1	0	1	0	0	31	3.44	55.6
		Foles	2	0	0	0	0	0	0	1	0	1	0	0.00	0.00
		TOTAL vs. Chi	11	4	1	0	2	1	0	2	0	1	31	2.82	45.5
12/3	at Sea	Wentz	10	1	1	0	3	2	1	1	0	1	10	1.00	20.0
12/10	at LAR	Wentz	9	4	1	0	3	0	1	0	0	0	31	3.44	55.6
		Foles	3	0	2	0	1	0	0	0	0	0	6	2.00	66.7
		TOTAL vs. LAR		4	3	0	4	0	1	0	0	0	37	3.08	58.3
12/17	at NYG	Foles	12	4	2	0	4	1	0	0	0	1	34	2.83	50.0
12/25	vs. Oak	Foles	14	1	2	1	8	0	1	1	0	0	13	0.93	21.4
12/31	vs. Dal	Foles	4	0	0	0	2	1	1	0	0	0	0	0.00	0.0
		Sudfeld	8	0	0	0	5	1	0	1	0	1	0	0.00	0.0
		TOTAL vs. Dal	12	0	0	0	7	2	1	1	0	1	0	0.00	0.0
							SEASO	N TOTAL	S						
		Wentz	143	42	23	4	48	5	7	5	0	9	361	2.52	45.5
		Foles	40	6	6	1	15	3	2	3	0	4	60	1.50	30.0
		Sudfeld	8	0	0	0	5	1	0	1	0	1	0	0.00	0.0
		TEAM	191	48	29	5	68	9	9	9	0	14	421	2.20	40.3

OPPONENTS GAME-BY-GAME DRIVES

						<u>Dri</u>	ves Ende	ed By	<u>.</u>			Points	Points	Drive	
Date	Opponent	<u>Quarterback</u>	<u>Drives</u>	<u>TD</u>	<u>FG</u>	<u>MFG</u>	Punt	<u>Down</u>	<u>INT</u>	<u>FUM</u>	<u>Safety</u>	<u>Clock</u>	Yielded	Per Drive	Efficiency
9/10	at Was	Cousins	10	1	1	0	4	1	1	2	0	0	10	1.00	20.0
9/17	at KC	Smith	10	3	2	0	5	0	0	0	0	0	27	2.70	50.0
9/24	vs. NYG	Manning	12	3	1	0	4	2	2	0	0	0	24	2.00	33.3
10/1	at LAC	Rivers	9	3	1	0	4	0	0	1	0	0	24	2.67	44.4
10/8	vs. Ari	Palmer	11	1	0	1	7	1	0	1	0	0	7	0.64	9.1
10/12	at Car	Newton	13	2	3	0	3	2	3	0	0	0	23	1.77	38.5
10/23	vs. Was	Cousins	12	3	1	0	5	1	1	0	0	1	24	2.00	33.3
10/29	vs. SF	Beathard	14	1	1	1	8	0	2	0	0	1	10	1.40	14.3
11/5	vs. Den	Osweiler	12	1	3	0	6	0	2	0	0	0	16	1.33	33.3
11/19	at Dal	Prescott	12	0	3	0	4	0	3	1	0	1	9	0.75	25.0
		Rush	1	0	0	0	1	0	0	0	0	0	0	0.00	0.00
		TOTAL at Dal	13	0	3	0	5	0	3	1	0	1	9	0.69	23.1
11/26	vs. Chi	Trubisky	12	0	1	1	6	1	2	0	0	1	3	0.25	8.33
12/3	at Sea	Wilson	10	3	1	0	5	0	0	0	0	1	24	2.40	40.0
12/10	at LAR	Goff	12	4	0	0	5	0	0	2	0	1	28	2.33	33.3
12/17	at NYG	Manning	12	4	1	1	3	1	1	0	0	1	29	2.41	41.7
12/25	vs. Oak	Carr	15	1	1	1	5	1	2	3	0	1	10	0.67	13.3
12/31	vs. Dal	Prescott	11	1	0	1	8	1	0	0	0	0	6	0.55	9.1
							SEASO	N TOTAL	S						
		Opponents	188	31	20	6	83	11	19	10	0	8	274	1.46	27.1

2017 REGULAR-SEASON TAKEAWAYS

		TAKEAV	VAYS							
Date	Opponent	Turnover	<u>Starting</u> <u>L.O.S.</u>	<u>Point of</u> <u>Turnover</u>	Resulting L.O.S	Quarter	Result (Points)			
9/10	at Was	J.Hicks FR (F.Cox FF of K.Cousins)	PHI 37	PHI 48	WAS 48	1	Fumble (0)			
7710	at was	(ST) T.Burton FR (J.Crowder Muffed Punt)	PHI 20	WAS 40	WAS 39	1	Touchdown (6)			
		*J.Mills INT (K.Cousins)	PHI 14	End Zone	PHI 15	4	Punt (0)			
		+F.Cox FR (B.Graham FF of K.Cousins)	WAS 32	WAS 24		4	Touchdown (8)			
9/17	at KC	NONE	1173 02	11743 24						
9/24	vs. NYG	R.Douglas INT (E.Manning)	PHI 42	PHI 4	PHI 4	2	Downs (0)			
7724	10.1110	P.Robinson INT (E.Manning)	NYG 46	PHI 46	PHI 46	3	Touchdown (7)			
10/1	at LAC	D.Barnett FR (C.Long FF of P.Rivers)	PHI 39	PHI 41	PHI 32	1	Touchdown (7)			
10/8	vs. Ari	(TB) J.Nelson FUM into EZ (R.McLeod FF)	PHI 29	PHI 1	PHI 20	4	Clock (0)			
10/12	at Car	R.Douglas INT (C.Newton)	CAR 14	CAR 19	CAR 12	2	Touchdown (7)			
	1	P.Robinson INT (C.Newton)	CAR 18	CAR 17	CAR 17	3	Touchdown (8)			
		J.Mills INT (C.Newton)	PHI 41	PHI 15	PHI 16	4	Punt (0)			
10/23	vs. Was	C.Graham INT (K.Cousins)	WAS 39	WAS 40	WAS 26	4	Field Goal (3)			
10/29	vs. SF	R.McLeod INT (C.Beathard)	PHI 46	PHI 42	PHI 46	2	Punt (0)			
		+J.Mills INT (C.Beathard)	SF 28	SF 37		2	Touchdown (8)			
11/5	vs. Den	P.Robinson INT (B.Osweiler)	DEN 25	DEN 32	DEN 15	1	Touchdown (7)			
	-	R.McLeod INT (B.Osweiler)	DEN 25	PHI 39	DEN 11	3	Touchdown (6)			
11/19	at Dal	R.McLeod INT (D.Prescott)	DAL 20	DAL 28	DAL 15	1	Missed FG (0)			
		R.Darby INT (D.Prescott)	DAL 18	PHI 49	DAL 46	2	Punt (0)			
		+N.Bradham FR (D.Barnett FF of D.Prescott)	DAL 45	DAL 37		4	Touchdown (8)			
		*(TB) M.Jenkins INT (D.Prescott)	PHI 11	End Zone		4	Punt (0)			
11/26	vs. Chi	M.Jenkins INT (M.Trubisky)	CHI 40	50	50	1	Fumble (0)			
		C.Graham INT (M.Trubisky)	PHI 31	PHI 22	CHI 19	4	Clock (0)			
12/3	at Sea	NONE								
12/10	at LAR	R.McLeod FR (C.Long FF of J.Goff)	LAR 35	LAR 34	LAR 25	4	Field Goal (3)			
		+B.Graham FR (N.Bradham FF of T.Austin)	LAR 24	LAR 16		4	Touchdown (6)			
12/17	at NYG	R.Darby INT (E.Manning)	NYG 45	PHI 43	NYG 20	2	Touchdown (7)			
12/25	vs. Oak	P.Robinson INT (D.Carr)	PHI 47	PHI 37	0AK 44	3	Fumble (0)			
		F.Cox FR (V.Curry FF of M.Lynch)	0AK 30	0AK 30	0AK 30	3	Field Goal (3)			
		M.Jenkins FR (M.Jenkins FF of J.Richard)	PHI 24	PHI 16	PHI 16	4	Punt (0)			
		R.Darby INT (D.Carr)	0AK 46	PHI 48	PHI 48	4	Field Goal (3)			
		+D.Barnett FR (J.Richard FUM)	0AK 36	0AK 30		4	Touchdown (6)			
12/31	vs. Dal	(OFF) M.Hollins FR (W.Smallwood FF of D.Ross)	PHI 35	PHI 23	PHI 1	4	Clock (0)			
Totals: 3	Totals: 31 takeaways resulting in 103 points									
L.O.S L	ine of scrim	mage, * - Red zone play, + - Touchdown return, (ST)	I - Special te	ams play, (TE	3) - Touchbacl	k, (OFF) - 0	ffensive Recovery			

2017 REGULAR-SEASON GIVEAWAYS



	GIVEAWAYS						
<u>Date</u>	Opponent	Turnover	<u>Starting</u> <u>L.O.S.</u>	<u>Point of</u> <u>Turnover</u>	Resulting L.O.S	<u>Quarter</u>	Result (Points)
9/10	at Was	C.Wentz FUM (M.Foster FR)	WAS 34	WAS 42	50	1	Punt (0)
		+C.Wentz INT (R.Kerrigan)	PHI 20	PHI 24		2	Touchdown (7)
9/17	at KC	ST-D.Sproles FUM (J.Winchester FF, A.Sherman FR)		PHI 20	PHI 24	2	Field Goal (3)
		C.Wentz INT (C.Jones)	PHI 31	PHI 28	PHI 31	4	Touchdown (7)
9/24	vs. NYG	Z.Ertz FUM (L.Collins FF, E.Apple FR)	PHI 29	PHI 38	PHI 33	4	Touchdown (7)
10/1	at LAC	NONE					
10/8	vs. Ari	(TB) C.Wentz INT (A.Bethea)	ARI 25	End Zone	ARI 20	2	Blocked FG (0)
10/12	at Car	C.Wentz FUM (J.Peppers FF, K.Short FR)	CAR 35	CAR 40	CAR 36	1	Punt (0)
10/23	vs. Was	C.Wentz INT (Q.Dunbar)	PHI 4	WAS 42	WAS 42	1	Punt (0)
10/29	vs. SF	C.Wentz INT (A.Witherspoon)	PHI 22	PHI 40	PHI 21	3	Touchdown (7)
11/5	vs. Den	+N.Foles FUM (V.Miller FF, B.Marshall FR)	PHI 27	PHI 19		4	Touchdown (7)
11/19	at Dal	NONE					
11/26	vs. Chi	(OFF) M.Jenkins FUM (D.Sims FF, T.McBride FR)		CHI 48	50	1	Punt (0)
		L.Blount FUM (P.Amukamara FF, E.Goldman FR)	PHI 7	PHI 42	PHI 42	1	Missed FG (0)
		*N.Foles FUM (Aborted, I.Irving FR)	CHI 19	CHI 22	CHI 23	4	Interception (0)
12/3	at Sea	*(TB) C.Wentz FUM (S.Richardson FF, Out of EZ)	SEA 6	SEA 1	SEA 20	3	Touchdown (7)
		(TB) C.Wentz INT (B.Maxwell)	PHI 48	End Zone	SEA 20	4	Punt (0)
12/10	at LAR	C.Wentz INT (K.Webster)	PHI 30	PHI 37	PHI 37	1	Touchdown (7)
12/17	at NYG	NONE					
12/25	vs. Oak	J.Ajayi FUM (R.Nelson FF, T.Carrie FR)	0AK 44	0AK 30	0AK 30	3	Fumble (0)
		N.Foles INT (R.Nelson)	PHI 38	PHI 40	PHI 37	4	Fumble (0)
12/31	vs. Dal	N.Foles INT (C.Awuzie)	PHI 25	DAL 48	DAL 48	1	Punt (0)
		M.Johnson FUM (B.Jones FF, D.Ross FR)	PHI 35	PHI 41		4	Fumble (0)
		s resulting in 52 points					
L.0.S	Line of scrim	mage, * - Red zone play, + - Touchdown return, (ST)	- Special te	eams play, (TE	8) - Touchbacl	k, (OFF) - 0	ffensive Recovery

WEEK 1 - EAGLES at REDSKINS (9/10)

EAGLES: 4 pass, 0 rush			
Description	Run	Pass	
Carson Wentz to Nelson Agholor		58T	
Carson Wentz to Torrey Smith		30	
Carson Wentz to Alshon Jeffery		24	
Carson Wentz to Zach Ertz		23	
REDSKINS: 3 pass, 0 rush	ĺ		
Description	<u>Run</u>	Pass	
Kirk Cousins to Ryan Grant		34	
Kirk Cousins to Chris Thompson		29T	
Kirk Cousins to Terrelle Pryor		28	

WEEK 2 - EAGLES at CHIEFS (9/17)

EAGLES: 3 pass, 1 rush			
Description	<u>Run</u>	Pass	
Carson Wentz to Zach Ertz		53	
Carson Wentz to Torrey Smith		24	
Carson Wentz run	24		
Carson Wentz to Torrey Smith		22	
CHIEFS: 2 pass, 1 rush			
Description	<u>Run</u>	Pass	
Kareem Hunt run	53T		
Alex Smith to Travis Kelce		44	
Alex Smith to Chris Conley		35	

WEEK 3 - EAGLES vs. GIANTS (9/24)

EAGL	ES: 0	pass.	2	rush
LAVE		puss,	-	1 4 5 11

Description	<u>Run</u>	Pass		
LeGarrette Blount run	20			
Wendell Smallwood run	20			
GIANTS: 1 pass, 1 rush				
Description Run Pas				
Eli Manning to Sterling Shepard		77T		
Orleans Darkwa run	20			

WEEK 4 - EAGLES at CHARGERS (10/1)

<u>Run</u> 68	Pass			
10				
68				
	38			
	36			
	24			
	20			
CHARGERS: 5 pass, 1 rush				
<u>Run</u>	Pass			
	75T			
	50			
	49			
35T				
	21			
	20			

WEEK 5 - EAGLES vs. CARDINALS (10/8)

EAGLES: 3 pass, 1 rush			
Description	<u>Run</u>	Pass	
Carson Wentz to Nelson Agholor		72T	
Carson Wentz to Torrey Smith		59T	
LeGarrette Blount run	37		
Carson Wentz to Corey Clement		22	
CARDINALS: 1 pass, 0 rush			
Description	<u>Run</u>	Pass	
Carson Palmer to Jaron Brown		20	

WEEK 6 - EAGLES at PANTHERS (10/12)

EAGLES: 4 pass, 0 rush				
Description	<u>Run</u>	Pass		
Carson Wentz to Alshon Jeffery		37		
Carson Wentz to Nelson Agholor		24T		
Carson Wentz to Nelson Agholor		24		
Carson Wentz to Mack Hollins		20		
PANTHERS: 1 pass, 0 rush				
Description	<u>Run</u>	Pass		
Cam Newton to Devin Funchess		20		

WEEK 7 - EAGLES vs. REDSKINS (10/23)

EAGLES: 4 pass, 3 rush Description R Carson Wentz to Mack Hollins Image: Carson Wentz to Mack Holling	<u>un</u>	Pass
	un	Pass
Carson Wentz to Mack Hollins		
		64T
Carson Wentz to Zach Ertz		46
Carson Wentz run 2	26	
Carson Wentz to Alshon Jeffery		24
Carson Wentz run 2	21	
Carson Wentz to Zach Ertz		21
LeGarrette Blount run	21	
REDSKINS: 5 pass, 0 rush		
Description R	un	<u>Pass</u>
Kirk Cousins to Niles Paul		32
Kirk Cousins to Vernon Davis		31
Kirk Cousins to Vernon Davis		31
Kirk Cousins to Jamison Crowder		20
Kirk Cousins to Jordan Reed		20

WEEK 8 - EAGLES vs. 49ERS (10/29)

EAGLES: 2 pass, 1 rush			
Description	<u>Run</u>	Pass	
Carson Wentz to Alshon Jeffery		53T	
Carson Wentz to Mack Hollins		24	
Corey Clement run	22		
49ERS: 3 pass, 0 rush			
Description	<u>Run</u>	Pass	
C.J. Beathard to Garrett Celek		24	
C.J. Beathard to George Kittle		22	
C.J. Beathard to Matt Breida		21T	

WEEK 9 - EAGLES vs. BRONCOS (11/5)

EAGLES: 3 pass, 3 rush			
Description	<u>Run</u>	Pass	
Jay Ajayi run	46T		
Nick Foles to Nelson Agholor		35	
Carson Wentz to Alshon Jeffery		32T	
Carson Wentz to Trey Burton		27T	
Wendell Smallwood run	26		
Corey Clement run	22		
BRONCOS: 2 pass, 0 rush			
Description	<u>Run</u>	Pass	
Brock Osweiler to Cody Latimer		32	
Brock Osweiler to Emmanuel Sanders		30	

WEEK 11 - EAGLES at COWBOYS (11/19)

EAGLES: 3 pass, 2 rush				
Description	<u>Run</u>	Pass		
Jay Ajayi run	71			
LeGarrette Blount	30			
Carson Wentz to Brent Celek		28		
Carson Wentz to Kenjon Barner		22		
Carson Wentz to Alshon Jeffery		22		
COWBOYS: 0 pass, 2 rush				
Description	<u>Run</u>	Pass		
Alfred Morris run	22			
Alfred Morris run	20			

WEEK 12 - EAGLES vs. BEARS (11/26)

EAGLES: 1 pass, 2 rush

Description	<u>Run</u>	Pass			
Jay Ajayi run	30				
LeGarrette Blount	22				
Carson Wentz to Zach Ertz		22			
BEARS: 0 pass, 0 rush					
Description	<u>Run</u>	Pass			
NONE					

WEEK 13 - EAGLES at SEAHAWKS (12/3) EAGLES: 6 pass, 0 rush Description Run Pass Carson Wentz to Nelson Agholor 51 Carson Wentz to Nelson Agholor 32 Carson Wentz to Nelson Agholor 27T Carson Wentz to Alshon Jeffery 23 Carson Wentz to Corey Clement 23 Carson Wentz to Alshon Jeffery 20 SEAHAWKS: 3 pass, 2 rush Description <u>Run</u> Pass Russell Wilson to Doug Baldwin 47 Russell Wilson to Mike Davis 23 Russell Wilson run, lateral to Mike Davis 23 Mike Davis run 22 Russell Wilson to Nick Vannett 21

WEEK 14 - EAGLES at RAMS (12/10)

EAGLES: 4 pass, 0 rush		
Description	<u>Run</u>	Pass
Carson Wentz to Torrey Smith		46
Carson Wentz to Corey Clement		28
Carson Wentz to Torrey Smith		24
Carson Wentz to Trey Burton		20T
RAMS: 3 pass, 2 rush		
Description	<u>Run</u>	Pass
Jared Goff to Cooper Kupp		64
Todd Gurley run	30	
Jared Goff to Cooper Kupp		23
Todd Gurley	21	
Jared Goff to Todd Gurley		20

WEEK 15 - EAGLES at GIANTS (12/17)

EAGLES: 1 pass, 1 rush		
Description	<u>Run</u>	Pass
Nick Foles to Jay Ajayi		32
Jay Ajayi	22	
GIANTS: 5 pass, 0 rush		
Description	<u>Run</u>	Pass
Eli Manning to Sterling Shepard		67T
Eli Manning to Tavarres King		57T
Eli Manning to Evan Engram		28
Eli Manning to Roger Lewis		25
Eli Manning to Roger Lewis		25

WEEK 16 - EAGLES vs. RAIDERS (12/25)

EAGLES: 1 pass, 0 rush		
Description	<u>Run</u>	<u>Pass</u>
Nick Foles to Zach Ertz		25
RAIDERS: 2 pass, 1 rush		
Description	<u>Run</u>	Pass
Derek Carr to Amari Cooper		63T
Jalen Richard run	34	
Derek Carr to Jalen Richard		23

WEEK 17 - EAGLES vs. COWBOYS (12/31)

EAGLES: 0 pass, 1 rush		
Description	<u>Run</u>	Pass
Nate Sudfeld run	22	
COWBOYS: 3 pass, 1 rush		
Description	<u>Run</u>	Pass
Dak Prescott to Brice Butler		30
Ezekiel Elliott run	25	
Dak Prescott to Ezekiel Elliott		22
Dak Prescott to Brice Butler		20T

TEAM

Won in Overtime Eagles: 11/8/15 - at Dal., 33-27 Opponent:10/30/16 - at Dal., 23-29

Won by Scoring in Last Two Minutes of Regulation

Eagles: 12/25/17 - vs. Oak., 19-10 (winning field goal at 0:22; last score at 0:00) **Opponent:** 12/11/16- vs. Was., 22-27 (last score at 1:53)

Tied Game by Scoring in the Last Two Minutes

Eagles: 9/24/17 - vs. NYG, 27-24 (tied score at 0:51) **Opponent:** 11/8/15 - win at Dal., 33-27 ot (tied game at 0:02)

Won in Prime Time

Eagles: 1/21/18 - vs. Min., 38-7 **Opponent:** 12/3/17 - at Sea., 10-24

Shutout

Eagles: 10/12/14 - vs. NYG, 27-0 **Opponent:** 12/31/17 - vs. Dal., 0-6

Won by 20-or-more Points

Eagles: 1/21/18 - vs. Min., 38-7 **Opponent:** 12/20/15 - vs. Ari., 17-40

Won After Trailing by 20-or-More Points

Eagles: 12/19/10 - at NYG, 38-31 (NYG ahead 31-10 in 4th quarter) **Opponent:** 10/2/11 - vs. SF, 23-24 (PHI ahead 23-3 in 3rd quarter)

Held a 28-or-More Point Lead

Eagles: 1/21/18 - vs. Min., 38-7 **Opponent:** 12/4/16 - loss at Cin., 14-32

Held a 21-or-More Point Lead

Eagles: 1/21/18 - vs. Min., 38-7 **Opponent:** 12/4/16 - loss at Cin., 14-32

Held a 17-or-More Point Lead

Eagles: 1/21/18 - vs. Min., 38-7 **Opponent:** 12/4/16 - loss at Cin., 14-32

Scored 20-or-More Points in a Quarter

Eagles: 10/8/17 - win vs. Ari., 34-7 (21, 1st Q) **Opponent:** 9/24/17 - win vs. NYG, 27-24 (24, 4th Q)

Scored 20-or-More Points in a Half Eagles: 1/21/18 - win vs. Min., 38-7 (24, 1st half)

Opponent: 12/17/17 - win at NYG, 34-29 (23, 1st half)

Held Opponent without a Touchdown

Eagles: 11/26/17 - win vs. Chi., 31-3 **Opponent:** 12/31/17 - loss vs. Dal., 0-6

Touchdowns Scored by Offense and Defense

Eagles: 1/21/18 - win vs. Min., 38-7 (4 offense, 1 defense) **Opponent:** 11/5/17 - win vs. Den., 51-23 (1 offense, 1 defense)

Touchdowns by Offense, Defense and Special Teams

Eagles: 12/6/15 - win at NE, 35-28 (2 offense, 1 defense, 2 ST) **Opponent:** 11/16/14 - loss at GB, 53-20 (4 offense, 2 defense, 1 ST)

TEAM - Cont.

No Turnovers

Eagles: 1/21/18 - win vs. Min., 38-7 **Opponent:** 1/13/18 - win vs. Atl., 15-10

Touchdown Scored on First Drive

Eagles: 12/17/17 - win at NYG, 34-29 **Opponent:** 1/21/18 - win vs. Min., 38-7

Successful Two-Point Conversion

Eagles: 11/19/17 - 3x - C.Clement run, A.Jeffery pass from Wentz & T.Burton pass from Wentz at Dal. **Opponent:** 12/26/15 - J.Crowder pass from K.Cousins vs. Was.

Failed Two-Point Conversion Attempt

Eagles: 12/25/17 - N.Foles kneels vs. Oak. **Opponent:** 12/17/17 - E.Manning sacked by F.Cox at NYG

TOTAL OFFENSE

500-or-More Total Net Yards of Offense Eagles: 10/11/15 - vs. NO (519; 186 rushing, 333 passing) **Opponent:** 12/17/17 - at NYG (504; 75 rushing, 429 passing)

400-or-More Total Net Yards of Offense

Eagles: 1/21/18 - vs. Min. (456; 110 rushing, 346 passing) **Opponent:** 12/17/17 - at NYG (504; 75 rushing, 429 passing)

RUSHING

300-or More Net Yards Rushing by Team Eagles: 9/3/00 - at Dal. (306) **Opponent:** 9/25/60 - vs. Cle. (329)

200-or-More Net Yards Rushing by Team

Eagles: 11/19/17 - at Dal. (215) Opponent: 10/16/16 - at Was. (230)

Individual 200-Yard Rushing Game

Eagles: 12/8/13 - LeSean McCoy (29-217-2TDs) vs. Det. **Opponent:** 11/22/15 - Doug Martin (27-235-0TDs) vs. TB

Individual 150-Yard Rushing Game

Eagles: 11/27/14 - LeSean McCoy (25-159-1TD) at Dal. Opponent: 1/3/16 - Rashad Jennings (27-170-1TD) at NYG

Individual 100-Yard Rushing Game

Eagles: 10/1/17 - LeGarrette Blount (16-136) at LAC **Opponent:** 12/31/17 - Ezekiel Elliott (27-103) vs. Dal.

Two 100-Yard Rushers in the Same Game

Eagles: 12/22/13 - L.McCoy (18-133-2TDs) & B.Brown (9-115-1TD) vs. Det. **Opponent:** 10/30/05 - M.Anderson (21-126-1TD) and T.Bell (14-107-2TDs) at Den.

Consecutive 100-Yard Rushing Games

Eagles: 11/23/14-11/27/14 - L.McCoy (21-130-1TD) vs. Ten. & (25-159-1TD) at Dal. **Opponent:** 10/25/15-11/8/15 - J.Stewart (24-125-0TDs) at Car.; D.McFadden (27-117-0TDs) at Dal.



RUSHING - Cont.

Combined 200-Yards Rushing by Two Players Eagles: 12/22/13 - 248 by L.McCoy (18-133-2TDs) & B.Brown (9-115-1TD) vs. Det.

Opponent: 11/20/15 - 187 by D.Johnson (29-187-3TDs) & K.Williams (6-34-0TDs) vs. Ari.

Individual with 30-or-More Carries

Eagles: 9/9/13 - LeSean McCoy (31-184-1TD) at Was. **Opponent:** 12/14/14 - DeMarco Murray (31-81-2TD) vs. Dal.

Individual with 25-or-More Carries

Eagles: 11/27/14 - LeSean McCoy (25-159-1TD) at Dal. Opponent: 12/31/17 - Ezekiel Elliott (27-103) vs. Dal.

Rushing Play of 80-or-More Yards

Eagles: 10/1/00 - 85t by Brian Mitchell vs. Atl. **Opponent:** 11/22/15 - 84 by Doug Martin vs. TB

Rushing Play of 60-or-More Yards

Eagles: 11/19/17 - 71 by Jay Ajayi at Dal. **Opponent:** 11/20/16 - 72t by C.J. Prosise at Sea.

Rushing Play of 40-or-More Yards

Eagles: 11/19/17 - 71 by Jay Ajayi at Dal. Opponent: 9/17/17 - 53 by Kareem Hunt at KC

Individual with Three-or-More Rushing Touchdowns

Eagles: 12/18/11 - LeSean McCoy (18-102-3TDs) vs. NYJ **Opponent:** 12/20/15 - David Johnson (29-187-3TDs) vs. Ari.

Individual with Two-or-More Rushing Touchdowns Eagles: 11/5/17 - Corey Clement (12-51-2TDs) vs. Den. Opponent: 12/10/17 - Todd Gurley (13-96-2TDs) at LAR

PASSING

400 Net Yards Passing by Team Eagles: 10/26/14 - at Ari. (411) **Opponent:** 12/17/17 - at NYG (429)

300 Net Yards Passing by Team Eagles: 1/21/18 - vs. Min. (346) **Opponent:** 12/17/17 - at NYG (429)

Individual with 50-or-More Pass Attempts Eagles: 12/4/16 - Carson Wentz (60-36-308-3-1TD) at Cin. Opponent: 12/17/17 - Eli Manning (57-37-434-1-3TDs) at NYG

Individual with 40-or-More Pass Attempts Eagles: 12/10/17 - Carson Wentz (41-23-291-1-4TDs) at LAR Opponent: 1/21/18 - Case Keenum (48-28-271-2-1TD) vs. Min.

Individual with 30-or-More Pass Completions Eagles: 12/11/16 - Carson Wentz (46-32-314-1-1TD) vs. Was. Opponent: 12/17/17 - Eli Manning (57-37-434-1-3TDs) at NYG

Individual with 25-or-More Pass Completions Eagles: 1/21/18 - Nick Foles (33-26-352-0-3TDs) vs. Min. Opponent: 1/21/18 - Case Keenum (48-28-271-2-1TD) vs. Min.

PASSING - Cont.

Individual 300-Yard Passing Game Eagles: 1/21/18 - Nick Foles (33-26-352-0-3TDs) vs. Min. Opponent: 12/17/17 - Eli Manning (57-37-434-1-3TDs) at NYG

Consecutive 300-Yard Passing Games

Eagles: 9/10/17 - 9/17/17 - Carson Wentz (39-26-307-1-2TDs) at Was. & (46-25-333-1-2TDs) at KC **Opponent:** 9/24/17 - 10/1/17 - Eli Manning (47-35-366-2-3TDs) vs. NYG & Philip Rivers (38-22-347-0-2TDs) at LAC

Individual with Four-or-More Touchdown Passes

Eagles: 12/17/17 - Nick Foles (38-24-237-0-4TDs) at NYG **Opponent:** 11/6/16 - Eli Manning (36-22-257-2-4TDs) at NYG

Individual with Three-or-More Touchdown Passes

Eagles: 1/21/18 - Nick Foles (33-26-352-0-3TDs) vs. Min. **Opponent:** 12/17/17 - Eli Manning (57-37-434-1-3TDs) at NYG

No Sacks Allowed

Eagles: 11/19/17 - at Dal. (27 attempts - Carson Wentz) **Opponent:** 9/24/17 - vs. NYG (47 attempts - Eli Manning)

RECEIVING

Individual with 10-or-more Receptions Eagles: 11/26/17 - Zach Ertz (10-103-1TD) vs. Chi. Opponent: 1/21/18 - Jerick McKinnon (11-86) vs. Min.

Individual with 150-Yard Receiving Game Eagles: 1/3/16 - Zach Ertz (9-152) at NYG

Opponent: 12/22/16 - Odell Beckham Jr. (11-150) vs. NYG

Individual with 100-Yard Receiving Game

Eagles: 12/10/17 - Torrey Smith (6-100) at LAR **Opponent:** 1/13/18 - Julio Jones (9-101) vs. Atl.

Two 100-Yard Receivers in the Same Game

Eagles: 12/26/15 - Zach Ertz (13-122) & Jordan Matthews (6-104-1TD) vs. Was. **Opponent:** 10/1/17 - Keenan Allen (5-138) & Tyrell Williams (5-115-1TD) at LAC

Consecutive 100-Yard Receiving Games

Eagles: 12/26/15-1/3/16 - Zach Ertz (13-122) vs. Was. & (9-152) at NYG **Opponent:** 12/10/17-12/17/17 - Cooper Kupp (5-118-1TD) at LAR & Sterling Shepard (11-139-1TD) at NYG

Individual with Three-or-More TD Receptions

Eagles: 11/3/13 - Riley Cooper (5-139-3TDs) at Oak. **Opponent:** 11/26/15 - Calvin Johnson (8-93-3TDs) at Det.

Individual with Two-or-More TD Receptions

Eagles: 1/21/18 - Alshon Jeffery (5-85-2TDs) vs. Min. **Opponent:** 12/17/17 - Tavarres King (2-70-2TDs) at NYG

Pass Play of 80-or-More Yards

Eagles: 12/12/10 - 91t, Michael Vick to DeSean Jackson at Dal. **Opponent:** 12/11/16 - 80t, Kirk Cousins to DeSean Jackson vs. Was.



RECEIVING - Cont.

Pass Play of 60-or-More Yards

Eagles: 10/23/17 - 64t, Carson Wentz to Mack Hollins vs. Was. **Opponent:** 12/25/17 - 63t, Derek Carr to Amari Cooper vs. Oak.

Pass Play of 40-or-More Yards

Eagles: 1/21/18 - 53t, Nick Foles to Alshon Jeffery; 42, Nick Foles to Nelson Agholor; 41t, Nick Foles to Torrey Smith vs. Min. **Opponent:** 12/25/17 - 63t, Derek Carr to Amari Cooper vs. Oak.

NOTABLE OFFENSIVE COMBINATIONS

Led Team in Rushing & Receiving Yds. in Same Game Eagles: 12/30/12 - LeSean McCoy (10-45 rush, 5-61 rec.) at NYG Opponent: 1/21/18 - Jerick McKinnon (10-40 rush, 11-86 rec.) vs. Min.

100-Yard Rusher & Receiver in the Same Game

Eagles: 11/27/14 - LeSean McCoy (25-159-1TD rush) & Jeremy Maclin (8-108 rec.) at Dal.

Opponent: 11/8/15 - Darren McFadden (27-117 rush) & Cole Beasley (9-112-2TDs rec.), Dez Bryant (5-104-1TD rec.) at Dal.

100-Yard Rusher, 100-Yard Receiver & 300-Yard Passer in the Same Game

Eagles: 9/23/07 - Brian Westbrook (14-110-2TDs rush & 5-111-1TD rec.), Kevin Curtis (11-221-3TDs rec.) & Donovan McNabb (26-21-381-0-4TDs) vs. Det.

Opponent: 12/11/05 - Tiki Barber (32-124 rush), Jeremy Shockey (10-107 rec.) & Eli Manning (44-28-312-3-1TD) vs. NYG

Individual with at Least One Rushing and Receiving Touchdown in the Same Game

Eagles: 11/5/17 - Corey Clement (12-51-2TDs rush, 1-15-1TD rec.) vs. Den. **Opponent:** 10/25/15 - Mike Tolbert (3-16-1TD rush, 1-2-1TD rec.)

at Car.

Individual with at Least One Rushing Touchdown and One Touchdown Pass in the Same Game

Eagles: 11/27/14 - Mark Sanchez (29-20-217-0-1TD pass, 7-28-1TD rush) at Dal. **Opponent:** 10/12/17 - Cam Newton (52-28-239-3-1TD pass, 11-71-1TD rush) at Car.

DEFENSE

Held Opponent Under 200 Yards Total Offense

Eagles: 11/26/17 - vs. Chi. (140; 6 rushing, 134 passing) **Opponent:** 12/7/14 - vs. Sea. (139; 57 rushing, 82 passing)

Held Opponent Under 300 Yards Total Offense Eagles: 1/13/18 - vs. Atl. (281; 86 rushing, 195 passing) Opponent: 12/31/17 - vs. Dal. (219; 70 rushing, 149 passing)

Held Opponent Under 50 Yards Rushing Eagles: 11/26/17 - vs. Chi. (6) Opponent: 12/26/15 - vs. Was. (45)

Held Opponent Under 75 Yards Rushing

Eagles: 11/26/17 - vs. Chi. (6) **Opponent:** 1/21/18 - vs. Min. (70)

DEFENSE - Cont.

Held Opponent Under 100 Yards Rushing Eagles: 1/13/18 - vs. Atl. (86) Opponent: 1/21/18 - vs. Min. (70)

Held Opponent Under 100 Net Yards Passing

Eagles: 12/13/12 - vs. Cin. (92) **Opponent:** 12/7/14 - vs. Sea. (82)

Held Opponent Under 150 Net Yards Passing

Eagles: 12/25/17 - vs. Oak. (137) **Opponent:** 12/31/17 - vs. Dal (149)

Interception Return for a Touchdown

Eagles: 1/21/18 - P.Robinson, 50 yards (QB C.Keenum) vs. Min. **Opponent:** 9/10/17 - R.Kerrigan, 24 yards (QB C.Wentz) at Was.

Individual with Three-or-More Interceptions

Eagles: 10/16/11 - K.Coleman (3) at Was. (QB R.Grossman) **Opponent:** 12/2/07 - L.Tatupu (3) vs. Sea. (QB A.J. Feeley)

Individual with Two-or-More Interceptions

Eagles: 1/1/17 - J.Hicks (2) vs. Dal. (QB M.Sanchez) **Opponent:** 12/4/16 - V.Burfict (2) at Cin. (QB C.Wentz)

Fumble Recovered for Touchdown

Eagles: 12/25/17 - D.Barnett 23-yard return of J.Richard fumble vs. Oak. **Opponent:** 11/5/17 - B.Marshall 19-yard return of N.Foles fumble

Opponent: 11/5/17 - B.Marshall 19-yard return of N.Foles fumble (forced by V.Miller) vs. Den.

Safety Scored

Eagles: 9/11/16 - R.Griffin III aborted snap. Cameron Erving credited with fumble on high snap, ball out of bounds in end zone **Opponent:** 11/23/08 - S.Rocca punt blocked by J.McClain out of bounds in end zone at Bal.

1/11/09 - Intentional grounding penalty enforced on D.McNabb in end zone (NFC-D) at NYG

Seven-or-More Sacks by Team

Eagles: 11/10/14 - vs. Car. (9) Opponent: 11/5/12 - at NO (7)

Six-or-More Sacks by Team

Eagles: 10/23/16 - vs. Min. (6) **Opponent:** 9/17/17 - at KC (6)

Five-or-More Sacks by Team

Eagles: 10/11/15 - vs. NO (5) Opponent: 9/17/17 - at KC (6)

Individual with Three-or-More Sacks

Eagles: 10/11/15 - F.Cox (3.0 sacks of D.Brees) vs. NO **Opponent:** 9/17/17 - C.Jones (3.0 sacks of C.Wentz) at KC

Individual with Two-or-More Sacks

Eagles: 11/19/17 - D.Barnett (2.0 sacks of D.Prescott) at Dal. **Opponent:** 12/3/17 - F.Clark (2.0 sacks of C.Wentz) at Sea.





SPECIAL TEAMS

Kickoff Return for a Touchdown Eagles: 10/23/16 - Josh Huff, 98 yards vs. Min. Opponent: 12/8/13 - Jeremy Ross, 98 yards vs. Det.

Kickoff Return for a Touchdown to Start a Game

Eagles: 11/23/14 - Josh Huff, 107 yards vs. Ten. **Opponent:** 10/12/03 - Randal Williams, 37 yards at Dal.

Punt Return for a Touchdown

Eagles: 12/6/15 - Darren Sproles, 83 yards at NE **Opponent:** 9/19/16 - Eddie Royal, 65 yards at Chi.

Blocked Punt Recovered for Touchdown

Eagles: 12/6/15 - N.Goode returned R.Allen's blocked punt (blocked by C.Maragos) 24 yards at NE **Opponent:** 12/10/17 - B.Countess returned D.Jones' blocked punt (blocked by M.Thomas) 16 yards at LAR

Blocked Punt

Eagles: 12/17/17 - K.Grugier-Hill blocked punt by B.Wing at NYG **Opponent:** 12/10/17 - B.Countess returned D.Jones' blocked punt (blocked by M.Thomas) 16 yards at LAR

Blocked PAT

Eagles: 12/17/17 - D.Barnett, PAT attempt by A.Rosas at NYG **Opponent:** 12/13/09 - F.Robbins, PAT attempt by D.Akers vs. NYG

Missed (not blocked) PAT

Eagles: 1/13/18 - Jake Elliott vs. Atl. **Opponent:** 12/31/17 - Dan Bailey vs. Dal.

Blocked Field Goal

Eagles: 12/17/17 - M.Jenkins, 48-yd attempt by A.Rosas at NYG **Opponent:** 11/6/16 - J.Pierre-Paul, 40-yd attempt by C.Sturgis at NYG

SPECIAL TEAMS - Cont.

Blocked Field Goal returned for a TD

Eagles: 10/23/05 - Matt Ware, 65-yd. return after Quintin Mikell blocked a 40-yd. att. by Nate Kaeding vs. SD **Opponent:** 12/7/08 - Kevin Dockery, 71-yd. return after Justin Tuck blocked a 32-yd. att. by D.Akers at NYG

Individual with Five-or More Field Goals

Eagles: 11/23/14 - Cody Parkey (5-6) vs. Ten. **Opponent:** 10/27/13 - Josh Brown (5-5) vs. NYG

Individual with Four-or More Field Goals

Eagles: 10/1/17 - Jake Elliott (4-4) at LAC **Opponent:** 12/22/16 - Robbie Gould (4-4) vs. NYG

Successful Onsides Kick

Eagles: 9/17/17 - J.Elliott kick recovered by T.Burton at KC (4th Q) **Opponent:** 12/6/15 - S.Gostkowski kick recovered by R.Melvin at NE (4th Q)

Failed Onsides Kick Attempt

Eagles: 12/18/16 - C.Sturgis kick recovered by A.Levine at Bal. (4th Q) **Opponent:** 11/5/17 - B.McManus kick recovered by T.Burton vs. Den. (4th Q)

Touchdown off of Fake Field Goal

Eagles: 12/24/1989 - C.Carter 22-yard pass from R.Ruzek vs. Pho. **Opponent:** 12/20/1998 - Holder E.Bjornson 7-yard run at Dal.

Touchdown off of Fake Punt

Eagles: 9/29/02 - B.Dawkins 57 yard pass from B.Mitchell vs. Hou. **Opponent:** N/A

ALL-TIME PLAYOFF RESULTS

Date	Playoff	Opponent	Res	ult	Site A	Attendance	Head Coach
Sun., Dec. 21, 1947	NFL Divisional	Pittsburgh Steelers	W	21-0	Pittsburgh	35,729	Greasy Neale
Sun., Dec. 28, 1947	NFL Championship	Chicago Cardinals	L	21-28	Chicago	30,759	Greasy Neale
Sun., Dec. 19, 1948	NFL Championship	Chicago Cardinals	W	7-0	Philadelphia	36,309	Greasy Neale
Sun., Dec. 18, 1949	NFL Championship	Los Angeles Rams	W	14-0	Los Angeles	27,980	Greasy Neale
Mon., Dec. 26, 1960	NFL Championship	Green Bay Packers	W	17-13	Philadelphia	67,325	Buck Shaw
Sun., Dec. 24, 1978	NFC Wild Card	Atlanta Falcons	L	13-14	Atlanta	49,447	Dick Vermeil
Sun., Dec. 23, 1979	NFC Wild Card	Chicago Bears	W	27-17	Philadelphia	69,397	Dick Vermeil
Sat., Dec. 29, 1979	NFC Divisional	Tampa Bay Buccaneers	L	17-24	Tampa Bay	71,402	Dick Vermeil
Sat., Jan. 3, 1981	NFC Divisional	Minnesota Vikings	W	31-16	Philadelphia	68,434	Dick Vermeil
Sun., Jan. 11, 1981	NFC Championship	Dallas Cowboys	W	20-7	Philadelphia	70,696	Dick Vermeil
Sun., Jan. 25, 1981	Super Bowl 15	Oakland Raiders	L	10-27	New Orleans	75,500	Dick Vermeil
Sun., Dec. 27, 1981	NFC Wild Card	New York Giants	L	21-27	Philadelphia	71,611	Dick Vermeil
Sat., Dec. 31, 1988	NFC Divisional	Chicago Bears	L	12-20	Chicago	65,534	Buddy Ryan
Sun., Dec. 31, 1989	NFC Wild Card	Los Angeles Rams	L	7-21	Philadelphia	57,869	Buddy Ryan
Sat., Jan. 5, 1991	NFC Wild Card	Washington Redskins	L	6-20	Philadelphia	65,287	Buddy Ryan
Sun., Jan. 3, 1993	NFC Wild Card	New Orleans Saints	W	36-20	New Orleans	68,893	Rich Kotite
Sun., Jan. 10, 1993	NFC Divisional	Dallas Cowboys	L	10-34	Dallas	63,721	Rich Kotite
Sat., Dec. 30, 1995	NFC Wild Card	Detroit Lions	W	58-37	Philadelphia	66,099	Ray Rhodes
Sun., Jan. 7, 1996	NFC Divisional	Dallas Cowboys	L	11-30	Dallas	64,371	Ray Rhodes
Sun., Dec. 29, 1996	NFC Wild Card	San Francisco 49ers	L	0-14	San Francisco	56,460	Ray Rhodes
Sun., Dec. 31, 2000	NFC Wild Card	Tampa Bay Buccaneers	W	21-3	Philadelphia	65,813	Andy Reid
Sun., Jan. 7, 2001	NFC Divisional	New York Giants	L	10-20	New York	78,765	Andy Reid
Sat., Jan. 12, 2002	NFC Wild Card	Tampa Bay Buccaneers	W	31-9	Philadelphia	65,847	Andy Reid
Sat., Jan. 19, 2002	NFC Divisional	Chicago Bears	W	33-19	Chicago	66,944	Andy Reid
Sun., Jan. 27, 2002	NFC Championship	St. Louis Rams	L	24-29	St. Louis	66,502	Andy Reid
Sat., Jan. 11, 2003	NFC Divisional	Atlanta Falcons	W	20-6	Philadelphia	66,452	Andy Reid
Sun., Jan. 19, 2003	NFC Championship	Tampa Bay Buccaneers	L	10-27	Philadelphia	66, 713	Andy Reid
Sun., Jan. 11, 2004	NFC Divisional	Green Bay Packers	W	20-17 ot	Philadelphia	67,707	Andy Reid
Sun., Jan. 18, 2004	NFC Championship	Carolina Panthers	L	3-14	Philadelphia	67,862	Andy Reid
Sun., Jan. 16, 2005	NFC Divisional	Minnesota Vikings	W	27-14	Philadelphia	67,722	Andy Reid
Sun., Jan. 23, 2005	NFC Championship	Atlanta Falcons	W	27-10	Philadelphia	67,717	Andy Reid
Sun., Feb. 6, 2005	Super Bowl 39	New England Patriots	L	21-24	Jacksonville	78,125	Andy Reid
Sun., Jan. 7, 2007	NFC Wild Card	New York Giants	W	23-20	Philadelphia	69,094	Andy Reid
Sat., Jan. 13, 2007	NFC Divisional	New Orleans Saints	L	24-27	New Orleans	70,001	Andy Reid
Sun., Jan. 4, 2009	NFC Wild Card	Minnesota Vikings	W	26-14	Minneapolis	61,746	Andy Reid
Sun., Jan. 11, 2009	NFC Divisional	New York Giants	W	23-11	New York	79,193	Andy Reid
Sun., Jan. 18, 2009	NFC Championship	Arizona Cardinals	L	25-32	Glendale	70,650	Andy Reid
Sat., Jan. 9, 2010	NFC Wild Card	Dallas Cowboys	L	14-34	Dallas	92,951	Andy Reid
Sun., Jan. 9, 2011	NFC Wild Card	Green Bay Packers	L	16-21	Philadelphia	69,144	Andy Reid
Sat., Jan. 4, 2014	NFC Wild Card	New Orleans Saints	L	24-26	Philadelphia	69,144	Chip Kelly
Sat., Jan. 13, 2018	NFC Divisional	Atlanta Falcons	W	15-10	Philadelphia	69,596	Doug Pederson
Sun., Jan. 21, 2018	NFC Championship	Minnesota Vikings	W	38-7	Philadelphia	69,596	Doug Pederson
		-					-

PLAYOFF GAME BREAKDOWN

Overall Record
Home
Road
Super Bowl0-2
NFL Championship
NFC Championship 3-4
NFC Divisional
NFC Wild Card 7-8
Overtime
Points Scored-Allowed 834-763

ALL-TIME INDIVIDUAL PLAYOFF RECORDS

SERVICE

Most Games Played (Starts), Career

1.	David Akers
2.	Brian Dawkins
3.	Jon Runyan
	Tra Thomas
5.	Donovan McNabb
6.	Koy Detmer
	Sheldon Brown
8.	Quintin Mikell
	Mike Bartrum
	Todd Pinkston
	Corey Simon
	Bobby Taylor
	Darwin Walker
14.	Jeremiah Trotter
	Brian Westbrook
	Chad Lewis
	Jermane Mayberry
18.	Correll Buckhalter
	Hugh Douglas
	Hank Fraley
	Freddie Mitchell

SCORING

Most Points, Career

- 134 David Akers (19 games)
- 36 Brian Westbrook (11 games)
- 36 Harold Carmichael (7 games)
- 36 Tony Franklin (6 games)
- 36 Wilbert Montgomery (7 games)

Most Points, Game

- 16 Gary Anderson (12/30/95 vs. Lions) NFC-WC
- 15 David Akers (1/19/02 at Bears) NFC-D
- 14 David Akers (1/4/09 at Vikings) NFC-WC
- 12 (11 times) last by Alshon Jeffery (1/21/18 vs. Vikings) NFC-C

Most Touchdowns, Career

- 6 Brian Westbrook (11 games)
- 6 Harold Carmichael (7 games)
- 6 Wilbert Montgomery (7 games)
- 5 Duce Staley (7 games)
- 4 Donovan McNabb (16 games)
- **3 Brent Celek (7 games)**, Steve Van Buren (4 games), Fred Barnett (5 games), Chad Lewis (11 games)

Most Touchdowns, Game

2 (10 times) last by Alshon Jeffery (1/21/18 vs. Vikings) NFC-C

Most Points After Touchdown, Career

- 41 David Akers (19 games)
- 15 Tony Franklin (6 games)

Most Points After Touchdown, Game

- 7 Gary Anderson (12/30/95 vs. Lions) NFC-WC
- 5 Jake Elliott (1/21/18 vs. Vikings) NFC-C
- 4 (3 times) last by David Akers (1/12/02 vs. Bucs) NFC-WC

Most Field Goals, Career

- 31 David Akers (19 games)
- 7 Tony Franklin (6 games)
- 5 Roger Ruzek (4 games)

Most Field Goals, Game

- 4 David Akers (1/4/09 at Vikings) NFC-WC
- 4 David Akers (1/19/02 at Bears) NFC-D
- 4 Luis Zendejas (12/31/88 at Bears) NFC-D
- 3 Jake Elliott (1/13/18 vs. Falcons) NFC-D
- 3 David Akers (1/11/09 at Giants) NFC-D
- 3 David Akers (1/7/07 vs. Giants) NFC-WC
- 3 Gary Anderson (12/30/95 vs. Lions) NFC-WC

Longest Field Goals

- 53 Jake Elliott (1/13/18 vs. Falcons) NFC-D
- 51 David Akers (1/4/09 at Vikings) NFC-WC
- 48 David Akers (1/7/07 vs. Giants) NFC-WC
- 46 David Akers (1/27/02 at Rams) NFC-C
- 46 David Akers (1/19/02 at Bears) NFC-D
- 45 David Akers (1/18/09 at Cardinals) NFC-C
- 45 David Akers (1/4/09 at Vikings) NFC-WC

PASSING

Most Passes Attempted, Career

- 577 Donovan McNabb (16 games)
- 226 Ron Jaworski (7 games)
- 214 Randall Cunningham (7 games)

Most Passes Attempted, Game

- 54 Randall Cunningham (12/31/88 at Bears) NFC-D
- 51 Donovan McNabb (2/6/05 vs. Patriots) SB39
- 49 Donovan McNabb (1/19/03 vs. Buccaneers) NFC-C
- 47 Donovan McNabb (1/18/09 at Cardinals) NFC-C

Most Passes Completed, Career

- 341 Donovan McNabb (16 games)
- 113 Randall Cunningham (7 games)
- 103 Ron Jaworski (7 games)

Most Passes Completed, Game

- 30 Donovan McNabb (2/6/05 vs. Patriots) SB39
- 28 Donovan McNabb (1/18/09 at Cardinals) NFC-CG
- 27 Randall Cunningham (12/31/88 at Bears) NFC-D
- 27 Tommy Thompson (12/28/47 at Chicago Cardinals) NFL-CG

Most Yards Gained, Career

- 3,752 Donovan McNabb (16 games)
- 1,390 Randall Cunningham (7 games)
- 1,319 Ron Jaworski (7 games)

Most Yards Gained, Game

- 407 Randall Cunningham (12/31/88 at Bears) NFC-D
- 375 Donovan McNabb (1/18/09 at Cardinals) NFC-CG
- 357 Donovan McNabb (2/6/05 vs. Patriots) SB39
- 352 Nick Foles (1/21/18 vs. Vikings) NFC-CG
- 300 Donovan McNabb (1/4/09 at Vikings) NFC-WC

Most Touchdown Passes, Career

- 24 Donovan McNabb (16 games)
- 9 Ron Jaworski (7 games)
- 5 Nick Foles (3 games)
- 4 Tommy Thompson (4 games)

ALL-TIME INDIVIDUAL PLAYOFF RECORDS

Most Touchdown Passes, Game

- 3 Nick Foles (1/21/18 vs. Vikings) NFC-CG
- 3 Donovan McNabb (1/18/09 at Cardinals) NFC-CG
- 3 Donovan McNabb (2/6/05 vs. Patriots) SB39
- 3 Rodney Peete (12/30/95 vs. Lions) NFC-WC
- 3 Ron Jaworski (12/23/79 vs. Bears) NFC-WC

Longest Pass Play

- 76t Michael Vick to Jeremy Maclin (1/9/10 at Cowboys) NFC-WC
- 75t Jeff Garcia to Donté Stallworth (1/13/07 at Saints) NFC-D
- 71t Donovan McNabb to Brian Westbrook (1/4/09 at Vikings) NFC-WC
- 66 Randall Cunningham to Keith Jackson (1/5/91 vs. Redskins) NFC-WC
- 65 Randall Cunningham to Keith Jackson (12/31/88 at Bears) NFC-D

RUSHING

Most Attempts, Career

- 141 Wilbert Montgomery (7 games)
- 129 Brian Westbrook (11 games)
- 93 Duce Staley (7 games)
- 93 Steve Van Buren (4 games)
- 72 Donovan McNabb (16 games)

Most Attempts, Game

- 31 Steve Van Buren (12/18/49 at LA Rams) NFL-CG
- 26 (4 times) last by Montgomery (1/11/81 vs. Cowboys) NFC-CG
- 22 Chris Warren (12/31/00 vs. Buccaneers) NFC-WC

Longest Run From Scrimmage

- 62t Brian Westbrook (1/13/07 at Saints) NFC-D
- 55 Wilbert Montgomery (1/11/81 vs. Cowboys) NFC-CG
- 49t Brian Westbrook (1/7/07 vs. Giants) NFC-WC
- 49 Steve Van Buren (12/18/49 at LA Rams) NFL-CG
- 42 Wilbert Montgomery (1/11/81 vs. Cowboys) NFC-CG

Most Yards Gained, Career

- 591 Brian Westbrook (11 games)
- 518 Wilbert Montgomery (7 games)
- 422 Donovan McNabb (16 games)
- 384 Duce Staley (7 games)
- 365 Steve Van Buren (4 games)

Most Yards Gained, Game

- 196 Steve Van Buren (12/18/49 at LA Rams) NFL-CG
- 194 Wilbert Montgomery (1/11/81 vs. Cowboys) NFC-CG
- 141 Brian Westbrook (1/7/07 vs. Giants) NFC-WC
- 116 Brian Westbrook (1/13/07 at Saints) NFC-D
- 107 Donovan McNabb (1/11/04 vs. Packers) NFC-D
- 105 Heath Sherman (1/3/93 at Saints) NFC-WC

Most Touchdowns Rushing, Career

- 6 Wilbert Montgomery (7 games)
- 4 Donovan McNabb (16 games)
- 3 Brian Westbrook (11 games)
- 2 Steve Van Buren (4 games)
- 2 Duce Staley (7 games)

Most Touchdowns, Game

- 2 Brian Westbrook (1/13/07 at Saints) NFC-D
- 2 Wilbert Montgomery (12/27/81 vs. Giants) NFC WC
- 2 Wilbert Montgomery (1/3/81 vs. Vikings) NFC-D

RECEIVING

Most Receptions, Career

- 38 Chad Lewis (11 games)
- 35 Duce Staley (7 games)
- 33 Brian Westbrook (11 games)
- 32 Todd Pinkston (12 games)

Most Receptions, Game

- 10 Brent Celek (1/18/09 at Cardinals) NFC-CG
- 9 Terrell Owens (2/6/05 vs. Patriots) SB39
- 9 Keith Byars (12/31/89 vs. LA Rams) NFC-WC and (12/31/88 at Bears) NFC-D
- 8 Zach Ertz (1/21/18 vs. Vikings) NFC-CG
- 8 Duce Staley (1/27/02 at Rams) NFC-CG
- 8 Fred Barnett (12/30/95 vs. Lions) NFC-WC
- 8 Jack Ferrante (12/28/47 at Chicago Cardinals) NFL-CG

Most Yards Gained, Career

- 465 Harold Carmichael (7 games)
- 433 Todd Pinkston (12 games)
- 409 Chad Lewis (11 games)
- 334 Brian Westbrook (11 games)
- 321 DeSean Jackson (6 games)

Most Yards Gained, Game

- 146 Jeremy Maclin (1/9/10 at Cowboys) NFC WC
- 142 Keith Jackson (12/31/88 at Bears) NFC-D
- 122 Kevin Curtis (1/18/09 at Cardinals) NFC-C
- 122 Terrell Owens (2/6/05 vs. Patriots) SB39
- 116 Keith Jackson (1/5/91 vs. Redskins) NFC-WC
- 111 Harold Carmichael (12/23/79 vs. Bears) NFC-WC

Most Touchdowns, Career

- 6 Harold Carmichael (7 games)
- 3 Brent Celek (7 games)
- 3 Brian Westbrook (11 games)
- 3 Fred Barnett (5 games)
- 3 Chad Lewis (11 games)
- 3 Duce Staley (7 games)

Most Touchdowns, Game

- 2 Alshon Jeffery (1/21/18 vs. Vikings) NFC-CG
- 2 Brent Celek (1/18/09 at Cardinals) NFC-CG
- 2 Chad Lewis (1/23/05 vs. Falcons) NFC-C
- 2 Fred Barnett (1/3/93 at Saints) NFC-WC
- 2 Harold Carmichael (12/23/79 vs. Bears) NFC-WC

ALL-TIME INDIVIDUAL PLAYOFF RECORDS



Most Interceptions, Career

- 5 Herman Edwards (7 games)
- 4 Brian Dawkins (18 games)
- 3 Damon Moore (5 games), Eric Allen (5 games), Seth Joyner (5 games), Roynell Young (5 games)

Most Interceptions, Game

- 2 Damon Moore (1/12/02 vs. Buccaneers) NFC-WC
- 2 Eric Allen (1/3/93 at Saints) NFC-WC
- 2 Herman Edwards (1/3/81 vs. Vikings) NFC-D
- 2 Roynell Young (1/3/81 vs. Vikings) NFC-D

Longest Interception Return

- 59t Damon Moore (1/12/02 vs. Buccaneers) NFC-WC
- 50t Patrick Robinson (1/21/18 vs. Vikings) NFC-CG
- 44t Asante Samuel (1/4/09 at Vikings) NFC-WC
- 39t Bobby Taylor (1/11/03 vs. Falcons) NFC-D
- 37 Jerry Robinson (12/29/79 at Buccaneers) NFC-D

Most Interception Return Yards, Career

- 77 Damon Moore (5 games)
- 75 Brian Dawkins (18 games)
- 69 Asante Samuel (5 games)

Most Interception Return Yards, Game

- 59 Damon Moore (1/12/02 vs. Buccaneers) NFC-WC
- 50 Patrick Robinson (1/21/18 vs. Vikings) NFC-CG
- 44 Asante Samuel (1/4/09 at Vikings) NFC-WC
- 39 Bobby Taylor (1/11/03 vs. Falcons) NFC-D

SACKS

Most Sacks, Career

- 4 Derrick Burgess (6 games)
- 4 Hugh Douglas (10 games)
- 4 Reggie White (5 games)

Most Sacks, Game

- 2 Darwin Walker (1/13/07 at Saints) NFC-D
- 2 Derrick Burgess (1/23/05 vs. Falcons) NFC-C
- 2 Hugh Douglas (12/31/00 vs. Buccaneers) NFC-WC

NFC-WC: NFC Wild Card, NFC-D: NFC Divisional Playoff, NFL-D: NFL Divisional Playoff, NFL-CG: NFL Championship, NFC OC NFC Championship, SP Comp Purel

- NFC-CG: NFC Championship, SB: Super Bowl,
- * denotes NFL playoff record
- **#** denotes ties NFL playoff record

PUNT RETURNS

- Most Punt Returns, Career
- 16 Brian Mitchell (7 games)
- 13 John Sciarra (7 games)

Most Punt Returns, Game

- 6 John Sciarra (1/11/81 vs. Cowboys) NFC-CG
- 5 DeSean Jackson (1/4/09 at Vikings) NFC-WC
- 4 (7 times) last by Reno Mahe (1/11/04 vs. Packers) NFC-D

Most Yards on Punt Returns, Career

- 174 DeSean Jackson (6 games)
- 135 Brian Mitchell (7 games)
- 130 John Sciarra (7 games)

Most Yards on Punt Returns, Game

- 109 DeSean Jackson (1/4/09 at Vikings) NFC-WC
- 101 Bosh Pritchard (12/21/47 at Steelers) NFL-D
- 69 John Sciarra (1/11/81 vs. Cowboys) NFC-CG

Longest Punt Return

- 79t Bosh Pritchard (12/21/47 at Steelers) NFL-D
- 62 DeSean Jackson (1/4/09 at Vikings) NFC-WC
- 34 Wally Henry (12/23/79 vs. Bears) NFC-WC

KICKOFF RETURNS

Most Kickoff Returns, Career

- 22 Brian Mitchell (7 games)
- 11 Billy Campfield (7 games)

Most Kickoff Returns, Game

- 6 Brian Mitchell (1/27/02 at StL Rams) NFC-CG
- 5 (seven times) last by Brad Smith (1/4/14 vs. Saints) NFC-WC

Most Yards, Career

- 522 Brian Mitchell (7 games)
- 201 Billy Campfield (7 games)

Most Yards, Game

- 128 Brian Mitchell (1/27/02 at StL Rams) NFC-CG
- 125 (three times) last by James Thrash (1/11/04 vs. Packers) NFC-D

Longest Kickoff Return

- 70 Brian Mitchell (1/19/03 vs. Buccaneers) NFC-CG
- 58 Ted Dean (12/26/60 vs. Packers) NFL-CG

ALL-TIME TEAM PLAYOFF RECORDS



SCORING

Most Points, Game

- 58 vs. Lions (12/30/95) NFC-WC
- 38 vs. Vikings (1/21/18) NFC-CG
- 36 at Saints (1/3/93) NFC-WC

Most Points, Both Teams, Game

- 95 vs. Lions (12/30/95) NFC-WC; Eagles 58, Lions 37
- 57 at Cardinals (1/18/09) NFC-CG; Eagles 25, Cardinals 32
- 56 at Saints (1/3/93) NFC-WC; Eagles 36,
 - Saints 20

Fewest Points, Both Teams, Game

- 7 vs. Chicago Cardinals (12/19/48) NFL-CG; Eagles 7, Cardinals 0
- 14 at 49ers (12/29/96) NFC-WC; 49ers 14, Eagles 0
- 14 at LA Rams (12/18/49) NFL-CG; Eagles 14, Rams 0

Largest Margin of Victory, Game

- 31 vs. Vikings (1/21/18) NFC-CG; Eagles 38, Vikings 7
- 22 vs. Buccaneers (1/12/02) NFC-WC; Eagles 31, Buccaneers 9
- 21 (twice) vs. Lions (12/30/95) NFC-WC; Eagles 58, Lions 37 & at Steelers (12/21/47) NFL-D; Eagles 21, Steelers 0

TOUCHDOWNS

Most Touchdowns, Game

- 7 vs. Detroit (12/30/95) NFC-WC
- 5 vs. Vikings (1/21/18) NFC-CG
- 4 (three times) last vs. Bucs (1/12/02) NFC-WC

Most Touchdowns, Both Teams, Game

12 vs. Lions (12/30/95) NFC-WC; Eagles 7, Lions 5
7 (three times) last at Cardinals (1/18/09) NFC-C; Cardinals 4, Eagles 3

Fewest Touchdowns, Both Teams, Game

- 1 vs. Chicago Cardinals (12/19/48) NFL-CG; Eagles 1, Cardinals 0
- 2 (8 times) last vs. Falcons (1/13/18) NFC-D; Eagles 1, Falcons 1

FIELD GOALS

Most Field Goals, Game

- 4 at Vikings (1/4/09) NFC-WC
- 4 at Bears (1/19/02) NFC-D
- 4 at Bears (12/31/88) NFC-D

Most Field Goals, Both Teams, Game

- 6 at Giants (1/11/09) NFC-D
- 6 at Bears (12/31/88) NFC-D; Eagles 4, Bears 2
- 5 vs. Saints (1/4/14) NFC-WC; Eagles 1, Saints 4
- 5 vs. Giants (1/7/07) NFC-WC; Eagles 3, Giants 2
- 5 at Bears (1/19/02) NFC-D; Eagles 4, Bears 1

Most Field Goals Attempted, Game

- 5 at Bears (12/31/88) NFC-D
- 4 at Vikings (1/4/09) NFC-WC
- 4 at Bears (1/19/02) NFC-D
- 4 vs. Lions (12/30/95) NFC-WC

Most FGs Attempted, Both Teams, Game

- 9 at Bears (12/31/88) NFC-D; Eagles 5, Bears 4
- 8 at Giants (1/11/09) NFC-D; Eagles 3, Giants 5
- 6 vs. Saints (1/4/14) NFC-WC; Eagles 2, Saints 4
- 6 vs. Falcons (1/11/03) NFC-D; Eagles 3, Falcons 3

FIRST DOWNS

Most First Downs, Game

- 27 vs. Vikings (1/21/18) NFC-CG
- 24 vs. Patriots (2/6/05) SB39 24 vs. Vikings (1/3/81) NFL-D
- 24 vs. vikings (1/3/01) NFC-D 23 vs. Vikings (1/16/05) NFC-D

Fewest First Downs, Game

- 11 at Giants (1/7/01) NFC-D
- 12 at Cowboys (1/10/93) NFC-D

Most First Downs, Both Teams, Game

- 49 vs. Vikings (1/21/18) NFC-CG
- 48 vs. Lions (12/30/95) NFC-WC; Lions 26, Eagles 22
- 45 vs. Patriots (2/6/05) SB39; Eagles 24, Patriots 21

Fewest First Downs, Both Teams, Game

24 (three times) last at LA Rams (12/18/49) NFL-CG; Eagles 17, Rams 7

Most First Downs, Rushing, Game

16 vs. Chicago Cardinals (12/19/48) NFL-CG

13 vs. Cowboys (1/11/81) NFC-CG

Fewest First Downs, Rushing, Game

- 0 at Cowboys (1/9/10) NFC-WC
- 1 at Bears (12/31/88) NFC-D
- 2 at Vikings (1/4/09) NFC-WC

Most First Downs, Passing, Game

- 21 at Bears (12/31/88) NFC-D
- 19 vs. Vikings (1/21/18) NFC-CG
- 18 vs. Patriots (2/6/05) SB39

Fewest First Downs, Passing, Game

- 0 vs. Chicgao Cardinals (12/19/48) NFL-CG
- 4 at LA Rams (12/18/49) NFL-CG

TOTAL NET YARDS

Most Yards Gained, Game

- 456 vs. Vikings (1/21/18) NFC-CG
- 454 at Cardinals (1/18/09) NFC-CG
- 452 vs. Lions (12/30/95) NFC-WC
- 430 at Bears (12/31/88) NFC-D
- Fewest Yards Gained, Game 178 at Cowboys (1/10/93) NFC-D
- 186 at Giants (1/7/01) NFC-D

RUSHING

Most Attempts, Game

- 61 at LA Rams (12/18/49) NFL-CG
- 57 vs. Chicago Cardinals (12/19/48) NFL-CG
- 52 at Steelers (12/21/47) NFL-D

Fewest Attempts, Game

- 13 at Cowboys (1/9/10) NFC-WC
- 14 at Giants (1/7/01) NFC-D
- 16 at Bears (12/31/88) NFC-D

Most Yards Gained, Game

- 274 at LA Rams (12/18/49) NFL-CG 263 vs. Cowboys (1/11/81) NFC-CG
- 225 vs. Chicago Cardinals (12/19/48) NFL-CG

2 (six times) last at Saints (1/13/07) NFC-D

Fewest Yards Gained, Game 45 vs. Patriots (2/6/05) SB39

Most Touchdowns, Game

46 at Giants (1/7/01) NFC-D

3 vs. Vikings (1/3/81) NFC-D

ALL-TIME TEAM PLAYOFF RECORDS



PASSING

Most Attempts, Game

- 55 at Bears (12/31/88) NFC-D
- 51 vs. Patriots (2/6/05) SB39

Fewest Attempts, Game

- 9 at LA Rams (12/18/49) NFL-CG
- 12 vs. Chicago Cardinals (12/19/48) NFL-CG

Most Completions, Game

- 30 vs. Patriots (2/6/05) SB39
- 28 at Cardinals (1/18/09) NFC-CG
- 27 at Bears (12/31/88) NFC-CG
- 27 at Chicago Cardinals (12/28/47) NFL-CG

Fewest Completions, Game

- 2 vs. Chicago Cardinals (12/19/48) NFL-CG
- 5 at LA Rams (12/18/49) NFL-CG

Most Yards Gained, Game

- 378 at Bears (12/31/88) NFC-D
- 357 at Cardinals (1/18/09) NFC-CG

Fewest Yards Gained, Game

- 7 vs. Chicago Cardinals (12/19/48) NFL-CG
- 68 at LA Rams (12/18/49) NFL-CG

Most Times Sacked, Game

- 8 vs. Packers (1/11/04) NFC-D
- 6 at Giants (1/7/01) NFC-D

Most Touchdowns, Game

- 3 vs. Vikings (1/21/18) NFC-CG
- 3 at Cardinals (1/18/09) NFC-CG
- 3 vs. Patriots (2/6/05) SB39
- 3 vs. Lions (12/30/95) NFC-WC
- 3 vs. Bears (12/23/79) NFC-WC

INTERCEPTIONS

Most Interceptions By, Game

- 6 vs. Lions (12/30/95) NFC-WC
- 5 vs. Vikings (1/3/81) NFC-D
- 4 vs. Buccaneers (1/12/02) NFC-WC

PUNTING

Most Punts, Game

- 9 vs. LA Rams (12/31/89) NFC-WC
- 9 at Falcons (12/24/78) NFC-WC

Fewest Punts, Game

- 1 at Cardinals (1/18/09) NFC-CG
- 3 (three times) last vs. Falcons (1/23/05) NFC-C

Highest Average, Punting, Game

- 58.0 at Cardinals (1/18/09) NFC-CG
- 51.2 at Saints (1/3/93) NFC-WC
- 50.6 at Cowboys (1/9/10) NFC-WC
- 48.8 vs. Saints (1/4/14) NFC-WC
- 45.3 vs. Giants (1/7/07) NFC-WC

Lowest Average, Punting, Game

32.5 at Bears (12/31/88) NFC-D

PENALTIES

Most Penalties, Game

- 9 at Cowboys (1/9/10) NFC-WC
- 8 at Giants (1/11/09) NFC-D 8 vs. Lions (12/30/95) NFC-WC
- 8 at Buccaneers (12/29/79) NFC-D

Fewest Penalties, Game

- 0 vs. Packers (12/26/60) NFL-CG
- 2 at StL Rams (1/27/02) NFC-CG
- 2 vs. Buccaneers (12/31/00) NFC-WC

Most Yards Penalized, Game

- 116 at Cowboys (1/9/10) NFC-WC
- 80 vs. Lions (12/30/95) NFC-WC
- 77 vs. Giants (1/7/07) NFC-WC
- 76 at Cowboys (1/10/93) NFC-D

Fewest Yards Penalized, Game

- 0 vs. Packers (12/26/60) NFL-CG
- 15 at StL Rams (1/27/02) NFC-CG

FUMBLES

Most Fumbles, Game

- 6 vs. LA Rams (12/31/89) NFC-WC
- 5 vs. Giants (12/27/81) NFC-WC

Most Fumbles Lost, Game

- 3 at Cowboys (1/9/10) NFC-WC
- 2 (12 times) last vs. Falcons (1/13/18) NFC-D

Most Fumbles Committed by Opponent, Game

- 5 vs. Cowboys (1/11/81) NFC-CG
- 4 vs. Packers (1/9/11) NFC-WC
- 3 (five times) last at Giants (1/7/01) NFC-D

Most Fumbles Lost by Opponent

3 (four times) last at Giants (1/7/01) NFC-D

TURNOVERS

Most Turnovers, Game

4 (four times) last at Dallas (1/9/10) NFC-WC

Fewest Turnovers, Game

- 0 vs. Saints (1/4/14) NFC-WC
- 0 at Saints (1/13/07) NFC-D
- 0 vs. Giants (1/7/07) NFC-WC
- 0 vs. Falcons (1/23/05) NFC-C
- 0 vs. Falcons (1/11/03) NFC-D

NFC-WC: NFC Wild Card, NFC-D: NFC Divisional Playoff, NFL-D: NFL Divisional Playoff, NFL-CG: NFL Championship, NFC-CG: NFC Championship, SB: Super Bowl, * denotes NFL playoff record

ALL-TIME REGULAR SEASON SERVICE

MOST SEASONS PLAYED

	Name	<u>Seasons</u>
1.	Chuck Bednarik (1949-1962)	14
2.	Brian Dawkins (1996-2008)	13
	Harold Carmichael (1971-1983)	13
	Frank (Bucko) Kilroy (1943-1955)	13
	Vic Sears (1941-1953)	13
6.	David Akers (1999-2010)	12
	Jerry Sisemore (1973-1984)	12
	Bobby Walston (1951-1962)	12

MOST CONSECUTIVE GAMES PLAYED

	<u>Name</u>	<u>Games</u>
1.	Jon Dorenbos (2006-2016)	162
	Harold Carmichael (1972-1983)	162
3.	Randy Logan (1973-1983)	159
4.	Bobby Walston (1951-1962)	148
5.	Jon Runyan (2000-2008)	144
6.	Ken Clarke (1977-1987)	139
7.	Herman Edwards (1977-1985)	135
8.	Frank LeMaster (1974-1982)	129
9.	Sheldon Brown (2002-2009)	128
10.	. Jerry Sisemore (1974-1982)	127

MOST REGULAR SEASON GAMES PLAYED

	OST NEODEAN S	LAJUI	VANLU		
	Name	Pos	Years	<u>Seasons</u>	<u>GP</u>
1.	David Akers	K	1999-2010	12	188
2.	Brian Dawkins	FS	1996-2008	13	183
3.	Harold Carmichael	WR	1971-1983	13	180
4.	Brent Celek	TE	2007-2017	11	175
5.	Chuck Bednarik	C/LB	1949-1962	14	169
6.	Tra Thomas	Т	1998-2008	11	166
7.	Jon Dorenbos	LS	2006-2016	11	162
8.	Randy Logan	S	1973-1983	11	159
9.	Guy Morriss	С	1973-1983	11	158
10.	. Jerry Sisemore	Т	1973-1984	12	156
11.	. Trent Cole	DE/LB	2005-2014	10	155
12.	. Donovan McNabb	QB	1999-2009	11	148
	Ken Clarke	DT	1978-1987	10	148
	Bobby Walston	K/WR	1951-1962	12	148
15.	. Jon Runyan	Т	2000-2008	9	144
16.	. Ron Jaworski	QB	1977-1986	10	142
17.	. William Thomas	LB	1991-1999	9	140
18.	. Andre Waters	SS	1984-1993	10	137
	Wes Hopkins	FS	1983-1993	10	137
20.	. Herman Edwards	DB	1977-1985	9	135

MOST GAMES PLAYED BY POSITION

Qu	arterbacks	Pos	Years	Seasons	GP
1.	Donovan McNabb	QB	1999-2009	11	148
2.	Ron Jaworski	QB	1977-1986	10	142
3.	Randall Cunningham	QB	1985-1995	11	122
4.	Norm Snead	QB	1964-1970	7	85
5.	Sonny Jurgensen	QB	1957-1963	7	83
<u>Of</u>	ensive Linemen	Pos	<u>Years</u>	<u>Seasons</u>	<u>GP</u>
<u>Of</u> 1.	ensive Linemen Chuck Bednarik	<u>Pos</u> C/LB	<u>Years</u> 1949-1962	<u>Seasons</u> 14	<u>GР</u> 169
1.					
1.	Chuck Bednarik	C/LB	1949-1962	14	169
1. 2.	Chuck Bednarik Tra Thomas	C/LB T	1949-1962 1998-2008	14 11	169 166

WRs/TEs	Pos	Years	Seasons	GP
1. Harold Carmichael	WR	1971-1983	13	180
2. Brent Celek	TE	2007-2017	11	175
3. Bobby Walston	K/WR	1951-1962	12	148
4. Pete Retzlaff	Е	1956-1966	11	132
5. Charles Smith	WR	1974-1981	8	118
Running Backs	Pos	Years	<u>Seasons</u>	<u>GP</u>
1. Tom Woodeshick	В	1963-1971	9	111
2. Brian Westbrook	RB	2002-2009	8	107
3. Keith Byars	RB	1986-1992	7	105
4. Wilbert Montgomery	RB	1977-1984	8	100
5. Duce Staley	RB	1997-2003	7	98
Defensive Linemen	Pos	Years	<u>Seasons</u>	GP
1. Trent Cole	DE/LB	2005-2014	10	155
2. Ken Clarke	DT	1978-1987	10	148
3. Vic Sears	DT	1941-1953	12	131
4. Hollis Thomas	DT	1996-2005	10	126
5. Clyde Simmons	DE	1986-1993	8	124
Linebackers	Pos	Years	<u>Seasons</u>	<u>GP</u>
1. Chuck Bednarik	C/LB	1949-1962	14	169
2. William Thomas	LB	1991-1999	9	140
3. John Bunting	LB	1972-1982	11	132
4. Frank LeMaster	LB	1974-1982	9	129
5. Seth Joyner	LB	1986-1993	8	120
	_		-	0.0
<u>Secondary</u>	Pos	<u>Years</u>	<u>Seasons</u>	<u>GP</u>
1. Brian Dawkins	FS	1996-2008	<u>Seasons</u> 13	<u>GP</u> 183
 Brian Dawkins Randy Logan 	FS S	1996-2008 1973-1983	13 11	183 159
 Brian Dawkins Randy Logan Andre Waters 	FS S SS	1996-2008 1973-1983 1984-1993	13 11 10	183 159 137
 Brian Dawkins Randy Logan Andre Waters Wes Hopkins 	FS S SS FS	1996-2008 1973-1983 1984-1993 1983-1993	13 11 10 10	183 159 137 137
 Brian Dawkins Randy Logan Andre Waters Wes Hopkins Herman Edwards 	FS S SS FS DB	1996-2008 1973-1983 1984-1993 1983-1993 1977-1985	13 11 10 10 9	183 159 137 137 135
 Brian Dawkins Randy Logan Andre Waters Wes Hopkins Herman Edwards Nate Ramsey 	FS SS FS DB DB	1996-2008 1973-1983 1984-1993 1983-1993 1977-1985 1963-1972	13 11 10 10 9 10	183 159 137 137 135 134
 Brian Dawkins Randy Logan Andre Waters Wes Hopkins Herman Edwards Nate Ramsey Sheldon Brown 	FS SS FS DB DB CB	1996-2008 1973-1983 1984-1993 1983-1993 1977-1985 1963-1972 2002-2009	13 11 10 10 9 10 8	183 159 137 137 135 134 128
 Brian Dawkins Randy Logan Andre Waters Wes Hopkins Herman Edwards Nate Ramsey Sheldon Brown Quintin Mikell 	FS SS FS DB DB CB S	1996-2008 1973-1983 1984-1993 1983-1993 1977-1985 1963-1972 2002-2009 2003-2010	13 11 10 10 9 10 8 8	183 159 137 137 135 134 128 123
 Brian Dawkins Randy Logan Andre Waters Wes Hopkins Herman Edwards Nate Ramsey Sheldon Brown Quintin Mikell Bobby Taylor 	FS SS FS DB DB CB S CB	1996-2008 1973-1983 1984-1993 1983-1993 1977-1985 1963-1972 2002-2009 2003-2010 1995-2003	13 11 10 10 9 10 8 8 8 9	183 159 137 137 135 134 128 123 119
 Brian Dawkins Randy Logan Andre Waters Wes Hopkins Herman Edwards Nate Ramsey Sheldon Brown Quintin Mikell Bobby Taylor Troy Vincent 	FS SS FS DB CB CB CB CB	1996-2008 1973-1983 1984-1993 1983-1993 1977-1985 1963-1972 2002-2009 2003-2010 1995-2003 1996-2003	13 11 10 9 10 8 8 9 8	183 159 137 137 135 134 128 123 119 118
 Brian Dawkins Randy Logan Andre Waters Wes Hopkins Herman Edwards Nate Ramsey Sheldon Brown Quintin Mikell Bobby Taylor 	FS SS FS DB DB CB S CB	1996-2008 1973-1983 1984-1993 1983-1993 1977-1985 1963-1972 2002-2009 2003-2010 1995-2003	13 11 10 10 9 10 8 8 8 9	183 159 137 137 135 134 128 123 119
 Brian Dawkins Randy Logan Andre Waters Wes Hopkins Herman Edwards Nate Ramsey Sheldon Brown Quintin Mikell Bobby Taylor Troy Vincent Brenard Wilson Kickers 	FS SS FS DB CB CB CB CB	1996-2008 1973-1983 1984-1993 1983-1993 1977-1985 1963-1972 2002-2009 2003-2010 1995-2003 1996-2003 1979-1986 <u>Years</u>	13 11 10 9 10 8 8 8 9 8 8 8 8 8 9 8 8 8 8 9	 183 159 137 135 134 128 123 119 118 118 GP
 Brian Dawkins Randy Logan Andre Waters Wes Hopkins Herman Edwards Nate Ramsey Sheldon Brown Quintin Mikell Bobby Taylor Troy Vincent Brenard Wilson Kickers David Akers 	FS SS FS DB DB CB CB CB S S Pos K	1996-2008 1973-1983 1984-1993 1983-1993 1977-1985 1963-1972 2002-2009 2003-2010 1995-2003 1996-2003 1979-1986 <u>Years</u> 1999-2010	13 11 10 9 10 8 8 8 9 8 8 8 8 9 8 8 8 8 9 8 8 8 2 2 2	 183 159 137 135 134 128 123 119 118 118 GP 188
 Brian Dawkins Randy Logan Andre Waters Wes Hopkins Herman Edwards Nate Ramsey Sheldon Brown Quintin Mikell Bobby Taylor Troy Vincent Brenard Wilson Kickers David Akers Bobby Walston 	FS SS FS DB DB CB S CB CB S S FOS K	1996-2008 1973-1983 1984-1993 1983-1993 1977-1985 1963-1972 2002-2009 2003-2010 1995-2003 1996-2003 1979-1986 <u>Years</u> 1999-2010 1951-1962	13 11 10 9 10 8 8 8 9 8 8 8 9 8 8 8 8 9 8 8 8 9 10 12 12	 183 159 137 135 134 128 123 119 118 118 6P 188 148
 Brian Dawkins Randy Logan Andre Waters Wes Hopkins Herman Edwards Nate Ramsey Sheldon Brown Quintin Mikell Bobby Taylor Troy Vincent Brenard Wilson Kickers Bobby Walston Sam Baker 	FS SS FS DB DB CB S CB CB S S FOS K K/WR K	1996-2008 1973-1983 1984-1993 1983-1993 1977-1985 1963-1972 2002-2009 2003-2010 1995-2003 1996-2003 1979-1986 <u>Years</u> 1999-2010 1951-1962 1964-1969	13 11 10 9 10 8 8 8 9 8 8 8 9 8 8 8 8 9 5 8 8 8 9 12 12 12 6	 183 159 137 135 134 128 123 119 118 118 188 148 82
 Brian Dawkins Randy Logan Andre Waters Wes Hopkins Herman Edwards Nate Ramsey Sheldon Brown Quintin Mikell Bobby Taylor Troy Vincent Brenard Wilson Kickers David Akers Bobby Walston Sam Baker Tony Franklin 	FS SS FS DB CB CB CB S CB S K K/WR K K/WR	1996-2008 1973-1983 1984-1993 1983-1993 1977-1985 1963-1972 2002-2009 2003-2010 1995-2003 1996-2003 1979-1986 <u>Years</u> 1999-2010 1951-1962 1964-1969 1979-1983	13 11 10 9 10 8 8 8 9 8 8 8 9 8 8 8 9 5 8 8 8 9 9 8 8 8 9 9 8 8 8 9 9 8 8 8 9 9 8 8 8 9 9 8 8 8 9 9 8 8 8 9 9 9 10 10 10 10 10 10 10 10 10 10 10 10 10	183 159 137 135 134 128 123 119 118 118 118 GP 188 148 82 73
 Brian Dawkins Randy Logan Andre Waters Wes Hopkins Herman Edwards Nate Ramsey Sheldon Brown Quintin Mikell Bobby Taylor Troy Vincent Brenard Wilson Kickers Bobby Walston Sam Baker 	FS SS FS DB DB CB S CB CB S S FOS K K/WR K	1996-2008 1973-1983 1984-1993 1983-1993 1977-1985 1963-1972 2002-2009 2003-2010 1995-2003 1996-2003 1979-1986 <u>Years</u> 1999-2010 1951-1962 1964-1969	13 11 10 9 10 8 8 8 9 8 8 8 9 8 8 8 8 9 5 8 8 8 9 12 12 12 6	 183 159 137 135 134 128 123 119 118 118 188 148 82
 Brian Dawkins Randy Logan Andre Waters Wes Hopkins Herman Edwards Nate Ramsey Sheldon Brown Quintin Mikell Bobby Taylor Troy Vincent Brenard Wilson Kickers Bobby Walston Sam Baker Tony Franklin Paul McFadden 	FS SS FS DB DB CB S CB S CB S FOS K K/WR K K K WR K K K	1996-2008 1973-1983 1984-1993 1983-1993 1977-1985 1963-1972 2002-2009 2003-2010 1995-2003 1996-2003 1979-1986 <u>Years</u> 1999-2010 1951-1962 1964-1969 1979-1983 1984-1987 <u>Years</u>	13 11 10 9 10 8 8 8 8 9 8 8 8 9 8 8 8 8 9 9 8 8 8 9 9 8 8 8 9 9 8 8 8 9 9 9 10 2 12 12 12 6 5 4 4 5 4 4 5 5 4 4 5 5 4 4 5 5 5 4 5	 183 159 137 135 134 128 123 119 118 118 GP 188 148 82 73 60 <u>GP</u>
 Brian Dawkins Randy Logan Andre Waters Wes Hopkins Herman Edwards Nate Ramsey Sheldon Brown Quintin Mikell Bobby Taylor Troy Vincent Brenard Wilson Kickers Bobby Walston Sam Baker Tony Franklin Paul McFadden Punters Donnie Jones 	FS SS FS DB DB CB S CB CB S CB S K K/WR K K/WR K K K Pos P	1996-2008 1973-1983 1984-1993 1983-1993 1977-1985 1963-1972 2002-2009 2003-2010 1995-2003 1996-2003 1979-1986 <u>Years</u> 1999-2010 1951-1962 1964-1969 1979-1983 1984-1987 <u>Years</u> 2013-2017	13 11 10 9 10 8 8 8 8 9 8 8 8 8 8 8 8 8 9 8 8 8 8 8	 183 159 137 135 134 128 123 119 118 118 GP 188 148 82 73 60 GP 80
 Brian Dawkins Randy Logan Andre Waters Wes Hopkins Herman Edwards Nate Ramsey Sheldon Brown Quintin Mikell Bobby Taylor Troy Vincent Brenard Wilson Kickers Bobby Walston Sam Baker Tony Franklin Paul McFadden Punters Max Runager 	FS SS FS DB DB CB S CB CB S CB S K K/WR K K/WR K K FOS P 1	1996-2008 1973-1983 1984-1993 1983-1993 1977-1985 1963-1972 2002-2009 2003-2010 1995-2003 1996-2003 1979-1986 <u>Years</u> 1999-2010 1951-1962 1964-1969 1979-1983 1984-1987 <u>Years</u> 2013-2017 979-83, 1989	13 11 10 9 10 8 8 8 9 8 8 8 8 9 8 8 8 9 8 8 8 9 8 8 8 9 9 8 8 8 9 9 8 8 8 9 9 8 8 8 9 9 8 8 8 9 9 8 8 8 9 9 8 8 8 9 9 9 10 10 9 9 10 9 9 10 9 9 10 9 9 10 9 9 10 9 9 10 9 9 10 9 9 10 9 9 10 9 9 10 9 9 10 9 9 10 9 9 10 9 9 10 9 8 8 8 8 9 9 8 8 8 9 9 8 8 8 8 9 9 8 8 8 8 9 9 8 8 8 8 9 9 8 8 8 8 9 8 8 8 8 9 8 8 8 8 9 8	 183 159 137 135 134 128 123 119 118 118 118 6P 188 148 82 73 60 6P 80 72
 Brian Dawkins Randy Logan Andre Waters Wes Hopkins Herman Edwards Nate Ramsey Sheldon Brown Quintin Mikell Bobby Taylor Troy Vincent Brenard Wilson Kickers David Akers Bobby Walston Sam Baker Tony Franklin Paul McFadden Punters Max Runager Sean Landeta 	FS SS FS DB DB CB S CB CB S CB CB S K K/WR K K K K FOS P 1 P 1	1996-2008 1973-1983 1984-1993 1983-1993 1977-1985 1963-1972 2002-2009 2003-2010 1995-2003 1996-2003 1979-1986 <u>Years</u> 1999-2010 1951-1962 1964-1969 1979-1983 1984-1987 <u>Years</u> 2013-2017 979-83, 1989 999-02, 2005	13 11 10 9 10 8 8 8 9 8 8 8 9 8 8 8 9 8 8 8 9 8 8 8 9 9 8 8 8 9 9 8 8 8 9 9 8 8 8 9 9 8 8 8 9 9 8 8 8 9 9 8 8 8 9 9 8 8 8 9 9 8 8 8 9 9 8 8 8 9	 183 159 137 135 134 128 123 119 118 118 GP 188 148 82 73 60 GP 80 72 65
 Brian Dawkins Randy Logan Andre Waters Wes Hopkins Herman Edwards Nate Ramsey Sheldon Brown Quintin Mikell Bobby Taylor Troy Vincent Brenard Wilson Kickers David Akers Bobby Walston Sam Baker Tony Franklin Paul McFadden Punters Max Runager Sav Rocca 	FS SS FS DB CB CB CB S CB CB S CB CB S K K/WR K K K WR K K POS P 1 P 1 P 1 P 1	1996-2008 1973-1983 1984-1993 1983-1993 1977-1985 1963-1972 2002-2009 2003-2010 1995-2003 1979-1986 <u>Years</u> 1999-2010 1951-1962 1964-1969 1979-1983 1984-1987 <u>Years</u> 2013-2017 979-83, 1989 999-02, 2005 2007-2010	13 11 10 9 10 8 8 8 9 8 8 9 8 8 9 8 8 9 8 8 9 8 8 9 8 8 9 8 8 9 8 8 9 8 8 9 8 8 9 8 8 9 8 8 9 8 8 9 8 8 9 8 8 9 8 8 8 9 8 8 8 9 8 8 8 9 8 8 8 9 8 8 8 9 8 8 8 9 8 8 8 8 9 8 8 8 9 8 8 8 8 9 8 8 8 8 8 9 8 8 8 8 8 8 8 8 8 8 8 8 8	 183 159 137 135 134 128 123 119 118 118 6P 188 148 82 73 60 6P 80 72 65 64
 Brian Dawkins Randy Logan Andre Waters Wes Hopkins Herman Edwards Nate Ramsey Sheldon Brown Quintin Mikell Bobby Taylor Troy Vincent Brenard Wilson Kickers David Akers Bobby Walston Sam Baker Tony Franklin Paul McFadden Punters Max Runager Sean Landeta 	FS SS FS DB DB CB S CB CB S CB CB S K K/WR K K K K FOS P 1 P 1	1996-2008 1973-1983 1984-1993 1983-1993 1977-1985 1963-1972 2002-2009 2003-2010 1995-2003 1996-2003 1979-1986 <u>Years</u> 1999-2010 1951-1962 1964-1969 1979-1983 1984-1987 <u>Years</u> 2013-2017 979-83, 1989 999-02, 2005	13 11 10 9 10 8 8 8 9 8 8 8 9 8 8 8 9 8 8 8 9 8 8 8 9 9 8 8 8 9 9 8 8 8 9 9 8 8 8 9 9 8 8 8 9 9 8 8 8 9 9 8 8 8 9 9 8 8 8 9 9 8 8 8 9 9 8 8 8 9	 183 159 137 135 134 128 123 119 118 118 GP 188 148 82 73 60 GP 80 72 65

ALL-TIME REGULAR SEASON SCORING

ALL-TIME LEADING SCORERS

	<u>Player</u>	Years	Games	<u>TDs</u>	<u>XPM</u>	<u>XPA</u>	FGM	<u>FGA</u>	<u>2pt</u>	<u>Pts</u>
1.	David Akers	1999-2010 (12)	188	0	441	447	294	357	0	1323
2.	Bobby Walston (WR/K)	1951-1962 (12)	148	46	365	383	80	157	0	881
3.	Sam Baker	1964-1969 (6)	82	0	205	213	90	153	0	475
4.	Harold Carmichael (WR)	1971-1983 (13)	180	79	0	0	0	0	0	474
5.	Steve Van Buren (B)	1944-1951 (8)	83	77	2	2	0	0	0	464
6.	Tony Franklin	1979-1983 (5)	73	0	172	182	80	128	0	412
7.	Brian Westbrook (RB)	2002-2009 (8)	107	68	0	0	0	0	1	410
8.	Tommy McDonald (FL)	1957-1963 (7)	88	67	0	0	0	0	0	402
9.	Paul McFadden	1984-1987 (4)	60	0	117	119	91	124	0	390
10.	Roger Ruzek	1989-1993 (5)	58	0	139	151	81	108	0	382
11.	Pete Pihos (E)	1947-1955 (9)	107	63	0	0	0	0	0	378
12.	Timmy Brown (B)	1960-1967 (8)	96	62	0	0	0	0	0	372
13.	Mike Quick (WR)	1982-1990 (9)	101	61	0	0	0	0	0	366
14.	Wilbert Montgomery (RB)	1977-1984 (8)	100	58	0	0	0	0	0	348
15.	Alex Henery	2011-2013 (3)	48	0	116	117	74	86	0	338
16.	LeSean McCoy (RB)	2009-2014 (6)	90	54	0	0	0	0	1	326
17.	Tom Dempsey	1971-1974 (4)	47	0	84	90	66	108	0	282
	Pete Retzlaff (E)	1956-1966 (11)	132	47	0	0	0	0	0	282
19.	Cliff Patton	1946-1950 (5)	52	0	160	166	28	61	0	244
20.	DeSean Jackson (WR)	2008-2013 (6)	87	39	0	0	0	0	0	234

MOST POINTS, SEASON

	Player	Year	<u>TDs</u>	<u>XPM</u>	<u>XPA</u>	FGM	FGA	<u>2pt</u>	Pts
1.	Cody Parkey	2014	0	54	54	32	36	0	150
2.	David Akers	2008	0	45	45	33	(40)	0	144
3.	David Akers	2010	0	47	47	32	38	0	143
4.	David Akers	2009	0	43	45	32	37)	0	139
5.	Caleb Sturgis	2016	0	30	31	35	41	0	135
6.	David Akers	2002	0	43	43	30	34	0	133
7.	David Akers	2004	0	41	42	27	32	0	122
8.	David Akers	2000	0	34	36	29	33	0	121
9.	LeSean McCoy (RB)	2011	20) (0	0	0	0	120
10.	Alex Henery	2011	0	46	46	24	27	0	118

LG

(Led NFL)

LONGEST FIELD GOALS PLAYER GAME 1. Jake Elliott 9/24/17 vs Giants 2. Ton

1. Jake Elliott	9/24/17 vs. Giants	61
2. Tony Franklin	11/12/79 at Cowboys	59
3. David Akers	9/14/03 vs. Patriots	57
4. Caleb Sturgis	10/30/16 at Cowboys	55
5. Cody Parkey	10/26/14 at Cardinals	54
Tom Dempsey	12/12/71 vs. StL Cardinals	54
7. Jake Elliott	10/1/17 at LA Chargers	53
Caleb Sturgis	9/19/16 at Bears	53
Caleb Sturgis	11/8/15 at Cowboys	53
David Akers	9/30/07 at Giants	53
David Akers	10/24/99 at Dolphins	53
Roger Ruzek	12/9/90 at Dolphins	53

Led Conference

ALL-TIME SCORING TDs by rushing. .1.023

125 59 14511119
TDs by reception1,606
TDs by INT return 99
TDs by kickoff return 29
TDs by punt return 32
TDs by fumble return 80
TDs by blocked punt 11
FGs made 1,306

MOST TOUCHDOWNS Caroo

	51 100CHDUWNS, Ca	i eei
	PLAYER	<u>TDS</u>
1.	Harold Carmichael (WR)	79
2.	Steve Van Buren (B)	
3.	Brian Westbrook (RB)	68
4.	Tommy McDonald (FL)	67
5.	Pete Pihos (E)	
6.	Timmy Brown (B)	
7.	Mike Quick (WR)	61
8.	Wilbert Montgomery (RB).	
9.	LeSean McCoy (RB)	54
10.	Pete Retzlaff (E)	
MO	ST FGs MADE, Career	•
MO	ST FGs MADE, Career <u>PLAYER</u>	<u>FGM</u>
MO 1.	PLAYER	FGM
		FGM . 294
1.	PLAYER David Akers	FGM . 294 91
1. 2.	PLAYER David Akers Paul McFadden Sam Baker	FGM . 294 91 90
1. 2. 3.	PLAYER David Akers Paul McFadden Sam Baker Roger Ruzek	FGM . 294 91 90 81
1. 2. 3. 4.	PLAYER David Akers Paul McFadden Sam Baker Roger Ruzek Tony Franklin	FGM . 294 91 90 81 80
1. 2. 3. 4.	PLAYER David Akers Paul McFadden Sam Baker Roger Ruzek Tony Franklin Bobby Walston (WR/K)	FGM . 294 91 90 81 80 80
1. 2. 3. 4. 5.	PLAYER David Akers Paul McFadden Sam Baker Roger Ruzek Tony Franklin Bobby Walston (WR/K) Alex Henery	FGM . 294 91 90 81 80 80 74
1. 2. 3. 4. 5. 7.	PLAYER David Akers Paul McFadden Sam Baker Roger Ruzek Tony Franklin Bobby Walston (WR/K)	FGM . 294 91 90 81 80 80 74 66

MOST FGAs, Career

	PLAYER	FGA
1.	David Akers	. 357
2.	Bobby Walston (WR/K)	. 157
3.	Sam Baker	
4.	Tony Franklin	
5.	Paul McFadden	. 124
6.	Roger Ruzek	. 108
	Tom Dempsey	
8.	Alex Henery	
9.	Caleb Sturgis	66
10.	Cliff Patton	61

MOST PATs MADE, Career

	PLATER	<u>XPM</u>
1.	David Akers	. 441
2.	Bobby Walston (WR/K)	. 365
3.	Sam Baker	. 205
4.	Tony Franklin	. 172
5.	Cliff Patton	
6.	Roger Ruzek	. 139
7.	Paul McFadden	
8.	Alex Henery	
9.	Roy Zimmerman	
10.	Tom Dempsey	
110	CT DAT ATT O	

MOST PATs ATT., Career

PLAYER	<u>XPA</u>
David Akers	. 447
Bobby Walston (WR/K)	. 383
Sam Baker	.213
Tony Franklin	. 182
Roger Ruzek	. 151
Paul McFadden	.119
Alex Henery	. 117
Tom Dempsey	
	PLAYER David Akers Bobby Walston (WR/K) Sam Baker Tony Franklin Cliff Patton Roger Ruzek Paul McFadden Alex Henery Roy Zimmerman Tom Dempsey

ALL-TIME REGULAR SEASON SCORING



FGM

XPA

XPM

TOP SINGLE-GAME SCORING PERFORMANCES

MOST POINTS, Game PLAYER

1. Bobby Walston (WR/K) 2. Brian Westbrook (RB) Irving Fryar (WR) Wilbert Montgomery (RB) Wilbert Montgomery (RB) Ben Hawkins (FL) Tommy McDonald (FL) Clarence Peaks (B)

<u>GAME</u>	<u>PTS</u>
10/17/1954 at Redskins	25
11/27/2008 vs. Cardinals	24
10/20/1996 vs. Dolphins	24
10/7/1979 vs. Redskins	24
9/10/1978 at Redskins	24
9/28/1969 vs. Steelers	24
10/4/1959 vs. Giants	24
11/16/1958 vs. Chi. Cardinals	24

MOST TOUCHDOWNS, Game

	PLAYER	GAME	<u>TDS</u>
1.	Brian Westbrook (RB)	11/27/2008 vs. Cardinals	4
	Irving Fryar (WR)	10/20/1996 vs. Dolphins	4
	Wilbert Montgomery (RB)	10/7/1979 vs. Redskins	4
	Wilbert Montgomery (RB)	9/10/1978 at Redskins	4
	Ben Hawkins (FL)	9/28/1969 vs. Steelers	4
	Tommy McDonald (FL)	10/4/1959 vs. Giants	4
	Clarence Peaks (B)	11/16/1958 vs. Chi. Cardinals	4

~ . . . =

MOST FIELD GOALS MADE, Game

	<u>PLAYER</u>	GAME	<u>FGM</u>
1.	Tom Dempsey	11/12/1972 at Houston Oilers	6
2.	Cody Parkey	11/23/2014 vs. Titans	5
	Alex Henery	10/6/2013 at Giants	5
	David Akers	11/18/2001 at Cowboys	5
	Gary Anderson	12/22/1996 vs. Ari. Cardinals	5
	Gary Anderson	10/1/1995 at Saints	5

MOST FIELD GOALS ATTEMPTED, Game

	PLAYER	GAME	FGA
1.	Tom Dempsey	11/12/1972 at Houston Oilers	7
	Sam Baker	12/5/1965 vs. Cowboys	7
3.	Cody Parkey	11/23/2014 vs. Titans	6
	David Akers	10/3/2004 at Bears	6
	Tom Dempsey	10/7/1973 at Bills	6

MOST CONSECUTIVE FIELD GOALS MADE

	PLAYER (YEARS) FGs	2
1.	Alex Henery (2012) 22	
2.	Caleb Sturgis (2016) 18	
3.	Cody Parkey (2014) 17	
	Alex Henery (2011-12) (16 in 2011, 1 in 2012) 17	
	David Akers (2009)	1
	David Akers (2001) 17	1
7.	David Akers (2008)	,
	David Akers (2004) 15	
9.	David Akers (2003)	
	David Akers (1999-2000) (1 in 1999, 12 in 2000) 13	J

MOST TOUCHDOWNS, Season

PLAYER (YEAR) TDS 1. LeSean McCoy (2011) 20 2. Steve Van Buren (1945) 18 3. Brian Westbrook (2008) 14 Terrell Owens (2004) 14 Wilbert Montgomery (1979) 14 Steve Van Buren (1947) 14

MOST FGs MADE. Season PLAYER (YEAR)

1.	Caleb Sturgis (2016) 35
2.	David Akers (2008) 33
3.	Cody Parkey (2014)
	David Akers (2010) 32
	David Akers (2009) 32

MOST FGA, Season

PLAYER (YEAR) FGA
Caleb Sturgis (2016) 41
David Akers (2008) 40
Tom Dempsey (1973) 40
David Akers (2010)
David Akers (2009)
Paul McFadden (1984) 37

MOST PATs ATTEMPTED, Season PLAYER (YEAR)

1.	Cody Parkey (2014) 54
2.	Cliff Patton (1948) 50

3. (4 times) last by David Akers (2006) 48

MOST PATs MADE. Season PLAYER (YEAR)

1.	Cody Parkey (2014) 54
2.	Cliff Patton (1948) 50
3.	David Akers (2006) 48
	Tony Franklin (1980)
5.	David Akers (2010)

MOST CONSECUTIVE GAMES WITH A TD PLAYER (YEAR) GAMES

					 	_
1.	LeSean	McCoy (2011)	 	 	 	9

- 2. Steve Van Buren (1947) 8
- 3. (5 times) last by Ricky Watters (1995)......6

MOST CONSECUTIVE PATs MADE PLAYER (YEARS) XPM

- 2. David Akers (2001-04) 153

ALL-TIME REGULAR SEASON PASSING



ALL-TIME LEADING PASSERS								INT			
<u>Player</u>	Years	<u>Gm</u>	Att	Cmp	Pct	<u>Yds</u>	TD	INT	Lg	Rat	Pct
1. Donovan McNabb	1999-2009 (11)	148	4,746	2,801	59.0	32,873	216	100	91t	86.5	2.1
2. Ron Jaworski	1977-86 (10)	142	3,918	2,088	53.3	26,963	175	151	99t	74.0	3.9
3. Randall Cunningham	1985-95 (11)	122	3,362	1,874	55.7	22,877	150	105	95t	78.7	3.1
4. Norm Snead	1964-70 (7)	85	2,236	1,154	51.6	15,672	111	124	87t	67.7	5.5
5. Tommy Thompson	1941-50 (8)	88	1,396	723	51.8	10,240	90	100	75t	67.4	7.2
6. Michael Vick	2009-13 (5)	54	1,300	773	59.5	9,984	57	33	91t	87.7	2.5
7. Sonny Jurgensen	1957-63 (7)	83	1,107	602	54.4	9,639	76	73	84	79.1	6.6
8. Bobby Thomason	1952-57 (6)	68	1,113	556	50.0	8,124	57	80	67t	61.2	7.2
9. Norm Van Brocklin	1958-60 (3)	36	998	542	54.3	7,497	55	51	91t	75.7	5.1
10. Nick Foles	2012-14 (3)	35	994	607	61.1	7,290	51	19	68t	92.7	1.9
11. Roman Gabriel	1973-77 (5)	53	1,185	661	55.8	7,221	47	37	80t	74.2	3.1
12. Carson Wentz	2016-17 (2)	29	1,047	644	61.5	7,078	49	21	73t	88.8	2.0
13. Adrian Burk	1951-56 (6)	70	960	457	47.6	6,203	55	77	84t	54.4	8.0
14. Rodney Peete	1995-98 (4)	30	756	434	57.4	4,945	17	27	62	69.8	3.6
15. Ty Detmer	1996-97 (2)	21	645	372	57.7	4,478	22	19	57	78.2	2.9
16. King Hill	1961-68 (8)	71	635	325	51.2	4,308	29	51	92t	54.8	8.0
17. Sam Bradford	2015 (1)	14	532	346	65.0	3,725	19	14	78t	86.4	2.6
18. Roy Zimmerman	1943-46 (4)	41	435	190	43.7	3,219	30	43	75t	52.7	9.9
19. Mark Sanchez	2014-15 (2)	13	400	257	64.3	3,034	18	15	72	86.6	3.8
20. Pete Liske	1971-72 (2)	28	407	214	52.6	2,930	14	22	69t	64.8	5.4

MOST TD PASSES. Career

	<u>PLAYER</u>	<u>TDs</u>
1.	Donovan McNabb	. 216
2.	Ron Jaworski	. 175
3.	Randall Cunningham	. 150
4.	Norm Snead.	
5.	Tommy Thompson	90
6.	Sonny Jurgensen	
7.	Michael Vick	57
	Bobby Thomason	57
9.	Norm Van Brocklin	55
	Adrian Burk	55

MOST ATTEMPTS, Career

	PLAYER ATTs
1.	Donovan McNabb4,746
2.	Ron Jaworski
3.	Randall Cunningham3,362
4.	Norm Snead
5.	Tommy Thompson 1,396
6.	Michael Vick1,300
7.	Roman Gabriel 1,185
8.	Bobby Thomason1,113
9.	Sonny Jurgensen1,107
10.	Carson Wentz1,047

MOST COMPLETIONS, Career PLAYER **COMPs** 1. Donovan McNabb 2,801 3. Randall Cunningham 1,874 4. Norm Snead..... 1,154 6. Tommy Thompson.....723

BEST COMP. PCT., Career

	<u>PLAYER</u>	<u>COMP%</u>
1.	Sam Bradford	65.0
2.	Carson Wentz	61.5
3.	Nick Foles	61.1
4.	Michael Vick	59.5
5.	Donovan McNabb	59.0
6.	Ty Detmer	57.7
7.	Rodney Peete	57.4
8.	Roman Gabriel	55.8
9.	Randall Cunningham	55.7
10.	Sonny Jurgensen	54.4
	(min. 500 attempts	;]

BEST QB RATING, Career

	PLAYER	<u>QB RATING</u>			
1.	Nick Foles				
2.	Carson Wentz				
3.	Michael Vick				
4.	Donovan McNabb	86.5			
5.	Sam Bradford	86.4			
6.	Sonny Jurgensen				
7.	Randall Cunningham	78.7			
8.	Ty Detmer	78.2			
9.	Norm Van Brocklin	75.7			
10.	Roman Gabriel	74.2			
	(min. 500 attem	npts)			
MOST INTs. Career					

	PLAYER	<u>INTs</u>
1.	Ron Jaworski	. 151
2.	Norm Snead	. 124
3.	Randall Cunningham	. 105
4.	Donovan McNabb	. 100
	Tommy Thompson	. 100
5.	Bobby Thomason	80
7.	Adrian Burk	77
3.	Sonny Jurgensen	73
7.	King Hill	51
	Norm Van Brocklin	51

ALL-TIME REGULAR SEASON PASSING



	55, 5EA5	on							QB	INT
<u>Player</u>	Year	Att	Cmp	Pct	Yds	TD	INT	Lg	Rat	Pct
1. Donovan McNabb	2008	571	345	60.4	3,916	23	11	90t	86.4	1.9
2. Donovan McNabb	2004	469	300	64.0	3,875	31	8	80	104.7	1.7
3. Randall Cunningham	1988	560	301	53.8	3,808	24	16	80t	77.6	2.9
4. Carson Wentz (rookie)	2016	607	379	62.4	3,782	16	14	73t	79.3	2.3
5. Sam Bradford	2015	532	346	65.0	3,725	19	14	78t	86.4	2.6
6. Sonny Jurgensen	1961	416	235	56.5	3,723	32	24	69	88.1	5.8
7. Donovan McNabb	2009	443	267	60.3	3,553	22	10	60t	92.9	2.3
8. Ron Jaworski	1980	451	257	57.0	3,529	27	12	56t	91.0	2.7
9. Randall Cunningham	1990	465	271	58.3	3,466	30	13	95t	91.6	2.8
10. Ron Jaworski	1985	484	255	52.7	3,450	17	20	99t	70.2	4.1

TDs

(Led NFL)

Led Conference

MOST ATTEMPTS, Season

	PLAYER (YEAR)	<u>AII</u>
1.	Carson Wentz (2016)	607
2.	Donovan McNabb (2008)	571
3.	Donovan McNabb (2000)	
4.	Randall Cunningham (1988)	560
5.	Sam Bradford (2015)	532
	Randall Cunningham (1989)	532
Μ	OST COMPLETIONS, Season	
1. 2. 3.	PLAYER (YEAR)CCCarson Wentz (2016)	346 345
2.	PLAYER (YEAR) CC Carson Wentz (2016) Sam Bradford (2015)	379 346 345 330

MOST TD PASSES, Season PLAYER (YEAR)

	<u></u>	
1.	Carson Wentz (2017)	33
2.	Sonny Jurgensen (1961)	32
3.	Donovan McNabb (2004)	31
4.	Randall Cunningham (1990)	30
5.	Norm Snead (1967)	29

BEST COMPLETION PERCENTAGE, Season PLAYER (YEAR) 1 Sam Bradford (2015) 65.03

1.	
2.	Mark Sanchez (2014) 64.08
3.	Nick Foles (2013)
4.	Donovan McNabb (2004)
5.	Michael Vick (2010)
	(min. 250 attempts)

BEST QB RATING, Season

DL	DEST QD NATINO, Season				
	PLAYER (YEAR)	QB RATING			
1.	Nick Foles (2013)	119.2			
2.	Donovan McNabb (2004)	104.7			
3.	Carson Wentz (2017)	101.9			
4.	Michael Vick (2010)	100.2			
5.	Donovan McNabb (2006)	95.5			
6.	Donovan McNabb (2009)	92.9			
	(min. 250 attempts)				

FEWEST INTERCEPTIONS, Season				
	PLAYER (YEAR) INTs			
1.	Nick Foles (2013, 317) 2			
2.	Nick Foles (2012, 265) 5			
	Bubby Brister (1993, 309)5			
4.	Michael Vick (2010, 372)			
	Donovan McNabb (2002, 361)			
	Donovan McNabb (2006, 316)6			
	(min. 250 attempts)			

LOWEST INT PERCENTAGE, Season

	PLAYER (YEAR) PCT	
1.	Nick Foles (2013, 2-317) 0.63	
2.	Donovan McNabb (2007, 7-473) 1.48	
3.	Carson Wentz (2017, 7-440) 1.59	
4.	Michael Vick (2010, 6-372) 1.61	
5.	Bubby Brister (1993, 5-309) 1.61	
6.	Donovan McNabb (2002, 6-361) 1.66	
	(min. 250 attempts)	

MOST INTERCEPTIONS, Season PLAYER (YEAR)

1.	Sonny Jurgensen (1962)	26
2.	Norm Snead (1967)	24
	Sonny Jurgenson (1961)	24
4.	Norm Snead (1969)	23
	Adrian Burk (1951)	23

<u>INTs</u>

ALL-TIME REGULAR SEASON PASSING



TOP SINGLE-GAME PASSING PERFORMANCES

MOST YARDS, Game

	PLAYER	GAME	<u>YARDS</u>
1.	Donovan McNabb	12/5/2004 vs. Packers	464
2.	Donovan McNabb	11/15/2009 at Chargers	450
3.	Randall Cunningham	9/17/1989 vs. at Redskins	447
4.	Bobby Thomason	11/8/1953 vs. Giants	437
5.	Sonny Jurgensen	10/29/1961 at Redskins	436
6.	Nick Foles	12/15/2013 at Vikings	428
	Michael Vick	9/15/2013 vs. Chargers	428
8.	Sonny Jurgensen	12/16/1962 at StL Cardina	ls 419
9.	Michael Vick	10/2/2011 vs. 49ers	416
10.	Nick Foles	10/26/2014 at Cardinals	411

MOST TD PASSES, Game

Host ib i Asses, ounie				
	PLAYER	GAME	<u>TDs</u>	
1.	Nick Foles	11/3/2013 at Raiders	*7	
	Adrian Burk	10/17/1954 at Redskins	*7	
3.	Donovan McNabb	9/18/2005 vs. 49ers	5	
	Donovan McNabb	12/5/2004 vs. Packers	5	
	Randall Cunningham	9/17/1989 vs. at Redskins	5	
	Norm Snead	9/28/1969 vs. Steelers	5	
	Sonny Jurgensen	12/16/1962 at StL Cardinals	5	
	Sonny Jurgensen	11/26/1961 vs. Cowboys	5	
	Adrian Burk	11/28/1954 vs. Redskins	5	
* NF	L Record			

MOST ATTEMPTS, Game

	<u>PLAYER</u>	GAME	<u>ATT</u>
1.	Nick Foles	10/26/2014 at Cardinals	62
	Randall Cunningham	10/2/1989 at Bears	62
3.	Carson Wentz	12/4/2016 at Bengals	60
	Davey O'Brien	12/1/1940 at Redskins	60
5.	Donovan McNabb	11/16/2008 at Bengals	58

MOST COMPLETIONS, Game

<u>PLAYER</u>	GAME	<u>COMP</u>
Sam Bradford	12/26/2015 vs Redskins	37
Mark Sanchez	12/20/2014 at Redskins	37
Carson Wentz	12/4/2016 at Bengals	36
Sam Bradford	9/14/2015 at Falcons	36
Nick Foles	10/26/2014 at Cardinals	36
	Sam Bradford Mark Sanchez Carson Wentz Sam Bradford	Sam Bradford12/26/2015 vs RedskinsMark Sanchez12/20/2014 at RedskinsCarson Wentz12/4/2016 at BengalsSam Bradford9/14/2015 at Falcons

BEST COMPLETION PERCENTAGE, Game

_				
	PLAYER	GAME	COMP-ATT	<u>PCT</u>
1.	Nick Foles	12/22/2013 vs. Bears	21-25	84.0
2.	Rodney Peete	9/15/1996 vs. Lions	25-30	83.3
3.	Nate Sudfeld	12/31/2017 vs. Cowboys	19-23	82.6
	Jeff Garcia	11/26/2006 at Colts	19-23	82.6
5.	Donovan McNabb	9/23/2007 vs. Lions	21-26	80.8

MOST INTERCEPTIONS, Game

	<u>PLAYER</u>	GAME	<u>INTs</u>
1.	Pete Liske	9/26/1971 vs. Cowboys	6
	Bobby Thomason	10/21/1956 vs. Chi. Cardinals	6

L0	NGEST PASSING PLAYS	MOST CONSECUTIVE COMPLETIONS	
	PLAYER (GAME) YARDS	PLAYER GAME(S) COM	<u>4P</u>
1.	Ron Jaworski to Mike Quick (11/10/1985 vs. Falcons) 99t*	1. Donovan McNabb last 10, 11/28/2004 at NYG 2	24
2.	Randall Cunningham to Fred Barnett (12/2/1990 at Bills)95t	& first 14, 12/5/2004 vs. Packers	rs
3.	Randall Cunningham to Herschel Walker (9/4/1994 at Giants) 93	2. Donovan McNabb 9/23/2007 vs. Lions 1	18
4.	King Hill to Ben Hawkins (9/22/1968 vs. Giants)92t	3. Donovan McNabb 9/21/2008 vs. Steelers **1	15
5.	Michael Vick to DeSean Jackson (12/12/2010 at Cowboys) 91t	4. Donovan McNabb 10/23/2005 vs. Chargers 1	14
	Donovan McNabb to Terrell Owens (10/30/2005 at Broncos) 91t	5. Donovan McNabb 11/2/2008 at Seahawks 1	13
	Norm Van Brocklin to T. McDonald (10/5/1958 vs. Giants)91t	last 12, 11/16/2003 vs. Giants 1	13
8.	Donovan McNabb to Hank Baskett (9/7/2008 vs. Rams)90t	& first 1, 11/23/2003 vs. Saints	
	Ron Jaworski to Mike Quick (10/28/1984 vs. StL Cardinals) 90t	Bobby Hoying 11/16/1997 at Ravens 1	13
	A.J. Feeley to Hank Baskett (12/31/2006 vs. Falcons)	*Most consecutive pass completions to start a game	

ALL-TIME REGULAR SEASON RUSHING

ALL-TIME LEADING RUSHERS

	<u>PLAYER</u>	YEARS	<u>GM</u>	ATT	YARDS	<u>AVG</u>	LG	<u>TDs</u>	
1.	LeSean McCoy	2009-2014 (6)	90	1,461	6,792	4.6	66t	44	
2.	Wilbert Montgomery	1977-1984 (8)	100	1,465	6,538	4.5	90t	45	
3.	Brian Westbrook	2002-2009 (8)	107	1,308	5,995	4.6	71t	37	
4.	Steve Van Buren	1944-1951 (8)	83	1,320	5,860	4.4	70t	69	
5.	Duce Staley	1997-2003 (7)	98	1,200	4,807	4.0	64t	22	
6.	Randall Cunningham (QB)	1985-1995 (11)	122	677	4,482	6.6	52t	32	
7.	Ricky Watters	1995-1997 (3)	48	975	3,794	3.9	57	31	
8.	Timmy Brown	1960-1967 (8)	96	850	3,703	4.4	61t	29	
9.	Tom Woodeshick	1963-1971 (9)	111	831	3,563	4.3	57t	21	
10.	Donovan McNabb (QB)	1999-2009 (11)	148	573	3,249	5.7	54	28	
11.	Tom Sullivan	1972-1977 (6)	80	871	3,135	3.6	37	17	
12.	Clarence Peaks	1957-1963 (7)	83	786	2,927	3.7	57	19	
13.	Keith Byars	1986-1992 (7)	105	750	2,672	3.6	52	17	
14.	Billy Barnes	1957-1961 (5)	60	689	2,391	3.5	70t	20	
15.	Herschel Walker	1992-1994 (3)	48	554	2,344	4.2	91t	14	
16.	Anthony Toney (FB)	1986-1990 (5)	67	639	2,294	3.6	44	14	
17.	Charlie Garner	1994-1998 (5)	66	495	2,261	4.6	55t	17	
18.	Correll Buckhalter	2001-2008 (8)	74	476	2,155	4.5	64t	18	
19.	Heath Sherman	1989-1993 (5)	76	537	2,130	4.0	37	10	
20.	Michael Vick	2009-2013 (5)	54	298	1,998	6.7	61	15	

MOST RUSHING YARDS, SEASON

	PLAYER	YEAR	ATT	YARDS	AVG	LG	<u>TDs</u>
1.	LeSean McCoy	2013	(314)	1,607	5.1	57t	9
2.	Wilbert Montgomery	1979	338	1,512	4.5	62t	9
3.	Ricky Watters	1996	(353)	1,411	4.0	56t	13
4.	Wilbert Montgomery	1981	286	1,402	4.9	41	8
5.	Brian Westbrook	2007	278	1,333	4.8	36	7
6.	LeSean McCoy	2014	312	1,319	4.2	53	5
7.	LeSean McCoy	2011	273	1,309	4.8	60	(17)
8.	Duce Staley	1999	325	1,273	3.9	29	4
	Ricky Watters	1995	337	1,273	3.8	57	11
10.	Wilbert Montgomery	1978	259	1,220	4.7	47	9
11.	Brian Westbrook	2006	240	1,217	5.1	71t	7
12.	Steve Van Buren	1949	(263)	(1,146)	4.4	41	(11)
13.	Ricky Watters	1997	285	1,110	3.9	28	7
14.	LeSean McCoy	2010	207	1,080	5.2	62	7
15.	Herschel Walker	1992	267	1,070	4.0	38	8
16.	Duce Staley	1998	258	1,065	4.1	64t	5
17.	Duce Staley	2002	269	1,029	3.8	57	5
18.	Earnest Jackson	1985	282	1,028	3.6	59	5
19.	Steve Van Buren	1947	(217)	1,008	4.6	45	13

Led NFL

Led Conference

MOST ATTEMPTS, Career

	<u>PLAYER</u>	<u>ATT</u>
1.	Wilbert Montgomery 1,	465
2.	LeSean McCoy	461
3.	Steve Van Buren1,	320
4.	Brian Westbrook	308
ō.	Duce Staley1,	200
5.	Ricky Watters	975
7.	Tom Sullivan	871
3.	Timmy Brown	850
7.	Tom Woodeshick	831
10.	Clarence Peaks	786

MOST TOUCHDOWNS, Career

	PLAYER	TDs
1.	Steve Van Buren	.69
2.	Wilbert Montgomery	.45
3.	LeSean McCoy	.44
4.	Brian Westbrook	.37
5.	Randall Cunningham (QB)	.32
6.	Ricky Watters.	.31
7.	Timmy Brown	. 29
8.	Donovan McNabb (QB)	. 28
9.	Duce Staley	. 22
10.	Tom Woodeshick	.21

BEST RUSHING AVG, Career

	PLAYER AVG
1.	Randall Cunningham (QB)6.62
2.	Donovan McNabb (QB)5.67
3.	LeSean McCoy4.65
4.	Brian Westbrook 4.58
5.	Charlie Garner4.57
6.	Correll Buckhalter 4.53
7.	Wilbert Montgomery 4.46
8.	Steve Van Buren4.44
9.	Timmy Brown
10.	Tom Woodeshick 4.29
	(min. 400 attempts)

LONGEST RUSHING PLAYS

	PLAYER (GAME) YARDS	
1.	Herschel Walker (11/27/94 at Falcons)91t	
2.	Wilbert Montgomery (12/19/82 vs. Oilers)90t	
3.	Brian Mitchell (10/1/00 vs. Falcons)85t	
4.	Swede Hanson (9/16/34 at Packers)81t	
5.	Leroy Harris (11/25/79 at Packers)	
6.	Bosh Pritchard (10/23/49 vs. Redskins)77t	
7.	Herman Hunter (11/24/85 at Cowboys)74t	
8.	Wilbert Montgomery (9/14/80 at Vikings)72t	
9.	Jay Ajayi (11/19/17 at Cowboys)	
	Brian Westbrook (9/24/06 at 49ers)71t	
	John Brewer (10/4/52 vs. Giants)	l

ALL-TIME REGULAR SEASON RUSHING

YARDS

3

3

3

3 3

3

3

3

3

3

3



TOP SINGLE-GAME RUSHING PERFORMANCES

GAMF

MOST YARDS, Game PLAYER

	FLATER	GAME	TARDS	2.
1.	LeSean McCoy	12/8/2013 vs. Lions	217	2. 3.
2.	Steve Van Buren	11/27/1949 vs. Steelers	205	
3.	Duce Staley	9/3/2000 at Cowboys	201	4.
4.	Wilbert Montgomery	11/4/1979 vs. Browns	197	5.
5.	Steve Van Buren	12/18/1949 at Rams	196	
6.	Wilbert Montgomery	1/11/1981 vs. Cowboys	194	MO
	Swede Hanson	11/6/1934 vs. Cin. Reds	190	
8.	Timmy Brown	11/7/1965 at Browns	186	1.
9.	LeSean McCoy	10/30/2011 vs. Cowboys	185	2.
10.	LeSean McCoy	9/9/2013 at Redskins	184	3.
	-			0.
MO	ST ATTEMPTS, Game			5.
	<u>PLAYER</u>	GAME	<u>ATT</u>	0.
1.	Heath Sherman	10/6/1991 at Buccaneers	35	CO
	Heath Sherman	11/12/1990 vs. Redskins	35	CO
	Steve Van Buren	11/20/1949 vs. NY Bulldogs	35	
4.	Earnest Jackson	11/17/1985 at StL Cardinals	s 34	1.
5.	Brian Westbrook	12/7/2008 at Giants	33	2.
	Ricky Watters	12/10/1995 vs. Cowboys	33	3.
	Steve Van Buren	10/3/1949 at Lions	33	
				5.
MO	ST TOUCHDOWNS, Game			
	PLAYER	GAME	TDs	

PLAYER 1. LeSean McCoy LeSean McCoy Charlie Garner Wilbert Montgomery Wilbert Montgomery Wilbert Montgomery Tom Sullivan Clarence Peaks Steve Van Buren Steve Van Buren Steve Van Buren

GAME IUS 12/18/2011 vs. Jets 9/19/2010 at Lions 10/8/1995 vs. Redskins 12/19/1982 vs. Houston Oilers 10/7/1979 vs. Redskins 9/10/1978 at Redskins 10/13/1974 vs. Giants 11/16/1958 vs. Chi. Cardinals 10/17/1948 at Redskins 12/14/1947 vs. Packers 12/9/1945 vs. Boston Yanks

MOST ATTEMPTS, Season

	<u>PLAYER (YEAR)</u>	<u>AII</u>
1.	Ricky Watters (1996)	. 353
2.	Wilbert Montgomery (1979)	. 338
3.	Ricky Watters (1995)	. 337
4.	Duce Staley (1999)	. 325
5.	LeSean McCoy (2013)	. 314

OST TOUCHDOWNS, Season PLAYER (YEAR)

TDs LeSean McCoy (2011) 17 Steve Van Buren (1945) 15 Steve Van Buren (1947) 13 (three times) last by Ricky Watters (1995) 11

NSECUTIVE GAMES WITH RUSHING TD PLAYER (YEAR) TDs

1.	Steve Van Buren (1947)
2.	Ricky Watters (1995)6
3.	Steve Van Buren (1948) 5
	LeSean McCoy (2011)
5.	(many times) last by Michael Vick (2010)

MOST 100-YARD GAMES, Season PLAYER (YEAR)

	<u>FLATER (TEAR)</u>	GAMES
1.	Wilbert Montgomery (1981)	8
2.	LeSean McCoy (2013)	7
	Wilbert Montgomery (1979)	7
4.	LeSean McCoy (2011)	6
	Brian Westbrook (2007)	6
	Brian Westbrook (2006)	6
	Ricky Watters (1996)	6
	Wilbert Montgomery (1978)	6
		(regular season

(regular season only)

GAMES

CONSECUTIVE 100-YARD RUSHING GAMES

	<u>PLAYER (YEAR)</u>	<u>GAMES</u>
1.	Steve Van Buren (1948)	4
2.	Brian Westbrook (2006)	3
	Wilbert Montgomery (1981)	3
	Wilbert Montgomery (1979)	3
	Wilbert Montgomery (1978)	3

ALL-TIME REGULAR SEASON RECEIVING

ALL-TIME LEADING RECEIVERS

	<u>PLAYER</u>	<u>YEARS</u>	<u>GM</u>	REC	YARDS	AVG	<u>LG</u>	<u>TDs</u>
1.	Harold Carmichael	1971-1983 (13)	180	589	8,978	15.2	85t	79
2.	Pete Retzlaff (TE)	1956-1966 (11)	132	452	7,412	16.4	84	47
3.	Brian Westbrook (RB)	2002-2009 (8)	107	426	3,790	8.9	62	29
4.	Brent Celek (TE)	2007-2017 (11)	175	398	4,998	12.6	73	31
5.	Pete Pihos (E)	1947-1955 (9)	107	373	5,619	15.1	66t	61
6.	Keith Byars (RB)	1986-1992 (7)	105	371	3,532	9.5	60	13
7.	Mike Quick	1982-1990 (9)	101	363	6,464	17.8	99t	61
8.	DeSean Jackson	2008-2013 (6)	87	356	6,117	17.2	91t	32
9.	Jeremy Maclin	2009-2014 (6)	75	343	4,771	13.9	83t	36
10.	Zach Ertz (TE)	2013-2017 (5)	75	321	3,664	11.4	60	21
11.	Bobby Walston (WR/K)	1951-1962 (12)	148	311	5,363	17.2	75t	46
12.	Fred Barnett	1990-1995 (6)	81	308	4,634	15.0	95t	28
13.	LeSean McCoy (RB)	2009-2014 (6)	90	300	2,282	7.6	70	10
14.	Jason Avant	2006-2013 (8)	116	297	3,646	12.3	58	12
15.	Calvin Williams	1990-1996 (7)	93	295	3,840	13.0	80t	34
16.	Tommy McDonald (FL)	1957-1963 (7)	88	287	5,499	19.2	91t	66
17.	Duce Staley (RB)	1997-2003 (7)	98	275	2,498	9.1	52t	10
18.	Wilbert Montgomery (RB)	1977-1984 (8)	100	266	2,447	9.2	53t	12
19.	Ben Hawkins (FL)	1966-1973 (8)	102	261	4,764	18.3	92t	32
20.	John Spagnola (TE)	1979-1987 (8)	111	256	2,833	11.1	57	14

MOST RECEIVING YARDS, Season

MOST RECEIVING TARDS, SCUSON	
<u>PLAYER (YEAR)</u>	<u>YARDS</u>
1. Mike Quick (1983)	1,409
2. DeSean Jackson (2013)	
3. Jeremy Maclin (2014)	1,318
4. Irving Fryar (1997)	1,316
5. Ben Hawkins (1967)	
6. Mike Quick (1985)	
7. Terrell Owens (2004)	
8. Irving Fryar (1996)	
9. Pete Retzlaff (1965)	
10. DeSean Jackson (2009)	
11. Tommy McDonald (1962)	
12. Tommy McDonald (1961)	
13. Fred Barnett (1994)	
14. Harold Carmichael (1973)	
Harold Jackson (1969)	
16. Kevin Curtis (2007)	
17. Fred Barnett (1992)	1,083
18. Harold Carmichael (1978)	
19. DeSean Jackson (2010)	
20. Mike Quick (1984)	
21. Pete Pihos (1953)	
22. Harold Jackson (1972)	
23. Harold Carmichael (1981)	1,028

MOST RECEIVING YARDS, Career

	<u>PLAYER</u>	YARDS
1.	Harold Carmichael	8,978
2.	Pete Retzlaff (E)	7,412
3.	Mike Quick	6,464
4.	DeSean Jackson	6,117
5.	Pete Pihos (E)	5,619
6.	Tommy McDonald (FL)	5,499
7.	Bobby Walston (WR/K)	5,363
8.	Brent Celek	4,998
9.	Jeremy Maclin	4,771
10.	Ben Hawkins (FL)	4,764
11.	Fred Barnett	4,634
12.	Calvin Williams	3,840
13.	Brian Westbrook	3,790
14.	Zach Ertz	3,664
15.	Jason Avant	3,646
16.	Keith Byars	3,532
17.	Harold Jackson	3,493
18.	Charlie Smith	3,349
19.	Timmy Brown	3,346
20.	Irving Fryar	3,067

MOST TOUCHDOWNS, Career

	PLAYER	IDS
1.	Harold Carmichael	. 79
2.	Tommy McDonald (FL)	. 66
3.	Mike Quick	. 61
	Pete Pihos (E)	. 61
5.	Pete Retzlaff (E)	
6.	Bobby Walston (WR/K)	. 46
7.	Jeremy Maclin	. 36
8.	Calvin Williams	. 34
9.	DeSean Jackson	. 32
	Ben Hawkins (FL)	. 32

MOST RECEPTIONS, SEASON

	<u>PLAYER</u>	<u>YEAR</u>	<u>REC</u>	<u>YDS</u>	<u>AVG</u>	<u>LG</u>	<u>TDs</u>
1.	Brian Westbrook (RB)	2007	90	771	8.6	57t	5
2.	Irving Fryar	1996	88	1,195	13.6	42	11
3.	Irving Fryar	1997	86	1,316	15.3	72t	6
4.	Jordan Matthews	2015	85	997	11.7	78t	8
	Jeremy Maclin	2014	85	1,318	15.5	72	10
6.	DeSean Jackson	2013	82	1,332	16.2	61t	9
7.	Keith Byars (RB)	1990	81	819	10.1	54	3
	Keith Jackson (TE)	1988	81	869	10.7	41	6
9.	Zach Ertz (TE)	2016	78	816	10.5	30	4
	LeSean McCoy (RB)	2010	78	592	7.6	40	2
	Fred Barnett	1994	78	1,127	14.4	54	5

Led NFL

Led Conference

ALL-TIME REGULAR SEASON RECEIVING

YARDS

237

221

210

204

203

199

197

195

194

193

193

REC

15

14

14

13

13 13

12

12

12

12

12

12

12

12



GAME

GAME

12/10/1961 vs. Giants

12/12/2010 at Cowboys

11/14/1965 vs. Redskins

12/15/2013 at Vikings

10/11/1970 at Giants

9/15/2013 vs. Chargers

12/20/2014 at Redskins

11/4/2007 vs. Cowboys

12/1/1940 at Redskins

12/26/2015 vs. Redskins

10/26/2014 at Cardinals

10/3/2010 vs. Redskins

11/19/2006 vs. Titans

11/19/1989 vs. Vikings

9/17/1989 at Redkins

10/14/1973 at StL Cardinals

10/6/1985 at Saints

9/30/1990 vs. Colts

1/1/17 vs. Cowboys

9/18/2011 at Falcons

12/7/1952 vs. Dallas Texans

12/16/1962 at StL Cardinals

10/22/1967 at StL Cardinals

9/13/1992 at Pho. Cardinals

9/23/2007 vs. Lions

MOST YARDS, Game PLAYER

1.	Tommy McDonald (FL)	
----	---------------------	--

- 2. Kevin Curtis (WR)
- 3. DeSean Jackson (WR) Pete Retzlaff (E)
- 4. 5. Bud Grant (E)
- Timmy Brown (B) 6.
- 7. Ben Hawkins (FL)
- DeSean Jackson (WR) 8.
- 9. Harold Jackson (WR)
- 10. DeSean Jackson (WR) Fred Barnett (WR)

MOST RECEPTIONS, Game PLAYER

1. Zach Ertz (TE)

- 2. Brian Westbrook (RB) Don Looney (E)
- 4. Zach Ertz (TE) Zach Ertz (TE) Jeremy Maclin (WR)
- 7. Jeremy Maclin (WR) LeSean McCoy (RB) Brian Westbrook (RB) Keith Byars (RB) Keith Jackson (TE) Keith Jackson (TE) John Spagnola (TE) Harold Carmichael (WR)

MOST TOUCHDOWNS. Game

	<u>PLAYER</u>	GAME	<u>TDS</u>
1.	Irving Fryar	10/20/1996 vs. Dolphins	4
	Ben Hawkins (FL)	9/28/1969 vs. Steelers	4
3.	(23 times) last by Riley Coo	oper on 11/3/2013 at Raiders	3

- - - - -

MOST TOUCHDOWNS. Season

	ost recembering, season
	PLAYER (YEAR) TDs
1.	Terrell Owens (2004)14
2.	Mike Quick (1983)
	Tommy McDonald (1961)
	Tommy McDonald (1960)
5.	(seven times) last by Irving Fryar (1996)11
С	ONSECUTIVE GAMES WITH REC. TD
	PLAYER (YEAR) GAMES
1.	Mike Quick (1985)
	Pete Pihos (1947-48)6
3.	(five times) last by DeSean Jackson (2009) 5
Μ	OST 100-YD RECEIVING GAMES, Season
	PLAYER (YEAR) GAMES
1.	Terrell Owens (2004)7
2.	Irving Fryar (1997)6
	Mike Quick (1983)
4.	(nine times) last by DeSean Jackson (2013)5
C	ONSECUTIVE 100-YD RECEIVING GAMES
	PLAYER (YEAR) GAMES
1.	PLATER (TEAR) GAMES Terrell Owens (2004) 5
	lerren uwens 1/0041 5
1.	
	Harold Jackson (last 2 in 1971, first 3 in 1972)5
3.	Harold Jackson (last 2 in 1971, first 3 in 1972)5



ALL-TIME REGULAR SEASON SCRIMMAGE YDS

ALL-TIME LEADERS IN TOTAL YARDS FROM SCRIMMAGE

	<u>PLAYER</u>	YEARS	<u>GM</u>	TOUCHES	YARDS	<u>AVG</u>	<u>YDS/G</u>	<u>TDs</u>
1.	Brian Westbrook (RB)	2002-2009 (8)	107	1,734	9,785	5.6	91.4	66
2.	LeSean McCoy (RB)	2009-2014 (6)	90	1,761	9,074	5.2	100.8	54
3.	Harold Carmichael (WR)	1971-1983 (13)	180	598	9,042	15.1	50.2	79
4.	Wilbert Montgomery (RB)	1977-1984 (8)	100	1,731	8,985	5.2	89.9	57
5.	Pete Retzlaff (E)	1956-1966 (11)	132	458	7,408	16.2	56.1	47
6.	Duce Staley (RB)	1997-2003 (7)	98	1,475	7,305	5.0	74.5	32
7.	Timmy Brown (RB)	1960-1967 (8)	96	1,081	7,049	6.5	73.4	55
8.	DeSean Jackson (WR)	2008-2013 (6)	87	413	6,490	15.7	74.6	35
9.	Mike Quick (WR)	1982-1990 (9)	101	364	6,459	17.7	64.0	61
10.	Steve Van Buren (B)	1944-1951 (8)	83	1,365	6,383	4.7	76.9	72
11.	Keith Byars (RB)	1986-1992 (7)	105	1,121	6,204	5.5	59.1	30
12.	Pete Pihos (E)	1947-1955 (9)	107	382	5,615	14.7	52.5	61
13.	Tommy McDonald (FL)	1957-1963 (7)	88	304	5,521	18.2	62.7	66
14.	Bobby Walston (WR/K)	1951-1962 (12)	148	315	5,375	17.1	36.3	46
15.	Ricky Watters (RB)	1995-1997 (3)	48	1,136	5,112	4.5	106.5	32
16.	Brent Celek (TE)	2007-2017 (11)	175	398	4,998	12.6	28.6	31
17.	Jeremy Maclin (WR)	2009-2014 (6)	75	349	4,801	13.8	64.0	36
18.	Ben Hawkins (FL)	1966-1973 (8)	102	271	4,772	17.6	46.8	32
19.	Tom Woodeshick (B)	1963-1971 (9)	111	956	4,736	5.0	42.7	27
20.	Fred Barnett (WR)	1990-1995 (6)	81	312	4,632	14.8	57.2	28

MOST TOTAL YARDS FROM SCRIMMAGE, SEASON

	PLAYER	YEAR	TOUCHES	YARDS	AVG	<u>YDS/GM</u>	<u>TDs</u>
1.	LeSean McCoy	2013	366	2,146	5.9	134.1	11
2.	Brian Westbrook	2007	368	2,104	5.7	140.3	12
3.	Wilbert Montgomery	1979	379	2,006	5.3	125.4	14
4.	Wilbert Montgomery	1981	335	1,923	5.7	128.2	10
5.	Brian Westbrook	2006	317	1,916	6.0	127.7	11
6.	Ricky Watters	1996	404	1,855	4.6	115.9	13
7.	Ricky Watters	1995	399	1,707	4.3	106.7	12
8.	LeSean McCoy	2010	285	1,672	5.9	111.5	9
9.	LeSean McCoy	2011	321	1,624	5.1	108.3	20
10.	Duce Staley	2002	320	1,570	4.9	98.1	8

MOST TOUCHES, Career

	<u>PLAYER</u>	TOUCHES
1.	LeSean McCoy	1,761
2.	Brian Westbrook	1,734
3.	Wilbert Montgomery	1,731
4.	Duce Staley	1,475
5.	Steve Van Buren	1,365
6.	Ricky Watters	1,136
7.	Keith Byars	1,121
8.	Timmy Brown	1,081
9.	Tom Sullivan	1,032
10.	Clarence Peaks	961
RF	ST YARDS/TOUCH, (Career
	PLAYER	AVG
4		
1.	Timmy Brown	6.52

1.	Timmy Brown 6.52
2.	Brian Westbrook 5.64
3.	Keith Byars 5.53
4.	Wilbert Montgomery 5.19
5.	LeSean McCoy5.15
6.	Tom Woodeshick 4.95
	Duce Staley 4.95
8.	Clarence Peaks 4.77
9.	Steve Van Buren 4.68
10.	Billy Barnes 4.53
	(min. 750 touches)

MOST TOUCHES, Season

	JST TUUUNES, Seas	
	PLAYER (YEAR)	TOUCHES
1.	Ricky Watters (1996)	404
2.	Ricky Watters (1995)	399
3.	Wilbert Montgomery (197	9)379
4.	Brian Westbrook (2007) .	368
5.	LeSean McCoy (2013)	
	Duce Staley (1999)	366
RF	ST YARDS/TOUCH,	Season
	PLAYER (YEAR)	AVG
1.		
	Timmy Brown (1965)	7.42
2.	Timmy Brown (1965) Timmy Brown (1962)	
2.	Timmy Brown (1962)	7.38
2. 3.	Timmy Brown (1962) Herschel Walker (1994) .	7.38 6.31
2. 3. 4.	Timmy Brown (1962) Herschel Walker (1994). Steve Van Buren (1945)	7.38 6.31 6.24
2. 3.	Timmy Brown (1962) Herschel Walker (1994) .	7.38 6.31 6.24 6.14

(min. 150 touches)

TOP SINGLE-GAME SCRIMMAGE YARD TOTALS

МС	ST YARDS, Game		мо	MOST TOUCHES, Game							
	PLAYER	GAME	YARDS		<u>PLAYER</u>	GAME TO	DUCHES				
1.	Duce Staley	9/3/2000 at Cowboys	262	1.	Brian Westbrook	12/7/2008 at Giants	39				
2.	Timmy Brown	12/16/1962 at Cardinals	249		Ricky Watters	12/10/1995 vs. Cowboys	39				
3.	Wilbert Montgomery	11/4/1979 vs. Browns	237		Heath Sherman	11/12/1990 vs. Redskins	39				
	Tommy McDonald	12/10/1961 vs. Giants	237	4.	Heath Sherman	10/6/1991 at Buccaneers	37				
5.	Duce Staley	11/11/2001 vs. Vikings	231	5.	Ricky Watters	10/8/1995 vs. Redskins (o	t) 36				

ALL-TIME REGULAR SEASON INTERCEPTIONS

ALL-TIME INTERCEPTION LEADERS

	PLAYER	YEARS	<u>INTs</u>	YARDS	AVG	<u>LG</u>	<u>TDs</u>
1.	Brian Dawkins	1996-2008 (13)	34	515	15.1	67t	2
	Eric Allen	1988-94 (7)	34	482	14.2	94t	5
	Bill Bradley	1969-76 (8)	34	536	15.8	56t	1
4.	Herman Edwards	1977-85 (9)	33	98	3.0	25	1
5.	Wes Hopkins	1983-93 (10)	30	241	8.0	33	1
6.	Don Burroughs	1960-64 (5)	29	351	12.1	46	0
7.	Troy Vincent	1996-2003 (8)	28	341	12.2	90t	1
8.	Joe Scarpati	1964-69 (6)	24	402	16.8	67t	3
	Ernie Steele	1942-48 (6)	24	404	16.8	62	0
10.	Asante Samuel	2008-11 (4)	23	304	13.2	50t	2
	Roynell Young	1980-88 (9)	23	106	4.6	33	0
	Randy Logan	1973-83 (11)	23	293	12.7	45	0

MOST INTERCEPTIONS. SEASON

	Host MTERCEI Hons, SEASON										
	PLAYER	YEAR	<u>INTs</u>	YARDS	AVG	LG	<u>TDs</u>				
1.	Bill Bradley	1971	11	248	22.5	51	0				
2.	Asante Samuel	2009	9	117	13.0	37	0				
	Bill Bradley	1972	9	73	8.1	21	0				
	Don Burroughs	1960	9	124	13.8	46	0				
	Ed "Bibbles" Bawel	1955	9	168	18.7	42t	2				
6.	Eric Allen	1989	8	38	4.8	18	0				
	Terry Hoage	1988	8	116	14.5	38	0				
	Joe Scarpati	1966	8	182	22.8	32	0				
	Bob Hudson	1954	8	89	11.1	32	0				
	Tom Brookshier	1953	8	41	5.1	22	0				
	Ed "Bibbles" Bawel	1952	8	121	15.1	35	0				
	Joe Sutton	1950	8	67	8.4	32	0				

TOP SINGLE-GAME INT PERFORMANCES

MOST INTERCEPTIONS, Game

		of value					
	PLAYER	GAME	NTS				
1.	Russ Craft	9/24/1950 at Chi. Cardinals	*4				
2.	Kurt Coleman	10/16/2011 at Redskins	3				
	Joe Scarpati	10/23/1966 at Giants	3				
	Jim Nettles	12/12/1965 at Steelers	3 [
	Nate Ramsey	11/28/1965 at StL Cardinals	3				
	Don Burroughs	12/3/1961 at Steelers	3				
	Chuck Weber	9/30/1960 at Cowboys	3				
	Joe Sutton	9/24/1950 at Chi. Cardinals	3				
	Gil Steinke	11/10/1946 at Giants	3				
	Roy Zimmerman	12/9/1945 vs. Boston Yanks	3				
	Roy Zimmerman	12/10/1944 vs. Cleveland Rams	3				
	* NFL record						
мо							
MU		RETURN YARDS, Game	VDC				
	<u>PLAYER</u>	GAME	<u>YDS</u>				
1.	Frank LeMaster	12/21/1975 at Redskins	114				
2.	Lito Sheppard	10/8/2006 vs. Cowboys	102				
	Lito Sheppard	11/15/2004 at Cowboys	101				
4.	Malcolm Jenkins	12/6/2015 at Patriots	99 ີ				
	Jerry Norton	10/5/1957 vs. Giants	99				
MOST INTERCEPTIONS RETURNED FOR TD, Game							

	PLAYER	GAME	TDS
1.	Eric Allen	12/26/1993 vs. Saints	2

MOST INT RETURN YDS. Career

	PLAYER	YARDS
1.	Bill Bradley	536
2.	Brian Dawkins	515
3.	Eric Allen	482
	Lito Sheppard	
5.	Ernie Steele	404
м		areer

PLAYER TDs Malcolm Jonkins

۷.		•	•	• •	•	•	• •	•	•	• •	•	•	• •	• •	•	•	•	•	• •	4
3.	Sheldon Brown																			3
	Lito Sheppard																			3
	Joe Scarpati																			3

MOST INT RETURN YDS. Season

	PLAYER (INTs, YEAR)	YARDS
1.	Bill Bradley (11, 1971)	248
2.	Eric Allen (6, 1993)	201
3.	Joe Scarpati (8, 1966)	182
4.	Lito Sheppard (5, 2004)	172
5.	Ed "Bibbles" Bawel (9, 1955)	168

MOST INTs RETURNED FOR TD, Season PLAYER (YEAR) TDs 1. Eric Allen (1993)*4 2. Malcolm Jenkins (2016) 2

Lito Sneppard (2004)2
Seth Joyner (1992)
Ed Bawel (1955)2
* NFL record

INTs

MOST INTs BY A NON-DB, Season PLAYER (YEAR)

1.	William Thomas, LB (1995)7
2.	Chuck Weber, LB (1960)6
	Chuck Bednarik, LB (1953)6
4.	Jordan Hicks, LB (2016)5
	Bill Bergey, LB (1974)5

LONGEST INTERCEPTION RETURNS

2 3 4

6

8

James Willis intercepted pass 4 yds. deep in the end zone and
returned it 14 yds. before lateralling to Troy Vincent, who ran
90 yds. (11/3/1996 at Cowboys - QB Troy Aikman) 104t
Lito Sheppard (10/8/2006 vs. Cowboys - QB Drew Bledsoe) 102t
Lito Sheppard (11/15/2004 at Cowboys - QB V. Testaverde) 101t
Malcolm Jenkins (12/6/2015 at Patriots - QB Tom Brady) 99t
Jerry Norton (10/5/1957 vs. Giants - QB Charlie Conerly,
deflected off goal post) 99t
Eric Allen (10/3/1993 at Jets - QB Boomer Esiason)
Irv Cross (10/25/1964 at Steelers - QB Terry Nofsinger)94t
Jack Hinkle (10/9/1943 vs. Giants - QB Tuffy Leemans)91

ALL-TIME REGULAR SEASON SACKS



ALL-TIME LEADERS IN SACKS

	PLAYER	YEARS	SACKS
1.	Reggie White (DE)		124.0
2.	Trent Cole (DE/LB)		85.5
3.	Clyde Simmons (DE)		
4.	Hugh Douglas (DE)		
5.	Greg Brown (DE)	1982-86	50.5
6.	Andy Harmon (DT)		39.5
7.	Brandon Graham (DE/LB)	2010-17	
8.	Seth Joyner (LB)	1986-93	37.0
9.	Wiliam Fuller (DE)	1994-96	35.5
10.	Fletcher Cox (DT)	20012-17	34.0
	Dennis Harrison (DE)	1978-84	34.0
12.	William Thomas (LB)		33.0
13.	Ken Clarke (DT)		32.5
14.	Corey Simon (DT)		32.0
15.	Connor Barwin (DE/LB)		31.5
	Juqua Parker (DE)		31.5
	Mike Mamula (DE)		31.5
18.	Jerome Brown (DT)		29.5
19.	Darwin Walker (DT)		27.5
20.	Jason Babin (DE)	2009, 2011-12	26.0

Note: only includes figures since 1982 when sacks first became an official NFL statistic

MOST SACKS, SEASON

	PLAYER	YEAR	SACKS
1.	Reggie White (DE)	.1987	21.0
2.	Clyde Simmons (DE)	.1992	19.0
3.	Jason Babin (DE)	.2011	18.0
	Reggie White (DE)	.1988	18.0
	Reggie White (DE)	.1986	18.0
6.	Greg Brown (DE)	.1984	16.0
7.	Clyde Simmons (DE)	.1989	15.5
8.	Hugh Douglas (DE)	.2000	15.0
	Reggie White (DE)	.1991	15.0
10.	Connor Barwin (LB)	.2014	14.5

MOST SACKS, GAME

	PLAYER	GAME	SACKS
1.	Hugh Douglas (DE)	.10/18/1998 at Chargers	54.5
	Clyde Simmons (DE)	.9/15/1991 at Cowboys .	4.5
3.	Reggie White (DE)	.9/25/1988 at Vikings	4.0
	Reggie White (DE)	.11/30/1986 at LA Raide	rs4.0
	Reggie White (DE)	.11/2/1986 at StL Cardir	nals .4.0
	Garry Cobb (LB)	. 10/5/1986 at Falcons	4.0
	Greg Brown (DE)	. 12/16/1984 at Falcons .	4.0

MOST CONSECUTIVE GAMES WITH A SACK

	PLAYER	YEAR	GAMES
1.	Reggie White (last 4	4 games in 1986 and	first 4 in '87) 8
	Reggie White (last 7	⁷ games in 1987 and	first in '88)8
3.	William Fuller		7
	Dennis Harrison		7
5.	Clyde Simmons		6

LONGEST FUMBLE RETURN FOR A TD

	PLAYER	GAME	YARDS
1.	Mike Patterson	9/24/2006 at 49ers	98t
2.	Joselio Hanson	12/28/2008 vs. Cowboys	96t
	Joe Lavender	9/23/1974 vs. Cowboys	96t
4.	Joe Carter	9/25/1938 vs. NY Giants	92t
5.	Bob Pylman	9/25/1938 vs. NY Giants	88t
6.	Will Wynn	12/1/1974 vs. Packers	87t
7.	Walter Thurmond	1/3/2016 at Giants	83t
8.	Sheldon Brown	10/9/2005 at Cowboys	80t
9.	Chris Clemons	12/28/2008 vs. Cowboys	73t
10.	Reggie White	9/13/1987 at Redskins	70t

MOST FUMBLE RETURNS FOR TD, CAREER

	<u>PLAYER</u>	YEARS	<u>TDs</u>
1.	Seth Joyner	1986-93	3
2.	Fletcher Cox	2012-17	2
	Juqua Parker	2005-11	2
	Sheldon Brown	2002-09	2
	Kevin Curtis	2007-09	2
	William Thomas	1991-97	2
	Reggie White	1985-92	2
	Clyde Simmons	1986-90	2
	Greg Brown	1981-84	2
	Will Wynn	1973-76	2

MOST BLOCKED PUNTS RETURNED FOR TD

TDs

PLAYER 1. (11 times) last Najee Goode (12/6/15 at Patriots) (24 yards) 1

MOST BLOCKED FGs RETURNED FOR TD PLAYER

TDs 1. (2 times) last Matt Ware (10/23/05 vs. Chargers) (65 yards) 1

LONGEST RETURN AFTER MISSED FIELD GOAL

- PLAYER 1. Al Nelson
- 2. Al Nelson
- 3. Timmy Brown

GAME	YARDS
9/26/1971 vs. Cowboys	101t
12/11/1966 vs. Browns	100t
9/16/1962 vs. StL Cardinals	99

ALL-TIME REGULAR SEASON PUNTING

ALL-TIME LEADING PUNTERS, GROSS AVERAGE (min. 100 punts) MOST PUNTS, Career

	<u>Player</u>	Years	Punts	<u>Yards</u>	<u>Gross</u>	Net	<u>In20</u>	Lg	<u>Blk</u>
1.	Donnie Jones	2013-2017 (5)	374	16,971	45.37	40.5	138	72	4
2.	Joe Muha	1946-1950(5)	179	7,688	42.95	NA	NA	82	2
3.	Sav Rocca	2007-2010 (4)	299	12,817	42.87	37.6	102	65	1
4.	Sean Landeta	1999-2002, 2005 (5)	376	16,092	42.80	35.9	96	64	1
5.	King Hill	1961-1968(8)	254	10,765	42.38	NA	NA	80	0

BEST GROSS PUNTING AVERAGE, SEASON (min. 40 punts)

	<u>Name</u>	<u>Year</u>	Punts	<u>Yards</u>	Gross	<u>Net</u>	<u>In20</u>	Lg	<u>Blk</u>
1.	Joe Muha	1948	57	2,694	(47.26)	NA	NA	82	0
2.	Donnie Jones	2015	86	4,038	46.95	41.6	29	64	2
3.	Mat McBriar	2012	55	2,560	46.55	36.5	13	66	1
4.	Donnie Jones	2016	63	2,888	45.84	40.7	21	72	0
5.	Donnie Jones	2017	67	3,033	45.27	40.6	21	61	1

ALL-TIME LEADING PUNTERS, NET AVERAGE (min, 100 punts)

	<u>Player</u>	Years	Punts	<u>Yards</u>	<u>Gross</u>	<u>Net</u>	<u>In20</u>	Lg	<u>Blk</u>
1.	Donnie Jones	2013-2017 (5)	374	16,971	45.37	40.5	138	72	4
2.	Sav Rocca	2007-2010 (4)	299	12,817	42.87	37.6	102	65	1
3.	Dirk Johnson	2003-2006(4)	268	11,180	41.72	36.0	79	62	0
4.	Sean Landeta	1999-2002, 2005 (5)	376	16,092	42.80	35.9	96	64	1
5.	Jeff Feagles	1990-1993(3)	324	13,448	41.51	35.4	106	77	3

BEST NET PUNTING AVERAGE, SEASON (min. 40 punts)

	Name	<u>Year</u>	Punts	<u>Yards</u>	<u>Gross</u>	Net	<u>In20</u>	Lg	<u>Blk</u>
1.	Donnie Jones	2015	86	4,038	47.0	41.6	29	64	2
2.	Donnie Jones	2016	63	2,888	45.8	40.7	21	72	0
3.	Donnie Jones	2017	67	3,033	45.3	40.6	21	61	1
4.	Donnie Jones	2013	82	3,681	44.9	40.5	(33)	70	1
5.	Sav Rocca	2010	73	3,195	43.8	39.0	28	63	0

Note: net average became an official stat in 1976

	PLAYER	PUNTS
1.	Adrian Burk	393
2.	Sean Landeta	376
3.	Tom Hutton	349
4.	John Teltschik	345
5.	Max Runager	332

MOST PUNTS INSIDE 20, Career

	PLAYER IN20				
1.	Donnie Jones				
2.	Jeff Feagles				
3.	Sav Rocca 102				
4.	Sean Landeta				
5.	Dirk Johnson				
Inside-the-20 became official stat in 1976					

MOST PUNTS, Season

	<u>PLAYER (YEAR)</u>	<u>PUNTS</u>
1.	John Teltschik (1986)	108
2.	Sean Landeta (1999)	107
3.	Tom Hutton (1998)	104
4.	John Teltschik (1988)	98
5.	Sean Landeta (2001)	97
M	OST PUNTS INSIDE 20, S PLAYER (YEAR)	eason IN20
1.	Donnie Jones (2014)	34

2.	Donnie Jones (2013)						
3.	Jeff Feagles (1993) 31						
4.	Donnie Jones (2015)						
	Jeff Feagles (1991) 29						
In	Inside-the-20 became official stat in 1976						

(Led NFL)

Led Conference

TOP SINGLE-GAME PUNTING PERFORMANCES

LONGEST PUNT			BEST GROSS PUNTING A	VERAGE, Game (min. 4 punts)		
<u>PLAYER</u>	GAME	YARDS	<u>PLAYER</u>	GAME	AVG.	
1. Randall Cunningham	12/3/1989 at Giants	91	1. Mat McBriar	10/14/2012 vs. Lions	56.6	
2. Joe Muha	10/10/1948 vs. Giants	82	2. Chas Henry	9/9/2012 at Browns	55.0	
3. Randall Cunningham	10/16/1994 at Cowboys	80	3. Donnie Jones	10/19/2015 vs. Giants	54.3	
King Hill	11/11/1962 vs. Packers	80	4. Donnie Jones	9/15/2014 at Colts	53.8	
5. Jeff Feagles	9/15/1991 at Cowboys	77	5. Len Barnum	9/13/1942 at Steelers	53.5	
			Len Barnum	9/20/1942 at Cleveland Ram	ns 53.5	
MOST PUNTS, Game						
<u>PLAYER</u>	GAME	PUNTS	BEST NET PUNTING AVE	RAGE, Game (min. 4 punts, since	976)	
1. John Teltschik	12/6/1987 at NY Giants	15	PLAYER	GAME	AVG.	
2. Adrian Burk	12/12/1954 vs. Giants	12	1. Donnie Jones	11/17/2013 vs. Redskins	50.7	
Adrian Burk	11/2/1952 at Packers	12	2. Donnie Jones	10/19/2015 vs. Giants	49.0	
Len Barnum	10/4/1942 vs. Redskins	12	Sean Landeta	9/23/2001 at Seahawks	49.0	
Emmett Mortell	10/10/1937 at Redskins	12	4. Jeff Feagles	10/5/1992 vs. Cowboys	48.8	
			5. Donnie Jones	12/22/2016 vs. Giants	47.8	

ALL-TIME REGULAR SEASON PUNT RETURNS

ALL-TIME LEADING PUNT RETURNERS (min. 20 returns)

	<u>Player</u>	Years	<u>PR</u>	FC	Yds	Avg	Lg	<u>TDs</u>
1.	Ernie Steele	1942-48 (6)	44	NA	737	16.75	80t	1
2.	Steve Van Buren	1944-51 (8)	34	NA	473	13.91	55t	2
3.	Pat McHugh	1947-51 (5)	31	NA	402	12.97	69t	1
4.	Brian Westbrook	2002-09 (8)	39	21	498	12.77	84t	2
5.	Darren Sproles	2014-17 (4)	95	52	1,186	12.48	89t	4
6.	Brian Mitchell	2000-02 (3)	117	66	1,369	11.70	76t	2
7.	Frank Reagan	1949-51 (3)	27	NA	304	11.26	42	1
8.	Bosh Pritchard	1942, 1947-51 (6)	91	NA	975	10.71	55t	1
9.	Vai Sikahema	1992-93 (2)	73	30	778	10.66	87t	1
10.	Larry Marshall	1974-77 (4)	104	16	1,086	10.44	48	0

B	BEST PUNT RETURN AVERAGE, SEASON (min. 15 returns)							
	<u>Player</u>	Year	PR	<u>FC</u>	Yds	Avg	Lg	<u>TDs</u>
1.	Steve Van Buren	1944	15	NA	230	(15.33)	55	\bigcirc
2.	Brian Westbook	2003	20	16	306	15.30	84t	2
3.	DeSean Jackson	2009	29	15	441	(15.21)	(85t)	2
4.	Alvin Haymond	1968	15	6	201	13.40	54t	1
5.	Darren Sproles	2016	17	13	224	13.18	66	0
6.	Darren Sproles	2014	39	16	506	12.97	82t	2
7.	Reno Mahe	2005	21	9	269	(12.81)	44	0
8.	Frank Reagan	1949	21	NA	266	12.67	42	1
9.	Kelvin Martin	1995	17	10	214	12.59	38	0
10.	. Vai Sikahema	1992	40	10	503	12.58	87t	1
11.	Brian Mitchell	2002	46	11	567	12.32	76t	1
	(Led NFL) Led Confere	nce						

TOP SINGLE-GAME PUNT RETURN PERFORMANCES

MOST PUNT RETURN YARDS, Game

MOST FORT RETORN TARDS, Game						
	<u>PLAYER</u>	GAME	YARDS			
1.	Alvin Haymond	10/6/1968 at Redskins	140			
2.	Darren Sproles	12/6/2015 at Patriots	115			
3.	Vai Sikahema	11/22/1992 at NY Giants	111			
4.	Kenjon Barner	10/8/2017 vs. Cardinals	110			
5.	Reno Mahe	12/5/2005 vs. Seahawks	108			
МО	ST PUNT RETURNS	5, Game				
	<u>PLAYER</u>	GAME	PR			
1.	Larry Marshall	9/18/1977 vs. Buccaneers	9			
2.	DeSean Jackson	9/7/2008 vs. Rams	8			
	Evan Cooper	10/26/1986 vs. Chargers	8			
	Vai Sikahema	12/13/1992 at Seahawks	8			
5.	(7 times) last by Re	eno Mahe 12/5/2005 vs. Seahawk	(s 7			
BE	ST PUNT RETURN	AVERAGE, Game (min. 3 punt re	turns)			
	<u>PLAYER</u>	GAME	AVG.			
1.	Kenjon Barner	10/8/2017 vs. Cardinals	36.7			
2.	Brian Mitchell	11/25/2002 at 49ers	33.0			
3.	Darren Sproles	9/27/2015 at NY Jets	29.7			
4.	Darren Sproles	9/18/2014 at 49ers	28.7			
5.	Darren Sproles	11/10/2014 vs. Panthers	28.3			
	Clyde Scott	10/30/1949 at Steelers	28.3			

Μ	MOST PUNT RETURNS, Career									
		RETURNS								
1.	Wally Henry									
2.	DeSean Jackson									
3.	Brian Mitchell									
	John Sciarra									
5.	Bill Bradley	111								
M	OST PUNT RETURN YAR	DS, Career								
	PLAYER	YARDS								
1.	Brian Mitchell	1,369								
2.	DeSean Jackson	1,294								
3.	Wally Henry	1,231								
4.	Darren Sproles									
5.	Larry Marshall	1,086								
М	OST PUNT RETURN TDs,	Career								
	PLAYER	TDS								
1.	Darren Sproles	4								
	DeSean Jackson									
3.	Brian Westbrook									
	Brian Mitchell									
	Steve Van Buren									
М	OST PUNT RETURNS, Se	ason								
		RETURNS								
1.	Wally Henry (1981)	54								
2	Rod Harris (1991)	53								
3.	DeSean Jackson (2008)									
4	Brian Mitchell (2002)									
	Larry Marshall (1977)									
M	OST PUNT RETURN YARD	S. Season								
		VADDC								
1.	PLAYER (YEAR) Brian Mitchell (2002)									
2.	Darren Sproles (2014)									
3.	Vai Sikahema (1992)									

MOST PUNT RETURN TDs, Season

	PLAYER (YEAR)	TDS
1.	Darren Sproles (2015)	2
	Darren Sproles (2014)	2
	DeSean Jackson (2009)	2
	Brian Westbrook (2003)	2

LONGEST PUNT RETURNS

<u>PLAYER (GAME)</u>	YARDS
1. Damaris Johnson (12/2/2012 at Cowboys)	98t
2. Darren Sproles (9/27/2015 at Jets)	89t
3. Vai Sikahema (11/22/1992 at Giants)	87t
4. DeSean Jackson (9/13/2009 at Panthers)	85t
5. Brian Westbrook (10/19/2003 at Giants)	84t
6. Darren Sproles (12/6/2015 at Patriots)	83t
7. Darren Sproles (9/28/2014 at 49ers)	82t
8. Brian Westbrook (12/21/2003 vs. 49ers)	81t
Tommy McDonald (10/4/1959 vs. Giants)	81t
10. Ernie Steele (10/25/1942 at Bears) (late	eral) 80t

ALL-TIME REGULAR SEASON KICKOFF RETURNS

ALL-TIME LEADING KICKOFF RETURNERS (min. 25 returns)

	<u>Player</u>	<u>Years</u>	<u>KOR</u>	Yds	Avg	Lg	<u>TDs</u>
1.	Josh Huff	2014-16 (3)	42	1,165	27.74	107t	2
2.	Steve Van Buren	1944-51 (8)	76	2,030	26.71	98t	3
3.	Irv Cross	1961-69 (6)	28	745	26.61	74	0
4.	Timmy Brown	1960-67 (8)	169	4,483	26.53	105t	5
5.	Al Nelson	1965-73 (9)	101	2,625	25.99	78	0
6.	Wilbert Montgomery	1977-84 (8)	32	814	25.44	99t	1
7.	Quintin Demps	2008-09 (2)	58	1,469	25.33	100t	1
8.	Brian Mitchell	2000-02 (3)	131	3,311	25.27	94t	2
9.	Allen Rossum	1998-99 (2)	98	2,427	24.77	89t	1
10	. Billy Walik	1970-72 (3)	67	1,640	24.48	82	0
11	Alvin Haymond	1968 (1)	28	677	24.18	98t	1

BEST KICKOFF RETURN AVERAGE, SEASON (min. 1.25 ret/gm)

	Player	<u>Years</u>	KOR	Yds	Avg	Lg	TDs
1.	Al Nelson	1972	25	728	29.12	78	0
2.	Steve Van Buren	1945	13	373	(28.69)	(98t)	(1)
3.	Timmy Brown	1963	33	945	28.64	100t	1
4.	Timmy Brown	1966	20	562	28.10	93t	2
5.	Timmy Brown	1961	(29)	(811)	27.97	(105t)	1
6.	Timmy Brown	1962	30	831	27.70	99t	(1)
7.	Hershel Walker	1994	21	581	27.67	94t	1
8.	Don Stevens	1952	16	433	27.06	51	0
9.	Brian Mitchell	2002	43	1,162	27.02	57	0
10.	Wilbert Montgomery	1977	23	619	26.91	99t	1
(Led NFL Led Conference						

TOP SINGLE-GAME KICKOFF RETURN PERFORMANCES

MOST KICKOFF RETURN YARDS, Game

	<u>PLAYER</u>	GAME	YARDS	
1.	Derrick Witherspoon	11/24/1996 at Ari. Cardinals	253	
2.	Timmy Brown	11/6/1966 vs. Cowboys	247	
3.	Allen Rossum	11/14/1999 vs. Redskins	222	
4.	Quintin Demps	11/9/2008 vs. Giants	220	
5.	Duce Staley	11/30/1997 vs. Bengals	195	
MOST KICKOFF RETURNS, Game				
	<u>PLAYER</u>	GAME	<u>KOR</u>	

1.	Quintin Demps	11/9/2008 vs. Giants
	Allen Rossum	11/21/1999 vs. Colts
	Derrick Witherspoon	11/24/1996 at Ari. Cardinals
4.	(5 times) last by Ellis I	Hobbs 9/20/2009 vs. Saints

BEST KICKOFF RETURN AVERAGE, Game (min. 3 kickoff returns)

	PLAYER	GAME	AVG
1.	Timmy Brown	9/22/1963 vs. Cardinals	59.0
2.	Alvin Haymond	9/22/1968 vs. NY Giants	51.0
3.	Timmy Brown	11/6/1966 vs. Cowboys	49.4
4.	Derrick Witherspoon	9/22/1996 at Falcons	48.0
5.	Allen Rossum	11/14/1999 vs. Redskins	44.4

MOST KICKOFF RETURNS FOR A TD, Game PLAYER GAME

	PLATER	GAME	<u>1 D S</u>
1.	Timmy Brown	11/6/1966, 93 & 90 yards vs. Cowboys	2*
	* NFL Record		

MOST KICKOFF RETURNS, Career

	<u>PLAYER</u>	<u>RETURNS</u>
1.	Timmy Brown	169
2.	Brian Mitchell	131
3.	Al Nelson	101
4.	Allen Rossum	
5.	Larry Marshall	

MOST KICKOFF RETURN YARDS, Career PLAYER YARDS

- 1. Timmy Brown 4,483
- 3. Al Nelson 2,625
- 4. Allen Rossum 2,427
- 5. Larry Marshall 2,075

MOST KICKOFF RETURN TDs, Career PLAYER TDS

MOST KICKOFF RETURNS, Season PLAYER (YEAR) RETURNS

MOST KICKOFF RETURN YARDS, Season PLAYER (YEAR) YARDS

 1. Allen Rossum (1999).
 1,347

 2. Quintin Demps (2008).
 1,314

 3. Derrick Witherspoon (1996).
 1,271

 4. Brian Mitchell (2002)
 1,162

 5. Duce Staley (1997)
 1,139

MOST KICKOFF RETURN TDs, Season PLAYER (YEAR) TDS

1. Derrick Witherspoon (1996).....2

8 8

8

7

TDe

PLAYER (GAME) YA	RDS
1. Josh Huff (11/23/2014 vs. Titans)	107t
2. Timmy Brown (9/17/1961 vs. Browns)	105t
3. Russ Craft (10/7/1950 vs. LA Rams)	103t
4. Chris Polk (9/21/2014 vs. Redskins)	102t
5. Quintin Demps (11/23/2008 at Ravens)	100t
Timmy Brown (9/22/1963 vs. StL. Cardinals)	100t
Dave Smukler (11/13/1938 at Brooklyn Dodgers)	100t

STARTING QB RECORDS / NFL RECORDS



STARTING QUARTERBACK RECORDS

- YearQuarterbacks (Record as a starter)1956Bobby Thomason (3-5-1), Adrian Burk (0-3)1957Thomason (2-5), Sonny Jurgensen (2-3)1958Norm Van Brocklin (2-9-1)1959Van Brocklin (7-5)1960Van Brocklin (10-2)1961Jurgensen (10-4)
- 1962 Jurgensen (3-9-1), King Hill (0-1)
- 1963 Jurgensen (2-6-1), Hill (0-4-1)
- 1964 Norm Snead (4-6), Hill (1-1), Jack Concannon (1-1)
- 1965 Snead (4-5), Hill (1-4)
- 1966 Snead (5-5), Hill (2-0), Concannon (2-0)
- 1967 Snead (6-7-1)
- 1968 Snead (2-9), Hill (0-2), John Huarte (0-1)
- 1969 Snead (4-8-1), George Mira (0-1)
- 1970 Snead (3-9-1), Rick Arrington (0-1)
- 1971 Pete Liske (5-5), Arrington (1-2-1)
- 1972 John Reaves (0-7), Liske (2-4-1)
- 1973 Roman Gabriel (5-8-1)
- 1974 Gabriel (4-7), Mike Boryla (3-0)
- 1975 Gabriel (2-7), Boryla (2-3)
- 1976 Boryla (3-7), Gabriel (1-3)
- 1977 Ron Jaworski (5-9)
- 1978 Jaworski (9-7)
- 1979 Jaworski (11-5)
- 1980 Jaworski (12-4)
- 1981 Jaworski (10-6)
- 1982 Jaworski (3-6)
- 1983 Jaworski (5-11)
- 1984 Jaworski (5-7-1), Joe Pisarcik (1-2)
- 1985 Jaworski (6-6), Randall Cunningham (1-3)
- 1986 Jaworski (3-6), Cunningham (1-3-1), Matt Cavanaugh (1-1)
- 1987 Cunningham (7-5), Scott Tinsley (0-3)
- 1988 Cunningham (10-6)
- 1989 Cunningham (11-5)
- 1990 Cunningham (10-6)
- 1991 Jim McMahon (8-3), Cunningham (1-0), Jeff Kemp (1-1), Brad Goebel (0-2)
- 1992 Cunningham (10-5), McMahon (1-0)
- 1993 Bubby Brister (4-4), Cunningham (4-0), Ken O'Brien (0-4)
- 1994 Cunningham (7-7), Brister (0-2)
- 1995 Rodney Peete (9-3), Cunningham (1-3)
- 1996 Ty Detmer (7-4), Peete (3-2)
- 1997 T. Detmer (2-5), Bobby Hoying (2-3-1), Peete (2-1)
- 1998 Hoying (1-6), Koy Detmer (1-4), Peete (1-3)
- 1999 Doug Pederson (2-7), Donovan McNabb (2-4), K.Detmer (1-0)
- 2000 McNabb (11-5)
- 2001 McNabb (11-5)
- 2002 McNabb (7-3), A.J. Feeley (4-1), K.Detmer (1-0)
- 2003 McNabb (12-4)
- 2004 McNabb (13-2), K.Detmer (0-1)
- 2005 McNabb (4-5), Mike McMahon (2-5)
- 2006 McNabb (5-5), Jeff Garcia (5-1)
- 2007 McNabb (8-6), Feeley (0-2)
- 2008 McNabb (9-6-1)
- 2009 McNabb (10-4), Kevin Kolb (1-1)
- 2010 Vick (8-3), Kolb (2-3)
- 2011 Vick (7-6), Vince Young (1-2)

- 2012 Vick (3-7), Nick Foles (1-5)
- 2013 Vick (2-4), Foles (8-2)
- **2014** Foles (6-2), Mark Sanchez (4-4)
- 2015 Sam Bradford (7-7), Sanchez (0-2)
- 2016 Carson Wentz (7-9)

7

2017 Carson Wentz (11-2), Nick Foles (2-1)

NFL RECORDS HELD BY AN EAGLE

Most Touchdown Passes, Game

Nick Foles (11/3/2013 at Raiders) and Adrian Burk (10/17/1954 at Redskins); tied with Sid Luckman, Bears (1943); George Blanda, Hou. Oilers (1961); Y.A. Tittle, Giants (1962); Joe Kapp, Vikings (1969); Peyton Manning, Broncos (2013) and Drew Brees, Saints (2015)

Longest Touchdown Pass

99 Ron Jaworski to Mike Quick, (11/10/1985 vs. Falcons) (OT); tied with many others

Most Interception Returns for TDs, Season

4 Eric Allen, 1993; tied with Jim Kearney, Chiefs (1972) and Ken Houston, Oilers (1971)

Most Interceptions, Game

4 Russ Craft (9/24/1950 at Cardinals); tied with 17 others

Most Kickoff Return TDs, Game

2 Timmy Brown (11/6/1966 vs. Cowboys), 93 and 90 yards; tied with Travis Williams, Packers (1967); Ron Brown, LA Rams (1985); Tyrone Hughes, Saints (1994); Chad Morton, Jets (2002); Devin Hester, Bears (2006); Andre Davis, Texans (2007); and Josh Cribbs, Browns (2009)

Most 50-Plus-Yard Touchdowns, Season

8 DeSean Jackson (2009); tied with Elroy "Crazy Legs" Hirsch, LA Rams (1951) and Devin Hester, Bears (2007)

ALL-TIME REGULAR SEASON ROOKIE RECORDS

PASSING **MOST ATTEMPTS, Season** 1. Carson Wentz, 2016 2. Nick Foles, 2012 3. John Reaves, 1972 Donovan McNabb, 1999 4. Davey O'Brien, 1939 5. Mike Boryla, 1974 6. 7. Foster Watkins, 1940 8. Randall Cunningham, 1985 9. Rick Arrington, 1970 Red Kirkman, 1933 **MOST COMPLETIONS, Season** 1. Carson Wentz, 2016 2. Nick Foles, 2012 3. John Reaves. 1972 4. Donovan McNabb, 1999 Davey O'Brien, 1939 5. 6. Mike Boryla, 1974 7. Rick Arrington, 1970 8. Randall Cunningham, 1985 9. Sonny Jurgensen, 1957 10. Matt Barkley, 2013 Brad Goebel, 1991

MOST YARDS Season

MC	IST YARDS, Season	
1.	Carson Wentz, 2016	3,782
2.	Nick Foles, 2012	1,699
3.	John Reaves, 1972	1,508
4.	Davey O'Brien, 1939	1,324
5.	Donovan McNabb, 1999	948
6.	Mike Boryla,1974	580
7.	Foster Watkins, 1940	565
8.	Randall Cunningham, 1985	548
9.	Sonny Jurgensen, 1957	470
10.	Red Kirkman, 1933	354
М	ST TD PASSES, Season	
1.	Carson Wentz, 2016	16
2.	Donovan McNabb, 1999	8
3.	John Reaves, 1972	7
4.	Nick Foles, 2012	6
	Davey O'Brien, 1939	6
6.	Mike Boryla, 1974	5
	Sonny Jurgensen, 1957	5
BE	ST COMP. PCT., SEASON (mi	n. 75 atts.)
1.	Carson Wentz, 2016	62.4
2.	Nick Foles, 2012	60.8
3.	, , , , , , , , , , , , , , , , , , ,	58.8
4.	Davey O'Brien, 1939	49.3
5.	Donovan McNabb, 1999	49.1
BE	ST QB RATING, SEASON (mir	n. 75 atts.)
1.	Carson Wentz, 2016	79.3
2.	Nick Foles, 2012	79.1
3.	Mike Boryla, 1974	78.9
4.		60.1
5.	John Reaves, 1972	58.4

RUSHING

607

265

224

216

201

102

85

81

73

73

379

161

108

106

99

60

37

34

33

30 30

IN		
МС	ST ATTEMPTS, Season	
1.	Po James (FB), 1972	182
2.	Keith Byars (FB), 1986	177
3.	Lee Bouggess (FB), 1970	159
4.	LeSean McCoy, 2009	155
5.	Billy Barnes, 1957	143
6.	James Joseph, 1991	135
7.	Correll Buckhalter, 2001	129
8.	Clarence Peaks, 1957	125
9.	Mike Hogan, 1976	123
10.	Leroy Keys, 1969	121
МС	ST YARDS, Season	
1.	LeSean McCoy, 2009	637
2.	Correll Buckhalter, 2001	586
3.	Keith Byars (FB) 1986	577
4.	Po James (FB), 1972	565
5.	Bryce Brown, 2012	564
6.	Mike Hogan (FB), 1976	561
7.	Billy Barnes, 1957	529
8.	Clarence Peaks, 1957	495
9.	Steve Van Buren, 1944	444
10.	James Joseph, 1991	440
МС	ST TOUCHDOWNS, Season	
1.	Steve Van Buren, 1944	5
	Don Johnson, 1953	5
3.	Corey Clement	4
	Bryce Brown, 2012	4
	LeSean McCoy, 2009	4
	Ken Keller, 1956	4
	Mel Bleeker, 1944	4
	Jim Castiglia (FB), 1941	4
9.	Ryan Moats, 2005	3
	Charlie Garner, 1994	3
	Vaughn Hebron, 1993	3
	Many others	3
RE	ECEIVING	
	ST RECEPTIONS, Season	
	Keith Jackson (TE), 1988	81
	Jordan Matthews, 2014	67

2.	Jordan Matthews, 2014	67
3.	DeSean Jackson, 2008	62
4.	Don Looney (E), 1940	58
5.	Jeremy Maclin, 2009	56
6.	Charle Young (TE), 1973	55
7.	Lee Bouggess (RB), 1970	50
8.	Reggie Brown, 2005	43
9.	Victor Bailey, 1993	41
	Junior Tautalasati (RB), 1986	41
	ST YARDS, Season	04.0
1.	DeSean Jackson, 2008	912
2.	Jordan Matthews, 2014	872
3.	Keith Jackson (TE), 1988	869
4.	Charle Young (TE), 1973	854
5.	Jeremy Maclin, 2009	773
6.	Fred Barnett, 1990	721
7.	Don Looney (E), 1940	707
8.	Calvin Williams, 1990	602
9.	Reggie Brown, 2005	571
10	Victor Bailey, 1993	545

| RECEIVING (Cont.)

RI	ECEIVING (CONL.)	
MC	OST TOUCHDOWNS, Season	
1.	Calvin Williams, 1990	9
2.	Jordan Matthews, 2014	8
	Fred Barnett, 1990	8
	Bobby Walston (E), 1951	8
5.	Pete Pihos (E), 1947	7
6.	Keith Jackson (TE), 1988	6
	Charle Young (TE), 1973	6
8.	Hal Giancanelli (B), 1953	5
9.	Zach Ertz (TE), 2013	4
	Jeremy Maclin (WR), 2009	4
	Many others	4
т	DTAL OFFENSE	
	OST SCRIMMAGE YARDS, Seaso	n
	DeSean Jackson (WR), 2008	1,008
	LeSean McCoy (RB), 2009	945
	Charle Young (TE), 1973	878
	Jordan Matthews (WR), 2014	872
5.	Keith Jackson (TE), 1988	869
6.	Lee Bouggess (RB), 1970	802
7.	Jeremy Maclin (WRJ, 2009	766
8.	Billy Barnes (RB), 1957	741
9.	Fred Barnett (WR), 1990	734
10	. Po James (FB), 1972	721
М	ST TOUCHDOWNS, Season	
1.	Calvin Williams (WR), 1990	9
2.	Jordan Matthews (WR), 2014	8
	Fred Barnett (WR), 1990	8
	Bobby Walston (E), 1951	8
	Pete Pihos (E), 1947	8
	Mel Bleeker (RB), 1944	8
7.	Charle Young (TE), 1973	7
	Don Johnson (RB), 1953	7
	Steve Van Buren (RB), 1944	7
10	. Corey Clement (RB), 2017	6
	Keith Jackson (TE), 1988	6
	Hal Giancanelli (B), 1953	6

ALL-TIME REGULAR SEASON ROOKIE RECORDS

9.5

6.0

5.5

5.5

5.0

5.0

4.0

3.5

3.0

2.0

2.0

8

8

6

5

5

5

5

4

4

3

50

40

34

28

26

26

22

21

20

20

440

291

261

250

230

194

187

184

181

172

SACKS (since 1982)

- **MOST SACKS, Season**
- 1. Corey Simon (DT), 2000
- Derrick Burgess (DE), 2001 2.
- 3. Fletcher Cox (DT), 2012 Mike Mamula (DE), 1995
- 5. Derek Barnett (DE), 2017 Trent Cole (DE), 2005
- 7. Jerome Brown (DT), 1987
- 8. Mike Patterson (DT), 2005
- 9. Brandon Graham (DE), 2010
- 10. Destiny Vaeao (DT), 2016 Five others

INTERCEPTIONS (since 1940)

MOST INTERCEPTIONS, Season

- 1. Tom Brookshier (DB), 1953 Bibbles Bawel (B), 1952 3. Herman Edwards (DB), 1977 4. Eric Allen (DB), 1988 Randy Logan (S), 1973 Jerry Norton (DB), 1954 Steve Van Buren (B), 1944
- 8. Roynell Young (CB), 1980 Brenard Wilson (S), 1979
- 10. Nate Allen (S), 2010, others with

PUNT RETURNS

MOST PUNT RETURNS, Season

1. DeSean Jackson, 2008 2. Evan Cooper, 1984 3. Bibbles Bawel, 1952 4. Bill Bradley, 1969 Damaris Johnson, 2012 5. Tommy McDonald, 1957 7. Allen Rossum, 1998 8. Jerry Norton, 1954 9. Bobby Morse, 1987 Billy Walik, 1970 MOST PUNT RETURN YARDS, Season 1. DeSean Jackson, 2008 2 Damaris Johnson, 2012 Bibbles Bawel, 1952 3. 4. Evan Cooper, 1984 5. Steve Van Buren, 1944 6. Dexter Wynn, 2004 7. Allen Rossum, 1998 8. Ernie Steele, 1942 9. Bill Bradley, 1969 10. Don Stevens, 1952

BEST PUNT RETURN AVERAGE, Season			
1. Pat McHugh, 1947, 10 returns	15.69		
2. Steve Van Buren, 1944, 15	15.33		
3. Damaris Johnson, 2012, 22	11.19		
4. Dexter Wynn, 2004, 18	10.78		
5. Don Stevens, 1952, 16	10.75		
6. Jorrick Calvin, 2010, 12	10.42		
7. Ken Keller, 1956, 15	9.73		
Bosh Pritchard, 1942, 11	9.73		
9. DeSean Jackson, 2008, 50	8.80		
10. Allen Rossum, 1998, 22	8.50		
11. Art Powell, 1959, 15	8.27		
minimum 10 returns, since 1941			
KICKOFF RETURNS			

MOST KICKOFF RETURNS, Season Quintin Demps, 2008 1.

52 2. Herman Hunter, 1985 48 Duce Staley, 1997 3 47 4. Brandon Boykin, 2012 45 5. Allen Rossum, 1998 44 6. J.R. Reed, 2004 33 7. Jorrick Calvin, 2010 32 Billy Walik, 1970 32 9. Dion Lewis, 2011 31 10. Ted Dean, 1960 26 Al Nelson, 1965 26 MOST KICKOFF RETURN YARDS, Season

1. Quintin Demps, 2008 1,314 2. Duce Staley, 1997 1.139 3. Allen Rossum, 1998 1,080 Herman Hunter, 1985 1,047 4. 5. Brandon Boykin, 2012 1.037 6. Billy Walik, 1970 805 J.R. Reed, 2004 7. 761 8. Jorrick Calvin, 2010 692 9. Al Nelson, 1965 683 10. Dion Lewis, 2011 669 **BEST KICKOFF RETURN AVG, Season**

- 1. Josh Huff, 2014, 14 returns 29.64 2. Tommy McDonald, 1957, 11 27.64 3. Israel Lang, 1964, 13 27.08 Art Powell, 1959, 14 27.07
- 4. 5. Don Stevens, 1952, 16
- 27.06 Wilbert Montgomery, 1977, 23 6. 26.91

26.27

25.27

- Al Nelson, 1965, 26 7.
- 8. Quintin Demps, 2008, 52
- 9. Billy Walik, 1970, 32
- 25.16 10. Allen Rossum, 1998, 44 24.55 minimum 10 returns, since 1941

KICKING

MOST FIELD GOALS MADE	, Season
1. Cody Parkey, 2014	32
2. Paul McFadden, 1984	30
3. Jake Elliott, 2017	26
4. Alex Henery, 2011	24
5. Tony Franklin, 1979	23
MOST FIELD GOAL ATTEM	
1. Paul McFadden, 1984	37
2. Cody Parkey, 2014	36
3. Jake Elliott, 2017	31
Tony Franklin, 1979	31
5. Alex Henery, 2011	27
BEST FIELD GOAL PERCE	
1. Cody Parkey, 2014, 32-	
Alex Henery, 2011, 24-	
3. Jake Elliott, 2017, 26-3	
4. Paul McFadden, 1984,	
5. Tony Franklin, 1979, 23	3-31 74.2
MOST KICKING POINTS, S	
1. Cody Parkey, 2014	150
2. Alex Henery, 2011	118
3. Paul McFadden, 1984	116
4. Jake Elliott, 2017	110 105
5. Tony Franklin, 1979	105
PUNTING	
MOST PUNTS, Season	
1. John Teltschik, 1986	108
2. Tom Hutton, 1995	85
3. Merritt Kersey, 1974	82
4. Max Runager, 1979	74
Bill Bradley, 1969	74
MOST PUNTING YARDS, S	eason
1. John Teltschik, 1986	4,493
2. Tom Hutton, 1995	3,682
3. Sav Rocca, 2007	3,066
4. Merritt Kersey, 1974	2,959
5. Bill Bradley, 1969	2,942
BEST GROSS PUNTING AV	ERAGE. Season
1. Tom Hutton, 1995, 85	43.32
2. Chas Henry, 2011, 66	42.88
3. Sav Rocca, 2007, 73	42.00
4. John Teltschik, 1986, 1	
5. Bill Bradley, 1969, 74	39.76
	07.70

SUPERLATIVE ROOKIE PERFORMANCES

100-YARD RUSHING PERFORMANCES, ROOKIES

	<u>PLAYER (GAME)</u>	DATE	<u>YDS (ATT-LG-TD)</u>
1.	Bryce Brown vs. Panthers (L)	11/26/2012	178 (19-65t-2)
2.	Bryce Brown at Cowboys (L)	12/2/2012	169 (24-39-2)
3.	Correll Buckhalter vs. Cardinals (L)	10/7/2001	134 (21-37-0)
4.	Steve Van Buren at Bk. Tigers (W)	11/5/1944	129 (12-70t-2)
5.	Keith Byars vs. StL Cardinals (T) OT	12/7/1986	127 (24-32-0)
6.	Charlie Garner vs. Redskins (W)	10/9/1994	122 (28-12-0)
7.	Don Johnson at Giants (L)	11/29/1953	121 (13-63t-1)
8.	Ryan Moats vs. Giants (L) OT	12/11/2005	114 (11-40t-2)
9.	Charlie Garner at 49ers (W)	10/2/1994	111 (16-28t-2)
10.	Toy Ledbetter at Bal. Colts (W)	10/15/1950	107 (23-14-1)
11.	Mike Hogan vs. Seahawks (W)	12/12/1976	104 (19-18-0)
	Bosh Pritchard at Bk. Dodgers (W)	11/15/1942	104 (14-26-0)
13.	Wilbert Montgomery vs. Jets (W)	12/18/1977	103 (22-27-2)
14.	Mike Hogan vs. Redskins (L) OT	9/27/1976	100 (22-32-0)
	Don Johnson vs. Bal.Colts (W)	11/15/1953	100 (11-66t-2)

100-YARD RECEIVING PERFORMANCES, ROOKIES

10			
	<u>PLAYER (GAME)</u>	DATE YDS	(REC, TD)
1.	Don Looney at Redskins (L)	12/1/1940	180 (14, 0)
2.	Hank Baskett vs. Falcons (W)	12/31/2006	177 (7, 1)
3.	Jeremy Maclin at Cowboys (L)	1/9/2010 - NFC-WC	146 (7,1)
4.	Jeremy Maclin vs. Buccaneers (W)	10/11/2009	142 (6,2)
	Keith Jackson at Bears (L)	12/31/1988 - NFC-D	142 (7,0)
6.	Jordan Matthews vs. Panthers (W)	11/10/2014	138 (7, 2)
7.	Don Looney at Cle. Rams (L)	9/22/1940	129 (8, 2)
8.	Clyde Scott at Redskins (W)	11/13/1949	127 (4,1)
9.	Herman Hunter vs. LA Rams (W)	10/13/1985	120 (6,1)
10.	Fred Meyer at Redskins (L)	11/1/1942	119 (4, 0)
11.	Bobby Walston at Giants (L)	10/21/1951	118 (6, 2)
12.	Don Looney at Packers (L)	9/15/1940	115 (8, 1)
13.	Fred Barnett vs. Vikings (W)	10/15/1990	114 (4, 1)
14.	Charle Young (TE) at Cowboys (L)	11/18/1973	113 (4, 1)
15.	Hank Baskett vs. Cowboys (W)	10/8/2006	112 (3, 1)
	Fred Barnett at Bills (L)	12/2/1990	112 (2, 1)
	Charle Young (TE) at 49ers (L)	12/2/1973	112 (6, 1)
18.	DeSean Jackson at Cowboys (L)	9/15/2008	110 (6, 0)
19.	Fred Barnett vs. Packers (W)	12/16/1990	108 (5, 0)
	Charle Young (TE) vs. Patriots (W)	11/4/1973	108 (8, 2)
	Pete Pihos vs. Packers (W)	12/14/1947	108 (4, 1)
22.	Jordan Matthews at Packers (L)	11/16/2014	107 (5, 1)
23.	DeSean Jackson vs. Rams (W)	9/7/2008	106 (6, 0)
24.	Jordan Matthews at Giants (W)	12/28/2014	105 (8, 1)
25.	Charle Young (TE) at Redskins (L)	12/16/1973	104 (5, 1)

LONGEST RUSHING TDs, ROOKIES PLAYER (GAME) 1. Herman Hunter (11/24/1985 at Cowboys)......74t

2.	John Brewer (10/4/1952 vs. Giants)
3.	Steve Van Buren (11/5/1944 at Brooklyn Tigers)70t
	John Kusko (11/22/1936 vs. Bears)70t
5.	LeSean McCoy (11/1/2009 vs. Giants)
	Don Johnson (11/15/1953 vs. Baltimore Colts)
	Bryce Brown (12/26/2012 vs. Panthers)65t
	Don Johnson (11/29/1953 at Giants)63t
9.	Ryan Moats (12/18/2005 at Rams)59t
10.	Ken Keller (10/14/1956 at Steelers)51t

YARDS

LONGEST KICKOFF RETURNS, ROOKIES

	PLAYER	DATE	YARDS
1.	Josh Huff vs. Titans (W)	11/23/2014	107t
2.	Quintin Demps at Ravens (L)	11/23/2008	100t
3.	Wilbert Montgomery vs. Giants (W)	12/11/1977	99t
4.	Steve Van Buren vs. Giants (T)	11/12/1944	97t
	Bosh Pritchard at Redskins (L)	11/1/1942	97t
6.	Art Powell vs. Giants (W)	10/4/1959	95
7.	Andre Waters vs. Redskins (W)	11/18/1984	89t
8.	Wendell Smallwood at Redskins (L)	10/16/2016	86t
9.	Billy Walik at Packers (L)	10/25/1970	82
10.	Jim Castiglia vs. Redskins (L)	10/19/1941	72

LONGEST PUNT RETURNS, ROOKIES

	PLAYER	DATE	YARDS
1.	Damaris Johnson at Cowboys (L)	12/2/2012	98t
2.	Clyde Scott at Steelers (W)	10/30/1949	70t
3.	Pat McHugh at Boston Yanks (L)	11/23/1947	69t
4.	DeSean Jackson vs. Redskins (L)	10/5/2008	68t
5.	Bob Shann vs. Lions (L)	12/19/1965	63t
6.	Ernie Steele at NY Giants (L)	10/11/1942	62
7.	DeSean Jackson vs. Rams (W)	9/7/2008	60
8.	Art Powell vs. Steelers (W)	10/11/1959	58t
9.	Don Stevens vs. Redskins (W)	11/9/1952	56t
10.	Steve Van Buren vs. Boston Yanks (N	W)10/22/1944	55t

•	TOP PASSING PERFORMANCES, ROOKIES	5
	PLAYER (GAME)	YARDS
	1. Nick Foles (12/9/2012 at Buccaneers)	381
1	2. Carson Wentz (11/6/2016 at Giants)	364
;	3. Nick Foles (12/23/2012 vs. Redskins)	345
4	4. Carson Wentz (12/11/2016 vs. Redskins)	314
ļ	5. Carson Wentz (12/4/2016 at Bengals)	308
(6. Carson Wentz (9/25/2016 vs. Steelers)	301
	7. Davey O'Brien (11/12/1939 vs. Packers)	289
1	8. Carson Wentz (9/11/2016 vs. Browns) - first start	278
	PLAYER (GAME) COMPL	ETIONS
		<u>ETIONS</u>
	1. Carson Wentz (12/4/2016 at Bengals)	36
	1. Carson Wentz (12/4/2016 at Bengals) 2. Carson Wentz (12/11/2016 vs. Redskins)	
	 Carson Wentz (12/4/2016 at Bengals)	
	1. Carson Wentz (12/4/2016 at Bengals) 2. Carson Wentz (12/11/2016 vs. Redskins)	
	 Carson Wentz (12/4/2016 at Bengals) Carson Wentz (12/11/2016 vs. Redskins) Carson Wentz (10/30/2016 at Cowboys) Nick Foles (12/23/2012 vs. Redskins) Nick Foles (12/9/2012 at Buccaneers) 	
2	1. Carson Wentz (12/4/2016 at Bengals) 2. Carson Wentz (12/11/2016 vs. Redskins) Carson Wentz (10/30/2016 at Cowboys) Nick Foles (12/23/2012 vs. Redskins) Nick Foles (12/9/2012 at Buccaneers) PLAYER (GAME)	
2	1. Carson Wentz (12/4/2016 at Bengals) 2. Carson Wentz (12/11/2016 vs. Redskins) Carson Wentz (10/30/2016 at Cowboys) Nick Foles (12/23/2012 vs. Redskins) Nick Foles (12/9/2012 at Buccaneers) PLAYER (GAME) 1. Donovan McNabb (1/2/2000 vs. StL Rams)	
2	1. Carson Wentz (12/4/2016 at Bengals) 2. Carson Wentz (12/11/2016 vs. Redskins) Carson Wentz (10/30/2016 at Cowboys) Nick Foles (12/23/2012 vs. Redskins) Nick Foles (12/9/2012 at Buccaneers) PLAYER (GAME)	

LONGEST RECEIVING TDs, ROOKIES PLAYER (GAME)

1.	Fred Barnett (12/2/1990 at Bills)
2.	Hank Baskett (12/31/2006 vs. Falcons)
3.	Hank Baskett (10/8/2006 vs. Cowboys)
4.	Kenny Jackson (10/21/1984 vs. NY Giants)
5.	Charle Young (11/18/1973 at Cowboys)
6.	Mel Bleeker (10/22/1944 vs. Boston Yanks)
7.	Glen Young (11/6/1983 vs. Cowboys)
8.	Clyde Scott (11/13/1949 at Redskins)

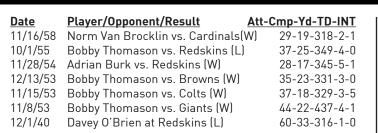
YARDS

ALL-TIME 300-YARD PASSING GAMES



Date	<u>Player/Opponent/Result</u>	Att-Cmp-Yd-TD-INT	2/6/05	Donovan McNabb vs. Patriots (L)	51-30-357-3-3
1/21/18	Nick Foles vs. Vikings (W)	33-26-352-3-0	12/5/04	Donovan McNabb vs. Packers (W)	43-32-464-5-0
12/3/17	Carson Wentz at Seahawks (L)	45-29-348-1-1	11/15/04	Donovan McNabb at Cowboys (W)	27-15-345-4-0
10/8/17	Carson Wentz vs. Cardinals (W)	30-21-304-4-1	10/24/04	Donovan McNabb at Browns (W) OT	43-28-376-4-1
9/17/17	Carson Wentz at Chiefs (L) Carson Wentz at Redskins (W)	46-25-333-2-1	9/26/04	Donovan McNabb at Lions (W)	42-29-356-2-0
9/10/17 12/11/14	Carson Wentz at Redskins (W) Carson Wentz* vs. Redskins (L)	39-26-307-2-1 46-32-314-1-1	9/12/04 11/16/03	Donovan McNabb vs. Giants (W) Donovan McNabb vs. Giants (W)	36-26-330-4-0 30-24-314-2-0
12/4/16	Carson Wentz* at Bengals (L)	60-36-308-1-3	11/2/03	Donovan McNabb at Falcons (W)	33-21-312-1-0
11/6/16	Carson Wentz* at Giants (L)	47-27-364-0-2	9/9/01	Donovan McNabb vs. Rams (L)	48-32-312-2-1
9/25/16	Carson Wentz* vs. Steelers (W)	31-23-301-2-0	12/10/00	Donovan McNabb at Browns (W)	36-23-390-4-0
1/3/16	Sam Bradford at Giants (W)	38-30-320-2-1	10/1/00	Donovan McNabb vs. Falcons (W)	44-30-311-2-1
12/26/15	Sam Bradford vs. Redskins (L)	56-37-380-1-0	11/30/97	Bobby Hoying vs. Bengals (W)	42-26-313-4-1
12/20/15	Sam Bradford vs. Cardinals (L)	41-28-361-2-2	11/24/96	Ty Detmer at Cardinals (L)	38-21-322-0-1
10/11/15	Sam Bradford vs. Saints (W)	45-32-333-2-2	11/10/96	Ty Detmer vs. Bills (L)	44-26-315-2-1
9/14/15 12/20/14	Sam Bradford at Falcons (L) Mark Sanchez at Redskins (L)	52-36-336-1-2 50-37-374-2-1	10/27/96	Ty Detmer vs. Panthers (W) Bubby Brister at Bengals (L)	38-23-342-1-1 37-26-325-1-0
11/23/14	Mark Sanchez vs. Titans (W)	43-30-307-1-2	12/24/94	R. Cunningham vs. Cowboys (L)	46-29-327-2-1
11/16/14	Mark Sanchez at Packers (L)	44-26-346-2-2	10/24/94		24-13-310-2-1
11/10/14	Mark Sanchez vs. Panthers (W)	37-20-332-2-0	9/12/94	R. Cunningham vs. Bears (W)	36-24-311-3-0
10/26/14	Nick Foles at Cardinals (L)	62-36-411-2-2	9/4/94	R. Cunningham at Giants (L)	39-20-344-2-0
9/21/14	Nick Foles vs. Redskins (W)	41-27-325-3-0	1/3/94	Bubby Brister at 49ers (W) OT	43-26-350-3-1
9/15/14	Nick Foles at Colts (W)	37-21-331-1-1	9/19/93	R. Cunningham vs. Redskins (W)	39-25-360-3-2
9/7/14	Nick Foles vs. Jaguars (W)	45-27-322-2-1	12/13/92	R. Cunningham at Seahawks (W) OT	44-27-365-0-1
	Nick Foles at Vikings (L)	48-30-428-3-1	11/10/91	Jim McMahon at Browns (W)	43-26-341-3-1
11/3/13	Nick Foles at Raiders (W)	28-22-406-7-0	12/18/89	R. Cunningham at Saints (L)	39-19-306-2-2
9/15/13	Michael Vick vs. Chargers (L) Nick Foles* vs. Redskins (L)	36-23-428-2-0 48-32-345-1-1	10/2/89 9/17/89	R. Cunningham at Bears (L) R. Cunningham at Redskins (W)	62-32-401-1-4 46-34-447-5-1
12/23/12	Nick Foles* at Buccaneers (W)	51-32-345-1-1	12/31/88	R. Cunningham at Bears (L)	54-27-407-0-3
10/14/12	Michael Vick vs. Lions (L)	46-28-311-2-2	11/6/88	R. Cunningham vs. Rams (W)	39-22-323-3-0
9/16/12	Michael Vick vs. Ravens (W)	32-23-371-1-2	10/10/88	R. Cunningham vs. Giants (W)	41-31-369-3-0
9/9/12	Michael Vick at Browns (W)	56-29-317-2-4	11/29/87	R. Cunningham at Patriots (W) OT	31-18-314-2-1
1/1/12	Michael Vick vs. Redskins (W)	39-24-335-3-1	10/11/87	Scott Tinsley at Cowboys (L)	34-24-338-3-0
11/27/11	Vince Young vs. Patriots (L)	48-26-400-1-1	12/15/85	Ron Jaworski at Chargers (L)	48-29-334-1-3
10/9/11	Michael Vick at Bills (L)	40-26-315-2-4	12/1/85	Ron Jaworski vs. Vikings (L)	42-23-320-2-1
10/2/11	Michael Vick vs. 49ers (L)	46-30-416-2-1	11/3/85	Ron Jaworski at 49ers (L)	48-24-394-1-3
12/2/10	Michael Vick vs. Texans (W)	33-22-302-2-1	10/20/85	Ron Jaworski vs. Cowboys (W) Joe Pisarcik at Falcons (L)	35-22-380-1-0
11/28/10 11/15/10	Michael Vick at Bears (L) Michael Vick at Redskins (W)	44-29-333-2-1 28-20-333-4-0	12/16/84 10/28/84		46-24-334-1-0 38-22-340-2-3
10/17/10	Kevin Kolb vs. Falcons (W)	29-23-326-3-1	11/27/83	Ron Jaworski at Redskins (L)	36-19-333-3-1
12/27/09	Donovan McNabb vs. Broncos (W)		9/11/83	Ron Jaworski vs. Redskins (L)	37-24-326-1-2
	Donovan McNabb vs. 49ers (W)	36-21-306-1-2	9/19/82	Ron Jaworski at Browns (W)	41-25-334-2-1
11/15/09	Donovan McNabb at Chargers (L)	55-35-450-2-1	9/12/82	Ron Jaworski vs. Redskins (L) OT	38-27-371-2-0
9/27/09	Kevin Kolb vs. Chiefs (W)	34-24-327-2-0	10/18/81	Ron Jaworski at Vikings (L)	44-29-330-2-2
9/20/09	Kevin Kolb vs. Saints (L)	51-31-391-2-3	12/21/80	Ron Jaworski at Cowboys (L)	30-18-331-1-0
1/18/09	Donovan McNabb at Cardinals (L)		11/9/80	Ron Jaworski at Saints (W)	32-21-323-3-0
1/4/09 11/16/08	<u>Donovan McNabb at Vikings (W)</u> Donovan NcNabb at Bengals (T) 0	34-23-300-1-1 T 58-28-339-1-3	12/16/73	Roman Gabriel at Redskins (L) Roman Gabriel at 49ers (L)	39-22-302-1-1 55-28-322-2-1
11/2/08	Donovan McNabb at Seahawks (W		10/14/73	Roman Gabriel at Cardinals (W)	45-29-379-3-0
9/7/08	Donovan McNabb vs. Rams (W)	33-21-361-3-0	9/19/71	Pete Liske at Bengals (L)	40-20-301-2-3
12/30/07	Donovan McNabb vs. Bills (W)	41-29-345-1-1	9/28/69	Norm Snead vs. Steelers (W)	30-22-335-5-1
11/25/07	A.J. Feeley at Patriots (L)	42-27-345-3-3	11/19/67	Norm Snead vs. Saints (W)	27-19-309-4-2
10/28/07	Donovan McNabb at Vikings (W)	36-23-333-1-0	10/22/67	Norm Snead at Cardinals (L)	32-16-321-2-2
9/23/07	Donovan McNabb vs. Lions (W)	26-21-381-4-0	9/17/67	Norm Snead vs. Redskins (W)	27-18-301-2-0
12/31/06	A.J. Feeley vs. Falcons (W)	33-22-321-3-0	12/5/65	Norm Snead vs. Cowboys (L)	43-20-320-0-1
12/4/06	Jeff Garcia vs. Panthers (W)	39-21-312-3-0	11/14/65	Norm Snead vs. Redskins (W)	28-21-311-0-1
10/22/06	Donovan McNabb at Buccaneers (11/7/65	Norm Snead at Browns (L)	36-18-362-3-2
10/8/06 9/17/06	Donovan McNabb vs. Cowboys (W Donovan McNabb vs. Giants (L) O		10/17/65	King Hill at Giants (L) Norm Snead at Cardinals (L)	41-23-321-3-4 31-15-301-3-2
9/10/06	Donovan McNabb vs. olarits (E) o Donovan McNabb at Texans (W)	35-24-314-3-1	10/13/63	Sonny Jurgensen at Redskins (W)	29-17-315-4-2
11/6/05	Donovan McNabb at Redskins (L)	35-22-304-1-1	9/15/63	Sonny Jurgensen vs. Steelers (T)	26-16-322-3-2
10/2/05	Donovan McNabb at Chiefs (W)	48-33-369-3-1	12/16/62	Sonny Jurgensen at Cardinals (L)	34-15-419-5-3
9/25/05	Donovan McNabb vs. Raiders (W)	52-30-365-2-1	11/25/62	Sonny Jurgensen vs. Cowboys (W)	21-13-342-1-2
9/18/05	Donovan McNabb vs. 49ers (W)	29-23-342-5-0	9/23/62	Sonny Jurgensen vs. Giants (L)	57-33-396-1-3
* - denote	es rookie				
	<u>e</u> - denotes playoff game				
			•		

ALL-TIME 300-YARD PASSING GAMES



* - denotes rookie	
<u>Underline</u> - denotes playoff	game

14	
	OST 300-YARD PASSING GAMES, Caree
1. 2.	Donovan McNabb
Z. 3.	Randall Cunningham
3. 4.	Michael Vick
4.	Sonny Jurgensen
	*includes playoff games
M	OST 300-YARD PASSING GAMES, Seaso
1.	
	Donovan McNabb (2004)
	Sonny Jurgensen (1961)
4.	Carson Wentz (2017)
	Carson Wentz (2016) - rookie
	Mark Sanchez (2014)
	Donovan McNabb (2006 and 2005)
	Randall Cunningham (1994).
	Ron Jaworski (1985)
	*regular season only
С	DNSECUTIVE 300-YARD PASSING GAME
1.	Sam Bradford (2015)
	Mark Sanchez (2014)
	Nick Foles (2014)
	Michael Vick (2011-12)
	Donovan MCNadd (2005)
M (1,	OST 400-YARD PASSING GAMES, Caree Nick Foles
	Michael Vick
	Randall Cunningham
	Sonny Jurgensen
5.	Donovan McNabb
	*includes playoff games
	OST 400-YARD PASSING GAMES, Seaso
1.	

100-100-300 PERFORMANCES IN SAME GAME

<u>Date</u>	<u>100-yd. Rusher (yards)</u>	<u>100-yd. Rec</u>
9/23/07 vs. Det.	Brian Westbrook (110)	Kevin Curtis
10/22/06 at TB	Brian Westbrook (101)	Brian Westl
10/1/00 vs. Atl.	Brian Mitchell (105)	Torrance Si
12/13/92 at Sea.	Herschel Walker (111)	Fred Barne
11/29/87 at NE	Anthony Toney (123)	Mike Quick
11/7/65 at Cle.	Timmy Brown (186)	Pete Retzla
11/25/62 vs. Dal.	Timmy Brown (107)	Pete Retzla
11/15/53 vs. Bal.	Don Johnson (100)	Pete Pihos

DO-yd. Receiver (yards) evin Curtis (221), Brian Westbrook (111) rian Westbrook (113) prrance Small (122) red Barnett (161) ike Quick (121) ete Retzlaff (151) ete Retzlaff (113), Tommy McDonald (108) ete Pihos (118), Bobby Walston (110)

*regular season only

<u> 300-yd. Passer (yards)</u>

Donovan McNabb (381) Donovan McNabb (302) Donovan McNabb (311) Randall Cunningham (365) Randall Cunningham (314) Norm Snead (362) Sonny Jurgensen (342) Bobby Thomason (329)

ALL-TIME 100-YARD RUSHING GAMES

Date	<u>Player/Opponent/Result</u>	Att-Yds-LG-TD	11/17/02	Duce Staley vs. Cardinals (W)	31-135-13-0
10/1/17	LeGarrette Blount at LA Chargers (W)	16-136-68-0	10/28/02	Duce Staley vs. Giants (W)	24-126-23-0
12/18/16	Ryan Mathews at Ravens (L)	20-128-19-1	10/28/02	Donovan McNabb vs. Giants (W)	8-107-40t-1
11/13/16	Ryan Mathews vs. Falcons (W)	19-109-21-2	10/20/02	Duce Staley vs. Buccaneers (W)	24-152-57-0
10/19/15	DeMarco Murray vs. Giants (W)	21-112-21-1	10/6/02	Donovan McNabb at Jaguars (L)	12-100-26-1
9/27/15	Ryan Mathews at Jets (W)	24-108-27-0	11/18/01	Duce Staley at Cowboys (W)	26-102-18-0
11/27/14	LeSean McCoy at Cowboys (W)	25-159-38t-1	11/11/01	Duce Staley vs. Vikings (W)	17-146-44t-1
11/23/14	LeSean McCoy vs. Titans (W)	21-130-53-1	10/7/01	Correll Buckhalter* vs. Cardinals (L)	21-134-37-0
11/2/14	LeSean McCoy at Texans (W)	24-117-26-0	11/26/00	Donovan McNabb at Redskins (W)	11-125-54-1
10/12/14	LeSean McCoy vs. Giants (W)	22-149-28-0	10/1/00	Brian Mitchell vs. Falcons (W)	2-105-85t-1
12/29/13	LeSean McCoy at Cowboys (W)	27-131-20-0	9/3/00	Duce Staley at Cowboys (W)	26-201-60-1
12/22/13	LeSean McCoy vs. Bears (W)	18-133-19-2	11/14/99	Duce Staley vs. Redskins (W)	28-122-20t-1
12/22/13 12/8/13	Bryce Brown vs. Bears (W)	9-115-65t-1	11/7/99 10/17/99	Duce Staley at Panthers (L)	17-140-29-1
11/10/13	LeSean McCoy vs. Lions (W) LeSean McCoy at Packers (W)	29-217-57t-2 25-155-30-0	10/10/99	Duce Staley at Bears (W) Duce Staley vs. Cowboys (W)	23-101-26-0 22-110-19-0
10/13/13	LeSean McCoy at Buccaneers (W)	25-116-19-0	9/12/99	Duce Staley vs. Comboys (W) Duce Staley vs. Cardinals (L)	21-111-24t-1
9/19/13	LeSean McCoy vs. Chiefs (L)	20-158-41t-1	12/13/98	Duce Staley vs. Cardinals (L) Duce Staley vs. Cardinals (L) OT	30-141-30t-1
9/9/13	LeSean McCoy at Redskins (W)	31-184-34t-1	11/8/98	Charlie Garner vs. Lions (W)	16-129-40-1
12/2/12	Bryce Brown* at Cowboys (L)	24-169-39-2	12/21/97	Charlie Garner at Redskins (L)	18-115-26-2
11/26/12	Bryce Brown* vs. Panthers (L) - first start		10/5/97	Ricky Watters vs. Redskins (W)	31-104-13-2
11/5/12	LeSean McCoy at Saints (L)	19-119-34-0	9/15/97	Ricky Watters at Cowboys (L)	20-106-20-0
9/30/12	LeSean McCoy vs. Giants (W)	23-123-34-0	12/1/96	Ricky Watters vs. Giants (W)	29-104-11-0
9/9/12	LeSean McCoy at Browns (W)	20-110-22-0	11/3/96	Ricky Watters at Cowboys (W)	24-116-17-1
12/18/11	LeSean McCoy vs. Jets (W)	18-102-33t-3	10/20/96	Ricky Watters vs. Dolphins (W)	25-173-49t-1
11/20/11	LeSean McCoy at Giants (W)	23-113-60-0	10/13/96	Ricky Watters at Giants (W)	27-110-11-0
10/30/11	LeSean McCoy vs. Cowboys (W)	30-185-34-2	9/22/96	Ricky Watters at Falcons (W)	26-121-56t-2
10/16/11	LeSean McCoy at Redskins (W)	28-126-21-1	9/15/96	Ricky Watters vs. Lions (W)	27-153-52-1
9/25/11	LeSean McCoy vs. Giants (L)	24-128-21-1	12/10/95	Ricky Watters vs. Cowboys (W)	33-112-15-1
9/11/11	LeSean McCoy at Rams (W)	15-122-49t-1	11/26/95	Ricky Watters at Redskins (W)	25-124-25-2
12/19/10	Michael Vick (QB) at Giants (W)	10-130-35-1	10/15/95	Ricky Watters at Giants (W)	30-122-14-1
12/12/10	LeSean McCoy at Cowboys (W)	16-149-56-0	10/8/95	Ricky Watters vs. Redskins (W) OT	25-139-24-0
11/21/10	LeSean McCoy vs. Giants (W)	14-111-50t-1	10/8/95	Charlie Garner vs. Redskins (W) OT	9-120-55t-3
11/15/10	Jerome Harrison at Redskins (W)	11-109-50t-1	10/9/94	Charlie Garner* vs. Redskins (W)	28-122-12-0
9/19/10	LeSean McCoy at Lions (W)	16-120-46t-3	10/2/94	Charlie Garner* at 49ers (W)	16-111-28t-2
9/12/10	Michael Vick (QB) vs. Packers (L)	11-103-31-0	1/3/93	<u>Heath Sherman at Saints (W)</u>	21-105-16-1
12/7/08	Brian Westbrook at Giants (W)	33-131-30t-1	12/27/92	Herschel Walker vs. Giants (W)	16-104-38-0
11/27/08	Brian Westbrook vs. Cardinals (W)	22-110-17-2	12/13/92	Herschel Walker at Seahawks (W) OT	23-111-18-1
10/26/08	Brian Westbrook vs. Falcons (W)	22-167-39t-2	12/6/92	Randall Cunningham vs. Vikings (W)	12-121-30-2
12/23/07	Brian Westbrook at Saints (W)	17-100-21-0	11/22/92	Heath Sherman at Giants (W)	17-109-30t-1
12/9/07	Brian Westbrook vs. Giants (L)	20-116-21-0	10/25/92	Herschel Walker vs. Cardinals (W)	20-112-36-0
11/18/07	Brian Westbrook vs. Dolphins (W) Brian Westbrook at Redskins (W)	32-148-36-0	9/13/92 9/6/92	Herschel Walker at Cardinals (W) Herschel Walker vs. Saints (W)	28-115-20-0
11/11/07 10/14/07	Brian Westbrook at Jets (W)	20-100-13-1 20-120-22-0	11/12/90	Heath Sherman vs. Redskins (W)	26-112-32-0 35-124-22-0
9/30/07	Correll Buckhalter at Giants (L)	17-103-17-0	11/4/90	Randall Cunningham vs. Patriots (W)	8-124-52t-1
9/23/07	Brian Westbrook vs. Lions (W)	14-110-25t-2	11/4/90	Heath Sherman vs. Patriots (W)	24-113-17-0
1/13/07	Brian Westbrook at Saints (L)	13-116-62t-2	9/23/90	Anthony Toney at Rams (W)	24-103-20-0
1/7/07	Brian Westbrook vs. Giants (W)	20-141-49-1	12/27/87	Keith Byars vs. Bills (W)	23-102-22-0
12/25/06	Brian Westbrook at Cowboys (W)	26-122-16-0	11/29/87	Anthony Toney at Patriots (W) OT	24-123-36-1
11/26/06	Brian Westbrook at Colts (L)	20-124-21-1	12/7/86	Keith Byars* vs. Cardinals (T) OT	24-127-32-0
11/19/06	Brian Westbrook vs. Titans (L)	22-102-27-0	11/16/86	Randall Cunningham vs. Lions (L)	14-110-20-0
11/12/06	Brian Westbrook vs. Redskins (W)	22-113-21-0	12/22/85	Earnest Jackson at Vikings (W)	25-106-59-2
10/22/06	Brian Westbrook at Buccaneers (L)	13-101-23-0	11/17/85	Earnest Jackson at Cardinals (W)	34-162-51t-1
9/24/06	Brian Westbrook at 49ers (W)	8-117-71t-2	10/13/85	Earnest Jackson vs. Cardinals (W)	27-103-13-0
12/11/05	Ryan Moats* vs. Giants (L) OT	11-114-40t-2	12/9/84	Wilbert Montgomery vs. Patriots (W)	19-100-14-1
11/27/05	Brian Westbrook vs. Packers (W)	20-120-27t-1	12/19/82	Wilbert Montgomery vs. Oilers (W)	17-147-90t-3
10/3/04	Brian Westbrook at Bears (W)	22-119-29-0	12/20/81	Wilbert Montgomery vs. Cardinals (W)	13-108-41-1
9/12/04	Brian Westbrook vs. Giants (W)	17-119-50-0	12/6/81	Wilbert Montgomery at Redskins (L)	27-116-13-0
1/11/04	<u>Donovan McNabb vs. Packers (W)</u>	11-107-41-0	11/22/81	Wilbert Montgomery vs. Giants (L)	25-102-24-0
12/7/03	Correll Buckhalter vs. Cowboys (W)	13-115-64t-1	11/15/81	Wilbert Montgomery vs. Colts (W)	22-115-13-2
10/26/03	Correll Buckhalter vs. Jets (W)	15-100-21-2	11/8/81	Wilbert Montgomery at Cardinals (W)	20-118-23-0
12/8/02	Duce Staley at Seahawks (W)	21-100-21t-1			
* - denote	es rookie				
<u>Underlin</u>	<u>e</u> - denotes playoff game				
			I		

ALL-TIME 100-YARD RUSHING GAMES

Date	Player/Opponent/Result	Att-Y
10/25/81	Wilbert Montgomery vs. Buccaneers (W)	22-
9/17/81	Wilbert Montgomery at Bills (W)	27
9/13/81	Wilbert Montgomery vs. Patriots (W)	18
1/11/81	<u>Wilbert Montgomery vs. Cowboys (W)</u>	26
9/14/80	Wilbert Montgomery at Vikings (W)	20-
12/2/79	Wilbert Montgomery vs. Lions (W)	22
11/25/79	Leroy Harris at Packers (W)	9
11/18/79	Wilbert Montgomery vs. Cardinals (W)	26
11/12/79	Wilbert Montgomery at Cowboys (W)	25-
11/4/79	Wilbert Montgomery vs. Browns (L)	30-
10/14/79	Wilbert Montgomery at Cardinals (W)	25
10/7/79	Wilbert Montgomery vs. Redskins (W)	22
9/23/79	Wilbert Montgomery at Giants (W)	29
12/17/78	Wilbert Montgomery vs. Giants (W)	25
12/17/78	Mike Hogan vs. Giants (W)	22
12/3/78	Wilbert Montgomery at Vikings (L)	24
10/15/78	Wilbert Montgomery vs. Redskins (W)	25
10/1/78	Wilbert Montgomery at Colts (W)	25
9/24/78	Wilbert Montgomery vs. Dolphins (W)	25
9/17/78	Wilbert Montgomery at Saints (W)	18
12/18/77	Wilbert Montgomery* vs. Jets (W)	22
10/9/77	Herb Lusk at Giants (W)	17
12/12/76	Tom Sullivan vs. Seahawks (W)	23
12/12/76	Mike Hogan* vs. Seahawks (W)	19
9/27/76	Mike Hogan* vs. Redskins (L) OT	22
11/25/73	Tom Sullivan vs. Giants (W)	32
10/7/73	Tom Sullivan at Bills (L)	26
10/7/73	Norm Bulaich at Bills (L)	13
9/23/73	Tom Sullivan at Giants (T)	18
12/21/69	Cyril Pinder at 49ers (L)	25
12/7/69	Tom Woodeshick vs. Redskins (L) Tom Woodeshick vs. Rams (L)	20 25
11/16/69 12/8/68	Tom Woodeshick vs. Karns (L)	18
9/22/68	Tom Woodeshick vs. Giants (W)	15
10/29/67	Tom Woodeshick vs. Cowboys (W)	20
10/2//07	Tom Woodeshick at Falcons (W)	20
12/18/66	Tom Woodeshick at Redskins (W)	27
12/4/66	Jack Concannon vs. Steelers (W)	15
10/23/66	Timmy Brown at Giants (W)	21
9/18/66	Izzy Lang vs. Falcons (W)	16
11/28/65	Timmy Brown at Cardinals (W)	18
11/7/65	Timmy Brown at Browns (L)	16
11/22/64	Earl Gros vs. Cardinals (L)	21
11/15/64	Earl Gros at Cowboys (W)	16
10/18/64	Ollie Matson at Giants (W)	19
10/11/64	Timmy Brown at Redskins (L)	14
10/4/64	Timmy Brown vs. Steelers (W)	16
10/4/64	Earl Gros vs. Steelers (W)	19
11/25/62	Timmy Brown vs. Cowboys (W)	17
10/23/60	Clarence Peaks at Browns (W)	13
11/1/59	Bill Barnes vs. Redskins (W)	13
10/25/59	Bill Barnes at Cardinals (W)	23
11/29/53	Don Johnson* at Giants (L)	13
11/15/53	Don Johnson* vs. Colts (W)	11
12/2/51	Frank Ziegler at Redskins (W)	20
11/19/50	Frank Ziegler vs. Cardinals (L)	18
11/12/50	Steve Van Buren at Redskins (W)	23
10/15/50	Toy Ledbetter* at Colts (W)	23
10/7/50	Frank Ziegler vs. Rams (W)	17-
12/18/49	<u>Steve Van Buren at Rams (W)</u>	31

tt-Yds-L	G-TD I	1
22-119	2-12-1	1
27-125	5-15-0	1
18-137		1
26-194		1
20-169-		1
22-108	3-20-1 7-80-0	1
26-118	2-80-0 5-2-0	1
25-127-		1
30-197-		1
25-117	7-13-1	1
22-127	7-24-3	1
29-126		1
25-130		1
22-100)-18-0	1
24-115 25-125	-36-1	1
25-120		1
25-111		1
18-104	-19-0	1
22-103	3-27-2	ç
17-117	7-70-2	1
23-121		1
19-104		9
22-100 32-156	0-32-0	*
32-156 26-155	27-1	l
13-104	-30-0 -20-0	<u> </u>
18-100		
25-128	3-29-1	
20-102	2-21-0	
25-130		
18-122		
15-129		
20-101 20-129	-26-1	
20-129	-41-1 5 21 2	
15-129		
21-100		
16-114		
18-180)-43-1	
16-186		
21-103		
16-118		
19-100 14-101	-34-2	
16-116	-30-2	
19-129		
17-107		
13-102	2-57-0	
13-163	3-61-1	
23-111		
13-121		
11-100 20-136		
18-113	3-52-0	
23-108	3-23-1	
23-107		
17-106	5-38-1	
31-196	6-49-0	

11/27/49	Steve Van Buren vs. Steelers (W)	27-205-41-0
11/20/49	Steve Van Buren vs. NY Bulldogs (W)	35-174-38-2
10/30/49	Steve Van Buren at Steelers (W)	17-103-31-2
10/23/49	Bosh Pritchard vs. Redskins (W)	11-128-77-1
10/3/49	Steve Van Buren at Lions (W)	33-135-12-2
11/21/48	Steve Van Buren vs. Redskins (W)	29-171-21-1
11/14/48	Steve Van Buren vs. Boston Yanks (W)	16-137-28-0
11/7/48	Steve Van Buren at Giants (W)	25-143-20-2
10/31/48	Steve Van Buren at Steelers (W)	22-109-21-1
11/2/47	Steve Van Buren at Redskins (W)	17-138-37-2
10/19/47	Steve Van Buren at Steelers (L)	21-133-45-0
10/5/47	Steve Van Buren vs. Giants (W)	16-105-28-0
11/24/46	Steve Van Buren vs. Redskins (L)	25-130-58-0
12/9/45	Steve Van Buren vs. Boston Yanks (W)	22-100-29-3
12/2/45	Steve Van Buren at Giants (L)	19-100-32-2
11/18/45	Steve Van Buren vs. Steelers (W)	19-107-24-2
11/11/45	Steve Van Buren vs. Giants (W)	19-129-28-2
11/5/44	Steve Van Buren* at Tigers (W)	12-129-70-2
11/28/43	Jack Hinkle at Redskins (W)	26-117-14-1
11/21/43	Jack Hinkle vs. Lions (W)	13-132-56-1
11/15/42	Bosh Pritchard* at Dodgers (W)	14-104-26-0
9/13/36	Swede Hanson vs. Giants (W)	15-107-NA-0
11/11/34	Swede Hanson vs. Dodgers (L)	17-118-NA-0
11/6/34	Swede Hanson vs. Reds (W)	18-190-NA-2
9/16/34	Swede Hanson at Packers (L)	13-116-NA-1

* - denotes rookie

<u>Underline</u> - denotes playoff game

MOST 100-YARD RUSHING GAMES, Career

L.		
	1.	Wilbert Montgomery
	2.	LeSean McCoy
	3.	Brian Westbrook
	4.	Steve Van Buren
	5.	Duce Staley
		*includes playoff games

MOST 200-YARD RUSHING GAMES, Career

1t. LeSean McCoy, Duce Staley and Steve Van Buren . . 1

MOST 100-YARD RUSHING GAMES, Season

1.	Wilbert Montgomery (1981) 8
2.	LeSean McCoy (2013)
	Wilbert Montgomery (1979) 7
4.	LeSean McCoy (2011)
	Brian Westbrook (2007) 6
	Brian Westbrook (2006) 6
	Ricky Watters (1996)6
	Wilbert Montgomery (1978) 6
	*regular season only

Date	<u>Player/Opponent/Result</u>	<u>Yds (Rec, TD)</u>	9/20/09	Brent Celek (TE) vs. Saints (L)	104 (8, 0)
	Torrey Smith at LA Rams (W)	100 (6, 0)	9/20/09	DeSean Jackson vs. Saints (L)	101 (4, 1)
12/3/17	Nelson Agholor at Seahawks (L)	141 (7, 1)	1/18/09	<u>Kevin Curtis at Cardinals (L)</u>	122 (4, 0)
11/26/17	Zach Ertz (TE) vs. Bears (W)	103 (10, 1)	12/15/08	Jason Avant vs. Browns (W)	101 (5, 0)
1/1/17	Zach Ertz (TE) vs. Cowboys (W)	139 (13, 2)	11/2/08	Brent Celek (TE) at Seahawks (W)	131 (6, 0)
12/11/16	Zach Ertz (TE) vs. Redskins (L)	112 (10, 0)	9/15/08	DeSean Jackson* at Cowboys (L)	110 (6, 0)
9/25/16	Darren Sproles (RB) vs. Steelers (W)	128 (6, 1)	9/7/08	Hank Baskett vs. Rams (W)	102 (2, 1)
9/11/16	Jordan Matthews vs. Browns (W)	114 (7, 1)	9/7/08	DeSean Jackson* vs. Rams (W) - first start	106 (6, 0)
1/3/16	Zach Ertz (TE) at Giants (W)	152 (9, 0)	9/7/08	Greg Lewis vs. Rams (W)	104 (5, 0)
	Zach Ertz (TE) vs. Redskins (L)	122 (13, 0)	12/2/07	Kevin Curtis vs. Seahawks (L)	111 (6, 1)
12/26/15	Jordan Matthews vs. Redskins (L)	104 (6, 1)	10/28/07	Reggie Brown at Vikings (W)	105 (8, 0)
	Jordan Matthews vs. Cardinals (L)	159 (8, 1)	10/14/07	Kevin Curtis at Jets (W)	121 (5, 1) 221 (11, 3)
11/8/15	Brent Celek (TE) vs. Dolphins (L) Jordan Matthews at Cowboys (W)	134 (4, 0) 133 (9, 1)	9/23/07 9/23/07	Kevin Curtis vs. Lions (W) Brian Westbrook (RB) vs. Lions (W)	111 (5, 1)
9/14/15	Jordan Matthews at Falcons (L)	102 (10, 0)	//23/07	Westbrook also 14-110-2TDs rushing	111(0,1)
12/28/14	Jordan Matthews* at Giants (W)	105 (8, 1)	1/13/07	Donté Stallworth at Saints (L)	100 (3, 1)
	Zach Ertz (TE) at Redskins (L)	115 (15, 0)	12/31/06	Hank Baskett* vs. Falcons (W)	177 (7, 1)
	Jeremy Maclin at Cowboys (W)	108 (8, 0)	12/4/06	Donté Stallworth vs. Panthers (W)	111 (4, 1)
11/16/14	Jordan Matthews* at Packers (L)	107 (5, 1)	11/12/06	Donté Stalllworth vs. Redskins (W)	139 (6, 1)
11/10/14	Jordan Matthews* vs. Panthers (W)	138 (7, 2)	10/22/06	Brian Westbrook (RB) at Bucs (L)	113 (7, 1)
	Brent Celek (TE) vs. Panthers (W)	116 (5, 0)		Westbrook also 13-101-0TDs rushing	
11/2/14	Jeremy Maclin at Texans (W)	158 (6, 2)	10/15/06	Reggie Brown at Saints (W)	121 (6, 1)
10/26/14	Jeremy Maclin at Cardinals (L)	187 (12, 2)	10/8/06	Hank Baskett* vs. Cowboys (W)	112 (3, 1)
9/21/14	Jeremy Maclin vs. Redskins (W)	154 (8, 1)	9/24/06	Reggie Brown at 49ers (W)	106 (5, 0)
9/15/14	Darren Sproles (RB) at Colts (W)	152 (7, 0)	9/17/06	L.J. Smith (TE) vs. Giants (L) OT	111 (7, 0)
12/15/13	DeSean Jackson at Vikings (L)	195 (10, 1)	9/10/06	Donté Stallworth at Texans (W)	141 (6, 1) 157 (2, 1)
11/10/13 11/3/13	Riley Cooper at Packers (W) DeSean Jackson at Raiders (W)	102 (3, 2) 150 (5, 1)	10/30/05 10/2/05	Terrell Owens at Broncos (L) Terrell Owens at Chiefs (W)	154 (3, 1) 171 (11, 1)
11/3/13	Riley Cooper at Raiders (W)	139 (5, 3)	9/25/05	Brian Westbrook (RB) vs. Raiders (W)	140 (6, 1)
10/13/13	Riley Cooper at Buccaneers (W)	120 (4, 1)	9/18/05	L.J. Smith (TE) vs. 49ers (W)	119 (9, 1)
10/6/13	DeSean Jackson at Giants (W)	132 (7, 1)	9/18/05	Terrell Owens vs. 49ers (W)	143 (5, 2)
9/15/13	DeSean Jackson vs. Chargers (L)	193 (9, 1)	9/12/05	Terrell Owens at Falcons (L)	112 (7, 0)
9/15/13	LeSean McCoy (RB) vs. Chargers (L)	114 (5, 0)	2/6/05	<u>Terrell Owens vs. Patriots (L)</u>	122 (9, 0)
9/9/13	DeSean Jackson at Redskins (W)	104 (7, 1)	12/5/04	Terrell Owens vs. Packers (W)	161 (8, 1)
12/23/12	Jeremy Maclin vs. Redskins (L)	116 (8, 1)	12/5/04	Brian Westbrook (RB) vs. Packers (W)	156 (11, 3)
12/9/12	Jason Avant at Buccaneers (W)	133 (7, 0)	11/21/04	Todd Pinkston vs. Redskins (W)	106 (5, 0)
12/9/12	Jeremy Maclin at Buccaneers (W)	104 (9, 1)		,	134 (6, 3)
11/5/12	DeSean Jackson at Saints (L)	100 (3, 1)		Terrell Owens vs. Ravens (W)	101 (8, 1)
10/14/12	Jeremy Maclin vs. Lions (L)	130 (6, 1)		Terrell Owens at Browns (W) OT	109 (4, 2)
9/16/12 9/16/12	Brent Celek (TE) vs. Ravens (W) DeSean Jackson vs. Ravens (W)	157 (8, 0) 114 (7, 0)		Todd Pinkston at Browns (W) OT Terrell Owens vs. Panthers (W)	100 (6, 0) 123 (4, 0)
1/1/12	Jeremy Maclin vs. Redskins (W)	105 (8, 0)	10/3/04	Terrell Owens at Bears (W)	123 (4, 0)
12/18/11	Brent Celek (TE) vs. Jets (W)	156 (5, 1)	9/26/04	Terrell Owens at Lions (W)	107 (6, 1)
11/27/11	Jason Avant vs. Patriots (L)	110 (8, 1)	12/21/03	Todd Pinkston vs. 49ers (L) OT	121 (5, 1)
10/16/11	Jeremy Maclin at Redskins (W)	101 (5, 0)	9/22/02	Antonio Freeman vs. Cowboys (W)	118 (6, 1)
10/9/11	Jason Ávant at Bills (L)	139 (9, 0)	9/16/02	James Thrash at Redskins (Ŵ)	107 (6, 1)
10/2/11	DeSean Jackson vs. 49ers (L)	171 (6, 0)	12/30/01	James Thrash vs. Giants (W)	143 (7, 1)
9/18/11	Jeremy Maclin at Falcons (L)	171 (13, 2)	12/22/01	Duce Staley (RB) at 49ers (L)	103 (9, 0)
9/11/11	DeSean Jackson at Rams (W)	102 (6, 1)	9/23/01	James Thrash at Seahawks (W)	165 (10, 2)
12/12/10	DeSean Jackson at Cowboys (W)	210 (4, 1)	12/10/00	Chad Lewis (TE) at Browns (W)	100 (5, 0)
11/21/10	Jeremy Maclin vs. Giants (W)	120 (9, 0)	10/1/00	Torrance Small vs. Falcons (W)	122 (4, 1)
11/7/10 10/17/10	DeSean Jackson vs. Colts (W) Jeremy Maclin vs. Falcons (W)	109 (7, 1)	10/31/99 11/30/97	Torrance Small vs. Giants (L) OT	119 (4, 1) 122 (7, 0)
10/1//10	LeSean McCoy (RB) vs. Redskins (L)	159 (7, 2) 110 (12, 0)	11/23/97	Irving Fryar vs. Bengals (W) Irving Fryar vs. Steelers (W)	122 (7, 0) 116 (7, 1)
9/26/10	DeSean Jackson at Jaguars (W)	153 (5, 1)	11/10/97	Irving Fryar vs. 49ers (L)	138 (9, 0)
9/19/10	DeSean Jackson at Lions (W)	135 (4, 1)	10/12/97	Irving Fryar at Jaguars (L)	124 (10, 3)
1/9/10	Jeremy Maclin* at Cowboys (L)	146 (7, 1)	9/28/97	Irving Fryar at Vikings (L)	120 (9, 1)
12/27/09	Brent Celek (TE) vs. Broncos (W)	121 (4, 1)	9/7/97	Irving Fryar vs. Packers (W)	125 (8, 0)
12/20/09	DeSean Jackson vs. 49ers (W)	140 (6, 1)	8/31/97	Michael Timpson at Giants (L)	125 (9, 0)
12/13/09	DeSean Jackson at Giants (W)	178 (6, 1)	11/24/96	Irving Fryar at Cardinals (L)	131 (7, 0)
11/22/09	DeSean Jackson at Bears (W)	107 (8, 1)	11/17/96	Chris T. Jones vs. Redskins (L)	103 (7, 1)
11/15/09	Jason Avant at Chargers (L)	156 (8, 0)	11/3/96	Irving Fryar at Cowboys (W)	120 (9, 1)
10/11/09	Jeremy Maclin* vs. Buccaneers (W)	142 (6, 2)	10/27/96	Irving Fryar vs. Panthers (W)	143 (7, 0)
9/27/09	DeSean Jackson vs. Chiefs (W)	149 (6, 1)	10/20/96	Irving Fryar vs. Dol- * - denotes rookie	
9/27/09	Brent Celek (TE) vs. Chiefs (W)	104 (8, 1)		116 (8, 4) <u>Underline</u> - denotes pl	ayoff game

		···· /=			
Date 12/20/05	Player/Opponent/Result	<u>Yds (Rec, TD)</u>	9/2/84	Mike Quick at Giants (L)	147 (8, 1)
12/30/95 12/17/95	<u>Fred Barnett vs. Lions (W)</u> Calvin Williams vs. Cardinals (W)	109 (8, 1)	12/18/83 11/27/83	Harold Carmichael at Cardinals (L) Melvin Hoover at Redskins (L)	102 (5, 0)
12/17/95	Fred Barnett vs. Broncos (W)	105 (7, 1) 105 (7, 0)	11/27/83	Mike Quick at Redskins (L)	128 (4,0) 104 (5, 2)
12/24/94	Calvin Williams at Bengals (L)	122 (6, 0)	11/6/83	Mike Quick vs. Cowboys (L)	120 (7, 1)
11/6/94	Fred Barnett vs. Cardinals (W)	173 (11, 2)	10/2/83	Mike Quick at Falcons (W)	122 (4, 1)
10/24/94		187 (5, 1)	9/25/83	Mike Quick vs. Cardinals (L)	133 (6, 0)
10/2/94	Calvin Williams at 49ers (W)	122 (9, 0)	9/18/83	Mike Quick at Broncos (W)	152 (6, 1)
9/12/94	Fred Barnett vs. Bears (W)	102 (8, 0)	9/11/83	Mike Quick vs. Redskins (L)	106 (4, 1)
1/3/94	James Joseph (RB) at 49ers (W) OT	109 (6, 0)	9/11/83	Harold Carmichael vs. Redskins (L)	108 (9, 0)
12/19/93	Calvin Williams at Colts (W)	105 (6, 1)	11/28/82	Harold Carmichael at Redskins (L)	109 (6, 1)
12/12/93	Herschel Walker (RB) vs. Bills (L)	109 (11, 0)	9/19/82	Harold Carmichael at Browns (W)	100 (6, 0)
11/28/93	Herschel Walker (RB) at Redskins (W)	103 (10, 0)	11/8/81	Harold Carmichael at Cardinals (W)	103 (5, 2)
9/19/93	Calvin Williams vs. Redskins (W)	181 (8, 3)	11/1/81	Harold Carmichael vs. Cowboys (L)	151 (5, 1)
1/3/93	Fred Barnett at Saints (W)	102 (4, 2)	10/18/81	Harold Carmichael at Vikings (L)	109 (8, 1)
12/13/92		161 (9, 0)	10/18/81	Wilbert Montgomery (RB) at Vikings (L)	143 (10, 1)
9/20/92	Fred Barnett vs. Broncos (W)	102 (5, 1)	12/14/80	Charles Smith vs. Cardinals (W)	134 (7, 0)
9/20/92	Calvin Williams vs. Broncos (W)	108 (5, 2)	11/9/80	Charles Smith at Saints (W)	137 (9, 0)
9/13/92	Fred Barnett at Cardinals (W)	193 (8, 2)	11/2/80	Charles Smith at Seahawks (W)	109 (5, 1)
11/17/91	Fred Barnett vs. Bengals (W)	108 (6, 0)	9/28/80	Harold Carmichael at Cardinals (L)	108 (5, 0)
11/10/91 9/22/91	Fred Barnett at Browns (W)	146 (8, 1)	9/7/80	Harold Carmiachel vs. Broncos (W)	135 (3, 1)
9/22/91 9/15/91	Roy Green vs. Steelers (W)	114 (6, 0) 111 (7, 1)	12/23/79 9/10/79	<u>Harold Carmichael vs. Bears (W)</u> Harold Carmichael vs. Falcons (L)	111 (6, 2)
9/15/91 9/1/91	Fred Barnett at Cowboys (W) Keith Byars (RB) at Packers (W)	111 (7, 1) 111 (8, 1)	12/24/78	Charlie Smith at Falcons (L)	127 (9, 0) 108 (7,0)
1/5/91	Keith Jackson (TE) vs. Redskins (L)	116 (5, 0)	12/3/78	Harold Carmichael at Vikings (L)	115 (4, 2)
12/16/90	Fred Barnett* vs. Packers (W)	108 (5, 0)	11/19/78	Harold Carmichael at Giants (W)	105 (5, 0)
12/2/90	Fred Barnett* at Bills (L)	112 (2, 1)	10/29/78	Harold Carmichael vs. Cardinals (L)	126 (7, 1)
11/25/90	Keith Byars (RB) vs. Giants (W)	128 (8, 0)	10/22/78	Keith Krepfle (TE) at Cowboys (L)	100 (4, 1)
10/15/90	Fred Barnett* vs. Vikings (W)	114 (4, 1)	10/30/77	Harold Carmichael at Redskins (L)	116 (4, 1)
9/30/90	Keith Byars (RB) vs. Colts (L)	133 (12, 0)	11/9/75	Charles Smith vs. Cardinals (L)	102 (7, 0)
12/18/89	Keith Byars (RB) at Saints (L)	109 (6, 0)	12/8/74	Charle Young (TE) at Giants (W)	103 (9, 1)
10/2/89	Cris Carter at Bears (L)	113 (8, 0)	11/17/74	Charle Young (TE) vs. Cardinals (L)	101 (7, 0)
9/17/89	Keith Byars (RB) at Redskins (W)	130 (8, 0)	12/16/73	Harold Carmichael at Redskins (L)	111 (4, 0)
9/17/89	Keith Jackson (TE) at Redskins (W)	126 (12, 3)	12/16/73	Charle Young* (TE) at Redskins (L)	104 (5, 1)
9/10/89	Mike Quick vs. Seahawks (W)	140 (6, 1)	12/9/73	Harold Carmichael vs. Jets (W)	146 (5, 1)
12/31/88	<u>Keith Byars (RB) at Bears (L)</u>	103 (9, 0)	12/2/73	Charle Young* (TE) at 49ers (L)	112 (6, 1)
12/31/88	<u>Keith Jackson* (TE) at Bears (L)</u>	142 (7, 0)	11/18/73	Charle Young* (TE) at Cowboys (L)	113 (4, 1)
10/10/88	Cris Carter vs. Giants (W)	162 (5, 1)	11/11/73	Harold Carmichael vs. Falcons (L)	105 (6, 1)
9/18/88	Mike Quick at Redskins (L)	105 (4, 1)	11/4/73	Charle Young* (TE) vs. Patriots (W)	108 (8, 2)
12/20/87	Mike Quick at Jets (W)	148 (6, 2)	10/14/73	Harold Carmichael at Cardinals (W)	187 (12, 2)
11/29/87		121 (5, 2)	9/30/73	Norm Bulaich vs. Redskins (L)	109 (6, 1)
10/18/87	Otis Grant at Packers (L) OT	135 (7, 0)	9/23/73	Harold Carmichael at Giants (T)	103 (5, 1)
10/11/87	Kevin Bowman at Cowboys (L)	123 (5, 1)	12/17/72	Harold Carmichael at Cardinals (L)	100 (5, 1)
12/7/86	Mike Quick vs. Cardinals (T) OT	127 (5, 0)	11/26/72	Harold Jackson at Giants (L)	152 (5, 1)
11/30/86	Mike Quick at Raiders (W) OT	145 (8, 3) 127 (5, 1)	10/2/72	Harold Jackson vs. Giants (L)	138 (9, 0) 121 (7, 1)
9/21/86 12/1/85	Kenny Jackson vs. Broncos (L) Mike Quick vs. Vikings (L)	127 (5, 1) 127 (8, 1)	9/24/72 9/17/72	Harold Jackson vs. Browns (L) Harold Jackson at Cowboys (L)	131 (7, 1) 161 (9, 0)
11/10/85	Mike Quick vs. Vikings (L) Mike Quick vs. Falcons (W)	145 (3, 1)	12/19/71	Harold Jackson at Giants (W)	145 (7, 1)
11/3/85	Mike Quick vs. Faccors (W) Mike Quick at 49ers (L)	146 (6, 1)	12/12/71	Harold Jackson vs. Cardinals (W)	109 (4, 1)
10/27/85	Mike Quick vs. Bills (W)	117 (8, 1)	11/28/71	Ben Hawkins vs. Redskins (L)	126 (7, 0)
10/20/85	Kenny Jackson vs. Cowboys (W)	134 (6, 1)	11/21/71	Harold Jackson at Cardinals (W)	117 (8, 1)
10/13/85	Herman Hunter* (RB) vs. Cardinals (W)	120 (6, 1)	9/19/71	Ben Hawkins at Bengals (L)	118 (7, 2)
10/6/85	John Spagnola (TE) at Saints (L)	124 (12, 2)	11/1/70	Ben Hawkins at Cowboys (L)	105 (2, 1)
12/16/84	Mike Quick at Falcons (L)	135 (7, 1)	10/11/70	Harold Jackson at Giants (L)	194 (7, 2)
12/2/84	John Spagnola (TE) vs. Cowboys (L)	114 (11, 0)	12/7/69	Ben Hawkins vs. Redskins (L)	112 (4, 0)
11/25/84	Mike Quick at Cardinals (L)	107 (8, 1)	11/30/69	Gary Ballman at Saints (L)	119 (4, 1)
11/4/84	Mike Quick at Lions (T) OT	110 (5, 1)	11/23/69	Harold Jackson at Cardinals (W)	127 (8, 0)
10/28/84	Mike Quick vs. Cardinals (L)	170 (6, 1)	11/9/69	Harold Jackson at Redskins (T)	112 (8, 0)
			1		

Date Date	Player/Opponent/Result	<u>Yds (Rec, TD)</u>	10/1/61	Tommy McDonald vs. Cardinals (L)	187 (11, 0)
10/26/69	Harold Jackson vs. Saints (W)	105 (6, 0)	10/1/61	Bobby Walston vs. Cardinals (L)	127 (2, 0)
10/19/69	Harold Jackson at Cowboys (L)	107 (3, 1)	12/18/60	Tommy McDonald at Redskins (W)	116 (2, 2)
10/13/69	Harold Jackson at Colts (L)	138 (8, 1)	12/18/60	Timmy Brown (RB) at Redskins (W)	128 (5, 1)
10/5/69	Gary Ballman vs. Cowboys (L)	108 (5, 0)	12/18/60	Pete Retzlaff at Redskins (W)	110 (5, 1)
9/28/69	Ben Hawkins vs. Steelers (W)	145 (7, 4)	12/11/60	Timmy Brown (RB) at Steelers (L)	112 (3, 1)
11/10/68	Fred Hill (TE) vs. Redskins (L)	114 (9, 0)	12/4/60	Pete Retzlaff at Cardinals (W)	123 (5, 1)
10/27/68	Ben Hawkins at Steelers (L)	108 (7, 0)	11/20/60	Bobby Walston at Giants (W)	119 (6, 0)
10/6/68	Ben Hawkins at Redskins (L)	105 (6, 1)	11/6/60	Tommy McDonald vs. Steelers (W)	141 (8, 3)
9/29/68	Ben Hawkins vs. Cowboys (L)	103 (6, 0)	10/9/60	Pete Retzlaff vs. Cardinals (W)	132 (7, 2)
12/3/67	Ben Hawkins at Redskins (T)	151 (5, 2)	12/6/59	Tommy McDonald at Redskins (W)	153 (9, 3)
10/22/67	Ben Hawkins at Cardinals (L)	197 (6, 1)	11/15/59	Pete Retzlaff vs. Cardinals (W)	137 (5, 1)
10/15/67	Ben Hawkins vs. 49ers (L)	150 (6, 1)	10/25/59	Tommy McDonald at Cardinals (W)	122 (3, 2)
10/1/67	Ben Hawkins vs. Steelers (W)	187 (8, 2)	10/4/59	Tommy McDonald vs. Giants (W)	133 (6, 3)
9/17/67	Gary Ballman vs. Redskins (W)	105 (4, 2)	12/14/58	Tommy McDonald at Redskins (L)	148 (4, 0)
9/17/67	Ben Hawkins vs. Redskins (W)	100 (5, 0)	11/16/58	Bill Barnes (RB) vs. Cardinals (W)	109 (7, 0)
9/25/66	Pete Retzlaff (TE) vs. Giants (W)	120 (5, 1)	10/26/58	Pete Retzlaff at Packers (L)	121 (6, 0)
12/5/65	Ray Poage vs. Cowboys (L)	142 (5, 1)	10/14/56	Bobby Walston at Steelers (W)	108 (4, 1)
12/5/65	Pete Retzlaff (TE) vs. Cowboys (L)	118 (6, 0)	9/30/56	Bobby Walston at Rams (L)	115 (5, 0)
11/28/65	Pete Retzlaff (TE) at Cardinals (W)	148 (9, 3)	12/11/55	Pete Pihos at Bears (L)	114 (11, 0)
11/14/65	Pete Retzlaff (TE) vs. Redskins (W)	204 (7, 0)	12/4/55	Pete Pihos vs. Cardinals (W)	127 (10, 1)
11/7/65	Pete Retzlaff (TE) at Browns (L)	151 (7, 3)	11/27/55	Pete Pihos vs. Rams (L)	103 (6, 1)
10/17/65	Pete Retzlaff (TE) at Giants (L)	133 (6, 1)	11/13/55	Bill Stribling vs. Browns (W)	123 (6, 2)
9/26/65	Timmy Brown (RB) vs. Giants (L)	106 (8, 0)	11/6/55	Pete Pihos at Redskins (L)	119 (8, 1)
9/19/65	Timmy Brown (RB) vs. Cardinals (W)	129 (7, 1)	12/12/54	Pete Pihos vs. Giants (W)	119 (8, 1)
12/13/64	Pete Retzlaff (TE) at Cardinals (L)	106 (6, 1)	11/28/54	Jerry Williams (RB) vs. Redskins (W)	163 (6, 1)
11/29/64	Pete Retzlaff (TE) at Browns (L)	100 (5, 1)	11/7/54	Dom Moselle (RB) vs. Cardinals (W)	100 (7, 1)
11/8/64	Pete Retzlaff (TE) at Rams (L)	105 (6, 0)	10/23/54	Pete Pihos at Steelers (L)	111 (7, 1)
10/25/64	Bill Mack at Steelers (W)	104 (3, 1)	10/17/54	Pete Pihos at Redskins (W)	132 (9, 3)
10/4/64	Timmy Brown (RB) vs. Steelers (W)	110 (2, 2)	10/3/54	Jerry Williams (RB) at Cardinals (W)	166 (5, 1)
	Brown also 16-116-0TDs rushing		10/3/54	Bobby Walston at Cardinals (W)	110 (5, 3)
9/20/64	Pete Retzlaff (TE) vs. 49ers (L)	121 (8, 1)	11/21/53	Pete Pihos vs. Cardinals (W)	113 (7, 0)
9/13/64	Pete Retzlaff (TE) vs. Giants (W)	139 (6, 1)	11/15/53	Pete Pihos vs. Colts (W)	118 (7, 1)
10/13/63	Tommy McDonald at Redskins (W)	139 (8, 2)	11/15/53	Bobby Walston vs. Colts (W)	110 (7, 0)
10/6/63	Pete Retzlaff (TE) vs. Cowboys (W)	107 (4, 0)	11/8/53	Bobby Walston vs. Giants (W)	176 (8, 2)
9/15/63	Tommy McDonald vs. Steelers (T)	179 (7, 2)	11/8/53	Pete Pihos vs. Giants (W)	145 (7, 2)
12/16/62	Tommy McDonald at Cardinals (L)	162 (4, 3)	10/25/53	Pete Pihos at Cardinals (W)	156 (8, 1)
12/16/62	Timmy Brown (RB) at Cardinals (L)	199 (5, 2)	10/10/53	Bobby Walston at Browns (L)	110 (4, 0)
12/9/62	Pete Retzlaff (TE) vs. Steelers (L)	122 (7, 2)	12/7/52	Bud Grant vs. Dallas Texans (W)	203 (11, 2)
12/2/62	Pete Retzlaff (TE) at Redskins (W)	135 (8, 1)	11/30/52	Bud Grant at Cardinals (L)	186 (8, 1)
11/25/62		108 (3, 1)	11/23/52	Bobby Walston at Browns (W)	121 (4, 1)
11/25/62	Pete Retzlaff (TE) vs. Cowboys (W)	113 (4, 0)	10/12/52	Bud Grant vs. Steelers (W)	111 (5, 1)
10/28/62		174 (5, 1)	9/28/52	Bud Grant at Steelers (W)	135 (4, 1)
10/21/62	Howard Cassady vs. Redskins (L)	133 (8, 2)	10/21/51	Bobby Walston* at Giants (L)	118 (6, 2)
10/14/62	Tommy McDonald at Cowboys (L)	131 (7, 0)	10/22/50	Jack Ferrante at Steelers (W)	118 (5, 0)
9/30/62	Tommy McDonald vs. Browns (W)	140 (6, 1)	10/15/50	Jack Ferrante at Colts (W)	103 (6, 0)
9/23/62	Timmy Brown (RB) vs. Giants (L)	160 (9, 1)	10/7/50	Jack Ferrante vs. Rams (W)	101 (4, 2)
9/16/62	Pete Retzlaff (TE) vs. Cardinals (L)	126 (4, 0)	11/13/49	Clyde Scott* (RB) at Redskins (W)	127 (4, 1)
12/17/61	Pete Retzlaff at Lions (W)	105 (9, 1)	12/12/48	Jack Ferrante vs. Lions (W)	184 (7, 3)
12/10/61	Tommy McDonald vs. Giants (L)	237 (7, 2)	11/28/48	Pete Pihos vs. Steelers (W)	112 (7, 1)
11/26/61	Tommy McDonald vs. Cowboys (W)	131 (5, 3)	11/7/48	Pete Pihos at Giants (W)	128 (5, 2)
11/5/61	Tommy McDonald vs. Bears (W)	109 (6, 1)	12/14/47	Pete Pihos* vs. Packers (W)	108 (4, 1)
10/29/61	Tommy McDonald at Redskins (W)	141 (7, 1)	11/11/45	Jack Ferrante vs. Giants (W)	135 (5, 2)
10/29/61	Pete Retzlaff at Redskins (W)	125 (7, 2)	10/28/45	Jack Ferrante vs. Browns (W)	101 (5,1)
10/2//01		120 (7, 2)	10,20,40		101 (0,1)

Date	<u> Player/Opponent/Result</u>	<u>Yds (Rec, TD)</u>
12/5/43	Tony Bova vs. Packers (L)	106 (3, 2)
11/1/42	Fred Meyer* at Redskins (L)	119 (4, 0)
12/1/40	Don Looney* at Redskins (L)	180 (14, 0)
10/26/40	Lester McDonald vs. Brook. Dodg. (L)	102 (6, 0)
9/22/40	Don Looney* at Rams (L)	129 (8, 2)
9/15/40	Don Looney* at Packers (L)	115 (8, 1)
11/19/39	Herschel Ramsey at Bears (L)	131 (8, 1)
9/11/38	Joe Carter vs. Redskins (L)	116 (6, 2)
11/14/37	Joe Carter at Packers (L)	139 (6, 1)

* - denotes rookie

<u>Underline</u> - denotes playoff game

M	OST 100-YARD RECEIVING GAMES, Career
1.	Pete Retzlaff
2.	Harold Carmichael
	Mike Quick
4.	DeSean Jackson
5.	Tommy McDonald
6. 7.	Fred Barnett
1.	Jeremy Maclin
9.	Ben Hawkins
/.	Harold Jackson
	*includes playoff games
M	OST 150-YARD RECEIVING GAMES, Career
1.	DeSean Jackson
2.	Jeremy Maclin
	Tommy McDonald5
4.	Ben Hawkins
	Fred Barnett 4
M	OST 200-YARD RECEIVING GAMES, Career
1.	DeSean Jackson 1
	Kevin Curtis 1
	Pete Retzlaff
	Tommy McDonald1
	Bud Grant 1
M	OST 100-YARD RECEIVING GAMES, Season
1.	Terrell Owens (2004) 7
2.	Irving Fryar (1997)6
	Mike Quick (1983) 6
4.	(nine times) last by DeSean Jackson (2013)5
	*regular season only
C	DNSECUTIVE 100-YD RECEIVING GAMES
	PLAYER (YEAR) GAMES
1.	Terrell Owens (2004)
	Harold Jackson (last 2 in 1971, first 3 in 1972) 5
3.	Mike Quick (1983)
4	(seven times) last by Irving Fryar (1996)3

ALL-TIME MULTI-SACK GAMES

Date	<u>Player/Opponent/Result</u>	Sacks	9/9/07	Trent Cole at Packers (L)	1.5
12/3/17	Brandon Graham at Seahawks (L)	1.5	1/13/07	<u>Darwin Walker at Saints (L)</u>	2.0
11/19/17	Derek Barnett* at Cowboys (W)	2.0	12/31/06	Matt McCoy vs. Falcons (W)	2.0
10/23/17	Derek Barnett* vs. Redskins (W)	2.0	12/31/06	Juqua Parker vs. Falcons (W)	2.0
9/10/17	Brandon Graham at Redskins (W)	2.0	11/19/06	Trent Cole vs. Titans (L)	1.5
12/11/16	Fletcher Cox vs. Redskins (L)	1.5	10/8/06	Darwin Walker vs. Cowboys (W)	3.0
9/25/16	Fletcher Cox vs. Steelers (W)	2.0	10/8/06	Darren Howard vs. Cowboys (W)	2.0
	Fletcher Cox vs. Redskins (L)	2.0	9/17/06	Jevon Kearse vs. Giants (L)	2.5
	Brandon Graham at Patriots (W)	2.0	9/17/06	Trent Cole vs. Giants (L)	2.0
12/6/15	Connor Barwin at Patriots (W)	2.0	9/17/06	Mike Patterson vs. Giants (L)	1.5
	Vinny Curry at Lions (L)	2.0	9/10/06	Trent Cole at Texans (W)	2.0
	Brandon Graham at Cobwoys (W)	2.0	11/20/05	Jevon Kearse at Giants (L)	2.5
	Fletcher Cox vs. Saints (W)	3.0	11/20/05	Trent Cole* at Giants (L)	2.0
	Connor Barwin vs. Titans (W)	2.0	11/14/05	Trent Cole* vs. Cowboys (L)	2.0
	Trent Cole vs. Titans (W)	2.0	9/12/05	Brian Dawkins at Falcons (L)	1.5
	Brandon Graham vs. Panthers (W)	1.5	9/12/05	Darwin Walker at Falcons (L)	1.5
	Connor Barwin vs. Panthers (W)	3.5	1/23/05	Derrick Burgess vs. Falcons (W)	2.0
	Vinny Curry vs. Giants (W)	2.0	12/5/04	Corey Simon vs. Packers (W)	2.0
	Connor Barwin vs. Giants (W)	3.0	12/5/04	Darwin Walker vs. Packers (W)	2.0
10/5/14	Connor Barwin vs. Rams (W)	2.0	11/28/04	Corey Simon at Giants (W)	2.0
	Trent Cole vs. Bears (W)	3.0	11/7/04	Sam Rayburn at Steelers (L)	2.0
	Mychal Kendricks vs. Bears (W)	2.0	10/31/04	Jevon Kearse vs. Ravens (W)	2.0
	Brandon Graham vs. Cardinals (W)	2.0	9/26/04	Jevon Kearse at Lions (W)	3.0
12/1/13	Trent Cole vs. Cardinals (W)	2.0	11/16/03	Darwin Walker vs. Giants (W)	1.5
	Trent Cole vs. Redskins (W)	2.0 2.5	12/21/02 12/8/02	N.D. Kalu at Cowboys (W)	2.0
	Brandon Graham vs. Bengals (L) Fletcher Cox* vs. Bengals (L)	2.5 1.5	12/8/02	Brandon Whiting at Seahawks (W) N.D. Kalu vs. Rams (W)	2.0 3.0
12/13/12		1.5	12/1/02	Hugh Douglas vs. Rams (W)	2.0
9/23/12	Jason Babin at Cardinals (L)	1.5	11/3/02	Hugh Douglas at Bears (W)	2.0
12/18/11	Jason Babin vs. Jets (W)	3.0	10/20/02	Carlos Emmons vs. Buccaneers (W	
12/11/11	Jason Babin at Dolphins (W)	3.0	12/9/01	Derrick Burgess at Chargers (W)	2.0
12/11/11	Trent Cole at Dolphins (W)	3.0	11/29/01	Corey Simon at Chiefs (W)	2.0
12/1/11	Jason Babin at Seahawks (L)	2.0	11/25/01	Corey Simon vs. Redskins (L)	2.0
10/30/11	Jason Babin vs. Cowboys (W)	2.0	11/18/01	Troy Vincent at Cowboys (W)	1.5
10/2/11	Jason Babin vs. 49ers (L)	3.0	11/11/01	Hugh Douglas vs. Vikings (W)	2.5
9/18/11	Cullen Jenkins at Falcons (L)	2.0	11/4/01	Hugh Douglas vs. Cardinals (W)	2.0
9/11/11	Jason Babin at Rams (W)	2.0	9/23/01	Brandon Whiting at Seahawks (W)	2.0
	Trent Cole at Bears (L)	2.0	12/31/00	Hugh Douglas vs. Buccaneers (W)	2.0
10/17/10	Trent Cole vs. Falcons (W)	2.0	11/19/00	Brian Dawkins vs. Cardinals (W)	2.0
9/26/10	Trent Cole at Jaguars (W)	2.0	11/19/00	Jeremiah Trotter vs. Cardinals (W)	2.0
9/26/10	Trevor Laws at Jaguars (W)	2.0	11/19/00	Corey Simon* vs. Cardinals (W)	1.5
9/12/10	Juqua Parker vs. Packers (L)	2.0	11/5/00	Brandon Whiting vs. Cowboys (W)	1.5
12/20/09	Trent Cole vs. 49ers (W)	2.0	10/22/00	Hugh Douglas vs. Bears (W)	1.5
12/13/09	Darren Howard at Giants (W)	2.0	10/8/00	Hugh Douglas vs. Redskins (L)	2.0
10/26/09	Trent Cole at Redskins (W)	2.0	9/24/00	Corey Simon* at Saints (W)	2.0
9/13/09	Darren Howard at Panthers (W)	2.0	9/17/00	Hugh Douglas at Packers (L)	2.5
12/28/08	Chris Clemons vs. Cowboys (W)	2.0	9/3/00	Hugh Douglas at Cowboys (W)	2.0
11/16/08	Trent Cole at Bengals (T)	2.0	1/2/00	Tyrone Williams vs. Rams (W)	2.0
11/16/08	Darren Howard at Bengals (T)	2.0	12/19/99	Mike Mamula vs. Patriots (W)	3.0
11/2/08	Darren Howard at Seahawks (W)	1.5	10/31/99	Greg Jefferson vs. Giants (L)	1.5
9/21/08	Juqua Parker vs. Steelers (W)	2.5	11/22/98	Bill Johnson at Giants (L)	1.5
9/21/08	Darren Howard vs. Steelers (W)	2.0	11/15/98	Hugh Douglas at Redskins (L)	1.5
9/21/08	Omar Gaither vs. Steelers (W)	1.5	11/8/98	Hugh Douglas vs. Lions (W)	2.5
12/9/07	Trent Cole vs. Giants (L)	2.0	10/18/98	Hugh Douglas at Chargers (L)	4.5
10/28/07	Trent Cole at Vikings (W)	2.0	10/11/98	Hollis Thomas vs. Redskins (W)	2.0
9/23/07	Trent Cole vs. Lions (W)	3.5	10/11/98	Hugh Douglas vs. Redskins (W)	1.5
9/23/07	Brodrick Bunkley vs. Lions (W)	2.0	10/11/98	Al Wallace vs. Redskins (W)	1.5
9/23/07	Juqua Parker vs. Lions (W)	2.0	12/14/97	Greg Jefferson at Falcons (L)	2.0

* - denotes rookie

<u>Underline</u> - denotes playoff game

ALL-TIME MULTI-SACK GAMES

Data	Disver/Oppenent/Decuit	Caska	10/15/00	Lancia Grandliva Villinga (W)	2.0
<u>Date</u> 9/1/96	<u>Player/Opponent/Result</u> Mike Mamula at Redskins (W)	<u>Sacks</u> 2.0	10/15/90 9/30/90	Jessie Small vs. Vikings (W) Reggie White vs. Colts (L)	2.0 3.0
12/17/95		2.0	9/16/90	Mike Pitts vs. Phoenix Cardinals (L)	2.0
12/10/95	William Fuller vs. Cowboys (W)	1.5	9/16/90	Reggie White vs. Phoenix Cardinals (L)	2.0
12/10/75	William Fuller at Seahawks (L)	2.0	12/18/89	Jerome Brown at Saints (L)	2.0
12/3/95	Kevin Johnson at Seahawks (L)	2.0	10/29/89	Clyde Simmons at Broncos (W)	3.5
12/3/75	Mike Mamula vs. Giants (W)	3.0	10/29/89	Reggie White at Broncos (W)	1.5
11/19/95	Andy Harmon vs. Giants (W)	2.0	10/22/89	Seth Joyner vs. Los Angeles Raiders (W)	2.0
10/29/95	William Fuller vs. Rams (W)	2.0	10/15/89	Jerome Brown at Phoenix Cardinals (W)	2.5
10/29/95	Andy Harmon vs. Rams (W)	2.0	10/13/07	Reggie White vs. Giants (W)	2.0
10/15/95	Andy Harmon at Giants (W)	2.0	9/24/89	Reggie White vs. 49ers (L)	2.5
10/15/95	Kevin Johnson at Giants (W)	2.0	9/24/89	Mike Pitts vs. 49ers (L)	2.0
10/8/95	Andy Harmon vs. Redskins (W)	3.0	9/24/89	Clyde Simmons vs. 49ers (L)	2.0
10/1/95	Mike Mamula at Saints (W)	2.0	9/17/89	Jerome Brown at Redskins (W)	2.0
12/18/94	Mike Flores vs. Giants (L)	2.0	9/10/89	Clyde Simmons vs. Seahawks (W)	2.0
12/4/94	William Fuller at Cowboys (L)	1.5	12/18/88	Reggie White at Cowboys (W)	2.0
11/6/94	Andy Harmon vs. Cardinals (W)	2.0	12/10/88	Reggie White at Phoenix Cardinals (W)	2.0
10/24/94		2.0	11/27/88	Clyde Simmons vs. Phoenix Cardinals (W)	2.5
9/18/94	Bill Romanowski vs. Packers (W)	1.5	11/6/88	Reggie White vs. Los Angeles Rams (W)	2.0
9/12/94	William Fuller vs. Bears (W)	2.0	10/30/88	Reggie White vs. Falcons (L)	2.0
1/3/94	Andy Harmon vs. 49ers (W)	3.0	10/10/88	Reggie White vs. Giants (W)	2.5
12/26/93		2.0	10/2/88	Clyde Simmons vs. Oilers (W)	2.0
12/6/93	Andy Harmon at Cowboys (L)	2.5	9/25/88	Reggie White at Vikings (L)	4.0
11/28/93		2.0	12/27/87	Reggie White vs. Bills (W)	2.0
10/31/93	Andy Harmon vs. Cowboys (L)	2.0	12/20/87	Reggie White at Jets (W)	2.0
9/19/93	Clyde Simmons vs. Redskins (W)	2.0	12/6/87	Reggie White at Giants (L)	2.0
12/27/92		1.5	11/29/87	Mike Pitts at Patriots (W)	2.0
12/13/92	Clyde Simmons at Seahawks (W)	2.0	11/29/87	Reggie White at Patriots (W)	2.0
12/13/92		2.0	11/22/87	Reggie White vs. St. Louis Rams (L)	2.0
12/6/92	Andy Harmon vs. Vikings (W)	2.5	11/15/87	Reggie White vs. Giants (L)	3.0
11/29/92		2.0	11/1/87	Jerome Brown at St. Louis Rams (W)	2.0
11/22/92		3.5	11/1/87	Reggie White at St. Louis Rams (W)	2.0
11/22/92		3.0	10/25/87	Reggie White vs. Cowboys (W)	2.5
11/8/92	Clyde Simmons vs. Los Angeles Raiders (W)	1.5	10/18/87	Fred Smalls at Packers (L)	2.5
11/8/92	Reggie White vs. Los Angeles Raiders (W)	1.5	10/18/87	Ray Phillips at Packers (L)	1.5
10/11/92	Clyde Simmons at Chiefs (L)	2.0	9/20/87	Clyde Simmons vs. Saints (W)	1.5
10/5/92	Reggie White vs. Cowboys (W)	2.0	9/20/87	Reggie White vs. Saints (W)	1.5
9/20/92	Clyde Simmons vs. Broncos (W)	1.5	12/14/86	Reggie White at Cowboys (W)	3.0
9/13/92	Clyde Simmons at Phoenix Cardinals (W)	3.0	12/7/86	Reggie White vs. St. Louis Rams (T)	2.0
12/22/91	Reggie White vs. Redskins (W)	2.0	11/30/86	Reggie White at Los Angeles Raiders (W)	4.0
12/8/91	Clyde Simmons at Giants (W)	2.0	11/23/86	Ken Clarke at Seahawks (L)	2.0
12/2/91	Seth Joyner at Oilers (W)	2.0	11/9/86	Greg Brown vs. Giants (L)	2.0
11/17/91	Clyde Simmons vs. Bengals (W)	2.0	11/2/86	Reggie White at St. Louis Rams (L)	4.0
11/17/91	Reggie White vs. Bengals (W)	2.0	10/5/86	Garry Cobb at Falcons (W)	4.0
11/4/91	Clyde Simmons vs. Giants (W)	1.5	9/7/86	Ken Clarke at Redskins (L)	2.0
11/4/91	Reggie White vs. Giants (W)	1.5	12/22/85	Garry Cobb at Vikings (W)	2.0
10/6/91	Wes Hopkins at Buccaneers (L)	2.0	12/22/85	Reggie White at Vikings (W)	2.0
9/22/91	Clyde Simmons vs. Steelers (W)	2.0	12/22/85	Reggie Wilkes at Vikings (W)	2.0
9/15/91	Clyde Simmons at Cowboys (W)	4.5	12/8/85	Ray Ellis vs. Redskins (L)	2.0
9/15/91	Jerome Brown at Cowboys (W)	2.5	11/17/85	Reggie White at St. Louis Rams (W)	3.0
9/15/91	Mike Golic at Cowboys (W)	2.0	11/10/85	Ken Clarke vs. Falcons (W)	2.0
9/1/91	Reggie White at Packers (W)	3.0	11/10/85	Reggie White vs. Falcons (W)	2.0
12/29/90	Seth Joyner at Phoenix Cardinals (W)	2.0	10/13/85	Greg Brown vs. St. Louis Rams (W)	3.0
12/16/90	Clyde Simmons vs. Packers (W)	1.5	10/6/85	Greg Brown at Saints (L)	1.5
12/16/90	Reggie White vs. Packers (W)	1.5	10/6/85	Ken Clarke at Saints (L)	1.5
11/18/90	Clyde Simmons at Falcons (W)	2.0	9/29/85	Reggie White vs. Giants (L)	2.5
11/12/90	Reggie White vs. Redskins (W)	2.0	9/29/85	Ken Clarke vs. Giants (L)	1.5
11/4/90	Seth Joyner vs. Patriots (W)	2.0	12/16/84	Greg Brown at Falcons (L)	4.0
ate I					

* - denotes rookie

<u>Underline</u> - denotes playoff game

ALL-TIME MULTI-SACK GAMES

-		
<u>Date</u>	Player/Opponent/Result	Sacks
12/16/84	Ken Clarke at Falcons (L)	2.0
12/16/84	Byron Darby at Falcons (L)	2.0
12/9/84	Byron Darby vs. Patriots (W)	1.5
12/9/84	Dennis Harrison vs. Patriots (W)	1.5
12/2/84	Greg Brown vs. Cowboys (L)	1.5
11/25/84	Dennis Harrison at St. Louis Rams (L)	1.5
11/4/84	Ken Clarke at Lions (T)	3.0
10/21/84	Dennis Harrison vs. Giants (W)	2.0
10/21/84	Greg Brown vs. Giants (W)	1.5
10/14/84	Ken Clarke vs. Colts (W)	2.0
10/14/84	Dennis Harrison vs. Colts (W)	2.0
9/30/84	Greg Brown at Redskins (L)	2.0
12/18/83	Greg Brown at St. Louis Rams (L)	2.5
11/20/83	Greg Brown vs. Giants (L)	2.0
11/13/83	Dennis Harrison at Bears (L)	3.0
10/9/83	Dennis Harrison at Giants (W)	2.0
10/2/83	Dennis Harrison at Falcons (W)	3.0
9/25/83	Carl Hairston at St. Louis Rams (L)	2.0
9/25/83	Joel Williams at St. Louis Rams (L)	1.5
12/26/82	Greg Brown at Cowboys (W)	2.0
12/26/82	Dennis Harrison at Cowboys (W)	1.5
12/19/82	Carl Hairston vs. Oilers (W)	2.0
12/11/82	Dennis Harrison at Giants (L)	2.0
12/5/82	Dennis Harrison vs. St. Louis Rams (L)	2.0
	Dennis Harrison at Redskins (L)	2.0
.,,		2.0

* - denotes rookie

<u>Underline</u> - denotes playoff game

MOST MULTI-SACK GAMES, Career

1.	Reggie White
2.	Clyde Simmons 22
3.	Trent Cole
4.	Hugh Douglas 13
5.	Dennis Harrison 11
	*includes playoff games

MOST MULTI-SACK GAMES, Season

1.	Reggie White (1987)
	Clyde Simmons (1992) 7
3.	Jason Babin (2011)
	Reggie White (1988) 6
5.	Hugh Douglas (2000)
	Clyde Simmons (1991) 5
	*regular season only

MOST 3-SACK GAMES, Career

1.	Reggie White
2.	Clyde Simmons 4
3.	Trent Cole
	Jason Babin
5.	Connor Barwin, four other players tied with 2
	*includes playoffs

MOST 3-SACK GAMES, Season

1.	Jason Babin (2011)
	Reggie White (1986) 3
3.	Connor Barwin (2014)
	Dennis Harrison (1983) 2
	Clyde Simmons (1992) 2
	*regular season only

MOST CONSECUTIVE MULTI-SACK GAMES

1.	Reggie White (1987) 4
2.	Jason Babin (2011) 3
	William Fuller (1995) 3
	Andy Harmon (1995) 3
	Dennis Harrison (1982)
	Reggie White (1986) 3

MULTI-INTERCEPTION GAMES SINCE 1960

Date	<u>Player/Opponent/Result</u>	INTs	12/12/71 Leroy Keyes vs. St. Louis Rams (W)
1/1/17	Jordan Hicks (LB) vs. Cowboys (W)	2	11/21/71 Bill Bradley at St. Louis Rams (W)
	Malcolm Jenkins vs. Giants (W)	2	11/7/71 Bill Bradley at Redskins (T)
9/9/12	Dominique Rodgers-Cromartie at Browns (W)	2	10/31/71 Bill Bradley vs. Broncos (W)
9/9/12	Kurt Coleman at Browns (W)	2	9/26/71 Bill Bradley vs. Cowboys (L)
	Kurt Coleman at Redskins (W)	3	11/8/70 Adrian Young vs. Dolphins (W)
	Asante Samuel vs. Giants (W)	2	12/21/69 Joe Scarpati at 49ers (L)
	Dimitri Patterson at Redskins (W)	2	10/13/69 Nate Ramsey at Baltimore Colts (L)
11/7/10	Asante Samuel vs. Colts (W)	2	11/17/68 Al Nelson at Giants (L)
	Asante Samuel vs. Redskins (W)	2	10/29/67 Ron Medved vs. Cowboys (W)
	Asante Samuel vs. Buccaneers (W)	2	10/23/66 Joe Scarpati at Giants (W)
9/13/09	Sheldon Brown at Panthers (W)	2	9/18/66 Joe Scarpati vs. Falcons (W)
10/8/06	Lito Sheppard vs. Cowboys (W)	2	12/12/65 Jim Nettles at Steelers (W)
	Sheldon Brown at Chiefs (W)	2	
10/2/05		2	
	Lito Sheppard vs. Panthers (W)		
12/8/02	Bobby Taylor at Seahawks (W)	2	11/28/65 Al Nelson at St. Louis Rams (W)
1/12/02	Damon Moore vs. Buccaneers (W)	2	12/13/64 Nate Ramsey at St. Louis Rams (L)
	Brian Dawkins at Redskins (W)	2	12/1/63 Dave Lloyd at Steelers (T)
9/24/00	Troy Vincent at Saints (W)	2	10/13/63 Don Burroughs at Redskins (W)
	Troy Vincent vs. Patriots (W)	2	12/9/62 Ben Scotti vs. Steelers (L)
	Michael Zordich at Jets (W)	2	10/6/62 Don Burroughs at Steelers (L)
9/22/96		2	12/3/61 Don Burroughs at Steelers (W)
	William Thomas vs. Cardinals (W)	2	12/3/61 Chuck Bednarik at Steelers (W)
	William Thomas at Giants (W)	2	11/27/60 Don Burroughs vs. Giants (W)
	Eric Allen vs. Saints (W)	2	10/16/60 Gene Johnson vs. Lions (W)
	Mark McMillian at Giants (L)	2	10/9/60 Don Burroughs vs. St. Louis Rams (W)
1/3/93	<u>Eric Allen at Saints (W)</u>	2	9/30/60 Chuck Weber at Cowboys (W)
11/8/92	Eric Allen vs. Los Angeles Raiders (W)	2	
11/17/91		2	* - denotes rookie
9/15/91	Rich Miano at Cowboys (W)	2	<u>Underline</u> - denotes playoff game
12/23/90	Eric Allen vs. Cowboys (W)	2	
12/18/88	Wes Hopkins at Cowboys (W)	2	
,,		2	MOST MULTILINT GAMES Caroor
	Terry Hoage at Giants (W)	2	MOST MULTI-INT GAMES, Career
	Terry Hoage at Giants (W) Terry Hoage at Buccaneers (W)	2 2	1. Bill Bradley 7
11/20/88		2 2 2	1. Bill Bradley 7 2. Don Burroughs 5
11/20/88 9/4/88 9/20/87	Terry Hoage at Buccaneers (W)	2 2	 Bill Bradley
11/20/88 9/4/88 9/20/87	Terry Hoage at Buccaneers (W) Elbert Foules vs. Saints (W)	2 2 2	1. Bill Bradley72. Don Burroughs5Herman Edwards54. Asante Samuel, Eric Allen4
11/20/88 9/4/88 9/20/87 12/21/86 9/14/86	Terry Hoage at Buccaneers (W) Elbert Foules vs. Saints (W) Roynell Young vs. Redskins (L) Andre Waters at Bears (L)	2 2 2 2 2	1. Bill Bradley 7 2. Don Burroughs 5 Herman Edwards 5 4. Asante Samuel, Eric Allen 4 Wes Hopkins, Joe Scarpati 4
11/20/88 9/4/88 9/20/87 12/21/86 9/14/86	Terry Hoage at Buccaneers (W) Elbert Foules vs. Saints (W) Roynell Young vs. Redskins (L)	2 2 2 2	1. Bill Bradley72. Don Burroughs5Herman Edwards54. Asante Samuel, Eric Allen4
11/20/88 9/4/88 9/20/87 12/21/86 9/14/86 10/20/85 12/2/84	Terry Hoage at Buccaneers (W) Elbert Foules vs. Saints (W) Roynell Young vs. Redskins (L) Andre Waters at Bears (L) Wes Hopkins vs. Cowboys (W)	2 2 2 2 2 2 2	 Bill Bradley
11/20/88 9/4/88 9/20/87 12/21/86 9/14/86 10/20/85 12/2/84 12/19/82	Terry Hoage at Buccaneers (W) Elbert Foules vs. Saints (W) Roynell Young vs. Redskins (L) Andre Waters at Bears (L) Wes Hopkins vs. Cowboys (W) Wes Hopkins vs. Cowboys (L)	2 2 2 2 2 2 2 2	1. Bill Bradley 7 2. Don Burroughs 5 Herman Edwards 5 4. Asante Samuel, Eric Allen 4 Wes Hopkins, Joe Scarpati 4
11/20/88 9/4/88 9/20/87 12/21/86 9/14/86 10/20/85 12/2/84 12/19/82	Terry Hoage at Buccaneers (W) Elbert Foules vs. Saints (W) Roynell Young vs. Redskins (L) Andre Waters at Bears (L) Wes Hopkins vs. Cowboys (W) Wes Hopkins vs. Cowboys (L) Roynell Young vs. Oilers (W)	2 2 2 2 2 2 2 2 2 2 2 2	1. Bill Bradley 7 2. Don Burroughs 5 Herman Edwards 5 4. Asante Samuel, Eric Allen 4 Wes Hopkins, Joe Scarpati. 4 *includes playoff games 4 MOST MULTI-INT GAMES, Season 4 1. Bill Bradley (1971) 4
11/20/88 9/4/88 9/20/87 12/21/86 9/14/86 10/20/85 12/2/84 12/19/82 12/20/81	Terry Hoage at Buccaneers (W) Elbert Foules vs. Saints (W) Roynell Young vs. Redskins (L) Andre Waters at Bears (L) Wes Hopkins vs. Cowboys (W) Wes Hopkins vs. Cowboys (L) Roynell Young vs. Oilers (W) Herman Edwards vs. St. Louis Rams (W) Brenard Wilson at Bills (W)	2 2 2 2 2 2 2 2 2 2 2 2 2 2	1. Bill Bradley 7 2. Don Burroughs 5 Herman Edwards 5 4. Asante Samuel, Eric Allen 4 Wes Hopkins, Joe Scarpati. 4 *includes playoff games 4 MOST MULTI-INT GAMES, Season 6
11/20/88 9/4/88 9/20/87 12/21/86 9/14/86 10/20/85 12/2/84 12/19/82 12/20/81 9/17/81 1/3/81	Terry Hoage at Buccaneers (W) Elbert Foules vs. Saints (W) Roynell Young vs. Redskins (L) Andre Waters at Bears (L) Wes Hopkins vs. Cowboys (W) Wes Hopkins vs. Cowboys (L) Roynell Young vs. Oilers (W) Herman Edwards vs. St. Louis Rams (W) Brenard Wilson at Bills (W) Herman Edwards vs. Vikings (W)	2 2 2 2 2 2 2 2 2 2 2 2 2 2 2	1. Bill Bradley 7 2. Don Burroughs 5 Herman Edwards 5 4. Asante Samuel, Eric Allen 4 Wes Hopkins, Joe Scarpati. 4 *includes playoff games 4 MOST MULTI-INT GAMES, Season 4 1. Bill Bradley (1971) 4
11/20/88 9/4/88 9/20/87 12/21/86 10/20/85 12/2/84 12/19/82 12/20/81 9/17/81 1/3/81 1/3/81	Terry Hoage at Buccaneers (W) Elbert Foules vs. Saints (W) Roynell Young vs. Redskins (L) Andre Waters at Bears (L) Wes Hopkins vs. Cowboys (W) Wes Hopkins vs. Cowboys (L) Roynell Young vs. Oilers (W) Herman Edwards vs. St. Louis Rams (W) Brenard Wilson at Bills (W) Herman Edwards vs. Vikings (W) Roynell Young vs. Vikings (W)	2 2 2 2 2 2 2 2 2 2 2 2 2 2 2 2 2 2 2	1. Bill Bradley 7 2. Don Burroughs 5 Herman Edwards 5 4. Asante Samuel, Eric Allen 4 Wes Hopkins, Joe Scarpati. 4 *includes playoff games 4 MOST MULTI-INT GAMES, Season 4 1. Bill Bradley [1971] 4 2. eight times, last by Asante Samuel (2010) 2
11/20/88 9/4/88 9/20/87 12/21/86 10/20/85 12/2/84 12/19/82 12/20/81 9/17/81 1/3/81 1/3/81 9/22/80	Terry Hoage at Buccaneers (W) Elbert Foules vs. Saints (W) Roynell Young vs. Redskins (L) Andre Waters at Bears (L) Wes Hopkins vs. Cowboys (W) Wes Hopkins vs. Cowboys (L) Roynell Young vs. Oilers (W) Herman Edwards vs. St. Louis Rams (W) Brenard Wilson at Bills (W) Herman Edwards vs. Vikings (W) Roynell Young vs. Vikings (W) Herman Edwards vs. Giants (W)	2 2 2 2 2 2 2 2 2 2 2 2 2 2 2 2 2 2 2	 Bill Bradley
11/20/88 9/4/88 9/20/87 12/21/86 10/20/85 12/2/84 12/19/82 12/20/81 9/17/81 1/3/81 1/3/81 9/22/80 11/4/79	Terry Hoage at Buccaneers (W) Elbert Foules vs. Saints (W) Roynell Young vs. Redskins (L) Andre Waters at Bears (L) Wes Hopkins vs. Cowboys (W) Wes Hopkins vs. Cowboys (L) Roynell Young vs. Oilers (W) Herman Edwards vs. St. Louis Rams (W) Brenard Wilson at Bills (W) <u>Herman Edwards vs. Vikings (W)</u> Roynell Young vs. Vikings (W) Herman Edwards vs. Giants (W) Herman Edwards vs. Browns (L)	2 2 2 2 2 2 2 2 2 2 2 2 2 2 2 2 2 2 2	1. Bill Bradley 7 2. Don Burroughs 5 Herman Edwards 5 4. Asante Samuel, Eric Allen 4 Wes Hopkins, Joe Scarpati. 4 *includes playoff games 4 MOST MULTI-INT GAMES, Season 4 1. Bill Bradley (1971) 4 2. eight times, last by Asante Samuel (2010) 2 *regular season only 4
11/20/88 9/4/88 9/20/87 12/21/86 9/14/86 10/20/85 12/2/84 12/19/82 12/20/81 9/17/81 1/3/81 1/3/81 9/22/80 11/4/79 10/14/79	Terry Hoage at Buccaneers (W) Elbert Foules vs. Saints (W) Roynell Young vs. Redskins (L) Andre Waters at Bears (L) Wes Hopkins vs. Cowboys (W) Wes Hopkins vs. Cowboys (L) Roynell Young vs. Oilers (W) Herman Edwards vs. St. Louis Rams (W) Brenard Wilson at Bills (W) <u>Herman Edwards vs. Vikings (W)</u> <u>Roynell Young vs. Vikings (W)</u> Herman Edwards vs. Giants (W) Herman Edwards vs. Browns (L) Randy Logan at St. Louis Rams (W)	2 2 2 2 2 2 2 2 2 2 2 2 2 2 2 2 2 2 2	1. Bill Bradley 7 2. Don Burroughs 5 Herman Edwards 5 4. Asante Samuel, Eric Allen 4 Wes Hopkins, Joe Scarpati. 4 *includes playoff games 4 MOST MULTI-INT GAMES, Season 1 1. Bill Bradley (1971) 4 2. eight times, last by Asante Samuel (2010) 2 *regular season only 4 MOST 3-INT GAMES, Career 1
11/20/88 9/4/88 9/20/87 12/21/86 9/14/86 10/20/85 12/2/84 12/19/82 12/20/81 9/17/81 1/3/81 1/3/81 9/22/80 11/4/79 10/14/79 12/17/78	Terry Hoage at Buccaneers (W) Elbert Foules vs. Saints (W) Roynell Young vs. Redskins (L) Andre Waters at Bears (L) Wes Hopkins vs. Cowboys (W) Wes Hopkins vs. Cowboys (L) Roynell Young vs. Oilers (W) Herman Edwards vs. St. Louis Rams (W) Brenard Wilson at Bills (W) <u>Herman Edwards vs. Vikings (W)</u> <u>Roynell Young vs. Vikings (W)</u> Herman Edwards vs. Giants (W) Herman Edwards vs. Browns (L) Randy Logan at St. Louis Rams (W) Herman Edwards vs. Giants (W)	2 2 2 2 2 2 2 2 2 2 2 2 2 2 2 2 2 2 2	1. Bill Bradley 7 2. Don Burroughs 5 Herman Edwards 5 4. Asante Samuel, Eric Allen 4 Wes Hopkins, Joe Scarpati. 4 *includes playoff games 4 MOST MULTI-INT GAMES, Season 4 1. Bill Bradley (1971) 4 2. eight times, last by Asante Samuel (2010) 2 *regular season only 4 MOST 3-INT GAMES, Career 1 1. Kurt Coleman 1 Don Burroughs 1
11/20/88 9/4/88 9/20/87 12/21/86 9/14/86 10/20/85 12/2/84 12/19/82 12/20/81 9/17/81 1/3/81 1/3/81 9/22/80 11/4/79 10/14/79 12/17/78 9/17/78	Terry Hoage at Buccaneers (W) Elbert Foules vs. Saints (W) Roynell Young vs. Redskins (L) Andre Waters at Bears (L) Wes Hopkins vs. Cowboys (W) Wes Hopkins vs. Cowboys (L) Roynell Young vs. Oilers (W) Herman Edwards vs. St. Louis Rams (W) Brenard Wilson at Bills (W) <u>Herman Edwards vs. Vikings (W)</u> <u>Roynell Young vs. Vikings (W)</u> Herman Edwards vs. Giants (W) Herman Edwards vs. Browns (L) Randy Logan at St. Louis Rams (W) Herman Edwards vs. Giants (W) Herman Edwards vs. Giants (W)	2 2 2 2 2 2 2 2 2 2 2 2 2 2 2 2 2 2 2	1. Bill Bradley 7 2. Don Burroughs 5 Herman Edwards 5 4. Asante Samuel, Eric Allen 4 Wes Hopkins, Joe Scarpati. 4 *includes playoff games 4 MOST MULTI-INT GAMES, Season 4 1. Bill Bradley (1971) 4 2. eight times, last by Asante Samuel (2010) 2 *regular season only 4 MOST 3-INT GAMES, Career 1 1. Kurt Coleman 1 Don Burroughs 1 Jim Nettles 1
11/20/88 9/4/88 9/20/87 12/21/86 10/20/85 12/2/84 12/19/82 12/20/81 9/17/81 1/3/81 1/3/81 9/22/80 11/4/79 10/14/79 12/17/78 9/17/78 12/4/77	Terry Hoage at Buccaneers (W) Elbert Foules vs. Saints (W) Roynell Young vs. Redskins (L) Andre Waters at Bears (L) Wes Hopkins vs. Cowboys (W) Wes Hopkins vs. Cowboys (L) Roynell Young vs. Oilers (W) Herman Edwards vs. St. Louis Rams (W) Brenard Wilson at Bills (W) <u>Herman Edwards vs. Vikings (W)</u> <u>Roynell Young vs. Vikings (W)</u> Herman Edwards vs. Giants (W) Herman Edwards vs. Browns (L) Randy Logan at St. Louis Rams (W) Deac Sanders at Saints (W) Randy Logan at Cowboys (L)	2 2 2 2 2 2 2 2 2 2 2 2 2 2 2 2 2 2 2	1. Bill Bradley 7 2. Don Burroughs 5 Herman Edwards 5 4. Asante Samuel, Eric Allen 4 Wes Hopkins, Joe Scarpati. 4 *includes playoff games 4 MOST MULTI-INT GAMES, Season 4 1. Bill Bradley (1971) 4 2. eight times, last by Asante Samuel (2010) 2 *regular season only 4 MOST 3-INT GAMES, Career 1 1. Kurt Coleman 1 Don Burroughs 1 Jim Nettles 1 Nate Ramsey 1
11/20/88 9/4/88 9/20/87 12/21/86 9/14/86 10/20/85 12/2/84 12/19/82 12/20/81 9/17/81 1/3/81 1/3/81 9/22/80 11/4/79 10/14/79 12/17/78 9/17/78 12/4/77 11/6/77	Terry Hoage at Buccaneers (W) Elbert Foules vs. Saints (W) Roynell Young vs. Redskins (L) Andre Waters at Bears (L) Wes Hopkins vs. Cowboys (W) Wes Hopkins vs. Cowboys (L) Roynell Young vs. Oilers (W) Herman Edwards vs. St. Louis Rams (W) Brenard Wilson at Bills (W) <u>Herman Edwards vs. Vikings (W)</u> <u>Roynell Young vs. Vikings (W)</u> Herman Edwards vs. Giants (W) Herman Edwards vs. Browns (L) Randy Logan at St. Louis Rams (W) Herman Edwards vs. Giants (W) Herman Edwards vs. Giants (W) Brenard Logan at Saints (W) Deac Sanders at Saints (W)	2 2 2 2 2 2 2 2 2 2 2 2 2 2 2 2 2 2 2	1. Bill Bradley 7 2. Don Burroughs 5 Herman Edwards 5 4. Asante Samuel, Eric Allen 4 Wes Hopkins, Joe Scarpati. 4 *includes playoff games 4 MOST MULTI-INT GAMES, Season 4 1. Bill Bradley (1971) 4 2. eight times, last by Asante Samuel (2010) 2 *regular season only 4 MOST 3-INT GAMES, Career 1 1. Kurt Coleman 1 Don Burroughs 1 Jim Nettles 1 Nate Ramsey 1 Joe Scarpati 1
11/20/88 9/4/88 9/20/87 12/21/86 9/14/86 10/20/85 12/2/84 12/19/82 12/20/81 9/17/81 1/3/81 1/3/81 9/22/80 11/4/79 10/14/79 12/17/78 9/17/78 12/4/77 11/6/77 10/9/77	Terry Hoage at Buccaneers (W) Elbert Foules vs. Saints (W) Roynell Young vs. Redskins (L) Andre Waters at Bears (L) Wes Hopkins vs. Cowboys (W) Wes Hopkins vs. Cowboys (L) Roynell Young vs. Oilers (W) Herman Edwards vs. St. Louis Rams (W) Brenard Wilson at Bills (W) <u>Herman Edwards vs. Vikings (W)</u> <u>Roynell Young vs. Vikings (W)</u> Herman Edwards vs. Giants (W) Herman Edwards vs. Browns (L) Randy Logan at St. Louis Rams (W) Herman Edwards vs. Giants (W) Deac Sanders at Saints (W) Deac Sanders vs. Saints (W) Deac Sanders at Giants (W)	2 2 2 2 2 2 2 2 2 2 2 2 2 2 2 2 2 2 2	1. Bill Bradley 7 2. Don Burroughs 5 Herman Edwards 5 4. Asante Samuel, Eric Allen 4 Wes Hopkins, Joe Scarpati. 4 *includes playoff games 4 MOST MULTI-INT GAMES, Season 4 1. Bill Bradley (1971) 4 2. eight times, last by Asante Samuel (2010) 2 *regular season only 4 MOST 3-INT GAMES, Career 1 1. Kurt Coleman 1 Don Burroughs 1 Jim Nettles 1 Joe Scarpati 1 Lick Ramsey 1 Joe Scarpati 1 Chuck Weber 1
11/20/88 9/4/88 9/20/87 12/21/86 9/14/86 10/20/85 12/2/84 12/19/82 12/20/81 9/17/81 1/3/81 1/3/81 9/22/80 11/4/79 10/14/79 12/17/78 9/17/78 12/4/77 11/6/77 10/9/77 12/21/75	Terry Hoage at Buccaneers (W) Elbert Foules vs. Saints (W) Roynell Young vs. Redskins (L) Andre Waters at Bears (L) Wes Hopkins vs. Cowboys (W) Wes Hopkins vs. Cowboys (L) Roynell Young vs. Oilers (W) Herman Edwards vs. St. Louis Rams (W) Brenard Wilson at Bills (W) <u>Herman Edwards vs. Vikings (W)</u> <u>Roynell Young vs. Vikings (W)</u> Herman Edwards vs. Giants (W) Herman Edwards vs. Browns (L) Randy Logan at St. Louis Rams (W) Herman Edwards vs. Giants (W) Deac Sanders at Saints (W) Randy Logan at Cowboys (L) Deac Sanders vs. Saints (W) Frank LeMaster at Redskins (W)	2 2 2 2 2 2 2 2 2 2 2 2 2 2 2 2 2 2 2	1. Bill Bradley 7 2. Don Burroughs 5 Herman Edwards 5 4. Asante Samuel, Eric Allen 4 Wes Hopkins, Joe Scarpati. 4 *includes playoff games 4 MOST MULTI-INT GAMES, Season 4 1. Bill Bradley (1971) 4 2. eight times, last by Asante Samuel (2010) 2 *regular season only 4 MOST 3-INT GAMES, Career 1 1. Kurt Coleman 1 Don Burroughs 1 Jim Nettles 1 Nate Ramsey 1 Joe Scarpati 1
11/20/88 9/4/88 9/20/87 12/21/86 9/14/86 10/20/85 12/2/84 12/19/82 12/20/81 9/17/81 1/3/81 1/3/81 9/22/80 11/4/79 10/14/79 12/17/78 9/17/78 12/4/77 11/6/77 12/21/75 12/21/75	Terry Hoage at Buccaneers (W) Elbert Foules vs. Saints (W) Roynell Young vs. Redskins (L) Andre Waters at Bears (L) Wes Hopkins vs. Cowboys (W) Wes Hopkins vs. Cowboys (L) Roynell Young vs. Oilers (W) Herman Edwards vs. St. Louis Rams (W) Brenard Wilson at Bills (W) <u>Herman Edwards vs. Vikings (W)</u> Roynell Young vs. Vikings (W) Herman Edwards vs. Giants (W) Herman Edwards vs. Browns (L) Randy Logan at St. Louis Rams (W) Herman Edwards vs. Giants (W) Deac Sanders at Saints (W) Randy Logan at Cowboys (L) Deac Sanders at Giants (W) Frank LeMaster at Redskins (W)	2 2 2 2 2 2 2 2 2 2 2 2 2 2 2 2 2 2 2	1. Bill Bradley 7 2. Don Burroughs 5 Herman Edwards 5 4. Asante Samuel, Eric Allen 4 Wes Hopkins, Joe Scarpati. 4 *includes playoff games 4 MOST MULTI-INT GAMES, Season 4 1. Bill Bradley (1971) 4 2. eight times, last by Asante Samuel (2010) 2 *regular season only 4 MOST 3-INT GAMES, Career 1 1. Kurt Coleman 1 Don Burroughs 1 Jim Nettles 1 Joe Scarpati 1 Joe Scarpati 1 Chuck Weber 1 *includes playoffs 1
11/20/88 9/4/88 9/20/87 12/21/86 9/14/86 10/20/85 12/2/84 12/19/82 12/20/81 9/17/81 1/3/81 1/3/81 9/22/80 11/4/79 10/14/79 12/17/78 9/17/78 12/4/77 11/6/77 12/21/75 12/21/75 12/21/75 11/30/75	Terry Hoage at Buccaneers (W) Elbert Foules vs. Saints (W) Roynell Young vs. Redskins (L) Andre Waters at Bears (L) Wes Hopkins vs. Cowboys (W) Wes Hopkins vs. Cowboys (L) Roynell Young vs. Oilers (W) Herman Edwards vs. St. Louis Rams (W) Brenard Wilson at Bills (W) <u>Herman Edwards vs. Vikings (W)</u> Roynell Young vs. Vikings (W) Herman Edwards vs. Giants (W) Herman Edwards vs. Giants (W) Herman Edwards vs. Browns (L) Randy Logan at St. Louis Rams (W) Herman Edwards vs. Giants (W) Deac Sanders at Saints (W) Randy Logan at Cowboys (L) Deac Sanders at Giants (W) Frank LeMaster at Redskins (W) Bill Bergey vs. 49ers (W)	2 2 2 2 2 2 2 2 2 2 2 2 2 2 2 2 2 2 2	1. Bill Bradley 7 2. Don Burroughs 5 Herman Edwards 5 4. Asante Samuel, Eric Allen 4 Wes Hopkins, Joe Scarpati. 4 *includes playoff games 4 MOST MULTI-INT GAMES, Season 4 1. Bill Bradley (1971) 4 2. eight times, last by Asante Samuel (2010) 2 *regular season only 4 MOST 3-INT GAMES, Career 1 1. Kurt Coleman 1 Don Burroughs 1 Jim Nettles 1 Joe Scarpati 1 Joe Scarpati 1 Chuck Weber 1 *includes playoffs 1
11/20/88 9/4/88 9/20/87 12/21/86 9/14/86 10/20/85 12/2/84 12/19/82 12/20/81 9/17/81 1/3/81 1/3/81 9/22/80 11/4/79 10/14/79 12/17/78 9/17/78 12/4/77 11/6/77 12/21/75 12/21/75 12/21/75 11/30/75 10/5/75	Terry Hoage at Buccaneers (W) Elbert Foules vs. Saints (W) Roynell Young vs. Redskins (L) Andre Waters at Bears (L) Wes Hopkins vs. Cowboys (W) Wes Hopkins vs. Cowboys (L) Roynell Young vs. Oilers (W) Herman Edwards vs. St. Louis Rams (W) Brenard Wilson at Bills (W) Herman Edwards vs. Vikings (W) Roynell Young vs. Vikings (W) Herman Edwards vs. Giants (W) Herman Edwards vs. Giants (W) Herman Edwards vs. Browns (L) Randy Logan at St. Louis Rams (W) Herman Edwards vs. Giants (W) Deac Sanders at Saints (W) Randy Logan at Cowboys (L) Deac Sanders at Giants (W) Frank LeMaster at Redskins (W) Bill Bergey vs. 49ers (W) Bill Bradley vs. Redskins (W)	2 2 2 2 2 2 2 2 2 2 2 2 2 2 2 2 2 2 2	1. Bill Bradley 7 2. Don Burroughs 5 Herman Edwards 5 4. Asante Samuel, Eric Allen 4 Wes Hopkins, Joe Scarpati. 4 *includes playoff games 4 MOST MULTI-INT GAMES, Season 4 1. Bill Bradley (1971) 4 2. eight times, last by Asante Samuel (2010) 2 *regular season only 4 MOST 3-INT GAMES, Career 1 1. Kurt Coleman 1 Don Burroughs 1 Jim Nettles 1 Joe Scarpati 1 Joe Scarpati 1 Chuck Weber 1 *includes playoffs 1
11/20/88 9/4/88 9/20/87 12/21/86 9/14/86 10/20/85 12/2/84 12/19/82 12/20/81 9/17/81 1/3/81 1/3/81 9/22/80 11/4/79 10/14/79 12/17/78 9/17/78 12/4/77 11/6/77 12/21/75 12/21/75 12/21/75 11/30/75	Terry Hoage at Buccaneers (W) Elbert Foules vs. Saints (W) Roynell Young vs. Redskins (L) Andre Waters at Bears (L) Wes Hopkins vs. Cowboys (W) Wes Hopkins vs. Cowboys (L) Roynell Young vs. Oilers (W) Herman Edwards vs. St. Louis Rams (W) Brenard Wilson at Bills (W) <u>Herman Edwards vs. Vikings (W)</u> Roynell Young vs. Vikings (W) Herman Edwards vs. Giants (W) Herman Edwards vs. Giants (W) Herman Edwards vs. Browns (L) Randy Logan at St. Louis Rams (W) Herman Edwards vs. Giants (W) Deac Sanders at Saints (W) Randy Logan at Cowboys (L) Deac Sanders at Giants (W) Frank LeMaster at Redskins (W) Bill Bergey vs. 49ers (W)	2 2 2 2 2 2 2 2 2 2 2 2 2 2 2 2 2 2 2	1. Bill Bradley 7 2. Don Burroughs 5 Herman Edwards 5 4. Asante Samuel, Eric Allen 4 Wes Hopkins, Joe Scarpati. 4 *includes playoff games 4 MOST MULTI-INT GAMES, Season 4 1. Bill Bradley (1971) 4 2. eight times, last by Asante Samuel (2010) 2 *regular season only 4 MOST 3-INT GAMES, Career 1 1. Kurt Coleman 1 Don Burroughs 1 Jim Nettles 1 Joe Scarpati 1 Joe Scarpati 1 Chuck Weber 1 *includes playoffs 1

ALL-TIME INTERCEPTION RETURNS FOR TDS

Date	Player/Opponent/Result	Yards	10/15/78	John Sanders vs. Washington (W)	19
1/21/18	Patrick Robinson vs. Vikings (W)	50	12/21/75	5 Frank LeMaster at Redskins (W)	89
	Jalen Mills vs. 49ers (W)	37	12/21/75		36
	Malcolm Jenkins vs. Giants (W)	34	9/29/74		37
	Leodis McKelvin vs. Redskins (L)	29	12/9/73		45
10/16/16 12/6/15	Malcolm Jenkins at Redskins (L) Malcolm Jenkins at Patriots (W)	64 99	12/19/71	Al Nelson at Giants (W)	19
12/8/15	Jordan Hicks* at Cowboys (W)	67	10/19/69	, , , , , , , , , , , , , , , , , , , ,	56 26
	Nolan Carroll vs. Giants (W)	17	9/21/69		34
11/10/14	Bradley Fletcher vs. Panthers (W)	34	12/10/67	•	67
9/28/14	Malcolm Jenkins at 49ers (L)	53	10/8/67		16
12/22/13		54	11/20/66	Jim Nettles at 49ers (W)	34
11/13/11	Asante Samuel vs. Cardinals (L)	20	12/12/65	5 Jim Nettles* at Steelers (W)	56
	Dimitri Patterson at Redskins (W)	40		George Tarasovic at Steelers (W)	40
12/6/09	Sheldon Brown at Falcons (W)	83		Maxie Baughan at Steelers (W)	33
	Will Witherspoon at Redskins (W)	9	12/6/64		24
1/4/09	Asante Samuel at Vikings (W)	44		Irv Cross at Steelers (W)	94
12/15/08 10/12/08	Asante Samuel vs. Browns (W) Juqua Parker at 49ers (W)	50 55		B Lee Roy Caffey* at Giants (L) 7 Jimmy Harris* at Browns (L)	87 65
	Trent Cole at Giants (W)	19	10/13/37		99
12/10/06	Michael Lewis at Redskins (W)	84		5 Eddie Bell at Steelers (W)	28
	Sheldon Brown vs. Redskins (W)	70		5 Bibbles Bawel vs. Browns (W)	40
10/8/06	Lito Sheppard vs. Cowboys (W)	102		5 Bibbles Bawel at Steelers (L)	42
10/2/05	Sheldon Brown at Chiefs (W)	40		Jerry Norton* vs. Giants (W)	69
	Lito Sheppard at Cowboys (W)	101		Chuck Bednarik vs. Baltimore Colts (W)	26
10/17/04	Lito Sheppard vs. Panthers (W)	64	12/14/52	2 Mike Jarmoluk at Redskins (L)	45
10/5/03	ND Kalu vs. Redskins (W)	15	12/7/52	Vic Sears vs. Dallas Texans (W)	9
1/11/03	<u>Bobby Taylor vs. Falcons (W)</u>	39	11/2/52		32
	Shawn Barber at Cowboys (W)	80	10/29/50		19
12/1/02	Bobby Taylor vs Rams (W)	23) Norm Willey* at Steelers (W)	41
1/12/02	Damon Moore vs. Buccaneers (W)	59	9/24/50	o	46 (lateral)
11/18/01	Jeremiah Trotter at Cowboys (W)	50	12/4/49	Joe Muha at Giants (W)	28
11/18/01	William Hampton at Cowboys (W)	33	11/20/49	5 5 7	21
11/19/00 9/3/00	Mike Caldwell vs. Cardinals (W) Jeremiah Trotter at Cowboys (W)	26 27	12/3/44	 Gil Steinke at Giants (L) Vic Lindskog* vs. Brooklyn Tigers (W) 	52 65
1/2/00	Mike Mamula vs. Rams (W)	41		Tom Miller vs. Bears (L)	35
1/2/00	Al Harris vs. Rams (W)	17	11/19/44		50
11/21/99	Brandon Whiting vs. Colts (L)	22	11/7/43		24
10/24/99		67		Ben Kish vs. Chicago Cardinals (W)	86
10/3/99	Bobby Taylor at Giants (L)	18	9/16/38	-	22
12/7/97	Brian Dawkins vs. Giants (L)	64	10/10/37	Maurice Harper* at Redskins (W)	20
11/3/96	Troy Vincent at Cowboys (W)	90 (lateral)	11/6/34		N/A
12/30/95		30	11/26/33	B Lee Woodruff vs. Cincinnati Reds (W)	55
12/30/95	Barry Wilburn vs. Lions (W)	24			
9/10/95	William Thomas at Cardinals (W)	37		tes rookie	
12/24/94 10/30/94	5	18 55	<u>Underlir</u>	<u>ne</u> - denotes playoff game	
10/30/94	Eric Allen vs. Saints (W)	33	MOS	6T INT-TDs, Career (includes playo	ffs)
12/26/93	Eric Allen vs. Saints (W)	25		ric Allen	
10/3/93	Eric Allen at Jets (W)	94	2. N	Aalcolm Jenkins	4
9/19/93	Eric Allen vs. Redskins (W)	29	3. S	heldon Brown, Asante Samuel, Lito Sheppar	d, Bobby
1/3/93	Eric Allen at Saints (W)	18	Т	aylor, Joe Scarpati	3
12/6/92	Seth Joyner vs. Vikings (W)	24			
11/22/92	Seth Joyner at Giants (W)	43	MOS	ST INT-TDs, Season (regular seaso	n only)
12/22/91	Otis Smith vs. Washington (W)	74	1. E	Fric Allen (1993)	4
12/23/90	Eric Allen vs. Cowboys (W)	35		falcolm Jenkins (2016), Lito Sheppard (2004)	
11/25/90	Byron Evans vs. Giants (W)	23	J	oyner (1992), Bibbles Bawel (1955)	2
11/12/90	William Frizzell vs. Redskins (W)	30			
12/3/89	Clyde Simmons at Giants (W)	60	MOS	ST INT-TDs, Game	
9/10/89 10/27/95	Eric Everett vs. Seahawks (W)	30	1. E	ric Allen (12/26/93 vs. N0)	2
10/27/85 9/29/85	Wes Hopkins vs. Bills (W) Herman Edwards vs. Giants (L)	24 3			
9/29/85 12/19/82		20	CON	ISECUTIVE GAMES WITH AN INT-TI	D
	Frank LeMaster vs. Giants (W)	20		Fric Allen (1993)	
,,, , 0		,			

ALL-TIME FUMBLE RECOVERIES FOR TDS

_			/ /		
<u>Date</u>	Player/Opponent/Result	Yards		Mike Morgan* vs. St. Louis Cardinals (L)	
	Derek Barnett* vs. Raiders	23		J.D. Smith vs. Giants (W)	
	Brandon Graham at LA Rams (W)	16		Jimmy Carr at Giants (W)	3
	Nelson Agholor vs. Bears (W)	0	1	Don Owens vs. Browns (L)	
11/19/17	Nigel Bradham at Cowboys (W)	37		Jerry Huth vs. Los Angeles Rams (W)	
9/10/17	Fletcher Cox at Redskins (W)	20	10/4/59	Chuck Weber vs. Giants (W)	
1/3/16	Walter Thurmond at Giants (W)	83	12/12/54	Norm Willey vs. Giants (W)	
10/5/14	Cedric Thornton vs. Rams (W)	0	10/25/53	Tom Scott* at Chicago Cardinals (W)	
9/7/14	Fletcher Cox vs. Jaguars (W)	17	12/7/52	Ebert Van Buren vs. Dallas Texans (W)	
10/27/13	Najee Goode vs. Giants (L)	2	11/16/52	Pete Pihos vs. Chicago Cardinals (W)	1
12/18/11	Juqua Parker vs. Jets (W)	47	11/9/52	Mike Jarmoluk vs. Redskins (W)	1
11/7/11	Brian Rolle vs. Bears (L)	22	11/4/51	Gerry Cowhig at Steelers (W)	2
9/11/11	Juqua Parker at Rams (W)	56	10/29/50	John Green vs. Redskins (W)	
10/10/10	Quintin Mikell at 49ers (W)	52	11/6/49	Russ Craft vs. Los Angeles Rams (W)	2
12/13/09	Sheldon Brown at Giants (W)	60	10/31/48	Bosh Pritchard at Steelers (W)	1
9/13/09	Victor Abiamiri at Panthers (W)	2	10/5/47	Joe Muha vs. Giants (W)	
12/28/08	Joselio Hanson vs. Cowboys (W)	96	10/8/44	Jack Banta vs. Redskins (T)	
	Chris Clemons vs. Cowboys (W)	73	10/31/43	Jack Hinkle vs. Chicago Cardinals (W)	
9/15/08	Chris Gocong at Cowboys (L)	0		Al Wukits* at Giants (L)	
12/30/07		0	11/1/42	Rupert Pate at Redskins (L)	Ę
12/23/07		0	9/20/42	Vic Sears at Cleveland Rams (L)	2
9/24/06	Mike Patterson at 49ers (W)	98	9/15/40	Don Looney* at Packers (L)	Z
10/9/05	Sheldon Brown at Cowboys (L)	80		Theodore Schmitt at Giants (L)	e
1/16/05	Freddie Mitchell vs. Vikings (W)	0	9/25/38	Bob Pylman* vs. Giants (W)	8
	Carlos Emmons vs. Redskins (W)	44	9/25/38	Joe Carter vs. Giants (W)	ç
12/9/01	Brian Dawkins vs. Chargers (W)	49	9/16/38	Jay Arnold at Pittsburgh Pirates (W)	1
9/30/01	Damon Moore vs. Cowboys (W)	10	10/31/37	Joe Pilconis at Pittsburgh Pirates (L)	2
9/15/97	William Thomas at Cowboys (L)	37		555 ·	-
12/22/96	Mike Mamula vs. Cardinals (W)	4	* - denote	es rookie	
	William Thomas at Giants (W)	23		<u>e</u> - denotes playoff game	
9/30/96	Rhett Hall vs. Cowboys (L)	32	<u></u>		
12/24/95	Jerome Henderson at Bears (L)	0			
	Kevin Johnson vs. St. Louis Rams (W)	37			
	Mike Zordich at Giants (W)	58			_
9/24/95	Greg Jackson at Raiders (L)	45	MOS	T FR-TDs, Career	
1/3/94	Byron Evans at 49ers (W)	30		eth Joyner	
9/13/92	Reggie White at Phoenix Cardinals (W)	37	2. 9	players, last by Fletcher Cox	
11/24/91	Seth Joyner at Phoenix Cardinals (W)	34	*i	ncludes playoff games	
11/24/91	Clyde Simmons at Phoenix Cardinals (W)	0	MOS	T FR-TDs, Season	
10/6/91	Seth Joyner at Buccaneers (L)	0		evin Curtis (2007)	
11/12/90	Clyde Simmons vs. Redskins (W)	18		eth Joyner (1991)	
12/3/89	Andre Waters at Giants (W)	3		uqua Parker (2011)	
11/20/88	Cris Carter at Giants (W)	0		egular season only	
9/20/87	Seth Joyner vs. Saints (W)	18			
9/13/87	Reggie White at Redskins (L)	70		SECUTIVE GAMES WITH A FR-TD	
12/15/85	Dave Little at Chargers (L)	,0	1. Ke	evin Curtis (2007) 2	
12/26/82	Greg Brown at Cowboys (W)	0			
10/11/81	Frank LeMaster at Saints (W)	47			
9/27/81	Greg Brown* vs. Redskins (W)	7			
11/16/80	Jerry Robinson at Redskins (W)	, 59			
11/19/78	Herman Edwards at Giants (W)	26			
12/1/74	Will Wynn vs. Packers (W)	87			
10/6/74	Bill Dunstan at Chargers (W)	46			
9/23/74	Joe Lavender vs. Cowboys (W)	96			
11/4/73	Will Wynn* vs. Patriots (W)	24			
11/21/71		5			
	Ben Hawkins at St. Louis Cardinals (W)	5			
	Steve Preece vs. Falcons (T)	21			
	Harold Wells at Redskins (W)	60			
10/10//5		60			

10/10/65 George Tarasovic at Cowboys (W)

ALL-TIME KICK RETURNS FOR TDS

PUNT RETURNS FOR TOUCHDOWNS						
Date	Player/Opponent/Result	Yards	KICKOFF Date			
12/2/12	Damaris Johnson* at Cowboys (L)	98	11/23/14			
9/27/15	Darren Sproles at Jets (W)	89	9/17/61			
11/22/92	Vai Sikahema at Giants (W)	87	10/7/50			
9/13/09	DeSean Jackson at Panthers (W)	85	9/21/14			
10/19/03	Brian Westbrook at Giants (W)	84	11/13/38			
12/6/15	Darren Sproles at Patriots (W)	83	11/23/08			
9/28/14	Darren Sproles at 49ers (L)	82	9/22/63			
12/21/03	Brian Westbrook vs. 49ers (L)	81	12/2/62			
10/4/59	Tommy McDonald vs. Giants (W)	81	12/11/77			
10/25/42	Ernie Steele* at Bears (L)	80 (lateral)	10/23/16			
12/21/47	<u>Bosh Pritchard at Steelers (W)</u>	79	9/22/68			
11/25/02	Brian Mitchell at 49ers (W)	76	12/2/45			
11/30/86	Greg Garrity at Los Angeles Raiders (W)	76	11/1/42			
12/13/09	DeSean Jackson at Giants (W)	72	9/22/96			
9/24/00	Brian Mitchell at Saints (W)	72	11/12/44			
10/30/49	Clyde Scott* at Steelers (W)	70	9/24/55			
11/23/47	Pat McHugh* at Boston Yanks (L)	69	11/24/96			
10/5/08	DeSean Jackson* vs. Redskins (L)	68	9/28/47			
11/6/66	Aaron Martin vs. Cowboys (W)	67	11/4/01			
12/3/61	Timmy Brown at Steelers (W)	66	12/24/94			
11/10/14	Darren Sproles vs. Panthers (W)	65	11/6/66			
12/19/10	DeSean Jackson at Giants (W)	65	12/2/79			
12/19/65	Bob Shann* vs. Lions (L)	63	11/6/66			
10/11/59	Art Powell* vs. Steelers (W)	58	11/14/99			
9/3/78	Wally Henry vs. Los Angeles Rams (L)	57	11/18/84			
11/9/52	Don Stevens* vs. Redskins (W)	56	10/1/00			
10/31/48	Bosh Pritchard at Steelers (W)	55	10/16/16			
10/22/44	Steve Van Buren* vs. Boston Yanks (W)	55	12/17/95			
10/6/68	Alvin Haymond at Redskins (L)	54	11/2/97			
10/26/52	Bibbles Bawel* at Giants (W)	52				
12/8/46	Steve Van Buren at Boston Yanks (W)	50	* - denotes			
12/4/49	Frank Reagan at Giants (W)	41				
11/2/47	Pete Pihos* at Redskins (W)	26				
10/18/36	Stumpy Thomason at Boston Redskins (L)	15				
* - denote	s rookie					

<u>Underline</u> - denotes playoff game

BLOCKED PUNT RETURNS FOR TOUCHDOWNS

<u>Date</u>	<u>Player/Opponent/Result</u>	Yards
12/6/15	Najee Goode at Patriots (W)	24
12/28/14	Trey Burton* at Giants (W)	27
10/5/14	Chris Maragos vs. Rams (W)	10
9/28/14	Brad Smith at 49ers (L)	0
11/22/92	Ken Rose at Giants (W)	3
9/2/84	Rich Kraynak at Giants (L)	8
10/31/71	Bill Hobbs vs. Broncos (W)	0
12/20/70	Mike Dirks vs. Steelers (W)	0
11/12/67	Jim Nettles at Los Angeles Rams (L)	0
12/18/49	Leo Skladany* at Los Angeles Rams (W)	2
11/3/46	Augie Lio vs. Giants (W)	0

* - denotes rookie

<u>Underline</u> - denotes playoff game

F RETURNS FOR TOUCHDOWNS

	NICKUI		
5	<u>Date</u>	<u>Player/Opponent/Result</u>	<u>Yards</u>
<u>5</u> 3	11/23/14	Josh Huff* vs. Titans (W)	107
7	9/17/61	Timmy Brown vs. Browns (W)	105
7	10/7/50	Russ Craft vs. Los Angeles Rams (W)	103
ō	9/21/14	Chris Polk vs. Redskins (W)	102
4	11/13/38	Dave Smukler at Brooklyn Dodgers (L)	100
3	11/23/08	Quintin Demps* at Ravens (L)	100
2	9/22/63	Timmy Brown vs. Cardinals (L)	100
1	12/2/62	Timmy Brown at Redskins (W)	99
1	12/11/77	Wilbert Montgomery* vs. Giants (W)	99
)	10/23/16	Josh Huff vs. Vikings (W)	98
7	9/22/68	Alvin Haymond vs. Giants (L)	98
5	12/2/45	Steve Van Buren at Giants (L)	98
5	11/1/42	Bosh Pritchard* at Redskins (L)	97
2 2 0	9/22/96	Derrick Witherspoon at Falcons (W)	97
2	11/12/44	Steve Van Buren* vs. Giants (T)	97
	9/24/55	Jerry Norton vs. Giants (W)	96
7	11/24/96	Derrick Witherspoon at Cardinals (L)	95
3	9/28/47	Steve Van Buren vs. Redskins (W)	95
7	11/4/01	Brian Mitchell at Cardinals (W)	94
5	12/24/94	Herschel Walker at Bengals (L)	94
5	11/6/66	Timmy Brown vs. Cowboys (W)	93
5	12/2/79	Billy Campfield vs. Lions (W)	92
3	11/6/66	Timmy Brown vs. Cowboys (W)	90
3	11/14/99	Allen Rossum vs. Redskins (W)	89
7	11/18/84	Andre Waters* vs. Redskins (W)	89
5	10/1/00	Brian Mitchell vs. Falcons (W)	89
5		Wendell Smallwood* at Redskins (L)	86
5	12/17/95	Derrick Witherspoon vs. Cardinals (W)	86
4	11/2/97	Willie Clark at Cardinals (L)	39
n l			

s rookie

MISSED FIELD GOAL RETURNS FOR TOUCHDOWNS

Date	Player/Opponent/Result	<u>Yards</u>
9/26/71	Al Nelson vs. Cowboys (L)	101
12/11/66	Al Nelson vs. Browns (W)	100
9/16/62	Timmy Brown vs. St. Louis Cardinals (L)	99

BLOCKED FIELD GOAL RETURNS FOR TOUCHDOWNS

Date	Player/Opponent/Result	Yards
10/23/05	Matt Ware vs. Chargers (W)	65
11/20/88	Clyde Simmons at Giants (W)	15

BEST PERFORMANCES VS. EAGLES



SCORING

Most Touchdowns Scored

- 5 James Stewart, Jaguars (10/12/97 at Jax.) (all rushing)
- 4 Joseph Addai, Colts (11/26/06 at Ind.); Larry Brown, Redskins (12/16/73 at Was.); Ron Johnson, Giants (10/2/72 at Phi.); MacArthur Lane, Cardinals (10/18/70 at Phi.); John David Crow, Cardinals (12/16/62 at StL); Jim Taylor, Packers (11/11/62 at Phi.); Jim Brown, Browns (11/19/61 at Cle.)

Most Field Goals

5 (7 times) last by Josh Brown, Giants (10/27/13 at Phi., 5 att) and Al Del Greco, Titans (12/3/00 at Phi., 5 att)

Longest Field Goal

- 62 Matt Bryant, Buccaneers (10/22/06 at TB)
- 56 Justin Tucker, Ravens (9/16/12 at Phi.)
- 56 Mason Crosby, Packers (9/12/10 at Phi.)
- 56 Morten Andersen, Saints (12/26/93 at Phi.)
- 55 (2 times) last by Martin Gramatica (12/23/07 at NO)

RUSHING

Most Rushing Attempts

43 Butch Woolfolk, Giants (11/20/83 at Phi.)

Most Yards Rushing

- 237 Emmitt Smith, Cowboys (10/31/93 at Phi.) 30 att.
- 237 Jim Brown, Browns (11/19/61 at Cle.) 34 att.
- 235 Doug Martin, Buccaneers (11/22/15 vs. TB) 27 att.
- 223 Jim Brown, Browns (11/3/63 at Phi.) 28 att.
- 221 Gerald Riggs, Redskins (9/17/89 at Was.) 29 att.

Most Touchdowns Rushing

5 James Stewart, Jaguars (10/12/97 at Jax.)
4 Joseph Addai, Colts (11/26/06 at Ind.); Jim Taylor, Packers (11/11/62 at Phi.); Jim Brown, Browns (11/19/61 at Cle.)

Longest Run From Scrimmage

- 87t John Henry Johnson, Steelers (12/11/60 at Pit.)
- 85t Reggie Brooks, Redskins (9/19/93 at Phi.)
- 84t Herschel Walker, Cowboys (12/14/86 at Dal.)
- 84 Doug Martin, Buccaneers (11/22/15 vs. TB)

PASSING

Most Passes Attempted

- 63 Eli Manning, Giants (12/22/16 at Phi.)
- 58 Ryan Fitzpatrick, Jets (9/27/15 at NYJ
- 57 Eli Manning, Giants (12/17/17 at NYG))
- 56 Tom Brady, Patriots (12/6/15 at NE)
- 56 Fran Tarkenton, Vikings (12/3/78 at Min.)

Most Passes Completed

- 38 Eli Manning, Giants (12/22/16 at Phi.
- 37 Eli Manning, Giants (12/17/17 at NYG))
- 37 Daunte Culpepper, Vikings (9/20/04 at Phi.)
- 36 Philip Rivers, Chargers (9/15/13 at Phi.)
- 35 (2 times) last by Eli Manning, Giants (9/24/17 at Phi.)

Most Yards Gained Passing

- 446 Jon Kitna, Lions (9/23/07 at Phi.)
- 434 Eli Manning, Giants (12/17/17 at NYG)
- 429 Eli Manning, Giants (9/28/14 at NYG)
- 428 Joe Montana, 49ers (9/24/89 at Phi.)
- 427 Kirk Cousins, Redskins (9/21/14 at Phi.)

Most Touchdown Passes

5 Matthew Stafford, Lions (11/26/15 at Det.); Jameis Winston, Buccaneers (11/22/15 vs. TB); Eli Manning, Giants (12/30/12 at NYG); Joe Montana, 49ers (9/24/89 at Phi.); Craig Morton, Cowboys (10/19/69 at Dal.); Don Meredith, Cowboys (10/9/66 at Dal.); Don Meredith, Cowboys (10/9/66 at Dal.); Don Meredith, Cowboys (9/29/68 at Phi.); Sonny Jurgensen, Redskins (10/11/64 at Was.); Sammy Baugh, Redskins (9/28/47 at Phi.); Frank Filchock, Redskins (10/8/44 at Phi.)

Longest Pass Play

- 96 Bill Kilmer to Walter Roberts, Saints (11/19/67 at Phi.)
- 93t Neil Lomax to Ernie Jones, Cardinals (12/10/88 at Pho.)
- 91t Jon Kitna to Roy Williams, Lions (9/23/07 at Phi.)
- 90t Seneca Wallace to Koren Robinson (11/2/08 at Sea.)
- 90t Virgil Carter to Speedy Thomas, Bengals (9/19/71 at Cin.)

RECEIVING

Most Passes Caught

- 13 Wes Welker, Patriots (11/25/07 at NE)
- 13 Terrell Owens, 49ers (11/25/02 at SF)
- 12 (7 times) last by Antonio Brown (9/25/16 vs. Pit.)

Most Yards Gained Receiving

- 225 Kenny Britt, Titans (10/24/10 at Ten.) 7 rec.
- 213 Tony Hill, Cowboys (11/12/79 at Dal.) 7 rec.
- 212 Hugh Taylor, Redskins (9/28/47 at Phi.) 8 rec.
- 204 Roy Williams, Lions (9/23/07 at Phi.) 9 rec.
- 193 Jessie Hester, Raiders (11/30/86 at LA) 4 rec.

Most Touchdown Passes Caught

3 (17 times) last by Calvin Johnson, Lions (11/26/15 at Det.)

INTERCEPTIONS

Most Interceptions

3 (14 times) last by Lofa Tatupu, Seahawks (12/2/07 at Phi.) Longest Interception Return

107t Ed Reed, Ravens (11/23/08 at Bal.)

- 100t Mike Gaechter, Cowboys (10/14/62 at Dal.)
- 99t Patrick Robinson, Saints (11/5/12 at NO)
- 98 Brandon McDonald (12/15/08 vs. Cle.)
- 97t Darren Sharper, Saints (9/20/09 at Phi.)

MISCELLANEOUS

Most Punts

- 14 Sammy Baugh, Redskins (11/5/39 at Was.)
- Longest Punt
 - 85 Sammy Baugh, Redskins (12/1/40 at Was.)
 - 80 Parker Hall, Cleveland Rams (12/3/39 at Phi.)

Longest Kickoff Return

- 105t Trindon Holliday, Broncos (9/29/13 at Den.)
- 104t Buddy Young, Colts (11/15/53 at Phi.)
- 103t George Hoey, Cardinals (11/21/71 at StL)
- 102t Larry Jones, Redskins (11/24/74 at Was.)
- 101t Wallace Francis, Bills (10/7/73 at Buf.)
- 101t Amos March, Cowboys (10/14/62 at Dal.)

Longest Punt Return

- 90t Adam Jones, Titans (11/19/06 at Phi.)
- 90t Jacquez Green, Redskins (9/16/02 at Was.)
- 88t Andre Coleman, Chargers (9/17/95 at Phi.)
- 88t George Grosvenor, Cardinals (11/8/36 at Chi.)
- 87t Ted Ginn Jr., Dolphins (11/18/07 at Phi.)

74t Bull Karcis, Giants (10/16/38 at NYG)

65t Willie Teal, Vikings (12/1/85 at Phi.)

Longest Return With Intercepted Lateral

64 Ray Edwards, Falcons (9/18/11 at Atl.)

93t Dick Poillon, Redskins (11/21/48 at Phi.)

86t Johnny Roland, Cardinals (10/2/66 at Phi.)

Longest Fumble Return

93t James Sanders, Cardinals (9/23/12 at Arz.)

69t DeMarcus Ware, Cowboys (10/8/06 at Phi.)

SINGLE-SEASON TEAM RECORDS

SCORING Most Points Scored 474 (2014, 16 games) 457 (2017, 16 games) 442 (2013, 16 games) 439 (2010, 16 games) 429 (2009, 16 games) **Fewest Scored** 51 (1936, 12 games) 60 (1935, 11 games) 77 (1933, 9 games) Most Allowed 444 (2012, 16 games) 430 (2015, 16 games) 409 (1967, 14 games) 400 (2014, 16 games) 393 (1973, 14 games) Fewest Allowed 85 (1934, 11 games) 131 (1944, 10 games) 133 (1945, 10 games) TOUCHDOWNS Most Scored 54 (2014, 16 games) 53 (2017, 16 games) 53 (2013, 16 games) 50 (1948, 12 games) 49 (3x - 2010, 16 games) Fewest Scored 6 (1936, 12 games) Most Allowed 52 (2012, 16 games) 52 (1967, 14 games) 50 (2015, 16 games) 48 (2014, 16 games) Fewest Allowed 10 (1934, 11 games) 17 (1950, 12 games) 17 (1949, 12 games) 18 (1945, 10 games) Most by Rushing 25 (1949, 12 games) 25 (1945, 10 games) 23 (2003, 16 games) Most by Passing 38 (2017, 16 games) 34 (1990, 16 games) 34 (1961, 14 games) 33 (1954, 12 games) 32 (2x - 2013, 16 games) KICKING Most Field Goals Made 35 (2016, 16 games) 33 (2008, 16 games) 32 (2014, 16 games) 32 (2010, 16 games) 32 (2009, 16 games) Most PATs Made 54 (2014, 16 games) 50 (1948, 12 games) 48 (2006, 16 games)

48 (1980, 16 games)

47 (2x - 2010, 16 games)

RUSHING Most Attempts 632 (1949, 12 games) 587 (1978, 16 games) 581 (1950, 12 games) **Most Yards Gained** 2,607 (1949, 12 games) 2,566 (2013, 16 games) 2,556 (1990, 16 games) 2,509 (1981, 16 games) 2,456 (1978, 16 games) PASSING Most Attempts 623 (2015, 16 games) 621 (2014, 16 games) 620 (2005, 16 games) 618 (2012, 16 games) 609 (2016, 16 games) **Most Completions** 405 (2015, 16 games) 384 (2014, 16 games) 380 (2016, 16 games) 367 (2012, 16 games) 362 (2008, 16 games) Most Yards Gained (Gross) 4,581 (2014, 16 games) 4,406 (2013, 16 games) 4,380 (2009, 16 games) 4,341 (2015, 16 games) 4,309 (2006, 16 games) **TOTAL NET YARDS** Most Gained 6,676 (2013, 16 games) 6,386 (2011, 16 games) 6,348 (2014, 16 games) 6,230 (2010, 16 games) 6,103 (2006, 16 games) **FIRST DOWNS Most First Downs** 356 (2014, 16 games) 356 (2011, 16 games) 355 (2013, 16 games) 339 (2015, 16 games) 338 (2017, 16 games) Most by Rushing 157 (1981, 16 games) 143 (1978, 16 games) 143 (1949, 12 games) 142 (1950, 12 games) 138 (1992, 16 games) Most by Passing 218 (2014, 16 games) 204 (2008, 16 games) 203 (1997, 16 games) 197 (2013, 16 games) 197 (2011, 16 games) Most by Penalty 41 (2003, 16 games) 37 (2017, 16 games) 36 (2015, 16 games) 34 (1988, 16 games) 32 (1998, 16 games)

FUMBLES Most Opponents' Fumbles Recovered 27 (1987, 15 games) 26 (1989, 16 games) 25 (1971, 14 games) 22 (1991, 16 games) 22 (2002, 16 games) 22 (1954, 12 games) **INTERCEPTIONS Most Thrown** 36 (1936, 12 games) 34 (1933, 9 games) 31 (1963, 14 games) 31 (1962, 14 games) 31 (1953, 12 games) Most Intercepted 33 (1944, 10 games) 32 (1988, 16 games) 31 (1950, 12 games) 30 (1960, 12 games) 30 (1989, 16 games) PENALTIES Most Penalties 138 (1994, 16 games) 134 (2005, 16 games) 129 (2010, 16 games) 124 (2004, 16 games) 120 (1990, 16 games) Most Yards Penalized 1,130 (2005, 16 games) 1,107 (1994, 16 games) 1,101 (2010, 16 games) 995 (2014, 16 games) 983 (2006, 16 games) QUARTERBACK SACKS Most Sacks Made 62 (1989, 16 games) 60 (1984, 16 games) 57 (1987, 15 games) 56 (2002, 16 games) 55 (1992, 16 games) 55 (1991, 16 games) Most Sacks Allowed 104 (1986, 16 games) 72 (1987, 15 games) 64 (1997, 16 games) 64 (1992, 16 games) 60 (1984, 16 games) Fewest Sacks Allowed 22 (1981, 16 games) 23 (2008, 16 games) 23 (1970, 14 games) 26 (1971, 14 games) 26 (1968, 14 games)

1949 Won 11, Lost 1 (.917) Best Season, win total 201713 wins, 3 losses 200413 wins, 3 losses Worst Season 1936 Won 1, Lost 11 (.083) Longest Winning Streak 9 (9/24/17 - 11/26/17) 9 (10/19/03 - 12/15/03) 9 (9/30/60 - 12/4/60) Longest Winning Streak at Home 13 (12/14/47 - 12/11/49) Longest Losing Streak at Home 10 (10/14/12 - 10/27/13) Longest Winning Streak on Road 9 (10/19/03 - 10/24/04) 9 (11/12/00 - 12/16/01) Longest Losing Streak on Road 12 (12/14/97 - 10/3/99) 12 (10/15/39 - 12/1/40) Longest Losing Streak 14 (9/20/36 - 9/21/37) **Most Consecutive Wins - Start of** Season 7 in 2004 Most Consecutive Wins - End of Season 8 in 1949 (Reg. Season) Most Consecutive Losses - Start of Season 11 in 1968 Most Consecutive Losses - End of Season 11 in 1936 **Total Shutouts by Eagles** 36 last vs. NYG, 10/12/14 Most Shutouts in a Season 4 in 1934 and 1948 Most Consecutive Games Scored Points 120 (11/18/62 - 10/3/71) Most Consecutive Games Scored Touchdown 92 (10/2/77 - 10/16/83) Largest Comeback Victory 28-24 vs. Chicago Cardinals at Metropolitan Stadium, October 25, 1959 (came back from 24-0 deficit in 3rd gtr.) 28-24 vs. Washington Redskins at Griffith Stadium, October 27, 1946 (came back from 24-0 deficit at halftime) Largest Comeback vs. Eagles 28-23 vs. Minnesota Vikings at Veterans Stadium, December 1, 1985 (came back from 23-0 deficit in 4th qtr.)

Best Season, win percentage



SCORING Most Allowed in 1st Half 42 at Cowboys, 10/19/1969 Most Scored 38 at Giants, 11/26/1972 64 vs. Cincinnati Reds, 11/6/34 35 (six times) last at Giants, 12/30/2012 59 at Washington Redskins, 11/15/10 Most Scored Both Teams 1st Half 56 vs. Detroit Lions, 9/23/07 63 vs. Lions, 9/23/2007, (E-42, D-21) 56 at Chicago Cardinals, 10/25/53 59 at Redskins, 11/15/2010, (E-45, R-14) 56 vs. Los Angeles Rams, 10/7/50 59 at St. Louis Cardinals, 12/16/1962, (E-28, C-31) Most Allowed 57 at St. Louis Cardinals, 12/13/1964, (E-27, C-30) 62 at Giants, 11/26/72 54 at Cowboys, 9/15/2008, (E-30, D-24) 56 at Cowboys, 10/9/66 Most Scored in 3rd Quarter 56 at Giants, 10/15/33 21 vs. Steelers, 9/25/16 Most. Both Teams 21 at Raiders, 11/3/13 87 Eagles 59, Redskins 28, (at Was.) 11/15/10 21 at Falcons, 9/18/11 87 Eagles 45, Redskins 42, (at Phil.) 9/28/47 21 vs. Redskins. 11/12/1990 86 Eagles, 44, Bengals 42, (at Phil.) 11/30/97 21 vs. Patriots, 11/4/1973 Fewest, Both Teams 21 at Redskins, 12/3/1967 0 Eagles 0, Brooklyn Dodgers 0, (at Phil.), 10/1/39 21 vs. Chi. Cardinals (at Minneapolis), 10/25/1959 Most, Both Teams — One Quarter 21 vs. NY Giants, 10/4/1959 47 Eagles 20, Cardinals 27, (at StL), 12/13/64 21 vs. Redskins, 11/28/1954 Most Scored in 1st Quarter 21 vs. NY Bulldogs, 11/20/1949 28 at Redskins, 11/15/2010 Most Allowed in 3rd Quarter 27 at Steelers, 12/12/1965 28 vs. Redskins, 10/1/1955 26 vs. Cincinnati Reds, 11/6/1934 23 at Giants, 10/21/1951 24 at Falcons, 10/8/1967 Most Scored Both Teams 3rd Quarter Most Allowed in 1st Quarter 42 vs. Redskins, 10/1/1955, (E-14, R-28) 28 at Broncos, 10/4/1998 35 at Redskins, 12/3/1967, (E-21, R-14) 28 at Cowboys, 10/19/1969 34 at Redskins, 11/1/1942, (E-14, R-20) 24 at Bills, 12/2/1990 Most Scored in 4th Quarter 21 (eight times) last at Broncos, 9/29/13 28 at NY Giants. 12/19/2010 Most Scored Both Teams in 1st Quarter 28 vs. Lions, 12/8/2013 35 at Saints, 12/23/2007, (E-21, NO-14) 26 at Saints, 1/3/1993 35 at Cowboys, 10/19/1969, (E-7, C-28) 24 vs. Baltimore Colts, 11/15/1953 28 (four times) last at Redskins, 11/15/2010 (E-28, R-0) 23 at 49ers, 10/12/2008 Most Scored in 2nd Quarter Most Allowed in 4th Quarter 31 vs. Lions, 12/30/1995 28 vs. 49ers, 9/24/1989 28 vs. Panthers, 9/13/09 28 vs. Vikings, 12/1/1985 28 vs. Packers, 12/5/2004 28 vs. Chicago Cardinals, 12/7/1947 28 at Cowboys, 11/15/2004 28 vs. Bears, 11/30/1941 28 vs. Saints, 11/19/1967 Most Scored Both Teams 4th Quarter Most Allowed in 2nd Quarter 42 vs. Chicago Cardinals, 12/7/1947, (E-14, C-28) 28 vs. Bears, 10/4/1987 38 vs. 49ers, 9/24/1989, (E-10, S-28) 28 vs. St. Louis Cardinals, 10/18/1970 37 vs. NY Giants, 9/27/2017, (E-13, G-24) 28 vs. Packers, 11/11/1962 37 at Arizona Cardinals, 11/24/1996, (E-17, A-20) 28 at Bears, 10/17/1943 Most Scored in 2nd Half Most Total Both Teams in 2nd Quarter 35 at NY Giants, 12/19/2010 47 at St. Louis Cardinals, 12/13/1964, (E-20, C-27) 35 at St. Louis Cardinals, 11/8/1981 42 at Cowboys, 11/15/2004, (E-28, D-14) 34 vs. Jaguars, 9/7/2014 42 at Redskins, 11/27/1983, (E-21, W-21) 34 vs. Lions, 12/8/2013 38 at St.Louis Cardinals, 12/16/1962, (E-21, C-17) 32 (three times) last vs. Falcons, 10/1/2000 Most Scored in 1st Half Most Allowed in 2nd Half 45 at Redskins, 11/15/2010 49 vs. Bears, 11/30/1941 42 vs. Lions. 9/23/2007 42 vs. Chicago Cardinals, 12/7/1947 38 vs. Lions, 12/30/1995

35 (three times) last vs. Packers, 12/5/2004

34 at Oakland Raiders, 10/17/197131 (seven times) last at Broncos 9/29/13



Most Scored Both Teams 2nd Half

- 56 vs. Chicago Cardinals, 12/7/1947, (E-14, C-42)
- 52 at Vikings, 12/15/2013, (E-21, V-31)
- 52 vs. Redskins, 10/1/1955, (E-21, R-31)
- 50 vs. Lions, 12/30/1995, (E-20, D-30)
- 49 vs. Bears, 11/30/1941, (E-0, B-49)
- 49 vs. Redskins, 9/28/47, (E-21, R-28)

Most Decisive Victory

- 64 Eagles 64, Cincinnati Reds 0, 11/6/34
- 45 (three times) last vs. Boston Yanks (E-45, Y-0), 11/14/48 **Most Decisive Loss**

56 Giants 56, Eagles 0, 10/15/3352 Giants 62, Eagles 10, 11/26/72

TOUCHDOWNS

Most Scored

- 10 vs. Cincinnati Reds, 11/6/34
- 8 at Redskins, 11/15/10
- 8 vs. Lions, 9/23/07
- 8 at Cardinals, 10/25/53
- 8 vs. Rams, 10/7/50

Most Allowed

8 (three times) last at Giants, 11/26/72

Most Scored by Rushing

- 5 at Cowboys, 10/22/61
- 5 vs. Redskins, 10/23/49
- 5 at Redskins, 10/17/48
- 5 vs. Boston Yanks, 12/9/45

Most Allowed by Rushing

- 6 Packers, 11/11/62
- Most by Passing
 - 7 at Raiders, 11/3/13
 - 7 at Redskins, 10/17/54
- Most Allowed by Passing
 - 5 (12 times) last at Lions, 11/26/15

KICKING

Most Field Goals Made

- 6 at Oilers, 11/12/72
- 5 (five times) last vs. Titans, 11/23/14

Most Field Goals Allowed

5 (seven times) last vs. Giants, 10/27/13

TOTAL YARDS

Most Yards Gained

- 592 at Redskins, 11/15/10 (332 passing, 260 rushing) 583 vs. 49ers, 9/18/05 (443 passing, 140 rushing) 582 at Browns, 11/7/65 (352 passing, 230 rushing) 575 vs. Redskins, 11/21/48 (199 passing, 376 rushing) 574 vs. Colts, 11/15/81 (339 passing, 235 rushing) **Fewest Yards Gained** 23 at Lions, 9/20/35 54 vs. Packers, 11/11/62 **Most Yards Allowed**
- 652 at Cowboys, 10/9/66 (440 passing, 212 rushing) Fewest Yards Allowed
 - 29 vs. Brooklyn Dodgers, 12/3/44

FIRST DOWNS

Most, Total

- 34 vs. Saints 10/11/15
- 34 vs. Colts, 11/15/81
- 33 vs. Vikings, 11/11/01
- 32 vs. Cardinals, 11/27/08; at Redskins, 9/17/89; at Chicago Cardinals, 10/25/53; and at Redskins, 12/2/51

Most Allowed, Total

37 vs. Packers, 11/11/62

Fewest Allowed, Total

- 1 at NY Bulldogs, 9/22/49; vs. Brooklyn Dodgers, 10/1/39; at Browns, 12/3/50
- 2 vs. Brooklyn Dodgers, 11/11/34

Most by Rushing

- 25 at Redskins, 12/2/51
- Most Allowed by Rushing
- 21 vs. Packers, 11/11/62 and vs. Browns, 12/13/59

Fewest Allowed by Rushing

0 (7 times) last vs. Cardinals, 11/27/08

Most by Passing

- 24 at Redskins, 9/17/89
- 22 at Redskins, 12/20/14
- 22 at Chargers, 11/15/09
- 22 at Chiefs, 10/2/05

Most Allowed by Passing

- 22 vs. Chargers, 9/15/13
- 22 at Cardinals, 12/13/64
- 21 (3 times) last vs. Rams, 10/5/14

Fewest Allowed by Passing

- 0 (8 times) last at Browns, 12/3/50
- Most by Penalty
 - 8 at Bears, 11/3/02
 - 8 vs. Lions, 12/2/79
- Most Allowed by Penalty 6 (seven times) last at Cowboys, 11/8/15

RUSHING

Most Attempts

- 64 at Redskins, 12/2/51
- 64 at Baltimore Colts, 10/15/50
- 64 vs. Los Angeles Rams, 11/6/49
- 64 at Redskins, 11/28/43
- Most Attempts Allowed
- 67 at Lions, 9/20/35 Most Yards Gained
- 376 vs. Redskins, 11/21/48

Fewest Yards Gained

- -36 at Bears, 11/19/39
- -23 vs. Lions, 11/17/40

Most Yards Allowed

370 at Lions, 9/20/35

Fewest Yards Allowed

- -33 vs. Brooklyn Dodgers, 10/2/43
- -26 at Boston Yanks, 12/8/46
- 6 vs. Chicago Bears, 11/26/17
- 10 vs. Boston Yanks, 10/22/44
- 13 vs. Brooklyn Tigers, 12/3/44



PASSING	Fewest Penalties by Opponent
Most Attempts	0 many times; last at Jets, 10/14/07
62 at Cardinals, 10/26/14	Most Yards Penalized
62 at Bears, 10/2/89	191 at Seahawks, 12/13/92
61 vs. Titans, 11/19/06	171 vs. Saints, 11/23/03
60 at Bengals, 12/4/16	Fewest Yards Penalized
60 at Redskins, 12/1/40	0 many times; last vs. Cowboys, 12/28/08
Fewest Attempts	Most Yards Opponent Penalized
3 vs. Steelers, 12/1/46	170 vs. Bears, 11/26/44
Most Attempts Allowed	Fewest Yards Opponent Penalized
63 vs. Giants, 12/22/16	0 many times; last at Jets, 10/14/07
63 at 49ers, 11/25/02	Most Penalties, Both Teams
58 at Jets, 9/27/15	31 Eagles 19, Houston Oilers 12 (at Phil.), 10/2/88
57 at Giants, 12/17/17	28 Eagles 13, St. Louis Rams 15 (at StL), 12/18/05
57 at Patriots, 12/6/15	Fewest Penalties, Both Teams
Fewest Attempts Allowed	1 Eagles 1, Brooklyn Dodgers 0 (at Phil.), 10/1/39
0 at Browns, 12/3/50	1 Eagles 1, Chicago Cardinals 0 (at Chi.), 11/10/35
1 at NY Bulldogs, 9/22/49; at Cardinals, 11/8/36	1 Eagles 1, Brooklyn Dodgers 0 (at Phil.), 11/11/34
Most Completions	Most Yards Penalized, Both Teams
37 vs. Redskins, 12/26/15	272 Eagles 171, Saints 101 (at Phil.), 11/23/03
37 at Redskins, 12/20/14	262 Eagles 157, Chicago Cardinals 105 (at Chi.), 11/30/52
36 at Bengals, 12/4/16	Fewest Yards Penalized, Both Teams
36 at Falcons, 9/14/15	5 Eagles 5, Pittsburgh Steelers 0 (at Phil.), 10/24/65
36 at Cardinals, 10/26/14	5 Eagles 5, Brooklyn Dodgers 0 (at Phil.), 10/1/39
Fewest Completions	5 Eagles 5, Chicago Cardinals 0 (at Chi.), 11/10/35
0 at Redskins, 10/18/36	5 Eagles 5, Brooklyn Dodgers 0 (at Phil.), 11/11/34
Most Completions Allowed	FUMBLES
38 vs. Giants, 12/22/16]	Most Committed
37 at Giants, 12/17/17)	10 vs. Giants, 10/9/43
37 vs. Vikings, 9/20/04	Most Lost
36 at 49ers, 11/25/02	6 at Redskins, 11/6/55
35 at Jets, 9/27/15	6 at Boston Yanks, 12/8/46
Fewest Completions Allowed	6 vs. Steelers, 10/7/34
0 at Browns, 12/3/50 0 via NV Buildiage 9/22//9	Most Committed by Opponent
0 vs. NY Bulldogs, 9/22/49	8 Packers (at Phil.), 12/1/74
0 at Chicago Cardinals, 11/8/36 0 vs. Brooklyn Dodgers, 11/29/36	7 (six times) last by Giants (at NY), 12/28/02
0 vs. Cincinnati Reds, 11/6/34	Most Fumbles Lost by Opponent
Most Yards Gained (gross)	6 Giants (at NY), 11/17/68
486 vs. Giants, 11/8/53	6 NY Bulldogs (at Phil.), 11/20/49
464 vs. Packers, 12/5/04	5 (six times) last by Oilers (at Hou.), 12/2/91
Fewest Yards Gained (gross)	INTERCEPTIONS
0 at Boston Redskins, 10/18/36	
Most Yards Allowed (gross)	Most Thrown
447 at Cowboys, 10/9/66	7 vs. Cowboys, 9/26/71
446 vs. Lions, 9/23/07	7 at Boston Redskins, 11/3/35
Fewest Yards Allowed (gross)	6 (six times) last vs. Cardinals, 10/21/56
0 at Browns, 12/3/50, at NY Bulldogs, 9/22/49, at Cardinals,	Most Intercepted 9 at Steelers, 12/12/65
11/8/36, and vs. Cincinnati Reds, 11/6/34	
PENALTIES	8 at Cardinals, 9/24/50 7 at Redskins, 12/21/75
Most Penalties	TOTAL TURNOVERS
19 vs. Oilers, 10/2/88	Most Committed
16 at Seahawks, 12/13/92	9 at Bears, 10/12/47
16 at Giants, 12/3/89	Most Forced by Defense
Fewest Penalties	12 at Steelers, 12/12/65 (9 INTs, 3 fumble rec.)

- west Penalties
- 0 many times; last vs. Cowboys, 12/28/08

Most Penalties by Opponent

22 vs. Bears, 11/26/44

12 at Cardinals, 9/24/50 (8 INTs, 4 fumble rec.)



PUNTS

Most Punts

15 at Giants, 12/6/87

- 12 vs. Giants, 12/12/54. at Packers, 11/2/52. vs. Redskins, 10/4/42
- **Fewest Punts**
 - 0 (four times) last vs. Colts, 11/15/81

PUNT RETURNS

Most Punt Returns

12 at Browns, 12/3/50
Most Punt Returns by Opponent
9 (five times) last at Cardinals, 12/24/05
Most Yards Punt Returns
148 at Boston Yanks, 12/8/46
Most Yards Punt Returns Allowed
147 vs. Cardinals, 10/2/66

KICKOFF RETURNS

Most Kickoff Returns

- 9 at Giants, 11/26/72
- 9 at Giants, 11/10/46

Most Kickoff Returns Allowed

9 (six times) last vs. Cardinals, 11/27/08 Most Yards Kickoff Returns

261 vs. Cowboys, 11/6/66

- 253 at Cardinals, 11/24/96
- 235 vs. Cardinals, 9/19/65

Most Yards Kickoff Returns by Opponent

256 at Browns, 11/7/65

SACKS

Most Sacks Recorded

- 11 at Cowboys, 9/15/91
- 10 vs. Lions, 9/23/07
- 9 vs. Panthers, 11/10/14
- 9 at Dolphins, 12/11/11
- 9 vs. Steelers, 9/21/08
- 9 at Falcons, 12/16/84

Most Sacks Allowed

- 12 at Giants, 9/30/07
- 11 vs. Bears, 10/4/87
- 11 at Raiders, 11/30/86
- 11 vs. Lions, 11/16/86
- 11 at Cardinals, 12/18/83

ALL-TIME TEAM HIGHS AND LOWS



	EAGLES HIGHS		CATEGORY		EAGLES LOWS	
64	vs. Cin.	11/6/34	POINTS	0	last vs. Dal.	12/31/17
10	vs. Cin.	11/6/34	TOUCHDOWNS	0	last vs. Dal.	12/31/17
5	(4x) last at Dal.	10/22/61	RUSHING TDS	0	last vs. Dal.	12/31/17
7	(2x) last at Oak.	11/3/13	PASSING TDS	0	last vs. Dal.	12/31/17
7	(2x) last at Hou.	11/12/72	FIELD GOALS ATTEMPTED	0	last vs. Dal.	12/31/17
6	at Hou.	11/12/72	FIELD GOALS MADE	0	last vs. Dal.	12/31/17
34	(2x) last vs. NO	10/11/15	TOTAL FIRST DOWNS	2	(5x) last vs. Was.	10/24/37
25	at Was.	12/2/51	RUSHING FIRST DOWNS	0	(7x) last at Dal.	10/9/05
24	at Was.	9/17/89	PASSING FIRST DOWNS	0	(2x) last vs. NYG	10/5/57
592	at Was.	11/15/10	TOTAL NET YARDS	23	at Det.	9/20/35
64	(3x) last at Was.	12/2/51	RUSHING ATTEMPTS	9	(4x) last at Dal.	10/9/05
376	vs. Was.	11/21/48	NET YARDS RUSHING	-36	at Chi.	11/19/39
460	vs. NYG	11/8/53	NET YARDS PASSING	-13	vs. NYG	12/11/77
12	at NYG	9/30/07	QB SACKS ALLOWED	0	last at Dal	11/19/17
486	vs. NYG	11/8/53	GROSS YARDS PASSING	0	at Boston Redskins	10/18/36
62	(2x) last at Ari.	10/26/14	PASS ATTEMPTS	3	vs. Pit.	12/1/46
37	last vs. Was.	12/26/15	PASS COMPLETIONS	0	at Bos.	10/18/36
7	(2x) last vs. Dal.	9/26/71	INTERCEPTIONS THROWN	0	last at NYG	12/12/17
9	at Chi.	10/12/47	TOTAL TURNOVERS	0	last at NYG	12/12/17
10	vs. NYG	10/9/43	FUMBLES BY	0	last at Dal	11/19/17
6	(3x) last at Was.	11/6/55	FUMBLES LOST	0	last at NYG	12/12/17
15	at NYG	12/6/87	PUNTS	0	last vs. Bal.	11/15/81
60.0	(2x) last at Min.	10/28/62	PUNTING AVERAGE	0.0	last vs. Bal.	11/15/81
19	vs. Hou.	10/2/88	PENALTIES	0	(16x) last vs. Dal.	12/28/08
191	at Sea.	12/13/92	YARDS PENALIZED	0	(16x) last vs. Dal.	12/28/08
	OPPONENTS HIGHS		<u>CATEGORY</u>		OPPONENTS LOWS	
62	at NYG	11/26/72	POINTS	0	OPPONENTS LOWS last vs. NYG	10/12/14
62 8	at NYG (3x) last at NYG	11/26/72 11/26/72		0 0		11/26/17
	at NYG	11/26/72 11/11/62	POINTS	-	last vs. NYG	11/26/17 12/31/17
8	at NYG (3x) last at NYG	11/26/72 11/11/62 11/26/15	POINTS TOUCHDOWNS	0	last vs. NYG last vs. Chi.	11/26/17 12/31/17 11/26/17
8 6	at NYG (3x) last at NYG vs. GB (12x) last last at Det. at NO	11/26/72 11/11/62 11/26/15 11/30/69	POINTS TOUCHDOWNS RUSHING TDS	0	last vs. NYG last vs. Chi. last vs. Dal.	11/26/17 12/31/17 11/26/17 12/10/17
8 6 5	at NYG (3x) last at NYG vs. GB (12x) last last at Det.	11/26/72 11/11/62 11/26/15 11/30/69 10/27/13	POINTS TOUCHDOWNS RUSHING TDS PASSING TDS	0 0 0	last vs. NYG last vs. Chi. last vs. Dal. last vs. Chi. last at LAR last vs. Dal.	11/26/17 12/31/17 11/26/17 12/10/17 12/31/17
8 6 5 7 5 37	at NYG (3x) last at NYG vs. GB (12x) last last at Det. at NO (7x) last vs. NYG vs. GB	11/26/72 11/11/62 11/26/15 11/30/69	POINTS TOUCHDOWNS RUSHING TDS PASSING TDS FIELD GOALS ATTEMPTED	0 0 0 0	last vs. NYG last vs. Chi. last vs. Dal. last vs. Chi. last at LAR	11/26/17 12/31/17 11/26/17 12/10/17 12/31/17 12/3/50
8 6 5 7 5	at NYG (3x) last at NYG vs. GB (12x) last last at Det. at NO (7x) last vs. NYG	11/26/72 11/11/62 11/26/15 11/30/69 10/27/13	POINTS TOUCHDOWNS RUSHING TDS PASSING TDS FIELD GOALS ATTEMPTED FIELD GOALS MADE TOTAL FIRST DOWNS RUSHING FIRST DOWNS	0 0 0 0 0	last vs. NYG last vs. Chi. last vs. Dal. last vs. Chi. last at LAR last vs. Dal.	11/26/17 12/31/17 11/26/17 12/10/17 12/31/17 12/3/50 11/27/08
8 6 5 7 5 37	at NYG (3x) last at NYG vs. GB (12x) last last at Det. at NO (7x) last vs. NYG vs. GB	11/26/72 11/11/62 11/26/15 11/30/69 10/27/13 11/11/62 11/11/62 12/13/64	POINTS TOUCHDOWNS RUSHING TDS PASSING TDS FIELD GOALS ATTEMPTED FIELD GOALS MADE TOTAL FIRST DOWNS	0 0 0 0 0 1 0 0	last vs. NYG last vs. Chi. last vs. Dal. last vs. Chi. last at LAR last vs. Dal. (3x) last at Cle. (6x) last vs. Ari. (8x) last at Cle.	11/26/17 12/31/17 11/26/17 12/10/17 12/31/17 12/3/50 11/27/08 12/3/50
8 5 7 5 37 21 22 652	at NYG [3x] last at NYG vs. GB [12x] last last at Det. at NO [7x] last vs. NYG vs. GB [2x] last vs. GB at StL at Dal.	11/26/72 11/11/62 11/26/15 11/30/69 10/27/13 11/11/62 11/11/62 12/13/64 10/9/66	POINTS TOUCHDOWNS RUSHING TDS PASSING TDS FIELD GOALS ATTEMPTED FIELD GOALS MADE TOTAL FIRST DOWNS RUSHING FIRST DOWNS PASSING FIRST DOWNS TOTAL NET YARDS	0 0 0 0 0 1 0	last vs. NYG last vs. Chi. last vs. Dal. last vs. Chi. last at LAR last vs. Dal. (3x) last at Cle. (6x) last vs. Ari. (8x) last at Cle. vs. Brooklyn	11/26/17 12/31/17 11/26/17 12/10/17 12/31/17 12/3/50 11/27/08 12/3/50 12/3/44
8 6 7 5 37 21 22 652 67	at NYG [3x] last at NYG vs. GB [12x] last last at Det. at NO [7x] last vs. NYG vs. GB [2x] last vs. GB at StL	11/26/72 11/11/62 11/26/15 11/30/69 10/27/13 11/11/62 11/11/62 12/13/64 10/9/66 9/20/35	POINTS TOUCHDOWNS RUSHING TDS PASSING TDS FIELD GOALS ATTEMPTED FIELD GOALS MADE TOTAL FIRST DOWNS RUSHING FIRST DOWNS PASSING FIRST DOWNS TOTAL NET YARDS RUSHING ATTEMPTS	0 0 0 0 0 1 0 0	last vs. NYG last vs. Chi. last vs. Dal. last vs. Chi. last at LAR last vs. Dal. (3x) last at Cle. (6x) last vs. Ari. (8x) last at Cle. vs. Brooklyn (2x) last vs. Ari.	11/26/17 12/31/17 12/10/17 12/31/17 12/31/17 12/3/50 11/27/08 12/3/50 12/3/44 11/27/08
8 5 7 5 37 21 22 652	at NYG [3x] last at NYG vs. GB [12x] last last at Det. at NO [7x] last vs. NYG vs. GB [2x] last vs. GB at StL at Dal.	11/26/72 11/11/62 11/26/15 11/30/69 10/27/13 11/11/62 11/11/62 12/13/64 10/9/66	POINTS TOUCHDOWNS RUSHING TDS PASSING TDS FIELD GOALS ATTEMPTED FIELD GOALS MADE TOTAL FIRST DOWNS RUSHING FIRST DOWNS PASSING FIRST DOWNS TOTAL NET YARDS	0 0 0 0 1 0 0 29	last vs. NYG last vs. Chi. last vs. Dal. last vs. Chi. last at LAR last vs. Dal. (3x) last at Cle. (6x) last vs. Ari. (8x) last at Cle. vs. Brooklyn	11/26/17 12/31/17 11/26/17 12/10/17 12/31/17 12/3/50 11/27/08 12/3/50 12/3/44
8 6 7 5 37 21 22 652 67	at NYG [3x] last at NYG vs. GB [12x] last last at Det. at NO [7x] last vs. NYG vs. GB [2x] last vs. GB at StL at Dal. at Det.	11/26/72 11/11/62 11/26/15 11/30/69 10/27/13 11/11/62 11/11/62 12/13/64 10/9/66 9/20/35	POINTS TOUCHDOWNS RUSHING TDS PASSING TDS FIELD GOALS ATTEMPTED FIELD GOALS MADE TOTAL FIRST DOWNS RUSHING FIRST DOWNS PASSING FIRST DOWNS TOTAL NET YARDS RUSHING ATTEMPTS	0 0 0 0 1 0 0 29 10	last vs. NYG last vs. Chi. last vs. Dal. last vs. Chi. last at LAR last vs. Dal. (3x) last at Cle. (6x) last vs. Ari. (8x) last at Cle. vs. Brooklyn (2x) last vs. Ari.	11/26/17 12/31/17 12/10/17 12/31/17 12/31/17 12/3/50 11/27/08 12/3/50 12/3/44 11/27/08
8 5 7 5 37 21 22 652 67 370	at NYG [3x] last at NYG vs. GB [12x] last last at Det. at NO [7x] last vs. NYG vs. GB [2x] last vs. GB at StL at Dal. at Det. at Det.	11/26/72 11/11/62 11/26/15 11/30/69 10/27/13 11/11/62 11/11/62 12/13/64 10/9/66 9/20/35 9/20/35	POINTS TOUCHDOWNS RUSHING TDS PASSING TDS FIELD GOALS ATTEMPTED FIELD GOALS MADE TOTAL FIRST DOWNS RUSHING FIRST DOWNS PASSING FIRST DOWNS TOTAL NET YARDS RUSHING ATTEMPTS NET YARDS RUSHING	0 0 0 0 1 0 0 29 10	last vs. NYG last vs. Chi. last vs. Dal. last vs. Chi. last at LAR last vs. Dal. (3x) last at Cle. (6x) last vs. Ari. (8x) last at Cle. vs. Brooklyn (2x) last vs. Ari. vs. Brooklyn	11/26/17 12/31/17 12/10/17 12/31/17 12/31/17 12/3/50 11/27/08 12/3/50 12/3/44 11/27/08
8 5 7 5 37 21 22 652 67 370 440	at NYG [3x] last at NYG vs. GB [12x] last last at Det. at NO [7x] last vs. NYG vs. GB [2x] last vs. GB at StL at Dal. at Det. at Det. at Dal. at Dal. at Dal. at Dal. at Dal.	11/26/72 11/11/62 11/26/15 11/30/69 10/27/13 11/11/62 11/11/62 12/13/64 10/9/66 9/20/35 9/20/35 10/9/66	POINTS TOUCHDOWNS RUSHING TDS PASSING TDS FIELD GOALS ATTEMPTED FIELD GOALS MADE TOTAL FIRST DOWNS RUSHING FIRST DOWNS PASSING FIRST DOWNS TOTAL NET YARDS RUSHING ATTEMPTS NET YARDS RUSHING NET YARDS PASSING	0 0 0 1 0 29 10 -33	last vs. NYG last vs. Chi. last vs. Dal. last vs. Chi. last at LAR last vs. Dal. (3x) last at Cle. (6x) last vs. Ari. (8x) last at Cle. vs. Brooklyn (2x) last vs. Ari. vs. Brooklyn NA	11/26/17 12/31/17 12/10/17 12/31/17 12/3/50 11/27/08 12/3/50 12/3/44 11/27/08 10/2/43
8 5 7 5 37 21 22 652 67 370 440 11	at NYG [3x] last at NYG vs. GB [12x] last last at Det. at NO [7x] last vs. NYG vs. GB [2x] last vs. GB at StL at Dal. at Det. at Det. at Dal. at Dal. at Dal.	11/26/72 11/11/62 11/26/15 11/30/69 10/27/13 11/11/62 11/11/62 12/13/64 10/9/66 9/20/35 9/20/35 10/9/66 9/15/91	POINTS TOUCHDOWNS RUSHING TDS PASSING TDS FIELD GOALS ATTEMPTED FIELD GOALS MADE TOTAL FIRST DOWNS RUSHING FIRST DOWNS PASSING FIRST DOWNS TOTAL NET YARDS RUSHING ATTEMPTS NET YARDS RUSHING NET YARDS PASSING QB SACKS ALLOWED	0 0 0 1 0 29 10 -33	last vs. NYG last vs. Chi. last vs. Chi. last vs. Chi. last at LAR last vs. Dal. (3x) last at Cle. (6x) last vs. Ari. (8x) last at Cle. vs. Brooklyn (2x) last vs. Ari. vs. Brooklyn NA last vs. NYG	11/26/17 12/31/17 12/10/17 12/31/17 12/3/50 11/27/08 12/3/50 12/3/44 11/27/08 10/2/43
8 5 7 5 37 21 22 652 67 370 440 11 447	at NYG [3x] last at NYG vs. GB [12x] last last at Det. at NO [7x] last vs. NYG vs. GB [2x] last vs. GB at StL at Dal. at Det. at Det. at Dal. at Dal. at Dal. at Dal. at Dal.	11/26/72 11/11/62 11/26/15 11/30/69 10/27/13 11/11/62 11/11/62 12/13/64 10/9/66 9/20/35 9/20/35 10/9/66 9/15/91 10/9/66	POINTS TOUCHDOWNS RUSHING TDS PASSING TDS FIELD GOALS ATTEMPTED FIELD GOALS MADE TOTAL FIRST DOWNS RUSHING FIRST DOWNS PASSING FIRST DOWNS TOTAL NET YARDS RUSHING ATTEMPTS NET YARDS RUSHING NET YARDS RUSHING OB SACKS ALLOWED GROSS YARDS PASSING	0 0 0 1 0 29 10 -33 0 0	last vs. NYG last vs. Chi. last vs. Chi. last vs. Chi. last at LAR last vs. Dal. (3x) last at Cle. (6x) last vs. Ari. (8x) last at Cle. vs. Brooklyn (2x) last vs. Ari. vs. Brooklyn MA last vs. NYG (4x) last at Cle.	11/26/17 12/31/17 12/10/17 12/31/17 12/3/50 11/27/08 12/3/50 12/3/44 11/27/08 10/2/43 9/24/17 12/3/50
8 5 7 21 22 652 67 370 440 11 447 63	at NYG [3x] last at NYG vs. GB [12x] last last at Det. at NO [7x] last vs. NYG vs. GB [2x] last vs. GB at StL at Dal. at Det. at Det. at Dal. at Dal. at Dal. at Dal. at SF	11/26/72 11/11/62 11/26/15 11/30/69 10/27/13 11/11/62 11/11/62 12/13/64 10/9/66 9/20/35 9/20/35 10/9/66 9/15/91 10/9/66 11/25/02	POINTS TOUCHDOWNS RUSHING TDS PASSING TDS FIELD GOALS ATTEMPTED FIELD GOALS MADE TOTAL FIRST DOWNS RUSHING FIRST DOWNS PASSING FIRST DOWNS TOTAL NET YARDS RUSHING ATTEMPTS NET YARDS RUSHING NET YARDS RUSHING OB SACKS ALLOWED GROSS YARDS PASSING PASS ATTEMPTS	0 0 0 1 0 29 10 -33 0 0 0	last vs. NYG last vs. Chi. last vs. Chi. last vs. Chi. last at LAR last vs. Dal. (3x) last at Cle. (6x) last vs. Ari. (8x) last at Cle. vs. Brooklyn (2x) last vs. Ari. vs. Brooklyn NA last vs. NYG (4x) last at Cle. at Cle.	11/26/17 12/31/17 12/10/17 12/3/50 11/27/08 12/3/50 12/3/44 11/27/08 10/2/43 9/24/17 12/3/50 12/3/50
8 5 7 21 22 652 67 370 440 11 447 63 37	at NYG [3x] last at NYG vs. GB [12x] last last at Det. at NO (7x) last vs. NYG vs. GB [2x] last vs. GB at StL at Dal. at Det. at Det. at Dal. at Dal. at Dal. at SF vs. Min.	11/26/72 11/11/62 11/26/15 11/30/69 10/27/13 11/11/62 11/11/62 12/13/64 10/9/66 9/20/35 9/20/35 10/9/66 9/15/91 10/9/66 11/25/02 9/20/04 12/12/65 12/12/65	POINTS TOUCHDOWNS RUSHING TDS PASSING TDS FIELD GOALS ATTEMPTED FIELD GOALS MADE TOTAL FIRST DOWNS RUSHING FIRST DOWNS PASSING FIRST DOWNS TOTAL NET YARDS RUSHING ATTEMPTS NET YARDS RUSHING NET YARDS RUSHING QB SACKS ALLOWED GROSS YARDS PASSING PASS ATTEMPTS PASS COMPLETIONS	0 0 0 1 0 29 10 -33 0 0 0 0	last vs. NYG last vs. Chi. last vs. Chi. last vs. Chi. last at LAR last vs. Dal. (3x) last at Cle. (6x) last vs. Ari. (8x) last at Cle. vs. Brooklyn (2x) last vs. Ari. vs. Brooklyn NA last vs. NYG (4x) last at Cle. at Cle. (5x) last at Cle.	11/26/17 12/31/17 12/10/17 12/3/50 11/27/08 12/3/50 12/3/44 11/27/08 10/2/43 9/24/17 12/3/50 12/3/50 12/3/50 12/3/50
8 5 37 21 22 652 67 370 440 11 447 63 37 9	at NYG [3x] last at NYG vs. GB [12x] last last at Det. at NO [7x] last vs. NYG vs. GB [2x] last vs. GB at StL at Dal. at Det. at Det. at Dal. at Dal. at Dal. at Dal. at SF vs. Min. at Pit. [2x] last at Pit. vs. GB	11/26/72 11/11/62 11/26/15 11/30/69 10/27/13 11/11/62 11/11/62 12/13/64 10/9/66 9/20/35 9/20/35 10/9/66 9/15/91 10/9/66 11/25/02 9/20/04 12/12/65	POINTS TOUCHDOWNS RUSHING TDS PASSING TDS FIELD GOALS ATTEMPTED FIELD GOALS MADE TOTAL FIRST DOWNS RUSHING FIRST DOWNS PASSING FIRST DOWNS TOTAL NET YARDS RUSHING ATTEMPTS NET YARDS RUSHING NET YARDS RUSHING OB SACKS ALLOWED GROSS YARDS PASSING PASS ATTEMPTS PASS COMPLETIONS INTERCEPTIONS THROWN	0 0 0 1 0 29 10 -33 0 0 0 0 0	last vs. NYG last vs. Chi. last vs. Chi. last vs. Chi. last at LAR last vs. Dal. (3x) last at Cle. (6x) last vs. Ari. (8x) last at Cle. vs. Brooklyn (2x) last vs. Ari. vs. Brooklyn NA last vs. NYG [4x] last at Cle. at Cle. (5x) last at Cle. last vs. Dal.	11/26/17 12/31/17 12/26/17 12/10/17 12/3/50 11/27/08 12/3/50 12/3/44 11/27/08 10/2/43 9/24/17 12/3/50 12/3/50 12/3/50 12/3/50 12/3/17 12/3/17 12/12/17
8 5 7 21 22 652 67 370 440 11 447 63 37 9 12	at NYG [3x] last at NYG vs. GB [12x] last last at Det. at NO [7x] last vs. NYG vs. GB [2x] last vs. GB at StL at Dal. at Det. at Det. at Dal. at Dal. at Dal. at SF vs. Min. at Pit. [2x] last at Pit.	11/26/72 11/11/62 11/30/69 10/27/13 11/11/62 11/11/62 12/13/64 10/9/66 9/20/35 9/20/35 10/9/66 11/25/02 9/20/04 12/12/65 12/12/65 12/12/65 12/1/74 11/17/68	POINTS TOUCHDOWNS RUSHING TDS PASSING TDS FIELD GOALS ATTEMPTED FIELD GOALS MADE TOTAL FIRST DOWNS RUSHING FIRST DOWNS PASSING FIRST DOWNS TOTAL NET YARDS RUSHING ATTEMPTS NET YARDS RUSHING NET YARDS RUSHING NET YARDS PASSING QB SACKS ALLOWED GROSS YARDS PASSING PASS ATTEMPTS PASS COMPLETIONS INTERCEPTIONS THROWN TOTAL TURNOVERS	0 0 0 1 0 29 10 -33 0 0 0 0 0 0 0 0	last vs. NYG last vs. Chi. last vs. Chi. last vs. Chi. last at LAR last vs. Dal. (3x) last at Cle. (6x) last vs. Ari. (8x) last at Cle. vs. Brooklyn (2x) last vs. Ari. vs. Brooklyn NA last vs. NYG (4x) last at Cle. at Cle. (5x) last at Cle. last vs. Dal. last at Sea.	11/26/17 12/31/17 12/10/17 12/3/50 11/27/08 12/3/50 12/3/50 12/3/44 11/27/08 10/2/43 9/24/17 12/3/50 12/3/50 12/3/50 12/3/50 12/3/17 12/3/17 12/12/17
8 5 7 21 22 652 67 370 440 11 447 63 37 9 12 8	at NYG [3x] last at NYG vs. GB [12x] last last at Det. at NO [7x] last vs. NYG vs. GB [2x] last vs. GB at StL at Dal. at Det. at Det. at Dal. at Dal. at Dal. at Dal. at SF vs. Min. at Pit. [2x] last at Pit. vs. GB	11/26/72 11/11/62 11/26/15 11/30/69 10/27/13 11/11/62 12/13/64 10/9/66 9/20/35 9/20/35 10/9/66 9/15/91 10/9/66 11/25/02 9/20/04 12/12/65 12/12/65 12/12/65	POINTS TOUCHDOWNS RUSHING TDS PASSING TDS FIELD GOALS ATTEMPTED FIELD GOALS MADE TOTAL FIRST DOWNS RUSHING FIRST DOWNS PASSING FIRST DOWNS TOTAL NET YARDS RUSHING ATTEMPTS NET YARDS RUSHING NET YARDS RUSHING NET YARDS PASSING QB SACKS ALLOWED GROSS YARDS PASSING PASS ATTEMPTS PASS COMPLETIONS INTERCEPTIONS THROWN TOTAL TURNOVERS FUMBLES BY	0 0 0 1 0 29 10 -33 0 0 0 0 0 0 0 0 0 0 0 0	last vs. NYG last vs. Chi. last vs. Chi. last vs. Chi. last at LAR last vs. Dal. (3x) last at Cle. (6x) last vs. Ari. (8x) last at Cle. vs. Brooklyn (2x) last vs. Ari. vs. Brooklyn NA last vs. NYG (4x) last at Cle. at Cle. (5x) last at Cle. last vs. Dal. last at Sea. last at NYG	11/26/17 12/31/17 12/10/17 12/3/50 11/27/08 12/3/50 12/3/44 11/27/08 10/2/43 9/24/17 12/3/50 12/3/50 12/3/50 12/3/50 12/3/17 12/3/17 12/12/17
8 5 7 21 22 652 67 370 440 11 447 63 37 9 12 8 6	at NYG [3x] last at NYG vs. GB [12x] last last at Det. at NO [7x] last vs. NYG vs. GB [2x] last vs. GB at StL at Dal. at Det. at Det. at Dal. at Dal. at Dal. at SF vs. Min. at SF vs. Min. at Pit. [2x] last at Pit. vs. GB [2x] last at NYG at Was. at Was.	11/26/72 11/11/62 11/30/69 10/27/13 11/11/62 11/11/62 12/13/64 10/9/66 9/20/35 9/20/35 10/9/66 11/25/02 9/20/04 12/12/65 12/12/65 12/12/65 12/1/74 11/17/68	POINTS TOUCHDOWNS RUSHING TDS PASSING TDS FIELD GOALS ATTEMPTED FIELD GOALS MADE TOTAL FIRST DOWNS RUSHING FIRST DOWNS PASSING FIRST DOWNS TOTAL NET YARDS RUSHING ATTEMPTS NET YARDS RUSHING NET YARDS RUSHING QB SACKS ALLOWED GROSS YARDS PASSING PASS ATTEMPTS PASS COMPLETIONS INTERCEPTIONS THROWN TOTAL TURNOVERS FUMBLES BY FUMBLES LOST	0 0 0 1 0 29 10 -33 0 0 0 0 0 0 0 0 0 0 0 0	last vs. NYG last vs. Chi. last vs. Chi. last vs. Chi. last at LAR last vs. Dal. (3x) last at Cle. (6x) last vs. Ari. (8x) last at Cle. vs. Brooklyn (2x) last vs. Ari. vs. Brooklyn NA last vs. NYG (4x) last at Cle. at Cle. (5x) last at Cle. last vs. Dal. last at Sea. last at NYG last at NYG last at NYG	11/26/17 12/31/17 12/10/17 12/3/50 11/27/08 12/3/50 12/3/50 12/3/44 11/27/08 10/2/43 9/24/17 12/3/50 12/3/50 12/3/50 12/3/50 12/3/17 12/3/17 12/12/17
8 6 5 7 21 22 652 67 370 440 11 447 63 37 9 12 8 6 15 69.0 22	at NYG [3x] last at NYG vs. GB [12x] last last at Det. at NO [7x] last vs. NYG vs. GB [2x] last vs. GB at StL at Dal. at Det. at Det. at Det. at Dal. at Dal. at Dal. at SF vs. Min. at SF vs. Min. at Pit. [2x] last at Pit. vs. GB [2x] last at NYG at Was. at Was. vs. Chi.	11/26/72 11/11/62 11/30/69 10/27/13 11/11/62 12/13/64 10/9/66 9/20/35 9/20/35 10/9/66 11/25/02 9/20/04 12/12/65 12/12/65 12/12/65 12/17/4 11/17/68 11/5/39 12/27/03 11/26/44	POINTS TOUCHDOWNS RUSHING TDS PASSING TDS FIELD GOALS ATTEMPTED FIELD GOALS MADE TOTAL FIRST DOWNS RUSHING FIRST DOWNS PASSING FIRST DOWNS TOTAL NET YARDS RUSHING ATTEMPTS NET YARDS RUSHING NET YARDS RUSHING QB SACKS ALLOWED GROSS YARDS PASSING QB SACKS ALLOWED GROSS YARDS PASSING PASS ATTEMPTS PASS COMPLETIONS INTERCEPTIONS THROWN TOTAL TURNOVERS FUMBLES BY FUMBLES LOST PUNTIS PUNTING AVERAGE PENALTIES	0 0 0 1 0 29 10 -33 0 0 0 0 0 0 0 0 0 0 0 0	last vs. NYG last vs. Chi. last vs. Chi. last vs. Chi. last at LAR last vs. Dal. (3x) last at Cle. (6x) last vs. Ari. (8x) last at Cle. vs. Brooklyn (2x) last vs. Ari. vs. Brooklyn NA last vs. NYG (4x) last at Cle. at Cle. (5x) last at Cle. last vs. Dal. last at Sea. last at NYG last at NYG last at Pit. NA (11x) last at NYJ	11/26/17 12/31/17 12/10/17 12/3/50 11/27/08 12/3/50 12/3/44 11/27/08 10/2/43 9/24/17 12/3/50 12/3/50 12/3/50 12/3/50 12/3/17 12/3/17 12/12/17
8 6 5 7 21 22 652 67 370 440 11 447 63 37 9 12 8 6 15 69.0	at NYG [3x] last at NYG vs. GB [12x] last last at Det. at NO [7x] last vs. NYG vs. GB [2x] last vs. GB at StL at Dal. at Det. at Det. at Dal. at Dal. at Dal. at SF vs. Min. at SF vs. Min. at Pit. [2x] last at Pit. vs. GB [2x] last at NYG at Was. at Was.	11/26/72 11/11/62 11/30/69 10/27/13 11/11/62 12/13/64 10/9/66 9/20/35 9/20/35 10/9/66 9/15/91 10/9/66 11/25/02 9/20/04 12/12/65 12/12/65 12/12/65 12/17/4 11/17/68 11/5/39 12/27/03	POINTS TOUCHDOWNS RUSHING TDS PASSING TDS FIELD GOALS ATTEMPTED FIELD GOALS MADE TOTAL FIRST DOWNS RUSHING FIRST DOWNS PASSING FIRST DOWNS TOTAL NET YARDS RUSHING ATTEMPTS NET YARDS RUSHING NET YARDS RUSHING QB SACKS ALLOWED GROSS YARDS PASSING PASS ATTEMPTS PASS COMPLETIONS INTERCEPTIONS THROWN TOTAL TURNOVERS FUMBLES BY FUMBLES LOST PUNTIS PUNTING AVERAGE	0 0 0 1 0 29 10 -33 0 0 0 0 0 0 0 0 0 0 0 0 0 0 0	last vs. NYG last vs. Chi. last vs. Chi. last vs. Chi. last at LAR last vs. Dal. (3x) last at Cle. (6x) last vs. Ari. (8x) last at Cle. vs. Brooklyn (2x) last vs. Ari. vs. Brooklyn NA last vs. NYG (4x) last at Cle. at Cle. (5x) last at Cle. last vs. Dal. last at Sea. last at NYG last at NYG last at Pit. NA	11/26/17 12/31/17 12/10/17 12/3/50 11/27/08 12/3/50 12/3/44 11/27/08 10/2/43 9/24/17 12/3/50 12/3/50 12/3/50 12/3/50 12/3/17 12/3/17 12/12/17 12/12/17 12/12/17 11/7/04

EAGLES CARE COMMUNITY TUESDAY





EAGLES DONATE \$10,000 TO CHESTER HS FOOTBALL PROGRAM **TUESDAY, JANUARY 23, 2018**

Location:

NovaCare Complex

Eagles Participation: WR Nelson Agholor, LB Jordan Hicks, WR Mack Hollins, S Rodney McLeod, WR Torrey Smith

stops in the cafeteria, weight room and website studio.

On Tuesday, Eagles players - Nelson Agholor, Jordan Hicks, Mack At the conclusion of the tour, the Eagles presented Chester's Hollins, Rodney McLeod and Torrey Smith - spent their day off football program with a \$10,000 donation to help provide with the Chester High School football team. Head coach LaDontay new equipment and resources for the school's weight room. Bell and Chester High seniors were given an exclusive tour of the Additionally, Chester Upland School District superintendent Dr. NovaCare Complex, the Eagles practice facility, which included Juan Baughn generously matched the grant on the spot for a grand total of \$20,000.





During the NFL season, Mondays and Tuesdays are typically non-practice days for the team. Many Eagles players use this opportunity to enhance the quality of life for residents in the Delaware Valley through the **Eagles Care Community Tuesday** initiative.

EAGLES IN THE COMMUNITY

As proud Philadelphians who take their responsibility to the community seriously, the Eagles believe there is no offseason to good citizenship.

Since Jeffrey Lurie became owner in 1994, the Eagles have generously contributed more than \$25 million in charitable giving to organizations and neighborhoods throughout the Greater Philadelphia region. Under Lurie's direct leadership and guidance, the Eagles continue to strengthen and support these organizations through joint effort partnerships, all based on the belief that strong non-profits build strong communities.

The Eagles host a variety of events and campaigns that aim to inspire, motivate and educate. As a professional football team, the Eagles have a unique platform to reach the community and have long-lasting effects.

The team takes great pride in serving the fans, local non-profits and the region at large, because to the Eagles, making the Delaware Valley proud is just as important off the field as it is on it.

recreation through this initiative



SOARING TO NEW HEIGHTS IN THE DELAWARE VALLEY



EAGLES CHARITABLE FOUNDATION







Founded in 1995, Eagles Charitable Foundation (ECF) is a 501(c) (3) public charity committed to improving the health outcomes for youth in the Greater Philadelphia area.

ECF leverages the star power of the Philadelphia Eagles and uses its unique platform to focus on two specific areas of need in the community: **providing vital eye care for underserved youth** and **investing key resources into autism research and services**.

In order to have this monumental impact on the community, public and individual donors are called upon to lend a helping hand. The Eagles, corporations, foundations and kindhearted individuals have all played an integral role in supporting the more than one million children in the tri-state region that ECF has assisted since its inception.

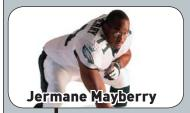




TAKING FLIGHT FOR AUTISM

Since the inaugural Taking Flightfor Autism fundraiser in 2016, ECF has contributed approximately \$1.6 MILLION to autism support and research programs at Children's Hospital of Philadelphia and the Center for Autism Research.

EAGLES EYE MOBILE



Travels to a different school each day to make free comprehensive vision care accessible for local youth. Each child receives an eye exam and, if needed, prescription glasses are made on the spot by an optician in the accompanying Eagles Glasses Lab. 82,100+ Number of children provided with vision care (since 1995)

<u>57,200+</u>

Number of eyeglasses provided (since 1995)





EAGLES AUTISM CHALLENGE





RIDE RUN WALK

REGISTER NOW: eaglesautismchallenge.org

www.EaglesAutismChallenge.org

Eagles Autism Challenge

Saturday, May 19, 2018

DID YOU KNOW that Autism Spectrum Disorder is one of the fastest-growing developmental disorders in the world? It is now being identified <u>at a rate of 1 in 68 births - 1 in every 42</u> **boys**. While there is no medical detection or cure, its numbers continue to grow at an alarming rate. Autism has been historically underfunded, under-researched and commonly misunderstood.

The inaugural **Eagles Autism Challenge** is a landmark cycling (15, 30 and 50 miles) and 5K run/walk event dedicated to raising critical funds for autism research and support. All four routes will begin at Lincoln Financial Field, giving participants the unique experience to navigate around the City of Philadelphia and its suburbs, before returning to the stadium and crossing the finish line on the field.

A 501(c)(3) organization, Eagles Autism Challenge, Inc., will direct 100% of participant-raised funds to autism research and programs at three nationally recognized research institutions – Children's Hospital of Philadelphia, Drexel University, and Thomas Jefferson University and Jefferson Health.

The event will be fully backed and supported by Eagles players, coaches, alumni, executives, cheerleaders and SWOOP.

Let's advance autism research together.







FAN EXPERIENCES


Whether it is in-season or out, the Eagles are always searching for unique ways to create lifelong memories and once-in-a-lifetime experiences for generations of Eagles fans.

The organization works diligently to engage with people of all ages. From adults to the youngest fan, the Eagles offer exclusive events and opportunities on a year-round basis that set out to leave a lasting smile on the face of every single person.

Annual events like Junior Pro Day, Junior Cheer Clinic, Football Festival for Women, Training Camp open practices and the Fantasy Draft Party, among others, have allowed fans to connect with their favorite team, players and franchise legends like never before. Many of these programs have even developed into family traditions for some, bringing together loved ones from all over the country.

The Eagles will continue to use its unique platform as a professional sports team to cater to every fan in the City of Philadelphia and beyond.





Junfor Cheer Clinic

GO GREEN PROGRAM



The Eagles believe the path to sustainability is a journey, not a destination, which is why they developed their *Go Green* program in 2003 with the opening of Lincoln Financial Field.

What started with a blue recycling bin under each employee's desk has grown into a company-wide sustainability initiative that aims to reduce the organization's overall impact on the environment in a financially-responsible manner.

With the help of partners and fans, the Eagles have been able to develop a multi-year curriculum and action plan that incorporates green energy production, recycling, composting, energy efficiency and reforestation, among other ventures.

The Eagles, who wear the color "green" with pride, view it as their responsibility to be leaders both on and off the football field.


SOLAR & W	IND ENERGY		GO GREEN PARTNERS
In March 2012, the Eagles and NRG announced a sustainable energy partnership, which made the organization's vision of clean power at Lincoln Financial Field a reality. When the project became fully operational in February 2013, it allowed the Eagles' home in Philadelphia to be among the greenest major sports facilities in the world.	 14 total Height: 15 feet 	L'É L'É	nrg*
SOLAR & WIND STATISTICS • Largest solar power system in the NFL	• Weight: 1,016 pounds		
 Produces around four megawatts of energy annually Four megawatts equates to roughly 30% of the team's annual energy usage and is about six times the amount 		A A A A A A A A A A A A A A A A A A A	aramark
of power needed for all of the team's 10 home games each season	 North Parking Lot: 8,096 panels Roof: 1,452 panels Solar Wing: 1,380 panels 		Flík

Through the purchase of renewable energy credits, 100%
 Solar Wing: 1,380 panels
 of the team's operations are powered by the sun and wind
 11th Street Pavilion: 180 panels

SUSTAINABILITY & ENVIRONMENTAL EFFORTS

• Lincoln Financial Field's annual electricity usage has been cut by more than 50% since 2003

- Through the team's energy-from-waste program, the Eagles are able to divert more than 99% of their waste from landfills
- The removal of all waste and recycling products is managed by Waste Masters Solutions, a leading environmental provider
- With the help of The Conservation Fund, the Eagles offset 100% of all team travel through the "Go Zero" program
- The team supports reforestation projects by planting trees in various cities, including the "Eagles Forest" in Bensalem, PA
- In 2013, the Eagles became the second NFL team to receive LEED silver certification by the US Green Building Council
- Cups and flatware are created from bio-plastics which biodegrade in just 45 days
- To conserve energy, lower-wattage light bulbs and automatic sensors/timers have been installed in team buildings
 Corporate offices are stocked with paper made from 100% chlorine-free post-consumer fibers



Home to the Philadelphia Eagles, Lincoln Financial Field is a prime destination for world-class entertainment, providing the highest-quality sports and entertainment experience for fans in a safe, clean and friendly environment.

In addition to 10 Eagles home games each season, Lincoln Financial Field continues to showcase high-profile sporting events and unique experiences year-round.

Since opening in August 2003, Lincoln Financial Field has hosted 28 sold-out concerts, has welcomed some of the world's most distinguished soccer clubs and serves as the home to Temple University football and the historic Army-Navy game. Additionally, the stadium has hosted multiple NCAA Lacrosse Championships, as well as Monster Jam and many other marquee events.

A state-of-the-art facility located in the heart of Philadelphia, Lincoln Financial Field will continue to provide an electrifying atmosphere for the public in its effort to become one of the world's most admired stadiums for sports and entertainment.

BY THE NUMBERS				
Broke Ground	May 7, 2001			
Opened	August 3, 2003			
Revitalized	Feb. '12 - Aug. '14			
Capacity	69,596			
Executive Suites	172			
Concessions	62			
HD Televisions	1,185			
Wi-Fi Connections	45,000			
North End Zone HD Video Board	5,184 square feet			
South End Zone HD Video Board	4,320 square feet			
Concerts	28			
Soccer Matches	20			
Home Record (Regular Season + Playoffs)	68-51 (.571)			
Twitter	@LFFStadium			







- Two video boards (9,504 sq. ft.)
- 360° LED ribbon-board displays
- Two upper concourse bridges
- 1,626 additional seats
- 1,185 brand-new HD TVs
- Club and suite enhancements
- Upgraded team imagery
- Integrated Wi-Fi system



Sanav

Axalta Tunnel Club (Opened in August 2016)

1,400 sq. ft. premium lounge space
58 seats behind end zone equipped with:

USB charging stations
Microsoft Surface tablets
Storage space & in-seat service

All-inclusive food and beverage
Behind-the-scenes access to Eagles tunnel

1....

Ton I N





U2

Metallica

Beyoncé



WORLD TOURS & CONCERTS



- June 18, 2017:
- May 12, 2017:
- September 29, 2016:
- August 6, 2016:
- July 14, 2016:
- June 25, 2016:
- June 5, 2016:
- September 1, 2015:
- August 30, 2015:
- July 11, 2015:
- June 13, 2015:
- June 12, 2015:
- August 15, 2014:
- August 14, 2014:
- August 13, 2014:
- July 20, 2013:
- July 19, 2013:
- June 8, 2013:
- June 16, 2012:
- August 6, 2011:
- July 14, 2011:
- June 18, 2011:
- June 27, 2009:
- July 19, 2008:
- June 23, 2<u>007:</u>
- August 11, 2003:
- August 9, 2003:
- August 8, 2003:

Coldplay Guns N' Roses Kenny Chesney Beyoncé **One Direction Kevin Hart** Kenny Chesney **Taylor Swift Taylor Swift** Luke Bryan **One Direction One Direction Taylor Swift Taylor Swift** Kenny Chesney Kenny Chesney **Taylor Swift** U2 Kenny Chesney Kenny Chesney Kenny Chesney Kenny Chesney **Bruce Springsteen Bruce Springsteen Bruce Springsteen**





Bayoncé





THE ARMY-NAVY GAME

ARMY-NAVY HIS I	
December 12, 2015:	Navy, 21-17
December 14, 2013:	Navy, 34-7
December 8, 2012:	Navy, 17-13
December 11, 2010:	Navy, 31-17
December 12, 2009:	Navy, 17-3
December 6, 2008:	Navy, 34-0
December 2, 2006:	Navy, 26-14
December 3, 2005:	Navy, 42-23
December 4, 2004:	Navy, 42-13
December 6, 2003:	Navy, 34-6



NATIONAL & INTERNATIONAL SOCCER MATCHES





- June 14, 2016:
- June 11, 2016:
- June 9, 2016:
- July 26, 2015:
- August 2, 2014:
- August 11, 2012:
- August 10, 2011:
- July 23, 2011:
- May 29, 2010:
- May 15, 2010:
- April 10, 2010:
- September 13, 2008:
- November 6, 2004:
- August 2, 2004:
- July 28, 2004:
- September 25, 2003:
- September 20, 2003:
- August 3, 2003:
- USA vs. El Salvador (Gold Cup) Costa Rica vs. Panama (Gold Cup) Chile vs. Panama (Copa America) USA vs. Paraguay (Copa America) Uruguay vs. Venezuela (Copa America) **CONCACAF Gold Cup Final** Mexico vs. Jamaica A.S. Roma vs. Inter Milan Real Madrid vs. Celtic USA vs. Mexico (men) Philadelphia Union vs. Real Madrid USA vs. Turkey (men) Philadelphia Union vs. FC Dallas Philadelphia Union vs. DC United USA vs. Ireland (women) USA vs. Denmark (women) A.C. Milan vs. Chelsea Manchester United vs. Glasgow Celtic Women's World Cup Women's World Cup Manchester United vs. FC Barcelona





STADIUM ENTERTAINMENT & FAN ENGAGEMENT

USA 2016









PAVING THE ROAD TO VICTORY!

In May 2016, the "Eagles FanWalk" was constructed outside of the Northeast entrance gate at Lincoln Financial Field. This honorary walkway, which showcases the passion that fans have for the Eagles and their families, features more than 3,800 personally engraved pavers that line the way for guests entering the stadium. The "Eagles FanWalk" ensures that each member engraved across the pathway will have a special place in Eagles history.

